

# EBRASKA BASKETBALL

O HUSKERHOOPS

2021-22 GAME NOTES



**OPPONENT: INDIANA** DATF: MONDAY IAN 18

TIPOFF: 5:01 P.M. ARENA: PINNACLE BANK ARENA (15,000) TICKETS: HUSKERS.COM/TICKETS

# **GAME AT A GLANCE**

.. 6-12, 0-7 B1G



2021-22 Record:	12-4 (3-3 Big Ten
Head Coach:	Mike Woodsor
Record at Indiana:	12-4 (1st year
Career Record:	Same

Head Coach: ..... Fred Hoiberg

Record at Nebraska: ...... 20-57 (3rd year)

Career Record:........... 135-113 (8th year)

**HUSKERHOOPS** 



- 1	Huskers Radio Netv	VOTK
þ	Play-by-Play:	Kent Pavelka
_	Play-by-Play: Analyst:	Jake Muhleisen



- 1	D_0	
۱	Play-by-Play:	Jeff LeveringRapheal Davis
-	Analyst:	Rapheal Davis
_	Also available on I	

	2001	00	
Last Matchup	IU 68, NE	B 55 (12/	4/21)
Series History:	India	na leads,	, 17-7

2021-22 Record: .....

2021-22 SCHEDULE						
Date	RK	Opponent	TV/Online	Time		
Nov. 9	-/-	Western Illinois	B1G+	L, 74-75		
Nov. 12	-/-	Sam Houston	B1G+	W, 74-65		
Nov. 16	-/-	Creighton (Gavitt Games)	FS1	L, 69-77		
Nov. 19	-/-	Idaho State	B1G+	W, 78-60		
Nov. 21	-/-	Southern	ESPNU	W, 82-59		
Nov. 23	-/-	Tennessee State	B1G Network	W, 79-73		
Nov. 27	-/-	South Dakota	B1G+	W, 83-70		
Dec. 1	-/-	at NC State (B1G/ACC Challenge)	ESPNU	L, 100-104 (4OT)		
Dec. 4	-/RV	at Indiana *	B1G Network	L, 55-68		
Dec. 7	-/RV	Michigan *	ESPN2	L, 67-102		
Dec. 11	-/18	vs. Auburn (Holiday Hoopsgiving)	ESPN2	L, 68-99		
Dec. 19	-/-	Kansas State	B1G Network	L, 58-67		
Dec. 22	-/-	Kennesaw State	ESPNU	W, 88-74		
Jan. 2	-/13	Ohio State *	B1G Network	L, 79-87 (OT)		
Jan. 5	-/10	at Michigan State *	B1G Network	L, 67-79		
Jan. 8	-/-	at Rutgers *	B1G Network	L, 65-93		
Jan. 11	-/25	Illinois *	B1G Network	L, 71-81		
Jan. 14	-/7	at Purdue *	FS1	L, 65-93		
Jan. 17	-/-	Indiana *	B1G Network	5 p.m.		
Jan. 22		at Ohio State *	B1G Network	1:15/3:30 p.m.		
Jan. 25		Wisconsin *	B1G Network	8 p.m.		
Jan. 29		Rutgers *	B1G Network	5:30 p.m.		
Feb. 1		at Michigan *	B1G Network	8 p.m.		
Feb. 5		Northwestern *	B1G Network	Noon		
Feb. 9		Minnesota *	B1G Network	8 p.m.		
Feb. 13		at Iowa *	FS1	2 p.m.		
Feb. 18		Maryland *	B1G Network	8 p.m.		
Feb. 22		at Northwestern *	B1G Network	7 p.m.		
Feb. 25		lowa *	FS1	8 p.m.		
Feb. 28		at Penn State *	B1G Network	6 p.m.		
March 6		at Wisconsin *	B1G Network	1 p.m.		
March 9-13		at Big Ten Tournament		TBA		
*-Big Ten Co	nference	Game; Home games are in red an	d bold; All times lis	ted as central.		

#### ON THE AIR

Radio: Monday's game will be carried on the Huskers Radio Network with Kent Pavelka and Jake Muhleisen, including KLIN (1400 AM) in Lincoln, KXSP (590 AM) in Omaha and KRVN (880 AM) in Lexington and will also be available on Huskers.com and the Huskers app.

TV/Online: Monday's game will be televised on the FS1 with Jeff Levering and Rapheal Davis on the call. It is also available on the web, mobile devices and connected TVs via the Fox Sports App.

#### **HUSKERS HOST HOOSIERS ON MLK DAY**

The Nebraska men's basketball team returns home Monday afternoon, as the Huskers play host to Indiana. Tipoff from Pinnacle Bank Arena is slated for 5 p.m. and the matchup will be carried on Big Ten Network and the Huskers Radio Network. Live video is also available on the Fox Sports app, while the Husker app will feature the Huskers Radio Network call. Tickets for the matchup between the Huskers and Hoosiers are available by visiting Huskers.com or Monday at the Pinnacle Bank Arena box office beginning at 3:30 p.m.

The Nebraska and Indiana programs will honor the legacy of Dr. Martin Luther King Jr. during their matchup. As part of festivities, both programs will wear identical special-edition DREAM warm-up shirts. The game will also feature in-game graphics and announcements honoring the contributions and legacy of Dr. King.

The Huskers (6-12, 0-7 Big Ten) look to bounce back after a tough 92-65 loss at No. 7 Purdue on Friday. NU, which has faced four top-25 teams since Jan. 2, got into foul trouble early and committed 17 turnovers which proved to be costly. Purdue was in the bonus by the first media timeout, and Nebraska was forced to play catch up the rest of the night. NU cut an early 19-point deficit to 12 late in the first half, but could not get closer.

Keisei Tominaga led the Huskers with 11 points, while C.J. Wilcher and Alonzo Verge Jr. had 10 points apiece. Now Nebraska returns to PBA where the Huskers have taken a pair of ranked teams to the wire in the last two home games. In NU's last home game on Jan. 11, NU was tied with Illinois with under four minutes remaining before the Illini pulled away late.

Indiana (12-4, 3-3 Big Ten) wraps up a two-game road swing following an 83-74 loss at Iowa Thursday evening. The Hoosiers built a 11-point first-half lead, but 23 turnovers proved to be costly, as Iowa converted those into 34 points and outscored the Hoosiers 42-26 in the second half. Trayce Jackson-Davis finished with 18 points, 11 rebounds and five blocked shots to pace four Indiana players in double figures. Jackson-Davis is one of the Big Ten's premier big men, as he is averaging 19.3 points on 61 percent shooting, 8.9 rebounds and 3.1 blocks per game.

Nebraska has been shooting the ball better of late, shooting .464 percent from the floor, including .403 from 3-point range, over the past six games dating back to Dec. 22. NU is averaging 8.3 3-pointers per game in that stretch.

	2021-22 ROSTER AT A GLANCE										
No	Name	Pos.	Ht.	Wt.	Yr.	Hometown	GP/GS	MPG	PPG	RPG	APG
0	C.J. Wilcher	G	6-5	221	Fr.	Plainfield, N.J.	18/1	25.2	8.1	2.4	0.9
1	Alonzo Verge Jr.	G	6-3	164	Sr.	Chicago, Ill.	18/18	28.7	14.0	4.9	5.6
2	Trey McGowens	G	6-4	196	Jr.	Pendleton, S.C.	3/3	23.0	6.3	5.0	1.3
3	Quaran McPherson	G	6-3	199	Fr.	Queens, N.Y.	DNP				
4	Jackson Cronin	G	6-1	187	Fr.	Great Neck, N.Y.	9/0	1.1	0.0	0.1	0.0
5	Bryce McGowens	G	6-7	179	Fr.	Pendleton, S.C	18/18	33.5	15.5	5.5	1.6
10	Kobe Webster	G	6-0	176	Sr.	Indianapolis, Ind.	16/0	20.6	6.4	1.4	1.8
11	Lat Mayen	F	6-9	217	Jr.	Adelaide, Australia	17/17	22.5	4.9	3.9	0.8
12	Sam Hoiberg	G	6-0	183	Fr.	Lincoln, Neb.	DNP				
13	Derrick Walker Jr.	F	6-9	239	Jr.	Kansas City, Mo.	18/18	26.4	10.1	6.2	1.3
14	Trevor Lakes	F	6-8	220	Sr.	Lebanon, Ind.	8/0	8.9	1.5	0.9	0.3
15	Chris McGraw	G	6-0	176	So.	Columbus, Ohio	6/0	1.3	0.0	0.0	0.2
21	Jace Piatkowski	G	6-3	177	RFr.	Omaha, Neb.	DNP				
23	Keon Edwards	G	6-7	204	Fr.	Houston, Texas	13/5	6.9	0.5	0.8	0.2
24	Denim Dawson	G/F	6-6	185	Fr.	San Bernardino, Calif.	DNP				
30	Keisei Tominaga	G	6-2	178	So.	Moriyama Nagoya Aichi, Japan	18/10	21.2	8.1	1.6	0.7
32	Wilhelm Breidenbach	F	6-10	227	Fr.	Rancho Santa Margarita, Calif	10/0	15.7	3.7	2.7	0.6
33	Oleg Kojenets	F	7-0	223	Fr.	Kaunas, Lithuania	DNP				
35	Eduardo Andre	F	6-11	236	Fr.	London, England	16/0	11.2	3.6	3.3	0.3

	2021-22 NEBRASKA BASKETBALL ROSTER									
No.	VL	Name	Pos.	Ht.	Wt.	Yr.	Hometown	Previous School	Twitter	Instagram
0		C.J. Wilcher	G	6-5	221	Fr.	Plainfield, N.J.	Xavier	@CJWilcher	cj_wilcher
1		Alonzo Verge Jr.	G	6-3	164	Sr.	Chicago, Ill.	Arizona State	@zo_verge1	
2	*	Trey McGowens	G	6-4	196	Jr.	Pendleton, S.C.	Pittsburgh	@Trey5mac_	trey.mac
3		Quaran McPherson	G	6-3	199	Fr.	Queens, N.Y.	Link Year [Mo.] School	@cbg_quaran	
4		Jackson Cronin	G	6-1	187	Fr.	Great Neck, N.Y.	North	@jackson_cronin	jacksoncronin_
5		Bryce McGowens	G	6-7	179	Fr.	Pendleton, S.C	Legacy Early College	@BryceMcgowens5	bryce.mcgowens
10	*	Kobe Webster	G	6-0	176	Sr.	Indianapolis, Ind.	Western Illinois	@k10webster	k10webster
11	*	Lat Mayen	F	6-9	217	Jr.	Adelaide, Australia	Chipola (Fla.) College	@lattmayen	
12		Sam Hoiberg	G	6-0	183	Fr.	Lincoln, Neb.	Pius X	@samhoiberg	samhoiberg
13	*	Derrick Walker Jr.	F	6-9	239	Jr.	Kansas City, Mo.	Tennessee	@derrick	derric_k
14	*	Trevor Lakes	F	6-8	220	Sr.	Lebanon, Ind.	Indianapolis	@T_lakes14	tlakes14
15		Chris McGraw	G	6-0	176	So.	Columbus, Ohio	Otterbein	@chrismcgraw14	chrismcgraw14
21	**	Jace Piatkowski	G	6-3	177	RFr.	Omaha, Neb.	Elkhorn South	@jacepiatkowski6	jacepiatkowski
23		Keon Edwards	G	6-7	204	Fr.	Houston, Texas	DePaul	@KeonEdwards	kce35
24		Denim Dawson	G/F	6-6	185	Fr.	San Bernardino, Calif.	Southern California Academy	@D2dawsonn	ddeenim
30		Keisei Tominaga	G	6-2	178	So.	Moriyama Nagoya Aichi, Japan	Ranger (Texas) College	@KeiseiTominaga	keisei.kbz30
32		Wilhelm Breidenbach	F	6-10	227	Fr.	Rancho Santa Margarita, Calif.	Mater Dei	@wilhelmd13	wil.helm
33		Oleg Kojenets	F	7-0	223	Fr.	Kaunas, Lithuania	Western Reserve (Ohio) Academy		
35	*	Eduardo Andre	F	6-11	236	Fr.	London, England	AZ Compass Prep	@EastLDNAndre	andreswrld_

#### 2021-22 NEBRASKA BASKETBALL COACHING STAFF

#### **Head Coach**

Fred Hoiberg, third season (Iowa State, 1995)

#### **Assistant Coaches**

Matt Abdelmassih, second season (St. John's, 2007) Armon Gates, third season (Kent State, 2006) Nate Loenser, first season (Iowa State, 2002)

#### Special Assistant to the Head Coach

Doc Sadler, first season as special assistant, ninth season overall (Arkansas, 1982)

#### **Support Staff**

Director of Men's Basketball Strength & Conditioning: Video Coordinator: Director of Basketball Operations: Assistant Director of Basketball Operations:

Assistant Director of Basketball C Director of Player Development: Recruiting Coordinator: Graduate Manager: Graduate Manager: Athletic Trainer: Team Nutritionist: Sports Psychologist: NAPL Director: Equipment Manager: Kurt Joseph Matt Holt Luca Virgilio Sheryl Burbach Bertram "Buzzy" Caruthers Athan Katsantonis Hallice Cooke

Hallice Cooke Keenan Holdman R.J. Pietig Jake Blattner Brett Woods Chris Bach Pat Norris

#### PRONUNCIATION GUIDE

FROMONOIALION COIDE	
Name	Pronunciation
Matt Abdelmassih	
Wilheim Breidenbach	bride-en-bock
Athen Katsatonis	kat-san-to-nis
Oleg Kojenets	Oh-leg Co-yah-net
Nate Loenser	Len-zer
Lat Mayen	Latt [rhymes w/ Matt] MAY-en
Quaran McPherson	kr-aan
Jace Piatkowski	Pie-it-COW-ski
Keisei Tominaga	
C.J. Wilcher	WILL-chur

#### **HUSKERS RADIO NETWORK**



#### **KENT PAVELKA**

- Is in his 35th season of calling Husker men's basketball
- Called NU basketball for two stretches from 1974-1996 before returning to play-by-play duties full time in 2006-07
- Called his 1,000th Husker basketball game in 2018-19
- Six-time Nebraska Sportscaster of the Year who was inducted into the Nebraska Broadcasters Hall of Fame in 2019



#### **JAKE MUHLEISEN**

- Is in his fourth season as full-time color analyst after serving in a part-time basis for five seasons
- Was a four-year starter at guard for Nebraska from 2002-05
- Three-year team captain and started 98 games in his career
- Served as a graduate assistant at Creighton from 2005-07

City	Station	Frequency
Ainsworth	KBRB-AM	1400
Alliance	KCOW-AM	1400
Beatrice	KWBE-AM	1450
Broken Bow	KBBN-FM	95.3
Chadron	KCSR-AM	610
Columbus	KJSK-AM	900
Cozad	KAMI-AM	1580
Fairbury	KGMT-AM	1310
Falls City	KTNC-AM	1230
Fremont	KFMT-FM	105.5
Grand Island	KRGI-AM	1430
Hastings	KHAS-AM	1230
Hastings	KLIQ-FM	94.5
Holdrege	KUVR-AM	1380
Imperial	KADL-FM	102.9
Kearney	KGFW-AM	1340
Lexington	KRVN-AM	880
Lincoln	KLIN-AM	1400
Lincoln	KLIN-FM	99.3
McCook	KSWN-FM	93.9

ИсСоок	KZMC-FM	102.1
City	Station	Frequency
Nebraska City	KNCY-AM.	1600
Norfolk	KNEN-FM.	94.7
North Platte	KODY-AM.	1240
Omaha	KXSP-AM	590
Omaha	KXSP-AM	590
Scottsbluff	KNEB-AM.	960
Scottsbluff	KNEB-FM .	94.1
idney	KSID-AM	1340
Sioux City, Iowa	KSEZ-FM	97.9
Superior	KRFS-AM	1600
Superior	KRFS-FM	103.9
/alentine	KVSH-AM.	940
Nest Point	KTIC-AM	840

Also available nationwide on Huskers.com and the Huskers App. Inside Pinnacle Bank Arena, fans can listen on 87.7 FM.

#### PROBABLE STARTERS VS. INDIANA (BASED OFF LAST GAME)

#### #1 ALONZO VERGE JR. | G | SR. | 6-4 | 164 | CHICAGO, ILL.

**2021-22 Averages: PPG: 14.0 | RPG: 4.9 | APG: 5.6 | SPG: 1.5** 

Worth Noting: Grad transfer is second in B1G in assists and fifth in steals...Team-high four double-doubles...Had 10 points and two assists at No. 7 Purdue...Totaled 14 points and nine assists against No. 25 Illinois...Had 16 points and a career-high 12 assists vs. Kennesaw State....Led NU with 31 points and eight caroms vs. Michigan...Nearly posted a triple-double at NC State with 25 points, 11 assists and nine boards....Averaged 14.0 ppg, 3.8 apg and 3.9 rpg per game at ASU in 2020-21...Was among the Pac-12 leaders in scoring (15th), assists (seventh) and assist-to-turnover ratio (sixth) in 2020-21...Pac-12 Sixth Man of the Year in 2019-20, averaging 14.6 points per game, including a 43-point performance vs. Saint Mary's.

Career Bests (includes ASU): Pts: 43 | Reb: 13 | Ast: 12 | Stl: 4 (4x) | Bl: 2



#### #5 BRYCE MCGOWENS | G | FR. | 6-7 | 179 | PENDLETON, S.C.

**2021-22 Averages: PPG**: 15.5 | **RPG**: 5.5 | **APG**: 1.6

Worth Noting: Five-star recruit who leads Big Ten freshmen in scoring and is second in rebounding... Three-time B1G Freshman of the Week...Saw his string of seven straight double figure games end with nine points at No. 7 Purdue...Totaled 19 points and six rebounds vs. No. 25 Illinois...Had 18 points and five rebounds vs. No. 13 OSU...Had 24 points and nine rebounds at NC State, his fourth 20-point game of 2021-22...Posted double-double (18 pts./11 reb.) vs. Southern...Totaled 2,341 points in high school... Played in the 2021 Allen Iverson Classic...Averaged 21.6 points, 4.7 rebounds and 3.1 assists for Legacy Early College in 2020-21...South Carolina Player of the Year by Gatorade and Max Preps.

Career Bests: Pts: 29 | Reb: 11 | Ast: 4 (4x) | Stl: 2 (3x)



#### #30 KEISEI TOMINAGA | G | SO. | 6-2 | 178 | MORIYAMA NAGOYA AICHI, JAPAN

**2021-22 Averages: PPG**: 8.1 | **RPG**: 1.6

Worth Noting: Junior college transfer who has seven double-figure games in 2021-22...Had 11 points, three board and two steals at No. 7 Purdue...Led NU with 18 points against Kennesaw State....Had 16 points in the 4OT loss at NC State....Scored a career-high 23 points on 8-of-11 shooting in 22 minutes against South Dakota...Played in the Tokyo Olympics in 3x3 Basketball, helping Japan to the medal round as he was third in scoring despite being the youngest player in the field...Spent two seasons at Ranger (Texas) College, totaling 198 3-pointers in that span... Averaged 16.3 ppg at Ranger College, helping the school to the NJCAA semifinals in 2021.

Career Bests: Pts: 23 | Reb: 4 | Ast: 2 (3x) | Stl: 3 (2x)



#### #11 LAT MAYEN | F | JR. | 6-9 | 217 | ADELAIDE, AUSTRALIA

**2021-22 Averages: PPG**: 4.9 | **RPG**: 3.9

Worth Noting: Second-year starter...Had a season-high eight boards and seven points at No. 7 Purdue...Tallied eight points and seven rebounds vs. No. 13 OSU...Had six points and seven boards vs. No. 18 Auburn...Had a season-high nine points along with five boards in 21 minutes vs. Creighton...Started all 27 games in 2020-21, averaging 8.6 points and 4.5 rebounds per game...Posted first career double-double at No. 5 Iowa with 14 points and 13 boards...Had a career-high 25 points on 9-of-11 shooting (including 5-of-7 from 3) against Rutgers...Rated the No. 18 JUCO player in 2020 class by JUCORecruiting.com...Averaged 11.8 points and 8.4 boards per game at Chipola...Began career at TCU, where he played in 17 games in 2018-19.

Career Bests (includes TCU): Pts: 25 | Reb: 13 | Ast: 4 | Stl: 2



#### #13 DERRICK WALKER | F | JR. | 6-9 | 239 | KANSAS CITY, MO.

**2021-22** Averages: PPG: 10.2 | RPG: 6.1 | BPG: 1.1 | APG: 1.3 | SPG: 1.1

Worth Noting: Second-year starter who is shooting 71% from the field and posting career numbers across the board...Finished with 14 points and seven boards vs. No. 25 Illinois...Matched career high with 16 points on 8-of-9 shooting at No. 10 MSU...Posted 15 points, 10 rebounds and four steals vs. No. 13 Ohio State...Also had double-doubles vs. No. 18 Auburn (10 pts., 10 reb.) and at NC State (12 pts., 13 reb.)...Started NU's final 16 games of 2020-21, averaging 5.9 ppg...Played in 30 games at Tennessee in 2018-19 as the Volunteers reached the NCAA Sweet 16...Helped Volunteers to an SEC title in 2017-18... Played at Sunrise Christian..MOKAN Elite AAU teamamtes with Trae Young and Michael Porter Jr.

Career Bests (includes Tennessee): Pts: 16 (2x) | Reb: 13 | Ast: 6 | Bl: 3 | St: 4

THE UNIVERSITY OF NEBRASKA-LINCOLN CURRENTLY REQUIRES A FACE COVERING IN ALL INDOOR SPACES.

#### **NATIONAL POLLS**

#### **ASSOCIATED PRESS (JAN. 10)**

No	Team (1st)	Record	Points	Prev.
1	Baylor (61)	15-0	1,525	1
2	Gonzaga	12-2	1,440	4
3	UCLA	10-1	1,376	5
4	Auburn	14-1	1,193	9
5	USC	13-0	1,152	7
6	Arizona	12-1	1,144	8
7	Purdue	13-2	1,139	3
8	Duke	12-2	1,130	2
9	Kansas	12-2	1,031	6
10	Michigan State	13-2	1,011	10
11	Houston	14-2	949	12
12	LSU	14-1	889	21
13	Wisconsin	13-2	784	23
14	Villanova	11-4	682	19
15	Iowa State	13-2	648	11
16	Ohio State	10-3	510	13
17	Xavier	12-2	453	22
18	Kentucky	12-3	438	16
19	Texas Tech	11-3	373	25
20	Seton Hall	11-3	342	24
21	Texas	12-3	282	14
22	Tennessee	10-4	277	18
23	Providence	14-2	250	16
24	Alabama	11-4	237	15
25	Illinois	11-3	208	NR

Others receiving votes: Oklahoma 122, Loyola Chicago 96, Miami (FL) 65, West Virginia 20, Connecticut 17, Indiana 12, Colorado State 10, San Diego State 9, Davidson 5, BYU 2, Iowa 2, San Francisco 2

#### **USA TODAY COACHES (JAN. 10)**

No	Team (1st)	Record	Points	Prev.
1	Baylor (32)	15-0	800	1
2	Gonzaga	12-2	735	4
3	UCLA	10-1	702	5
4	Auburn	14-1	615	9
5	Purdue	13-2	606	3
6	Arizona	12-1	601	7
7	USC	13-0	595	8
8	Duke	12-2	590	2
9	Michigan State	13-2	558	10
10	Kansas	12-2	553	6
11	Houston	14-2	431	14
12	Louisiana State	14-1	399	21
13	Wisconsin	13-2	391	23
14	Villanova	11-4	380	15
15	Ohio State	10-3	312	12
16	Iowa State	13-2	305	11
17	Kentucky	12-3	272	13
18	Seton Hall	11-3	219	22
19	Texas Tech	11-3	210	25
20	Providence	14-2	191	17
21	Xavier	12-2	190	24
22	Texas	12-3	154	16
23	Tennessee	10-4	131	18
24	Illinois	11-3	108	NR
25	Alabama	11-4	105	20

Others receiving votes: Miami (Fla.) 75; Colorado St. 64; Oklahoma 39; Loyola-Chicago 34; Connecticut 13; Indiana 6; Davidson 6; Brigham Young 5; West Virginia 4; Belmont 1.

# **BIG TEN STANDINGS (AS OF JAN. 15)**

Team	B1G	Pct.	Overall	Pct.
Illinois	6-0	1.000	13-3	0.813
Wisconsin	5-1	0.833	14-2	0.875
Michigan State	5-1	0.833	14-3	0.824
Ohio State	4-2	0.667	10-4	0.714
Rutgers	4-2	0.667	10-6	0.625
Purdue	3-2	0.600	14-2	0.875
Indiana	3-3	0.500	12-4	0.750
Penn State	3-3	0.500	8-6	0.571
lowa	2-3	0.400	12-4	0.750
Northwestern	2-4	0.333	9-6	0.600
Michigan	1-3	0.250	7-7	0.500
Minnesota	1-4	0.200	10-4	0.714
Maryland	1-5	0.167	9-8	0.529
Nebraska	0-7	0.000	6-12	0.333

#### **Upcoming Schedule/Results**

Date	Matchup or Result	Time
Jan. 8	* Purdue 74, Penn State 67	
	* Rutgers 93, Nebraska 65	
	Michigan State at Michigan	ppd.
Jan. 9	* Indiana 73, Minnesota 60	
	* Maryland 69, Wisconsin 70	
	*Ohio State 95, Northwestern 87	
Jan. 11	* Rutgers 49, Penn State 66 * Illinois 81, Nebraska 71 Purdue at Michigan	ppd.
Jan. 12	* Michigan State 71, Minnesota 69 * Maryland 94, Northwestern 87	
Jan. 13	* Wisconsin 78, Ohio State 68 * Indiana 74, Iowa 83	
Jan. 14	* Purdue 92, Nebraska 65 * Illinois 68, Michigan 53	
Jan. 15	* Michigan State 62, Northwestern 64 * Maryland 59, Rutgers 70	
Jan. 16	Penn State at Ohio State	11 a.m.
	Iowa at Minnesota	6 p.m.
Jan. 17	Purdue at Illinois	11 a.m.
	Indiana at Nebraska	5 p.m.

		BY THE	NUMBERS		
Nebraska Cornhuskers			Indiana Hoosiers		
2021-22 Team Statistics (Recor	d: 6-12, 0-7)		2021-22 Team Statistics (Reco	rd: 12-4, 3-3 Big	Ten)
Category	Nebraska	OPP	Category	Indiana	OPP
SCORING	1322	1425	Scoring	1198	995
Points per game	73.4	79.2	Points per game	74.9	62.2
Scoring margin	-5.7	-	Scoring margin	+12.7	-
FIELD GOALS-ATT	476-1097	515-1171	Field goals-att	436-909	344-9578
Field goal pct	.434	.440	Field goal pct	.480	.359
3 POINT FG-ATT	127-430	177-491	3 point fg-att	106-305	108-371
3-point FG pct	.295	.360	3-point FG pct	.348	.291
3-pt FG made per game	7.1	9.8	3-pt FG made per game	6.6	6.8
FREE THROWS-ATT	243-344	218-318	Free throws-att	220-323	199-261
Free throw pct	.706	.686	Free throw pct	.681	.762
F-Throws made per game	13.5	12.1	F-Throws made per game	13.8	12.4
REBOUNDS	615	779	Rebounds	639	520
Rebounds per game	34.2	43.3	Rebounds per game	39.9	32.5
Rebounding margin	-9.1		Rebounding margin	+7.4	-
ASSISTS	244	275	Assists	253	149
Assists per game	13.6	15.3	Assists per game	15.8	9.3
TURNOVERS	231	276	Turnovers	230	195
Turnovers per game	12.8	15.3	Turnovers per game	14.4	12.2
Turnover margin	+2.5	-	Turnover margin	-2.2	-
Assist/turnover ratio	1.1	1.0	Assist/turnover ratio	1.1	0.8
STEALS	141	131	Steals	88	138
Steals per game	7.8	7.3	Steals per game	55.5	8.6
BLOCKS	52	64	Blocks	89	46
Blocks per game	2.9	3.6	Blocks per game	5.6	2.9

#### **ABOUT INDIANA**

Indiana comes into Monday's matchup with a 12-4 mark following a 83-74 loss at lowa Thursday evening. The Hoosiers led 48-41 at halftime, but was outscored 42-26 after the break. Trayce Jackson-Davis had 18 points and 11 rebounds to lead four Hoosiers in double figures, but 23 IU turnovers led to 34 lowa points. Indiana is 11-0 at home, but just 1-4 away from home, including 0-3 in Big Ten road games.

Former Indiana All-American Mike Woodson is in his first season at the helm of the Hoosier program. Woodson returns to his alma mater after coaching in the NBA since 1996. Woodson spent eight-plus seasons as an NBA head coach, guiding the Atlanta (2004-10) and the New York Knicks (2012-2014). He guided his teams to a trio of Eastern Conference semifinal appearances (2009, 2010, 2013) during head coaching tenure. Woodson was the 1980 Big Ten player of the Year before playing 11 seasons in the NBA.

The Hoosiers have been one of the Big Ten's top defensive clubs, holding opponents to 36 percent shooting, including 29 percent from 3-point range. The Hoosiers also out-rebound opponents by more than seven caroms per game. Jackson-Davis is one of the Big Ten's premier players, as he leads IU in scoring (19.3 ppg) on 61 percent shooting, rebounding (8.9 rpg) and blocked shots (3.1 bpg). Race Thompson gives the Hoosiers another veteran frontcourt post, as he averages 10.9 points and 7.6 rebounds per game. All five Hoosier starters average at least 7.0 ppg.

Nebraska and Indiana meet for the 25th time on Monday and the 16th time since the Huskers joined the Big Ten in 2011-12. Indiana leads the all-time series, 17-7, but

#### SERIES AT A GLANCE

- All-time: Indiana leads, 17-7
- In Lincoln: Indiana leads, 7-4

At Pinnacle Bank Arena: Indiana leads, 4-2

• In Bloomington: Indiana leads, 8-3

At Assembly Hall: Indiana leads, 5-3

- In Indianapolis (Hoosier Classic): Indiana leads, 1-0
- In Big Ten Conference games: Indiana leads, 8-6
- In Big Ten Tournament games: Indiana leads, 1-0

#### **Husker-Hoosier Superlatives**

- Most consecutive wins (year ended): Nebraska 3 (2016-19); Indiana 7 (1937-1982)
- Most points scored: Nebraska, 90, at Bloomington, Ind., Dec 16, 2019; Indiana 97, at Bloomington, Ind., Dec. 21, 1974
- Highest combined score: 186, Indiana 96, Nebraska 90 (OT), at Bloomington, Ind., Dec. 13, 2019
- Biggest winning margin: Nebraska, 20, at Lincoln, Neb., Feb. 6, 1920; Indiana, 37, at Bloomington, Ind. Dec. 21, 1974

#### RECENT MEETINGS (SINCE NU JOINED BIG TEN)

Date	Site	Rankings	Result	Neb.	Ind.
1-18-12	Н	-/11	W	70	69
2-13-13	Α	-/1	L	47	76
1-30-14	Н	-/-	W	60	55
3-5-14	Α	-/-	W	70	60
12-31-14	Н	-/-	L	65	70
1-2-16	Н	-/-	L	69	79
2-17-16	Α	-/22	L	64	80
12-28-16	Α	-/16	W	87	83
2-20-18	Н	-/-	W	66	57
1-14-19	Α	-/24	W	66	51
12-13-19	Α	-/-	L (OT)	90	96
1-18-20	Н	-/-	L	74	82
3-11-20	N	-/-	L	64	89
1-10-21	Н	-/-	L	76	84
12-4-21	Α	-/-	L	55	68

the Huskers are 6-9 against the Hoosiers since NU joined the Big Ten (6-8 regular season; 0-1 Big Ten Tournament). Nebraska looks to snap a five-game losing streak to the Hoosiers dating back to the start of the 2019-20 season.

India	na Starters		2021-22 Stats								
No.	Name	Pos.	Yr.	Ht.	Wt.	G/GS	PPG	RPG	Other		
0	Xavier Johnson	G	Jr.	6-3	200	16/16	9.6	3.8	4.1 apg		
45	Parker Stewart	G	Jr.	6-5	202	16/15	7.7	2.3	.458 3-pt. Pct		
12	Miller Kopp	F	Jr.	6-7	220	16/16	7.1	2.8	1.4 apg		
25	Race Thompson	F	Jr.	6-8	235	16/16	10.9	7.6	2.0 apg		
23	Trayce Jackson-Davis	F	So.	6-9	245	16/16	19.3	8.9	3.1 bpg		

#### **CAREER TOTALS VS. INDIANA**

Player	GP-GS	Min-Avg	FG-FGA	Pct	3FG-FGA	Pct	FT-FTA	Pct	Off	Def	Tot	Avg	PF	Α	TO	Blk	Stl	Pts	Avg
Wilcher	1-0	24-24.0	1-4	.250	1-4	.250	0-0	.000	0	3	3	3.0	0	1	2	0	1	3	3.0
Verge Jr.	1-1	33-33.0	6-13	.462	1-2	.500	2-2	1.000	0	5	5	5.0	3	3	6	0	0	15	15.0
B. McGowens	1-1	33-33.0	3-14	.214	1-5	.200	1-1	1.000	0	5	5	5.0	3	1	3	0	1	8	8.0
Webster	3-1	65-21.6	10-26	.385	5-10	.500	3-4	.750	0	4	4	1.3	1	5	5	0	3	28	9.3
Walker	2-2	50-25.0	9-12	.750	0-0	.000	0-1	.000	3	4	7	3.5	7	1	4	1	4	18	9.0
Mayen	2-2	39-19.5	6-13	.461	5-11	.454	0-0	.000	1	7	8	4.0	6	1	1	0	0	17	8.5
T. McGowens	1-1	37-37.0	3-10	.300	0-2	.000	4-5	.800	1	5	6	6.0	3	6	1	0	2	10	10.0
Edwards	1-0	1-1.0	0-0	.000	0-0	.000	0-0	.000	0	0	0	0.0	0	0	0	0	0	0	0.0
Tominaga	1-1	22-22.0	2-7	.286	1-5	.200	0-0	.000	0	3	3	3.0	1	0	0	0	1	5	5.0
Breidenbach	1-0	17-17.0	2-3	.667	0-1	.000	1-1	1.000	0	4	4	4.0	4	0	0	1	0	5	5.0
Andre	2-0	16-8.0	1-2	.500	0-0	.000	0-0	.000	1	2	3	1.5	1	1	2	0	2	2	1.0

POSTGAME NOTES AT PURDUE

reach 1.000 for his career.

Auburn and Ohio State.

led NU in scoring.

•-Alonzo Verge Jr. reached double figures for the 14th time

this season. He now has 981 career points and needs 19 to

•-C.J. Wilcher finished with 10 points, the 14th double-

topping his previous season high of seven against both

•-Keisei Tominaga reached double figures for the seventh

time this year with 11 points. It was the third time he has

•-Derrick Walker Jr. finished with eight points in 20 minutes

from the field, marking the first time since Nov. 16, he had

at least one field goal attempt and shot under 50 percent.

•-Nebraska falls to 0-5 against ranked teams, including four

 Kobe Webster matched his Nebraska high with five assists, as he had five two other times since transferring

before fouling out. It snapped a streak of five straight

ranked opponents in the last five games.

games scoring in double figures. Walker finished 3-of-8

figure effort from a Husker off the bench this year.

•-Lat Mayen set a season high with eight rebounds,

#### **LAST TIME OUT**

Keisei Tominaga's 11 points led three Huskers in double figures, but Nebraska was not able to overcome a slow start in a 92-65 setback at No. 7 Purdue on Jan. 14.

Tominaga had a team-high 11 markers, while Alonzo Verge Jr. and CJ Wilcher added 10 each for the Huskers, who shot 45.6 percent from the field, but committed 17 turnovers which led to 28 Purdue points. Kobe Webster matched his Nebraska career-high with five assists while Lat Mayen led NU with a season-high eight rebounds.

Zach Edey led all scorers with 22 points on 9-of-12 shooting to pace four Purdue players in double figures. In all, the Boilermakers shot 49.2 percent from the field and got to the foul line 29 times. Jaden Ivey had 17 points and five assists while Caleb Furst and Trevion Williams chipped in 10 points apiece for the winners.

Nebraska got into foul trouble early in the first half and Purdue took advantage, taking an early 23-4 lead. The Huskers battled back and pulled to within 40-27 after a 3-pointer from Verge, but Purdue ran off six straight points and led 48-33 after Wilcher's buzzerbeating 3-pointer. Nebraska would get within 16 on two

occasions in the second half, the last at 57-41 with just under 15 minutes remaining, but Purdue put the game away with a 15-2 run to stretch the lead.

#### **WORTH NOTING**

- Monday's matchup will be the second time in Big Ten history that two former NBA coaches will square off in a Big Ten game, as the first time was the Dec. 4 matchup in Bloomington. Indiana's Mike Woodson and Fred Hoiberg both spent significant time in the NBA, but their head coaching careers did not overlap. Hoiberg and Woodson are just two of nine former NBA coaches on the Division I sidelines this year.
- Nebraska's Trey McGowens and Indiana's Xavier Johnson were teammates at Pitt for two seasons (2018-20). Johnson originally signed with Nebraska in 2017, but decommitted from the Huskers in the spring of 2018 and eventually signed with Pitt. McGowens returned to practice on Jan. 12, and could make his first appearance since Nov. 16 against the Hoosiers on Monday.
- Derrick Walker Jr. is one of only six players nationally averaging double figures while shooting at least 70 percent from the field as of Jan. 15. Walker is shooting 70.9 percent from the field this season, which is on pace to break NU's single-season mark. Walker had shot 50 percent in 13 of the last 14 games before being held to 3-of-8 shooting at Purdue on Friday.

The last Huskers to shoot at least 60 percent and average double figures were Kimani Ffriend and Steffon Bradford in 2000-01.

• Alonzo Verge Jr. enters the Indiana game with 981 points at the college level and needs only 19 to reach 1,000 for his career. Verge has averaged 14.2 ppg in his two-plus seasons at the college level.

When he reaches 1,000 career points, Verge would be the fourth current Husker to reach that plateau, joining Kobe Webster, Trey McGowens and Trevor Lakes.

NCAA PLAYE	RS W/ 10.0 PF	PG/70% FC	PCT.
Player	School	FG Pct.	PPG
Zach Edey	Purdue	.713	15.4
Derrick Walker	Nebraska	.709	10.1
Ryan Kalkbrenner	Creighton	.710	12.3
Kris Bankston	Norfolk State	.778	11.8
John Harrar	Penn State	.701	11.1
Precious Ayah	Miami (OH)	.725	10.1

<b>CAREER 1,000-POINT SCORERS</b>
Player Career Points
Kobe Webster1,738
Trey McGowens1,071
Trevor Lakes

Alonzo Verge's three games with 10+ assists tie for fifth nationally, and matches the most by any power conference player in 2021-22 (also Kentucky's Sahvir Wheeler and Kansas State's Marquis Nowell) as of Jan. 15. Verge never had 10+ assists in his two seasons at Arizona State.

# TOP-10 PINNACLE BANK ARENA CROWDS

No.	Attend.	Opponent	Date
1.	15,998	Wisconsin	March 9, 2014
2.	15,991	Penn State	Feb. 25, 2018
3.	15,987	Tennessee-Martin	Nov. 28, 2014
4.	15,978	Northwestern	March 1, 2014
5.	15,952	lowa	Jan. 27, 2018
6.	15,950	Creighton	Dec. 8, 2018
7.	15,949	Arkansas State	Dec. 14, 2013
8.	15,946	South Dakota State	Nov. 15, 2019
9	15,945	Minnesota	Jan. 26, 2014
10.	15,939	Creighton	Nov. 16, 2021

#### **RECORD AT PINNACLE BANK ARENA**

Season	Wins	Losses	Pct.
2013-14	15	1	.938
2014-15	10	6	.625
2015-16	10	8	.556
2016-17	8	8	.500
2017-18	16	1	.941
2018-19	13	5	.722
2019-20	5	11	.313
2020-21	6	9	.400
2021-22	6	6	.500
Totals	89	55	.618

#### **2021-22 MISC. STATS**

<b>TEAM LEADERS Double-Figure Scoring Games:</b>
10+ Rebounding Games: Walker-3; Verge-1; B. McGowens-1
10+ Assist Games: Verge-3
Double-Doubles: Verge-4; Walker-3; B. McGowens-1
Triple-Doubles:None
<b>20-Point Games:</b> B. McGowens-4; Verge-4; Webster-1; Tominaga-1
<b>30-Point Games:</b> Verge-1
40-Point Games: None
Games Leading NU in Scoring:*Verge-6; B. McGowens-6; Webster-1; Walker-2; Tominaga-3; Wilcher-1
<b>Games Leading NU in Rebounding:*</b> B. McGowens-7; Walker-8 Verge-6; T. McGowens-1; Mayen-3; Webster-1
Games Leading NU in Assists:*Verge-16; Webster-2; Wilcher-1; B. McGowens-1; Walker-1
Games Leading NU in Blocks*Walker-13; Mayen-5 B. McGowens-4; Breidenbach-2; Verge-2; Wilcher-1; Andre-3; Lakes-1

Games Leading NU in Steals....... Verge-7; Wilcher-3; Webster-4; T. McGowens-1; Tominaga-4; B. McGowens-4; Breidenbach-2; Walker-5; Andre-4

#### **HUSKER DOUBLE-DOUBLES IN 2021-22**

		1
Player	Opponent	Double-Double
McGowens	Southern	18 pts./11 reb.
Verge	at NC State	25 pts/11 asst.*
Verge	Tennessee St.	18 pts./10 asst.
Verge	Western Illinois	26 pts./13 reb.
Verge	Kennesaw State	16 pts./12 asst.
Walker	at NC State	12 pts./13 reb.
Walker	vs. No. 18 Auburn	10 pts./10 reb.
Walker	vs. No. 13 Ohio State	15 pts./10 reb.
*-Verge was one	e rebound shy of a triple double	

#### 2021-22 MBB QUICK FACTS

#### **UNIVERSITY INFO**

Location	Lincoln, Neb.
Founded	1869
Enrollment	24,431
Nickname	Cornhuskers, Huskers
Colors	Scarlet & Cream
Affiliation	NCAA Division I
Conference	Big Ten Conference
Home Arena	Pinnacle Bank Arena
Capacity/Year Opened	15,000/2013
Chancellor	Ronnie Green
Faculty Rep	Scott M. Fuess Jr.
Vice Chancellor, Director of Athletic	cs Trev Alberts
Athletic Dept. Phone	(402) 472-4224
Assistant A.D./Ticketing	Holly Adam
Ticket Office Phone(402) 47	2-3111 or 1-800-8BIGRED
Website	Huskers.com

#### **BASKETBALL HISTORY**

First year of basketball	1896-97
Regular-season conference titles (last)	7 (1950)
Postseason conference titles (last)	1 (1994)
All-time postseason appearances	26
All-time postseason record	24-25
NCAA Appearances (last)	7 (2014)
NIT Appearances (last)	19 (2019)

#### **BASKETBALL STAFF**

DASKLIDALLSIAFF	
Head Coach	Fred Hoiberg
Alma Mater (Year)	lowa State (1995)
Record at Nebraska	20-57 (3rd season)
Overall Coaching Record	135-113 (8th season)
Assistant Coaches Matt	Abdelmassih (3rd season)
·	Armon Gates (4th season)
	Nate Loenser (1st season)
Special Assistant to the Head Coach	Doc Sadler (3rd season)
Director of Men's Basketball	
Strength & Conditioning	Kurt Joseph
Director of Operations	Luca Virgilio
Asst. Director of Operations	Sheryl Burbach
Video Coordinator	Matt Holt
Director of Player Development B	ertram "Buzzy" Caruthers
Recruiting Coordinator	Athan Katsantonis
NAPL Director	Chris Bach
Sports Psychologist	Brett Woods
Graduate ManagersHallice (	Cooke & Keenan Holdman
Assistant Athletic Trainer	R.J. Pietig
Equipment Manager	Pat Norris

#### 2021-22 TEAM INFORMATION

Head Coach	Fred Hoiberg
2020-21 Record	7-20 (6-9 H, 1-10 A, 0-1 N)
Big Ten Record (Finish)	3-16 (14th)
Big Ten Championship	0-1; lost to Penn State, 66-72
Postseason	None
Starters Returning/Lost	3/2
Lettermen Returning/Lost	7/7
Scholarship Newcomers	8

#### **COMMUNICATIONS INFORMATION**

Associate A.D./Communications	Voith Mann
ASSOCIATE A.D./Communications	Keitii iviaiiii
Office Phone	(402) 472-2263
Sr. Assoc. Director/MBB Contact	Shamus McKnight
Office/Cell Phone(402)	472-7772/ (402) 540-0268
E-Mail	smcknight@huskers.com
Press Row Phone	(402) 904-5925
<b>Communications Mailing Address</b>	P.O. Box 880123,
800 Stadium Driv	ve, Lincoln, NE 68588-0123

#### **MEDIA WEBSITE**

Media can access Nebraska's media site for headshots, press conference video and more.

Huskers.com/media

# 70/70

Derrick Walker is one of just eight players nationally shooting better than 70 percent from the field and from the free throw line as of Jan. 14. He is the only player in the group averaging at least 7.5 points per game.

18

- Nebraska's 15 3-pointers against Kennesaw State on Dec. 22, were not only a season high, but marked just the sixth time since 1990 that Nebraska hit at least 15 3-pointers in a game. It was NU's highest total since Nov. 6, 2018.
- Nebraska players have combined for eight double-doubles (Verge-4; Walker-3; B. McGowens-1) this season after just having three in 2020-21. The last time NU had 10 double-doubles as a team in a season was 2007-08 (17). In all, NU has six players who have had at least one double-double in their respective careers (Trevor Lakes-2; Kobe Webster-1; Lat Mayen-1).
- Nebraska guard Bryce McGowens ranks third nationally among all true freshmen in scoring at 15.5 points per game. McGowens is one of only three true freshmen nationally averaging at least 15 points per game as of Jan. 15.

McGowens, who leads all Big Ten freshmen in scoring and is second in rebounding, is on pace to break NU's freshman single-season scoring mark (15.5, Joe McCray, 2004-05).

• Nebraska has produced a total of ten 20-point efforts this season (Bryce McGowens-4; Alonzo Verge Jr.-4; Kobe Webster-1; Keisei Tominaga-1). Last season, NU had just 12 20-point efforts in 27 contests. McGowens' four 20-point games this season already ranks fourth all-time among Husker freshmen and is the most by any NU freshman since Joe McCray had a school-record 10 in 2004-05.

# 16 North Carolina A&T Dec. 19, 2005 15 Kennesaw State Dec. 22, 2021 15 at Texas Jan. 19, 2002 15 Mississispipi Valley State Nov. 6, 2018 15 vs. Miami Dec. 30, 2006

MOST 3-POINTERS BY NU SINCE 1990

Feb. 24, 2002

Opponent

Kansas

#### NCAA TRUE FRESHMAN SCORING LEADERS (AS OF JAN. 15)

COCKING ELABERO (ACCIDANTIO)		
Name, School	PPG	
Paolo Banchero, Duke	17.9	
Jabari Smith, Auburn	16.1	
Bryce McGowens, Nebraska	15.5	
	Name, School Paolo Banchero, Duke Jabari Smith, Auburn	

20-PT. GAMES BY NU FRESHMEN			
No.	Name	20+ Games	Year
1.	Joe McCray	10	2004-05
2.	Jerry Fort	6	1972-73
3.	Dave Hoppen	5	1982-83
4.	Bryce McGowen	s 4	2021-22
5.	Five Players	2	

- Alonzo Verge Jr.'s 16-point, 12-assist performance against
  Kennesaw State on Dec. 22 marked the eighth points-assist double-double by a Husker in Fred Hoiberg's two-plus
  seasons at Nebraska (Cam Mack-4; Dalano Banton-1; Alonzo Verge Jr.-3). Over the previous 30 years (1989-90
  to 2018-19), it occurred just five times. Verge is only the second Husker to have multiple points-assists doubledoubles in the same season since 1990.
- Alonzo Verge Jr. has become more of a playmaker during his time at NU. He is second in the Big Ten with 5.6 assists per game after averaging 2.9 assists per game during his two-year career at Arizona State. Verge has three games with 10+ assists as of Jan. 11, while the rest of the conference has combined for five. Verge's 5.6 assists per game ranks 24th nationally as of Jan. 15.
- Nebraska has been opportunistic on the defensive end, forcing a Big Ten high 15.3 turnovers per game as of Jan. 15. NU ranks second in steals (7.8 spg) and ranks fourth in turnover margin (+2.5 per game). NU has 10-or-more steals five time this season, including

TRACKING VERGE			
Tenure (Schools)	APG	Asstto-TO Ratio	
2019-21 (ASU)	2.94	1.3-to-1	
2021-22 (Neb.)	5.61	1.6-to-1	

#### **TOP-25 NATIONALLY IN ASSISTS/GM UNDER HOIBERG** Player APG NCAA Rk. Year 2010-11 Diante Garrett (ISU) 6.1 11 2013-14 Deandre Kane (ISU) 5.9 18 6.4 14 2019-20 Cam Mack (NEB) 2021-22 Alonzo Verge Jr. (NEB) 5.6 24

- Second-year freshman C.J. Wilcher has become an effective scoring option off the bench in recent weeks. Over his last eight games, the 6-foot-5 guard is averaging 10.1 points per game while shooting 55 percent from the floor and 50 percent from 3-point range. Wilcher has five double-figure games in that span.
- Nebraska added a player over the break as Denim Dawson enrolled for the start of the spring semester. Dawson is a 6-foot-6 wing who attended Southern California Academy as a postgrad. He played at Orange Lutheran in 2020-21, averaging 16 points and five rebounds per game as the school reached the California Division 2AA CIF-SS quarterfinals last spring. Dawson, who started practicing on Dec. 29, is expected to redshirt this season.
- Nebraska's 2021-22 roster features a trio of college graduates in Derrick Walker, Alonzo Verge Jr. and Kobe Webster. Walker became the first member of his family to get a degree when he graduated in May of 2021, while Webster (2020, Western Illinois) and Verge (2021, Arizona State) came to Nebraska as graduate transfers.

#### "GOOD THINGS HAPPEN WHEN WE PLAY THROUGH DERRICK"

Fred Hoiberg understands the importance of having Derrick Walker on the floor for the Big Red, and Walker's play has been a focal point for the Huskers. Walker, who is in his third year at NU, has provided the Huskers a much-needed inside threat since becoming eligible last January.

The 6-foot-9 center is enjoying his best year in 2021-22, averaging 10.1 points, 6.2 rebounds, 1.3 assists, 1.1 blocks and 1.0 steals per game while shooting nearly 71 percent from the field. He is 10th in the Big Ten in blocks



Junior forward Derrick Walker is putting together one of the top shooting seasons in Nebraska basketball history. The 6-foot-9 forward is shooting 70.9 percent from the floor entering Friday's game at Purdue.

**WALKER MAKING BIG JUMPS** 

Pre 2021-22\*

80

2.3

.588

.379

2.3

0.3

4

0

\*-Includes Tennessee (2017-19) and Nebraska (2020-21)

2021-22

10.1

.709

.703

6.2

1.1

11

#### HIGHEST FIELD GOAL PCT. IN SCHOOL HISTORY

Category

Scoring/Gm

Rebounds/Gm

Double-Doubles

**Double-Figure Games** 

Blocks/Gm

Games

FG Pct.

FT Pct.

No.	Player (Year)	Pct.
-	Derrick Walker (2021-22)	.709
1.	Larry Cox (1975-76)	.672
2.	Dave Hoppen (1984-85)	.646
3.	Kimani Ffriend (2000-01)	.623
4.	Dave Hoppen (1985-86)	.616
5.	Andre Smith (1979-80)	.611
6.	Steffon Bradford (2000-01)	.603
Min 5 FGA/GM		

per game and 20th in rebounds per game as of Jan. 15.

- Walker has played his best against NU's ranked opponents, averaging 12.6 points on 67 percent shooting, 6.4 rebounds, 2.2 assists and 1.8 steals per game in four contests.
- He joins lowa's Keegan Murray as the only two Big Ten players currently averaging more than 1.0 steal and 1.0 block per game.
- In the Huskers' loss to No. 25 Illinois, he finished with 14 points and seven rebounds, while helping to limit Kofi Cockburn to 8-of-18 shooting.
- He turned in a strong performance at No. 10 Michigan State on Jan. 5 with 16 points on 8-of-9 shooting to match his career high in points.
- Walker has been in double figures 11 times in NU's last 14 games, and he tied or set a career best in scoring in three straight games, including 16 points on 7-of-7 shooting against Tennessee State on Nov. 23.
  - He matched a school record with 15 consecutive made field goals from Nov. 21 to Nov. 27.
- Walker has three double-doubles since Dec. 1 including 12 points and 13 rebounds in a career-high 50 minutes in the four OT loss at NC State. In the loss at No. 18 Auburn, he had 10 points, 10 rebounds, four assists, two blocks and two steals. Walker's most recent double double came against No. 13 Ohio State on Jan. 2 when he had 15 points, 10 rebounds and four steals against the Buckeyes.

#### **SUPER MCGOWENS BROTHERS**

The high-flying duo of Trey and Bryce McGowens looks to be back together, as Trey is close to returning to action for the first time since suffering a broken bone in his right foot against Creighton on Nov. 16. The 2021-22 season marked the first time the brothers were on the same court together since they were kids and provided a number of early highlights.

- Bryce is 14th in the Big Ten in scoring at 15.5 ppg while grabbing 5.5 rebounds per game as of Jan. 15. He ranks among the B1G leaders in scoring, free throw percentage and minutes played.
- A three-time Big Ten Freshman of the Week (Nov. 15, Nov. 29, Dec. 20), he leads all conference rookies in scoring and is second in rebounding.
- He is the only Husker freshmen in either the Big 12 (1996-97 to 2010-11) or Big Ten (2011-12 to present) eras to be a three-time honoree as a freshman.
- McGowens has reached double figures in scoring 13 times, including four 20-point efforts. His most recent 20-point game was a 24-point, nine-rebound effort in the 40T loss at NC State on Dec. 1.

BRYCE AT A GLANCE		
Category	No.	B1G Rk,
Scoring	15.5	14th
FT. Pct.	.825	5th
Minutes	33.5	8th

NU FRESHMAN POINTS/GAME		
No.	Player (Year)	RPG
-	Bryce McGowens (2022)	15.5
1.	Joe McCray (2005)	15.5
2.	Jerry Fort (1973)	14.5
3.	Dave Hoppen (1983)	13.9

- McGowens saw his streak of seven double-figure efforts end at Purdue when he was held to nine points on 4-of-9 shooting from the field. It was the first time he was held out of double figures since Dec. 7 against Michigan.
- He collected his first career double-double on Nov. 21 against Southern with 18 points and 11 rebounds. McGowens also had four assists and two steals in 31 minutes.

Fred Hoiberg joined NBA Hall of Fame Coach Jack Ramsay as the only two coaches to coach a 4OT game at both the Division I and the NBA levels. Only 17 games in NBA history have gone at least four OTs.

Coach	NCAA 4OT	NBA 4OT
Hoiberg	12/1/2021 - NC State 104, Nebraska 100	12/18/2015 - Detroit 147, Chicago 144
Ramsey	3/25/1961 - St. Joe's 127, Utah 120	3/16/1984 - Chicago 156, Portland 155

#### **HUSKERS SIGN FOUR RECRUITS**

Nebraska Men's Basketball Coach Fred Hoiberg announced the signings of Denim Dawson, Blaise Keita, Jamarques Lawrence and Ramel Lloyd Jr. to National Letters-of-Intent during the fall signing period. The four-member group is rated among the top-35 classes nationally by Rivals and 247Sports and follows up a top-20 class the Huskers signed in 2021.

Player	Pos.	Ht.	Wt.	Hometown
Denim Dawson	G/F	6-6	180	San Bernardino, Calif.
Blaise Keita	F	6-11	240	Bamako, Republic of Mali
Jamarques Lawrence	G	6-4	180	Plainfield, N.J.
Ramel Lloyd Jr.	G	6-6	190	Woodland Hills, Calif.

#### **Denim Dawson**

- Attended Southern California Academy, but enrolled at Nebraska in December of 2021.
- Three-star recruit by both Rivals and 247Sports, and he is rated just outside the top-250 recruits nationally by 247Sports.
- Averaged 16 points and five rebounds per game for Orange Lutheran High School, which reached the Division 2AA CIF-SS quarterfinals last spring.

#### Blaise Keita (prounounced KAY-tuh)

- He is a four-star selection by Rivals and is ranked by 247Sports as the No. 3 junior college player in the 2022 recruiting class.
- Led Coffeyville CC to a 26-3 record and the school's first national title since 1962 last spring, averaging 10.5 points, 7.8 rebounds and 1.6 blocks per game.
- Was the Jayhawk Conference Freshman of the Year and a second-team all-region pick.
- Poured in a career-high 27 points on 13-of-16 shooting, and added nine rebounds and four blocks in Coffeyville's 108-99 victory over Cowley County CC in the NJCAA title game.

#### Jamarques Lawrence

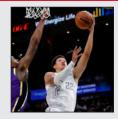
- Plays at Roselle Catholic, which is 15th in the Max Preps preseason Top 25.
- A three-star recruit by Rivals and 247Sports, which ranked him No. 232 nationally in the class of 2022.
- Averaged 13.6 points, 2.8 rebounds, 2.7 assists and 1.5 steals per game as a junior.

#### Ramel Lloyd Jr.

- Plays at Sierra Canyon High School, which is No. 1 in the Max Preps Preseason Top 25.
- Is a four-star recruit by ESPN and the No. 8 prospect in California, while being ranked in the top 150 by 247Sports.
- Averaged 16.9 points, 7.7 rebounds, and 5.1 assists per game as Sierra Canyon went 15-2 and lost in the Southern Section Open Division Finals in 2021.
- Selected Nebraska over Arkansas, Oregon, Arizona State and Georgetown.

#### **JUSKERS IN THE PROS**





Player (Years at NU)	Current Team League
Dalano Banton (2020-21)	Toronto RaptorsNBA
Isaiah Roby (2017-19)	OKC Thunder NBA
Overseas	
Player (Years at NU)	Current Team League
Kris Douse (2007)	BC MessLuxembourg
Sek Henry (2007-10)	DigonFrance
Ryan Anderson (2007-10)	Niagara Canada
Christian Standhardinger (2010-11)	BerangayPhillipines
Caleb Walker (2011-12)	NancyFrance
Jorge Brian Diaz (2010-12)	QuebradillasPuerto Rico
Ray Gallegos (2010-14)	DoradosMexico
Terran Petteway (2014-15)	Peristeri Greece
Shavon Shields (2013-16)	Olimpia MilanoItaly
Andrew White III (2015-16)	BuyukcekmeceTurkey
Tai Webster (2014-17)	ZalgrisLithuania
Jack McVeigh (2016-18)	Adelaide Australia
Duby Okeke (2018)	LeonesDominican Republic
Anton Gill (2017-18)	Corsarios Colombia
Evan Taylor (2017-18)	NurembergGermany
Glynn Watson Jr. (2016-19)	LavrioGreece
James Palmer Jr. (2018-19)	StaiPoland
Isaac Copeland Jr. (2018-19)	Yokohama Ex Japan
Dachon Burke Jr. (2019-20)	PrishtinaKosovo
Matej Kavas (2020)	LleidaSpain
Haanif Cheatham (2020)	Apollon Cyprus
Thorir Thorbjarnarson (2018-21)	Zwolle Nertherlands
Shamiel Stevenson (2021)	Metalac Siberia

#### **HOIBERG'S HUSKER TIES**

While Fred Hoiberg grew up in Ames and played his high school (Ames High School) and college basketball (Iowa State) there, he was born in Lincoln and has numerous ties to the city and to the University of Nebraska.

- Fred's father (Eric) and mother (Karen) both earned their undergraduate degrees from Nebraska in 1966. In fact, Eric earned his undergraduate degree, Master's degree, and Ph.D. in sociology from the university.
- His maternal grandfather was former Husker basketball coach Jerry Bush. Known as the "Big Bear of the Coliseum," Bush guided NU from 1955 to 1963, and directed two of the greatest upsets ever – a 43-41 victory over top-ranked Kansas and Wilt Chamberlain, and a 55-48 victory over No. 4 Kansas State and Olympian Bob Boozer during the 1957-58 campaign.
- His paternal grandfather (Otto) received his Master's Degree and Ph.D from Nebraska. He joined the faculty of the University of Nebraska in 1948, where he taught sociology and served as director of the community development program in the University of Nebraska Extension Division.
- Fred's son (Sam) is in his first season on the Husker basketball team after walking on. Fred and Sam are one of 20 father-son duos in Division I this season.

- He is just the second Husker freshman to ever put up multiple 25-point games, as he had 25 in the opener against Western Illinois and 29 in the win over Sam Houston. He joins Dave Hoppen, who accomplished the feat during the 1982-83 season (27 vs. K-State; 25 vs. Iowa State).
- As a high schooler, he totaled 2,341 points, including 285 3-pointers and was selected for the 2021 Iverson Classic. He was also selected to the Jordan Brand Classic, but the event was not held.
- Last season, he was the Gatorade South Carolina Player of the Year, averaging 21.6 points, 4.7 rebounds and 3.1 assists per contest for Legacy Early College and Coach BJ Jackson.
- Trey has been a proven performer throughout his career, as he has started 94 of 96 games at the college level for Pittsburgh and Nebraska and scored over 1,000 career points.
- Trey started the first three games and was averaging 6.3 points, 5.0 rebounds and 1.3 steals per game before suffering his injury midway through the first half against Creighton on Nov. 16. McGowens also drew the opponent's top perimeter defender and shared point guard duties. He helped limit Sam Houston's Demarkus Lampley, a returning first-team all-conference performer, to 2-of-14 shooting on Nov. 12.
- Last season, Trey averaged 10.7 points, 3.9 rebounds and 2.1 assists per game, while starting all 27 games. He reached double figures 17 times in 2020-21, including a season-high 20 points against No. 17 Michigan State.
  - The McGowens brothers are one of 15 brother combos on the same college roster this season.

#### **ZO TAKES THE POINT**

Alonzo Verge took over the point guard duties from 2021 NBA Draft pick Dalano Banton, and Verge has provided an immediate impact, averaging 14.0 points, 4.9 rebounds, 5.6 assists and 1.5 steals per game. The 6-foot-4 guard from Chicago ranks among conference leaders in both assists (second) and steals (sixth) as of Jan. 15.

- He has a 1.55-to-1 assist-to-turnover ratio after posting a 1.29-to-1 ratio in his two seasons at Arizona State.
- His 5.61 assists per game would rank fifth in school history, while only four players in school history have averaged at least 5.00 assists in a season.
- $\bullet$  Verge is seventh in the Big Ten with four double-doubles (vs. W. Illinois, vs. Tennessee State, at NC State and Kennesaw State).
- He nearly collected his fifth double-double of the season with 14 points and nine assists in the loss to No. 25 Illinois on Jan. 11
- He collected his fourth double-double of the year with 16 points and a career-high 12 assists in the win over Kennesaw State on Dec. 22

# **LOOKING AT ALONZO**

No.	B1G Rk,
14.0	20th
5.6	2nd
1.5	5th
.747	14th
4	7th
	14.0 5.6 1.5 .747

- He had his fourth 20-point effort of the season with 21 points, five assists, five rebounds and four steals in the loss to Kansas State on Dec. 19.
- Verge posted his second career 30-point game against Michigan on Dec. 7, as he had 31 points and eight boards. It was his first 30-point game since the 2019-20 season when he was at Arizona State.
- Verge nearly had a triple-double in the Huskers' epic game at NC State on Dec. 1 with 25 points, a career-high 11 assists and nine rebounds before fouling out in the fourth OT.
  - He led NU with 18 points and 10 assists in the Huskers' win over Tennessee State on Nov. 23.
- He posted his first collegiate double-double in the opener with 26 points the most points ever in a Husker debut - a career-high 13 rebounds and five assists.
- Verge was a combo guard during his two seasons at Arizona State, where he teamed with current Kansas guard Remy Martin in one of the highest scoring backcourts in the Pac-12.
- He averaged 14.0 points, 3.8 assists and 3.9 rebounds per game in 2020-21, ranking among the Pac-12 leaders in scoring (15th), assists (seventh), assist-to-turnover ratio (1.55-to-1, sixth), steals (1.2, 13th) and free throw percentage (.809, 13th).
- In his first season at ASU, he was the 2020 Pac-12 Sixth Man of the Year and an honorable-mention allconference pick after averaging 14.6 points per game, 3.5 rebounds, 2.3 assists and 1.4 steals per game.
- A two-time NJCAA All-American at Moberly Area (III.) CC, he ranked in the top three nationally in both scoring and assists in 2018-19. He tallied 1,086 points (30.9 ppg in 35 games), but also dished out 8.2 assists per game en route to first-team accolades.

#### **KEISEI FOR 3**

The addition of Keisei Tominaga has helped the Huskers' 3-point shooting. The 6-foot-2 guard is fourth on the team in scoring at 8.1 points per game while connecting on a team-high 33 3-pointers entering the Indiana game. He has also committed just six turnovers in 380 minutes this season.

Tominaga started slowly as he had just three points in his first three games, but is averaging 9.5 points per game on 42 percent shooting, including 39 percent from 3-point range in NU's last 14 games dating back to Nov. 19. He has seven double-figure games in that stretch, including a career-high 23 points against South Dakota on Nov. 27 and 18 points in the win over Kennesaw State on Dec. 22. Tominaga had a team-high 11 points on 4-of-5 shooting in the loss at No. 7 Purdue on Jan. 14.

Last summer, Tominaga represented Japan in 3x3 basketball in the Tokyo Olympics, helping Japan reach the medal round. He finished third among all players in scoring (6.9 ppg), fourth in 1-point shooting (74 percent) and seventh in 2-point shooting (36 percent). He was one of only two active NCAA players to play in the Olympics, joining Virginia's Francisco Caffaro, who played for Argentina in men's basketball.



#### **FILLING UP THE VAULT IN 2021-22**

With no fans allowed in 2020-21, Nebraska missed out on the fan support which has ranked among the nation's best since opening Pinnacle Bank Arena in August of 2013. From 2013-14 to 2020-21, Nebraska annually ranked in the top 15 nationally in average attendance, averaging sellout crowds in the 15,000-seat arena.

Two years ago, the Huskers established a single-season record with an average of 15,605 fans per game despite posting a 7-25 record. That set NU's single-season record, breaking the mark of 15,569 per game set during the 2014-15 season. Nebraska was one of nine schools in the country to average 15,000+ fans per contest from 2013-14 to 2019-20, joining Kentucky, Syracuse, Louisville, North Carolina, Wisconsin, Indiana, Kansas and Creighton.

#### FOUR OT THRILLER AT NC STATE

Nebraska's four-overtime game at NC State on Dec. 1, was one for the record books. The four OT game matched Nebraska's school record set in 1979 and was the longest Big Ten game in at least a decade. It tied for the second-longest Division I game in the past 10 seasons, trailing only a five OT game between Louisville and Notre Dame on Feb. 9. 2013.

- It was the longest game in Big Ten/ACC Challenge history, but was one of three OT games in the 2021 challenge. The Big Ten won the challenge, 8-6, with three of the six losses coming in overtime.
  - It marked only the eighth time in school history where both teams scored over 100 points.
- The 100 points NU scored marked the 44th 100-point game in school history, but only the fifth time that NU scored 100 points and lost.
- Nebraska had a pair of double-doubles from Alonzo Verge (25 points/11 assists) and Derrick Walker (12 points, 13 rebounds). Verge (assists) and Walker (rebounds) both set personal bests on their way to double-doubles.

# **HUSKER INJURY UPDATE**

The Huskers have a trio of scholarship players out with injuries. The most recent was Trevor Lakes, as he will be out indefinitely because of a lingering shoulder injury. Lakes, who underwent surgery on his right shoulder last March, managed the injury throughout the year, but had a recent setback. He had played in eight games, most recently at Rutgers on Jan. 8

Wilhelm Breidenbach underwent season-ending leg surgery on Dec. 22 for an injury suffered in Nebraska's game against Michigan. Breidenbach, a 6-foot-10, 227-pound forward from Rancho Santa Margarita, Calif., had played in each of Nebraska's first 10 games, averaging 3.7 points, 2.7 rebounds and 1.0 steals per game.

Trey McGowens has been out since undergoing surgery on Nov. 17 to repair a broken fifth metatarsal in his right foot. He has not played since suffering the injury on Nov. 16 against Creighton, but returned to practice on Jan. 12, and could play this week. McGowens had started all 30 games since transferring to Nebraska prior to the 2020-21 campaign. He ranked second on the team in both scoring (10.7 ppg) and assists (2.3 apg) in 2020-21.

#### NU GRADUATION SUCCESS RATE HITS ALL-TIME HIGH OF 95 PERCENT

Nebraska student-athletes have posted a 95 percent NCAA Graduation Success Rate (GSR), continuing the Huskers' long tradition of being a national leader in the classroom. The NCAA released its GSR scores on Dec. 2, with Nebraska improving its GSR for the 11th straight year.

- The 95 percent GSR rate for all student-athletes ranks third among 14 Big Ten schools. On the national scale, Nebraska's GSR is tied for 10th out of 130 FBS institutions. The 95 percent GSR rate marks the 11th straight year Nebraska has increased its GSR.
- The Husker men's basketball program achieved a 100 percent GSR for the second straight season and was one of 13 Husker programs to post a 100 GSR in the latest rankings. NU was one of five Big Ten teams with a perfect GSR this year.

#### **HUSKER RECRUITING CLASS SEEING STARS**

The Huskers brought one of the nation's top recruiting classes to campus this fall. The class is ranked as high as 13th by ESPN as well as 18th by 247Sports and 21st by Rivals and is the third-highest ranked class in the Big Ten.

Nebraska's five signees are headlined by five-star Bryce McGowens and four-star recruit Wilhelm Breidenbach, both of whom were top-100 recruits. McGowens was a consensus top-25 recruit who played in the Iverson Classic and was selected to the Jordan Brand team. NU rounded out the class with junior college All-American Keisei Tominaga and freshmen Oleg Kojenets and Quaran McPherson.

#### **WORLDWIDE HUSKERS**

NU's roster has had an international flavor in recent seasons and that trend will continue in 2021-21. Four Huskers hail from overseas, including Eduardo Andre (London, England), Oleg Kojenets (Kaunas, Lithuania), Lat Mayen (Adelaide, Australia) and Keisei Tominaga (Moriyama Nagoya Aichi, Japan). In three seasons under Hoiberg, NU has had players on its roster from a host of countries, including Australia, Canada, England, France, Iceland and Slovenia.

#### INTERNATIONAL FLAVOR

Player	Hometown
Eduardo Andre	London, England
Oleg Kojenets	Kaunas, Lithuania
Lat Mayen	Adelaide, Australia
Keisei Tominaga	

# RED CARPET EXPERIENCE EXPANDS TO MEN'S BASKETBALL

Nebraska Athletics announced that the Red Carpet Experience will expand for men's basketball for select games during the 2021-22 season. The program provides an opportunity for underserved youth across the state of Nebraska to receive complimentary tickets and experience Husker game days. For men's basketball, the upcoming Red Carpet Experience games are scheduled for Jan. 29 (Rutgers) and Feb. 5 (Northwestern).

Fans can participate in one of two ways

- Log in to their ticket accounts on huskers.com/myaccount and select Return for selected Red Carpet events.
- Make a monetary donation to the Red Carpet Experience through the Husker Athletic Fund

Complimentary tickets through the Red Carpet Experience are limited to students in 8th grade or younger, along with one or two accompanying parents/guardians. The students must be present to get tickets.

For more information on the Red Carpet Experience, contact Dr. Lawrence Chatters at redcarpet@huskers.com.

#### **BANTON AND ROBY ON NBA ROSTERS**

Nebraska had a pair of former players on openingnight NBA rosters with Isaiah Roby and Dalano Banton. The pair gives Nebraska multiple NBA players for the first time since the 2008-09 season (Tyronn Lue and Mikki Moore). In addition, Tyronn Lue is beginning his second season as the head coach of the Los Angeles Clippers.

Roby, a second-round pick in 2019, is in his second full season with the Oklahoma City Thunder after averaging 8.7 points and 5.6 rebounds per game last season. Roby played three seasons at Nebraska and helped the Huskers to a pair of postseason appearances.

Banton was a second-round pick of Toronto in 2021, becoming the Huskers' second NBA Draft pick in the last three years. Banton spent two years at NU and averaged 9.6 points per game in 2020-21 while leading the Huskers in both rebounding (5.9) and assists (3.9) per game. He became the first Husker since 1974 to lead NU in both rebounds and assists in the same season.

#### **FINDING 20-20 VISION**

Nebraska has already had three games this season with multiple 20-point scorers, most recently against NC State on Dec. 1. Prior to this season, NU had only three games over the last two seasons with multiple 20-point scorers.

#### MULTIPLE 20-POINT SCORING GAMES UNDER HOIBERG

Opponent	Date	Players
So. Florida	11/27/19	Cheatham 26; Burke 21
Indiana	12/13/19	Burke 25, Chetham 21
Michigan St.	1/2/21	Allen 23, T. McGowens 20
Western III.	11/9/21	Verge 26, B. McGowens 25
S. Dakota	11/27/21	Tominaga 23; B. McGowens 22
NC State	12/1/21	Verge 25, McGowens 24

#### SCORING PRODUCTION OFF THE BENCH

Nebraska has gotten good production from its bench in 2021-22, averaging 24.1 points per game from its reserves. NU has gotten a total of 14 double-digit scoring nights from its bench including a pair of 20-point efforts.

#### 20-POINT BENCH PERFORMANCES UNDER HOIBERG

Player	Pts.	Opponent (Year)
Keisei Tominaga	23	South Dakota (2021-22)
KobeWebster	20	Creighton (2021-22)
Kobe Webster	23	at Northwestern (2020-21)
Kobe Webster	20	Georgia Tech (2020-21)
Kevin Cross	23	Indiana (2019-20 B1G)
Dachon Burke	21	Michigan State (2019-20)
KobeWebster Kobe Webster Kobe Webster Kevin Cross	20 23 20 23	creighton (2021-22) at Northwestern (2020-21) Georgia Tech (2020-21) Indiana (2019-20 B1G)

#### **WORKING OVERTIME**

- NU is 0-2 in overtime games this season and is now 63-53 all-time in overtime games.
- Of the 116 ovetime games in program history, 22 games have been at least two overtimes, including a trio of 3 OT games and a pair of quadruple overtime contests.
- Nebraska's game against NC State marked the longest Big Ten game in the last decade. In fact, only three other Big Ten games had reached triple overtime dating back to the start of the 2011-12 season.

#### **LONGEST NCAA GAMES SINCE 2011-12**

Matchup	OTs	Date
Louisville at Notre Dame	5	2/9/2013
Nebraska at NC State	4	12/1/21
FIU at Eastern Michigan	4	12/11/2021

#### **LONGEST BIG GAMES SINCE 2011-12**

Matchup	OTs	Date
Nebraska at NC State	4	12/1/21
Penn State at Indiana	3	2/1/17
Illinois at Rutgers	3	2/3/16
Minnesota at Purdue	3	2/5/14

#### FROSH OPENER STARTERS (SINCE 1995)

Freshman	.Pos	Year
Bryce McGowens		
C.J. Wilcher**		
Yvan Ouedraogo	.F	2019-20
Tai Webster	.G	2013-14
Benny Parker	.G	2012-13
Jorge Brian Diaz*	.C	2009-10
Brandon Ubel	.F	2009-10
Cookie Miller		
Sek Henry	.G	2006-07
Ryan Anderson	.G	2006-07
Marcus Walker	.G	2005-06
Jake Muhleisen	.G	2001-02
Brian Conklin*	.F	2000-01
Cookie Belcher	.G	1996-97
Tyronn Lue	.G	1995-96
*-redshirt freshman; **-second-yea	ar freshman becaus	se of COVID-19

#### **UP-TEMPO BASKETBALL**

One trait of any Fred Hoiberg-coached team is to play at a fast pace. The Huskers have led the Big Ten in pace in each of the last two seasons, ranking 16th nationally by KenPom in 2019-20 and 35th in 2020-21. NU has been the only Big Ten team to rank in the top-50 nationally in each of the past two seasons.

In seven full seasons as a college head coach (five at Iowa State and two at NU), Hoiberg's teams have ranked in the top-50 in tempo five times, including three times in the top-20. Prior to Hoiberg's arrival, the last time a Husker team was in the top-100 nationally in tempo according to KenPom was in 1999-2000 under Danny Nee.

Year	Hoiberg-Coached Team	Big Ten Leader
2010-11	Iowa State (34th)	Iowa (100th)
2011-12	Iowa State (128th)	Iowa (70th)
2012-13	Iowa State (30th)	Iowa (95th)
2013-14	Iowa State (12th)	Iowa (29th)
2014-15	Iowa State (10th)	Minnesota (47th)
2019-20	Nebraska (16th)	Nebraska
2020-21	Nebraska (35th)	Nebraska
2021-22	Nebraska (19th)	Nebraska

#### **ALL IN THE FAMILY**

Several members of the 2021-22 Huskers have family members who have played basketball at the college or professional levels. The list is led by former NBA players Eric Piatkowski, who spent 14 years in the NBA after scoring nearly 2,000 career points at Nebraska, and Fred Hoiberg, who played in the NBA for a decade after a standout career at Iowa State. Keisei Tominaga's father didn't play college basketball, but was a center on the Japanese national team at the 1998 FIBA World Championship and played professionally in Japan for a decade.

Player	Relative	College (Sport)
Jackson Cronin	Steve (Father)	Tufts (MBB)
Keon Edwards	Kyre (Brother)	Texas A&M-Kingsville
Sam Hoiberg	Fred (Father)	Iowa State/NBA (MBB)
	Jack (Brother)	Michigan State/UT-Arlington (MBB)
Oleg Kojenets	Aleh (Father)	UNC Wilmington
	Jurga Paliaukaite (Mother)	UNC Wilmington
Trey & Bryce McGowens	Bobby McGowens (Father)	Clemson (FB)/South Carolina State (MBB/FB)
	Pam Owens (Mother)	Western Carolina (WBB)
Jace Piatkowski	Eric Piatkowski (Father)	Nebraska (MBB)
Keisei Tominaga	Hiroyuki (Father)	Played Internationally for Japan
Alonzo Verge Jr.	Alonzo (Father)	Eastern New Mexico (MBB)
C.J. Wilcher	Sergio (Father)	Morgan State (MBB)

#### NBA COACHES GO BACK TO SCHOOL

Nebraska Coach Fred Hoiberg is one of nine active NCAA coaches to have coached in the NBA, as he spent three-plus seasons with the Chicago Bulls. Hoiberg's 270 regular-season NBA games rank third among the 10 former NBA coaches in the collegiate ranks.

Coach, School	NBA Head Coach, Years
John Calipari, Kentucky	
Leonard Hamilton, Miami	Washington, 2000-01
Fred Hoiberg, Nebraska	
Lindsey Hunter, Mississippi Valley State	Phoenix, 2013
Eric Musselman, Arkansas	
Rick Pitino, Iona	
Reggie Theus, Bethune-Cookman	Sacramento, 2007-09
Darrell Walker, Arkansas Little Rock	· · · · · · · · · · · · · · · · · · ·
Mike Woodson, Indiana	Atlanta 2004-2010: New York, 2011-14

#### IT IS ACADEMIC FOR WEBSTER

Kobe Webster became the latest Husker men's basketball player to earn CoSIDA Academic All-America honors, as he was a third-team selection in May of 2021. Webster, who graduated from Western Illinois in 2020, has a 3.75 GPA while working on his master's degree in educational administration.

Webster was the first Husker men's basketball player to be honored since Shavon Shields in 2015 and 2016. NU Head Coach Fred Hoiberg was a two-time Academic All-American at Iowa State (1994 and 1995) and was inducted into the CoSIDA Academic All-America® Hall of Fame in 2016. Entering the 2021-22 school year, Nebraska leads all NCAA Division I schools with 347 CoSIDA Academic All-Americans.

# NEBRASKA HEAD COACH FRED HOIBERG

#### **NEBRASKA (2019-PRESENT)**

 Hired as Nebraska's 28th men's basketball coach on March 30, 2019, a position his grandfather (Jerry Bush) held for nine seasons from 1954 to 1963.

• Brought in the highest-ranked recruiting class in school history, as his 2021 class was ranked 13th nationally by ESPN.com

#### **CHICAGO BULLS (2015-18)**

- Coached the Chicago Bulls for three-plus seasons, posting a 115-155 record.
- Became just the fifth coach in franchise history to post a winning record in his debut season.
- Took the Bulls to the 2017 NBA Playoffs where they won the first two games against the top-seeded Boston Celtics, as the Bulls were the first No. 8 seed to take a 2-0 lead against a No. 1 seed since 1993.
- Was the fifth coach in NBA history to have each of his first two career playoff victories come on the road.

#### IOWA STATE (2010-15)

Served as head coach at his alma mater for five seasons, posting a 115-56 record, which is the top winning
percentage in school history (.673).

• Led the Cyclones to four straight NCAA Tournament appearances - a program record - while his 115 wins were the most in a five-year stretch in school history.

• Guided Iowa State to back-to-back Big 12 Tournament titles in 2014 and 2015.

• Produced four All-Americans, 12 All-Big 12 honorees and 10 players who played in the NBA.

 Named Big 12 Coach of the Year in 2012, as the Cyclones went from three conference wins to 12 in one season.

• Won 28 games and reached the NCAA Sweet 16 in 2014.

• Led the Big 12 in scoring offense in two of his last four seasons and topped the conference in 3-pointers four times in five years.

#### **MINNESOTA TIMBERWOLVES (2005-10)**

 Served as Vice President of Basketball Operations in 2009-10, overseeing the day-today operations of basketball programs including college and pro scouting, salary cap management and NBA Draft preparations.

• Was the Assistant General Manager for three seasons, helping the Timberwolves orchestrate a draft-day trade for five-time all-star Kevin Love in 2008.

#### **AS AN NBA PLAYER (1995-2005)**

- Spent 10 years in the NBA with the Indiana Pacers (four seasons), Chicago Bulls (four seasons) and Minnesota Timberwolves (two seasons) after being selected in the second round of the 1995 NBA Draft.
- Was a member of three NBA Playoff Teams, including a Timberwolves team that reached the 2004 Western Conference Finals.
- Shot 40 percent from 3-point range during his career and led the NBA in 3-point shooting in his final season (48.3, 2004-05).
- Ended his NBA career abruptly at the age of 33 after undergoing open-heart surgery to repair an aneurysm in his aortic root.

#### AS A PLAYER AT IOWA STATE (1991-95)

- Started all four seasons at lowa State, averaging 15.8 points, 6.9 rebounds, 2.8 assists and 1.6 steals per game in his collegiate career.
- His No. 32 was retired by Iowa State in 1997 and Hoiberg is a member of the Iowa State Hall of Fame.
- Garnered third-team All-America honors as a senior in 1994-95, averaging 19.9 points per game to help the Cyclones win a then-schoolrecord 23 games and was named Big Eight Co-Male Athlete of the Year in 1995.
- Two-time Academic All-American who was inducted into the CoSIDA Academic Hall of Fame in 2016.

# copped the conference in the day-to-uting, and the day-to-uting, and the day-to-uting, and the day-to-uting are in 1995. Academic Academi

# FRED HOIBERG'S COLLEGIATE COACHING RECORD

Year	School	Overall Record	Pct.	Conf. Record	Pct	Conf. Finish	Postseason
2010-11	Iowa State	16-16	.500	3-13	.188	12th	None
2011-12	Iowa State	23-11	.676	12-6	.677	T-3rd	NCAA Third Round
2012-13	Iowa State	23-12	.657	11-7	.611	T-4th	NCAA Third Round
2013-14	Iowa State	28-8	.778	11-7	.611	T-3rd	NCAA Sweet 16
2014-15	Iowa State	25-9	.735	12-6	.677	T-2nd	NCAA Second Round
2019-20	Nebraska	7-25	.219	2-18	.100	14th	None
2020-21	Nebraska	7-20	.259	3-16	.158	14th	None
2021-22	Nebraska	6-12	.333	0-7	.000	-	<u> </u>
Totals		135-113	.544	54-80	.403		

# **NEBRASKA BASKETBALL RADIO/TV ROSTER**



**0 | C.J. WILCHER**Fr. | G | 6-5 | 221
Plainfield, N.J.



1 | ALONZO VERGE JR. Sr. | G | 6-3 | 164 Chicago, III.



2 | TREY MCGOWENS Jr. | G | 6-4 | 196 Pendleton, S.C.



**3 | QUARAN MCPHERSON** Fr. | G | 6-3 | 199 Queens, N.Y.



**4 | JACKSON CRONIN**Fr. | G | 6-1 | 187

Great Neck, N.Y.



**5 | BRYCE MCGOWENS**Fr. | G | 6-7 | 179
Pendleton, S.C.



10 | KOBE WEBSTER Sr. | G | 6-0 | 176 Indianapolis, Ind.



**II | LAT MAYEN**Jr. | F | 6-9 | 217

Adelaide, Australia



12 | SAM HOIBERG Fr. | G | 6-0 | 183 Lincoln, Neb.



**13 | DERRICK WALKER JR.** *Jr.* | F | 6-9 | 239 *Kansas City, Mo.* 



14 | TREVOR LAKES Sr. | F | 6-8 | 220 Lebanon, Ind.



15 | CHRIS MCGRAW So. | G | 6-0 | 176 Columbus, Ohio



21 | JACE PIATKOWSKI RFr. | G | 6-3 | 177 Omaha, Neb.



23 | KEON EDWARDS Fr. | G | 6-7 | 204 Houston, Texas



**30 | KEISEI TOMINAGA**So. | G | 6-2 | 178
Moriyama Nagoya
Aichi, Japan



**32 | WILHELM BREIDENBACH**Fr. | F | 6-10 | 227
Rancho Santa
Margarita, Calif



33 | OLEG KOJENETS Fr. | F | 7-0 | 223 Kaunas, Lithuania



35 | EDUARDO ANDRE Fr. | F | 6-11 | 236 London, England



45 | DENIM DAWSON Fr. | G/F | 6-6 | 185 San Bernardino, Calif.



FRED HOIBERG
Head Coach



MATT ABDELMASSIH Assistant Coach



ARMON GATES
Assistant Coach



NATE LOENSER
Assistant Coach



**DOC SADLER**Special Assistant to the Head Coach



**LUCA VIRGILIO**Director of Basketball
Operations



KURT JOSEPH
Director of Men's
Basketball Strength &
Conditioning



**MATT HOLT** Video Coordinator



BUZZY CARUTHERS Director of Player Development



**R.J. PIETIG**Athletic Trainer



**PAT NORRIS**Equipment Manager



BURBACH
Assistant Director of
Basketball Operations



ATHAN
KATSANTONIS
Recruiting
Coordinator



HALLICE COOKE Graduate Manager



KEENAN HOLDMAN Graduate Manager

4 Southern (12/21/21

43 vs. St. Mary's (12/18/19

4 Fourtime

33, Louisville (1/9/19

9. Two Times (12/9/20

9, Georgia Tech (2/8/20

29. Sam Houston (11/12/21

11, Southern (11/21/21

4, Four time

2. Three time

40, Omaha (2/22/20

25. Rutgers (3/1/21

13. at Iowa (3/4/21

2. Three Time

4, South Dakota (12/1/20

16. Two Times (last. 1/5/2)

13, at NC State (12/1/21

4. vs. Ohio State (1/2/21

27, Elmhurst (11/14/18

William Jewell (2/17/18

3, at Creighton (2/24/21

2. Twice (last, 12/22/21

1, Twice (last, 11/23/21

4. Kansas State (12/19/21

9. Idaho State (11/19/21

5. South Dakota (11/27/21

5. South Dakota (11/27/21

Pts. 11. Sam Houston (11/12/21

7. Sam Houston (11/12/21

2. Twice (last, 2/8/21)

2. Four Time

2. Twice (last.11/19/21

2. Three Time

2. Three Time

3. Three Time

16. Quincy (1/3/19

10. Twice (last, 11/6/18

St. 4, St. Mary's (Minn.), 11/11/17

Reb. 13. Western Illinois (11/9/21

Asst. 12, Kennesaw St. (12/22/21

Asst

Reb.

Asst

Reh

Asst

Reb

Pts.

Asst

Reb.

Asst

Asst



0

#### **BROADCAST NOTES**

2021-22 RECORD 6-12 / 0-7 Big Ten

#### NEXT GAMES

Jan. 17 Indiana (5 p.m./BTN)

at Ohio State (TBA/BTN)

#### LAST GAME

Jan. 14, 2022 lost to No. 7 Purdue, 93-65

#### HEAD COACH

Fred Hoiberg (Iowa St., 1995) Nebraska: 20-57 / 3rd Career: 135-113 / 8th

#### ASSISTANTS

Matt Abdelmassih Armon Gates Nate Loenser Doc Sadler, Special Assistant

#### 2021-22 SCHEDULE NOV

9	Western Illinois L, 74-75
12	Sam Houston
16	Creighton L, 69-77
19	Idaho StateW, 78-60
21	Southern W, 82-59
23	Tennessee State W, 79-73
27	South DakotaW, 83-70

#### DEC 1 at NC State ... L, 100-104 (40T) at Indiana \* ...... L, 55-68 7 Michigan \*..... L. 67-102 11 vs. No. 18 Auburn ..... L, 68-99 19 Kansas State ..... L, 58-67 22 Kennesaw State...... W. 88-74

#### 2 No. 13 Ohio St. \* .L, 77-89 (OT) at No. 10 Mich. St. \*... L, 67-79 8 at Rutgers \* ...... L, 65-93 11 No. 25 Illinois \* ...... L, 71-81 14 at No. 7 Purdue \* ...... L, 56-93 17 Indiana \* ...... 5 p.m. 22 at Ohio State \* ......TBA 26 Wisconsin \* ...... 8 p.m. 29 Rutgers \* ...... 5:30 p.m

FEB		
1	at Michigan *	8 p.n
5	Northwestern *	Noo
9	Minnesota *	8 p.n
13	at lowa *	2 p.n
18	Maryland *==-	8 p.n
22	at Northwestern *	7 p.n
25	lowa *	8 p.n
28	at Penn State *	6 p.n

MAF	RCH
6	at Wisconsin * 1 p.r
9-13	at Big Ten Tournament TE

#### C.J. WILCHER (WILL-CHUR) G / 6-5 / 221 / Fr. / Plainfield, N.I.

	,					-,	.,,	,	
		GP/GS	PPG	RPG	APG	SPG	FG%	3PT%	FT%
75	Season	18/1	8.1	2.4	0.9	0.8	.457	.377	.579
	B1G	7/0	7.9	1.4	0.6	0.6	.447	.379	.400
	Career	33/2	5.9	1.8	0.7	0.6	.441	.368	.652

ALONZO VERG	E JR.					G / 6	5-3 / 164	4 / Sr. / C	Chicago, III.
		GP/GS	PPG	RPG	APG	SPG	FG%	3PT%	FT%
	Season	18/18	14.0	4.9	5.6	1.5	.431	.258	.747
	B1G	7/7	12.1	3.9	4.3	0.9	.410	.273	.783
	Career	69/48	14.2	4.0	3.6	1.4	.421	.303	.764

TREY MCGOWE				G / 6-4	/ 196 / .	Jr. / Pen	dleton, S	.C.		
1	Career	69/48	14.2	4.0	3.6	1.4	.421	.303	.764	
	B1G	7/7	12.1	3.9	4.3	0.9	.410	.273	.783	
	Season	18/18	14.0	4.9	5.6	1.5	.431	.258	.747	

INS					(	G / 6-4	/ 196 / 1	Ir. / Pend	dleton,	S.C.
		GP/GS	PPG	RPG	APG	SPG	FG%	3PT%	FT%	
Se	ason	3/3	6.3	5.0	1.3	1.3	.385	.000	.643	
B1	.G	0/0	0.0	0.0	0.0	0.0	.000	.000	.000	
Ca	reer	96/65	11.2	3.5	2.5	1.8	.390	.330	.720	

# QUARAN MCPHERSON (KR-AAN) G / 6-3 / 199 / Fr. / Queens. N.Y.

	GP/GS	PPG	RPG	APG	SPG	FG%	3PT%	FT%
Season	0/0	0.0	0.0	0.0	0.0	.000	.000	.000
B1G	0/0	0.0	0.0	0.0	0.0	.000	.000	.000
Career	0/0	0.0	0.0	0.0	0.0	.000	.000	.000

# **BRYCE MCGOWENS**

ENS				0	6/6-7/	/ 179 / F	r. / Pend	lleton,	S.C.
	GP/GS	PPG	RPG	APG	SPG	FG%	3PT%	FT%	
Season	18/18	15.5	5.5	1.6	0.8	.396	.259	.825	
B1G	7/7	13.1	4.7	1.4	0.9	.341	.250	.885	
Career	18/18	15.5	5.5	1.6	0.8	.396	.259	.825	

# **KOBE WEBSTER**

10

13

14

33

TREVOR I

GP/GS         PPG         RPG         APG         SPG         FSG         39T%         FT%           Season         16/0         6.4         1.4         1.8         0.6         .387         .356         .636           BIG         7/0         5.7         1.4         2.0         0.6         .366         .350         .422           Career         128/90         13.6         3.2         2.7         0.8         417         .374         .733									
B1G 7/0 5.7 1.4 2.0 0.6 .366 .350 .429		GP/GS	PPG	RPG	APG	SPG	FG%	3PT%	FT%
	Season	16/0	6.4	1.4	1.8	0.6	.387	.356	.636
Career 130/00 13 C 23 27 00 417 274 723	B1G	7/0	5.7	1.4	2.0	0.6	.366	.350	.429
Career 120/90 15.0 5.2 2.7 0.0 .417 .574 .755	Career	128/90	13.6	3.2	2.7	0.8	.417	.374	.733

G / 6-0 / 176 / Sr. / Indianapolis, Ind.

#### LAT MAYEN (LATT [RHYMES W/ MATT] MAY-EN) F / 6-9 / 217 / Jr. / Adelaide, Australia GP/GS PPG RPG APG SPG FG% 3PT% FT% Season 17/17 4.9 3.9 0.8 0.4 .333 .250 .688 B1G 7/7 4.9 4.9 0.6 0.3 .342 .238 .500 61/44 5.8 3.4 0.6 0.4 .381 .322 .750

#### DERRICK WALKER JR. F / 6-9 / 239 / Jr. / Kansas City. Mo. GP/GS PPG RPG APG SPG FG% 3PT% FT%



LAKES						F / 6-8	/ 220 /	Sr. / Leb	anon,	n
		GP/GS	PPG	RPG	APG	SPG	FG%	3PT%	FT%	
5)	Season	7/0	1.7	0.7	0.1	0.3	.333	.273	.500	
	B1G	3/0	0.0	1.3	0.3	0.3	.000	.000	.000	
NA.	Career	105/57	9.9	3.8	0.7	0.4	.433	.399	.789	

KEON EDWARDS				(	6/6-7	/ 204 / F	r. / Hou	ston, Texas
	GP/GS	PPG	RPG	APG	SPG	FG%	3PT%	FT%
Seaso	n 13/5	0.5	0.8	0.2	0.2	.176	.000	.500
B1G	4/0	0.5	0.3	0.0	0.0	.250	.000	.000
23 Caree	er 18/5	0.9	0.8	0.1	0.1	.231	.063	.750

			GP/GS	PPG	RPG	APG	SPG	FG%	3PT%	FT%	
	38	Season	18/10	8.1	1.6	0.7	1.1	.402	.359	.786	
	1 44	B1G	7/7	7.3	2.0	1.0	0.7	.391	.343	.750	
)	A	Career	18/10	8.1	1.6	0.7	1.1	.402	.359	.786	

#### WILHELM BREIDENBACH (BRIDE-EN-BOCK) F/6-10/227/Fr./Rancho Santa Margarita, Calif. GP/GS PPG RPG APG SPG FG% 3PT% FT% 3.7 2.7 0.6 1.0 .359 .150 .500 4.5 4.0 0.0 1.0 400 000 1.000

<b>32</b>	Career	10/0	3.7	0.6	2.7			.150	.500
OLEG KOJENETS	OH-LEG	CO-YAH-	NET)		F/	7-0 / 2	20 / Fr.	/ Kaunas	, Lithuar
		GP/GS	PPG	RPG	APG	SPG	FG%	3PT%	FT%

#### 0.0 0.0 0.0 0.0 .000 .000 .000 0/0 Season 0.0 0.0 0.0 .000 .000

0.0 0.0 0.0 .000 .000 .000

3.9 3.4 0.4 1.3 .714 .000 .412

3.1 2.7 0.4 0.5 .600 .000 .481

#### **EDUARDO ANDRE** F / 6-11 / 236 / Fr. / London, England PPG RPG APG SPG FG% 3PT% FT% Season 16/0 3.6 3.3 0.3 0.8 .556 .000 .500

#### **DENIM DAWSON**

Career 0/0 0.0

B1G

7/0

36/0

DEMI	M DAWSC
	BUDDE
	Anna
24	A CALL

l			G/	F / 6-6	/ 185 /	Fr. / Sa	n Bernar	dino, Calif.
	GP/GS	PPG	RPG	APG	SPG	FG%	3PT%	FT%
Season	0/0	0.0	0.0	0.0	0.0	.000	.000	.000
B1G	0/0	0.0	0.0	0.0	0.0	.000	.000	.000
Career	0/0	0.0	0.0	0.0	0.0	.000	.000	.000

#### Last Game: 10 points (4-7 FG, 2-5 3PT) and one rebound in 29 minutes

- Played in all 18 games and has reached double figures eight times, including three with 15+ points
- ◆ Had a career-high 17 points on 6-of-9 shooting (4-of-7 from 3) vs. No. 18 Auburn
- ◆ Played 125 games at Xavier in 2020-21, averaging 3.3 points and 1.1 rebounds per game
- Four-star recruit who was No. 81 in the class of 2020 at Roselle (N.J.) Catholic High School

#### Last Game: 10 points (4-8 FG, 1-2 3 PT), two assists and three rebounds in 23 minutes

- Grad transfer who ranks in the top-10 in the Big Ten in assists (2nd) and steals (5th)
- Spent two seasons at Arizona State, where he was the Pac-12 Sixth Man of the Year in 2019-20 ◀ Scored a career-high 43 points against St. Mary's in 2019
- ◆ Two-time NJCAA All-American at Moberly CC, totaling 1,603 points and 486 assists in two years

#### Last Game: DNP-Injury

- ◀ Has been out since Nov. 16 with a broken bone in his right foot and could come back in the next week
- ◆ Started all 27 games in 2020-21, ranking second on the team with 10.7 ppg and 2.3 apg
- ◀ Started two seasons at Pittsburgh and averaged 11.5 ppg, 3.9 rpg, 3.6 apg and 1.9 spg in 2019-20 Father (Bobby) played football/MBB at SC State, while mother played WBB at Western Carolina

#### Last Game: DNP

- True freshman guard who is likely to redshirt this season
- ◀ Energetic and talkative presence on sidelines who is always encouraging teammates
- ◆ Played at Link Year (Mo.) School, averaging 19 ppg and 4 apg, while helping team to 26-4 record
- Was teammates at Christ the King High School in 2018-19 with Kofi Cockburn and Tyson Walker

#### Last Game: 9 points (4-9 FG, 1-2 3pt) and five rebounds in 33 minutes

- ◀ Leads all Big Ten freshmen in scoring, is second in rebounding and posted four 20+ point games
- ◀ Three-time Big Ten Freshman of the Week (Nov. 15, Nov. 29, Dec. 20)
- ◀ Top-25 recruit who was selected for Jordan Brand Classic and played in Iverson Classic selection
- ◆ South Carolina Player of the Year at Legacy Early College (21.6 ppg, 4.7 rpg, 3.1 apg) in 2020-21

#### Last Game: Five points (2-7 FG; 1-3 3 PT) and a season-high five assist in 28 minutes

- Had a season-high 20 points on 8-of-11 shooting, including four 3-pointers, vs. Creighton ◆ Played in all 27 games in 2020-21 averaging 8.1 ppg and 1.3 apg, including 12.8 ppg in last six games
- ◆ Three-year starter at Western Illinois who earned All-Summit League honors in 2018-19 and 2019-20
- ◀ Third-team CoSIDA Academic All-American who is working on master's in educational administration

#### Last Game: Seven points (3-9 FG, 1-3 3pt) and a season-high eight rebounds in 31 minutes

- Has started NU's last 17 games after being slowed by several injuries over the summer and fall
- ◀ Started all 27 games in 2020-21, averaging 8.6 ppg, 4.5 rpg, including 25-point effort against Rutgers No. 18 JUCO player at Chipola (Fla.) College, averaging 11.8 ppg, 8.7 rpg and 2.7 apg in 2019-20
- Started college career at TCU, but played just 17 games before a knee injury ended his 2018-19 year

#### Last Game: 8 points (3-8 FG) and four rebounds in 20 minutes

- Averaging career highs in scoring, rebounds, steals and blocks and has three double-doubles
- Started last 16 games in 2020-21, averaging 5.9 ppg on 60 percent shooting and 4.8 rpg
- Spent two years at Tennessee, helping the Vols to an SEC title (2017-19) and NCAA Sweet 16 (2018-19) ◀ Working on his master's degree after being the first member of his family to graduate college.

#### Last Game: DNP-Injury

- Fifth-year senior scored who is out indefinately with a shoulder injury
- ◆ Planned to redshirt in 2020-21, but played in 14 games (3.2 ppg, 1.1 rpg) after being granted a free year
- Spent three seasons at Division II University of Indianapolis, and was a two-time all-conference pick
- ◆ Averaged 15.7 ppg, 6.2 rpg while leading his conference in 3-pointers per game (3.4/gm) in 2019-20

#### Last Game: Scoreless with a rebound in seven minutes

- Transfer who has started five games after Trey McGowens' injury but has seen limited time recently ◆ Played at DePaul in 2020-21 after reclassifying in December of 2020, and played in five games
- Was the No. 41 player nationally by ESPN.com in the 2021 class before reclassifying, Averaged 14.3 ppg, 5.5 rpg, 2.6 apg, 2.4 spg and 1.9 bpg at Hillcrest Prep in 2019-20

- KEISEI TOMINAGA (KAY-SAY TOE-MAY-NAWGA) 6/62/178/50./Moriyama Nagoya Aichi, Japan Last Game: 11 points (4-5 FG, 2-3 3PT), three rebounds and two steals in 16 minutes
  - Has seven double-figure efforts, including a season-high 23 points vs. South Dakota (8/11 FG) ◀ Represented Japan in the Tokyo Olympics, ranking 3rd in scoring (6.9 ppg) to help Japan to medal round
  - Spent two years at Ranger College, earning All-America honors in 2020-21 (16.3 ppg, 3.4 3/gm)
  - ◆ Hit 198 3-pointers in two years and shot 48 percent from 3-point range in that span.


- ◀ Had season-ending surgery on Dec. 22 after suffering a right leg injury against Michigan on Dec. 7
- ◆ Played in NU's first 10 games, averaging 3.7 points, 2.7 rebounds and 1.0 steals per game in 2021-22
- ◆ Top-100 recruit who was a four-year starter at Mater Dei High School for Coach Gary McKnight ■ Averaged 15.5 ppg, 7.0 rpg, 2.8 rpg as a senior in helping Mater Dei to a 21-0 record before an injury

- True freshman forward who is likely to redshirt this season
- Was a three-star recruit who played just nine games at Western Reserve (Ohio) Academy in 2020-21
- ◀ Was invited to play for Lithuania at the FIBA U-19 Championships, but could not play due to injury
- ◀ Is just the fifth 7-footer to attend Nebraska in the last 60 years

#### Last Game: Five points (2-3 FG) and two rebounds in 13 minutes

- Posted career bests in both points (11) and rebounds (seven) against Sam Houston on Nov. 12
- ◆ Played in 20 games in 2020-21, averaging 2.7 ppg on 65 percent shooting and 2.2 rpg
- Averaged 10.3 ppg, 9.8 rpg, and 3.9 bpg at AZ Compass Prep in 2019-20.
- ◆ Did not begin playing competitively until he was a teenager, as he played soccer growing up
- Last Game: DNP ◀ Enrolled at Nebraska for the spring semester and will likely redshirt as he adjusts to college hoops
- ◆ Three-star recruit by both Rivals and 247Sports, and was rated just outside the top-250 recruits nationally by 247Sports in the class of 2022 16 ppg and 5 rpg at Orange Lutheran HS, which reached the Division 2AA CIF-SS quarterfinals in 2021

# CHRIS MCGRAW G / 6-0 / 176 / So. / Columbus, Ohio



■ Walk-on who has	played ir	ı six games	in	2021-22	

◀ Began career as a walk-on at Ohio, playing four games in 2018-19


JACE PIATKOWSKI G / 6-3 / 177 / RFr. / Omaha, Neb.

Reh

Asst

Reb


Asst



◀ Has not played in 2021-22 because of injury

Played in 10 contests as a redshirt freshman last season

JACKSON CRONIN G / 6-1 / 187 / Fr. / Great Neck, N.Y GP/GS PPG RPG APG SPG FG% 3PT% FT%



◀ Walk-on who has played in seven games in 2021-22 2x All-County pick at Great Neck (N.Y.) HS (21.3 ppg in 2020-21) **SAM HOIBERG** G / 6-0 / 183 / Fr. / Lincoln, Neb 
 GP/GS
 PPG
 RPG
 APG
 SPG
 FG%
 3PT%
 FT%

 0/0
 0.0
 0.0
 0.0
 0.00
 0.00
 0.00
 0.00
 0.00
 Season B1G

■ Walk-on who intends to redshirt this season ◀ All-state guard at Pius X HS (14.5 ppg, 4.5 rpg, 3.5 apg in 2020-21)

# THE LAST TIME...

Nebraska Team	
Ranked in the ton 5 (AP Poll)	Never Happened
,	
	Jan. 2, 1995
	Dec. 31, 2018 (No. 24)
	Dec. 31, 2018 (No. 24)
Ranked in the top 25 (OSA loddy Coaches Poli)	Dec. 31, 2018 (No. 23)
21 1422 1141 4 1 1	
	lost at No. 1 Indiana (47-76), 2/13/2013
	at No. 1 Missouri (67-51), 2/6/1982
•	lost at No. 2 Michigan (47-62), 1/9/13
Defeated AP Poll No. 2 ranked team	vs. No. 2 Oklahoma State (85-69), 2/5/1992
Played Team Ranked 1-5 by AP	lost at No. 5 Iowa (64-102), 3/4/2021
Defeated Team Ranked 1-5 by AP	vs. No. 3 Texas (70-67), 2/19/2011
Played Team Ranked 6-10 by AP	lost to No. 7 Purdue (65-93), 1/14/2022
	vs. No. 9 Wisconsin (77-68), 3/9/2014
•	vs. No. 21 Maryland (68-61), 3/14/2019
	at No. 9 Michigan State (60-51), 2/16/2014
	vs. No. 25 Indiana (66-51), 1/14/2019
Defeated Named Team by 711 on Noda	
Canad 100 or more points	
·	48; vs. Wisconsin, 2/10/2021
	38; at Oregon, 12/15/2012
	750, vs. Nebraska-Omaha (42-56), 1/25/1988 \$
Shot 70% from the field	723; vs. UNC Wilmington (34-47), 12/5/1997
Shot 60% from the field	
Made 50 or more free throws	Never Happened
	43, vs. Texas (43-59), 1/3/1996 -\$
Made 30 or more free throws	37; vs. UTSA (37-50), 12/20/2017
	60, vs. Kansas State (36-60), 1/11/1954 -\$
	50, vs. kunsus state (30 00), 1/11/1534 \$
	50, vs. UTSA (37-50), 12/20/2017
•	
Shot 90% from the foul line (min 10 att.)	913; vs. Oklahoma State (21-23), 12/16/2018
Made 20 or more 2 pointers	Never Happened
	15; vs. Kennesaw State (15-29), 12/22/2021
•	15; vs. Kennesaw State (15-29), 12/22/2021
•	0; vs. Jacksonville State (0-5), 12/18/2012
· · · · · · · · · · · · · · · · · · ·	0; Southeastern Louisiana, 11/22/2015
Attempted 40 or more 3-pointers	41; vs. Nevada (9-41), 11/26/2020 \$
Attempted 30 or more 3-pointers	35; vs. Michigan (5-35), 12/7/2021
Attempted 20 or more 3-pointers	23; at Michigan State (7-23), 1/5/2022
Shot 75% from 3-point range (min. 10 att)	750, vs. UT-Pan American (9-12), 12/2/2009 - \$
Shot 60% from 3-point range (min. 10 att)	647; vs. USC (11-17), 12/3/2012
	517; vs. Kennesaw State (15-29), 12/22/2021
	500; vs. Illinois (6-12), 1/11/2022
Shot 30% from 5 point range (film, 20 att)	
Had 60 or more rehounds	60; vs. Oral Roberts, 12/22/1999
nad 50 or more repounds	51; vs. NC State, 12/1/2021
	25; vs. Doane, 12/17/2020
Had 20 or more assists	20; vs. Kennesaw State, 12/22/2021
Had 15 or more assists	20; vs. Kennesaw State, 12/22/2021
Had 20 or more steals	
	16, vs. McNeese State, 11/28/2020
	10; vs. Kennesaw State, 12/22/2021
Had 15 or more blocked shots	15, vs. Coppin State, Dec. 6, 1996 - \$
Had 10 or more blocked shots	
TIAU TO ULTITULE DIOCKEU STIULS	14, at NOTHWestern, 1/2/2018
Had 20 as seen towns as	24 - 0
	31, at Creighton, 12/11/2005
Had 5 or less turnovers	5; vs. Purdue, 2/23/2019

Nebraska Player	
Had 20 or more points:	21; Alonzo Verge Jr. vs. Kansas State, 12/19/2021
Had 25 or more points:	31; Alonzo Verge Jr. vs. Michigan, 12/7/2021
Had 30 or more points:	
Had 40 or more points:	41; Teddy Allen vs. Penn State, 2/23/2021
Had 20 or more points in a half:	20; Lat Mayen vs. Rutgers (1st), 3/1/2021
Had No Player in Double Figures:	vs. Ohio State, 1/21/2012
	vs. Minnesota, 2/27/2021
Dalano Banton (14), Derrick Walker (12), Trey McG	Gowens (11), Kobe Webster (10), Thorir Thorbjarnarson (10)
Had Six Players with 10 or more points	vs. McNeese State, 11/25/2020
Teddy Allen (14); Trey	McGowens (14); Shamiel Stevenson (14) Dalano Banton;
	Kobe Webster (13); Lat Mayen (13)
	ame: at NC State, 12/1/2021
	Alonzo Verge Jr. (25), Bryce McGowens (24)
	ame:vs. Western Illinois, 11/9/21
	Alonzo Verge Jr. (26), Bryce McGowens (25)
	game:lowa, 3/10/2019
	Palmer Jr. (30), Glynn Watson Jr. (23), Isaiah Roby (23)
. , ,	ame:vs. Oregon, 11/25/1995
Tyronn Lue	(30) & Jaron Boone (30) - only time in school history
	19; Yvan Ouedraogo vs. Northwestern, 3/1/2020
	21, Kimani Ffriend vs. Oral Roberts, 12/22/1999
	26, Bill Johnson vs. Iowa State, 1/4/1954 - \$
	e game:vs. Doane, 12/17/2020
	(Yvan Ouedraogo-13; Dalano Banton-11)
	me game:vs. Texas Tech, 1/19/2000
(Steп	on Bradford 16; Kimani Ffriend 12; Louis Truscott 11)
Had 5 or more 3-nointers:	5; Keisei Tominaga at NC State (5-11), 12/1/2021
	7; Kobe Webster at Northwestern (7-12), 3/7/2021
	7; Kobe Webster at Northwestern (7-12), 3/7/2021
	8; Cary Cochran, vs. Baylor (8-13), 2/27/2002 -\$
·	
Had 5 or more assists:	5; Kobe Webster at Purdue, 1/14/2022
Had 10 or more assists:	12; Alonzo Verge Jr. vs. Kennesaw State, 12/22/2021
Had 15 or more assists:	15; Charles Richardson vs. Rutgers, 12/2/2006
Had 18 or more assists:	
	5; Isaiah Roby vs. Northwestern, 2/16/2019
	6; Isaiah Roby vs. Eastern Illinois, 11/11/2017
	7; John Turek vs. Colorado, 3/2/2005
	9; Mikki Moore vs. Coppin State, 12/6/1996 - \$
Had 10 or more blocked shots:	Never Happened
Unite a constant	Welled a Data dealer of the Land of the Control
	is; Wilhelm Breidenbach vs. South Dakota, 11/27/2021
	; Glynn Watson Jr. vs. Long Beach State, 11/26/2017
	7; Brandon Richardson at Ohio State, 1/3/2012
	8, Cookie Belcher vs. Oklahoma St., 2/7/2001 - \$
Had 10 or more steals:	Never Happened
Had Triple Double (Points / Pohounds / Assists)	):
	10; Dalano Banton vs. Doane, 12/17/2020, 13/11/10
	10, Dalatio Balton Vs. Doalie, 12/17/2020, 13/11/10
	Alonzo Verge Jr. (25 pt./11 asst.) at NC State, 12/1/21
	Alonzo Verge Jr. at NC State (25/11), 12/1/2021
	Derrick Walker vs. Ohio State (15/10), 1/2/2022

\$ - School Record - #- Tied School record As of 1/15/2022

Part	2021-22 GAME BY GAME															
at Nebrasia 23-99 390 5-20 250 23-1 7.42 7-30 37 18 6 12 3 8 74 1.  Sam Houston at Lebrasia 22-64 3.73 9-30 300 8-10 5.00 5.00 16-29 45 10 10 11 6 8 74 8 75 W.  Greighton 22-67 371 10-28 385 7-9 7.78 9-27 56 18 15 70 7 5 9 66 1 1 1 1 1 1 1 1 1 1 1 1 1 1 1 1 1	Team	FG-FGA	Pct.	3FG-3FGA	Pct.	FT-FTA	Pct.	O-D	Reb.	PF	Α	то	В	S	Pts.	W/L
Seminoustom at Nebrasian	Western Illinois	30-77	.390	9-33	.273	6-14	.429	23-34	57	25	11	18	1	7	75	
at Nebraska	at Nebraska	23-59	.390	5-20	.250	23-31	.742	7-30	37	18	6	12	3	8	74	L
Completion   Com																
at Nebraska 26-70 371 10-26 385 7-9 .778 9-27 36 18 15 7 5 9 69 L L Idaho State at Nebraska 20-51 332 12-33 324 8-11 .727 6-52 31 14 11 15 2 5 5 00 T M S T A NEBRASKA 27-51 544 8-23 348 8-11 .727 6-52 31 14 14 1 15 5 2 5 5 00 T M S T A NEBRASKA 27-51 529 4-23 174 2-430 8-00 8-22 30 23 12 16 15 15 3 4 80 M S T M	at Nebraska	22-54	.407	4-22	.182	26-36	.722	10-30	40	16	10	11	6	8	74	W
Internals and State at Neumann 1972   14   10   15   2   2   5   60   10   10   10   10   10   10   10	•															
Southern at Nebraska 31-57	at Nebraska	26-70	.371	10-26	.385	7-9	.778	9-27	36	18	15	7	5	9	69	L
Southern at Nebraska 22-65	Idaho State	20-51	.392	12-37	.324	8-14	.571	10-21	31	14	11	15	2	5	60	
Tennesse State   27-51   5.29   4.23   1.74   24-30   8.00   3-35   3.8   1.8   1.8   1.5   3   4   8.2   M	at Nebraska	31-57	.544	8-23	.348	8-11	.727	6-25	31	18	18	8	1	8	78	W
Tennessee State at Nebraska 28-53	Southern	22-65	.338	6-21	.286	9-10	.900	8-22	30	23	12	16	1	5	59	
at Nebraska 28-53 5.28 6-25 2.40 17-27 6.30 6-29 35 13 18 10 2 6 6 79 W  South Dakota at Nebraska 28-61 4.59 9-23 8.80 8.20 8.80 8.60 9-26 8.5 16 18 10 2 16 18 70 70 70 70 70 70 70 70 70 70 70 70 70	at Nebraska	27-51	.529	4-23	.174	24-30	.800	3-35	38	18	18	15	3	4	82	W
South Dakota at Nebraska 25-59 424 12-25	Tennessee State	26-64	.406	13-33	.394	8-15	.533	12-25	37	21	15	13	2	3	73	
at Nebraska 28-61	at Nebraska	28-53	.528	6-25	.240	17-27	.630	6-29	35	13	18	10	2	6	79	W
at NC State 33-90 3-67 6-55 1.71 32-43 11-15 7.33 12-57 49 29 18 16 4 11 100 L(40T)  at Indiana 23-57 4.04 8-22 3.64 14-17 8.24 8-33 41 12 10 15 5 7 68 Nebraska 23-61 3.77 5-22 2.27 4-5 8.00 5-27 32 18 9 14 1 9 55 L  Michigan 39-76 5.13 15-32 469 9-12 7.50 15-39 54 18 25 12 2 7 7 102 at Nebraska 32-72 319 5-35 1.43 16-21 7.62 14-24 38 15 6 9 3 4 67 L  Nebraska 32-72 319 5-35 1.43 16-21 7.62 14-24 38 15 6 9 3 4 67 L  Nebraska 32-72 319 5-35 1.43 16-21 7.62 14-24 38 15 6 9 14 12 20 5 6 68 L  Kansas State 23-59 3.90 6-26 2.31 15-18 8.83 10-34 44 20 12 20 5 6 68 L  Kansas State 31-958 3.28 5-28 1.79 15-22 6.82 9-27 36 15 9 17 3 12 58 L  Kennessw State 30-57 5.56 15-29 5.17 13-21 6.19 3-28 31 21 21 20 7 7 74 4 8 Nebraska 30-57 5.56 15-29 5.17 13-19 15-12 6.82 9-27 36 15 15 15 15 15 10 8 Nebraska 30-57 5.56 15-29 5.17 13-19 15-12 6.82 9-27 36 15 15 15 15 15 15 10 8 Nebraska 30-57 5.56 15-29 5.17 13-19 15-19 7.89 11-31 42 21 20 17 5 10 8 Nebraska 30-57 5.56 15-29 5.17 13-19 15-19 7.89 11-31 42 21 20 17 5 10 8 Nebraska 30-57 5.56 15-29 5.17 13-19 6.84 17-23 34 16 11 3 8 0 9 9 79 L(0T)  at No.13 Ohio State 30-63 4.76 15-34 3.48 17-23 3.04 6-11 5.45 6.82 17-24 37 15 15 15 15 15 12 12 67 L  at No.10 Michigan State 27-65 4.15 8-23 3.34 17-12 5.83 17-12 5.85 6.11 12-29 40 12 18 19 5 13 79 L(0T)  at No.10 Michigan State 36-63 4.91 6-18 3.33 7-12 5.85 6.21 27 15 15 15 15 12 12 67 L  at No.10 Michigan State 36-63 4.91 6-18 3.33 7-12 5.85 6.21 27 15 15 15 15 15 12 12 67 L  at Rugers 35-60 5.83 10-18 5.56 13-14 9.29 9.28 37 17 7 23 13 1 1 9 9 33 5 65 L  Nebraska 31-66 4.70 7-19 4.88 17-12 5.80 11-14 7.86 15-25 31 15 13 11 2 4 71 L  at No.25 Illinois 31-66 4.70 7-19 4.88 6-12 5.80 11-14 7.86 15-25 31 15 15 13 11 2 4 71 L  at No.7 Purdue 32-65 4.91 9-29 3.310 19-27 7.704 14-27 41 16 16 19 10 5 7 7 92	South Dakota	25-59	.424	12-25	.480	8-16	.500	13-27	40	21	16	18	1	8	70	
Nebraska 40-96 .417 9-37 .243 11-15 .733 14-35 .49 .29 .18 .16 4 11 100 .140T)  at Indiana 23-57 .404 8-22 .364 .41-17 .824 .833 .41 .12 .10 .15 5 7 68 Nebraska 39-76 .513 .15-32 .469 .9-12 .750 .15-39 .54 .18 .25 .12 .2 7 102 Nebraska 39-76 .513 .15-32 .469 .9-12 .760 .15-39 .54 .18 .25 .12 .2 7 102 Nebraska 39-76 .513 .14-31 .452 .7-11 .636 .12-24 .38 .15 .6 9 .3 4 67 Nebraska 15-8 .426 .7-22 .318 .15-17 .882 .9-24 .33 .14 .12 .20 .5 6 6 .8 3 .16 .99 .90 .10 .10 .10 .10 .10 .10 .10 .10 .10 .1	at Nebraska	28-61	.459	9-23	.391	18-26	.692	9-26	35	16	18	10	4	10	83	W
Nebraska 23-57	at NC State	33-90	.367	6-35	.171	32-43	.744	25-45	70	19	12	20	11	9	104	
Nebraska         23-61         .377         5-22         .227         4-5         .800         5-27         32         18         9         14         1         9         55         L           Michigan at Nebraska         39-76         .513         15-32         .469         9-12         .750         15-39         54         18         25         12         2         7         102	Nebraska	40-96	.417	9-37	.243	11-15	.733	14-35	49	29	18	16	4	11	100	L (40T)
Michigan at Nebraska 39-76	at Indiana	23-57	.404	8-22	.364	14-17	.824	8-33	41	12	10	15	5	7	68	
at Nebraska 32-72 3.19 5-35 1.43 16-21 7.62 14-24 38 15 6 9 3 4 67 L  vs. No. 18 Auburn Nebraska 39-76 5.13 14-31 4.52 7-11 6.36 12-24 36 15 26 8 3 16 99 Nebraska 23-54 4.26 7-22 3.18 15-17 8.82 9-24 33 14 12 20 5 6 68 L  Kansas State at Nebraska 19-58 3.28 5-28 1.79 15-22 6.682 9-27 36 15 9 17 3 12 58 L  Kennesaw State at Nebraska 30-57 5.26 15-29 5.17 13-21 6.19 3-28 31 21 20 17 5 10 88 W  No. 13 Ohio State at Nebraska 27-65 4.15 8-23 3.48 17-23 7.39 11-23 34 16 13 8 0 9 7 9 7 L(OT)  at No. 10 Michigan State 27-65 4.15 8-23 3.04 6-11 5.45 6-21 27 15 15 15 15 15 15 15 15 15 15 15 15 15	Nebraska	23-61	.377	5-22	.227	4-5	.800	5-27	32	18	9	14	1	9	55	L
vs. No. 18 Auburn Nebraska  23-54  A26  7-22  318  15-17  882  9-24  33  14  15  26  8  31  69  80  68  L  Kansas State 23-59  390  6-26  231  15-18  833  10-34  44  20  12  19  39  67  at Nebraska  19-58  328  5-28  179  15-22  682  9-27  36  15  9  17  30  15  9  17  31  21  58  L  Kennessaw State at Nebraska  30-57  526  15-29  517  13-21  619  789  11-31  42  21  88  21  0  7  7  42  11-31  40  21  88  21  0  7  7  7  41  41  41  42  41  81  81  81  81  81  81  81  81  81	Michigan	39-76	.513	15-32	.469	9-12	.750	15-39	54	18	25	12	2	7	102	
Nebraska         23-54         .426         7-22         .318         15-17         .882         9-24         33         14         12         20         5         6         68         L           Kansas State at Nebraska         23-59         .390         6-26         .231         15-18         .833         10-34         .44         20         12         19         .3         .9         .67         .28         .17         .15-12         .682         .9-27         .36         .15         .9         .17         .3         .12         .58         .L           Kennesaw State at Nebraska         26-63         .413         .7-26         .269         .15-19         .789         .11-31         .42         .21         .8         .21         .0         .7         .74         .47         .13-21         .619         .3-28         .31         .21         .0         .7         .74         .8         .0         .9         .79         .L(OT)         .88         .W          .8         .21         .0         .7         .74	at Nebraska	32-72	.319	5-35	.143	16-21	.762	14-24	38	15	6	9	3	4	67	L
Kansas State at Nebraska 23-59 3.90 6-26 231 15-18 8.33 10-34 44 20 12 19 3 9 67 at Nebraska 19-58 3.28 5-28 1.79 15-22 6.82 9-27 36 15 9 17 3 12 58 L  Kennesaw State at Nebraska 26-63 4.13 7-26 2.69 15-19 7.89 11-31 42 21 8 21 0 7 7 74 at Nebraska 30-57 5.26 15-29 5.17 13-21 6.19 3-28 31 21 20 17 5 10 88 W  No. 13 Ohio State at Nebraska 27-65 4.15 8-23 3.48 17-23 7.39 11-23 34 16 13 8 0 9 79 L(OT)  at No. 10 Michigan State Nebraska 29-56 5.18 8-17 4.71 13-19 6.84 11-29 40 12 18 19 5 13 79 LOT)  at Rutgers Nebraska 36-60 5.83 10-18 5.56 13-14 9.29 9-28 37 17 23 13 1 9 93 Nebraska 26-53 4.91 6-18 3.333 7-12 5.83 4.17 21 18 12 14 3 5 65 L  No. 25 Illinois Nebraska 31-66 4.70 7-19 3.68 12-19 6.32 15-27 42 15 13 9 8 6 81 Nebraska 27-59 4.58 6-12 5.00 11-14 7.86 6-25 31 15 13 11 2 4 71 L  at No. 7 Purdue 32-65 4.91 9-29 3.10 19-27 7.04 14-27 41 16 19 10 5 7 92	vs. No. 18 Auburn	39-76	.513	14-31	.452	7-11	.636	12-24	36	15	26	8	3	16	99	
at Nebraska 19-58 328 5-28 1.79 15-22 6.82 9-27 36 15 9 17 3 12 58 L  Kennesaw State at Nebraska 26-63 4.13 7-26 2.69 15-19 7.89 11-31 42 21 8 21 0 7 7 74 at Nebraska 30-57 5.26 15-29 5.17 13-21 6.19 3-28 31 21 20 17 5 10 88 W  No. 13 Ohio State at Nebraska 27-65 4.15 8-23 3.48 17-23 7.39 11-23 34 16 13 8 0 9 79 L(OT)  at No. 10 Michigan State Nebraska 29-56 5.18 8-17 4.71 13-19 6.84 11-29 40 12 18 19 5 13 79 Nebraska 27-60 4.50 7-23 3.04 6-11 5.545 6-21 27 15 15 15 15 15 1 12 67 L  at Rutgers Nebraska 26-53 4.91 6-18 3.33 7-12 5.83 4-17 21 18 12 14 3 5 65 L  No. 25 Illinois Nebraska 31-66 4.70 7-19 3.68 12-19 6.32 15-27 42 15 13 9 8 6 81 Nebraska 27-59 4.58 6-12 5.00 11-14 7.86 6-25 31 15 15 13 11 2 4 71 L  at No. 7 Purdue 32-65 4.91 9-29 3.10 19-27 7.04 14-27 41 16 19 10 5 7 92	Nebraska	23-54	.426	7-22	.318	15-17	.882	9-24	33	14	12	20	5	6	68	L
Kennesaw State at Nebraska 26-63	Kansas State	23-59	.390	6-26	.231	15-18	.833	10-34	44	20	12	19	3	9	67	
at No. 13 Ohio State at Nebraska 30-63	at Nebraska	19-58	.328	5-28	.179	15-22	.682	9-27	36	15	9	17	3	12	58	L
No. 13 Ohio State at Nebraska 29-56	Kennesaw State	26-63	.413	7-26	.269	15-19	.789	11-31	42	21	8	21	0	7	74	
at No. 10 Michigan State Nebraska 27-65	at Nebraska	30-57	.526	15-29	.517	13-21	.619	3-28	31	21	20	17	5	10	88	W
at No. 10 Michigan State Nebraska 29-56	No. 13 Ohio State	30-63	.476	16-34	.471	11-14	.786	13-29	42	19	17	16	5	4	87	
Nebraska       27-60       .450       7-23       .304       6-11       .545       6-21       27       15       15       15       1       12       67       L         at Rutgers Nebraska       35-60       .583       10-18       .556       13-14       .929       9-28       37       17       23       13       1       9       93       93       93       93       94       8       65       15       15       14       3       5       65       15       1       1       9       93       93       93       93       93       94       8       65       1       1       1       1       9       93       93       93       93       94       8       65       1       1       1       1       1       9       93       93       93       93       93       94       8       65       1       1       1       1       1       1       9       93       93       93       8       6       81       1       1       1       1       1       1       1       1       1       1       1       1       1       1       1       1       1	at Nebraska	27-65	.415	8-23	.348	17-23	.739	11-23	34	16	13	8	0	9	79	L (OT)
at Rutgers Nebraska 35-60 .583 10-18 .556 13-14 .929 9-28 37 17 23 13 1 9 93 Nebraska 26-53 .491 6-18 .333 7-12 .583 4-17 21 18 12 14 3 5 65 L  No. 25 Illinois Nebraska 27-59 .458 6-12 .500 11-14 .786 6-25 31 15 13 19 10 5 7 92  at No. 7 Purdue 32-65 .491 9-29 .310 19-27 .704 14-27 41 16 19 10 5 7 92	at No. 10 Michigan State	29-56	.518	8-17	.471	13-19	.684	11-29	40	12	18	19	5	13	79	
Nebraska       26-53       .491       6-18       .333       7-12       .583       4-17       21       18       12       14       3       5       65       L         No. 25 Illinois Nebraska       31-66       .470       7-19       .368       12-19       .632       15-27       42       15       13       9       8       6       81         Nebraska       27-59       .458       6-12       .500       11-14       .786       6-25       31       15       13       11       2       4       71       L         at No. 7 Purdue       32-65       .491       9-29       .310       19-27       .704       14-27       41       16       19       10       5       7       92	Nebraska	27-60	.450	7-23	.304	6-11	.545	6-21	27	15	15	15	1	12	67	L
Nebraska       26-53       .491       6-18       .333       7-12       .583       4-17       21       18       12       14       3       5       65       L         No. 25 Illinois       31-66       .470       7-19       .368       12-19       .632       15-27       42       15       13       9       8       6       81         Nebraska       27-59       .458       6-12       .500       11-14       .786       6-25       31       15       13       11       2       4       71       L         at No. 7 Purdue       32-65       .491       9-29       .310       19-27       .704       14-27       41       16       19       10       5       7       92	at Rutgers	35-60	.583	10-18	.556	13-14	.929	9-28	37	17	23	13	1	9	93	
Nebraska 27-59 .458 6-12 .500 11-14 .786 6-25 31 15 13 11 2 4 71 L at No. 7 Purdue 32-65 .491 9-29 .310 19-27 .704 14-27 41 16 19 10 5 7 92		26-53	.491	6-18	.333	7-12	.583	4-17	21	18	12	14	3	5	65	L
at No. 7 Purdue 32-65 .491 9-29 .310 19-27 .704 14-27 41 16 19 10 5 7 92	No. 25 Illinois	31-66	.470	7-19	.368	12-19	.632	15-27	42	15	13	9	8	6	81	
	Nebraska	27-59	.458	6-12	.500	11-14	.786	6-25	31	15	13	11	2	4	71	L
Nebraska 26-57 .456 8-19 .421 5-13 .385 8-23 31 21 14 17 1 6 65 L	at No. 7 Purdue	32-65	.491	9-29	.310	19-27	.704	14-27	41	16	19	10	5	7	92	
	Nebraska	26-57	.456	8-19	.421	5-13	.385	8-23	31	21	14	17	1	6	65	L

# 2021-22 SUPERLATIVES

Section	2021-22 N	IEBRASKA TEAM (	GAME HIGHS
SOUTH DAKOTA (11/27/2   FIELD GOALS MADE	DINTS	100	at NC State (12/01/21)
FIELD GOALS MADE 40 at NC State [12/01/2 31 IDAHO ST. (11/19/2 31 IDAHO ST. (11/19/2 72 MICHIGAN (12/07/2 72 MICHI		88	KENNESAW ST. (12/22/21)
STEALS   12   12   12   12   12   12   12   1		83	SOUTH DAKOTA (11/27/21)
FIELD GOAL ATTEMPTS 96 at NC State (12/01/2 72 MICHIGAN (12/07/2 FIELD GOAL PERCENTAGE .544 (31-57) IDAHO ST. (11/19/2 .529 (27-51) SOUTHERN U. (11/21/2 3 PT FIELD GOALS MADE 15 KENNESAW ST. (12/22/2 10 CREIGHTON (11/16/2 3 PT FG ATTEMPTS 37 at NC State (12/07/2 3 PT FG PERCENTAGE .517 (15-29) KENNESAW ST. (12/22/2 .500 (6-12) ILLINOIS (01/11/2 24 SOUTHERN U. (11/21/2 24 SOUTHERN U. (11/21/2 31 WESTERN ILL. (11/09/2 31 WESTERN ILL. (11/09/2 31 WESTERN ILL. (11/09/2 800 (24-30) SOUTHERN U. (12/21/2 .800 (24-30) SOUTHERN U. (11/21/2 .800 (4-5) at Indiana (12/04/2 ASSISTS 20 KENNESAW ST. (12/22/2 .41 SOUTHERN U. (11/21/2 .42 SOUTHERN U. (11/21/2 .44 SOUTHERN U. (11/	ELD GOALS MADE	40	at NC State (12/01/21)
72   MICHIGAN (12/07/2		31	IDAHO ST. (11/19/21)
FIELD GOAL PERCENTAGE	ELD GOAL ATTEMPTS	96	at NC State (12/01/21)
S.529 (27-51)   SOUTHERN U. (11/21/2   3 PT FIELD GOALS MADE   15   KENNESAW ST. (12/22/2   10   CREIGHTON (11/16/2   3 PT FG ATTEMPTS   37   at NC State (12/01/2   35   MICHIGAN (12/07/2   35   MICHIGAN (12/07/2   12/07/2		72	MICHIGAN (12/07/21)
3 PT FIELD GOALS MADE  15  KENNESAW ST. (12/22/2  10  CREIGHTON (11/16/2  37  at NC State (12/01/2  35  MICHIGAN (12/07/2  35  MICHIGAN (12/07/2  37  AT NC STATE (12/22/2  37  AT NC STATE (12/01/2  38  MICHIGAN (12/07/2  39  KENNESAW ST. (12/22/2  LILLINOIS (01/11/2  20  21  LILLINOIS (01/11/2  24  SOUTHERN U. (11/21/2  31  WESTERN ILL. (11/09/2  31  REBOUNDS  49  30  SOUTHERN U. (11/21/2  30  SOUTHERN U. (11/21/2  30  ASSISTS  40  SAM HOUSTON (11/12/2  40  SAM HOUSTON (11/12/2  ASSISTS  20  KENNESAW ST. (12/22/2  18  Five tim  STEALS	ELD GOAL PERCENTAGE	.544 (31-57)	IDAHO ST. (11/19/21)
10 CREIGHTON (11/16/2 3 PT FG ATTEMPTS 37 at NC State (12/01/2 35 MICHIGAN (12/07/2 3 PT FG PERCENTAGE .517 (15-29) KENNESAW ST. (12/22/2 .500 (6-12) ILLINOIS (01/11/2 FREE THROWS MADE 26 SAM HOUSTON (11/12/2 FREE THROW ATTEMPTS 36 SAM HOUSTON (11/12/2 31 WESTERN ILL. (11/09/2 300 (24-30) SOUTHERN U. (11/21/2 .800 (24-30) SOUTHERN U. (11/21/2 .800 (4-5) at Indiana (12/04/2 ASSISTS 40 SAM HOUSTON (11/12/2 ASSISTS 20 KENNESAW ST. (12/22/2 18 Five tim STEALS 12 at Michigan St. (01/05/2		.529 (27-51)	SOUTHERN U. (11/21/21)
3 PT FG ATTEMPTS 37 at NC State (12/01/2 35 MICHIGAN (12/07/2 3 PT FG PERCENTAGE .517 (15-29) KENNESAW ST. (12/22/2 .500 (6-12) ILLINOIS (01/11/2 FREE THROWS MADE 26 SAM HOUSTON (11/21/2 FREE THROW ATTEMPTS 36 SAM HOUSTON (11/21/2 31 WESTERN ILL. (11/09/2 FREE THROW PERCENTAGE .882 (15-17) vs Auburn (12/11/2 .800 (24-30) SOUTHERN U. (11/21/2 .800 (4-5) at Indiana (12/04/2 ASSISTS 40 SAM HOUSTON (11/12/2 ASSISTS 20 KENNESAW ST. (12/22/2 18 Five tim STEALS 12 at Michigan St. (01/05/2	PT FIELD GOALS MADE	15	KENNESAW ST. (12/22/21)
35 MICHIGAN (12/07/2 3 PT FG PERCENTAGE .517 (15-29) KENNESAW ST. (12/22/2 .500 (6-12) ILLINOIS (01/11/2 FREE THROWS MADE .26 SAM HOUSTON (11/12/2 24 SOUTHERN U. (11/21/2 FREE THROW ATTEMPTS .36 SAM HOUSTON (11/12/2 .31 WESTERN ILL. (11/09/2 FREE THROW PERCENTAGE .882 (15-17) vs Auburn (12/11/2 .800 (24-30) SOUTHERN U. (11/21/2 .800 (4-5) at Indiana (12/04/2 .800 (4-5) at No Sam Houston (11/12/2 ASSISTS .20 KENNESAW ST. (12/22/2 18 Five tim STEALS .12 at Michigan St. (01/05/2		10	CREIGHTON (11/16/21)
3 PT FG PERCENTAGE .517 (15-29) KENNESAW ST. (12/22/2 .500 (6-12) ILLINOIS (01/11/2 FREE THROWS MADE .26 SAM HOUSTON (11/12/2 .24 SOUTHERN U. (11/21/2 .31 WESTERN ILL. (11/09/2 .31 WESTERN ILL. (11/09/2 .31 WESTERN ILL. (11/09/2 .300 (24-30) SOUTHERN U. (11/21/2 .800 (24-30) SOUTHERN U. (11/21/2 .800 (4-5) at Indiana (12/04/2 .800 (4-5) .34 NC State (12/01/2 .34 ASSISTS .20 KENNESAW ST. (12/22/2 .35 Five time STEALS .20 At Michigan St. (01/05/2 .35 AM HOUSTON STEALS .31 At Michigan St. (01/05/2 .32 ASSISTS .32 At Michigan St. (01/05/2 .33 AM HOUSTON STEALS .32 AM HOUSTON STEALS .32 AT MICHIGAN ST. (01/05/2 .34 AM ICHIGAN ST. (01/05/2 .34	PT FG ATTEMPTS	37	at NC State (12/01/21)
SOU (6-12)   ILLINOIS (01/11/2)		35	MICHIGAN (12/07/21)
FREE THROWS MADE         26         SAM HOUSTON (11/12/12/12/12/12/12/12/12/12/12/12/12/1	PT FG PERCENTAGE	.517 (15-29)	KENNESAW ST. (12/22/21)
24   SOUTHERN U. (11/21/2   FREE THROW ATTEMPTS   36   SAM HOUSTON (11/12/2   31   WESTERN ILL. (11/09/2   FREE THROW PERCENTAGE   .882 (15-17)   vs Auburn (12/11/2   .800 (24-30)   SOUTHERN U. (11/21/2   .800 (4-5)   at Indiana (12/04/2   REBOUNDS   49   at NC State (12/01/2   40   SAM HOUSTON (11/12/2   ASSISTS   20   KENNESAW ST. (12/22/2   18   Five times   STEALS   12   at Michigan St. (01/05/2)		.500 (6-12)	ILLINOIS (01/11/22)
FREE THROW ATTEMPTS         36         SAM HOUSTON (11/12/2)           31         WESTERN ILL. (11/09/2)           FREE THROW PERCENTAGE         .882 (15-17)         vs Auburn (12/11/2)           .800 (24-30)         SOUTHERN U. (11/21/2)           .800 (4-5)         at Indiana (12/04/2)           REBOUNDS         49         at NC State (12/01/2)           40         SAM HOUSTON (11/12/2)           ASSISTS         20         KENNESAW ST. (12/22/2)           18         Five tim           STEALS         12         at Michigan St. (01/05/2)	EE THROWS MADE	26	SAM HOUSTON (11/12/21)
31   WESTERN ILL. (11/09/2   11/09/2   12/11/2   13/11   13/11/2		24	SOUTHERN U. (11/21/21)
FREE THROW PERCENTAGE  .882 (15-17) vs Auburn (12/11/2 .800 (24-30) SOUTHERN U. (11/21/2 .800 (4-5) at Indiana (12/04/2 .800 (4-5) at NC State (12/01/2 .800 (4-5) AV SAM HOUSTON (11/12/2 .800	EE THROW ATTEMPTS	36	SAM HOUSTON (11/12/21)
1.800 (24-30)   SOUTHERN U. (11/21/2   .800 (4-5)   at Indiana (12/04/2   .800 (4-5)   at Indiana (12/04/2   .800 (4-5)   at Indiana (12/04/2   .800 (4-5)   at INC State (12/01/2   .800   .		31	WESTERN ILL. (11/09/21)
.800 (4-5)         at Indiana (12/04/2           REBOUNDS         49         at NC State (12/01/2           40         SAM HOUSTON (11/12/2           ASSISTS         20         KENNESAW ST. (12/22/2           18         Five tim           STEALS         12         at Michigan St. (01/05/2	EE THROW PERCENTAGE	.882 (15-17)	vs Auburn (12/11/21)
REBOUNDS     49     at NC State (12/01/2       40     SAM HOUSTON (11/12/2       ASSISTS     20     KENNESAW ST. (12/22/2       18     Five tim       STEALS     12     at Michigan St. (01/05/2		.800 (24-30)	SOUTHERN U. (11/21/21)
40 SAM HOUSTON (11/12/2 ASSISTS 20 KENNESAW ST. (12/22/2 18 Five tim STEALS 12 at Michigan St. (01/05/2		.800 (4-5)	at Indiana (12/04/21)
ASSISTS 20 KENNESAW ST. (12/22/1:	BOUNDS	49	at NC State (12/01/21)
18         Five tim           STEALS         12         at Michigan St. (01/05/2		40	SAM HOUSTON (11/12/21)
STEALS 12 at Michigan St. (01/05/2	SISTS	20	KENNESAW ST. (12/22/21)
		18	Five times
	EALS	12	at Michigan St. (01/05/22)
12 KANSAS ST. (12/19/2		12	KANSAS ST. (12/19/21)
	OCKED SHOTS	6	SAM HOUSTON (11/12/21)
5 KENNESAW ST. (12/22/2		5	KENNESAW ST. (12/22/21)
5 vs Auburn (12/11/2		5	vs Auburn (12/11/21)
5 CREIGHTON (11/16/2		5	CREIGHTON (11/16/21)
TURNOVERS 20 vs Auburn (12/11/2	IRNOVERS	20	vs Auburn (12/11/21)
17 Three tim		17	Three times
FOULS 29 at NC State (12/01/2	IULS	29	at NC State (12/01/21)
21 at Purdue (01/14/2		21	at Purdue (01/14/22)
21 KENNESAW ST. (12/22/2		21	KENNESAW ST. (12/22/21)

2021-22 0	PPONENT TEAM	GAME HIGHS
POINTS	104	at NC State (12/01/21)
	102	MICHIGAN (12/07/21)
	99	vs Auburn (12/11/21)
FIELD GOALS MADE	39	vs Auburn (12/11/21)
	39	MICHIGAN (12/07/21)
FIELD GOAL ATTEMPTS	90	at NC State (12/01/21)
	77	WESTERN ILL. (11/09/21)
FIELD GOAL PERCENTAGE	.583 (35-60)	at Rutgers (01/08/22)
	.518 (29-56)	at Michigan St. (01/05/22)
3 PT FIELD GOALS MADE	16	OHIO ST. (01/02/22)
	15	MICHIGAN (12/07/21)
3 PT FG ATTEMPTS	37	IDAHO ST. (11/19/21)
	35	at NC State (12/01/21)
3 PT FG PERCENTAGE	.556 (10-18)	at Rutgers (01/08/22)
	.480 (12-25)	SOUTH DAKOTA (11/27/21)
FREE THROWS MADE	32	at NC State (12/01/21)
	19	at Purdue (01/14/22)
FREE THROW ATTEMPTS	43	at NC State (12/01/21)
	27	at Purdue (01/14/22)
FREE THROW PERCENTAGE	.929 (13-14)	at Rutgers (01/08/22)
	.900 (9-10)	SOUTHERN U. (11/21/21)
REBOUNDS	70	at NC State (12/01/21)
	57	WESTERN ILL. (11/09/21)
ASSISTS	26	vs Auburn (12/11/21)
	25	MICHIGAN (12/07/21)
STEALS	16	vs Auburn (12/11/21)
	13	at Michigan St. (01/05/22)
BLOCKED SHOTS	11	at NC State (12/01/21)
	8	ILLINOIS (01/11/22)
TURNOVERS	21	KENNESAW ST. (12/22/21)
	20	at NC State (12/01/21)
FOULS	30	SAM HOUSTON (11/12/21)
	25	WESTERN ILL. (11/09/21)

2021-22 N	EBRASKA TEAM (	GAME LOWS
POINTS	55	at Indiana (12/04/21)
	58	KANSAS ST. (12/19/21)
FIELD GOALS MADE	19	KANSAS ST. (12/19/21)
	22	SAM HOUSTON (11/12/21)
FIELD GOAL ATTEMPTS	51	SOUTHERN U. (11/21/21)
	53	TENNESSEE ST. (11/23/21)
	53	at Rutgers (01/08/22)
FIELD GOAL PERCENTAGE	.319 (23-72)	MICHIGAN (12/07/21)
	.328 (19-58)	KANSAS ST. (12/19/21)
3 PT FIELD GOALS MADE	4	SAM HOUSTON (11/12/21)
	4	SOUTHERN U. (11/21/21)
3 PT FG ATTEMPTS	12	ILLINOIS (01/11/22)
	18	at Rutgers (01/08/22)
3 PT FG PERCENTAGE	.143 (5-35)	MICHIGAN (12/07/21)
	.174 (4-23)	SOUTHERN U. (11/21/21)
FREE THROWS MADE	4	at Indiana (12/04/21)
	5	at Purdue (01/14/22)
FREE THROW ATTEMPTS	5	at Indiana (12/04/21)
	9	CREIGHTON (11/16/21)
FREE THROW PERCENTAGE	.385 (5-13)	at Purdue (01/14/22)
	.545 (6-11)	at Michigan St. (01/05/22)
REBOUNDS	21	at Rutgers (01/08/22)
	27	at Michigan St. (01/05/22)
ASSISTS	6	WESTERN ILL. (11/09/21)
	6	MICHIGAN (12/07/21)
STEALS	4	SOUTHERN U. (11/21/21)
	4	MICHIGAN (12/07/21)
	4	ILLINOIS (01/11/22)
BLOCKED SHOTS	0	OHIO ST. (01/02/22)
TURNOVERS	7	CREIGHTON (11/16/21)
	8	IDAHO ST. (11/19/21)
	8	OHIO ST. (01/02/22)
FOULS	13	TENNESSEE ST. (11/23/21)
	14	vs Auburn (12/11/21)

2021-22 OI	PPONENT TEAM	GAME LOWS
POINTS	59	SOUTHERN U. (11/21/21)
	60	IDAHO ST. (11/19/21)
	65	SAM HOUSTON (11/12/21)
FIELD GOALS MADE	20	IDAHO ST. (11/19/21)
	22	SOUTHERN U. (11/21/21)
FIELD GOAL ATTEMPTS	51	IDAHO ST. (11/19/21)
	56	at Michigan St. (01/05/22)
FIELD GOAL PERCENTAGE	.338 (22-65)	SOUTHERN U. (11/21/21)
	.367 (33-90)	at NC State (12/01/21)
3 PT FIELD GOALS MADE	6	SOUTHERN U. (11/21/21)
	6	at NC State (12/01/21)
	6	KANSAS ST. (12/19/21)
3 PT FG ATTEMPTS	17	at Michigan St. (01/05/22)
	18	at Rutgers (01/08/22)
3 PT FG PERCENTAGE	.171 (6-35)	at NC State (12/01/21)
	.231 (6-26)	KANSAS ST. (12/19/21)
FREE THROWS MADE	6	WESTERN ILL. (11/09/21)
	7	vs Auburn (12/11/21)
FREE THROW ATTEMPTS	10	SOUTHERN U. (11/21/21)
	11	vs Auburn (12/11/21)
FREE THROW PERCENTAGE	.429 (6-14)	WESTERN ILL. (11/09/21)
	.500 (8-16)	SAM HOUSTON (11/12/21)
	.500 (8-16)	SOUTH DAKOTA (11/27/21)
REBOUNDS	30	SOUTHERN U. (11/21/21)
	31	IDAHO ST. (11/19/21)
ASSISTS	8	KENNESAW ST. (12/22/21)
	10	SAM HOUSTON (11/12/21)
	10	at Indiana (12/04/21)
STEALS	3	TENNESSEE ST. (11/23/21)
	4	SAM HOUSTON (11/12/21)
	4	OHIO ST. (01/02/22)
BLOCKED SHOTS	0	KENNESAW ST. (12/22/21)
TURNOVERS	8	vs Auburn (12/11/21)
	9	ILLINOIS (01/11/22)
FOULS	12	at Indiana (12/04/21)
	12	at Michigan St. (01/05/22)

# 2021-22 SUPERLATIVES

									WO	N/LOS	SMAR	GIN									
	1	2	3	4	5	6	7	8	9	10	11	12	13	14	15	16	17	18	19	20	+20
Husker Wins	0	0	0	0	0	1	0	0	1	0	0	0	1	1	0	0	0	1	0	0	1
Husker Losses	1	0	0	1	0	0	0	2	1	1	0	1	1	0	0	0	0	0	0	0	4

20	021-22 INDV	/IDUAL GAME HIGHS	2	021-22 OPP	ONENT GAME
			Points	39	Dereon Seabron at N
Points	31	Alonzo Verge Jr. vs Michigan (12/07/21)		35	Malaki Branham vs C
	29	Bryce McGowens vs Sam Houston (11/12/21)		31	Savion Flagg vs Sam I
	26	Alonzo Verge Jr. vs Western III. (11/09/21)	Field Goals Made	13	Malaki Branham vs C
Field Goals Made	12	Alonzo Verge Jr. vs Michigan (12/07/21)		12	Savion Flagg vs Sam I
	11	Alonzo Verge Jr. at NC State (12/01/21)	Field Goal Att.	22	Savion Flagg vs Sam I
Field Goal Att.	23	Bryce McGowens at NC State (12/01/21)		21	Dereon Seabron at N
	22	Alonzo Verge Jr. at NC State (12/01/21)	FG Pct (min 5 made)	.833 (5-6)	Malik Hall at Michiga
FG Pct (min 5 made)	1.000 (7-7)	Walker, Derrick vs Tennessee St. (11/23/21)	10100 (	.778 (7-9)	Max Christie at Mich
	1.000 (5-5)	Walker, Derrick vs Idaho St. (11/19/21)	3-Point FG Made	6	Malaki Branham vs C
3-Point FG Made	5	Tominaga, Keisei at NC State (12/01/21)	5-Former dividue	6	Dedric Boyd vs Tenne
	5	Tominaga, Keisei vs South Dakota (11/27/21)	2 Daint FC Att	11	
3-Point FG Att.	11	Tominaga, Keisei vs Michigan (12/07/21)	3-Point FG Att.		Dedric Boyd vs Tenne
	11	Tominaga, Keisei at NC State (12/01/21)	20,500,41,2	11	Brion Whitley vs Sou
3-Pt FG Pct (min 2 made)	1.000 (2-2)	Mayen, Lat vs Illinois (01/11/22)	3-Pt FG Pct (min 2 made)	1.000 (3-3)	Terrance Williams II v
	.833 (5-6)	Tominaga, Keisei vs South Dakota (11/27/21)		1.000 (2-2)	Dean Reiber at Rutge
Free Throws Made	10	Bryce McGowens vs Southern U. (11/21/21)		1.000 (2-2)	Aundre Hyatt at Rutg
	10	Bryce McGowens vs Western III. (11/09/21)		1.000 (2-2)	Mark Smith vs Kansa
Free Throw Att.	12	Bryce McGowens vs Western III. (11/09/21)		1.000 (2-2)	Kenny Cooper vs Ten
	10	Bryce McGowens vs South Dakota (11/27/21)	Free Throws Made	17	Dereon Seabron at N
	10	Bryce McGowens vs Southern U. (11/21/21)		10	Ron Harper Jr. at Rut
FT Pct (min 3 made)	1.000 (10-10)	Bryce McGowens vs Southern U. (11/21/21)	Free Throw Att.	20	Dereon Seabron at N
	1.000 (6-6)	Bryce McGowens at Rutgers (01/08/22)		10	Trent Frazier vs Illino
	1.000 (6-6)	Alonzo Verge Jr. vs Michigan (12/07/21)		10	Ron Harper Jr. at Rut
	1.000 (6-6)	Alonzo Verge Jr. vs Southern U. (11/21/21)	FT Pct (min 3 made)	1.000 (10-10)	Ron Harper Jr. at Rut
Rebounds	13	Walker, Derrick at NC State (12/01/21)	,	1.000 (7-7)	Terrell Burden vs Ker
	13	Alonzo Verge Jr. vs Western III. (11/09/21)		1.000 (6-6)	Sasha Stefanovic at F
Assists	12	Alonzo Verge Jr. vs Kennesaw St. (12/22/21)		1.000 (6-6)	Xavier Johnson at Inc
	11	Alonzo Verge Jr. at NC State (12/01/21)		1.000 (5-5)	Ismael Massoud vs K
Steals	5	Breidenbach, Wilhelm vs South Dakota (11/27/21)		1.000 (3-3)	Omar Payne vs Illinoi
	4	Walker, Derrick vs Ohio St. (01/02/22)		1.000 (4-4)	Max Christie at Mich
	4	Alonzo Verge Jr. vs Kansas St. (12/19/21)			Mayson Quartlebaur
	4	Alonzo Verge Jr. vs Sam Houston (11/12/21)		1.000 (4-4)	•
Blocked Shots	3	Walker, Derrick vs Kennesaw St. (12/22/21)		1.000 (4-4)	Jabari Smith vs Aubu
	2	Alonzo Verge Jr. vs Auburn (12/11/21)		1.000 (4-4)	Carlos Marshall Jr. vs
	2	Walker, Derrick vs Auburn (12/11/21)		1.000 (4-4)	Austin Smellie vs Idal
	2	Walker, Derrick at NC State (12/01/21)		1.000 (3-3)	Cam Hayes at NC Sta
	2	Walker, Derrick vs Southern U. (11/21/21)		1.000 (3-3)	Brion Whitley vs Sou
	2	Breidenbach, Wilhelm vs Creighton (11/16/21)	Rebounds	19	Dereon Seabron at N
	2	Walker, Derrick vs Creighton (11/16/21)		14	Zed Key vs Ohio St. (
	2	Derrick Walker vs Sam Houston (11/12/21)	Assists	8	Paul Mulcahy at Rute
Turnovers	7	Alonzo Verge Jr. vs Kennesaw St. (12/22/21)		8	DeVante' Jones vs M
	7	Alonzo Verge Jr. vs Auburn (12/11/21)		8	Kenny Cooper vs Ten
Minutes	58	Bryce McGowens at NC State (12/01/21)	Steals	5	Walker Kessler vs Au
	54	Alonzo Verge Jr. at NC State (12/01/21)		5	Zep Jasper vs Auburr
	50	Walker, Derrick at NC State (12/01/21)	Blocked Shots	8	Ebenezer Dowuona a
	44	Tominaga, Keisei at NC State (12/01/21)		4	Omar Payne vs Illinoi
	39	Bryce McGowens vs Western III. (11/09/21)		4	E.J. Liddell vs Ohio S
				4	Trayce Jackson-Davis
			Turnovers	7	A I Hoggard at Mich

	2021-22 HUSKER LINEUPS
No.	Starting Lineup
1.	B. McGowens, T. McGowens, Verge Jr., Walker, Wilcher0-
2.	Mayen, B. McGowens, T. McGowens, Verge Jr., Walker1-
3.	Edwards, Mayen, B.McGowens, Verge Jr., Walker 4-
3.	Mayen, B. McGowens, Tominaga, Verge Jr., Walker 1-

20	)21-22 OPP	ONENT GAME HIGHS
Points	39	Dereon Seabron at NC State (12/01/21)
	35	Malaki Branham vs Ohio St. (01/02/22)
	31	Savion Flagg vs Sam Houston (11/12/21)
Field Goals Made	13	Malaki Branham vs Ohio St. (01/02/22)
	12	Savion Flagg vs Sam Houston (11/12/21)
Field Goal Att.	22	Savion Flagg vs Sam Houston (11/12/21)
	21	Dereon Seabron at NC State (12/01/21)
FG Pct (min 5 made)	.833 (5-6)	Malik Hall at Michigan St. (01/05/22)
	.778 (7-9)	Max Christie at Michigan St. (01/05/22)
3-Point FG Made	6	Malaki Branham vs Ohio St. (01/02/22)
	6	Dedric Boyd vs Tennessee St. (11/23/21)
3-Point FG Att.	11	Dedric Boyd vs Tennessee St. (11/23/21)
	11	Brion Whitley vs Southern U. (11/21/21)
3-Pt FG Pct (min 2 made)	1.000 (3-3)	Terrance Williams II vs Michigan (12/07/21)
	1.000 (2-2)	Dean Reiber at Rutgers (01/08/22)
	1.000 (2-2)	Aundre Hyatt at Rutgers (01/08/22)
	1.000 (2-2)	Mark Smith vs Kansas St. (12/19/21)
	1.000 (2-2)	Kenny Cooper vs Tennessee St. (11/23/21)
Free Throws Made	17	Dereon Seabron at NC State (12/01/21)
	10	Ron Harper Jr. at Rutgers (01/08/22)
Free Throw Att.	20	Dereon Seabron at NC State (12/01/21)
	10	Trent Frazier vs Illinois (01/11/22)
	10	Ron Harper Jr. at Rutgers (01/08/22)
FT Pct (min 3 made)	1.000 (10-10)	Ron Harper Jr. at Rutgers (01/08/22)
	1.000 (7-7)	Terrell Burden vs Kennesaw St. (12/22/21)
	1.000 (6-6)	Sasha Stefanovic at Purdue (01/14/22)
	1.000 (6-6)	Xavier Johnson at Indiana (12/04/21)
	1.000 (5-5)	Ismael Massoud vs Kansas St. (12/19/21)
	1.000 (4-4)	Omar Payne vs Illinois (01/11/22)
	1.000 (4-4)	Max Christie at Michigan St. (01/05/22)
	1.000 (4-4)	Mayson Quartlebaum vs Kennesaw St. (12/22/21)
	1.000 (4-4)	Jabari Smith vs Auburn (12/11/21)
	1.000 (4-4)	Carlos Marshall Jr. vs Tennessee St. (11/23/21)
	1.000 (4-4)	Austin Smellie vs Idaho St. (11/19/21)
	1.000 (3-3)	Cam Hayes at NC State (12/01/21)
	1.000 (3-3)	Brion Whitley vs Southern U. (11/21/21)
Rebounds	19	Dereon Seabron at NC State (12/01/21)
	14	Zed Key vs Ohio St. (01/02/22)
Assists	8	Paul Mulcahy at Rutgers (01/08/22)
	8	DeVante' Jones vs Michigan (12/07/21)
	8	Kenny Cooper vs Tennessee St. (11/23/21)
Steals	5	Walker Kessler vs Auburn (12/11/21)
	5	Zep Jasper vs Auburn (12/11/21)
Blocked Shots	8	Ebenezer Dowuona at NC State (12/01/21)
	4	Omar Payne vs Illinois (01/11/22)
	4	E.J. Liddell vs Ohio St. (01/02/22)
	4	Trayce Jackson-Davis at Indiana (12/04/21)
Turnovers	7	A.J. Hoggard at Michigan St. (01/05/22)
	7	Dereon Seabron at NC State (12/01/21)

	2021-22 GAME RECAPS													
					(	Nebraska Individual Le	eaders	)						
Date	Opponent	Result	Record (B1G)	Attend.	Points	Rebounds	Assists	Steals						
11/9	Western Illinois	L, 74-75	0-1 (0-0)	15,312	Verge (26)	Verge (13)	Verge (5)	T. McGowens, Tominaga (3)						
11/12	Sam Houston	W, 74-65	1-1 (0-0)	15,474	McGowens (29)	T. McGowens (9)	Verge (7)	Verge (4)						
11/16	Creighton	L, 69-77	1-2 (0-0)	15,939	Webster (20)	4 players (5)	Verge (4)	Wilcher, Webster (2)						
11/19	Idaho State	W, 78-60	2-2 (0-0)	15,274	Walker (14)	B. McGowens (7)	Webster (5)	Wilcher (2)						
11/21	Southern	W, 82-59	3-2 (0-0)	15,252	B. McGowens (18)	B. McGowens (11)	Three players (4)	Webster, B. McGowens (2)						
11/23	Tennessee State	W, 79-73	4-2 (0-0)	15,236	B. McGowens, Verge (18)	B. McGowens, Walker (6)	Verge (10)	Verge (3)						
11/27	South Dakota	W, 83-70	5-2 (0-0)	15,685	Tominaga (23)	B. McGowens (8)	Verge (5)	Breidenbach (5)						
12/1	at NC State	L 100-104 (4OT)	5-3 (0-0)	11,562	Verge (25)	Walker (13)	Verge (11)	Verge (3)						
12/4	at Indiana	L, 55-68	5-4 (0-1)	17,222	Verge (15)	Verge, B. McGowens (5)	Verge (3)	Walker, Webster, Andre (2)						
12/7	Michigan	L, 67-102	5-5 (0-2)	15,426	Verge (31)	Verge (8)	Verge (3)	Briedenbach (2)						
12/11	vs. No. 18 Auburn	L, 68-99	5-6 (0-2)		Wilcher (17)	Walker (10)	Walker, Verge (4)	Tominaga (3)						
12/19	Kansas State	L, 58-67	5-7 (0-2)	15,043	Verge (21)	Walker (9)	Verge (5)	Verge (4)						
12/22	Kennesaw State	W, 88-74	6-7 (0-2)	14,519	Tominaga (18)	Verge (7)	Verge (12)	Verge, B. McGowens (2)						
1/2	No. 13 Ohio State	L, 79-88 (OT)	6-8 (0-3)	14,478	McGowens (18)	Walker (10)	Verge (4)	Walker (4)						
1/5	at No. 10 Michigan St.	L, 67-79	6-9 (0-4)	14,797	Walker (16)	Four players (4)	Verge (5)	Four players (2)						
L/8	at Rutgers	L, 65-93	6-10 (0-5)	8,000	B. McGowens (17)	Walker (6)	Verge (4)	Five players (1)						
1/11	No. 25 Illinois	L, 71-81	6-11 (0-6)	14,069	B. McGowens (19)	Walker (7)	Verge (9)	Four players (1)						
1/14	at No. 7 Purdue	L, 65-92	6-12 (0-7)	14.804	Tominaga (11)	Mayen (8)	Webster (5)	Tominaga (2)						

THE LAST TIME												
	Nebraska	A Nebraska Opponent										
Scored 100 or more points	100; at NC State, 12/1/21	102; Michigan, 12/7/21										
Scored 90 or more points	100; at NC State, 12/1/21	92; at Purdue, 1/14/22										
Scored 41 to 50 points	48; Wisconsin, 2/10/21	50; Northwestern, 2/16/19										
Scored 40 or fewer points	38; at Oregon, 12/15/12	38; Southwest Minnesota State, 12/28/18										
Shot 70% from the field	723; vs. UNC Wilmington 12/5/97 (34-47)	.723; Kansas, 2/2/85 (34-47)										
Shot 60% from the field		.630; Michigan, 3/5/17 (34-54)										
Shot 90% from the free throw line (Min 10 attempts)	909; vs. Southwest Minnesota State, 12/28/18 (10-11)	.929; at Rutgers, 1/8/22 (13-14)										
Made 10, 3-Point Field Goals	15; Kennesaw State, 12/22/2021 (15-29)	10, at Rutgers, 1/8/22 (10-18)										
Had 60 rebounds	60; vs. Oral Roberts, 12/22/99	70; at NC State, 12/1/21										
Had 50 rebounds	51; at NC State, 12/1/21	54; Michigan, 12/7/21										
Had 30 assists	35, vs. Northeastern Illinois, 12/21/94	32; at Minnesota, 3/8/20										
Had 15 steals	16, vs. McNeese State, 11/25/20	16; at Creighton, 12/11/2020										
Had 10 blocked shots	14; at Northwestern, 1/2/18	11; at NC State, 12/1/21										
Had 10 or fewer turnovers	8; Ohio State, 1/2/22	9; Illinois, 1/11/2022										
Had 20 or more turnovers	20; vs. Auburn, 12/11/21	21; Kennesaw State, 12/22/21										
Had three players with 20 points	vs. Iowa, 3/10/19	Michigan, 1/14/17										
	(Palmer Jr. 27; Watson Jr. 23; Roby 23)	(Wagner 23, Irvin 21, Walton 20)										
Had three players with 10 rebounds	vs. Texas Tech, 1/19/00	at Kansas, 1/9/02										
	(Bradford 16, Ffriend 12, Truscott 11)	(Collison 13, Gooden 12, Simien 10)										
Had five players reach double-figure points	vs. Minnesota, 2/27/21	Auburn, 12/11/21										
	(Banton-14; Walker-12; McGowens-11; Webster-10; Thorbjarnarson-10)	(Smith-21; Green-19; Cambridge-14; Johnson-12; Williams-10)										
Had a player score 40 points	41; Teddy Allen vs. Penn State 2/23/21	41; Marcus Carr, Minnesota, 2/27/21										
Had a player score 30 points	41; Teddy Allen vs. Penn State 2/23/21	36. Malaki Branham, Ohio State, 1/2/22										
Had a player grab 15 rebounds	19; Yvan Ouedraogo vs. Northwestern, 3/1/20	19; Dereon Seabron, NC State, 12/1/21										
Had a player dish out 10 assists	12; Alonzo Verge Jr. vs. Kennesaw State, 12/22/21	11; Marcus Carr, at Minnesota, 3/8/20										
Had a player collect five steals	5; Wilhelm Breidenbach vs. South Dakota, 11/27/21	5; Walker Kessler and Zep Jasper, vs. Auburn, 12/11/21										
Had a player block five shots	5; Isaiah Roby vs. Maryland, 2/6/18	8; Evebezer Dowuowa,NC State, 12/1/2021										
Had a player with a triple double												

# SPECALITY STATS

						MIS	C. REVIEW							
Nebraska Record When:	All (W)	All(L)	H(W)	H(L)	A (W)	A (L)	Rebounds are Even	1	0	1	0	0	0	
Ahead at Halftime	4	4	4	3	0	1	Committing More TOs than Opp	0	5	0	2	0	3	
Behind at Halftime	2	8	2	3	0	5	Committing Fewer TOs than Opp	6	7	6	4	0	3	
Tied at Halftime	0	0	0	0	0	0	Turnovers are Even	0	0	0	0	0	0	
Bench Outscores Opponent's	5	3	5	2	0	1	Leading with 5:00 left	6	2	6	1	0	1	
Opponent Bench Outscores NU	1	8	1	4	0	4	Trailing with 5:00 left	0	10	0	5	0	5	
Bench scoring is even	0	1	0	0	0	1	Tied with 5:00 left	0	0	0	0	0	0	
Shooting 50% or Better	4	0	4	0	0	0	In Overtime	0	2	0	1	0	1	
Shooting Under 50%	2	12	2	6	0	6	Scoring 80 or more points	3	1	3	0	0	1	
Opp. Shoots 50% or Better	0	4	0	1	0	3	Scoring 61 to 79 points	3	9	3	5	0	4	
Opp. Shoots Under 50%	6	8	6	5	0	3	Scoring 60 or fewer points	0	2	0	1	0	1	
Outshooting Opponent (pct.)	6	1	6	0	0	1	Allowing 80 or more points	0	7	0	3	0	4	
Outshot by Opponent (pct.)	0	10	0	5	0	5	Allowing 61 to 79 points	4	5	4	3	0	2	
Shooting is even	0	1	0	1	0	0	Allowing 60 or fewer points	2	0	2	0	0	0	
Outrebounding Opponent	1	0	1	0	0	0								
Outrebounded by Opponent	4	12	4	6	0	6								

	MISC. 7	TOTALS
Biggest margin of victory		Largest halftime lead surrenderd Largest lead at any time Largest deficit at any time Largest runs without opponent s Largest opponent run without NU

Largest halftime lead surrendered in loss	
Largest lead at any time	28, Southern (11/21)
= -	35, Michigan (12/7)
Largest runs without opponent scoring	15, South Dakota (11/27); Kennesaw State (12/22)
Largest opponent run without NU scoring14,	at NC State (12/1); vs. Auburn (12/11); at Purdue (1/14)

				SPECIALI'	TY STATS			
Opponent	NU-Opp Paint	NU-Opp off TO	NU-Opp 2nd Ch.	NU-Opp Bench	Largest Lead	Largest Deficit	Tip	1st Sub(s)
Western Illinois	30-42	21-13	8-22	3-18	7 (6:54, 1st)	7 (13:54 1st)	W	Tominaga, Breidenbach
Sam Houston	36-24	18-8	14-14	17-12	11 (0:35, 2nd)	10 (1st, 7:22)	W	Wilcher, Tominaga
Creighton	30-34	24-7	9-12	42-11	4 (18:45, 1st)	19 (1st, 10:27)	L	Breidenbach
Idaho State	42-14	25-6	7-8	37-12	26 (5:14, 2nd)	3 (1st, 14:36)	W	Wilcher
Southern	46-20	23-6	4-3	33-32	28 (2:34, 2nd)	-	L	Wilcher
Tennessee State	34-18	21-12	9-11	20-37	10 (16:11, 1st)	4 (1st, 2:18)	L	Wilcher, Breidenbach
South Dakota	36-26	24-7	5-20	43-17	23 (4:50, 2nd)	6 (1st, 9:19)	L	Wilcher, Webster
at NC State	52-46	13-20	7-22	31-19	14 (9:51, 2nd)	9 (1st, 10:05)	L	Wilcher
at Indiana	28-28	11-21	6-6	17-26	10 (13:26, 1st)	15 (2nd, 9:13)	L	Wilcher, Webster, Andre
Michigan	34-42	8-11	10-18	12-38	-	(35, 2nd, 1:41)	L	Wilcher, Andre
vs. No. 18 Auburn	26-48	10-30	10-17	25-41	1 (17:10, 1st)	32 (2nd, 6:51)	L	Wilcher
Kansas State	28-34	11-22	6-15	6-23	10 (1st, 8:48)	10 (2nd, 0:26)	L	Wilcher, Webster, Andre
Kennesaw State	28-34	19-20	3-10	26-23	25 (2nd, 8:10)	8 (1st, 14:10)	W	Webster
No. 13 Ohio State	38-28	14-6	12-12	25-14	5, (2nd, 2:10)	8 (1st, 11:36)	W	Wilcher, Webster
at No. 10 Michigan State	34-28	20-16	7-16	27-27	5 (1st, 15:05)	16 (2nd, 1:55)	L	Wilcher
at Rutgers	34-44	13-25	9-7	22-32	5 (1st, 15:51)	30 (2nd, 0:55)	L	Wilcher, Webster
Illinois	36-44	12-14	10-13	10-12	12 (1st, 15:59)	10 (2nd, 1:05)	L	Andre
at Purdue	24-46	7-28	4-21	20-36	-	30 (2nd, 9:06)	L	Andre

#### #0 - C.J. WILCHER | FR. | G | 6-5 | 221 | PLAINFIELD, N.J.



CAREE	ER S	TAT	S																							
																Rebounds										
Year	GP	GS	Min	Avg	FG	FGA	Pct	3FG	3FGA	Pct	FT	FTA	Pct	Off	Def	Tot	Avg	PF	FO	Ast	TO	Blk	Stl	Pts	Avg	
2020-21*	14	1	131	9.4	17	39	.436	10	26	.385	2	2	1.000	4	6	10	0.7	8	0	4	6	0	4	46	3.3	
2021-22	18	1	453	25.2	53	116	.457	29	77	.377	11	19	.579	11	32	43	2.4	24	1	17	17	2	15	146	8.1	
TOTAL	18	1	453	25.2	53	116	.457	29	77	.377	11	19	.579	11	32	43	2.4	24	1	17	17	2	15	146	8.1	
All*	33	2	604	18.3	71	161	.441	39	106	.368	15	23	.652	18	41	59	1.8	35	1	22	24	3	20	196	5.9	
*-Statistic	s fron	n Xavie	er																							

Category	2021-22	Career
Double-Figure Scoring	8	9
Double-Figure Rebounding	0	0
Double-Figure Assists	0	0
Double-Doubles	0	0
Led NU in Scoring	1	1
Led NU in Rebounding	0	0
Led NU in Assists	1	1
20+ Point Games	0	0
30+ Point Games	0	0
40+ Point Games	0	0

2021-22 GA	ME-BY	<b>/-</b> G	AN	Εï	ГОТ	ALS																		
0	D-1-	-		TO				PTS	D.1					BOUND							DII.	Cul	D1 -	
Opponent	Date	GS *	Min	FG	FGA	Pct		FGA	Pct	FT_	FTA	Pct		Def	Tot	Avg	PF	FO_	A	TO	Blk		Pts 7	Avg
W. Illinois	11/9/21	•	32	2	4	.500	2	4	.500	1	2	.500	0	3	3	3.0	3	0	1	3	0	0	,	7.0
Sam Houston	11/12/21		18	1	4	.250	0	3	.000	1	2	.500	1	3	4	3.5	0	0	0	1	0	1	3	5.0
Creighton	11/16/21		31	6	11	.545	3	6	.500	0	0	.000	1	3	4	3.7	1	0	1	1	0	2	15	8.3
Idaho State	11/19/21		24	4	5	.800	2	3	.667	0	0	.000	2	2	4	3.8	1	0	2	2	0	3	10	8.8
Southern	11/21/21		26	1	3	.333	1	3	.333	0	0	.000	0	2	2	3.4	2	0	4	1	0	0	3	7.6
Tennessee State	11/23/21		27	5	10	.500	3	7	.429	2	2	1.000	0	4	4	3.5	1	0	1	1	0	0	15	8.8
South Dakota	11/27/21		20	2	6	.333	1	3	.333	0	0	.000	3	1	4	3.6	1	0	2	0	1	0	5	8.3
at NC State	12/1/21		37	1	8	.125	0	7	.000	0	0	.000	0	4	4	3.6	5	1	2	0	0	2	2	7.5
at Indiana	12/4/21		24	1	4	.250	1	4	.250	0	0	.000	0	3	3	3.6	0	0	1	2	0	1	3	7.0
Michigan	12/7/21		18	1	8	.125	0	5	.000	0	0	.000	0	2	2	3.4	1	0	0	0	0	1	2	6.5
vs. No. 18 Auburn	12/11/21		25	6	9	.667	4	6	.667	1	2	.500	1	0	1	3.2	2	0	0	2	0	0	17	7.5
Kansas State	12/19/21		24	1	5	.200	1	4	.250	3	4	.750	1	2	3	3.2	1	0	0	1	0	2	6	7.3
Kennesaw State	12/22/21		16	3	4	.750	1	2	.500	1	2	.500	0	0	0	2.9	1	0	0	1	1	1	8	7.4
No. 13 Ohio State	1/2/22		34	5	8	.625	3	4	.750	0	0	.000	1	0	1	2.8	2	0	1	0	0	0	13	7.8
at No. 10 Michigan St.	1/5/22		21	4	9	.444	2	4	.500	0	1	.000	0	1	1	2.7	1	0	0	0	0	1	10	7.9
at Rutgers	1/8/22		26	4	6	.667	2	4	.500	1	2	.500	0	0	0	2.5	1	0	1	0	0	0	11	8.1
No. 25 Illinois	1/11/22		22	2	5	.400	1	3	.333	1	2	.500	1	1	2	2.5	0	0	0	1	0	1	6	8.0
at No. 7 Purdue	1/14/22		28	4	7	.571	2	5	.400	0	0	.000	0	1	1	2.4	1	0	1	1	0	0	10	8.1
Totals		1	453	53	116	.457	29	77	.377	11	19	.579	11	32	43	2.4	24	1	17	17	2	15	146	8.1

# SEASON/NEB/CAREER HIGHS

#### **Points** 17. vs. Auburn (12/11/21) Season: College Career: 4, Six times (last, 12/1/21) Season College Career: 6, at Georgetown (3/2/21) Season: 6, Two times (last, 12/11/21) College Career: 3-Point Field Goals 4, vs. Auburn (12/11/21) Season: College Career: Same Free Throws Season: 2, Tennessee State (11/23/21) College Career: 2, Three times (last, 11/23/21) **Free Throw Attempts** Season: 2, Four times (last, 12/7/21) College Career: 2, Six times (last, 12/7/21) Assists Season 4. Southern (11/21/21) College Career: same Steals Season: 3, Idaho State (11/19/21) College Career: Same Blocks 1. Two times (last, 12/22/21) Season: College Career: **Minutes Played** 38, at NC State (12/1/21) Season: College Career:

# **NOTING C.J. WILCHER**

- Former top-100 recruit who has become one of NU's top scorers off the bench
- Reached double figures with 10 points, including a pair of 3-pointers, in the loss to No. 7 Purdue
- Had 11 points and an assist in 26 minutes at Rutgers
- Gave the Huskers a spark with 10 points in 21 minutes at No. 10 Michigan State
- Came off the bench with 13 points on 5-of-8 shooting in NU's overtime loss to No. 13 Ohio State
- Had eight points on 3-of-4 shooting along with a block and a steal against Kennesaw State
- Broke out of a slump with a career-high 17 points at Auburn, including 4-of-6 from 3-point range, against the Tigers
- Went just 1-of-8 at NC State with his basket giving NU a four-point lead in triple OT, but had two assists and four boards before fouling out
  - Matched his then-career high with 15 points and grabbed four rebounds in the win against Tennessee State
  - Dished out a career-high four assists and had three points in 26 minutes against Southern
  - Totaled 10 points on 4-of-5 shooting, four rebounds, two assists and a career-high three steals vs. Idaho State
- Put together a strong performance off the bench against Creighton with career highs in points (15), field goals (six), 3-pointers (three) and minutes (32)
  - Had three points, four rebound and a steal in 19 minutes off the bench against Sam Houston
  - Made his Husker debut against Western Illinois, totaling seven points and three boards in 32 minutes of work
  - Spent the 2020-21 season at Xavier, playing in 15 games and averaging 3.3 points and 1.1 rebounds per game.
  - Had season bests in points (10) and minutes (32) in his first career start at Marquette
  - Had seven points in 20 minutes off the bench against Butler in the Big East Tournament

  - Was a four-star recruit who ranked No. 81 by ESPN in the class of 2021
- Spent his senior season playing for Dave Boff at Roselle Catholic, averaging 18.8 points, 4.5 rebounds and 2.8 assists per game to earn first-team all-state honors
- Totaled 50 3-pointers as a senior, highlighted by hitting six 3-pointers in a 59-58 win over Gill St. Bernard's in the sectional
- Starred for St. Benedict's Prep in Newark during his sophomore and junior campaigns, averaging 18 points, 5.0 rebounds and 4.5 assists in 2018-19 en route to a state runner-up finish.
  - Played AAU ball for both Team Rio and City Rocks on the EYBL Circuit, averaging 19.7 points per game with City Rocks in 2019

# #1 - ALONZO VERGE JR. | SR. | G | 6-4 | 164 | CHICAGO, ILL



CAREE	RS	TAT	S																						
					Tota	ıl								Reb	ounds										
Year	GP	GS	Min	Avg	FG	FGA	Pct	3FG	3FGA	Pct	FT	FTA	Pct	Off	Def	Tot	Avg	PF	FO	Ast	TO	Blk	Stl	Pts	Avg
2019-20*	28	9	479	17.1	158	361	.438	22	76	.289	70	95	.737	18	79	97	3.5	45	1	63	60	3	39	408	14.6
2020-21*	23	21	685	29.8	111	284	.391	27	81	.333	72	89	.809	14	76	90	3.9	59	1	87	56	4	28	321	14.0
2021-22	18	18	516	28.7	94	218	.431	8	31	.258	56	75	.747	10	79	89	4.9	34	1	101	65	4	27	252	14.0
TOTAL	18	18	516	28.7	94	218	.431	8	31	.258	56	75	.747	10	79	89	4.9	34	1	101	65	4	27	252	14.0
All*	69	48	1950	28.3	363	863	.421	57	188	.303	198	259	.764	42	234	276	4.0	138	3	251	181	11	94	981	14.2
*-Statistics	s fron	n Arizo	na Stat	e																					

MISC. STATS		
Category	2021-22	Career'
Double-Figure Scoring	14	47
Double-Figure Rebounding	1	1
Double-Figure Assists	3	3
Double-Doubles	4	4
Led NU in Scoring	6	6
Led NU in Rebounding	6	6
Led NU in Assists	16	16
20+ Point Games	4	16
30+ Point Games	1	2
40+ Point Games	0	1
*-Includes Arizona State		

2021-22 GA	ME-B	<b>/-</b> G	AN	IE I	ГОТ	ALS																		
				TO				-PTS						BOUNI										
Opponent	Date	GS	Min	FG	FGA	Pct	3FG	FGA	Pct	FT	FTA	Pct	Off	Def	Tot	Avg	PF	FO	Α	TO	Blk	Stl	Pts	Avg
W. Illinois	11/9/21	*	35	9	20	.450	1	2	.500	7	9	.778	2	11	13	13.0	2	0	5	3	1	0	26	26.0
Sam Houston	11/12/21	*	31	4	16	.250	0	4	.000	5	8	.625	0	1	1	1.0	1	0	7	3	0	4	13	13.0
Creighton	11/16/21	*	22	5	15	.333	0	1	.000	0	0	.000	1	4	5	6.3	2	0	4	1	0	1	10	16.3
Idaho State	11/19/21	*	21	5	10	.500	1	2	.500	0	0	.000	0	4	4	5.8	3	0	4	1	0	2	11	15.0
Southern	11/21/21	*	24	4	5	.800	0	0	.000	6	6	1.000	0	6	6	5.8	1	0	4	4	0	0	14	14.8
Tennessee State	11/23/21	*	33	7	11	.636	1	3	.333	3	7	.429	1	4	5	5.7	0	0	10	2	0	3	18	15.3
South Dakota	11/27/21	*	16	1	7	.143	0	3	.000	1	1	1.000	0	2	2	5.1	2	0	5	2	0	1	3	13.6
at NC State	12/1/21	*	54	11	22	.500	0	0	.000	3	4	.750	1	8	9	5.6	5	1	11	5	0	3	25	15.0
at Indiana	12/4/21	*	33	6	13	.462	1	2	.500	2	2	1.000	0	5	5	5.6	3	0	3	6	0	0	15	15.0
Michigan	12/7/21	*	29	12	21	.571	1	3	.333	6	6	1.000	2	6	8	5.8	2	0	3	4	0	0	31	16.6
vs. No. 18 Auburn	12/11/21	*	27	4	11	.364	0	1	.000	2	2	1.000	0	5	5	5.7	2	0	4	7	2	1	10	16.0
Kansas State	12/19/21	*	35	7	14	.500	0	1	.000	7	9	.778	1	4	5	5.7	0	0	5	6	0	4	21	16.4
Kennesaw State	12/22/21	*	31	5	9	.556	2	3	.667	4	6	.667	0	7	7	5.8	2	0	12	7	1	2	16	16.4
No. 13 Ohio State	1/2/22	*	23	1	6	.167	0	1	.000	4	6	.667	0	2	2	5.5	0	0	4	1	0	2	6	15.6
at No. 10 Michigan St.	1/5/22	*	29	2	10	.200	0	1	.000	1	1	1.000	1	3	4	5.4	2	0	5	3	0	2	5	14.9
at Rutgers	1/8/22	*	20	2	7	.286	0	1	.000	0	1	.000	0	1	1	5.1	3	0	4	2	0	1	4	14.3
No. 25 Illinois	1/11/22	*	30	5	13	.385	0	1	.000	4	4	1.000	0	4	4	5.1	3	0	9	5	0	0	14	14.2
at No. 7 Purdue	1/14/22	*	24	4	8	.500	1	2	.500	1	3	.333	1	2	3	4.9	1	0	2	3	0	1	10	14.0
Totals		18	516	94	218	.431	8	31	.258	56	75	.747	10	79	89	4.9	34	1	101	65	4	27	252	14.0

#### SEASON/NEB/CAREER HIGHS

#### Points Season 31, Michigan (12/7/21) College Career: 43, vs. Saint Mary's (12/18/19) 13. Western Illinois (11/9/21) College Career: 12, Michigan (12/7/21) Season: College Career: 18, vs. Saint Mary's (12/18/19) 3-Point Field Goals Season: 2. Kennesaw State (12/22/21) College Career: 7, San Diego State (12/10/20) Free Throws Season: 7. Western Illinois (11/9/21) College Career: 10, at Cal (2/16/20) **Free Throw Attempts** Season: 9 Western Illinois (11/9/21) College Career 11. Two times (11/26/20) Assists 12. Kennesaw State (12/22/21) Season: College Career: Same Steals 4. Two times (last. 12/19/21) Season: College Career: 4. Four times (last. 12/19/21) Blocks Season: 2, vs. Auburn (12/11/21) College Career: Minutes Played 54, at NC State (12/1/21) Season

College Career:

# **NOTING ALONZO VERGE JR.**

- Transferred to Nebraska in July of 2021, after testing the waters for the NBA Draft
- Finished with 10 points and two assists in the loss to No. 7 Purdue
- Nearly posted a double-double against Illinois with 14 points and nine assists along with four boards
- Had his fourth double-double of the season with 16 points, a career-high 12 assists and seven boards vs. Kennesaw State, as his 12 assists were the most by a Big Ten player this season
  - Finished with a game-high 21 points, along with five boards, five assists and four steals vs. Kansas State
  - Totaled 10 points, five rebounds and four assists in the loss to No. 18 Auburn
  - Posted his second career 30-point game in the loss to Michigan with 31 points, eight rebounds and three assists
  - Led NU with 15 points, five rebounds and three assists in the loss at Indiana
  - Posted his third double-double of the season with 25 points, a career-high 11 assists and nine rebounds at NC State
  - Recorded his second double-double against Tennessee State, finishing with 18 points and a career-high 10 assists
  - Had 14 points on just five shots along with six boards and four assists in 24 minutes against Southern
  - Finished with 11 points, four assists and four rebounds in 21 minutes against Idaho State
  - Tallied 13 points, seven assists and tied his career high with four steals vs. Sam Houston
  - Posted his first career double-double in the Huskers' opener with 26 points, a career-high 13 rebounds and five assists
- Spent the last two seasons at Arizona State, where he averaged in double figures in each of the past two seasons and was the Pac-12 Sixth Man of the Year in 2019-20
- Averaged 14.0 points, 3.8 assists and 3.9 rebounds per game in 2020-21, ranking among the Pac-12 leaders in scoring (15th), assists (seventh), assist-to-turnover ratio (1.55-to-1, sixth), steals (1.2, 13th) and free throw percentage (.809, 13th).
- Had five games of at least 20 points, including a season-high 28-point, eight-rebound effort against Oregon in the Pac-12 Tournament, as he averaged 27.0 ppg, 7.0 rpg, and 3.0 apg in two conference tournament games
- Was 2020 Pac-12 Sixth Man of the Year and an honorable-mention all-conference pick, as he averaged 14.6 points per game, 3.5 rebounds, 2.3 assists and 1.4 steals per game
- Led all bench scorers in Division 1 with 16.9 ppg in 19 games he came off the bench, highlighted by a 43-point effort against Saint Mary's
- Was a two-time NJCAA All-American at Moberly Area CC, where he set school marks with 1,603 points and 486 assists in two seasons
- Earned first-team NJCAA All-American as a sophomore, averaging a national best 30.9 points per game along with 8.2 assists and 4.2 rebounds per outing
- First-team all-state by Chicago Tribune and Chicago Sun Times as a senior at Thornton High School, where he averaged 26 points, eight rebounds and seven assists per game

# #2 - TREY MCGOWENS | JR. | G | 6-4 | 196 | PENDLETON, S.C



CAREE	ER S	TAT	S																						
					Tota	ıl								Reb	ounds										
Year	GP	GS	Min	Avg	FG	FGA	Pct	3FG	3FGA	Pct	FT	FTA	Pct	Off	Def	Tot	Avg	PF	FO	Ast	TO	Blk	Stl	Pts	Avg
2018-19*	33	32	918	27.8	113	271	.417	32	98	.327	126	165	.764	20	85	105	3.2	93	3	55	80	3	64	384	11.6
2019-20*	33	32	1110	33.6	124	338	.367	41	132	.311	91	126	.722	13	93	106	3.2	78	1	118	94	2	63	380	11.5
2020-21	27	27	765	28.3	95	243	.391	29	79	.367	69	105	.657	13	92	105	3.9	70	1	63	62	4	38	288	10.7
2021-22	3	3	69	23.0	5	13	.385	0	0	.000	9	14	.643	3	12	15	5.0	5	0	4	5	2	4	19	6.3
TOTAL	30	30	834	27.8	100	256	.391	29	79	.367	78	119	.655	16	104	120	4.0	75	1	67	67	6	42	307	10.2
All*	96	94	2862	29.8	337	865	.390	102	309	.330	295	410	.720	49	282	331	3.4	246	5	240	241	11	169	1071	11.2
*-Statistic	s fron	n Pitts	burgh																						

Category	2021-22	Career
Double-Figure Scoring	0	54
Double-Figure Rebounding	0	0
Double-Figure Assists	0	0
Double-Doubles	0	0
Led NU in Scoring	0	4
Led NU in Rebounding	0	3
Led NU in Assists	0	3
20+ Point Games	0	8
30+ Point Games	0	3
40+ Point Games	0	0

				TOT	ΓAL		3-	PTS					RE	BOUND	OS									
Opponent	Date	GS	Min	FG	FGA	Pct	3FG	FGA	Pct	FT	FTA	Pct	Off	Def	Tot	Avg	PF	FO	Α	TO	Blk	Stl	Pts	Αv
W. Illinois	11/9/21	*	26	3	6	.500	0	0	.000	3	6	.500	1	2	3	3.0	3	0	0	2	0	3	9	9.0
Sam Houston	11/12/21	*	33	2	5	.400	0	0	.000	4	6	.667	0	9	9	6.0	2	0	2	2	1	0	8	8.5
Creighton	11/16/21	*	10	0	2	.000	0	0	.000	2	2	1.000	2	1	3	5.0	0	0	2	1	1	1	2	6.3
Idaho State	11/19/21		DNP																					
Southern	11/21/21		DNP																					
Tennessee State	11/23/21		DNP																					
South Dakota	11/23/21		DNP																					
at NC State	12/1/21		DNP																					
at Indiana	12/4/21		DNP																					
Michigan	12/7/21		DNP																					
vs. No. 18 Auburn	12/11/21		DNP																					
Kansas State	12/19/21		DNP																					
Kennesaw State	12/22/21		DNP																					
No. 13 Ohio State	1/2/22		DNP																					
at No. 10 Michigan State	1/5/22		DNP																					
at Rutgers	1/8/22		DNP																					
No. 25 Illinois	1/11/22		DNP																					
at No. 7 Purdue	1/14/22		DNP																					
Totals		3	69	5	13	.385	0	0	.000	9	14	.643	3	12	15	5.0	5	0	4	5	2	4	19	6.3

#### **SEASON/NEB/CAREER HIGHS**

#### **Points**

Season: 9, Western Illinois (11/9/21) **NEB Career:** 20, Michigan State (1/2/21) College Career: 33, Louisville (1/9/19)

Rehounds

Season: 9, Sam Houston (11/12/21) NFB Career 9. Two times (last, 11/12/20) College Career Field Goals 3. Western Illinois (11/9/21)

Season: 7 vs. North Dakota State (11/28/20) NEB Career: College Career:

3-Point Field Goals Season: 3, at Creighton (12/11/20) **NEB Career:** College Career: 4, Three times (last, 1/8/20)

12, Louisville (1/9/19)

4, Sam Houston (11/12/21)

6, two times (last, 1/2/21)

18, Florida State (1/14/19)

39. Two times (last, 2/29/20)

Season: NEB Career: College Career: Free Throw Attempts

Free Throws

NEB Career:

College Career:

6, Two times (last, 11/12/21) 9, at Wisconsin (12/20/20) NEB Career 19, Florida State (1/14/19) College Career: Assists

2, Two times (last, 11/16/21) Season NEB Career: 6, Indiana (1/10/21) College Career: 9, Georgia Tech (2/8/20) Steals Season 3. Western Illinois (11/9/21)

NFB Career 3. Seven times (last. 11/9/21) College Career: 7, at West Virginia (12/8/18) Blocks Season: None NFB Career 1 Four times (3/4/21)

College Career: 2, Binghamton (12/20/19) Minutes Played 33. Sam Houston (11/12/21) Season: 37. Indiana (1/10/21)

#### **NOTING TREY MCGOWENS**

- Broke a bone in his right foot against Creighton on Nov. 16, and was cleared to begin practice on Jan. 12
- Three-year starter at the college level who has scored over 1,000 career points and ranked in the top five in the conference in steals the last three years
- Joined his younger brother, Bryce, in the Husker lineup in 2021-22 before suffering a broken bone in his right foot during the first half of the loss against Creighton
  - Tied his career high with nine boards and also tallied eight points, two assists and a blocked shot against Sam Houston
  - · Matched his Husker best with three steals, along with nine points and three rebounds in the loss to Western Illinois
- Ranked second on the team in scoring (10.7 ppg) and assists (2.3), while finishing fifth in the Big Ten with 1.4 steals per game in his first season at Nebraska in 2020-21
  - Reached double figures 17 times in 2020-21, including a season-high 20 points against No. 17 Michigan State
  - Was a two-year starter at Pittsburgh, starting 64 of 66 games at the school
- Averaged 11.5 points, 3.6 assists, 3.3 rebounds and 1.9 steals per game, as he ranked among ACC leaders in steals (fourth), assists (10th), assist-to-turnover ratio (15th, 1.26-to-1) and minutes played (13th, 33.8 per game)
  - Posted 20 double-figure scoring games, including three games of at least 20 points
- Started 32 games as a freshman, averaging 11.6 points, 3.2 rebounds, 1.9 steals and 1.7 assists per game, finishing third in the ACC in steals per game
- Reached double figures 17 times and tied or set three single-game Pitt freshman records, including points (33), steals (7) and free
  - Scored a career-high 33 points against Louisville, going 12-of-19 from the field against the Cardinals
  - Attended Hargrave (Va.) Military Academy as a senior, averaging 18.4 ppg, 6.3 apg, 5.4 rpg and 3.2 spg
- Led Wren (S.C.) High School to a 25-3 record and the AAAA State Championship game in 2017 after averaging 18.3 ppg, 6.8 apg, 4.3
- His father (Bobby) played football at Clemson before transferring to South Carolina State to play both football and basketball, finishing as the school's all-time receiving leader and helped the school make two NCAA Tournament appearances
  - His mother (Pam) played basketball at Western Carolina and is a high school basketball coach

# #3 - QUARAN MCPHERSON | FR. | G | 6-3 | 199 | QUEENS, N.Y.



DNP

#### CAREER STATS Total Rebounds FG FGA Pct Off Def Tot Avg <u>Year</u> 2020-21 GP GS Min 3FG 3FGA Pct PF FO Ast TO Blk Stl Pts

Category	2021-22	Caree
Double-Figure Scoring	0	0
Double-Figure Rebounding	0	0
Double-Figure Assists	0	0
Double-Doubles	0	0
Led NU in Scoring	0	0
Led NU in Rebounding	0	0
Led NU in Assists	0	0
20+ Point Games	0	0
30+ Point Games	0	0

2021-22 GAI	ME-BY	<b>/-</b> G	AM	ΕT	ОТ	ALS																
				TOT	AL		3-PTS					REBOUN	DS									
Opponent	Date	GS	Min	FG	FGA	Pct	3FG FGA	Pct	FT	FTA	Pct	Off Def	Tot	Avg	PF	FO	Α	TO	Blk	Stl	Pts	Avg
W. Illinois	11/9/21		DNP											_								
Sam Houston	11/12/21		DNP																			
Creighton	11/16/21		DNP																			
Idaho State	11/19/21		DNP																			
Southern	11/21/21		DNP																			
Tennessee State	11/23/21		DNP																			
South Dakota	11/23/21		DNP																			
at NC State	12/1/21		DNP																			
at Indiana	12/4/21		DNP																			
Michigan	12/7/21		DNP																			
vs. No. 18 Auburn	12/11/21		DNP																			
Kansas State	12/19/21		DNP																			
Kennesaw State	12/22/21		DNP																			
No. 13 Ohio State	1/2/22		DNP																			
at No. 10 Michigan State			DNP																			
at Rutgers	1/8/22		DNP																			
No. 25 Illinois	1/11/22		DNP																			
at No. 7 Purdue	1/14/22		DNP																			

#### SEASON/NEB/CAREER HIGHS

SLASON/NLD/CARLER HIG	<i>/</i> 110
Points	
Season:	None
NEB Career:	Same
Rebounds	
Season:	None
NEB Career:	Same
Field Goals	
Season:	None
NEB Career:	Same
3-Point Field Goals	
Season:	None
NEB Career:	Same
Free Throws	
Season:	None
NEB Career:	Same
Free Throw Attempts	
Season:	None
NEB Career:	Same
Assists	
Season:	None
NEB Career:	Same
Steals	
Season:	None
NEB Career:	Same
Blocks	
Season:	None
NEB Career:	Same
Minutes Played	
Season:	None
NEB Career:	Same

#### **NOTING QUARAN MCPHERSON**

- Has not played in Nebraska's first 18 games and will likely redshirt
- True freshman guard who spent 2020-21 at Link Year (Mo.) School, helping the program to a 26-4 record and a runner-up finish at the 2021 Post-Grad Nationals
- Averaged 19 points and four assists per game at Link Year in 2020-21 and was also invited to the 2020 Pangos All-America festival, which featured 40 of the top players in the country in November of 2020.
- Spent his senior season playing for Woodstock (Conn.) Academy, averaging 14.6 points, 7.0 rebounds, 3.0 assists and 1.2 steals per game on a roster which sent 10 players to Division I programs
- Began his high school career at national power Christ the King High School, helping the school to a 19-10 record and a CHSAA Championship in 2019 despite missing the second half of the season to knee surgery, as he was on a 2018-19 roster which also featured Kofi Cockburn (Illinois) and Tyson Walker (Michigan State)
  - Had offers from Arizona State, Georgia, St. John's and other high-major programs before choosing Nebraska

#### **#5 - BRYCE MCGOWENS | FR. | G | 6-7 | 179 | PENDLETON, S.C**



CARE	er s	TAT	S																						
					Tota	al								Reb	ounds										
Year	GP	GS	Min	Avg	FG	FGA	Pct	3FG	3FGA	Pct	FT	FTA	Pct	Off	Def	Tot	Avg	PF	FO	Ast	TO	Blk	Stl	Pts	Avg
2021-22	18	18	603	33.5	89	225	.396	21	81	.259	80	97	.825	16	83	99	5.5	42	1	29	36	8	14	279	15.5
TOTAL	18	18	603	33.5	89	225	.396	21	81	.259	80	97	.825	16	83	99	5.5	42	1	29	36	8	14	279	15.5

Category	2021-22	Career
Double-Figure Scoring	13	13
Double-Figure Rebounding	1	1
Double-Figure Assists	0	0
Double-Doubles	1	1
Led NU in Scoring	6	6
Led NU in Rebounding	7	7
Led NU in Assists	1	1
20+ Point Games	4	4
30+ Point Games	0	0

2021-22 GA	ME-B\	<b>/-</b> G	AN	IE T	ГΟТ	ALS																		
				T01	ΓAL		3-	PTS					REE	BOUNE	os									
Opponent	Date	GS	Min	FG	FGA	Pct	3FG	FGA	Pct	FT	FTA	Pct	Off	Def	Tot	Avg	PF	FO	Α	TO	Blk	Stl	Pts	Avg
W. Illinois	11/9/21	*	39	7	18	.389	1	6	.167	10	12	.833	0	6	6	6.0	1	0	0	2	0	1	25	25.0
Sam Houston	11/12/21	*	36	9	13	.692	4	7	.571	7	9	.778	1	4	5	5.5	2	0	1	1	1	0	29	27.0
Creighton	11/16/21	*	29	3	10	.300	0	3	.000	0	0	.000	0	5	5	5.3	3	0	0	1	0	0	6	20.0
Idaho State	11/19/21	*	27	3	6	.500	0	1	.000	0	0	.000	1	6	7	5.8	1	0	3	1	1	1	6	16.5
Southern	11/21/21	*	31	4	9	.444	0	4	.000	10	10	1.000	1	10	11	6.8	4	0	4	4	1	2	18	16.8
Tennessee State	11/23/21	*	31	5	10	.500	1	5	.200	7	8	.875	1	5	6	6.7	1	0	4	3	0	1	18	17.0
South Dakota	11/27/21	*	33	6	12	.500	2	5	.400	8	10	.800	2	6	8	6.9	1	0	4	4	1	1	22	17.7
at NC State	12/1/21	*	58	9	23	.391	1	5	.200	5	7	.714	2	7	9	7.1	3	0	0	0	1	0	24	18.5
at Indiana	12/4/21	*	33	3	14	.214	1	5	.200	1	1	1.000	0	5	5	6.9	3	0	1	3	0	1	8	17.3
Michigan	12/7/21	*	27	2	9	.222	0	4	.000	4	5	.800	2	4	6	6.8	0	0	1	0	0	0	8	16.4
vs. No. 18 Auburn	12/11/21	*	29	4	12	.333	0	4	.000	6	7	.857	0	2	2	6.4	4	0	1	2	1	0	14	16.2
Kansas State	12/19/21	*	33	4	14	.286	2	8	.250	4	7	.571	0	3	3	6.1	3	0	2	0	1	0	14	16.0
Kennesaw State	12/22/21	*	26	4	7	.571	3	5	.600	0	1	.000	0	4	4	5.9	5	1	0	3	0	2	11	15.6
No. 13 Ohio State	1/2/22	*	38	6	19	.316	2	6	.333	4	4	1.000	2	3	5	5.9	1	0	2	1	0	1	18	15.8
at No. 10 Michigan St.	1/5/22	*	32	5	16	.313	1	7	.143	2	2	1.000	1	3	4	5.7	1	0	4	5	0	2	13	15.6
at Rutgers	1/8/22	*	32	5	9	.556	1	2	.500	6	6	1.000	0	2	2	5.5	3	0	1	4	0	1	17	15.7
Illinois	1/11/22		35	6	15	.400	1	2	.500	6	7	.857	2	4	6	5.5	3	0	0	1	1	0	19	15.9
at No. 7 Purdue	1/14/22	*	34	4	9	.444	1	2	.500	0	1	.000	1	4	5	5.5	3	0	1	1	0	1	9	15.5
Totals		18	603	89	225	.396	21	81	.259	80	97	.825	16	83	99	5.5	42	1	29	36	8	14	279	15.5

#### **SEASON/NEB/CAREER HIGHS**

#### **Points** Season: 29, Sam Houston (11/12/21) **NEB Career:** Rehounds Season: 11, Southern (11/21/21) NEB Career: Same Field Goals Season: 9, Two times (last, 12/1/21) NEB Career: Same 3-Point Field Goals 4. Sam Houston (11/12/21) Season: NEB Career: Same Free Throws 10, Two times (last, 11/21/21) Season: **NEB Career:** Same Free Throw Attempts 12, Western Illinois (11/9/21) Season: NEB Career: Same **Assists** Season 4, Four times (last, 1/5/22) **NEB Career:** Same Season 2, Three times (1/5/22) **NEB Career** Blocks Season 1, Eight times (last, 1/11/22) NEB Career: Minutes Played 58, at NC State (12/1/21) Season:

**NEB Career** 

# **NOTING BRYCE MCGOWENS**

- Big Ten Freshman of the Week (Nov. 15, Nov. 29, Dec. 20)
- Five-star recruit who was a consensus top-25 player in the class of 2021 and joined his older brother, Trey, in the Husker program
- Leads all Big Ten freshmen in scoring and is second in rebounding
- Held to nine points in the loss to Purdue, snapping a streak of seven straight double-figure efforts
- Scored a team-high 19 points and added six rebounds in the loss to No. 25 Illinois
- Paced NU with 17 points on 5-of-9 shooting in the loss at Rutgers
- Finished with 13 points, four rebounds and career highs in both assists (four) and steals (two) at No. 10 Michigan State
- Led NU with 18 points and added five rebounds and a pair of assists in the OT loss to No. 13 Ohio State
- Totaled 14 points and a pair of assists in NU's loss to Kansas State and 14 points in the loss to No. 18 Auburn
- Went over 20 points for the fourth time this year with 24 points and nine rebounds at NC State
- Picked up his third 20-point game of the year with 22 points and a team-high 11 boards vs. South Dakota
- Finished with 18 points, six rebounds and four assists in the win over Tennessee State
- Posted his first career double-double with 18 points, 11 rebounds and four assists in the win over Southern
- Led NU with 29 points against Sam Houston, hitting 9-of-13 shot, including four 3-pointers, while adding five boards
- His 29-point effort was one off Nebraska's freshman mark (Tyronn Lue), and he is one of only two Husker players to ever have multiple 25-point games as a freshman (Dave Hoppen)
- Set Nebraska school record for most points by a freshman in his debut with 25 points, including 10-of-12 from the line, in the loss to Western Illinois
  - Selected to the Iverson Classic and was a Jordan Brand Classic selection as a senior
- Totaled 2,341 points in high school, including 285 3-pointers while shooting 41 percent from beyond the arc, while also carrying a weighted 4.15 GPA
- Named Gatorade and Max Preps Player of the Year in South Carolina in 2020-21, as he averaged 21.6 points, 4.7 rebounds and 3.1 assists per contest for Legacy Early College and Coach BJ Jackson.
- Was the leading scorer at the St. James NIBC Invitational, posting 20.9 points per contest in seven appearances in a field featuring many of the country's top teams and helped the school to a 14-7 record playing a national schedule as a senior
- Spent his first three seasons at Wren High School, totaling 1,882 points and was a three-time all-state performer and two-time Region 1-AAAA Player of the Year
- His junior season was highlighted by a school-record 67-point performance in the second round of the state tournament, as he hit 22-of-28 shots from the field, including eight 3-pointers.
- · His father (Bobby) played football at Clemson before transferring to South Carolina State to play both football and basketball, finishing as the school's all-time receiving leader and helped the school make two NCAA Tournament appearances
- His mother (Pam) played basketball at Western Carolina and is a high school basketball coach

# #10 - KOBE WEBSTER | SR. | G | 6-0 | 176 | INDIANAPOLIS, IND.



CAREE	ER S	TAT	S																						
					Tota	ıl								Reb	ounds										
Year	GP	GS	Min	Avg	FG	FGA	Pct	3FG	3FGA	Pct	FT	FTA	Pct	Off	Def	Tot	Avg	PF	FO	Ast	TO	Blk	Stl	Pts	Avg
2017-18*	28	28	935	33.4	165	383	.431	59	161	.366	57	73	.781	10	106	116	4.1	44	0	97	63	3	20	446	15.9
2018-19*	31	31	1054	34.0	195	455	.429	76	184	.413	60	85	.706	14	123	137	4.4	60	0	97	50	1	34	526	17.0
2019-20*	26	26	876	33.7	173	415	.417	49	147	.333	50	64	.781	12	71	83	3.2	37	0	93	54	3	23	445	17.1
2020-21	27	5	627	23.2	78	204	.382	46	121	.380	17	26	.654	4	43	47	1.7	25	0	34	25	1	16	219	8.1
2021-22	16	0	329	20.6	36	93	.387	16	45	.356	14	22	.636	1	21	22	1.4	17	0	28	12	0	10	102	6.4
TOTAL	43	5	953	22.2	114	297	.384	62	166	.373	31	48	.646	5	64	69	1.6	42	0	62	37	1	26	321	7.5
Career	128	90	3816	29.8	647	1550	.417	246	658	.374	198	270	.733	41	364	405	3.2	183	0	349	204	8	103	1738	13.6
* Statistics	from	Wester	rn Illinnis	:																					

MISC. STATS Category	2021-22	Career*
	2021-22	
Double-Figure Scoring	2	85
Double-Figure Rebounding	0	1
Double-Figure Assists	0	0
Double-Doubles	0	1
Led NU in Scoring	1	4
Led NU in Rebounding	1	1
Led NU in Assists	2	2
20+ Point Games	1	27
30+ Point Games	0	1
40+ Point Games	0	1
*-Includes Western Illinois		

2021-22 GA	ME-BY	<b>/-</b> G	AN	IE T	ГОТ	ALS																		
				TO1	ΓAL			PTS						BOUNI										
Opponent	Date	GS	Min	FG	FGA	Pct	3FG	FGA	Pct	FT	FTA	Pct	Of	f Def	Tot	Avg	PF	FO	Α	TO	Blk	Stl	Pts	Avg
W. Illinois	11/9/21		DNP																					
Sam Houston	11/12/21		DNP																					
Creighton	11/16/21		23	8	11	.727	4	7	.571	0	0	.000	0	1	1	1.0	2	0	2	0	0	2	20	20.0
Idaho State	11/19/21		29	3	6	.500	0	0	.000	1	1	1.000	0	3	3	2.0	3	0	5	0	0	1	7	13.5
Southern	11/21/21		19	1	4	.250	1	3	.333	3	4	.750	1	1	2	2.0	0	0	1	0	0	2	6	11.0
Tennessee State	11/23/21		12	1	1	1.000	0	0	.000	0	0	.000	0	3	3	2.3	1	0	1	1	0	0	2	8.8
South Dakota	11/27/21		29	3	10	.300	1	3	.333	2	3	.667	0	0	0	1.8	1	0	3	0	0	0	9	8.8
at NC State	12/1/21		22	3	7	.429	1	4	.250	0	0	.000	0	0	0	1.5	2	0	0	1	0	0	7	8.5
at Indiana	12/4/21		18	3	9	.333	1	3	.333	0	0	.000	0	1	1	1.4	0	0	2	0	0	2	7	8.3
Michigan	12/7/21		12	0	5	.000	0	4	.000	0	0	.000	0	0	0	1.3	0	0	0	0	0	0	0	7.3
vs. No. 18 Auburn	12/11/21		15	1	3	.333	1	3	.333	2	2	1.000	0	1	1	1.2	0	0	1	3	0	0	5	7.0
Kansas State	12/19/21		17	0	3	.000	0	2	.000	0	0	.000	0	0	0	1.1	2	0	0	0	0	1	0	6.3
Kennesaw State	12/22/21		23	1	7	.143	1	3	.333	3	5	.600	0	2	2	1.2	2	0	1	0	0	0	6	6.3
No. 13 Ohio State	1/2/22		31	2	6	.333	2	3	.667	2	3	.667	0	3	3	1.3	1	0	2	1	0	0	8	6.4
at No. 10 Michigan St.	1/5/22		20	5	8	.625	2	4	.500	1	3	.333	0	4	4	1.5	2	0	2	1	0	0	13	6.9
at Rutgers	1/8/22		18	2	4	.500	1	2	.500	0	1	.000	0	0	0	1.4	0	0	2	2	0	1	5	6.8
No. 25 Illinois	1/11/22		14	1	2	.500	0	1	.000	0	0	.000	0	0	0	1.3	0	0	1	1	0	0	2	6.5
at No. 7 Purdue	1/14/22		27	2	7	.286	1	3	.333	0	0	.000	0	2	2	1.4	1	0	5	2	0	1	5	6.4
Totals		0	330	36	93	.387	16	45	.356	14	22	.636	1	21	22	1.4	17	0	28	12	0	10	102	6.4

#### **SEASON/NEB/CAREER HIGHS**

4, at Michigan State (1/5/22)

8, Two times (last, 11/16/21)

3, South Dakota (11/27/21)

3, Nevada (11/26/20)

4, St. Mary's (11/11/17)

15. Omaha (2/22/20)

5, Rutgers (3/1/21)

#### **Points**

Season: 20, vs. Creighton (11/16/21) 23, at Northwestern (3/7/21) NEB Career: College Career: 40, Omaha (2/22/20)

Rehounds Season: NFB Career

College Career: 10. Two times (11/6/18) Field Goals 8. vs. Creighton (11/16/21)

Season: NEB Career: College Career: 3-Point Field Goals

4. vs. Creighton (11/16/21) Season: 7, at Northwestern (3/7/21) **NEB Career:** College Career: Free Throws

Season: NEB Career College Career: **Free Throw Attempts** 

College Career:

Blocks

8, Denver (1/11/20) 3, Three times (last, 1/5/22) 4, Nevada (11/26/20) NEB Career 10, vs. Denver (1/11/20) College Career: Assists

5, Two times (last 1/22/21) Season NEB Career: 5, Three times (last 1/22/21)) College Career: 8, Two times (last, 11/28/17) Steals Season 2, Two times (last, 11/21/21) NFB Career 3. Nevada (11/26/20)

Season: None NFB Career 1, at Creighton (12/11/10) College Career: 1, Eight times (last, 12/11/20) Minutes Played

31. Ohio State (1/2/22) Season: NEB Career: 34. Three times (3/10/21) 43, at Omaha (1/23/20) College Career:

#### **NOTING KOBE WEBSTER**

- Super senior who has made 128 appearances at the Division I level and ranks 28th among active Division I players with 1,738 points
- Returning third-team Academic All-American who is pursuing a master's degree in higher education administration at Nebraska
- Matched his NU career high with five assists and added five points at No. 7 Purdue
- Had five points and two assists in 18 minutes off the bench at Rutgers
- Came off the bench with 13 points on 5-of-8 shooting and a season-high four rebounds at No. 10 Michigan State
- Had eight points, three rebounds and two assists in 31 minutes in the loss to No. 13 Ohio State
- Totaled seven points, two assists and two steals in the loss at Indiana
- Had seven points in 22 minutes off the bench at NC State
- Had nine points and three assists in a season-high 29 minutes against South Dakota
- Finished with six points and an assist in 19 minutes against Southern
- Had seven points and matched his NU best with five assists in 29 minutes against Idaho State
- Made his 2021-22 debut against Creighton, finishing with 20 points on 8-of-11 shooting in 23 minutes off the bench
- Missed the first two games because of an injury, the first game he has missed in his collegiate career
- Played in all 27 games in 2020-21, including five starts, and averaged 8.1 points and 1.3 assists per game in 2020-21
- Led the Huskers in 3-point percentage (.380) and was second on the team with 46 3-pointers
- Totaled double figures 12 times, including a season-high 23 points and five assists at Northwestern, which included 7-of-12 from 3-point range, and 20 points against ACC Tournament champion Georgia Tech, when he hit 7-of-9 shots from the field, including six 3-pointers
- Played his best basketball down the stretch, averaging 12.8 ppg on 41 percent shooting, including 43 percent from 3-point range over his final six contests.
  - Three-year starter at Western Illinois, starting 85 games and earning All-Summit League honors in 2019 and 2020
- Started 26 games at WIU in 2019-20, averaging 17.1 points, 3.6 assists and 3.2 rebounds per game en route to second-team allconference honors
  - Ranked among league leaders in scoring (sixth), assists (fifth) and assist-to-turnover ratio (1.72-to-1, fourth)
  - Had six 20-point games, including a school-record 40-point performance against Omaha, in 2019-20
- Garnered second-team all-Summit League honors in 2018-19 after averaging 17.0 points, 4.0 rebounds and 3.1 assists per game, while finishing fifth in scoring, assist-to-turnover ratio and 3-pointers per game
- Attended Park Tudor School in Indianapolis, helping the school to a pair of state titles in 2014 and 2015 with Jaren Jackson Jr. (Michigan State) and Trevon Bluiett (Xavier)
- Started three seasons at Park Tutor, averaging 16 points, four rebounds and four assists per game as a senior to earn third-team all-state by the AP
- Graduated with a degree in management in 2020, and was a first-team CoSIDA Academic All-District pick in 2019

# #11 - LAT MAYEN | JR. | F | 6-9 | 217 | ADELAIDE, AUSTRALIA



CARE	ER S	TAT	S																						
					Tota	al								Reb	ounds										
Year	GP	GS	Min	Avg	FG	FGA	Pct	3FG	3FGA	Pct	FT	FTA	Pct	Off	Def	Tot	Avg	PF	FO	Ast	TO	Blk	Stl	Pts	Avg
2018-19*	17	0	134	7.9	11	26	.423	7	20	.350	7	9	.778	5	16	21	1.2	14	0	4	11	4	4	36	2.1
2020-21	27	27	690	25.6	82	207	.396	48	138	.348	21	27	.778	22	101	123	4.6	69	2	17	41	15	13	233	8.6
2021-22	17	17	382	22.5	29	87	.333	14	56	.250	11	16	.688	12	55	67	3.9	41	1	13	20	5	7	83	4.9
TOTAL	44	44	1072	24.4	111	294	.378	62	194	.320	32	43	.744	34	156	190	4.3	110	3	30	61	20	20	316	7.2
All*	61	44	1206	19.8	122	320	.381	69	214	.322	39	52	.750	39	172	211	3.5	124	3	34	72	24	24	352	5.8
*-Statistics	from	TCU																							

Category	2021-22	Career
Double-Figure Scoring	0	11
Double-Figure Rebounding	0	2
Double-Figure Assists	0	0
Double-Doubles	0	1
Led NU in Scoring	0	4
Led NU in Rebounding	3	6
Led NU in Assists	0	1
20+ Point Games	0	1
30+ Point Games	0	0
*-Includes TCU		

2021-22 GA	ME-B	/-G	AN			ALS																		
				TOT				PTS						BOUND										
Opponent	Date	GS	Min	FG	FGA	Pct	3FG	FGA	Pct	FT	FTA	Pct	Off	Def	Tot	Avg	PF	FO	Α	TO	Blk	Stl	Pts	Avg
W. Illinois	11/9/21		DNP																					
Sam Houston	11/12/21	*	18	0	4	.000	0	4	.000	0	0	.000	0	0	0	0.0	0	0	0	1	0	0	0	0.0
Creighton	11/16/21	*	20	2	6	.333	2	4	.500	3	5	.600	0	5	5	2.5	4	0	0	1	0	0	9	4.5
Idaho State	11/19/21	*	18	3	7	.429	2	5	.400	0	0	.000	0	2	2	2.3	0	0	2	0	0	1	8	5.7
Southern	11/21/21	*	18	1	4	.250	0	3	.000	0	0	.000	0	1	1	2.0	1	0	0	1	0	0	2	4.8
Tennessee State	11/23/21	*	36	1	4	.250	1	4	.250	2	2	1.000	1	4	5	2.6	2	0	2	1	1	1	5	4.8
South Dakota	11/27/21	*	14	1	2	.500	0	0	.000	0	0	.000	0	4	4	2.8	4	0	1	2	1	0	2	4.3
at NC State	12/1/21	*	17	3	7	.429	2	6	.333	0	0	.000	1	3	4	3.0	4	0	1	2	0	1	8	4.9
at Indiana	12/4/21	*	14	1	4	.250	0	2	.000	0	0	.000	0	2	2	2.9	2	0	1	0	0	0	2	4.5
Michigan	12/7/21	*	20	1	5	.200	1	5	.200	1	2	.500	1	2	3	2.9	2	0	0	1	1	0	4	4.4
vs. No. 18 Auburn	12/11/21	*	26	2	5	.400	0	1	.000	2	2	1.000	2	5	7	3.3	1	0	1	1	0	0	6	4.6
Kansas State	12/19/21	*	18	1	4	.250	0	3	.000	1	1	1.000	1	2	3	3.3	2	0	0	2	1	1	3	4.5
Kennesaw State	12/22/21	*	20	2	6	.333	2	5	.400	0	0	.000	0	2	2	3.2	3	0	2	0	0	1	6	4.6
No. 13 Ohio State	1/2/22	*	31	3	8	.375	0	4	.000	2	4	.500	3	4	7	3.5	5	1	1	1	0	0	8	4.8
at No. 10 Michigan St.	1/5/22	*	26	1	3	.333	1	3	.333	0	0	.000	1	3	4	3.5	1	0	1	1	0	1	3	4.7
at Rutgers	1/8/22	*	22	2	4	.500	0	2	.000	0	0	.000	0	4	4	3.5	3	0	0	3	0	0	4	4.7
No. 25 Illinois	1/11/22	*	34	2	5	.400	2	2	1.000	0	0	.000	0	6	6	3.7	4	0	0	0	0	0	6	4.8
at No. 7 Purdue	1/14/22	*	31	3	9	.333	1	3	.333	0	0	.000	2	6	8	3.9	3	0	1	3	1	1	7	4.9
Totals		17	382	29	87	.333	14	56	.250	11	16	.688	12	55	67	3.9	41	1	13	20	5	7	83	4.9

#### SEASON/NEB/CAREER HIGHS

SEASON/NE	B/CAREER HIGHS
Points	
Season:	9, vs. Creighton (11/16/21)
NEB Career:	25, Rutgers (3/1/21)
College Career:	Same
Rebounds	
Season:	8, at Purdue 1/14/22)
NEB Career:	13, at Iowa (3/4/21)
College Career:	Same
Field Goals	
Season:	3, Four times (last, 1/14/22)
NEB Career:	9, Rutgers (3/1/21)
College Career:	Same
3-Point Field Goals	
Season:	2, Five times (last, 1/11/22)
NEB Career:	5, Rutgers (3/1/21)
College Career:	Same
Free Throws	
Season:	3, Two times (last, 1/2/22)
NEB Career:	3, four times (last, 1/2/22)
College Career:	3, five times (last, 1/2/22)
Free Throw Attempts	
Season:	5, vs. Creighton (11/16/21)
NEB Career:	Same
College Career:	Same
Assists	
Season:	2, Three times (last, 12/22/21)
NEB Career:	4, South Dakota (12/1/20)
College Career:	Same
Steals	
Season:	1, Seven times (last, 1/14/22)
NEB Career:	2, Two times (last, 2/17/21)
College Career:	2, Three times (last, 2/17/21)
Blocks	4 5 // // . // . /
Season:	1, Five times (last, 1/14/21)
NEB Career:	3, Wisconsin (12/22/20)
College Career:	Same
Minutes Played	

36. Tennessee State (11/23/21)

37. Illinois (2/12/21)

Same

Season: NFR Career

College Career:

#### **NOTING LAT MAYEN**

- Returning frontcourt starter who is finding his groove after being sidelined by an ankle injury
- Led NU with eight rebounds and added seven points in the loss at No. 7 Purdue
- Had six points, including 2-of-2 from 3-point range, and six rebounds in the loss to No. 25 Illinois
- Finished with eight points and matched his season high with seven rebounds in the loss to No. 13 Ohio State
- Had six points, two rebounds and a pair of assists in the win over Kennesaw State
- Finished with six points and a season-high seven rebounds in 26 minutes against No. 18 Auburn
- Had eight points and four rebounds in 16 minutes at NC State
- Totaled eight points and two boards in 18 minutes in the win over Idaho State
- Had nine points and five boards in 20 minutes against Creighton
- Was one of two Huskers to start all 27 games in 2020-21, as he averaged 8.6 points and 4.5 rebounds per game
- Ranked fourth on the team in scoring and third in rebounding while shooting 35 percent from 3-point range
- Averaged 13.3 points and 6.3 rebounds per game in his final four games, shooting 40 percent from 3-point range
- Posted his first career double-double with 14 points and a career-high 13 rebounds at No. 5 lowa
- Scorched the nets for a career-high 25 points on 9-of-11 shooting, including five 3-pointers, against Rutgers
- Rated the No. 18 JUCO player nationally in 2019-20 at Chipola (Fla.) College, as he averaged 11.8 points, 8.4 rebounds and 2.7 assists per game
  - Shot 38 percent from 3-point range while posting eight double-doubles on the year
  - Played in 17 games at TCU in 2018-19 before a knee injury ended his redshirt freshman season
- Was one of the top recruits in Australia in the 2017 class, as he was a four-star recruit and the No. 2 ranked player in Australia by AUSA Hoops
- Was a member of the Australian National Program, playing in the 2016 Albert Schweitzer Tournament in Germany on the U18 team and was in the U19 National Team program.
- Averaged 12.0 points, 5.3 rebounds and 0.8 assists for Basketball Australia Centre of Excellence during the 2016-17 season, shooting 39.5 percent from 3-point range

# #13 - DERRICK WALKER | JR. | F | 6-9 | 239 | KANSAS CITY, MO.



CARE	er s	TAT	S																						
					Tota	al								Reb	ounds										
Year	GP	GS	Min	Avg	FG	FGA	Pct	3FG	3FGA	Pct	FT	FTA	Pct	Off	Def	Tot	Avg	PF	FO	Ast	TO	Blk	Stl	Pts	Avg
2017-18*	34	0	299	8.8	28	47	.596	0	0	.000	10	25	.400	29	46	75	2.2	43	0	9	21	7	3	66	1.9
2018-19*	30	0	160	5.3	10	19	.526	0	0	.000	5	19	.263	8	24	32	1.1	28	0	7	6	3	6	25	0.8
2020-21	16	16	332	20.8	42	70	.600	0	1	.000	10	22	.455	23	52	75	4.7	48	1	25	26	13	13	94	5.9
2021-22	18	18	475	26.4	78	110	.709	0	1	.000	26	37	.703	37	74	111	6.2	47	1	24	34	20	18	182	10.1
TOTAL	34	34	807	23.7	120	180	.667	0	2	.000	36	59	.610	60	126	186	5.5	95	2	49	60	33	31	276	8.1
All*	98	34	1266	12.9	158	246	.642	0	2	.000	51	103	.495	97	196	293	3.0	166	2	65	87	43	40	367	3.7
* Statistics	from	Tonno	002																						

Category	2021-22	Career'
Double-Figure Scoring	11	15
Double-Figure Rebounding	3	3
Double-Figure Assists	0	0
Double-Doubles	3	3
Led NU in Scoring	2	2
Led NU in Rebounding	8	8
Led NU in Assists	1	3
20+ Point Games	0	0
30+ Point Games	0	0
*-Includes Tennessee		

2021-22 GA	ME-B\	<b>/-</b> G	AN	IE 1	ОТ	ALS																		
				T01	ΓAL		3-	-PTS					REE	BOUNI	os									
Opponent	Date	GS	Min	FG	FGA	Pct	3FG	FGA	Pct	FT	FTA	Pct	Off	Def	Tot	Avg	PF	FO	Α	TO	Blk	Stl	Pts	Avg
W. Illinois	11/9/21	*	29	1	3	.333	0	1	.000	2	2	1.000	2	6	8	8.0	2	0	0	1	1	0	4	4.0
Sam Houston	11/12/21	*	20	2	2	1.000	0	0	.000	3	4	.750	3	5	8	8.0	4	0	0	2	2	1	7	5.5
Creighton	11/16/21	*	19	0	2	.000	0	0	.000	0	0	.000	3	2	5	7.0	2	0	3	1	2	0	0	3.7
Idaho State	11/19/21	*	21	5	5	1.000	0	0	.000	4	5	.800	0	3	3	6.0	2	0	0	2	0	0	14	6.3
Southern	11/21/21	*	22	7	8	.875	0	0	.000	1	2	.500	0	4	4	5.6	3	0	3	2	2	0	15	8.0
Tennessee State	11/23/21	*	29	7	7	1.000	0	0	.000	2	6	.333	0	6	6	5.7	3	0	0	1	1	0	16	9.3
South Dakota	11/27/21	*	19	6	7	.857	0	0	.000	1	1	1.000	1	4	5	5.6	1	0	0	1	1	1	13	9.9
at NC State	12/1/21	*	50	5	8	.625	0	0	.000	2	2	1.000	4	9	13	6.5	4	0	4	3	2	2	12	10.1
at Indiana	12/4/21	*	24	4	5	.800	0	0	.000	0	1	.000	3	1	4	6.2	4	0	0	1	0	2	8	9.9
Michigan	12/7/21	*	19	0	0	.000	0	0	.000	1	2	.500	1	3	4	6.0	2	0	0	0	1	0	1	9.0
vs. No. 18 Auburn	12/11/21	*	30	4	4	1.000	0	0	.000	2	2	1.000	5	5	10	6.4	3	0	4	0	2	2	10	9.1
Kansas State	12/19/21	*	33	3	5	.600	0	0	.000	0	0	.000	3	6	9	6.6	2	0	1	6	1	1	6	8.8
Kennesaw State	12/22/21	*	24	4	5	.800	0	0	.000	3	3	1.000	2	2	4	6.4	1	0	1	2	3	1	11	9.0
No. 13 Ohio State	1/2/22	*	35	6	10	.600	0	0	.000	3	4	.750	3	7	10	6.6	3	0	1	3	0	4	15	9.4
at No. 10 Michigan St.	1/5/22	*	32	8	9	.889	0	0	.000	0	0	.000	0	1	1	6.3	1	0	2	4	1	2	16	9.9
at Rutgers	1/8/22	*	23	6	11	.545	0	0	.000	0	1	.000	2	4	6	6.3	3	0	1	0	1	1	12	10.0
No. 25 Illinois	1/11/22	*	28	7	11	.636	0	0	.000	0	0	.000	3	4	7	6.3	2	0	2	2	0	1	14	10.2
at No. 7 Purdue	1/14/22	*	19	3	8	.375	0	0	.000	2	2	1.000	2	2	4	6.2	5	1	2	3	0	0	8	10.1
Totals		18	475	78	110	.709	0	1	.000	26	37	.703	37	74	111	6.2	47	1	24	34	20	18	182	10.1

# **SEASON/NEB/CAREER HIGHS**

#### **Points** Season: 16, Two times (last, 1/5/22) NEB Career: College Career: Same Rehounds Season: 13, at NC State (12/1/21) NFB Career College Career: Same Field Goals 8, at Michigan State (1/5/22) Season: NEB Career: Same College Career: Same 3-Point Field Goals Season: None **NEB Career:** None College Career: None Free Throws 4, Idaho State (11/19/21) Season: NEB Career College Career: Same Free Throw Attempts 6, Tennessee State (11/23/21) NEB Career College Career: Assists 4, Two times (last, 12/11/21) Season NEB Career: 6, vs. Penn State (3/10/21) College Career: Same Stools Season 4, Ohio State (1/2/22) NFB Career College Career: Same Blocks Season: 3 Kennesaw State (12/22/21) NFB Career 3, Two Times (last, 12/22/21) College Career: Same Minutes Played 50. at NC State (12/1/21) Season: NEB Career: Same

Same

College Career:

#### NOTING DERRICK WALKER

- School Record Holder for Most Consecutive Field Goals (15, Nov. 21-27, 2021)
- Graduated from Nebraska in May of 2021 and was the first member of his family to earn a college degree
- Is putting together his best season, posting career highs in both scoring and rebounding while shooting 71 percent from the field
- Held to eight points in just 20 minutes at No. 7 Purdue as he battled foul trouble
- Reached double figures for the fifth straight game with 14 points, seven rebounds and two assists against No. 25 Illinois
- Had 12 points and six rebounds in 23 minutes at Rutgers as he battled foul trouble in the first half
- Matched his career high with 16 points on 8-of-9 shooting and added two steals at No. 10 Michigan State
- Posted his third double-double of the season with 15 points, 10 rebounds and a career-high four steals in the OT loss to No. 13 OSU
- Grabbed nine rebounds and had six points in 33 minutes vs. Kansas State
- Recorded his second double-double of the season against No. 18 Auburn with 10 points, 10 rebounds as well as season bests in assists (four), steals (two) and blocked shots (two) in 30 minutes
- Posted his first career double-double with 12 points and a career-high 13 rebounds along with four assists, two blocks and two steals in 50 minutes at NC State
  - Reached double figures for the fourth straight game with 13 points and five boards against South Dakota
  - Hit all seven shots from the field in posting a career high 16 points and six boards against Tennessee State
  - Set a career high with 15 points on 7-of-8 shooting, four rebounds, three assists and two blocks in the win over Southern
  - Matched his career high with 14 points on 5-of-5 shooting and three boards vs. Idaho State
  - Totaled eight points, seven rebounds and two blocks in 20 minutes against Sam Houston
  - Had four points and eight rebounds in the loss to Western Illinois in the season opener
  - Started all 16 games after he was eligible in January of 2021, averaging 5.9 ppg on 60 percent shooting and 4.8 caroms per game
- Closed the 2020-21 season with one of his best performances of the season an eight-point, eight-rebound, six-assist performance against Penn State in the Big Ten Tournament
- Missed NU's first 11 games after an NCAA suspension dating back from his time at Tennessee
- Played in 30 games at Tennessee in 2018-19 as the Volunteers reached the NCAA Sweet 16
- Helped the Volunteers to an SEC title in 2017-18, playing in 34 games and averaging 1.9 points and 2.2 rebounds per outing
- A four-star prospect by ESPN who played at Sunrise (Kan.) Christian Academy, averaging 14 points and seven rebounds per game in
  - Played on MOKAN Elite AAU program with NBA stars Trae Young and Michael Porter Jr.
- Spent freshman-junior years at Raytown High School, the alma mater of former Husker great and current Los Angeles Clippers Coach Tyronn Lue

# #14 - TREVOR LAKES | SR. | F | 6-8 | 220 | LEBANON, IND.



CAREE	ER S	TAT	S																						
					Tota	ıl								Reb	ounds										
Year	GP	GS	Min	Avg	FG	FGA	Pct	3FG	3FGA	Pct	FT	FTA	Pct	Off	Def	Tot	Avg	PF	FO	Ast	TO	Blk	Stl	Pts	Avg
2017-18*	28	3	378	13.5	53	118	.449	47	104	.452	4	7	.571	9	43	52	1.9	43	0	12	14	6	12	157	5.6
2018-19*	25	25	751	30.0	119	278	.428	87	219	.397	27	32	.844	17	121	138	5.5	55	0	21	19	17	8	352	14.1
2019-20*	30	28	966	32.2	157	344	.456	101	254	.398	55	69	.797	25	162	187	6.2	60	0	29	27	18	20	470	15.7
2020-21	14	1	137	9.8	15	40	.375	12	36	.333	3	4	.750	2	14	16	1.1	4	0	5	2	1	1	45	3.2
2021-22	8	0	71	8.9	4	14	.286	3	13	.231	1	2	.500	1	6	7	0.9	7	0	2	1	1	2	12	1.5
TOTAL	22	1	208	9.5	19	54	.352	15	49	.306	4	6	.667	3	20	23	1.0	11	0	7	3	2	3	57	2.6
All*	105	57	2304	21.9	348	804	.433	250	626	.399	90	114	.789	54	346	400	3.8	169	0	69	63	43	43	1036	9.9
* Statistics	from	Indian	apolis																						

Category	2021-22	Career*
Double-Figure Scoring	0	52
Double-Figure Rebounding	0	2
Double-Figure Assists	0	0
Double-Doubles	0	2
Led NU in Scoring	0	0
Led NU in Rebounding	0	0
Led NU in Assists	0	0
20+ Point Games	0	15
30+ Point Games	0	0
*-Includes Indianapolis		

_				TAL			PTS						BOUNE										
Opponent	Date	GS Min			Pct		FGA	Pct	FT	FTA	Pct		Def	Tot	Avg	PF	FO	Α	TO	Blk		Pts	Avg
W. Illinois	11/9/21	4	0	0	.000	0	0	.000	0	0	.000	0	0	0	0.0	1	0	0	0	0	0	0	0.0
Sam Houston	11/12/21	DNP																					
Creighton	11/16/21	DNP																					
Idaho State	11/19/21	5	0	2	.000	0	2	.000	0	0	.000	0	1	1	0.5	1	0	0	0	0	0	0	0.0
Southern	11/21/21	3	0	1	.000	0	1	.000	1	2	.500	0	0	0	0.3	0	0	0	0	0	0	1	0.3
Tennessee State	11/23/21	DNP																					
South Dakota	11/27/21)	DNP																					
at NC State	12/1/21	DNP																					
at Indiana	12/4/21	DNP																					
Michigan	12/7/21	DNP																					
vs. No. 18 Auburn	12/11/21	10	1	3	.333	1	3	.333	0	0	.000	0	1	1	0.5	1	0	0	0	0	0	3	1.0
Kansas State	12/19/21	DNP																					
Kennesaw State	12/22/21	15	3	5	.600	2	4	.500	0	0	.000	0	1	1	0.6	1	0	1	0	0	1	8	2.4
No. 13 Ohio State	1/2/22	6	0	1	.000	0	1	.000	0	0	.000	0	0	0	0.5	1	0	0	0	0	0	0	2.0
at No. 10 Michigan St.	1/5/22	11	0	0	.000	0	0	.000	0	0	.000	0	2	2	0.7	0	0	0	0	0	1	0	1.7
at Rutgers	1/8/22	17	0	2	.000	0	2	.000	0	0	.000	1	1	2	0.9	2	0	1	1	1	0	0	1.5
No. 25 Illinois	1/11/22	DNP																					
at No. 7 Purdue	1/14/22	DNP																					
Total	,	71	4	14	.286	3	13	.231	1	2	.500	1	6	7	0.9	7	0	2	1	1	2	12	1.5

#### SEASON/NEB/CAREER HIGHS **Points** Season: 8, Kennesaw State (12/22/21) **NEB Career:** 12, Doane (12/17/20) College Career: 27, Elmhurst (11/14/18) Rehounds Season: 2, at Two times (last, 1/8/22) NFB Career 6. Doane (12/17/20) College Career: 16, Quincy (1/3/19) Field Goals 3, Kennesaw State (12/22/21) Season: 4. Doane (12/17/20) NEB Career: College Career: 9, Three times (last, 2/20/20) 3-Point Field Goals 2, Kennesaw State (12/22/21) Season: 4, Doane (12/17/20) **NEB Career:** 7, Five times (last, 2/20/20) College Career: Free Throws 1, Southern (11/21/21) Season: NEB Career: 3, at Iowa (3/4/21) College Career: 8, Two times (last, 1/9/20) Free Throw Attempts 2, Southern (11/21/21) NEB Career 3, at Iowa (3/4/21) 9, Southern Indiana (1/9/20) College Career: Assists Season: 1, Two times (last, 1/8/22) NEB Career: 2, Doane (12/17/20) 4, at William Jewell (2/17/18) College Career: Steals Season 1, Two times (last, 1/5/22) NFB Career 1. Three times (last, 1/5/22 College Career: 4, Truman State (2/15/20) Blocks 1, at Rutgers (1/8/22)

1, Two times (1/9/22) 4, vs. Truman State (3/7/20)

17, at Rutgers (1/8/22)

26, Doane (12/17/20) 44, at Illinois-Springfield (2/1/20)

Season: NFR Career

Season: NEB Career:

College Career: Minutes Played

College Career:

#### **NOTING TREVOR LAKES**

- Is in his second season at Nebraska after transferring from Division II University of Indianapolis, but is out indefinately with a shoulder injury
  - Played 17 minutes at Rutgers with an assist and a blocked shot
  - Was held scoreless in 11 minutes against No. 10 Michigan State
  - Came off the bench and scored a season-high eight points, including a pair of 3-pointers, in 15 minutes vs. Kennesaw State
  - Saw his first action since Nov. 21 against No. 18 Auburn, finishing with three points and a rebound in 10 minutes of work
  - Had played just 12 minutes in NU's first 10 contests
- Was originally slated to redshirt in 2020-21, but was ruled eligible on Dec. 17, 2020, and played in 14 games, averaging 3.2 points and 1.1 rebounds per game
- Saw more time after the departure of Teddy Allen, averaging 4.8 ppg in his final four games, including six points at No. 5 Iowa and five points at Northwestern and against Penn State at the Big Ten Tournament
- Established season highs in points (12), rebounds (six), assists (two) and minutes (26) against Doane, when he hit 4-of-5 shots from 3-point range
- Averaged 15.7 points and 6.2 rebounds per game last season while leading his conference in 3-pointers per game (3.4/gm) for the second straight year, helping Indianapolis to a 24-6 record and a No. 1 seed in the 2020 NCAA Division II Regional Tournament
- Collected All-GLVC honors as a sophomore in 2018-19, as he led the team in scoring at 14.1 ppg, while pulling down 5.5 rebounds per contest. Lakes paced the conference with 3.5 3-pointers per game and shot 39.7 percent from 3-point range, while ranking among conference leaders in scoring (11th) and rebounding (12th)
- Played at Lebanon High School, averaging 22.5 points, 6.7 rebounds and 1.5 blocks per game as a senior en route to earning IBCA Honorable Mention All-State honors

#### #23 - KEON EDWARDS | FR. | G | 6-7 | 204 | HOUSTON, TEXAS



CAREE	RS	TAT	S																						
					Tota	ıl								Rebo	ounds										
Year	GP	GS	Min	Avg	FG	FGA	Pct	3FG	3FGA	Pct	FT	FTA	Pct	Off	Def	Tot	Avg	PF	FO	Ast	TO	Blk	Stl	Pts	Avg
2020-21*	5	0	39	7.8	3	9	.333	1	3	.333	2	2	1.000	2	2	4	0.8	5	0	0	1	0	0	9	1.8
2021-22	13	5	90	6.9	3	17	.176	0	13	.000	1	2	.500	3	7	10	0.8	11	0	2	3	0	2	7	0.5
TOTAL	13	5	90	6.9	3	17	.176	0	13	.000	1	2	.500	3	7	10	0.8	11	0	2	3	0	2	7	0.5
All*	18	5	129	7.2	6	26	.231	1	16	.063	3	4	.750	5	9	14	0.8	16	0	2	4	0	2	16	0.9
*-Statistics	from	n DePa	ul																						

Category	2021-22	Career
Double-Figure Scoring	0	0
Double-Figure Rebounding	0	0
Double-Figure Assists	0	0
Double-Doubles	0	0
Led NU in Scoring	0	0
Led NU in Rebounding	0	0
Led NU in Assists	0	0
20+ Point Games	0	0
30+ Point Games	0	0

2021-22 GAI	ME-B\	<b>/-</b> G	AM	Εī	ГΟТ	ALS																		
				TOT	ΓAL		3-	PTS					RE	BOUNE	os									
Opponent	Date	GS	Min	FG	FGA	Pct	3FG	FGA	Pct	FT	FTA	Pct	Of	Def	Tot	Avg	PF	FO	Α	TO	Blk	Stl	Pts	Avg
W. Illinois	11/9/21	0	6	0	0	.000	0	0	.000	0	0	.000	1	0	1	1.0	2	0	0	0	0	0	0	0.0
Sam Houston	11/12/21		2	0	1	.000	0	1	.000	0	0	.000	0	0	0	0.5	2	0	0	0	0	0	0	0.0
Creighton	11/16/21		5	0	1	.000	0	1	.000	0	0	.000	1	1	2	1.0	0	0	1	0	0	1	0	0.0
Idaho State	11/19/21	*	15	1	1	1.000	0	0	.000	0	0	.000	0	0	0	0.8	1	0	0	0	0	0	2	0.5
Southern	11/21/21	*	11	0	2	.000	0	2	.000	0	0	.000	0	1	1	0.8	1	0	0	2	0	0	0	0.4
Tennessee State	11/23/21	*	9	1	4	.250	0	3	.000	0	0	.000	0	2	2	1.0	1	0	0	0	0	1	2	0.7
South Dakota	11/27/21	*	12	0	3	.000	0	3	.000	0	0	.000	0	1	1	1.0	0	0	0	0	0	0	0	0.6
at NC State	12/1/21	*	4	0	1	.000	0	1	.000	0	0	.000	1	0	1	1.0	0	0	0	0	0	0	0	0.5
at Indiana	12/4/21		1	0	0	.000	0	0	.000	0	0	.000	0	0	0	0.9	0	0	0	0	0	0	0	0.4
Michigan	12/7/21		11	1	3	.333	0	1	.000	0	0	.000	0	0	0	0.8	2	0	0	1	0	0	2	0.6
vs. No. 18 Auburn	12/11/21		DNP																					
Kansas State	12/19/21		DNP																					
Kennesaw State	12/22/21		3	0	0	.000	0	0	.000	1	2	.500	0	1	1	0.8	0	0	1	0	0	0	1	0.6
No. 13 Ohio State	1/2/22		DNP																					
at No. 10 Michigan State	1/5/22		DNP																					
at Rutgers	1/8/22		4	0	0	.000	0	0	.000	0	0	.000	0	0	0	0.8	0	0	0	0	0	0	0	0.6
No. 25 Illinois	1/11/22		DNP																					
at No. 7 Purdue	1/14/22		7	0	1	.000	0	1	.000	0	0	.000	0	1	1	0.8	2	0	0	0	0	0	0	0.5
Totals		5	90	3	17	.176	0	13	.000	1	2	.500	3	7	10	0.8	11	0	2	3	0	2	7	0.5

# SEASON/NEB/CAREER HIGHS

#### **Points** Season 2, Three times (last, 12/7/21) College Career: 3, at Creighton (2/24/21) Rehounds Season: 2. Tennessee State (11/23/21) College Career: 2, Two times (last, 11/23/21) **Field Goals** 1, Three times (last, 11/23/21) Season: College Career: 1, Five times (last, 11/23/21) 3-Point Field Goals Season: 1, at Creighton (2/24/21) College Career: Free Throws 1. Kannesaw State (12/22/21) Season: College Career: 2, vs. UConn (3/11/21) **Free Throw Attempts** 2, Kannesaw State (12/22/21) Season: College Career: 2, vs. UConn (3/11/21) **Assists** Season: 1, Two times (last, 12/22/21) College Career: Same 1, Two times (last, 11/23/21) Season College Career: Same **Blocks** Season College Career: Minutes Played Season: 15, Idaho State (11/19/21)

College Career:

# **NOTING KEON EDWARDS**

- Second-year player who provides the Huskers with size, shooting and athleticism from the wing and has added 20 pounds since getting on to campus in June
  - Grabbed a rebound in seven minutes off the bench at No. 7 Purdue
  - Has played just seven minutes since Dec. 7, with three against Kennesaw State and four against Rutgers
  - Had two points in 10 minutes of work against Michigan
  - Started five games replacing Trey McGowens during non-conference play
  - Tallied two points and two boards in nine minutes in the win over Tennessee State
  - Made his first career start against Idaho State, finishing with two points in 15 minutes of work
  - Has two rebounds and an assist in five minutes against Creighton
  - Grabbed an offensive rebound in his minutes of work off the bench against Western Illinois
- Reclassified in December of 2021 and played at DePaul the second semester, totaled nine points and four rebounds in 39 minutes for the Blue Demons
- Played in 14 minutes against UConn in the Big East Tournament and set season bests with three points and two rebounds at Creighton
  - Was No. 41 by ESPN.com in the 2021 class before reclassifying, as he was the No. 8 small forward in the class
- Played at Hillcrest (Ariz.) Prep in 2019-20, averaging 14.3 points, 5.5 rebounds, 2.6 assists, 2.4 steals and 1.9 blocks per game while shooting 43 percent from beyond the arc
  - Participated in a pair of USA Basketball Men's Junior National Team minicamps in July and October of 2019

# #30 - KEISEI TOMINAGA | SO. | G | 6-2 | 178 | MORIYAMA NAGOYA AICHI, JAPAN



CAREE	er s	TAT	S																						
					Tota	al								Reb	ounds										
Year	GP	GS	Min	Avg	FG	FGA	Pct	3FG	3FGA	Pct	FT	FTA	Pct	Off	Def	Tot	Avg	PF	FO	Ast	TO	Blk	Stl	Pts	Avg
2021-22	18	10	382	21.2	51	127	.402	33	92	.359	11	14	.786	3	26	29	1.6	16	0	12	6	0	20	146	8.1
TOTAL	18	10	382	21.2	51	127	.402	33	92	.359	11	14	.786	3	26	29	1.6	16	0	12	6	0	20	146	8.1

MISC. STATS		
Category	2021-22	Caree
Double-Figure Scoring	7	7
Double-Figure Rebounding	0	0
Double-Figure Assists	0	0
Double-Doubles	0	0
Led NU in Scoring	3	3
Led NU in Rebounding	0	0
Led NU in Assists	0	0
20+ Point Games	1	1
30+ Point Games	0	0

2021-22 GA	ME-BY	<b>/-</b> G	AN	1E 1	ΓΟΤ	ALS																		
				TO				PTS						BOUNE										
Opponent	Date	GS	Min	FG	FGA	Pct	3FG	FGA	Pct	FT	FTA	Pct	Off	Def	Tot	Avg	PF	FO	A	TO	Blk	Stl	Pts	Avg
W. Illinois	11/9/21		18	1	5	.200	1	5	.200	0	0	.000	0	1	1	1.0	0	0	0	0	0	3	3	3.0
Sam Houston	11/12/21		10	0	2	.000	0	2	.000	0	0	.000	1	1	2	1.5	0	0	0	0	0	0	0	1.5
Creighton	11/16/21		10	0	2	.000	0	1	.000	0	0	.000	0	0	0	1.0	0	0	0	0	0	1	0	1.0
Idaho State	11/19/21		17	4	7	.571	1	4	.250	2	3	.667	0	1	1	1.0	1	0	0	0	0	0	11	3.5
Southern	11/21/21		11	3	6	.500	2	5	.400	3	4	.750	0	2	2	1.2	1	0	0	0	0	0	11	5.0
Tennessee State	11/23/21		8	1	4	.250	0	2	.000	0	0	.000	0	0	0	1.0	0	0	0	0	0	0	2	4.5
South Dakota	11/27/21		22	8	11	.727	5	6	.833	2	2	1.000	0	0	0	0.9	2	0	2	0	0	2	23	7.1
at NC State	12/1/21		44	5	14	.357	5	11	.455	1	1	1.000	1	1	2	1.0	1	0	0	2	0	2	16	8.3
at Indiana	12/4/21	*	22	2	7	.286	1	5	.200	0	0	.000	0	3	3	1.2	1	0	0	0	0	1	5	7.9
Michigan	12/7/21	*	34	4	14	.286	3	11	.273	0	0	.000	0	3	3	1.4	0	0	1	0	0	0	11	8.2
vs. No. 18 Auburn	12/11/21	*	24	1	5	.200	1	4	.250	0	0	.000	0	2	2	1.5	0	0	1	0	0	3	3	7.7
Kansas State	12/19/21	*	33	3	13	.231	2	10	.200	0	0	.000	0	4	4	1.7	1	0	0	1	0	3	8	7.8
Kennesaw State	12/22/21	*	27	7	12	.583	4	7	.571	0	0	.000	0	1	1	1.6	2	0	2	2	0	1	18	8.5
No. 13 Ohio State	1/2/22	*	17	2	5	.400	1	4	.250	2	2	1.000	0	0	0	1.5	1	0	1	0	0	0	7	8.4
at No. 10 Michigan St.	1/5/22	*	21	1	4	.250	1	4	.250	0	0	.000	0	2	2	1.5	2	0	1	1	0	1	3	8.1
at Rutgers	1/8/22	*	22	2	5	.400	2	5	.400	0	0	.000	0	1	1	1.5	2	0	2	0	0	0	6	7.9
No. 25 Illinois	1/11/22	*	26	3	6	.500	2	3	.667	0	0	.000	0	2	2	1.5	1	0	1	0	0	1	8	7.9
at No. 7 Purdue	1/14/22	*	16	4	5	.800	2	3	.667	1	2	.500	1	2	3	1.6	1	0	1	0	0	2	11	8.1
Totals		10	382	51	127	.402	33	92	.359	11	14	.786	3	26	29	1.6	16	0	12	6	0	20	146	8.1

#### SEASON/NEB/CAREER HIGHS

#### **Points** Season: 23, South Dakota (11/27/21) Rebounds Season: 4, Kansas State (12/19/21) Field Goals Season 8, South Dakota (11/27/21) 3-Point Field Goals 5. Two Times (last, 12/1/21) Season: Free Throws 3. Southern (11/21/21) Season: Free Throw Attempts 4. Southern (11/21/21) Season: Assists 2. Three times (last. 1/8/22) Season: Steals 3, Three times (last, 12/19/21) Season: Blocks Season Minutes Played Season: 43, at NC State (12/1/21)

# NOTING KEISEI TOMINAGA

- Junior college transfer who has become a fan favorite with his shooting ability and love of basketball
- Led NU with 11 points all in the second half on 4-of-5 shooting along with three boards and two steals at No. 7 Purdue
- Had eight points, two rebounds, an assist and a steal in 26 minutes against No. 25 Illinois
- Finished with seven points and an assist in 17 minutes against No. 13 Ohio State
- Led NU with 18 points on 7-of-12 shooting, including four 3-pointers, in the win over Kennesaw State
- Totaled eight points and a career-high four rebounds in the loss to Kansas State
- Reached double figures for the fifth time in a seven-game stretch with 11 points and three boards vs. Michigan
- Had 16 points, including five 3-pointers and two steals in a career-high 44 minutes at NC State
- Keyed NU's win over South Dakota with a career-high 23 points on 8-of-11 shooting, including 5-of-6 from 3-point range, while also adding two assists and two steals in 22 minutes
  - Reached double figures for the second straight game with 11 points and two boards in 11 minutes against Southern
  - Had a then-season-high 11 points in 17 minutes off the bench against Idaho State
  - Came off the bench in the opener vs. Western Illinois and had three points and a team-high three steals in 18 minutes of work
- Represented Japan in 3x3 Basketball in the 2020 Tokyo Olympics, finishing third in scoring (6.9 ppg), fourth in 1-point shooting (74 percent) and seventh in 3-point shooting (36 percent) in helping Japan to the medal round
- Spent two seasons at Ranger (Texas) College, helping the program to a 22-4 record and a NJCAA National Tournament semifinals appearance in 2021, and 50 wins in two seasons at the school
  - Connected on 198 3-pointers in the last two years, hitting at a 48 percent clip in that span
- Earned second-team NJCAA All-America honors, averaging 16.3 points per game on 51 percent shooting, ranking ninth in 3-pointer per game (3.4/gm) and 19th in 3-point percentage (48.7)
- Led Ranger to the semifinals of the 2021 NJCAA Tournament, averaging 20.3 points, 3.5 rebounds and 2.5 assists per game and earning a spot on the all-tournament team
  - Had a 39-point effort, including a school-record 11 3-pointers in 2020-21
- Earned first-team all-conference recognition in 2019-20, averaging 16.8 ppg on 55 percent shooting, including 48 percent from 3-point range, as Ranger went 28-3 before the pandemic ended the season
- His father, Hiroyuki, was a center on the Japan national team and played in the 1998 FIBA World Championship and played professionally in Japan for a decade

#### #32 - WILHELM BREIDENBACH | FR. | F | 6-10 | 227 | RANCHO SANTA MARGARITA, CALIF.



CARE	ER S	TAT	S																						
					Tota	al								Reb	ounds										
Year	GP	GS	Min	Avg	FG	FGA	Pct	3FG	3FGA	Pct	FT	FTA	Pct	Off	Def	Tot	Avg	PF	FO	Ast	TO	Blk	Stl	Pts	Avg
2021-22	10	0	157	15.7	14	39	.359	3	20	.150	6	12	.500	7	20	27	2.7	33	2	6	7	6	10	37	3.7
TOTAL	10	0	157	15.7	14	39	.359	3	20	.150	6	12	.500	7	20	27	2.7	33	2	6	7	6	10	37	3.7

Category	2021-22	Caree
Double-Figure Scoring	0	0
Double-Figure Rebounding	0	0
Double-Figure Assists	0	0
Double-Doubles	0	0
Led NU in Scoring	0	0
Led NU in Rebounding	0	0
Led NU in Assists	0	0
20+ Point Games	0	0
30+ Point Games	0	0

2021-22 GAI	ME-BY	<b>/-</b> G	AN	IE T	ГОТ	ALS																		
				TO1	ΓAL		3-	PTS					RE	BOUNE	os									
Opponent	Date	GS	Min	FG	FGA	Pct	3FG	FGA	Pct	FT	FTA	Pct	Off	Def	Tot	Avg	PF	FO	Α	TO	Blk	Stl	Pts	Ave
W. Illinois	11/9/21		11	0	3	.000	0	2	.000	0	0	.000	0	0	0	0.0	4	0	0	1	1	1	0	0.0
Sam Houston	11/12/21		17	1	3	.333	0	1	.000	1	1	1.000	1	2	3	1.5	5	1	0	1	1	1	3	1.5
Creighton	11/16/21		18	1	5	.200	1	3	.333	0	0	.000	0	2	2	1.7	3	0	2	0	2	0	3	2.0
Idaho State	11/19/21		16	3	6	.500	2	5	.400	1	2	.500	1	2	3	2.0	3	0	2	0	0	0	9	3.8
Southern	11/21/21		19	2	4	.500	0	2	.000	0	2	.000	0	4	4	2.4	3	0	1	1	0	0	4	3.8
Tennessee State	11/23/21		10	0	2	.000	0	1	.000	0	0	.000	0	0	0	2.0	3	0	0	0	0	0	0	3.2
South Dakota	11/27/21		21	0	0	.000	0	0	.000	3	5	.600	1	4	5	2.4	2	0	1	1	0	5	3	3.1
at NC State	12/1/21		14	3	6	.500	0	3	.000	0	1	.000	1	1	2	2.4	5	1	0	2	1	1	6	3.5
at Indiana	12/4/21		17	2	3	.667	0	1	.000	1	1	1.000	0	4	4	2.6	4	0	0	0	1	0	5	3.7
Michigan	12/7/21		14	2	7	.286	0	2	.000	0	0	.000	3	1	4	2.7	1	0	0	1	0	2	4	3.7
vs. No. 18 Auburn	12/11/21		DNP																					
Kansas State	12/19/21		DNP																					
Kennesaw State	12/22/21		DNP																					
No. 13 Ohio State	1/2/22		DNP																					
at No. 10 Michigan State	1/5/22		DNP																					
at Rutgers	1/8/22		DNP																					
No. 25 Illinois	1/11/22		DNP																					
at No. 7 Purdue	1/14/22		DNP																					
Totals		_	157	1/1	20	250	,	20	150		12	EUU	7	20	27	2.7	22	2	-	7	-	10	27	27

#### SEASON/NEB/CAREER HIGHS

Points	
Season:	9, Idaho State (11/19/21)
Rebounds	
Season:	5, South Dakota (11/27/21)
Field Goals	
Season:	3, Two times (last, 12/1/21)
3-Point Field Goals	
Season:	2, Idaho State (11/19/21)
Free Throws	
Season:	3, South Dakota (11/27/21)
Free Throw Attempts	5.6 (1.5.1 ) (44/07/04)
Season:	5, South Dakota (11/27/21)
Assists	2 1-1-1- (44/40/24)
Season: Steals	2, Idaho State (11/19/21)
Season:	F. Courth Delegate (11/27/21)
Blocks	5, South Dakota (11/27/21)
Season:	2, Creighton (11/16/21)
Minutes Played	2, CICIBIILOII (11/10/21)
Season:	21, South Dakota (11/27/21)
Jeason.	21, 30dtii Dakota (11/27/21)

#### **NOTING WILHELM BREIDENBACH**

- Top 100 recruit who brings a combination of size and skill along with a high basketball IQ
- Underwent season-ending surgery on Dec. 22, as he suffered a leg injury in the second half of the Michigan game on Dec. 7
- Had four points and four rebounds against Michigan before leaving the game early in the second half
- Gave NU 17 good minutes off the bench with five points, four boards and a blocked shot against Indiana
- Had six points, two rebounds and a blocked shot in 14 minutes before fouling out at NC State
- Made a major impact vs. South Dakota without taking a shot, setting season bests in steals (five), rebounds (five) and minutes (21)
- Played just nine minutes because of foul trouble vs. Tennessee State
- Finished with four points and four rebounds in 19 minutes against Southern
- Had nine points, three boards and two assists vs. Idaho State, scoring six of his points in an 11-0 first half run
- Finished with three points, two boards, two assists and two blocked shots in 18 minutes against Creighton
- Totaled three points, three boards, a block and steal in 17 minutes against Sam Houston
- A four-star prospect, he ranked No. 75 in the 2021 ESPN100 and was ranked No. 97 nationally in the 247Sports Composite, which combines all of the major recruiting services
- Was a four-year starter at Mater Dei High School and legendary Coach Gary McKnight, scoring nearly 1,300 points and more than 750 rebounds
- Starred in a frontcourt with three Division I signees, averaging 15.5 points, 7.0 rebounds and 2.8 assists per game in 21 contests before suffering a season-ending knee injury after Mater Dei was 24-0
- Averaged 11.9 points and 8.0 rebounds per game during his junior season, as Mater Dei went 25-8 and reached the CIF Open **Division Regional semifinals** 
  - Played his AAU ball with Team Why Not on the EYBL circuit, helping the team to a runner-up finish in the 2019 Peach Jam
  - Selected NU over Marquette, Michigan, Cal and Utah

#### #33 - OLEG KOJENETS | FR. | F | 7-0 | 223 | KAUNAS, LITHUANIA



# CAREER STATS Total Rebounds Year GP GS Min Avg FG FGA Pct 3FG 3FGA Pct FT FTA Pct Off Def Tot Avg PF FO Ast TO Blk Stl Pts A 2021-22 DNP

MISC. STATS		
Category	2021-22	Career
Double-Figure Scoring	0	0
Double-Figure Rebounding	0	0
Double-Figure Assists	0	0
Double-Doubles	0	0
Led NU in Scoring	0	0
Led NU in Rebounding	0	0
Led NU in Assists	0	0
20+ Point Games	0	0
30+ Point Games	0	0

2021-22 GAI	ME-BY	<b>/-</b> G	AM	Εī	ОТ	ALS																
				TOT	AL		3-PTS					REBOUND	S									
Opponent	Date	GS	Min	FG	FGA	Pct	3FG FGA	Pct	FT	FTA	Pct	Off Def	Tot	Avg	PF	FO	Α	TO	Blk	Stl	Pts	Avg
W. Illinois	11/9/21		DNP																			_
Sam Houston	11/12/21		DNP																			
Creighton	11/16/21		DNP																			
Idaho State	11/19/21		DNP																			
Southern	11/21/21		DNP																			
Tennessee State	11/23/21		DNP																			
South Dakota	11/23/21		DNP																			
at NC State	12/1/21		DNP																			
at Indiana	12/4/21		DNP																			
Michigan	12/7/21		DNP																			
vs. No. 18 Auburn	12/11/21		DNP																			
Kansas State	12/19/21		DNP																			
Kennesaw State	12/22/21		DNP																			
No. 13 Ohio State	1/2/22		DNP																			
at No. 10 Michigan State			DNP																			
at Rutgers	1/8/22		DNP																			
No. 25 Illinois	1/11/22		DNP																			
at No. 7 Purdue	1/14/22		DNP																			

# SEASON/NEB/CAREER HIGHS

Points	
Season:	None
Rebounds	
Season:	None
Field Goals	
Season:	None
3-Point Field Goals	
Season:	None
Free Throws	
Season:	None
Free Throw Attempts	
Season:	None
Assists	
Season:	None
Steals	
Season:	None
Blocks	
Season:	None
Minutes Played	
Season:	None

#### **NOTING OLEG KOJENETS**

- Seven-foot center who provides frontcourt depth and an evolving skill set who is expected to redshirt
- Was a three-star recruit by both 247Sports and Rivals and was ranked in the top-100 nationally by 247Sports prior to his senior season. He was rated No. 208 nationally and the No. 26 center nationally, in the 2020-21 247Sports Composite
- Was limited to just nine games at Western Reserve Academy in Ohio because of COVID-19, but teamed with Wisconsin freshman Markus Ilver
- Played for Zalgiris Kaunas' U-18 team at the 2020 adidas Next Generation Tournament, averaging 6.8 points on 50 percent shooting and 4.0 rebounds per game
- Represented Lithuania at the 2019 FIBA U16 European Championships, averaging 9.1 points, 6.3 rebounds and 1.7 blocked shots per game while shooting 49 percent from the field
- Both parents played at UNC Wilmington, as his father (Aleh) was a 6-foot-11 center who played in 114 games and an NCAA Tournament appearance in 2000 before playing professionally overseas
- His mother (Jurgita), was a 6-foot-6 center who holds the school record with 10 blocked shots in a game and ranks in the top-five at UNCW for blocks in season (71, 1998-99) and career (122, 1997-2000).

# #35 - EDUARDO ANDRE | FR. | F | 6-11 | 236 | LONDON, ENGLAND



CAREE	RS	TAT	S																						
					Tota	al								Reb	ounds										
Year	GP	GS	Min	Avg	FG	FGA	Pct	3FG	3FGA	Pct	FT	FTA	Pct	Off	Def	Tot	Avg	PF	FO	Ast	TO	Blk	Stl	Pts	Avg
2020-21	20	0	176	8.8	22	34	.647	0	0	.000	9	20	.450	12	31	43	2.2	41	1	9	9	5	5	53	2.7
2021-22	16	0	179	11.2	20	36	.556	0	1	.000	17	34	.500	16	37	53	3.3	37	2	5	23	4	12	57	3.6
TOTAL	36	0	355	9.9	42	70	.600	0	1	.000	26	54	.481	28	68	96	2.7	78	3	14	32	9	17	110	3.1

MISC. STATS		
Category	2021-22	Caree
Double-Figure Scoring	1	1
Double-Figure Rebounding	0	0
Double-Figure Assists	0	0
Double-Doubles	0	0
Led NU in Scoring	0	0
Led NU in Rebounding	0	0
Led NU in Assists	0	0
20+ Point Games	0	0
30+ Point Games	0	0

2021-22 GA	ME-B	<b>/-</b> G	AN	Εī	ГΟТ	ALS																		
				TOT	ΓAL		3-	-PTS					REI	BOUNE	os									
Opponent	Date	GS	Min	FG	FGA	Pct	3F6	FGA	Pct	FT	FTA	Pct	Off	Def	Tot	Avg	PF	FO	Α	TO	Blk	Stl	Pts	Avg
W. Illinois	11/9/21		DNP																					
Sam Houston	11/12/21		15	3	4	.750	0	0	.000	5	6	.833	2	5	7	7.0	0	0	0	0	1	1	11	11.0
Creighton	11/16/21		13	1	5	.200	0	0	.000	2	2	1.000	0	3	3	5.0	1	0	0	1	0	1	4	7.5
Idaho State	11/19/21		5	0	2	.000	0	1	.000	0	0	.000	2	0	2	4.0	2	0	0	2	0	0	0	5.0
Southern	11/21/21		13	4	5	.800	0	0	.000	0	0	.000	1	1	2	3.5	2	0	1	0	0	0	8	5.8
Tennessee State	11/23/21		5	0	0	.000	0	0	.000	1	2	.500	1	0	1	3.0	1	0	0	1	0	0	1	4.8
South Dakota	11/27/21		12	1	2	.500	0	0	.000	1	4	.250	2	3	5	3.3	2	0	0	0	0	0	3	4.5
at NC State	12/1/21		DNP																					
at Indiana	12/4/21		14	1	2	.500	0	0	.000	0	0	.000	1	2	3	3.3	1	0	1	2	0	2	2	4.1
Michigan	12/7/21		12	0	0	.000	0	0	.000	4	6	.667	4	2	6	3.6	5	1	0	2	1	1	4	4.1
vs. No. 18 Auburn	12/11/21		12	0	2	.000	0	0	.000	0	0	.000	0	1	1	3.3	1	0	0	4	0	0	0	3.7
Kansas State	12/19/21		7	0	0	.000	0	0	.000	0	1	.000	1	2	3	3.3	4	0	1	1	0	0	0	3.3
Kennesaw State	12/22/21		13	1	2	.500	0	0	.000	1	2	.500	1	4	5	3.5	4	0	0	2	0	1	3	3.3
No. 13 Ohio State	1/2/22		10	2	2	1.000	0	0	.000	0	0	.000	0	3	3	3.4	2	0	1	1	0	2	4	3.3
at No. 10 Michigan St.	1/5/22		8	1	1	1.000	0	0	.000	2	4	.500	1	2	3	3.4	5	1	0	0	0	2	4	3.4
at Rutgers	1/8/22		14	3	4	.750	0	0	.000	0	1	.000	0	3	3	3.4	1	0	0	2	1	1	6	3.6
Illinois	1/11/22		12	1	2	.500	0	0	.000	0	1	.000	0	4	4	3.4	2	0	0	1	1	1	2	3.5
at No. 7 Purdue	1/14/22		13	2	3	.667	0	0	.000	1	5	.200	0	2	2	3.3	4	0	1	4	0	0	5	3.6
Totals		0	179	20	36	.556	0	1	.000	17	34	.500	16	37	53	3.3	37	2	5	23	4	12	57	3.6

#### SEASON/NEB/CAREER HIGHS

#### **Points** 11. Sam Houston (11/12/21) Season: NFB Career Same Rebounds 7. Sam Houston (11/12/21) Season: NEB Career: Same Field Goals 4, Southern (11/21/21) Season: 4. Two times (last, 11/21/21) NEB Career: 3-Point Field Goals Season: NEB Career: Same Free Throws Season: 5, Sam Houston (11/12/21) NEB Career: **Free Throw Attempts** 6, Two times (last, 12/7/21) NEB Career Season 1, Five times (last, 1/14/22) NEB Career: 2, Two times (last, 3/4/21) Steals Season 2. Two times (last 1/2/22) NEB Career: 2, Three times (last, 1/2/22) **Blocks** Season 1. Three times (last, 1/8/22) NEB Career: 2, Doane (12/17/20) **Minutes Played** 15 Sam Houston (11/12/21) Season:

15, Four times (last, 11/12/21)

NFB Career

#### **NOTING EDUARDO ANDRE**

- Second-year freshman who possesses size (6-foot-11) and wingspan (7-foot-5) while adding nearly 15 pounds from last season
- Finished with five points and two rebounds in 13 minutes at No. 7 Purdue
- Totaled two points and four rebounds in 12 minutes against No. 25 Illinois
- Finished with six points on 3-of-4 shooting and three rebounds in 14 minutes at Rutgers
- Had four points, three rebounds and two steals in eight minutes at No. 10 Michigan State before fouling out
- Gave the Huskers 10 good minutes off the bench against No. 13 Ohio State with four points, three boards and two steals
- Finished with five rebounds and three points in 13 minutes against Kennesaw State
- Totaled four points and six rebounds including four offensive boards against Michigan
- Had three rebounds, two steals and a basket in 14 minutes at Indiana
- Gave the Huskers good minutes against South Dakota, grabbing five rebounds and adding two points in 12 minutes
- Hit 4-of-5 shots and grabbed two rebounds in 13 minutes against Southern
- Grabbed two offensive rebounds in five minutes off the bench against Idaho
- Had four points and three boards in 13 minutes against Creighton
- Put together one of his best games in the win over Sam Houston, setting career highs in points (11) and rebounds (seven) in 15 minutes, providing a spark off the bench
  - Appeared in 20 games as a true freshman, averaging 2.7 points on nearly 65 percent shooting and 2.2 rebounds per game
- Played more extensively in the final stretch of the year, averaging 4.7 ppg on 80 percent shooting and 2.8 rpg over his final six contests
- Played one of his best games of the 2020-21 season against Minnesota with seven points and six boards in 15 minutes
- Made his debut against Doane on Dec. 17, 2020, finishing with nine points on 4-of-4 shooting, four rebounds and two blocked shots after missing NU's first six games due to Big Ten protocols
- Three-star recruit who averaged 10.3 points, 9.8 rebounds and 3.9 blocked shots per game at AZ Compass Prep as a high school senior in 2019-20
- Moved to America prior to his sophomore season and spent two years at Woodrow Wilson High School in Dallas, averaging 12.3 points, 11.5 rebounds and 4.3 blocks per game and was named district defensive player of the year
  - Was a late bloomer to the sport, as he didn't start playing basketball competitively until he was 14 years old and grew up playing soccer
  - Chose NU over offers from Illinois, Maryland and Texas A&M among others

#### #4 - JACKSON CRONIN | FR. | G | 6-1 | 187 | GREAT NECK, N.Y.



CAREE	RS	TAT	S																						
					Tota	ıl								Rebo	ounds										
Year	GP	GS	Min	Avg	FG	FGA	Pct	3FG	3FGA	Pct	FT	FTA	Pct	Off	Def	Tot	Avg	PF	FO	Ast	TO	Blk	Stl	Pts	Avg
2021-22	8	0	9	1.1	0	2	.000	0	0	.000	0	0	.000	0	1	1	0.1	0	0	0	0	0	0	0	0.0
TOTAL	8	0	9	1.1	0	2	.000	0	0	.000	0	0	.000	0	1	1	0.1	0	0	0	0	0	0	0	0.0

#### **NOTING JACKSON CRONIN**

- One of two walk-ons added this season, as Cronin earned first-team all-county honors after averaging 21.3 points, 8.0 rebounds and 6.1 assists per game at Great Neck North High School in 2020-21
- Was a four-year performer and two-time All-Nassau County selection, averaging more than 20 points per game as a junior and senior
- Played in the Maccabi Pan American games in 2019 for the U16 USA Team, earning a gold medal.
- Father (Steve) played collegiately at Tufts

# #12 - SAM HOIBERG | FR. | G | 6-0 | 184 | LINCOLN, NEB.



CAREE	RS	TAT	S																						
					Tota	al								Reb	ounds										
Year	GP	GS	Min	Avg	FG	FGA	Pct	3FG	3FGA	Pct	FT	FTA	Pct	Off	Def	Tot	Avg	PF	FO	Ast	TO	Blk	Stl	Pts	Avg
2021-22	DNP	,																							
TOTAL	DNP	)																							

#### **NOTING SAM HOIBERG**

- Walk-on who is in his first season at Nebraska after averaging 14.9 points, 4.2 rebounds and 3.8 assists at Lincoln Pius X High School in 2020-21
- Garnered honorable-mention all-state honors as a senior helping the school to an 18-4 mark and berth in the Class A (largest class) state tournament
- Was a two-year starter at Pius X, averaging 14.5 ppg, 4.5 rpg and 3.5 apg in his first season at the school after moving to Lincoln
- Is an accomplished golfer who helped Pius X to state runner-up honors in 2021
- Is the son of NU Head Coach Fred Hoiberg, who played collegiately at Iowa State and in the NBA for a decade, while his oldest brother Jack, spent four seasons at Michigan State before transferring to UT-Arlington for the 2021-22 campaign

#### #15 - CHRIS MCGRAW | SO. | G | 6-0 | 176 | COLUMBUS, OHIO



CAREE	ER S	TAT	S																						
					Tota	al								Reb	ounds										
Year	GP	GS	Min	Avg	FG	FGA	Pct	3FG	3FGA	Pct	FT	FTA	Pct	Off	Def	Tot	Avg	PF	FO	Ast	TO	Blk	Stl	Pts	Avg
2018-19*	4	0	6	1.5	0	1	.000	0	0	.000	0	0	.000	0	0	0	0.0	0	0	0	2	0	0	0	0.0
2021-22	6	0	8	1.3	0	0	.000	0	0	.000	0	0	.000	0	0	0	0.0	0	0	1	0	0	0	0	0.0
TOTAL	6	0	8	1.3	0	0	.000	0	0	.000	0	0	.000	0	0	0	0.0	0	0	1	0	0	0	0	0.0
All*	10	0	14	1.4	0	1	.000	0	0	.000	0	0	.000	0	0	0	0.0	0	0	1	2	0	0	0	0.0
* Statistics	from	Ohio I	Iniversit	v																					

# **NOTING CHRIS MCGRAW**

- Walk-on who is in his second season at Nebraska after transferring from Division III Otterbein University, where he did not play last season because of injury
- Began his collegiate career at Ohio University in 2018-19, playing in four games and recording two assists in six minutes of action
- Was a teammate of Trey McGowens at Hargrave Military Academy in 2017-18, as the team went 33-4 and was ranked fourth nationally

#### #21 - JACE PIATKOWSKI | R-FR. | G | 6-3 | 177 | OMAHA, NEB.



CAREE	RS	TAT	S																						
					Tota	ıl								Rebo	ounds										
Year	GP	GS	Min	Avg	FG	FGA	Pct	3FG	3FGA	Pct	FT	FTA	Pct	Off	Def	Tot	Avg	PF	FO	Ast	TO	Blk	Stl	Pts	Avg
2020-21	10	0	18	1.8	1	1	1.000	1	1	1.000	1	2	.500	1	1	2	0.2	0	0	0	1	0	0	4	0.4
2021-22	DNF	)																							
TOTAL	10	0	18	1.8	1	1	1.000	1	1	1.000	1	2	.500	1	1	2	0.2	0	0	0	1	0	0	4	0.4

#### **NOTING JACE PIATKOWSKI**

- Third-year walk-on who played in 10 games in 2020-21, including seven times in Big Ten play
- Made his debut and hit a 3-pointer in a season-high four minutes against McNeese State
- Played at Elkhorn South, averaging 18.6 points and 3.3 rebounds per game as a senior, to earn honorable-mention all-state honors from the Omaha World-Herald
- His father (Eric) played at Nebraska from 1991-94 and spent 14 years in the NBA
- The elder Piatkowski ranks second in school history with 1,934 points and was a two-time All-Big Eight pick and 1994 Big Eight Tournament MVP

# WESTERN ILLINOIS 75, NEBRASKA 74



Official Basketball Box Score - Final **Western III. at Nebraska** 11/09/21 Phnacle Bank Arena, Lincoln Game Time: 7:01 PM Game Duration: 2:08 Attendance: 15,312

Officials: Steve McJunkins, John Floyd, Scott Sville

vest	em III 75	- ru	ecora: 1	-0													
			FG	3P	FT	Re	bou	ınds	Fo	uls	TP	۸C	то	ет	Blo	cks	+/
NO.	Name	Min	M-A	M-A	M-A	OR	DR	TOT	PF	FD	11-	~	10	31	BS	BA	Τ,
2	Tamell Pearson F	25:02	3-9	0-2	0-0	2	2	4	1	1	6	2	2	1	0	1	12
25	Will Carius F	32:43	4-15	2-8	1-3	3	3	6	5	2	11	1	3	0	0	0	-
44	Luka Barisic F	19:37	5-11	2-6	0-0	2	7	9	2	1	12	1	2	1	0	0	1
15	Colton Sandage C	17:54	3-9	1-6	0-0	1	2	3	5	0	7	3	1	0	0	0	5
5	Trenton Massner	32:49	8-16	4-8	1-3	0	8	8	5	4	21	1	4	0	0	0	7
11	Jadrian Flores	15:36	1-2	0-1	0-1	2	4	6	4	2	2	2	1	2	0	1	4
24	George Dixon	21:52	3-4	0-0	2-3	7	2	9	1	3	8	0	3	0	0	1	-9
22	KJ Lee	08:41	0-2	0-1	1-2	0	2	2	0	1	1	1	0	0	0	0	4
3	Cameron Burrell	20:58	3-8	0-0	1-2	5	3	8	1	4	7	0	1	2	1	0	1
13	Braden Lamar	04:48	0-1	0-1	0-0	0	0	0	1	0	0	0	0	1	0	0	4
Tear	n					1	1	2			0		1				
Tota	ıls		30-77	9-33	6-14	23	34	57	25	18	75	11	18	7	1	3	1
			•									_		-11	F	las Ni	_

1	Shooti	ng By Po	eriod
1	1st FG%	13-38	34.2%
1	3PT%	3-15	20.0%
L	FT%	4-8	50%
1	2 <sup>nd</sup> FG%	17-39	43.6%
П	3PT%	6-18	33.3%
1	FT%	2-6	33.3%
ı		30-77	39.0%
ı	3PT%	9-33	27.3%
L	FT%	6-14	42.9%
١	Dead	Ball Rebo	ounds: 2, 0

													Т	echr	nical	Fou	ls: N	ON
Nebra	ebraska - 74 Record: 0-1																	
				FG	3P	FT	Re	bou	ınds	Fo	uls	тв	40	то	ет	Blo	cks	+/
NO.	Name		Min	M-A	M-A	M-A	OR	DR	TOT	PF	FD	11	~3	10	31	BS	BA	+/-
13	Derrick Walker	T	28:13	1-3	0-1	2-2	2	6	8	2	2	4	0	1	0	1	0	-5
0	C.J. Wilcher	G	32:12	2-4	2-4	1-2	0	3	3	3	1	7	1	3	0	0	0	-6
1	Alonzo Verge Jr.	G	34:28	9-20	1-2	7-9	2	11	13	2	5	26	5	3	0	1	1	6
2	Trey McGowens	G	25:43	3-6	0-0	3-6	1	2	3	3	5	9	0	2	3	0	0	3
5	Bryce McGowens	G	39:21	7-18	1-6	10-12	0	6	6	1	7	25	0	2	1	0	0	-6
30	Keisei Tominaga		17:53	1-5	1-5	0-0	0	1	1	0	4	3	0	0	3	0	0	-1
32	Wilhelm Breidenbach		11:38	0-3	0-2	0-0	0	0	0	4	1	0	0	1	1	1	0	4
23	Keon Edwards		06:12	0-0	0-0	0-0	1	0	1	2	0	0	0	0	0	0	0	3
14	Trevor Lakes		04:20	0-0	0-0	0-0	0	0	0	1	0	0	0	0	0	0	0	-3
Tear	n						1	1	2			0		0				
Tota	ls			23-59	5-20	23-31	7	30	37	18	25	74	6	12	8	3	1	-1
													т	achr	iool	Ear	lo: N	ON

Shooti	ng By Pe	eriod
1st FG%	11-33	33.3%
3PT%	2-11	18.2%
FT%	8-9	88.9%
2 <sup>nd</sup> FG%	12-26	46.2%
3PT%	3-9	33.3%
FT%	15-22	68.2%
GM FG%	23-59	39.0%
3PT%	5-20	25.0%
FT%	23-31	74.2%
Dead	Ball Rebo	ounds: 3, 0

	MU	NEB
Biggest lead	7 (1 st 13:57)	7 (1 st 6:54)
Best Scoring Run	9 (2 <sup>nd</sup> 10:41)	12 (1 st 11:37)
Lead Changes	1	2
Times Tied		9
Time with Lead	19:02	16:37

Points from	WU	NEB	Period	Period by Period Scorin								
Turnovers	16	21		1st	2nd	TOT						
Paint	42	30		-00	40	75						
Second Chance	22	8	WU	33	42	75						
Fast Breaks	2	13	NEB	32	42	74						
Bench	18	3	NEB	32	42	/4						

# NEBRASKA 74, SAM HOUSTON 65



Official Basketball Box Score - Final **Sam Houston at Nebraska** 11/12/21 Prinacle Bank Arena, Lincoln, NE Nebraska vs. Sam Houston Game Time: 7:31 PM Game Duration: 2:10 Attendance: 15,474

Officials: Tim Stewart, Bryan Anslinger, Kirk Smith

sam I	Houston - 65		Re	cord: 1														
				FG	3P	FT	Re	bou	nds	Fo	uls	тв	46	то	ет	Blo	cks	+
NO.	Name		Min	M-A	M-A	M-A	OR	DR	TOT	PF	FD	11	~	10	31	BS	BA	+,
12	Tristan Ikpe	T	26:33	2-4	0-0	0-0	3	3	6	5	1	4	1	1	1	1	0	-6
1	Savion Flagg	G	35:37	12-22	5-10	2-6	3	8	11	2	5	31	2	6	1	0	2	-1
3	Demarkus Lampley	G	35:58	2-14	2-9	1-2	0	4	4	2	0	7	2	2	0	0	2	-1
11	Javion May	G	16:47	3-5	0-1	2-2	2	1	3	4	1	8	1	0	0	0	0	-1
24	Donte Powers	G	16:41	1-7	1-4	0-0	2	3	5	4	2	3	1	2	0	0	1	6
13	Jaden Ray		27:46	3-6	0-2	0-0	0	1	1	4	2	6	3	4	1	0	1	-6
40	Kian Scroggins		13:11	0-0	0-0	2-4	1	7	8	5	3	2	0	1	0	0	0	0
2	Jarren Cook		16:20	1-4	1-4	1-2	1	0	1	1	1	4	0	0	0	0	0	1
10	Damon Nicholas Jr.		05:51	0-2	0-0	0-0	1	0	1	2	0	0	0	0	1	0	0	7
54	Kuba Karwowski		05:16	0-0	0-0	0-0	0	0	0	1	0	0	0	1	0	0	0	-1
Tean	n	,					3	2	5			0		1				
Tota	ls			24-64	9-30	8-16	16	29	45	30	15	65	10	18	4	1	6	-6
											-					-	0.00	4 -

П		Shooti	ng By Po	eriod
	1st	FG%	11-32	34.4%
		3PT%	7-17	41.2%
		FT%	3-4	75%
	2 <sup>nd</sup>	FG%	13-32	40.6%
		3PT%	2-13	15.4%
		FT%	5-12	41.7%
	GM	FG%	24-64	37.5%
		3PT%	9-30	30.0%
		FT%	8-16	50.0%
		Dead	Ball Rebo	ounds: 2, 0
1				

											- 1	ecni	nıca	Fou	IIS: I	eam	2	9:01	
Nebra	aska - 74		Re	cord: 1	-1														
				FG	3P	FT	Re	ροι	ınds	Fo	uls	TP	40	то	СТ	Blo	cks	+/-	
NO.	Name		Min	M-A	M-A	M-A	OR	DR	TOT	PF	FD	IP	AS	10	31	BS	BA	+/-	1 <sup>S1</sup>
11	Lat Mayen	F	18:12	0-4	0-4	0-0	0	0	0	0	0	0	0	1	0	0	0	8	
13	Derrick Walker	F	19:39	2-2	0-0	3-4	3	5	8	4	4	7	0	2	1	2	0	11	
1	Alonzo Verge Jr.	G	30:26	4-16	0-4	5-8	0	1	1	1	6	13	7	3	4	0	0	17	2 <sup>n</sup>
2	Trey McGowens	G	32:50	2-5	0-0	4-6	0	9	9	2	6	8	2	2	0	1	0	-1	
5	Bryce McGowens	G	35:42	9-13	4-7	7-9	1	4	5	2	7	29	1	1	0	1	0	15	
0	C.J. Wilcher		18:48	1-4	0-3	1-2	1	3	4	0	1	3	0	1	1	0	0	-3	GI
30	Keisei Tominaga		10:08	0-2	0-2	0-0	1	1	2	0	0	0	0	0	0	0	0	-9	
32	Wilhelm Breidenbach		16:59	1-3	0-1	1-1	1	2	3	5	2	3	0	1	1	1	0	3	ш
23	Keon Edwards		02:16	0-1	0-1	0-0	0	0	0	2	0	0	0	0	0	0	0	-2	
35	Eduardo Andre		15:00	3-4	0-0	5-6	2	5	7	0	4	11	0	0	1	1	1	6	
Tear	n						1	0	1			0		0		•			
Tota	nls			22-54	4-22	26-36	10	30	40	16	30	74	10	11	8	6	1	9	
Tota	ils			22-54	4-22	26-36	10	30							-	-	1 and	9	

Shooti	ng By Po	eriod
1st FG%	9-28	32.1%
3PT%	2-13	15.4%
FT%	7-13	53.8%
2 <sup>nd</sup> FG%	13-26	50.0%
3PT%	2-9	22.2%
FT%	19-23	82.6%
GM FG%	22-54	40.7%
3PT%	4-22	18.2%
FT%	26-36	72.2%
Dead	Ball Rebo	ounds: 3, 0

chnical Fouls: McGo	wens 2 <sup>nd</sup> 19:27

	SHSU	NEB						
F			Points from	SHSU	NEB	Period b	v Pe	riod S
		11 (2 nd 0:35)		8	18		1st	2nd
Best Scoring Run	9 (1 st 8:28)	9 (2 <sup>nd</sup> 11:00)	Paint	24	36			
Lead Changes		4	Second Chance	14	14	SHSU	32	33
Times Tied		4	Fast Breaks	2	6	NEB	27	47
Time with Lead	21:05	16:40	Bench	12	17	NED	21	47
Game Notes: Floo warnin	ng SamHouston#	I0 2nd half 11:58 ◆						

CREIGHTON 77,	<b>NEBRASKA 69</b>



Official Basketball Box Score - Final **Creighton at Nebraska** 11/16/21 Pnnacle Bank Arena, Lincoln Nebraska vs Creighton Game Time: 6:01 PM Game Duration: 1:51 Attendance: 15,939

NCAA

																	٠.			- Cooogi Kiri	y, LLE: ***
Creig	phton - 77		R	ecord: 3	-0																
				FG	3P	FT	Re	bou	ınds	Fo	uls	ΤD	40	то	СТ	Blo	cks	+/-	Shooti	ng By Pe	eriod
NO.	Name		Min	M-A	M-A	M-A	OR	DR	TOT	PF	FD	IP	AS	10	31	BS	BA	<b>T/-</b>	1st FG%	15-29	51.7%
24	Arthur Kaluma	F	12:07	2-3	0-0	0-1	0	0	0	3	1	4	0	2	0	1	0	2	3PT%	4-11	36.4%
44	Ryan Hawkins	F	36:22	5-10	3-7	2-2	6	4	10	3	1	15	5	0	1	2	1	7	FT%	6-11	54.5%
11	Ryan Kalkbrenner	С	26:50	5-9	0-0	2-4	4	5	9	1	3	12	1	1	0	3	2	12	2 <sup>nd</sup> FG%	13-31	41.9%
2	Ryan Nembhard	G	33:24	6-11	4-5	6-9	1	4	5	3	8	22	5	5	2	0	0	6	3PT%	6-12	50.0%
5	Alex O'Connell	G	36:55	5-14	2-8	1-2	0	9	9	0	1	13	2	4	1	0	0	8	FT%	5-9	55.6%
1	KeyShawn Feazell		10:56	1-3	0-0	0-1	0	3	3	1	2	2	1	0	0	0	1	-3	GM FG%	28-60	46.7%
4	Shereef Mitchell		16:38	2-6	0-1	0-0	0	2	2	2	1	4	0	4	0	0	1	6	3PT%	10-23	43.5%
23	Trey Alexander		26:48	2-4	1-2	0-1	0	8	8	1	1	5	2	0	1	1	0	2	FT%	11-20	55.0%
Tea	m						2	2	4			0		0					Dead	Ball Rebo	ounds: 1, 0
Tota	als			28-60	10-23	11-20	13	37	50	14	18	77	16	16	5	7	5	8			

Tota	als			28-60	10-23	11-2	0 1	3 3	7 50	1.	4 1	3 77	16	16	5	7	5	8			
													1	ech	nica	ΙFοι	ıls: N	ONE			
Nebra	aska - 69		Re	cord: 1-	2																
				FG	3P	FT	Re	bou	ınds	Fo	uls	тв	40	то	ет	Blo	cks	+/-	Shooti	ing By Pe	riod
NO.	Name		Min	M-A	M-A	M-A	OR	DR	TOT	PF	FD	11	~3	10	31	BS	BA	+/-	1st FG%	12-36	33.3%
11	Lat Mayen	F	20:40	2-6	2-4	3-5	0	5	5	4	2	9	0	1	0	0	1	-1	3PT%	8-15	53.3%
13	Derrick Walker	F	18:41	0-2	0-0	0-0	3	2	5	2	0	0	3	1	0	2	1	-3	FT%	4-5	80%
1	Alonzo Verge Jr.	G	22:19	5-15	0-1	0-0	1	4	5	2	3	10	4	1	1	0	1	-13	2 <sup>nd</sup> FG%	14-34	41.2%
2	Trey McGowens	G	09:42	0-2	0-0	2-2	2	1	3	0	1	2	2	1	1	1	1	-9	3PT%	2-11	18.2%
5	Bryce McGowens	G	28:44	3-10	0-3	0-0	0	5	5	3	0	6	0	1	0	0	0	-7	FT%	3-4	75%
32	Wilhelm Breidenbach		17:11	1-5	1-3	0-0	0	2	2	3	1	3	2	0	0	2	0	-7	GM FG%	26-70	37.1%
0	C.J. Wilcher		31:56	6-11	3-6	0-0	1	3	4	1	2	15	1	1	2	0	1	-3	3PT%	10-26	38.5%
30	Keisei Tominaga		10:20	0-2	0-1	0-0	0	0	0	0	1	0	0	0	1	0	1	0	FT%	7-9	77.8%
35	Eduardo Andre		12:36	1-5	0-0	2-2	0	3	3	1	1	4	0	1	1	0	1	-13	Dead	Ball Rebo	Junds: 0, (
10	Kobe Webster		22:48	8-11	4-7	0-0	0	1	1	2	3	20	2	0	2	0	0	9			
23	Keon Edwards		05:03	0-1	0-1	0-0	1	1	2	0	0	0	1	0	1	0	0	7			
Tear	n						1	0	1			0		0							
_						_				_		_	_								

Team						1	0	1			0		0				
Totals			26-70	10-26	7-9	9	27	36	18	14	69	15	7	9	5	7	-8
												Т	echr	nical	Fou	ls: NO	ONE
	CRE	NE	EB	Point	ts fro	m		CRE	NF	R	Do	riod	by D	oriod		orina	1
Biggest lead	19 (1 st 10:27)	4 (1 st	18:45)					7	24	_	Pe	riou	1st	2nc		TOT	1
Best Scoring Run	12 (4 St 4E:40)	0 /4 8	t 4:42)	Paint		_	_	34	30		$\vdash$		ist	ZNC	4	101	4
Lead Changes	13 (1 13.10)	9(1	4.42)	Seco		'hai	200	12	9	4	C	RE	40	37		77	
							100		_	_							
Times Tied	1			Fast	Brea	iks		10	8			EB	36	33		69	
Time with Lead	37:00	01	.27	Reno	h			11	15		IN	ED	30	- 33		69	

# NEBRASKA 78, IDAHO STATE 60

Official Basketball Box Score - Final Idaho St. at Nebraska 11/19/21 Pinnacle Bank Arena, Lincoln Nebraska vs. Idaho State

Game Duration: 1: Attendance: 15,2

Officials: Lewis Garrison, Brian McNutt, Steve Honacki

daho	St 60		Re	cord: 1-	3													
				FG	3P	FT	Re	bou	nds	Fo	uls	тв	AS	то	ст	Blo	cks	+/-
NO.	Name		Min	M-A	M-A	M-A	OR	DR	TOT	PF	FD	11-	АЗ	10	31	BS	ВА	+/-
13	Daxton Carr	F	28:11	2-5	2-5	0-0	0	2	2	3	0	6	1	0	1	0	0	-26
25	Brayden Parker	С	27:48	3-5	0-2	1-2	0	3	3	3	2	7	3	1	1	1	0	-2
2	Tarik Cool	G	30:54	4-6	2-3	0-1	0	3	3	3	2	10	1	5	1	0	0	-20
5	Austin Smellie	G	31:04	3-10	2-6	4-4	1	3	4	1	6	12	3	2	2	0	1	-22
20	Robert Ford III	G	32:12	4-9	3-8	2-3	0	3	3	0	4	13	0	3	0	0	0	-18
0	AJ Burgin		02:34	1-2	1-2	1-2	1	0	1	0	1	4	0	1	0	0	0	-3
32	Zach Visentin		10:53	0-2	0-0	0-0	1	0	1	0	1	0	0	0	0	0	0	-20
22	Jared Rodriguez		10:30	1-2	1-2	0-0	1	2	3	2	1	3	0	1	0	0	0	4
4	Emmit Taylor III		10:47	1-7	1-7	0-0	0	1	1	2	0	3	1	0	0	0	0	-3
1	Liam Sorensen		05:14	0-1	0-1	0-0	0	1	1	0	0	0	1	1	0	0	0	3
3	Malik Porter		04:37	1-1	0-0	0-2	2	0	2	0	1	2	1	1	0	1	0	1
14	Kyle Karstetter		01:19	0-1	0-1	0-0	0	0	0	0	0	0	0	0	0	0	0	4
24	Pablo Tamba		01:19	0-0	0-0	0-0	0	1	1	0	0	0	0	0	0	0	0	4
34	Gedeon Buzangu		01:19	0-0	0-0	0-0	0	0	0	0	0	0	0	0	0	0	0	4
44	Louis Stormark		01:19	0-0	0-0	0-0	1	0	1	0	0	0	0	0	0	0	0	4
Tear	n			•	•		3	2	5			0		0				
Tota	ls			20-51	12-37	8-14	10	21	31	14	18	60	11	15	5	2	1	-18
													Te	chn	ical	Fou	ls::N	ONE

Shooti	ng By Pe	riod
1st FG%	11-26	42.3%
3PT%	7-19	36.8%
FT%	2-2	100%
2 <sup>nd</sup> FG%	9-25	36.0%
3PT%	5-18	27.8%
FT%	6-12	50%
GM FG%	20-51	39.2%
3PT%	12-37	32.4%
FT%	8-14	57.1%
Dood	Pall Pake	undo: 2 C

4

				FG	3P	FT	Re	bou	nds	Fo	uls	ΤP	AS	Τ0		Blo	cks	+/-
NO.	Name		Min	M-A	M-A	M-A	OR	DR	TOT	PF	FD	IP	AS	10	51	BS	BA	+/
11	Lat Mayen	F	18:12	3-7	2-5	0-0	0	2	2	0	0	8	2	0	1	0	0	6
13	Derrick Walker	F	20:35	5-5	0-0	4-5	0	3	3	2	5	14	0	2	0	0	0	13
23	Keon Edwards	F	15:16	1-1	0-0	0-0	0	0	0	1	0	2	0	0	0	0	0	-5
1	Alonzo Verge Jr.	G	20:53	5-10	1-2	0-0	0	4	4	3	1	11	4	1	2	0	0	3
5	Bryce McGowens	G	26:40	3-6	0-1	0-0	1	6	7	1	2	6	3	1	1	1	0	16
0	C.J. Wilcher		23:25	4-5	2-3	0-0	2	2	4	1	0	10	2	2	3	0	0	24
10	Kobe Webster		28:29	3-6	0-0	1-1	0	3	3	3	2	7	5	0	1	0	0	24
30	Keisei Tominaga		16:59	4-7	1-4	2-3	0	1	1	1	2	11	0	0	0	0	0	14
32	Wilhelm Breidenbach		16:27	3-6	2-5	1-2	1	2	3	3	2	9	2	0	0	0	0	19
14	Trevor Lakes		05:13	0-2	0-2	0-0	0	1	-1	1	0	0	0	0	0	0	1	-8
35	Eduardo Andre		05:13	0-2	0-1	0-0	2	0	2	2	0	0	0	2	0	0	1	-8
4	Jackson Cronin		01:19	0-0	0-0	0-0	0	0	0	0	0	0	0	0	0	0	0	-4
15	Chris McGraw		01:19	0-0	0-0	0-0	0	0	0	0	0	0	0	0	0	0	0	-4
Tean	1						0	1	1			0		0				
Γota	ls			31-57	8-23	8-11	6	25	31	18	14	78	18	8	8	1	2	18

Shooti	ng By Pe	eriod
1 <sup>st</sup> FG%	17-30	56.7%
3PT%	6-13	46.2%
FT%	1-2	50%
2 <sup>nd</sup> FG%	14-27	51.9%
3PT%	2-10	20.0%
FT%	7-9	77.8%
GM FG%	31-57	54.4%
3PT%	8-23	34.8%
FT%	8-11	72.7%
Dead	Ball Rebo	unds: 2, 0

	ISU	NEB	Points from	1011	NEB	_				
Biggest lead	0 (48) 4 4-00)	26 (2 <sup>nd</sup> 5:14)				Pe	eriod	by Pe	eriod S	coring
		- \ - /	Turriovers	6	25	Т		1st	2nd	TOT
Best Scoring Run	6(1st 14:36)	11(1st 11:00)	Paint	14	42	Τ.				
Lead Changes		6	Second Chance	8	7	Ι'	ISU	31	29	60
Times Tied		3	Fast Breaks	1	4		NEB	41	37	78
Time with Lead	02:07	36:49	Bench	12	37		NEB	41	31	70

# **NEBRASKA 82, SOUTHERN 59**



Official Basketball Box Score - Final Southern U. at Nebraska

Game Time: 3:01 PM Game Duration: 1:53 Attendance: 15,255

Officials: Larry Scirotto, Kelly Pfeifer, King Whetstone

				FG	3P	FT	Re	bou	nds	Fo	uls	тв	۸C	то	ет	Blo	cks	+/-
NO.	Name		Min	M-A	M-A	M-A	OR	DR	TOT	PF	FD	11	~	10	31	BS	BA	+/-
0	Terrell Williams Jr.	H	33:57	3-10	0-2	2-2	0	4	4	4	2	8	2	2	2	0	0	-28
12	Damien Sears	F	16:20	0-2	0-0	0-0	1	2	3	3	0	0	0	2	0	0	0	-9
3	P.J. Byrd	G	34:08	1-6	0-2	0-0	1	4	5	2	1	2	6	2	0	0	0	-16
5	Jayden Saddler	G	30:10	4-12	0-0	0-0	1	4	5	3	4	8	3	3	0	0	1	-20
35	Tyrone Lyons	G	20:04	4-9	1-2	0-0	0	2	2	2	1	9	0	0	1	1	0	-16
22	Brion Whitley		23:45	5-14	4-11	3-3	1	2	3	3	3	17	1	2	1	0	1	-5
2	J'Quan Ewing		23:40	4-7	0-1	2-2	2	3	5	1	3	10	0	4	1	0	1	-14
4	Isaiah Rollins		06:33	0-3	0-2	0-0	0	1	1	3	0	0	0	0	0	0	0	-6
30	Brendon Brooks		08:16	1-1	1-1	1-1	0	0	0	1	3	4	0	0	0	0	0	-5
20	Gavin Harris		03:07	0-1	0-0	1-2	0	0	0	1	1	1	0	1	0	0	0	4
Tear	n						2	0	2			0		0				
Tota	ls			22-65	6-21	9-10	8	22	30	23	18	59	12	16	5	1	3	-23

Shooti	ng By Pe	eriod
1st FG%	10-30	33.3%
3PT%	1-7	14.3%
FT%	1-1	100%
2 <sup>nd</sup> FG%	12-35	34.3%
3PT%	5-14	35.7%
FT%	8-9	88.9%
GM FG%	22-65	33.8%
3PT%	6-21	28.6%
FT%	9-10	90.0%

						U	2			U		U				
		22-65	6-21	9-10	8	22	30	23	18	59	12	16	5	1	3	-23
											Т	echr	nical	Fou	ls: N	ONE
- 82	R	ecord: 3	-2													
		FG	3P	FT	R	ebou	nds	Fo	uls	тр	ΔS	τn	ет	Blo	cks	+/-

Nebra	ıska - 82		Re	cord: 3	-2													
				FG	3P	FT	Re	bou	ınds	Fo	uls	TP	40	то	ет	Blo	cks	+/-
NO.	Name		Min	M-A	M-A	M-A	OR	DR	TOT	PF	FD	11	~	10	31	BS	BA	+/-
11	Lat Mayen	F	17:07	1-4	0-3	0-0	0	1	1	1	0	2	0	1	0	0	0	9
13	Derrick Walker	F	22:46	7-8	0-0	1-2	0	4	4	3	3	15	3	2	0	2	0	21
23	Keon Edwards	F	10:24	0-2	0-2	0-0	0	1	1	1	0	0	0	2	0	0	0	-4
1	Alonzo Verge Jr.	G	24:53	4-5	0-0	6-6	0	6	6	1	3	14	4	4	0	0	0	23
5	Bryce McGowens	G	30:35	4-9	0-4	10-10	1	10	11	4	8	18	4	4	2	1	1	24
0	C.J. Wilcher		25:21	1-3	1-3	0-0	0	2	2	2	0	3	4	1	0	0	0	22
10	Kobe Webster		19:03	1-4	1-3	3-4	1	1	2	0	2	6	1	0	2	0	0	9
30	Keisei Tominaga		11:01	3-6	2-5	3-4	0	2	2	1	2	11	0	0	0	0	0	8
32	Wilhelm Breidenbach		19:11	2-4	0-2	0-2	0	4	4	3	1	4	1	1	0	0	0	5
35	Eduardo Andre		12:59	4-5	0-0	0-0	1	1	2	2	3	8	1	0	0	0	0	7
14	Trevor Lakes		03:13	0-1	0-1	1-2	0	0	0	0	1	1	0	0	0	0	0	-1
4	Jackson Cronin		02:25	0-0	0-0	0-0	0	1	1	0	0	0	0	0	0	0	0	-5
15	Chris McGraw		01:02	0-0	0-0	0-0	0	0	0	0	0	0	0	0	0	0	0	-3
Tean	n						0	2	2			0		0				
Tota	ls			27-51	4-23	24-30	3	35	38	18	23	82	18	15	4	3	1	23

SOU NEB

Biggest lead 0 (1 st 20:00) 28 (2 nd 2:34) Best Scoring Run 7 (2 nd 17:08) 9 (2 nd 13:35)

 Lead Changes
 0

 Times Tied
 1

 Time with Lead
 00:00
 39:30

				Т	echn	ical Fo	ouls: NO
Points from	SOU	NEB	П	Period	by Pe	riod S	coring
Turnovers	6	23			1st	2nd	TOT
Paint	20	46					
Second Chance	3	4		SOU	22	37	59
Fast Breaks	5	13		NEB	39	43	82
Bench	32	33		NED	39	43	02

# NEBRASKA 79, TENNESSEE STATE 73

Official Basketball Box Score - Final Tennessee St. at Nebraska

Tenn	essee St 73		R	cord: 1	-4																
				FG	3P	FT	Re	bou	nds	Fo	uls	TD	40	то	СТ	Blo	cks	+/-	Shooti	ng By Pe	riod
NO.	Name		Min	M-A	M-A	M-A	OR	DR	TOT	PF	FD	IP	AS	10	31	BS	BA	+/-	1st FG%	13-32	40.6%
4	Christian Brown	F	17:22	1-3	1-3	0-0	0	1	1	1	0	3	0	1	1	0	0	-16	3PT%	10-19	52.6%
11	Kassim Nicholson	F	34:24	6-13	1-4	0-0	5	5	10	3	2	13	1	2	0	0	0	-2	FT%	5-7	71.4%
24	Jalen Dupree	F	15:37	1-5	0-2	0-0	1	5	6	3	1	2	1	1	1	0	0	-14	2 <sup>nd</sup> FG%	13-32	40.6%
1	Marcus Fitzgerald Jr.	G	26:16	3-7	2-5	1-6	0	2	2	1	3	9	1	4	1	0	0	-25	3PT%	3-14	21.4%
21	Kenny Cooper	G	34:55	3-5	2-2	1-2	0	3	3	3	1	9	8	1	0	1	0	1	FT%	3-8	37.5%
2	Carlos Marshall, Jr.		22:34	2-11	1-6	4-4	0	0	0	5	2	9	1	1	0	0	2	4	GM FG%	26-64	40.6%
23	Emmanuel Dowuona		20:41	2-5	0-0	1-2	4	7	11	2	2	5	0	1	0	1	0	4	3PT%	13-33	39.4%
20	Dedric Boyd		20:36	8-15	6-11	1-1	0	2	2	2	2	23	1	0	0	0	0	12	FT%	8-15	53.3%
15	Hercy Miller		03:57	0-0	0-0	0-0	0	0	0	0	0	0	1	1	0	0	0	1	Dead	Ball Rebo	unds: 4, (
44	David Acosta		03:38	0-0	0-0	0-0	0	0	0	1	0	0	1	0	0	0	0	5			
Tear	n						2	0	2			0		1							
Tota	ıls			26-64	13-33	8-15	12	25	37	21	13	73	15	13	3	2	2	-6			
						•	_			_		•	т	ach	nical	For	ıle: N	IONE			

lebra	ıska - 79		Re	cord: 4	-2														
				FG	3P	FT	Re	ροι	ınds	Fo	uls	ΤD	40	то	СТ	Blo	cks	+/-	1
NO.	Name		Min	M-A	M-A	M-A	OR	DR	TOT	PF	FD	IP	AS	10	31	BS	BA	<b>-</b> /-	ı
11	Lat Mayen	F	35:49	1-4	1-4	2-2	1	4	5	2	2	5	2	1	1	1	0	12	1
13	Derrick Walker	F	29:30	7-7	0-0	2-6	0	6	6	3	3	16	0	1	0	1	0	18	ı
23	Keon Edwards	F	09:18	1-4	0-3	0-0	0	2	2	1	1	2	0	0	1	0	0	14	
1	Alonzo Verge Jr.	G	32:47	7-11	1-3	3-7	1	4	5	0	6	18	10	2	3	0	1	2	
5	Bryce McGowens	G	31:28	5-10	1-5	7-8	1	5	6	1	6	18	4	3	1	0	1	7	
0	C.J. Wilcher		26:46	5-10	3-7	2-2	0	4	4	1	2	15	1	1	0	0	0	-12	
32	Wilhelm Breidenbach		09:23	0-2	0-1	0-0	0	0	0	3	0	0	0	0	0	0	0	-14	
35	Eduardo Andre		05:09	0-0	0-0	1-2	1	0	1	1	1	1	0	1	0	0	0	-5	
30	Keisei Tominaga		08:00	1-4	0-2	0-0	0	0	0	0	0	2	0	0	0	0	0	0	
10	Kobe Webster		11:50	1-1	0-0	0-0	0	3	3	1	0	2	1	1	0	0	0	8	
Tear	n						2	1	3			0		0					
Tota	ls			28-53	6-25	17-27	6	29	35	13	21	79	18	10	6	2	2	6	

20	17-27	0 2	9 30	13 2	-	19	10	10	υ.	2 2	U
							T	echn	ical F	ouls: N	ONE
Poi	ints fron	n	TSU	NEB		Peri	iod	by Pe	riod	Scoring	ì
Tur	rnovers		12	21	J			1st	2nd	TOT	1
Pai			18	34		TS		41	-00	70	1
Sec	cond Ch	ance	11	9	1	15	U	41	32	73	
Fas	st Break	s	5	9	1	NE	j	38	41	79	1
Bei	nch		37	20	1	NE		30	41	79	

11	Lat Mayen	F	35:49	1-4	1-4	2-2	1	4	5	2	2	5	2	1	1	1	0	12	3PT%	3-14	21
13	Derrick Walke	r F	29:30	7-7	0-0	2-6	0	6	6	3	3	16	0	1	0	1	0	18	FT%	5-8	62
23	Keon Edwards	s F	09:18	1-4	0-3	0-0	0	2	2	1	1	2	0	0	1	0	0	14	2nd FG%	13-24	54
1	Alonzo Verge	Jr. G	32:47	7-11	1-3	3-7	1	4	5	0	6	18	10	2	3	0	1	2	3PT%	3-11	27.
5	Bryce McGow	ens G	31:28	5-10	1-5	7-8	1	5	6	1	6	18	4	3	1	0	1	7	FT%	12-19	63
0	C.J. Wilcher		26:46	5-10	3-7	2-2	0	4	4	1	2	15	1	1	0	0	0	-12	GM FG%	28-53	52
32	Wilhelm Breid	enbach	09:23	0-2	0-1	0-0	0	0	0	3	0	0	0	0	0	0	0	-14	3PT% FT%	6-25 17-27	24. 63.
35	Eduardo Andre	e	05:09	0-0	0-0	1-2	1	0	1	1	1	1	0	1	0	0	0	-5		Rall Rebo	_
30	Keisei Tomina	iga	08:00	1-4	0-2	0-0	0	0	0	0	0	2	0	0	0	0	0	0	Dead	Ball Rebo	unas
10	Kobe Webster	r	11:50	1-1	0-0	0-0	0	3	3	1	0	2	1	1	0	0	0	8			
Tea	m						2	1	3			0		0							
Tota	als			28-53	6-25	17-27	6	29	35	13	21	79	18	10	6	2	2	6			
													Т	echr	nical	Fou	ıls: N	IONE			
		TSU	NE	ΕB	Poi	ints fro	m	- 1-	rsu	NE	B	D		LD		d Sc	:	=1			
Bigg	gest lead	4 (1 st 2:18)	10 (1 st	16:11)		rnover		-1	12	21	_	Per	iou	1st			TOT				

# NEBRASKA 83, SOUTH DAKOTA 70



South							_			-			_					_			
				FG	3P	FT			nds	Fo		TP	AS	то	ST	Blo		+/-		ng By Po	
	Name		Min	M-A	M-A	M-A		DR		PF						BS	BA	•	1st FG%	12-27	44.49
12	Hunter Goodrick	F	29:58	2-2	0-0	2-7	2	5	7	3	5	6	3	3	1	0	0	-4	3PT%	6-13	46.29
34	Tasos Kamateros		20.10	3-6	2-4	0-0	1	4	5	0	2	8	3	1	1	0	1	-20	FT%	5-7	71.49
3	Xavier Fuller	G	31:54	2-11	1-2	3-6	2	5	7	4	6	8	0	5	1	0	1	-15	2 <sup>nd</sup> FG%	13-32	40.69
5	Kruz Perrott-Hunt	G	37:06	7-17	4-9	1-1	0	6	6	4	1	19	3	3	1	1	1	-11	3PT%	6-12	50.0
11	Mason Archambault	G	23:51	4-10	4-9	0-0	0	2	2	5	1	12	3	1	3	0	0	4	FT%	3-9	33.3
0	Boogie Anderson		20:01	0-5	0-0	0-0	0	1	1	0	0	0	1	1	0	0	1	-15	GM FG%	25-59	42.49
25	Damani Hayes		13:24	2-2	0-0	0-0	4	1	5	1	0	4	1	0	1	0	0	-11	3PT%	12-25	48.09
20	Max Burchill		06:23	1-2	1-1	0-0	1	0	1	1	0	3	1	0	0	0	0	-4	FT%	8-16	50.0
24	Kanon Koster		00:45	0-0	0-0	0-0	0	1	1	0	0	0	0	0	0	0	0	2	Dead	Ball Rebo	ounds: 3
32	Nikola Zizic		11:25	4-4	0-0	2-2	1	2	3	3	1	10	1	2	0	0	0	9			
Tear	n						2	0	2			٥		2							
Tota	nls			25-59	12-25	8-16	_	_	40	21	16	70	16	18	8	1	4	-13			
Tota	als			25-59	12-25	8-16	_	_		21	16	70		18		_	4 ls: N				
	als aska - 83		Re	25-59 cord: 5		8-16	_	_		21	16	70		18		_					
			Re			8-16 FT	13	27		21 <b>Fo</b>			Т	18 echi	nical	Fou		ONE		ng By Pe	eriod
lebra			Re	cord: 5	-2		13 Re	27	40 inds		uls	70 TP	Т	18	nical	Fou	ls: N		Shooti 1 <sup>st</sup> FG%	ng By Po	eriod 48.3
lebra	aska - 83	F		cord: 5	-2 3P	FT	13 Re	27 bou	40 inds	Fo	uls		Т	18 echi	nical	Fou	ls: N	ONE	1 <sup>st</sup> FG% 3PT%		48.3° 40.0°
lebra	aska - 83 Name	F	Min 14:24	FG M-A	-2 3P M-A	FT M-A	13 Re OR	27 bou	40 inds	Fo PF	uls FD	TP	AS	18 echi	ST	Fou	ls: N ocks BA	ONE +/-	1st FG%	14-29	48.3
NO.	Name Lat Mayen		Min 14:24 19:21	FG M-A	-2 3P M-A 0-0	FT M-A 0-0	Re OR	bou DR	40 Inds TOT 4	Fo PF	uls FD	<b>TP</b>	AS 1	18 echi TO	ST 0	Fou	ocks BA	+/- 6	1 <sup>st</sup> FG% 3PT% FT% 2 <sup>nd</sup> FG%	14-29 4-10 11-13 14-32	48.3° 40.0° 84.6° 43.8°
NO. 11	Name Lat Mayen Derrick Walker	F	Min 14:24 19:21	FG M-A 1-2 6-7	-2 3P M-A 0-0 0-0	FT M-A 0-0 1-1	Re OR 0	bou DR 4 4	40 Inds TOT 4	Fo PF 4	uls FD 1	<b>TP</b> 2 13	<b>AS</b> 1 0	TO 2	ST 0 1	Blo BS 1	ocks BA 0	+/- 6 5	1 <sup>st</sup> FG% 3PT% FT%	14-29 4-10 11-13	48.3 40.0 84.6 43.8
NO. 11	Name Lat Mayen Derrick Walker Keon Edwards	F	Min 14:24 19:21 11:54 16:17	FG M-A 1-2 6-7 0-3	-2 3P M-A 0-0 0-0 0-3	FT M-A 0-0 1-1 0-0	13 Re OR 0 1	bou DR 4 4	40 nds TOT 4 5	Fo PF 4 1	uls FD 1 1	TP 2 13 0	1 0 0	18 echi TO 2 1 0	ST 0 1	Bio BS 1 1 0	ocks BA 0 0	+/- 6 5 -3	1 <sup>st</sup> FG% 3PT% FT% 2 <sup>nd</sup> FG% 3PT% FT%	14-29 4-10 11-13 14-32 5-13 7-13	48.3° 40.0° 84.6° 43.8° 38.5° 53.8°
NO. 11 13 23 1	Name Lat Mayen Derrick Walker Keon Edwards Alonzo Verge Jr.	F F G	Min 14:24 19:21 11:54 16:17	FG M-A 1-2 6-7 0-3 1-7	-2 3P M-A 0-0 0-0 0-3 0-3	FT M-A 0-0 1-1 0-0 1-1	13 Re OR 0 1 0	27 bou pr 4 4 1 2	40 nds TOT 4 5 1 2	Fo PF 4 1 0 2	uls FD 1 1 0 2	TP 2 13 0 3	AS 1 0 0 5	18 echi 2 1 0 2	ST 0 1	Bio BS 1 1 0	ocks BA 0 0	+/- 6 5 -3 3	1 <sup>st</sup> FG% 3PT% FT% 2 <sup>nd</sup> FG% 3PT% FT% GM FG%	14-29 4-10 11-13 14-32 5-13 7-13 28-61	48.3 40.0 84.6 43.8 38.5 53.8 45.9
NO. 11 13 23 1 5	Name Lat Mayen Derrick Walker Keon Edwards Alonzo Verge Jr. Bryce McGowens	F F G	Min 14:24 19:21 11:54 16:17 33:30	FG M-A 1-2 6-7 0-3 1-7 6-12	-2 3P M-A 0-0 0-0 0-3 0-3 2-5	FT M-A 0-0 1-1 0-0 1-1 8-10	13 Re OR 0 1 0 0 2	27 DR 4 4 1 2 6	40 nds TOT 4 5 1 2 8	Fo PF 4 1 0 2	1 1 0 2 6	TP 2 13 0 3 22	1 0 0 5 4	18 echi 2 1 0 2 4	ST 0 1 0 1 1 1	Bio BS 1 1 0	ocks BA 0 0 0 1	+/- 6 5 -3 3	1 <sup>st</sup> FG% 3PT% FT% 2 <sup>nd</sup> FG% 3PT% FT% GM FG% 3PT%	14-29 4-10 11-13 14-32 5-13 7-13 28-61 9-23	48.3 40.0 84.6 43.8 38.5 53.8 45.9 39.1
NO. 11 13 23 1 5	Name Lat Mayen Derrick Walker Keon Edwards Alonzo Verge Jr. Bryce McGowens C.J. Wilcher	F F G	Min 14:24 19:21 11:54 16:17 33:30 19:59	FG M-A 1-2 6-7 0-3 1-7 6-12 2-6	-2 3P M-A 0-0 0-0 0-3 0-3 2-5 1-3	FT M-A 0-0 1-1 0-0 1-1 8-10 0-0	13 Re OR 0 1 0 0 2 3	27 DR 4 4 1 2 6	40 nds TOT 4 5 1 2 8 4	Fo PF 4 1 0 2 1	uls FD 1 1 0 2 6	TP 2 13 0 3 22 5	1 0 0 5 4 2	18 echi 2 1 0 2 4 0	ST 0 1 0 1 1 0 0	Bic BS 1 1 0 0 1 1 1	0 0 0 0 1	+/- 6 5 -3 3 10 7	1st FG% 3PT% FT% 2nd FG% 3PT% FT% GM FG% 3PT% FT%	14-29 4-10 11-13 14-32 5-13 7-13 28-61	48.3 40.0 84.6 43.8 38.5 53.8 45.9 39.1 69.2

Nebra	ıska - 83		Re	cord: 5	-2													
				FG	3P	FT	Re	bou	ınds	Fo	uls	TD	ΔS	то	٩т	Blo	cks	+/-
NO.	Name		Min	M-A	M-A	M-A	OR	DR	TOT	PF	FD		~		٠.	BS	BA	.,.
11	Lat Mayen	F	14:24	1-2	0-0	0-0	0	4	4	4	1	2	1	2	0	1	0	6
13	Derrick Walker	F	19:21	6-7	0-0	1-1	1	4	5	1	1	13	0	1	1	1	0	5
23	Keon Edwards	F	11:54	0-3	0-3	0-0	0	1	1	0	0	0	0	0	0	0	0	-3
1	Alonzo Verge Jr.	G	16:17	1-7	0-3	1-1	0	2	2	2	2	3	5	2	1	0	0	3
5	Bryce McGowens	G	33:30	6-12	2-5	8-10	2	6	8	1	6	22	4	4	1	1	1	10
0	C.J. Wilcher		19:59	2-6	1-3	0-0	3	1	4	1	0	5	2	0	0	1	0	7
10	Kobe Webster		28:38	3-10	1-3	2-3	0	0	0	1	2	9	3	0	0	0	0	13
32	Wilhelm Breidenbach		20:53	0-0	0-0	3-5	1	4	5	2	6	3	1	1	5	0	0	8
35	Eduardo Andre		11:48	1-2	0-0	1-4	2	3	5	2	2	3	0	0	0	0	0	-1
30	Keisei Tominaga		22:14	8-11	5-6	2-2	0	0	0	2	1	23	2	0	2	0	0	17
4	Jackson Cronin		00:31	0-1	0-0	0-0	0	0	0	0	0	0	0	0	0	0	0	0
15	Chris McGraw		00:31	0-0	0-0	0-0	0	0	0	0	0	0	0	0	0	0	0	0
Tear	n						0	1	1			0		0				
Tota	ls			28-61	9-23	18-26	9	26	35	16	21	83	18	10	10	4	1	13
													Т	echr	ical	Fou	le: N	ONI

	USD	NEB
Biggest lead	6 (1 st 9:09)	23 (2 nd 4:50)
Best Scoring Run	13 (1 st 12:08)	15 (2 nd 6:25)
Lead Changes	- 2	2
Times Tied		I
Time with Lead	05:59	31:31

			Т	echni	ical Fo	uls: NO
oints from	USD	NEB	Period	by Po	eriod S	coring
urnovers	7	24		1st	2nd	TOT
Paint	26	36	USD	0.5	05	70
Second Chance	20	5	USD	35	35	70
ast Breaks	4	6	NEB	43	40	83
Bench	17	43	NED	43	40	63

# NC STATE 104, NEBRASKA 100 (40T)



Best Scoring Run 9 (1 st 13:21) 9 (1 st 16:11)

Lead Changes
Times Tied
Time with Lead 07:24

Official Basketball Box Score - Final Nebraska at NC State

Officials: Ted Valentine, Bill Covington Jr., Tony He

Nebra	aska - 100		Re	cord: 5-	3																
				FG	3P	FT	Re	bou	nds	Fo	uls	TP	۸.	то	ст	Blo	cks	+/-	Shoot	ing By Pe	riod
NO.	Name		Min	M-A	M-A	M-A	OR	DR	TOT	PF	FD	11-	AS	10	31	BS	BA	+/-	1st FG%	16-28	57.1%
11	Lat Mayen	F	16:10	3-7	2-6	0-0	1	3	4	4	0	8	1	2	1	0	1	-1	3PT%	3-11	27.3%
13	Derrick Walker	F	49:44	5-8	0-0	2-2	4	9	13	4	1	12	4	3	2	2	1	-2	FT%	4-4	100%
23	Keon Edwards	F	04:46	0-1	0-1	0-0	1	0	1	0	0	0	0	0	0	0	0	-7	2 <sup>nd</sup> FG%	13-35	37.1%
1	Alonzo Verge Jr.	G	53:53	11-22	0-0	3-4	1	8	9	5	3	25	11	5	3	0	4	5	3PT%	4-14	28.6%
5	Bryce McGowens	G	57:55	9-23	1-5	5-7	2	7	9	3	8	24	0	0	0	1	4	-4	FT%	1-1	100%
0	C.J. Wilcher		37:38	1-8	0-7	0-0	0	4	4	5	1	2	2	0	2	0	0	5	:OT FG%	11-33	33.3%
30	Keisei Tominaga		43:27	5-14	5-11	1-1	1	1	2	1	2	16	0	2	2	0	1	-2	3PT%	2-12	16.7%
32	Wilhelm Breidenbach		14:33	3-6	0-3	0-1	1	1	2	5	2	6	0	2	1	1	0	-1	FT%	6-10	60%
10	Kobe Webster		21:54	3-7	1-4	0-0	0	0	0	2	1	7	0	1	0	0	0	-13	GM FG%	40-96	41.7%
Tea	m			-		-	3	2	5			0		1					3PT%	9-37	24.3%
Tota	ils			40-96	9-37	11-15	14	35	49	29	18	100	18	16	11	4	11	-4	FT%	11-15	73.3%
												Tech	nical	For	ıls:N	Jave	an 2 <sup>n</sup>	6:09	Dead	Ball Rebo	unds: 1, 0

											recni	nica	FOL	JIS:	иауе	n 2"	6:09			
NC S	tate - 104	Re	cord: 6	1							_									
			FG	3P	FT	Re	bou	nds	Fo	uls		AS		~-	Blo	cks	,	Shooti	ng By Pe	riod
NO.	Name	Min	M-A	M-A	M-A	OR	DR	TOT	PF	FD	TP	AS	10	31	BS	BA	+/-	1st FG%	13-31	41
4	Jericole Hellems	49:56	5-18	2-8	3-5	2	5	7	5	4	15	4	4	0	0	0	-10	3PT%	4-11	36
21	Ebenezer Dowuona	46:02	2-2	0-0	0-0	5	3	8	3	0	4	0	0	2	8	0	10	FT%	8-9	88
1	Dereon Seabron (	56:34	11-21	0-2	17-20	7	12	19	4	11	39	4	7	2	0	2	-6	2 <sup>nd</sup> FG%	11-31	35
3	Cam Hayes (	25:01	5-14	0-6	3-3	1	3	4	1	3	13	2	2	1	0	0	-2	3PT%	1-13	7
14	Casey Morsell (	31:43	5-11	2-5	2-3	1	3	4	2	2	14	0	1	2	1	1	8	FT%	9-15	
11	Jaylon Gibson	04:47	0-2	0-0	0-0	0	0	0	0	0	0	0	1	0	0	1	-9	:OT FG%	9-28	32
0	Terquavion Smith	45:08	3-14	2-10	1-4	3	8	11	2	3	9	1	3	0	0	0	10	3PT%	1-11	9
10	Breon Pass	23:38	1-7	0-4	1-2	0	7	7	1	1	3	1	0	1	1	0	8	FT%	15-19	78
24	Ernest Ross	09:11	0-0	0-0	2-2	2	1	3	1	2	2	0	1	0	1	0	3	GM FG%	33-90	36
5	Thomas Allen	08:00	1-1	0-0	3-4	2	1	3	0	2	5	0	0	1	0	0	8	3PT%	6-35	17
Tea	m					2	2	4			0		1					FT%	32-43	74
Tota	ils		33-90	6-35	32-43	25	45	70	19	28	104	12	20	9	11	4	4	Dead	Ball Rebo	und
											T				1	- on	do.oo			

											,		
	NU	ST	Points from	NU	ST	_							
Biggest lead	14 (2 <sup>nd</sup> 9:51)	0 (4St 40:0E)		_						erio			
	,	,	Turriovers	13	20		1st	2nd	OT1	OT2	OT3	OT4	TOT
Best Scoring Run	7(2 <sup>nd</sup> 12:39)	14(2 <sup>nd</sup> 6:12)	Paint	52	46			31		12			400
Lead Changes	1	3	Second Chance	7	22	N	39	31	4	12	ь	8	100
Times Tied	1	4	Fast Breaks	22	21		38	32		12	^	12	104
Time with Lead	30:06	20:26	Bench	31	19	3	36	32	4	12	ь	12	104

# INDIANA 68, NEBRASKA 55



Official Basketball Box Score - Final **Nebraska at Indiana** 12/04/21 Simon Skjodt Assembly Hall, Bloomington, Ind. 2021-22 Men's Basketball

Game Time: 12:00 PM Game Duration: 1:49 Attendance: 17,222

Nebra	ska - 55		Red	ord: 5-4	(0-1)													
				FG	3P	FT	Re	bou	nds	Fo	uls	TP	40	то	ОТ.	Blo	cks	+/-
NO.	Name		Min	M-A	M-A	M-A	OR	DR	TOT	PF	FD	IP	AS	10	51	BS	BA	+/-
11	Lat Mayen	F	13:56	1-4	0-2	0-0	0	2	2	2	0	2	1	0	0	0	1	1
13	Derrick Walker	F	23:40	4-5	0-0	0-1	3	1	4	4	2	8	0	1	2	0	0	-7
1	Alonzo Verge Jr.	G	33:09	6-13	1-2	2-2	0	5	5	3	4	15	3	6	0	0	0	-5
5	Bryce McGowens	G	33:04	3-14	1-5	1-1	0	5	5	3	3	8	1	3	1	0	4	-16
30	Keisei Tominaga	G	21:47	2-7	1-5	0-0	0	3	3	1	0	5	0	0	1	0	0	-4
0	C.J. Wilcher		23:48	1-4	1-4	0-0	0	3	3	0	0	3	1	2	1	0	0	-13
10	Kobe Webster		18:04	3-9	1-3	0-0	0	1	1	0	1	7	2	0	2	0	0	-11
35	Eduardo Andre		14:27	1-2	0-0	0-0	1	2	3	1	1	2	1	2	2	0	0	-7
32	Wilhelm Breidenbach		16:51	2-3	0-1	1-1	0	4	4	4	1	5	0	0	0	1	0	-5
23	Keon Edwards		01:14	0-0	0-0	0-0	0	0	0	0	0	0	0	0	0	0	0	2
Tear	n			•		•	1	1	2			0		0				
Tota	ls			23-61	5-22	4-5	5	27	32	18	12	55	9	14	9	1	5	-13
				•	•								-	oobe	iool	East	Iou:N	ONE

Shooti	ng By Pe	eriod
1 <sup>st</sup> FG%	9-30	30.0%
3PT%	1-10	10.0%
FT%	3-3	100%
2 <sup>nd</sup> FG%	14-31	45.2%
3PT%	4-12	33.3%
FT%	1-2	50%
GM FG%	23-61	37.7%
3PT%	5-22	22.7%
FT%	4-5	80.0%

NO.	Name		Min	M-A	M-A	M-A	C	R DE	R TOT	r P	F FD	1"	143	1.0	131	BS	BA	T/*	
				FG	3P	FT	П	Rebo	unds	F	ouls	ТР	۸۹	то	ет	Blo	cks	+/-	
India	na - 68		Rec	ord: 7-1	(1-0)														
													Т	echr	ical	Foul	s::N	ONE	
Tota	ls			23-61	5-22	4-5	5	27	32	18	12	55	9	14	9	1	5	-13	
Tear	n						1	1	2			0		0	•				
23	Keon Edwards		01:14	0-0	0-0	0-0	0	0	0	0	0	0	0	0	0	0	0	2	
32	Wilhelm Breidenbach		16:51	2-3	0-1	1-1	0	4	4	4	1	5	0	0	0	1	0	-5	
35	Eduardo Andre		14:27	1-2	0-0	0-0	1	2	3	1	1	2	1	2	2	0	0	-7	
10	Kobe Webster		18:04	3-9	1-3	0-0	0	1	1	0	1	7	2	0	2	0	0	-11	
0	C.J. Wilcher		23:48	1-4	1-4	0-0	0	3	3	0	0	3	1	2	1	0	0	-13	
30	Keisei Tominaga	G	21:47	2-7	1-5	0-0	0	3	3	1	0	5	0	0	1	0	0	-4	
5	Bryce McGowens	G	33:04	3-14	1-5	1-1	0	5	5	3	3	8	1	3	1	0	4	-16	
1	Alonzo Verge Jr.	G	33:09	6-13	1-2	2-2	0	5	5	3	4	15	3	6	0	0	0	-5	

Shooti	ng By Pe	riod
1st FG%	11-30	36.7%
3PT%	4-12	33.3%
FT%	0-0	0%
2 <sup>nd</sup> FG%	12-27	44.4%
3PT%	4-10	40.0%
FT%	14-17	82.4%
GM FG%	23-57	40.4%
3PT%	8-22	36.4%
FT%	14-17	82.4%
Dead	Ball Rebo	unds: 2

ndia	na - 68		Re	cord: 7-	1 (1-0)														
				FG	3P	FT	Re	bou	nds	Fo	uls	7	AS	τ0	от.	Blo	cks	+/-	
NO.	Name		Min	M-A	M-A	M-A	OR	DR	TOT	PF	FD	IP	AS	10	31	BS	BA	+/-	1 <sup>st</sup>
12	Miller Kopp	F	23:53	0-5	0-2	0-0	1	2	3	1	1	0	3	4	0	0	1	0	
23	Trayce Jackson-Davis	F	35:22	5-11	0-0	4-5	0	7	7	1	4	14	0	4	3	4	0	6	
25	Race Thompson	F	30:06	5-9	0-2	1-2	2	9	11	1	4	11	2	0	1	1	0	12	2 <sup>n</sup>
0	Xavier Johnson	G	15:32	1-5	0-1	6-6	1	5	6	3	4	8	0	1	1	0	0	7	
45	Parker Stewart	G	24:45	3-7	3-6	0-0	0	3	3	2	0	9	0	0	0	0	0	2	
1	Rob Phinisee		24:28	2-7	1-3	0-0	2	2	4	2	1	5	3	2	1	0	0	6	GI
3	Anthony Leal		12:23	1-1	1-1	0-0	0	1	1	1	0	3	2	1	1	0	0	9	
53	Tamar Bates		24:39	4-9	3-7	2-2	0	0	0	0	2	13	0	1	0	0	0	16	
22	Jordan Geronimo		05:32	1-2	0-0	1-2	1	1	2	1	1	3	0	1	0	0	0	4	_
2	Michael Durr		03:20	1-1	0-0	0-0	1	1	2	0	1	2	0	0	0	0	0	3	
Tear	n						0	2	2			0		1					
Fota	ls			23-57	8-22	14-17	8	33	41	12	18	68	10	15	7	5	1	13	
													Te	echn	ical	Foul	s::N	ONE	

							100	iiiicai	i ouis
	NEB	IND	Points from	NEB	IND				
Biggest lead	10 (1st 13:26)	15 (2 <sup>nd</sup> 9:13)	Turnovers	11	21	Period	, ,		
Best Scoring Run	- \/	8(2 <sup>nd</sup> 9:13)	Paint	11			1st	2nd	TOT
	9(1**15:45)	8(2 9:13)		28	28	NEB	22	33	55
Lead Changes	2	2	Second Chance	6	6	INEB		33	33
Times Tied	2		Fast Breaks	9	12	IND	26	42	68
Time with Lead	12:30	24:34	Bench	17	26	IND	20	42	00

# MICHIGAN 102, NEBRASKA 67



Official Basketball Box Score - Final **Michigan at Nebraska** 12/07/21 Pinnacle Bank Arena, Lincoln Nebraska vs. Michigan

Game Time: 6:01 PM Game Duration: 1:56 Attendance: 15,426

			FG	3P	FT	Re	bou	nds	Fo	uls	TP	۸0	то	от	Blo	cks	+/-
NO.	Name	Min	M-A	M-A	M-A	OR	DR	TOT	PF	FD	I.F	АЗ	10	31	BS	ВА	+/-
23	Brandon Johns Jr. F	21:00	6-9	2-3	6-7	1	4	5	3	5	20	0	2	1	0	1	12
1	Hunter Dickinson C	29:04	7-14	1-3	0-0	6	6	12	2	3	15	3	2	0	1	2	17
12	DeVante' Jones G	25:02	1-5	1-3	0-0	2	3	5	2	3	3	8	0	3	1	0	25
22	Caleb Houstan G	27:00	6-9	4-7	0-0	0	6	6	2	0	16	3	3	2	0	0	22
55	Eli Brooks G	27:29	3-10	2-8	2-2	1	2	3	1	2	10	2	0	0	0	0	25
5	Terrance Williams II	21:52	9-12	3-3	1-1	2	3	5	0	1	22	3	1	0	0	0	34
10	Frankie Collins	14:58	1-4	0-1	0-2	0	2	2	3	1	2	3	0	0	0	0	10
3	Zeb Jackson	15:07	2-4	1-3	0-0	0	5	5	2	0	5	1	2	0	0	0	18
2	Kobe Bufkin	10:24	2-5	1-1	0-0	1	5	6	1	0	5	1	2	1	0	0	5
44	Jaron Faulds	06:36	2-4	0-0	0-0	1	0	1	2	0	4	0	0	0	0	0	7
13	Ian Burns	01:28	0-0	0-0	0-0	0	0	0	0	0	0	1	0	0	0	0	2
Tear	n					1	3	4			0		0				
Tota	ls		39-76	15-32	9-12	15	39	54	18	15	102	25	12	7	2	3	35
	•											Te	chn	ical	Foul:	s::N	ONE

Record: 6-3 (1-0)

ST FG% 3PT% FT% and FG%	18-36 9-22 6-6 21-40	50.0% 40.9% 100% 52.5%
FT%	6-6	100%
nd FG%	21-40	EO EN
		32.3%
3PT%	6-10	60.0%
FT%	3-6	50%
M FG%	39-76	51.3%
3PT%	15-32	46.9%
FT%	9-12	75.0%
Dead	Ball Rebo	unds: 1, 0
	FT%	

Nebra	ıska - 67		Re	cord: 5-	5 (0-2)													
				FG	3P	FT	Re	bou	ınds	Fo	uls	ΤP	AS	τ0	СТ	Blo	cks	+/-
NO.	Name		Min	M-A	M-A	M-A	OR	DR	TOT	PF	FD	11	АЗ	10	31	BS	BA	+/-
11	Lat Mayen	F	20:17	1-5	1-5	1-2	1	2	3	2	2	4	0	1	0	1	0	-14
13	Derrick Walker	F	18:14	0-0	0-0	1-2	1	3	4	2	1	1	0	0	0	1	0	-13
1	Alonzo Verge Jr.	G	29:50	12-21	1-3	6-6	2	6	8	2	6	31	3	4	0	0	1	-22
5	Bryce McGowens	G	27:05	2-9	0-4	4-5	2	4	6	0	4	8	1	0	0	0	1	-23
30	Keisei Tominaga	G	33:24	4-14	3-11	0-0	0	3	3	0	0	11	1	0	0	0	0	-25
0	C.J. Wilcher		18:09	1-8	0-5	0-0	0	2	2	1	0	2	0	0	1	0	0	-20
35	Eduardo Andre		11:56	0-0	0-0	4-6	4	2	6	5	3	4	0	2	1	1	0	-13
32	Wilhelm Breidenbach		14:18	2-7	0-2	0-0	3	1	4	1	2	4	0	1	2	0	0	-14
10	Kobe Webster		11:47	0-5	0-4	0-0	0	0	0	0	0	0	0	0	0	0	0	-20
23	Keon Edwards		10:14	1-3	0-1	0-0	0	0	0	2	0	2	0	1	0	0	0	-7
15	Chris McGraw		03:18	0-0	0-0	0-0	0	0	0	0	0	0	1	0	0	0	0	-2
4	Jackson Cronin		01:28	0-0	0-0	0-0	0	0	0	0	0	0	0	0	0	0	0	-2
Tear	n						1	1	2			0		0				
Tota	ls			23-72	5-35	16-21	14	24	38	15	18	67	6	9	4	3	2	-35
																Earl	In::N	ONE

Shoot	ing By Pe	eriod
1 <sup>st</sup> FG%	13-37	35.1%
3PT%	3-18	16.7%
FT%	3-3	100%
2 <sup>nd</sup> FG%	10-35	28.6%
3PT%	2-17	11.8%
FT%	13-18	72.2%
GM FG%	23-72	31.9%
3PT%	5-35	14.3%
FT%	16-21	76.2%

	MICH	NEB	Points from	МІСН	NED				
Biggest lead	35 (2 <sup>nd</sup> 1:41)	0 (1 <sup>st</sup> 20:00)	Turnovers	11	8	Period I	1st	riod S	TOT
Best Scoring Run	8(1 <sup>st</sup> 7:21)	5(1 <sup>st</sup> 13:56)	Paint	42	34	-			
Lead Changes	, (	)	Second Chance	18	10	MICH	51	51	102
Times Tied	1		Fast Breaks	8	3	NEB	32	35	67
Time with Lead	38:36	00:00	Bench	38	12	IVED	32	3	5

# NO. 18 AUBURN 99, NEBRASKA 68



Official Basketball Box Score - Final **Nebraska at Auburn** 12/11/21 State Farm Arena, Atlanta 2021-22 Men's Basketball

Officials:	Doug	Shows,	Bart	Lenox,	Byron	Jarret

			FG	3P	FT	Re	bou	nds	Fo	uls	ТР	۸.	то	от	Blo	cks	+/-	П
NO.	Name	Min	M-A	M-A	M-A	OR	DR	TOT	PF	FD	11	AS	10	31	BS	ВА	+/-	ŀ
11	Lat Mayen F	25:12	2-5	0-1	2-2	2	5	7	1	1	6	1	1	0	0	0	-24	ı
13	Derrick Walker F	30:06	4-4	0-0	2-2	5	5	10	3	2	10	4	0	2	2	0	-12	Н
1	Alonzo Verge Jr. G	26:38	4-11	0-1	2-2	0	5	5	2	3	10	4	7	1	2	1	-19	ı.
5	Bryce McGowens G	29:41	4-12	0-4	6-7	0	2	2	4	4	14	1	2	0	1	1	-19	П
30	Keisei Tominaga G	24:03	1-5	1-4	0-0	0	2	2	0	1	3	1	0	3	0	0	-9	П
0	C.J. Wilcher	24:55	6-9	4-6	1-2	1	0	1	2	2	17	0	2	0	0	0	-22	П
10	Kobe Webster	15:30	1-3	1-3	2-2	0	1	1	0	2	5	1	3	0	0	0	-16	Н
14	Trevor Lakes	09:05	1-3	1-3	0-0	0	1	1	1	0	3	0	0	0	0	0	-5	ı
35	Eduardo Andre	11:48	0-2	0-0	0-0	0	1	1	1	0	0	0	4	0	0	1	-23	
4	Jackson Cronin	01:31	0-0	0-0	0-0	0	0	0	0	0	0	0	0	0	0	0	-3	
15	Chris McGraw	01:31	0-0	0-0	0-0	0	0	0	0	0	0	0	0	0	0	0	-3	
Tear	n	•		•	•	1	2	3			0		1					
Tota	ls		23-54	7-22	15-17	9	24	33	14	15	68	12	20	6	5	3	-31	
												-			F	h	ONE	

-/-	Shooti	ng By Pe	eriod
	1 <sup>st</sup> FG%	9-28	32.1%
24	3PT%	2-10	20.0%
12	FT%	8-9	88.9%
19	2 <sup>nd</sup> FG%	14-26	53.8%
19	3PT%	5-12	41.7%
-9	FT%	7-8	87.5%
22	GM FG%	23-54	42.6%
16	3PT%	7-22	31.8%
-5	FT%	15-17	88.2%
23	Dead	Ball Rebo	unds: 0, 1
3			

													Te	chn	ical	Foul	s::N	ON
lubu	rn - 99		Re	cord: 8-	1													
				FG	3P	FT	Re	bou	ınds	Fo	uls	TP	AS	то	ST	Blo	cks	+
NO.	Name		Min	M-A	M-A	M-A	OR	DR	TOT	PF	FD		73		٥.	BS	BA	Τ,
10	Jabari Smith	F	22:38	7-13	3-6	4-4	0	5	5	1	2	21	4	1	2	0	0	4
13	Walker Kessler	F	21:11	2-5	0-1	1-2	2	5	7	3	3	5	2	1	5	1	1	20
0	K.D. Johnson	G	22:51	6-16	0-5	0-1	1	2	3	4	1	12	1	2	0	0	2	9
12	Zep Jasper	G	27:28	2-5	2-4	0-0	0	0	0	2	1	6	5	1	5	0	0	2
35	Devan Cambridge	G	21:49	6-8	2-3	0-0	0	0	0	1	1	14	2	0	0	0	0	4
1	Wendell Green Jr.		26:04	7-12	4-6	1-2	2	4	6	3	3	19	6	2	2	0	2	2
44	Dylan Cardwell		11:36	1-2	0-0	0-0	2	1	3	0	1	2	0	1	0	2	0	13
2	Jaylin Williams		18:16	4-7	1-2	1-2	2	2	4	0	2	10	3	0	1	0	0	1
24	Lior Berman		18:46	3-6	2-3	0-0	0	0	0	1	0	8	1	0	1	0	0	2
23	Babatunde Akingbola		04:48	1-2	0-1	0-0	0	2	2	0	0	2	1	0	0	0	0	3
14	Preston Cook		01:31	0-0	0-0	0-0	0	0	0	0	0	0	1	0	0	0	0	3
20	Carter Sobera		01:31	0-0	0-0	0-0	0	1	1	0	0	0	0	0	0	0	0	3
33	Chase Maasdorp		01:31	0-0	0-0	0-0	0	0	0	0	0	0	0	0	0	0	0	3
Tean	n						3	2	5			0		0				_
Totals 39-76 14-31 7-11 12 24 36 15 14 99 26 8 16 3 5 31																		
Technical Fouls::NONE																		

-/-	Shooti	ng By Pe	eriod
	1st FG%	17-43	39.5%
4	3PT%	7-17	41.2%
20	FT%	4-6	66.7%
9	2 <sup>nd</sup> FG%	22-33	66.7%
27	3PT%	7-14	50.0%
4	FT%	3-5	60%
22	GM FG%	39-76	51.3%
13	3PT%	14-31	45.2%
19	FT%	7-11	63.6%
25	Dead	Ball Rebo	unds: 4, 0
^			

# KANSAS STATE 67, NEBRASKA 58

Official Basketball Box Score - Final **Kansas St. at Nebraska** 12/19/21 Phnacle Bank Arena, Lincoln Nebraska vs. Kansas State

ansas St 67 Record: 7-3															Of	ficial
	Re				_			_	_				_			_
		FG	3P							тр	ΛS	то	٩т			+/-
	Min	M-A	M-A	M-A	OR	DR	TOT	PF	FD		~	.0	٥.	BS	BA	.,.
Т	21:49	3-4	0-0	3-4	4	5	9	1	3	9	0	0	1	0	1	1
F	20:24	2-4	1-3	5-5	0	4	4	4	2	10	0	2	0	0	0	5
G	25:16	2-11	0-5	0-0	0	4	4	1	1	4	3	5	3	0	2	-5
G	20:01	2-3	2-2	0-0	2	5	7	4	0	6	0	6	0	0	0	-4
G	33:42	5-13	2-9	3-4	1	7	8	1	4	15	5	2	2	0	0	13
	29:13	2-10	1-4	2-2	1	3	4	1	2	7	1	2	0	1	0	15
	14:28	4-7	0-0	1-2	2	3	5	2	1	9	0	1	1	1	0	8
	12:41	1-2	0-1	0-0	0	0	0	1	1	2	1	1	2	1	0	7
	20:07	2-5	0-2	1-1	0	1	1	5	1	5	2	0	0	0	0	8
	02:19	0-0	0-0	0-0	0	0	0	0	0	0	0	0	0	0	0	-3
					0	2	2			0		0				
		23-59	6-26	15-18	10	34	44	20	15	67	12	19	9	3	3	9
	F G G	Min F 21:49 F 20:24 G 25:16 G 20:01 G 33:42 29:13 14:28 12:41 20:07	Min FG M-A F 20:24 2-4 G 25:16 2-11 G 20:01 2-3 G 33:42 5-13 29:13 2-10 14:28 4-7 12:41 1-2 20:07 2-5 02:19 0-0	Min MA MA F 21:49 3-4 0-0 F 20:24 2-4 1-3 G 25:16 2-11 0-5 G 20:01 2-3 2-2 G 33:42 5-13 2-9 29:13 2-10 1-4 14:28 4-7 0-0 12:41 1-2 0-1 20:07 2-5 0-2 02:19 0-0 0-0	FG 39 FT   Min M-A	Min   M-A   M-A   M-A   R-A   R-A	FG   3A	FG   SP   FT   Rebounds   FT   Rebounds   FT   Rebounds   FT   Rebounds   FT   Rebounds   FT   FT   FT   FT   FT   FT   FT   F	F   G   3P   FT   Rebounds Fo	Min   FG   3P   FT   Rebounds   Fouls   Fouls   FF   FF   FF   FF   FF   FF   FF	F 2149   34   0.0   3.4   4   5   9   1   3   9   7   7   7   7   7   7   7   7   7	F 2   Min   MA   MA   MA   MA   OR   OR   TOT   F 7   F 8   Min   MA   MA   MA   OR   TOT   MF 7   MR   MA   OR   TOT   MR   MR   MA   OR   MR   MR   MR   MR   MR   MR   MR	F 21:49	Min   FG   MA   MA   MA   MA   MA   MA   MA   M	Min   M-A   M-A	F   S   P   F   Rebounds   Fouls   F   P   S   T   S   Blocks   S   S   S   S   S   S   S   S   S

.,	Shootii	ng By P	eriod
+/-	1st FG%	13-33	39.4%
1	3PT%	2-14	14.3%
5	FT%	5-5	100%
-5	2 <sup>nd</sup> FG%	10-26	38.5%
-4	3PT%	4-12	33.3%
13	FT%	10-13	76.9%
15	GM FG%	23-59	39.0%
8	3PT%	6-26	23.1%
7	FT%	15-18	83.3%
	Dead I	Ball Reb	ounds: 2, 0
8			
-3			

Nebra	aska - 58	Re	ecord: 5	-7													
			FG	3P	FT	Re	bou	ınds	Fo	uls	TD	40	то	СТ	Blo	cks	+/-
NO.	Name	Min	M-A	M-A	M-A	OR	DR	TOT	PF	FD	IP	AS	10	31	BS	BA	<b>T/-</b>
11	Lat Mayen F	17:43	1-4	0-3	1-1	1	2	3	2	2	3	0	2	1	1	0	2
13	Derrick Walker F	32:20	3-5	0-0	0-0	3	6	9	2	2	6	1	6	1	1	0	-1
1	Alonzo Verge Jr. G	35:15	7-14	0-1	7-9	1	4	5	0	6	21	5	6	4	0	1	-5
5	Bryce McGowens G	33:12	4-14	2-8	4-7	0	3	3	3	5	14	2	0	0	1	2	-4
30	Keisei Tominaga G	33:30	3-13	2-10	0-0	0	4	4	1	0	8	0	1	3	0	0	-6
0	C.J. Wilcher	23:59	1-5	1-4	3-4	1	2	3	1	2	6	0	1	2	0	0	-11
10	Kobe Webster	16:52	0-3	0-2	0-0	0	0	0	2	0	0	0	0	1	0	0	-13
35	Eduardo Andre	07:09	0-0	0-0	0-1	1	2	3	4	2	0	1	1	0	0	0	-7
Tear	n					2	4	6			0		0				
T			10.50	5.00	45.00	^	0.7	00	45	40	50	_	47	40	_		_

	ng By Pe	
1st FG%	9-25	36.0%
3PT%	5-17	29.4%
FT%	4-7	57.1%
2nd FG%	10-33	30.3%
3PT%	0-11	0.0%
FT%	11-15	73.3%
GM FG%	19-58	32.8%
3PT%	5-28	17.9%
FT%	15-22	68.2%

	KAN	NEB				
Biggest lead	10 (2 nd 0:26)	10 (1 st 8:48)				
Best Scoring Run	16 (1 st 0:40)	9 (2 <sup>nd</sup> 17:30)				
Lead Changes	1	0				
Times Tied	4					
Time with Lead	21:00	16:31				

Points from	KAN	NEB	Period by Period Scoring									
Turnovers	22	11		1st	2nd	TOT						
Paint	34	28	KAN			07						
Second Chance	15	6	KAN	33	34	67						
Fast Breaks	15	10	NEB	27	31	58						
Bench	23	6	NEB	2/	31	58						

	NEB	AUB
Biggest lead	1 (1 <sup>st</sup> 17:10)	32 (2 <sup>nd</sup> 6:51)
Best Scoring Run	7(2 <sup>nd</sup> 14:37)	14(2 <sup>nd</sup> 8:34)
Lead Changes		2
Times Tied		0
Time with Lead	00:47	38:50

JB										
	Points from	NEB	AUB	Period by Period Scoring						
<sup>d</sup> 6:51)	Turnovers	10	30		1st	2nd	TOT			
d 8:34)	Paint	26	48							
	Second Chance	10	17	NEB	28	40	68			
	Fast Breaks	4	27		45	54	99			
:50	Bench	25	41	AUB	45	54	99			

# NEBRASKA 88, KENNESAW STATE 74



Official Basketball Box Score - Final Kennesaw St. at Nebraska 12/22/21 Pinnacle Bank Arena, Lincoln Nebraska vs. Kennesaw St.

Game Time: 6:35 PM Game Duration: 2:14 Attendance: 14,519

Kenne	esaw St 74		Red	ord: 4-	В													
				FG	3P	FT	Re	bou	nds	Fo	uls	ΤP	40	то	-	Blo	cks	+/-
NO.	Name	n	Min	M-A	M-A	M-A	OR	DR	TOT	PF	FD	11-	AS	10	31	BS	ВА	+/-
0	Demond Robinson	F 2	3:20	1-4	0-0	0-0	2	0	2	0	1	2	1	0	2	0	0	-21
1	Terrell Burden	35	5:11	10-14	0-1	7-7	1	7	8	2	9	27	6	4	1	0	0	-10
3	Chris Youngblood (	35	5:31	4-13	2-9	1-2	4	8	12	1	2	11	0	2	1	0	1	-14
5	Brandon Stroud (	3 22	2:58	1-5	0-2	1-3	1	5	6	4	3	3	1	3	0	0	2	-11
22	Spencer Rodgers (	3 30	10:03	3-11	2-7	0-0	0	4	4	2	2	8	0	6	1	0	1	-18
2	Nate Springs	05	5:32	0-2	0-1	0-0	1	1	2	2	0	0	0	0	0	0	0	-1
12	Jamir Moultrie	22	2:57	4-9	2-5	2-3	0	0	0	4	2	12	0	2	1	0	0	11
13	Kasen Jennings	12	2:32	2-3	1-1	0-0	0	0	0	5	0	5	0	3	1	0	0	0
21	Armani Harris	04	4:36	0-0	0-0	0-0	1	2	3	0	0	0	0	1	0	0	0	-8
4	Cole LaRue	02	2:24	0-0	0-0	0-0	0	0	0	0	0	0	0	0	0	0	0	0
10	Alex Peterson	0.	1:25	0-1	0-0	0-0	0	0	0	0	0	0	0	0	0	0	1	-4
15	Mayson Quartlebaum	03	3:31	1-1	0-0	4-4	1	0	1	1	2	6	0	0	0	0	0	6
Tean	n		0	4	4			0		0								
Tota	ls			26-63	7-26	15-19	11	31	42	21	21	74	8	21	7	0	5	-14

Shooti	ng By Pe	eriod
1 <sup>st</sup> FG%	13-33	39.4%
3PT%	4-12	33.3%
FT%	4-5	80%
2 <sup>nd</sup> FG%	13-30	43.3%
3PT%	3-14	21.4%
FT%	11-14	78.6%
GM FG%	26-63	41.3%
3PT%	7-26	26.9%
FT%	15-19	78.9%
Dead	Ball Rebo	unds: 2, 0

													Te	chni	cal I	oul	s::N(	ONE
Nebra	ıska - 88		Re	cord: 6-	7													
				FG	3P	FT	Re	bou	nds	Fo	uls	TP	AS	то	ст	Blo	cks	+/-
NO.	Name		Min	M-A	M-A	M-A	OR	DR	TOT	PF	FD	11-	AS	10	31	BS	ВА	+/-
11	Lat Mayen	T	19:23	2-6	2-5	0-0	0	2	2	3	0	6	2	0	1	0	0	-1
13	Derrick Walker	F	24:18	4-5	0-0	3-3	2	2	4	1	5	11	1	2	1	3	0	18
1	Alonzo Verge Jr.	G	31:22	5-9	2-3	4-6	0	7	7	2	6	16	12	7	2	1	0	23
5	Bryce McGowens	G	26:01	4-7	3-5	0-1	0	4	4	5	1	11	0	3	2	0	0	19
30	Keisei Tominaga	G	26:20	7-12	4-7	0-0	0	1	1	2	1	18	2	2	1	0	0	-3
10	Kobe Webster		22:46	1-7	1-3	3-5	0	2	2	2	4	6	1	0	0	0	0	5
0	C.J. Wilcher		16:25	3-4	1-2	1-2	0	0	0	1	1	8	0	1	1	1	0	17
35	Eduardo Andre		13:01	1-2	0-0	1-2	1	4	5	4	2	3	0	2	1	0	0	0
14	Trevor Lakes		15:28	3-5	2-4	0-0	0	1	1	1	0	8	1	0	1	0	0	-1
23	Keon Edwards		03:10	0-0	0-0	1-2	0	1	1	0	1	1	1	0	0	0	0	-5
4	Jackson Cronin		00:53	0-0	0-0	0-0	0	0	0	0	0	0	0	0	0	0	0	-1
15	Chris McGraw		00:53	0-0	0-0	0-0	0	0	0	0	0	0	0	0	0	0	0	-1
Tear	n						0	4	4			0		0				
Tota	ls			30-57	15-29	13-21	3	28	31	21	21	88	20	17	10	5	0	14
													Ŧ.			- out		

nds	Fo	uls	тп		то	ст	Blo	cks	+/-				ng By Pe	riod
тот	PF	FD	119	MO	.0	31	BS	ВА	+/-	ı	1 <sup>st</sup>	FG%	16-31	51.6%
2	3	0	6	2	0	1	0	0	-1			зрт%	9-17	52.9%
4	1	5	11	1	2	1	3	0	18			FT%	4-6	66.7%
7	2	6	16	12	7	2	1	0	23		2 <sup>nd</sup>	FG%	14-26	53.8%
4	5	1	11	0	3	2	0	0	19			зрт%	6-12	50.0%
1	2	1	18	2	2	1	0	0	-3			FT%	9-15	60%
2	2	4	6	1	0	0	0	0	5		GM	FG%	30-57	52.6%
0	1	1	8	0	1	1	1	0	17			зрт%	15-29	51.7%
5	4	2	3	0	2	1	0	0	0			FT%	13-21	61.9%
1	1	0	8	1	0	1	0	0	-1	١.		Dead	Ball Rebo	unds: 1, 0
1	0	1	1	1	0	0	0	0	-5					
0	0	0	0	0	0	0	0	0	-1					
0	0	0	0	0	0	0	0	0	-1	ĺ				
4			0		0									

	KSU	NEB
Biggest lead	8 (1 <sup>st</sup> 14:10)	25 (2 <sup>nd</sup> 8:10)
Best Scoring Run	7(1st 14:10)	15(1st 9:28)
Lead Changes		1
Times Tied		0
Time with Lead	08:26	30:19

Points from	KSU	NEB	Period	by P	eriod S	coring
Turnovers	20	19		1st	2nd	TOT
Paint	34	28				
Second Chance	10	3	KSU	34	40	74
Fast Breaks	12	19	NEB	45	43	88
Bench	23	26	MEB	45	43	80

# NO. 13 OHIO STATE 87, NEBRASKA 79 (OT)



Official Basketball Box Score - Final Ohio St. at Nebraska

)hio	St 87		Re	cord: 9-	2 (3-0)																
				FG	3P	FT	Re	bou	nds	Fo	uls	TD	AS	то	ст	Blo	cks	+/-	Shooti	ng By P	eriod
NO.	Name		Min	M-A	M-A	M-A	OR	DR	TOT	PF	FD	11-	AS	10	31	BS	BA	+/-	1st FG%	13-32	40.6%
10	Justin Ahrens	F	23:42	1-5	1-5	2-2	0	2	2	2	1	5	1	1	1	0	0	4	3PT%	7-19	36.8%
23	Zed Key	F	34:24	3-5	0-0	1-2	6	8	14	2	4	7	2	1	0	1	0	8	FT%	1-2	50%
32	E.J. Liddell	F	40:33	2-14	1-5	5-6	3	5	8	4	6	10	7	3	0	4	0	7	2 <sup>nd</sup> FG%	13-26	50.0%
22	Malaki Branham	G	42:07	13-19	6-10	3-4	0	6	6	2	2	35	1	2	0	0	0	11	3PT%	6-12	50.0%
55	Jamari Wheeler	G	31:26	6-8	4-5	0-0	3	4	7	2	1	16	1	5	1	0	0	14	FT%	6-8	75%
0	Meechie Johnson Jr.		20:43	2-5	2-4	0-0	0	1	1	3	0	6	2	2	2	0	0	0	:OT FG%	4-5	80.0%
3	Eugene Brown III		06:38	1-1	0-0	0-0	1	0	1	1	1	2	1	1	0	1	0	2	3PT%	3-3	100.0%
50	Joey Brunk		04:34	0-0	0-0	0-0	0	1	1	2	0	0	0	1	0	0	0	-5	FT%	4-4	100%
2	Cedric Russell		12:26	1-4	1-4	0-0	0	0	0	1	1	3	1	0	0	0	0	-3	GM FG%	30-63	47.6%
1	Jimmy Sotos		08:27	1-2	1-1	0-0	0	1	1	0	0	3	2	0	0	0	0	2	3PT%	16-34	47.1%
Tea	m						0	1	1			0		0					FT%	11-14	78.6%
Tota	als	11-14	13	29	42	19	16	87	18	16	4	6	0	8	Dead	Ball Reb	ounds: 0,				

													16	ecnn	ıcaı	rou	IS::IN	ONE				
Vebra	ıska - 79		Re	cord: 6-	8 (0-3)																	
				FG	3P	FT	Re	bou	nds	Fo	uls	ΤP	AS	τ0	ОТ.	Blo	cks	+/-	She	otin	g By P	eriod
NO.	Name		Min	M-A	M-A	M-A	OR	DR	тот	PF	FD	IP	AS	10	31	BS	BA	+/-	1 <sup>st</sup> FG	16	12-27	44.4%
11	Lat Mayen	F	31:05	3-8	0-4	2-4	3	4	7	5	3	8	1	1	0	0	1	-6	3P1	%	3-12	25.0%
13	Derrick Walker	F	34:21	6-10	0-0	3-4	3	7	10	3	3	15	1	3	4	0	1	-15	FT9	6	5-6	83.3%
1	Alonzo Verge Jr.	G	22:26	1-6	0-1	4-6	0	2	2	0	5	6	4	1	2	0	1	-10	2 <sup>nd</sup> FG	6	13-31	41.9%
5	Bryce McGowens	G	38:21	6-19	2-6	4-4	2	3	5	1	5	18	2	1	1	0	3	-7	3P1	%	4-10	40.0%
30	Keisei Tominaga	G	16:41	2-5	1-4	2-2	0	0	0	1	1	7	1	0	0	0	0	-2	FT	6	10-15	66.7%
0	C.J. Wilcher		34:11	5-8	3-4	0-0	1	0	1	2	1	13	1	0	0	0	0	-5	:OT FG	6	2-7	28.6%
10	Kobe Webster		30:56	2-6	2-3	2-3	0	3	3	1	1	8	2	1	0	0	0	-4	3P1	%	1-1	100.0%
35	Eduardo Andre		10:36	2-2	0-0	0-0	0	3	3	2	0	4	1	1	2	0	0	7	FT9	6	2-2	100%
14	Trevor Lakes		06:23	0-1	0-1	0-0	0	0	0	1	0	0	0	0	0	0	0	2	GM FG	6	27-65	41.5%
Tear	n				•	-	2	1	3			0		0					3P1	%	8-23	34.8%
Tota	ls			27-65	8-23	17-23	11	23	34	16	19	79	13	8	9	0	6	-8	FT <sup>c</sup>	6	17-23	73.9%
													Te	echn	ical	Fou	ls::N	ONE	D	ad E	Ball Reb	ounds: 4, 0

							٠,	CUIII	icai i	ouis
	OSU	NEB	Points from	OSII	NEB	n :		_		
Biggest lead	8 (1st 11:36)	5 (2 <sup>nd</sup> 2:10)	Turnovers	6	14	Perio			oa Sc	
Best Scoring Run	11(1st OT 3:36)	10(1 <sup>st</sup> 9:05)	Paint	28	38			_		
Lead Changes	8		Second Chance	12	12	osu	34	38	15	87
Times Tied	11		Fast Breaks	5	5	NEB	32	40	7	79
Time with Lead	30:06	08:08	Bench	14	25	INEB	32	40	′	19

# NO. 10 MICHIGAN STATE 79, NEBRASKA 67



Official Basketball Box Score - Final **Nebraska at Michigan St.** 01/05/22 Breslin Events Center, East Lansing 2021-22 Men's Basketball

Officials: Lamont Simpson, Donnie Eppley, Terry Oglesby

√ebra	ska - 67		Re	cord: 6-	9 (0-4)													
				FG	3P	FT	Re	eboι	ınds	Fo	uls	TP	40	то	от	Blo	cks	+/-
NO.	Name		Min	M-A	M-A	M-A	OR	DR	TOT	PF	FD	11	AS	10	31	BS	BA	+/-
11	Lat Mayen	F	26:04	1-3	1-3	0-0	1	3	4	1	0	3	1	1	1	0	0	-6
13	Derrick Walker	F	31:55	8-9	0-0	0-0	0	1	1	1	2	16	2	4	2	1	1	-8
1	Alonzo Verge Jr.	G	29:18	2-10	0-1	1-1	1	3	4	2	2	5	5	3	2	0	2	-12
5	Bryce McGowens	G	32:08	5-16	1-7	2-2	1	3	4	1	1	13	4	5	2	0	1	-4
30	Keisei Tominaga	G	20:19	1-4	1-4	0-0	0	2	2	2	0	3	1	1	1	0	0	-13
0	C.J. Wilcher		21:14	4-9	2-4	0-1	0	1	-1	1	1	10	0	0	1	0	0	-8
10	Kobe Webster		19:55	5-8	2-4	1-3	0	4	4	2	2	13	2	1	0	0	1	1
14	Trevor Lakes		11:02	0-0	0-0	0-0	0	2	2	0	1	0	0	0	1	0	0	-6
35	Eduardo Andre		07:53	1-1	0-0	2-4	1	2	3	5	3	4	0	0	2	0	0	-2
4	Jackson Cronin		00:12	0-0	0-0	0-0	0	0	0	0	0	0	0	0	0	0	0	-2
Tear	n						2	0	2			0		0				•
Tota	ls			27-60	7-23	6-11	6	21	27	15	12	67	15	15	12	1	5	-12

+/-		Shooti	ng By Pe	riod
+/-	1 <sup>st</sup>	FG%	15-31	48.4%
-6		зрт%	3-11	27.3%
-8		FT%	1-1	100%
-12	2 <sup>nd</sup>	FG%	12-29	41.4%
-4		3PT%	4-12	33.3%
-13		FT%	5-10	50%
-8	GM	FG%	27-60	45.0%
1		3PT%	7-23	30.4%
-6		FT%	6-11	54.5%
-2	_	Dead	Ball Rebo	unds: 2, 0
-2				

Shooting By Period
at FG% 17-31 54.8%
3PT% 3-8 37.5%
FT% 1-2 50%
and FG% 12-25 48.0%
3PT% 5-9 55.6%
FT% 12-17 70.6%
MN FG% 25-56 51.8%
APT% 8-17 47.1%
FT% 13-19 68.4%
Dead Rail Bebourds: 1

Technical Fouls::NONE

gan St 79		ne		_	_	_											
			FG	3P	FT	Re	bou	nds	Fo	uls	тв	۸s	то	ςт	Blo	cks	+/
Name		Min	M-A	M-A	M-A	OR	DR	TOT	PF	FD		73		٥.	BS	BA	Τ,
Joey Hauser	Ŧ	21:13	1-3	0-1	1-1	2	6	8	3	1	3	5	3	1	0	0	8
Marcus Bingham Jr.	F	19:04	2-4	0-1	0-0	0	4	4	0	0	4	1	0	1	0	0	-
Gabe Brown	F	32:35	6-15	2-5	0-0	0	4	4	1	2	14	1	1	4	2	0	1
Tyson Walker	G	22:40	3-6	2-3	2-2	0	0	0	2	2	10	5	2	2	0	0	6
Max Christie	G	30:34	7-9	3-4	4-4	2	2	4	1	2	21	1	3	1	0	0	(
A.J. Hoggard		20:10	3-5	0-0	0-1	1	1	2	1	2	6	3	7	1	2	0	1
Malik Hall		22:18	5-6	1-1	1-5	2	4	6	1	3	12	2	1	1	1	0	8
Julius Marble		12:48	1-2	0-0	1-2	2	2	4	2	1	3	0	2	0	0	0	8
Jaden Akins		11:56	1-4	0-2	2-2	0	3	3	0	1	4	0	0	2	0	0	5
Mady Sissoko		04:37	0-2	0-0	0-0	0	2	2	1	0	0	0	0	0	0	1	1
Pierre Brooks		02:05	0-0	0-0	2-2	0	0	0	0	1	2	0	0	0	0	0	-:
n			•			2	1	3			0		0				
ls			29-56	8-17	13-19	11	29	40	12	15	79	18	19	13	5	1	1
	Name Joey Hauser Marcus Bingham Jr. Gabe Brown Tyson Walker Max Christie AJ. Hoggard Malik Hall Julius Marble Jaden Akins Mady Sissoko Pierre Brooks	Name Joey Hauser F Marcus Bingham Jr. Gabe Brown F Tyson Walker G AJ. Hoggard Maik Hall Julius Marbie Jaden Akirs Mady Sissoko Pierre Brooks	Name         Min           Joey Hauser         F 21:13           Marcus Bingham Jr.         F 19:34           Gabe Brown         F 32:35           Tyson Walker         G 22:40           Max Christie         G 30:40           A.J. Hoggard         20:10           Malik Hall         22:18           Julius Marble         12:48           Jaden Akins         11:56           Mady Sissoko         04:37           Pierre Brooks         02:05	Name	Name	Name         Indicates         In	Name         Min         64         3P         FT         Re           Joey Hauser         F         21:13         1.3         0.1         1.1         2           Joey Hauser         F         21:13         1.3         0.1         1.1         2           Marcus Bingham Jr.         F         19:94         2.4         0.1         0.0         0	Name         Min         FG ab law and back and bac	Name   Min   Ma   Ma   Ma   Ma   Ma   Ma   Ma   M	Name         Indicates         In	Name         Min         FA         3P         FT         Rebounds         For Pr           Joey Hauser         F         21:13         1.3         0.1         1.1         2.6         8         3         1           Joey Hauser         F         21:13         1.3         0.1         1.1         2.6         8         3         1           Marcus Bingham Jr.         F         19:04         2.4         0.1         0.0         0         4         4         0         1         0.0         0         4         4         1         2         7         0.0         0         4         4         1         2         7         0         0         4         4         1         2         7         0         0         4         4         1         2         7         0         0         4         4         1         2         7         0         0         4         4         1         2         1         0         0         0         0         2         2         4         1         2         1         0         0         1         1         1         2         1         2         1	Name	Name         Min         FG Min         BM MA         MA MA	Name         Min         FM         AM         AM <th< td=""><td>Name         Indicates         FT by Max         Resounds         Fouls per per per per per per per per per per</td><td>Name         Min         FG Min         BAL Max         FT Max         Rebounds         Fouts         TP AS         RO SI         BIO SIS           Joey Hauser         F 21:13         1-3         0-1         1-1         2 6 8         8 7 6         3 1         3 5 3         1         10         1 1         0 6 8         7 8         3 1         3 5 3         1         1 0         1 0         3 4         4 0 0         4 1         2 1 1         1 0         1 0         3 0         4 1 2         1 1 1         1 1         1 0         3 1         1 0         3 1         1 0         1 1         1 0         4 1 2         1 1 1         1 1         1 0         3 2         2 0         0 0         0 4 4 1         2 1 1         1 1         1 0         3 2         2 0         0 0         0 2 2 1 0         0 0         2 2 1 0         5 2 2 0         0 0         0 2 2 1 0         0 0         2 2 1 0         0 0         2 2 2 1 0         0 0         0 2 2 2 1 0         0 0         2 2 2 1 0         0 0         0 2 2 2 1 0         0 0         0 2 2 2 0         0 0         0 0         0 2 2 2 0         0 0         0 0         0 2 2 2 1 0         0 0         0 0         0 0         0 1 1         1 1 2 2 1 2 2 1 1 2</td><td>  Name</td></th<>	Name         Indicates         FT by Max         Resounds         Fouls per	Name         Min         FG Min         BAL Max         FT Max         Rebounds         Fouts         TP AS         RO SI         BIO SIS           Joey Hauser         F 21:13         1-3         0-1         1-1         2 6 8         8 7 6         3 1         3 5 3         1         10         1 1         0 6 8         7 8         3 1         3 5 3         1         1 0         1 0         3 4         4 0 0         4 1         2 1 1         1 0         1 0         3 0         4 1 2         1 1 1         1 1         1 0         3 1         1 0         3 1         1 0         1 1         1 0         4 1 2         1 1 1         1 1         1 0         3 2         2 0         0 0         0 4 4 1         2 1 1         1 1         1 0         3 2         2 0         0 0         0 2 2 1 0         0 0         2 2 1 0         5 2 2 0         0 0         0 2 2 1 0         0 0         2 2 1 0         0 0         2 2 2 1 0         0 0         0 2 2 2 1 0         0 0         2 2 2 1 0         0 0         0 2 2 2 1 0         0 0         0 2 2 2 0         0 0         0 0         0 2 2 2 0         0 0         0 0         0 2 2 2 1 0         0 0         0 0         0 0         0 1 1         1 1 2 2 1 2 2 1 1 2	Name

							Tec	chnica	l Fouls:	:N
	NEB	MSU	Points from	NFR	MSU	Period	L D.	-11		
Biggest lead	5 (1 <sup>st</sup> 15:05)	16 (2 <sup>nd</sup> 1:55)	Turnovers	20	16	Period	1st	2nd	TOT	
Best Scoring Run	6(1 <sup>st</sup> 2:59)	8(1 <sup>st</sup> 12:21)	Paint	34	28	h				
ead Changes	1	10	Second Chance	7	16	NEB	34	33	67	
imes Tied		4	Fast Breaks	19	14	MSU	38	41	79	
ime with Lead	07:00	31:24	Bench	27	27	MOU	9	Ŧ	75	

# **RUTGERS 93, NEBRASKA 65**



Official Basketball Box Score - Final **Nebraska at Rutgers** 01/08/22 Jersey Mike's Arena, Piscataway 2021-22 Men's Basketball

Officials: Courtney Green, Kelly Pfeifer, Brandon Cruz

			FG	3P	FT	Re	bou	ınds	Fo	uls	тв	AS	то.	от	Blo	cks	+/-
NO.	Name	Min	M-A	M-A	M-A	OR	DR	TOT	PF	FD	11-	AS	10	31	BS	BA	+/-
11	Lat Mayen F	22:32	2-4	0-2	0-0	0	4	4	3	1	4	0	3	0	0	0	-3
13	Derrick Walker F	22:05	6-11	0-0	0-1	2	4	6	3	3	12	1	0	1	1	0	-4
1	Alonzo Verge Jr. G	20:09	2-7	0-1	0-1	0	1	1	3	2	4	4	2	1	0	1	-17
5	Bryce McGowens G	31:42	5-9	1-2	6-6	0	2	2	3	6	17	1	4	1	0	0	-17
30	Keisei Tominaga G	22:01	2-5	2-5	0-0	0	1	1	2	0	6	2	0	0	0	0	-13
0	C.J. Wilcher	26:30	4-6	2-4	1-2	0	0	0	1	3	11	1	0	0	0	0	-21
10	Kobe Webster	18:15	2-4	1-2	0-1	0	0	0	0	1	5	2	2	1	0	0	-16
14	Trevor Lakes	16:42	0-2	0-2	0-0	1	1	2	2	0	0	1	1	0	1	0	-26
35	Eduardo Andre	14:46	3-4	0-0	0-1	0	3	3	1	1	6	0	2	1	1	0	-21
23	Keon Edwards	03:45	0-0	0-0	0-0	0	0	0	0	0	0	0	0	0	0	0	-1
4	Jackson Cronin	01:33	0-1	0-0	0-0	0	0	0	0	0	0	0	0	0	0	0	-1
Tear	m	•	•	•		1	1	2			0		0				
Tota	ils		26-53	6-18	7-12	4	17	21	18	17	65	12	14	5	3	1	-28
												-			-		0115

Record: 6-10 (0-5)

П	Shooti	ng By Pe	riod
151	FG%	13-26	50.0%
11	3PT%	2-10	20.0%
	FT%	3-5	60%
2 <sup>n</sup>	FG%	13-27	48.1%
Ш	3PT%	4-8	50.0%
	FT%	4-7	57.1%
GN	IFG%	26-53	49.1%
	3PT%	6-18	33.3%
	FT%	7-12	58.3%
-	Dead	Ball Rebo	unds: 0, 0

		20 00	0.0	,				. ,	8	i.		٠	•		•
										Te	chn	ical	Foul	s::N	10
- 93	Re	cord: 9-	5 (3-1)												
		FG	3P	FT	Rebou or DR	ınds	Fo	uls	тп	۸.	то	ст	Blo	cks	Τ.
ame	Min	M-A	M-A	M-A	OR DR	TOT	PF	FD	1.5	MO	1.0	31	BS	BA	1*

		1	FG	3P	FT	Re	hou	nds	Fo	ule					Blo	cks	
NO.	Name	Min	M-A	M-A	M-A	-		тот	-	FD	TP	AS	то	ST	BS	BA	+/-
11	Clifford Omoruyi C	17:00	5-7	0-0	0-0	0	2	2	3	1	10	0	2	0	1	1	5
0	Geo Baker G	26:46	2-7	1-4	0-0	1	2	3	2	3	5	6	2	2	0	0	15
4	Paul Mulcahy G	31:23	5-11	0-2	0-0	5	2	7	3	3	10	8	4	1	0	1	13
22	Caleb McConnell G	22:52	3-4	1-1	0-0	0	2	2	4	2	7	4	3	2	0	0	4
24	Ron Harper Jr. G	33:20	8-13	3-6	10-10	1	3	4	0	5	29	2	0	1	0	0	24
21	Dean Reiber	16:49	4-6	2-2	0-0	0	4	4	2	0	10	0	0	0	0	0	20
5	Aundre Hyatt	20:27	4-6	2-2	3-4	0	6	6	1	3	13	2	0	0	0	0	33
2	Jalen Miller	16:43	2-3	0-0	0-0	1	2	3	1	1	4	0	0	2	0	0	19
35	Ralph Agee	02:40	0-0	0-0	0-0	0	0	0	0	0	0	0	0	1	0	0	-1
1	Oskar Palmquist	03:45	0-0	0-0	0-0	0	1	1	0	0	0	0	1	0	0	0	1
45	Jaden Jones	03:45	2-3	1-1	0-0	0	0	0	0	0	5	0	0	0	0	1	1
25	Aiden Terry	02:15	0-0	0-0	0-0	0	3	3	1	0	0	1	1	0	0	0	3
55	Luke Nathan	02:15	0-0	0-0	0-0	0	0	0	0	0	0	0	0	0	0	0	3
Tear	n	•	•	•		1	1	2			0		0				
Tota	ls		35-60	10-18	13-14	9	28	37	17	18	93	23	13	9	1	3	28
			•	•								Ŧ.			Eart	A 1/	ONIE

	Shootii	ng By Pe	eriod
•	1st FG%	16-31	51.6%
	3PT%	2-8	25.0%
5	FT%	10-11	90.9%
3	2 <sup>nd</sup> FG%	19-29	65.5%
	3PT%	8-10	80.0%
1	FT%	3-3	100%
)	GM FG%	35-60	58.3%
3	3PT%	10-18	55.6%
)	FT%	13-14	92.9%
	Dead	Ball Rebo	unds: 0, 0

NEB	RU	Dainta franc	NED	DII				
F (4St 4F.F4)	on cond ourse				Period	by P	eriod S	coring
5 (1 15:51)	30 (2 0:55)	Turnovers	13	25		1st	2nd	TOT
7(1 <sup>st</sup> 15:51)	11(1st 8:20)	Paint	34	44				
	3	Second Chance	9	7	NEB	31	34	65
	4	Fast Breaks	10	16				
05:36	31:27	Bench	22	32	HU	44	49	93
	5 (1 <sup>st</sup> 15:51) 7(1 <sup>st</sup> 15:51)	5 (1 <sup>st</sup> 15:51) 30 (2 <sup>nd</sup> 0:55) 7(1 <sup>st</sup> 15:51) 11(1 <sup>st</sup> 8:20) 3 4	5 (1st 15:51) 30 (2 <sup>nd</sup> 0:55) Turnovers 7(1st 15:51) 11(1st 8:20) Paint 3 Paint Second Chance 4 Fast Breaks	5(1 <sup>st</sup> 15:51) 30 (2 <sup>nd</sup> 0:55) 7(1 <sup>st</sup> 15:51) 11(1 <sup>st</sup> 8:20) 3 3 3 3 3 3 3 4 3 4 3 4 4 4 4 4 4 4 4 4	Solution   Solution	S(1 <sup>st</sup> 15:51)   30(2 <sup>st</sup> 0:55)   T(1 <sup>st</sup> 15:51)   11(1 <sup>st</sup> 8:20)   Points from   NEB   RU   Period	Points from   NEB RU   Period by P	S(1 <sup>41</sup> 5.51)   30(2 <sup>243</sup> 0.55)   7(1 <sup>41</sup> 15.51)   11(1 <sup>41</sup> 8.20)   3   Second Chance   9   7   4   Second Chance   9   7   4   Second Chance   9   7   1   1   1   1   1   1   1   1   1

# NO. 25 ILLINOIS 81, NEBRASKA 71



Official Basketball Box Score - Final Illinois at Nebraska 01/11/22 Pinnacle Bank Arena, Lincoln Game Time: 7:37 PM Game Duration: 2:00 Attendance: 14,069

Officials: Rob Riley, Don Daily, Brooks Wells

Illino	is-81		Re	cord: 1	2-3 (5-	0)												
				FG	3P	FT	Re	bou	nds	Fo	uls	TP	40	то	ет	Blo	cks	+/-
NO.	Name		Min	M-A	M-A	M-A	OR	DR	TOT	PF	FD	11	~	10	31	BS	BA	+/-
3	Jacob Grandison	F	35:23	5-9	2-6	0-0	0	3	3	1	0	12	4	3	0	1	0	9
21	Kofi Cockburn	С	30:13	8-18	0-0	0-5	5	8	13	4	6	16	1	2	1	1	0	-7
1	Trent Frazier	G	38:14	9-18	3-6	8-10	1	1	2	3	6	29	5	1	4	0	1	8
11	Alfonso Plummer	G	30:04	4-12	1-5	0-0	0	0	0	0	1	9	1	1	0	0	1	-2
20	Da'Monte Williams	G	33:11	1-2	1-2	0-0	1	3	4	2	0	3	1	1	1	0	0	3
33	Coleman Hawkins		12:06	2-4	0-0	0-0	4	4	8	2	0	4	0	0	0	1	0	14
4	Omar Payne		09:47	2-3	0-0	4-4	2	3	5	3	2	8	0	1	0	4	0	17
0	Brandin Podziemski		04:33	0-0	0-0	0-0	0	1	1	0	0	0	0	0	0	0	0	6
10	Luke Goode		06:29	0-0	0-0	0-0	1	1	2	0	0	0	1	0	0	1	0	2
Tear	n						1	3	4			0		0				
Tota	ils			31-66	7-19	12-19	15	27	42	15	15	81	13	9	6	8	2	10

Shooti	ng By Pe	eriod
1st FG%	14-30	46.7%
3PT%	3-10	30.0%
FT%	0-3	0%
2 <sup>nd</sup> FG%	17-36	47.2%
3PT%	4-9	44.4%
FT%	12-16	75%
GM FG%	31-66	47.0%
3PT%	7-19	36.8%
FT%	12-19	63.2%
Dead	Ball Rebo	unds: 2, 0

													т	ech	nical	Fοι	ıls: N	NONE	
Nebra	ıska - 71		Re	cord: 6	-11 (0-	6)													
				FG	3P	FT	Re	bου	ınds	Fo	uls	TD	۸0	то	ет	Blo	cks	+/-	l
NO.	Name		Min	M-A	M-A	M-A	OR	DR	TOT	PF	FD	11	~	10	31	BS	BA	+/-	ı
11	Lat Mayen	F	33:39	2-5	2-2	0-0	0	6	6	4	0	6	0	0	0	0	2	-8	l
13	Derrick Walker	F	27:52	7-11	0-0	0-0	3	4	7	2	1	14	2	2	1	0	1	-11	l
1	Alonzo Verge Jr.	G	29:36	5-13	0-1	4-4	0	4	4	3	2	14	9	5	0	0	2	-1	ı
5	Bryce McGowens	G	34:40	6-15	1-2	6-7	2	4	6	3	8	19	0	1	0	1	3	-5	ı
30	Keisei Tominaga	G	25:47	3-6	2-3	0-0	0	2	2	1	0	8	1	0	1	0	0	14	l
35	Eduardo Andre		12:08	1-2	0-0	0-1	0	4	4	2	2	2	0	1	1	1	0	1	ı
0	C.J. Wilcher		22:00	2-5	1-3	1-2	1	1	2	0	1	6	0	1	1	0	0	-25	l
10	Kobe Webster		14:18	1-2	0-1	0-0	0	0	0	0	1	2	1	1	0	0	0	-15	ı
Tear	n						0	0	0			0		0					l
Tota	ıls			27-59	6-12	11-14	6	25	31	15	15	71	13	11	4	2	8	-10	l
										_			_		-:	F	J N	IONIC	:

12-28 5-9 5-5	42.9% 55.6% 100%
5-5	
	100%
15-31	48.4%
1-3	33.3%
6-9	66.7%
27-59	45.8%
6-12	50.0%
11-14	78.6%
	6-9 27-59 6-12

	ILL	NEB
Biggest lead	10 (2 <sup>nd</sup> 1:05)	12 (1 st 15:59)
Best Scoring Run	11 (1 st 5:43)	13 (2 <sup>nd</sup> 19:43)
Lead Changes		5
Times Tied		3
Time with Lead	20:16	16:40
Game Notes: Flop warnin	g 1st half 10:54 NE	B♦

Points from	Ⅎ	NEB	Period	by Pe	eriod S	corin
Turnovers	14	12		1st	2nd	TOT
Paint	44	36				
Second Chance	13	10	ILL	31	50	81
Fast Breaks	8	9	NEB	34	37	71
Bench	12	10	NEB	34	3/	/1

# NO. 7 PURDUE 93, NEBRASKA 65



Official Basketball Box Score - Final **Nebraska at Purdue**01/14/22 Mackey Arena, West Lafayette
2021-22 Men's Basketball

Game Time: 6:30 PM Game Duration: 2:10 Attendance: 14,804

officials: Chris Beaver, Lewis Garrison, Terry Oglest

Nohrs	ska - 65		Res	ord: 6-	12 (0.7	١															,
· ·	iona do			FG	3P	FT	Re	bou	ınds	Fo	uls		AS			Blo	cks		Shootii	ng By Pe	eriod
NO.	Name		Min	M-A	M-A	M-A	OR	DR	тот	PF	FD	IP	AS	10	SI	BS	ВА	+/-	1 <sup>st</sup> FG%	12-28	42.9%
11	Lat Mayen	F	30:37	3-9	1-3	0-0	2	6	8	3	0	7	1	3	1	1	0	-21	3PT%	6-10	60.0%
13	Derrick Walker	F	19:39	3-8	0-0	2-2	2	2	4	5	3	8	2	3	0	0	3	-8	FT%	3-4	75%
1	Alonzo Verge Jr.	G	23:14	4-8	1-2	1-3	1	2	3	1	3	10	2	3	1	0	0	-26	2nd FG%	14-29	48.3%
5	Bryce McGowens	G	33:19	4-9	1-2	0-1	1	4	5	3	4	9	1	1	1	0	2	-21	3PT%	2-9	22.2%
30	Keisei Tominaga	G	15:46	4-5	2-3	1-2	1	2	3	1	1	11	1	0	2	0	0	-15	FT%	2-9	22.2%
35	Eduardo Andre		12:50	2-3	0-0	1-5	0	2	2	4	3	5	1	4	0	0	0	-20	GM FG%	26-57	45.6%
0	C.J. Wilcher		28:39	4-7	2-5	0-0	0	1	1	1	0	10	1	1	0	0	0	-20	3PT%	8-19	42.1%
10	Kobe Webster		27:54	2-7	1-3	0-0	0	2	2	1	2	5	5	2	1	0	0	-10	FT%	5-13	38.5%
23	Keon Edwards		06:38	0-1	0-1	0-0	0	1	1	2	0	0	0	0	0	0	0	7	Dead	Ball Rebo	unds: 4, 1
4	Jackson Cronin		01:24	0-0	0-0	0-0	0	0	0	0	0	0	0	0	0	0	0	-1			
Tear	n						1	-1	2			0		0							
Tota	ls			26-57	8-19	5-13	8	23	31	21	16	65	14	17	6	1	5	-27			

_	-27 ONE				
s			Shooti	ng By P	eriod
A	+/-	1 <sup>st</sup>	FG%	17-34	50.0%
)	28		3PT%	5-14	35.7%
)	21		FT%	9-10	90%
)	13	2 <sup>nd</sup>	FG%	15-31	48.4%
)	31		3PT%	4-15	26.7%
)	22		FT%	10-17	58.8%
)	13	GM	FG%	32-65	49.2%
	5		3PT%	9-29	31.0%
)	-1		FT%	19-27	70.4%
)	-9	_	Dead	Ball Reb	ounds: 3, 0
)	8				
)	1				
)	1				
)	1				
)	1				

Tota	ıls			26-57	8-19	5-13	8	23	31	21	16	65	14	17	6	1	5	-2
													Te	chn	ical	Foul	s::N	10
urdı	ле - 92		Re	cord: 1			-		-	-		_			_	ъ.	_	
					3P	FT			nds		uls	TΡ	AS	то	ST		cks	١.
	Name		Min	M-A	M-A	M-A	-		TOT		FD				-	BS	BA	ľ
0	Mason Gillis		F 24:11	3-8	2-4	0-0	1	6	7	2	1	8	1	0	2	0	0	2
15	Zach Edey		C 19:58	9-12	0-0	4-9	4	5	9	2	7	22	0	0	0	2	0	2
11	Isaiah Thomp		G 21:07	0-6	0-6	0-0	0	2	2	1	1	0	2	2	1	0	0	1
23	Jaden Ivey		3 22:56	5-10	2-5	5-6	2	2	4	2	4	17	5	1	1	0	0	3
55	Sasha Stefan		G 26:49	1-7	1-7	6-6	2	1	3	2	4	9	3	2	0	1	0	2
2	Eric Hunter Ji		17:29	3-5	1-1	1-1	1	2	3	1	1	8	2	0	0	0	0	1
50	Trevion Willia	ms	18:38	5-8	0-0	0-0	2	3	5	1	0	10	3	1	1	0	1	1
3	Caleb Furst		15:49	3-3	1-1	3-5	2	0	2	2	3	10	0	1	0	0	0	-
25	Ethan Morton		13:36	0-1	0-1	0-0	0	0	0	0	0	0	2	0	0	2	0	-
5	Brandon New	man	13:51	2-4	2-4	0-0	0	4	4	2	0	6	0	1	2	0	0	
14	Jared Wulbru	n	01:24	0-0	0-0	0-0	0	0	0	1	0	0	0	0	0	0	0	-
21	Matt Frost		01:24	0-0	0-0	0-0	0	0	0	0	0	0	0	1	0	0	0	
22	Chase Martin		01:24	0-0	0-0	0-0	0	1	1	0	0	0	0	0	0	0	0	
34	Carson Barre	tt	01:24	1-1	0-0	0-0	0	1	1	0	0	2	1	1	0	0	0	
Tear	n						0	0	0			0		0				
Tota	ls			32-65	9-29	19-27	14	27	41	16	21	92	19	10	7	5	1	2
													Τe	chn	ical	Foul	s::N	10
		NEB	PUF	3	Points	from		MEI	3 PL	ID	n-	-11	b P			orin	=	
Bigg	jest lead	0 (1st 20:00)	30 (2 <sup>nd</sup>	9:06)	Turno			7	2		Pe	rioa	1st	2r		TOT		
Best	Scoring Run	6(1st 3:19)	14(1 <sup>st</sup> 1-	4:29)	Paint				4	6	H.			+=	-		1	
	d Changes		0		Second Cha			4	2	-	N	EB	33	3.	2	65	1	
	es Tied		0		Fast Breaks				9		Р	UR	48	4	4	92		
Time	with Lead	00:00	39:3	5	Bench	1		20	3	6	Ŀ		,,,				╝	



# 2021-22 Nebraska Men's Basketball Combined Team Statistics All games

Page 1/1 as of Jan 15, 2022

Game Records

Record	Overall	Home	Away	Neutral
ALL GAMES	6-12	6-6	0-5	0-1
CONFERENCE	0-7	0-3	0-4	0-0
NON-CONFERENCE	6-5	6-3	0-1	0-1

Score by Periods

	Team	1st	2nd	ОТ	тот
l	Nebraska	613	672	37	1322
	Opponents	656	720	49	1425

**Team Box Score** 

N.	Diaver				Tota		3-Poir	nt	F-Thre	ow		Rebo	unds	3								
NO.	Player	GP-GS	MIN	AVG	FG-FGA	FG%	3FG-3FGA	3FG%	FT-FTA	FT%	OFF	DEF	тот	AVG	PF	DQ	Α	то	BLK	STL	PTS	AVG
5	MCGOWENS, Bryce	18-18	603:08	33.5	89-225	.396	21-81	.259	80-97	.825	16	83	99	5.5	42	1	29	36	8	14	279	15.5
1	VERGE JR., Alonzo	18-18	516:54	28.7	94-218	.431	8-31	.258	56-75	.747	10	79	89	4.9	34	1	101	65	4	27	252	14.0
13	WALKER, Derrick	18-18	472:58	26.3	78-110	.709	0-1	.000	26-37	.703	37	74	111	6.2	47	1	24	34	20	18	182	10.1
0	WILCHER, C.J.	18-1	455:55	25.3	53-116	.457	29-77	.377	11-19	.579	11	32	43	2.4	24	1	17	17	2	15	146	8.1
30	TOMINAGA, Keisei	18-10	379:41	21.1	51-127	.402	33-92	.359	11-14	.786	3	26	29	1.6	16	0	12	6	0	20	146	8.1
10	WEBSTER, Kobe	16-0	328:59	20.6	36-93	.387	16-45	.356	14-22	.636	1	21	22	1.4	17	0	28	12	0	10	102	6.4
2	MCGOWENS, Trey	3-3	68:15	22.8	5-13	.385	0-0	.000	9-14	.643	3	12	15	5.0	5	0	4	5	2	4	19	6.3
11	MAYEN, Lat	17-17	381:02	22.4	29-87	.333	14-56	.250	11-16	.688	12	55	67	3.9	41	1	13	20	5	7	83	4.9
32	BREIDENBACH, Wilhelm	10-0	157:26	15.7	14-39	.359	3-20	.150	6-12	.500	7	20	27	2.7	33	2	6	7	6	10	37	3.7
35	ANDRE, Eduardo	16-0	179:19	11.2	20-36	.556	0-1	.000	17-34	.500	16	37	53	3.3	37	2	5	23	4	12	57	3.6
14	LAKES, Trevor	8-0	71:25	8.9	4-14	.286	3-13	.231	1-2	.500	1	6	7	0.9	7	0	2	1	1	2	12	1.5
23	EDWARDS, Keon	13-5	90:10	6.9	3-17	.176	0-13	.000	1-2	.500	3	7	10	0.8	11	0	2	3	0	2	7	0.5
4	CRONIN, Jackson	9-0	11:15	1.3	0-2	.000	0-0	.000	0-0	.000	0	1	1	0.1	0	0	0	0	0	0	0	0.0
15	MCGRAW, Chris	6-0	08:33	1.4	0-0	.000	0-0	.000	0-0	.000	0	0	0	0.0	0	0	1	0	0	0	0	0.0
Tea	am										19	23	42					2				
Tot	tal	18	3725		476-1097	.434	127-430	.295	243-344	.706	139	476	615	34.2	314	9	244	231	52	141	1322	73.4
Op	ponents	18	3725		515-1171	.440	177-491	.360	218-318	.686	238	541	779	43.3	332	10	275	276	64	131	1425	79.2

#### **Team Statistics**

	NEBR	OPF
Scoring	1322	1425
Points per game	73.4	79.2
Scoring margin	-5.7	-
Field goals-att	476-1097	515-1171
Field goal pct	.434	.440
3 point fg-att	127-430	177-491
3-point FG pct	.295	.360
3-pt FG made per game	7.1	9.8
Free throws-att	243-344	218-318
Free throw pct	.706	.686
F-Throws made per game	13.5	12.1
Rebounds	615	779
Rebounds per game	34.2	43.3
Rebounding margin	-9.1	-
Assists	244	275
Assists per game	13.6	15.3
Turnovers	231	276
Turnovers per game	12.8	15.3
Turnover margin	+2.5	-
Assist/turnover ratio	1.1	1.0
Steals	141	131
Steals per game	7.8	7.3
Blocks	52	64
Blocks per game	2.9	3.6
Winning streak	0	-
Home win streak	0	-
Attendance	181710	66385
Home games-Avg/Game	12-15143	5-13277
Neutral site-Avg/Game	-	1-8557

#### **Team Results**

Date	Opponent		Score	Att.
11/09/2021	Western III.	L	74-75	15312
11/12/2021	Sam Houston	W	74-65	15474
11/16/2021	Creighton	L	69-77	15939
11/19/2021	Idaho St.	W	78-60	15274
11/21/2021	Southern U.	W	82-59	15255
11/23/2021	Tennessee St.	W	79-73	15236
11/27/2021	South Dakota	W	83-70	15685
12/01/2021	at NC State	Lot4	100-104	11562
12/04/2021	at Indiana	L	55-68	17222
12/07/2021	Michigan	L	67-102	15426
12/11/2021	vs Auburn	L	68-99	8557
12/19/2021	Kansas St.	L	58-67	15043
12/22/2021	Kennesaw St.	w	88-74	14519
01/02/2022	Ohio St.	Lot	79-87	14478
01/05/2022	at Michigan St.	L	67-79	14797
01/08/2022	at Rutgers	L	65-93	8000
01/11/2022	Illinois	L	71-81	14069
01/14/2022	at Purdue	L	65-92	14804





# 2021-22 Nebraska Men's Basketball Combined Team Statistics In Conference games

Page 1/1 as of Jan 15, 2022

**Game Records** 

Record	Overall	Home	Away	Neutral
ALL GAMES	0-7	0-3	0-4	0-0
CONFERENCE	0-7	0-3	0-4	0-0
NON-CONFERENCE	0-0	0-0	0-0	0-0

,	Score by Periods				
	Team	1st	2nd	ОТ	тот
l	Nebraska	218	244	7	469
	Opponents	272	315	15	602

Team Box Score

NI.	Diaman				Tota	l	3-Poir	nt	F-Thi	ow.		Reb	ounds	5								
NO.	Player	GP-GS	MIN	AVG	FG-FGA	FG%	3FG-3FGA	3FG%	FT-FTA	FT%	OFF	DEF	тот	AVG	PF	DQ	Α	то	BLK	STL	PTS	AVG
5	MCGOWENS, Bryce	7-7	230:19	32.9	31-91	.341	7-28	.250	23-26	.885	8	25	33	4.7	14	0	10	15	1	6	92	13.1
1	VERGE JR., Alonzo	7-7	187:43	26.8	32-78	.410	3-11	.273	18-23	.783	4	23	27	3.9	14	0	30	24	0	6	85	12.1
13	WALKER, Derrick	7-7	177:46	25.4	34-54	.630	0-0	.000	6-10	.600	14	22	36	5.1	20	1	8	13	3	10	74	10.6
0	WILCHER, C.J.	7-0	174:31	24.9	21-47	.447	11-29	.379	2-5	.400	2	8	10	1.4	6	0	4	4	0	4	55	7.9
30	TOMINAGA, Keisei	7-7	155:46	22.3	18-46	.391	12-35	.343	3-4	.750	1	13	14	2.0	8	0	7	1	0	5	51	7.3
10	WEBSTER, Kobe	7-0	141:08	20.2	15-41	.366	7-20	.350	3-7	.429	0	10	10	1.4	4	0	14	7	0	4	40	5.7
11	MAYEN, Lat	7-7	178:10	25.5	13-38	.342	5-21	.238	3-6	.500	7	27	34	4.9	20	1	4	9	2	2	34	4.9
32	BREIDENBACH, Wilhelm	2-0	31:09	15.6	4-10	.400	0-3	.000	1-1	1.000	3	5	8	4.0	5	0	0	1	1	2	9	4.5
35	ANDRE, Eduardo	7-0	84:36	12.1	10-14	.714	0-0	.000	7-17	.412	6	18	24	3.4	20	2	3	12	3	9	27	3.9
23	EDWARDS, Keon	4-0	21:51	5.5	1-4	.250	0-2	.000	0-0	.000	0	1	1	0.3	4	0	0	1	0	0	2	0.5
15	MCGRAW, Chris	1-0	03:18	3.3	0-0	.000	0-0	.000	0-0	.000	0	0	0	0.0	0	0	1	0	0	0	0	0.0
4	CRONIN, Jackson	4-0	04:37	1.2	0-1	.000	0-0	.000	0-0	.000	0	0	0	0.0	0	0	0	0	0	0	0	0.0
14	LAKES, Trevor	3-0	34:07	11.4	0-3	.000	0-3	.000	0-0	.000	1	3	4	1.3	3	0	1	1	1	1	0	0.0
Tea	m										8	5	13									
Tot	al	7	1425		179-427	.419	45-152	.296	66-99	.667	54	160	214	30.6	118	4	82	88	11	49	469	67.0
Op	oonents	7	1425		219-443	.494	73-171	.427	91-122	.746	85	212	297	42.4	109	0	126	94	32	53	602	86.0

#### **Team Statistics**

	NEBR	OPI
Scoring	469	602
Points per game	67.0	86.0
Scoring margin	-19.0	-
Field goals-att	179-427	219-443
Field goal pct	.419	.494
3 point fg-att	45-152	73-171
3-point FG pct	.296	.427
3-pt FG made per game	6.4	10.4
Free throws-att	66-99	91-122
Free throw pct	.667	.746
F-Throws made per game	9.4	13.0
Rebounds	214	297
Rebounds per game	30.6	42.4
Rebounding margin	-11.9	
Assists	82	126
Assists per game	11.7	18.0
Turnovers	88	94
Turnovers per game	12.6	13.4
Turnover margin	+0.9	
Assist/turnover ratio	0.9	1.3
Steals	49	53
Steals per game	7.0	7.6
Blocks	11	32
Blocks per game	1.6	4.6
Winning streak	0	
Home win streak	0	
Attendance	43973	54823
Home games-Avg/Game	3-14658	4-13706
Neutral site-Avg/Game	-	0-0

#### **Team Results**

Date	Opponent		Score	Att.			
12/04/2021	at Indiana	L	55-68	17222			
12/07/2021	Michigan	L	67-102	15426			
01/02/2022	Ohio St.	Lot	79-87	14478			
01/05/2022	at Michigan St.	L	67-79	14797			
01/08/2022	at Rutgers	L	65-93	8000			
01/11/2022	Illinois	L	71-81	14069			
01/14/2022	at Purdue	L	65-92	14804			

