# **GAME #18**

OPPONENT: AT NO. 7/5 PURDUE DATE: FRIDAY, JAN. 15 TIPOFF: 5:30 P.M. (CT) LOCATION: WEST LAFAYETTE, IND. ARENA: MACKEY ARENA (14,240)



# NEBRASKA BASKETBALL 2021-22 GAME NOTES

# **P**

GAME AT A GLANCE

Huskers Radio Network Play-by-Play: ......Kent Pavelka Analyst: ......Jake Muhleisen



HUSKERHOOPS



O HUSKERHOOPS

Analyst:..... Nick Bahe Also available on Fox Sports app

.Brandon Gaudin

# Last Matchup...... PUR 75, NEB 58 (2/23/21)

Series History:.....Purdue leads, 17-6

202I-22 SCHEDULE						
Date	RK	Opponent	TV/Online	Time		
Nov. 9	-/-	Western Illinois	B1G+	L, 74-75		
Nov. 12	-/-	Sam Houston	B1G+	W, 74-65		
Nov. 16	-/-	Creighton (Gavitt Games)	FS1	L, 69-77		
Nov. 19	-/-	Idaho State	B1G+	W, 78-60		
Nov. 21	-/-	Southern	ESPNU	W, 82-59		
Nov. 23	-/-	Tennessee State	B1G Network	W, 79-73		
Nov. 27	-/-	South Dakota	B1G+	W, 83-70		
Dec. 1	-/-	at NC State (B1G/ACC Challenge)	ESPNU	L, 100-104 (4OT)		
Dec. 4	-/RV	at Indiana *	B1G Network	L, 55-68		
Dec. 7	-/RV	Michigan *	ESPN2	L, 67-102		
Dec. 11	-/18	vs. Auburn (Holiday Hoopsgiving)	ESPN2	L, 68-99		
Dec. 19	-/-	Kansas State	B1G Network	L, 58-67		
Dec. 22	-/-	Kennesaw State	ESPNU	W, 88-74		
Jan. 2	-/13	Ohio State *	B1G Network	L, 79-87 (OT)		
Jan. 5	-/10	at Michigan State *	B1G Network	L, 67-79		
Jan. 8	-/-	at Rutgers *	B1G Network	L, 65-93		
Jan. 11	-/25	Illinois *	B1G Network	L, 71-81		
Jan. 14	-/7	at Purdue *	FS1	5:30 p.m.		
Jan. 17		Indiana *	B1G Network	5 p.m.		
Jan. 22		at Ohio State *	B1G Network	1:15/3:30 p.m.		
Jan. 25		Wisconsin *	B1G Network	8 p.m.		
Jan. 29		Rutgers *	B1G Network	5:30 p.m.		
Feb. 1		at Michigan *	B1G Network	8 p.m.		
Feb. 5		Northwestern *	B1G Network	Noon		
Feb. 9		Minnesota *	B1G Network	8 p.m.		
Feb. 13		at Iowa *	FS1	2 p.m.		
Feb. 18		Maryland *	B1G Network	8 p.m.		
Feb. 22		at Northwestern *	B1G Network	7 p.m.		
Feb. 25		lowa *	FS1	8 p.m.		
Feb. 28		at Penn State *	B1G Network	6 p.m.		
March 6		at Wisconsin *	B1G Network	1 p.m.		
March 9-13		at Big Ten Tournament		TBA		
*-Big Ten Conference Game; Home games are in red and bold; All times listed as central.						

# ON THE AIR

**HUSKERHOOPS** 

**Radio:** Friday's game will be carried on the Huskers Radio Network, including KLIN (1400 AM) in Lincoln, KXSP (590 AM) in Omaha and KRVN (880 AM) in Lexington and will also be available on Huskers.com and the Huskers app.

**TV/Online:** Friday's game will be televised on the FS1 with Brandon Gaudin and Nick Bahe on the call. It is also available on the web, mobile devices and connected TVs via the Fox Sports App.

# **HUSKERS BATTLE NO. 7 PURDUE**

Nebraska takes on its second ranked opponent in four days on Friday, as the Huskers travel to West Lafeyette, Ind., to take on the No. 7/5 (AP/Coaches) Purdue Boilermakers. Tipoff from Mackey Arena is slated for 5:30 p.m. (CT) and the matchup will be carried on FS1 and the Huskers Radio Network. Live video is also available on the Fox Sports app, while the Husker app will feature the Huskers Radio Network call.

Friday's matchup in West Lafayette marks the Huskers' first trip to Purdue since the 2018-19 season, as no current Husker has played in Mackey Arena.

The Huskers (6-11, 0-6 Big Ten) are looking for their first Big Ten win after battling with No. 25 Illinois but falling short in an 81-71 setback Tuesday evening. Nebraska had tied the game with 3:57 left after a pair of Bryce McGowens free throws, but Illinois responded with a decisive 12-2 spurt to pull away. It marked the second straight home game where NU had a chance to knock off a ranked opponent, but fell short in the final minutes.

McGowens continued his solid run, leading the Huskers with 19 points and adding six rebounds in a losing effort. McGowens, who is third nationally among all true freshmen in scoring at 15.9 points per game, has reached double figures in seven straight games dating back to Dec. 11. The 6-foot-7 guard from Pendleton, S.C. is also second on the team in both rebounding (5.5 rpg) and assists per game (1.7 apg).

McGowens was one of three Huskers in double figures against the Illini. Alonzo Verge had 14 points and a game-high nine assists, while Derrick Walker had 14 points and seven boards. Walker's efforts helped limit Kofi Cockburn to just 16 points on 18 shots, as the Illini center shot under 50 percent for just the second time in 2021-22.

The Huskers will need another big effort from Walker, as No. 7 Purdue (12-2, 2-2 Big Ten) has been off since a 74-67 win over Penn State on Saturday after Tuesday's matchup with Michigan was postponed due to COVID-19 protocols. Trevion Williams came off the bench for 21 points and nine rebounds at Penn State to lead four Boilermakers in double figures. The post combo of Williams and Zach Edey combine for more than 28 points and 16 rebounds per contest.

Friday's game continues a three-game, seven-day stretch, as NU returns home to face Indiana in a special MLK Day matchup. Tipoff is slated for 5 p.m.

Derrick Walker is averaging 13.6 points per game on 67 percent shooting over the Huskers' last five games. Walker has reached double figures in five straight games, the longest stretch of his

	2021-22 ROSTER AT A GLANCE										
No	Name	Pos.	Ht.	Wt.	Yr.	Hometown	GP/GS	MPG	PPG	RPG	APG
0	C.J. Wilcher	G	6-5	221	Fr.	Plainfield, N.J.	17/1	25.1	8.0	2.5	0.9
1	Alonzo Verge Jr.	G	6-3	164	Sr.	Chicago, Ill.	17/17	29.0	14.2	5.1	5.8
2	Trey McGowens	G	6-4	196	Jr.	Pendleton, S.C.	3/3	23.0	6.3	5.0	1.3
3	Quaran McPherson	G	6-3	199	Fr.	Queens, N.Y.	DNP				
4	Jackson Cronin	G	6-1	187	Fr.	Great Neck, N.Y.	8/0	1.1	0.0	0.1	0.0
5	Bryce McGowens	G	6-7	179	Fr.	Pendleton, S.C	17/17	33.5	15.9	5.5	1.7
10	Kobe Webster	G	6-0	176	Sr.	Indianapolis, Ind.	15/0	20.1	6.5	1.3	1.5
11	Lat Mayen	F	6-9	217	Jr.	Adelaide, Australia	16/16	21.9	4.8	3.7	0.8
12	Sam Hoiberg	G	6-0	183	Fr.	Lincoln, Neb.	DNP				
13	Derrick Walker Jr.	F	6-9	239	Jr.	Kansas City, Mo.	17/17	26.7	10.2	6.3	1.3
14	Trevor Lakes	F	6-8	220	Sr.	Lebanon, Ind.	8/0	8.9	1.5	0.9	0.3
15	Chris McGraw	G	6-0	176	So.	Columbus, Ohio	6/0	1.3	0.0	0.0	0.2
21	Jace Piatkowski	G	6-3	177	RFr.	Omaha, Neb.	DNP				
23	Keon Edwards	G	6-7	204	Fr.	Houston, Texas	12/5	6.9	0.6	0.8	0.2
30	Keisei Tominaga	G	6-2	178	So.	Moriyama Nagoya Aichi, Japan	17/9	21.4	7.9	1.5	0.7
32	Wilhelm Breidenbach	F	6-10	227	Fr.	Rancho Santa Margarita, Calif	10/0	15.7	3.7	2.7	0.6
33	Oleg Kojenets	F	7-0	223	Fr.	Kaunas, Lithuania	DNP				
35	Eduardo Andre	F	6-11	236	Fr.	London, England	15/0	11.1	3.5	3.4	0.3
45	Denim Dawson	G/F	6-6	185	Fr.	San Bernardino, Calif.	DNP				

# 2021-22 ROSTER AT A GLANCE

# 2021-22 NEBRASKA BASKETBALL ROSTER

No.	VL	Name	Pos.	Ht.	Wt.	Yr.	Hometown	Previous School	Twitter	Instagram
0		C.J. Wilcher	G	6-5	221	Fr.	Plainfield, N.J.	Xavier	@CJWilcher	cj_wilcher
1		Alonzo Verge Jr.	G	6-3	164	Sr.	Chicago, III.	Arizona State	@zo_verge1	
2	*	Trey McGowens	G	6-4	196	Jr.	Pendleton, S.C.	Pittsburgh	@Trey5mac_	trey.mac
3		Quaran McPherson	G	6-3	199	Fr.	Queens, N.Y.	Link Year [Mo.] School	@cbg_quaran	
4		Jackson Cronin	G	6-1	187	Fr.	Great Neck, N.Y.	North	@jackson_cronin	jacksoncronin_
5		Bryce McGowens	G	6-7	179	Fr.	Pendleton, S.C	Legacy Early College	@BryceMcgowens5	bryce.mcgowens
10	*	Kobe Webster	G	6-0	176	Sr.	Indianapolis, Ind.	Western Illinois	@k10webster	k10webster
11	*	Lat Mayen	F	6-9	217	Jr.	Adelaide, Australia	Chipola (Fla.) College	@lattmayen	
12		Sam Hoiberg	G	6-0	183	Fr.	Lincoln, Neb.	Pius X	@samhoiberg	samhoiberg
13	*	Derrick Walker Jr.	F	6-9	239	Jr.	Kansas City, Mo.	Tennessee	@derric_k	derric_k
14	*	Trevor Lakes	F	6-8	220	Sr.	Lebanon, Ind.	Indianapolis	@T_lakes14	tlakes14
15		Chris McGraw	G	6-0	176	So.	Columbus, Ohio	Otterbein	@chrismcgraw14	chrismcgraw14
21	**	Jace Piatkowski	G	6-3	177	RFr.	Omaha, Neb.	Elkhorn South	@jacepiatkowski6	jacepiatkowski
23		Keon Edwards	G	6-7	204	Fr.	Houston, Texas	DePaul	@KeonEdwards	kce35
30		Keisei Tominaga	G	6-2	178	So.	Moriyama Nagoya Aichi, Japan	Ranger (Texas) College	@KeiseiTominaga	keisei.kbz30
32		Wilhelm Breidenbach	F	6-10	227	Fr.	Rancho Santa Margarita, Calif.	Mater Dei	@wilhelmd13	wil.helm
33		Oleg Kojenets	F	7-0	223	Fr.	Kaunas, Lithuania	Western Reserve (Ohio) Academy		
35	*	Eduardo Andre	F	6-11	236	Fr.	London, England	AZ Compass Prep	@EastLDNAndre	andreswrld
45		Denim Dawson	G/F	6-6	185	Fr.	San Bernardino, Calif.	Southern California Academy	@D2dawsonn	ddeenim

# 2021-22 NEBRASKA BASKETBALL COACHING STAFF

#### Head Coach

Fred Hoiberg, third season (Iowa State, 1995)

#### Assistant Coaches

Matt Abdelmassih, second season (St. John's, 2007) Armon Gates, third season (Kent State, 2006) Nate Loenser, first season (Iowa State, 2002)

#### Special Assistant to the Head Coach

Doc Sadler, first season as special assistant, ninth season overall (Arkansas, 1982)

#### Support Staff

Director of Men's Basketball Strength & Conditioning: Video Coordinator: Director of Basketball Operations: Assistant Director of Basketball Operations: Director of Player Development: Recruiting Coordinator: Graduate Manager: Graduate Manager: Athletic Trainer: Team Nutritionist: Sports Psychologist: NAPL Director: Equipment Manager: Kurt Joseph Matt Holt Luca Virgilio Sheryl Burbach Bertram "Buzzy" Caruthers Athan Katsantonis Hallice Cooke Keenan Holdman R.J. Pietig Jake Blattner Brett Woods Chris Bach Pat Norris

# **PRONUNCIATION GUIDE**

Name	Pronunciation
Matt Abdelmassih	Abdel-massey
Wilheim Breidenbach	bride-en-bock
Athen Katsatonis	kat-san-to-nis
Oleg Kojenets	Oh-leg Co-yah-net
Nate Loenser	Len-zer
Lat Mayen	Latt [rhymes w/ Matt] MAY-en
Quaran McPherson	kr-aan
Jace Piatkowski	Pie-it-COW-ski
Keisei Tominaga	Kay-say Toe-may-nawga
C.J. Wilcher	WILL-chur

# HUSKERS RADIO NETWORK



#### **KENT PAVELKA**

- Is in his 35th season of calling Husker men's basketball
- Called NU basketball for two stretches from 1974-1996 before returning to play-by-play duties full time in 2006-07
- Called his 1,000th Husker basketball game in 2018-19
  Six-time Nebraska Sportscaster of the Year who was inducted
- into the Nebraska Broadcasters Hall of Fame in 2019



# JAKE MUHLEISEN

- Is in his fourth season as full-time color analyst after serving in a part-time basis for five seasons
- Was a four-year starter at guard for Nebraska from 2002-05
- Three-year team captain and started 98 games in his career
- Served as a graduate assistant at Creighton from 2005-07

City	Station	Frequency
Ainsworth	.KBRB-AM	1400
Alliance	. KCOW-AM	1400
Beatrice	. KWBE-AM	1450
Broken Bow	. KBBN-FM	95.3
Chadron	. KCSR-AM	610
Columbus	. KJSK-AM	900
Cozad	. KAMI-AM	
Fairbury	. KGMT-AM	
Falls City	.KTNC-AM	1230
Fremont	. KFMT-FM	
Grand Island	.KRGI-AM	1430
Hastings	.KHAS-AM	
Hastings	. KLIQ-FM	94.5
Holdrege	. KUVR-AM	
Imperial	. KADL-FM	
Kearney	.KGFW-AM	1340
Lexington	. KRVN-AM	
Lincoln	. KLIN-AM	
Lincoln	. KLIN-FM	
McCook	.KSWN-FM	93.9

McCook	. KZMC-FM	
City	Station	Frequency
Nebraska City	.KNCY-AM	
Norfolk	.KNEN-FM	94.7
North Platte	. KODY-AM	
Omaha	. KXSP-AM	
Omaha	. KXSP-AM	
Scottsbluff	.KNEB-AM	
Scottsbluff	.KNEB-FM	
Sidney	.KSID-AM	
Sioux City, Iowa	.KSEZ-FM	97.9
Superior	.KRFS-AM	
Superior	.KRFS-FM	
Valentine	.KVSH-AM	
West Point	.KTIC-AM	

Also available nationwide on Huskers.com and the Huskers App. Inside Pinnacle Bank Arena, fans can listen on 87.7 FM.

# PROBABLE STARTERS VS. PURDUE (BASED OFF LAST GAME)



# #1 ALONZO VERGE JR. | G | SR. | 6-4 | 164 | CHICAGO, ILL.

# 2021-22 Averages: PPG: 14.2 | RPG: 5.1 | APG: 5.8 | SPG: 1.5

Worth Noting: Grad transfer leads B1G in assists and sixth in steals...Team-high four double-doubles... Totaled 14 points and nine assists against No. 25 Illinois...Had 16 points and a career-high 12 assists vs. Kennesaw State....Led NU with 31 points and eight caroms vs. Michigan...Nearly posted a triple-double at NC State with 25 points, 11 assists and nine boards....Averaged 14.0 ppg, 3.8 apg and 3.9 rpg per game at ASU in 2020-21...Was among the Pac-12 leaders in scoring (15th), assists (seventh) and assistto-turnover ratio (sixth) in 2020-21...Pac-12 Sixth Man of the Year in 2019-20, averaging 14.6 points per game, including a 43-point performance vs. Saint Mary's.

Career Bests (includes ASU): Pts: 43 | Reb: 13 | Ast: 12 | Stl: 4 (4x) | Bl: 2

# #5 BRYCE MCGOWENS | G | FR. | 6-7 | 179 | PENDLETON, S.C.

# 2021-22 Averages: PPG: 15.9 | RPG: 5.6 | APG: 1.7

Worth Noting: Five-star recruit who leads Big Ten freshmen in scoring and is second in rebounding... Three-time B1G Freshman of the Week...Totaled 19 points and six rebounds vs. No. 25 Illinois...Had 18 points and five rebounds vs. No. 13 OSU...Had 24 points and nine rebounds at NC State, his fourth 20-point game of 2021-22...Collected first double-double with 18 points, 11 caroms vs. Southern...Scored a career-high 29 points vs. Sam Houston...Totaled 2,341 points in high school...Played in the 2021 Allen Iverson Classic and was chosen for the Jordan Brand Classic...Averaged 21.6 points, 4.7 rebounds and 3.1 assists for Legacy Early College in 2020-21...South Carolina Player of the Year by Gatorade and Max Preps.

Career Bests: Pts: 29 | Reb: 11 | Ast: 4 (4x) | Stl: 2 (3x)



# #30 KEISEI TOMINAGA | G | SO. | 6-2 | 178 | MORIYAMA NAGOYA AICHI, JAPAN

# 2021-22 Averages: PPG: 7.9 | RPG: 1.5

Worth Noting: Junior college transfer who has six double-figure games in 2021-22..Tallied eight points and two boards vs. No. 25 Illinois...Led NU with 18 points against Kennesaw State....Had 16 points, including five 3-pointers, in the 4OT loss at NC State...Scored a career-high 23 points on 8-of-11 shooting in 22 minutes against South Dakota...Played in the Tokyo Olympics in 3x3 Basketball, helping Japan to the medal round as he was third in scoring despite being the youngest player in the field...Spent two seasons at Ranger (Texas) College, totaling 198 3-pointers in that span...Averaged 16.3 ppg at Ranger College, helping the school to the NJCAA semifinals in 2021.

Career Bests: Pts: 23 | Reb: 4 | Ast: 2 (2sx) | Stl: 3 (2x)



### #11 LAT MAYEN | F | JR. | 6-9 | 217 | ADELAIDE, AUSTRALIA

# 2021-22 Averages: PPG: 4.8 | RPG: 3.7

Worth Noting: Second-year starter...Finished with six points and six boards vs. No. 25 Illinois....Tallied eight points and tied a season high with seven rebounds vs. No. 13 OSU...Had six points and seven boards vs. No. 18 Auburn...Had a season-high nine points along with five boards in 21 minutes vs. Creighton...Started all 27 games in 2020-21, averaging 8.6 points and 4.5 rebounds per game...Posted first career double-double at No. 5 lowa with 14 points and 13 boards...Had a career-high 25 points on 9-of-11 shooting (including 5-of-7 from 3) against Rutgers...Rated the No. 18 JUCO player in 2020 class by JUCORecruiting.com...Averaged 11.8 points and 8.4 boards per game at Chipola...Began career at TCU, where he played in 17 games in 2018-19.

Career Bests (includes TCU): Pts: 25 | Reb: 13 | Ast: 4 | Stl: 2



# #13 DERRICK WALKER | F | JR. | 6-9 | 239 | KANSAS CITY, MO.

# 2021-22 Averages: PPG: 10.2 | RPG: 6.3 | BPG: 1.2 | APG: 1.3 | SPG: 1.1

Worth Noting: Second-year starter who is shooting 74% from the field and posting career numbers across the board...Finished with 14 points and seven boards vs. No. 25 Illinois...Matched career high with 16 points on 8-of-9 shooting at No. 10 MSU...Posted 15 points, 10 rebounds and four steals vs. No. 13 Ohio State...Also had double-doubles vs. No. 18 Auburn (10 pts., 10 reb.) and at NC State (12 pts., 13 reb.)...Started NU's final 16 games of 2020-21, averaging 5.9 ppg...Played in 30 games at Tennessee in 2018-19 as the Volunteers reached the NCAA Sweet 16...Helped Volunteers to an SEC title in 2017-18... Played at Sunrise Christian..MOKAN Elite AAU teamamtes with Trae Young and Michael Porter Jr.

Career Bests (includes Tennessee): Pts: 16 (2x) | Reb: 13 | Ast: 6 | Bl: 3 | St: 4

THE UNIVERSITY OF NEBRASKA-LINCOLN CURRENTLY REQUIRES A FACE **COVERING IN ALL INDOOR SPACES.** 



# ASSOCIATED PRESS (JAN. 10)

AUC				
No	Team (1st)	Record	Points	Prev.
1	Baylor (61)	15-0	1,525	1
2	Gonzaga	12-2	1,440	4
3	UCLA	10-1	1,376	5
4	Auburn	14-1	1,193	9
5	USC	13-0	1,152	7
6	Arizona	12-1	1,144	8
7	Purdue	13-2	1,139	3
8	Duke	12-2	1,130	2
9	Kansas	12-2	1,031	6
10	Michigan State	13-2	1,011	10
11	Houston	14-2	949	12
12	LSU	14-1	889	21
13	Wisconsin	13-2	784	23
14	Villanova	11-4	682	19
15	Iowa State	13-2	648	11
16	Ohio State	10-3	510	13
17	Xavier	12-2	453	22
18	Kentucky	12-3	438	16
19	Texas Tech	11-3	373	25
20	Seton Hall	11-3	342	24
21	Texas	12-3	282	14
22	Tennessee	10-4	277	18
23	Providence	14-2	250	16
24	Alabama	11-4	237	15
25	Illinois	11-3	208	NR

Others receiving votes: Oklahoma 122, Loyola Chicago 96, Miami (FL) 65, West Virginia 20, Connecticut 17, Indiana 12, Colorado State 10, San Diego State 9, Davidson 5, BYU 2, Iowa 2, San Francisco 2

# USA TODAY COACHES (JAN. 10)

			11.10/	
No	Team (1st)	Record	Points	Prev.
1	Baylor (32)	15-0	800	1
2	Gonzaga	12-2	735	4
3	UCLA	10-1	702	5
4	Auburn	14-1	615	9
5	Purdue	13-2	606	3
6	Arizona	12-1	601	7
7	USC	13-0	595	8
8	Duke	12-2	590	2
9	Michigan State	13-2	558	10
10	Kansas	12-2	553	6
11	Houston	14-2	431	14
12	Louisiana State	14-1	399	21
13	Wisconsin	13-2	391	23
14	Villanova	11-4	380	15
15	Ohio State	10-3	312	12
16	Iowa State	13-2	305	11
17	Kentucky	12-3	272	13
18	Seton Hall	11-3	219	22
19	Texas Tech	11-3	210	25
20	Providence	14-2	191	17
21	Xavier	12-2	190	24
22	Texas	12-3	154	16
23	Tennessee	10-4	131	18
24	Illinois	11-3	108	NR
25	Alabama	11-4	105	20

Others receiving votes: Miami (Fla.) 75; Colorado St. 64; Oklahoma 39; Loyola-Chicago 34; Connecticut 13; Indiana 6; Davidson 6; Brigham Young 5; West Virginia 4; Belmont 1.

**3 | NEBRASKA BASKETBALL AT PURDUE** 

# **NEBRASKA BASKETBALL**

NATIONAL POLLS

**BIG TEN STANDINGS (AS OF JAN, 12)** 

Team	B1G	Pct.	Overall	Pct.
Michigan State	5-0	1.000	14-2	0.875
Illinois	5-0	1.000	12-3	0.800
Wisconsin	4-1	0.800	13-2	0.867
Ohio State	4-1	0.800	10-3	0.769
Indiana	3-2	0.600	12-3	0.800
Rutgers	3-2	0.600	9-6	0.600
Penn State	3-3	0.500	8-6	0.571
Purdue	2-2	0.500	13-2	0.867
Michigan	1-2	0.333	7-6	0.538
lowa	1-3	0.250	11-4	0.733
Minnesota	1-4	0.200	10-4	0.714
Northwestern	1-4	0.200	8-6	0.571
Maryland	1-4	0.200	9-7	0.563
Nebraska	0-6	0.000	6-11	0.353

#### Upcoming Schedule/Results

Date	Matchup or Result	Time
Jan. 8	* Purdue 74, Penn State 67	
	* Rutgers 93, Nebraska 65	
	Michigan State at Michigan	ppd.
Jan. 9	* Indiana 73, Minnesota 60	
	* Maryland 69, Wisconsin 70	
	*Ohio State 95, Northwestern 87	
Jan. 11	* Rutgers 49, Penn State 66	
	* Illinois 81, Nebraska 71	
	Purdue at Michigan	ppd.
Jan. 12	* Michigan State 71, Minnesota 69	
	* Maryland 94, Northwestern 87	
Jan. 13	Ohio State at Wisconsin	6 p.m.
	Indiana at Iowa	8 p.m.
Jan. 14	Nebraska at Purdue	5:30 p.m.
	Michigan at Illinois	8 p.m.
Jan. 15	Northwestern at Michigan State	11 a.m.
	Rutgers at Maryland	1 p.m.
Jan. 16	Penn State at Ohio State	ТВА
	Iowa at Minnesota	TBA
Jan. 17	Purdue at Illinois	11 a.m.
Jdii. 17	Indiana at Nebraska	5 p.m.
	indiana at Neuraska	5 p.m.

Nebraska Cornhuskers 2021-22 Team Statistics (Record: 6-10, 0-5) Category Nebraska OPP 1257 1333 SCORING Points per game 73.9 78.4 Scoring margin -4.5 FIELD GOALS-ATT 450-1040 483-1106 Field goal pct .433 .437 119-411 168-462 **3 POINT FG-ATT** 3-point FG pct .290 .364 3-pt FG made per game 7.0 9.9 FREE THROWS-ATT 238-331 199-291 Free throw pct .719 .684 F-Throws made per game 14.0 11.7 REBOUNDS 584 738 34.4 Rebounds per game 43.4 Rebounding margin -9.0 256 ASSISTS 230 Assists per game 13.5 15.1 TURNOVERS 214 266 Turnovers per game 12.6 15.6 Turnover margin +3.0 Assist/turnover ratio 1.1 1.0 STEALS 135 124 Steals per game 7.9 7.3 BLOCKS 51 59 Blocks per game 3.0 3.5

# ABOUT PURDUE

Purdue comes into the week as the highest of the five ranked Big Ten teams, as the Boilermakers are 12-2 and ranked seventh in the country. Matt Painter is in his 17th season at Purdue and has guided the Boilermakers to NCAA appearances in six of the last seven seasons (no NCAA Tournament in 2019-20 because of COVID). Purdue returned all five starters and all but one letterwinner from a team that went 18-10 before being upset in the first round of the NCAA Tournament. In 2021-22, Purdue started the year 8-0 including wins over North Carolina, Villanova, Florida State and Iowa to move to No. 1 in the AP poll. The Boilermakers lost at the buzzer against Rutgers than rattled off four straight wins before dropping a 74-69 game to nationally ranked Wisconsin.

Purdue features three players on the midseason Wooden Award Watch list in Jaden Ivey, Zach Edey and Trevion Williams. Ivey leads Purdue with 16.2 points per game while shooting 50 percent from the floor and 44 percent from 3-point range. Edey is averaging 14.9 ppg on 71 percent shooting and 7.4 rpg, while Williams is at 13.5 ppg and a team-high 8.8 rpg. Sasha Stefanovic is the fourth Purdue player in double figures, as he averages 11.3 ppg while shooting 42 percent from 3-point range.

Series History: Friday's game between the Huskers and Purdue will be the 24th all-time meeting between the two programs in a series that dates back to 1947. Purdue holds a 17-6 lead in the all-time series, including a 11-4 mark (10-3 in regular season; 1-1 in Big Ten Tournament) since Nebraska joined the Big Ten in 2011-12. Nebraska's last win over Purdue in 2019 featured the first triple-double in

# BY THE NUMBERS

Purdue Boilermakers

	Purdue Boilermakers						
2021-22 Team Statistics (Recor							
Category	Purdue	OPP					
Scoring	1277	999					
Points per game	85.1	66.6					
Scoring margin	+18.5	-					
Field goals-att	445-878	372-908					
Field goal pct	.507	.410					
3 point fg-att	149-365	127-394					
3-point FG pct	.408	.322					
3-pt FG made per game	15.9	8.5					
Free throws-att	238-327	128-186					
Free throw pct	.728	.688					
F-Throws made per game	15.9	8.5					
Rebounds	612	419					
Rebounds per game	40.8	27.9					
Rebounding margin	+12.9	-					
Assists	278	194					
Assists per game	18.5	12.9					
Turnovers	178	160					
Turnovers per game	11.9	10.7					
Turnover margin	-1.2	-					
Assist/turnover ratio	1.6	1.2					
Steals	81	80					
Steals per game	5.4	5.3					
Blocks	58	30					
Blocks per game	3.9	2.0					

# SERIES AT A GLANCE

All-time: Purdue leads 17-6

- In Lincoln: Purdue leads 7-5
- At Pinnacle Bank Arena: Tied 3-3
- In West Lafayette: Purdue leads 9-0 Mackey Arena: Purdue leads 7-0
- In Big Ten Conference games: Purdue leads 10-3
- In Big Ten Tournament games: Tied 1-1

#### Husker-Boilermaker Superlatives

• Most consecutive wins (year ended): Nebraska 1 (1956, 1964, 2013, 2014, 2017, 2019); Purdue 5 (1978-2013)

• Most points scored: Nebraska, 96, at Lincoln, Neb., Dec. 5.

1964; Purdue, 89, at West Lafayette, Jan. 30, 2016

• Highest combined score: 181, Nebraska, 96, Purdue, 85, at Lincoln, Neb., Dec. 5, 1964

• Biggest winning margin: Nebraska, 19, at Lincoln, Neb., Feb. 23, 2014; Purdue, 22, at West Lafayette, Ind., Dec. 11, 1979

# SERIES HISTORY (BIG TEN ERA)

SERIES HISTORT (DIG TEINERA)						
Date	Site	Rankings	Result	Neb.	PUR	
2-22-12	А	-/-	L	65	83	
3-8-12	Ν	-/-	L	61	79	
1-16-13	Н	-/-	L	56	65	
3-15-13	Ν	-/-	W	57	55	
1-12-14	А	-/-	L	64	70	
2-23-14	Н	-/-	W	76	57	
2-15-15	А	-/-	L	54	66	
1-30-16	А	-/21	L	74	89	
3-1-16	Н	-/15	L	62	81	
1-29-17	Н	-/20	W	83	80	
1-6-18	А	-/13	L	62	74	
2-9-19	А	-/15	L	62	81	
2-23-19	Н	-/15	L	72	75	
12-15-19	Н	-/-	W	70	56	
2-21-19	Н	-/	L	58	75	

school school history by Cam Mack. The Huskers are looking for their first-ever win in West Lafayette.

Last meeting: Purdue used a 19-4 second-half run en route to a 75-58 win on Feb. 21, 2021. NU led 49-46 after Teddy Allen's jumper with 13:14 left, but Purdue took control over the next six minutes as Sasha Stefanovic had eight of his 14 points off the bench, including a pair of 3-pointers in an 8-0 run, which stretched the Purdue lead from six to 14 with 6:50 remaining. The Huskers pulled to within 67-57 with 4:19 left, but Stefanovic hit a pair of 3-pointers to keep NU at bay.

Jaden Ivey paced the Boilermakers with 15 points, while Brandon Newman added 10 points and seven rebounds. Shamiel Stevenson led the Huskers with 10 points off the bench, as the Husker reserves combined for 37 points. Thorir Thorbjarnarson, Kobe Webster and Trey McGowens had nine points each.

# **CAREER TOTALS VS. PURDUE**

Player	GP-GS	Min-Avg	FG-FGA	Pct	3FG-FGA	Pct	FT-FTA	Pct	Off	Def	Tot	Avg	PF	Α	то	Blk	Stl	Pts	Avg
Mayen	1-1	18-18.0	2-7	286	0-4	.000	0-0	.000	0	3	3	3.0	2	0	1	0	0	4	4.0
Walker	1-1	15-15.0	0-0	.000	0-0	.000	0-0	.000	1	2	3	3.0	4	1	2	1	1	0	0.0
T McGowens	5 1-1	31-31.0	3-5	.600	2-2	1.000	1-2	.500	0	2	2	2.0	1	3	2	0	0	9	9.0
Andre	1-1	5-5.0	1-3	.333	0-0	.000	0-2	.000	1	0	1	1.0	2	0	0	0	0	2	2.0
Webster	1-1	25-25.0	3-11	.272	3-8	.375	0-0	.000	0	1	1	0.0	0	1	0	0	0	9	9.0
Lakes	1-1	3-3.0	0-1	.000	0-1	.000	0-0	.000	0	0	0	0.0	0	0	0	0	0	0	0.0
Piatkowski	1-1	1-1.0	0-0	.000	0-0	.000	0-0	.000	0	0	0	0.0	0	0	0	0	0	0	0.0

#### 2021-22 Stats Purdue Probable Starters No. Name Pos. Yr. Ht. G/GS PPG RPG Other Isaiah Thompson 5.9 1.3 .478 3Pt. Pct. 11 G Jr. 6-1 15/14 .600 FG Pct. 0 Mason Gillis F 6-6 11/37.5 So. 3.1 55 Sasha Stefanovic G 15/15 11.3 4.0 apg Sr. 6-5 2.3 23 Jaden Ivev G 6-4 15/15 16.2 5.1 So. 3.0 apg 15 Zach Edey С So. 7-4 15/11 14.9 7.4 .706 FG Pct.

# LAST TIME OUT

Nebraska stood toe-to-toe with No. 25 Illinois, but the Fighting Illini used a 12-2 run in the final four minutes to stave off the Huskers, 81-71 at Pinnacle Bank Arena on Jan. 11

In a tightly contest battle, neither team led by more than five in the second half until the final stretch after Nebraska pulled even at 65-all on a pair of Bryce McGowens' free throws with 3:57 left. Coleman Hawkins' offensive putback started a decisive 7-0 run, as the Illini took a 72-65 lead on a 3-pointer from Da'Monte Williams with 2:20 left. NU pulled to within five at 72-67 on a pair of Alonzo Verge Jr. free throws, but Illinois ran off five straight, including a 3-pointer from Trent Frazier, who led all scorers with 29 points.

Frazier's 29 led three Illini (12-5, 5-0) in double figures, while Kofi Cockburn (16) and Jacob Grandison (12) also finished in double figures as Illinois won for the 10th time in the last 11 contests.

McGowens paced three Huskers (6-11, 0-6) with 19

points and six rebounds. Verge and Derrick Walker each added 14 points. Walker added seven rebounds while Verge tallied nine assists. The Huskers shot 45.8 percent from the field (25-59) and were 6-for-12 from the threepoint range (50 percent).

# **WORTH NOTING**

• Nebraska faces its fourth ranked opponent in the last five games on Friday, as the Huskers will be looking for not only their first-ever win in West Lafayette, but their first top-10 road win since a 60-51 win over No. 9 Michigan State on Feb. 16, 2014. That is one of three top-10 road wins in program history (also at No. 7 Iowa State in 1996-97; at No. 1 Missouri in 1981-82).

• The Huskers are 2-11 all-time against teams ranked seventh in the AP poll with the wins coming at Iowa State (2/22/97) and against Duquesne (12/9/69).

• Derrick Walker Jr. is one of only seven players nationally averaging double figures while shooting at least 70 percent from the field as of Jan. 12.

Walker is shooting 73.5 percent from the field this season and has shot 50 percent or better in 13 of the last 14 games dating back to Nov. 19. The only game he didn't shoot 50 percent was against Michigan when he didn't attempt a field goal in a season-low 18 minutes of work.

 Alonzo Verge Jr. enters Friday's game at Purdue with 971 points at the college level and needs only 29 to reach 1,000 for his career. Verge has averaged 14.3 ppg in his two-plus seasons at the college level. When he reaches 1,000 career points, Verge would be the fourth current Husker to reach that plateau, joining Kobe Webster, Trey McGowens and Trevor Lakes.

Alonzo Verge's three games with 10+ assists tie for fourth nationally, and matches the most by any power conference player in 2021-22 (also Kentucky's Sahvir Wheeler and Kansas State's Marquis Nowell) as of Jan. 12. Verge never had 10+ assists in his two seasons at Arizona State.

# **POSTGAME NOTES VS. ILLINOIS**

•-Bryce McGowens reached double figures for the seventh straight game with a team-high 19 points. He went 6-of-7 from the line and is now 18-of-19 from the charity stripe the last four games.

\*-Derrick Walker Jr. finished with 14 points, his fifth straight game in double figures. It matches the longest stretch of his career (also Nov. 19-Dec.1). Walker added seven rebounds and help limit Kofi Cockburn to just 16 points on 8-of-18 shooting. It marked just the second time this year that Cockburn was held under 50 percent shooting in a game. He had scored 20 or more in Illinois' last four games.

\*-Alonzo Verge nearly posted his fifth double-double of the year with 14 points and nine assists. It marked the fifth time he has had at least seven assists in a game. •-NU's four steals tied its lowest total on the season. The Huskers entered Tuesday leading the Big Ten in steals. •-Nebraska went 6-of-12 from 3-point range, while the 12 attempts was a season low.

Nebraska fell to 0-4 against ranked teams this season.

NCAA PLAYERS WITH 10.0 PPG/70%

School

Purdue

Nebraska

Cal Baptist

Penn State

Miami (OH)

Norfolk State

**CAREER 1.000-POINT SCORERS** 

Player ..... Career Points

Kobe Webster .....1,731

Trey McGowens ......1,071

Trevor Lakes.....1,036

FG Pct. PPG

10.2

14.9

12.9

12.3

11.1

11.3

10.1

.735

.710

.720

.710

.701

.756

.725

SHOOTING

**Derrick Walker** 

Ryan Kalkbrenner Creighton

Plaver

Zach Edey

Daniel Akin

John Harrar

Kris Bankston

Precious Ayah

1	<b>D</b>	)_1(	DIN	INΛ	CL	FRΔ	NK A	DENA	CROWD	9

NEBRASKA BASKETBALL

No.	Attend.	Opponent	Date
1.	15,998	Wisconsin	March 9, 2014
2.	15,991	Penn State	Feb. 25, 2018
3.	15,987	Tennessee-Martin	Nov. 28, 2014
4.	15,978	Northwestern	March 1, 2014
5.	15,952	lowa	Jan. 27, 2018
6.	15,950	Creighton	Dec. 8, 2018
7.	15,949	Arkansas State	Dec. 14, 2013
8.	15,946	South Dakota State	Nov. 15, 2019
9	15,945	Minnesota	Jan. 26, 2014
10.	15,939	Creighton	Nov. 16, 2021

# **RECORD AT PINNACLE BANK ARENA**

Season	Wins	Losses	Pct.
2013-14	15	1	.938
2014-15	10	6	.625
2015-16	10	8	.556
2016-17	8	8	.500
2017-18	16	1	.941
2018-19	13	5	.722
2019-20	5	11	.313
2020-21	6	9	.400
2021-22	6	6	.500
Totals	89	55	.618

# **2021-22 MISC. STATS**

# **TEAM LEADERS**

Double-Figure Scoring Games: ...... Verge-13; B. McGowens-13; Walker-10; Wilcher-7; Tominaga-6; Webster-2; Andre-1

10+ Rebounding Games:	. Walker-3; Verge-1; B. McGowens-1
10+ Assist Games:	Verge-3
Double-Doubles:	. Verge-4; Walker-3; B. McGowens-1
Triple-Doubles:	None
20-Point Games: B. McGowens	s-4; Verge-4; Webster-1; Tominaga-1
30-Point Games:	Verge-1
40-Point Games:	None

Games Leading NU in Scoring:\* ......Verge-6; B. McGowens-6; Webster-1; Walker-2; Tominaga-2; Wilcher-1

Games Leading NU in Rebounding:\* .... B. McGowens-7; Walker-8 Verge-6; T. McGowens-1; Mayen-2; Webster-1

- Games Leading NU in Assists:\*..... Wilcher-1; B. McGowens-1; Walker-1
- Games Leading NU in Blocks\* ..... .....Walker-13: Maven-4 B. McGowens-4; Breidenbach-2; Verge-2; Wilcher-1; Andre-3; Lakes-1
- Games Leading NU in Steals ...... Verge-7; Wilcher-3; Webster-4; T. McGowens-1; Tominaga-3; B. McGowens-4; Breidenbach-2; Walker-5; Andre-4

# **HUSKER DOUBLE-DOUBLES IN 2021-22**

Player	Opponent	Double-Double
McGowens	Southern	18 pts./11 reb.
Verge	at NC State	25 pts/11 asst.*
Verge	Tennessee St.	18 pts./10 asst.
Verge	Western Illinois	26 pts./13 reb.
Verge	Kennesaw State	16 pts./12 asst.
Walker	at NC State	12 pts./13 reb.
Walker	vs. No. 18 Auburn	10 pts./10 reb.
Walker	vs. No. 13 Ohio State	15 pts./10 reb.
*-Verge was or	e rebound shy of a triple double	

# 2021-22 MBB QUICK FACTS

# UNIVERSITY INFO

Location	Lincoln, Neb.
	,
Founded	
Enrollment	
Nickname	Cornhuskers, Huskers
Colors	Scarlet & Cream
Affiliation	NCAA Division I
Conference	Big Ten Conference
Home Arena	Pinnacle Bank Arena
Capacity/Year Opened	
Chancellor	Ronnie Green
Faculty Rep	Scott M. Fuess Jr.
Vice Chancellor, Director	of Athletics Trev Alberts
Athletic Dept. Phone	(402) 472-4224
Assistant A.D./Ticketing	Holly Adam
Ticket Office Phone	.(402) 472-3111 or 1-800-8BIGRED
Website	Huskers.com

# **BASKETBALL HISTORY**

First year of basketball	1896-97
Regular-season conference titles (last)	7 (1950)
Postseason conference titles (last)	1 (1994)
All-time postseason appearances	
All-time postseason record	
NCAA Appearances (last)	7 (2014)
NIT Appearances (last)	19 (2019)

# **BASKETBALL STAFF**

Head Coach Fred Hoiberg
Alma Mater (Year) Iowa State (1995)
Record at Nebraska 20-56 (3rd season)
Overall Coaching Record 135-112 (8th season)
Assistant Coaches Matt Abdelmassih (3rd season)
Armon Gates (4th season)
Nate Loenser (1st season)
Special Assistant to the Head Coach Doc Sadler (3rd season)
Director of Men's Basketball
Strength & ConditioningKurt Joseph
Director of OperationsLuca Virgilio
Asst. Director of Operations Sheryl Burbach
Video Coordinator Matt Holt
Director of Player Development Bertram "Buzzy" Caruthers
Recruiting Coordinator Athan Katsantonis
NAPL DirectorChris Bach
Sports Psychologist Brett Woods
Graduate ManagersHallice Cooke & Keenan Holdman
Assistant Athletic Trainer R.J. Pietig
Equipment Manager Pat Norris

# 2021-22 TEAM INFORMATION

Head Coach	Fred Hoiberg
2020-21 Record	7-20 (6-9 H, 1-10 A, 0-1 N)
Big Ten Record (Finish)	
Big Ten Championship	0-1; lost to Penn State, 66-72
Postseason	None
Starters Returning/Lost	
Lettermen Returning/Lost	7/7
Scholarship Newcomers	

# **COMMUNICATIONS INFORMATION**

Associate A.D./Communications	Keith Mann
Office Phone	(402) 472-2263
Sr. Assoc. Director/MBB Contact	Shamus McKnight
Office/Cell Phone(402)	472-7772/ (402) 540-0268
E-Mail	smcknight@huskers.com
Press Row Phone	(402) 904-5925
Communications Mailing Address	P.O. Box 880123,
	ve, Lincoln, NE 68588-0123

## MEDIA WEBSITE

Media can access Nebraska's media site for headshots, press conference video and more.

Huskers.com/media

• Friday's game is a homecoming for Kobe Webster, who grew up in Indianapolis. Webster has come off the bench this season and is averaging 6.5 points and 1.5 assists per game while shooting 36 percent from 3-point range. Nebraska's other Indiana native is Trevor Lakes, but he is currently out because of an injury.

• Nebraska Head Coach Fred Hoiberg began his professional career in Indiana as he was a second-round draft pick of the Indiana Pacers in 1995 and played four seasons with the Pacers (1995-96 to 1998-99).

• The Huskers will be looking for their first road win in Mackey Arena, which is one of two Big Ten road venues where NU has never won since joining the confernece in 2011-12 (also Michigan's Crisler Center).

 Nebraska is starting to find its shot from 3-point range, as the Huskers are 42-of-105 (.400) in the last five games dating back to Dec. 22. In the previous five games, NU shot just 21 percent from beyond the arc.

• Nebraska's 15 3-pointers against Kennesaw State on Dec. 22, were not only a season high, but marked just the sixth time since 1990 that Nebraska hit at least 15 3-pointers in a game. It was NU's highest total since Nov. 6, 2018.

• Nebraska players have combined for eight double-doubles (Verge-4; Walker-3; B. McGowens-1) in 17 games this season after just having three in 2020-21. The last time NU had 10

MOS	T 3-POINTERS BY NU	SINCE 1990
No.	Opponent	Year
18	Kansas	Feb. 24, 2002
16	North Carolina A&T	Dec. 19, 2005
15	Kennesaw State	Dec. 22, 2021
15	at Texas	Jan. 19, 2002
15	Mississippi Valley State	Nov. 6, 2018
15	vs. Miami	Dec. 30, 2006

NCAA TRUE FRESHMAN

Paolo Banchero, Duke

3. Bryce McGowens, Nebraska

2. Jabari Smith, Auburn

No. Name, School

Name

Joe McCray

Dave Hoppen

**Five Players** 

Bryce McGowens

Jerry Fort

1.

No.

1.

2.

3.

4.

5.

Year

2021-22 (NEB)

2020-21 (NEB)

2019-20 (NEB)

2014-15 (ISU)

2013-14 (ISU)

**UNDER HOIBERG** 

2010-11 Diante Garrett (ISU)

2013-14 Deandre Kane (ISU)

2021-22 Alonzo Verge Jr. (NEB)

2019-20 Cam Mack (NEB)

Year Player

SCORING LEADERS (AS OF JAN. 11)

20-PT. GAMES BY NU FRESHMEN

20+ Games

10

6

5

4

2

**TURNOVER RATE UNDER HOIBERG** 

**TO%** 

16.7

19.6

16.0

15.8

14.5

**TOP-25 NATIONALLY IN ASSISTS/GM** 

PPG

17.3

16.1

15.9

Year

2004-05

1972-73

1982-83

2021-22

NCAA Rank

APG NCAA Rk.

11

18

14

20

6.1

5.9

6.4

5.8

52nd

205th

28th

18th

8th

double-doubles as a team in a season was 2007-08 (17). In all, NU has six players who have had at least one double-double in their respective careers (Trevor Lakes-2; Kobe Webster-1; Lat Mayen-1).

• Nebraska guard Bryce McGowens ranks second nationally among all true freshmen in scoring at 15.9 points per game. McGowens is one of only three true freshmen nationally averaging at least 15 points per game as of Jan. 11.

McGowens, who leads all Big Ten freshmen in scoring and is second in rebounding, is on pace to break NU's freshman singleseason scoring mark (15.5, Joe McCray, 2004-05).

• Nebraska has produced a total of ten 20-point efforts this season (Bryce McGowens-4; Alonzo Verge Jr.-4; Kobe Webster-1; Keisei Tominaga-1). Last season, NU had just 12 20-point efforts in 27 contests. McGowens' four 20-point games this season already ranks fourth all-time among Husker freshmen and is the most by any NU freshman since Joe McCray had a school-record 10 in 2004-05.

• Alonzo Verge Jr.'s 16-point, 12-assist performance against

Kennesaw State on Dec. 22 marked the eighth points-assist double-double by a Husker in Fred Hoiberg's two-plus seasons at Nebraska (Cam Mack-4; Dalano Banton-1; Alonzo Verge Jr.-3). Over the previous 30 years (1989-90 to 2018-19), it occurred just five times. Verge is only the second Husker to have multiple points-assists double-doubles in the same season since 1990.

 For most of the year, the Huskers have done a good job of limiting turnovers. Following the Illinois game, Nebraska now ranks 52nd nationally in turnover rate after ranking 205th in that category last year. Fred Hoiberg's teams have traditionally been among the nation's best in that category. Prior to last season, his last three teams ranked in the top 30 nationally in that category.

• Alonzo Verge Jr. has become more of a playmaker during his time at NU. He leads the Big Ten with 5.8 assists per game after averaging 2.9 assists per game during his two-year career at Arizona State. Verge has three games with 10+ assists as of Jan. 11, while the rest of the conference has combined for five. Verge's 5.8 assists per game ranks 20th nationally as of Jan. 11.

Nebraska has been opportunistic on the defensive end,

forcing a Big Ten high 16.1 turnovers per game as of Jan. 11. NU leads the Big Ten in steals (7.9 spg) and ranks fourth in turnover m

leads the Big Ten in steals (7.9 spg) and ranks fourth in turnover margin (+3.0 per game). NU has 10-or-more steals five time this season.

• Nebraska added a player over the break as Denim Dawson enrolled for the start of the spring semester. Dawson is a 6-foot-6 wing who attended Southern California Academy as a postgrad. He played at Orange Lutheran in 2020-21, averaging 16 points and five rebounds per game as the school reached the California Division 2AA CIF-SS quarterfinals last spring. Dawson, who started practicing on Dec. 29, is expected to redshirt this season.

• Nebraska's 2021-22 roster features a trio of college graduates in Derrick Walker, Alonzo Verge Jr. and Kobe Webster. Walker became the first member of his family to get a degree when he graduated in May of 2021, while Webster (2020, Western Illinois) and Verge (2021, Arizona State) came to Nebraska as graduate transfers.



Junior forward Derrick Walker is putting together one of the top shooting seasons in Nebraska basketball history. The 6-foot-9 forward is shooting 76.1 percent from the floor entering Friday's game at Purdue.

WALKER MAKING BIG JUMPS

Pre 2021-22\*

80

2.3

.588

.379

2.3

0.3

4

0

\*-Includes Tennessee (2017-19) and Nebraska (2020-21)

2021-22

17

10.2

.735

.686

6.3

1.2

11

3

# HIGHEST FIELD GOAL PCT. IN SCHOOL HISTORY

No.	Player (Year)	Pct.
-	Derrick Walker (2021-22)	.735
1.	Larry Cox (1975-76)	.672
2.	Dave Hoppen (1984-85)	.646
3.	Kimani Ffriend (2000-01)	.623
4.	Dave Hoppen (1985-86)	.616
5.	Andre Smith (1979-80)	.611
6.	Steffon Bradford (2000-01)	.603
Min 5	FGA/GM	

Category

Scoring/Gm

Rebounds/Gm

Double-Doubles

**Double-Figure Games** 

Blocks/Gm

Games

FG Pct.

FT Pct.

# "GOOD THINGS HAPPEN WHEN WE PLAY THROUGH DERRICK"

Fred Hoiberg understands the importance of having Derrick Walker on the floor for the Big Red, and Walker's play has been a focal point for the Huskers. Walker, who is in his third year at NU, has provided the Huskers a much-needed inside threat since becoming eligible last January.

The 6-foot-9 center is enjoying his best year in 2021-22, averaging 10.2 points, 6.3 rebounds, 1.2 blocks and 1.1 steals per game while shooting nearly 74 percent from the field. He is ninth in the Big Ten in blocks per game and 19th in rebounds per game as of Jan. 12.

• Walker has played his best against NU's ranked opponents, averaging 13.8 points on 74 percent shooting, 7.0 rebounds, 2.3 assists and 2.4 steals per game in four contests.

• He joins lowa's Keegan Murray as the only two Big Ten players currently averaging more than 1.0 steal and 1.0 block per game.

• In the Huskers' loss to No. 25 Illinois, he finished with 14 points and seven rebounds, while helping to limit Kofi Cockburn to 8-of-18 shooting

• He turned in a strong performance at No. 10 Michigan State on Jan. 5 with 16 points on 8-of-9 shooting to match his career high in points.

• Walker has been in double figures 11 times in NU's last 14 games, and he tied or set a career best in scoring in three straight games, including 16 points on 7-of-7 shooting against Tennessee State on Nov. 23.

• He matched a school record with 15 consecutive made field goals from Nov. 21 to Nov. 27.

• Walker has three double-doubles since Dec. 1 including 12 points and 13 rebounds in a career-high 50 minutes in the four OT loss at NC State. In the loss at No. 18 Auburn, he had 10 points, 10 rebounds, four assists, two blocks and two steals. Walker's most recent double double came against No. 13 Ohio State on Jan. 2 when he had 15 points, 10 rebounds and four steals against the Buckeyes.

# SUPER MCGOWENS BROTHERS

marked the first time the brothers were on the same court

together since they were kids and provided a number of early

• Bryce is 11th in the Big Ten in scoring at 15.9 ppg while

grabbing 5.6 rebounds per game as of Jan. 11. He ranks among

the B1G leaders in scoring, free throw percentage and minutes

• A three-time Big Ten Freshman of the Week (Nov. 15, Nov. 29, Dec. 20), he leads all conference rookies in scoring and is

• He is the only Husker freshmen in either the Big 12 (1996-

The high-flying duo of Trey and Bryce McGowens will be sidelined for a bit, as Trey recovers from a broken foot suffered against Creighton on Nov. 16. The 2021-22 season

**BRYCE AT A GLANCE** 

Category	No.	B1G Rk,
Scoring	15.9	11th
FT. Pct.	.833	3th
Minutes	33.5	8th

# **NU FRESHMAN POINTS/GAME**

No.	Player (Year)	RPG
-	Bryce McGowens (2022)	15.9
1.	Joe McCray (2005)	15.5
2.	Jerry Fort (1973)	14.5
3.	Dave Hoppen (1983)	13.9

97 to 2010-11) or Big Ten (2011-12 to present) eras to be a three-time honoree as a freshman.

highlights.

played.

second in rebounding.

Coach NCAA 40T Hoiberg Ramsey

12/1/2021 - NC State 104, Nebraska 100 3/25/1961 - St. Joe's 127, Utah 120

Fred Hoiberg joined NBA Hall of Fame Coach Jack Ramsay as the only two coaches to coach a 4OT game at both the Division I and the NBA levels. Only 17 games in NBA history have gone at least four OTs.

> NBA 40T 12/18/2015 - Detroit 147, Chicago 144 3/16/1984 - Chicago 156, Portland 155

**HUSKERS SIGN FOUR RECRUITS** 

Nebraska Men's Basketball Coach Fred Hoiberg announced the signings of Denim Dawson, Blaise Keita, Jamarques Lawrence and Ramel Lloyd Jr. to National Letters-of-Intent during the fall signing period. The four-member group is rated among the top-35 classes nationally by Rivals and 247Sports and follows up a top-20 class the Huskers signed in 2021.

Player	Pos.	Ht.	Wt.	Hometown
Denim Dawson	G/F	6-6	180	San Bernardino, Calif.
Blaise Keita	F	6-11	240	Bamako, Republic of Mali
Jamarques Lawrence	G	6-4	180	Plainfield, N.J.
Ramel Lloyd Jr.	G	6-6	190	Woodland Hills, Calif.

### **Denim Dawson**

 Attended Southern California Academy, but enrolled at Nebraska in December of 2021.

• Three-star recruit by both Rivals and 247Sports, and he is rated just outside the top-250 recruits nationally by 247Sports.

• Averaged 16 points and five rebounds per game for Orange Lutheran High School, which reached the Division 2AA CIF-SS quarterfinals last spring.

#### Blaise Keita (prounounced KAY-tuh)

• He is a four-star selection by Rivals and is ranked by 247Sports as the No. 3 junior college player in the 2022 recruiting class.

• Led Coffeyville CC to a 26-3 record and the school's first national title since 1962 last spring, averaging 10.5 points, 7.8 rebounds and 1.6 blocks per game.

• Was the Jayhawk Conference Freshman of the Year and a second-team all-region pick.

• Poured in a career-high 27 points on 13-of-16 shooting, and added nine rebounds and four blocks in Coffeyville's 108-99 victory over Cowley County CC in the NJCAA title game.

#### Jamarques Lawrence

• Plays at Roselle Catholic, which is 15th in the Max Preps preseason Top 25.

• A three-star recruit by Rivals and 247Sports, which ranked him No. 232 nationally in the class of 2022.

- Averaged 13.6 points, 2.8 rebounds, 2.7 assists and
- 1.5 steals per game as a junior.

## Ramel Lloyd Jr.

• Plays at Sierra Canyon High School, which is No. 1 in the Max Preps Preseason Top 25.

• Is a four-star recruit by ESPN and the No. 8 prospect in California, while being ranked in the top 150 by 247Sports.

• Averaged 16.9 points, 7.7 rebounds, and 5.1 assists per game as Sierra Canyon went 15-2 and lost in the Southern Section Open Division Finals in 2021.

• Selected Nebraska over Arkansas, Oregon, Arizona State and Georgetown.

# HUSKERS IN THE PROS





Player (Years at NU)	Current Team League
Dalano Banton (2020-21)	Toronto Raptors NBA
Isaiah Roby (2017-19)	OKC Thunder NBA
Overseas	
Player (Years at NU)	Current Team League
Kris Douse (2007)	BC MessLuxembourg
Sek Henry (2007-10)	DigonFrance
Ryan Anderson (2007-10)	Niagara Canada
Christian Standhardinger (2010-11)	BerangayPhillipines
Caleb Walker (2011-12)	NancyFrance
Jorge Brian Diaz (2010-12)	Quebradillas Puerto Rico
Ray Gallegos (2010-14)	DoradosMexico
Terran Petteway (2014-15)	Peristeri Greece
Shavon Shields (2013-16)	Olimpia MilanoItaly
Andrew White III (2015-16)	BuyukcekmeceTurkey
Tai Webster (2014-17)	ZalgrisLithuania
Jack McVeigh (2016-18)	Adelaide Australia
Duby Okeke (2018)	LeonesDominican Republic
Anton Gill (2017-18)	Corsarios Colombia
Evan Taylor (2017-18)	NurembergGermany
Glynn Watson Jr. (2016-19)	LavrioGreece
James Palmer Jr. (2018-19)	Stai Poland
Isaac Copeland Jr. (2018-19)	Yokohama Ex Japan
Dachon Burke Jr. (2019-20)	PrishtinaKosovo
Matej Kavas (2020)	LleidaSpain
Haanif Cheatham (2020)	Apollon Cyprus
Thorir Thorbjarnarson (2018-21)	Zwolle Nertherlands
Shamiel Stevenson (2021)	Metalac Siberia

# **HOIBERG'S HUSKER TIES**

While Fred Hoiberg grew up in Ames and played his high school (Ames High School) and college basketball (Iowa State) there, he was born in Lincoln and has numerous ties to the city and to the University of Nebraska.

• Fred's father (Eric) and mother (Karen) both earned their undergraduate degrees from Nebraska in 1966. In fact, Eric earned his undergraduate degree, Master's degree, and Ph.D. in sociology from the university.

 His maternal grandfather was former Husker basketball coach Jerry Bush. Known as the "Big Bear of the Coliseum," Bush guided NU from 1955 to 1963, and directed two of the greatest upsets ever - a 43-41 victory over top-ranked Kansas and Wilt Chamberlain, and a 55-48 victory over No. 4 Kansas State and Olympian Bob Boozer during the 1957-58 campaign.

• His paternal grandfather (Otto) received his Master's Degree and Ph.D from Nebraska. He joined the faculty of the University of Nebraska in 1948, where he taught sociology and served as director of the community development program in the University of Nebraska Extension Division.

• Fred's son (Sam) is in his first season on the Husker basketball team after walking on. Fred and Sam are one of 20 father-son duos in Division I this season.

 McGowens has reached double figures in scoring 13 times, including four 20-point efforts. His most recent 20-point game was a 24-point, nine-rebound effort in the 4OT loss at NC State on Dec. 1.

 McGowens has been in double figures in each of the last seven games dating back to Dec. 11 following his 19-point effort against No. 25 Illinois.

• He collected his first career double-double on Nov. 21 against Southern with 18 points and 11 rebounds. McGowens also had four assists and two steals in 31 minutes.

• He is just the second Husker freshman to ever put up multiple 25-point games, as he had 25 in the opener against Western Illinois and 29 in the win over Sam Houston. He joins Dave Hoppen, who accomplished the feat during the 1982-83 season (27 vs. K-State; 25 vs. Iowa State).

• As a high schooler, he totaled 2,341 points, including 285 3-pointers and was selected for the 2021 lverson Classic. He was also selected to the Jordan Brand Classic, but the event was not held.

• Last season, he was the Gatorade South Carolina Player of the Year, averaging 21.6 points, 4.7 rebounds and 3.1 assists per contest for Legacy Early College and Coach BJ Jackson.

• Trey has been a proven performer throughout his career, as he has started 94 of 96 games at the college level for Pittsburgh and Nebraska and scored over 1,000 career points.

• Trey started the first three games and was averaging 6.3 points, 5.0 rebounds and 1.3 steals per game before suffering his injury midway through the first half against Creighton on Nov. 16. McGowens also drew the opponent's top perimeter defender and shared point guard duties. He helped limit Sam Houston's Demarkus Lampley, a returning first-team all-conference performer, to 2-of-14 shooting on Nov. 12.

• Last season, Trey averaged 10.7 points, 3.9 rebounds and 2.1 assists per game, while starting all 27 games. He reached double figures 17 times in 2020-21, including a season-high 20 points against No. 17 Michigan State.

The McGowens brothers are one of 15 brother combos on the same college roster this season.

#### **ZO TAKES THE POINT**

ZO TAKES THE POINT	LOOKING AT ALONZO		
Alonzo Verge took over the point guard duties from 2021 NBA	Category	No.	B1G Rk,
Draft pick Dalano Banton, and Verge has provided an immediate	Scoring	14.2	19th
impact, averaging 14.2 points, 5.1 rebounds, 5.8 assists and 1.5 steals	Assists	5.8	1st
per game. The 6-foot-4 guard from Chicago ranks among conference	Steals	1.5	6th
leaders in both assists (first) and steals (sixth) as of Jan. 12.	FT. Pct.	.764	9th
• He has a 1.60-to-1 assist-to-turnover ratio after posting a 1.29-	Double-Doubles	4	6th

to-1 ratio in his two seasons at Arizona State.

• His 5.82 assists per game would rank fourth in school history, while only four players in school history have averaged at least 5.00 assists in a season.

• Verge is sixth in the Big Ten with four double-doubles (vs. W. Illinois, vs. Tennessee State, at NC State and Kennesaw State).

• He nearly collected his fifth double-double of the season with 14 points and nine assists in the loss to No. 25 Illinois on Ian, 11

• He collected his fourth double-double of the year with 16 points and a career-high 12 assists in the win over Kennesaw State on Dec. 22

• He had his fourth 20-point effort of the season with 21 points, five assists, five rebounds and four steals in the loss to Kansas State on Dec. 19.

 Verge posted his second career 30-point game against Michigan on Dec. 7, as he had 31 points and eight boards. It was his first 30-point game since the 2019-20 season when he was at Arizona State.

 Verge nearly had a triple-double in the Huskers' epic game at NC State on Dec. 1 with 25 points, a career-high 11 assists and nine rebounds before fouling out in the fourth OT.

• He led NU with 18 points and 10 assists in the Huskers' win over Tennessee State on Nov. 23.

• He posted his first collegiate double-double in the opener with 26 points - the most points ever in a Husker debut - a career-high 13 rebounds and five assists.

• Verge was a combo guard during his two seasons at Arizona State, where he teamed with current Kansas guard Remy Martin in one of the highest scoring backcourts in the Pac-12.

• He averaged 14.0 points, 3.8 assists and 3.9 rebounds per game in 2020-21, ranking among the Pac-12 leaders in scoring (15th), assists (seventh), assist-to-turnover ratio (1.55-to-1, sixth), steals (1.2, 13th) and free throw percentage (.809, 13th).

• In his first season at ASU, he was the 2020 Pac-12 Sixth Man of the Year and an honorable-mention allconference pick after averaging 14.6 points per game, 3.5 rebounds, 2.3 assists and 1.4 steals per game.

• A two-time NJCAA All-American at Moberly Area (III.) CC, he ranked in the top three nationally in both scoring and assists in 2018-19. He tallied 1,086 points (30.9 ppg in 35 games), but also dished out 8.2 assists per game en route to first-team accolades.

### **KEISEI FOR 3**

The addition of Keisei Tominaga has helped the Huskers' 3-point shooting. The 6-foot-2 guard is fourth on the team in scoring at 7.9 points per game while connecting on a team-high 31 3-pointers entering the Purdue game. He has also committed just six turnovers in 364 minutes this season.

Tominaga started slowly as he had just three points in his first three games, but is averaging 9.4 points per game on 40 percent shooting in NU's last 13 games dating back to Nov. 19. He has six double-figure games in that stretch, including a career-high 23 points against South Dakota on Nov. 27 and 18 points in the win over Kennesaw State on Dec. 22.



# FILLING UP THE VAULT IN 2021-22

With no fans allowed in 2020-21, Nebraska missed out on the fan support which has ranked among the nation's best since opening Pinnacle Bank Arena in August of 2013. From 2013-14 to 2020-21, Nebraska annually ranked in the top 15 nationally in average attendance, averaging sellout crowds in the 15,000-seat arena.

Two years ago, the Huskers established a single-season record with an average of 15,605 fans per game despite posting a 7-25 record. That set NU's single-season record, breaking the mark of 15,569 per game set during the 2014-15 season. Nebraska was one of nine schools in the country to average 15,000+ fans per contest from 2013-14 to 2019-20, joining Kentucky, Syracuse, Louisville, North Carolina, Wisconsin, Indiana, Kansas and Creighton.

Last summer, Tominaga represented Japan in 3x3 basketball in the Tokyo Olympics, helping Japan reach the medal round. He finished third among all players in scoring (6.9 ppg), fourth in 1-point shooting (74 percent) and seventh in 2-point shooting (36 percent). He was one of only two active NCAA players to play in the Olympics, joining Virginia's Francisco Caffaro, who played for Argentina in men's basketball.

# FOUR OT THRILLER AT NC STATE

Nebraska's four-overtime game at NC State on Dec. 1, was one for the record books. The four OT game matched Nebraska's school record set in 1979 and was the longest Big Ten game in at least a decade. It tied for the second-longest Division I game in the past 10 seasons, trailing only a five OT game between Louisville and Notre Dame on Feb. 9. 2013.

• It was the longest game in Big Ten/ACC Challenge history, but was one of three OT games in the 2021 challenge. The Big Ten won the challenge, 8-6, with three of the six losses coming in overtime.

• It marked only the eighth time in school history where both teams scored over 100 points.

• The 100 points NU scored marked the 44th 100-point game in school history, but only the fifth time that NU scored 100 points and lost.

• Nebraska had a pair of double-doubles from Alonzo Verge (25 points/11 assists) and Derrick Walker (12 points, 13 rebounds). Verge (assists) and Walker (rebounds) both set personal bests on their way to double-doubles.

# HUSKER INJURY UPDATE

The Huskers have a trio of scholarship players out with injuries. The most recent was Trevor Lakes, as he will be out indefinitely because of a lingering shoulder injury. Lakes, who underwent surgery on his right shoulder last March, managed the injury throughout the year, but had a recent setback. He had played in eight games, most recently at Rutgers on Jan. 8

Wilhelm Breidenbach underwent season-ending leg surgery on Dec. 22 for an injury suffered in Nebraska's game against Michigan. Breidenbach, a 6-foot-10, 227-pound forward from Rancho Santa Margarita, Calif., had played in each of Nebraska's first 10 games, averaging 3.7 points, 2.7 rebounds and 1.0 steals per game.

Trey McGowens has been out since undergoing surgery on Nov. 17 to repair a broken fifth metatarsal in his right foot. He has not played since suffering the injury on Nov. 16 against Creighton. McGowens had started all 30 games since transferring to Nebraska prior to the 2020-21 campaign. He ranked second on the team in both scoring (10.7 ppg) and assists (2.3 apg) in 2020-21.

# NU GRADUATION SUCCESS RATE HITS ALL-TIME HIGH OF 95 PERCENT

Nebraska student-athletes have posted a 95 percent NCAA Graduation Success Rate (GSR), continuing the Huskers' long tradition of being a national leader in the classroom. The NCAA released its GSR scores on Dec. 2, with Nebraska improving its GSR for the 11th straight year.

• The 95 percent GSR rate for all student-athletes ranks third among 14 Big Ten schools. On the national scale, Nebraska's GSR is tied for 10th out of 130 FBS institutions. The 95 percent GSR rate marks the 11th straight year Nebraska has increased its GSR.

• The Husker men's basketball program achieved a 100 percent GSR for the second straight season and was one of 13 Husker programs to post a 100 GSR in the latest rankings. NU was one of five Big Ten teams with a perfect GSR this year.

# HUSKER RECRUITING CLASS SEEING STARS

The Huskers brought one of the nation's top recruiting classes to campus this fall. The class is ranked as high as

# WORLDWIDE HUSKERS

NU's roster has had an international flavor in recent seasons and that trend will continue in 2021-21. Four Huskers hail from overseas, including Eduardo Andre (London, England), Oleg Kojenets (Kaunas, Lithuania), Lat Mayen (Adelaide, Australia) and Keisei Tominaga (Moriyama Nagoya Aichi, Japan). In three seasons under Hoiberg, NU has had players on its roster from a host of countries, including Australia, Canada, England, France, Iceland and Slovenia.

# INTERNATIONAL FLAVOR

Player	Hometown
Eduardo Andre	London, England
Oleg Kojenets	Kaunas, Lithuania
Lat Mayen	Adelaide, Australia
Keisei Tominaga	

# RED CARPET EXPERIENCE EXPANDS TO MEN'S BASKETBALL

Nebraska Athletics announced that the Red Carpet Experience will expand for men's basketball for select games during the 2021-22 season. The program provides an opportunity for underserved youth across the state of Nebraska to receive complimentary tickets and experience Husker game days. For men's basketball, the upcoming Red Carpet Experience games are scheduled for Jan. 29 (Rutgers) and Feb. 5 (Northwestern).

Fans can participate in one of two ways

- Log in to their ticket accounts on huskers.com/myaccount and select Return for
- selected Red Carpet events.

• Make a monetary donation to the Red Carpet Experience through the Husker Athletic Fund

Complimentary tickets through the Red Carpet Experience are limited to students in 8th grade or younger, along with one or two accompanying parents/ guardians. The students must be present to get tickets.

For more information on the Red Carpet Experience, contact Dr. Lawrence Chatters at redcarpet@huskers.com.

# **BANTON AND ROBY ON NBA ROSTERS**

Nebraska had a pair of former players on openingnight NBA rosters with Isaiah Roby and Dalano Banton. The pair gives Nebraska multiple NBA players for the first time since the 2008-09 season (Tyronn Lue and Mikki Moore). In addition, Tyronn Lue is beginning his second season as the head coach of the Los Angeles Clippers.

Roby, a second-round pick in 2019, is in his second full season with the Oklahoma City Thunder after averaging 8.7 points and 5.6 rebounds per game last season. Roby played three seasons at Nebraska and helped the Huskers to a pair of postseason appearances.

Banton was a second-round pick of Toronto in 2021, becoming the Huskers' second NBA Draft pick in the last three years. Banton spent two years at NU and averaged 9.6 points per game in 2020-21 while leading the Huskers in both rebounding (5.9) and assists (3.9) per game. He became the first Husker since 1974 to lead NU in both rebounds and assists in the same season.

## **FINDING 20-20 VISION**

Nebraska has already had three games this season with multiple 20-point scorers, most recently against NC State on Dec. 1. Prior to this season, NU had only three games over the last two seasons with multiple 20-point scorers.

#### MULTIPLE 20-POINT SCORING GAMES UNDER HOIBERG

Opponent	Date	Players
So. Florida	11/27/19	Cheatham 26; Burke 21
Indiana	12/13/19	Burke 25, Chetham 21
Michigan St.	1/2/21	Allen 23, T. McGowens 20
Western Ill.	11/9/21	Verge 26, B. McGowens 25
S. Dakota	11/27/21	Tominaga 23; B. McGowens 22
NC State	12/1/21	Verge 25, McGowens 24

# SCORING PRODUCTION OFF THE BENCH

Nebraska has gotten good production from its bench in 2021-22, averaging 24.1 points per game from its reserves. NU has gotten a total of 13 double-digit scoring nights from its bench including a pair of 20-point efforts.

#### 20-POINT BENCH PERFORMANCES UNDER HOIBERG

Player	Pts.	Opponent (Year)
Keisei Tominaga	23	South Dakota (2021-22)
KobeWebster	20	Creighton (2021-22)
Kobe Webster	23	at Northwestern (2020-21)
Kobe Webster	20	Georgia Tech (2020-21)
Kevin Cross	23	Indiana (2019-20 B1G)
Dachon Burke	21	Michigan State(2019-20)

# WORKING OVERTIME

• NU is 0-2 in overtime games this season and is now 63-53 all-time in overtime games.

• Of the 116 ovetime games in program history, 22 games have been at least two overtimes, including a trio of 3 OT games and a pair of quadruple overtime contests.

• Nebraska's game against NC State marked the longest Big Ten game in the last decade. In fact, only three other Big Ten games had reached triple overtime dating back to the start of the 2011-12 season.

# LONGEST NCAA GAMES SINCE 2011-12

Matchup	OTs	Date
Louisville at Notre Dame	5	2/9/2013
Nebraska at NC State	4	12/1/21
FIU at Eastern Michigan	4	12/11/2021

# LONGEST BIG GAMES SINCE 2011-12

Matchup	OTs	Date
Nebraska at NC State	4	12/1/21
Penn State at Indiana	3	2/1/17
Illinois at Rutgers	3	2/3/16
Minnesota at Purdue	3	2/5/14

# FROSH OPENER STARTERS (SINCE 1995)

Freshman	Pos	Year	
Bryce McGowens	G	2021-22	
C.J. Wilcher**	G		
Yvan Ouedraogo	F	2019-20	
Tai Webster	G	2013-14	
Benny Parker	G	2012-13	
Jorge Brian Diaz*			
Brandon Ubel	F		
Cookie Miller			
Sek Henry			
Ryan Anderson			
Marcus Walker			
Jake Muhleisen	G		
Brian Conklin*	F		
Cookie Belcher	G		
Tyronn Lue	G		
*-redshirt freshman; **-second-year freshman because of COVID-19			

13th by ESPN as well as 18th by 247Sports and 21st by Rivals and is the third-highest ranked class in the Big Ten. Nebraska's five signees are headlined by five-star Bryce McGowens and four-star recruit Wilhelm Breidenbach, both of whom were top-100 recruits. McGowens was a consensus top-25 recruit who played in the Iverson Classic and was selected to the Jordan Brand team. NU rounded out the class with junior college All-American Keisei Tominaga and freshmen Oleg Kojenets and Quaran McPherson.

## **UP-TEMPO BASKETBALL**

One trait of any Fred Hoiberg-coached team is to play at a fast pace. The Huskers have led the Big Ten in pace in each of the last two seasons, ranking 16th nationally by KenPom in 2019-20 and 35th in 2020-21. NU has been the only Big Ten team to rank in the top-50 nationally in each of the past two seasons.

In seven full seasons as a college head coach (five at Iowa State and two at NU), Hoiberg's teams have ranked in the top-50 in tempo five times, including three times in the top-20. Prior to Hoiberg's arrival, the last time a Husker team was in the top-100 nationally in tempo according to KenPom was in 1999-2000 under Danny Nee.

Year	Hoiberg-Coached Team	Big Ten Leader
2010-11	Iowa State (34th)	Iowa (100th)
2011-12	Iowa State (128th)	Iowa (70th)
2012-13	Iowa State (30th)	Iowa (95th)
2013-14	Iowa State (12th)	Iowa (29th)
2014-15	Iowa State (10th)	Minnesota (47th)
2019-20	Nebraska (16th)	Nebraska
2020-21	Nebraska (35th)	Nebraska
2021-22	Nebraska (20th)	Nebraska

### ALL IN THE FAMILY

Several members of the 2021-22 Huskers have family members who have played basketball at the college or professional levels. The list is led by former NBA players Eric Piatkowski, who spent 14 years in the NBA after scoring nearly 2,000 career points at Nebraska, and Fred Hoiberg, who played in the NBA for a decade after a standout career at Iowa State. Keisei Tominaga's father didn't play college basketball, but was a center on the Japanese national team at the 1998 FIBA World Championship and played professionally in Japan for a decade.

Player	Relative	College (Sport)
Jackson Cronin	Steve (Father)	Tufts (MBB)
Keon Edwards	Kyre (Brother)	Texas A&M-Kingsville
Sam Hoiberg	Fred (Father)	Iowa State/NBA (MBB)
	Jack (Brother)	Michigan State/UT-Arlington (MBB)
Oleg Kojenets	Aleh (Father)	UNC Wilmington
	Jurga Paliaukaite (Mother)	UNC Wilmington
Trey & Bryce McGowens	Bobby McGowens (Father)	Clemson (FB)/South Carolina State (MBB/FB)
	Pam Owens (Mother)	Western Carolina (WBB)
Jace Piatkowski	Eric Piatkowski (Father)	Nebraska (MBB)
Keisei Tominaga	Hiroyuki (Father)	Played Internationally for Japan
Alonzo Verge Jr.	Alonzo (Father)	Eastern New Mexico (MBB)
C.J. Wilcher	Sergio (Father)	Morgan State (MBB)

# NBA COACHES GO BACK TO SCHOOL

Nebraska Coach Fred Hoiberg is one of nine active NCAA coaches to have coached in the NBA, as he spent three-plus seasons with the Chicago Bulls. Hoiberg's 270 regular-season NBA games rank third among the 10 former NBA coaches in the collegiate ranks.

Coach, School	NBA Head Coach, Years
John Calipari, Kentucky	
Leonard Hamilton, Miami	
Fred Hoiberg, Nebraska	Chicago, 2015-18
Lindsey Hunter, Mississippi Valley State	Phoenix, 2013
Eric Musselman, Arkansas	Golden State, 2002-04; Sacramento, 2006-07
Rick Pitino, Iona	New York, 1987-89; Boston, 1997-2001
Reggie Theus, Bethune-Cookman	Sacramento, 2007-09
Darrell Walker, Arkansas Little Rock	Toronto, 1996-98; Washington, 1999-2000
Mike Woodson, Indiana	Atlanta 2004-2010; New York, 2011-14

# IT IS ACADEMIC FOR WEBSTER

Kobe Webster became the latest Husker men's basketball player to earn CoSIDA Academic All-America honors, as he was a third-team selection in May of 2021. Webster, who graduated from Western Illinois in 2020, has a 3.75 GPA while working on his master's degree in educational administration.

Webster was the first Husker men's basketball player to be honored since Shavon Shields in 2015 and 2016. NU Head Coach Fred Hoiberg was a two-time Academic All-American at Iowa State (1994 and 1995) and was inducted into the CoSIDA Academic All-America<sup>®</sup> Hall of Fame in 2016. Entering the 2021-22 school year, Nebraska leads all NCAA Division I schools with 347 CoSIDA Academic All-Americans.

# **NEBRASKA HEAD COACH FRED HOIBERG**

# **NEBRASKA (2019-PRESENT)**

- Hired as Nebraska's 28th men's basketball coach on March 30, 2019, a position his grandfather (Jerry Bush) held for nine seasons from 1954 to 1963.
- Brought in the highest-ranked recruiting class in school history, as his 2021 class was ranked 13th nationally by ESPN.com

# CHICAGO BULLS (2015-18)

- Coached the Chicago Bulls for three-plus seasons, posting a 115-155 record.
- Became just the fifth coach in franchise history to post a winning record in his debut season.
- Took the Bulls to the 2017 NBA Playoffs where they won the first two games against the top-seeded Boston Celtics, as the Bulls were the first No. 8 seed to take a 2-0 lead against a No. 1 seed since 1993.
- Was the fifth coach in NBA history to have each of his first two career playoff victories come on the road.

# IOWA STATE (2010-15)

- Served as head coach at his alma mater for five seasons, posting a 115-56 record, which is the top winning percentage in school history (.673).
- Led the Cyclones to four straight NCAA Tournament appearances a program record while his 115 wins were the most in a five-year stretch in school history.
- Guided Iowa State to back-to-back Big 12 Tournament titles in 2014 and 2015.
- Produced four All-Americans, 12 All-Big 12 honorees and 10 players who played in the NBA.
  Named Big 12 Coach of the Year in 2012, as the Cyclones went from three conference wins to 12 in
- Named Big 12 Coach of the Year in 2012, as the Cyclones went from three conference wins to 1, one season.
- Won 28 games and reached the NCAA Sweet 16 in 2014.
- Led the Big 12 in scoring offense in two of his last four seasons and topped the conference in 3-pointers four times in five years.

# MINNESOTA TIMBERWOLVES (2005-10)

- Served as Vice President of Basketball Operations in 2009-10, overseeing the day-today operations of basketball programs including college and pro scouting, salary cap management and NBA Draft preparations.
- Was the Assistant General Manager for three seasons, helping the Timberwolves orchestrate a draft-day trade for five-time all-star Kevin Love in 2008.

# AS AN NBA PLAYER (1995-2005)

- Spent 10 years in the NBA with the Indiana Pacers (four seasons), Chicago Bulls (four seasons) and Minnesota Timberwolves (two seasons) after being selected in the second round of the 1995 NBA Draft.
- Was a member of three NBA Playoff Teams, including a Timberwolves team that reached the 2004 Western Conference Finals.
- Shot 40 percent from 3-point range during his career and led the NBA in 3-point shooting in his final season (48.3, 2004-05).
- Ended his NBA career abruptly at the age of 33 after undergoing open-heart surgery to repair an aneurysm in his aortic root.

# AS A PLAYER AT IOWA STATE (1991-95)

- Started all four seasons at Iowa State, averaging 15.8 points, 6.9 rebounds, 2.8 assists and 1.6 steals per game in his collegiate career.
- His No. 32 was retired by Iowa State in 1997 and Hoiberg is a member of the Iowa State Hall of Fame.
- Garnered third-team All-America honors as a senior in 1994-95, averaging 19.9 points per game to help the Cyclones win a then-schoolrecord 23 games and was named Big Eight Co-Male Athlete of the Year in 1995.
- Two-time Academic All-American who was inducted into the CoSIDA Academic Hall of Fame in 2016.

# FRED HOIBERG'S COLLEGIATE COACHING RECORD

Year	School	Overall Record	Pct.	Conf. Record	Pct	Conf. Finish	Postseason
2010-11	Iowa State	16-16	.500	3-13	.188	12th	None
2011-12	Iowa State	23-11	.676	12-6	.677	T-3rd	NCAA Third Round
2012-13	Iowa State	23-12	.657	11-7	.611	T-4th	NCAA Third Round
2013-14	Iowa State	28-8	.778	11-7	.611	T-3rd	NCAA Sweet 16
2014-15	Iowa State	25-9	.735	12-6	.677	T-2nd	NCAA Second Round
2019-20	Nebraska	7-25	.219	2-18	.100	14th	None
2020-21	Nebraska	7-20	.259	3-16	.158	14th	None
2021-22	Nebraska	6-11	.353	0-6	.000	-	
Totals		135-112	.547	54-79	.406		

# **NEBRASKA BASKETBALL RADIO/TV ROSTER**

3 | QUARAN MCPHERSON

Fr. | G | 6-3 | 199

Queens, N.Y.

14 | TREVOR

LAKES

Sr. | F | 6-8 | 220

Lebanon, Ind.



0 | C.J. WILCHER Fr. | G | 6-5 | 221 Plainfield, N.J.



11 | LAT MAYEN Jr. | F | 6-9 | 217 Adelaide, Australia



30 | KEISEI TOMINAGA So. | G | 6-2 | 178 Moriyama Nagoya Aichi, Japan



**ARMON GATES** Assistant Coach



VERGE JR. Sr. | G | 6-3 | 164 Chicago, Ill.



12 | SAM HOIBERG Fr. | G | 6-0 | 183 Lincoln, Neb.



32 | WILHELM BREIDENBACH Fr. | F | 6-10 | 227 Rancho Santa



NATE LOENSER Assistant Coach



MCGOWENS Jr. | G | 6-4 | 196 Pendleton, S.C.



13 | DERRICK WALKER JR. Jr. | F | 6-9 | 239

Kansas City, Mo.



33 | OLEG **KOJENETS** Fr. | F | 7-0 | 223 Kaunas, Lithuania



the Head Coach

DOC SADLER Special Assistant to



LUCA VIRGILIO Director of Basketball Operations



4 | JACKSON CRONIN Fr. | G | 6-1 | 187 Great Neck, N.Y.



15 | CHRIS MCGRAW So. | G | 6-0 | 176 Columbus, Ohio



45 | DENIM DAWSON Fr. | G/F | 6-6 | 185 San Bernardino, Calif.



MCGOWENS Fr. | G | 6-7 | 179 Pendleton, S.C.



PIATKOWSKI RFr. | G | 6-3 | 177 Omaha, Neb.



Head Coach



10 | KOBE WEBSTER Sr. | G | 6-0 | 176 Indianapolis, Ind.



23 | KEON **EDWARDS** Fr. | G | 6-7 | 204 Houston, Texas



MATT ABDELMASSIH Assistant Coach





KEENAN HOLDMAN



BUZZY CARUTHERS Director of Player Development



**R.J. PIETIG** Athletic Trainer



PAT NORRIS Equipment Manager



SHERYL BURBACH Assistant Director of **Basketball Operations** 



ATHAN **KATSANTONIS** Recruiting Coordinator




KURT JOSEPH

HALLICE COOKE

Graduate Manager











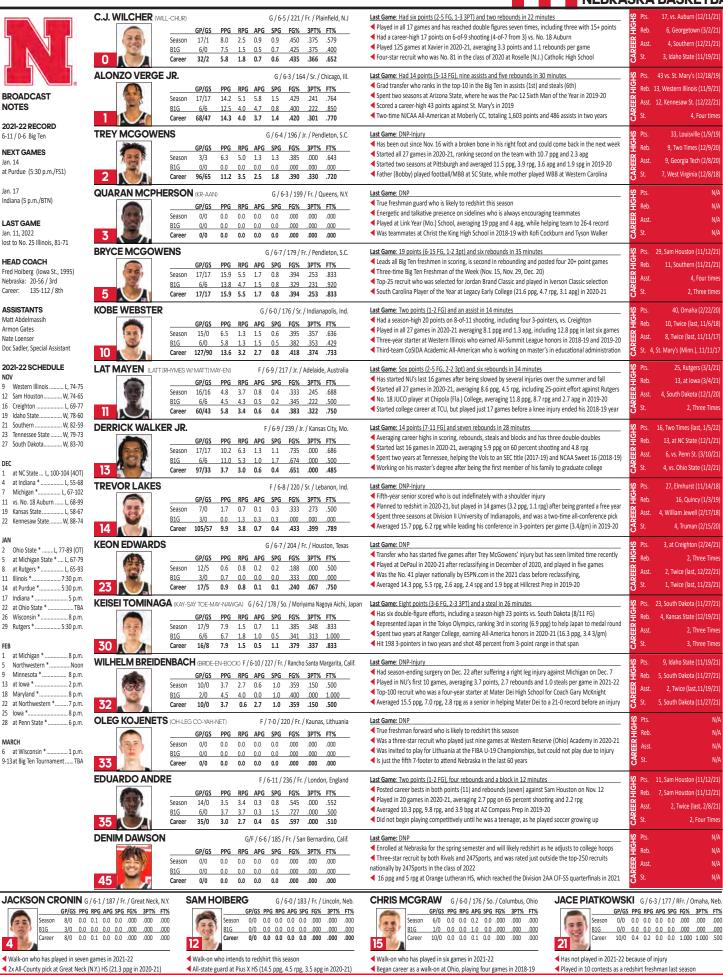


Graduate Manager









4

26

FEB

13 | NEBRASKA BASKETBALL AT PURDUE

#### \_ -....

<b>THE LAST TI</b>	ME
Nebraska Team	
	Dec. 31, 2018 (No. 24)
	Dec. 31, 2018 (No. 23)
Played AP Poll No. 1 ranked team	lost at No. 1 Indiana (47-76), 2/13/2013
Defeated AP Poll No. 1 ranked team	at No. 1 Missouri (67-51), 2/6/1982
Played AP Poll No. 2 ranked team	lost at No. 2 Michigan (47-62), 1/9/13
Defeated AP Poll No. 2 ranked team	vs. No. 2 Oklahoma State (85-69), 2/5/1992
Played Team Ranked 1-5 by AP	lost at No. 5 Iowa (64-102), 3/4/2021
Defeated Team Ranked 1-5 by AP	vs. No. 3 Texas (70-67), 2/19/2011
Played Team Ranked 6-10 by AP	lost at No. 10 Michigan State (67-79), 1/5/2022
Defeated Team Ranked 6-10 by AP	vs. No. 9 Wisconsin (77-68), 3/9/2014
Defeated Team Ranked 11-25 by AP	vs. No. 21 Maryland (68-61), 3/14/2019
Defeated Team Ranked 1-10 by AP on Road	at No. 9 Michigan State (60-51), 2/16/2014
Defeated Ranked Team by AP on Road	vs. No. 25 Indiana (66-51), 1/14/2019
	100; at NC State, 12/1/2021
	100; at NC State, 12/1/2021
•	
	750, vs. Nebraska-Omaha (42-56), 1/25/1988 \$
Shot 60% from the field	
Made 50 or more free throws	Never Happened
	43, vs. Texas (43-59), 1/3/1996 -\$
•	60, vs. Kansas State (36-60), 1/11/1954 -\$
	50, vs. UTSA (37-50), 12/20/2017
	50, vs. UTSA (37-50), 12/20/2017
Shot 100% from the foul line (min 10 att.)	
Shot 95% from the foul line (min 10 att.)	
Shot 90% from the foul line (min 10 att.)	913; vs. Oklahoma State (21-23), 12/16/2018
Made 20 or more 3-pointers	Never Happened
Made 15 or more 3-pointers	
Made 10 or more 3-pointers	
Made 0 3-pointers	0; vs. Jacksonville State (0-5), 12/18/2012
Held Opponent to 0 3-pointers	0; Southeastern Louisiana, 11/22/2015
Attempted 40 or more 3-pointers	
Attempted 30 or more 3-pointers	
Attempted 20 or more 3-pointers	
	750, vs. UT-Pan American (9-12), 12/2/2009 - \$
	517; vs. Kennesaw State (15-29), 12/22/2021
Shot 50% from 3-point range (min. 20 att)	

Had 60 or more rebounds Had 50 or more rebounds	
Had 30 or more assists Had 25 or more assists Had 20 or more assists Had 15 or more assists	
Had 20 or more steals Had 15 or more steals Had 10 or more steals	
Had 15 or more blocked shots Had 10 or more blocked shots	
Had 30 or more turnovers Had 20 or more turnovers Had 5 or less turnovers	

### Nebraska Player...

Had 20 or more points:	21; Alonzo Verge Jr. vs. Kansas State, 12/19/2021
Had 25 or more points:	
Had 30 or more points:	
Had 40 or more points:	
Had 20 or more points in a half:	20; Lat Mayen vs. Rutgers (1st), 3/1/2021
•	

Had No Player in Double Figures:	vs. Ohio State, 1/21/2012
Dalano Banton (14), Derrick Walker (12), Trey	McGowens (11), Kobe Webster (10), Thorir Thorbjarnarson (10)
Had Six Players with 10 or more points	vs. McNeese State, 11/25/2020
	Frey McGowens (14); Shamiel Stevenson (14) Dalano Banton;Kobe Webster (13); Lat Mayen (13)
Two Huskers with 20 or more points, sam	e game: at NC State, 12/1/2021 
	e game:
· · · · ·	
	me game:lowa, 3/10/2019
Jam	es Palmer Jr. (30), Glynn Watson Jr. (23), Isaiah Roby (23)
Two Huskers with 30 or more points, sam	e game:vs. Oregon, 11/25/1995
Tyronn	Lue (30) & Jaron Boone (30) - only time in school history
	10; Derrick Walker vs. Ohio State, 1/2/2022
	19; Yvan Ouedraogo vs. Northwestern, 3/1/2020
	same game:vs. Doane, 12/17/2020
	(Yvan Ouedraogo-13; Dalano Banton-11)
	, same game:vs. Texas Tech, 1/19/2000 iteffon Bradford 16; Kimani Ffriend 12; Louis Truscott 11)
د)	terion Bradiord 16; Kimani Finend 12; Louis Truscott 11)
Had 5 or more 3-pointers:	
•	
Had 8 or more 3-pointers:	8; Cary Cochran, vs. Baylor (8-13), 2/27/2002 -\$
	12; Alonzo Verge Jr. vs. Kennesaw State, 12/22/2021
Had 18 or more assists:	
Had 5 or more blocked shots:	5; Isaiah Roby vs. Northwestern, 2/16/2019
	6; Isaiah Roby vs. Eastern Illinois, 11/11/2017
	7; John Turek vs. Colorado, 3/2/2005
	9; Mikki Moore vs. Coppin State, 12/6/1996 - \$
Had 10 or more blocked shots:	Never Happened
Had 5 or more steals:	5; Wilhelm Breidenbach vs. South Dakota, 11/27/2021
Had 6 or more steals:	6; Glynn Watson Jr. vs. Long Beach State, 11/26/2017
Had 10 or more steals:	Never Happened
	ists):
	10; Dalano Banton vs. Doane, 12/17/2020, 13/11/10
	nd Alonzo Verge Jr. (25 pt./11 asst.) at NC State, 12/1/21
	Alonzo Verge Jr. at NC State (25/11), 12/1/2021 Derrick Walker vs. Ohio State (15/10), 1/2/2022
	Derrick Walker vs. Onio State (15/10), 1/2/2022
Had Double-Double (Points/Steals):	Never Happened

\$ - School Record - #- Tied School record As of 1/13/2022

				2	021-22	GAME E	<b>Y GAM</b>								
Team	FG-FGA	Pct.	3FG-3FGA	Pct.	FT-FTA	Pct.	O-D	Reb.	PF	А	то	В	s	Pts.	W/L
Western Illinois	30-77	.390	9-33	.273	6-14	.429	23-34	57	25	11	18	1	7	75	
at Nebraska	23-59	.390	5-20	.250	23-31	.742	7-30	37	18	6	12	3	8	74	L
Sam Houston	24-64	.375	9-30	.300	8-16	.500	16-29	45	30	10	18	1	4	65	
at Nebraska	22-54	.407	4-22	.182	26-36	.722	10-30	40	16	10	11	6	8	74	W
Creighton	28-60	,467	10-23	.435	11-20	.550	13-37	50	14	16	16	7	5	77	
at Nebraska	26-70	.371	10-26	.385	7-9	.778	9-27	36	18	15	7	5	9	69	L
Idaho State	20-51	.392	12-37	.324	8-14	.571	10-21	31	14	11	15	2	5	60	
at Nebraska	31-57	.544	8-23	.348	8-11	.727	6-25	31	18	18	8	1	8	78	W
Southern	22-65	.338	6-21	.286	9-10	.900	8-22	30	23	12	16	1	5	59	
at Nebraska	27-51	.529	4-23	.174	24-30	.800	3-35	38	18	18	15	3	4	82	W
Tennessee State	26-64	.406	13-33	.394	8-15	.533	12-25	37	21	15	13	2	3	73	
at Nebraska	28-53	.528	6-25	.240	17-27	.630	6-29	35	13	18	10	2	6	79	W
South Dakota	25-59	.424	12-25	.480	8-16	.500	13-27	40	21	16	18	1	8	70	
at Nebraska	28-61	.459	9-23	.391	18-26	.692	9-26	35	16	18	10	4	10	83	W
at NC State	33-90	.367	6-35	.171	32-43	.744	25-45	70	19	12	20	11	9	104	
Nebraska	40-96	.417	9-37	.243	11-15	.733	14-35	49	29	18	16	4	11	100	L (40T)
at Indiana	23-57	.404	8-22	.364	14-17	.824	8-33	41	12	10	15	5	7	68	
Nebraska	23-61	.377	5-22	.227	4-5	.800	5-27	32	18	9	14	1	9	55	L
Michigan	39-76	.513	15-32	.469	9-12	.750	15-39	54	18	25	12	2	7	102	
at Nebraska	32-72	.319	5-35	.143	16-21	.762	14-24	38	15	6	9	3	4	67	L
vs. No. 18 Auburn	39-76	.513	14-31	.452	7-11	.636	12-24	36	15	26	8	3	16	99	
Nebraska	23-54	.426	7-22	.318	15-17	.882	9-24	33	14	12	20	5	6	68	L
Kansas State	23-59	.390	6-26	.231	15-18	.833	10-34	44	20	12	19	3	9	67	
at Nebraska	19-58	.328	5-28	.179	15-22	.682	9-27	36	15	9	17	3	12	58	L
Kennesaw State	26-63	.413	7-26	.269	15-19	.789	11-31	42	21	8	21	0	7	74	
at Nebraska	30-57	.526	15-29	.517	13-21	.619	3-28	31	21	20	17	5	10	88	W
No. 13 Ohio State	30-63	.476	16-34	.471	11-14	.786	13-29	42	19	17	16	5	4	87	
at Nebraska	27-65	.415	8-23	.348	17-23	.739	11-23	34	16	13	8	0	9	79	L (OT)
at No. 10 Michigan State	29-56	.518	8-17	.471	13-19	.684	11-29	40	12	18	19	5	13	79	
Nebraska	27-60	.450	7-23	.304	6-11	.545	6-21	27	15	15	15	1	12	67	L
at Rutgers	35-60	.583	10-18	.556	13-14	.929	9-28	37	17	23	13	1	9	93	
Nebraska	26-53	.491	6-18	.333	7-12	.583	4-17	21	18	12	14	3	5	65	L
No. 25 Illinois	31-66	.470	7-19	.368	12-19	.632	15-27	42	15	13	9	8	6	81	
Nebraska	27-59	.458	6-12	.500	11-14	.786	6-25	31	15	13	11	2	4	71	L

# 2021-22 SUPERLATIVES

# 2021-22 OPPONENT TEAM GAME HIGHS

POINTS	104	at NC State (12/01/21)
	102	MICHIGAN (12/07/21)
	99	vs Auburn (12/11/21)
FIELD GOALS MADE	39	vs Auburn (12/11/21)
	39	MICHIGAN (12/07/21)
FIELD GOAL ATTEMPTS	90	at NC State (12/01/21)
	77	WESTERN ILL. (11/09/21)
FIELD GOAL PERCENTAGE	.583 (35-60)	at Rutgers (1/8/22)
	.518 (29-56)	at Michigan St. (1/5/2022)
3 PT FIELD GOALS MADE	16	OHIO ST. (1/2/2022)
	15	MICHIGAN (12/07/21)
3 PT FG ATTEMPTS	37	IDAHO ST. (11/19/21)
	35	at NC State (12/01/21)
3 PT FG PERCENTAGE	.556 (10-18)	at Rugers (1/8/22)
	.480 (12-25)	SOUTH DAKOTA (11/27/21)
FREE THROWS MADE	32	at NC State (12/01/21)
	15	KENNESAW ST. (12/22/21)
	15	KANSAS ST. (12/19/21)
FREE THROW ATTEMPTS	43	at NC State (12/01/21)
	20	CREIGHTON (11/16/21)
FREE THROW PERCENTAGE	.929 (13-14)	at Rutgers (1/8/22)
	.900 (9-10)	SOUTHERN U. (11/21/21)
REBOUNDS	70	at NC State (12/01/21)
	57	WESTERN ILL. (11/09/21)
ASSISTS	26	vs Auburn (12/11/21)
	25	MICHIGAN (12/07/21)
STEALS	16	vs Auburn (12/11/21)
	13	at Michigan St. (1/5/2022)
BLOCKED SHOTS	11	at NC State (12/01/21)
	8	ILLINOIS (1/11/22)
TURNOVERS	21	KENNESAW ST. (12/22/21)
	20	at NC State (12/01/21)
FOULS	30	SAM HOUSTON (11/12/21)
	25	WESTERN ILL. (11/09/21)

022)	STEALS	16	vs Auburn (12/11/21)
/21)		13	at Michigan St. (1/5/2022)
/21)	BLOCKED SHOTS	11	at NC State (12/01/21)
/21)		8	ILLINOIS (1/11/22)
/21)	TURNOVERS	21	KENNESAW ST. (12/22/21)
/21)		20	at NC State (12/01/21)
/21)	FOULS	30	SAM HOUSTON (11/12/21)
/21)		25	WESTERN ILL. (11/09/21)
/21)			
/21)			
/21)			
	2021-22 O	PPONENT TEAM	GAME LOWS
/21)	POINTS	59	SOUTHERN U. (11/21/21)
/21)		60	IDAHO ST. (11/19/21)
/21)		65	SAM HOUSTON (11/12/21)
/21)	FIELD GOALS MADE	20	IDAHO ST. (11/19/21)
,		22	SOUTHERN U. (11/21/21)
/21)	FIELD GOAL ATTEMPTS	51	IDAHO ST. (11/19/21)
/21)		56	at Michigan St. (1/5/2022)
/22)	FIELD GOAL PERCENTAGE	.338 (22-65)	SOUTHERN U. (11/21/21)
/21)		.367 (33-90)	at NC State (12/01/21)
/21)	3 PT FIELD GOALS MADE	6	SOUTHERN U. (11/21/21)
/21)		6	at NC State (12/01/21)
/21)		6	KANSAS ST. (12/19/21)
/22)	3 PT FG ATTEMPTS	17	at Michigan St. (1/5/2022)
/22)		21	SOUTHERN U. (11/21/21)
/21)	3 PT FG PERCENTAGE	.171 (6-35)	at NC State (12/01/21)
/21)		.231 (6-26)	KANSAS ST. (12/19/21)
/21)	FREE THROWS MADE	6	WESTERN ILL. (11/09/21)
022)		7	vs Auburn (12/11/21)
/21)	FREE THROW ATTEMPTS	10	SOUTHERN U. (11/21/21)
/21)		10	vs Auburn (12/11/21)
)22)	FREE THROW PERCENTAGE	.429 (6-14)	WESTERN ILL. (11/09/21)
'		.500 (8-16)	SAM HOUSTON (11/12/21)
/22)		.500 (8-16)	SOUTH DAKOTA (11/27/21)
/22)	REBOUNDS	30	SOUTHERN U. (11/21/21)
022)	REBOONDS	31	IDAHO ST. (11/19/21)
/21)	ASSISTS	8	KENNESAW ST. (12/22/21)
/21)	A331313	10	SAM HOUSTON (11/12/21)
/22)		10	at Indiana (12/04/21)
/21)	STEALS	3	TENNESSEE ST. (11/23/21)
/21)	SILALS	4	SAM HOUSTON (11/12/21)
022)		4	OHIO ST. (1/2/2022)
/21)	BLOCKED SHOTS	4	KENNESAW ST. (12/22/21)
/21)	TURNOVERS	8	vs Auburn (12/11/21)
022)	IONNOVERS	° 12	MICHIGAN (12/07/21)
/21)	FOULS	12	at Indiana (12/04/21)
/21)	10013	12	at Michigan St. (1/5/2022)
/ ~ + /		12	at Milenigan St. (1/ 5/ 2022)

2021-22 NI	EBRASKA TEAM (	GAME HIGHS				
POINTS	100	at NC State (12/01/21)				
	88	KENNESAW ST. (12/22/21)				
	83	SOUTH DAKOTA (11/27/21)				
FIELD GOALS MADE	40	at NC State (12/01/21)				
	31	IDAHO ST. (11/19/21)				
FIELD GOAL ATTEMPTS	96	at NC State (12/01/21)				
	72	MICHIGAN (12/07/21)				
FIELD GOAL PERCENTAGE	.544 (31-57)	IDAHO ST. (11/19/21)				
	.529 (27-51)	SOUTHERN U. (11/21/21)				
3 PT FIELD GOALS MADE	15	KENNESAW ST. (12/22/21)				
	10	CREIGHTON (11/16/21)				
3 PT FG ATTEMPTS	37	at NC State (12/01/21)				
	35	MICHIGAN (12/07/21)				
3 PT FG PERCENTAGE	.517 (15-29)	KENNESAW ST. (12/22/21)				
	.391 (9-23)	SOUTH DAKOTA (11/27/21)				
FREE THROWS MADE	26	SAM HOUSTON (11/12/21)				
	24	SOUTHERN U. (11/21/21)				
FREE THROW ATTEMPTS	36	SAM HOUSTON (11/12/21)				
	31	WESTERN ILL. (11/09/21)				
FREE THROW PERCENTAGE	.882 (15-17)	vs Auburn (12/11/21)				
	.800 (24-30)	SOUTHERN U. (11/21/21)				
	.800 (4-5)	at Indiana (12/04/21)				
REBOUNDS	49	at NC State (12/01/21)				
	40	SAM HOUSTON (11/12/21)				
ASSISTS	20	KENNESAW ST. (12/22/21)				
	18	five times				
STEALS	12	at Michigan St. (1/5/2022)				
	12	KANSAS ST. (12/19/21)				
BLOCKED SHOTS	6	SAM HOUSTON (11/12/21)				
	5	KENNESAW ST. (12/22/21)				
	5	vs Auburn (12/11/21)				
	5	CREIGHTON (11/16/21)				
TURNOVERS	20	vs Auburn (12/11/21)				
	17	KENNESAW ST. (12/22/21)				
	17	KANSAS ST. (12/19/21)				
FOULS	29	at NC State (12/01/21)				
	21	KENNESAW ST. (12/22/21)				
2021-22 NEBRASKA TEAM GAME LOWS						

ZUZI-ZZ NEDRAJNA	I EAIVI GAIVIE LOVVS
5!	5 at Indiana (12/04/2

POINTS	55	at Indiana (12/04/21)
	58	KANSAS ST. (12/19/21)
FIELD GOALS MADE	19	KANSAS ST. (12/19/21)
	22	SAM HOUSTON (11/12/21)
FIELD GOAL ATTEMPTS	51	SOUTHERN U. (11/21/21)
	53	TENNESSEE ST. (11/23/21)
	53	at Rutgers (1/8/22)
FIELD GOAL PERCENTAGE	.319 (23-72)	MICHIGAN (12/07/21)
	.328 (19-58)	KANSAS ST. (12/19/21)
3 PT FIELD GOALS MADE	4	SAM HOUSTON (11/12/21)
	4	SOUTHERN U. (11/21/21)
3 PT FG ATTEMPTS	12	ILLINOIS (1/11/22)
	18	at Rutgers (1/8/22)
3 PT FG PERCENTAGE	.143 (5-35)	MICHIGAN (12/07/21)
	.174 (4-23)	SOUTHERN U. (11/21/21)
FREE THROWS MADE	4	at Indiana (12/04/21)
	6	at Michigan St. (1/5/2022)
FREE THROW ATTEMPTS	5	at Indiana (12/04/21)
	9	CREIGHTON (11/16/21)
FREE THROW PERCENTAGE	.545 (6-11)	at Michigan St. (1/5/2022)
	.583 (7-12)	at Rutgers (1/8/22)
REBOUNDS	21	at Rutgers (1/8/22)
	27	at Michigan St. (1/5/2022)
ASSISTS	6	WESTERN ILL. (11/09/21)
	6	MICHIGAN (12/07/21)
STEALS	4	ILLINOIS (1/11/22)
	4	SOUTHERN U. (11/21/21)
	4	MICHIGAN (12/07/21)
BLOCKED SHOTS	0	OHIO ST. (1/2/2022)
TURNOVERS	7	CREIGHTON (11/16/21)
	8	IDAHO ST. (11/19/21)
	8	OHIO ST. (1/2/2022)
FOULS	13	TENNESSEE ST. (11/23/21)
	14	vs Auburn (12/11/21)

# 2021-22 SUPERLATIVES

	WON/LOSS MARGIN																						
	1	2	3	4	5		6	7	8	9	10		11	12	13	14	15	16	17	18	19	20	+20
Husker Wins	0	0	0	0	0		1	0	0	1	0		0	0	1	1	0	0	0	1	0	0	1
Husker Losses	1	0	0	1	0		0	0	2	1	1		0	1	1	0	0	0	0	0	0	0	3

		VIDUAL GAME HIGHS			ONENT GAME HIGHS
oints	31	Alonzo Verge Jr. vs Michigan (12/07/21)	Points	39	Dereon Seabron at NC State (12/01/21)
	29	Bryce McGowens vs Sam Houston (11/12/21)		35	Malaki Branham vs Ohio St. (1/2/2022)
	26	Alonzo Verge Jr. vs Western III. (11/09/21)		31	Savion Flagg vs Sam Houston (11/12/21)
	25	Alonzo Verge Jr. at NC State (12/01/21)		29	Ron Harper Jr. at Rutgers (1/8/22)
	25	Bryce McGowens vs Western III. (11/09/21)		29	Trent Frazier, Illinois (1/11/22)
ield Goals Made	12	Alonzo Verge Jr. vs Michigan (12/07/21)	Field Goals Made	13	Malaki Branham vs Ohio St. (1/2/2022)
	11	Alonzo Verge Jr. at NC State (12/01/21)		12	Savion Flagg vs Sam Houston (11/12/21)
ield Goal Att.	23	Bryce McGowens at NC State (12/01/21)	Field Goal Att.	22	Savion Flagg vs Sam Houston (11/12/21)
	22	Alonzo Verge Jr. at NC State (12/01/21)		21	Dereon Seabron at NC State (12/01/21)
G Pct (min 5 made)	1.000 (7-7)	Walker, Derrick vs Tennessee St. (11/23/21)	FG Pct (min 5 made)	.833 (5-6)	Malik Hall at Michigan St. (1/5/2022)
D	1.000 (5-5)	Walker, Derrick vs Idaho St. (11/19/21)	. ,	.778 (7-9)	Max Christie at Michigan St. (1/5/2022)
-Point FG Made	5	Tominaga, Keisei at NC State (12/01/21)	3-Point FG Made	6	Malaki Branham vs Ohio St. (1/2/2022)
	5	Tominaga, Keisei vs South Dakota (11/27/21)		6	Dedric Boyd vs Tennessee St. (11/23/21)
-Point FG Att.	11	Tominaga, Keisei vs Michigan (12/07/21)	3-Point FG Att.	11	Dedric Boyd vs Tennessee St. (11/23/21)
	11	Tominaga, Keisei at NC State (12/01/21)	S Foller S Att.	11	Brion Whitley vs Southern U. (11/21/21)
-Pt FG Pct (min 2 made)	1.000 (2-2)	Mayen, Lat vs. Illinois (1/11/22)	3-Pt FG Pct (min 2 made)	1.000 (3-3)	Terrance Williams II vs Michigan (12/07/21)
	.833 (5-6)	Tominaga, Keisei vs South Dakota (11/27/21)	5-Ft FG Ftt (IIIII 2 IIIdue)	1.000 (3-3)	
ree Throws Made	10	Bryce McGowens vs Southern U. (11/21/21)			Dean Reiber at Rutgers (1/8/22)
<b>T</b> 1 A	10	Bryce McGowens vs Western III. (11/09/21)		1.000 (2-2)	Aundre Hyatt at Rutgers (1/8/22)
ee Throw Att.	12	Bryce McGowens vs Western III. (11/09/21)		1.000 (2-2)	Mark Smith vs Kansas St. (12/19/21)
	10	Bryce McGowens vs South Dakota (11/27/21)		1.000 (2-2)	Kenny Cooper vs Tennessee St. (11/23/21)
Det (min 2 mede)	10	Bryce McGowens vs Southern U. (11/21/21)	Free Throws Made	17	Dereon Seabron at NC State (12/01/21)
「Pct (min 3 made)	1.000 (10-10)			10	Ron Harper Jr. at Rutgers (1/8/22)
	1.000 (6-6)	Alonzo Verge Jr. vs Michigan (12/07/21)	Free Throw Att.	20	Dereon Seabron at NC State (12/01/21)
	1.000 (6-6)	Bryce McGowens at Rutgers (1/8/22)		10	Ron Harper Jr. at Rutgers (1/8/22)
	1.000 (6-6)	Alonzo Verge Jr. vs Southern U. (11/21/21)		10	Trent Frazier vs. Illinois (1/11/22)
	1.000 (4-4)	Bryce McGowens vs Ohio St. (1/2/2022) Derrick Walker vs Kennesaw St. (12/22/21)	FT Pct (min 3 made)	1.000 (10-10)	Ron Harper Jr. at Rutgers (1/8/22)
ebounds	1.000 (3-3) 13	Walker, Derrick at NC State (12/01/21)		1.000 (7-7)	Terrell Burden vs Kennesaw St. (12/22/21)
ebourius	13	Alonzo Verge Jr. vs Western III. (11/09/21)		1.000 (6-6)	Xavier Johnson at Indiana (12/04/21)
ssists	12	Alonzo Verge Jr. vs Kennesaw St. (12/22/21)		1.000 (5-5)	Ismael Massoud vs Kansas St. (12/19/21)
3313(3	11	Alonzo Verge Jr. at NC State (12/01/21)	Rebounds	19	Dereon Seabron at NC State (12/01/21)
eals	5	Breidenbach, Wilhelm vs South Dakota (11/27/21)		14	Zed Key vs Ohio St. (1/2/2022)
	4	Walker, Derrick vs Ohio St. (1/2/2022)	Assists	8	Paul Mulchy at Rutgers (1/8/22)
	4	Alonzo Verge Jr. vs Kansas St. (12/19/21)		8	DeVante' Jones vs Michigan (12/07/21)
	4	Alonzo Verge Jr. vs Sam Houston (11/12/21)		8	Kenny Cooper vs Tennessee St. (11/23/21)
ocked Shots	3	Derrick Walker vs Kennesaw St. (12/22/21)	Steals	5	Zep Jasper vs Auburn (12/11/21)
	2	Alonzo Verge Jr. vs Auburn (12/11/21)		5	Walker Kessler vs Auburn (12/11/21)
	2	Walker, Derrick vs Auburn (12/11/21)	Blocked Shots	8	Ebenezer Dowuona at NC State (12/01/21)
	2	Walker, Derrick at NC State (12/01/21)		4	Trayce Jackson-Davis at Indiana (12/04/21)
	2	Walker, Derrick vs Southern U. (11/21/21)		4	Omar Payne vs Illinois (01/11/2022)
	2	Walker, Derrick vs Creighton (11/16/21)		4	E.J. Liddell vs Ohio St. (01/02/2022)
	2	Breidenbach, Wilhelm vs Creighton (11/16/21)	Turnovers	7	A.J. Hoggard at Michigan St. (1/5/2022)
	2	Walker, Derrick vs Sam Houston (11/12/21)	lamorero	7	Dereon Seabron at NC State (12/01/21)
irnovers	7	Alonzo Verge Jr. vs Kennesaw St. (12/22/21)	Fouls	5	Kasen Jennings vs Kennesaw St. (12/22/21)
	7	Alonzo Verge Jr. vs Auburn (12/11/21)	10013	5	Mike McGuirl vs Kansas St. (12/19/21)
inutes	58	Bryce McGowens at NC State (12/01/21)		5	
	54	Alonzo Verge Jr. at NC State (12/01/21)			Jericole Hellems at NC State (12/01/21)
	50	Walker, Derrick at NC State (12/01/21)		5	Mason Archambault vs South Dakota (11/27/2:
	44	Tominaga, Keisei at NC State (12/01/21)		5	Carlos Marshall, Jr. vs Tennessee St. (11/23/21)
	39	Bryce McGowens vs Western III. (11/09/21)		5	Tristan Ikpe vs Sam Houston (11/12/21)
				5	Kian Scroggins vs Sam Houston (11/12/21)
	2021-22 H	IUSKER LINEUPS		5	Colton Sandage vs Western III. (11/09/21)
				5	Trenton Massner vs Western III. (11/09/21)

1.	B. McGowens, T. McGowens, Verge Jr., Walker, Wilcher	. 0-1
2.	Mayen, B. McGowens, T. McGowens, Verge Jr., Walker	. 1-1
3.	Edwards, Mayen, B.McGowens, Verge Jr., Walker	. 4-1
3.	Mayen, B. McGowens, Tominaga, Verge Jr., Walker	. 1-8

#### 2021-22 GAME RECAPS -Nebraska Individual Leaders----(-----....) Result Record (B1G) Attend. Points Rebounds Assists Steals Date Opponent 11/9 Western Illinois L, 74-75 0-1 (0-0) 15,312 Verge (26) Verge (13) Verge (5) T. McGowens, Tominaga (3) 11/12 Sam Houston W, 74-65 1-1 (0-0) 15,474 McGowens (29) T. McGowens (9) Verge (7) Verge (4) 11/16 Creighton L, 69-77 1-2 (0-0) 15,939 Webster (20) 4 players (5) Verge (4) Wilcher, Webster (2) 11/19 Idaho State W, 78-60 2-2 (0-0) 15,274 Walker (14) B. McGowens (7) Webster (5) Wilcher (2) 3-2 (0-0) Three players (4) 11/21 Southern W, 82-59 15,252 B. McGowens (18) B. McGowens (11) Webster, B. McGowens (2) 11/23 W, 79-73 4-2 (0-0) 15,236 B. McGowens, Verge (18) B. McGowens, Walker (6) Tennessee State Verge (10) Verge (3) 11/27 South Dakota Verge (5) W, 83-70 5-2 (0-0) 15,685 Tominaga (23) B. McGowens (8) Breidenbach (5) 12/1 at NC State L 100-104 (4OT) 5-3 (0-0) 11,562 Verge (25) Walker (13) Verge (11) Verge (3) 12/4 at Indiana L, 55-68 5-4 (0-1) 17,222 Verge (15) Verge, B. McGowens (5) Verge (3) Walker, Webster, Andre (2) 5-5 (0-2) Verge (31) 12/7 Michigan L, 67-102 15,426 Verge (8) Verge (3) Briedenbach (2) 12/11 Wilcher (17) Walker (10) vs. No. 18 Auburn L, 68-99 5-6 (0-2) Walker, Verge (4) Tominaga (3) 12/19 Kansas State L, 58-67 5-7 (0-2) 15,043 Verge (21) Walker (9) Verge (5) Verge (4) Verge, B. McGowens (2) 12/22 Kennesaw State W, 88-74 6-7 (0-2) 14,519 Tominaga (18) Verge (7) Verge (12) 1/2 No. 13 Ohio State L, 79-88 (OT) 6-8 (0-3) 14,478 McGowens (18) Walker (10) Walker (4) Verge (4) 1/5 at No. 10 Michigan St. L, 67-79 6-9 (0-4) 14,797 Walker (16) Four players (4) Verge (5) Four players (2) 1/8 Five players (1) at Rutgers L, 65-93 6-10 (0-5) 8,000 B. McGowens (17) Walker (6) Verge (4) 1/11 No. 25 Illinois L, 71-81 6-11 (0-6) B. McGowens (19) Walker (7) Four players (1) 14,069 Verge (9)

# THE LAST TIME...

	Nebraska	A Nebraska Opponent
Scored 100 or more points	100; at NC State, 12/1/21	102; Michigan, 12/7/21
Scored 90 or more points		93; at Rutgers, 1/8/22
Scored 41 to 50 points		50; Northwestern, 2/16/19
Scored 40 or fewer points		38; Southwest Minnesota State, 12/28/18
Shot 70% from the field		.723; Kansas, 2/2/85 (34-47)
Shot 60% from the field		.630; Michigan, 3/5/17 (34-54)
Shot 90% from the free throw line (Min 10 attempts)		.929; at Rutgers, 1/8/22 (13-14)
Made 10, 3-Point Field Goals	15; Kennesaw State, 12/22/2021 (15-29)	10, at Rutgers, 1/8/22 (10-18)
Had 60 rebounds	60; vs. Oral Roberts, 12/22/99	70; at NC State, 12/1/21
Had 50 rebounds	51; at NC State, 12/1/21	54; Michigan, 12/7/21
Had 30 assists		32; at Minnesota, 3/8/20
Had 15 steals	16, vs. McNeese State, 11/25/20	16; at Creighton, 12/11/2020
Had 10 blocked shots	14; at Northwestern, 1/2/18	11; at NC State, 12/1/21
Had 10 or fewer turnovers	8; Ohio State, 1/2/22	9; Illinois, 1/11/2022
Had 20 or more turnovers	20; vs. Auburn, 12/11/21	21; Kennesaw State, 12/22/21
Had three players with 20 points	vs. Iowa, 3/10/19	Michigan, 1/14/17
	(Palmer Jr. 27; Watson Jr. 23; Roby 23)	(Wagner 23, Irvin 21, Walton 20)
Had three players with 10 rebounds	vs. Texas Tech, 1/19/00	at Kansas, 1/9/02
	(Bradford 16, Ffriend 12, Truscott 11)	(Collison 13, Gooden 12, Simien 10)
Had five players reach double-figure points	vs. Minnesota, 2/27/21	Auburn, 12/11/21
	(Banton-14; Walker-12; McGowens-11; Webster-10; Thorbjarnarson-10)	(Smith-21; Green-19; Cambridge-14; Johnson-12; Williams-10)
Had a player score 40 points		41; Marcus Carr, Minnesota, 2/27/21
Had a player score 30 points		36. Malaki Branham, Ohio State, 1/2/22
Had a player grab 15 rebounds		19; Dereon Seabron, NC State, 12/1/21
Had a player dish out 10 assists	12; Alonzo Verge Jr. vs. Kennesaw State, 12/22/21	11; Marcus Carr, at Minnesota, 3/8/20
Had a player collect five steals	5; Wilhelm Breidenbach vs. South Dakota, 11/27/21	5; Walker Kessler and Zep Jasper, vs. Auburn, 12/11/21
Had a player block five shots	5; Isaiah Roby vs. Maryland, 2/6/18	8; Evebezer Dowuowa,NC State, 12/1/2021
Had a player with a triple double		

# SPECALITY STATS


						MIS	C. RE
Nebraska Record When:	All (W)	All(L)	H(W)	H(L)	A (W)	A (L)	F
Ahead at Halftime	4	4	4	3	0	1	(
Behind at Halftime	2	7	2	3	0	4	(
Tied at Halftime	0	0	0	0	0	0	٦
Bench Outscores Opponent's	5	3	5	2	0	1	I
Opponent Bench Outscores NU	1	7	1	4	0	3	٦
Bench scoring is even	0	1	0	0	0	1	٦
Shooting 50% or Better	4	0	4	0	0	0	1
Shooting Under 50%	2	11	2	6	0	5	
Opp. Shoots 50% or Better	0	4	0	1	0	3	
Opp. Shoots Under 50%	6	7	6	5	0	2	
Outshooting Opponent (pct.)	6	1	6	0	0	1	
Outshot by Opponent (pct.)	0	9	0	5	0	4	
Shooting is even	0	1	0	1	0	0	
Outrebounding Opponent	1	0	1	0	0	0	
Outrebounded by Opponent	4	11	4	6	0	5	

EVIEW						
Rebounds are Even	1	0	1	0	0	0
Committing More TOs than Opp	0	4	0	2	0	2
Committing Fewer TOs than Opp	6	7	6	4	0	3
Turnovers are Even	0	0	0	0	0	0
Leading with 5:00 left	6	2	6	1	0	1
Trailing with 5:00 left	0	9	0	5	0	4
Tied with 5:00 left	0	0	0	0	0	0
In Overtime	0	2	0	1	0	1
Scoring 80 or more points	3	1	3	0	0	1
Scoring 61 to 79 points	3	8	3	5	0	3
Scoring 60 or fewer points	0	2	0	1	0	1
Allowing 80 or more points	0	6	0	3	0	3
Allowing 61 to 79 points	4	5	4	3	0	2
Allowing 60 or fewer points	2	0	2	0	0	0

MISC. TOTALS													
Biggest margin of victory       23, Southern (11/21)         Biggest margin of defeat       35, Michigan (12/7)         Largest deficit overcome in win       10, Sam Houston (11/12)         Largest halftime deficit overcome in win       5, Sam Houston (11/12)         Largest lead surrendered in loss       14, at NC State (12/1)	Largest halftime lead surrendered in loss       3, Illinois (1/22/22)         Largest lead at any time       28, Southern (11/21)         Largest deficit at any time       35, Michigan (12/7)         Largest runs without opponent scoring       15, South Dakota (11/27); Kennesaw State (12/22)         Largest opponent run without NU scoring       14, at NC State (12/1); vs. Auburn (12/11)												

SPECIALITY STATS													
Opponent	NU-Opp Paint	NU-Opp off TO	NU-Opp 2nd Ch.	NU-Opp Bench	Largest Lead	Largest Deficit	Tip	1st Sub(s)					
Western Illinois	30-42	21-13	8-22	3-18	7 (6:54, 1st)	7 (13:54 1st)	Ŵ	Tominaga, Breidenbach					
Sam Houston	36-24	18-8	14-14	17-12	11 (0:35, 2nd)	10 (1st, 7:22)	W	Wilcher, Tominaga					
Creighton	30-34	24-7	9-12	42-11	4 (18:45, 1st)	19 (1st, 10:27)	L	Breidenbach					
Idaho State	42-14	25-6	7-8	37-12	26 (5:14, 2nd)	3 (1st, 14:36)	W	Wilcher					
Southern	46-20	23-6	4-3	33-32	28 (2:34, 2nd)	-	L	Wilcher					
Tennessee State	34-18	21-12	9-11	20-37	10 (16:11, 1st)	4 (1st, 2:18)	L	Wilcher, Breidenbach					
South Dakota	36-26	24-7	5-20	43-17	23 (4:50, 2nd)	6 (1st, 9:19)	L	Wilcher, Webster					
at NC State	52-46	13-20	7-22	31-19	14 (9:51, 2nd)	9 (1st, 10:05)	L	Wilcher					
at Indiana	28-28	11-21	6-6	17-26	10 (13:26, 1st)	15 (2nd, 9:13)	L	Wilcher, Webster, Andre					
Michigan	34-42	8-11	10-18	12-38	-	(35, 2nd, 1:41)	L	Wilcher, Andre					
vs. No. 18 Auburn	26-48	10-30	10-17	25-41	1 (17:10, 1st)	32 (2nd, 6:51)	L	Wilcher					
Kansas State	28-34	11-22	6-15	6-23	10 (1st, 8:48)	10 (2nd, 0:26)	L	Wilcher, Webster, Andre					
Kennesaw State	28-34	19-20	3-10	26-23	25 (2nd, 8:10)	8 (1st, 14:10)	W	Webster					
No. 13 Ohio State	38-28	14-6	12-12	25-14	5, (2nd, 2:10)	8 (1st, 11:36)	W	Wilcher, Webster					
at No. 10 Michigan State	34-28	20-16	7-16	27-27	5 (1st, 15:05)	16 (2nd, 1:55)	L	Wilcher					
at Rutgers	34-44	13-25	9-7	22-32	5 (1st, 15:51)	30 (2nd, 0:55)	L	Wilcher, Webster					
Illinois	36-44	12-14	10-13	10-12	12 (1st, 15:59)	10 (2nd, 1:05)	L	Andre					

# #0 - C.J. WILCHER | FR. | G | 6-5 | 221 | PLAINFIELD, N.J.



CAREER STATS																									
Total											Rebounds														
Year	GP	GS	Min	Avg	FG	FGA	Pct	3FG	3FGA	Pct	FT	FTA	Pct	Off	Def	Tot	Avg	PF	FO	Ast	TO	Blk	Stl	Pts	Avg
2020-21*	14	1	131	9.4	17	39	.436	10	26	.385	2	2	1.000	4	6	10	0.7	8	0	4	6	0	4	46	3.3
2021-22	17	1	427	25.1	49	109	.450	27	72	.375	11	19	.579	11	31	42	2.5	23	1	16	16	2	15	136	8.0
TOTAL	17	1	427	25.1	49	109	.450	27	72	.375	11	19	.579	11	31	42	2.5	23	1	16	16	2	15	136	8.0
All*	32	2	578	18.1	67	154	.435	37	101	.366	15	23	.652	18	40	58	1.8	34	1	21	23	3	20	186	5.8
*-Statistics	fron	n Xavie	er																						

MISC. STATS			2021-22 GA	ME-BY	-GA	ME	TC	DTA	<b>LS</b>																		
Category	2021-22	Career					OTAL				PTS						BOUND	S									
Double-Figure Scoring	7	8	Opponent		GS N		GF	GA	Pct	3FG	FGA	Pct	FT	FTA	Pct		Def	Tot	Avg	PF	FO	A	TO	Blk	Stl	Pts	Avg
Double-Figure Rebounding	0	0	W. Illinois Sam Houston	11/9/21 11/12/21		2 2	2 4 4	1 1	.500 .250	2	4	.500 .000	1	2	.500 .500	0 1	3	3 4	3.0 3.5	3 0	0	1 0	3 1	0	0 1	7	7.0 5.0
Double-Figure Assists	0	0	Creighton	11/16/21	1	1 (	i 1	11	.545	3	6	.500	0	0	.000	1	3	4	3.7	1	0	1	1	0	2	15	8.3
Double-Doubles	0	0	Idaho State	11/19/21		4	1 5	5	.800	2	3	.667	0	0	.000	2	2	4	3.8	1	0	2	2	0	3	10	8.8
Led NU in Scoring	1	1	Southern	11/21/21		6	. 3	3	.333	1	3	.333	0	0	.000	0	2	2	3.4	2	0	4	1	0	0	3	7.6
0	-	-	Tennessee State	11/23/21		7	5 1	10	.500	3	7	.429	2	2	1.000	0	4	4	3.5	1	0	1	1	0	0	15	8.8
Led NU in Rebounding	0	0	South Dakota	11/27/21		0	2 6	ō	.333	1	3	.333	0	0	.000	3	1	4	3.6	1	0	2	0	1	0	5	8.3
Led NU in Assists	1	1	at NC State	12/1/21		7	8	3	.125	0	7	.000	0	0	.000	0	4	4	3.6	5	1	2	0	0	2	2	7.5
20+ Point Games	0	0	at Indiana	12/4/21		4	4	1	.250	1	4	.250	0	0	.000	0	3	3	3.6	0	0	1	2	0	1	3	7.0
30+ Point Games	0	0	Michigan	12/7/21		.8	8	5	.125	0	5	.000	0	0	.000	0	2	2	3.4	1	0	0	0	0	1	2	6.5
	0		vs. No. 18 Auburn	12/11/21		5	) 9	J -	.667	4	0	.667	1	2	.500	1	0	1	3.2	2	0	0	2	0	0	1/	7.5
40+ Point Games	0	0	Kansas State	12/19/21		4	5		.200	1	4	.250	3	4	.750	1	2	3	3.2	1	0	0	1	0	2	6	7.3
			Kennesaw State	12/22/21		.6	3 4	1	.750	1	2	.500	1	2	.500	0	0	0	2.9	1	0	0	1	1	1	8	7.4
			No. 13 Ohio State	1/2/22	3	4	8	3	.625	3	4	.750	0	0	.000	1	0	1	2.8	2	0	1	0	0	0	13	7.8
			at No. 10 Michigan St.	1/5/22	1	1 4	19	Э	.444	2	4	.500	0	1	.000	0	1	1	2.7	1	0	0	0	0	1	10	7.9
			at Rutgers	1/8/22	1	6	4 6	5	.667	2	4	.500	1	2	.500	0	0	0	2.5	1	0	1	0	0	0	11	8.1
			No. 25 Illinois	1/11/22		2	. 5	5	.400	1	3	.333	1	2	.500	1	1	2	2.5	0	0	0	1	0	1	6	8.0

450

# SEASON/NEB/CAREER HIGHS

Totals

Points	
Season:	17, vs. Auburn (12/11/21)
College Career:	Same
Rebounds	
Season:	4, Six times (last, 12/1/21)
College Career:	6, at Georgetown (3/2/21)
Field Goals	
Season:	6, Two times (last, 12/11/21)
College Career:	Same
3-Point Field Goals	
Season:	4, vs. Auburn (12/11/21)
College Career:	Same
Free Throws	
Season:	2, Tennessee State (11/23/21)
College Career:	2, Three times (last, 11/23/21)
Free Throw Attempts	
Season:	2, Four times (last, 12/7/21)
College Career:	2, Six times (last, 12/7/21)
Assists	
Season:	4, Southern (11/21/21)
College Career:	same
Steals	
Season:	3, Idaho State (11/19/21)
College Career: Blocks	Same
Season:	1 Two times (last 12/22/21)
	1, Two times (last, 12/22/21)
College Career: Minutes Played	same
Season:	38, at NC State (12/1/21)
College Career:	56, at NC State (12/1/21) Same
conege career.	Sdille

# **NOTING C.J. WILCHER**

11 19

.579

42

2.5 23 1 16 16 2 15 136 8.0

11 31

- Former top-100 recruit who has become one of NU's top scorers off the bench
- Had six points and two rebounds in 22 minutes against No. 25 Illinois

427 49 109

- Had 11 points and an assist in 26 minutes at Rutgers
- Gave the Huskers a spark with 10 points in 21 minutes at No. 10 Michigan State
- Came off the bench with 13 points on 5-of-8 shooting in NU's overtime loss to No. 13 Ohio State

27 72 375

- Had eight points on 3-of-4 shooting along with a block and a steal against Kennesaw State
- Broke out of a slump with a career-high 17 points at Auburn, including 4-of-6 from 3-point range, against the Tigers
- Went just 1-of-8 at NC State with his basket giving NU a four-point lead in triple OT, but had two assists and four boards before fouling out
  - Matched his then-career high with 15 points and grabbed four rebounds in the win against Tennessee State
  - Dished out a career-high four assists and had three points in 26 minutes against Southern
  - Totaled 10 points on 4-of-5 shooting, four rebounds, two assists and a career-high three steals vs. Idaho State

• Put together a strong performance off the bench against Creighton with career highs in points (15), field goals (six), 3-pointers (three) and minutes (32)

- Had three points, four rebound and a steal in 19 minutes off the bench against Sam Houston
- Made his Husker debut against Western Illinois, totaling seven points and three boards in 32 minutes of work
  - Spent the 2020-21 season at Xavier, playing in 15 games and averaging 3.3 points and 1.1 rebounds per game.
- Had season bests in points (10) and minutes (32) in his first career start at Marquette
- Had seven points in 20 minutes off the bench against Butler in the Big East Tournament
- Was a four-star recruit who ranked No. 81 by ESPN in the class of 2021
- Spent his senior season playing for Dave Boff at Roselle Catholic, averaging 18.8 points, 4.5 rebounds and 2.8 assists per game to earn first-team all-state honors

• Totaled 50 3-pointers as a senior, highlighted by hitting six 3-pointers in a 59-58 win over Gill St. Bernard's in the sectional championship

 Starred for St. Benedict's Prep in Newark during his sophomore and junior campaigns, averaging 18 points, 5.0 rebounds and 4.5 assists in 2018-19 en route to a state runner-up finish.

Played AAU ball for both Team Rio and City Rocks on the EYBL Circuit, averaging 19.7 points per game with City Rocks in 2019

# #1 - ALONZO VERGE JR. | SR. | G | 6-4 | 164 | CHICAGO, ILL



CAREE	.K 5	LAL	5																						
					Tota	I								Reb	ounds										
Year	GP	GS	Min	Avg	FG	FGA	Pct	3FG	3FGA	Pct	FT	FTA	Pct	Off	Def	Tot	Avg	PF	FO	Ast	TO	Blk	Stl	Pts	Avg
2019-20*	28	9	479	17.1	158	361	.438	22	76	.289	70	95	.737	18	79	97	3.5	45	1	63	60	3	39	408	14.6
2020-21*	23	21	685	29.8	111	284	.391	27	81	.333	72	89	.809	14	76	90	3.9	59	1	87	56	4	28	321	14.0
2021-22	17	17	494	29.0	90	210	.429	7	29	.241	55	72	.764	9	77	86	5.1	33	1	99	62	4	26	242	14.2
TOTAL	17	17	494	29.0	90	210	.429	7	29	.241	55	72	.764	9	77	86	5.1	33	1	99	62	4	26	242	14.2
All*	68	47	1925	28.3	359	855	.420	56	186	.301	197	256	.770	41	232	273	4.0	137	3	249	178	11	93	971	14.3
*-Statistics	s from	n Arizo	ona State	2																					

# MISC. STATS

Category	2021-22	Career*
Double-Figure Scoring	13	46
Double-Figure Rebounding	1	1
Double-Figure Assists	3	3
Double-Doubles	4	4
Led NU in Scoring	6	6
Led NU in Rebounding	6	6
Led NU in Assists	16	16
20+ Point Games	4	16
30+ Point Games	1	2
40+ Point Games	0	1
*-Includes Arizona State		

				TOT	AL		3-	PTS					REE	BOUND	S									
Opponent	Date	GS	Min	FG	FGA	Pct	3FC	FGA	Pct	FT	FTA	Pct	Off	Def	Tot	Avg	PF	FO	Α	TO	Blk	Stl	Pts	A
W. Illinois	11/9/21	*	35	9	20	.450	1	2	.500	7	9	.778	2	11	13	13.0	2	0	5	3	1	0	26	26
Sam Houston	11/12/21	*	31	4	16	.250	0	4	.000	5	8	.625	0	1	1	1.0	1	0	7	3	0	4	13	13
Creighton	11/16/21	*	22	5	15	.333	0	1	.000	0	0	.000	1	4	5	6.3	2	0	4	1	0	1	10	16
Idaho State	11/19/21	*	21	5	10	.500	1	2	.500	0	0	.000	0	4	4	5.8	3	0	4	1	0	2	11	15.
Southern	11/21/21	*	24	4	5	.800	0	0	.000	6	6	1.000	0	6	6	5.8	1	0	4	4	0	0	14	14
Tennessee State	11/23/21	*	33	7	11	.636	1	3	.333	3	7	.429	1	4	5	5.7	0	0	10	2	0	3	18	15.
South Dakota	11/27/21	*	16	1	7	.143	0	3	.000	1	1	1.000	0	2	2	5.1	2	0	5	2	0	1	3	13.
at NC State	12/1/21	*	54	11	22	.500	0	0	.000	3	4	.750	1	8	9	5.6	5	1	11	5	0	3	25	15
at Indiana	12/4/21	*	33	6	13	.462	1	2	.500	2	2	1.000	0	5	5	5.6	3	0	3	6	0	0	15	15.
Michigan	12/7/21	*	29	12	21	.571	1	3	.333	6	6	1.000	2	6	8	5.8	2	0	3	4	0	0	31	16.
vs. No. 18 Auburn	12/11/21	*	27	4	11	.364	0	1	.000	2	2	1.000	0	5	5	5.7	2	0	4	7	2	1	10	16.
Kansas State	12/19/21	*	35	7	14	.500	0	1	.000	7	9	.778	1	4	5	5.7	0	0	5	6	0	4	21	16.
Kennesaw State	12/22/21	*	31	5	9	.556	2	3	.667	4	6	.667	0	7	7	5.8	2	0	12	7	1	2	16	16.
No. 13 Ohio State	1/2/22	*	23	1	6	.167	0	1	.000	4	6	.667	0	2	2	5.5	0	0	4	1	0	2	6	15.
at No. 10 Michigan St.	1/5/22	*	29	2	10	.200	0	1	.000	1	1	1.000	1	3	4	5.4	2	0	5	3	0	2	5	14.
at Rutgers	1/8/22	*	20	2	7	.286	0	1	.000	0	1	.000	0	1	1	5.1	3	0	4	2	0	1	4	14.
No. 25 Illinois	1/11/22	*	30	5	13	.385	0	1	.000	4	4	1.000	0	4	4	5.1	3	0	9	5	0	0	14	14.
Totals		17	494	90	210	.429	7	29	.241	55	72	.764	9	77	86	5.1	33	1	99	62	4	26	242	14.

### SEASON/NEB/CAREER HIGHS

Points
Season:
College Career:
Rebounds
Season:
College Career:
Field Goals
Season:
College Career:
3-Point Field Goals
Season:
College Career:
Free Throws
Season:
College Career:
Free Throw Attempts
Season:
College Career:
Assists
Season:
College Career:
Steals
Season:
College Career:
Blocks
Season:
College Career:
Minutes Played
Season:
College Career:

31, Michigan (12/7/21) 43, vs. Saint Mary's (12/18/19) 13, Western Illinois (11/9/21) Same 12, Michigan (12/7/21) 18, vs. Saint Mary's (12/18/19) 2. Kennesaw State (12/22/21) 7, San Diego State (12/10/20)

7. Western Illinois (11/9/21) 10, at Cal (2/16/20)

9 Western Illinois (11/9/21) 11. Two times (11/26/20) 12. Kennesaw State (12/22/21)

Same 4. Two times (last. 12/19/21)

4. Four times (last, 12/19/21) 2, vs. Auburn (12/11/21)

Same

54, at NC State (12/1/21) Same

# NOTING ALONZO VERGE JR.

- Transferred to Nebraska in July of 2021, after testing the waters for the NBA Draft
- Nearly posted a double-double against Illinois with 14 points and nine assists along with four boards

• Had his fourth double-double of the season with 16 points, a career-high 12 assists and seven boards vs. Kennesaw State, as his 12 assists were the most by a Big Ten player this season

- Finished with a game-high 21 points, along with five boards, five assists and four steals vs. Kansas State
- Totaled 10 points, five rebounds and four assists in the loss to No. 18 Auburn
- Posted his second career 30-point game in the loss to Michigan with 31 points, eight rebounds and three assists
- Led NU with 15 points, five rebounds and three assists in the loss at Indiana
- Posted his third double-double of the season with 25 points, a career-high 11 assists and nine rebounds at NC State
- Recorded his second double-double against Tennessee State, finishing with 18 points and a career-high 10 assists
- Had 14 points on just five shots along with six boards and four assists in 24 minutes against Southern
- Finished with 11 points, four assists and four rebounds in 21 minutes against Idaho State
- Tallied 13 points, seven assists and tied his career high with four steals vs. Sam Houston
- Posted his first career double-double in the Huskers' opener with 26 points, a career-high 13 rebounds and five assists
- Spent the last two seasons at Arizona State, where he averaged in double figures in each of the past two seasons and was the Pac-12 Sixth Man of the Year in 2019-20
- Averaged 14.0 points, 3.8 assists and 3.9 rebounds per game in 2020-21, ranking among the Pac-12 leaders in scoring (15th), assists (seventh), assist-to-turnover ratio (1.55-to-1, sixth), steals (1.2, 13th) and free throw percentage (.809, 13th).
- Had five games of at least 20 points, including a season-high 28-point, eight-rebound effort against Oregon in the Pac-12 Tournament, as he averaged 27.0 ppg, 7.0 rpg, and 3.0 apg in two conference tournament games

• Was 2020 Pac-12 Sixth Man of the Year and an honorable-mention all-conference pick, as he averaged 14.6 points per game, 3.5 rebounds, 2.3 assists and 1.4 steals per game

• Led all bench scorers in Division 1 with 16.9 ppg in 19 games he came off the bench, highlighted by a 43-point effort against Saint Marv's

• Was a two-time NJCAA All-American at Moberly Area CC, where he set school marks with 1,603 points and 486 assists in two seasons

• Earned first-team NJCAA All-American as a sophomore, averaging a national best 30.9 points per game along with 8.2 assists and 4.2 rebounds per outing

 First-team all-state by Chicago Tribune and Chicago Sun Times as a senior at Thornton High School, where he averaged 26 points, eight rebounds and seven assists per game

# #2 - TREY MCGOWENS | JR. | G | 6-4 | 196 | PENDLETON, S.C



	ER S	TAT	S																						
					Tota	ıl								Reb	ounds										
Year	GP	GS	Min	Avg	FG	FGA	Pct	3FG	3FGA	Pct	FT	FTA	Pct	Off	Def	Tot	Avg	PF	FO	Ast	TO	Blk	Stl	Pts	Avg
2018-19*	33	32	918	27.8	113	271	.417	32	98	.327	126	165	.764	20	85	105	3.2	93	3	55	80	3	64	384	11.6
2019-20*	33	32	1110	33.6	124	338	.367	41	132	.311	91	126	.722	13	93	106	3.2	78	1	118	94	2	63	380	11.5
2020-21	27	27	765	28.3	95	243	.391	29	79	.367	69	105	.657	13	92	105	3.9	70	1	63	62	4	38	288	10.7
2021-22	3	3	69	23.0	5	13	.385	0	0	.000	9	14	.643	3	12	15	5.0	5	0	4	5	2	4	19	6.3
TOTAL	30	30	834	27.8	100	256	.391	29	79	.367	78	119	.655	16	104	120	4.0	75	1	67	67	6	42	307	10.2
All*	96	94	2862	29.8	337	865	.390	102	309	.330	295	410	.720	49	282	331	3.4	246	5	240	241	11	169	1071	11.2
*-Statistic	s fron	n Pittsl	burgh																						

2021-22 GAME-BY-GAME TOTALS MISC. STATS REBOUNDS 2021-22 Career TOTAL 3-PTS Category Opponent W. Illinois Date GS Min FG FG Pct 3FG FGA Pct FT FTΔ Off Def **Double-Figure Scoring** 0 54 11/9/21 3.0 6.0 5.0 .500 .500 26 0 0 0 Double-Figure Rebounding Sam Houston 11/12/21 33 2 5 .400 0 0 .000 4 6 .667 0 9 9 3 8.5 Creighton Idaho State 11/16/21 10 0 2 .000 0 0 .000 2 1.000 **Double-Figure Assists** 0 0 11/19/21 DNF Double-Doubles 0 0 Southern Tennessee State 11/21/21 DNP Led NU in Scoring 0 4 11/23/21 DNF DNF South Dakota 11/23/21 Led NU in Rebounding 0 3 at NC State 12/1/21 DNP Led NU in Assists 0 3 at Indiana 12/4/21 Michigan vs. No. 18 Auburn 12/7/21 12/11/21 0 DNF 20+ Point Games 8 DNP 30+ Point Games 0 3 Kansas State 12/19/21 DNP Kennesaw State No. 13 Ohio State 40+ Point Games 0 0 12/22/21 DNP DNF 1/2/22 at No. 10 Michigan State at Rutgers 1/5/22 DNP 1/8/22 DNP No. 25 Illinoi: 1/11/2: DNF

69 5 13 .385 0 0 .000

SEASON/N	EED LICUS
SEASUN/N	EER HIGHS

#### Points 9, Western Illinois (11/9/21) Season NEB Career 20, Michigan State (1/2/21) the last three years College Career: 33, Louisville (1/9/19) Rehounds Season: 9, Sam Houston (11/12/21) half of the loss against Creighton NFB Career 9. Two times (last. 11/12/20) College Career Same Field Goals 3. Western Illinois (11/9/21) Season: 7 vs. North Dakota State (11/28/20) NEB Career: first season at Nebraska in 2020-21 College Career: 12. Louisville (1/9/19) **3-Point Field Goals** Season: None 3, at Creighton (12/11/20) NEB Career: 4, Three times (last, 1/8/20) **College Career** Free Throws 4, Sam Houston (11/12/21) Season: NEB Career 6, two times (last, 1/2/21) College Career: 18, Florida State (1/14/19) in steals per game Free Throw Attempts Season 6, Two times (last, 11/12/21) throws (18) 9, at Wisconsin (12/20/20) NEB Career 19, Florida State (1/14/19) College Career Assists 2, Two times (last, 11/16/21) Season NEB Career: 6, Indiana (1/10/21) rpg and 3.6 spg College Career: 9, Georgia Tech (2/8/20) Steals Season 3. Western Illinois (11/9/21) NFB Career 3. Seven times (last. 11/9/21) College Career: 7, at West Virginia (12/8/18) Blocks Season None NFB Career 1 Four times (3/4/21) College Career 2, Binghamton (12/20/19) Minutes Played 33. Sam Houston (11/12/21) Season: NEB Career: 37. Indiana (1/10/21)

39. Two times (last. 2/29/20)

College Career:

# NOTING TREY MCGOWENS

14 .643

12 15 5.0

0 4 5 2 4 19 6.3

• Broke a bone in his right foot against Creighton on Nov. 16, and hopes to return to action by mid-January

• Three-year starter at the college level who has scored over 1,000 career points and ranked in the top five in the conference in steals the last three years

• Joined his younger brother, Bryce, in the Husker lineup in 2021-22 before suffering a broken bone in his right foot during the first alf of the loss against Creighton

- Tied his career high with nine boards and also tallied eight points, two assists and a blocked shot against Sam Houston
- Matched his Husker best with three steals, along with nine points and three rebounds in the loss to Western Illinois

 Ranked second on the team in scoring (10.7 ppg) and assists (2.3), while finishing fifth in the Big Ten with 1.4 steals per game in his irst season at Nebraska in 2020-21

- Reached double figures 17 times in 2020-21, including a season-high 20 points against No. 17 Michigan State
- Was a two-year starter at Pittsburgh, starting 64 of 66 games at the school

• Averaged 11.5 points, 3.6 assists, 3.3 rebounds and 1.9 steals per game, as he ranked among ACC leaders in steals (fourth), assists (10th), assist-to-turnover ratio (15th, 1.26-to-1) and minutes played (13th, 33.8 per game)

Posted 20 double-figure scoring games, including three games of at least 20 points

• Started 32 games as a freshman, averaging 11.6 points, 3.2 rebounds, 1.9 steals and 1.7 assists per game, finishing third in the ACC in steals per game

• Reached double figures 17 times and tied or set three single-game Pitt freshman records, including points (33), steals (7) and free throws (18)

- Scored a career-high 33 points against Louisville, going 12-of-19 from the field against the Cardinals
- Attended Hargrave (Va.) Military Academy as a senior, averaging 18.4 ppg, 6.3 apg, 5.4 rpg and 3.2 spg

• Led Wren (S.C.) High School to a 25-3 record and the AAAA State Championship game in 2017 after averaging 18.3 ppg, 6.8 apg, 4.3 rpg and 3.6 spg

• His father (Bobby) played football at Clemson before transferring to South Carolina State to play both football and basketball, finishing as the school's all-time receiving leader and helped the school make two NCAA Tournament appearances

His mother (Pam) played basketball at Western Carolina and is a high school basketball coach

# #3 - QUARAN MCPHERSON | FR. | G | 6-3 | 199 | QUEENS, N.Y.



CAREER STATS Total Rebounds FG FGA Pct Off Def Tot Avg <u>Year</u> 2020-21 GP GS Min Avg 3FG 3FGA Pct FT FTA Pct PF FO Ast TO Blk Stl Pts Avg DNP



MISC. STATS			2021-22 GA	ME-B)	<b>/-</b> G	ЯM	E TO	L/A	ALS															
Category	2021-22	Career					TOTAL			3-PTS					REBOUN									
Double-Figure Scoring	0	0	Opponent W. Illinois	Date 11/9/21	GS	Min DNP	FG FG	A	Pct	3FG FGA	Pct	FT	FTA	Pct	Off Def	Tot	Avg	PF	FO	Α	TO	Blk Stl	Pts	Avg
Double-Figure Rebounding	0	0	Sam Houston	11/12/21		DNP																		
Double-Figure Assists	0	0	Creighton	11/16/21		DNP																		
Double-Doubles	0	0	Idaho State Southern	11/19/21 11/21/21		DNP DNP																		
Led NU in Scoring	0	0	Tennessee State	11/23/21		DNP																		
Led NU in Rebounding	0	0	South Dakota	11/23/21		DNP																		
Led NU in Assists	0	0	at NC State at Indiana	12/1/21 12/4/21		DNP DNP																		
20+ Point Games	0	0	Michigan	12/7/21		DNP																		
30+ Point Games	0	0	vs. No. 18 Auburn Kansas State	12/11/21 12/19/21		DNP DNP																		
			Kennesaw State	12/22/21		DNP																		
			No. 13 Ohio State at No. 10 Michigan State			DNP DNP																		
			at Rutgers No. 25 Illinois	1/8/22 1/11/22		DNP DNP																		

	EB/CAR	

Points	
Season:	None
NEB Career:	Same
Rebounds	
Season:	None
NEB Career:	Same
Field Goals	
Season:	None
NEB Career:	Same
3-Point Field Goals	
Season:	None
NEB Career:	Same
Free Throws	
Season:	None
NEB Career:	Same
Free Throw Attempts	
Season:	None
NEB Career:	Same
Assists	
Season:	None
NEB Career:	Same
Steals	
Season:	None
NEB Career:	Same
Blocks	
Season:	None
NEB Career:	Same
Minutes Played	News
Season:	None
NEB Career:	Same

# **NOTING QUARAN MCPHERSON**

• Has not played in Nebraska's first 16 games and will likely redshirt

• True freshman guard who spent 2020-21 at Link Year (Mo.) School, helping the program to a 26-4 record and a runner-up finish at the 2021 Post-Grad Nationals

 Averaged 19 points and four assists per game at Link Year in 2020-21 and was also invited to the 2020 Pangos All-America festival, which featured 40 of the top players in the country in November of 2020.

 Spent his senior season playing for Woodstock (Conn.) Academy, averaging 14.6 points, 7.0 rebounds, 3.0 assists and 1.2 steals per game on a roster which sent 10 players to Division I programs

• Began his high school career at national power Christ the King High School, helping the school to a 19-10 record and a CHSAA Championship in 2019 despite missing the second half of the season to knee surgery, as he was on a 2018-19 roster which also featured Kofi Cockburn (Illinois) and Tyson Walker (Michigan State)

• Had offers from Arizona State, Georgia, St. John's and other high-major programs before choosing Nebraska

# #5 - BRYCE MCGOWENS | FR. | G | 6-7 | 179 | PENDLETON, S.C



CARE	ER S	TAT	S																						
					Tota	al								Reb	ounds										
Year	GP	GS	Min	Avg	FG	FGA	Pct	3FG	3FGA	Pct	FT	FTA	Pct	Off	Def	Tot	Avg	PF	FO	Ast	TO	Blk	Stl	Pts	Avg
2021-22	17	17	570	33.5	85	216	.394	20	79	.253	80	96	.833	15	79	94	5.5	39	1	28	35	8	13	270	15.9
TOTAL	17	17	570	33.5	85	216	.394	20	79	.253	80	96	.833	15	79	94	5.5	39	1	28	35	8	13	270	15.9



MISC. STATS			2021-22 GA	ME-B)	<b>/-</b> @	<b>AN</b>	IE 1	ΓOT.	ALS																		
Category	2021-22	Career					TOT				-PTS						BOUND	S									
Double-Figure Scoring	13	13	Opponent	Date	GS	Min	FG	FGA	Pct	3F0	G FGA	Pct	FT		Pct	Off	Def	Tot	Avg	PF	FO	<u>A</u>	<u>T0</u>	Blk	<u>Stl</u>		Avg
Double-Figure Rebounding	1	1	W. Illinois Sam Houston	11/9/21 11/12/21	*	39 36	4	18 13	.389 .692	1	5 7	.167 .571	10 7	12 9	.833 .778	1	6	5	6.0 5.5	2	0	1	2	1	0	25 29	25.0 27.0
Double-Figure Assists	0	0	Creighton	11/16/21	*	29	3	10	.300	0	3	.000	Ó	Ő	.000	Ô	5	5	5.3	3	Ő	Ō	1	Ō	0	6	20.0
Double-Doubles	1	1	Idaho State	11/19/21	*	27	3	6	.500	0	1	.000	0	0	.000	1	6	7	5.8	1	0	3	1	1	1	6	16.5
	1	1	Southern	11/21/21	*	31	4	9	.444	0	4	.000	10	10	1.000	1	10	11	6.8	4	0	4	4	1	2	18	16.8
Led NU in Scoring	6	6	Tennessee State South Dakota	11/23/21 11/27/21	*	31 33	5	10 12	.500	1	5	.200	2	8 10	.875 .800	1	5	6	6.7	1	0	4	3	0	1	18	17.0 17.7
Led NU in Rebounding	7	7	at NC State	12/1/21	*	58	9	23	.300	1	5	.400	5	7	.800	2	7	o Q	7.1	3	0	4	4	1	0	22	18.5
Led NU in Assists	1	1	at Indiana	12/4/21	*	33	3	14	.214	1	5	.200	1	1	1.000	0	5	5	6.9	3	Ő	1	3	Ō	1	8	17.3
20+ Point Games	4	4	Michigan	12/7/21	*	27	2	9	.222	0	4	.000	4	5	.800	2	4	6	6.8	0	0	1	0	0	0	8	16.4
30+ Point Games	0	0	vs. No. 18 Auburn	12/11/21	*	29	4	12	.333	0	4	.000	6	7	.857	0	2	2	6.4	4	0	1	2	1	0	14	16.2
			Kansas State Kennesaw State	12/19/21 12/22/21	*	33 26	4	14 7	.286	2	5	.250 .600	4	1	.571 .000	0	3	3	6.1 5.9	5	0	2	2	1	2	14 11	16.0 15.6
			No. 13 Ohio State	1/2/22	*	38	6	, 19	.316	2	6	.333	4	4	1.000	2	3	5	5.9	1	Ô	2	1	Ő	1	18	15.8
			at No. 10 Michigan St.	1/5/22	*	32	5	16	.313	1	7	.143	2	2	1.000	1	3	4	5.7	1	0	4	5	0	2	13	15.6
			at Rutgers	1/8/22	*	32	5	9	.556	1	2	.500	6	6	1.000	0	2	2	5.5	3	0	1	4	0	1	17	15.7
			Illinois	1/11/22		25	6	15	400	1	2	500	6	7	857	2	Λ	6	55	2	0	0	1	1	0	10	15.0

20 79 .253

# **SEASON/NEB/CAREER HIGHS**

Totals

Points	
Season:	29, Sam Houston (11/12/21)
NEB Career:	Same
Rebounds	
Season:	11, Southern (11/21/21)
NEB Career:	Same
Field Goals	
Season:	9, Two times (last, 12/1/21)
NEB Career:	Same
3-Point Field Goals	
Season:	4, Sam Houston (11/12/21)
NEB Career:	Same
Free Throws	
Season:	10, Two times (last, 11/21/21)
NEB Career:	Same
Free Throw Attempts	
Season:	12, Western Illinois (11/9/21)
NEB Career:	Same
Assists	4 Foundation of (look 4/F/22)
Season:	4, Four times (last, 1/5/22)
NEB Career: Steals	Same
Season:	2, Three times (1/5/22)
NEB Career:	2, Three times (1/3/22) Same
Blocks	Jaille
Season:	1, Eight times (last, 1/11/22)
NEB Career:	I, Light times (last, 1/11/22) Same
Minutes Played	Jame
Season:	58, at NC State (12/1/21)
NEB Career:	So, ut we state (12, 1, 21) Same

# **NOTING BRYCE MCGOWENS**

- Big Ten Freshman of the Week (Nov. 15, Nov. 29, Dec. 20)
- Five-star recruit who was a consensus top-25 player in the class of 2021 and joined his older brother, Trey, in the Husker program

96 .833

80

15 79 94 5.5 39 1 28 35

8 13 270 15.9

- Leads all Big Ten freshmen in scoring and is second in rebounding
- Scored a team-high 19 points and added six rebounds in the loss to No. 25 Illinois
- Paced NU with 17 points on 5-of-9 shooting in the loss at Rutgers

17 570 85 216 .394

- Finished with 13 points, four rebounds and career highs in both assists (four) and steals (two) at No. 10 Michigan State
- Led NU with 18 points and added five rebounds and a pair of assists in the OT loss to No. 13 Ohio State
- Totaled 14 points and a pair of assists in NU's loss to Kansas State and 14 points in the loss to No. 18 Auburn
- Went over 20 points for the fourth time this year with 24 points and nine rebounds at NC State
- Picked up his third 20-point game of the year with 22 points and a team-high 11 boards vs. South Dakota
- Finished with 18 points, six rebounds and four assists in the win over Tennessee State
- Posted his first career double-double with 18 points, 11 rebounds and four assists in the win over Southern
- Led NU with 29 points against Sam Houston, hitting 9-of-13 shot, including four 3-pointers, while adding five boards

 Set Nebraska school record for most points by a freshman in his debut with 25 points, including 10-of-12 from the line, in the loss to Western Illinois

- Selected to the Iverson Classic and was a Jordan Brand Classic selection as a senior
- Totaled 2,341 points in high school, including 285 3-pointers while shooting 41 percent from beyond the arc, while also carrying a weighted 4.15 GPA

• Named Gatorade and Max Preps Player of the Year in South Carolina in 2020-21, as he averaged 21.6 points, 4.7 rebounds and 3.1 assists per contest for Legacy Early College and Coach BJ Jackson.

• Was the leading scorer at the St. James NIBC Invitational, posting 20.9 points per contest in seven appearances in a field featuring many of the country's top teams and helped the school to a 14-7 record playing a national schedule as a senior

• Spent his first three seasons at Wren High School, totaling 1,882 points and was a three-time all-state performer and two-time Region 1-AAAA Player of the Year

• His junior season was highlighted by a school-record 67-point performance in the second round of the state tournament, as he hit 22-of-28 shots from the field, including eight 3-pointers.

His father (Bobby) played football at Clemson before transferring to South Carolina State to play both football and basketball,

finishing as the school's all-time receiving leader and helped the school make two NCAA Tournament appearances

• His mother (Pam) played basketball at Western Carolina and is a high school basketball coach

<sup>•</sup> His 29-point effort was one off Nebraska's freshman mark (Tyronn Lue), and he is one of only two Husker players to ever have multiple 25-point games as a freshman (Dave Hoppen)

# #10 - KOBE WEBSTER | SR. | G | 6-0 | 176 | INDIANAPOLIS, IND.



	CAREE	RS	TAT	S																						
						Tota									Reb	ounds										
	Year	GP	GS	Min	Avg	FG	FGA	Pct	3FG	3FGA	Pct	FT	FTA	Pct	Off	Def	Tot	Avg	PF	FO	Ast	TO	Blk	Stl	Pts	Avg
	2017-18*	28	28	935	33.4	165	383	.431	59	161	.366	57	73	.781	10	106	116	4.1	44	0	97	63	3	20	446	15.9
	2018-19*	31	31	1054	34.0	195	455	.429	76	184	.413	60	85	.706	14	123	137	4.4	60	0	97	50	1	34	526	17.0
	2019-20*	26	26	876	33.7	173	415	.417	49	147	.333	50	64	.781	12	71	83	3.2	37	0	93	54	3	23	445	17.1
	2020-21	27	5	627	23.2	78	204	.382	46	121	.380	17	26	.654	4	43	47	1.7	25	0	34	25	1	16	219	8.1
_	2021-22	15	0	301	20.1	34	86	.395	15	42	.357	14	22	.636	1	19	20	1.3	16	0	23	10	0	9	97	6.5
	TOTAL	42	5	925	22.0	112	290	.386	61	163	.374	31	48	.646	5	62	67	1.6	41	0	57	35	1	25	316	7.5
-	All*	127	90	3788	29.8	645	1543	.418	245	655	.374	198	270	.733	41	362	403	3.2	182	0	344	202	8	102	1733	13.6

\* Statistics from Western Illinois

MISC. STATS			2021-22 GA	ME-BY-	GAN	1E 1	ΓΟΤ	ALS																		
Category	2021-22	Career*				TO				PTS						BOUND										
Double-Figure Scoring	2	85	Opponent		S Min	FG	FGA	Pct	3FG	FGA	Pct	FT	FTA	Pct	Off	Def	Tot	Avg	PF	FO	Α	TO	Blk	Stl	Pts	Avg
Double-Figure Rebounding	0	1	W. Illinois Sam Houston	11/9/21 11/12/21	DNP DNP																					
Double-Figure Assists	0	0	Creighton	11/16/21	23	8	11	.727	4	7	.571	0	0	.000	0	1	1	1.0	2	0	2	0	0	2	20	20.0
Double-Doubles	0	1	Idaho State	11/19/21	29	3	6	.500	0	0	.000	1	1	1.000	0	3	3	2.0	3	0	5	0	0	1	7	13.5
Led NU in Scoring	1	4	Southern Tennessee State	11/21/21 11/23/21	19 12	1	4	.250 1.000	1	3	.333 .000	3	4	.750 .000	1	1	2	2.0	0	0	1	0	0	2	6	11.0 8.8
0	1	4	South Dakota	11/23/21	29	2	10	.300	1	3	.333	2	2	.667	0	0	0	1.8	1	0	3	0	0	0	0	8.8
Led NU in Rebounding	1	1	at NC State	12/1/21	22	3	7	.429	1	4	.250	0	0	.000	0	ñ	ñ	1.5	2	ñ	0	1	n	0	7	8.5
Led NU in Assists	1	1	at Indiana	12/4/21	18	3	ý 9	.333	1	3	.333	ŏ	ŏ	.000	ŏ	1	1	1.4	Ō	ŏ	2	Ō	ŏ	2	7	8.3
20+ Point Games	1	27	Michigan	12/7/21	12	0	5	.000	0	4	.000	0	0	.000	0	0	0	1.3	0	0	0	0	0	0	0	7.3
30+ Point Games	0	1	vs. No. 18 Auburn	12/11/21	15	1	3	.333	1	3	.333	2	2	1.000	0	1	1	1.2	0	0	1	3	0	0	5	7.0
40+ Point Games	ő	1	Kansas State	12/19/21	17	0	3	.000	0	2	.000	0	0	.000	0	0	0	1.1	2	0	0	0	0	1	0	6.3
	0	1	Kennesaw State	12/22/21	23	1	/	.143	1	3	.333	3	5	.600	0	2	2	1.2	2	0	1	0	0	0	b	6.3
*-Includes Western Illinois			No. 13 Ohio State	1/2/22	31	2	6	.333	2	3	.667	2	3	.667	0	3	3	1.3	1	0	2	1	0	0	8	6.4
			at No. 10 Michigan St.	1/5/22	20	5	8	.625	2	4	.500	1	3	.333	0	4	4	1.5	2	0	2	1	0	0	13	6.9
			at Rutgers	1/8/22	18	2	4	.500	1	2	.500	0	1	.000	0	0	0	1.4	0	0	2	2	0	1	5	6.8
			No. 25 Illinois	1/11/22	14	1	2	.500	0	1	.000	0	0	.000	0	0	0	1.3	0	0	1	1	0	0	2	6.5
			Totals	(	301	34	86	.395	15	42	.357	14	22	.636	1	19	20	1.3	16	0	23	10	0	9	97	6.5

# SEASON/NEB/CAREER HIGHS

20, vs. Creighton (11/16/21)

23, at Northwestern (3/7/21)

4, at Michigan State (1/5/22)

40, Omaha (2/22/20)

5, Rutgers (3/1/21)

10. Two times (11/6/18)

15. Omaha (2/22/20)

Same

8. vs. Creighton (11/16/21)

4, vs. Creighton (11/16/21)

7, at Northwestern (3/7/21)

3, South Dakota (11/27/21)

3, Three times (last, 1/5/22)

3, Nevada (11/26/20)

8, Denver (1/11/20)

4, Nevada (11/26/20)

10, vs. Denver (1/11/20)

5, Idaho State (11/19/21)

5, Two times (11/19/21)

3. Nevada (11/26/20)

None

4, St. Mary's (11/11/17)

8, Two times (last, 11/28/17)

2, Two times (last, 11/21/21)

8. Two times (last. 11/16/21)

#### Points

Season: NEB Career: College Career: Rebounds

Season: NEB Career: College Career:

Field Goals Season:

NEB Career:

College Career: 3-Point Field Goals

Season: NEB Career:

College Career:

Free Throws Season:

NEB Career:

College Career: Free Throw Attempts

Season:

NEB Career: College Career:

Assists Season:

NEB Career: College Career: Steals Season:

NEB Career: College Career: Blocks Season: NEB Career:

Season:

NEB Career:

College Career:

NEB Career: 1, at Creighton (12/11/10) College Career: 1, Eight times (last, 12/11/20) Minutes Played

> 31, Ohio State (1/2/22) 34, Three times (3/10/21) 43, at Omaha (1/23/20)

# **NOTING KOBE WEBSTER**

- Super senior who has made 126 appearances at the Division I level and ranks 28th among active Division I players with 1,731 points
- Returning third-team Academic All-American who is pursuing a master's degree in higher education administration at Nebraska
- Held to two points and an assist in 14 minutes against No. 25 Illinois
- Had five points and two assists in 18 minutes off the bench at Rutgers
- Came off the bench with 13 points on 5-of-8 shooting and a season-high four rebounds at No. 10 Michigan State
- Had eight points, three rebounds and two assists in 31 minutes in the loss to No. 13 Ohio State
- Totaled seven points, two assists and two steals in the loss at Indiana
- Had seven points in 22 minutes off the bench at NC State
- Had nine points and three assists in a season-high 29 minutes against South Dakota
- Finished with six points and an assist in 19 minutes against Southern
- Had seven points and matched his NU best with five assists in 29 minutes against Idaho State
- Made his 2021-22 debut against Creighton, finishing with 20 points on 8-of-11 shooting in 23 minutes off the bench
- Missed the first two games because of an injury, the first game he has missed in his collegiate career
- Played in all 27 games in 2020-21, including five starts, and averaged 8.1 points and 1.3 assists per game in 2020-21
- Led the Huskers in 3-point percentage (.380) and was second on the team with 46 3-pointers
- Totaled double figures 12 times, including a season-high 23 points and five assists at Northwestern, which included 7-of-12 from
- 3-point range, and 20 points against ACC Tournament champion Georgia Tech, when he hit 7-of-9 shots from the field, including six 3-pointers
- Played his best basketball down the stretch, averaging 12.8 ppg on 41 percent shooting, including 43 percent from 3-point range over his final six contests.
  - Three-year starter at Western Illinois, starting 85 games and earning All-Summit League honors in 2019 and 2020
- Started 26 games at WIU in 2019-20, averaging 17.1 points, 3.6 assists and 3.2 rebounds per game en route to second-team allconference honors
- Ranked among league leaders in scoring (sixth), assists (fifth) and assist-to-turnover ratio (1.72-to-1, fourth)
- Had six 20-point games, including a school-record 40-point performance against Omaha, in 2019-20
- Garnered second-team all-Summit League honors in 2018-19 after averaging 17.0 points, 4.0 rebounds and 3.1 assists per game, while finishing fifth in scoring, assist-to-turnover ratio and 3-pointers per game

• Attended Park Tudor School in Indianapolis, helping the school to a pair of state titles in 2014 and 2015 with Jaren Jackson Jr. (Michigan State) and Trevon Bluiett (Xavier)

• Started three seasons at Park Tutor, averaging 16 points, four rebounds and four assists per game as a senior to earn third-team all-state by the AP

• Graduated with a degree in management in 2020, and was a first-team CoSIDA Academic All-District pick in 2019

# #11 - LAT MAYEN | JR. | F | 6-9 | 217 | ADELAIDE, AUSTRALIA



CAREE	R S	TAT	S																						
					Tota	ıl								Reb	ounds										
Year	GP	GS	Min	Avg	FG	FGA	Pct	3FG	3FGA	Pct	FT	FTA	Pct	Off	Def	Tot	Avg	PF	FO	Ast	то	Blk	Stl	Pts	Avg
2018-19*	17	0	134	7.9	11	26	.423	7	20	.350	7	9	.778	5	16	21	1.2	14	0	4	11	4	4	36	2.1
2020-21	27	27	690	25.6	82	207	.396	48	138	.348	21	27	.778	22	101	123	4.6	69	2	17	41	15	13	233	8.6
2021-22	16	16	350	21.9	26	78	.333	13	53	.245	11	16	.688	10	49	59	3.7	38	1	12	17	4	6	76	4.8
TOTAL	43	43	1042	24.2	108	285	.379	61	191	.319	32	43	.744	32	149	181	4.2	107	3	29	58	18	19	309	7.2
All*	60	43	1176	19.6	119	311	.383	68	211	.322	39	52	.750	37	165	202	3.4	121	3	33	69	22	23	345	5.8
*-Statistics	from	TCU																							

MISC. STATS	2024 22	• •							ALS																		
Category	2021-22	Career*					TOT				PTS						BOUNE									-	
Double-Figure Scoring	0	11	Opponent W. Illinois	Date 11/9/21	GS	Min DNP	FG	FGA	Pct	3FG	FGA	Pct	FI	FTA	Pct	Off	Def	Tot	Avg	PF	FO	A	TO	Bik	Stl	Pts	Avg
Double-Figure Rebounding	0	2	Sam Houston	11/9/21	*	18	0	4	.000	0	4	.000	0	0	.000	0	0	0	0.0	0	0	0	1	0	0	0	0.0
Double-Figure Assists	0	0	Creighton	11/16/21	*	20	2	6	.333	2	4	.500	3	5	.600	0	5	5	2.5	4	0	0	1	0	0	9	4.5
Double-Doubles	0	1	Idaho State Southern	11/19/21 11/21/21	*	18 18	3	7	.429 .250	2	5	.400 .000	0	0	.000. .000.	0	2	2	2.3 2.0	0	0	2	0	0	1	8	5.7 4.8
Led NU in Scoring	0	4	Tennessee State	11/21/21	*	36	1	4	.250	1	3 4	.000	2	2	1.000	1	4	5	2.0	2	0	2	1	1	1	5	4.8
Led NU in Rebounding	2	5	South Dakota	11/27/21	*	14	1	2	.500	0	0	.000	0	0	.000	0	4	4	2.8	4	0	1	2	1	0	2	4.3
Led NU in Assists	0	1	at NC State at Indiana	12/1/21 12/4/21	*	17	3	7	.429 .250	2	6	.333 .000	0	0	.000. .000.	1	3	4	3.0 2.9	4	0	1	2	0	1	8	4.9 4.5
20+ Point Games	0	1	Michigan	12/7/21	*	20	1	5	.200	1	5	.200	1	2	.500	1	2	3	2.9	2	0	Ō	1	1	0	4	4.4
30+ Point Games	0	0	vs. No. 18 Auburn	12/11/21	*	26	2	5	.400	0	1	.000	2	2	1.000	2	5	7	3.3	1	0	1	1	0	0	6	4.6
*-Includes TCU	Ū	0	Kansas State Kennesaw State	12/19/21 12/22/21	*	18 20	1	4	.250 .333	0	3	.000	1	1	1.000	1	2	3	3.3 3.2	2	0	0	2	1	1	3	4.5 4.6
			No. 13 Ohio State	1/2/22	*	31	3	8	.375	0	4	.000	2	4	.500	3	4	7	3.5	5	1	1	1	0	Ō	8	4.8
			at No. 10 Michigan St.	1/5/22	*	26	1	3	.333	1	3	.333	0	0	.000	1	3	4	3.5	1	0	1	1	0	1	3	4.7

.400

13 53

SFASO	N/NER/CAP	REER HIGHS

Points

Season

NEB Career:

Rehounds

NFB Career

Field Goals

Season: NEB Career:

Season:

Season:

Season:

Assists

Season

Steals Season

Blocks Season

NEB Career:

NEB Career:

NFB Career

Season: NFB Career

College Career

NEB Career

NEB Career:

Free Throws

NEB Career:

Season:

#### 9, vs. Creighton (11/16/21) 25, Rutgers (3/1/21) College Career: Same 7, Two times (last, 1/2/22) 13. at Iowa (3/4/21) College Career: Same 3. Two times (last. 1/2/22) 9, Rutgers (3/1/21) College Career: Same **3-Point Field Goals** 2, Five times (last, 1/11/22) 5, Rutgers (3/1/21) College Career: Same 3, Two times (last, 1/2/22) 3, four times (last, 1/2/22) College Career: 3, five times (last, 1/2/22) Free Throw Attempts 5, vs. Creighton (11/16/21) Same College Career: Same 2, Three times (last, 12/22/21) 4, South Dakota (12/1/20) College Career: Same 1, Six times (last, 1/5/22) 2, Two times (last, 2/17/21) College Career: 2, Three times (last, 2/17/21) 1. Four times (last, 12/19/21) 3, Wisconsin (12/22/20) College Career: Same **Minutes Played** 36. Tennessee State (11/23/21) 37. Illinois (2/12/21)

Same

# NOTING LAT MAYEN

- Returning frontcourt starter who is finding his groove after being sidelined by an ankle injury
- Had six points, including 2-of-2 from 3-point range, and six rebounds in the loss to No. 25 Illinois
- Finished with eight points and matched his season high with seven rebounds in the loss to No. 13 Ohio State

1.000 .245

0 0 .000

11 16

- Had six points, two rebounds and a pair of assists in the win over Kennesaw State
- Finished with six points and a season-high seven rebounds in 26 minutes against No. 18 Auburn
- Had eight points and four rebounds in 16 minutes at NC State

1/11/22

No. 25 Illinois

34

- Totaled eight points and two boards in 18 minutes in the win over Idaho State
- Had nine points and five boards in 20 minutes against Creighton
- Was one of two Huskers to start all 27 games in 2020-21, as he averaged 8.6 points and 4.5 rebounds per game
- Ranked fourth on the team in scoring and third in rebounding while shooting 35 percent from 3-point range
- Averaged 13.3 points and 6.3 rebounds per game in his final four games, shooting 40 percent from 3-point range
- Posted his first career double-double with 14 points and a career-high 13 rebounds at No. 5 lowa
- Scorched the nets for a career-high 25 points on 9-of-11 shooting, including five 3-pointers, against Rutgers

• Rated the No. 18 JUCO player nationally in 2019-20 at Chipola (Fla.) College, as he averaged 11.8 points, 8.4 rebounds and 2.7 assists per game

- Shot 38 percent from 3-point range while posting eight double-doubles on the year
- Played in 17 games at TCU in 2018-19 before a knee injury ended his redshirt freshman season
- Was one of the top recruits in Australia in the 2017 class, as he was a four-star recruit and the No. 2 ranked player in Australia by AUSA Hoops

 Was a member of the Australian National Program, playing in the 2016 Albert Schweitzer Tournament in Germany on the U18 team and was in the U19 National Team program.

 Averaged 12.0 points, 5.3 rebounds and 0.8 assists for Basketball Australia Centre of Excellence during the 2016-17 season, shooting 39.5 percent from 3-point range

20 18 174 10.2

# #13 - DERRICK WALKER | JR. | F | 6-9 | 239 | KANSAS CITY, MO.



CAREE	RS	TAT	S																						
					Tota	ıl								Reb	ounds										
Year	GP	GS	Min	Avg	FG	FGA	Pct	3FG	3FGA	Pct	FT	FTA	Pct	Off	Def	Tot	Avg	PF	FO	Ast	TO	Blk	Stl	Pts	Avg
2017-18*	34	0	299	8.8	28	47	.596	0	0	.000	10	25	.400	29	46	75	2.2	43	0	9	21	7	3	66	1.9
2018-19*	30	0	160	5.3	10	19	.526	0	0	.000	5	19	.263	8	24	32	1.1	28	0	7	6	3	6	25	0.8
2020-21	16	16	332	20.8	42	70	.600	0	1	.000	10	22	.455	23	52	75	4.7	48	1	25	26	13	13	94	5.9
2021-22	17	17	453	26.7	75	102	.735	0	1	.000	24	35	.686	35	72	107	6.3	42	0	22	31	20	18	174	10.2
TOTAL	33	33	786	23.8	117	172	.680	0	2	.000	34	57	.596	58	125	183	5.5	90	1	47	57	34	31	268	8.1
All*	97	33	1244	12.8	155	238	.651	0	2	.000	49	101	.485	95	195	290	3.0	161	1	63	84	44	40	359	3.7

\* Statistics from Tennessee

Totals

MISC. STATS			2021-22 GA	ME-B\	′-G	AN	IE 1	ΓΟΤ/	ALS																		
Category	2021-22	Career*					тот				PTS						BOUNE	S									
Double-Figure Scoring	11	15	Opponent	Date	GS	Min	FG	FGA	Pct	3FG	FGA	Pct	FT	FTA	Pct	Off	Def	Tot	Avg	PF	FO	<u>A</u>	TO	Blk	Stl	<u>Pts</u>	Avg
Double-Figure Rebounding	3	3	W. Illinois Sam Houston	11/9/21 11/12/21	*	29 20	1 2	3	.333 1.000	0	1	.000 .000	2	4	1.000 .750	2	6 5	8	8.0 8.0	4	0	0	1	1 2	0 1	4	4.0 5.5
Double-Figure Assists	0	0	Creighton	11/16/21	*	19	0	2	.000	0	0	.000	0	0	.000	3	2	5	7.0	2	0	3	1	2	0	0	3.7
Double-Doubles	3	3	Idaho State Southern	11/19/21 11/21/21	*	21 22	5 7	5 8	1.000 .875	0	0 0	.000 .000	4	5 2	.800 .500	0	3 4	3 4	6.0 5.6	2	0	0	2	0	0	14 15	6.3 8.0
Led NU in Scoring	2	2	Tennessee State	11/23/21	*	29	7	7	1.000	0	0	.000	2	6	.333	0	6	6	5.7	3	0	0	1	1	0	16	9.3
Led NU in Rebounding	8	8	South Dakota at NC State	11/27/21 12/1/21	*	19 50	6	7	.857 .625	0	0	.000 .000	1	1	1.000 1.000	1	4	5 13	5.6 6.5	1	0	0	1	1	1	13	9.9 10.1
Led NU in Assists	1	3	at Indiana	12/1/21	*	24	4	5	.800	0	0	.000	0	1	.000	3	1	4	6.2	4	0	4	1	0	2	8	9.9
20+ Point Games	0	0	Michigan	12/7/21	*	19	0	0	.000	0	0	.000	1	2	.500	1	3	4	6.0	2	0	0	0	1	0	1	9.0
30+ Point Games	0	0	vs. No. 18 Auburn Kansas State	12/11/21 12/19/21	*	30 33	4	4	1.000 .600	0	0	.000	2	2	1.000 .000	5	5	10 9	6.4 6.6	3	0	4	0	2	2	10 6	9.1 8.8
*-Includes Tennessee			Kennesaw State	12/22/21	*	24	4	5	.800	Ő	Ő	.000	3	3	1.000	2	2	4	6.4	1	Ő	1	2	3	1	11	9.0
			No. 13 Ohio State	1/2/22	*	35	6	10	.600	0	0	.000	3	4	.750	3	7	10	6.6	3	0	1	3	0	4	15	9.4
			at No. 10 Michigan St.	1/5/22	*	32	8	9	.889	0	0	.000	0	0	.000	0	1	1	6.3	1	0	2	4	1	2	16	9.9
			at Rutgers	1/8/22	*	23	6	11	.545	0	0	.000	0	1	.000	2	4	6	6.3	3	0	1	0	1	1	12	10.0
			No. 25 Illinois	1/11/22	*	28	7	11	.636	0	0	.000	0	0	.000	3	4	7	6.3	2	0	2	2	0	1	14	10.2

0 1 .000

17 453 75 102 .735

#### SEASON/NEB/CAREER HIGHS

Points Season: 16, Two times (last, 1/5/22) NEB Career: Same College Career: Same Rebounds Season: 13, at NC State (12/1/21) NEB Career: Same College Career: Same Season: None NEB Career: None NEB Career: None Free Throws Season: 4, Idaho State (11/19/21)
NEB Career:     Same       College Career:     Same       Rebounds     Same       Season:     13, at NC State (12/1/21)       NEB Career:     Same       College Career:     Same       Field Goals     Season:       Season:     8, at Michigan State (15/22)       NEB Career:     Same       College Career:     Same       College Career:     Same       College Career:     None       College Career:     None       College Career:     None       Fee Career:     None       Free Throws     Same
College Career:     Same       Rebounds     13, at NC State (12/1/21)       NEB Career:     Same       College Career:     Same       Field Goals     5       Season:     8, at Michigan State (1/5/22)       NEB Career:     Same       College Career:     Same       3-Point Field Goals     Same       Season:     None       NEB Career:     None       College Career:     None       College Career:     None       Free Throws     Same
Rebounds         Season:       13, at NC State (12/1/21)         NEB Career:       Same         College Career:       Same         Field Goals       Season:         Season:       8, at Michigan State (1/5/22)         NEB Career:       Same         College Career:       Same         3-Point Field Goals       Season:         Season:       None         NEB Career:       None         College Career:       None         College Career:       None         Free Throws       Vertice
Season: 13, at NC State (12/1/21) NEB Career: Same Field Goals Season: 8, at Michigan State (1/5/22) NEB Career: Same College Career: Same 3-Point Field Goals Season: None NEB Career: None College Career: None Free Throws
NEB Career:     Same       College Career:     Same       Field Goals     Season:       Season:     8, at Michigan State (1/5/22)       NEB Career:     Same       College Career:     Same       3-Point Field Goals     Season:       Season:     None       NEB Career:     None       College Career:     None       College Career:     None       Free Throws     Season:
College Career:     Same       Field Goals     Season:     8, at Michigan State (1/5/22)       NEB Career:     Same       College Career:     Same       3-Point Field Goals     Season:       Season:     None       NEB Career:     None       College Career:     None       Free Throws     None
Field Goals       Season:     8, at Michigan State (1/5/22)       NEB Career:     Same       College Career:     Same       3-Point Field Goals     Season:       Season:     None       NEB Career:     None       College Career:     None       Free Throws     Kenter
Season:     8, at Michigan State (1/5/22)       NEB Career:     Same       College Career:     Same       3-Point Field Goals     Season:       Season:     None       NEB Career:     None       College Career:     None       Free Throws     None
NEB Career:     Same       College Career:     Same       3-Point Field Goals     Season:       Season:     None       NEB Career:     None       College Career:     None       Free Throws     Free Throws
College Career:     Same       3-Point Field Goals     Season:       Season:     None       NEB Career:     None       College Career:     None       Free Throws     Season
3-Point Field Goals Season: None NEB Career: None College Career: None Free Throws
Season: None NEB Career: None College Career: None Free Throws
NEB Career: None College Career: None Free Throws
College Career: None Free Throws
Free Throws
Season: 4, Idaho State (11/19/21)
NEB Career: Same
College Career: Same
Free Throw Attempts
Season: 6, Tennessee State (11/23/21)
NEB Career: Same
College Career: Same
Assists
Season: 4, Two times (last, 12/11/21)
NEB Career: 6, vs. Penn State (3/10/21)
College Career: Same
Steals
Season: 4, Ohio State (1/2/22)
NEB Career: Same
College Career: Same
Blocks
Season: 3, Kennesaw State (12/22/21)
NEB Career: 3, Two Times (last, 12/22/21)
College Career: Same
Minutes Played
Season: 50, at NC State (12/1/21)
NEB Career: Same

Same

College Career:

# **NOTING DERRICK WALKER**

24 35 .686

107

6.3 42 0 22 31

35 72

- School Record Holder for Most Consecutive Field Goals (15, Nov. 21-27, 2021)
- Graduated from Nebraska in May of 2021 and was the first member of his family to earn a college degree
- Is putting together his best season, posting career highs in both scoring and rebounding while shooting 74 percent from the field
- Reached double figures for the fifth straight game with 14 points, seven rebounds and two assists against No. 25 Illinois
- Had 12 points and six rebounds in 23 minutes at Rutgers as he battled foul trouble in the first half
- Matched his career high with 16 points on 8-of-9 shooting and added two steals at No. 10 Michigan State
- Posted his third double-double of the season with 15 points, 10 rebounds and a career-high four steals in the OT loss to No. 13 OSU
- Had 11 points, four rebounds and matched his career high with three blocked shots vs. Kennesaw State
- Grabbed nine rebounds and had six points in 33 minutes vs. Kansas State

• Recorded his second double-double of the season against No. 18 Auburn with 10 points, 10 rebounds as well as season bests in assists (four), steals (two) and blocked shots (two) in 30 minutes

• Had eight points and four rebounds while adding a pair of steals in 24 minutes at Indiana

• Posted his first career double-double with 12 points and a career-high 13 rebounds along with four assists, two blocks and two steals in 50 minutes at NC State

- Reached double figures for the fourth straight game with 13 points and five boards against South Dakota
- Hit all seven shots from the field in posting a career high 16 points and six boards against Tennessee State
- Set a career high with 15 points on 7-of-8 shooting, four rebounds, three assists and two blocks in the win over Southern
- Matched his career high with 14 points on 5-of-5 shooting and three boards vs. Idaho State
- Totaled eight points, seven rebounds and two blocks in 20 minutes against Sam Houston
- Had four points and eight rebounds in the loss to Western Illinois in the season opener
- Started all 16 games after he was eligible in January of 2021, averaging 5.9 ppg on 60 percent shooting and 4.8 caroms per game

• Closed the 2020-21 season with one of his best performances of the season - an eight-point, eight-rebound, six-assist performance against Penn State in the Big Ten Tournament

- Missed NU's first 11 games after an NCAA suspension dating back from his time at Tennessee
- Played in 30 games at Tennessee in 2018-19 as the Volunteers reached the NCAA Sweet 16
- Helped the Volunteers to an SEC title in 2017-18, playing in 34 games and averaging 1.9 points and 2.2 rebounds per outing

• A four-star prospect by ESPN who played at Sunrise (Kan.) Christian Academy, averaging 14 points and seven rebounds per game in 2016-17

• Played on MOKAN Elite AAU program with NBA stars Trae Young and Michael Porter Jr.

• Spent freshman-junior years at Raytown High School, the alma mater of former Husker great and current Los Angeles Clippers Coach Tyronn Lue

# #14 - TREVOR LAKES | SR. | F | 6-8 | 220 | LEBANON, IND



CAREE	ER S	TAI	<u>s</u>																						
					Tota	ıl								Reb	ounds										
Year	GP	GS	Min	Avg	FG	FGA	Pct	3FG	3FGA	Pct	FT	FTA	Pct	Off	Def	Tot	Avg	PF	FO	Ast	TO	Blk	Stl	Pts	Avg
2017-18*	28	3	378	13.5	53	118	.449	47	104	.452	4	7	.571	9	43	52	1.9	43	0	12	14	6	12	157	5.6
2018-19*	25	25	751	30.0	119	278	.428	87	219	.397	27	32	.844	17	121	138	5.5	55	0	21	19	17	8	352	14.1
2019-20*	30	28	966	32.2	157	344	.456	101	254	.398	55	69	.797	25	162	187	6.2	60	0	29	27	18	20	470	15.7
2020-21	14	1	137	9.8	15	40	.375	12	36	.333	3	4	.750	2	14	16	1.1	4	0	5	2	1	1	45	3.2
2021-22	8	0	71	8.9	4	14	.286	3	13	.231	1	2	.500	1	6	7	0.9	7	0	2	1	1	2	12	1.5
TOTAL	22	1	208	9.5	19	54	.352	15	49	.306	4	6	.667	3	20	23	1.0	11	0	7	3	2	3	57	2.6
All*	105	57	2304	21.9	348	804	.433	250	626	.399	90	114	.789	54	346	400	3.8	169	0	69	63	43	43	1036	9.9

Statistics from Indianapolis

MISC. STATS			2021-22 GA	ME-BY-	Gan	1E 1	ΓΟΤ	ALS																		
Category	2021-22	Career*				TOT				PTS						OUND										
Double-Figure Scoring	0	52	Opponent W. Illinois		Min	<b>FG</b>		Pct		FGA	.000	FT	FTA	Pct		Def	Tot 0	Avg	PF	FO	<u>A</u>	<u>T0</u>	Blk	Stl	Pts	
Double-Figure Rebounding	0	2	Sam Houston	11/9/21 11/12/21	4 DNP	U	0	.000	0	0	.000	0	0	.000	0	0	U	0.0	1	0	0	U	0	U	0	0.0
Double-Figure Assists	0	0	Creighton	11/16/21	DNP																					
Double-Doubles	0	2	Idaho State Southern	11/19/21 11/21/21	5	0	2	.000. 000.	0	2	.000. .000.	0	0	.000 .500	0	1	1	0.5 0.3	1	0	0	0	0	0	0	0.0 0.3
Led NU in Scoring	0	0	Tennessee State	11/23/21	DNP	0	T	.000	0	1	.000	1	2	.500	0	0	0	0.5	0	0	0	0	0	0	Ţ	0.5
Led NU in Rebounding	0	0	South Dakota	11/27/21)	DNP																					
Led NU in Assists	0	0	at NC State at Indiana	12/1/21 12/4/21	DNP DNP																					
20+ Point Games	0	15	Michigan	12/7/21	DNP																					
30+ Point Games	0	0	vs. No. 18 Auburn Kansas State	12/11/21 12/19/21	10 DNP	1	3	.333	1	3	.333	0	0	.000	0	1	1	0.5	1	0	0	0	0	0	3	1.0
*-Includes Indianapolis			Kennesaw State	12/22/21	15	3	5	.600	2	4	.500	0	0	.000	0	1	1	0.6	1	0	1	0	0	1	8	2.4
			No. 13 Ohio State	1/2/22	6	0	1	.000	0	1	.000	0	0	.000	0	0	0	0.5	1	0	0	0	0	0	0	2.0
			at No. 10 Michigan St.	1/5/22	11	0	0	.000	0	0	.000	0	0	.000	0	2	2	0.7	0	0	0	0	0	1	0	1.7
			at Rutgers	1/8/22	17	0	2	.000	0	2	.000	0	0	.000	1	1	2	0.9	2	0	1	1	1	0	0	1.5
			No. 25 Illinois	1/11/22	DNP								-			-				-	-					
			Total		71	4	14	.286	3	13	.231	1	2	.500	1	6	7	0.9	7	0	2	1	1	2	12	1.5

# SEASON/NEB/CAREER HIGHS

# Points Season: NEB Career: Rebounds Season:

NEB Career:

**3-Point Field Goals** 

NEB Career:

College Career:

Season:

College Career:

Free Throw Attempts

NEB Career Assists

NEB Career: College Career: Steals Season NFB Career Blocks Season<sup>-</sup>

NFB Career Minutes Played

College Career: NFB Career College Career: Field Goals Season:

College Career:

Season:

Free Throws

NEB Career:

Season:

College Career:

Season:

College Career:

College Career:

Season: NEB Career: College Career: 8, Kennesaw State (12/22/21) 12, Doane (12/17/20) 27, Elmhurst (11/14/18) 2, at Two times (last, 1/8/22)

6. Doane (12/17/20) 16, Quincy (1/3/19)

3, Kennesaw State (12/22/21) 4. Doane (12/17/20) 9, Three times (last, 2/20/20)

2, Kennesaw State (12/22/21) 4, Doane (12/17/20) 7, Five times (last, 2/20/20)

1, Southern (11/21/21) 3, at Iowa (3/4/21) 8, Two times (last, 1/9/20)

2, Southern (11/21/21) 3, at Iowa (3/4/21) 9, Southern Indiana (1/9/20)

1, Two times (last, 1/8/22) 2, Doane (12/17/20) 4, at William Jewell (2/17/18)

1, Two times (last, 1/5/22) 1. Three times (last, 1/5/22 4, Truman State (2/15/20)

1, at Rutgers (1/8/22) 1, Two times (1/9/22) 4, vs. Truman State (3/7/20)

17, at Rutgers (1/8/22) 26. Doane (12/17/20) 44, at Illinois-Springfield (2/1/20)

# **NOTING TREVOR LAKES**

• Is in his second season at Nebraska after transferring from Division II University of Indianapolis, but is out indefinately with a shoulder injury

- Played 17 minutes at Rutgers with an assist and a blocked shot
- Was held scoreless in 11 minutes against No. 10 Michigan State
- Came off the bench and scored a season-high eight points, including a pair of 3-pointers, in 15 minutes vs. Kennesaw State

• Saw his first action since Nov. 21 against No. 18 Auburn, finishing with three points and a rebound in 10 minutes of work

• Had played just 12 minutes in NU's first 10 contests

• Was originally slated to redshirt in 2020-21, but was ruled eligible on Dec. 17, 2020, and played in 14 games, averaging 3.2 points and 1.1 rebounds per game

• Saw more time after the departure of Teddy Allen, averaging 4.8 ppg in his final four games, including six points at No. 5 Iowa and five points at Northwestern and against Penn State at the Big Ten Tournament

• Established season highs in points (12), rebounds (six), assists (two) and minutes (26) against Doane, when he hit 4-of-5 shots from 3-point range

• Averaged 15.7 points and 6.2 rebounds per game last season while leading his conference in 3-pointers per game (3.4/gm) for the second straight year, helping Indianapolis to a 24-6 record and a No. 1 seed in the 2020 NCAA Division II Regional Tournament

• Collected All-GLVC honors as a sophomore in 2018-19, as he led the team in scoring at 14.1 ppg, while pulling down 5.5 rebounds per contest. Lakes paced the conference with 3.5 3-pointers per game and shot 39.7 percent from 3-point range, while ranking among conference leaders in scoring (11th) and rebounding (12th)

• Played at Lebanon High School, averaging 22.5 points, 6.7 rebounds and 1.5 blocks per game as a senior en route to earning IBCA Honorable Mention All-State honors

# #23 - KEON EDWARDS | FR. | G | 6-7 | 204 | HOUSTON, TEXAS



CADEED STAT

	КO		3																						
					Tota	al								Reb	ounds										
Year	GP	GS	Min	Avg	FG	FGA	Pct	3FG	3FGA	Pct	FT	FTA	Pct	Off	Def	Tot	Avg	PF	FO	Ast	TO	Blk	Stl	Pts	Avg
2020-21*	5	0	39	7.8	3	9	.333	1	3	.333	2	2	1.000	2	2	4	0.8	5	0	0	1	0	0	9	1.8
2021-22	12	5	84	7.0	3	16	.188	0	12	.000	1	2	500	3	6	9	0.8	9	0	2	3	0	2	7	0.6
TOTAL	12	5	84	7.0	3	16	.188	0	12	.000	1	2	500	3	6	9	0.8	9	0	2	3	0	2	7	0.6
All*	17	5	123	7.2	6	25	.240	1	15	.067	3	4	.750	5	8	13	0.8	14	0	2	4	0	2	16	0.9
*-Statistics	s from	ו DePa	ul																						

М	ISC.	<b>STATS</b>	

Category	2021-22	Career
Double-Figure Scoring	0	0
Double-Figure Rebounding	0	0
Double-Figure Assists	0	0
Double-Doubles	0	0
Led NU in Scoring	0	0
Led NU in Rebounding	0	0
Led NU in Assists	0	0
20+ Point Games	0	0
30+ Point Games	0	0

# 2021-22 GAME-BY-GAME TOTALS

				T01	TAL		3-	PTS					REE	OUND	)S									
Opponent	Date	GS	Min	FG	FGA	Pct	3FG	G FGA	Pct	FT	FTA	Pct	Off	Def	Tot	Avg	PF	FO	Α	то	Blk	Stl	Pts	Avg
W. Illinois	11/9/21	0	6	0	0	.000	0	0	.000	0	0	.000	1	0	1	1.0	2	0	0	0	0	0	0	0.0
Sam Houston	11/12/21		2	0	1	.000	0	1	.000	0	0	.000	0	0	0	0.5	2	0	0	0	0	0	0	0.0
Creighton	11/16/21		5	0	1	.000	0	1	.000	0	0	.000	1	1	2	1.0	0	0	1	0	0	1	0	0.0
Idaho State	11/19/21	*	15	1	1	1.000	0	0	.000	0	0	.000	0	0	0	0.8	1	0	0	0	0	0	2	0.5
Southern	11/21/21	*	11	0	2	.000	0	2	.000	0	0	.000	0	1	1	0.8	1	0	0	2	0	0	0	0.4
Tennessee State	11/23/21	*	9	1	4	.250	0	3	.000	0	0	.000	0	2	2	1.0	1	0	0	0	0	1	2	0.7
South Dakota	11/27/21	*	12	0	3	.000	0	3	.000	0	0	.000	0	1	1	1.0	0	0	0	0	0	0	0	0.6
at NC State	12/1/21	*	4	0	1	.000	0	1	.000	0	0	.000	1	0	1	1.0	0	0	0	0	0	0	0	0.5
at Indiana	12/4/21		1	0	0	.000	0	0	.000	0	0	.000	0	0	0	0.9	0	0	0	0	0	0	0	0.4
Michigan	12/7/21		11	1	3	.333	0	1	.000	0	0	.000	0	0	0	0.8	2	0	0	1	0	0	2	0.6
vs. No. 18 Auburn	12/11/21		DNP																					
Kansas State	12/19/21		DNP																					
Kennesaw State	12/22/21		3	0	0	.000	0	0	.000	1	2	.500	0	1	1	0.8	0	0	1	0	0	0	1	0.6
No. 13 Ohio State	1/2/22		DNP																					
at No. 10 Michigan State	1/5/22		DNP																					
at Rutgers	1/8/22		4	0	0	.000	0	0	.000	0	0	.000	0	0	0	0.8	0	0	0	0	0	0	0	0.6
No. 25 Illinois	1/11/22		DNP																					
Total			83	3	16	.188	0	12	.000	1	2	.500	3	6	9	0.8	9	0	2	3	0	2	7	0.6

# SEASON/NEB/CAREER HIGHS

Points	
Season:	2, Three times (last, 12/7/21)
College Career:	3, at Creighton (2/24/21)
Rebounds	
Season:	2, Tennessee State (11/23/21)
College Career:	2, Two times (last, 11/23/21)
Field Goals	
Season:	1, Three times (last, 11/23/21)
College Career:	1, Five times (last, 11/23/21)
3-Point Field Goals	
Season:	None
College Career:	1, at Creighton (2/24/21)
Free Throws	
Season:	1, Kannesaw State (12/22/21)
College Career:	2, vs. UConn (3/11/21)
Free Throw Attempts	
Season:	2, Kannesaw State (12/22/21)
College Career:	2, vs. UConn (3/11/21)
Assists	
Season:	1, Two times (last, 12/22/21)
College Career:	Same
Steals	
Season:	1, Two times (last, 11/23/21)
College Career:	Same
Blocks	
Season:	None
College Career:	Same
Minutes Played	
Season:	15, Idaho State (11/19/21)
College Career:	Same

2, vs. UConn (3/11/21) nesaw State (12/22/21) 2, vs. UConn (3/11/21) o times (last, 12/22/21)

# Same o times (last, 11/23/21) Same None

# **NOTING KEON EDWARDS**

• Second-year player who provides the Huskers with size, shooting and athleticism from the wing and has added 20 pounds since getting on to campus in June

- Has played just seven minutes since Dec. 7, with three against Kennesaw State and four against Rutgers
- Started five games replacing Trey McGowens, but came off the bench against Indiana and Michigan
- Had two points in 10 minutes of work against Michigan
- Tallied two points and two boards in nine minutes in the win over Tennessee State
- Made his first career start against Idaho State, finishing with two points in 15 minutes of work
- Has two rebounds and an assist in five minutes against Creighton
- Grabbed an offensive rebound in his minutes of work off the bench against Western Illinois

 Reclassified in December of 2021 and played at DePaul the second semester, totaled nine points and four rebounds in 39 minutes for the Blue Demons

• Played in 14 minutes against UConn in the Big East Tournament and set season bests with three points and two rebounds at Creighton

• Was No. 41 by ESPN.com in the 2021 class before reclassifying, as he was the No. 8 small forward in the class

• Played at Hillcrest (Ariz.) Prep in 2019-20, averaging 14.3 points, 5.5 rebounds, 2.6 assists, 2.4 steals and 1.9 blocks per game while shooting 43 percent from beyond the arc

• Participated in a pair of USA Basketball Men's Junior National Team minicamps in July and October of 2019

# #30 - KEISEI TOMINAGA | SO. | G | 6-2 | 178 | MORIYAMA NAGOYA AICHI, JAPAN



CARE	ER S	TAT	S																						
					Tota	al								Reb	ounds										
Year	GP	GS	Min	Avg	FG	FGA	Pct	3FG	3FGA	Pct	FT	FTA	Pct	Off	Def	Tot	Avg	PF	FO	Ast	TO	Blk	Stl	Pts	Avg
2021-22	17	9	364	21.4	47	122	.385	31	89	.348	10	12	.833	2	24	26	1.5	15	0	0	11	6	18	135	7.9
TOTAL	17	9	364	21.4	47	122	.385	31	89	.348	10	12	.833	2	24	26	1.5	15	0	0	11	6	18	135	7.9



MISC. STATS			2021-22 GA	ME-BY	-G	<b>Θ</b> ΑΝ		ΓOT/	ALS																		
Category	2021-22	Career					тот				PTS						BOUNE	S									
Double-Figure Scoring	6	6	Opponent	Date	GS	Min	FG	FGA	Pct	3FG	FGA	Pct	FT	FTA	Pct	Off	Def	Tot	Avg	PF	FO	Α	TO	Blk	Stl	Pts	
Double-Figure Rebounding	0 0	0	W. Illinois	11/9/21		18	1	5	.200	1	5	.200	0	0	.000	0	1	1	1.0	0	0	0	0	0	3	3	3.0
•			Sam Houston	11/12/21		10	0	2	.000	0	2	.000	0	0	.000	1	1	2	1.5	0	0	0	0	0	0	0	1.5
Double-Figure Assists	0	0	Creighton	11/16/21 11/19/21		10 17	0	2	.000 .571	1	1	.000 .250	0	0	.000 .667	0	1	0	1.0	0	0	0	0	0	1	0	1.0 3.5
Double-Doubles	0	0	Idaho State Southern	11/19/21		1/	4	6	.571	2	4	.250	2	3	.667	0	2	2	1.0	1	0	0	0	0	0	11	3.5 5.0
Led NU in Scoring	2	2	Tennessee State	11/23/21		8	1	4	.250	0	2	.400	0	0	.000	0	0	0	1.0	0	0	0	0	0	0	2	4.5
Led NU in Rebounding	0	0	South Dakota	11/27/21		22	8	11	.727	5	6	.833	2	2	1.000	0	0	0	0.9	2	0	2	0	0	2	23	7.1
0		•	at NC State	12/1/21		44	5	14	.357	5	11	.455	1	1	1.000	1	1	2	1.0	1	0	0	2	0	2	16	8.3
Led NU in Assists	0	0	at Indiana	12/4/21	*	22	2	7	.286	1	5	.200	0	0	.000	0	3	3	1.2	1	0	0	0	0	1	5	7.9
20+ Point Games	1	1	Michigan	12/7/21	*	34	4	14	.286	3	11	.273	0	0	.000	0	3	3	1.4	0	0	1	0	0	0	11	8.2
30+ Point Games	0	0	vs. No. 18 Auburn	12/11/21	*	24	1	5	.200	1	4	.250	0	0	.000	0	2	2	1.5	0	0	1	0	0	3	3	7.7
SUT FOIL Games	0	0	Kansas State	12/19/21	*	33	3	13	.231	2	10	.200	0	0	.000	0	4	4	1.7	1	0	0	1	0	3	8	7.8
			Kennesaw State	12/22/21	*	27	7	12	.583	4	7	.571	0	0	.000	0	1	1	1.6	2	0	2	2	0	1	18	8.5
			No. 13 Ohio State	1/2/22	*	17	2	5	.400	1	4	.250	2	2	1.000	0	0	0	1.5	1	0	1	0	0	0	7	8.4
			at No. 10 Michigan St.	1/5/22	*	21	1	4	.250	1	4	.250	0	0	.000	0	2	2	1.5	2	0	1	1	0	1	3	8.1
			at Rutgers	1/8/22	*	22	2	5	.400	2	5	.400	0	0	.000	0	1	1	1.5	2	0	2	0	0	0	6	7.9
			No. 25 Illinois	1/11/22	*	26	3	6	.500	2	3	.667	0	0	.000	0	2	2	1.5	1	0	1	0	0	1	8	7.9
			Totals		9	364	47	122	.385	31	89	.348	10	12	.833	2	24	26	1.5	15	0	11	6	0	18	135	7.9

# SEASON/NEB/CAREER HIGHS

Points	
Season:	23, South Dakota (11/27/21)
Rebounds	
Season:	4, Kansas State (12/19/21)
Field Goals	
Season:	8, South Dakota (11/27/21)
3-Point Field Goals	5 Ture Times (lest 42/4/24)
Season: Free Throws	5, Two Times (last, 12/1/21)
Season:	3, Southern (11/21/21)
Free Throw Attempts	5, 500 (i ci i / 2 i / 2 i j
Season:	4, Southern (11/21/21)
Assists	
Season:	2, Three times (last, 1/8/22)
Steals	
Season:	3, Three times (last, 12/19/21)
Blocks	
Season:	None
Minutes Played	
Season:	43, at NC State (12/1/21)

# **NOTING KEISEI TOMINAGA**

• Junior college transfer who has become a fan favorite with his shooting ability and love of basketball

- Had eight points, two rebounds, an assist and a steal in 26 minutes against No. 25 Illinois
- Finished with seven points and an assist in 17 minutes against No. 13 Ohio State
- Led NU with 18 points on 7-of-12 shooting, including four 3-pointers, in the win over Kennesaw State
- Totaled eight points and a career-high four rebounds in the loss to Kansas State
- Reached double figures for the fifth time in a seven-game stretch with 11 points and three boards vs. Michigan
- Had 16 points, including five 3-pointers and two steals in a career-high 44 minutes at NC State
- Keyed NU's win over South Dakota with a career-high 23 points on 8-of-11 shooting, including 5-of-6 from 3-point range, while also adding two assists and two steals in 22 minutes
  - Reached double figures for the second straight game with 11 points and two boards in 11 minutes against Southern
- Had a then-season-high 11 points in 17 minutes off the bench against Idaho State
- Came off the bench in the opener vs. Western Illinois and had three points and a team-high three steals in 18 minutes of work
- Represented Japan in 3x3 Basketball in the 2020 Tokyo Olympics, finishing third in scoring (6.9 ppg), fourth in 1-point shooting (74 percent) and seventh in 3-point shooting (36 percent) in helping Japan to the medal round

• Spent two seasons at Ranger (Texas) College, helping the program to a 22-4 record and a NJCAA National Tournament semifinals appearance in 2021, and 50 wins in two seasons at the school

• Connected on 198 3-pointers in the last two years, hitting at a 48 percent clip in that span

• Earned second-team NJCAA All-America honors, averaging 16.3 points per game on 51 percent shooting, ranking ninth in 3-pointer per game (3.4/gm) and 19th in 3-point percentage (48.7)

 Led Ranger to the semifinals of the 2021 NJCAA Tournament, averaging 20.3 points, 3.5 rebounds and 2.5 assists per game and earning a spot on the all-tournament team

• Had a 39-point effort, including a school-record 11 3-pointers in 2020-21

• Earned first-team all-conference recognition in 2019-20, averaging 16.8 ppg on 55 percent shooting, including 48 percent from 3-point range, as Ranger went 28-3 before the pandemic ended the season

• His father, Hiroyuki, was a center on the Japan national team and played in the 1998 FIBA World Championship and played professionally in Japan for a decade

# #32 - WILHELM BREIDENBACH | FR. | F | 6-10 | 227 | RANCHO SANTA MARGARITA, CALIF.



CARE	EK S	IAI	5																						
					Tota	al								Reb	ounds										
Year	GP	GS	Min	Avg	FG	FGA	Pct	3FG	3FGA	Pct	FT	FTA	Pct	Off	Def	Tot	Avg	PF	FO	Ast	TO	Blk	Stl	Pts	Avg
2021-22	10	0	157	15.7	14	39	.359	3	20	.150	6	12	.500	7	20	27	2.7	33	2	6	7	6	10	37	3.7
TOTAL	10	0	157	15.7	14	39	.359	3	20	.150	6	12	.500	7	20	27	2.7	33	2	6	7	6	10	37	3.7



MISC. STATS			2021-22 GAI	ME-BY	<b>-</b> G	AM	EI	<b>OT</b>	ALS																		
Category	2021-22	Career					тот				PTS						BOUND										
Double-Figure Scoring	0	0	Opponent	Date	GS				Pct		FGA	Pct		FTA	Pct		Def	Tot	Avg	PF	FO	Α	TO	Blk	Stl	Pts	Avg
Double-Figure Rebounding	0	0 0	W. Illinois Sam Houston	11/9/21 11/12/21		11 17	0	3 3	.000 .333	0	2	.000. .000.	0 1	0 1	.000 1.000	0 1	0 2	0 3	0.0 1.5	4 5	0 1	0	1	1	1 1	0 3	0.0 1.5
Double-Figure Assists	0	0	Creighton	11/16/21		18	1	5	.200	1	3	.333	0	0	.000	0	2	2	1.7	3	0	2	0	2	0	3	2.0
Double-Doubles	0	0	Idaho State Southern	11/19/21 11/21/21		16 19	3 2	6 4	.500 .500	2	2	.400 .000	1	2	.500 .000	1	2	3 4	2.0 2.4	3	0	2	0	0	0	9 4	3.8 3.8
Led NU in Scoring	0	0	Tennessee State	11/23/21		10	0	2	.000	0	1	.000	0	0	.000	0	0	0	2.0	3	0	0	0	0	0	0	3.2
Led NU in Rebounding	0	0	South Dakota at NC State	11/27/21 12/1/21		21 14	0	0	.000 .500	0	0	.000. .000.	3 0	5	.600 .000	1	4	5	2.4 2.4	2	0	1	1	0	5	3	3.1 3.5
Led NU in Assists	0	0	at Indiana	12/1/21		14	2	6 3	.500	0	5 1	.000	1	1	1.000	0	4	4	2.4	4	0	0	0	1	0	5	3.5
20+ Point Games	0	0	Michigan	12/7/21		14	2	7	.286	0	2	.000	0	0	.000	3	1	4	2.7	1	0	0	1	0	2	4	3.7
30+ Point Games	0	0	vs. No. 18 Auburn Kansas State Kennesaw State No. 13 Ohio State at No. 10 Michigan State at Rutgers No. 25 Illinois	12/11/21 12/19/21 12/22/21 1/2/22 1/5/22 1/8/22 1/11/22		DNP DNP DNP DNP DNP DNP DNP																					
			Totals		0	157	14	39	.359	3	20	.150	6	12	.500	7	20	27	2.7	33	2	6	7	6	10	37	3.7

#### SEASON/NEB/CAREER HIGHS

Points	
Season:	9, Idaho State (11/19/21)
Rebounds	
Season:	5, South Dakota (11/27/21)
Field Goals	
Season:	3, Two times (last, 12/1/21)
3-Point Field Goals	
Season:	2, Idaho State (11/19/21)
Free Throws	
Season:	3, South Dakota (11/27/21)
Free Throw Attempts	E Couth Delete (11/27/21)
Season:	5, South Dakota (11/27/21)
Assists Season:	2, Idaho State (11/19/21)
Steals	2, IUdilo State (11/19/21)
Season:	5, South Dakota (11/27/21)
Blocks	5, 500th Dakota (11/27/21)
Season:	2, Creighton (11/16/21)
Minutes Played	2, 0.0.5.1011 (11/10/21)
Season:	21. South Dakota (11/27/21)

# **NOTING WILHELM BREIDENBACH**

- Top 100 recruit who brings a combination of size and skill along with a high basketball IQ
- Underwent season-ending surgery on Dec. 22, as he suffered a leg injury in the second half of the Michigan game on Dec. 7
- Had four points and four rebounds against Michigan before leaving the game early in the second half
- Gave NU 17 good minutes off the bench with five points, four boards and a blocked shot against Indiana
- Had six points, two rebounds and a blocked shot in 14 minutes before fouling out at NC State
- Made a major impact vs. South Dakota without taking a shot, setting season bests in steals (five), rebounds (five) and minutes (21)
- Played just nine minutes because of foul trouble vs. Tennessee State
- Finished with four points and four rebounds in 19 minutes against Southern
- Had nine points, three boards and two assists vs. Idaho State, scoring six of his points in an 11-0 first half run
- Finished with three points, two boards, two assists and two blocked shots in 18 minutes against Creighton
- Totaled three points, three boards, a block and steal in 17 minutes against Sam Houston
- A four-star prospect, he ranked No. 75 in the 2021 ESPN100 and was ranked No. 97 nationally in the 247Sports Composite, which combines all of the major recruiting services

• Was a four-year starter at Mater Dei High School and legendary Coach Gary McKnight, scoring nearly 1,300 points and more than 750 rebounds

• Starred in a frontcourt with three Division I signees, averaging 15.5 points, 7.0 rebounds and 2.8 assists per game in 21 contests before suffering a season-ending knee injury after Mater Dei was 24-0

• Averaged 11.9 points and 8.0 rebounds per game during his junior season, as Mater Dei went 25-8 and reached the CIF Open **Division Regional semifinals** 

- Played his AAU ball with Team Why Not on the EYBL circuit, helping the team to a runner-up finish in the 2019 Peach Jam
- Selected NU over Marguette, Michigan, Cal and Utah

# #33 - OLEG KOJENETS | FR. | F | 7-0 | 223 | KAUNAS, LITHUANIA



TATS	
Total Rebounds	
GS Min Avg FG FGA Pct 3FG 3FGA Pct FT FTA Pct Off Def Tot Avg PF	FO Ast TO Blk Stl Pts Avg
GS Min Avg FG FGA Pct 3FG 3FGA Pct FT FTA Pct Off Def Tot Avg PF	FO Ast TO Blk Stl Pts

MISC.	STATS

MISC. STATS			2021-22 GAI	ME-BY	<b>-</b> G	<b>AM</b>	E TO	A	LS															
Category	2021-22	Career					TOTAL			3-PTS					REBOUND									
Double-Figure Scoring	0	0	Opponent W. Illinois	Date 11/9/21	GS	Min DNP	FG FGA	Р	Pct	3FG FGA	Pct	FT	FTA	Pct	Off Def	Tot	Avg	PF	FO	Α	TO	Blk Stl	Pts	Avg
Double-Figure Rebounding	0	0	Sam Houston	11/12/21		DNP																		
Double-Figure Assists	0	0	Creighton	11/16/21		DNP																		
Double-Doubles	0	0	Idaho State Southern	11/19/21 11/21/21		DNP DNP																		
Led NU in Scoring	0	0	Tennessee State	11/23/21		DNP																		
Led NU in Rebounding	0	0	South Dakota	11/23/21		DNP																		
Led NU in Assists	0	0	at NC State at Indiana	12/1/21 12/4/21		DNP DNP																		
20+ Point Games	0	0	Michigan	12/7/21		DNP																		
30+ Point Games	0	0	vs. No. 18 Auburn Kansas State	12/11/21 12/19/21		DNP DNP																		
			Kennesaw State	12/22/21		DNP																		
			No. 13 Ohio State	1/2/22		DNP																		
			at No. 10 Michigan State at Rutgers	1/5/22 1/8/22		DNP DNP																		
			No. 25 Illinois	1/11/22		DNP																		

	EER HIGHS

Points	
Season:	None
Rebounds	
Season:	None
Field Goals	
Season:	None
3-Point Field Goals	
Season:	None
Free Throws	
Season:	None
Free Throw Attempts	
Season:	None
Assists	
Season:	None
Steals	
Season:	None
Blocks	
Season:	None
Minutes Played	
Season:	None

# **NOTING OLEG KOJENETS**

- Seven-foot center who provides frontcourt depth and an evolving skill set who is expected to redshirt
- Was a three-star recruit by both 247Sports and Rivals and was ranked in the top-100 nationally by 247Sports prior to his senior season. He was rated No. 208 nationally and the No. 26 center nationally, in the 2020-21 247Sports Composite
- Was limited to just nine games at Western Reserve Academy in Ohio because of COVID-19, but teamed with Wisconsin freshman Markus Ilver
- Played for Zalgiris Kaunas' U-18 team at the 2020 adidas Next Generation Tournament, averaging 6.8 points on 50 percent shooting and 4.0 rebounds per game
- Represented Lithuania at the 2019 FIBA U16 European Championships, averaging 9.1 points, 6.3 rebounds and 1.7 blocked shots per game while shooting 49 percent from the field
- Both parents played at UNC Wilmington, as his father (Aleh) was a 6-foot-11 center who played in 114 games and an NCAA Tournament appearance in 2000 before playing professionally overseas
- His mother (Jurgita), was a 6-foot-6 center who holds the school record with 10 blocked shots in a game and ranks in the top-five at UNCW for blocks in season (71, 1998-99) and career (122, 1997-2000).

12

# #35 - EDUARDO ANDRE | FR. | F | 6-11 | 236 | LONDON, ENGLAND



CARE	-R 3	U/A L	3																						
					Tota	al								Reb	ounds										
Year	GP	GS	Min	Avg	FG	FGA	Pct	3FG	3FGA	Pct	FT	FTA	Pct	Off	Def	Tot	Avg	PF	FO	Ast	TO	Blk	Stl	Pts	Avg
2020-21	20	0	176	8.8	22	34	.647	0	0	.000	9	20	.450	12	31	43	2.2	41	1	9	9	5	5	53	2.7
2021-22	14	0	154	11.0	17	31	.548	0	1	.000	16	28	.571	16	31	47	3.4	31	2	4	18	3	11	50	3.6
TOTAL	34	0	330	9.7	39	65	.600	0	1	.000	25	48	.521	28	62	90	2.6	72	3	13	27	8	16	103	3.0



MISC. STATS			2021-22 GA	ME-BY	-GA	ME	τοτ	ALS																		
Category	2021-22	Career					TAL			PTS						BOUND										
Double-Figure Scoring	1	1	Opponent W. Illinois	Date 11/9/21	GS M		FGA	Pct	3FC	G FGA	Pct	FT	FTA	Pct	Off	Def	Tot	Avg	PF	FO	A	TO	Blk	Stl	Pts	Avg
Double-Figure Rebounding	0	0	Sam Houston	11/9/21	1		4	.750	0	0	.000	5	6	.833	2	5	7	7.0	0	0	0	0	1	1	11	11.0
Double-Figure Assists	0	0	Creighton	11/16/21	1	3 1	5	.200	0	0	.000	2	2	1.000	0	3	3	5.0	1	0	0	1	0	1	4	7.5
Double-Doubles	0	0	Idaho State Southern	11/19/21 11/21/21	1	0 3 4	2	.000 .800	0	1	.000. .000	0	0	.000 .000	2	0 1	2	4.0 3.5	2	0	0 1	2	0	0	0 8	5.0 5.8
Led NU in Scoring	0	0	Tennessee State	11/23/21	5	0	0	.000	0	0	.000	1	2	.500	1	0	1	3.0	1	0	0	1	0	0	1	4.8
Led NU in Rebounding	0	0	South Dakota	11/27/21 12/1/21	1 D1		2	.500	0	0	.000	1	4	.250	2	3	5	3.3	2	0	0	0	0	0	3	4.5
Led NU in Assists	0	0	at NC State at Indiana	12/1/21	Dr 1		2	.500	0	0	.000	0	0	.000	1	2	3	3.3	1	0	1	2	0	2	2	4.1
20+ Point Games	0	0	Michigan	12/7/21	1	2 0	0	.000	0	0	.000	4	6	.667	4	2	6	3.6	5	1	0	2	1	1	4	4.1
30+ Point Games	0	0	vs. No. 18 Auburn Kansas State	12/11/21 12/19/21	1	2 0 0	2 0	.000 .000	0 0	0 0	.000. .000	0 0	0 1	.000 .000	0 1	1 2	1 3	3.3 3.3	1 4	0 0	0 1	4 1	0 0	0 0	0 0	3.7 3.3
			Kennesaw State	12/22/21	1	3 1	2	.500	0	0	.000	1	2	.500	1	4	5	3.5	4	0	0	2	0	1	3	3.3
			No. 13 Ohio State	1/2/22	1	) 2	2	1.000	0	0	.000	0	0	.000	0	3	3	3.4	2	0	1	1	0	2	4	3.3
			at No. 10 Michigan St. at Rutgers	1/5/22 1/8/22	1	1 1 3	1 4	1.000 .750	0	0 0	.000 .000	2 0	4 1	.500 .000	1 0	2 3	3	3.4 3.4	5 1	1 0	0 0	0 2	0 1	2 1	4 6	3.4 3.6

.500

0

18 33

#### SEASON/NEB/CAREER HIGHS

Illinois

1/11/22

0 166

Points	
Season:	11, Sam Houston (11/12/21)
NEB Career:	Same
Rebounds	
Season:	7, Sam Houston (11/12/21)
NEB Career:	Same
Field Goals	
Season:	4, Southern (11/21/21)
NEB Career:	4, Two times (last, 11/21/21)
3-Point Field Goals	
Season:	None
NEB Career:	Same
Free Throws	
Season:	5, Sam Houston (11/12/21)
NEB Career:	Same
Free Throw Attempts	
Season:	6, Two times (last, 12/7/21)
NEB Career:	Same
Assists	
Season:	1, Three times (last, 12/18/21)
NEB Career:	2, Two times (last, 3/4/21)
Steals	
Season:	2, Two times (last 1/2/22)
NEB Career:	2, Three times (last, 1/2/22)
Blocks	
Season:	1, Three times (last, 1/8/22)
NEB Career:	2, Doane (12/17/20)
Minutes Played	
Season:	15, Sam Houston (11/12/21)
NEB Career:	15, Four times (last, 11/12/21)

# **NOTING EDUARDO ANDRE**

.000

16 29

16 35

51

3.4 3.4

33

- Second-year freshman who possesses size (6-foot-11) and wingspan (7-foot-5) while adding nearly 15 pounds from last season
- Totaled two points and four rebounds in 12 minutes against No. 25 Illinois
- Finished with six points on 3-of-4 shooting and three rebounds in 14 minutes at Rutgers
- Had four points, three rebounds and two steals in eight minutes at No. 10 Michigan State before fouling out
- Gave the Huskers 10 good minutes off the bench against No. 13 Ohio State with four points, three boards and two steals
- Finished with five rebounds and three points in 13 minutes against Kennesaw State
- Totaled four points and six rebounds including four offensive boards against Michigan
- Had three rebounds, two steals and a basket in 14 minutes at Indiana
- Gave the Huskers good minutes against South Dakota, grabbing five rebounds and adding two points in 12 minutes
- Hit 4-of-5 shots and grabbed two rebounds in 13 minutes against Southern
- Grabbed two offensive rebounds in five minutes off the bench against Idaho
- Had four points and three boards in 13 minutes against Creighton

• Put together one of his best games in the win over Sam Houston, setting career highs in points (11) and rebounds (seven) in 15 minutes, providing a spark off the bench

- Appeared in 20 games as a true freshman, averaging 2.7 points on nearly 65 percent shooting and 2.2 rebounds per game
- Played more extensively in the final stretch of the year, averaging 4.7 ppg on 80 percent shooting and 2.8 rpg over his final six contests
  - Played one of his best games of the 2020-21 season against Minnesota with seven points and six boards in 15 minutes
- Made his debut against Doane on Dec. 17, 2020, finishing with nine points on 4-of-4 shooting, four rebounds and two blocked shots after missing NU's first six games due to Big Ten protocols

• Three-star recruit who averaged 10.3 points, 9.8 rebounds and 3.9 blocked shots per game at AZ Compass Prep as a high school senior in 2019-20

 Moved to America prior to his sophomore season and spent two years at Woodrow Wilson High School in Dallas, averaging 12.3 points, 11.5 rebounds and 4.3 blocks per game and was named district defensive player of the year

- Was a late bloomer to the sport, as he didn't start playing basketball competitively until he was 14 years old and grew up playing soccer
- Chose NU over offers from Illinois, Maryland and Texas A&M among others





CARE	ER S	TAT	S																						
					Tota	al								Reb	ounds										
Year	GP	GS	Min	Avg	FG	FGA	Pct	3FG	3FGA	Pct	FT	FTA	Pct	Off	Def	Tot	Avg	PF	FO	Ast	TO	Blk	Stl	Pts	Avg
2021-22	8	0	9	1.1	0	2	.000	0	0	.000	0	0	.000	0	1	1	0.1	0	0	0	0	0	0	0	0.0
TOTAL	8	0	9	1.1	0	2	.000	0	0	.000	0	0	.000	0	1	1	0.1	0	0	0	0	0	0	0	0.0

# **NOTING JACKSON CRONIN**

One of two walk-ons added this season, as Cronin earned first-team all-county honors after averaging 21.3 points, 8.0 rebounds and 6.1 assists per game at Great Neck North High School in 2020-21
 Was a four-year performer and two-time All-Nassau County selection, averaging more than 20 points per game as a junior and senior

- Played in the Maccabi Pan American games in 2019 for the U16 USA Team, earning a gold medal.
- Father (Steve) played collegiately at Tufts

# #12 - SAM HOIBERG | FR. | G | 6-0 | 184 | LINCOLN, NEB.



CAREE	R STAT	S																						
				Tota	ıl								Reb	ounds										
Year	GP GS	Min	Avg	FG	FGA	Pct	3FG	3FGA	Pct	FT	FTA	Pct	Off	Def	Tot	Avg	PF	FO	Ast	TO	Blk	Stl	Pts	Avg
2021-22	DNP																							
TOTAL	DNP																							
-																								

# **NOTING SAM HOIBERG**

• Walk-on who is in his first season at Nebraska after averaging 14.9 points, 4.2 rebounds and 3.8 assists at Lincoln Pius X High School in 2020-21

- Garnered honorable-mention all-state honors as a senior helping the school to an 18-4 mark and berth in the Class A (largest class) state tournament
- Was a two-year starter at Pius X, averaging 14.5 ppg, 4.5 rpg and 3.5 apg in his first season at the school after moving to Lincoln
- Is an accomplished golfer who helped Pius X to state runner-up honors in 2021

• Is the son of NU Head Coach Fred Hoiberg, who played collegiately at Iowa State and in the NBA for a decade, while his oldest brother Jack, spent four seasons at Michigan State before transferring to UT-Arlington for the 2021-22 campaign

# #15 - CHRIS MCGRAW | SO. | G | 6-0 | 176 | COLUMBUS, OHIO



CAREE	ER S	TAT	S																						
					Tota	al								Reb	ounds										
Year	GP	GS	Min	Avg	FG	FGA	Pct	3FG	3FGA	Pct	FT	FTA	Pct	Off	Def	Tot	Avg	PF	FO	Ast	TO	Blk	Stl	Pts	Avg
2018-19*	4	0	6	1.5	0	1	.000	0	0	.000	0	0	.000	0	0	0	0.0	0	0	0	2	0	0	0	0.0
2021-22	6	0	8	1.3	0	0	.000	0	0	.000	0	0	.000	0	0	0	0.0	0	0	1	0	0	0	0	0.0
TOTAL	6	0	8	1.3	0	0	.000	0	0	.000	0	0	.000	0	0	0	0.0	0	0	1	0	0	0	0	0.0
All*	10	0	14	1.4	0	1	.000	0	0	.000	0	0	.000	0	0	0	0.0	0	0	1	2	0	0	0	0.0
* Statistics	from	Ohio l	Jniversit	v																					

# **NOTING CHRIS MCGRAW**

• Walk-on who is in his second season at Nebraska after transferring from Division III Otterbein University, where he did not play last season because of injury

- Began his collegiate career at Ohio University in 2018-19, playing in four games and recording two assists in six minutes of action
- Was a teammate of Trey McGowens at Hargrave Military Academy in 2017-18, as the team went 33-4 and was ranked fourth nationally

# #21 - JACE PIATKOWSKI | R-FR. | G | 6-3 | 177 | OMAHA, NEB.



CAREE	ER S	TAT	S																						
					Tota	l I								Rebo	ounds										
Year	GP	GS	Min	Avg	FG	FGA	Pct	3FG	3FGA	Pct	FT	FTA	Pct	Off	Def	Tot	Avg	PF	FO	Ast	то	Blk	Stl	Pts	Avg
2020-21	10	0	18	1.8	1	1	1.000	1	1	1.000	1	2	.500	1	1	2	0.2	0	0	0	1	0	0	4	0.4
2021-22	DNP	)																							
TOTAL	10	0	18	1.8	4	4	1.000	4	1	1.000	4	2	.500	1	4	2	0.2	0	0	0	4	0	0	4	0.4

# **NOTING JACE PIATKOWSKI**

• Third-year walk-on who played in 10 games in 2020-21, including seven times in Big Ten play

- Made his debut and hit a 3-pointer in a season-high four minutes against McNeese State
- Played at Elkhorn South, averaging 18.6 points and 3.3 rebounds per game as a senior, to earn honorable-mention all-state honors from the Omaha World-Herald
- His father (Eric) played at Nebraska from 1991-94 and spent 14 years in the NBA
- The elder Piatkowski ranks second in school history with 1,934 points and was a two-time All-Big Eight pick and 1994 Big Eight Tournament MVP

# 2021-22 BOXSCORES

# WESTERN ILLINOIS 75, NEBRASKA 74

ICAA,						We	ster /21 Pr	ketbal <b>n III.</b> macle I ka vs.	at N Bank A	ebr	ask Lino	a				Offi	cials:	Steve	McJunkine	Game Atter	Time: 7:01 Duration: 2 ndance: 15,3 oyd, Scott Sk
Vestern III 75		Re	FG	-0 3P	FT		bou		Fou		_			_	DL			_	01		and and
NO. Name		Min	FG M-A	3P M-A	FT M-A		DOU			IIS FD	ΤР	AS	то	ST	Blo	BA	+/-	401	FG%	ng By F 13-38	34.2%
2 Tamell Pears	son E		3-9	0-2	0-0	2	2	4	нт 1	1	6	2	2	1	0	1	12	154	3PT%	3-15	20.0%
2 Tameil Pears 25 Will Carius	son F		4-15	2-8		-	-						-		0				FT%	4-8	20.0%
25 Will Carius 44 Luka Barisic	F	32:43	4-15 5-11	2-8	1-3 0-0	3	3	6	5 2	2	11 12	1	3	0	0	0	-1	200	FG%	17-39	43.6%
44 Luka Bansic 15 Colton Sanda			3-9	2-0	0-0	2	2	3	2	0	7	3	2	0	0	0	5	2	3PT%	6-18	33.3%
5 Trenton Mas		32:49	3-9	4-8	1-3	0	2	3	5	4	21	3	4	0	0	0	-8		FT%	2-6	33.3%
11 Jadrian Flore		15:36	1-2	4-0 0-1	0-1	2	4	6	4	4	21	2	4	2	0	1	-0	GN	IFG%	30-77	39.0%
24 George Dixo		21:52	3-4	0-0	2-3	2	4	9	4	2	2	2	3	2	0	1	-5		3PT%	9-33	27.3%
24 George Dixo 22 KJLee		08:41	0-2	0-0	1-2	0	2	2	0	1	1	1	0	0	0	0	-9		FT%	6-14	42.9%
3 Cameron Bu	rroll	20:58	3-8	0-1	1-2	5	2	2	1	4	7	0	1	2	1	0	4		Dead	Ball Reb	ounds: 2, 0
13 Braden Lam		04:48	0-1	0-0	0-0	0	0	0	1	0	0	0	0	1	0	0	-4				
	ar	04:40	0-1	0-1	0-0	1	1	2		U	0	U	1	-	U	U	-4				
eam			00.77	0.00		· ·	<u> </u>	_			-	11	18	7	1	-					
otals			30-77	9-33	6-14	23	34	57	25	18	75			· ·	<u> </u>	3	1				
		R			6-14	23	34	57	25	18	75		echr	· ·	<u> </u>	-					
ebraska - 74			ecord: 0	-1 3P	FT	Re	ebou	unds	For	uls		Т	echr	ical	Fou	ls: N	ONE			ng By F	
ebraska - 74		Re Min	ecord: 0	-1		Re	ebou		For	uls FD	75 TP			· ·	Fou	ls: N	ONE +/-		FG%	11-33	33.3%
ebraska - 74 NO. Name 13 Derrick Walk		Min 28:13	FG M-A 1-3	-1 3P M-A 0-1	FT M-A 2-2	Re OR 2	bou DR 6	Inds TOT 8	For PF	uls FD 2	<b>TP</b>	Т	TO 1	st 0	Fou Blo BS	IS: N CKS BA 0	ONE +/- -5		FG% 3PT%	11-33 2-11	33.3% 18.2%
ebraska - 74 NO. Name	er F G	Min 28:13	FG M-A	-1 3P M-A	FT M-A	Re	ebou DR	unds TOT	For PF 2 3	uls FD	<b>TP</b> 4 7	T	echr TO	ical ST	Fou Blo BS	IS: N cks BA	+/- -5 -6	1 <sup>51</sup>	FG% 3PT% FT%	11-33 2-11 8-9	33.3% 18.2% 88.9%
ebraska - 74 NO. Name 13 Derrick Walk 0 C.J. Wilcher 1 Alonzo Verge	G aJr. G	Min 28:13 32:12 34:28	FG M-A 1-3 2-4 9-20	-1 3P M-A 0-1 2-4 1-2	FT M-A 2-2 1-2 7-9	Re OR 2 0 2	2000 DR 6 3 11	<b>Inds</b> TOT 8 3 13	For PF 2 3 2	uls FD 2 1 5	<b>TP</b> 4 7 26	T AS 0 1 5	echr 1 3 3	iical ST 0 0 0	Fou Blo BS 1 0 1	<b>Is:</b> N <b>BA</b> 0 1	+/- -5 -6 6	1 <sup>51</sup>	FG% 3PT% FT% FG%	11-33 2-11 8-9 12-26	33.3% 18.2% 88.9% 46.2%
ebraska - 74 NO. Name 13 Derrick Walk 0 C.J. Wilcher 1 Alonzo Verge 2 Trey McGow	G a Jr. G ens G	Min 28:13 32:12 34:28 25:43	FG M-A 1-3 2-4 9-20 3-6	-1 3P M-A 0-1 2-4 1-2 0-0	FT M-A 2-2 1-2 7-9 3-6	Re OR 2 0 2	ebou DR 6 3 11 2	Inds TOT 8 3 13 3	Foi PF 2 3 2 3	uls FD 2 1 5 5	<b>TP</b> 4 7 26 9	T AS 0 1 5 0	echr 1 3 2	ical ST 0 0 3	Fou Blo BS 1 0 1 0	BA 0 1 0	+/- -5 -6 6 3	1 <sup>51</sup>	FG% 3PT% FT% FG% 3PT%	11-33 2-11 8-9 12-26 3-9	33.3% 18.2% 88.9% 46.2% 33.3%
ebraska - 74 NO. Name 13 Derrick Walk 0 C.J. Wilcher 1 Alonzo Verge	G a Jr. G ens G	Min 28:13 32:12 34:28 25:43 39:21	ecord: 0 FG M-A 1-3 2-4 9-20 3-6 7-18	-1 3P M-A 0-1 2-4 1-2 0-0 1-6	FT M-A 2-2 1-2 7-9	Re OR 2 0 2	2 DR 6 3 11 2 6	1105 TOT 8 3 13 3 6	For PF 2 3 2 3 1	uls FD 2 1 5	<b>TP</b> 4 7 26 9 25	T AS 0 1 5	echr 1 3 2 2	ical ST 0 0 0 3 1	Fou Blo BS 1 0 1 0 0	Cks BA 0 1 0 0	+/- -5 -6 6	1 <sup>s1</sup> 2 <sup>nd</sup>	FG% 3PT% FT% FG% 3PT% FT%	11-33 2-11 8-9 12-26 3-9 15-22	33.3% 18.2% 88.9% 46.2% 33.3% 68.2%
Abraska - 74 IO. Name 13 Derrick Walk 0 C.J. Wilcher 1 Alonzo Verge 2 Trey McGow 5 Bryce McGow 30 Keisei Tomir	G e Jr. G ens G wens G aga	Min 28:13 32:12 34:28 25:43 39:21 17:53	FG M-A 1-3 2-4 9-20 3-6 7-18 1-5	-1 3P M-A 0-1 2-4 1-2 0-0 1-6 1-5	FT M-A 2-2 1-2 7-9 3-6	Re OR 2 0 2	6 3 11 2 6	<b>Inds</b> <b>TOT</b> 8 3 13 3 6 1	Foi PF 2 3 2 3 1 0	uls FD 2 1 5 5	<b>TP</b> 4 7 26 9 25 3	T AS 0 1 5 0 0 0 0	echr 1 3 2	ical ST 0 0 3	Fou Blo BS 1 0 1 0	BA 0 1 0	+/- -5 -6 6 3	1 <sup>s1</sup> 2 <sup>nd</sup>	FG% 3PT% FT% FG% 3PT% FT%	11-33 2-11 8-9 12-26 3-9 15-22 23-59	33.3% 18.2% 88.9% 46.2% 33.3% 68.2% 39.0%
ebraska - 74 13 Derrick Walk 0 C.J. Wilcher 1 Alonzo Verge 2 Trey McGow 5 Bryce McGow 30 Keisei Tomir 32 Wilhelm Brei	G e Jr. G ens G wens G naga idenbach	Min 28:13 32:12 34:28 25:43 39:21 17:53 11:38	FG M-A 1-3 2-4 9-20 3-6 7-18 1-5 0-3	-1 3P M-A 0-1 2-4 1-2 0-0 1-6 1-5 0-2	FT M-A 2-2 1-2 7-9 3-6 10-12	Re OR 2 0 2 1 0 0 0 0	2 bou 6 3 11 2 6 1 0	<b>Inds</b> <b>TOT</b> 8 3 13 3 6 1 0	For PF 2 3 2 3 1 0 4	uls FD 2 1 5 5 7 4 1	TP 4 7 26 9 25 3 0	T AS 0 1 5 0 0 0 0 0	echr 1 3 2 2 0 1	iical ST 0 0 0 3 1 3 1 3	Fou Blo BS 1 0 1 0 0 0 0 1	Cks BA 0 0 1 0 0 0 0 0 0	-5 -6 -6 -6 -1 4	1 <sup>s1</sup> 2 <sup>nd</sup>	FG% 3PT% FT% FG% 3PT% FG% 3PT%	11-33 2-11 8-9 12-26 3-9 15-22 23-59 5-20	33.3% 18.2% 88.9% 46.2% 33.3% 68.2% 39.0% 25.0%
ebraska - 74 13 Derrick Walk 0 C.J. Wilcher 1 Alonzo Verge 2 Trey McGow 5 Bryce McGoi 30 Keisei Tomir 2 Wilhelm Brei 32 Keon Edwan	G e Jr. G ens G wens G haga idenbach ds	Min 28:13 32:12 34:28 25:43 39:21 17:53 11:38 06:12	FG M-A 1-3 2-4 9-20 3-6 7-18 1-5 0-3 0-0	-1 3P M-A 0-1 2-4 1-2 0-0 1-6 1-5 0-2 0-0 0-0	FT M-A 2-2 1-2 7-9 3-6 10-12 0-0 0-0 0-0 0-0	Re OR 2 1 0 0 1 0 0 1	ebou 6 3 11 2 6 1 0 0	Inds TOT 8 3 13 3 6 1 0 1	For PF 2 3 2 3 1 0 4 2	uls FD 2 1 5 5 7 4 1 0	TP 4 7 26 9 25 3 0 0	T AS 0 1 5 0 0 0 0 0 0	echr 1 3 2 2 0 1 0	<b>ST</b> 0 0 0 3 1 3 1 0	Fou Blo BS 1 0 1 0 0 1 0 0	Cks BA 0 0 1 0 0 0 0 0 0 0	-5 -6 -6 -6 -1 4 3	1 <sup>s1</sup> 2 <sup>nd</sup>	FG% 3PT% FT% FG% 3PT% FT% FG% 3PT% FT%	11-33 2-11 8-9 12-26 3-9 15-22 23-59 5-20 23-31	33.3% 18.2% 88.9% 46.2% 33.3% 68.2% 39.0% 25.0% 74.2%
ebraska - 74 VO. Name 13 Derrick Walk 0 C.J. Wilcher 1 Alonzo Verge 2 Trey McGow 5 Bryce McGo 30 Keisei Tomir 32 Wilhelm Brei	G e Jr. G ens G wens G haga idenbach ds	Min 28:13 32:12 34:28 25:43 39:21 17:53 11:38	FG M-A 1-3 2-4 9-20 3-6 7-18 1-5 0-3	-1 3P M-A 0-1 2-4 1-2 0-0 1-6 1-5 0-2	FT M-A 2-2 1-2 7-9 3-6 10-12 0-0 0-0	Re OR 2 0 2 1 0 0 0 0	2 bou 6 3 11 2 6 1 0	Inds TOT 8 3 13 3 6 1 0 1 0	For PF 2 3 2 3 1 0 4	uls FD 2 1 5 5 7 4 1	TP 4 7 26 9 25 3 0 0 0	T AS 0 1 5 0 0 0 0 0	echr 1 3 2 2 0 1 0 0	iical ST 0 0 0 3 1 3 1 3	Fou Blo BS 1 0 1 0 0 0 0 1	Cks BA 0 0 1 0 0 0 0 0 0	-5 -6 -6 -6 -1 4	1 <sup>s1</sup> 2 <sup>nd</sup>	FG% 3PT% FT% FG% 3PT% FT% FG% 3PT% FT%	11-33 2-11 8-9 12-26 3-9 15-22 23-59 5-20 23-31	33.3% 18.2% 88.9% 46.2% 33.3% 68.2% 39.0% 25.0% 74.2%
ebraska - 74 NO. Name 13 Derrick Walk 0 C.J. Wilcher 1 Alonzo Vergy 2 Trey McGow 5 Bryce McGo 30 Keisei Tomir 32 Wilhelm Brei 33 Keon Edwan 14 Trevor Lakes	G e Jr. G ens G wens G haga idenbach ds	Min 28:13 32:12 34:28 25:43 39:21 17:53 11:38 06:12	FG M-A 1-3 2-4 9-20 3-6 7-18 1-5 0-3 0-0	-1 3P M-A 0-1 2-4 1-2 0-0 1-6 1-5 0-2 0-0 0-0	FT M-A 2-2 1-2 7-9 3-6 10-12 0-0 0-0 0-0 0-0	Re OR 2 1 0 0 1 0 0 1	ebou 6 3 11 2 6 1 0 0	Inds TOT 8 3 13 3 6 1 0 1	For PF 2 3 2 3 1 0 4 2	uls FD 2 1 5 5 7 4 1 0	TP 4 7 26 9 25 3 0 0	T AS 0 1 5 0 0 0 0 0 0	echr 1 3 2 2 0 1 0	<b>ST</b> 0 0 0 3 1 3 1 0	Fou Blo BS 1 0 1 0 0 1 0 0	Cks BA 0 0 1 0 0 0 0 0 0 0	-5 -6 -6 -6 -1 4 3	1 <sup>s1</sup> 2 <sup>nd</sup>	FG% 3PT% FT% FG% 3PT% FT% FG% 3PT% FT%	11-33 2-11 8-9 12-26 3-9 15-22 23-59 5-20 23-31	33.3% 18.2% 88.9% 46.2% 33.3% 68.2% 39.0% 25.0% 74.2%
ebraska - 74 NO. Name 13 Derrick Walk 0 C.J. Wilcher 1 Alonzo Verg 2 Trey McGow 5 Bryce McGow 5 Bryce McGow 30 Keisei Tomir 32 Wilhelm Brei 23 Keon Edwan 14 Trevor Lakes Team	G e Jr. G ens G wens G haga idenbach ds	Min 28:13 32:12 34:28 25:43 39:21 17:53 11:38 06:12	FG M-A 1-3 2-4 9-20 3-6 7-18 1-5 0-3 0-0	-1 3P M-A 0-1 2-4 1-2 0-0 1-6 1-5 0-2 0-0 0-0 0-0	FT M-A 2-2 1-2 7-9 3-6 10-12 0-0 0-0 0-0 0-0	Re OR 2 1 0 0 0 1 0 0 1 0	2000 2017 6 3 11 2 6 1 0 0 0 0	Inds TOT 8 3 13 3 6 1 0 1 0	For PF 2 3 2 3 1 0 4 2 1	uls FD 2 1 5 5 7 4 1 0	TP 4 7 26 9 25 3 0 0 0	T AS 0 1 5 0 0 0 0 0 0	echr 1 3 2 2 0 1 0 0	<b>ST</b> 0 0 0 3 1 3 1 0	Fou Blo BS 1 0 1 0 0 1 0 0	Cks BA 0 0 1 0 0 0 0 0 0 0	-5 -6 -6 -6 -1 4 3	1 <sup>s1</sup> 2 <sup>nd</sup>	FG% 3PT% FT% FG% 3PT% FT% FG% 3PT% FT%	11-33 2-11 8-9 12-26 3-9 15-22 23-59 5-20 23-31	33.3% 18.2% 88.9% 46.2% 33.3% 68.2% 39.0% 25.0%
ebraska - 74 NO. Name 13 Derrick Walk 0 C.J. Wilcher 1 Alonzo Verg 2 Trey McGow 5 Bryce McGow 5 Bryce McGow 30 Keisei Tomir 32 Wilhelm Brei 23 Keon Edwan 14 Trevor Lakes Team	G e Jr. G ens G wens G haga idenbach ds	Min 28:13 32:12 34:28 25:43 39:21 17:53 11:38 06:12	ecord: 0 FG M-A 1-3 2-4 9-20 3-6 7-18 1-5 0-3 0-0 0-0	-1 3P M-A 0-1 2-4 1-2 0-0 1-6 1-5 0-2 0-0 0-0 0-0	FT M-A 2-2 1-2 7-9 3-6 10-12 0-0 0-0 0-0 0-0 0-0	Re OR 2 0 2 1 0 0 0 0 1 0 0 1	2000 2017 6 3 111 2 6 1 2 6 1 0 0 0 0 0	<b>Inds</b> <b>TOT</b> 8 3 13 3 6 1 0 1 0 1 0 2	For PF 2 3 2 3 1 0 4 2 1	uls FD 2 1 5 5 7 4 1 0 0	TP 4 7 26 9 25 3 0 0 0 0 0	<b>AS</b> 0 1 5 0 0 0 0 0 0 0 0 0	echr 1 3 2 2 0 1 0 0 0	st 0 0 3 1 3 1 0 0 8	<b>Blo</b> Blo BS 1 0 1 0 0 0 0 1 0 0 3	BA         BA           0         0           1         0           0         0           0         0           0         0           0         0           0         0           0         0           0         0           0         0           0         0           0         0	-5 -6 6 3 -6 -1 4 3 -3 -1	1 <sup>st</sup> 2 <sup>nt</sup> GN	FG% 3PT% FT% FG% 3PT% FT% FG% 3PT% FT%	11-33 2-11 8-9 12-26 3-9 15-22 23-59 5-20 23-31	33.3% 18.2% 88.9% 46.2% 33.3% 68.2% 39.0% 25.0% 74.2%
ebraska - 74 NO. Name 13 Derrick Walk 0 C.J. Wilcher 1 Alonzo Verg 2 Trey McGow 5 Bryce McGow 5 Bryce McGow 30 Keisei Tomir 32 Wilhelm Brei 23 Keon Edwan 14 Trevor Lakes Team	G e Jr. G ens G wens G haga idenbach ds	Min 28:13 32:12 34:28 25:43 39:21 17:53 11:38 06:12 04:20	ecord: 0 FG M-A 1-3 2-4 9-20 3-6 7-18 1-5 0-3 0-0 0-0	1 3P M-A 0-1 2-4 1-2 0-0 1-6 1-5 0-2 0-0 0-0 5-20	FT M-A 2-2 1-2 7-9 3-6 10-12 0-0 0-0 0-0 0-0 0-0 0-0 23-31	Re OR 2 0 2 1 0 0 0 1 0 1 7	2000 2017 6 3 111 2 6 1 2 6 1 0 0 0 0 0	Inds Tor 8 3 13 3 6 1 0 1 0 1 0 2 37	For PF 2 3 2 3 1 0 4 2 1 1 8	uls FD 2 1 5 5 7 4 1 0 0 2 5 2 5 7 4 1 0 0	TP 4 7 26 9 25 3 0 0 0 0 0 74	AS 0 1 5 0 0 0 0 0 0 0 0 0 0 7	<b>TO</b> 1 3 2 2 0 1 0 0 12 echr	ST 0 0 0 3 1 3 1 0 0 0 8 8 iical	Fou Blo BS 1 0 1 0 0 1 0 0 0 1 0 0 0 5 0 Fou	Is: N BA 0 0 1 0 0 0 0 0 0 0 0 0 0 0 0 0 0 0 0	+/- -5 -6 6 3 -6 -1 4 3 -3 -1 ONE	1 <sup>st</sup> 2 <sup>nt</sup> GN	FG% 3PT% FT% FG% 3PT% FT% FG% 3PT% FT%	11-33 2-11 8-9 12-26 3-9 15-22 23-59 5-20 23-31	33.3% 18.2% 88.9% 46.2% 33.3% 68.2% 39.0% 25.0% 74.2%
ebraska - 74 VO. Name 13 Derrick Walk C. J. Wilcher 1 Alonzo Vergy 2 Trey McGow 5 Bryce McGou 30 Keisei Tonni 23 Wilhelm Brei 23 Kienei Edwan 14 Trevor Lakes eam Totals	G ens G wens G wens G denbach das	Min 28:13 32:12 34:28 25:43 39:21 17:53 11:38 06:12 04:20	ecord: 0 FG M-A 1-3 2-4 9-20 3-6 7-18 1-5 0-3 0-0 0-0 23-59 EB	-1 3P M-A 0-1 2-4 1-2 0-0 1-6 1-5 0-2 0-0 0-0 5-20 Po	FT M-A 2-2 1-2 7-9 3-6 10-12 0-0 0-0 0-0 0-0 0-0	Re OR 2 0 2 1 0 0 0 1 0 0 1 7 0 0	2000 2017 6 3 111 2 6 1 2 6 1 0 0 0 0 0	Inds TOT 8 3 13 3 6 1 0 1 0 1 0 2 37	For PF 2 3 2 3 1 0 4 2 1 1 18	<b>IIS</b> <b>FD</b> 2 1 5 7 4 1 0 0 25 <b>B</b>	TP 4 7 26 9 25 3 0 0 0 0 0 74	AS 0 1 5 0 0 0 0 0 0 0 0 0 0 7	<b>TO</b> 1 3 2 2 0 1 0 0 0 12 echr <b>by P</b>	ST 0 0 0 3 1 3 1 0 0 8 8 iical erio	Fou Blo BS 1 0 1 0 0 0 0 1 0 0 0 1 0 0 0 5 0 0 5 0 0 0 0	Is: N BA 0 0 1 0 0 0 0 0 0 0 0 0 0 0 0 0 0 0 0	+/- -5 -6 6 3 -6 -1 4 3 -3 -1 ONE	1 <sup>st</sup> 2 <sup>nt</sup> GN	FG% 3PT% FT% FG% 3PT% FT% FG% 3PT% FT%	11-33 2-11 8-9 12-26 3-9 15-22 23-59 5-20 23-31	33.3% 18.2% 88.9% 46.2% 33.3% 68.2% 39.0% 25.0% 74.2%
ebraska - 74 VO. Name 13 Derrick Walk 0 C.J. Wilcher 1 Alonzo Vergy 2 Trey McGow 5 Bryce McGoi 30 Keisei Tomin 32 Wilhelm Brei 32 Wilhelm Brei 32 Wilhelm Brei 32 Wilhelm Brei 33 Keon Edwan 43 Trevor Lakes Team Totals	G a Jr. G ens G wens G iaga idenbach ds ; MU 7 (1 st 13:57)	Min 28:13 32:12 34:28 25:43 39:21 17:53 11:38 06:12 04:20 NI 7 (1 <sup>s</sup>	Cord: 0 FG M-A 1-3 2-4 9-20 3-6 7-18 1-5 0-3 0-0 0-0 23-59 23-59 EB	-1 3P M-A 0-1 2-4 1-2 0-0 1-6 1-5 0-2 0-0 0-0 5-20 Po	FT M-A 2-2 1-2 1-2 7-9 3-6 10-12 0-0 0-0 0-0 0-0 0-0 0-0 0-0 0-0 10-12 10 10-12 10 10-12 10 10-12 10 10-12 10 10 10 10 10 10 10 10 10 10 10 10 10	Re OR 2 0 2 1 0 0 0 1 0 0 1 7 0 0	2000 2017 6 3 111 2 6 1 2 6 1 0 0 0 0 0	Inds Tor 8 3 13 3 6 1 0 1 0 1 0 2 37	For PF 2 3 2 3 1 0 4 2 1 1 8	uls FD 2 1 5 5 7 4 1 0 0 25 B	TP 4 7 26 9 25 3 0 0 0 0 74	AS 0 1 5 0 0 0 0 0 0 0 0 0 0 0 0 0 7 T	TO 1 3 2 2 0 1 0 0 12 echr by P 1st	ST 0 0 3 1 3 1 0 0 0 8 1 3 1 0 0 0 8 8 iical	Fou Blo BS 1 0 1 0 0 1 0 0 1 0 0 1 0 0 1 0 0 5 0 Fou Blo BS 1 0 0 1 0 0 5 7 7 8 7 8 7 8 7 8 7 8 7 8 7 8 7 8 7 8	Is: N BA 0 0 1 0 0 0 0 0 0 0 0 0 0 0 0 0	+/- -5 -6 6 3 -6 -1 4 3 -3 -1 ONE	1 <sup>st</sup> 2 <sup>nt</sup> GN	FG% 3PT% FT% FG% 3PT% FT% FG% 3PT% FT%	11-33 2-11 8-9 12-26 3-9 15-22 23-59 5-20 23-31	33.3% 18.2% 88.9% 46.2% 33.3% 68.2% 39.0% 25.0% 74.2%
ebraska - 74 VO. Name 13 Derrick Wall 0 C.J. Wilcher 1 Alonzo Verge 2 Trey McGow 5 Bryce McGow 5 Bryce McGow 30 Keisei Tomir 32 Wilhelm Brei 33 Keon Edwan 14 Trevor Lakes Team Totals Siggest lead lest Scoring Rui	G a Jr. G ens G wens G aga denbach ds	Min 28:13 32:12 34:28 25:43 39:21 17:53 11:38 06:12 04:20 NI 7 (1 <sup>s</sup>	Cord: 0 FG M-A 1-3 2-4 9-20 3-6 7-18 1-5 0-3 0-0 0-0 23-59 23-59 EB	-1 3P M-A 0-1 1-2 -2-4 1-2 0-0 1-6 1-5 0-2 0-0 0-0 5-20 <b>Po</b> Tu Pa	FT M-A 2-2 1-2 1-2 7-9 3-6 10-12 0-0 0-0 0-0 0-0 0-0 0-0 0-0 0-0 10-12 10 10-12 10 10-12 10 10-12 10 10-12 10 10 10 10 10 10 10 10 10 10 10 10 10	Re           OR           2           0           2           1           0           1           0           1           7           om           rs	2000 200 200 200 200 200 200 200	<b>Inds</b> <b>TOT</b> 8 3 13 3 6 1 0 1 0 1 0 2 37 <b>WUU</b> 16	For PF 2 3 2 3 1 0 4 2 1 1 8 18 NE 21	<b>IIS</b> <b>FD</b> 2 1 5 5 7 4 1 0 0 2 5 <b>B</b>	TP 4 7 26 9 25 3 0 0 0 0 74	AS 0 1 5 0 0 0 0 0 0 0 0 0 0 7	<b>TO</b> 1 3 2 2 0 1 0 0 0 12 echr <b>by P</b>	ST 0 0 0 3 1 3 1 0 0 8 8 iical erio	Fou Blo BS 1 0 1 0 0 1 0 0 1 0 0 1 0 0 1 0 0 5 0 Fou Blo BS 1 0 0 1 0 0 5 7 7 8 7 8 7 8 7 8 7 8 7 8 7 8 7 8 7 8	Is: N BA 0 0 1 0 0 0 0 0 0 0 0 0 0 0 0 0 0 0 0	+/- -5 -6 6 3 -6 -1 4 3 -3 -1 ONE	1 <sup>st</sup> 2 <sup>nt</sup> GN	FG% 3PT% FT% FG% 3PT% FT% FG% 3PT% FT%	11-33 2-11 8-9 12-26 3-9 15-22 23-59 5-20 23-31	33.3% 18.2% 88.9% 46.2% 33.3% 68.2% 39.0% 25.0% 74.2%
0 C.J. Wilcher 1 Alonzo Verge 2 Trey McGow 5 Bryce McGow 30 Keisei Tomir 32 Wilhelm Brei 23 Keon Edward	G 9 Jr. G ens G kens G denbach ds 7 (1 <sup>st</sup> 13:57) 9 (2 <sup>nd</sup> 10:41)	Min 28:13 32:12 34:28 25:43 39:21 17:53 11:38 06:12 04:20 NI 7 (1 <sup>s</sup> 12 (1 <sup>s</sup>	Cord: 0 FG M-A 1-3 2-4 9-20 3-6 7-18 1-5 0-3 0-0 0-0 23-59 23-59 EB	-1 3P M-A 0-1 1-2 -4 1-2 0-0 1-6 1-5 0-2 0-0 0-0 5-20 <b>Poo</b> Tu Pa	FT M-A 2-2 1-2 7-9 3-6 10-12 0-0 0-0 0-0 0-0 0-0 23-31 ints fr move int	Re           OR           2           0           2           1           0           1           0           1           7           om           rs	2000 200 200 200 200 200 200 200	Inds TOT 8 3 13 3 6 1 0 1 0 1 0 2 37 WUU 16 42	For PF 2 3 2 3 1 0 4 2 1 1 18 NE 21 30	uls FD 2 1 5 5 7 4 1 0 0 25 B	TP 4 7 26 9 25 3 0 0 0 0 74 Pe	AS 0 1 5 0 0 0 0 0 0 0 0 0 0 0 0 0 7 riod	TO 1 3 2 2 0 1 0 0 12 echr by P 1st	ST 0 0 3 1 3 1 0 0 0 8 1 3 1 0 0 0 8 8 iical	Fou Blo BS 1 0 1 0 0 1 0 0 1 0 0 1 0 0 1 0 0 5 0 Fou 8 5 7 7 8 7 8 7 8 7 8 7 8 7 8 7 8 7 8 7	Is: N BA 0 0 1 0 0 0 0 0 0 0 0 0 0 0 0 0	+/- -5 -6 6 3 -6 -1 4 3 -3 -1 ONE	1 <sup>st</sup> 2 <sup>nt</sup> GN	FG% 3PT% FT% FG% 3PT% FT% FG% 3PT% FT%	11-33 2-11 8-9 12-26 3-9 15-22 23-59 5-20 23-31	33.3% 18.2% 88.9% 46.2% 33.3% 68.2% 39.0% 25.0% 74.2%

ĸ	44					s	am /12/21	i Bask Hou 1 Pinna Nebras	istoi icle Ba	n at nk Ar	Ne ena,	bras Lincol	ka				0	fficials	ı: Tim!	Stewart, E	G	Same D Attend	Time: 7:31 Juration: 2 Jance: 15,4 ger, Kirk Sr
Sam	Houston - 65		R	ecord: 1	4																		
20	Name		Min	FG M-A	3P M-A	FT M-A		bour DR		Fou		ΤР	AS	то	ST	Blo	BA	+/-		Shoot t FG%		By Pe 1-32	riod 34.4%
12	Tristan Ikoe	F		M-A 2-4	M-A 0-0	M-A 0-0	<del>Ок</del> 3	3	6	5	но 1	4	1	1	1	вs 1	6A	-9	1°	3PT%		1-32 -17	34.4% 41.2%
	Savion Flagg	G		12-22	5-10	2-6	3	-	0	2	5	31	2	6			2	-12		FT%		3-4	75%
1	Demarkus Lar			2-14	2-9	2-0 1-2	0	0	4	2	0	7	2	2	1	0	2	-12	20	d FG%	12	3-32	40.6%
3 11	Javion Mav	npiey G G		3-5	0-1	2-2	2	4	4	4	1	8	2	2	0	0	2	-15	2	3PT%		-13	15.4%
	Donte Powers					0-0		3	5	4	2	3					-	-15		FT%		-12	41.7%
24		G		1-7 3-6	1-4 0-2	0-0	2	3	5	4	2	3	1	2	0	0	1	-9	G	M FG%	24	4-64	37.5%
13	Jaden Ray	-	27:46	0-0	0-2	2-4	0	7	8	4	2	2	0	4	0	0	0	-9		3PT%	9	-30	30.0%
40	Kian Scroggin	5							-		-		-		-	-	-	-		FT%	8	-16	50.0%
2	Jarren Cook		16:20	1-4	1-4	1-2	1	0	1	1	1	4	0	0	0	0	0	1	_	Dear	1 Bal	l Reho	unds: 2.0
10	Damon Nichol		05:51	0-2	0-0	0-0	1	0	1	2	0	0	0	0	1	0	0	7					
54	Kuba Karwow	ski	05:16	0-0	0-0	0-0	0	0	0	1	0	0	0	1	0	0	0	-1					
Tear	n						3	2	5			0		1									
Tota	als			24-64	9-30	8-16	16	29	45	30	15	65	10	18	4	1	6	-9					
	aska - 74			ecord: 1 FG	3P	FT	Re	bou	nds	Fo	uls					Blo	ocks		IГ	Shoot	ting	By Pe	riod
NO			Min	M-A	M-A	M-A	OP	np	TOT	PE	FD	TP	AS	то	ST	BS	BA	+/-	48	t FG%	9	L28	32 1%
-	Name Lat Mayon	6	Min 18:12	M-A	M-A	M-A		DR	тот	PF	FD 0					BS	BA		1 <sup>s</sup>	t FG% 3PT%	-	+28 -13	32.1% 15.4%
11	Lat Mayen	F	18:12	0-4	0-4	0-0	0	0	0	0	0	0	0	1	0	0	0	8	1 <sup>s</sup>		2		
11 13	Lat Mayen Derrick Walke	r F	18:12 19:39	0-4 2-2	0-4 0-0	0-0 3-4	03	0	0	04	0	0 7	0	1 2	0	0	0	8 11	Ľ	3PT%	27	-13	15.4%
11 13 1	Lat Mayen Derrick Walke Alonzo Verge	r F Jr. G	18:12 19:39 30:26	0-4 2-2 4-16	0-4 0-0 0-4	0-0 3-4 5-8	0 3 0	0 5 1	0 8 1	0 4 1	0 4 6	0 7 13	0 0 7	1 2 3	0 1 4	0 2 0	0 0 0	8 11 17	Ľ	3PT% FT%	2 7 13	-13 -13	15.4% 53.8%
11 13 1 2	Lat Mayen Derrick Walke Alonzo Verge Trey McGower	r F Jr. G ns G	18:12 19:39 30:26 32:50	0-4 2-2 4-16 2-5	0-4 0-0 0-4 0-0	0-0 3-4 5-8 4-6	0 3 0 0	0 5 1 9	0 8 1 9	0 4 1 2	0 4 6 6	0 7 13 8	0 0 7 2	1 2 3 2	0 1 4 0	0 2 0 1	0 0 0 0 0	8 11 17 -1	Ľ	3PT% FT% d FG%	10	-13 -13 3-26	15.4% 53.8% 50.0%
11 13 1 2 5	Lat Mayen Derrick Walke Alonzo Verge Trey McGower Bryce McGower	r F Jr. G ns G	18:12 19:39 30:26 32:50 35:42	0-4 2-2 4-16 2-5 9-13	0-4 0-0 0-4 0-0 4-7	0-0 3-4 5-8 4-6 7-9	0 3 0 0	0 5 1 9 4	0 8 1 9 5	0 4 1 2 2	0 4 6 6 7	0 7 13 8 29	0 0 7 2 1	1 2 3 2 1	0 1 4 0 0	0 2 0 1	0 0 0 0	8 11 17 -1 15	2 <sup>n</sup>	3PT% FT% d FG% 3PT%	2 7 10 19	-13 -13 3-26 2-9	15.4% 53.8% 50.0% 22.2%
11 13 1 2 5 0	Lat Mayen Derrick Walke Alonzo Verge Trey McGower Bryce McGower C.J. Wilcher	r F Jr. G ns G ens G	18:12 19:39 30:26 32:50 35:42 18:48	0-4 2-2 4-16 2-5 9-13 1-4	0-4 0-0 0-4 0-0 4-7 0-3	0-0 3-4 5-8 4-6 7-9 1-2	0 3 0 1 1	0 5 1 9 4 3	0 8 1 9 5 4	0 4 1 2 2 0	0 4 6 6 7 1	0 7 13 8 29 3	0 0 7 2 1 0	1 2 3 2 1	0 1 4 0 0 1	0 2 0 1 1 0	0 0 0 0 0 0 0 0 0 0 0 0 0	8 11 17 -1 15 -3	2 <sup>n</sup>	3PT% FT% d FG% 3PT% FT% M FG% 3PT%	2 7 10 19 20 4	13 1-13 3-26 2-9 9-23 2-54 1-22	15.4% 53.8% 50.0% 22.2% 82.6% 40.7% 18.2%
11 13 1 2 5 0 30	Lat Mayen Derrick Walke Alonzo Verge Trey McGower Bryce McGower C.J. Wilcher Keisei Tomina	r F Jr. G ns G ens G ıga	18:12 19:39 30:26 32:50 35:42 18:48 10:08	0-4 2-2 4-16 2-5 9-13 1-4 0-2	0-4 0-0 0-4 0-0 4-7 0-3 0-2	0-0 3-4 5-8 4-6 7-9 1-2 0-0	0 3 0 1 1 1	0 5 1 9 4 3 1	0 8 1 9 5 4 2	0 4 1 2 2 0 0	0 4 6 6 7 1 0	0 7 13 8 29 3 0	0 0 7 2 1 0 0	1 2 3 2 1 1 0	0 1 4 0 0 1 0	0 2 0 1 1 0 0	0 0 0 0 0 0 0 0	8 11 17 -1 15 -3 -9	2 <sup>n</sup>	3PT% FT% d FG% 3PT% FT% W FG%	2 7 10 19 20 4	2-13 2-13 3-26 2-9 9-23 2-54	15.4% 53.8% 50.0% 22.2% 82.6% 40.7%
11 13 1 2 5 0 30 32	Lat Mayen Derrick Walke Alonzo Verge J Trey McGower Bryce McGow C.J. Wilcher Keisei Tomina Wilhelm Breid	r F Jr. G ens G ens G uga enbach	18:12 19:39 30:26 32:50 35:42 18:48 10:08 16:59	0-4 2-2 4-16 2-5 9-13 1-4 0-2 1-3	0-4 0-0 0-4 0-0 4-7 0-3 0-2 0-1	0-0 3-4 5-8 4-6 7-9 1-2 0-0 1-1	0 3 0 1 1 1 1	0 5 1 9 4 3 1 2	0 8 1 9 5 4 2 3	0 4 1 2 2 0 0 5	0 4 6 7 1 0 2	0 7 13 8 29 3 0 3	0 0 7 2 1 0 0 0	1 2 3 2 1 1 0 1	0 1 4 0 0 1 0 1 0	0 2 0 1 1 0 0 0 1	0 0 0 0 0 0 0 0 0	8 11 17 -1 15 -3 -9 3	2 <sup>n</sup>	3PT% FT% d FG% 3PT% FT% M FG% 3PT% FT%	2 7 1: 1: 1: 2: 4 2: 2:	-13 -13 3-26 2-9 9-23 2-54 -22 6-36	15.4% 53.8% 50.0% 22.2% 82.6% 40.7% 18.2% 72.2%
11 13 1 2 5 0 30 30 32 23	Lat Mayen Derrick Walke Alonzo Verge J Trey McGower Bryce McGow C.J. Wilcher Keisei Tomina Wilhelm Breid Keon Edwards	r F Jr. G ns G ens G uga enbach s	18:12 19:39 30:26 32:50 35:42 18:48 10:08 16:59 02:16	0-4 2-2 4-16 2-5 9-13 1-4 0-2 1-3 0-1	0-4 0-0 0-4 0-0 4-7 0-3 0-2 0-1 0-1	0-0 3-4 5-8 4-6 7-9 1-2 0-0 1-1 0-0	0 3 0 1 1 1 1 1 0	0 5 1 9 4 3 1 2 0	0 8 1 9 5 4 2 3 0	0 4 1 2 2 0 0 5 2	0 4 6 7 1 0 2 0	0 7 13 8 29 3 0 3 0 3 0	0 0 7 2 1 0 0 0 0	1 2 3 2 1 1 0 1 0	0 1 4 0 1 0 1 0 1 0	0 2 0 1 1 0 0 0 1 0 0 1 0	0 0 0 0 0 0 0 0 0 0 0 0	8 11 17 -1 15 -3 -9 3 -2	2 <sup>n</sup>	3PT% FT% d FG% 3PT% FT% M FG% 3PT% FT%	2 7 1: 1: 1: 2: 4 2: 2:	-13 -13 3-26 2-9 9-23 2-54 -22 6-36	15.4% 53.8% 50.0% 22.2% 82.6% 40.7% 18.2% 72.2%
11 13 1 2 5 0 30 30 32 23 35	Lat Mayen Derrick Walke Alonzo Verge Trey McGower Bryce McGower C.J. Wilcher Keisei Tomina Wilhelm Breid Keon Edwards Eduardo Andre	r F Jr. G ns G ens G uga enbach s	18:12 19:39 30:26 32:50 35:42 18:48 10:08 16:59	0-4 2-2 4-16 2-5 9-13 1-4 0-2 1-3	0-4 0-0 0-4 0-0 4-7 0-3 0-2 0-1	0-0 3-4 5-8 4-6 7-9 1-2 0-0 1-1	0 3 0 1 1 1 1 0 2	0 5 1 9 4 3 1 2 0 5	0 8 1 9 5 4 2 3 0 7	0 4 1 2 2 0 0 5	0 4 6 7 1 0 2	0 7 13 8 29 3 0 3 0 3 0 11	0 0 7 2 1 0 0 0	1 2 3 2 1 1 0 1 0 0	0 1 4 0 0 1 0 1 0	0 2 0 1 1 0 0 0 1	0 0 0 0 0 0 0 0 0	8 11 17 -1 15 -3 -9 3	2 <sup>n</sup>	3PT% FT% d FG% 3PT% FT% M FG% 3PT% FT%	2 7 1: 1: 1: 2: 4 2: 2:	-13 -13 3-26 2-9 9-23 2-54 -22 6-36	15.4% 53.8% 50.0% 22.2% 82.6% 40.7% 18.2% 72.2%
11 13 1 2 5 0 30 32 23 35 Tear	Lat Mayen Derrick Walke Alonzo Verge J Trey McGower Bryce McGow C.J. Wilcher Keisei Tomina Wilhelm Breid Keon Edwards Eduardo Andre n	r F Jr. G ns G ens G uga enbach s	18:12 19:39 30:26 32:50 35:42 18:48 10:08 16:59 02:16	0-4 2-2 4-16 2-5 9-13 1-4 0-2 1-3 0-1 3-4	0-4 0-0 0-4 0-0 4-7 0-3 0-2 0-1 0-1 0-0	0-0 3-4 5-8 4-6 7-9 1-2 0-0 1-1 0-0 5-6	0 3 0 1 1 1 1 0 2	0 5 1 9 4 3 1 2 0 5 0	0 8 1 9 5 4 2 3 0 7 1	0 4 1 2 2 0 0 5 2 0	0 4 6 7 1 0 2 0 4	0 7 13 8 29 3 0 3 0 3 0 11 0	0 0 7 2 1 0 0 0 0 0	1 2 3 2 1 1 0 1 0 0 0	0 1 4 0 1 0 1 0 1 0 1	0 2 0 1 1 0 0 1 0 1 0 1	0 0 0 0 0 0 0 0 0 0 0 1	8 11 17 -1 15 -3 -9 3 -2 6	2 <sup>n</sup>	3PT% FT% d FG% 3PT% FT% M FG% 3PT% FT%	2 7 1: 1: 1: 2: 4 2: 2:	-13 -13 3-26 2-9 9-23 2-54 -22 6-36	15.4% 53.8% 50.0% 22.2% 82.6% 40.7% 18.2% 72.2%
11 13 1 2 5 0 30 32 23 35 Tear	Lat Mayen Derrick Walke Alonzo Verge J Trey McGower Bryce McGow C.J. Wilcher Keisei Tomina Wilhelm Breid Keon Edwards Eduardo Andre n	r F Jr. G ns G ens G uga enbach s	18:12 19:39 30:26 32:50 35:42 18:48 10:08 16:59 02:16	0-4 2-2 4-16 2-5 9-13 1-4 0-2 1-3 0-1	0-4 0-0 0-4 0-0 4-7 0-3 0-2 0-1 0-1	0-0 3-4 5-8 4-6 7-9 1-2 0-0 1-1 0-0	0 3 0 1 1 1 1 0 2	0 5 1 9 4 3 1 2 0 5 0	0 8 1 9 5 4 2 3 0 7 1 40	0 4 1 2 2 0 0 5 2 0 16	0 4 6 7 1 0 2 0 4 30	0 7 13 8 29 3 0 3 0 3 0 11 0 74	0 0 7 2 1 0 0 0 0 0 0 0	1 2 3 2 1 1 0 1 0 0 0 0	0 1 4 0 1 0 1 0 1 0 1 8	0 2 0 1 1 0 0 1 0 1 0 1 6	0 0 0 0 0 0 0 0 0 0 1	8 11 17 -1 15 -3 -9 3 -2 6 9	2 <sup>n</sup> Gl	3PT% FT% d FG% 3PT% FT% M FG% 3PT% FT%	2 7 1: 1: 1: 2: 4 2: 2:	-13 -13 3-26 2-9 9-23 2-54 -22 6-36	15.4% 53.8% 50.0% 22.2% 82.6% 40.7% 18.2% 72.2%
11 13 1 2 5 0 30 32 23 35 Tear	Lat Mayen Derrick Walke Alonzo Verge J Trey McGower Bryce McGow C.J. Wilcher Keisei Tomina Wilhelm Breid Keon Edwards Eduardo Andre n	r F Jr. G ns G ens G iga enbach s a	18:12 19:39 30:26 32:50 35:42 18:48 10:08 16:59 02:16 15:00	0-4 2-2 4-16 2-5 9-13 1-4 0-2 1-3 0-1 3-4 22-54	0-4 0-0 0-4 0-0 4-7 0-3 0-2 0-1 0-1 0-0	0-0 3-4 5-8 4-6 7-9 1-2 0-0 1-1 0-0 5-6	0 3 0 1 1 1 1 0 2	0 5 1 9 4 3 1 2 0 5 0	0 8 1 9 5 4 2 3 0 7 1 40	0 4 1 2 2 0 0 5 2 0 16	0 4 6 7 1 0 2 0 4 30	0 7 13 8 29 3 0 3 0 3 0 11 0 74	0 0 7 2 1 0 0 0 0 0 0 0	1 2 3 2 1 1 0 1 0 0 0 0	0 1 4 0 1 0 1 0 1 0 1 8	0 2 0 1 1 0 0 1 0 1 0 1	0 0 0 0 0 0 0 0 0 0 1	8 11 17 -1 15 -3 -9 3 -2 6 9	2 <sup>n</sup> Gl	3PT% FT% d FG% 3PT% FT% M FG% 3PT% FT%	2 7 1: 1: 1: 2: 4 2: 2:	-13 -13 3-26 2-9 9-23 2-54 -22 6-36	15.4% 53.8% 50.0% 22.2% 82.6% 40.7% 18.2% 72.2%
11 13 1 2 5 0 30 32 23 35 Tear Tota	Lat Mayen Derrick Walke Alonzo Verge a. Trey McGowe Bryce McGow C.J. Wilcher Keisei Tomina Wilhelm Breid Keon Edwards Eduardo Andre m	r F Jr. G ns G ens G iga enbach s e SHSU	18:12 19:39 30:26 32:50 35:42 18:48 10:08 16:59 02:16 15:00	0-4 2-2 4-16 2-5 9-13 1-4 0-2 1-3 0-1 3-4 22-54	0-4 0-0 0-4 0-0 4-7 0-3 0-2 0-1 0-1 0-0 4-22	0-0 3-4 5-8 4-6 7-9 1-2 0-0 1-1 0-0 5-6 26-36	0 3 0 1 1 1 1 1 2 1 10 m	0 5 1 9 4 3 1 2 0 5 0 30	0 8 1 9 5 4 2 3 0 7 1 40	0 4 1 2 2 0 0 5 2 0 0 5 2 0 16	0 4 6 7 1 0 2 0 4 30	0 7 13 8 29 3 0 3 0 3 0 11 0 74 cal F	0 0 7 2 1 0 0 0 0 0 0 0 0	1 2 3 2 1 1 0 0 0 0 11 3: Mc	0 1 4 0 1 0 1 0 1 0 1 8 Gow	0 2 0 1 1 0 0 1 0 1 0 1 6	0 0 0 0 0 0 0 0 0 0 0 0 1 1 2 nd	8 11 17 -1 15 -3 -9 3 -2 6 9 19:27	2 <sup>n</sup> Gl	3PT% FT% d FG% 3PT% FT% M FG% 3PT% FT%	2 7 1: 1: 1: 2: 4 2: 2:	-13 -13 3-26 2-9 9-23 2-54 -22 6-36	15.4% 53.8% 50.0% 22.2% 82.6% 40.7% 18.2% 72.2%
11 13 1 2 5 0 30 32 23 35 Tear Tota Bigg	Lat Mayen Derrick Walke Alonzo Verge Trey McGower Bryce McGow C.J. Wilcher Kesie i Tomina Wilhelm Breid Keon Edwards Eduardo Andre n als	r F Jr. G ns G ens G enbach s e SHSU 10 (1 <sup>st</sup> 7:22)	18:12 19:39 30:26 32:50 35:42 18:48 10:08 16:59 02:16 15:00 NE	0-4 2-2 4-16 2-5 9-13 1-4 0-2 1-3 0-1 3-4 22-54 <b>B</b>	0-4 0-0 0-4 0-0 4-7 0-3 0-2 0-1 0-1 0-1 0-0 4-22 <b>Poir</b> <b>Tur</b>	0-0 3-4 5-8 4-6 7-9 1-2 0-0 1-1 0-0 5-6 26-36	0 3 0 1 1 1 1 1 2 1 10 m	0 5 1 9 4 3 1 2 0 5 0 30 <b>S</b>	0 8 1 9 5 4 2 3 0 7 1 40 <b>HSU</b> 8	0 4 1 2 2 0 0 5 2 0 5 2 0 16 Tec	0 4 6 7 1 0 2 0 4 30 8 8 8	0 7 13 8 29 3 0 3 0 3 0 11 0 74 cal F	0 0 7 2 1 0 0 0 0 0 0 0 0	1 2 3 2 1 1 0 0 0 0 11 3: Mc	0 1 4 0 1 0 1 0 1 0 1 8 Gow	0 2 0 1 1 1 0 0 1 0 1 0 1 0 1	0 0 0 0 0 0 0 0 0 0 0 0 1 1 2 nd	8 11 17 -1 15 -3 -9 3 -2 6 9 19:27 9	2 <sup>n</sup> Gl	3PT% FT% d FG% 3PT% FT% M FG% 3PT% FT%	2 7 1: 1: 1: 2: 4 2: 2:	-13 -13 3-26 2-9 9-23 2-54 -22 6-36	15.4% 53.8% 50.0% 22.2% 82.6% 40.7% 18.2% 72.2%
11 13 1 2 5 0 30 32 23 35 Tear Tota Bigg Bes	Lat Mayen Derrick Walke Aonzo Verge. Trey McGower Bryce McGower C.J. Wilcher Keisei Tomina Wilhelm Breid Keon Edwards Eduardo Andre m als gest lead t Scoring Run	r F Jr. G ns G ens G enbach s e SHSU 10 (1 <sup>st</sup> 7:22) 9 (1 <sup>st</sup> 8:28)	18:12 19:39 30:26 32:50 35:42 18:48 10:08 16:59 02:16 15:00 NE 11 (2 <sup>n</sup> 9 (2 <sup>nd</sup>	0-4 2-2 4-16 2-5 9-13 1-4 0-2 1-3 0-1 3-4 22-54 <b>B</b>	0-4 0-0 0-4 0-0 4-7 0-3 0-2 0-1 0-1 0-1 0-0 4-22 4-22	0-0 3-4 5-8 4-6 7-9 1-2 0-0 1-1 0-0 5-6 26-36	0 3 0 1 1 1 1 1 2 1 10 m	0 5 1 9 4 3 1 2 0 5 0 30 <b>S</b>	0 8 1 9 5 4 2 3 0 7 1 40 HSU 8 24	0 4 1 2 2 0 0 5 2 0 5 2 0 16 Tec NE	0 4 6 7 1 0 2 0 4 30 4 8 8 8 6	0 7 13 8 29 3 0 3 0 11 0 74 <b>Cal F</b>	0 0 7 2 1 0 0 0 0 0 0 0 0	1 2 3 2 1 1 0 0 0 11 1 3: Mc by F	0 1 4 0 1 0 1 0 1 0 1 0 1 8 Gow	0 2 0 1 1 1 0 0 1 0 1 0 1 0 1 0 1 0 0 1 0 0 5 0 0 0 0	0 0 0 0 0 0 0 0 0 0 0 0 0 0 0 1 1 2 nd	8 11 17 -1 15 -3 -9 3 -2 6 9 19:27 9	2 <sup>n</sup> Gl	3PT% FT% d FG% 3PT% FT% M FG% 3PT% FT%	2 7 1: 1: 1: 2: 4 2: 2:	-13 -13 3-26 2-9 9-23 2-54 -22 6-36	15.4% 53.8% 50.0% 22.2% 82.6% 40.7% 18.2% 72.2%
11 13 1 2 5 0 30 32 23 35 Tear Tota Bigg Bess	Lat Mayen Derrick Walke Aonzo Verge - Trey McGower Bryce McGower Bryce McGower Wilhelm Breid Keon Edwards Eduardo Andro m als Sest lead 4 Scoring Run 4 Changes	r F Jr. G ns G ens G ga enbach s s 9 10 (1 <sup>st</sup> 7:22) 9 (1 <sup>st</sup> 8:28)	18:12 19:39 30:26 32:50 35:42 18:48 10:08 16:59 02:16 15:00 NE 11 (2 <sup>n</sup> 9 (2 <sup>nd</sup>	0-4 2-2 4-16 2-5 9-13 1-4 0-2 1-3 0-1 3-4 22-54 <b>B</b>	0-4 0-0 0-4 0-0 4-7 0-3 0-2 0-1 0-1 0-1 0-1 0-1 0-0 4-22 <b>Poin</b> <b>Turn</b> Pair Sec	0-0 3-4 5-8 4-6 7-9 1-2 0-0 1-1 0-0 5-6 26-36 26-36	0 3 0 1 1 1 1 1 1 0 2 1 1 10 m	0 5 1 9 4 3 1 2 0 5 0 30 <b>S</b>	0 8 1 9 5 4 2 3 0 7 1 40 HSU 8 24 14	0 4 1 2 2 0 0 5 2 0 0 5 2 0 0 5 7 2 0 0 5 7 2 0 0 5 7 2 0 0 5 7 2 0 0 5 7 2 0 0 5 7 2 0 0 5 7 2 0 0 16 7 16 16 1 16 16 1 1 16 16 1 1 1 16 1	0 4 6 7 1 0 2 0 4 30 4 8 8 8 6 4	0 7 13 8 29 3 0 3 0 11 0 74 <b>Cal F</b>	0 0 7 2 1 0 0 0 0 0 0 0 0 0 0 0 0 0 0 0 0	1 2 3 2 1 1 0 0 0 11 1 3: Mc by F	0 1 4 0 1 0 1 0 1 0 1 0 1 8 Gow	0 2 0 1 1 0 0 1 0 1 0 1 0 1 0 1 0 0 1 0 0 1 0 0 1 0 0 0 1 1 0 0 0 0 0 1 1 0	0 0 0 0 0 0 0 0 0 0 0 0 0 0 1 1 2 nd	8 11 17 -1 15 -3 -9 3 -2 6 9 19:27 9	2 <sup>n</sup> Gl	3PT% FT% d FG% 3PT% FT% M FG% 3PT% FT%	2 7 1: 1: 1: 2: 4 2: 2:	-13 -13 3-26 2-9 9-23 2-54 -22 6-36	15.4% 53.8% 50.0% 22.2% 82.6% 40.7% 18.2% 72.2%
11 13 1 2 5 0 30 32 23 35 Tear Tota Bigg Bes Lead	Lat Mayen Derrick Walke Aonzo Verge. Trey McGower Bryce McGower C.J. Wilcher Keisei Tomina Wilhelm Breid Keon Edwards Eduardo Andre m als gest lead t Scoring Run	r F Jr. G ns G ens G enbach s e SHSU 10 (1 <sup>st</sup> 7:22) 9 (1 <sup>st</sup> 8:28)	18:12 19:39 30:26 32:50 35:42 18:48 10:08 16:59 02:16 15:00 NE 11 (2 <sup>n</sup> 9 (2 <sup>nd</sup>	0-4 2-2 4-16 2-5 9-13 1-4 0-2 1-3 0-1 3-4 22-54 <b>B</b> d 0:35) 11:00)	0-4 0-0 0-4 0-0 4-7 0-3 0-2 0-1 0-1 0-1 0-1 0-1 0-0 4-22 <b>Poin</b> <b>Turn</b> Pair Sec	0-0 3-4 5-8 4-6 7-9 1-2 0-0 1-1 0-0 5-6 26-36 26-36 ts from novers t ond C t Breat	0 3 0 1 1 1 1 1 1 0 2 1 1 10 m	0 5 1 9 4 3 1 2 0 5 0 30 30	0 8 1 9 5 4 2 3 0 7 1 40 HSU 8 24	0 4 1 2 2 0 0 5 2 0 5 2 0 16 Tec NE	0 4 6 7 1 0 2 0 4 30 8 8 8 6 4	0 7 13 8 29 3 0 3 0 11 0 74 74 Cal F	0 0 7 2 1 0 0 0 0 0 0 0 0 0 0 0 0 0 0 0 0	1 2 3 2 1 1 0 0 0 11 1 3: Mc by F	0 1 4 0 1 0 1 0 1 0 1 0 1 0 1 0 1 0 1 0	0 2 0 1 1 0 0 1 0 1 0 1 0 1 0 1 0 0 1 0 0 1 0 0 1 0 0 0 1 1 0 0 0 0 0 1 1 0	0 0 0 0 0 0 0 0 0 0 0 0 0 0 1 1 2 nd	8 11 17 -1 15 -3 -9 3 -2 6 9 19:27 9	2 <sup>n</sup> Gl	3PT% FT% d FG% 3PT% FT% M FG% 3PT% FT%	2 7 1: 1: 1: 2: 4 2: 2:	-13 -13 3-26 2-9 9-23 2-54 -22 6-36	15.4% 53.8% 50.0% 22.2% 82.6% 40.7% 18.2%

NEBRASKA 74, SAM HOUSTON 65

Creigh	aton - 77						Crei	Basketi ightoi 11 Pinnaci Nebrask	n at de Ba	nk Aren	rask 1a, Lind	a								Game	Time: 6:01 Duration: 1 dance: 15,
			_							Grogen						0	ficials	a: Pat Driso	coll, Tin	nCloughert	y, Earl Wat
NO. I	1011 - 11		R	ecord: 3	-0 3P	FT	Re	boun	eh	Fouls	2	T	1	1	Bk	ocks	1	s	hooti	ng By Pe	ariod
	Name		Min	M-A	M-A	M-A		DRT		PFF	- 1 - 6	AS	то	ST	BS	BA	+/-	1 <sup>st</sup> F		15-29	51.7%
24	Arthur Kaluma	E	12.07	2-3	0.0	0.1	0	0	0	3 1	4	0	2	0	1	0	2	3	PT%	4-11	36.4%
	Rvan Hawkins		36:22	5-10	3-7	2-2		4 .	10	3 1			0	1	2	1	7	F	т%	6-11	54.5%
	Rvan Kalkbren		26:50	5-9	0-0	2-4			9	1 3			1	0	3	2	12	2 <sup>nd</sup> F	G%	13-31	41.9%
	Rvan Nembha		33:24	6-11	4-5	6-9	1	4	5	3 8	22	2 5	5	2	0	0	6	3	РТ%	6-12	50.0%
	Alex O'Connel		36:55	5-14	2-8	1-2			9	0 1			4	1	0	0	8	F	т%	5-9	55.6%
	KeyShawn Fe		10:56	1-3	0-0	0-1			3	1 2			0	0	0	1	-3	GM F	G%	28-60	46.7%
	Shereef Mitche		16:38	2-6	0-1	0-0	-		2	2 1			4	0	0	1	6	3	PT%	10-23	43.5%
	Trev Alexande		26:48	2-0	1-2	0-1	0		8	1 1		2	0	1	1	0	2	F	Т%	11-20	55.0%
Team			20.40	2-4	1-2	0-1	2		4		0		0	· ·		0	2		Dead	Ball Rebo	unds: 1,
Total				28-60	10-23	11-2	-	_	50	14 18	-		16	5	7	5	8				
Total	3			20-00	10-20	11-2	0 13	51 .		14 10	5 11					ils: N	-				
lobra	ska - 69		D	ecord: 1	.2								echr	lical	FOU	IS: N	UNE	-			
ebia	ana - 09			FG	3P	FT	Reb	ound	sF	ouls	_				Blo	cks		S	hooti	ng By Pe	riod
NO.	Name		Min	M-A	M-A	M-A	ORI	RTO	TP	FFD	TP	AS	10	ST	BS	BA	+/-	1st F	G%	12-36	33.3%
	Lat Maven	F	20.40	2-6	2-4	3-5	0	5 5		1 2	9	0	1	0	0	1	-1	3	PT%	8-15	53.3%
	Derrick Walke	r F	18:41	0-2	0-0	0-0	3	2 5		2 0	0	3	1	0	2	1	-3	F	т%	4-5	80%
	Alonzo Verge		22:19	5-15	0-1	0-0		4 5		2 3	10	4	1	1	0	1	-13	2 <sup>nd</sup> F	G%	14-34	41.2%
	Trey McGower			0-2	0-0	2-2		1 3			2	2	1	1	1	1	-9	3	РТ%	2-11	18.2%
	Bryce McGow		28.44	3-10	0-3	0-0	0	5 5		3 0	6	0	1	0	0	0	-7	F	т%	3-4	75%
	Wilhelm Breid		17:11	1-5	1-3	0-0		2 2		3 1	3	2	0	0	2	0	-7	GM F	G%	26-70	37.1%
	C.J. Wilcher	onbdom	31:56	6-11	3-6	0-0		3 4			15	1	1	2	0	1	-3		PT%	10-26	38.5%
	Keisei Tomina	na	10:20	0-2	0-1	0-0		0 0		) 1	0	0	0	1	0	1	0	F	Т%	7-9	77.8%
	Eduardo Andre		12:36	1-5	0-0	2-2		3 3			4	0	1	1	0	1	-13		Dead	Ball Rebo	unds: 0,
	Kobe Webster		22:48	8-11	4-7	0-0	-	1 1		2 3	20	2	0	2	0	0	9				
	Keon Edwards		05:03	0-1	0-1	0-0		12		0	0	2	0	2	0	0	7				
Team		,	00.00	1 3-1	0-1	10-0		0 1	_		0	-	0		5	5	<u> </u>				
Total				26-70	10-26	7-9		27 36	_	8 14	69	15	7	9	5	7	-8				
									- 1-3				echr	nical		ils: N	-				
	1	CRE	N	EB	I —																
Biaae	est lead	19 (1 st 10:27)				ts fro		CR	-	IEB	Pe	riod	<u> </u>	_	_		3				
- 55	Scorina Run		``		Turr Pain	love	s	7		24			1st	2n	d	тот					
	Changes	13 (1 <sup>st</sup> 15:10)		*4:42)		-	Chano	34		30 9	С	RE	40	37	7	77	1				
	changes s Tied	1				Brez		20 12		9	-			1	+		4				
i imes	s lied with Lead	1	1		rast	pies	ins	10		Ø		EB	36	33	. I.	69	1				

NC	TAA						ld	al Basi aho M21 Pin Nebra	St. a	t N Bank	Aren	aska a, Lind	a			_				Gam Att	ne Time: ne Durati endance
daho	St 60		Re	cord: 1	-3											01	ficials	: Lewis	Garrison, Br	ian McNu	utt, Steve
				FG	3P	FT	R	ebou	nds	Fo	ouls	тр	AS	то	ST	Blo	cks	+/-			y Perio
	Name		Min	M-A	M-A	M-A		DR		PF	FD		-		31	BS	BA		1 <sup>st</sup> FG%	6 11-	26 4
	Daxton Carr	F		2-5	2-5	0-0	0	2	2	3	0	6	1	0	1	0	0	-26	3PT		
	Brayden Park			3-5	0-2	1-2	0	3	3	3	2	7	3	1	1	1	0	-2	FT%		
	Tarik Cool	G		4-6	2-3	0-1	0	3	3	3	2	10	1	5	1	0	0	-20	2nd FG9	6 9-2	25 3
5	Austin Smellie			3-10	2-6	4-4	1	3	4	1	6	12	3	2	2	0	1	-22	3PT		
	Robert Ford II	11 0		4-9	3-8	2-3	0	3	3	0	4	13	0	3	0	0	0	-18	FT%		
0	AJ Burgin		02:34	1-2	1-2	1-2	1	0	1	0	1	4	0	1	0	0	0	-3	GM FG9		
	Zach Visentin		10:53	0-2	0-0	0-0	1	0	1	0	1	0	0	0	0	0	0	-20	3PT		
	Jared Rodrigu		10:30	1-2	1-2	0-0	1	2	3	2	1	3	0	1	0	0	0	4	FT%	-	
4	Emmit Taylor		10:47	1-7	1-7	0-0	0	1	1	2	0	3	1	0	0	0	0	-3	De	ad Ball F	Rebound
1	Liam Sorense	en	05:14	0-1	0-1	0-0	0	1	1	0	0	0	1	1	0	0	0	3			
3	Malik Porter		04:37	1-1	0-0	0-2	2	0	2	0	1	2	1	1	0	1	0	1			
	Kyle Karstette		01:19	0-1	0-1	0-0	0	0	0	0	0	0	0	0	0	0	0	4			
	Pablo Tamba		01:19	0-0	0-0	0-0	0	1	1	0	0	0	0	0	0	0	0	4			
	Gedeon Buza		01:19	0-0	0-0	0-0	0	0	0	0	0	0	0	0	0	0	0	4			
	Louis Storma	rk	01:19	0-0	0-0	0-0	1	0	1	0	0	0	0	0	0	0	0	4			
Tean							3	2	5			0		0							
Tota	ls			20-51	12-37	8-14	10	21	31	14	18	60	11	15	5	2	1	-18			
Nebra	iska - 78		Re	cord: 2	-2								Т	echr	ical	Fou	ls::N	ONE			
				FG	-2 3P	FT		bour			uls	тр	1			Blo	ocks				y Perio
NO.	Name		Min	FG M-A	3P M-A	M-A	OR	DR	тот	PF	FD	ТР	AS	то	ST	Blo	DCKS BA	+/-	1 <sup>st</sup> FG9	6 17-	30 5
NO.	Name Lat Mayen		Min 18:12	FG M-A 3-7	3P M-A 2-5	м-а 0-0	OR 0	DR 2	тот 2	PF 0	FD 0	8	<b>AS</b> 2	<b>то</b> 0	<b>ST</b>	Blo BS 0	BA 0	+/-	1 <sup>st</sup> FG9 3PT	6 17-3 % 6-1	30 5 13 4
NO. 11 13	Name Lat Mayen Derrick Walke	er I	Min 18:12 20:35	FG M-A 3-7 5-5	3P M-A 2-5 0-0	м-а 0-0 4-5	0R 0	DR 2 3	тот 2 3	PF 0 2	FD 0 5	8 14	<b>AS</b> 2 0	<b>TO</b> 0 2	<b>ST</b> 1 0	Blo BS 0 0	BA 0 0	+/- 6 13	1 <sup>st</sup> FG9 3PT FT%	6 17÷ % 6-1	30 5 13 4 2
NO. 11 13 23	Name Lat Mayen Derrick Walke Keon Edward	er I Is I	Min 18:12 20:35 15:16	FG M-A 3-7 5-5 1-1	3P M-A 2-5 0-0 0-0	M-A 0-0 4-5 0-0	0R 0 0	DR 2 3 0	тот 2 3 0	PF 0 2	FD 0 5 0	8 14 2	AS 2 0 0	<b>TO</b> 0 2 0	<b>ST</b> 1 0 0	Blc BS 0 0 0	BA 0 0 0	+/- 6 13 -5	1 <sup>st</sup> FG? 3PT FT% 2 <sup>nd</sup> FG?	6 17- 6 6-1 6 1-1	30 5 13 4 2 27 5
NO. 11 13 23 1	Name Lat Mayen Derrick Walke Keon Edward Alonzo Verge	er I Is I Jr. C	Min 18:12 20:35 15:16 20:53	FG M-A 3-7 5-5 1-1 5-10	3P M-A 2-5 0-0 0-0 1-2	M-A 0-0 4-5 0-0 0-0	0R 0 0 0	DR 2 3 0 4	2 3 0 4	PF 0 2 1 3	FD 0 5 0 1	8 14 2 11	AS 2 0 0 4	<b>TO</b> 0 2 0 1	<b>ST</b> 1 0 2	Blc BS 0 0 0 0	0 0 0 0 0 0 0	+/- 6 13 -5 3	1 <sup>st</sup> FG9 3PT FT% 2 <sup>nd</sup> FG9 3PT	6 17- 6 6-1 6 1-1 6 14-1 % 2-1	13 4 2 27 5 10 2
NO. 11 13 23 1 5	Name Lat Mayen Derrick Walke Keon Edward Alonzo Verge Bryce McGov	er I Is I Jr. C	Min 18:12 20:35 15:16 20:53 26:40	FG M-A 3-7 5-5 1-1 5-10 3-6	3P M-A 2-5 0-0 0-0 1-2 0-1	M-A 0-0 4-5 0-0 0-0 0-0	0R 0 0 0 1	DR 2 3 0 4 6	10T 2 3 0 4 7	PF 0 2 1 3 1	FD 0 5 0 1 2	8 14 2 11 6	AS 2 0 0 4 3	<b>TO</b> 0 2 0 1	<b>ST</b> 1 0 2 1	Blc BS 0 0 0 0 1	0 0 0 0 0 0 0 0	+/- 6 13 -5 3 16	1 <sup>st</sup> FG9 3PT FT% 2 <sup>nd</sup> FG9 3PT FT%	6 17- % 6-1 5 1- 6 14- % 2-1 5 7-	30 5 13 4 2 27 5 10 2 9 7
NO. 11 13 23 1 5 0	Name Lat Mayen Derrick Walke Keon Edward Alonzo Verge Bryce McGov C.J. Wilcher	er I Is I Jr. C wens C	Min 18:12 20:35 15:16 20:53 26:40 23:25	FG M-A 3-7 5-5 1-1 5-10 3-6 4-5	3P M-A 2-5 0-0 0-0 1-2 0-1 2-3	M-A 0-0 4-5 0-0 0-0 0-0 0-0 0-0	0R 0 0 0 1 2	DR 2 3 0 4 6 2	TOT 2 3 0 4 7 4	PF 0 2 1 3 1 1	FD 0 5 0 1 2 0	8 14 2 11 6 10	AS 2 0 4 3 2	TO 2 0 1 1 2	<b>ST</b> 1 0 2 1 3	Blc BS 0 0 0 0 1 0	DCks BA 0 0 0 0 0 0 0 0	+/- 6 13 -5 3 16 24	1 <sup>st</sup> FG9 3PT FT% 2 <sup>nd</sup> FG9 3PT FT% GM FG9	5 17- 6 1- 5 1- 5 14- 6 14- 7 - 5 7- 5 31-	30 5 13 4 2 27 5 10 2 9 7 57 5
NO. 11 13 23 1 5 0 10	Name Lat Mayen Derrick Walke Keon Edward Alonzo Verge Bryce McGov C.J. Wilcher Kobe Webste	er i Is i Jr. C wens C	Min 18:12 20:35 15:16 20:53 26:40 23:25 28:29	FG M-A 3-7 5-5 1-1 5-10 3-6 4-5 3-6	3P M-A 2-5 0-0 0-0 1-2 0-1 2-3 0-0	M-A 0-0 4-5 0-0 0-0 0-0 0-0 1-1	0R 0 0 0 1 2 0	DR 2 3 0 4 6 2 3	TOT 2 3 0 4 7 4 3	PF 0 2 1 3 1 1 3	FD 0 5 0 1 2 0 2	8 14 2 11 6 10 7	AS 2 0 4 3 2 5	TO 0 2 0 1 1 2 0	<b>ST</b> 1 0 2 1 3 1	Blc BS 0 0 0 0 1 0 0	0 0 0 0 0 0 0 0 0 0 0 0 0	+/- 6 13 -5 3 16 24 24	1 <sup>st</sup> FG9 3PT FT% 2 <sup>nd</sup> FG9 3PT FT% GM FG9 3PT	5 17- 6 1- 5 14- 6 14- 7-1 5 7-1 6 31-1 % 8-2	30 5 13 4 2 27 5 10 2 9 7 57 5 23 3
NO. 11 13 23 1 5 0 10 30	Name Lat Mayen Derrick Walke Keon Edward Alonzo Verge Bryce McGov C.J. Wilcher Kobe Webste Keisei Tomina	er i Is i Jr. C wens C Ir aga	Min 18:12 20:35 15:16 20:53 26:40 23:25 28:29 16:59	FG M-A 3-7 5-5 1-1 5-10 3-6 4-5 3-6 4-7	3P M-A 2-5 0-0 0-0 1-2 0-1 2-3 0-0 1-4	M-A 0-0 4-5 0-0 0-0 0-0 0-0 1-1 2-3	0R 0 0 0 1 2 0 0	DR 2 3 0 4 6 2 3 1	TOT 2 3 0 4 7 4 3 1	PF 0 2 1 3 1 1 3 1 3 1 1 3 1	FD 0 5 0 1 2 0 2 2	8 14 2 11 6 10 7 11	AS 2 0 4 3 2 5 0	TO 0 2 0 1 1 2 0 0 0	ST 1 0 2 1 3 1 0	Blc BS 0 0 0 0 1 0 0 0 0 0	0 0 0 0 0 0 0 0 0 0 0 0 0 0	+/- 6 13 -5 3 16 24 24 24 14	1 <sup>st</sup> FG9 3PT FT% 2 <sup>nd</sup> FG9 3PT FT% GM FG9 3PT FT%	6 17- 6 1- 6 1- 6 14- 6 2-1 6 2-1 6 31- 6 31- 8 -2 6 8-2	30 5 13 4 2 27 5 10 2 9 7 57 5 23 3 11 7
NO. 11 13 23 1 5 0 10 30 32	Name Lat Mayen Derrick Walke Keon Edward Alonzo Verge Bryce McGov C.J. Wilcher Kobe Webste Keisei Tomina Wilhelm Breic	er i Is i Jr. C wens C wr aga denbach	Min 18:12 20:35 15:16 20:53 20:53 26:40 23:25 28:29 16:59 16:27	FG M-A 3-7 5-5 1-1 5-10 3-6 4-5 3-6 4-7 3-6	3P M-A 2-5 0-0 1-2 0-1 2-3 0-0 1-4 2-5	M-A 0-0 4-5 0-0 0-0 0-0 0-0 1-1 2-3 1-2	0R 0 0 0 1 2 0 0 1	DR 2 3 0 4 6 2 3 1 2	TOT 2 3 0 4 7 4 3 1 3	PF 0 2 1 3 1 1 3 1 3 1 3	FD 0 5 0 1 2 0 2 2 2 2	8 14 2 11 6 10 7 11 9	AS 2 0 0 4 3 2 5 0 2	TO 2 0 1 1 2 0 0 0 0	ST 1 0 2 1 3 1 0 0	Blc BS 0 0 0 0 0 1 0 0 0 0 0 0 0	0 0 0 0 0 0 0 0 0 0 0 0 0 0 0 0 0 0	+/- 6 13 -5 3 16 24 24 24 14 19	1 <sup>st</sup> FG9 3PT FT% 2 <sup>nd</sup> FG9 3PT FT% GM FG9 3PT FT%	6 17- 6 1- 6 1- 6 14- 6 2-1 6 2-1 6 31- 6 31- 8 -2 6 8-2	30 5 13 4 2 27 5 10 2 9 7 57 5 23 3 11 7
NO. 11 13 23 1 5 0 10 30 32 14	Name Lat Mayen Derrick Walkk Keon Edward Alonzo Verge Bryce McGov C.J. Wilcher Kobe Webste Keisei Tomina Wilhelm Breic Trevor Lakes	er i Is I Jr. C wens C aga denbach	Min 18:12 20:35 15:16 20:53 20:53 20:53 20:53 20:53 20:53 20:53 20:53 20:53 20:53 20:53 20:53 20:55 20:5	FG M-A 3-7 5-5 1-1 5-10 3-6 4-5 3-6 4-7 3-6 0-2	3P M-A 2-5 0-0 0-0 1-2 0-1 2-3 0-0 1-4 2-5 0-2	M-A 0-0 4-5 0-0 0-0 0-0 1-1 2-3 1-2 0-0	0R 0 0 0 1 2 0 0 1 0 1 0	DR 2 3 0 4 6 2 3 1 2 1	TOT 2 3 0 4 7 4 3 1 3 1 3 1	PF 0 2 1 3 1 1 3 1 3 1 3 1 3 1 3 1	FD 0 5 0 1 2 0 2 2 2 0	8 14 2 11 6 10 7 11 9 0	AS 2 0 4 3 2 5 0 2 0	TO 2 0 1 1 2 0 0 0 0 0 0 0	ST 1 0 2 1 3 1 0 0 0 0	Bld BS 0 0 0 0 1 0 0 0 0 0 0 0 0 0	DCks BA 0 0 0 0 0 0 0 0 0 0 0 0 0 0 1	+/- 6 13 -5 3 16 24 24 24 14 19 -8	1 <sup>st</sup> FG9 3PT FT% 2 <sup>nd</sup> FG9 3PT FT% GM FG9 3PT FT%	6 17- 6 1- 6 1- 6 14- 6 2-1 6 2-1 6 31- 6 31- 8 -2 6 8-2	30 5 13 4 2 27 5 10 2 9 7 57 5 23 3 11 7
NO. 11 13 23 1 5 0 10 30 32 14 35	Name Lat Mayen Derrick Walkk Keon Edward Alonzo Verge Bryce McGoo C.J. Wilcher Kobe Webste Keisei Tomina Wilhelm Breio Trevor Lakes Eduardo Andr	er i Is I Jr. C wens C aga denbach re	Min 18:12 20:35 15:16 20:53 26:40 23:25 28:29 16:59 16:59 16:27 05:13 05:13	FG M-A 3-7 5-5 1-1 5-10 3-6 4-5 3-6 4-7 3-6 0-2 0-2	3P M-A 2-5 0-0 0-0 1-2 0-1 2-3 0-0 1-4 2-5 0-2 0-1	M-A 0-0 4-5 0-0 0-0 0-0 1-1 2-3 1-2 0-0 0-0 0-0	0R 0 0 1 2 0 0 1 0 1 0 2	DR 2 3 0 4 6 2 3 1 2 1 2 1 0	TOT 2 3 0 4 7 4 3 1 3 1 2	PF 0 2 1 3 1 1 3 1 3 1 3 1 2	FD 0 5 0 1 2 0 2 2 2 0 0 0	8 14 2 11 6 10 7 11 9 0 0	AS 2 0 4 3 2 5 0 2 0 0 0	TO 0 2 0 1 1 2 0 0 0 0 0 2	ST 1 0 2 1 3 1 0 0 0 0 0 0	Bid BS 0 0 0 0 0 1 0 0 0 0 0 0 0 0 0	BA           0           0           0           0           0           0           0           0           0           0           0           0           0           0           0           0           0           1	+/- 6 13 -5 3 16 24 24 24 14 19 -8 -8	1 <sup>st</sup> FG9 3PT FT% 2 <sup>nd</sup> FG9 3PT FT% GM FG9 3PT FT%	6 17- 6 1- 6 1- 6 14- 6 2-1 6 2-1 6 31- 6 31- 8 -2 6 8-2	30 5 13 4 2 27 5 10 2 9 7 57 5 23 3 11 7
NO. 11 13 23 1 5 0 10 30 32 14 35 4	Name Lat Mayen Derrick Walkt Keon Edward Alonzo Verge Bryce McGoo C.J. Wicher Kobe Webste Keisei Tomina Wilhelm Breic Trevor Lakes Eduardo Andi Jackson Cror	er i Is I Jr. C wens C aga Jenbach s re	Min 18:12 20:35 15:16 20:53 26:40 23:25 28:29 16:59 16:27 05:13 05:13 01:19	FG M-A 3-7 5-5 1-1 5-10 3-6 4-5 3-6 4-7 3-6 0-2 0-2 0-0	3P M-A 2-5 0-0 0-0 1-2 0-1 2-3 0-0 1-4 2-5 0-2 0-1 0-0	M-A 0-0 4-5 0-0 0-0 0-0 1-1 2-3 1-2 0-0 0-0 0-0 0-0 0-0	0R 0 0 0 1 2 0 0 1 0 1 0 2 0	DR 2 3 0 4 6 2 3 1 2 1 0 0 0	TOT 2 3 0 4 7 4 3 1 3 1 2 0	PF 0 2 1 3 1 1 3 1 3 1 3 1 2 0	FD 0 5 0 1 2 0 2 2 2 0 0 0 0 0 0 0	8 14 2 11 6 10 7 11 9 0 0 0	AS 2 0 4 3 2 5 0 2 0 0 0 0 0 0	TO 0 2 0 1 1 2 0 0 0 0 0 0 2 0 0 0 0 0 0 0 0 0 0 0 0 0	ST 1 0 2 1 3 1 0 0 0 0 0 0 0 0	Bic BS 0 0 0 0 0 1 0 0 0 0 0 0 0 0 0 0 0 0 0	BA 0 0 0 0 0 0 0 0 0 0 0 0 0 0 0 0 1 1 1 0	+/- 6 13 -5 3 16 24 24 24 14 19 -8 -8 -8 -4	1 <sup>st</sup> FG9 3PT FT% 2 <sup>nd</sup> FG9 3PT FT% GM FG9 3PT FT%	6 17- 6 1- 6 1- 6 14- 6 2-1 6 2-1 6 31- 6 31- 8 -2 6 8-2	30 5 13 4 2 27 5 10 2 9 7 57 5 23 3 11 7
NO. 11 13 23 1 5 0 10 30 32 14 35 4 15	Name Lat Mayen Derrick Walkk Keon Edward Alonzo Verge Bryce McGoo C.J. Wilcher Kobe Webste Keisei Tomina Wilhelm Breic Trevor Lakes Eduardo Andi Jackson Cror Chris McGrau	er i Is I Jr. C wens C aga Jenbach s re	Min 18:12 20:35 15:16 20:53 26:40 23:25 28:29 16:59 16:59 16:27 05:13 05:13	FG M-A 3-7 5-5 1-1 5-10 3-6 4-5 3-6 4-7 3-6 0-2 0-2	3P M-A 2-5 0-0 0-0 1-2 0-1 2-3 0-0 1-4 2-5 0-2 0-1	M-A 0-0 4-5 0-0 0-0 0-0 1-1 2-3 1-2 0-0 0-0 0-0	0R 0 0 0 1 2 0 0 1 0 2 0 0 0 0	DR 2 3 0 4 6 2 3 1 2 1 0 0 0 0	TOT 2 3 0 4 7 4 3 1 3 1 2 0 0 0	PF 0 2 1 3 1 1 3 1 3 1 3 1 2	FD 0 5 0 1 2 0 2 2 2 0 0 0	8 14 2 11 6 10 7 11 9 0 0 0 0 0 0	AS 2 0 4 3 2 5 0 2 0 0 0	TO 0 2 0 1 1 2 0 0 0 0 0 0 0 2 0 0 0 0	ST 1 0 2 1 3 1 0 0 0 0 0 0	Bid BS 0 0 0 0 0 1 0 0 0 0 0 0 0 0 0	BA           0           0           0           0           0           0           0           0           0           0           0           0           0           0           0           0           0           1	+/- 6 13 -5 3 16 24 24 24 14 19 -8 -8	1 <sup>st</sup> FG9 3PT FT% 2 <sup>nd</sup> FG9 3PT FT% GM FG9 3PT FT%	6 17- 6 1- 6 1- 6 14- 6 2-1 6 2-1 6 31- 6 31- 8 -2 6 8-2	30 5 13 4 2 27 5 10 2 9 7 57 5 23 3 11 7
NO. 11 13 23 1 5 0 10 30 32 14 35 4 15 Tear	Name Lat Mayen Derrick Walkk Keon Edward Alonzo Verge Bryce McGoo C.J. Wilcher Kobe Webste Keisei Tomina Wilhelm Breid Trevor Lakes Eduardo Andi Jackson Cror Chris McGrawn	er i Is I Jr. C wens C aga Jenbach s re	Min 18:12 20:35 15:16 20:53 26:40 23:25 28:29 16:59 16:27 05:13 05:13 01:19	FG M-A 3-7 5-5 1-1 5-10 3-6 4-5 3-6 4-5 3-6 4-7 3-6 0-2 0-2 0-2 0-0 0-0	3P M-A 2-5 0-0 0-0 1-2 0-1 2-3 0-0 1-4 2-5 0-2 0-1 0-0 1-4 2-5 0-2 0-1 0-0 0-0 0-0 0-0 0-0 0-0 0-0	M-A 0-0 4-5 0-0 0-0 0-0 0-0 1-1 2-3 1-2 0-0 0-0 0-0 0-0 0-0 0-0 0-0 0	0R 0 0 0 1 2 0 0 1 0 0 1 0 2 0 0 0 0 0 0	DR 2 3 0 4 6 2 3 1 2 1 0 0 0 0 1	Tot 2 3 0 4 7 4 3 1 3 1 2 0 0 0 1	PF 0 2 1 3 1 1 3 1 3 1 3 1 2 0 0	FD 0 5 0 1 2 2 2 2 0 0 0 0 0 0 0 0 0	8 14 2 11 6 10 7 11 9 0 0 0 0 0 0 0 0 0	AS 2 0 4 3 2 5 0 2 0 0 0 0 0 0 0	TO 0 2 0 1 1 2 0 0 0 0 0 0 0 0 0 0 0 0 0	ST 1 0 2 1 3 1 0 0 0 0 0 0 0 0 0 0 0 0 0	Blc BS 0 0 0 0 0 0 0 0 0 0 0 0 0 0 0 0 0 0	BA 0 0 0 0 0 0 0 0 0 0 0 0 0 0 0 1 1 1 0 0	+/- 6 13 -5 3 16 24 24 24 14 19 -8 -8 -8 -4 -4	1 <sup>st</sup> FG9 3PT FT% 2 <sup>nd</sup> FG9 3PT FT% GM FG9 3PT FT%	6 17- 6 1- 6 1- 6 14- 6 2-1 6 2-1 6 31- 6 31- 8 -2 6 8-2	30 5 13 4 2 27 5 10 2 9 7 57 5 23 3
NO. 11 13 23 1 5 0 10 30 32 14 35 4 15	Name Lat Mayen Derrick Walkk Keon Edward Alonzo Verge Bryce McGoo C.J. Wilcher Kobe Webste Keisei Tomina Wilhelm Breid Trevor Lakes Eduardo Andi Jackson Cror Chris McGrawn	er i Is I Jr. C wens C aga Jenbach s re	Min 18:12 20:35 15:16 20:53 26:40 23:25 28:29 16:59 16:27 05:13 05:13 01:19	FG M-A 3-7 5-5 1-1 5-10 3-6 4-5 3-6 4-7 3-6 0-2 0-2 0-0	3P M-A 2-5 0-0 0-0 1-2 0-1 2-3 0-0 1-4 2-5 0-2 0-1 0-0 1-4 2-5 0-2 0-1 0-0 0-0 0-0 0-0 0-0 0-0 0-0	M-A 0-0 4-5 0-0 0-0 0-0 1-1 2-3 1-2 0-0 0-0 0-0 0-0 0-0	0R 0 0 0 1 2 0 0 1 0 2 0 0 0 0	DR 2 3 0 4 6 2 3 1 2 1 0 0 0 0	<b>TOT</b> 2 3 0 4 7 4 3 1 3 1 2 0 0 0	PF 0 2 1 3 1 1 3 1 3 1 3 1 2 0	FD 0 5 0 1 2 2 2 2 0 0 0 0 0 0 0 0 0	8 14 2 11 6 10 7 11 9 0 0 0 0 0 0	AS 2 0 0 4 3 2 5 0 2 0 0 0 0 0 0 18	TO 2 0 1 1 2 0 0 0 0 0 0 0 0 0 0 0 0 8	ST 1 0 2 1 3 1 0 0 0 0 0 0 0 0 0 0 0 0 0	Blc BS 0 0 0 0 1 0 0 0 0 0 0 0 0 0 0 0 1	BA 0 0 0 0 0 0 0 0 0 0 0 0 0 0 0 1 1 1 0 0 2	+/- 6 13 -5 3 16 24 24 14 19 -8 -8 -8 -4 -4 18	1 <sup>st</sup> FG9 3PT FT% 2 <sup>nd</sup> FG9 3PT FT% GM FG9 3PT FT%	6 17- 6 1- 6 1- 6 14- 6 2-1 6 2-1 6 31- 6 31- 8 -2 6 8-2	30 5 13 4 2 27 5 10 2 9 7 57 5 23 3 11 7
NO. 11 13 23 1 5 0 10 30 32 14 35 4 15 Tear	Name Lat Mayen Derrick Walkk Keon Edward Alonzo Verge Bryce McGoo C.J. Wilcher Kobe Webste Keisei Tomina Wilhelm Breid Trevor Lakes Eduardo Andi Jackson Cror Chris McGrawn	er i Is I Jr. C wens C aga Jenbach s re	Min 18:12 20:35 15:16 20:53 26:40 23:25 28:29 16:59 16:27 05:13 05:13 01:19	FG M-A 3-7 5-5 1-1 5-10 3-6 4-5 3-6 4-7 3-6 0-2 0-2 0-2 0-0 0-0 31-5	3P M-A 2-5 0-0 0-0 1-2 0-1 2-3 0-0 1-4 2-5 0-2 0-1 0-0 1-4 2-5 0-2 0-1 7 8-23	M-A           0-0           4-5           0-0	0R 0 0 0 1 2 0 0 1 0 0 1 0 2 0 0 0 0 0 0	DR 2 3 0 4 6 2 3 1 2 1 0 0 0 0 1 25	TOT 2 3 0 4 7 4 3 1 2 0 0 1 31	PF 0 2 1 3 1 1 3 1 3 1 2 0 0 0 1 8	FD 0 5 0 1 2 2 2 2 0 0 0 0 0 0 0 0 0	8 14 2 11 6 10 7 11 9 0 0 0 0 0 0 0 0 0	AS 2 0 0 4 3 2 5 0 2 0 0 0 0 0 0 18	TO 2 0 1 1 2 0 0 0 0 0 0 0 0 0 0 0 0 8	ST 1 0 2 1 3 1 0 0 0 0 0 0 0 0 0 0 0 0 0	Blc BS 0 0 0 0 1 0 0 0 0 0 0 0 0 0 0 0 1	BA 0 0 0 0 0 0 0 0 0 0 0 0 0 0 0 1 1 1 0 0 2	+/- 6 13 -5 3 16 24 24 24 14 19 -8 -8 -8 -4 -4	1 <sup>st</sup> FG9 3PT FT% 2 <sup>nd</sup> FG9 3PT FT% GM FG9 3PT FT%	6 17- 6 1- 6 1- 6 14- 6 2-1 6 2-1 6 31- 6 31- 8 -2 6 8-2	30 5 13 4 2 27 5 10 2 9 7 57 5 23 3 11 7
NO. 11 13 23 1 5 0 10 30 32 14 35 4 15 Tean Tota	Name Lat Mayen Derrick Walkk Keon Edward Alonzo Verge Bryce McGoo C.J. Wilcher Kobe Webste Keisei Tomina Wilhelm Breid Trevor Lakes Eduardo Andi Jackson Cror Chris McGrawn	er i Is i J.r. CC wens C Ir aga Jenbach fre nin W <b>ISU</b>	Min 18:12 20:35 15:16 3 20:53 3 26:40 23:25 28:29 16:59 16:59 16:27 05:13 05:13 01:19 01:19 NEE	FG M-A 3-7 5-5 5-5 5-5 5-5 5-1-1 5-100 3-6 4-5 3-6 4-5 3-6 4-7 3-6 0-2 0-2 0-2 0-0 0-0 31-55 3	3P M-A 2-5 0-0 0-0 1-2 0-1 2-3 0-0 1-4 2-5 0-2 0-1 0-0 0-0 7 8-23 Points	M-A           0-0           4-5           0-0           0-0           0-0           0-0           0-0           0-0           1-2           0-0           0-0           0-0           0-0           0-0           0-0           0-0           0-0           0-0           0-0           0-0           0-0           0-0           0-0           0-0           6-0	0R 0 0 0 1 2 0 0 1 0 0 1 0 2 0 0 0 0 0 0	DR 2 3 0 4 6 2 3 1 2 1 0 0 0 0 1 25 ISU	TOT 2 3 0 4 7 4 3 1 2 0 0 1 31 VE	PF 0 2 1 3 1 1 3 1 3 1 2 0 0 0 1 8 B	FD 0 5 0 1 2 2 2 2 2 0 0 0 0 0 0 0 1 4	8 14 2 11 6 10 7 11 9 0 0 0 0 0 0 78	AS 2 0 4 3 2 5 0 2 0 0 0 0 0 0 18 Televicesity of the second se	TO 2 0 1 1 2 0 0 0 0 0 0 0 0 0 8 echn	ST 1 0 2 1 3 1 0 0 0 0 0 0 0 0 0 0 0 0 0	Blc BS 0 0 0 0 1 0 0 0 0 0 0 0 0 0 0 0 0 0 0	Docks BA 0 0 0 0 0 0 0 0 0 0 0 0 0 0 0 0 0 0	+/- 6 13 -5 3 16 24 24 14 19 -8 -8 -8 -4 -4 18	1 <sup>st</sup> FG9 3PT FT% 2 <sup>nd</sup> FG9 3PT FT% GM FG9 3PT FT%	6 17- 6 1- 6 1- 6 14- 6 2-1 6 2-1 6 31- 6 31- 8 -2 6 8-2	30 5 13 4 2 27 5 10 2 9 7 57 5 23 3 11 7
NO. 11 13 23 1 5 0 10 30 32 14 35 4 15 Tean Tota Bigg	Name Lat Mayen Derrick Walki Keon Edward Alonzo Verge Bryce McGov C.J. Wilcher Kobe Webste Kobe Webste Keisei Tomin; Wilhelm Breic Trevor Lakes Eduardo And Jackson Cror Chris McGrau n sest lead	er l Is l J.r. C weens C irr aga Jenbach re nin w ISU 3 (1 <sup>st</sup> 14:36)	Min           18:12           20:35           15:16           20:32           26:40           23:25           28:29           16:59           16:59           16:513           05:13           01:19           01:19           20:26	FG M-A 3-7 5-5 5-5 5-5 5-1-1 5-10 3-6 4-5 3-6 4-5 3-6 4-7 3-6 0-2 0-2 0-2 0-2 0-0 0 0-0 0 31-57 5-5 5-5 5-5 5-5 5-5 5-5 5-5 5-5 5-5	3P M-A 2-5 0-0 0-0 1-2 2-3 0-0 1-2 2-3 0-0 1-4 2-5 0-2 0-1 0-0 0-0 7 8-23 Points Turno	M-A           0-0           4-5           0-0           0-0           0-0           0-0           0-0           0-0           1-2           0-0           0-0           0-0           0-0           0-0           0-0           0-0           0-0           0-0           0-0           0-0           0-0           0-0           0-0           0-0           6-0	0R 0 0 0 1 2 0 0 1 0 0 1 0 2 0 0 0 0 0 0	DR 2 3 0 4 6 2 3 1 2 1 0 0 0 0 1 25 <b>ISU</b> 6	TOT 2 3 0 4 7 4 3 1 2 0 0 1 31 VIE 2	PF 0 2 1 3 1 1 3 1 1 3 1 3 1 2 0 0 0 18 5	FD 0 5 0 1 2 2 2 2 2 0 0 0 0 0 0 0 1 4	8 14 2 11 6 10 7 11 9 0 0 0 0 0 0 78	AS 2 0 4 3 2 5 0 2 0 0 0 0 0 18 Televices	TO 2 0 1 1 2 0 0 0 0 0 0 0 0 0 8 echn	ST 1 0 2 1 3 1 0 0 0 0 0 0 0 0 0 0 0 0 0	Bld BS 0 0 0 0 1 0 0 0 0 0 0 0 0 0 0 0 0 0 0	Docks BA 0 0 0 0 0 0 0 0 0 0 0 0 0 0 0 0 0 0	+/- 6 13 -5 3 16 24 24 14 19 -8 -8 -8 -4 -4 18	1 <sup>st</sup> FG9 3PT FT% 2 <sup>nd</sup> FG9 3PT FT% GM FG9 3PT FT%	6 17- 6 1- 6 1- 6 14- 6 2-1 6 2-1 6 31- 6 31- 8 -2 6 8-2	30 5 13 4 2 27 5 10 2 9 7 57 5 23 3 11 7
NO. 11 13 23 1 5 0 10 30 32 14 35 4 15 Tean Tota Bigg	Name Lat Mayen Derrick Walk Keon Edward Alonzo Verge Bryce McGoo C.J. Wilcher Kobe Webste Keisei Tomin Wilhelm Brice Trevor Lakes Eduardo And Jackson Cror Chris McGraw n Is est lead	er I Is I, C wens C wens C rr aga Jenbach re nin w 3 (1 <sup>st</sup> 14:36) 6(1 <sup>st</sup> 14:36)	Min 18:12 13:16 20:35 15:16 20:53 26:40 23:25 28:29 16:59 16:57 05:13 01:19 01:19 01:19 NEE 26 (2 <sup>nd</sup> § 11(1 <sup>st</sup> 1 <sup>-1</sup> )	FG M-A 3-7 5-5 5-5 5-5 5-1-1 5-10 3-6 4-5 3-6 4-5 3-6 4-7 3-6 0-2 0-2 0-2 0-2 0-0 0 0-0 0 31-57 5-5 5-5 5-5 5-5 5-5 5-5 5-5 5-5 5-5	3P M-A 2-5 0-0 0-0 1-2 2-3 0-0 1-4 2-5 0-2 0-1 0-1 0-0 0-0 0-0 7 8-23 Points Turno Paint	M-A           0-0           4-5           0-0           0-0           0-0           0-0           1-1           2-3           1-2           0-0	0R 0 0 0 1 2 0 0 0 0 0 0 0 0 0 6	DR 2 3 0 4 6 2 2 3 1 2 1 0 0 0 0 1 25 <b>ISU</b> 6 14	TOT 2 3 0 4 7 4 3 1 2 0 0 1 31 VIE 4 4 4 3 1 2 0 0 1 3 1 2 0 0 1 3 1 2 0 0 4 4 3 1 2 0 0 4 4 3 1 2 0 0 1 1 1 2 0 0 1 1 1 2 0 0 1 1 1 1 1 1 1 1 1 1 1 1 1	PF 0 2 1 3 1 1 3 1 3 1 3 1 3 1 2 0 0 0 1 18 5 2	FD 0 5 0 1 2 2 2 2 0 0 0 0 0 0 0 0 1 4	8 14 2 11 6 10 7 11 9 0 0 0 0 0 0 78	AS 2 0 4 3 2 5 0 2 0 0 0 0 0 0 18 Televicesity of the second se	TO 2 0 1 1 2 0 0 0 0 0 0 0 0 0 8 echn	ST 1 0 2 1 3 1 0 0 0 0 0 0 0 0 0 0 0 0 0	Blc BS 0 0 0 0 1 0 0 0 0 0 0 0 0 0 0 0 0 0 0	Docks BA 0 0 0 0 0 0 0 0 0 0 0 0 0 0 0 0 0 0	+/- 6 13 -5 3 16 24 24 14 19 -8 -8 -8 -4 -4 18	1 <sup>st</sup> FG9 3PT FT% 2 <sup>nd</sup> FG9 3PT FT% GM FG9 3PT FT%	6 17- 6 1- 6 1- 6 14- 6 2-1 6 2-1 6 31- 6 31- 8 -2 6 8-2	30 5 13 4 2 27 5 10 2 9 7 57 5 23 3 11 7
NO. 11 13 23 1 5 0 10 30 32 14 35 4 15 Tean Tota Bigg Best Lead	Name Lat Mayen Derrick Walki Keon Edward Alonzo Verge Bryce McGov C.J. Wilcher Kobe Webste Kobe Webste Keisei Tomin; Wilhelm Breic Trevor Lakes Eduardo And Jackson Cror Chris McGrau n sest lead	er l Is l J.r. C weens C irr aga Jenbach re nin w ISU 3 (1 <sup>st</sup> 14:36)	Min 18:12 20:53 26:40 23:25 28:29 16:59 16:27 05:13 05:13 01:19 01:19 NEE 26 (2 <sup>nd</sup> § 11(1 <sup>st</sup> 1)	FG M-A 3-7 5-5 5-5 5-5 5-1-1 5-10 3-6 4-5 3-6 4-5 3-6 4-7 3-6 0-2 0-2 0-2 0-2 0-0 0 0-0 0 31-57 5-5 5-5 5-5 5-5 5-5 5-5 5-5 5-5 5-5	3P M-A 2-5 0-0 0-0 1-2 2-3 0-0 1-2 2-3 0-0 1-4 2-5 0-2 0-1 0-0 0-0 7 8-23 Points Turno	M-A           0-0           4-5           0-0           0-0           0-0           0-0           1-1           2-3           1-2           0-0	0R 0 0 0 1 2 0 0 0 1 0 0 0 0 0 0 0 0 0 0 0	DR 2 3 0 4 6 2 2 3 1 2 1 0 0 0 0 1 25 <b>ISU</b> 6 14	TOT 2 3 0 4 7 4 3 1 2 0 0 1 31 VIE 2	PF 0 2 1 3 1 1 3 1 1 3 1 2 0 0 0 1 8 5 2 7	FD 0 5 0 1 2 2 2 2 0 0 0 0 0 0 0 0 0 1 4 <b>Pee</b>	8 14 2 11 6 10 7 11 9 0 0 0 0 0 0 78 riod	AS 2 0 4 3 2 5 0 2 0 0 0 0 0 0 18 Te by F	TO 0 2 0 1 1 2 0 0 0 0 2 0 0 0 0 0 0 8 echr Peric	ST 1 0 2 1 3 1 0 0 0 0 0 0 0 0 0 0 0 0 0	Blc BS 0 0 0 0 1 0 0 0 0 0 0 0 0 0 1 Four TO	Docks BA 0 0 0 0 0 0 0 0 0 0 0 0 0 0 0 0 0 0	+/- 6 13 -5 3 16 24 24 14 19 -8 -8 -8 -4 -4 18	1 <sup>st</sup> FG9 3PT FT% 2 <sup>nd</sup> FG9 3PT FT% GM FG9 3PT FT%	6 17- 6 1- 6 1- 6 14- 6 2-1 6 2-1 6 31- 6 31- 8 -2 6 8-2	30 5 13 4 2 27 5 10 2 9 7 57 5 23 3 11 7

NEBRASKA 78, IDAHO STATE 60

# 2021-22 BOXSCORES

# NEBRASKA 82, SOUTHERN 59

No. Name         Min         KA.         W.A.         M.A.         R.A.         <	33.3% 14.3% 100% 34.3% 35.7% 88.9% 33.8% 28.6% 90.0% ounds: 1, 0	
NO. Name         Min         Lx.         Lx.         Lx.         Lx.         Rx.         Rx	33.3% 14.3% 100% 34.3% 35.7% 88.9% 33.8% 28.6% 90.0% ounds: 1, 0	
NO. Name         Min         MA         RA	14.3% 100% 34.3% 35.7% 88.9% 33.8% 28.6% 90.0% ounds: 1, 0	
12       Darmiter Manual 1       1	100% 34.3% 35.7% 88.9% 33.8% 28.6% 90.0% punds: 1, 0	
12       Darman Sears       F       162       0-2       0-4       0-1       2       3       3       0       1       1       0       0       0       1       1       0       0       1       1       0       1       0       0       0       1       1       0       0       0       1       1       0       1       0       1       0       1       0       0       0       1       1       0       1       1       0       0       0       0       1       1       0	34.3% 35.7% 88.9% 33.8% 28.6% 90.0% ounds: 1, 0	
3       5. Jayling       G       9.0.0       1       1       3       1       2       1       2       1       2       1       2       1       2       1       2       1       2       1       2       1       2       1       2       1       2       1       2       1       2       1       2       1       1       1       1       2       1       3       3       0       0       1       1       1       2       1       1       1       1       1       1       2       1       0       1	35.7% 88.9% 33.8% 28.6% 90.0% ounds: 1, 0	
35       Tyrone Lucase       C       2004       1       1       1       0       1       1       0       1	88.9% 33.8% 28.6% 90.0% ounds: 1, 0	
35       Provide Lydris       Gal 4-9       F-2       6-0       0       2       2       1       9       0       0       1       1       0       1       5       64       FO'K       22.66       6-1       1	33.8% 28.6% 90.0% ounds: 1, 0	
22       Druck Writegy       23/36       3       1/2       2/3       3       3       1/2       1       0       1       1       0       1 </td <td>28.6% 90.0% ounds: 1, 0</td>	28.6% 90.0% ounds: 1, 0	
2       30/041 EWrig 4       23/43       4+7       0+1       22       2       3       5       10       0       1       0       1       0       1       0       1       0       1       0       1       0       1       0       1       0       1       0 </td <td>90.0% ounds: 1, 0</td>	90.0% ounds: 1, 0	
4       Batah Rollins       0633       0-2       0-2       0       1       1       0	ounds: 1, 0	
30       Brendon Broks       08:16       1-1       1-1       1-1       0       0       0       1       1       0       1 <th1< th="">       1       1       1<!--</td--><td></td></th1<>		
Team         Totals         2         0         2         0         2         0         1         0         1         1         2         1         1         0         1		
Totals         22.65         6.21         9.10         8         22         30         18         59         12         16         5         1         3         -23           Totals         Totals <th colspa<="" td=""><td></td></th>	<td></td>	
Technical Fouls: NONE           Technical Fouls: NONE           No. Name         Min         MA         MA         MA         Record: 32         Technical Fouls: NONE           NO. Name         Min         MA         MA         MA         MA         Record: 32           II         Lat Mayen         F1707         Tod         S0         0.0         1         1         0         0         0         0         0         1         1         0         0         0         0         0         0         1         1         0         0         0         0         0         0         1         1         0         0         0         0         1         1         0         0         0         0         1         1         0         0         0         0         1         1         0         0         0         1         1         0         0         0         1         1         0         0         0         1         1         1         1         1         1         1         1         1         1         1         1         1         1         1         1         2         <		
No. Name         Min         Ma		
NO. Name         Min         MA         MA         MA         MA         Roburdls         Full         To         ST         Blocks         +           11         Lat Mayen         F         17.07         1.4         0.3         0.0         0         1         1         0.2         0         1         0         0         9         pt         FF 66/s         3.23         Stooting 0/r         9         9         pt         FF 66/s         3.23         Stooting 0/r         9         0         1         1         1         0         2         0         1         0         0         0         1         1         1         0         0         0         1         1         1         0         0         0         1         1         0         0         0         1         1         1         0         0         0         0         0         0         0         1         1         0         0         0         0         0         1         1         0         0         0         0         0         0         0         0         0         0         0         0         0         0         0		
NO. Name         Min         Mix         Mix         Mix         Mix         Mix         Rise         Provember         Provember <td></td>		
NO. Name         Min         MiA         MiA         MiA         MiA         MiA         MiA         MiA         MiA         RA		
13         Demrick Walker         F         2246         7.8         0.0         1.2         0         4         4         3         3         F         3         2         0         0         0         1         PTV         1213           23         Deends Walker         F         1024         0.2         0.2         0.0         1         1         0         0         0         2         0         0         0         1         2         1         2         0         2         0         0         0         1         1         0         0         0         1         0         0         0         1         1         1         0         0         0         1         1         1         0         0         0         0         0         0         2         2         0         3         1         1         0         0         0         0         0         1         <	46.4%	
13     Bonick Vraite     7     22-80     7     0     0     7     0     0     7     1     1     0     0     2     0     2     0     2     0     2     0     2     0     2     0     2     0     2     0     2     0     2     0     2     0     2     0     2     0     2     0     2     0     2     0     2     0     2     0     2     0     0     2     3     3     7     3     3     7     3     3     0     0     2     0     0     0     2     3     3     7     3     3     7     3     3     4     1<	7.1%	
20         Board Exercise         F         14453         0.52	92.3%	
Induz Vergeut.         Cl 24:.3         H-3         Col         G-6         G-6         G-6         G-7         S         H+8         4         4         2         I         2         FTW         12:17           D         1.0         1.1         1.4         1.0         1         1         1.4         4         4         2         1         2         FTW         12:17           O         J.Wicher         25:21         1.3         1.3         0.0         0         2         2         0         3         4         1         0         0         0         9         FTW         423           10         Kolseit Tominaga         11:01         3.6         2.5         3.4         0         2         2         0         3         4         1         0         0         0         9         FTW         4230           30         Keiseit Tominaga         11:01         3.6         2.5         3.4         0         2         2         1         1         1         0         0         0         8           23         Witherim Breidenbach         19:11         3.6         2.5         3.4         0         <	60.9%	
G all point accoversion         G all accoversion	33.3%	
0         C.3. Witcher         25x21         r.3         r.4         0         0         0         2         2         0         3         4         1         0         0         0         0         2         2         0         3         4         1         0         0         0         0         2         2         0         3         4         1         0	70.6% 52.9%	
10         Kode Wedster         19/03         14         1-3         34         1         1         2         0         2         0	52.9%	
32         Wilhelm Breidenbach         19:11         2-4         0-2         0-2         0         4         3         1         4         1         1         0         0         0         5           35         Eduardo Andre         12:59         4-5         0-0         0         1         1         2         2         3         8         1         0         0         0         7	80.0%	
32         Wilhelm Breidenbach         19:11         2-4         0-2         0-2         0         4         3         1         4         1         1         0         0         0         5           35         Eduardo Andre         12:59         4-5         0-0         0-0         1         1         2         2         3         8         1         0         0         0         7		
	541145.0,0	
14 Trevor Lakes 03:13 0-1 0-1 1-2 0 0 0 0 1 1 0 0 0 0 0 -1		
4 Jackson Cronin 02:25 0-0 0-0 0-0 0 1 1 0 0 0 0 0 0 0 0 -5		
15 Chris McGraw 01:02 0-0 0-0 0-0 0 0 0 0 0 0 0 0 0 -3		
Team 0 2 2 0 0		
Totals 27-51 4-23 24-30 3 35 38 18 23 82 18 15 4 3 1 23		
Technical Fouls: NONE		
SOU NEB Points from SOU NEB Period by Period Scoring		
Biggest lead 0.(4 \$20,00) 28 (2 Rd 2:34)		
Best Scoring Run 7 (2 nd 17:08) 9 (2 nd 13:35) Paint 20 46		
Lead Changes 0 Second Chance 3 4 SOU 22 37 59		
Timps Tind 1 East Brooks 5 13		
Time with Lead         00:00         39:30         Bench         32         33         NEB         39         43         82		

						1			nacle E a vs. Ti			, Linci State	n								Attend	
								o uon				ouno					Officia	ls: Chr	s Beav	er, Edwir	n Young, N	Alchael Kit
enn	essee St 73		Re	cord: 1			_			-		_		_					_			
	Name		Min	FG M-A	3P M-A	FT M-A			INds TOT	For		ΤР	AS	то	ST	Blo BS	RA	+/-		Shootii FG%	ng By Pe 13-32	eriod 40.6
4	Christian Brow	n F		1-3	1-3	0-0	0	1	1	1	0	3	0	1	1	0	0	-16		3PT%	10-19	52.6
11	Kassim Nichole			6-13	1-3	0-0	5	5	10	3	2	13	1	2	0	0	0	-2		FT%	5-7	71.4
24	Jalen Dupree	SON F		1-5	0-2	0-0	5 1	5	6	3	2	2	1	2	1	0	0	-14	ond	FG%	13-32	40.6
1	Marcus Fitzger			3-7	2-5	1-6	0	2	2	1	3	2	1	4	1	0	0	-25	-	3PT%	3-14	21.4
21	Kenny Cooper		34:55	3-7	2-5	1-0	0	2	2	3	3	9	8	4	0	1	0	-25		FT%	3-8	37.5
	Carlos Marshal	-	22:34	2-11	2-2	4-4	0	0	0	5	2	9	0	1	0		2	4	GM	FG%	26-64	40.6
2	Emmanuel Dov		22:34	2-11	1-6	4-4	4	7	11	2	2	9	1	1	0	0	2	4		3PT%	13-33	39.4
23 20	Dedric Boyd	wuona	20:41	2-5	6-11	1-2	4	2	2	2	2	23	1	0	0	0	0	4		FT%	8-15	53.39
				0-15	0-0	0-0	0	2	2	2	2	23	1	1	0	0	0	12		Dead B	Ball Rebo	ounds: 4
15 44	Hercy Miller David Acosta		03:57	0-0	0-0	0-0	0	0	0	1	0	0	1	1	0	0	0					
			03:38	0-0	0-0	0-0		-		1	0		1	-	0	0	U	5				
Tean	-						2	0	2			0		1	-							
Γota	ls			26-64	13-33	8-15	12	25	37	21	13	73	15	13	3	2	2	-6				
													T	echr	nical	Fou	IS: N	ONE				
lebra	ska - 79		Re	cord: 4			-			-		_										
	N			FG	3P	FT			inds	For		ΤР	AS	то	ST	Blo		+/-			ng By Pe	
-	Name		Min	M-A	M-A	M-A	OR	DR	тот	PF	FD					BS	BA		1 <sup>st</sup>	FG%	15-29	51.7
11	Lat Mayen	F	35:49	M-A 1-4	M-A 1-4	M-A 2-2	<b>OR</b> 1	DR 4	<b>тот</b> 5	<b>PF</b> 2	FD 2	5	2	1	1	<b>BS</b>	<b>ВА</b> 0	12	1 <sup>st</sup>	FG% 3PT%	15-29 3-14	51.79 21.49
11 13	Lat Mayen Derrick Walker	r F	35:49 29:30	M-A 1-4 7-7	M-A 1-4 0-0	M-A 2-2 2-6	0R 1 0	<b>DR</b> 4 6	тот 5 6	PF 2 3	FD 2 3	5 16	2	1	1	<b>BS</b> 1	ВА 0 0	12 18	1 <sup>st</sup>	FG% 3PT% FT%	15-29 3-14 5-8	51.7 21.4 62.5
11 13 23	Lat Mayen Derrick Walker Keon Edwards	F F	35:49 29:30 09:18	M-A 1-4 7-7 1-4	M-A 1-4 0-0 0-3	M-A 2-2 2-6 0-0	0R 1 0 0	<b>DR</b> 4 6 2	<b>TOT</b> 5 6 2	PF 2 3 1	FD 2 3 1	5 16 2	2 0 0	1 1 0	1 0 1	<b>BS</b> 1 1 0	<b>BA</b> 0 0	12 18 14	1 <sup>st</sup> 2 <sup>nd</sup>	FG% 3PT% FT% FG%	15-29 3-14 5-8 13-24	51.7 21.4 62.5 54.2
11 13 23 1	Lat Mayen Derrick Walker Keon Edwards Alonzo Verge J	r F F	35:49 29:30 09:18 32:47	M-A 1-4 7-7 1-4 7-11	M-A 1-4 0-0 0-3 1-3	M-A 2-2 2-6 0-0 3-7	0R 1 0 0	DR 4 6 2 4	<b>TOT</b> 5 6 2 5	PF 2 3 1 0	FD 2 3 1 6	5 16 2 18	2 0 0 10	1 1 0 2	1 0 1 3	BS 1 1 0 0	BA 0 0 1	12 18 14 2	1 <sup>st</sup> 2 <sup>nd</sup>	FG% 3PT% FT% FG% 3PT%	15-29 3-14 5-8 13-24 3-11	51.7 21.4 62.5 54.2 27.3
11 13 23 1 5	Lat Mayen Derrick Walker Keon Edwards Alonzo Verge J Bryce McGowe	r F F	35:49 29:30 09:18 32:47 31:28	M-A 1-4 7-7 1-4 7-11 5-10	M-A 1-4 0-0 0-3 1-3 1-5	M-A 2-2 2-6 0-0 3-7 7-8	0R 1 0 1 1	DR 4 6 2 4 5	TOT 5 6 2 5 6	PF 2 3 1 0 1	FD 2 3 1 6 6	5 16 2 18 18	2 0 0 10 4	1 1 0 2 3	1 0 1 3 1	BS 1 1 0 0 0	BA 0 0 1 1	12 18 14 2 7	1 <sup>st</sup> 2 <sup>nd</sup>	FG% 3PT% FT% FG% 3PT% FT%	15-29 3-14 5-8 13-24 3-11 12-19	51.7 21.4 62.5 54.2 27.3 63.2
11 13 23 1 5 0	Lat Mayen Derrick Walker Keon Edwards Alonzo Verge J Bryce McGowe C.J. Wilcher	r F F Ir. G ens G	35:49 29:30 09:18 32:47 31:28 26:46	M-A 1-4 7-7 1-4 7-11 5-10 5-10	M-A 1-4 0-0 0-3 1-3 1-5 3-7	M-A 2-2 2-6 0-0 3-7 7-8 2-2	0R 1 0 1 1 1 0	DR 4 6 2 4 5 4	TOT 5 6 2 5 6 4	PF 2 3 1 0 1	FD 2 3 1 6 6 2	5 16 2 18 18 15	2 0 10 4 1	1 1 0 2 3 1	1 0 1 3 1 0	BS 1 1 0 0 0 0	BA 0 0 1 1 0	12 18 14 2 7 -12	1 <sup>st</sup> 2 <sup>nd</sup> GM	FG% 3PT% FT% FG% 3PT%	15-29 3-14 5-8 13-24 3-11	51.79 21.49 62.59 54.29 27.39 63.29 52.89
11 13 23 1 5 0 32	Lat Mayen Derrick Walker Keon Edwards Alonzo Verge J Bryce McGowe C.J. Wilcher Wilhelm Breide	r F F Ir. G ans G anbach	35:49 29:30 09:18 32:47 31:28 26:46 09:23	M-A 1-4 7-7 1-4 7-11 5-10 5-10 0-2	M-A 1-4 0-0 0-3 1-3 1-5 3-7 0-1	M-A 2-2 2-6 0-0 3-7 7-8 2-2 0-0	0R 1 0 1 1 1 0 0 0	DR 4 6 2 4 5 4 0	TOT 5 6 2 5 6 4 0	PF 2 3 1 0 1 1 3	FD 2 3 1 6 6 2 0	5 16 2 18 18 15 0	2 0 10 4 1 0	1 1 2 3 1 0	1 0 1 3 1 0 0	BS 1 1 0 0 0 0 0 0	BA 0 0 1 1 0 0	12 18 14 2 7 -12 -14	1 <sup>st</sup> 2 <sup>nd</sup> GM	FG% 3PT% FT% FG% 3PT% FT% FG%	15-29 3-14 5-8 13-24 3-11 12-19 28-53	51.79 21.49 62.59 54.29 27.39 63.29 52.89 24.09
11 13 23 1 5 0 32 35	Lat Mayen Derrick Walker Keon Edwards Alonzo Verge J Bryce McGowe C.J. Wilcher Wilhelm Breide Eduardo Andre	r F F Ir. G ens G enbach	35:49 29:30 09:18 32:47 31:28 26:46 09:23 05:09	M-A 1-4 7-7 1-4 7-11 5-10 5-10 0-2 0-0	M-A 1-4 0-0 0-3 1-3 1-5 3-7 0-1 0-0	M-A 2-2 2-6 0-0 3-7 7-8 2-2 0-0 1-2	OR 1 0 1 1 0 0 1 0 1 1 0 1 1 0 1 1 0 1 1 0 1 1 0 1 1 1 0 1 1 1 0 1 1 1 0 1 1 1 1 1 1 1 1 1 1 1 1 1	DR 4 6 2 4 5 4 0 0	TOT 5 6 2 5 6 4 0 1	PF 2 3 1 0 1 3 1 3 1	FD 2 3 1 6 6 2 0 1	5 16 2 18 18 15 0 1	2 0 10 4 1 0 0	1 1 2 3 1 0 1	1 0 1 3 1 0 0 0	BS 1 1 0 0 0 0 0 0 0 0	BA 0 0 1 1 0 0 0 0	12 18 14 2 7 -12 -12 -14 -5	1 <sup>st</sup> 2 <sup>nd</sup> GM	FG% 3PT% FT% 3PT% FT% FG% 3PT% FT%	15-29 3-14 5-8 13-24 3-11 12-19 28-53 6-25 17-27	51.7 21.4 62.5 54.2 27.3 63.2 52.8 24.0 63.0
11 13 23 1 5 0 32 35 30	Lat Mayen Derrick Walker Keon Edwards Alonzo Verge J Bryce McGowe C.J. Wilcher Wilhelm Breide Eduardo Andre Keisei Tominaç	r F F Ir. G ens G enbach	35:49 29:30 09:18 32:47 31:28 26:46 09:23 05:09 08:00	M-A 1-4 7-7 1-4 7-11 5-10 5-10 0-2 0-0 1-4	M-A 1-4 0-0 0-3 1-3 1-5 3-7 0-1 0-0 0-2	M-A 2-2 2-6 0-0 3-7 7-8 2-2 0-0 1-2 0-0	OR 1 0 1 1 0 0 1 0 1 0 1 0 1 0	DR 4 6 2 4 5 4 0 0 0 0	TOT 5 6 2 5 6 4 0 1 0	PF 2 3 1 0 1 1 3 1 0 0	FD 2 3 1 6 2 0 1 0	5 16 2 18 18 15 0 1 2	2 0 10 4 1 0 0 0	1 1 2 3 1 0 1 0	1 0 1 3 1 0 0 0 0	BS 1 0 0 0 0 0 0 0 0 0	BA 0 0 1 1 0 0 0 0 0	12 18 14 2 7 -12 -14 -5 0	1 <sup>st</sup> 2 <sup>nd</sup> GM	FG% 3PT% FT% 3PT% FT% FG% 3PT% FT%	15-29 3-14 5-8 13-24 3-11 12-19 28-53 6-25	51.7 21.4 62.5 54.2 27.3 63.2 52.8 24.0 63.0
11 13 23 1 5 0 32 35 30 10	Lat Mayen Derrick Walker Keon Edwards Alonzo Verge J Bryce McGowe C.J. Wilcher Wilhelm Breide Eduardo Andre Keisei Tominag Kobe Webster	r F F Ir. G ens G enbach	35:49 29:30 09:18 32:47 31:28 26:46 09:23 05:09	M-A 1-4 7-7 1-4 7-11 5-10 5-10 0-2 0-0	M-A 1-4 0-0 0-3 1-3 1-5 3-7 0-1 0-0	M-A 2-2 2-6 0-0 3-7 7-8 2-2 0-0 1-2	OR 1 0 1 1 0 1 0 0 1 0 0	DR 4 2 4 5 4 0 0 0 3	TOT 5 6 2 5 6 4 0 1 0 3	PF 2 3 1 0 1 3 1 3 1	FD 2 3 1 6 6 2 0 1	5 16 2 18 18 15 0 1 2 2	2 0 10 4 1 0 0	1 1 2 3 1 0 1 0 1 0	1 0 1 3 1 0 0 0	BS 1 1 0 0 0 0 0 0 0 0	BA 0 0 1 1 0 0 0 0	12 18 14 2 7 -12 -12 -14 -5	1 <sup>st</sup> 2 <sup>nd</sup> GM	FG% 3PT% FT% 3PT% FT% FG% 3PT% FT%	15-29 3-14 5-8 13-24 3-11 12-19 28-53 6-25 17-27	51.7 21.4 62.5 54.2 27.3 63.2 52.8 24.0 63.0
11 13 23 1 5 0 32 35 30 10 Tear	Lat Mayen Derrick Walker Keon Edwards Alonzo Verge J Bryce McGowe C.J. Wilcher Wilhelm Breide Eduardo Andre Keisei Tominag Kobe Webster	r F F Ir. G ens G enbach	35:49 29:30 09:18 32:47 31:28 26:46 09:23 05:09 08:00	M-A 1-4 7-7 1-4 7-11 5-10 5-10 0-2 0-0 1-4 1-1	<b>M-A</b> 1-4 0-0 0-3 1-3 1-5 3-7 0-1 0-0 0-2 0-0	M-A 2-2 2-6 0-0 3-7 7-8 2-2 0-0 1-2 0-0 0-0 0-0	OR 1 0 1 1 0 0 1 0 0 1 0 0 2	DR 4 6 2 4 5 4 0 0 0 0 3 1	TOT 5 6 2 5 6 4 0 1 0 3 3	PF 2 3 1 0 1 1 3 1 0 1 1 0 1	FD 2 3 1 6 6 2 0 1 0 0 0 0	5 16 2 18 18 15 0 1 2 2 0	2 0 10 4 1 0 0 0 1	1 1 0 2 3 1 0 1 0 1 0 1 0	1 0 1 3 1 0 0 0 0 0	BS 1 0 0 0 0 0 0 0 0 0 0 0	BA 0 0 1 1 0 0 0 0 0 0 0	12 18 14 2 7 -12 -14 -5 0 8	1 <sup>st</sup> 2 <sup>nd</sup> GM	FG% 3PT% FT% 3PT% FT% FG% 3PT% FT%	15-29 3-14 5-8 13-24 3-11 12-19 28-53 6-25 17-27	51.7 21.4 62.5 54.2 27.3 63.2 52.8 24.0 63.0
11 13 23 1 5 0 32 35 30 10 Tear	Lat Mayen Derrick Walker Keon Edwards Alonzo Verge J Bryce McGowe C.J. Wilcher Wilhelm Breide Eduardo Andre Keisei Tominag Kobe Webster	r F F Ir. G ens G enbach	35:49 29:30 09:18 32:47 31:28 26:46 09:23 05:09 08:00	M-A 1-4 7-7 1-4 7-11 5-10 5-10 0-2 0-0 1-4	<b>M-A</b> 1-4 0-0 0-3 1-3 1-5 3-7 0-1 0-0 0-2 0-0	M-A 2-2 2-6 0-0 3-7 7-8 2-2 0-0 1-2 0-0	OR 1 0 1 1 0 1 0 0 1 0 0	DR 4 2 4 5 4 0 0 0 3	TOT 5 6 2 5 6 4 0 1 0 3	PF 2 3 1 0 1 1 3 1 0 0	FD 2 3 1 6 6 2 0 1 0 0 0 0	5 16 2 18 18 15 0 1 2 2	2 0 10 4 1 0 0 0 1 1 18	1 1 2 3 1 0 1 0 1 0 1 0 1 0	1 0 1 3 1 0 0 0 0 0 0 0	BS 1 1 0 0 0 0 0 0 0 0 0 0 0 0 2	BA 0 0 1 1 1 0 0 0 0 0 0 0	12 18 14 2 7 -12 -14 -5 0 8	1 <sup>st</sup> 2 <sup>nd</sup> GM	FG% 3PT% FT% 3PT% FT% FG% 3PT% FT%	15-29 3-14 5-8 13-24 3-11 12-19 28-53 6-25 17-27	51.79 21.49 62.59 54.29 27.39 63.29 52.89 24.09 63.09
11 13 23 1 5 0 32 35 30	Lat Mayen Derrick Walker Keon Edwards Alonzo Verge J Bryce McGowe C.J. Wilcher Wilhelm Breide Eduardo Andre Keisei Tominag Kobe Webster	r F Ir. G ans G anbach a ga	35:49 29:30 09:18 32:47 31:28 26:46 09:23 05:09 08:00 11:50	M-A 1-4 7-7 1-4 7-11 5-10 5-10 0-2 0-0 1-4 1-1 28-53	M-A 1-4 0-0 0-3 1-3 1-5 3-7 0-1 0-0 0-2 0-0	M-A 2-2 2-6 0-0 3-7 7-8 2-2 0-0 1-2 0-0 0-0 0-0	OR 1 0 1 1 0 0 1 0 0 1 0 0 2	DR 4 6 2 4 5 4 0 0 0 0 3 1	TOT 5 6 2 5 6 4 0 1 0 3 3	PF 2 3 1 0 1 1 3 1 0 1 1 0 1	FD 2 3 1 6 6 2 0 1 0 0 0 0	5 16 2 18 18 15 0 1 2 2 0	2 0 10 4 1 0 0 0 1 1 18	1 1 2 3 1 0 1 0 1 0 1 0 1 0	1 0 1 3 1 0 0 0 0 0 0 0	BS 1 1 0 0 0 0 0 0 0 0 0 0 0 0 2	BA 0 0 1 1 1 0 0 0 0 0 0 0	12 18 14 2 7 -12 -14 -5 0 8	1 <sup>st</sup> 2 <sup>nd</sup> GM	FG% 3PT% FT% 3PT% FT% FG% 3PT% FT%	15-29 3-14 5-8 13-24 3-11 12-19 28-53 6-25 17-27	51.79 21.49 62.59 54.29 27.39 63.29 52.89 24.09 63.09
11 13 23 1 5 0 32 35 30 10 Tear	Lat Mayen Derrick Walker Keon Edwards Alonzo Verge J Bryce McGowe C.J. Wilcher Wilhelm Breide Eduardo Andre Keisei Tominaş Kobe Webster n Is	r F F Ir. G ens G enbach ga	35:49 29:30 09:18 32:47 31:28 26:46 09:23 05:09 08:00 11:50	M-A 1-4 7-7 1-4 7-11 5-10 0-2 0-0 1-4 1-1 28-53 B	M-A 1-4 0-0 0-3 1-3 1-5 3-7 0-1 0-0 0-2 0-0 6-25	M-A 2-2 2-6 0-0 3-7 7-8 2-2 0-0 1-2 0-0 0-0 0-0	0R 1 0 1 1 0 0 1 0 0 2 6	DR 4 6 2 4 5 4 0 0 0 0 3 1 29	TOT 5 6 2 5 6 4 0 1 0 3 3	PF 2 3 1 0 1 1 3 1 0 1 1 0 1	FD 2 3 1 6 6 2 0 1 1 0 0 2 1 2 1	5 16 2 18 18 15 0 1 2 2 0 79	2 0 10 4 1 0 0 0 1 1 18	1 1 0 2 3 1 0 1 0 1 0 1 0 10 echr	1 0 1 3 1 0 0 0 0 0 0 0 0 0 0 0	BS 1 1 0 0 0 0 0 0 0 0 0 0 0 0 0 0 0 0 0	BA 0 0 1 1 1 0 0 0 0 0 0 0 0 0 0 0 1 1 1 1 0 0 0 0 0 0 0 0 1 1 1 1 0 0 0 0 0 1 1 1 1 0 0 0 0 0 0 0 1	12 18 14 2 7 -12 -14 -5 0 8 6 0NE	1 <sup>st</sup> 2 <sup>nd</sup> GM	FG% 3PT% FT% 3PT% FT% FG% 3PT% FT%	15-29 3-14 5-8 13-24 3-11 12-19 28-53 6-25 17-27	51.7 21.4 62.5 54.2 27.3 63.2 52.8 24.0 63.0
11 13 23 1 5 0 32 35 30 10 Tear	Lat Mayen Derrick Walker Keon Edwards Alonzo Verge J Bryce McGowe C.J. Wilcher Wilhelm Breide Eduardo Andre Keisei Tominaş Kobe Webster n Is	r F Ir. G ans G anbach a ga	35:49 29:30 09:18 32:47 31:28 26:46 09:23 05:09 08:00 11:50	M-A 1-4 7-7 1-4 7-11 5-10 0-2 0-0 1-4 1-1 28-53 B	M-A 1-4 0-0 0-3 1-3 1-5 3-7 0-1 0-0 0-2 0-0 6-25 Poin	M-A 2-2 2-6 0-0 3-7 7-8 2-2 0-0 1-2 0-0 0-0 0-0 17-27	0R 1 0 1 1 0 0 1 1 0 0 1 0 0 2 6 m	DR 4 6 2 4 5 4 0 0 0 0 3 1 29	TOT 5 6 2 5 6 4 0 1 0 3 3 35	PF 2 3 1 0 1 1 3 1 0 1 1 3 1 0 1 1 3 1 3	FD 2 3 1 6 6 2 0 1 1 0 0 2 1 2 1	5 16 2 18 18 15 0 1 2 2 0 79	2 0 10 4 1 0 0 0 1 1 18	1 1 0 2 3 1 0 1 0 1 0 1 0 1 0 10 10 echr	1 0 1 3 1 0 0 0 0 0 0 0 0 0 0 0 0 0	BS 1 1 0 0 0 0 0 0 0 0 0 0 0 0 0 0 0 0 0	BA 0 0 1 1 1 0 0 0 0 0 0 0 0 0 0 0 0 0 0	12 18 14 2 7 -12 -14 -5 0 8 6 0NE	1 <sup>st</sup> 2 <sup>nd</sup> GM	FG% 3PT% FT% 3PT% FT% FG% 3PT% FT%	15-29 3-14 5-8 13-24 3-11 12-19 28-53 6-25 17-27	51.7 21.4 62.5 54.2 27.3 63.2 52.8 24.0 63.0
11 13 23 1 5 0 32 35 30 10 Tear Tota Bigg	Lat Mayen Derrick Walker Keon Edwards Alonzo Verge J Bryce McGowe C.J. Wilcher Wilhelm Breide Eduardo Andre Keisei Tominaş Kobe Webster n Is	F F F F Ir. G enbach ga TSU 4 (1 <sup>st</sup> 2:18)	35:49 29:30 09:18 32:47 31:28 26:46 09:23 05:09 08:00 11:50	M-A 1-4 7-7 1-4 7-11 5-10 0-2 0-0 1-4 1-1 28-53 B 16:11)	M-A 1-4 0-0 0-3 1-3 1-5 3-7 0-1 0-0 0-2 0-0 6-25 Poin	M-A 2-2 2-6 0-0 3-7 7-8 2-2 0-0 1-2 0-0 1-2 0-0 0-0 17-27	0R 1 0 1 1 0 0 1 1 0 0 1 0 0 2 6 m	DR 4 6 2 4 5 4 0 0 0 0 3 1 29	TOT 5 6 2 5 6 4 0 1 0 3 3 3 5 5 7 5 0 7 5 7 7 5 7 7 7 7 7 7 7 7 7 7	PF 2 3 1 0 1 1 3 1 0 1 1 1 1 1 1 1 1 1 1 1 1 1	FD 2 3 1 6 6 2 0 1 1 0 0 2 1 2 1	5 16 2 18 18 15 0 1 2 2 0 79	2 0 10 4 1 0 0 0 1 1 18 <b>T</b>	1 1 2 3 1 0 1 0 1 0 10 10 10 10 90 Pe	1 0 1 3 1 0 0 0 0 0 0 0 0 0 0 0 0 0 0 0	BS 1 1 0 0 0 0 0 0 0 0 0 0 0 0 0	BA 0 0 1 1 1 0 0 0 0 0 0 0 0 0 0 0 0 0 0	12 18 14 2 7 -12 -14 -5 0 8 6 0NE	1 <sup>st</sup> 2 <sup>nd</sup> GM	FG% 3PT% FT% 3PT% FT% FG% 3PT% FT%	15-29 3-14 5-8 13-24 3-11 12-19 28-53 6-25 17-27	51.7 21.4 62.5 54.2 27.3 63.2 52.8 24.0 63.0
11 13 23 1 5 0 32 35 30 10 Tear Tota Bigg Best	Lat Mayen Derrick Walker Keon Edwards Alonzo Verge J Bryce McCowe C.J. Wilcher Wilhelm Breide Eduardo Andre Keisei Tominag Kobe Webster 1 Is est lead Scoring Run (Changes	F F F F F F F F G ans G anbach b g g a TSU 4 (1 <sup>st</sup> 2:18) 9 (1 <sup>st</sup> 13:21)	35:49 29:30 09:18 32:47 31:28 26:46 09:23 05:09 08:00 11:50 NE	M-A 1-4 7-7 1-4 7-11 5-10 0-2 0-0 1-4 1-1 28-53 B 16:11)	M-A 1-4 0-0 0-3 1-5 3-7 0-1 0-0 0-2 0-0 6-25 Poin Tur Pain	M-A 2-2 2-6 0-0 3-7 7-8 2-2 0-0 1-2 0-0 1-2 0-0 0-0 17-27	0R 1 0 1 0 1 1 0 0 1 0 0 1 0 0 2 6 m s	DR 4 6 2 4 5 4 0 0 0 3 1 29	TOT 5 6 2 5 6 4 0 1 0 3 3 3 5 7 5 12	PF 2 3 1 0 1 1 3 1 0 1 1 3 1 1 0 1 1 2 1 1 1 1 1 1 1 1 1 1 1 1 1 1	FD 2 3 1 6 6 2 0 1 1 0 0 2 1 2 1	5 16 2 18 18 15 0 1 2 2 0 79	2 0 10 4 1 0 0 0 1 1 18 <b>T</b>	1 1 0 2 3 1 0 1 0 1 0 1 0 1 0 10 10 echr	1 0 1 3 1 0 0 0 0 0 0 0 0 0 0 0 0 0	BS 1 1 0 0 0 0 0 0 0 0 0 0 0 0 0	BA 0 0 1 1 1 0 0 0 0 0 0 0 0 0 0 0 0 0 0	12 18 14 2 7 -12 -14 -5 0 8 6 0NE	1 <sup>st</sup> 2 <sup>nd</sup> GM	FG% 3PT% FT% 3PT% FT% FG% 3PT% FT%	15-29 3-14 5-8 13-24 3-11 12-19 28-53 6-25 17-27	51.7 21.4 62.5 54.2 27.3 63.2 52.8 24.0 63.0
11 13 23 1 5 0 32 35 30 10 Tear Tota Bigg Best	Lat Mayen Derrick Walker Keon Edwards Alonzo Verge J Bryce McGowe C.J. Wilcher Wilhelm Breide Eduardo Andre Keisel Tominag Kobe Webster n Is est lead Scoring Run	F F F F F F F F G ans G anbach b g g a TSU 4 (1 <sup>st</sup> 2:18) 9 (1 <sup>st</sup> 13:21)	35:49 29:30 09:18 32:47 31:28 26:46 09:23 05:09 08:00 11:50 NE 10 (1 st 9 (1 st 0	M-A 1-4 7-7 1-4 7-11 5-10 0-2 0-0 1-4 1-1 28-53 B 16:11)	MA 1-4 0-0 0-3 1-5 1-5 3-7 0-1 0-0 0-2 0-0 6-25 6-25 Foin Tur Pain Sec	M-A 2-2 2-6 0-0 3-7 7-8 2-2 0-0 1-2 0-0 1-2 0-0 0-0 17-27 17-27	0R 1 0 1 0 1 0 1 0 1 0 0 2 6 m s han	DR 4 6 2 4 5 4 0 0 0 3 1 29	TOT 5 6 2 5 6 4 0 1 0 3 3 5 35 <b>TSU</b> 12 18	PF 2 3 1 0 1 1 3 1 0 1 1 3 1 1 1 3 1 1 3 NEE 21 34	FD 2 3 1 6 6 2 0 1 1 0 0 2 1 2 1	5 16 2 18 18 15 0 1 2 2 0 79	2 0 10 4 1 0 0 1 1 18 <b>T</b> <b>iod</b>	1 1 2 3 1 0 1 0 1 0 10 10 10 10 90 Pe	1 0 1 3 1 0 0 0 0 0 0 0 0 0 0 0 0 0 0 0	BS 1 1 0 0 0 0 0 0 0 0 0 0 0 0 0	BA 0 0 1 1 1 0 0 0 0 0 0 0 0 0 0 0 0 0 0	12 18 14 2 7 -12 -14 -5 0 8 6 0NE	1 <sup>st</sup> 2 <sup>nd</sup> GM	FG% 3PT% FT% 3PT% FT% FG% 3PT% FT%	15-29 3-14 5-8 13-24 3-11 12-19 28-53 6-25 17-27	51.7% 21.4% 62.5% 54.2% 27.3% 63.2% 52.8% 24.0% 63.0%

NEBRASKA 79, TENNESSEE STATE 73 Official Basketball BoxScore - Final Tennessee St. at Nebraska

Game Time: 8:03 PM Game Duration: 2:06

			NEE	BRA	SK	XA 8	33	, §	50	U'	Tŀ	10	)A	K	01	Ά	70	)				
vc	44					s	outh	n Da 21 Pr	ketbal <b>akot</b> a macle B ska vs.	a at Bank <i>i</i>	Nel	bras a, Lino	ka								Game Atter	Time: 1:01   Duration: 1: idance: 15,6
South	Dakota - 70		R	cord: 4	-2													c	fficials	: Donnie I	Eppley, Bi	I Bk, John Fic
				FG	3P	FT			ınds	Fo		тр	AS	то	ST	Blo		+/-			ng By F	
	Name		Min	M-A	M-A	M-A	OR			PF	FD					BS	BA		1 <sup>st</sup>	FG%	12-27	44.4%
12	Hunter Goodri			2-2	0-0	2-7	2	5	7	3	5	6	3	3	1	0	0	-4		3PT% FT%	6-13 5-7	46.2%
34	Tasos Kamate			3-6	2-4	0-0	1	4	5	0	2	8	3	1	1	0	1	-20				71.4%
3	Xavier Fuller	G		2-11	1-2	3-6	2	5	7	4	6	8	0	5	1	0	1	-15	2 <sup>nc</sup>	FG%	13-32	40.6%
5	Kruz Perrott-H			7-17	4-9	1-1	0	6	6	4	1	19	3	3	1	1	1	-11		3PT%	6-12 3-9	50.0% 33.3%
11				4-10	4-9	0-0	0	2	2	5	1	12	3	1	3	0	0	4	~	FT%	25-59	
0	Boogie Anders		20:01	0-5	0-0	0-0	0	1	1	0	0	0	1	1	0	0	1	-15	GN	FG% 3PT%	25-59	42.4% 48.0%
25	Damani Hayes	S	13:24	2-2	0-0	0-0	4	1	5	1	0	4	1	0	1	0	0	-11		FT%	8-16	40.0% 50.0%
20	Max Burchill		06:23	1-2	1-1	0-0	1	0	1	1	0	3	1	0	0	0	0	-4		,.		ounds: 3.0
24	Kanon Koster		00:45	0-0	0-0	0-0	0	1	1	0	0	0	0	0	0	0	0	2		Deau	Dall rec	ounus. 3, t
32	Nikola Zizic		11:25	4-4	0-0	2-2	1	2	3	3	1	10	1	2	0	0	0	9				
Tear	n						2	0	2			0		2								
Tota	als			25-59	12-25	5 8-16	13	27	40	21	16	70	16	18	8	1	4	-13				
													т	echr		F		ONE				
														ecnr	nicai	rou	IS: N	ONE				
Vebra	aska - 83		R	cord: 5	-2								'	echi	nicai	FOU	IS: N	ONE				
Nebra	aska - 83		R	FG	-2 3P	FT	Re	bou	inds	Fo	uls	TD		_			IS: N			Shooti	ng By F	eriod
	aska - 83 Name		Re Min			FT M-A	Re OR			Fo PF	uls FD	тр	AS	_	ST			+/-	1 <sup>st</sup>	Shooti FG%	ng By F 14-29	eriod 48.3%
		F	Min	FG	3P							<b>TP</b>		_		Blo	cks		1 <sup>st</sup>	FG% 3PT%	14-29 4-10	48.3% 40.0%
NO.	Name Lat Mayen		Min 14:24	FG M-A	3P M-A	M-A	OR	DR	TOT	PF	FD		AS	то	ST	Blo	icks BA	+/-		FG% 3PT% FT%	14-29 4-10 11-13	48.3%
<b>NO</b> . 11	Name Lat Mayen Derrick Walke	r F	Min 14:24 19:21	FG M-A 1-2	3P M-A 0-0	M-A 0-0	OR 0	DR 4	тот 4	PF 4	<b>FD</b>	2	<b>AS</b> 1	<b>TO</b> 2	<b>ST</b> 0	Blc BS	BA 0	<b>+/-</b>		FG% 3PT% FT% FG%	14-29 4-10 11-13 14-32	48.3% 40.0% 84.6% 43.8%
NO. 11 13	Name Lat Mayen Derrick Walke	r F s F	Min 14:24 19:21 11:54	FG M-A 1-2 6-7	3P M-A 0-0 0-0	M-A 0-0 1-1	0R 0	DR 4 4	тот 4 5	PF 4 1	FD 1	2 13	AS 1 0	<b>TO</b> 2 1	<b>ST</b> 0	Blc BS 1	BA 0	<b>+/-</b> 6 5		FG% 3PT% FT% FG% 3PT%	14-29 4-10 11-13 14-32 5-13	48.3% 40.0% 84.6% 43.8% 38.5%
NO. 11 13 23	Name Lat Mayen Derrick Walke Keon Edwards	r F s F Jr. G	Min 14:24 19:21 11:54 16:17	FG M-A 1-2 6-7 0-3	3P M-A 0-0 0-0 0-3	M-A 0-0 1-1 0-0	0R 0 1 0	DR 4 4	тот 4 5 1	PF 4 1 0	FD 1 1 0	2 13 0	AS 1 0	<b>TO</b> 2 1 0	<b>ST</b> 0 1 0	Blc BS 1 1 0	BA 0 0 0	+/- 6 5 -3	2 <sup>nc</sup>	FG% 3PT% FT% FG% 3PT% FT%	14-29 4-10 11-13 14-32 5-13 7-13	48.3% 40.0% 84.6% 43.8% 38.5% 53.8%
NO. 11 13 23 1	Name Lat Mayen Derrick Walke Keon Edwards Alonzo Verge	r F s F Jr. G	Min 14:24 19:21 11:54 16:17	FG M-A 1-2 6-7 0-3 1-7	3P M-A 0-0 0-0 0-3 0-3	M-A 0-0 1-1 0-0 1-1	0R 0 1 0	DR 4 1 2	<b>TOT</b> 4 5 1 2	PF 4 1 0 2	FD 1 1 0 2	2 13 0 3	AS 1 0 5	<b>TO</b> 2 1 0 2	<b>ST</b> 0 1 0 1	Blc BS 1 1 0 0	0 0 0 0 0 0 0 0 0 0 0 0 0 0 0 0 0 0 0	+/- 6 5 -3 3	2 <sup>nc</sup>	FG% 3PT% FT% FG% 3PT% FT% FG%	14-29 4-10 11-13 14-32 5-13 7-13 28-61	48.3% 40.0% 84.6% 43.8% 38.5% 53.8% 45.9%
NO. 11 13 23 1 5	Name Lat Mayen Derrick Walke Keon Edwards Alonzo Verge Bryce McGow	r F s F Jr. G vens G	Min 14:24 19:21 11:54 16:17 33:30	FG M-A 1-2 6-7 0-3 1-7 6-12	3P M-A 0-0 0-0 0-3 0-3 2-5	M-A 0-0 1-1 0-0 1-1 8-10	0R 0 1 0 0 2	DR 4 4 1 2 6	TOT 4 5 1 2 8	PF 4 1 0 2 1	FD 1 1 0 2 6	2 13 0 3 22	AS 1 0 5 4	<b>TO</b> 2 1 0 2 4	<b>ST</b> 0 1 0 1	Blc BS 1 1 0 0	BA 0 0 0 0 1	+/- 6 5 -3 3 10	2 <sup>nc</sup>	FG% 3PT% FT% 5G% 3PT% FT% 5G% 3PT%	14-29 4-10 11-13 14-32 5-13 7-13 28-61 9-23	48.3% 40.0% 84.6% 43.8% 38.5% 53.8% 45.9% 39.1%
NO. 11 13 23 1 5 0	Name Lat Mayen Derrick Walke Keon Edwards Alonzo Verge Bryce McGow C.J. Wilcher	r F s F Jr. G vens G	Min 14:24 19:21 11:54 16:17 33:30 19:59	FG M-A 1-2 6-7 0-3 1-7 6-12 2-6	3P M-A 0-0 0-0 0-3 0-3 2-5 1-3	M-A 0-0 1-1 0-0 1-1 8-10 0-0	OR 0 1 0 0 2 3	DR 4 1 2 6 1	TOT 4 5 1 2 8 4	PF 4 1 0 2 1 1	FD 1 1 0 2 6 0	2 13 0 3 22 5	AS 1 0 5 4 2	<b>TO</b> 2 1 0 2 4 0	<b>ST</b> 0 1 0 1 1 0	Blc BS 1 1 0 0 1 1	BA 0 0 0 0 1 0	+/- 6 5 -3 3 10 7	2 <sup>nc</sup>	FG% 3PT% FT% FG% 3PT% FG% 3PT% FT%	14-29 4-10 11-13 14-32 5-13 7-13 28-61 9-23 18-26	48.3% 40.0% 84.6% 43.8% 38.5% 53.8% 45.9% 39.1% 69.2%
NO. 11 13 23 1 5 0 10	Name Lat Mayen Derrick Walke Keon Edwards Alonzo Verge Bryce McGow C.J. Wilcher Kobe Webster	r F s F Jr. G vens G r lenbach	Min 14:24 19:21 11:54 16:17 33:30 19:59 28:38	FG M-A 1-2 6-7 0-3 1-7 6-12 2-6 3-10	3P M-A 0-0 0-3 0-3 2-5 1-3 1-3	M-A 0-0 1-1 0-0 1-1 8-10 0-0 2-3	0R 0 1 0 2 3 0	DR 4 4 1 2 6 1 0	TOT 4 5 1 2 8 4 0	PF 4 1 0 2 1 1 1	FD 1 1 0 2 6 0 2	2 13 0 3 22 5 9	AS 1 0 5 4 2 3	<b>TO</b> 2 1 0 2 4 0 0	ST 0 1 0 1 1 0 0	Blc BS 1 1 1 0 0 1 1 0	<b>BA</b> 0 0 0 0 1 0 0	+/- 6 5 -3 3 10 7 13	2 <sup>nc</sup>	FG% 3PT% FT% FG% 3PT% FG% 3PT% FT%	14-29 4-10 11-13 14-32 5-13 7-13 28-61 9-23 18-26	48.3% 40.0% 84.6% 43.8% 38.5% 53.8% 45.9% 39.1% 69.2%
NO. 11 13 23 1 5 0 10 32	Name Lat Mayen Derrick Walke Keon Edwards Alonzo Verge Bryce McGow C.J. Wilcher Kobe Webste Wilhelm Breid	er F s F Jr. G vens G r lenbach e	Min 14:24 19:21 11:54 16:17 33:30 19:59 28:38 20:53	FG M-A 1-2 6-7 0-3 1-7 6-12 2-6 3-10 0-0	3P M-A 0-0 0-3 0-3 2-5 1-3 1-3 0-0	M-A 0-0 1-1 0-0 1-1 8-10 0-0 2-3 3-5	0R 0 1 0 2 3 0 1	DR 4 4 1 2 6 1 0 4	TOT 4 5 1 2 8 4 0 5	PF 4 1 2 1 1 1 2	FD 1 1 0 2 6 0 2 6	2 13 0 3 22 5 9 3	AS 1 0 5 4 2 3 1	<b>TO</b> 2 1 0 2 4 0 0 1	ST 0 1 0 1 1 0 0 5	Blc BS 1 1 0 0 1 1 0 0	BA 0 0 0 0 1 0 0 0 0 0	+/- 6 5 -3 3 10 7 13 8	2 <sup>nc</sup>	FG% 3PT% FT% FG% 3PT% FG% 3PT% FT%	14-29 4-10 11-13 14-32 5-13 7-13 28-61 9-23 18-26	48.3% 40.0% 84.6% 43.8% 38.5% 53.8% 45.9% 39.1% 69.2%
NO. 11 13 23 1 5 0 10 32 35	Name Lat Mayen Derrick Walke Keon Edwards Alonzo Verge. Bryce McGow C.J. Wilcher Kobe Webste Wilhelm Breid Eduardo Andri	r F s F Jr. G vens G r lenbach e aga	Min 14:24 19:21 11:54 16:17 33:30 19:59 28:38 20:53 11:48	FG M-A 1-2 6-7 0-3 1-7 6-12 2-6 3-10 0-0 1-2	3P M-A 0-0 0-3 0-3 2-5 1-3 1-3 1-3 0-0 0-0	M-A 0-0 1-1 0-0 1-1 8-10 0-0 2-3 3-5 1-4	OR 0 1 0 2 3 0 1 2	DR 4 4 1 2 6 1 0 4 3	TOT 4 5 1 2 8 4 0 5 5	PF 4 1 0 2 1 1 1 2 2 2	FD 1 1 0 2 6 0 2 6 2 6 2	2 13 0 3 22 5 9 3 3	AS 1 0 5 4 2 3 1 0	TO 2 1 0 2 4 0 0 1 0	ST 0 1 0 1 1 0 0 5 0	Blc BS 1 1 0 0 1 1 0 0 0 0 0	BA 0 0 0 0 1 0 0 0 0 0 0 0 0	+/- 6 5 -3 3 10 7 13 8 -1	2 <sup>nc</sup>	FG% 3PT% FT% FG% 3PT% FG% 3PT% FT%	14-29 4-10 11-13 14-32 5-13 7-13 28-61 9-23 18-26	48.3% 40.0% 84.6% 43.8% 38.5% 53.8% 45.9% 39.1% 69.2%
NO. 11 13 23 1 5 0 10 32 35 30	Name Lat Mayen Derrick Walke Keon Edward: Alonzo Verge. Bryce McGow C.J. Wilcher Kobe Webste Wilhelm Breid Eduardo Andr Keisei Tomina	er F s F Jr. G vens G r lenbach e aga in	Min 14:24 19:21 11:54 16:17 33:30 19:59 28:38 20:53 11:48 22:14	FG M-A 1-2 6-7 0-3 1-7 6-12 2-6 3-10 0-0 1-2 8-11	3P M-A 0-0 0-3 0-3 2-5 1-3 1-3 0-0 0-0 0-0 5-6	M-A 0-0 1-1 0-0 1-1 8-10 0-0 2-3 3-5 1-4 2-2	OR 0 1 0 2 3 0 1 2 0	DR 4 4 4 1 2 6 1 1 0 4 3 0 0	TOT 4 5 1 2 8 4 0 5 5 0	PF 4 1 2 1 1 1 2 2 2 2	FD 1 1 0 2 6 0 2 6 2 6 2 1	2 13 0 3 22 5 9 3 3 23	AS 1 0 5 4 2 3 1 0 2	TO 2 1 0 2 4 0 0 1 0 0	ST 0 1 0 1 1 1 0 0 5 0 2	Blc BS 1 1 1 0 0 1 1 1 0 0 0 0 0 0	Cks BA 0 0 0 0 1 0 0 0 0 0 0 0 0 0	+/- 6 5 -3 3 10 7 13 8 -1 17	2 <sup>nc</sup>	FG% 3PT% FT% FG% 3PT% FG% 3PT% FT%	14-29 4-10 11-13 14-32 5-13 7-13 28-61 9-23 18-26	48.3% 40.0% 84.6% 43.8% 38.5% 53.8% 45.9% 39.1% 69.2%
NO. 11 13 23 1 5 0 10 32 35 30 4	Name Lat Mayen Derrick Walke Keon Edwardt Alonzo Verge Bryce McGow C.J. Wilcher Kobe Webste Wilhelm Breid Eduardo Andr Keisei Tomina Jackson Cron Chris McGraw	er F s F Jr. G vens G r lenbach e aga in	Min 14:24 19:21 11:54 16:17 33:30 19:59 28:38 20:53 11:48 22:14 00:31	FG M-A 1-2 6-7 0-3 1-7 6-12 2-6 3-10 0-0 1-2 8-11 0-1	3P M-A 0-0 0-3 0-3 2-5 1-3 1-3 1-3 0-0 0-0 5-6 0-0	M-A 0-0 1-1 0-0 1-1 8-10 0-0 2-3 3-5 1-4 2-2 0-0	OR 0 1 0 2 3 0 1 2 0 1 2 0 0	DR 4 4 1 2 6 1 0 4 3 0 0 0	TOT 4 5 1 2 8 4 0 5 5 0 0 0	PF 4 1 0 2 1 1 1 2 2 2 0	FD 1 1 0 2 6 0 2 6 2 6 2 1 0	2 13 0 3 22 5 9 3 3 23 0	AS 1 0 5 4 2 3 1 0 2 0	TO 2 1 0 2 4 0 0 1 0 0 1 0 0 0 0	ST 0 1 0 1 1 0 0 5 0 2 0	Blc BS 1 1 1 0 0 1 1 0 0 0 0 0 0 0 0 0	BA 0 0 0 0 0 1 0 0 0 0 0 0 0 0 0 0 0	+/- 6 5 -3 3 10 7 13 8 -1 17 0	2 <sup>nc</sup>	FG% 3PT% FT% FG% 3PT% FG% 3PT% FT%	14-29 4-10 11-13 14-32 5-13 7-13 28-61 9-23 18-26	48.3% 40.0% 84.6% 43.8% 38.5% 53.8% 45.9% 39.1% 69.2%
NO. 11 13 23 1 5 0 10 32 35 30 4 15	Name Lat Mayen Derrick Walke Keon Edwards Alonzo Verge Bryce McGow C.J. Wilcher Kobe Webste Wilhelm Breid Eduardo Andr Keisei Tomina Jackson Cron Chris McGraw n	er F s F Jr. G vens G r lenbach e aga in	Min 14:24 19:21 11:54 16:17 33:30 19:59 28:38 20:53 11:48 22:14 00:31	FG M-A 1-2 6-7 0-3 1-7 6-12 2-6 3-10 0-0 1-2 8-11 0-1	3P M-A 0-0 0-3 0-3 2-5 1-3 1-3 1-3 0-0 0-0 5-6 0-0	M-A 0-0 1-1 0-0 1-1 8-10 0-0 2-3 3-5 1-4 2-2 0-0	0R 0 1 0 2 3 0 2 3 0 1 2 0 0 0 0 0 0 0 0	DR 4 4 1 2 6 1 0 4 3 0 0 0 0 0 0	TOT 4 5 1 2 8 4 0 5 5 0 0 0 0	PF 4 1 0 2 1 1 1 1 2 2 2 0 0 0	FD 1 1 0 2 6 0 2 6 2 6 2 1 0	2 13 0 3 22 5 9 3 3 23 0 0	AS 1 0 5 4 2 3 1 0 2 0	TO 2 1 0 2 4 0 0 1 0 0 0 0 0 0 0 0	ST 0 1 0 1 1 0 0 5 0 2 0	Blc BS 1 1 1 0 0 1 1 0 0 0 0 0 0 0 0 0	BA 0 0 0 0 0 1 0 0 0 0 0 0 0 0 0 0 0	+/- 6 5 -3 3 10 7 13 8 -1 17 0	2 <sup>nc</sup>	FG% 3PT% FT% FG% 3PT% FG% 3PT% FT%	14-29 4-10 11-13 14-32 5-13 7-13 28-61 9-23 18-26	48.3% 40.0% 84.6% 43.8% 38.5% 53.8% 45.9% 39.1%
NO. 11 13 23 1 5 0 10 32 35 30 4 15 Tear	Name Lat Mayen Derrick Walke Keon Edwards Alonzo Verge Bryce McGow C.J. Wilcher Kobe Webste Wilhelm Breid Eduardo Andr Keisei Tomina Jackson Cron Chris McGraw n	er F s F Jr. G vens G r lenbach e aga in	Min 14:24 19:21 11:54 16:17 33:30 19:59 28:38 20:53 11:48 22:14 00:31	FG M-A 1-2 6-7 0-3 1-7 6-12 2-6 3-10 0-0 1-2 8-11 0-1 0-0	3P M-A 0-0 0-3 0-3 2-5 1-3 1-3 0-0 0-0 5-6 0-0 0-0 0-0 0-0	M-A 0-0 1-1 0-0 1-1 8-10 0-0 2-3 3-5 1-4 2-2 0-0 0-0 0-0	0R 0 1 0 2 3 0 2 3 0 1 2 0 0 0 0 0 0 0 0	DR 4 4 1 2 6 1 0 4 3 0 0 0 0 0 1	TOT 4 5 1 2 8 4 0 5 5 0 0 0 1 1	PF 4 1 0 2 1 1 1 1 2 2 2 0 0 0	FD 1 1 0 2 6 0 2 6 2 1 0 0 0	2 13 0 3 22 5 9 3 3 23 0 0 0 0	AS 1 0 5 4 2 3 1 0 2 0 0 18	TO 2 1 0 2 4 0 0 1 0 0 0 0 0 0 0 0 0	ST 0 1 0 1 1 0 5 0 2 0 0 0 10	Blc BS 1 1 1 0 0 1 1 1 0 0 0 0 0 0 0 0 0 0 4	BA 0 0 0 0 1 0 0 0 0 0 0 0 0 0 0 0 1	+/- 6 5 -3 3 10 7 13 8 -1 17 0 0	2 <sup>nc</sup>	FG% 3PT% FT% FG% 3PT% FG% 3PT% FT%	14-29 4-10 11-13 14-32 5-13 7-13 28-61 9-23 18-26	48.3% 40.0% 84.6% 43.8% 38.5% 53.8% 45.9% 39.1% 69.2%
NO. 11 13 23 1 5 0 10 32 35 30 4 15 Tear	Name Lat Mayen Derrick Walke Keon Edwards Alonzo Verge Bryce McGow C.J. Wilcher Kobe Webste Wilhelm Breid Eduardo Andr Keisei Tomina Jackson Cron Chris McGraw n	er F s F Jr. G vens G r lenbach e aga in	Min 14:24 19:21 11:54 16:17 33:30 19:59 28:38 20:53 11:48 22:14 00:31 00:31	FG M-A 1-2 6-7 0-3 1-7 6-12 2-6 3-10 0-0 1-2 8-11 0-1 0-0	3P M-A 0-0 0-3 0-3 2-5 1-3 1-3 1-3 0-0 0-0 5-6 0-0 0-0 9-23	M-A 0-0 1-1 0-0 1-1 8-10 0-0 2-3 3-5 1-4 2-2 0-0 0-0 0-0 18-26	OR 0 1 0 2 3 0 2 3 0 1 2 0 0 0 0 0 9	DR 4 4 1 2 6 1 0 4 3 0 0 0 0 0 1	TOT 4 5 1 2 8 4 0 5 5 0 0 0 0 0 0 1 35	PF 4 1 0 2 1 1 1 2 2 2 0 0 16	FD 1 1 0 2 6 0 2 6 2 1 0 0 2 1 1 2 1 1 2 1 1 2 1 1 1 1 1 1 1 1 1 1 1 1 1	2 13 0 3 22 5 9 3 23 0 0 0 83	AS 1 0 5 4 2 3 1 0 2 0 0 18 T	TO 2 1 0 2 4 0 0 1 0 0 0 0 0 0 0 0 0 0 0 0 0 0 0 0	ST 0 1 0 1 1 0 5 0 2 0 0 10 10	Bic BS 1 1 0 0 1 1 0 0 0 0 0 0 0 0 0 0 4 Fou	BA 0 0 0 0 0 0 0 0 0 0 0 0 0 0 0 0 0 0 1 1 1 1 1 1 1 1 1 1 1 1 1 1	+/- 6 5 -3 3 10 7 13 8 -1 17 0 0 13 0 NE	2 <sup>nc</sup>	FG% 3PT% FT% FG% 3PT% FG% 3PT% FT%	14-29 4-10 11-13 14-32 5-13 7-13 28-61 9-23 18-26	48.3% 40.0% 84.6% 43.8% 38.5% 53.8% 45.9% 39.1% 69.2%
NO. 11 13 23 1 5 0 10 32 35 30 4 15 Tear Tota	Name Lat Mayen Derrick Walke Keon Edwards Alonzo Verge Bryce McGow C.J. Wilcher Kobe Webste Wilhelm Breid Eduardo Andr Keisei Tomina Jackson Cron Chris McGraw n	er F s F Jr. G lens G r lenbach e aga in /	Min 14:24 19:21 11:54 16:17 33:30 19:59 28:38 20:53 11:48 22:14 00:31 00:31	FG M-A 1-2 6-7 0-3 1-7 6-12 2-6 3-10 0-0 1-2 8-11 0-1 0-0 28-61	3P M-A 0-0 0-3 0-3 2-5 1-3 1-3 0-0 0-0 5-6 0-0 0-0 9-23	M-A 0-0 1-1 0-0 1-1 8-10 0-0 2-3 3-5 1-4 2-2 0-0 0-0 0-0	OR 0 1 0 2 3 0 1 2 3 0 1 2 0 0 0 0 0 9 9	DR 4 4 1 2 6 1 0 4 3 0 0 0 0 0 1	TOT 4 5 1 2 8 4 0 5 5 0 0 0 1 1	PF 4 1 0 2 1 1 1 1 2 2 2 0 0 0	FD 1 1 1 2 6 0 2 6 2 1 0 0 2 1 0 2 1 8 8 8 8 8 8 8 8 8 8 8 8 8	2 13 0 3 22 5 9 3 23 0 0 0 83	AS 1 0 5 4 2 3 1 0 2 0 0 18 T	TO 2 1 0 2 4 0 0 1 0 0 0 0 0 0 0 0 0 0 0 0 0 0 0 0	ST 0 1 0 1 1 0 0 5 0 2 0 0 10 10 eric	Bic BS 1 1 1 0 0 1 1 0 0 0 0 0 0 0 0 0 0 0 0	BA 0 0 0 0 0 0 0 0 0 0 0 0 0 0 0 0 0 0 0	+/- 6 5 -3 3 10 7 13 8 -1 17 0 0 13 ONE 9	2 <sup>nc</sup>	FG% 3PT% FT% FG% 3PT% FG% 3PT% FT%	14-29 4-10 11-13 14-32 5-13 7-13 28-61 9-23 18-26	48.3% 40.0% 84.6% 43.8% 38.5% 53.8% 45.9% 39.1% 69.2%
NO. 11 13 23 1 5 0 10 32 35 30 4 15 Tear Tota Bigg	Name Lat Mayen Derrick Walke Keon Edwardd Alonzo Verge- Bryce McGow C.J. Wilcher Kobe Webste Wilhelm Breid Eduardo Andr Keisei Tomina Jackson Cron Chris McGraw m	r F s F Jr. G rens G r relenbach e ga in /	Min 14:24 19:21 11:54 16:17 33:30 19:59 28:38 20:53 11:48 20:53 11:48 22:14 00:31 00:31	FG M-A 1-2 6-7 0-3 1-7 6-12 2-6 3-10 0-0 1-2 8-11 0-1 0-0 1-2 8-11 0-1 0-0 1-2 8-11 0-1 0-0 1-2 8-11 0-1 0-0 1-2 8-11 0-1 28-61	3P M-A 0-0 0-3 0-3 2-5 1-3 1-3 0-0 0-0 5-6 0-0 0-0 9-23	M-A 0-0 1-1 0-0 1-1 8-10 0-0 2-3 3-5 1-4 2-2 0-0 0-0 0-0 18-26 ints from the second se	OR 0 1 0 2 3 0 1 2 3 0 1 2 0 0 0 0 0 9 9	DR 4 4 1 2 6 1 0 4 3 0 0 0 0 0 1	TOT 4 5 1 2 8 4 0 5 5 0 0 0 0 1 35 USD	PF 4 1 0 2 1 1 1 2 2 0 0 16 NE	FD 1 1 1 0 2 6 0 2 6 2 1 0 0 2 1 0 2 1 1 1 5 1 1 1 1 1 1 2 6 0 2 1 1 0 2 6 0 2 1 1 0 2 6 0 2 1 1 0 2 1 1 0 2 1 1 0 2 1 1 1 0 2 1 1 1 1 1 1 1 1 1 1 1 1 1	2 13 0 3 22 5 9 3 3 23 0 0 0 83 <b>Pe</b>	AS 1 0 5 4 2 3 1 0 2 0 0 18 T	TO 2 1 0 2 4 0 1 0 0 0 0 0 0 0 0 10 echr by P	ST 0 1 0 1 1 0 5 0 2 0 0 10 10 10 10 10 10 10 10	Bic BS 1 1 0 0 1 1 0 0 0 0 0 0 0 0 0 0 0 0 0	BA         BA           0         0           0         0           0         1           0         0	+/- 6 5 -3 3 10 7 13 8 -1 17 0 0 13 ONE 9	2 <sup>nc</sup>	FG% 3PT% FT% FG% 3PT% FG% 3PT% FT%	14-29 4-10 11-13 14-32 5-13 7-13 28-61 9-23 18-26	48.3% 40.0% 84.6% 43.8% 38.5% 53.8% 45.9% 39.1% 69.2%
NO. 11 13 23 1 5 0 10 32 35 30 4 15 Tear Tota Bigg	Name Lat Mayen Derrick Walke Keon Edward: Alorzo Verge Bryce McGow C.J. Wilcher Kobe Webste Wilhelm Breid Eduardo Andh Kelsei Tomina Jackson Cron Chris McGraw n Is sest lead	r F s F Jr. G r lenbach e gg in / / USD 6 (1 <sup>st</sup> 9:09) 13 (1 <sup>st</sup> 12:08)	Min 14:24 19:21 11:54 16:17 33:30 19:59 28:38 20:53 11:48 20:53 11:48 22:14 00:31 00:31	FG M-A 1-2 6-7 0-3 1-7 6-12 2-6 3-10 0-0 1-2 8-11 0-1 0-0 28-61 28-61 EB	3P M.A 0-0 0-0 0-3 0-3 2-5 1-3 1-3 1-3 0-0 0-0 5-6 0-0 0-0 9-23 9-23	M-A 0-0 1-1 0-0 1-1 8-10 0-0 2-3 3-5 1-4 2-2 0-0 0-0 0-0 18-26 ints from the second se	OR 0 1 0 2 3 0 1 2 0 0 0 0 0 9 5 5	DR 4 4 1 2 6 1 0 4 3 0 0 0 1 26 1 26	TOT 4 5 1 2 8 4 0 5 5 0 0 0 0 1 35 7	PF 4 1 0 2 1 1 1 2 2 0 0 16 NE	FD 1 1 1 0 2 6 0 2 6 2 6 2 1 0 0 2 1 8 8 4 6 3 1 1 1 1 1 1 1 1 1 1 1 1 1	2 13 0 3 22 5 9 3 3 23 0 0 0 83 <b>Pe</b>	AS 1 0 5 4 2 3 1 0 2 0 0 18 T	TO 2 1 0 2 4 0 0 1 0 0 0 0 0 0 0 0 0 0 0 0 0 0 0 0	ST 0 1 0 1 1 0 0 5 0 2 0 0 10 10 eric	Bic BS 1 1 0 0 1 1 0 0 0 0 0 0 0 0 0 0 0 0 0	BA 0 0 0 0 0 0 0 0 0 0 0 0 0 0 0 0 0 0 0	+/- 6 5 -3 3 10 7 13 8 -1 17 0 0 13 ONE 9	2 <sup>nc</sup>	FG% 3PT% FT% FG% 3PT% FG% 3PT% FT%	14-29 4-10 11-13 14-32 5-13 7-13 28-61 9-23 18-26	48.3% 40.0% 84.6% 43.8% 38.5% 53.8% 45.9% 39.1% 69.2%
NO. 11 13 23 1 5 0 10 32 35 30 4 15 Tear Tota Bigg Bess Leas	Name Lat Mayen Derrick Walke Keon Edwardt Alorzo Varge Bryce McGow C.J. Witcher Kobe Webste Wilhelm Breid Eduardo Andr Keisei Tomini Jackson Cron Chris McGraw n is pest lead	rr F s F Jr, G ens G r lenbach e gga in / / / / / / / / / // / // // // // //	Min 14:24 19:21 11:54 16:17 33:30 19:59 28:38 22:53 11:48 22:14 00:31 00:31 00:31 <b>N</b> 23:(2) 15:(2)	FG M-A 1-2 6-7 0-3 1-7 6-12 2-6 3-10 0-0 1-2 8-11 0-1 0-0 28-61 28-61 EB	3P MA 0-0 0-0 0-3 0-3 2-5 1-3 1-3 1-3 0-0 0-0 5-6 0-0 0-0 9-23 9-23 9-23	M-A 0-0 1-1 0-0 1-1 8-10 0-0 2-3 3-5 1-4 2-2 0-0 0-0 18-26 ints from the second	OR 0 1 0 2 3 0 1 2 0 0 0 0 0 9 0 0 0 0 5 Chan	DR 4 4 1 2 6 1 0 4 3 0 0 0 1 26 1 26	TOT 4 5 1 2 8 4 0 5 5 0 0 0 0 1 35 VSD 7 26	PF 4 1 0 2 1 1 1 2 2 0 0 16 NE 24 34 34 34 34 34 34 34 34 34 3	FD 1 1 1 0 2 6 0 2 6 2 1 0 0 2 1 1 5 6 2 1 0 2 1 1 5 6 0 2 1 1 1 5 6 0 2 1 1 1 1 1 1 1 1 1 1 1 1 1	2 13 0 3 22 5 9 3 23 0 0 0 83 <b>Pe</b>	AS 1 0 5 4 2 3 1 0 2 0 0 18 T	TO 2 1 0 2 4 0 1 0 0 0 0 0 0 0 0 10 echr by P	ST 0 1 0 1 1 0 5 0 2 0 0 10 10 10 10 10 10 10 10	Bic BS 1 1 0 0 1 1 0 0 0 0 0 0 0 0 0 0 0 0 0	BA         BA           0         0           0         0           0         1           0         0	+/- 6 5 -3 3 10 7 13 8 -1 17 0 0 13 ONE 9	2 <sup>nc</sup>	FG% 3PT% FT% FG% 3PT% FG% 3PT% FT%	14-29 4-10 11-13 14-32 5-13 7-13 28-61 9-23 18-26	48.3% 40.0% 84.6% 43.8% 38.5% 53.8% 45.9% 39.1% 69.2%

NCAA					c	Ne	ebra 2/01/2	ketbal <b>ska</b> 1 PNC 22 Me	at N Aren	IC S a, Ra	tate			٥	fficia	lls: Te	d Valer	ntine, I	Bill Covingto	Game Tin Game Du Attenda	ince: 1
Nebraska - 100		Re	cord: 5																-		
			FG	3P	FT		boui		Fou		ΤР	AS	то	ST		ocks	+/-			ng By Pe	
NO. Name		Min	M-A	M-A	M-A		DR			FD			-	-	BS	BA		11	st FG%	16-28	57.1
11 Lat Mayen		16:10	3-7	2-6	0-0	1	3	4	4	0	8	1	2	1	0	1	-1		3PT%	3-11	27.3
13 Derrick Wall			5-8	0-0	2-2	4	9	13	4	1	12	4	3	2	2	1	-2		FT%	4-4	10
23 Keon Edwar			0-1	0-1	0-0	1	0	1	0	0	0	0	0	0	0	0	-7	2 <sup>r</sup>	nd FG%	13-35	37.
<ol> <li>Alonzo Verg</li> </ol>			11-22	0-0	3-4	1	8	9	5	3	25	11	5	3	0	4	5		3PT%	4-14	28.
5 Bryce McGo	owens C		9-23	1-5	5-7	2	7	9	3	8	24	0	0	0	1	4	-4		FT%	1-1	10
0 C.J. Wilcher		37:38	1-8	0-7	0-0	0	4	4	5	1	2	2	0	2	0	0	5	:C	DT FG%	11-33	33.3
30 Keisei Tomir	naga	43:27	5-14	5-11	1-1	1	1	2	1	2	16	0	2	2	0	1	-2		3PT%	2-12	16.7
32 Wilhelm Bre	denbach	14:33	3-6	0-3	0-1	1	1	2	5	2	6	0	2	1	1	0	-1		FT%	6-10	6
10 Kobe Webst	er	21:54	3-7	1-4	0-0	0	0	0	2	1	7	0	1	0	0	0	-13	G	M FG%	40-96	41.
Team						3	2	5			0		1					11	3PT%	9-37	24.3
Totals			40-96	9-37	11-15	14	35	49	29	18	100	18	16	11	4	11	-4	11	FT%	11-15	73.3
NC State - 104		Re	cord: 6-	-1 3P	FT	Re	boui		Foi				l Fou	_		en 2 <sup>n</sup> ocks	<sup>1</sup> 6:09			Ball Rebo	
NC State - 104		Re			FT M-A		boui	nds	Foi		'ech TP	nical AS		IIS:N				1 🗆			eriod
	ems	Min	FG	3P				nds	For	JIS				_	Blo	ocks	<sup>1</sup> 6:09	1 🗆	Shootir	ng By Pe	eriod 41.9
NO. Name	•••••	Min 49:56	FG M-A	3P M-A	M-A	OR	DR	nds TOT	Fo	JIS FD	ΤР	AS	то	ST	Blo	BA	<sup>d</sup> 6:09	1 🗆	Shootir st FG%	ng By Pe 13-31	eriod 41.9 36.4
NO. Name 4 Jericole Hell	owuona f	Min 49:56 46:02	FG M-A 5-18	3P M-A 2-8	M-A 3-5	0R 2 5	DR 5	nds TOT 7	For PF 5 3	JIS FD 4	<b>TP</b> 15	<b>AS</b> 4	<b>TO</b> 4	<b>ST</b> 0	Blo BS 0	BA 0	<sup>d</sup> 6:09 +/- -10	1*	Shootir <sup>st</sup> FG% 3PT%	ng By Pe 13-31 4-11	41.9 36.4 88.9
NO. Name 4 Jericole Hell 21 Ebenezer D	owuona f	Min 49:56 46:02 56:34	FG M-A 5-18 2-2	3P M-A 2-8 0-0	M-A 3-5 0-0	0R 2 5	DR 5 3	nds TOT 7 8	For PF 5 3	JIS FD 4 0	<b>TP</b> 15 4	<b>AS</b> 4 0	<b>TO</b> 4 0	<b>ST</b> 0 2	Blo BS 0 8	BA 0	+/- -10 10	1*	Shootir <sup>st</sup> FG% 3PT% FT%	ng By Pe 13-31 4-11 8-9	eriod 41.9 36.4 88.9 35.9
NO. Name 4 Jericole Hell 21 Ebenezer D 1 Dereon Seal	owuona li oron C	Min 49:56 46:02 56:34 25:01	FG M-A 5-18 2-2 11-21	3P M-A 2-8 0-0 0-2	M-A 3-5 0-0 17-20	0R 2 5 7	DR 5 3 12	nds тот 7 8 19	For PF 5 3 4	JIS FD 4 0 11	<b>TP</b> 15 4 39	<b>AS</b> 4 0 4	<b>TO</b> 4 0 7	<b>ST</b> 0 2 2	Blo BS 0 8 0	0 0 2	+/- -10 10 -6	1*	Shootir st FG% 3PT% FT% nd FG%	ng By Pe 13-31 4-11 8-9 11-31	eriod 41.1 36.4 88.1 35.1 7.1
NO. Name 4 Jericole Hell 21 Ebenezer Di 1 Dereon Seal 3 Cam Hayes	owuona F oron C ell C	Min 49:56 46:02 56:34 25:01	FG M-A 5-18 2-2 11-21 5-14	3P M-A 2-8 0-0 0-2 0-6	M-A 3-5 0-0 17-20 3-3	OR 2 5 7 1	DR 5 3 12 3	nds TOT 7 8 19 4	For PF 5 3 4 1	JIS FD 4 0 11 3	<b>TP</b> 15 4 39 13	AS 4 0 4 2	<b>TO</b> 4 0 7 2	<b>ST</b> 0 2 2 1	Blo BS 0 8 0 0	0 0 0 2 0	+/- -10 10 -6 -2	1 <sup>1</sup> 2 <sup>r</sup>	Shootir st FG% 3PT% FT% nd FG% 3PT%	ng By Pe 13-31 4-11 8-9 11-31 1-13	41.9 36.4 88.9 35.9 7.1 60
NO. Name 4 Jericole Hell 21 Ebenezer Di 1 Dereon Seal 3 Cam Hayes 14 Casey Mors	owuona F oron C ell C on	Min 49:56 46:02 56:34 25:01 31:43	FG M-A 5-18 2-2 11-21 5-14 5-11	3P M-A 2-8 0-0 0-2 0-6 2-5	M-A 3-5 0-0 17-20 3-3 2-3	OR 2 5 7 1	DR 5 3 12 3 3	nds TOT 7 8 19 4 4	For PF 5 3 4 1 2	JIS FD 4 0 11 3 2	<b>TP</b> 15 4 39 13 14	<b>AS</b> 4 0 4 2 0	<b>TO</b> 4 0 7 2 1	<b>ST</b> 0 2 2 1 2	Blo BS 0 8 0 0 1	BA 0 0 2 0 1	+/- -10 10 -6 -2 8	1 <sup>1</sup> 2 <sup>r</sup>	Shootir st FG% 3PT% FT% nd FG% 3PT% FT%	ng By Pe 13-31 4-11 8-9 11-31 1-13 9-15	eriod 41.9 36.4 88.9 35.9 7.1 60 32.1
NO. Name 4 Jericole Hell 21 Ebenezer D 1 Dereon Seal 3 Cam Hayes 14 Casey Mors 11 Jaylon Gibse	owuona F oron C ell C on	Min 49:56 46:02 56:34 25:01 31:43 04:47	FG M-A 5-18 2-2 11-21 5-14 5-11 0-2	3P M-A 2-8 0-0 0-2 0-6 2-5 0-0	M-A 3-5 0-0 17-20 3-3 2-3 0-0	0R 2 5 7 1 1 0	DR 5 3 12 3 3 0	nds TOT 7 8 19 4 4 0	For PF 5 3 4 1 2 0	JIS FD 4 0 11 3 2 0	<b>TP</b> 15 4 39 13 14 0	AS 4 0 4 2 0 0	<b>TO</b> 4 0 7 2 1 1	ST 0 2 2 1 2 0	Blo BS 0 8 0 0 1 0	0 0 0 2 0 1 1	+/- -10 10 -6 -2 8 -9	1 <sup>1</sup> 2 <sup>r</sup>	Shootir st FG% 3PT% FT% nd FG% 3PT% FT% DT FG%	ng By Pe 13-31 4-11 8-9 11-31 1-13 9-15 9-28	eriod 41.9 36.4 88.9 35.9 7.7 60 32.1 9.1
NO. Name 4 Jericole Hell 21 Ebenezer D 1 Dereon Seal 3 Cam Hayes 14 Casey Mors 11 Jaylon Gibs 0 Terquavion	owuona F oron C cell C on Smith	Min 49:56 46:02 56:34 25:01 31:43 04:47 45:08	FG M-A 5-18 2-2 11-21 5-14 5-11 0-2 3-14	3P M-A 2-8 0-0 0-2 0-6 2-5 0-0 2-10	M-A 3-5 0-0 17-20 3-3 2-3 0-0 1-4	OR 2 5 7 1 1 0 3	DR 5 3 12 3 3 0 8	nds TOT 7 8 19 4 4 0 11	For PF 5 3 4 1 2 0 2	JIS FD 4 0 11 3 2 0 3	<b>TP</b> 15 4 39 13 14 0 9	AS 4 0 4 2 0 0 1	<b>TO</b> 4 0 7 2 1 1 3	ST 0 2 2 1 2 0 0	Blo BS 0 8 0 0 1 0 1 0 0	0 0 0 2 0 1 1 0	+/- -10 10 -6 -2 8 -9 10	1 <sup>4</sup> 2 <sup>r</sup> :C	Shootir st FG% 3PT% FT% aPT% FT% DT FG% 3PT%	ng By Pe 13-31 4-11 8-9 11-31 1-13 9-15 9-28 1-11	eriod 41.9 36.9 35.9 7.1 60 32. 9.9 78.9
NO. Name 4 Jericole Hell 21 Ebenezer D 1 Dereon Seal 3 Cam Hayes 14 Casey Mors 11 Jaylon Gibs 0 Terquavion 10 Breon Pass	owuona I pron C ell C pn Smith	Min 49:56 46:02 56:34 25:01 31:43 04:47 45:08 23:38	FG M-A 5-18 2-2 11-21 5-14 5-11 0-2 3-14 1-7	3P M-A 2-8 0-0 0-2 0-6 2-5 0-0 2-10 0-4	M-A 3-5 0-0 17-20 3-3 2-3 0-0 1-4 1-2	OR 2 5 7 1 1 0 3 0	DR 5 3 12 3 3 0 8 7	nds TOT 7 8 19 4 4 0 11 7	For PF 5 3 4 1 2 0 2 1	JIS FD 4 0 11 3 2 0 3 1	<b>TP</b> 15 4 39 13 14 0 9 3	AS 4 0 4 2 0 0 1 1	<b>TO</b> 4 0 7 2 1 1 3 0	ST 0 2 2 1 2 0 0 1	Blo BS 0 8 0 0 1 0 0 1 0 1	BA 0 0 2 0 1 1 0 0 0	+/- -10 10 -6 -2 8 -9 10 8	1 <sup>4</sup> 2 <sup>r</sup> :C	Shootir st FG% 3PT% FT% Md FG% 3PT% FT% DT FG% 3PT% FT%	ng By Pe 13-31 4-11 8-9 11-31 1-13 9-15 9-28 1-11 15-19	eriod 41.1 36.4 35.1 7.1 61 32. 9. 78.1 36.1
NO. Name 4 Jericole Hell 21 Ebenezer D. 1 Dereon Seal 3 Cam Hayes 14 Casey Mors 11 Jaylon Gibs. 0 Terquavion 1 0 Breon Pass 24 Ernest Ross	owuona I pron C ell C pn Smith	Min 49:56 46:02 56:34 25:01 31:43 04:47 45:08 23:38 09:11	FG M-A 5-18 2-2 11-21 5-14 5-11 0-2 3-14 1-7 0-0	3P M-A 2-8 0-0 0-2 0-6 2-5 0-0 2-10 0-4 0-0	M-A 3-5 0-0 17-20 3-3 2-3 0-0 1-4 1-2 2-2	OR 2 5 7 1 1 0 3 0 2	DR 5 3 12 3 3 0 8 7 1	nds ToT 7 8 19 4 4 0 11 7 3	For PF 5 3 4 1 2 0 2 1 1	<b>JIS</b> <b>FD</b> 4 0 11 3 2 0 3 1 2	<b>TP</b> 15 4 39 13 14 0 9 3 2	AS 4 0 4 2 0 0 1 1 1 0	<b>TO</b> 4 0 7 2 1 1 3 0 1	ST 0 2 2 1 2 0 0 0 1 0	Blo BS 0 8 0 0 1 0 0 1 0 1 1	0 BA 0 0 2 0 1 1 0 0 0 0 0 0 0 0 0 0 0 0 0	+/- -10 10 -6 -2 8 -9 10 8 3	1 <sup>4</sup> 2 <sup>r</sup> :C	Shootir st FG% 3PT% FT% nd FG% 3PT% FT% DT FG% 3PT% FT% M FG%	ng By Pe 13-31 4-11 8-9 11-31 1-13 9-15 9-28 1-11 15-19 33-90	41.9 36.4 88.9 35.9 7.7 60 32.1 9.1 78.9 36.7 17.1
NO. Name           4         Jericole Hell           21         Ebenezer D           1         Dereon Seal           3         Cam Hayes           14         Casey Mors           15         Jaylon Gibs           0         Terquavion T           10         Breon Pass           24         Ernest Ross           5         Thomas Allee	owuona I pron C ell C pn Smith	Min 49:56 46:02 56:34 25:01 31:43 04:47 45:08 23:38 09:11	FG M-A 5-18 2-2 11-21 5-14 5-11 0-2 3-14 1-7 0-0	3P M-A 2-8 0-0 0-2 0-6 2-5 0-0 2-10 0-4 0-0	M-A 3-5 0-0 17-20 3-3 2-3 0-0 1-4 1-2 2-2	OR 2 5 7 1 1 0 3 0 2 2 2	DR 5 3 12 3 3 0 8 7 1 1 2	nds TOT 7 8 19 4 4 0 11 7 3 3	For PF 5 3 4 1 2 0 2 1 1	JIS FD 4 0 11 3 2 0 3 1 2 2 2	<b>TP</b> 15 4 39 13 14 0 9 3 2 5	AS 4 0 4 2 0 0 1 1 1 0	<b>TO</b> 4 0 7 2 1 1 3 0 1 0	ST 0 2 2 1 2 0 0 0 1 0	Blo BS 0 8 0 0 1 0 0 1 0 1 1	0 BA 0 0 2 0 1 1 0 0 0 0 0 0 0 0 0 0 0 0 0	+/- -10 10 -6 -2 8 -9 10 8 3	1 <sup>4</sup> 2 <sup>r</sup> :C	Shootir # FG% 3PT% FT% nd FG% 3PT% FT% DT FG% 3PT% FT% M FG% 3PT% FT%	ng By Pe 13-31 4-11 8-9 11-31 1-13 9-15 9-28 1-11 15-19 33-90 6-35	41.9 36.4 88.9 35.9 7.7 60 32.1 9.1 78.9 36.7 17.1 74.4
NO. Name 4 Jericole Hell 21 Ebenezer D 1 Dereon Seal 3 Cam Hayes 14 Casey Mors 11 Jaylon Gibs; 0 Terquavion 1 10 Breon Pass 24 Ernest Ross 5 Thomas Alle Team	owuona I pron C ell C pn Smith	Min 49:56 46:02 56:34 25:01 31:43 04:47 45:08 23:38 09:11	FG M-A 5-18 2-2 11-21 5-14 5-11 0-2 3-14 1-7 0-0 1-1	3P M-A 2-8 0-0 0-2 0-6 2-5 0-0 2-10 0-4 0-0 0-0	M-A 3-5 0-0 17-20 3-3 2-3 0-0 1-4 1-2 2-2 3-4	OR 2 5 7 1 1 0 3 0 2 2 2	DR 5 3 12 3 3 0 8 7 1 1 2	nds TOT 7 8 19 4 4 0 11 7 3 3 4	For PF 5 3 4 1 2 0 2 1 1 0	JIS FD 4 0 11 3 2 0 3 1 2 2 2 28	<b>TP</b> 15 4 39 13 14 0 9 3 2 5 0 104	AS 4 0 4 2 0 0 1 1 0 0 1 1 2 1 2 1 2 1 1 1 2 1 1 1 1 1 1 1 1 1 1 1 1 1	TO 4 0 7 2 1 1 3 0 1 0 1 0	ST 0 2 2 1 2 0 0 1 0 1 0 1 9	Blo BS 0 8 0 0 1 0 0 1 1 0 0 1 1 1 0	BA         0           0         2           0         1           1         0           0         0           0         0           0         0           0         0           0         0           0         0           0         0           0         0	+/- -10 10 -6 -2 8 -9 10 8 3 8 4	1 <sup>1</sup> 2 <sup>r</sup> :C	Shootir # FG% 3PT% FT% nd FG% 3PT% FT% DT FG% 3PT% FT% M FG% 3PT% FT%	ng By Pe 13-31 4-11 8-9 11-31 1-13 9-15 9-28 1-11 15-19 33-90 6-35 32-43	41.9 36.9 35.9 35.9 32. 9. 78.9 36.7 36.7 37. 74.9
NO. Name 4 Jericole Hell 21 Ebenezer D 1 Dereon Seal 3 Cam Hayes 14 Casey Mors 11 Jaylon Gibs; 0 Terquavion 1 10 Breon Pass 24 Ernest Ross 5 Thomas Alle Team	owuona I pron C ell C pn Smith	Min 49:56 46:02 56:34 25:01 31:43 04:47 45:08 23:38 09:11	FG M-A 5-18 2-2 11-21 5-14 5-11 0-2 3-14 1-7 0-0 1-1 33-90	3P M-A 2-8 0-0 0-2 0-6 2-5 0-0 2-10 0-4 0-0 0-0 6-35	M-A 3-5 0-0 17-20 3-3 2-3 0-0 1-4 1-2 2-2 3-4 32-43	OR 2 5 7 1 1 0 3 0 2 2 2	DR 5 3 12 3 3 0 8 7 1 1 2 45	nds TOT 7 8 19 4 0 11 7 3 3 4 70	For PF 5 3 4 1 2 0 2 1 1 0 19	JIS FD 4 0 11 3 2 0 3 1 2 2 2 28	TP 15 4 39 13 14 0 9 3 2 5 0 104 Fech	AS 4 0 4 2 0 0 1 1 0 0 1 1 1 0 0 1 1 2 0 0 1 1 1 0 0 0 1 1 1 0 0 0 1 1 1 1 0 0 0 1 1 1 1 1 1 1 1 1 1 1 1 1	TO 4 0 7 2 1 1 3 0 1 0 1 20 I Four	ST 0 2 2 1 2 0 0 1 0 1 9 uls:	Blo BS 0 8 0 1 0 1 1 0 1 1 1 0	BA 0 2 0 1 1 1 0 0 0 0 0 0 4 2 8 2 <sup>n</sup>	+/- -10 -0 -0 -0 -0 -0 -0 -0 -0 -0 -0 -0 -0 -0	1 <sup>1</sup> 2 <sup>r</sup> :C	Shootir # FG% 3PT% FT% nd FG% 3PT% FT% DT FG% 3PT% FT% M FG% 3PT% FT%	ng By Pe 13-31 4-11 8-9 11-31 1-13 9-15 9-28 1-11 15-19 33-90 6-35 32-43	41.9 36.9 35.9 35.9 32. 9. 78.9 36.7 36.7 37. 74.9
NO. Name 4 Jericole Hell 21 Ebenezer D 1 Dereon Seal 3 Cam Hayes 14 Casey Mors 11 Jaylon Gibs; 0 Terquavion 1 10 Breon Pass 24 Ernest Ross 5 Thomas Alle Team	wuona f pron C ell C on Smith n NU	Min 49:56 46:02 56:34 25:01 31:43 04:47 45:08 23:38 09:11 08:00 S1	FG M-A 5-18 2-2 11-21 5-14 5-11 0-2 3-14 1-7 0-0 1-1 33-90	3P M-A 2-8 0-0 0-2 0-6 2-5 0-0 2-10 0-4 0-0 0-0 6-35 Point	M-A 3-5 0-0 17-20 3-3 2-3 0-0 1-4 1-2 2-2 3-4 32-43 s from	OR 2 5 7 1 1 0 3 0 2 2 2	DR 5 3 12 3 0 8 7 1 1 2 45	nds TOT 7 8 19 4 0 11 7 3 4 70 1 S	For PF 5 3 4 1 2 0 2 1 1 0 19 T	JIS FD 4 0 11 3 2 0 3 1 2 2 2 28	TP 15 4 39 13 14 0 9 3 2 5 0 104 Fech	AS 4 0 4 2 0 0 1 1 0 0 1 1 1 0 0 1 1 2 0 0 1 1 1 0 0 0 1 1 1 0 0 0 1 1 1 0 0 0 1 1 1 0 0 0 0 1 1 1 0 0 0 0 1 1 1 0 0 0 0 0 1 1 1 0 0 0 0 0 0 0 0 0 0 0 0 0	TO 4 0 7 2 1 1 3 0 1 0 1 20 I Four-	ST 0 2 2 1 2 0 0 1 0 1 9 uls:+	Blo BS 0 8 0 1 0 1 1 0 11 1 1 0 0 11 1 0 0 1 0 0 1 0 0 1 0 0 1 0 0 0 1 0 0 0 0 0 0 0 0 0 0 0 0 0	0 0 0 2 0 1 1 0 0 0 0 0 0 4 3 5 5 5 5 5 5 5 5 5 5 5 5 5	+/- -10 10 -6 -2 8 -9 10 8 3 8 3 8 4 4 4	1 <sup>1</sup> 2 <sup>r</sup> G	Shootir # FG% 3PT% FT% nd FG% 3PT% FT% DT FG% 3PT% FT% M FG% 3PT% FT%	ng By Pe 13-31 4-11 8-9 11-31 1-13 9-15 9-28 1-11 15-19 33-90 6-35 32-43	41.9 36.9 35.9 35.9 32. 9. 78.9 36.7 36.7 37. 74.9
NO. Name 4 Jericole Hell 21 Ebenezer D 1 Dereon Seal 3 Cam Hayes 14 Casey Mors 11 Jaylon Gibs: 0 Terquavion 1 0 Breon Pass 24 Ernest Ross 5 Thomas Alle 5 Thomas Alle Biggest lead	wuona f oron C ell C on Smith n 14 (2 <sup>nd</sup> 9:51)	Min           49:56           46:02           56:34           25:01           31:43           04:47           45:08           23:38           09:11           08:00	FG M-A 5-18 2-2 11-21 5-14 5-11 0-2 3-14 1-7 0-0 1-1 33-90	3P M-A 2-8 0-0 0-2 2-5 0-0 2-10 0-4 0-0 0-4 0-0 0-0 6-35 Point Turno	M-A 3-5 0-0 17-20 3-3 2-3 0-0 1-4 1-2 2-2 3-4 32-43 s from	OR 2 5 7 1 1 0 3 0 2 2 2	DR 5 3 12 3 0 8 7 1 1 2 45 <b>NU</b>	nds TOT 7 8 19 4 0 11 7 3 4 70 1 S 2	For PF 5 3 4 1 2 0 2 1 1 0 19 5 5 5 5 3 4 1 2 0 2 1 1 0 2 1 1 0 2 1 0 2 1 0 0 0 0 0 0 0 0 0 0 0 0 0	JIS FD 4 0 11 3 2 0 3 1 2 2 2 28	TP 15 4 39 13 14 0 9 3 2 5 0 104 Fech	AS 4 0 4 2 0 0 1 1 0 0 1 1 1 0 0 1 1 2 0 0 1 1 1 0 0 0 1 1 1 0 0 0 1 1 1 0 0 0 1 1 1 0 0 0 0 1 1 1 0 0 0 0 1 1 1 0 0 0 0 0 1 1 1 0 0 0 0 0 0 0 0 0 0 0 0 0	TO 4 0 7 2 1 1 3 0 1 0 1 20 I Four	ST 0 2 2 1 2 0 0 1 0 1 9 uls:+	Blo BS 0 8 0 1 0 1 1 0 11 1 1 0 0 11 1 0 0 1 0 0 1 0 0 1 0 0 1 0 0 0 1 0 0 0 0 0 0 0 0 0 0 0 0 0	0 0 0 2 0 1 1 0 0 0 0 0 0 4 3 5 5 5 5 5 5 5 5 5 5 5 5 5	+/- -10 10 -6 -2 8 -9 10 8 3 8 3 8 4 4 4	1 <sup>1</sup> 2 <sup>r</sup> G	Shootir # FG% 3PT% FT% nd FG% 3PT% FT% DT FG% 3PT% FT% M FG% 3PT% FT%	ng By Pe 13-31 4-11 8-9 11-31 1-13 9-15 9-28 1-11 15-19 33-90 6-35 32-43	41.9 36.9 35.9 35.9 32. 9. 78.9 36.7 36.7 37. 74.9
NO. Name 4 Jericole Hell 21 Ebenezer D 1 Dereon Seal 3 Cam Hayes 14 Casey Mors 11 Jaylon Gibs. 0 Terquavion 1 10 Breon Pass 24 Ernest Ross 5 Thomas Alle Team Totals Biggest lead Best Scoring Ru	wwwona         f           oron         C           ell         C           on         Smith           n         14 (2 <sup>nd</sup> 9:51)           n         7(2 <sup>nd</sup> 12:39)	Min 49:56 46:02 56:34 25:01 31:43 04:47 45:08 23:38 09:11 08:00 S1	FG M-A 5-18 2-2 11-21 5-14 5-11 0-2 3-14 1-7 0-0 1-1 33-90 0:05) 6:12)	3P M-A 2-8 0-0 0-2 0-6 2-5 0-0 2-10 0-4 0-0 0-0 6-35 Point Turno Paint	M-A 3-5 0-0 17-20 3-3 2-3 0-0 1-4 1-2 2-2 3-4 32-43 s from	OR 2 5 7 1 1 0 2 2 2 2 2 25	DR 5 3 12 3 0 8 7 1 1 2 45	nds TOT 7 8 19 4 4 0 11 7 3 3 4 70 1 S 4 4 7 19 4 4 0 11 7 3 3 4 4 4 0 11 7 8 19 4 4 4 10 11 7 11 11 11 11 11 11 11 11	For PF 5 3 4 1 2 0 2 1 1 0 19 5 5 5 5 3 4 1 2 0 2 1 1 0 2 1 1 0 2 1 0 2 1 0 0 0 0 0 0 0 0 0 0 0 0 0	JIS FD 4 0 11 3 2 0 3 1 2 2 2 28	TP 15 4 39 13 14 0 9 3 2 5 0 104 Tech 1st	AS 4 0 4 2 0 0 1 1 0 0 1 1 1 0 0 1 1 2 0 0 1 1 1 0 0 0 1 1 1 0 0 0 1 1 1 0 0 0 1 1 1 0 0 0 1 1 1 1 0 0 0 0 1 1 1 1 0 0 0 0 1 1 1 1 0 0 0 0 1 1 1 1 1 1 1 1 1 1 1 1 1	TO 4 0 7 2 1 1 3 0 1 0 1 20 I Four-	ST 0 2 2 1 2 0 0 1 0 1 9 uls:+	Blo BS 0 8 0 1 0 1 0 1 1 0 1 1 1 0 1 1 1 0 2 0 2 0	0 0 0 2 0 1 1 0 0 0 0 0 0 4 3 5 5 5 5 5 5 5 5 5 5 5 5 5	+/- -10 10 -6 -2 8 -9 10 8 3 8 4 4 4 dd6:09	1 <sup>1</sup> 2 <sup>r</sup> G	Shootir # FG% 3PT% FT% nd FG% 3PT% FT% DT FG% 3PT% FT% M FG% 3PT% FT%	ng By Pe 13-31 4-11 8-9 11-31 1-13 9-15 9-28 1-11 15-19 33-90 6-35 32-43	41.9 36.4 88.9 35.9 7.7 60 32.1 9.1 78.9 36.7 17.1 74.4
NO. Name 4 Jericole Hell 21 Ebenezer D 1 Dereon Seal 3 Cam Hayes 14 Casey Mors 11 Jaylon Gibs: 0 Terquavion 1 0 Breon Pass 24 Ernest Ross 5 Thomas Alle 5 Thomas Alle Biggest lead	wwwona         F           oron         C           ell         C           on         Smith           n         14 (2 <sup>nd</sup> 9:51)           n         7(2 <sup>nd</sup> 12:39)           1         12	Min           49:56           46:02           56:34           31:43           04:47           45:08           23:38           09:11           08:00	FG M-A 5-18 2-2 11-21 5-14 5-11 0-2 3-14 1-7 0-0 1-1 33-90 0:05) 6:12)	3P M-A 2-8 0-0 0-2 0-6 2-5 0-0 2-10 0-4 0-0 0-0 0-0 0-0 0-0 Point Turno Paint Secon	M-A 3-5 0-0 17-20 3-3 2-3 0-0 1-4 1-2 2-2 3-4 32-43 s from	OR 2 5 7 1 1 0 2 2 2 2 2 25	DR 5 3 12 3 0 8 7 1 1 2 45 <b>NU</b> 13 52	nds TOT 7 8 19 4 4 0 11 7 3 3 4 70 1 S 2 4 2 4 2 2 4 2 2 4 2 2 4 4 2 2 4 4 4 2 2 4 4 4 4 4 4 4 4 4 4 4 4 4	For PF 5 3 4 1 2 0 2 1 1 0 2 1 1 0 19 19 19 10 6 12	JIS FD 4 0 11 3 2 0 3 1 2 2 28	TP 15 4 39 13 14 0 9 3 2 5 0 104 Fech 39 13 14 0 9 3 2 5 0 104 104 104 104 104 104 104	AS 4 0 4 2 0 0 1 1 0 0 1 1 2 1 1 1 1 1 1 1 1 1 1 1 1 1	TO 4 0 7 2 1 1 3 0 1 0 1 20 I Four OTI	ST 0 2 2 1 2 0 0 1 0 1 0 1 9 9 Peri 1 OT	Blo BS 0 8 0 1 0 1 0 1 1 0 1 1 0 1 1 0 1 1 0 2 0 2	BA           0           0           2           0           1           0           0           0           1           0	+/- -10 10 -6 -2 8 -9 10 8 3 8 4 4 -10 -6 -2 8 -9 10 -6 -2 8 -9 10 -6 -2 -8 -9 10 -6 -2 -8 -9 10 -6 -2 -8 -9 10 -6 -2 -8 -9 10 -6 -2 -8 -9 10 -6 -8 -9 10 -6 -8 -9 10 -6 -8 -9 10 -6 -8 -9 10 -6 -8 -9 10 -8 -8 -9 10 -8 -8 -9 10 -8 -8 -9 10 -8 -8 -9 10 -8 -8 -9 -8 -9 -8 -9 -8 -9 -8 -8 -9 -8 -8 -8 -9 -8 -8 -8 -8 -9 -8 -8 -9 -8 -8 -8 -9 -8 -9 -8 -8 -8 -8 -8 -8 -8 -8 -8 -8	1 <sup>1</sup> 2 <sup>r</sup> .C G	Shootir # FG% 3PT% FT% nd FG% 3PT% FT% DT FG% 3PT% FT% M FG% 3PT% FT%	ng By Pe 13-31 4-11 8-9 11-31 1-13 9-15 9-28 1-11 15-19 33-90 6-35 32-43	eriod 41.9 36.4 88.9 35.5 7.7 60 32.1 9.1 78.9 36.7 17.1 74.4

NC CTATE 104 NEDDACKA 100 (AOT)

# 2021-22 BOXSCORES

# INDIANA 68, NEBRASKA 55

NC	CAA)					12/04/2		Net non S	iasketb Drask kjodt As 21-22 N	a at sembl	Ind Ha	iana II, Bloo	1	n, Ind.							Game Du Attenda	e: 12:00 PM ration: 1:49 nce: 17,222
																	Offi	cials:	Paul	Szelc, Chris	Beaver, Br	randon Cruz
Nebra	aska - 55		Re	FG	4 (0-1) 3P	FT	Be	ho	unds	Fou	de.					Blo	oko		П	Shooti	ng By Pe	niod
NO.	Name		Min	M-A	M·A	M-A			TOT		FD	TP	AS	то	ST	BS	BA	+/-		1 <sup>st</sup> FG%	9-30	30.0%
11	Lat Mayen	F		1-4	0-2	0-0	0	2	2	2	0	2	1	0	0	0	1	1	Ľ	3PT%	1-10	10.0%
13	Derrick Walker	F	23:40	4-5	0-0	0-1	3	1	4	4	2	8	0	1	2	0	0	-7		FT%	3-3	100%
1	Alonzo Verge Jr.	G	33:09	6-13	1-2	2-2	0	5	5	3	4	15	3	6	0	0	0	-5		ond FG%	14-31	45.2%
5	Bryce McGowens	G	33:04	3-14	1-5	1-1	0	5	5	3	3	8	1	3	1	0	4	-16	ľ	3PT%	4-12	33.3%
30	Keisei Tominaga	G	21:47	2-7	1-5	0-0	0	3	3	1	0	5	0	0	1	0	0	-4		FT%	1-2	50%
0	C.J. Wilcher		23:48	1-4	1-4	0-0	0	3	3	0	0	3	1	2	1	0	0	-13	6	GM EG%	23-61	37.7%
10	Kobe Webster		18:04	3-9	1-3	0-0	0	1	1	0	1	7	2	0	2	0	0	-11	T	3PT%	5-22	22.7%
35	Eduardo Andre		14:27	1-2	0-0	0-0	1	2	3	1	1	2	1	2	2	0	0	-7		FT%	4-5	80.0%
32	Wilhelm Breidenbach		16:51	2-3	0-1	1-1	0	4	4	4	1	5	0	0	0	1	0	-5		Dead	Ball Rebo	unds: 0.0
23	Keon Edwards		01:14	0-0	0-0	0-0	0	0	0	0	0	0	0	0	0	0	0	2				
Tear	n						1	1	2			0		0								
Tota	ls			23-61	5-22	4-5	5	27	32	18	12	55	9	14	9	1	5	-13				
													т	echr	nical	Fou	leN	ONE				
India	na - 68		Po	cord: 7-	1 (1-0)																	
	10 00		1	FG	3P	FT	1	Reh	ound	E	ouls					Bid	ocks		Г	Shooti	ng By Pe	riod
NO.	Name		Min		-		1.1						AS	TO	ST		0.00	+/-				
				M-A	M-A	M-A	0	RD	R TO	T PF	FD		AS	10	5.	BS	BA	+/-	1	1 <sup>st</sup> FG%	11-30	36.7%
12	Miller Kopp	F		M-A 0-5	M-A 0-2	M-A 0-0			ия то 2 3	T PF	FD 1	0	3	4	0	BS 0	ва 1	+/-	1	1 <sup>st</sup> FG% 3PT%	11-30 4-12	36.7% 33.3%
	Miller Kopp Trayce Jackson-Davis	F						1 :				)	-		-				1			
			23:53	0-5	0-2	0-0		1 :	23	1	1	0	3	4	0	0	1	0	ľ	3PT%	4-12	33.3%
23	Trayce Jackson-Davis	F	23:53 35:22	0-5 5-11	0-2 0-0	0-0 4-5		1 : 0 : 2 :	2 3 7 7 9 11	1	1 4	0	3	4	03	0 4	1 0	0 6	ľ	3PT% FT%	4-12 0-0	33.3% 0%
23 25	Trayce Jackson-Davis Race Thompson	F	23:53 35:22 30:06	0-5 5-11 5-9	0-2 0-0 0-2	0-0 4-5 1-2	0	1 : 0 : 2 : 1 :	2 3 7 7 9 11	1	1 4 4	0 14 11	3 0 2	4 4 0	031	0 4 1	1 0 0	0 6 12	ľ	3PT% FT% 2 <sup>nd</sup> FG%	4-12 0-0 12-27	33.3% 0% 44.4%
23 25 0	Trayce Jackson-Davis Race Thompson Xavier Johnson	F G	23:53 35:22 30:06 15:32	0-5 5-11 5-9 1-5	0-2 0-0 0-2 0-1	0-0 4-5 1-2 6-6		1 : 0 : 2 :9 1 :9	2 3 7 7 9 11 5 6	1 1 1 3	1 4 4 4	0 14 11 8	3 0 2 0	4 4 0	0 3 1 1	0 4 1 0	1 0 0	0 6 12 7		3PT% FT% 2 <sup>nd</sup> FG% 3PT%	4-12 0-0 12-27 4-10	33.3% 0% 44.4% 40.0%
23 25 0 45	Trayce Jackson-Davis Race Thompson Xavier Johnson Parker Stewart	F G	23:53 35:22 30:06 15:32 24:45	0-5 5-11 5-9 1-5 3-7	0-2 0-0 0-2 0-1 3-6	0-0 4-5 1-2 6-6 0-0		1 : 0 : 2 :9 1 :9	2 3 7 7 9 11 5 6 3 3 2 4	1 1 3 2	1 4 4 4 0	0 14 11 8 9	3 0 2 0 0	4 4 0 1 0	0 3 1 1 0	0 4 1 0 0	1 0 0 0	0 6 12 7 2		3PT% FT% 2 <sup>nd</sup> FG% 3PT% FT%	4-12 0-0 12-27 4-10 14-17	33.3% 0% 44.4% 40.0% 82.4%
23 25 0 45 1	Trayce Jackson-Davis Race Thompson Xavier Johnson Parker Stewart Rob Phinisee	F G	23:53 35:22 30:06 15:32 24:45 24:28	0-5 5-11 5-9 1-5 3-7 2-7	0-2 0-0 0-2 0-1 3-6 1-3	0-0 4-5 1-2 6-6 0-0 0-0		1 2 9 2 9 1 9 2 9	2 3 7 7 9 11 5 6 3 3 2 4 1 1	1 1 3 2 2	1 4 4 0	0 14 11 8 9 5	3 0 2 0 0 3	4 4 0 1 0 2	0 3 1 1 0 1	0 4 1 0 0 0	1 0 0 0 0	0 6 12 7 2 6		3PT% FT% 2 <sup>nd</sup> FG% 3PT% FT% GM FG%	4-12 0-0 12-27 4-10 14-17 23-57	33.3% 0% 44.4% 40.0% 82.4% 40.4%
23 25 0 45 1 3	Trayce Jackson-Davis Race Thompson Xavier Johnson Parker Stewart Rob Phinisee Anthony Leal	F G	23:53 35:22 30:06 15:32 24:45 24:28 12:23	0-5 5-11 5-9 1-5 3-7 2-7 1-1	0-2 0-0 0-2 0-1 3-6 1-3 1-1	0-0 4-5 1-2 6-6 0-0 0-0 0-0		1 : 2 : 1 : 2 : 2 : 2 :	2 3 7 7 9 11 5 6 3 3 2 4 1 1 0 0	1 1 3 2 2 1	1 4 4 0 1	0 14 11 8 9 5 3	3 0 2 0 0 3 2	4 4 0 1 0 2 1	0 3 1 1 0 1 1	0 4 1 0 0 0 0 0	1 0 0 0 0 0 0	0 6 12 7 2 6 9		3PT% FT% 2nd FG% 3PT% FT% GM FG% 3PT% FT%	4-12 0-0 12-27 4-10 14-17 23-57 8-22	33.3% 0% 44.4% 40.0% 82.4% 40.4% 36.4% 82.4%
23 25 0 45 1 3 53	Trayce Jackson-Davis Race Thompson Xavier Johnson Parker Stewart Rob Phinisee Anthony Leal Tamar Bates	F G	23:53 35:22 30:06 15:32 24:45 24:28 12:23 24:39	0-5 5-11 5-9 1-5 3-7 2-7 1-1 4-9	0-2 0-0 0-2 0-1 3-6 1-3 1-1 3-7	0-0 4-5 1-2 6-6 0-0 0-0 0-0 2-2		1 : 2 : 1 : 2 : 2 : 2 : 2 : 0 :	2 3 7 7 9 11 5 6 3 3 2 4 1 1 0 0 1 2	1 1 3 2 2 1 0	1 4 4 0 1 0 2	0 14 11 8 9 5 3 13	3 0 2 0 0 3 2 0	4 4 0 1 0 2 1 1 1	0 3 1 1 0 1 1 1 0	0 4 1 0 0 0 0 0 0	1 0 0 0 0 0 0 0 0	0 6 12 7 2 6 9 16		3PT% FT% 2nd FG% 3PT% FT% GM FG% 3PT% FT%	4-12 0-0 12-27 4-10 14-17 23-57 8-22 14-17	33.3% 0% 44.4% 40.0% 82.4% 40.4% 36.4% 82.4%
23 25 0 45 1 3 53 22	Trayce Jackson-Davis Race Thompson Xavier Johnson Parker Stewart Rob Phinisee Anthony Leal Tamar Bates Jordan Geronimo Michael Durr	F G	23:53 35:22 30:06 15:32 24:45 24:28 12:23 24:39 05:32	0-5 5-11 5-9 1-5 3-7 2-7 1-1 4-9 1-2	0-2 0-0 0-2 0-1 3-6 1-3 1-1 3-7 0-0	0-0 4-5 1-2 6-6 0-0 0-0 0-0 2-2 1-2		1 2 9 2 9 1 9 2	2 3 7 7 9 11 5 6 3 3 2 4 1 1 0 0 1 2	1 1 3 2 2 1 0 1	1 4 4 0 1 0 2 1	0 14 11 8 9 5 3 13 3	3 0 2 0 0 3 2 0 0 0	4 4 0 1 0 2 1 1 1 1	0 3 1 1 0 1 1 1 0 0 0	0 4 1 0 0 0 0 0 0 0 0 0	1 0 0 0 0 0 0 0 0 0 0	0 6 12 7 2 6 9 16 4		3PT% FT% 2nd FG% 3PT% FT% GM FG% 3PT% FT%	4-12 0-0 12-27 4-10 14-17 23-57 8-22 14-17	33.3% 0% 44.4% 40.0% 82.4% 40.4% 36.4% 82.4%
23 25 0 45 1 3 53 22 2	Trayce Jackson-Davis Race Thompson Xavier Johnson Parker Stewart Rob Phinisee Anthony Leal Tamar Bates Jordan Geronimo Michael Durr n	F G	23:53 35:22 30:06 15:32 24:45 24:28 12:23 24:39 05:32	0-5 5-11 5-9 1-5 3-7 2-7 1-1 4-9 1-2	0-2 0-0 0-2 0-1 3-6 1-3 1-1 3-7 0-0	0-0 4-5 1-2 6-6 0-0 0-0 0-0 2-2 1-2		1 2 9 2 9 1 9 2 9 1 9 2 1 2 1 0 0 1 0 1 0	2 3 7 7 9 11 5 6 3 3 2 4 1 1 0 0 1 2 1 2	1 1 3 2 2 1 0 1 0	1 4 4 0 1 0 2 1	0 14 11 8 9 5 3 13 3 2 0	3 0 2 0 0 3 2 0 0 0 0 0	4 4 0 1 0 2 1 1 1 1 0	0 3 1 1 0 1 1 1 0 0 0	0 4 1 0 0 0 0 0 0 0 0 0	1 0 0 0 0 0 0 0 0 0 0	0 6 12 7 2 6 9 16 4		3PT% FT% 2nd FG% 3PT% FT% GM FG% 3PT% FT%	4-12 0-0 12-27 4-10 14-17 23-57 8-22 14-17	33.3% 0% 44.4% 40.0% 82.4% 40.4% 36.4% 82.4%
23 25 0 45 1 3 53 22 2 Tear	Trayce Jackson-Davis Race Thompson Xavier Johnson Parker Stewart Rob Phinisee Anthony Leal Tamar Bates Jordan Geronimo Michael Durr n	F G	23:53 35:22 30:06 15:32 24:45 24:28 12:23 24:39 05:32	0-5 5-11 5-9 1-5 3-7 2-7 1-1 4-9 1-2 1-1	0-2 0-0 0-2 0-1 3-6 1-3 1-1 3-7 0-0 0-0	0-0 4-5 1-2 6-6 0-0 0-0 0-0 2-2 1-2 0-0		1 2 9 2 9 1 9 2 9 1 9 2 1 2 1 0 0 1 0 1 0	2 3 7 7 9 11 5 6 3 3 2 4 1 1 0 0 1 2 1 2 2 2	1 1 3 2 2 1 0 1 0	1 4 4 0 1 0 2 1 1	0 14 11 8 9 5 3 13 3 2 0	3 0 2 0 3 2 0 0 0 0 0 0 10	4 4 0 1 0 2 1 1 1 1 0 1 1 5	0 3 1 1 0 1 1 1 0 0 0 0 0 7	0 4 1 0 0 0 0 0 0 0 0 0 5	1 0 0 0 0 0 0 0 0 0 0	0 6 12 7 2 6 9 16 4 3		3PT% FT% 2nd FG% 3PT% FT% GM FG% 3PT% FT%	4-12 0-0 12-27 4-10 14-17 23-57 8-22 14-17	33.3% 0% 44.4% 40.0% 82.4% 40.4% 36.4% 82.4%
23 25 0 45 1 3 53 22 2 Tear	Trayce Jackson-Davis Race Thompson Xavier Johnson Parker Stewart Rob Phinisee Anthony Leal Tamar Bates Jordan Geronimo Michael Durr n Is	F G	23:53 35:22 30:06 15:32 24:45 24:28 12:23 24:39 05:32 03:20	0-5 5-11 5-9 1-5 3-7 2-7 1-1 4-9 1-2 1-1 23-57	0-2 0-0 0-2 0-1 3-6 1-3 1-1 3-7 0-0 0-0 8-22	0-0 4-5 1-2 6-6 0-0 0-0 0-0 2-2 1-2 0-0 14-1		1 2 9 2 9 1 9 2 9 2 9 2 9 2 9 2 9 1	2 3 7 7 9 11 5 6 3 3 2 4 1 1 1 2 1 2 1 2 2 2 13 41	1 1 3 2 2 1 0 1 0 1 2 1 2 1 1 2 1 2 1 1 2 1 2	1 4 4 0 1 0 2 1 1	0 14 11 8 9 5 3 13 3 2 0	3 0 2 0 3 2 0 0 0 0 0 0 10	4 4 0 1 0 2 1 1 1 1 0 1 1 5	0 3 1 1 0 1 1 1 0 0 0 0 0 7	0 4 1 0 0 0 0 0 0 0 0 0 5	1 0 0 0 0 0 0 0 0 0 0	0 6 12 7 2 6 9 16 4 3		3PT% FT% 2nd FG% 3PT% FT% GM FG% 3PT% FT%	4-12 0-0 12-27 4-10 14-17 23-57 8-22 14-17	33.3% 0% 44.4% 40.0% 82.4% 40.4% 36.4% 82.4%
23 25 0 45 1 3 53 22 2 Tear Tota	Trayce Jackson-Davis Race Thompson Parker Stewart Rob Phinisee Anthony Leal Jordan Geronimo Michael Durr n 1 <b>iis</b>	F G G	23:53 35:22 30:06 15:32 24:45 24:28 12:23 24:39 05:32 03:20	0-5 5-11 5-9 1-5 3-7 2-7 1-1 4-9 1-2 1-1 23-57	0-2 0-0 0-2 0-1 3-6 1-3 1-1 3-7 0-0 0-0 8-22	0-0 4-5 1-2 6-6 0-0 0-0 0-0 2-2 1-2 0-0 14-1	() () () () () () () () () () () () () (	1 2 9 2 9 1 9 2 9 2 9 2 9 2 9 2 9 1	2 3 7 7 9 11 5 6 3 3 2 4 1 1 0 0 1 2 1 2 2 2 13 41	1 1 3 2 2 1 0 1 0 1 1 2 1 1 1 2 1 1 1 1 1 1 1	1 4 4 0 1 0 2 1 1 1	0 14 11 8 9 5 3 13 3 2 0 68	3 0 2 0 0 3 2 0 0 0 0 0 0 0 10	4 4 0 1 0 2 1 1 1 1 0 1 1 5	0 3 1 1 0 1 1 0 0 0 0 7 7	0 4 1 0 0 0 0 0 0 0 5 <b>Fou</b>	1 0 0 0 0 0 0 0 0 1 1 1 5::N	0 6 12 7 2 6 9 16 4 3		3PT% FT% 2nd FG% 3PT% FT% GM FG% 3PT% FT%	4-12 0-0 12-27 4-10 14-17 23-57 8-22 14-17	33.3% 0% 44.4% 40.0% 82.4% 40.4% 36.4% 82.4%
23 25 0 45 1 3 53 22 2 Tear Tota	Trayce Jackson-Davis Race Thompson Parker Stewart Rob Phinise Anthony Leal Jordan Geronimo Michael Durr m Michael Durr m Bis NEB 10 (1 <sup>61</sup> 13:	F F G G G	23:53 35:22 30:06 15:32 24:45 24:28 12:23 24:39 05:32 03:20	0-5 5-11 5-9 1-5 3-7 2-7 1-1 4-9 1-2 1-1 23-57 <b>D</b> 9:13)	0-2 0-0 0-2 0-1 3-6 1-3 1-1 3-7 0-0 0-0 8-22 <b>Point</b> <b>Turn</b>	0-0 4-5 1-2 6-6 0-0 0-0 0-0 2-2 1-2 0-0 14-1 14-1	() () () () () () () () () () () () () (	1 2 9 2 9 1 9 2 9 2 9 2 9 2 9 2 9 1	2 3 7 7 9 11 5 6 3 3 2 4 1 1 1 0 0 1 2 2 2 1 2 2 2 3 41 NEB 11	1 1 3 2 2 1 0 1 0 1 2 1 2 1 2 1 2 1 2 1 2 1 2	1 4 4 0 1 0 2 1 1 1	0 14 11 8 9 5 3 13 3 2 0 68	3 0 2 0 0 3 2 0 0 0 0 0 0 0 10	4 4 0 1 0 2 1 1 1 1 1 1 1 5 echr	0 3 1 1 0 1 1 0 0 0 0 7 7	0 4 1 0 0 0 0 0 0 0 5 <b>Fou</b>	1 0 0 0 0 0 0 0 0 1 1 s::N	0 6 12 7 2 6 9 16 4 3		3PT% FT% 2nd FG% 3PT% FT% GM FG% 3PT% FT%	4-12 0-0 12-27 4-10 14-17 23-57 8-22 14-17	33.3% 0% 44.4% 40.0% 82.4% 40.4% 36.4% 82.4%
23 25 0 45 1 3 53 22 2 Tear Tota Bigg	Trayco Jackson-Davis Race Thompson Xavier Johnson Parker Stewart Bob Phinisee Anthony Leal Tamar Bates Jordan Geronimo Michael Durr m Is Is Isoring Run (9(1 <sup>et</sup> 15: I Scoring Run (9(1 <sup>et</sup> 15:	F F G G G 26)	23:53 35:22 30:06 15:32 24:45 24:28 12:23 24:39 05:32 03:20	0-5 5-11 5-9 1-5 3-7 2-7 1-1 4-9 1-2 1-1 23-57 <b>D</b> 9:13)	0-2 0-0 0-2 0-1 3-6 1-3 1-1 3-7 0-0 0-0 8-22 <b>Point</b> <b>Turn</b> Paint	0-00 4-5 1-2 6-6 0-0 0-0 0-0 2-2 1-2 0-0 14-1 14-1 s fro	() () () () () () () () () () () () () (	1 : 2 ! 2 ! 2 ! 2 ! 2 : 2 : 2 : 0 · 1 · 1 · 1 · 1 · 1 · 1 · 1 · 1	2 3 7 7 9 11 5 6 3 3 2 4 1 1 5 0 0 1 2 2 2 2 2 2 2 2 2 3 41 1 1 2 8 <b>NEB</b>	1 1 3 2 2 1 0 1 1 0 1 1 2 1 21 28	1 4 4 0 1 0 2 1 1 1	0 14 11 8 9 5 3 3 13 3 2 0 0 3 68 Peric	3 0 2 0 0 3 2 0 0 0 0 0 0 0 0 0 10 T T	4 4 0 1 0 2 1 1 1 1 1 1 5 echr st 2	0 3 1 1 0 1 1 1 0 0 0 0 0 0 7 7 7 7 7 7 7 7	0 4 1 0 0 0 0 0 0 0 5 <b>Fou</b>	1 0 0 0 0 0 0 0 0 0 1 1 s::N	0 6 12 7 2 6 9 16 4 3		3PT% FT% 2nd FG% 3PT% FT% GM FG% 3PT% FT%	4-12 0-0 12-27 4-10 14-17 23-57 8-22 14-17	33.3% 0% 44.4% 40.0% 82.4% 40.4% 36.4% 82.4%
23 25 0 45 1 3 53 22 2 Tear Tota Bigg Best	Trayce Jackson-Davis Race Thompson Parker Stewart Rob Phinisee Anthony Leal Tamar Bates Jordan Geronimo Michael Durr n is sest lead 10 (1 <sup>41</sup> 15.4 t Scoring Run 9(1 <sup>41</sup> 15.4	F F G G 26) (5) 2	23:53 35:22 30:06 15:32 24:45 24:28 12:23 24:39 05:32 03:20 <b>INI</b> 15 (2 <sup>nd</sup> 8(2 <sup>nd</sup>	0-5 5-11 5-9 1-5 3-7 2-7 1-1 4-9 1-2 1-1 23-57 <b>D</b> 9:13)	0-2 0-0 0-2 0-1 3-6 1-3 1-1 3-7 0-0 0-0 8-22 <b>Point</b> <b>Turn</b> <b>Paint</b> Seco	0-00 4-5 1-2 6-6 0-0 0-0 0-0 2-2 1-2 0-0 14-1 14-1 s fro overs	() () () () () () () () () () () () () (	1 : 2 ! 2 ! 2 ! 2 ! 2 : 2 : 2 : 0 · 1 · 1 · 1 · 1 · 1 · 1 · 1 · 1	2 3 7 7 7 9 111 5 6 3 3 2 4 1 1 1 5 1 2 2 2 2 2 3 41 1 1 2 8 6	1 1 3 2 2 1 0 1 0 1 0 1 1 2 1 21 28 6	1 4 4 0 1 0 2 1 1 1	0 14 11 8 9 5 3 13 3 2 0 68	3 0 2 0 0 3 2 0 0 0 0 0 0 0 0 0 10 T T	4 4 0 1 0 2 1 1 1 1 1 1 5 echr st 2	0 3 1 1 0 1 1 1 0 0 0 0 0 7 nical	0 4 1 0 0 0 0 0 0 5 <b>Fou</b>	1 0 0 0 0 0 0 0 0 0 1 1 s::N	0 6 12 7 2 6 9 16 4 3		3PT% FT% 2nd FG% 3PT% FT% GM FG% 3PT% FT%	4-12 0-0 12-27 4-10 14-17 23-57 8-22 14-17	33.3% 0% 44.4% 40.0% 82.4% 40.4% 36.4% 82.4%
23 25 0 45 1 3 53 22 2 Tear Tota Bigg Best Lead	Trayco Jackson-Davis Race Thompson Xavier Johnson Parker Stewart Bob Phinisee Anthony Leal Tamar Bates Jordan Geronimo Michael Durr m Is Is Isoring Run (9(1 <sup>et</sup> 15: I Scoring Run (9(1 <sup>et</sup> 15:	F F G G G 26)	23:53 35:22 30:06 15:32 24:45 24:28 12:23 24:39 05:32 03:20 <b>INI</b> 15 (2 <sup>nd</sup> 8(2 <sup>nd</sup>	0-5 5-11 5-9 1-5 3-7 2-7 1-1 4-9 1-2 1-1 23-57 <b>D</b> 9:13) 9:13)	0-2 0-0 0-2 0-1 3-6 1-3 1-1 3-7 0-0 0-0 8-22 <b>Point</b> <b>Turn</b> Paint	0-00 4-5 1-2 6-6 0-0 0-0 0-0 2-2 1-2 0-0 14-1 14-1 14-1 14-1 Brea	() () () () () () () () () () () () () (	1 : 2 ! 2 ! 2 ! 2 ! 2 : 2 : 2 : 0 · 1 · 1 · 1 · 1 · 1 · 1 · 1 · 1	2 3 7 7 9 11 5 6 3 3 2 4 1 1 5 0 0 1 2 2 2 2 2 2 2 2 2 3 41 1 1 2 8 <b>NEB</b>	1 1 3 2 2 1 0 1 1 0 1 1 2 1 21 28	1 4 4 0 1 0 2 1 1 1	0 14 11 8 9 5 3 3 13 3 2 0 0 3 68 Peric	3 0 2 0 0 3 2 2 0 0 0 0 0 0 0 0 0 10 T T 11 3 2 2 2 0 0 0 0 10 10 10 10 10 10 10 10 10 10 1	4 4 0 1 0 2 1 1 1 1 0 1 1 5 echr <b>Peri</b> 2	0 3 1 1 0 1 1 1 0 0 0 0 0 0 7 7 7 7 7 7 7 7	0 4 1 0 0 0 0 0 0 0 5 <b>Fou</b>	1 0 0 0 0 0 0 0 0 1 1 s::N 1 5	0 6 12 7 2 6 9 16 4 3		3PT% FT% 2nd FG% 3PT% FT% GM FG% 3PT% FT%	4-12 0-0 12-27 4-10 14-17 23-57 8-22 14-17	33.3% 0% 44.4% 40.0% 82.4% 40.4% 36.4% 82.4%

NC	-						Mic	chig 21 Pin	an a	t Ne Bank	Arena	re - Fii <b>aska</b> a, Linci n					0	alala. [	Joh Dik	w. Kolik I	Attenda	
Aichi	igan - 102		Re	cord: 6-	-3 (1-0)												0	uiais. r	100 Hill	oy, rodul r	dilible, No	o Ruenen
				FG	3P	FT	Rel	bou	nds	Fou	ıls	тр	AS	то	ст	Blo	cks	+/-			ng By Pe	eriod
NO.	Name		Min	M-A	M-A	M-A	OR	DR		PF			-	-	51	BS	BA		1 <sup>st</sup>	FG%	18-36	50.09
23	Brandon John			6-9	2-3	6-7	1	4	5	3	5	20	0	2	1	0	1	12		3PT%	9-22	40.9%
1	Hunter Dickin			7-14	1-3	0-0	6	6	12	2	3	15	3	2	0	1	2	17		FT%	6-6	1009
12				1-5	1-3	0-0	2	3	5	2	3	3	8	0	3	1	0	25	2nd	FG%	21-40	52.5%
22				6-9	4-7	0-0	0	6	6	2	0	16	3	3	2	0	0	22		3PT%	6-10	60.09
~~	Eli Brooks	G		3-10	2-8	2-2	1	2	3	1	2	10	2	0	0	0	0	25		FT%	3-6	50%
5	Terrance Willi		21:52	9-12	3-3	1-1	2	3	5	0	1	22	3	1	0	0	0	34	GM	FG%	39-76	51.39
10	Frankie Collin	s	14:58	1-4	0-1	0-2	0	2	2	3	1	2	3	0	0	0	0	10		3PT%	15-32	46.99
3	Zeb Jackson		15:07	2-4	1-3	0-0	0	5	5	2	0	5	1	2	0	0	0	18		FT%	9-12	75.09
2	Kobe Bufkin		10:24	2-5	1-1	0-0	1	5	6	1	0	5	1	2	1	0	0	5		Dead I	Ball Rebo	unds: 1
	Jaron Faulds		06:36	2-4	0-0	0-0	1	0	1	2	0	4	0	0	0	0	0	7				
13	lan Burns		01:28	0-0	0-0	0-0	0	0	0	0	0	0	1	0	0	0	0	2				
Tear	m						1	3	4			0		0								
Tota	als			39-76	15-32	9-12	15	39	54	18	15	102	25	12	7	2	3	35				
													Те	chni	cal	Foul	s::N					
lebra	aska - 67		Re	cord: 5-	-5 (0-2) 3P	FT	Rel	bou	nds	Fo	JIS			-		Foul	_	ONE	_	Shootir	ng By Pe	eriod
	aska - 67 . Name		Re Min			FT M-A		bou DR		Fo		тр		chni TO			_			Shootir FG%	1 <b>g By Pe</b> 13-37	
	Name	F	Min	FG	3P							<b>TP</b>		-		Blo	cks	ONE	1 <sup>st</sup>			35.1
NO. 11	Name		Min 20:17	FG M-A	3P M-A	M-A	OR	DR	тот	PF	FD		AS	то	ST	Blo BS	CKS BA	2NE	1 <sup>st</sup>	FG%	13-37	35.1 16.7
NO. 11	Name Lat Mayen	er F	Min 20:17 18:14	FG M-A 1-5	3P M-A 1-5	M-A 1-2	OR 1	DR 2	тот 3	PF 2	FD 2	4	<b>AS</b> 0	<b>TO</b>	<b>ST</b> 0	Blo BS	CKS BA 0	+/- -14	1 <sup>st</sup>	FG% 3PT%	13-37 3-18	35.1 16.7 100
NO. 11 13	Name Lat Mayen Derrick Walke	er F Jr. G	Min 20:17 18:14 29:50	FG M-A 1-5 0-0	3P M-A 1-5 0-0	M-A 1-2 1-2	OR 1 1	DR 2 3	тот 3 4	PF 2 2	FD 2 1	4	<b>AS</b> 0	<b>TO</b> 1 0	<b>ST</b> 0	Blo BS 1	Cks BA 0 0	+/- -14 -13	1 <sup>st</sup> 2 <sup>nd</sup>	FG% 3PT% FT%	13-37 3-18 3-3	35.1 16.7 100 28.6
NO. 11 13 1 5	Name Lat Mayen Derrick Walke Alonzo Verge	er F Jr. G vens G	Min 20:17 18:14 29:50 27:05	FG M-A 1-5 0-0 12-21	3P M-A 1-5 0-0 1-3	M-A 1-2 1-2 6-6	OR 1 1 2	DR 2 3 6	тот 3 4 8	PF 2 2 2	FD 2 1 6	4 1 31	AS 0 3	<b>TO</b> 1 0 4	<b>ST</b> 0 0	Blo BS 1 1 0	<b>Cks</b> BA 0 0	+/- -14 -13 -22	1 <sup>st</sup> 2 <sup>nd</sup>	FG% 3PT% FT% FG%	13-37 3-18 3-3 10-35	35.1° 16.7° 100° 28.6° 11.8°
NO. 11 13 1 5	Name Lat Mayen Derrick Walke Alonzo Verge Bryce McGow	er F Jr. G vens G	Min 20:17 18:14 29:50 27:05	FG M-A 1-5 0-0 12-21 2-9	3P M-A 1-5 0-0 1-3 0-4	M-A 1-2 1-2 6-6 4-5	OR 1 2 2	DR 2 3 6 4	тот 3 4 8 6	PF 2 2 2 0	FD 2 1 6 4	4 1 31 8	AS 0 0 3 1	<b>TO</b> 1 0 4 0	ST 0 0 0	Blo BS 1 1 0 0	cks BA 0 0 1	+/- -14 -13 -22 -23	1 <sup>st</sup> 2 <sup>nd</sup>	FG% 3PT% FT% FG% 3PT%	13-37 3-18 3-3 10-35 2-17	35.1° 16.7° 100° 28.6° 11.8° 72.2°
NO. 11 13 1 5 30	Name Lat Mayen Derrick Walke Alonzo Verge Bryce McGow Keisei Tomina	er F Jr. G vens G aga G	Min 20:17 18:14 29:50 27:05 33:24	FG M-A 1-5 0-0 12-21 2-9 4-14	3P M-A 1-5 0-0 1-3 0-4 3-11	M-A 1-2 6-6 4-5 0-0	OR 1 1 2 2 0	DR 2 3 6 4 3	TOT 3 4 8 6 3	PF 2 2 2 0 0	FD 2 1 6 4 0	4 1 31 8 11	AS 0 0 3 1 1	<b>TO</b> 1 0 4 0 0	ST 0 0 0 0	Blo BS 1 1 0 0 0	<b>cks</b> <b>BA</b> 0 0 1 1 0	+/- -14 -13 -22 -23 -25	1 <sup>st</sup> 2 <sup>nd</sup> GM	FG% 3PT% FT% FG% 3PT% FT%	13-37 3-18 3-3 10-35 2-17 13-18	35.1 16.7 100 28.6 11.8 72.2 31.9
NO. 11 13 1 5 30 0	Name Lat Mayen Derrick Walke Alonzo Verge Bryce McGow Keisei Tomina C.J. Wilcher	er F Jr. G vens G aga G	Min 20:17 18:14 29:50 27:05 33:24 18:09	FG M-A 1-5 0-0 12-21 2-9 4-14 1-8	3P M-A 1-5 0-0 1-3 0-4 3-11 0-5	M-A 1-2 6-6 4-5 0-0 0-0	OR 1 1 2 2 0 0	DR 2 3 6 4 3 2	TOT 3 4 8 6 3 2	PF 2 2 0 0 1	FD 2 1 6 4 0	4 1 31 8 11 2	AS 0 0 3 1 1 0	<b>TO</b> 1 0 4 0 0 0	ST 0 0 0 0 0 1	Blo BS 1 1 0 0 0 0	<b>cks</b> <b>BA</b> 0 0 1 1 0 0	+/- -14 -13 -22 -23 -25 -20	1 <sup>st</sup> 2 <sup>nd</sup> GM	FG% 3PT% FT% FG% 3PT% FT% FG%	13-37 3-18 3-3 10-35 2-17 13-18 23-72	35.19 16.79 28.69 11.89 72.29 31.99 14.39
NO. 11 13 1 5 30 0 35 32	Name Lat Mayen Derrick Walke Alonzo Verge Bryce McGov Keisei Tomina C.J. Wilcher Eduardo Andr	er F Jr. G vens G aga G re lenbach	Min 20:17 18:14 29:50 27:05 33:24 18:09 11:56	FG M-A 1-5 0-0 12-21 2-9 4-14 1-8 0-0	3P M-A 1-5 0-0 1-3 0-4 3-11 0-5 0-0	M-A 1-2 6-6 4-5 0-0 0-0 4-6	OR 1 2 2 0 0 4	DR 2 3 6 4 3 2 2	TOT 3 4 8 6 3 2 6	PF 2 2 2 0 0 1 5 1 0	FD 2 1 6 4 0 0 3	4 1 31 8 11 2 4 4 4 0	AS 0 0 3 1 1 0 0	TO 1 0 4 0 0 0 2	ST 0 0 0 0 1 1	Blo BS 1 1 0 0 0 0 1	<b>cks</b> <b>BA</b> 0 0 1 1 1 0 0 0	+/- -14 -13 -22 -23 -25 -20 -13	1 <sup>st</sup> 2 <sup>nd</sup> GM	FG% 3PT% FT% 3PT% FT% FG% 3PT% FT%	13-37 3-18 3-3 10-35 2-17 13-18 23-72 5-35	35.1° 16.7° 28.6° 11.8° 72.2° 31.9° 14.3° 76.2°
NO. 11 13 1 5 30 0 35 32	Name Lat Mayen Derrick Walke Alonzo Verge Bryce McGow Keisei Tomina C.J. Wilcher Eduardo Andr Wilhelm Breid	er F Jr. G wens G aga G re lenbach r	Min 20:17 18:14 29:50 27:05 33:24 18:09 11:56 14:18	FG M-A 1-5 0-0 12-21 2-9 4-14 1-8 0-0 2-7	3P M-A 1-5 0-0 1-3 0-4 3-11 0-5 0-0 0-2	M-A 1-2 6-6 4-5 0-0 0-0 4-6 0-0	OR 1 2 2 0 4 3	DR 2 3 6 4 3 2 2 2 1	TOT 3 4 8 6 3 2 6 4	PF 2 2 2 0 0 1 5 1	FD 2 1 6 4 0 0 3 2	4 1 31 8 11 2 4 4	AS 0 0 3 1 1 0 0 0	TO 1 0 4 0 0 0 2 1	ST 0 0 0 0 1 1 2	Blo BS 1 1 0 0 0 0 1 0	cks BA 0 0 1 1 1 0 0 0 0 0	+/- -14 -13 -22 -23 -25 -20 -13 -14	1 <sup>st</sup> 2 <sup>nd</sup> GM	FG% 3PT% FT% 3PT% FT% FG% 3PT% FT%	13-37 3-18 3-3 10-35 2-17 13-18 23-72 5-35 16-21	35.1° 16.7° 28.6° 11.8° 72.2° 31.9° 14.3° 76.2°
NO. 11 13 1 5 30 0 35 32 10 23	Name Lat Mayen Derrick Walke Alonzo Verge Bryce McGow Keisei Tomina C.J. Wilcher Eduardo Andr Wilhelm Breid Kobe Webste	er F Jr. G wens G aga G re lenbach r s	Min 20:17 18:14 29:50 27:05 33:24 18:09 11:56 14:18 11:47	FG M-A 1-5 0-0 12-21 2-9 4-14 1-8 0-0 2-7 0-5	3P M-A 1-5 0-0 1-3 0-4 3-11 0-5 0-0 0-2 0-2 0-4	M-A 1-2 6-6 4-5 0-0 0-0 4-6 0-0 0-0 0-0	OR 1 2 2 0 0 4 3 0	DR 2 3 6 4 3 2 2 2 1 0	TOT 3 4 8 6 3 2 6 4 0	PF 2 2 2 0 0 1 5 1 0	FD 2 1 6 4 0 0 3 2 0	4 1 31 8 11 2 4 4 4 0	AS 0 0 3 1 1 0 0 0 0 0	TO 1 0 4 0 0 2 1 0	ST 0 0 0 0 0 0 1 1 1 2 0	Blo BS 1 1 0 0 0 0 0 1 0 0 0	<b>cks</b> <b>BA</b> 0 0 1 1 1 0 0 0 0 0 0 0	+/- -14 -13 -22 -23 -25 -20 -13 -14 -20	1 <sup>st</sup> 2 <sup>nd</sup> GM	FG% 3PT% FT% 3PT% FT% FG% 3PT% FT%	13-37 3-18 3-3 10-35 2-17 13-18 23-72 5-35 16-21	35.1° 16.7° 28.6° 11.8° 72.2° 31.9° 14.3° 76.2°
NO. 11 13 1 5 30 0 35 32 10 23	Name Lat Mayen Derrick Walke Alonzo Verge Bryce McGow Keisei Tomina C.J. Wilcher Eduardo Andr Wilhelm Breid Kobe Webste Keon Edward	er F Jr. G vens G aga G re lenbach r s v	Min 20:17 18:14 29:50 27:05 33:24 18:09 11:56 14:18 11:47 10:14	FG M-A 1-5 0-0 12-21 2-9 4-14 1-8 0-0 2-7 0-5 1-3	3P M-A 1-5 0-0 1-3 0-4 3-11 0-5 0-0 0-2 0-4 0-1	M-A 1-2 6-6 4-5 0-0 0-0 4-6 0-0 0-0 0-0 0-0	OR 1 1 2 0 0 4 3 0 0 0	DR 2 3 6 4 3 2 2 1 0 0	TOT 3 4 8 6 3 2 6 4 0 0	PF 2 2 2 0 0 1 5 1 0 2	FD 2 1 6 4 0 0 3 2 0 0 0 0	4 1 31 8 11 2 4 4 0 2	AS 0 0 3 1 1 0 0 0 0 0 0	TO 1 0 4 0 0 0 2 1 0 1	ST 0 0 0 0 0 0 1 1 2 0 0	Blo BS 1 1 0 0 0 0 0 1 0 0 0 0 0 0 0 0 0 0 0	Cks BA 0 0 1 1 1 0 0 0 0 0 0 0 0 0	+/- -14 -13 -22 -23 -25 -20 -13 -14 -20 -7	1 <sup>st</sup> 2 <sup>nd</sup> GM	FG% 3PT% FT% 3PT% FT% FG% 3PT% FT%	13-37 3-18 3-3 10-35 2-17 13-18 23-72 5-35 16-21	35.19 16.79 1009 28.69 11.89 72.29 31.99 14.39 76.29
NO. 11 13 1 5 30 0 35 32 10 23 15	Name Lat Mayen Derrick Walke Alorzo Verge Bryce McGow Keisei Tomine C.J. Wilcher Eduardo Andr Wilhelm Breid Kobe Webste Keon Edward Chris McGrav Jackson Cror	er F Jr. G vens G aga G re lenbach r s v	Min 20:17 18:14 29:50 27:05 33:24 18:09 11:56 14:18 11:47 10:14 03:18	FG M-A 1-5 0-0 12-21 2-9 4-14 1-8 0-0 2-7 0-5 1-3 0-0	3P M-A 1-5 0-0 1-3 0-4 3-11 0-5 0-0 0-2 0-4 0-1 0-0 1-3 0-0 0-2 0-4 0-1 0-0 0-2 0-4 0-1 0-0 0-0 0-0 0-0 0-0 0-0 0-0	M-A 1-2 6-6 4-5 0-0 0-0 4-6 0-0 0-0 0-0 0-0 0-0 0-0	OR 1 2 0 0 4 3 0 0 0 0 0 0	DR 2 3 6 4 3 2 2 1 0 0 0	TOT 3 4 8 6 3 2 6 4 0 0 0	PF 2 2 2 0 0 1 5 1 0 2 0 0 0 0 0 0 0 0 0 0 0 0 0 0 0 0 0	FD 2 1 6 4 0 0 3 2 0 0 0 0 0 0	4 1 31 8 11 2 4 4 0 2 0	AS 0 0 3 1 1 0 0 0 0 0 0 0 1	TO 1 0 4 0 0 2 1 0 1 0 1 0	ST 0 0 0 0 0 0 0 1 1 2 0 0 0 0	Blo BS 1 1 0 0 0 0 1 0 0 0 0 0 0 0 0 0 0	cks         BA           0         0           1         1           0         0           0         0           0         0           0         0           0         0           0         0           0         0           0         0           0         0           0         0           0         0	+/- -14 -13 -22 -23 -22 -23 -13 -14 -20 -7 -2	1 <sup>st</sup> 2 <sup>nd</sup> GM	FG% 3PT% FT% 3PT% FT% FG% 3PT% FT%	13-37 3-18 3-3 10-35 2-17 13-18 23-72 5-35 16-21	35.19 16.79 1009 28.69 11.89 72.29 31.99 14.39 76.29
NO. 11 13 1 5 30 0 35 32 10 23 15 4	Name Lat Mayen Derrick Walke Alonzo Verge Bryce McGow Keisei Tominz C.J. Wilcher Eduardo Andr Wilhelm Breid Kobe Webste Keon Edward Chris McGrav Jackson Crom	er F Jr. G vens G aga G re lenbach r s v	Min 20:17 18:14 29:50 27:05 33:24 18:09 11:56 14:18 11:47 10:14 03:18	FG M-A 1-5 0-0 12-21 2-9 4-14 1-8 0-0 2-7 0-5 1-3 0-0	3P M-A 1-5 0-0 1-3 0-4 3-11 0-5 0-0 0-2 0-4 0-1 0-0 0-0 0-0 0-0	M-A 1-2 6-6 4-5 0-0 0-0 4-6 0-0 0-0 0-0 0-0 0-0 0-0	0R 1 1 2 2 0 0 4 3 0 0 0 0 0 0 1 1 1 2 2 0 0 0 1 1 1 2 2 0 0 0 1 1 1 2 1 1 2 0 0 0 0 1 1 1 1 2 1 1 1 2 0 0 0 0 1 1 1 1 1 2 1 1 1 1 1 1 1 1 1 1 1 1 1	DR 2 3 6 4 3 2 2 1 0 0 0 0 0	TOT 3 4 8 6 3 2 6 4 0 0 0 0 0	PF 2 2 2 0 0 1 5 1 0 2 0 0 0 0 0 0 0 0 0 0 0 0 0 0 0 0 0	FD 2 1 6 4 0 0 3 2 0 0 0 0 0 0	4 1 31 8 11 2 4 4 0 2 0 0 0	AS 0 0 3 1 1 0 0 0 0 0 0 0 1	TO 1 0 4 0 0 0 2 1 0 1 0 1 0 0 0 0 0 0 0 0 0 0 0 0 0	ST 0 0 0 0 0 0 0 1 1 2 0 0 0 0	Blo BS 1 1 0 0 0 0 1 0 0 0 0 0 0 0 0 0 0	cks         BA           0         0           1         1           0         0           0         0           0         0           0         0           0         0           0         0           0         0           0         0           0         0           0         0           0         0	+/- -14 -13 -22 -23 -22 -23 -13 -14 -20 -7 -2	1 <sup>st</sup> 2 <sup>nd</sup> GM	FG% 3PT% FT% 3PT% FT% FG% 3PT% FT%	13-37 3-18 3-3 10-35 2-17 13-18 23-72 5-35 16-21	35.19 16.79 1009 28.69 11.89 72.29 31.99 14.39 76.29
NO. 11 13 1 5 30 0 35 32 10 23 15 4 Tear	Name Lat Mayen Derrick Walke Alonzo Verge Bryce McGow Keisei Tominz C.J. Wilcher Eduardo Andr Wilhelm Breid Kobe Webste Keon Edward Chris McGrav Jackson Crom	er F Jr. G vens G aga G re lenbach r s v	Min 20:17 18:14 29:50 27:05 33:24 18:09 11:56 14:18 11:47 10:14 03:18	FG M-A 1-5 0-0 12-21 2-9 4-14 1-8 0-0 2-7 0-5 1-3 0-0 0-0 0-0	3P M-A 1-5 0-0 1-3 0-4 3-11 0-5 0-0 0-2 0-4 0-1 0-0 0-0 0-0 0-0	M-A 1-2 6-6 4-5 0-0 0-0 4-6 0-0 0-0 0-0 0-0 0-0 0-0 0-0 0	0R 1 1 2 2 0 0 4 3 0 0 0 0 0 0 1 1 1 2 2 0 0 0 1 1 1 2 2 0 0 0 1 1 1 2 1 1 2 0 0 0 0 1 1 1 1 2 1 1 1 2 0 0 0 0 1 1 1 1 1 2 1 1 1 1 1 1 1 1 1 1 1 1 1	DR 2 3 6 4 3 2 2 2 1 0 0 0 0 0 1	TOT 3 4 8 6 3 2 6 4 0 0 0 0 2	PF 2 2 2 0 0 1 5 1 0 2 0 0 0 0 0 0 0 0 0 0 0 0 0 0 0 0 0	FD 2 1 6 4 0 0 3 2 0 0 0 0 0 0 0	4 1 31 8 11 2 4 4 0 2 0 0 0 0	AS 0 3 1 1 0 0 0 0 0 0 1 0 0 0 6	TO 1 0 4 0 0 2 1 0 1 0 0 0 9	ST 0 0 0 0 0 0 1 1 2 0 0 0 0 0 0 0 0	Blo BS 1 1 0 0 0 0 0 0 0 0 0 0 0 0 0	cks         BA           0         0           1         1           0         0           0         0           0         0           0         0           0         0           0         0           0         0           0         0           0         0           0         0           0         0	+/- -14 -13 -22 -23 -22 -20 -13 -14 -20 -7 -2 -2 -2 -35	1 <sup>st</sup> 2 <sup>nd</sup> GM	FG% 3PT% FT% 3PT% FT% FG% 3PT% FT%	13-37 3-18 3-3 10-35 2-17 13-18 23-72 5-35 16-21	35.19 16.79 1009 28.69 11.89 72.29 31.99 14.39 76.29
NO. 11 13 1 5 30 0 35 32 10 23 15 4 Tear Tota	Name Lat Mayen Derrick Walke Alonzo Verge Bryce McGow Keisei Tomine C.J. Wilcher Eduardo Andr Wilhelm Breidi Kobe Webste Keon Edwardt Chris McGrav Jackson Cror n	er F Jr. G vens G aga G e lenbach r s w w nin <b>MICH</b>	Min 20:17 18:14 29:50 27:05 33:24 18:09 11:56 14:18 11:47 10:14 03:18 01:28	FG M-A 1-5 0-0 12-21 2-9 4-14 1-8 0-0 2-7 0-5 1-3 0-0 0-0 23-72 3	3P M-A 1-5 0-0 1-3 0-4 3-11 0-5 0-0 0-2 0-4 0-1 0-0 0-0 0-0 0-0	M-A 1-2 1-2 6-6 4-5 0-0 0-0 4-6 0-0 0-0 0-0 0-0 0-0 0-0 0-0 0	OR 1 1 2 2 0 0 4 3 0 0 0 0 0 0 1 14	DR 2 3 6 4 3 2 2 2 1 0 0 0 0 0 0 1 24	TOT 3 4 8 6 3 2 6 4 0 0 0 0 2	PF 2 2 2 0 0 1 5 1 0 2 0 1 5 1 1 5 1 0 2 0 1 5 1 5 1 0 2 0 1 5 1 5 1 0 2 0 0 1 5 1 5 1 0 2 0 0 1 5 1 5 1 0 2 0 0 1 5 1 5 1 0 2 0 0 1 5 1 5 1 0 2 0 0 1 5 1 5 1 0 2 0 1 5 1 5 1 0 2 1 5 1 0 2 1 5 1 1 1 1 5 1	FD 2 1 6 4 0 0 3 2 0 0 0 0 18	4 1 31 8 11 2 4 4 0 2 0 0 0 0 0 67	AS 0 0 3 1 1 0 0 0 0 0 0 1 0 0 0 1 0 0 0 1 1 0 0 0 0 0 0 0 0 0 0 0 0 0	TO 1 0 4 0 0 2 1 0 1 0 0 0 9 chni	ST 0 0 0 0 0 0 0 1 1 2 0 0 0 0 0 0 0 0 4 4	Blo BS 1 1 0 0 0 0 0 0 0 0 0 0 0 0 0 0 0 5 Foul	cks BA 0 0 1 1 1 0 0 0 0 0 0 0 0 0 0 0 0 0 0	+/- -14 -13 -22 -23 -22 -20 -13 -14 -20 -7 -2 -2 -2 -35	1 <sup>st</sup> 2 <sup>nd</sup> GM	FG% 3PT% FT% 3PT% FT% FG% 3PT% FT%	13-37 3-18 3-3 10-35 2-17 13-18 23-72 5-35 16-21	35.19 16.79 1009 28.69 11.89 72.29 31.99 14.39 76.29
NO. 11 13 1 5 30 0 35 32 10 23 15 4 Tear Tota	Name Lat Mayen Derrick Walke Alonzo Verge Bryce McGow Keisei Tominz C.J. Wilcher Eduardo Andr Wilhelm Breid Kobe Webste Keon Edward Chris McGrav Jackson Crom	er F Jr. G vens G aga G e lenbach r s s v v	Min 20:17 18:14 29:50 27:05 33:24 18:09 11:56 14:18 11:47 10:14 03:18 01:28	FG M-A 1-5 0-0 12-21 2-9 4-14 1-8 0-0 2-7 0-5 1-3 0-0 0-0 23-72 23-72	3P M-A 1-5 0-0 1-3 0-4 3-11 0-5 0-0 0-2 0-4 0-1 0-0 0-0 0-2 0-4 0-1 0-0 0-0 5-35	M-A 1-2 1-2 6-6 4-5 0-0 0-0 0-0 0-0 0-0 0-0 0-0 0	OR 1 1 2 2 0 0 4 3 0 0 0 0 0 0 1 14	DR 2 3 6 4 3 2 2 2 1 0 0 0 0 0 0 1 24	TOT 3 4 8 6 3 2 6 4 0 0 0 0 0 2 38 H NI	PF 2 2 2 0 0 1 5 1 0 2 0 1 5 1 1 5 1 0 2 0 1 5 1 5 1 0 2 0 1 5 1 5 1 0 2 0 0 1 5 1 5 1 0 2 0 0 1 5 1 5 1 0 2 0 0 1 5 1 5 1 0 2 0 0 1 5 1 5 1 0 2 0 0 1 5 1 5 1 0 2 0 1 5 1 5 1 0 2 1 5 1 0 2 1 5 1 1 1 1 5 1	FD 2 1 6 4 0 0 3 2 0 0 0 0 18	4 1 31 8 11 2 4 4 0 2 0 0 0 0	AS 0 0 3 1 1 0 0 0 0 0 1 0 6 Te by F	TO 1 0 4 0 0 2 1 0 1 0 0 0 9 chni Perio	ST 0 0 0 0 0 0 1 1 2 0 0 0 0 0 0 0 0 4 ical	Blo BS 1 1 0 0 0 0 0 0 0 0 0 0 0 0 0	cks         BA           0         0           1         1           0         0           0         0           0         0           0         0           0         0           0         0           0         0           0         0           0         0           0         0           0         0           0         0           0         0           0         0           0         0           0         0           0         0	+/- -14 -13 -22 -23 -22 -20 -13 -14 -20 -7 -2 -2 -2 -35	1 <sup>st</sup> 2 <sup>nd</sup> GM	FG% 3PT% FT% 3PT% FT% FG% 3PT% FT%	13-37 3-18 3-3 10-35 2-17 13-18 23-72 5-35 16-21	35.19 16.79 1009 28.69 11.89 72.29 31.99 14.39 76.29
NO. 11 13 1 5 30 0 35 32 10 23 15 4 Tear Tota Bigg	Name Lat Mayen Derrick Walke Alonzo Verge Bryce McGow Keisei Tomine C.J. Wilcher Eduardo Andr Wilhelm Breidi Kobe Webste Keon Edwardt Chris McGrav Jackson Cror n	er F Jr. G vens G aga G re leibbach r s w nin <b>MICH</b> 35 (2 <sup>nd</sup> 1:41)	Min 20:17 18:14 29:50 27:05 33:24 18:09 11:56 14:18 11:47 10:14 03:18 01:28	FG M·A 1-5 0-0 12-21 2-9 4-14 1-8 0-0 2-7 0-5 1-3 0-0 0-0 23-72 23-72 8 0:00)	3P M-A 1-5 0-0 1-3 0-4 3-11 0-5 0-0 0-2 0-4 0-1 0-0 0-0 0-0 5-35	M-A 1-2 1-2 6-6 4-5 0-0 0-0 0-0 0-0 0-0 0-0 0-0 0	OR 1 1 2 2 0 0 4 3 0 0 0 0 0 0 1 14	DR 2 3 6 4 3 2 2 1 0 0 0 0 1 24 MIC	TOT 3 4 8 6 3 2 6 4 0 0 0 0 2 38 H NI	PF 2 2 2 2 0 0 1 5 1 0 2 0 1 5 1 5 1 0 2 0 1 5 EB	FD 2 1 6 4 0 0 3 2 0 0 0 0 0 18	4 1 31 8 11 2 4 4 0 2 0 0 0 0 67	AS 0 0 1 1 0 0 0 0 0 1 0 0 1 0 0 1 0 0 1 5 Te by F 1s	TO 1 0 4 0 0 2 1 0 0 2 1 0 0 0 9 chni Perio	ST 0 0 0 0 0 1 1 2 0 0 0 0 0 0 0 0 0 1 1 2 0 0 0 0 0 0 0 0 0 0 0 0 0	Blo BS 1 1 0 0 0 0 0 0 0 0 0 0 0 0 0	cks         BA           0         0           1         1           0         0	+/- -14 -13 -22 -23 -22 -20 -13 -14 -20 -7 -2 -2 -2 -35	1 <sup>st</sup> 2 <sup>nd</sup> GM	FG% 3PT% FT% 3PT% FT% FG% 3PT% FT%	13-37 3-18 3-3 10-35 2-17 13-18 23-72 5-35 16-21	35.19 16.79 1009 28.69 11.89 72.29 31.99 14.39 76.29
NO. 11 13 1 5 30 0 35 32 10 23 15 4 Tear Tota Bigg	Name Derrick Walke Alorzo Verge Bryce McGow Keisei Tomina C.J. Wilcher Eduardo And Wilhelm Breid Kobe Webste Keon Edward Chris McGrau Jackson Cror m is gest lead	er F Jr. G vens G aga G re leibbach r s w nin <b>MICH</b> 35 (2 <sup>nd</sup> 1:41)	Min 20:17 18:14 29:50 33:24 18:09 11:56 14:18 11:47 10:14 03:18 01:28 NEI 0.(1 <sup>st</sup> 20 5.(1 <sup>st</sup> 12)	FG M-A 1-5 0-0 12-21 2-9 4-14 1-8 0-0 2-7 0-5 1-3 0-0 0-0 23-72 3 0:00) 23-72 3 0:00) 0:55 0:00 0	3P M-A 1-5 0-0 1-3 0-4 3-11 0-5 0-0 0-2 0-4 0-1 0-0 0-0 5-35 Points Turno	M-A           1-2           1-2           6-6           4-5           0-0	OR 1 1 2 2 0 0 4 3 0 0 0 0 0 0 1 14 14	DR 2 3 6 4 3 2 2 1 0 0 0 0 0 1 24 MIC	TOT 3 4 8 6 3 2 6 4 0 0 0 0 2 38 H NI	PF 2 2 2 2 0 0 1 5 1 0 2 0 0 15 5 15 6 8	FD 2 1 6 4 0 0 3 2 0 0 0 0 0 18	4 1 31 8 11 2 4 4 0 2 0 0 0 0 0 67	AS 0 0 1 1 0 0 0 0 0 1 0 0 1 0 0 1 0 0 1 5 Te by F 1s	TO 1 0 4 0 0 2 1 0 0 2 1 0 0 0 9 chni Perio	ST 0 0 0 0 0 0 1 1 2 0 0 0 0 0 0 0 0 4 ical	Blo BS 1 1 0 0 0 0 0 0 0 0 0 0 0 0 0	cks         BA           0         0           1         1           0         0	+/- -14 -13 -22 -23 -22 -20 -13 -14 -20 -7 -2 -2 -2 -35	1 <sup>st</sup> 2 <sup>nd</sup> GM	FG% 3PT% FT% 3PT% FT% FG% 3PT% FT%	13-37 3-18 3-3 10-35 2-17 13-18 23-72 5-35 16-21	35.19 16.79 1009 28.69 11.89 72.29 31.99 14.39 76.29
NO. 11 13 1 5 30 0 35 32 10 23 15 4 Tear Tota Bigg Best Leac	Name Lat Mayen Derrick Walka Alorzo Verge Bryce McGov Keisel Tomina C.J. Wilcher Eduardo Andr Wilhelm Breid Kobe Webste Keon Edward Chris McGray Jackson Cror m Is sest lead	ar         F           Jr.         G           vens         G           gga         G           enebach         r           s         w           nin         35 (2 <sup>nd</sup> 1.41)           8(1 <sup>st</sup> 7.21)         8(1 <sup>st</sup> 7.21)	Min 20:17 18:14 29:50 33:24 18:09 11:56 14:18 11:47 10:14 03:18 01:28 NEI 0.(1 <sup>st</sup> 20 5.(1 <sup>st</sup> 12)	FG M-A 1-5 0-0 12-21 2-9 4-14 1-8 0-0 2-7 0-5 1-3 0-0 0-0 23-72 8 0:000 8:566	3P M-A 1-5 0-0 1-3 0-4 1-5 0-0 0-2 0-4 0-1 0-5 0-0 0-2 0-4 0-1 0-5 0-0 0-2 0-4 0-1 0-5 5-35 Points Turno	M-A 1-2 1-2 6-6 4-5 0-0 0-0 0-0 0-0 0-0 0-0 0-0 0	OR 1 1 2 2 0 0 4 3 0 0 0 0 0 0 1 14 14	DR 2 3 6 4 3 2 2 1 0 0 0 0 0 1 24 MIC 11 42	TOT 3 4 8 6 3 2 6 4 0 0 0 0 2 38 H NI 3 3 1	PF 2 2 2 2 0 0 1 5 1 0 2 0 1 5 1 5 5 5 5 6 6 6 6 6 6 6 6 6 6 6 6 6	FD 2 1 6 4 0 0 3 2 0 0 0 18 Pe	4 1 31 8 11 2 4 4 0 2 0 0 0 0 67	AS 0 0 1 1 0 0 0 0 0 1 0 0 1 0 0 1 0 0 1 5 Te by F 1s	TO 1 0 4 0 0 2 1 0 2 1 0 0 0 9 Chni Perio	ST 0 0 0 0 0 1 1 2 0 0 0 0 0 0 0 0 0 1 1 2 0 0 0 0 0 0 0 0 0 0 0 0 0	Blo BS 1 1 0 0 0 0 0 0 0 0 0 0 0 0 0	cks         BA           0         0           1         0           0         0           0         0           0         0           0         0           0         0           0         0           0         0           0         0           0         0           0         0           0         0           0         0           0         0           1         0           1         0           0         0           0         0           0         0           1         0           1         0           1         0           1         0           1         0           1         0           1         0           2         0	+/- -14 -13 -22 -23 -22 -20 -13 -14 -20 -7 -2 -2 -2 -35	1 <sup>st</sup> 2 <sup>nd</sup> GM	FG% 3PT% FT% 3PT% FT% FG% 3PT% FT%	13-37 3-18 3-3 10-35 2-17 13-18 23-72 5-35 16-21	35.19 16.79 1009 28.69 11.89 72.29 31.99 14.39 76.29

MICHIGAN 102, NEBRASKA 67

			NC	). 18	AL	JBL	JR	N	99	), I	NE	В	R/	۱S	K	A	58				
NC	-					C	N 12/1	I Basi ebra 1/21 S 2021-	ska late Fa	at A	ub rena,	urn Atlan					0	liaiata.	Doug Shows, Ba	Game Du	re: 11:30 AM
Nebra	aska - 68		Re	cord: 5-	6												01	iiciais.	Doug Shows, Be	DI LENOX, I	syron sarreu
				FG	3P	FT	Re	bou	nds	Fo	ıls	ΤР	AS	то	ST	Blo	cks	+/-		ng By Pe	eriod
NO.	Name		Min	M-A	M-A	M-A			тот	PF	FD		70	10	-	BS	BA		1 <sup>st</sup> FG%	9-28	32.1%
11	Lat Mayen	F		2-5	0-1	2-2	2	5	7	1	1	6	1	1	0	0	0	-24	3PT%	2-10	20.0%
13	Derrick Walke			4-4	0-0	2-2	5	5	10	3	2	10	4	0	2	2	0	-12	FT%	8-9	88.9%
1	Alonzo Verge			4-11	0-1	2-2	0	5	5	2	3	10	4	7	1	2	1	-19	2 <sup>nd</sup> FG%	14-26	53.8%
5	Bryce McGow			4-12	0-4	6-7	0	2	2	4	4	14	1	2	0	1	1	-19	3PT%	5-12	41.7%
30	Keisei Tomina	iga G		1-5	1-4	0-0	0	2	2	0	1	3	1	0	3	0	0	-9	FT%	7-8	87.5%
0	C.J. Wilcher		24:55	6-9	4-6	1-2	1	0	1	2	2	17	0	2	0	0	0	-22	GM FG%	23-54	42.6%
10	Kobe Webster	r	15:30	1-3	1-3	2-2	0	1	1	0	2	5	1	3	0	0	0	-16	3PT%	7-22	31.8%
14	Trevor Lakes		09:05	1-3 0-2	1-3	0-0	0	1	1	1	0	3	0	0	0	0	0	-5	FT%	15-17	88.2%
35	Eduardo Andr		11:48	0-2	0-0	0-0	0		· ·	1	0	0	0	4	0	0		-23	Dead	Ball Rebo	ounds: 0, 1
4	Jackson Gron Chris McGrav		01:31	0-0	0-0	0-0	0	0	0	0	0	0	0	0	0	0	0	ŝ			
		v	01:31	0-0	0-0	0-0	1	2	3	U	0	0	U	1	U	U	0	-3			
Tear							· ·	_								-	-				
Tota	lls			23-54	7-22	15-17	9	24	33	14	15	68	12	20	6	5	3	-31			
													Te	echn	ical	Fou	s∷N	ONE			
Aubu	rn - 99		Re	cord: 8-								_									
				FG	3P	FT		ebou		Fo		ΤР	AS	то	ST		ocks	+/-		ng By Pe	
	Name		Min	M-A	M-A	M-A			тот	PF	FD			-		BS	BA		1 <sup>st</sup> FG%	17-43	39.5%
10	Jabari Smith	F	22:38	7-13		4-4	0						4	1			0	4	3PT%		
					3-6			5	5	1	2	21			2	0				7-17	41.2%
13	Walker Kessle			2-5	0-1	1-2	2	5	7	3	3	5	2	1	5	1	1	20	FT%	4-6	66.7%
0	K.D. Johnson	G	22:51	2-5 6-16	0-1 0-5	1-2 0-1	2 1	5 2	7 3	3 4	3 1	5 12	2 1	1 2	5 0	1 0	1	20 9	FT% 2 <sup>nd</sup> FG%	4-6 22-33	66.7% 66.7%
0 12	K.D. Johnson Zep Jasper	G	22:51 27:28	2-5 6-16 2-5	0-1 0-5 2-4	1-2 0-1 0-0	2 1 0	5 2 0	7 3 0	3 4 2	3 1 1	5 12 6	2 1 5	1 2 1	5 0 5	1 0 0	1 2 0	20 9 27	FT% 2 <sup>nd</sup> FG% 3PT%	4-6 22-33 7-14	66.7% 66.7% 50.0%
0 12 35	K.D. Johnson Zep Jasper Devan Cambr	idge G	22:51 27:28 21:49	2-5 6-16 2-5 6-8	0-1 0-5 2-4 2-3	1-2 0-1 0-0 0-0	2 1 0 0	5 2 0	7 3 0 0	3 4 2 1	3 1 1	5 12 6 14	2 1 5 2	1 2 1 0	5 0 5 0	1 0 0	1 2 0 0	20 9 27 4	FT% 2 <sup>nd</sup> FG% 3PT% FT%	4-6 22-33 7-14 3-5	66.7% 66.7% 50.0% 60%
0 12 35 1	K.D. Johnson Zep Jasper Devan Cambr Wendell Green	idge G	22:51 27:28 21:49 26:04	2-5 6-16 2-5 6-8 7-12	0-1 0-5 2-4 2-3 4-6	1-2 0-1 0-0 0-0 1-2	2 1 0 0 2	5 2 0 0 4	7 3 0 0 6	3 4 2 1 3	3 1 1 1 3	5 12 6 14 19	2 1 5 2 6	1 2 1 0 2	5 0 5 0 2	1 0 0 0	1 2 0 0 2	20 9 27 4 22	FT% 2 <sup>nd</sup> FG% 3PT% FT% GM FG%	4-6 22-33 7-14 3-5 39-76	66.7% 66.7% 50.0% 60% 51.3%
0 12 35 1 44	K.D. Johnson Zep Jasper Devan Cambr Wendell Green Dylan Cardwe	ridge G n Jr.	22:51 27:28 21:49 26:04 11:36	2-5 6-16 2-5 6-8 7-12 1-2	0-1 0-5 2-4 2-3 4-6 0-0	1-2 0-1 0-0 0-0 1-2 0-0	2 1 0 2 2	5 2 0 0 4 1	7 3 0 0 6 3	3 4 2 1 3 0	3 1 1 3 1	5 12 6 14 19 2	2 1 5 2 6 0	1 2 1 0 2 1	5 0 5 0 2 0	1 0 0 0 0 2	1 2 0 0 2 0	20 9 27 4 22 13	FT% 2 <sup>nd</sup> FG% 3PT% FT% GM FG% 3PT%	4-6 22-33 7-14 3-5 39-76 14-31	66.7% 66.7% 50.0% 60% 51.3% 45.2%
0 12 35 1 44 2	K.D. Johnson Zep Jasper Devan Cambr Wendell Green Dylan Cardwe Jaylin Williams	ridge G n Jr.	22:51 27:28 21:49 26:04 11:36 18:16	2-5 6-16 2-5 6-8 7-12 1-2 4-7	0-1 0-5 2-4 2-3 4-6 0-0 1-2	1-2 0-1 0-0 0-0 1-2 0-0 1-2	2 1 0 2 2 2	5 2 0 0 4 1 2	7 3 0 0 6 3 4	3 4 2 1 3 0 0	3 1 1 1 3 1 2	5 12 6 14 19 2 10	2 1 5 2 6 0 3	1 2 1 0 2 1 0	5 0 5 0 2 0 1	1 0 0 0 2 0	1 2 0 0 2 0 0 0	20 9 27 4 22 13 19	FT% 2 <sup>nd</sup> FG% 3PT% FT% GM FG% 3PT% FT%	4-6 22-33 7-14 3-5 39-76 14-31 7-11	66.7% 66.7% 50.0% 60% 51.3% 45.2% 63.6%
0 12 35 1 44 2 24	K.D. Johnson Zep Jasper Devan Cambr Wendell Green Dylan Cardwe Jaylin Williams Lior Berman	idge G n Jr. NI s	22:51 27:28 21:49 26:04 11:36 18:16 18:46	2-5 6-16 2-5 6-8 7-12 1-2 4-7 3-6	0-1 0-5 2-4 2-3 4-6 0-0 1-2 2-3	1-2 0-1 0-0 1-2 0-0 1-2 0-0	2 1 0 2 2 2 0	5 2 0 4 1 2 0	7 3 0 0 6 3 4 0	3 4 2 1 3 0 0 1	3 1 1 3 1 2 0	5 12 6 14 19 2 10 8	2 1 5 2 6 0 3 1	1 2 1 0 2 1 0 0	5 0 5 0 2 0 1	1 0 0 0 2 0 0 0	1 2 0 2 0 0 0 0 0	20 9 27 4 22 13 19 25	FT% 2 <sup>nd</sup> FG% 3PT% FT% GM FG% 3PT% FT%	4-6 22-33 7-14 3-5 39-76 14-31 7-11	66.7% 66.7% 50.0% 60% 51.3% 45.2%
0 12 35 1 44 2 24 23	K.D. Johnson Zep Jasper Devan Cambr Wendell Green Dylan Cardwe Jaylin Williams Lior Berman Babatunde Ak	idge G n Jr. NI s	22:51 27:28 21:49 26:04 11:36 18:16 18:46 04:48	2-5 6-16 2-5 6-8 7-12 1-2 4-7 3-6 1-2	0-1 0-5 2-4 2-3 4-6 0-0 1-2 2-3 0-1	1-2 0-1 0-0 1-2 0-0 1-2 0-0 0-0 0-0	2 1 0 2 2 2 0 0	5 2 0 4 1 2 0 2	7 3 0 6 3 4 0 2	3 4 2 1 3 0 0 1 0	3 1 1 3 1 2 0 0	5 12 6 14 19 2 10 8 2	2 1 5 2 6 0 3 1 1	1 2 1 0 2 1 0 0 0 0	5 0 2 0 1 1 0	1 0 0 0 2 0 0 0 0 0	1 2 0 2 0 0 0 0 0 0 0 0	20 9 27 4 22 13 19 25 3	FT% 2 <sup>nd</sup> FG% 3PT% FT% GM FG% 3PT% FT%	4-6 22-33 7-14 3-5 39-76 14-31 7-11	66.7% 66.7% 50.0% 60% 51.3% 45.2% 63.6%
0 12 35 1 44 2 4 24 23 14	K.D. Johnson Zep Jasper Devan Cambr Wendell Green Dylan Cardwe Jaylin Williams Lior Berman Babatunde Ak Preston Cook	idge G n Jr. NI s	22:51 27:28 21:49 26:04 11:36 18:16 18:46 04:48 01:31	2-5 6-16 2-5 6-8 7-12 1-2 4-7 3-6 1-2 0-0	0-1 0-5 2-4 2-3 4-6 0-0 1-2 2-3 0-1 0-0	1-2 0-1 0-0 1-2 0-0 1-2 0-0 0-0 0-0 0-0	2 1 0 2 2 2 2 0 0 0 0	5 2 0 4 1 2 0 2 0	7 3 0 6 3 4 0 2 0	3 4 2 1 3 0 0 1 0 1 0 0	3 1 1 3 1 2 0 0 0	5 12 6 14 19 2 10 8 2 0	2 1 5 2 6 0 3 1 1 1	1 2 1 0 2 1 0 0 0 0 0	5 0 2 0 1 1 0 0	1 0 0 2 0 0 0 0 0 0 0	1 2 0 2 0 0 0 0 0 0 0 0 0	20 9 27 4 22 13 19 25 3 3	FT% 2 <sup>nd</sup> FG% 3PT% FT% GM FG% 3PT% FT%	4-6 22-33 7-14 3-5 39-76 14-31 7-11	66.7% 66.7% 50.0% 60% 51.3% 45.2% 63.6%
0 12 35 1 44 2 24 23 14 20	K.D. Johnson Zep Jasper Devan Cambr Wendell Green Dylan Cardwe Jaylin Williams Lior Berman Babatunde Ak Preston Cook Carter Sobera	idge G n Jr. श्री s ingbola	22:51 27:28 21:49 26:04 11:36 18:16 18:46 04:48 01:31 01:31	2-5 6-16 2-5 6-8 7-12 1-2 4-7 3-6 1-2 0-0 0-0	0-1 0-5 2-4 2-3 4-6 0-0 1-2 2-3 0-1 0-0 0-0	1-2 0-1 0-0 1-2 0-0 1-2 0-0 0-0 0-0 0-0 0-0	2 1 0 2 2 2 0 0 0 0 0 0 0	5 2 0 4 1 2 0 2 0 1	7 3 0 6 3 4 0 2 0 1	3 4 2 1 3 0 0 1 0 0 0 0 0 0 0	3 1 1 3 1 2 0 0 0 0 0	5 12 6 14 19 2 10 8 2 0 0	2 1 5 2 6 0 3 1 1 1 0	1 2 1 0 2 1 0 0 0 0 0 0	5 0 2 0 1 1 0 0 0 0	1 0 0 2 0 0 0 0 0 0 0 0 0	1 2 0 2 0 0 0 0 0 0 0 0 0 0 0	20 9 27 4 22 13 19 25 3 3 3 3	FT% 2 <sup>nd</sup> FG% 3PT% FT% GM FG% 3PT% FT%	4-6 22-33 7-14 3-5 39-76 14-31 7-11	66.7% 66.7% 50.0% 60% 51.3% 45.2% 63.6%
0 12 35 1 44 2 24 23 14 20 33	K.D. Johnson Zep Jasper Devan Cambr Wendell Green Dylan Cardwe Jaylin Williams Lior Berman Babatunde Ak Preston Cook Carter Sobera Chase Maasd	idge G n Jr. श्री s ingbola	22:51 27:28 21:49 26:04 11:36 18:16 18:46 04:48 01:31	2-5 6-16 2-5 6-8 7-12 1-2 4-7 3-6 1-2 0-0	0-1 0-5 2-4 2-3 4-6 0-0 1-2 2-3 0-1 0-0	1-2 0-1 0-0 1-2 0-0 1-2 0-0 0-0 0-0 0-0	2 1 0 2 2 2 0 0 0 0 0 0 0 0 0	5 2 0 4 1 2 0 2 0 1 0	7 3 0 6 3 4 0 2 0 1 0	3 4 2 1 3 0 0 1 0 1 0 0	3 1 1 3 1 2 0 0 0	5 12 6 14 19 2 10 8 2 0 0 0	2 1 5 2 6 0 3 1 1 1	1 2 1 0 2 1 0 0 0 0 0 0 0 0 0	5 0 2 0 1 1 0 0	1 0 0 2 0 0 0 0 0 0 0	1 2 0 2 0 0 0 0 0 0 0 0 0	20 9 27 4 22 13 19 25 3 3	FT% 2 <sup>nd</sup> FG% 3PT% FT% GM FG% 3PT% FT%	4-6 22-33 7-14 3-5 39-76 14-31 7-11	66.7% 66.7% 50.0% 60% 51.3% 45.2% 63.6%
0 12 35 1 44 2 24 23 14 20 33 Tear	K.D. Johnson Zep Jasper Devan Cambr Wendell Greer Dylan Cardwe Jaylin Williams Lior Berman Babatunde Ak Preston Cook Carter Sobera Chase Maasd	idge G n Jr. श्री s ingbola	22:51 27:28 21:49 26:04 11:36 18:16 18:46 04:48 01:31 01:31	2-5 6-16 2-5 6-8 7-12 1-2 4-7 3-6 1-2 0-0 0-0 0-0	0-1 0-5 2-4 2-3 4-6 0-0 1-2 2-3 0-1 0-0 0-0 0-0	1-2 0-1 0-0 1-2 0-0 1-2 0-0 0-0 0-0 0-0 0-0 0-0	2 1 0 2 2 2 0 0 0 0 0 0 0 3	5 2 0 4 1 2 0 2 0 1 0 2	7 3 0 6 3 4 0 2 0 1 0 5	3 4 2 1 3 0 0 1 0 0 0 0 0 0	3 1 1 3 1 2 0 0 0 0 0 0	5 12 6 14 19 2 10 8 2 0 0 0 0 0 0	2 1 5 2 6 0 3 1 1 1 0 0	1 2 1 0 2 1 0 0 0 0 0 0 0 0 0	5 0 2 0 1 1 0 0 0 0 0 0	1 0 0 0 2 0 0 0 0 0 0 0 0 0 0 0	1 2 0 2 0 0 0 0 0 0 0 0 0 0 0 0 0 0	20 9 27 4 22 13 19 25 3 3 3 3 3 3	FT% 2 <sup>nd</sup> FG% 3PT% FT% GM FG% 3PT% FT%	4-6 22-33 7-14 3-5 39-76 14-31 7-11	66.7% 66.7% 50.0% 60% 51.3% 45.2% 63.6%
0 12 35 1 44 23 24 23 14 20 33	K.D. Johnson Zep Jasper Devan Cambr Wendell Greer Dylan Cardwe Jaylin Williams Lior Berman Babatunde Ak Preston Cook Carter Sobera Chase Maasd	idge G n Jr. श्री s ingbola	22:51 27:28 21:49 26:04 11:36 18:16 18:46 04:48 01:31 01:31	2-5 6-16 2-5 6-8 7-12 1-2 4-7 3-6 1-2 0-0 0-0	0-1 0-5 2-4 2-3 4-6 0-0 1-2 2-3 0-1 0-0 0-0	1-2 0-1 0-0 1-2 0-0 1-2 0-0 0-0 0-0 0-0 0-0	2 1 0 2 2 2 0 0 0 0 0 0 0 3	5 2 0 4 1 2 0 2 0 1 0	7 3 0 6 3 4 0 2 0 1 0	3 4 2 1 3 0 0 1 0 0 0 0 0 0	3 1 1 3 1 2 0 0 0 0 0	5 12 6 14 19 2 10 8 2 0 0 0	2 1 5 2 6 0 3 1 1 1 1 0 0 26	1 2 1 0 2 1 0 0 0 0 0 0 0 0 0 0 0 8	5 0 2 0 1 1 1 0 0 0 0 0 0 1 6	1 0 0 2 0 0 0 0 0 0 0 0 0 0 0 3	1 2 0 2 0 0 0 0 0 0 0 0 0 0 0 0 5	20 9 27 4 22 13 19 25 3 3 3 3 3 3 3	FT% 2 <sup>nd</sup> FG% 3PT% FT% GM FG% 3PT% FT%	4-6 22-33 7-14 3-5 39-76 14-31 7-11	66.7% 66.7% 50.0% 60% 51.3% 45.2% 63.6%
0 12 35 1 44 2 4 24 23 14 20 33 Tear	K.D. Johnson Zep Jasper Devan Cambr Wendell Greer Dylan Cardwe Jaylin Williams Lior Berman Babatunde Ak Preston Cook Carter Sobera Chase Maasd	G G Idge G n Jr. NI s s ingbola I lorp	22:51 27:28 21:49 26:04 11:36 18:16 18:46 04:48 01:31 01:31 01:31	2-5 6-16 2-5 6-8 7-12 1-2 4-7 3-6 1-2 0-0 0-0 0-0 39-76	0-1 0-5 2-4 2-3 4-6 0-0 1-2 2-3 0-1 0-0 0-0 0-0	1-2 0-1 0-0 1-2 0-0 1-2 0-0 0-0 0-0 0-0 0-0 0-0	2 1 0 2 2 2 0 0 0 0 0 0 0 3	5 2 0 4 1 2 0 2 0 1 0 2	7 3 0 6 3 4 0 2 0 1 0 5	3 4 2 1 3 0 0 1 0 0 0 0 0 0	3 1 1 3 1 2 0 0 0 0 0 0	5 12 6 14 19 2 10 8 2 0 0 0 0 0 0	2 1 5 2 6 0 3 1 1 1 1 0 0 26	1 2 1 0 2 1 0 0 0 0 0 0 0 0 0 0 0 8	5 0 2 0 1 1 1 0 0 0 0 0 0 1 6	1 0 0 2 0 0 0 0 0 0 0 0 0 0 0 3	1 2 0 2 0 0 0 0 0 0 0 0 0 0 0 0 5	20 9 27 4 22 13 19 25 3 3 3 3 3 3	FT% 2 <sup>nd</sup> FG% 3PT% FT% GM FG% 3PT% FT%	4-6 22-33 7-14 3-5 39-76 14-31 7-11	66.7% 66.7% 50.0% 60% 51.3% 45.2% 63.6%
0 12 35 1 44 23 14 20 33 14 20 33 Tear Tota	K.D. Johnson Zep Jasper Devan Cambr Wendell Green Dylan Cardwe Jaylin Williams Lior Berman Babatunde Ak Preston Cook Carter Sobera Chase Maasd n Is	idge G n Jr. Il s ingbola k NEB	22:51 27:28 21:49 26:04 11:36 18:16 18:46 04:48 01:31 01:31 01:31	2-5 6-16 2-5 6-8 7-12 1-2 4-7 3-6 1-2 0-0 0-0 0-0 0-0 39-76	0-1 0-5 2-4 2-3 4-6 0-0 1-2 2-3 0-1 0-0 0-0 0-0	1-2 0-1 0-0 1-2 0-0 1-2 0-0 0-0 0-0 0-0 0-0 0-0 7-11	2 1 0 2 2 2 0 0 0 0 0 0 0 3	5 2 0 4 1 2 0 2 0 1 0 2	7 3 0 6 3 4 0 2 0 1 0 5 36	3 4 2 1 3 0 0 1 0 0 0 0 0 0 1 5	3 1 1 3 1 2 0 0 0 0 0 0 1 4	5 12 6 14 19 2 10 8 2 0 0 0 0 0 99	2 1 5 2 6 0 3 1 1 1 1 0 0 26 <b>Te</b>	1 2 1 0 2 1 0 0 0 0 0 0 0 0 0 0 0 8	5 0 2 0 1 1 0 0 0 0 0 0 16 ical	1 0 0 2 0 0 0 0 0 0 0 0 0 0 0 0 5 7 8 7 8	1 2 0 2 0 0 0 0 0 0 0 0 0 0 0 0 5 5	20 9 27 4 22 13 19 25 3 3 3 3 3 3 3	FT% 2 <sup>nd</sup> FG% 3PT% FT% GM FG% 3PT% FT%	4-6 22-33 7-14 3-5 39-76 14-31 7-11	66.7% 66.7% 50.0% 60% 51.3% 45.2% 63.6%
0 12 35 1 44 23 14 20 33 14 20 33 Tear Tota	K.D. Johnson Zep Jasper Devan Cambr Wendell Gree Dylan Cardwe Jaylin Williams Lior Berman Babatunde Ak Preston Cook Carter Sobera Chase Maasd m Is Sest lead	G idge G n Jr. Il s ingbola iorp NEB 1 (1 <sup>st</sup> 17:10)	22:51 27:28 21:49 26:04 11:36 18:16 18:46 04:48 01:31 01:31 01:31 01:31 01:31 01:31 01:31	2-5 6-16 2-5 6-8 7-12 1-2 4-7 3-6 1-2 0-0 0-0 0-0 0-0 39-76 39-76	0-1 0-5 2-4 2-3 4-6 0-0 1-2 2-3 0-1 0-0 0-0 0-0 14-31	1-2 0-1 0-0 1-2 0-0 0-0 0-0 0-0 0-0 0-0 7-11	2 1 0 2 2 2 0 0 0 0 0 0 0 3	5 2 0 4 1 2 0 2 0 1 0 2 2 0 1 0 2 2 4	7 3 0 6 3 4 0 2 0 1 0 5 36	3 4 2 1 3 0 0 1 0 0 0 0 0 0 0 1 5 JB	3 1 1 3 1 2 0 0 0 0 0 0 1 4	5 12 6 14 19 2 10 8 2 0 0 0 0 0 99	2 1 5 2 6 0 3 1 1 1 1 0 0 26 <b>Te</b>	1 2 1 0 2 1 0 0 0 0 0 0 0 0 0 0 0 0 8 8 echn	5 0 2 0 1 1 1 0 0 0 0 0 0 1 16 ical	1 0 0 2 0 0 0 0 0 0 0 0 0 0 0 0 5 7 8 7 8	1 2 0 2 0 0 0 0 0 0 0 0 0 0 0 0 5 5 s::N	20 9 27 4 22 13 19 25 3 3 3 3 3 3 3	FT% 2 <sup>nd</sup> FG% 3PT% FT% GM FG% 3PT% FT%	4-6 22-33 7-14 3-5 39-76 14-31 7-11	66.7% 66.7% 50.0% 60% 51.3% 45.2% 63.6%
0 12 35 1 44 23 14 20 33 14 20 33 Tear Tota	K.D. Johnson Zep Jasper Devan Cambr Wendell Gree Dylan Cardwe Jaylin Williams Lior Berman Babatunde Ak Preston Cook Carter Sobera Chase Maasd m Is Sest lead	G idge G n Jr. Il s ingbola iorp NEB 1 (1 <sup>st</sup> 17:10)	22:51 27:28 21:49 26:04 11:36 18:16 18:46 04:48 01:31 01:31 01:31	2-5 6-16 2-5 6-8 7-12 1-2 4-7 3-6 1-2 0-0 0-0 0-0 0-0 39-76 39-76	0-1 0-5 2-4 2-3 4-6 0-0 1-2 2-3 0-1 0-0 0-0 0-0 14-31 Points	1-2 0-1 0-0 1-2 0-0 0-0 0-0 0-0 0-0 0-0 7-11	2 1 0 2 2 2 0 0 0 0 0 0 0 3	5 2 0 4 1 2 0 2 0 1 0 2 2 4 <b>NEE</b>	7 3 0 6 3 4 0 2 0 1 0 5 36 8 <b>AL</b>	3 4 2 1 3 0 0 1 0 0 0 0 0 0 0 1 5 <b>JB</b> 0	3 1 1 3 1 2 0 0 0 0 0 0 0 1 4	5 12 6 14 19 2 10 8 2 0 0 0 0 0 99	2 1 5 2 6 0 3 1 1 1 1 0 0 0 26 <b>by F</b> 1 st	1 2 1 0 2 1 0 0 0 0 0 0 0 0 0 0 0 0 0 0	5 0 2 0 1 1 1 0 0 0 0 0 0 16 ical	1 0 0 0 2 0 0 0 0 0 0 0 0 0 0 0 0 0 0 0	1 2 0 2 0 0 0 0 0 0 0 0 0 0 0 0 5 5 s::N	20 9 27 4 22 13 19 25 3 3 3 3 3 3 3	FT% 2 <sup>nd</sup> FG% 3PT% FT% GM FG% 3PT% FT%	4-6 22-33 7-14 3-5 39-76 14-31 7-11	66.7% 66.7% 50.0% 60% 51.3% 45.2% 63.6%
0 12 35 1 44 23 14 20 33 Tear Tota Bigg	K.D. Johnson Zep Jasper Devan Cambr Wendell Gree Dylan Cardwe Jaylin Williams Lior Berman Babatunde Ak Preston Cook Carter Sobera Chase Maasd m Is Sest lead	G idge G n Jr. Il s ingbola iorp NEB 1 (1 <sup>st</sup> 17:10)	22:51 27:28 21:49 26:04 11:36 18:16 18:46 04:48 01:31 01:31 01:31 01:31 01:31 01:31 01:31 01:31 01:31 01:31 01:31	2-5 6-16 2-5 6-8 7-12 1-2 4-7 3-6 1-2 0-0 0-0 0-0 0-0 39-76 39-76	0-1 0-5 2-4 2-3 4-6 0-0 1-2 2-3 0-1 0-0 0-0 0-0 14-31 <b>Points</b> Turno	1-2 0-1 0-0 0-0 1-2 0-0 0-0 0-0 0-0 0-0 0-0 0-0 0-0 0-0 0	2 1 0 2 2 2 2 0 0 0 0 0 0 0 3 12	5 2 0 4 1 2 0 2 0 1 0 2 2 4 <b>NEE</b> 10	7 3 0 0 6 3 4 0 2 0 1 0 5 36 8 AL 3	3 4 2 1 3 0 0 1 0 0 0 0 0 0 1 5 <b>JB</b> 0 8	3 1 1 3 1 2 0 0 0 0 0 0 0 1 4	5 12 6 14 19 2 10 8 2 0 0 0 0 0 99	2 1 5 2 6 0 3 1 1 1 1 0 0 26 <b>by F</b>	1 2 1 0 2 1 0 0 0 0 0 0 0 0 0 0 0 0 8 8 echn	5 0 2 0 1 1 1 0 0 0 0 0 0 16 ical	1 0 0 2 0 0 0 0 0 0 0 0 0 0 0 0 0 5 Fou	1 2 0 2 0 0 0 0 0 0 0 0 0 0 0 0 5 5 s::N	20 9 27 4 22 13 19 25 3 3 3 3 3 3 3	FT% 2 <sup>nd</sup> FG% 3PT% FT% GM FG% 3PT% FT%	4-6 22-33 7-14 3-5 39-76 14-31 7-11	66.7% 66.7% 50.0% 60% 51.3% 45.2% 63.6%
0 12 35 1 44 24 24 24 23 14 20 33 Tear Tota Bigg Best Leac	K.D. Johnson Zep Jasper Devan Cambr Wendell Gree Dylan Cardwe Jaylin Williams Lior Berman Babatunde Ak Preston Cook Cater Sobera Chase Maasd n ts gest lead	C C C C C C C C C C C C C C C C C C C	22:51 27:28 21:49 26:04 11:36 18:46 04:48 01:31 01:31 01:31 01:31 01:31 32 (2 <sup>nd</sup> 14(2 <sup>nd</sup> )	2-5 6-16 2-5 6-8 7-12 1-2 4-7 3-6 1-2 0-0 0-0 0-0 39-76 8 6:51) 3:34)	0-1 0-5 2-4 2-3 4-6 0-0 1-2 2-3 0-1 0-0 0-0 0-0 0-0 14-31 Points Turnor Paint	1-2 0-1 0-0 0-0 1-2 0-0 0-0 0-0 0-0 0-0 0-0 0-0 0-0 0-0 0	2 1 0 2 2 2 2 0 0 0 0 0 0 0 3 12	5 2 0 4 1 2 0 2 0 1 0 2 2 4 <b>NEE</b> 10 26	7 3 0 6 3 4 0 2 0 1 0 5 36 8 <b>AL</b> 3 4 4	3 4 2 1 3 0 0 1 0 0 0 0 0 0 0 1 5 <b>JB</b> 0 8 7	3 1 1 3 1 2 0 0 0 0 0 0 0 0 14	5 12 6 14 19 2 10 8 2 0 0 0 0 0 99	2 1 5 2 6 0 3 1 1 1 1 0 0 0 26 <b>by F</b> 1 st	1 2 1 0 2 1 0 0 0 0 0 0 0 0 0 0 0 0 0	5 0 2 0 1 1 0 0 0 0 0 0 0 16 16 16 16 0 0 0 0	1 0 0 0 2 0 0 0 0 0 0 0 0 0 0 0 0 0 0 0	1 2 0 2 0 0 0 0 0 0 0 0 0 0 0 0 5 5 s::N	20 9 27 4 22 13 19 25 3 3 3 3 3 3 3	FT% 2 <sup>nd</sup> FG% 3PT% FT% GM FG% 3PT% FT%	4-6 22-33 7-14 3-5 39-76 14-31 7-11	66.7% 66.7% 50.0% 60% 51.3% 45.2% 63.6%

# KANSAS STATE 67, NEBRASKA 58 Game Time: 5:01 PM Game Duration: 1:59 Attendance: 15,043 Official Basketball Box Score - Final Kansas St. at Nebraska 12/19/21 Prinacle Bank Arena, Lincoln Nebraska vs. Kansas State NCAA Official : Keith Kimble, Roger Ayers, Brooks Wel Network 7 Kansas St. - 67 Shooting By Period 1<sup>41</sup> FG% 13.33 39.4% 3PT% 2-14 14.3% FT% 5.5 100% 6/m FG% 10.26 38.5% 3PT% 4-12 33.3% FT% 10-13 76.9% SMF G% 23.62 23.1% FT% 10-13 76.9% JPT% 6.26 23.1% FT% 10-18 83.3% Dead Ball Rebounds: 2.0 Deadsetall Rebounds: 2.0 NO. Name 20 Kaosi Ezeagu 25 Ismael Massoud 1 Markquis Nowell 13 Mark Smith 24 Nijel Pack 3 Setton Miguel 21 Davion Bradford 22 Luke Kasubke 00 Mike McGairl 33 Logan Landers Team Totals Totals Technical Fouls: Massoud 1 15:0 Fig. 2013 Fig. 3 Fig. 4 Fig. 4 Resourds Founds Fo Nebraska - 58 Shooting By Period IF G% 9-25 36.0% 3PT% 5-17 29.4% FT% 4-7 57.1% ord FG% 10-33 30.3% 3PT% 0-11 0.0% FT% 14-15 73.3% SMF G% 10-28 2.2% 3PT% 5-28 17.9% FT% 15-22 88.2% Drad Ball Reburdts - 3.0 Drad Ball Reburdts - 3.0 NO. Name 11 Lat Mayen 13 Derrick Walker Alonzo Verge Jr. Bryce McGowens Keisei Tominaga C.J. Wilcher Kobe Webster

35 Eduardo Andr	e	07:09	0-0	0-0	0-1	1	2	3	4	2	0	1	1	0	0	0	-7
Team						2	4	6			0		0				
Totals			19-58	5-28	15-22	9	27	36	15	19	58	9	17	12	3	3	-9
												Т	echi	nical	Fou	uls: N	ION
	KAN	NE	EB	Po	ints fro	m	T	Kan	NFI	B	Dee	أمط	D			oring	
Biggest lead	10 (2 nd 0:26)	10 (1 <sup>s</sup>	<sup>st</sup> 8:48)		rnover			22	11	_	Per	100	1st	2n		TOT	
Best Scoring Run	16 (1 st 0:40)	9 (2 nd	17:30)			<u> </u>		34	28	_	-	_					-
Lead Changes	1	0		Se	cond C	han	се	15	6		K/	N	33	34	1	67	
Times Tied	4	4		Fas	st Brea	ks		15	10				07		. 1	50	
Time with Lead	21:00	16	31	Be	nch			23	6		NE	в	27	31		58	

# 2021-22 BOXSCORES

# NEBRASKA 88, KENNESAW STATE 74

NCAA					ĸ	enr 2/22/	esa 21 Pin	vetball <b>w St</b> nacle E ka vs.	. at I Bank /	Net	ras Linc	ka				Officia	uls: Rol	b Kı	Jeneman, Kel	Game Du Attenda	ne: 6:35 PM ration: 2:14 nce: 14,519
Kennesaw St 7	4	Re	cord: 4-	8																,	
	-	1	FG	3P	FT	Re	bou	nds	Fou	ls .					Blo	cks		Г	Shootii	ng By Pe	riod
NO. Name		Min	M-A	M-A	M-A			тот		FD	TP	AS	то	ST	BS	BA	+/-	1	st FG%	13-33	39.4%
0 Demond F	Robinson	F 23:20	1-4	0-0	0-0	2	0	2	0	1	2	1	0	2	0	0	-21		3PT%	4-12	33.3%
1 Terrell Bu	rden (	G 35:11	10-14	0-1	7-7	1	7	8	2	9	27	6	4	1	0	0	-10		FT%	4-5	80%
3 Chris You	ngblood (	G 35:31	4-13	2-9	1-2	4	8	12	1	2	11	0	2	1	0	1	-14	2	nd FG%	13-30	43.3%
5 Brandon S	Stroud (	G 22:58	1-5	0-2	1-3	1	5	6		3	3	1	3	0	0	2	-11		3PT%	3-14	21.4%
22 Spencer F	Rodgers (	G 30:03	3-11	2-7	0-0	0	4	4		2	8	0	6	1	0	1	-18		FT%	11-14	78.6%
2 Nate Spring	ngs	05:32	0-2	0-1	0-0	1	1	2		0	0	0	0	0	0	0	-1	¢	GM FG%	26-63	41.3%
12 Jamir Mou		22:57	4-9	2-5	2-3	0	0	0			12	0	2	1	0	0	11		3PT%	7-26	26.9%
13 Kasen Jer	nnings	12:32	2-3	1-1	0-0	0	0	0	5	0	5	0	3	1	0	0	0		FT%	15-19	78.9%
21 Armani Ha	arris	04:36	0-0	0-0	0-0	1	2	3		0	0	0	1	0	0	0	-8		Dead	Ball Rebo	unds: 2, 0
4 Cole LaRu		02:24	0-0	0-0	0-0	0	0	0		0	0	0	0	0	0	0	0				
10 Alex Peter	rson	01:25	0-1	0-0	0-0	0	0	0	0	0	0	0	0	0	0	1	-4				
15 Mayson C	uartlebaum)	03:31	1-1	0-0	4-4	1	0	1	1	2	6	0	0	0	0	0	6				
Team						0	4	4			0		0								
Totals			26-63	7-26	15-19	11	31	42	21 :	21	74	8	21	7	0	5	-14				
Nebraska - 88		Re	cord: 6-	7 3P	FT	B	ebou	inds	Fo	uls					Blo	cks		Г	Shootii	ng By Pe	riod
NO. Name		Min	M-A	M-A	M-A	OF	DR	тот	PF	FD	TP	AS	то	ST	BS	BA	+/-	1	st FG%	16-31	51.6%
11 Lat Mayer	1	F 19:23	2-6	2-5	0-0	0	0														
13 Derrick W	alkor						2	2	3	0	6	2	0	1	0	0	-1		3PT%	9-17	52.9%
	anoi	F 24:18	4-5	0-0	3-3	2	2	2	1	0 5	6 11	2 1	2	1	0 3	0	-1 18		3PT% FT%	9-17 4-6	52.9% 66.7%
1 Alonzo Ve	rge Jr. (	31:22	5-9	0-0 2-3	3-3 4-6	2	2 7	4	1 2		11 16	1 12	2 7	1 2	3 1	0	18 23	2			
1 Alonzo Ve 5 Bryce Mc	rge Jr. (	31:22 3 26:01	5-9 4-7	0-0 2-3 3-5		2 0 0	2	4	1 2 5	5	11 16 11	1 12 0	2 7 3	1 2 2	3 1 0	0 0 0	18 23 19	2	FT%	4-6	66.7%
	rge Jr. ( Gowens (	31:22 3 26:01	5-9	0-0 2-3	4-6	2	2 7 4 1	4	1 2 5 2	5 6	11 16	1 12	2 7	1 2	3 1	0	18 23 19 -3	2	FT% 2 <sup>nd</sup> FG%	4-6 14-26	66.7% 53.8%
5 Bryce Mc 30 Keisei Tor 10 Kobe Web	rge Jr. ( Gowens ( ninaga ( Ister	31:22 26:01 26:20 22:46	5-9 4-7 7-12 1-7	0-0 2-3 3-5 4-7 1-3	4-6 0-1 0-0 3-5	2 0 0 0 0	2 7 4 1 2	4 7 4	1 2 5	5 6 1	11 16 11 18 6	1 12 0	2 7 3 2 0	1 2 2	3 1 0	0 0 0 0 0 0	18 23 19 -3 5		FT% 2 <sup>nd</sup> FG% 3PT%	4-6 14-26 6-12	66.7% 53.8% 50.0%
5 Bryce Mc 30 Keisei Ton 10 Kobe Web 0 C.J. Wilch	rge Jr. ( Gowens ( ninaga ( ster er	31:22 26:01 26:20	5-9 4-7 7-12 1-7 3-4	0-0 2-3 3-5 4-7 1-3 1-2	4-6 0-1 0-0 3-5 1-2	2 0 0	2 7 4 1	4 7 4 1 2 0	1 2 5 2	5 6 1 1 4 1	11 16 11 18 6 8	1 12 0 2	2 7 3 2 0 1	1 2 1 0 1	3 1 0 0 0 1	0 0 0 0	18 23 19 -3		FT% 2 <sup>nd</sup> FG% 3PT% FT%	4-6 14-26 6-12 9-15	66.7% 53.8% 50.0% 60%
5 Bryce Mc 30 Keisei Ton 10 Kobe Web 0 C.J. Wilch 35 Eduardo A	rge Jr. ( Gowens ( ninaga ( ister er undre	31:22 26:01 26:20 22:46 16:25 13:01	5-9 4-7 7-12 1-7 3-4 1-2	0-0 2-3 3-5 4-7 1-3 1-2 0-0	4-6 0-1 0-0 3-5 1-2 1-2	2 0 0 0 0 0 1	2 7 4 1 2 0 4	4 7 4 1 2 0 5	1 2 5 2 2 1 4	5 6 1 1 4 1 2	11 16 11 18 6 8 3	1 12 0 2 1 0 0	2 7 3 2 0 1 2	1 2 1 0 1	3 1 0 0 0 1	0 0 0 0 0 0 0 0 0 0 0 0	18 23 19 -3 5 17 0		FT% 2 <sup>nd</sup> FG% 3PT% FT% GM FG%	4-6 14-26 6-12 9-15 30-57	66.7% 53.8% 50.0% 60% 52.6%
5 Bryce Mct 30 Keisei Tor 10 Kobe Web 0 C.J. Wilch 35 Eduardo A 14 Trevor La	rge Jr. ( Gowens ( ninaga ( ister er undre kes	31:22 26:01 26:20 22:46 16:25 13:01 15:28	5-9 4-7 7-12 1-7 3-4 1-2 3-5	0-0 2-3 3-5 4-7 1-3 1-2 0-0 2-4	4-6 0-1 0-0 3-5 1-2 1-2 0-0	2 0 0 0 0 0 1 0	2 7 4 1 2 0 4 1	4 7 4 1 2 0 5 1	1 2 5 2 2 1 4 1	5 6 1 1 4 1 2 0	11 16 11 18 6 8 3 8	1 12 0 2 1 0 0 1	2 7 3 2 0 1 2 0	1 2 1 0 1 1 1	3 1 0 0 1 0 0	0 0 0 0 0 0 0 0	18 23 19 -3 5 17 0 -1		FT% 3PT% FT% GM FG% 3PT% FT%	4-6 14-26 6-12 9-15 30-57 15-29	66.7% 53.8% 50.0% 60% 52.6% 51.7% 61.9%
5 Bryce Mct 30 Keisei Tor 10 Kobe Web 0 C.J. Wilch 35 Eduardo A 14 Trevor Lak 23 Keon Edw	rge Jr. ( Gowens ( ninaga ( ister er undre kes ards	<ul> <li>31:22</li> <li>26:01</li> <li>26:20</li> <li>22:46</li> <li>16:25</li> <li>13:01</li> <li>15:28</li> <li>03:10</li> </ul>	5-9 4-7 7-12 1-7 3-4 1-2 3-5 0-0	0-0 2-3 3-5 4-7 1-3 1-2 0-0 2-4 0-0	4-6 0-1 0-0 3-5 1-2 1-2 0-0 1-2	2 0 0 0 0 0 1 0 0 0	2 7 4 1 2 0 4 1 1	4 7 4 1 2 0 5 1 1	1 2 5 2 1 4 1 0	5 6 1 4 1 2 0 1	11 16 11 18 6 8 3 8 1	1 12 0 2 1 0 0 1 1 1	2 7 3 2 0 1 2 0 1 2 0 0	1 2 1 0 1 1 1 1 0	3 1 0 0 1 0 0 0 0 0	0 0 0 0 0 0 0 0 0 0	18 23 19 -3 5 17 0 -1 -5		FT% 3PT% FT% GM FG% 3PT% FT%	4-6 14-26 6-12 9-15 30-57 15-29 13-21	66.7% 53.8% 50.0% 60% 52.6% 51.7% 61.9%
5 Bryce Mc 30 Keisei Tor 10 Kobe Web 0 C.J. Wilch 35 Eduardo A 14 Trevor Lak 23 Keon Edw 4 Jackson C	rge Jr. ( Gowens ( ninaga ( ister er undre kes ards Dronin	<ul> <li>31:22</li> <li>26:01</li> <li>26:20</li> <li>22:46</li> <li>16:25</li> <li>13:01</li> <li>15:28</li> <li>03:10</li> <li>00:53</li> </ul>	5-9 4-7 7-12 1-7 3-4 1-2 3-5 0-0 0-0	0-0 2-3 3-5 4-7 1-3 1-2 0-0 2-4 0-0 0-0	4-6 0-1 0-0 3-5 1-2 1-2 0-0 1-2 0-0	2 0 0 0 0 1 0 0 0 0 0 0 0 0	2 7 4 1 2 0 4 1 1 1 0	4 7 4 1 2 0 5 1 1 1 0	1 2 5 2 2 1 4 1 0 0	5 6 1 4 1 2 0 1 0	11 16 11 18 6 8 3 8 1 0	1 12 0 2 1 0 0 1 1 1 0	2 7 3 2 0 1 2 0 1 2 0 0 0 0	1 2 1 0 1 1 1 1 0 0 0	3 1 0 0 1 0 0 0 0 0	0 0 0 0 0 0 0 0 0 0 0 0	18 23 19 -3 5 17 0 -1 -5 -1		FT% 3PT% FT% GM FG% 3PT% FT%	4-6 14-26 6-12 9-15 30-57 15-29 13-21	66.7% 53.8% 50.0% 60% 52.6% 51.7% 61.9%
5 Bryce Mc 30 Keisei Tor 10 Kobe Web 0 C.J. Wilch 35 Eduardo A 14 Trevor Lai 23 Keon Edw 4 Jackson C 15 Chris McC	rge Jr. ( Gowens ( ninaga ( ister er undre kes ards Dronin	<ul> <li>31:22</li> <li>26:01</li> <li>26:20</li> <li>22:46</li> <li>16:25</li> <li>13:01</li> <li>15:28</li> <li>03:10</li> </ul>	5-9 4-7 7-12 1-7 3-4 1-2 3-5 0-0	0-0 2-3 3-5 4-7 1-3 1-2 0-0 2-4 0-0	4-6 0-1 0-0 3-5 1-2 1-2 0-0 1-2	2 0 0 0 0 1 0 0 0 0 0 0 0 0 0	2 7 4 1 2 0 4 1 1 0 0	4 7 4 1 2 0 5 1 1 0 0 0	1 2 5 2 1 4 1 0	5 6 1 4 1 2 0 1	11 16 11 18 6 8 3 8 1 0 0	1 12 0 2 1 0 0 1 1 1	2 7 3 2 0 1 2 0 1 2 0 0 0 0 0	1 2 1 0 1 1 1 1 0	3 1 0 0 1 0 0 0 0 0	0 0 0 0 0 0 0 0 0 0	18 23 19 -3 5 17 0 -1 -5		FT% 3PT% FT% GM FG% 3PT% FT%	4-6 14-26 6-12 9-15 30-57 15-29 13-21	66.7% 53.8% 50.0% 60% 52.6% 51.7% 61.9%
5 Bryce Mc 30 Keisei Tor 10 Kobe Web 0 C.J. Wilch 35 Eduardo A 14 Trevor Lak 23 Keon Edw 4 Jackson C	rge Jr. ( Gowens ( ninaga ( ister er undre kes ards Dronin	<ul> <li>31:22</li> <li>26:01</li> <li>26:20</li> <li>22:46</li> <li>16:25</li> <li>13:01</li> <li>15:28</li> <li>03:10</li> <li>00:53</li> </ul>	5-9 4-7 7-12 1-7 3-4 1-2 3-5 0-0 0-0 0-0	0-0 2-3 3-5 4-7 1-3 1-2 0-0 2-4 0-0 2-4 0-0 0-0 0-0	4-6 0-1 0-0 3-5 1-2 1-2 0-0 1-2 0-0 0-0	2 0 0 0 0 0 1 0 0 0 0 0 0 0 0 0	2 7 4 1 2 0 4 1 1 0 0 4 4	4 7 4 1 2 0 5 1 1 0 0 4	1 2 2 2 1 4 1 0 0 0	5 6 1 1 4 1 2 0 1 0 1 0 0	11 16 11 18 6 8 3 8 3 8 1 0 0 0	1 12 0 2 1 0 0 1 1 0 0	2 7 3 2 0 1 2 0 0 0 0 0 0 0 0	1 2 1 0 1 1 1 1 0 0 0 0	3 1 0 0 1 0 0 0 0 0 0		18 23 19 -3 5 17 0 -1 -5 -1 -1 -1		FT% 3PT% FT% GM FG% 3PT% FT%	4-6 14-26 6-12 9-15 30-57 15-29 13-21	66.7% 53.8% 50.0% 60% 52.6% 51.7% 61.9%
5 Bryce Mc 30 Keisei Tor 10 Kobe Web 0 C.J. Wilch 35 Eduardo A 14 Trevor Lai 23 Keon Edw 4 Jackson C 15 Chris McC	rge Jr. ( Gowens ( ninaga ( ister er undre kes ards Dronin	<ul> <li>31:22</li> <li>26:01</li> <li>26:20</li> <li>22:46</li> <li>16:25</li> <li>13:01</li> <li>15:28</li> <li>03:10</li> <li>00:53</li> </ul>	5-9 4-7 7-12 1-7 3-4 1-2 3-5 0-0 0-0	0-0 2-3 3-5 4-7 1-3 1-2 0-0 2-4 0-0 0-0	4-6 0-1 0-0 3-5 1-2 1-2 0-0 1-2 0-0 0-0	2 0 0 0 0 1 0 0 0 0 0 0 0 0 0	2 7 4 1 2 0 4 1 1 0 0 4 4	4 7 4 1 2 0 5 1 1 0 0 0	1 2 2 2 1 4 1 0 0 0	5 6 1 4 1 2 0 1 0	11 16 11 18 6 8 3 8 1 0 0	1 12 0 2 1 0 0 1 1 1 0	2 7 3 2 0 1 2 0 1 2 0 0 0 0 0	1 2 1 0 1 1 1 1 0 0 0	3 1 0 0 1 0 0 0 0 0	0 0 0 0 0 0 0 0 0 0 0 0	18 23 19 -3 5 17 0 -1 -5 -1		FT% 3PT% FT% GM FG% 3PT% FT%	4-6 14-26 6-12 9-15 30-57 15-29 13-21	66.7% 53.8% 50.0% 60% 52.6% 51.7% 61.9%
5 Bryce Mcl 30 Keisei Tor 10 Kobe Web 0 C.J. Wilch 35 Eduardo A 14 Trevor Lal 23 Keon Edw 4 Jackson C 15 Chris McC Team	rge Jr. ( Gowens ( ninaga ( ister er undre kes ards Dronin	<ul> <li>31:22</li> <li>26:01</li> <li>26:20</li> <li>22:46</li> <li>16:25</li> <li>13:01</li> <li>15:28</li> <li>03:10</li> <li>00:53</li> </ul>	5-9 4-7 7-12 1-7 3-4 1-2 3-5 0-0 0-0 0-0	0-0 2-3 3-5 4-7 1-3 1-2 0-0 2-4 0-0 2-4 0-0 0-0 0-0	4-6 0-1 0-0 3-5 1-2 1-2 0-0 1-2 0-0 0-0	2 0 0 0 0 0 1 0 0 0 0 0 0 0 0 0	2 7 4 1 2 0 4 1 1 0 0 4 4	4 7 4 1 2 0 5 1 1 0 0 4	1 2 2 2 1 4 1 0 0 0	5 6 1 1 4 1 2 0 1 0 1 0 0	11 16 11 18 6 8 3 8 3 8 1 0 0 0	1 12 0 2 1 0 0 1 1 1 0 0 20	2 7 3 2 0 1 2 0 0 0 0 0 0 0 0 1 7	1 2 1 0 1 1 1 1 0 0 0 0 10	3 1 0 0 1 0 0 0 0 0 0	0 0 0 0 0 0 0 0 0 0 0 0 0 0	18 23 19 -3 5 17 0 -1 -5 -1 -1 -1 14		FT% 3PT% FT% GM FG% 3PT% FT%	4-6 14-26 6-12 9-15 30-57 15-29 13-21	66.7% 53.8% 50.0% 60% 52.6% 51.7% 61.9%
5 Bryce Mcl 30 Keisei Tor 10 Kobe Web 0 C.J. Wilch 35 Eduardo A 14 Trevor Lak 23 Keon Edw 4 Jackson C 15 Chris McC Team	rge Jr. ( Gowens ( ninaga ( ister er undre kes ards Dronin	<ul> <li>31:22</li> <li>26:01</li> <li>26:20</li> <li>22:46</li> <li>16:25</li> <li>13:01</li> <li>15:28</li> <li>03:10</li> <li>00:53</li> </ul>	5-9 4-7 7-12 1-7 3-4 1-2 3-5 0-0 0-0 0-0 0-0 30-57	0-0 2-3 3-5 4-7 1-3 1-2 0-0 2-4 0-0 2-4 0-0 0-0 0-0 15-29	4-6 0-1 0-0 3-5 1-2 1-2 0-0 1-2 0-0 1-2 0-0 0-0 0-0 0-0	2 0 0 0 0 0 0 0 0 0 0 0 0 0 0 0 0 0 0 0	2 7 4 1 2 0 4 1 1 0 0 4 28	4 7 4 1 2 0 5 1 1 1 0 0 4 31	1 2 5 2 2 1 4 1 0 0 0 2 1 21	5 6 1 4 1 2 0 1 0 0 21	111 16 11 18 6 8 3 8 1 0 0 0 88	1 12 0 2 1 0 0 1 1 1 0 0 20 7 6	2 7 3 2 0 1 2 0 0 0 0 0 0 0 0 0 17 chn	1 2 1 0 1 1 1 0 0 0 0 10 ical	3 1 0 0 1 0 0 0 0 0 0 0 5 Foul	0 0 0 0 0 0 0 0 0 0 0 0 0 0 0 0 0 0 0	18 23 19 -3 5 17 0 -1 -5 -1 -1 -1 14		FT% 3PT% FT% GM FG% 3PT% FT%	4-6 14-26 6-12 9-15 30-57 15-29 13-21	66.7% 53.8% 50.0% 60% 52.6% 51.7% 61.9%
5 Bryce Mcl 30 Keisei Tor 10 Kobe Web 0 C.J. Wilch 35 Eduardo A 14 Trevor Lal 23 Keon Edw 4 Jackson C 15 Chris McC Team	rge Jr. () Gowens () ninaga () ster er er er er ster er ards zronin âraw	3 31:22 2 26:01 3 26:20 2 22:46 16:25 13:01 15:28 03:10 00:53 00:53 NEI	5-9 4-7 7-12 1-7 3-4 1-2 3-5 0-0 0-0 0-0 0-0 30-57	0-0 2-3 3-5 4-7 1-3 1-2 0-0 2-4 0-0 2-4 0-0 0-0 0-0 15-29	4-6 0-1 0-0 3-5 1-2 1-2 0-0 1-2 0-0 1-2 0-0 0-0 1-2 0-0 1-2 0-0 0-0	2 0 0 0 0 0 0 0 0 0 0 0 0 0 0 0 0 0 0 0	2 7 4 1 2 0 4 1 1 0 0 4 28 <b>KSU</b>	4 7 4 1 2 0 5 1 1 1 0 0 4 31	1 2 5 2 1 4 1 0 0 0 0 2 1 8	5 6 1 4 1 2 0 1 0 0 21	111 16 11 18 6 8 3 8 1 0 0 0 88	1 12 0 2 1 0 0 1 1 1 0 0 20 20 Te	2 7 3 2 0 1 2 0 0 0 0 0 0 0 0 0 1 7 chn	1 2 1 0 1 1 1 1 0 0 0 0 0 10 ical	3 1 0 0 1 0 0 0 0 0 0 0 0 0 0 5 Foul	0 0 0 0 0 0 0 0 0 0 0 0 0 0 0 0 0 0 0	18 23 19 -3 5 17 0 -1 -5 -1 -1 -1 14		FT% 3PT% FT% GM FG% 3PT% FT%	4-6 14-26 6-12 9-15 30-57 15-29 13-21	66.7% 53.8% 50.0% 60% 52.6% 51.7% 61.9%
5 Bryce Mct 30 Keisei Tor 10 Kobe Web 0 C.J. Wilch 35 Eduardo A 14 Trevor Lal 23 Keon Edw 4 Jackson C 15 Chris McC Team Totals	rge Jr. ( Gowens ( ininaga ( ster er undre kes ards Zronin àraw 8 (1 <sup>st</sup> 14:10)	3 31:22 2 26:01 3 26:20 2 22:46 16:25 13:01 15:28 03:10 00:53 00:53 NEI	5-9 4-7 7-12 1-7 3-4 1-2 3-5 0-0 0-0 0-0 0-0 30-57 8:10)	0-0 2-3 3-5 4-7 1-3 1-2 0-0 2-4 0-0 2-4 0-0 0-0 0-0 15-29	4-6 0-1 0-0 3-5 1-2 1-2 0-0 1-2 0-0 1-2 0-0 0-0 1-2 0-0 1-2 0-0 0-0	2 0 0 0 0 0 0 0 0 0 0 0 0 0 0 0 0 0 0 0	2 7 4 1 2 0 4 1 1 0 0 4 28	4 7 4 1 2 0 5 1 1 1 0 0 4 31	1 2 5 2 2 1 4 1 0 0 0 0 21 8 ₿ €	5 6 1 4 1 2 0 1 0 0 0 21	11 16 11 18 6 8 3 8 1 0 0 0 88 1 0 0 0 88 1 1 0 0 0 1 1 1 1 1 1 1 1 1 1 1 1 1	1 12 0 2 1 0 0 1 1 1 0 0 1 1 20 7 6 by P 1st	2 7 3 2 0 1 2 0 0 0 0 0 0 0 0 0 17 chn	1 2 1 0 1 1 1 1 0 0 0 0 0 10 ical	3 1 0 0 1 0 0 0 0 0 0 5 Foul corin	0 0 0 0 0 0 0 0 0 0 0 0 0 0 0 0 0 0 0	18 23 19 -3 5 17 0 -1 -5 -1 -1 -1 14		FT% 3PT% FT% GM FG% 3PT% FT%	4-6 14-26 6-12 9-15 30-57 15-29 13-21	66.7% 53.8% 50.0% 60% 52.6% 51.7% 61.9%
5 Bryce Mct 30 Keisei Tor 10 Kobe Web 0 C.J. Wilch 35 Eduardo A 14 Trevor Lal 23 Keon Edw 4 Jackson C 15 Chris McC Team Totals Biggest lead	rge Jr. ( Gowens ( ininaga ( ster er undre kes ards Zronin àraw 8 (1 <sup>st</sup> 14:10)	31:22 26:01 26:20 22:46 16:25 13:01 15:28 03:10 00:53 00:53 00:53 <b>NEI</b> 25 (2 <sup>nd</sup> 15(1 <sup>st</sup> §	5-9 4-7 7-12 1-7 3-4 1-2 3-5 0-0 0-0 0-0 0-0 30-57 8 8:10) :28)	0-0 2-3 3-5 4-7 1-3 1-2 0-0 0-0 0-0 0-0 0-0 0-0 15-29 Points Turno Paint	4-6 0-1 0-0 3-5 1-2 1-2 0-0 1-2 0-0 1-2 0-0 0-0 1-2 0-0 1-2 0-0 0-0	2 0 0 0 0 0 0 0 0 0 0 0 0 0 0 0 0	2 7 4 1 2 0 4 1 1 1 0 0 4 28 <b>KSL</b> 20	4 7 4 1 2 0 5 1 1 1 0 0 4 31 <b>NE</b>	1 2 5 2 2 1 4 1 0 0 0 0 2 1 2 1 8 8 9 3	5 6 1 4 1 2 0 1 0 0 21	11 16 11 18 6 8 3 8 1 0 0 0 88 1 0 0 0 88 1 1 0 0 0 0 88 1 0 0 0 0 88 1 1 1 1 1 1 1 1 1 1 1 1 1	1 12 0 2 1 0 0 1 1 1 0 0 20 20 Te	2 7 3 2 0 1 2 0 0 0 0 0 0 0 0 0 1 7 chn	1 2 1 0 1 1 1 0 0 0 0 10 10 ical d So	3 1 0 0 1 0 0 0 0 0 0 0 0 0 0 5 Foul	0 0 0 0 0 0 0 0 0 0 0 0 0 0 0 0 0 0 0	18 23 19 -3 5 17 0 -1 -5 -1 -1 -1 14		FT% 3PT% FT% GM FG% 3PT% FT%	4-6 14-26 6-12 9-15 30-57 15-29 13-21	66.7% 53.8% 50.0% 60% 52.6% 51.7% 61.9%
5 Bryce Mct 30 Ketsei Tor 10 Kobe Web 0 C.J. Wich 35 Eduardo A 14 Trevor Lai 23 Keon Edw 4 Jackson C 15 Chris McC Team Totals Biggest lead Best Scoring F	rge Jr. ( Gowens ( Sowens ( ster er andre es andre zronin àraw 8 (1 <sup>st</sup> 14:10) 8 (1 <sup>st</sup> 14:10)	31:22 26:01 26:20 22:46 16:25 13:01 15:28 03:10 00:53 00:53 00:53 <b>NEI</b> 25 (2 <sup>nd</sup> 15(1 <sup>st</sup> §	5-9 4-7 7-12 1-7 3-4 1-2 3-5 0-0 0-0 0-0 0-0 30-57 8 8:10) 1:28)	0-0 2-3 3-5 4-7 1-3 1-2 0-0 0-0 0-0 0-0 0-0 0-0 15-29 Points Turno Paint	4-6 0-1 0-0 3-5 1-2 0-0 1-2 0-0 1-2 0-0 0-0 13-21 3 from vers	2 0 0 0 0 0 0 0 0 0 0 0 0 0 0 0 0	2 7 4 1 2 0 4 1 1 1 0 0 4 28 <b>KSL</b> 20 34	4 7 4 1 2 0 5 1 1 1 0 0 4 31 <b>NE</b> 2 8	1 2 5 2 2 1 4 1 4 1 0 0 0 0 2 1 8 8 3	5 6 1 4 1 2 0 1 0 0 0 21	11 16 11 18 6 8 3 8 1 0 0 0 88 iod	1 12 0 2 1 0 0 1 1 1 0 0 1 1 20 7 6 by P 1st	2 7 3 2 0 1 2 0 0 0 0 0 0 0 0 0 0 1 7 chn erio	1 2 1 0 1 1 1 0 0 0 0 10 ical d Sc d	3 1 0 0 1 0 0 0 0 0 0 5 Foul corin	0 0 0 0 0 0 0 0 0 0 0 0 0 0 0 0 0 0 0	18 23 19 -3 5 17 0 -1 -5 -1 -1 -1 14		FT% 3PT% FT% GM FG% 3PT% FT%	4-6 14-26 6-12 9-15 30-57 15-29 13-21	66.7% 53.8% 50.0% 60% 52.6% 51.7% 61.9%

NCA	4					-	Oł 1/02/2	nio S 22 Pin	ketball St. at nacle E aska vs	Ne Bank /	vrena,	ska Linco					Offic	ials: Li	arry Si	cirotto. Lev	Game Di Attend	me: 7:01 F uration: 2: ance: 14,4
Dhio St.	87		Re	cord: 9-	2 (3-0)																	
				FG	3P	FT	R	ebou	unds	Fo	uls	ΤР	AS	-		Blo	ocks			Shooti	ng By P	eriod
NO. N	lame		Min	M-A	M-A	M-A	OR	DR	тот	PF	FD	IP	AS	то	ST	BS	BA	+/-	1 <sup>st</sup>	FG%	13-32	40.6%
10 Ju	ustin Ahrens	F	23:42	1-5	1-5	2-2	0	2	2	2	1	5	1	1	1	0	0	4		3PT%	7-19	36.8%
23 Ze	ed Key	F	34:24	3-5	0-0	1-2	6	8	14	2	4	7	2	1	0	1	0	8		FT%	1-2	50%
32 E	J. Liddell	F	40:33	2-14	1-5	5-6	3	5	8	4	6	10	7	3	0	4	0	7	2nd	FG%	13-26	50.0%
22 M	1alaki Branha	m G	42:07	13-19	6-10	3-4	0	6	6	2	2	35	1	2	0	0	0	11		3PT%	6-12	50.0%
55 Ja	amari Wheele	er G	31:26	6-8	4-5	0-0	3	4	7	2	1	16	1	5	1	0	0	14		FT%	6-8	75%
0 M	leechie Johns	son Jr.	20:43	2-5	2-4	0-0	0	1	1	3	0	6	2	2	2	0	0	0	:01	FG%	4-5	80.0%
3 E	ugene Brown	111	06:38	1-1	0-0	0-0	1	0	1	1	1	2	1	1	0	1	0	2		3PT%	3-3	100.0%
	oey Brunk		04:34	0-0	0-0	0-0	0	1	1	2	0	0	0	1	0	0	0	-5		FT%	4-4	100%
2 C	edric Russell		12:26	1-4	1-4	0-0	0	0	0	1	1	3	1	0	0	0	0	-3	GN	I FG%	30-63	47.6%
1 Ji	immy Sotos		08:27	1-2	1-1	0-0	0	1	1	0	0	3	2	0	0	0	0	2		3PT%	16-34	47.1%
Team							0	1	1			0		0						FT%	11-14	78.6%
				30-63	16-34				<u> </u>	_	10	87	18	16	4	6	0	8	_	Dood	Ball Reb	ounds: 0.
			Re	cord: 6-	8 (0-3)	11-14		29	42	19		07			÷	Foul	s::N					
lebrask	ka - 79			cord: 6-	8 (0-3) 3P	FT	Rei	bour	nds	Fou	ils .			chni	÷	Foul	s::N		151	Shooti	ng By P	
lebrask	ka - 79 Iame	F	Min	cord: 6- FG M-A	8 (0-3) 3P M-A	FT M-A	Rel	bour DR	nds TOT	Fou	IIS . FD	ТР	Te AS	сhn	ical ST	Foul Blo BS	s::N cks BA	+/+	1 <sup>st</sup>	Shooti FG%	ng By P 12-27	44.4%
lebrask NO. N 11 La	ka - 79 Iame at Mayen	F	Min 31:05	cord: 6- FG M-A 3-8	8 (0-3) 3P	FT	Rel or 3	bour	nds TOT 7	Fol PF 5	IIS . FD 3	<b>TP</b> 8	Te	TO 1	st 0	Blo BS 0	s::N	+/- -6	1 <sup>st</sup>	Shootin FG% 3PT%	ng By P	44.4% 25.0%
NO. N 11 La 13 D	ka - 79 <b>lame</b> at Mayen Derrick Walke	r F	Min	cord: 6- FG M-A	8 (0-3) 3P M-A 0-4	FT M-A 2-4	Rel	bour DR 4	nds TOT	Fou	IIS . FD 3	<b>TP</b> 8 15	Te AS	сhn	ST 0 4	Foul Blo BS	s::N cks BA 1	+/- -6 -15	Ĺ	Shootin FG% 3PT% FT%	ng By P 12-27 3-12 5-6	44.4% 25.0% 83.3%
NO. N 11 Li 13 D 1 A	ka - 79 Jame at Mayen Derrick Walke Jonzo Verge J	r F Jr. G	Min 31:05 34:21 22:26	cord: 6- FG M-A 3-8 6-10 1-6	8 (0-3) 3P M-A 0-4 0-0 0-1	FT M-A 2-4 3-4 4-6	Rel or 3 3 0	bour DR 4 7 2	nds TOT 7 10 2	Fol PF 5 3 0	<b>IIS</b> FD 3 5	<b>TP</b> 8 15 6	Te AS 1 1 4	TO 1 3 1	<b>ST</b> 0 4 2	Blo BS 0 0 0	cks BA 1 1	+/- -6 -15 -10	Ĺ	Shooti FG% 3PT% FT% <sup>1</sup> FG%	ng By P 12-27 3-12 5-6 13-31	44.4% 25.0% 83.3% 41.9%
NO. N 11 La 13 D 1 A 5 B	ka - 79 Jame at Mayen Derrick Walke Jonzo Verge J Bryce McGow	r F Jr. G vens G	Min 31:05 34:21 22:26 38:21	cord: 6- FG M-A 3-8 6-10 1-6 6-19	8 (0-3) 3P M-A 0-4 0-0	FT M-A 2-4 3-4	Rel or 3 3	bour DR 4 7	nds TOT 7 10	Fol PF 5 3	<b>IIS</b> FD 3 5	<b>TP</b> 8 15	Te AS 1 1	TO 1 3	ST 0 4	Blo BS 0 0	cks BA 1 1 1 3	+/- -6 -15 -10 -7	Ĺ	Shootii FG% 3PT% FT% <sup>1</sup> FG% 3PT%	ng By P 12-27 3-12 5-6 13-31 4-10	44.4% 25.0% 83.3% 41.9% 40.0%
NO. N 11 La 13 D 1 A 5 B 30 K	ka - 79 lame at Mayen Jerrick Walke Jonzo Verge Bryce McGow Keisei Tomina	r F Jr. G vens G	Min 31:05 34:21 22:26 38:21 16:41	cord: 6- FG M-A 3-8 6-10 1-6 6-19 2-5	8 (0-3) 3P M-A 0-4 0-0 0-1 2-6 1-4	FT M-A 2-4 3-4 4-6 4-4 2-2	Rel 0R 3 3 0 2 0	bour DR 4 7 2 3 0	nds TOT 7 10 2 5	Fol PF 5 3 0 1 1	IIS . FD 3 3 5 5 1	8 15 6 18 7	Te AS 1 4 2 1	TO 1 3 1 1 0	<b>ST</b> 0 4 2 1 0	<b>Blo</b> BS 0 0 0 0 0	cks BA 1 1 3 0	+/- -6 -15 -10 -7 -2	2 <sup>nc</sup>	Shootin FG% 3PT% FT% <sup>1</sup> FG% 3PT% FT%	ng By P 12-27 3-12 5-6 13-31 4-10 10-15	44.4% 25.0% 83.3% 41.9% 40.0% 66.7%
NO. N 11 Li 13 D 1 A 5 B 30 K 0 C	ka - 79 Jame at Mayen Derrick Walke Jonzo Verge J Bryce McGow	r F Jr. G vens G	Min 31:05 34:21 22:26 38:21	cord: 6- FG M-A 3-8 6-10 1-6 6-19	8 (0-3) 3P M-A 0-4 0-0 0-1 2-6	FT M-A 2-4 3-4 4-6 4-4	Rel oR 3 0 2	<b>bour</b> DR 4 7 2 3	nds TOT 7 10 2 5 0	Fol PF 5 3 0 1	IIS . FD 3 3 5 5 1	<b>TP</b> 8 15 6 18	<b>AS</b> 1 4 2	TO 1 3 1 1	<b>ST</b> 0 4 2 1	Blo BS 0 0 0 0	cks BA 1 1 1 3	+/- -6 -15 -10 -7	2 <sup>nc</sup>	Shooti FG% 3PT% FT% <sup>1</sup> FG% 3PT% FT% FG%	ng By P 12-27 3-12 5-6 13-31 4-10 10-15 2-7	44.4% 25.0% 83.3% 41.9% 40.0% 66.7% 28.6%
Iebrask NO. N 11 La 13 D 1 A 5 B 30 K 0 C 10 K	ka - 79 lame at Mayen Jerrick Walke Jonzo Verge , Bryce McGow Keisei Tomina, C.J. Wilcher	r F Jr. G vens G ga G	Min 31:05 34:21 22:26 38:21 16:41 34:11 30:56	cord: 6- FG M-A 3-8 6-10 1-6 6-19 2-5 5-8	8 (0-3) 3P M-A 0-4 0-0 0-1 2-6 1-4 3-4	FT M-A 2-4 3-4 4-6 4-4 2-2 0-0	Rel 0R 3 3 0 2 0 1 0	bour DR 4 7 2 3 0 0 3	nds TOT 7 10 2 5 0 1	Fol PF 5 3 0 1 1 2 1	IIS . FD 3 3 5 5 1 1 1	<b>TP</b> 8 15 6 18 7 13	<b>AS</b> 1 1 4 2 1 1	TO 1 3 1 1 0 0	<b>ST</b> 0 4 2 1 0 0 0	<b>Blo</b> BS 0 0 0 0 0 0 0 0 0 0 0 0 0	cks BA 1 1 3 0 0 0	+/- -6 -15 -10 -7 -2 -5	2 <sup>nc</sup>	Shootin FG% 3PT% FT% <sup>1</sup> FG% 3PT% FT%	ng By P 12-27 3-12 5-6 13-31 4-10 10-15	44.4% 25.0% 83.3% 41.9% 40.0% 66.7% 28.6% 100.0%
NO. N 11 La 13 D 1 A 5 B 30 K 0 C 10 K 35 E	ka - 79 lame at Mayen )errick Walke klonzo Verge - Bryce McGow kcisei Tomina; J. Wilcher Sobe Webster Sobe Webster	r F Jr. G vens G ga G	Min 31:05 34:21 22:26 38:21 16:41 34:11 30:56 10:36	cord: 6- FG M-A 3-8 6-10 1-6 6-19 2-5 5-8 2-6	8 (0-3) 3P M-A 0-4 0-0 0-1 2-6 1-4 3-4 2-3 0-0	FT M-A 2-4 3-4 4-6 4-4 2-2 0-0 2-3 0-0	Rel 0R 3 3 0 2 0 1 0 1 0 0	bour DR 4 7 2 3 0 0 3 3	nds TOT 7 10 2 5 0 1 3 3 3	Fol PF 5 3 0 1 1 2	IIS . FD 3 3 5 5 5 1 1 1 0	TP 8 15 6 18 7 13 8 4	Te AS 1 1 4 2 1 1 2 1	TO 1 3 1 1 0 0 1 1	<b>ST</b> 0 4 2 1 0 0 0 0 2	<b>Blo</b> BS 0 0 0 0 0 0 0 0 0 0 0 0 0	cks BA 1 1 1 3 0 0 0 0	+/- -6 -15 -10 -7 -2 -5 -4 7	2 <sup>ne</sup>	Shootin FG% 3PT% FT% 4 FG% 3PT% FT% 3PT% FT%	ng By P 12-27 3-12 5-6 13-31 4-10 10-15 2-7 1-1	44.4% 25.0% 83.3% 41.9% 40.0% 66.7% 28.6% 100.0%
NO. N 11 La 13 D 1 A 5 B 30 K 0 C 10 K 35 E 14 T	ka - 79 Jame at Mayen Jerrick Walke Jonzo Verge - Bryce McGow eisei Tomina, C.J. Wilcher Cobe Webster	r F Jr. G vens G ga G	Min 31:05 34:21 22:26 38:21 16:41 34:11 30:56	cord: 6- FG M-A 3-8 6-10 1-6 6-19 2-5 5-8 2-6 2-2	8 (0-3) 3P M-A 0-4 0-0 0-1 2-6 1-4 3-4 2-3	FT M-A 2-4 3-4 4-6 4-4 2-2 0-0 2-3	Rel or 3 0 2 0 1 0 0 0 0	bour DR 4 7 2 3 0 0 3	nds TOT 7 10 2 5 0 1 3 3 0	Fol PF 5 3 0 1 1 2 1 2	IIS . FD 3 3 5 5 1 1 1	TP 8 15 6 18 7 13 8 4 0	<b>AS</b> 1 1 4 2 1 1 2	TO 1 3 1 1 0 0 1 1 0	<b>ST</b> 0 4 2 1 0 0 0	<b>Blo</b> BS 0 0 0 0 0 0 0 0 0 0 0 0 0	cks BA 1 1 3 0 0 0	+/- -6 -15 -10 -7 -2 -5 -4	2 <sup>ne</sup>	Shooti FG% 3PT% FT% <sup>1</sup> FG% 3PT% FG% 3PT%	ng By P 12-27 3-12 5-6 13-31 4-10 10-15 2-7 1-1 2-2	44.4% 25.0% 83.3% 41.9% 66.7% 28.6% 100.0% 100% 41.5%
NO. N 11 Li 13 D 1 A 5 B 30 K 0 C 10 K 35 E 14 Ti Team	ka - 79 lame Derrick Walke Jonzo Verge , Bryce McGow Keisei Tomina, J.J. Wilcher Kobe Webster Gubardo Andre Trevor Lakes	r F Jr. G vens G ga G	Min 31:05 34:21 22:26 38:21 16:41 34:11 30:56 10:36	cord: 6- FG M-A 3-8 6-10 1-6 6-19 2-5 5-8 2-6 2-2 0-1	8 (0-3) 3P M-A 0-4 0-0 0-1 2-6 1-4 3-4 2-3 0-0 0-1	FT M-A 2-4 3-4 4-6 4-4 2-2 0-0 2-3 0-0 0-0 0-0	Re 0R 3 3 0 2 0 1 0 0 0 2 2 0 0 2 0 2 0 2 0 0 2 0 0 2 0 0 2 0 0 2 0 0 2 0 0 2 0 0 0 0 2 0 0 0 0 0 0 0 0 0 0 0 0 0	bour DR 4 7 2 3 0 0 3 3 0 1	nds TOT 7 10 2 5 0 1 3 3 0 3	Fol PF 5 3 0 1 1 2 1 2 1	IIS . FD 3 3 3 5 5 1 1 1 1 0 0	TP 8 15 6 18 7 13 8 4 0 0	<b>AS</b> 1 1 4 2 1 1 2 1 0	TO 1 3 1 1 0 0 1 1 1 0 0	<b>ST</b> 0 4 2 1 0 0 0 2 0	<b>Blo</b> BS 0 0 0 0 0 0 0 0 0 0 0 0 0	cks BA 1 1 1 3 0 0 0 0 0 0	+/- -6 -15 -10 -7 -2 -5 -4 7 2	2 <sup>ne</sup>	Shootin FG% 3PT% FT% 3PT% FT% 1FG% 3PT% FT% 1FG%	ng By P 12-27 3-12 5-6 13-31 4-10 10-15 2-7 1-1 2-2 27-65	44.4% 25.0% 83.3% 41.9% 40.0% 66.7% 28.6% 100.0% 100% 41.5% 34.8%
NO. N 11 Li 13 D 1 A 5 B 30 K 0 C 10 K 35 E 14 Ti Team	ka - 79 lame Derrick Walke Jonzo Verge , Bryce McGow Keisei Tomina, J.J. Wilcher Kobe Webster Gubardo Andre Trevor Lakes	r F Jr. G vens G ga G	Min 31:05 34:21 22:26 38:21 16:41 34:11 30:56 10:36	cord: 6- FG M-A 3-8 6-10 1-6 6-19 2-5 5-8 2-6 2-2	8 (0-3) 3P M-A 0-4 0-0 0-1 2-6 1-4 3-4 2-3 0-0 0-1	FT M-A 2-4 3-4 4-6 4-4 2-2 0-0 2-3 0-0	Re 0R 3 3 0 2 0 1 0 0 0 2 2 0 0 2 0 2 0 2 0 0 2 0 0 2 0 0 2 0 0 2 0 0 2 0 0 2 0 0 0 0 2 0 0 0 0 0 0 0 0 0 0 0 0 0	bour DR 4 7 2 3 0 0 3 3 0 0 3 3 0	nds TOT 7 10 2 5 0 1 3 3 0	Fol PF 5 3 0 1 1 2 1 2 1	IIS . FD 3 3 3 5 5 1 1 1 1 0 0	TP 8 15 6 18 7 13 8 4 0	<b>AS</b> 1 1 1 2 1 1 2 1 0 13	TO 1 3 1 1 0 0 1 1 0 0 8	<b>ST</b> 0 4 2 1 0 0 0 2 0 9	<b>Blo</b> <b>BS</b> 0 0 0 0 0 0 0 0 0 0 0 0 0	cks BA 1 1 1 1 3 0 0 0 0 0 0 0 0 0	+/- -6 -15 -10 -7 -2 -5 -4 7	2 <sup>ne</sup>	Shootii FG% 3PT% FT% <sup>1</sup> FG% 3PT% FT% 1FG% 3PT% FT%	ng By P 12-27 3-12 5-6 13-31 4-10 10-15 2-7 1-1 2-2 27-65 8-23 17-23	44.4% 25.0% 83.3% 41.9% 40.0% 66.7% 28.6% 100.% 100% 41.5% 34.8% 73.9%
13 D 1 A 5 B 30 K 0 C 10 K 35 E 14 T	ka - 79 lame Derrick Walke Jonzo Verge , Bryce McGow Keisei Tomina, J.J. Wilcher Kobe Webster Gubardo Andre Trevor Lakes	r F Jr. G vens G ga G	Min 31:05 34:21 22:26 38:21 16:41 34:11 30:56 10:36	cord: 6- FG M-A 3-8 6-10 1-6 6-19 2-5 5-8 2-5 5-8 2-2 0-1 27-65	8 (0-3) 3P M-A 0-4 0-0 0-1 2-6 1-4 3-4 2-3 0-0 0-1 8-23	FT M-A 2-4 3-4 4-6 4-4 2-2 0-0 2-3 0-0 0-0 0-0 17-23	Rel 0R 3 0 2 0 1 0 0 0 2 11 11	bour DR 4 7 2 3 0 0 3 0 1 23	nds TOT 7 10 2 5 0 1 3 3 0 3 34	Fol PF 5 3 0 1 1 2 1 2 1 1 1 2 1 1 1 2 1 1 2 1 1 2 1 1 2 1 1 2 1 1 2 1 1 2 1 1 1 2 1 1 1 2 1 1 1 1 1 1 1 1 1 1 1 1 1	IIS . FD 3 3 3 5 5 5 1 1 1 1 0 0 0 19	TP 8 15 6 18 7 13 8 4 0 0 79	Te AS 1 1 1 2 1 1 2 1 0 13 Te	TO 1 3 1 1 0 0 1 1 0 0 8 bchn	<b>ST</b> 0 4 2 1 0 0 0 2 0 0 9 9 <b>ical</b>	<b>Bio</b> BS 0 0 0 0 0 0 0 0 0 0 0 0 0 0 0 0 0 0	cks BA 1 1 1 1 3 0 0 0 0 0 0 0 0 0 0 0 0 0 0 0	+/- -6 -15 -10 -7 -2 -5 -4 7 2 -8	2 <sup>ne</sup>	Shootii FG% 3PT% FT% <sup>1</sup> FG% 3PT% FT% 1FG% 3PT% FT%	ng By P 12-27 3-12 5-6 13-31 4-10 10-15 2-7 1-1 2-2 27-65 8-23 17-23	44.4% 25.0% 83.3% 41.9%
NO. N 11 Li 13 D 1 A 5 B 30 K 0 C 10 K 35 E 14 Ti Team	ta - 79 tame at Mayen at Mayen to at May	r F Jr. G ga G ga G o <b>OSU</b> 8 (1 <sup>st</sup> 11:36)	Min 31:05 34:21 22:26 38:21 16:41 34:11 30:56 10:36 06:23 NI 5 (2 <sup>nc</sup>	cord: 6- FG M-A 3-8 6-10 1-6 6-19 2-5 5-8 2-6 2-2 0-1 27-65	8 (0-3) 3P M-A 0-4 0-0 0-1 2-6 1-4 3-4 2-3 0-0 0-1 8-23	FT M-A 2-4 3-4 4-6 4-4 2-2 0-0 2-3 0-0 0-0 17-23 s from	Rel 0R 3 0 2 0 1 0 0 0 2 11 11	bour DR 4 7 2 3 0 0 3 3 0 1	nds TOT 7 10 2 5 0 1 3 3 0 3 34 U	Fol PF 5 3 0 1 1 2 1 2 1	IIS . FD 3 3 3 5 5 5 1 1 1 1 0 0 0 19	TP 8 15 6 18 7 13 8 4 0 0 79	Te AS 1 1 2 1 1 2 1 0 13 Te by	TO 1 3 1 1 0 0 1 1 0 0 8	<b>ST</b> 0 4 2 1 0 0 0 2 0 0 9 9 <b>ical</b>	Foul Blo BS 0 0 0 0 0 0 0 0 0	s::N BA 1 1 1 1 3 0 0 0 0 0 0 0 0 0 0 0 0 0 0 0	+/- -6 -15 -10 -7 -2 -5 -4 7 2 -8	2 <sup>ne</sup>	Shootii FG% 3PT% FT% <sup>1</sup> FG% 3PT% FT% 1FG% 3PT% FT%	ng By P 12-27 3-12 5-6 13-31 4-10 10-15 2-7 1-1 2-2 27-65 8-23 17-23	44.4% 25.0% 83.3% 41.9% 40.0% 66.7% 28.6% 100.0% 100% 41.5% 34.8% 73.9%
NO. N           11         La           13         D           1         A           5         B           30         K           0         C           10         K           35         E           14         To           Team         Totals	ta - 79 tame at Mayen at Mayen to at May	r F Jr. G ga G ga G o	Min 31:05 34:21 22:26 38:21 16:41 34:11 30:56 10:36 06:23 NI 5 (2 <sup>nc</sup>	cord: 6- FG M-A 3-8 6-10 1-6 6-19 2-5 5-8 2-6 2-2 0-1 27-65 B 2:10)	8 (0-3) 3P M-A 0-4 0-0 0-1 2-6 1-4 3-4 2-3 0-0 0-1 8-23 Point	FT M-A 2-4 3-4 4-6 4-4 2-2 0-0 2-3 0-0 0-0 17-23 s from	Rel 0R 3 0 2 0 1 0 0 0 2 11 11	DR 4 7 2 3 0 0 3 0 1 23 OS	nds TOT 7 10 2 5 0 1 3 0 3 3 0 3 3 4 1 1 1 1 1 1 1 1 1 1 1 1 1	Fol PF 5 3 0 1 2 1 2 1 16 EB	IIS FD 3 3 5 5 5 1 1 1 0 0 0	TP 8 15 6 18 7 13 8 4 0 0 79	Te AS 1 1 2 1 1 2 1 0 13 Te 15t	TO 1 3 1 1 0 0 1 1 0 0 1 1 0 0 1 1 0 0 1 1 0 0 1 1 0 0 1 1 0 0 1 1 1 0 0 0 1 1 1 0 0 0 1 1 1 0 0 0 1 1 1 0 0 0 1 1 1 0 0 0 1 1 1 0 0 0 1 1 1 0 0 0 1 1 1 0 0 0 1 1 1 0 0 0 1 1 1 0 0 0 1 1 1 1 0 0 1 1 1 1 1 0 0 1 1 1 1 1 1 1 1 1 1 1 1 1	57 0 4 2 1 0 0 2 0 2 0 9 ical 9 ical 57 0 4 2 1 0 0 2 0 5 0 2 0 5 0 2 0 5 5 5 5 5 5 5 5 5 5 5 5 5	<b>Blo</b> <b>Blo</b> <b>B</b> <b>0</b> 0 0 0 0 0 0 0 0 0 0 <b>0</b> <b>0</b>	s::N BA 1 1 1 1 1 1 1 1 1 1 1 1 1	+/- -6 -15 -10 -7 -2 -5 -4 7 2 -8	2 <sup>ne</sup>	Shootii FG% 3PT% FT% <sup>1</sup> FG% 3PT% FT% 1FG% 3PT% FT%	ng By P 12-27 3-12 5-6 13-31 4-10 10-15 2-7 1-1 2-2 27-65 8-23 17-23	44.4% 25.0% 83.3% 41.9% 40.0% 66.7% 28.6% 100.0% 100% 41.5% 34.8% 73.9%
NO. N           11         Li           13         D           1         A           5         B           30         K           0         C           10         K           35         E           10         K           35         E           10         K           35         E           14         Tr           Totals         Biggess           Best S         Lead C	ta - 79 tame at Mayen Derrick Walke lorzo Verge ticsei Tomina, LJ. Wilcher Cobe Webster cisei Tomina, SJ. Wilcher revor Lakes st lead tooring Run Changes	r F Jr. G ivens G ga G 8 (1 <sup>st</sup> 11:36) 11(1 <sup>st OT</sup> 3:36 8	Min           31:05           34:21           22:26           38:21           16:41           34:11           30:56           10:36           06:23           NI           5 (2 <sup>nc</sup> )           10(1 <sup>s</sup> )	cord: 6- FG M-A 3-8 6-10 1-6 6-19 2-5 5-8 2-6 2-2 0-1 27-65 B 2:10)	8 (0-3) 3P M-A 0-4 0-0 0-1 2-6 1-4 2-3 0-0 0-1 8-23 Point Turne Paint Secon	FT M-A 2-4 3-4 4-6 4-4 2-2 0-0 2-3 0-0 0-0 17-23 s from overs	Rel or 3 3 0 2 0 1 0 0 0 2 11	bour DR 4 7 2 3 0 0 3 0 1 23 OS 0 1 23 OS	nds TOT 7 10 2 5 0 1 3 0 3 3 0 3 3 4 5 0 1 3 3 3 3 4 5 5 0 1 3 3 3 3 3 4 5 5 0 1 3 3 3 3 3 3 3 5 5 1 1 1 1 1 1 1 1 1 1 1 1 1	FoL PF 5 3 0 1 1 2 1 2 1 2 1 1 6 <b>EB</b> 4 38 12	IIS . FD 3 3 3 5 5 5 1 1 1 1 0 0 0 19	TP 8 15 6 18 7 13 8 4 0 0 79	Te AS 1 1 2 1 1 2 1 0 13 Te by	TO 1 3 1 1 0 0 1 1 0 0 8 echni Peri	ical ST 0 4 2 1 0 0 2 0 0 2 0 9 9 ical	Foul Blo BS 0 0 0 0 0 0 0 0 0	s::N BA 1 1 1 1 1 1 1 1 1 1 1 1 1	+/- -6 -15 -10 -7 -2 -5 -4 7 2 -8	2 <sup>ne</sup>	Shootii FG% 3PT% FT% <sup>1</sup> FG% 3PT% FT% 1FG% 3PT% FT%	ng By P 12-27 3-12 5-6 13-31 4-10 10-15 2-7 1-1 2-2 27-65 8-23 17-23	44.4% 25.0% 83.3% 41.9% 40.0% 66.7% 28.6% 100.% 100% 41.5% 34.8% 73.9%
NO. N           11         Li           13         D           1         A           5         B           30         K           0         C           10         K           35         E           10         K           35         E           14         Ti           Totals         E           Biggess         B           Lead C         Times	ta - 79 tame at Mayen Derrick Walke lorzo Verge ticsei Tomina, LJ. Wilcher Cobe Webster cisei Tomina, SJ. Wilcher revor Lakes st lead tooring Run Changes	r F Jr. G lens G ga G <b>OSU</b> 8 (1 <sup>st</sup> 11:36) 11(1 <sup>st OT</sup> 3:36	Min           31:05           34:21           22:26           38:21           16:41           34:11           30:56           10:36           06:23           NI           5 (2 <sup>nc</sup> )           10(1 <sup>s</sup> )	cord: 6- FG M-A 3-8 6-10 1-6 6-19 2-5 5-8 2-6 2-2 0-1 27-65 B 27-65 B 27-65 B 27-65	8 (0-3) 3P M-A 0-4 0-0 0-1 2-6 1-4 2-3 0-0 0-1 8-23 Point Turne Paint Secon	FT M-A 2-4 3-4 4-6 4-4 2-2 0-0 2-3 0-0 0-0 17-23 s from overs md Chaas	Rel or 3 3 0 2 0 1 0 0 0 2 11	bour DR 4 7 2 3 0 0 3 0 1 23 0 0 5 6 28 0 0 1 23 0 0 1 23 0 0 1 23 0 0 1 23 0 0 1 23 0 0 1 23 0 0 1 23 0 0 1 23 0 0 1 23 0 0 1 23 0 0 1 23 0 0 1 23 0 0 1 23 0 0 1 23 0 0 1 23 0 0 1 23 0 0 1 23 0 0 1 23 0 0 1 23 0 1 23 0 1 23 0 1 23 0 1 23 0 1 23 1 23 1 23 1 23 1 23 1 23 23 1 23 23 23 23 23 23 23 23 23 23	nds TOT 7 10 2 5 0 1 3 3 0 3 3 3 4 5 0 1 3 3 3 3 4 5 0 1 3 3 3 3 4 5 5 0 1 3 3 3 3 3 3 3 4 5 5 5 5 6 1 1 5 5 6 1 5 5 6 1 1 5 5 6 1 1 1 1 1 1 1 1 1 1 1 1 1	FoL PF 5 3 0 1 1 2 1 2 1 2 1 1 6 <b>EB</b>	IIS FD 3 3 5 5 5 1 1 1 0 0 0	TP 8 15 6 18 7 13 8 4 0 0 0 79 riod	Te AS 1 1 2 1 1 2 1 0 13 Te 15t	TO 1 3 1 1 0 0 1 1 0 0 1 1 0 0 1 1 0 0 8 bchni Perie 2nd	57 0 4 2 1 0 0 2 0 2 0 9 ical 9 ical 57 0 4 2 1 0 0 2 0 5 0 2 0 5 0 2 0 5 5 5 5 5 5 5 5 5 5 5 5 5	Bio           BS           0	s::N BA 1 1 1 1 1 1 1 1 1 1 1 1 1	+/- -6 -15 -10 -7 -2 -5 -4 7 2 -8	2 <sup>ne</sup>	Shootii FG% 3PT% FT% <sup>1</sup> FG% 3PT% FT% 1FG% 3PT% FT%	ng By P 12-27 3-12 5-6 13-31 4-10 10-15 2-7 1-1 2-2 27-65 8-23 17-23	44.4% 25.0% 83.3% 41.9% 40.0% 66.7% 28.6% 100.% 100% 41.5% 34.8% 73.9%

NO. 13 OHIO STATE 87, NEBRASKA 79 (OT)

		NO	. 10	MIC	H	GA	N	STA	T	7	'9,	N		BR	AS	SK	A	57			
NC	244						<b>Veb</b>	l Basketb <b>raska a</b> Breslin Evi 2021-22 M	at Mi	chig enter,	gan East l	St.	3		Offici	als: L	amont 5	Simpson, Da	onnie	Game Du Attenda	ne: 7:00 PM ration: 1:52 nce: 14,797
Nebra	aska - 67		Re	cord: 6-	9 (0-4)																,,
				FG	3P	FT		ounds	Fo		TP	AS	то	ST	Blo		+/-			ng By Pe	riod
-	Name		Min	M-A	M-A			DR TOT		FD		-	-			BA		1 <sup>st</sup> FG		15-31	48.4%
11	Lat Mayen	F		1-3	1-3	0-0		3 4	1	0	3	1	1	1	0	0	-6		Т%	3-11	27.3%
13	Derrick Walke			8-9	0-0	0-0		1 1	1	2	16	2	4	2	1	1	-8	FT		1-1	100%
1	Alonzo Verge			2-10	0-1	1-1		3 4	2	-	5	~	3	2	0	2	-12	2 <sup>nd</sup> FG		12-29	41.4%
5	Bryce McGow			5-16	1-7	2-2		3 4	1	1	13	4	5	2	0	1	-4		T%	4-12	33.3%
30	Keisei Tomina	iga G		1-4	1-4	0-0	-	2 2	2	0	3	1	1	1	0	0	-13	FT		5-10	50%
0	C.J. Wilcher Kobe Webster		21:14	4-9	2-4	0-1	-	1 1 4 4	1	1	10	0	0	1	0	0	-8	GM FG		27-60	45.0%
10 14	Trevor Lakes		19:55	0-0	0-0	0-0		4 4 2 2	0	2	13 0	2	1	1	0	1	1 -6	3P FT		7-23 6-11	30.4% 54.5%
35	Eduardo Andr	_	07:53	1-1	0-0	2-4		2 2	5	3	4	0	0	2	0	0	-0 -2			-	
4	Jackson Cron	•		0-0	0-0	0-0		2 3	0	0	4	0	0	2	0	0	-2	D	ead	Ball Rebo	unds: 2, 0
		iin	00:12	0-0	0-0	0-0		0 0	0	0	0	0	0	0	0	0	-2				
Tear				07.00	7.00	0.44		21 27	15	10		15		10		5	-12				
Tota	115			27-60	7-23	6-11	6 3	21 27	15	12	67	15	15	12		-					
												Т	echr	lical	Foul	Is::N	ONE				
Michi	igan St 79		Re	cord: 1																	
NO	Nomo		Min	FG	3P	FT		bound		buls	TP	AS	то	ST		ocks	+/-			ng By Pe	
-	Name		Min	M-A	M-A	M-A	OR	DR TO	T PF	FD		-		-	BS	ва		1 <sup>st</sup> FG	i%	17-31	54.8%
10	Joey Hauser	am Ir - F	21:13	M-A	M-A 0-1	M-A 1-1	OR 2	<b>DR TO</b> 6 8	T PF	FD 1	3	5	3	1	BS 0	<b>ВА</b> 0	8	1 <sup>st</sup> FG 3P	1% T%	17-31 3-8	54.8% 37.5%
10 30	Joey Hauser Marcus Bingh	am Jr. F	21:13 19:04	M-A 1-3 2-4	M-A 0-1 0-1	M-A 1-1 0-0	0R 2 0	DR TO 6 8 4 4	т рр 3 0	FD 1 0	3 4	5	3 0	1	вs 0 0	ва 0 0	8 -1	1 <sup>st</sup> FG 3P FT	1% T% %	17-31 3-8 1-2	54.8% 37.5% 50%
10 30 44	Joey Hauser Marcus Bingh Gabe Brown	am Jr. F	21:13 19:04 32:35	M-A 1-3 2-4 6-15	M-A 0-1 0-1 2-5	M-A 1-1 0-0 0-0	0R 2 0	DR TO 6 8 4 4 4 4	T PF 3 0	FD 1 0 2	3 4 14	5 1 1	3 0 1	1 1 4	BS 0 0 2	BA 0 0	8 -1 16	1 <sup>st</sup> FG 3P FT 2 <sup>nd</sup> FG	1% T% %	17-31 3-8 1-2 12-25	54.8% 37.5% 50% 48.0%
10 30 44 2	Joey Hauser Marcus Bingh Gabe Brown Tyson Walker	am Jr. F F	21:13 19:04 32:35 22:40	M-A 1-3 2-4 6-15 3-6	M-A 0-1 0-1 2-5 2-3	M-A 1-1 0-0 0-0 2-2	OR 2 0 0	DR TO 6 8 4 4 4 4 0 0	T PF 3 0 1 2	FD 1 0 2 2	3 4 14 10	5 1 1 5	3 0 1 2	1 1 4 2	BS 0 0 2 0	BA 0 0 0	8 -1 16 6	1 <sup>st</sup> FG 3P FT 2 <sup>nd</sup> FG 3P	1% T% % 1% T%	17-31 3-8 1-2 12-25 5-9	54.8% 37.5% 50% 48.0% 55.6%
10 30 44 2 5	Joey Hauser Marcus Bingh Gabe Brown Tyson Walker Max Christie	am Jr. F	21:13 19:04 32:35 22:40 30:34	M-A 1-3 2-4 6-15 3-6 7-9	M-A 0-1 2-5 2-3 3-4	M-A 1-1 0-0 0-0 2-2 4-4	0R 2 0 0 0 2	DR         TO           6         8           4         4           4         4           0         0           2         4	T PF 3 0 1 2 1	FD 1 2 2 2	3 4 14 10 21	5 1 1 5 1	3 0 1 2 3	1 1 4 2 1	BS 0 0 2 0 0	BA 0 0 0 0 0	8 -1 16 6 0	1 <sup>st</sup> FG 3P' FT' 2 <sup>nd</sup> FG 3P' FT'	1% T% % 1% T% %	17-31 3-8 1-2 12-25 5-9 12-17	54.8% 37.5% 50% 48.0% 55.6% 70.6%
10 30 44 2	Joey Hauser Marcus Bingh Gabe Brown Tyson Walker	am Jr. F F	21:13 19:04 32:35 22:40	M-A 1-3 2-4 6-15 3-6	M-A 0-1 0-1 2-5 2-3	M-A 1-1 0-0 2-2 4-4 0-1	OR 2 0 0	DR         TO           6         8           4         4           4         4           0         0           2         4	T PF 3 0 1 2	FD 1 0 2 2	3 4 14 10	5 1 1 5	3 0 1 2	1 1 4 2	BS 0 0 2 0	BA 0 0 0	8 -1 16 6	1 <sup>st</sup> FG 3P FT 2 <sup>nd</sup> FG 3P FT GM FG	1% T% 1% T% %	17-31 3-8 1-2 12-25 5-9 12-17 29-56	54.8% 37.5% 50% 48.0% 55.6% 70.6% 51.8%
10 30 44 2 5 11	Joey Hauser Marcus Bingh Gabe Brown Tyson Walker Max Christie A.J. Hoggard	am Jr. F F	21:13 19:04 32:35 22:40 30:34 20:10	M-A 1-3 2-4 6-15 3-6 7-9 3-5	M-A 0-1 2-5 2-3 3-4 0-0	M-A 1-1 0-0 0-0 2-2 4-4	0R 2 0 0 2 1 2	DR         TO           6         8           4         4           4         4           0         0           2         4           1         2	T PF 3 0 1 2 1 1 1	FD 1 2 2 2 2 2	3 4 14 10 21 6 12	5 1 1 5 1 3 2	3 0 1 2 3 7 1	1 1 4 2 1 1 1	BS 0 2 0 0 2 0 2 1	BA 0 0 0 0 0 0 0 0 0	8 -1 16 6 0 11 8	1 <sup>st</sup> FG 3P' FT' 2 <sup>nd</sup> FG 3P' FT'	1% T% 1% T% % 1% T%	17-31 3-8 1-2 12-25 5-9 12-17	54.8% 37.5% 50% 48.0% 55.6% 70.6% 51.8% 47.1%
10 30 44 2 5 11 25	Joey Hauser Marcus Bingh Gabe Brown Tyson Walker Max Christie A.J. Hoggard Malik Hall	am Jr. F F	21:13 19:04 32:35 22:40 30:34 20:10 22:18	M-A 1-3 2-4 6-15 3-6 7-9 3-5 5-6	M-A 0-1 2-5 2-3 3-4 0-0 1-1	M-A 1-1 0-0 2-2 4-4 0-1 1-5	0R 2 0 0 0 2 1	DR         TO           6         8           4         4           4         4           0         0           2         4           1         2           4         6	T PF 3 0 1 2 1 1	FD 1 2 2 2 2 3	3 4 14 10 21 6	5 1 1 5 1 3	3 0 1 2 3 7	1 1 4 2 1 1	BS 0 2 0 0 0 2	BA 0 0 0 0 0 0 0	8 -1 16 6 0 11	1 <sup>st</sup> FG 3P FT 2 <sup>nd</sup> FG 3P FT GM FG 3P FT	1% T% % 1% T% % T% %	17-31 3-8 1-2 12-25 5-9 12-17 29-56 8-17 13-19	54.8% 37.5% 50% 48.0% 55.6% 70.6% 51.8% 47.1% 68.4%
10 30 44 2 5 11 25 34	Joey Hauser Marcus Bingh Gabe Brown Tyson Walker Max Christie A.J. Hoggard Malik Hall Julius Marble Jaden Akins	am Jr. F F G	21:13 19:04 32:35 22:40 30:34 20:10 22:18 12:48	M-A 1-3 2-4 6-15 3-6 7-9 3-5 5-6 1-2	M-A 0-1 2-5 2-3 3-4 0-0 1-1 0-0	M-A 1-1 0-0 2-2 4-4 0-1 1-5 1-2	OR 2 0 0 2 1 2 2 2	DR         TO           6         8           4         4           4         4           0         0           2         4           1         2           4         6           2         4	T PF 3 0 1 2 1 1 1 1 2	FD 1 2 2 2 2 3 1	3 4 14 10 21 6 12 3	5 1 1 5 1 3 2 0	3 0 1 2 3 7 1 2	1 1 4 2 1 1 1 1 0	BS 0 2 0 0 2 0 2 1 0	BA 0 0 0 0 0 0 0 0 0 0	8 -1 16 6 0 11 8 8	1 <sup>st</sup> FG 3P FT 2 <sup>nd</sup> FG 3P FT GM FG 3P FT	1% T% % 1% T% % T% %	17-31 3-8 1-2 12-25 5-9 12-17 29-56 8-17 13-19	54.8% 37.5% 50% 48.0% 55.6% 70.6% 51.8% 47.1%
10 30 44 2 5 11 25 34 3	Joey Hauser Marcus Bingh Gabe Brown Tyson Walker Max Christie A.J. Hoggard Malik Hall Julius Marble	am Jr. F F G	21:13 19:04 32:35 22:40 30:34 20:10 22:18 12:48 11:56	M-A 1-3 2-4 6-15 3-6 7-9 3-5 5-6 1-2 1-4	M-A 0-1 2-5 2-3 3-4 0-0 1-1 0-0 0-2	M-A 1-1 0-0 2-2 4-4 0-1 1-5 1-2 2-2	OR 2 0 0 2 1 2 2 0	DR         TO           6         8           4         4           4         4           0         0           2         4           1         2           4         6           2         4           3         3	T PF 3 0 1 2 1 1 1 1 2 0	FD 1 2 2 2 2 3 1 1	3 4 14 10 21 6 12 3 4	5 1 1 5 1 3 2 0 0	3 0 1 2 3 7 1 2 0	1 1 4 2 1 1 1 1 0 2	BS 0 2 0 0 2 1 0 0 0 2 1 0 0	BA 0 0 0 0 0 0 0 0 0 0 0 0	8 -1 16 6 0 11 8 8 5	1 <sup>st</sup> FG 3P FT 2 <sup>nd</sup> FG 3P FT GM FG 3P FT	1% T% % 1% T% % T% %	17-31 3-8 1-2 12-25 5-9 12-17 29-56 8-17 13-19	54.8% 37.5% 50% 48.0% 55.6% 70.6% 51.8% 47.1% 68.4%
10 30 44 2 5 11 25 34 3 22	Joey Hauser Marcus Bingh Gabe Brown Tyson Walker Max Christie A.J. Hoggard Malik Hall Julius Marble Jaden Akins Mady Sissoko Pierre Brooks	am Jr. F F G	21:13 19:04 32:35 22:40 30:34 20:10 22:18 12:48 11:56 04:37	M-A 1-3 2-4 6-15 3-6 7-9 3-5 5-6 1-2 1-4 0-2	M-A 0-1 2-5 2-3 3-4 0-0 1-1 0-0 0-2 0-2 0-0	M-A 1-1 0-0 2-2 4-4 0-1 1-5 1-2 2-2 0-0	08 2 0 0 2 1 2 2 0 0 0	DR         TO           6         8           4         4           4         4           0         0           2         4           1         2           4         6           2         4           3         3           2         2	T PF 3 0 1 2 1 1 1 2 0 1 1 2 0	FD 1 2 2 2 2 3 1 1 0	3 4 14 10 21 6 12 3 4 0	5 1 1 5 1 3 2 0 0 0 0	3 0 1 2 3 7 1 2 0 0	1 1 4 2 1 1 1 1 0 2 0	BS 0 2 0 0 2 1 0 0 0 2 1 0 0 0 0	BA 0 0 0 0 0 0 0 0 0 0 0 0 1	8 -1 16 6 0 11 8 8 5 1	1 <sup>st</sup> FG 3P FT 2 <sup>nd</sup> FG 3P FT GM FG 3P FT	1% T% % 1% T% % T% %	17-31 3-8 1-2 12-25 5-9 12-17 29-56 8-17 13-19	54.8% 37.5% 50% 48.0% 55.6% 70.6% 51.8% 47.1% 68.4%
10 30 44 2 5 11 25 34 3 22 1	Joey Hauser Marcus Bingh Gabe Brown Tyson Walker A.J. Hoggard Maik Hall Julius Marble Jaden Akins Mady Sissoko Pierre Brooks m	am Jr. F F G	21:13 19:04 32:35 22:40 30:34 20:10 22:18 12:48 11:56 04:37	M-A 1-3 2-4 6-15 3-6 7-9 3-5 5-6 1-2 1-4 0-2	M-A 0-1 2-5 2-3 3-4 0-0 1-1 0-0 0-2 0-2 0-0	M-A 1-1 0-0 2-2 4-4 0-1 1-5 1-2 2-2 0-0	0R 2 0 0 2 1 2 2 0 0 0 0 0	DR         TO           6         8           4         4           0         0           2         4           1         2           4         6           2         4           3         3           2         2           0         0	T PF 3 0 1 2 1 1 1 1 2 0 1 0 1 0	FD 1 2 2 2 2 3 1 1 0	3 4 14 10 21 6 12 3 4 0 2	5 1 1 5 1 3 2 0 0 0 0	3 0 1 2 3 7 1 2 0 0 0 0	1 1 4 2 1 1 1 1 0 2 0	BS 0 2 0 0 2 1 0 0 0 2 1 0 0 0 0	BA 0 0 0 0 0 0 0 0 0 0 0 0 1	8 -1 16 6 0 11 8 8 5 1	1 <sup>st</sup> FG 3P FT 2 <sup>nd</sup> FG 3P FT GM FG 3P FT	1% T% % 1% T% % T% %	17-31 3-8 1-2 12-25 5-9 12-17 29-56 8-17 13-19	54.8% 37.5% 50% 48.0% 55.6% 70.6% 51.8% 47.1% 68.4%
10 30 44 2 5 11 25 34 3 22 1 Tear	Joey Hauser Marcus Bingh Gabe Brown Tyson Walker A.J. Hoggard Maik Hall Julius Marble Jaden Akins Mady Sissoko Pierre Brooks m	am Jr. F F G	21:13 19:04 32:35 22:40 30:34 20:10 22:18 12:48 11:56 04:37	M-A 1-3 2-4 6-15 3-6 7-9 3-5 5-6 1-2 1-4 0-2 0-0	M-A 0-1 2-5 2-3 3-4 0-0 1-1 0-0 0-2 0-0 0-0 0-0	M-A 1-1 0-0 2-2 4-4 0-1 1-5 1-2 2-2 0-0 2-2	0R 2 0 0 2 1 2 2 0 0 0 0 0 2 2	DR         TO           6         8           4         4           0         0           2         4           1         2           4         66           2         4           3         3           2         2           0         0           1         3	T PF 3 0 1 2 1 1 1 1 2 0 1 0 1 0	FD 1 2 2 2 2 3 1 1 1 0 1	3 4 14 10 21 6 12 3 4 0 2 0	5 1 1 5 1 3 2 0 0 0 0 0 0 1 8	3 0 1 2 3 7 1 2 0 0 0 0 0 1 9	1 1 4 2 1 1 1 1 1 0 2 0 0 0 1 3	BS 0 2 0 2 1 0 0 0 0 0 0 0 0 5	BA 0 0 0 0 0 0 0 0 0 0 0 0 0 0 1 0 0	8 -1 16 6 0 11 8 8 5 1 -2 12	1 <sup>st</sup> FG 3P FT 2 <sup>nd</sup> FG 3P FT GM FG 3P FT	1% T% % 1% T% % T% %	17-31 3-8 1-2 12-25 5-9 12-17 29-56 8-17 13-19	54.8% 37.5% 50% 48.0% 55.6% 70.6% 51.8% 47.1% 68.4%
10 30 44 2 5 11 25 34 3 22 1 Teal	Joey Hauser Marcus Bingh Gabe Brown Tyson Walker A.J. Hoggard Maik Hall Julius Marble Jaden Akins Mady Sissoko Pierre Brooks m	am Jr. F F C C	21:13 19:04 32:35 22:40 30:34 20:10 22:18 12:48 11:56 04:37 02:05	M-A 1-3 2-4 6-15 3-6 7-9 3-5 5-6 1-2 1-4 0-2 0-0 29-56	M-A 0-1 2-5 2-3 3-4 0-0 1-1 0-0 0-2 0-0 0-0 0-0	M-A 1-1 0-0 2-2 4-4 0-1 1-5 1-2 2-2 0-0 2-2	0R 2 0 0 2 1 2 2 0 0 0 0 0 2 2	DR         TO           6         8           4         4           0         0           2         4           1         2           4         66           2         4           3         3           2         2           0         0           1         3	T PF 3 0 1 2 1 1 1 1 2 0 1 0 1 0	FD 1 2 2 2 2 3 1 1 1 0 1	3 4 14 10 21 6 12 3 4 0 2 0	5 1 1 5 1 3 2 0 0 0 0 0 0 1 8	3 0 1 2 3 7 1 2 0 0 0 0 0 1 9	1 1 4 2 1 1 1 1 1 0 2 0 0 0 1 3	BS 0 2 0 2 1 0 0 0 0 0 0 0 0 5	BA 0 0 0 0 0 0 0 0 0 0 0 0 0 0 1 0 0	8 -1 16 6 0 11 8 8 5 1 -2	1 <sup>st</sup> FG 3P FT 2 <sup>nd</sup> FG 3P FT GM FG 3P FT	1% T% % 1% T% % T% %	17-31 3-8 1-2 12-25 5-9 12-17 29-56 8-17 13-19	54.8% 37.5% 50% 48.0% 55.6% 70.6% 51.8% 47.1% 68.4%
10 30 44 2 5 11 25 34 3 22 1 Tear Tota	Joey Hauser Marcus Bingh Gabe Brown Tyson Walker Max Christie A.J. Hoggard Malik Hall Julius Marble Jaden Akins Mady Sissokc Pierre Brooks n Is	am Jr. F F C C D	21:13 19:04 32:35 22:40 30:34 20:10 22:18 12:48 11:56 04:37 02:05	M-A 1-3 2-4 6-15 3-6 7-9 3-5 5-6 1-2 1-4 0-2 0-0 29-56	M-A 0-1 2-5 2-3 3-4 0-0 1-1 0-0 0-2 0-0 0-0 8-17 Points	M-A 1-1 0-0 2-2 4-4 0-1 1-5 1-2 2-2 0-0 2-2 13-19 s from	0R 2 0 0 2 1 2 2 0 0 0 0 2 1 1 2 2 0 0 0 2 1 1	DR         TO           6         8           4         4           0         0           2         4           1         2           4         6           2         4           3         3           2         2           0         0           1         3           29         40	T PPP 3 0 1 2 1 1 1 1 2 0 1 1 0 0 1 2 0 1 1 0 0 1 2 0 1 2 0 1 1 1 1	FD 1 2 2 2 2 2 3 1 1 1 0 1	3 4 14 10 21 6 12 3 4 0 2 0 79	5 1 1 5 1 3 2 0 0 0 0 0 0 1 8	3 0 1 2 3 7 1 2 0 0 0 0 0 0 19	1 1 4 2 1 1 1 1 0 2 0 0 0 1 3	BS 0 0 2 0 0 2 1 0 0 0 0 0 0 0 5 Foul	BA 0 0 0 0 0 0 0 0 0 0 0 0 0 0 1 0 0 1 1 0	8 -1 16 6 0 11 8 8 5 1 -2 12	1 <sup>st</sup> FG 3P FT 2 <sup>nd</sup> FG 3P FT GM FG 3P FT	1% T% % 1% T% % T% %	17-31 3-8 1-2 12-25 5-9 12-17 29-56 8-17 13-19	54.8% 37.5% 50% 48.0% 55.6% 70.6% 51.8% 47.1% 68.4%
10 30 44 2 5 11 25 34 3 22 1 Tear Tota	Joey Hauser Marcus Bingh Gabe Brown Tyson Walker Max Christie A.J. Hoggard Malik Hall Julius Marble Jaden Akins Mady Sissokc Pierre Brooks m Is Sest lead	am Jr. F F C C S S S (1 <sup>st</sup> 15:05)	21:13 19:04 32:35 22:40 30:34 20:10 22:18 12:48 11:56 04:37 02:05 MSI 16 (2 <sup>nd</sup>	M-A 1-3 2-4 6-15 3-6 7-9 3-5 5-6 1-2 1-4 0-2 0-0 29-56 J 1:55)	M-A 0-1 2-5 2-3 3-4 0-0 1-1 0-0 0-2 0-0 0-0 0-0 8-17 Points Turno	M-A 1-1 0-0 2-2 4-4 0-1 1-5 1-2 2-2 0-0 2-2 13-19 s from	0R 2 0 0 2 1 2 2 0 0 0 0 2 1 1 2 2 0 0 0 2 1 1	DR         TO           6         8           4         4           0         0           2         4           1         2           4         6           2         4           3         3           2         2           0         0           1         3           29         40           NEB N           20         1	T PF 3 0 1 2 1 1 1 2 0 1 0 12 0 12 12 12 12 12 12 12 12 12 12	FD 1 2 2 2 2 2 3 1 1 1 0 1	3 4 14 10 21 6 12 3 4 0 2 0 79	5 1 1 5 1 1 3 2 0 0 0 0 0 0 0 0 18	3 0 1 2 3 7 1 2 0 0 0 0 0 19 echr	1 1 4 2 1 1 1 1 0 2 0 0 0 1 3	BS 0 0 2 0 0 2 1 0 0 0 0 0 0 0 5 Foul	BA 0 0 0 0 0 0 0 0 0 0 0 0 0 1 0 1 1 1 1	8 -1 16 6 0 11 8 8 5 1 -2 12	1 <sup>st</sup> FG 3P FT 2 <sup>nd</sup> FG 3P FT GM FG 3P FT	1% T% % 1% T% % T% %	17-31 3-8 1-2 12-25 5-9 12-17 29-56 8-17 13-19	54.8% 37.5% 50% 48.0% 55.6% 70.6% 51.8% 47.1% 68.4%
10 30 44 2 5 11 25 34 3 22 1 Tear <b>Tota</b> <b>Bigg</b>	Joey Hauser Marcus Bingh Gabe Brown Tyson Walker Max Christie A.J. Hoggard Malik Hall Julius Marble Jaden Akins Mady Sissokc Pierre Brooks m Is gest lead Scoring Run	am Jr.         F           F         C           C         C           S         S           5         (1 <sup>st</sup> 15:05)           6(1 <sup>st</sup> 2:59)         S	21:13 19:04 32:35 22:40 30:34 20:10 22:18 12:48 11:56 04:37 02:05 MSI 16 (2 <sup>nd</sup> 8(1 <sup>st</sup> 12	M-A 1-3 2-4 6-15 3-6 7-9 3-5 5-6 1-2 1-4 0-2 0-0 29-56 J 1:55) 2:21)	M-A 0-1 0-1 2-5 2-3 3-4 0-0 1-1 0-0 0-2 0-0 0-0 0-0 8-17 Points Turno Paint	M-A 1-1 0-0 2-2 4-4 0-1 1-5 1-2 2-2 0-0 2-2 13-19 s from vers	OR 2 0 0 2 1 2 2 0 0 0 0 0 2 11	DR         TO           6         8           4         4           0         0           2         4           1         2           4         6           2         4           3         3           2         2           0         0           1         3           29         40           20         34	T PF 3 0 1 2 1 1 1 2 0 1 1 2 0 1 1 2 0 1 1 2 0 1 1 2 0 1 1 2 0 1 1 2 0 1 1 2 0 1 1 2 0 1 1 2 1 1 1 2 0 0 1 1 2 0 1 1 2 0 1 1 1 2 0 0 1 1 1 1 2 0 0 1 1 1 2 0 0 1 1 1 2 0 0 1 1 1 2 0 0 1 1 1 2 0 0 1 1 1 2 0 0 1 1 1 2 0 0 1 1 1 2 0 0 1 1 1 2 0 0 1 1 1 2 0 0 1 1 2 0 1 1 1 2 0 1 1 1 2 1 1 1 2 1 1 1 2 1 1 1 2 1 1 1 2 1 1 1 2 1 1 1 2 1 1 1 2 1 1 1 2 1 1 1 2 1 1 1 2 1 1 2 1 1 2 1 1 1 2 1 1 1 2 1 1 2 1 1 1 2 1 1 1 2 1 1 1 2 1 1 1 2 1 1 1 1 1 2 1 1 1 1 1 1 1 1 1 1 1 1 1	FD 1 2 2 2 3 1 1 0 1 1 9 Pe	3 4 14 10 21 6 12 3 4 0 2 0 79	5 1 1 5 1 3 2 0 0 0 0 0 0 0 0 0 0 1 8 Te	3 0 1 2 3 7 1 2 0 0 0 0 0 0 0 19 echr	1 1 4 2 1 1 1 1 1 0 2 0 0 0 0 1 3 iical ad Send	BS           0           0           2           0           2           0           2           0           2           0           2           0           2           0           2           0           0           0           0           5           Foul           Corring           TOT	BA 0 0 0 0 0 0 0 0 0 0 0 0 0 1 0 1 1 1 1	8 -1 16 6 0 11 8 8 5 1 -2 12	1 <sup>st</sup> FG 3P FT 2 <sup>nd</sup> FG 3P FT GM FG 3P FT	1% T% % 1% T% % T% %	17-31 3-8 1-2 12-25 5-9 12-17 29-56 8-17 13-19	54.8% 37.5% 50% 48.0% 55.6% 70.6% 51.8% 47.1% 68.4%
10 30 44 2 5 11 25 34 3 22 1 Tean Tota Bigg	Joey Hauser Marcus Bingh Gabe Brown Tyson Walker Max Christie A.J. Hoggard Maik Hall Julius Marbie Julius Marbie Julius Marbie Julius Marbie Julius Marbie Julius Marbie Jaden Akins n Jis Socing Run I Changes	am Jr. F F C C S S S (1 <sup>st</sup> 15:05) 6(1 <sup>st</sup> 2:59)	21:13 19:04 32:35 22:40 30:34 20:10 22:18 12:48 11:56 04:37 02:05 MSI 16 (2 <sup>nd</sup> 8(1 <sup>st</sup> 12 0	M-A 1-3 2-4 6-15 3-6 7-9 3-5 5-6 1-2 1-4 0-2 0-0 29-56 J 1:55) 2:21)	M-A           0-1           0-1           2-5           2-3           3-4           0-0           1-1           0-0           0-0           0-0           8-17           Points           Turno           Paint           Secon	M-A 1-1 0-0 2-2 4-4 0-1 1-5 1-2 2-2 0-0 2-2 13-19 s from vers	OR 2 0 0 2 1 2 2 0 0 0 0 0 2 11	DR         TO           6         8           4         4           4         4           0         0           2         4           3         3           2         2           0         0           1         3           29         40           NEB         N           20         34           7         34	T PF 3 0 1 2 1 1 1 1 2 0 1 1 0 1 0 12 0 12 12 0 12 12 0 12 12 12 12 1 1 1 1 1 1 1 1 1 1 1 1 1	FD 1 2 2 2 3 1 1 0 1 1 9 Pe	3 4 14 10 21 6 12 3 4 0 2 0 79	5 1 1 5 1 3 2 0 0 0 0 0 0 0 0 1 8 Te	3 0 1 2 3 7 1 2 0 0 0 0 0 0 0 19 echr	1 1 4 2 1 1 1 1 0 2 0 0 0 0 1 3 iical	BS 0 0 2 0 0 2 1 0 0 2 1 0 0 0 0 0 0 0 5 Foul	BA 0 0 0 0 0 0 0 0 0 0 0 0 0 1 0 1 1 1 1	8 -1 16 6 0 11 8 8 5 1 -2 12	1 <sup>st</sup> FG 3P FT 2 <sup>nd</sup> FG 3P FT GM FG 3P FT	1% T% % 1% T% % T% %	17-31 3-8 1-2 12-25 5-9 12-17 29-56 8-17 13-19	54.8% 37.5% 50% 48.0% 55.6% 70.6% 51.8% 47.1% 68.4%
10 30 44 2 5 11 25 34 3 22 1 Teal Tota Bigg Besi Leac Time	Joey Hauser Marcus Bingh Gabe Brown Tyson Walker Max Christie A.J. Hoggard Malik Hall Julius Marble Jaden Akins Mady Sissokc Pierre Brooks m Is gest lead Scoring Run	am Jr.         F           F         C           C         C           S         S           5         (1 <sup>st</sup> 15:05)           6(1 <sup>st</sup> 2:59)         S	21:13 19:04 32:35 22:40 30:34 20:10 22:18 12:48 11:56 04:37 02:05 MSI 16 (2 <sup>nd</sup> 8(1 <sup>st</sup> 12 0	MA 1-3 2-4 6-15 3-6 7-9 3-5 5-6 1-2 1-4 0-2 0-0 29-56 J 1:55) 2:21)	M-A 0-1 0-1 2-5 2-3 3-4 0-0 1-1 0-0 0-2 0-0 0-0 0-0 8-17 Points Turno Paint	M-A 1-1 0-0 0-0 2-2 4-4 0-1 1-5 1-2 2-2 0-0 2-2 13-19 s from vers Breaks	OR 2 0 0 2 1 2 2 0 0 0 0 0 2 11	DR         TO           6         8           4         4           0         0           2         4           1         2           4         6           2         4           3         3           2         2           0         0           1         3           29         40           20         34	T PF 3 0 1 2 1 1 1 2 0 1 1 2 0 1 1 2 0 1 1 2 0 1 1 2 0 1 1 2 0 1 1 2 0 1 1 2 0 1 1 2 0 1 1 2 1 1 1 2 0 0 1 1 2 0 1 1 2 0 1 1 1 2 0 0 1 1 1 1 2 0 0 1 1 1 2 0 0 1 1 1 2 0 0 1 1 1 2 0 0 1 1 1 2 0 0 1 1 1 2 0 0 1 1 1 2 0 0 1 1 1 2 0 0 1 1 1 2 0 0 1 1 1 2 0 0 1 1 2 0 1 1 1 2 0 1 1 1 2 1 1 1 2 1 1 1 2 1 1 1 2 1 1 1 2 1 1 1 2 1 1 1 2 1 1 1 2 1 1 1 2 1 1 1 2 1 1 1 2 1 1 2 1 1 2 1 1 1 2 1 1 1 2 1 1 2 1 1 1 2 1 1 1 2 1 1 1 2 1 1 1 2 1 1 1 1 1 2 1 1 1 1 1 1 1 1 1 1 1 1 1	FD 1 0 2 2 2 2 2 3 1 1 0 1 1 5 Pee N	3 4 14 10 21 6 12 3 4 0 2 0 79	5 1 1 5 1 3 2 0 0 0 0 0 0 0 0 0 0 1 8 Te	3 0 1 2 3 7 1 2 0 0 0 0 0 0 0 0 0 0 0 0 0 0 0 0 0 0	1 1 4 2 1 1 1 1 1 0 2 0 0 0 0 1 3 iical ad Send	BS           0           0           2           0           2           0           2           0           2           0           2           0           2           0           2           0           0           0           0           5           Foul           Corring           TOT	BA 0 0 0 0 0 0 0 0 0 0 0 0 0 1 0 1 1 1 1	8 -1 16 6 0 11 8 8 5 1 -2 12	1 <sup>st</sup> FG 3P FT 2 <sup>nd</sup> FG 3P FT GM FG 3P FT	1% T% % 1% T% % T% %	17-31 3-8 1-2 12-25 5-9 12-17 29-56 8-17 13-19	54.8% 37.5% 50% 48.0% 55.6% 70.6% 51.8% 47.1% 68.4%

NC	aa)						Ne 08/22	Baske bras Jersey 2021-22	ka at Mike's	Arena,	gers Piscal								Game	Time: 2:00 F Duration: 1: ndance: 8,0
lebra	iska - 65		Re	cord: 6	-10 (0-5)										0	fficials	: Cour	ney Green,	Celly Pfeifer	Brandon Cr
				FG	3P	FT	Reb	ound	s F	ouls	тр	AS	то	ST	Blo	cks	+/-	Sho	oting By	Period
	Name		Min	M-A	M-A			DR TO							BS	BA		1 <sup>st</sup> FG		50.09
11	Lat Mayen	F		2-4	0-2			4 4			4	0	3	0	0	0	-3	3PT		20.09
13	Derrick Walke			6-11	0-0			4 6			12	1	0	1	1	0	-4	FT9	3-5	60%
1	Alonzo Verge			2-7	0-1		-	1 1	3		4	4	2	1	0	1	-17	2nd FG	13-27	48.19
5	Bryce McGow			5-9	1-2		-	2 2			17	1	4	1	0	0	-17	3PT	% 4-8	50.0%
30	Keisei Tomina	iga G		2-5	2-5		-	1 1	-		6	2	0	0	0	0	-13	FT9	4-7	57.19
0	C.J. Wilcher		26:30	4-6	2-4		-	0 0			11	1	0	0	0	0	-21	GM FG?		49.1%
10	Kobe Webster		18:15	2-4	1-2			0 0			5	2	2	1	0	0	-16	3PT		33.39
	Trevor Lakes		16:42	0-2	0-2			1 2			0	1	1	0	1	0	-26	FT9	7-12	58.3%
	Eduardo Andre		14:46	3-4	0-0			3 3			6	0	2	1	1	0	-21	De	ad Ball Re	bounds: 0,
23	Keon Edwards		03:45	0-0	0-0		-	0 0			0	0	0	0	0	0	-1			
4	Jackson Cron	in	01:33	0-1	0-0	0-0	0	0 0		0	0	0	0	0	0	0	-1			
Tear	n						1	1 2	2		0		0							
Tota	Is			26-53	8 6-18	7-12	4	17 2	1 18	3 17	65	12	14	5	3	1	-28			
	ers - 93			FG	3P	FT		ebour		Fouls		1	TO	1	Blo	ocks	ONE +/-		oting By	
NO.	Name		Min	FG M-A	3P M-A	M-A	OF	DR	тот	PF FD	TP	AS	то	ST	Blo	DCKS BA	+/-	1 <sup>st</sup> FG?	16-31	51.69
NO.	Name Clifford Omoru		Min 17:00	FG M-A 5-7	3P M-A 0-0	M-A	0F	2	тот 2	PF FD 3 1	10	<b>AS</b> 0	<b>TO</b> 2	<b>ST</b>	Blo BS	BA 1	<b>+/-</b> 5	1 <sup>st</sup> FG? 3PT	6 16-31 % 2-8	51.69 25.09
NO. 11 0	Name Clifford Omoru Geo Baker	G	Min 17:00 26:46	FG M-A 5-7 2-7	3P M-A 0-0 1-4	M-A 0-0 0-0	0F 0 1	2 2	тот 2 3	PF FD 3 1 2 3	10 5	<b>AS</b> 0 6	<b>TO</b>	<b>ST</b> 0 2	Blo BS 1 0	BA 1 0	+/- 5 15	1 <sup>st</sup> FG9 3PT FT9	6 16-31 % 2-8 10-11	51.69 25.09 90.99
NO. 11 0 4	Name Clifford Omoru Geo Baker Paul Mulcahy	G	Min 17:00 26:46 31:23	FG M-A 5-7 2-7 5-11	3P M-A 0-0 1-4 0-2	M-A 0-0 0-0 0-0	0F 0 1 5	2 2 2 2	2 3 7	PF FD 3 1 2 3 3 3	10 5 10	AS 0 6 8	<b>TO</b> 2 2 4	ST 0 2 1	Blo BS 1 0 0	DCKS BA 1 0 1	+/- 5 15 13	1 <sup>st</sup> FG? 3PT FT? 2 <sup>nd</sup> FG?	6 16-31 % 2-8 10-11 6 19-29	51.6 25.0 90.9 65.5
NO. 11 0 4 22	Name Clifford Omoru Geo Baker Paul Mulcahy Caleb McConr	G G nell G	Min 17:00 26:46 31:23 22:52	FG M-A 5-7 2-7 5-11 3-4	3P M-A 0-0 1-4 0-2 1-1	M-A 0-0 0-0 0-0 0-0	0F 0 1 5 0	2 2 2 2 2	2 3 7 2	PF FD 3 1 2 3 3 3 4 2	10 5 10 7	AS 0 6 8 4	<b>TO</b> 2 2 4 3	ST 0 2 1 2	Blc BS 1 0 0 0	DCks BA 1 0 1 0	+/- 5 15 13 4	1 <sup>st</sup> FG? 3PT FT? 2 <sup>nd</sup> FG? 3PT	6 16-31 % 2-8 10-11 6 19-29 % 8-10	51.6 25.0 90.9 65.5 80.0
NO. 11 0 4 22 24	Name Clifford Omoru Geo Baker Paul Mulcahy Caleb McConi Ron Harper Jr	G G nell G	Min 17:00 26:46 31:23 22:52 33:20	FG M-A 5-7 2-7 5-11 3-4 8-13	3P M-A 0-0 1-4 0-2 1-1 3-6	M-A 0-0 0-0 0-0 0-0 10-10	0F 0 1 5 0 1	2 2 2 2 2 3	2 3 7 2 4	PF FD 3 1 2 3 3 3 4 2 0 5	10 5 10 7 29	AS 0 6 8 4 2	<b>TO</b> 2 2 4 3 0	ST 0 2 1 2 1	Blc BS 1 0 0 0 0	DCks BA 1 0 1 0 0	+/- 5 15 13 4 24	1 <sup>st</sup> FG9 3PT FT9 2 <sup>nd</sup> FG9 3PT FT9	6 16-31 % 2-8 10-11 6 19-29 % 8-10 3-3	51.69 25.09 90.99 65.59 80.09 1009
NO. 11 0 4 22 24 21	Name Clifford Omoru Geo Baker Paul Mulcahy Caleb McConn Ron Harper Jr Dean Reiber	G G nell G	Min 17:00 26:46 31:23 22:52 33:20 16:49	FG M-A 5-7 2-7 5-11 3-4 8-13 4-6	3P M-A 0-0 1-4 0-2 1-1 3-6 2-2	M-A 0-0 0-0 0-0 0-0 10-10 0-0	0F 0 1 5 0 1 0	2 2 2 2 3 4	2 3 7 2 4 4	PF FD 3 1 2 3 3 3 4 2 0 5 2 0	10 5 10 7 29 10	AS 0 6 8 4 2 0	<b>TO</b> 2 4 3 0 0	ST 0 2 1 2 1 0	Blc BS 1 0 0 0 0 0	DCks BA 1 0 1 0 0 0 0	+/- 5 15 13 4 24 20	1 <sup>st</sup> FG? 3PT FT? 2 <sup>nd</sup> FG? 3PT FT? GM FG?	16-31 2-8 10-11 19-29 8 8-10 3-3 3-3 5 35-60	51.69 25.09 90.99 65.59 80.09 1009 58.39
NO. 11 0 4 22 24 21 5	Name Clifford Omoru Geo Baker Paul Mulcahy Caleb McConr Ron Harper Jr Dean Reiber Aundre Hyatt	G G nell G	Min 17:00 26:46 31:23 22:52 33:20 16:49 20:27	FG M-A 5-7 2-7 5-11 3-4 8-13 4-6 4-6	3P M-A 0-0 1-4 0-2 1-1 3-6 2-2 2-2	M-A 0-0 0-0 0-0 0-0 10-10 0-0 3-4	0F 0 1 5 0 1 0 0 0	2 2 2 2 3 4 6	2 3 7 2 4 4 6	PF FD 3 1 2 3 3 3 4 2 0 5 2 0 1 3	TP 10 5 10 7 29 10 13	AS 0 6 8 4 2 0 2	<b>TO</b> 2 4 3 0 0 0	ST 0 2 1 2 1 0 0	Blc BS 1 0 0 0 0 0 0 0	DCKS BA 1 0 1 0 0 0 0 0	+/- 5 15 13 4 24 20 33	1 <sup>st</sup> FG? 3PT FT? 2 <sup>nd</sup> FG? 3PT FT? GM FG? 3PT	16-31 2-8 10-11 19-29 8 8-10 3-3 35-60 % 10-18	51.69 25.09 90.99 65.59 80.09 1009 58.39 55.69
NO. 11 0 4 22 24 21 5 2	Name Clifford Omoru Geo Baker Paul Mulcahy Caleb McConr Ron Harper Jr Dean Reiber Aundre Hyatt Jalen Miller	G G nell G	Min 17:00 26:46 31:23 22:52 33:20 16:49 20:27 16:43	FG M-A 5-7 2-7 5-11 3-4 8-13 4-6 4-6 2-3	3P M-A 0-0 1-4 0-2 1-1 3-6 2-2 2-2 2-2 0-0	M-A 0-0 0-0 0-0 10-10 0-0 3-4 0-0	0F 0 1 5 0 1 0 0 0 1	2 2 2 2 3 4 6 2	2 3 7 2 4 4 6 3	PF FD 3 1 2 3 3 3 4 2 0 5 2 0 1 3 1 1	TP 10 5 10 7 29 10 13 4	AS 0 6 8 4 2 0 2 0	<b>TO</b> 2 4 3 0 0 0 0	ST 0 2 1 2 1 0 0 2	Bic BS 1 0 0 0 0 0 0 0 0 0	DCks BA 1 0 1 0 0 0 0 0 0	+/- 5 15 13 4 24 20 33 19	1 <sup>st</sup> FG9 3PT FT9 2 <sup>nd</sup> FG9 3PT FT9 GM FG9 3PT FT9	6 16-31 % 2-8 10-11 6 19-29 % 8-10 3-3 6 35-60 % 10-18 13-14	51.69 25.09 90.99 65.59 80.09 1009 58.39 55.69 92.99
NO. 11 0 4 22 24 21 5 2 35	Name Clifford Omoru Geo Baker Paul Mulcahy Caleb McCom Ron Harper Jr Dean Reiber Aundre Hyatt Jalen Miller Ralph Agee	G G nell G : G	Min 17:00 26:46 31:23 22:52 33:20 16:49 20:27 16:43 02:40	FG M-A 5-7 2-7 5-11 3-4 8-13 4-6 4-6 2-3 0-0	3P M-A 0-0 1-4 0-2 1-1 3-6 2-2 2-2 2-2 2-2 0-0 0-0	M-A 0-0 0-0 0-0 10-10 0-0 3-4 0-0 0-0	0F 0 1 5 0 1 0 0 1 0 0 1 0	2 2 2 2 2 3 4 6 2 0 0	2 3 7 2 4 4 6 3 0	PF         FD           3         1           2         3           3         3           4         2           0         5           2         0           1         3           1         1           0         0	TP 10 5 10 7 29 10 13 4 0	AS 0 6 8 4 2 0 2 0 0 0	TO 2 2 4 3 0 0 0 0 0 0	ST 0 2 1 2 1 0 0 2 1	Blc BS 1 0 0 0 0 0 0 0 0 0 0 0	DCks BA 1 0 1 0 0 0 0 0 0 0 0	+/- 5 15 13 4 24 20 33 19 -1	1 <sup>st</sup> FG9 3PT FT9 2 <sup>nd</sup> FG9 3PT FT9 GM FG9 3PT FT9	6 16-31 % 2-8 10-11 6 19-29 % 8-10 3-3 6 35-60 % 10-18 13-14	51.69 25.09 90.99 65.59 80.09 1009 58.39 55.69 92.99
NO. 11 0 4 22 24 21 5 2 35 1	Name Clifford Omoru Geo Baker Paul Mulcahy Caleb McConn Ron Harper Jr Dean Reiber Aundre Hyatt Jalen Miller Ralph Agee Oskar Palmqu	G G nell G : G	Min 17:00 26:46 31:23 22:52 33:20 16:49 20:27 16:43 02:40 03:45	FG M-A 5-7 2-7 5-11 3-4 8-13 4-6 4-6 2-3 0-0 0-0	3P M-A 0-0 1-4 0-2 1-1 3-6 2-2 2-2 2-2 0-0 0-0 0-0 0-0	M-A 0-0 0-0 0-0 10-10 0-0 3-4 0-0 0-0 0-0 0-0	0F 0 1 5 0 1 0 0 1 0 0 0 0	2 DR 1 2 2 2 2 3 4 6 2 0 1	тот 2 3 7 2 4 4 4 6 3 0 1	PF         FD           3         1           2         3           3         3           4         2           0         5           2         0           1         3           1         1           0         0           0         0	TP 10 5 10 7 29 10 13 4 0 0	AS 0 6 8 4 2 0 2 0 0 0 0 0	TO 2 2 4 3 0 0 0 0 0 1	ST 0 2 1 2 1 0 0 2 1 0 2 1 0	Blc BS 1 0 0 0 0 0 0 0 0 0 0 0 0 0 0	DCks BA 1 0 1 0 0 0 0 0 0 0 0 0 0 0	+/- 5 15 13 4 24 20 33 19 -1 1	1 <sup>st</sup> FG9 3PT FT9 2 <sup>nd</sup> FG9 3PT FT9 GM FG9 3PT FT9	6 16-31 % 2-8 10-11 6 19-29 % 8-10 3-3 6 35-60 % 10-18 13-14	51.69 25.09 90.99 65.59 80.09 1009 58.39 55.69 92.99
NO. 11 0 4 22 24 21 5 2 35 1 45	Name Clifford Omoru Geo Baker Paul Mulcahy Caleb McConin Ron Harper JP Dean Reiber Aundre Hyatt Jalen Miller Ralph Agee Oskar Palmqu Jaden Jones	G G nell G : G	Min 17:00 26:46 31:23 22:52 33:20 16:49 20:27 16:43 02:40 03:45 03:45	FG M-A 5-7 2-7 5-11 3-4 8-13 4-6 4-6 2-3 0-0 0-0 0-0 2-3	3P M-A 0-0 1-4 0-2 1-1 3-6 2-2 2-2 2-2 0-0 0-0 0-0 0-0 1-1	M-A 0-0 0-0 0-0 10-10 0-0 3-4 0-0 0-0 0-0 0-0 0-0	0F 0 1 5 0 1 0 0 1 0 0 0 0 0 0 0	DR 2 2 2 2 3 4 6 2 0 1 0	тот 2 3 7 2 4 4 4 6 3 0 1 0	PF         FD           3         1           2         3           3         3           4         2           0         5           2         0           1         3           1         1           0         0           0         0           0         0	TP 10 5 10 7 29 10 13 4 0 5	AS 0 6 8 4 2 0 2 0 0 0 0 0 0	TO 2 4 3 0 0 0 0 0 0 1 0	ST 0 2 1 2 1 2 1 0 0 2 1 0 0 0	Blc BS 1 0 0 0 0 0 0 0 0 0 0 0 0 0 0 0 0 0	DCKS BA 1 0 1 0 0 0 0 0 0 0 0 0 0 1	+/- 5 15 13 4 24 20 33 19 -1 1 1	1 <sup>st</sup> FG9 3PT FT9 2 <sup>nd</sup> FG9 3PT FT9 GM FG9 3PT FT9	6 16-31 % 2-8 10-11 6 19-29 % 8-10 3-3 6 35-60 % 10-18 13-14	51.69 25.09 90.99 65.59 80.09 1009 58.39 55.69 92.99
NO. 11 0 4 22 24 21 5 2 35 1 45 25	Name Clifford Omoru Geo Baker Paul Mulcahy Caleb McConn Ron Harper Jr Dean Reiber Jalen Miller Ralph Agee Oskar Palmqu Jaden Jones Aiden Terry	G G nell G : G	Min 17:00 26:46 31:23 22:52 33:20 16:49 20:27 16:43 02:40 03:45 03:45 03:45 02:15	FG M-A 5-7 2-7 5-11 3-4 8-13 4-6 4-6 2-3 0-0 0-0 2-3 0-0	3P M-A 0-0 1-4 0-2 1-1 3-6 2-2 2-2 2-2 0-0 0-0 0-0 0-0 1-1 0-0	M-A 0-0 0-0 0-0 10-10 0-0 3-4 0-0 0-0 0-0 0-0 0-0 0-0 0-0	0F 0 1 5 0 1 0 0 0 1 0 0 0 0 0 0 0	DR 2 2 2 2 2 3 4 6 2 0 1 0 3	TOT 2 3 7 2 4 4 4 6 3 0 1 0 3	PF         FD           3         1           2         3           3         3           4         2           0         5           2         0           1         3           1         1           0         0           0         0           0         0           1         0	TP 10 5 10 7 29 10 13 4 0 5 0 5	AS 0 6 8 4 2 0 2 0 0 0 0 0 1	TO 2 4 3 0 0 0 0 0 0 1 0 1	ST 0 2 1 1 2 1 0 0 2 1 0 0 0 0 0	Blc BS 1 0 0 0 0 0 0 0 0 0 0 0 0 0 0 0 0 0 0	DOCKS BA 1 0 1 0 0 0 0 0 0 0 0 0 0 0 0 0 0 0 0	+/- 5 15 13 4 24 20 33 19 -1 1 1 3	1 <sup>st</sup> FG9 3PT FT9 2 <sup>nd</sup> FG9 3PT FT9 GM FG9 3PT FT9	6 16-31 % 2-8 10-11 6 19-29 % 8-10 3-3 6 35-60 % 10-18 13-14	51.69 25.09 90.99 65.59 80.09 1009 58.39 55.69 92.99
NO. 11 0 4 22 24 21 5 2 35 1 45 25 55	Name Clifford Omoru Geo Baker Paul Mulcahy Caleb McConn Bon Harper Jr Dean Reiber Aundre Hyatt Jalen Miller Ralph Agee Oskar Palmqu Jaden Jones Aiden Terry Luke Nathan	G G nell G : G	Min 17:00 26:46 31:23 22:52 33:20 16:49 20:27 16:43 02:40 03:45 03:45	FG M-A 5-7 2-7 5-11 3-4 8-13 4-6 4-6 2-3 0-0 0-0 0-0 2-3	3P M-A 0-0 1-4 0-2 1-1 3-6 2-2 2-2 2-2 0-0 0-0 0-0 0-0 1-1	M-A 0-0 0-0 0-0 10-10 0-0 3-4 0-0 0-0 0-0 0-0 0-0	0F 0 1 5 0 1 0 0 1 0 0 0 0 0 0 0	DR 2 2 2 2 3 4 6 2 0 1 0	2 3 7 2 4 4 6 3 0 1 0 3 0 3 0	PF         FD           3         1           2         3           3         3           4         2           0         5           2         0           1         3           1         1           0         0           0         0           0         0	TP 100 5 100 7 299 100 133 4 0 0 5 0 0 0	AS 0 6 8 4 2 0 2 0 0 0 0 0 0	<b>TO</b> 2 2 4 3 0 0 0 0 0 0 1 0 1 0 1 0	ST 0 2 1 2 1 2 1 0 0 2 1 0 0 0	Blc BS 1 0 0 0 0 0 0 0 0 0 0 0 0 0 0 0 0 0	DCKS BA 1 0 1 0 0 0 0 0 0 0 0 0 0 1	+/- 5 15 13 4 24 20 33 19 -1 1 1	1 <sup>st</sup> FG9 3PT FT9 2 <sup>nd</sup> FG9 3PT FT9 GM FG9 3PT FT9	6 16-31 % 2-8 10-11 6 19-29 % 8-10 3-3 6 35-60 % 10-18 13-14	51.69 25.09 90.99 65.59 80.09 1009 58.39 55.69 92.99
NO. 11 0 4 22 24 21 5 2 35 1 45 25	Name Clifford Omoru, Geo Baker Paul Mulcahy Caleb McConn Ron Harper Jir Dean Reiber Aundre Hyatt Jalen Miller Ralph Agee Oskar Palmqu Jaden Jones Aiden Terry Luke Nathan	G G nell G : G	Min 17:00 26:46 31:23 22:52 33:20 16:49 20:27 16:43 02:40 03:45 03:45 03:45 02:15	FG M-A 5-7 2-7 5-11 3-4 8-13 4-6 4-6 2-3 0-0 0-0 2-3 0-0	3P M-A 0-0 1-4 0-2 1-1 3-6 2-2 2-2 0-0 0-0 0-0 0-0 1-1 0-0 0-0 0-0	M-A 0-0 0-0 0-0 10-10 0-0 3-4 0-0 0-0 0-0 0-0 0-0 0-0 0-0 0-0	0F 0 1 5 0 1 0 0 1 0 0 0 0 0 0 0 0	DR 2 2 2 2 2 3 4 6 2 0 1 0 3 0 1	<b>TOT</b> 2 3 7 2 4 4 6 3 0 1 0 3 0 2	PF         FD           3         1           2         3           3         3           4         2           0         5           2         0           1         3           1         1           0         0           0         0           0         0           1         0	TP 100 5 100 7 299 100 133 4 0 0 5 0 0 0 0 0 0	AS 0 6 8 4 2 0 2 0 0 0 0 0 1	TO 2 4 3 0 0 0 0 0 0 1 0 1	ST 0 2 1 1 2 1 0 0 2 1 0 0 0 0 0	Blc BS 1 0 0 0 0 0 0 0 0 0 0 0 0 0 0 0 0 0 0	DOCKS BA 1 0 1 0 0 0 0 0 0 0 0 0 0 0 0 0 0 0 0	+/- 5 15 13 4 24 20 33 19 -1 1 1 3	1 <sup>st</sup> FG9 3PT FT9 2 <sup>nd</sup> FG9 3PT FT9 GM FG9 3PT FT9	6 16-31 % 2-8 10-11 6 19-29 % 8-10 3-3 6 35-60 % 10-18 13-14	51.69 25.09 90.99 65.59 80.09 1009 58.39
NO. 11 0 4 22 24 21 5 2 35 1 45 25 55 Tear	Name Clifford Omoru, Geo Baker Paul Mulcahy Caleb McConn Ron Harper Jir Dean Reiber Aundre Hyatt Jalen Miller Ralph Agee Oskar Palmqu Jaden Jones Aiden Terry Luke Nathan	G G nell G : G	Min 17:00 26:46 31:23 22:52 33:20 16:49 20:27 16:43 02:40 03:45 03:45 03:45 02:15	FG M-A 5-7 2-7 5-11 3-4 8-13 4-6 4-6 2-3 0-0 0-0 2-3 0-0 0-0 0-0 0-0 0-0	3P M-A 0-0 1-4 0-2 1-1 3-6 2-2 2-2 0-0 0-0 0-0 0-0 1-1 0-0 0-0	M-A 0-0 0-0 0-0 10-10 0-0 3-4 0-0 0-0 0-0 0-0 0-0 0-0 0-0 0-0	0F 0 1 5 0 1 0 0 0 0 0 0 0 0 0 0 0 0 0 0	DR 2 2 2 2 2 3 4 6 2 0 1 0 3 0 1	<b>TOT</b> 2 3 7 2 4 4 6 3 0 1 0 3 0 2	PF         FD           3         1           2         3           3         3           4         2           0         5           2         0           1         3           1         1           0         0           0         0           1         0           0         0           0         0	TP 100 5 100 7 299 100 133 4 0 0 5 0 0 0 0 0	AS 0 6 8 4 2 0 2 0 0 0 0 0 0 0 1 0 2 3	TO 2 2 4 3 0 0 0 0 0 0 0 1 0 1 0 1 3	ST 0 2 1 2 1 0 0 2 1 0 0 0 0 0 0 9	Bic BS 1 0 0 0 0 0 0 0 0 0 0 0 0 0 0 0 0 1	BA 1 0 1 0 0 0 0 0 0 0 0 0 0 0 0 0	+/- 5 15 13 4 24 20 33 19 -1 1 1 3 3	1 <sup>st</sup> FG9 3PT FT9 2 <sup>nd</sup> FG9 3PT FT9 GM FG9 3PT FT9	6 16-31 % 2-8 10-11 6 19-29 % 8-10 3-3 6 35-60 % 10-18 13-14	51.69 25.09 90.99 65.59 80.09 1009 58.39 55.69 92.99
NO. 11 0 4 22 24 21 5 2 35 1 45 25 55 Tear	Name Clifford Omoru, Geo Baker Paul Mulcahy Caleb McConn Ron Harper Jir Dean Reiber Aundre Hyatt Jalen Miller Ralph Agee Oskar Palmqu Jaden Jones Aiden Terry Luke Nathan	G G nell G : G	Min 17:00 26:46 31:23 22:52 33:20 16:49 20:27 16:43 02:40 03:45 03:45 03:45 02:15	FG M-A 5-7 2-7 5-11 3-4 8-13 4-6 4-6 2-3 0-0 0-0 2-3 0-0 0-0 0-0 0-0 0-0	3P M-A 0-0 1-4 0-2 1-1 3-6 2-2 2-2 2-2 0-0 0-0 0-0 1-1 0-0 0-0 1-1 0-0 1-1 0-0 1-1 0-0 1-4 1-1 3-6 2-2 2-2 2-2 0-0 0-0 1-4 1-1 3-6 2-2 2-2 2-2 0-0 0-0 1-1 1-1 3-6 2-2 2-2 2-2 0-0 0-0 1-1 1-1 3-6 2-2 2-2 2-2 0-0 0-0 1-1 1-1 3-6 2-1 1-1 1-1 3-6 1-1 1-1 3-6 1-1 1-1 1-1 1-1 1-1 1-1 1-1 1	M-A 0-0 0-0 0-0 10-10 0-0 3-4 0-0 0-0 0-0 0-0 0-0 0-0 13-14	OF 0 1 5 0 1 0 0 0 0 0 0 0 0 0 0 0 0 0 0 0	DR         2           2         2           2         2           2         2           2         2           3         0           1         28	rot 2 3 7 2 4 4 4 6 3 0 1 0 3 0 1 0 3 0 2 37	PF         FD           3         1           2         3           3         3           4         2           0         5           2         0           1         3           0         0           0         0           0         0           1         1           0         0           1         0           0         0           1         0           1         0           0         0	TP 10 5 10 7 29 10 13 4 0 5 0 0 0 0 93	AS 0 6 8 4 2 0 2 0 0 0 0 0 0 1 0 2 3 Te	TO 2 4 3 0 0 0 0 0 0 1 0 1 0 1 3 chn	ST 0 2 1 2 1 0 0 2 1 0 0 0 0 0 0 9 9 ical	Blc BS 1 0 0 0 0 0 0 0 0 0 0 0 0 0	Docks BA 1 0 1 0 0 0 0 0 0 0 0 0 0 0 0 0 0 0 0	+/- 5 15 13 4 24 20 33 19 -1 1 1 3 3 28	1 <sup>st</sup> FG9 3PT FT9 2 <sup>nd</sup> FG9 3PT FT9 GM FG9 3PT FT9	6 16-31 % 2-8 10-11 6 19-29 % 8-10 3-3 6 35-60 % 10-18 13-14	51.69 25.09 90.99 65.59 80.09 1009 58.39 55.69 92.99
NO. 11 0 4 22 24 21 5 2 35 1 45 55 Tear Tota	Name Clifford Omor. Geo Baker Paul Mulcahy Caleb McCom Can Ramper Jr Dean Reiber Aundre Hyatt Jalen Miller Ralph Agee Oskar Palmq, Jaden Jones Aiden Terry Luke Nathan n Is	G G nell G . G nist	Min 17:00 26:46 31:23 22:52 33:20 16:49 20:27 16:43 02:40 03:45 02:40 03:45 02:15 02:15 02:15	FG M-A 5-7 2-7 5-11 3-4 8-13 4-6 4-6 2-3 0-0 0-0 2-3 0-0 0-0 35-60	3P M-A 0-0 1-4 0-2 1-1 3-6 2-2 2-2 2-2 0-0 0-0 0-0 1-1 0-0 0-0 1-1 0-0 1-1 0-0 1-1 3-6 2-2 2-2 2-2 0-0 0-0 0-0 1-4 1-1 3-6 2-2 2-2 2-2 0-0 0-0 0-0 1-4 1-1 3-6 2-2 2-2 2-2 0-0 0-0 0-0 1-1 3-6 2-2 2-2 2-2 0-0 0-0 0-0 1-1 3-6 2-2 2-2 2-2 0-0 0-0 0-0 1-1 3-6 2-2 2-2 2-2 0-0 0-0 0-0 1-1 3-6 2-2 2-2 2-2 0-0 0-0 0-0 1-1 3-6 2-2 2-2 2-2 0-0 0-0 1-1 3-6 2-2 2-2 2-2 0-0 0-0 1-1 1-1 3-6 2-0 1-1 1-1 0-0 1-1 1-1 1-1 1-1 1	M-A 0-0 0-0 0-0 10-10 0-0 3-4 0-0 0-0 0-0 0-0 0-0 0-0 0-0 13-14	OF 0 1 5 0 1 0 0 0 0 0 0 0 0 0 0 0 0 0 0 0	2 2 2 2 2 2 2 2 3 4 6 2 2 0 1 0 3 0 0 1 28	<b>RU</b>	PF         FD           3         1           2         3           3         3           4         2           0         5           2         0           1         3           0         0           0         0           0         0           1         1           0         0           1         0           0         0           1         0           1         0           0         0	TP 10 5 10 7 29 10 13 4 0 5 0 0 0 0 93	AS 0 6 8 4 2 0 0 0 0 0 0 0 1 0 0 2 3 7 te by P	TO 2 4 3 0 0 0 0 0 0 1 0 1 0 1 1 0 0 13 chn	ST 0 2 1 2 1 0 0 2 1 0 0 0 0 0 0 0 0 0 0 0	Bic BS 1 0 0 0 0 0 0 0 0 0 0 0 0 0	Docks BA 1 0 1 0 0 0 0 0 0 0 0 0 0 0 0 0 0 0 0	+/- 5 15 13 4 24 20 33 19 -1 1 1 3 3 28	1 <sup>st</sup> FG9 3PT FT9 2 <sup>nd</sup> FG9 3PT FT9 GM FG9 3PT FT9	6 16-31 % 2-8 10-11 6 19-29 % 8-10 3-3 6 35-60 % 10-18 13-14	51.69 25.09 90.99 65.59 80.09 1009 58.39 55.69 92.99
NO. 11 0 4 22 24 21 5 2 35 1 45 25 55 Tear Tota Bigg	Name Cifford Omon. Geo Baker Paul Mulcahy Caleb McConi Ron Harper Jr Dean Reiber Aundre Hyatt Jalen Mige Oskar Palmqu Jaden Jones Aiden Terry Luke Nathan n Is est lead	G G nell G . G iist <u>NEB</u> 5 (1 <sup>51</sup> 15:51);	Min 17:00 26:46 31:23 22:52 33:20 16:49 20:27 16:43 02:40 03:45 02:15 02:15 02:15 02:15 02:15 02:15 02:15 02:15 02:15	FG M-A 5-7 2-7 5-11 3-4 8-13 4-6 2-3 0-0 0-0 2-3 0-0 0-0 35-60 35-60	3P M-A 0-0 1-4 0-2 1-1 3-6 2-2 2-2 0-0 0-0 0-0 0-0 1-1 0-0 1-1 8 7 1-1 1-1 1-1 1-1 1-1 1-1 1-1	M-A 0-0 0-0 0-0 10-10 0-0 3-4 0-0 0-0 0-0 0-0 0-0 0-0 0-0 13-14	OF 0 1 5 0 1 0 0 0 0 0 0 0 0 0 0 0 0 0 0 0	2 2 2 2 2 2 2 2 3 4 6 2 2 0 1 0 3 0 0 1 28 <b>NEB</b>	<b>RU</b> 2 3 7 2 4 4 4 6 3 0 1 0 3 0 2 37	PF         FD           3         1           2         3           3         3           4         2           0         5           2         0           1         3           0         0           0         0           0         0           1         1           0         0           1         0           0         0           1         0           1         0           0         0	TP 10 5 10 7 29 10 13 4 0 5 0 0 0 0 93	AS 0 6 8 4 2 0 2 0 0 0 0 0 0 1 0 2 3 Te	TO 2 4 3 0 0 0 0 0 0 1 0 1 0 1 3 chn	ST 0 2 1 2 1 0 0 2 1 0 0 0 0 0 0 0 0 0 0 0	Blc BS 1 0 0 0 0 0 0 0 0 0 0 0 0 0	Docks BA 1 0 1 0 0 0 0 0 0 0 0 0 0 0 0 0 0 0 0	+/- 5 15 13 4 24 20 33 19 -1 1 1 3 3 28	1 <sup>st</sup> FG9 3PT FT9 2 <sup>nd</sup> FG9 3PT FT9 GM FG9 3PT FT9	6 16-31 % 2-8 10-11 6 19-29 % 8-10 3-3 6 35-60 % 10-18 13-14	51.69 25.09 90.99 65.59 80.09 1009 58.39 55.69 92.99
NO. 11 0 4 22 24 21 5 2 35 1 45 25 55 Tear Tota Bigg	Name Clifford Omor. Geo Baker Paul Mulcah Ron Harper J Bean Reiber Aundre Hyatt Jaden Miler Jaden Jones Aiden Terry Luke Nathan Is set lead Scoring Run	G G nell G C . G iist <u>NEB</u> 5 (1 <sup>81</sup> (5:51) () 7 (1 <sup>81</sup> (5:51)	Min 17:00 26:46 31:23 22:52 33:20 16:49 20:27 16:43 02:40 03:45 02:15 02:15 02:15 RU 800 (2 <sup>nd</sup> (1 <sup>st</sup> 8	FG M-A 5-7 2-7 5-11 3-4 8-13 4-6 2-3 0-0 0-0 2-3 0-0 0-0 35-60 35-60	3P M-A 0-0 1-4 0-2 1-1 3-6 2-2 2-2 0-0 0-0 0-0 0-0 1-1 0-0 0-0 1-1 1-1	M-A 0-0 0-0 0-0 0-0 0-0 0-0 0-0 0-0 0-0 0	OF 0 1 5 0 1 0 0 0 0 0 0 0 0 0 0 0 0 0 0 0	DR         2           2         2           2         2           2         3           4         6           2         0           1         0           3         0           1         28           13         34	TOT         2           3         7           2         4           4         6           3         0           1         0           3         0           2         337	PF FD 3 1 2 3 3 3 4 2 0 5 2 0 1 3 1 1 0 0 0 0 0 0 1 0 0 0 1 0 0 0 1 0 0 0 1 0 0 0 0	TP 10 5 10 7 29 10 13 4 0 5 0 0 0 0 93	AS 0 6 8 4 2 0 0 0 0 0 0 0 1 0 0 2 3 7 te by P	TO 2 4 3 0 0 0 0 0 0 1 0 1 0 1 1 0 0 13 chn	ST 0 2 1 2 1 2 1 0 0 0 2 1 0 0 0 0 0 0 0 0	Bic BS 1 0 0 0 0 0 0 0 0 0 0 0 0 0	Docks BA 1 0 1 0 0 0 0 0 0 0 0 0 0 0 0 0 0 0 0	+/- 5 15 13 4 24 20 33 19 -1 1 1 3 3 28	1 <sup>st</sup> FG9 3PT FT9 2 <sup>nd</sup> FG9 3PT FT9 GM FG9 3PT FT9	6 16-31 % 2-8 10-11 6 19-29 % 8-10 3-3 6 35-60 % 10-18 13-14	51.69 25.09 90.99 65.59 80.09 1009 58.39 55.69 92.99
NO. 11 0 4 22 24 21 5 2 35 1 45 55 Tear Tota Bigg Best Lead	Name Cifford Omon. Geo Baker Paul Mulcahy Caleb McConi Ron Harper Jr Dean Reiber Aundre Hyatt Jalen Mige Oskar Palmqu Jaden Jones Aiden Terry Luke Nathan n Is est lead	G G nell G . G iist <u>NEB</u> 5 (1 <sup>51</sup> 15:51);	Min 17:00 26:46 31:23 22:52 33:20 16:49 20:27 16:43 02:40 03:45 02:15 02:15 02:15 02:15	FG M-A 5-7 2-7 5-11 3-4 8-13 4-6 2-3 0-0 0-0 2-3 0-0 0-0 35-60 35-60	3P M-A 0-0 1-4 0-2 1-1 3-6 2-2 2-2 0-0 0-0 0-0 0-0 1-1 0-0 0-0 1-1 1-1	M-A 0-0 0-0 0-0 0-0 0-0 0-0 0-0 0-0 0-0 0	OF 0 1 5 0 1 0 0 0 0 0 0 0 0 0 0 0 0 0 0 0	2 2 2 2 2 2 2 2 3 4 6 2 2 0 1 0 3 0 0 1 28 <b>NEB</b>	<b>RU</b> 2 3 7 2 4 4 4 6 3 0 1 0 3 0 2 37	PF FD 3 1 2 3 3 3 4 2 0 5 2 0 1 3 1 1 0 0 0 0 0 0 1 0 0 0 1 0 0 0 1 0 0 0 1 0 0 0 0	TP 100 5 100 7 299 100 133 4 0 0 5 0 0 0 0 0 933 riod	AS 0 6 8 4 2 0 0 0 0 0 0 0 0 1 0 0 1 2 3 Te by P	TO 2 2 4 3 0 0 0 0 0 0 1 0 1 0 1 0 1 3 chn erio 2r	ST 0 2 1 2 1 2 1 0 0 0 2 1 0 0 0 0 0 0 0 0	Bic BS 1 0 0 0 0 0 0 0 0 0 0 0 0 0 0 0 0 0 0	Docks BA 1 0 1 0 0 0 0 0 0 0 0 0 0 0 0 0 0 0 0	+/- 5 15 13 4 24 20 33 19 -1 1 1 3 3 28	1 <sup>st</sup> FG9 3PT FT9 2 <sup>nd</sup> FG9 3PT FT9 GM FG9 3PT FT9	6 16-31 % 2-8 10-11 6 19-29 % 8-10 3-3 6 35-60 % 10-18 13-14	51.69 25.09 90.99 65.59 80.09 1009 58.39 55.69 92.99

# 2021-22 BOXSCORES

# NO. 25 ILLINOIS 81, NEBRASKA 71

ĸ	44					-	III	inois 22 Pm	at N	<b>leb</b>	core - I <b>aska</b> ana, Lin xis								Game	Time: 7:37 Duration: 2 dance: 14,0
line	is-81			ecord: 1	22/5	0)											Off	icials: Rob Riley	, Don Daily	, Brooks W
iiino	15-81		100	FG	2-3 (5 3P	FT	Re	bour	nds	Fou	IS TF	AS	то	ST	Blo	ocks		Shooti	ng By Pe	eriod
NO.	Name		Min	M-A	M-A	M-A	OR	DR	тот	PF	Ð	AS	10	51	BS	BA	+/-	1st FG%	14-30	46.7%
3	Jacob Grandis	son F	35:23	5-9	2-6	0-0	0	3	3	1	0 12	4	3	0	1	0	9	3PT%	3-10	30.0%
21	Kofi Cockburn	n C	30:13	8-18	0-0	0-5	5	8	13	4	6 16	1	2	1	1	0	-7	FT%	0-3	09
1	Trent Frazier	G	38:14	9-18	3-6	8-10	1	1	2	3	6 29	5	1	4	0	1	8	2 <sup>nd</sup> FG%	17-36	47.29
11	Alfonso Plumr	mer G	30:04	4-12	1-5	0-0	0	0	0	0	1 9	1	1	0	0	1	-2	3PT%	4-9	44.4%
20	Da'Monte Will	iams G	33:11	1-2	1-2	0-0	1	3	4	2	0 3	1	1	1	0	0	3	FT%	12-16	75%
33	Coleman Haw	/kins	12:06	2-4	0-0	0-0	4	4	8	2	0 4	0	0	0	1	0	14	GM FG%	31-66	47.0%
4	Omar Payne		09:47	2-3	0-0	4-4	2	3	5	3	2 8	0	1	0	4	0	17	3PT%	7-19 12-19	36.89
0	Brandin Podzi	iemski	04:33	0-0	0-0	0-0	0	1	1	0	0 0	0	0	0	0	0	6	FT%		63.29
10	Luke Goode		06:29	0-0	0-0	0-0	1	1	2	0	0 0	1	0	0	1	0	2	Dead	Ball Rebo	ounds: 2,
Tear	m		•	•			1	3	4		0		0							
T - 4-	als			04.00		40.40				45	5 81	13	9	6	8	2				
	aska - 71		Re	31-66		-6)							echr		Fou	ils: N	10 ONE	Obert		
lebra	aska - 71			ecord: 6	-11 (0 3P	-6) FT	Re	bour	nds	Fou	IS TF	т	echr	nical	Fou	ils: N cks			ng By Po	
lebra	aska - 71 . Name	F	Min	FG M-A	-11 (0 3P M-A	-6)	Re	bour DR	nds TOT	Fou	IS D	T AS	echr TO	nical ST	Fou Blo BS	IS:N cks BA	ONE +/-	Shooti 1 <sup>st</sup> FG% 3PT%	ng By Po 12-28 5-9	42.9
lebra NO.	aska - 71 . Name Lat Mayen	F	Min 33:39	FG M-A 2-5	-11 (0 3P M-A 2-2	-6) FT M-A 0-0	Re OR	bour DR	nds TOT 6	Fou PF	1 <mark>5</mark> TF 70 6	<b>AS</b>	TO 0	ST 0	Fou Blo BS 0	IS: N cks BA 2	ONE +/- -8	1st FG%	12-28	42.99 55.69
lebra NO.	aska - 71 . Name Lat Mayen Derrick Walke	ar F	Min 33:39 27:52	FG M-A 2-5 7-11	-11 (0 3P M-A 2-2 0-0	-6) FT M-A 0-0 0-0	Re OR 0 3	bour DR 6 4	nds TOT	Fou PF 4 2	15 TF 70 6 1 14	<b>AS</b>	TO 0 2	ST 0 1	Fou Blo BS 0 0	IS: N Cks BA 2 1	• <b>+/-</b> -8 -11	1 <sup>st</sup> FG% 3PT%	12-28 5-9	42.99 55.69 1009
NO. 11 13 1	aska - 71 . Name Lat Mayen Derrick Walke Alonzo Verge	er F Jr. G	Min 33:39 27:52 29:36	FG M-A 2-5 7-11 5-13	-11 (0 3P M-A 2-2 0-0 0-1	-6) FT M-A 0-0 0-0 4-4	Re OR 0 3 0	bour DR 6 4 4	nds TOT 6 7 4	Fou PF 4 2 3	<b>IS</b> 70 10 11 14 214	7 AS	<b>TO</b> 0 2 5	<b>ST</b> 0 1 0	Fou Blo BS 0 0 0	IS:N BA 2 1 2	+/- -8 -11 -1	1 <sup>st</sup> FG% 3PT% FT%	12-28 5-9 5-5	42.99 55.69 1009 48.49
lebra NO.	aska - 71 . Name Lat Mayen Derrick Walke Alonzo Verge Bryce McGow	er F Jr. G vens G	Min 33:39 27:52 29:36 34:40	FG M-A 2-5 7-11	-11 (0 3P M-A 2-2 0-0	-6) FT M-A 0-0 0-0	Re OR 0 3	bour DR 6 4	nds TOT 6 7	Fou PF 4 2 3 3	15 TF 70 6 1 14	7 AS 0 2 9	echr 70 0 2 5 1	ST 0 1	Fou Blo BS 0 0	IS: N Cks BA 2 1	• <b>+/-</b> -8 -11	1 <sup>st</sup> FG% 3PT% FT% 2 <sup>nd</sup> FG%	12-28 5-9 5-5 15-31	42.9 55.6 100 48.4 33.3
NO. 11 13 1 5 30	aska - 71 . Name Lat Mayen Derrick Walke Alonzo Verge Bryce McGow	er F Jr. G vens G aga G	Min 33:39 27:52 29:36 34:40	FG M-A 2-5 7-11 5-13 6-15	-11 (0 3P M-A 2-2 0-0 0-1 1-2	-6) FT M-A 0-0 0-0 4-4 6-7	Re OR 0 3 0 2	bour DR 6 4 4 4	nds TOT 6 7 4 6	Fou PF 4 2 3 3 1	15 TF 70 6 1 14 2 14 8 19	T AS 0 2 9 0	<b>TO</b> 0 2 5	<b>ST</b> 0 1 0 0	Fou Blo BS 0 0 0 1	<b>cks</b> BA 2 1 2 3	+/- -8 -11 -1 -5	1 <sup>st</sup> FG% 3PT% FT% 2 <sup>nd</sup> FG% 3PT% FT% GM FG%	12-28 5-9 5-5 15-31 1-3 6-9 27-59	42.9 55.6 100 48.4 33.3 66.7 45.8
NO. 11 13 1 5 30	aska - 71 Name Lat Mayen Derrick Walke Alonzo Verge Bryce McGow Keisei Tomina	er F Jr. G vens G aga G	Min 33:39 27:52 29:36 34:40 25:47	FG M-A 2-5 7-11 5-13 6-15 3-6	-11 (0 3P M-A 2-2 0-0 0-1 1-2 2-3	-6) FT M-A 0-0 0-0 4-4 6-7 0-0	Re OR 0 3 0 2 0	<b>bour</b> DR 6 4 4 4 2	nds TOT 6 7 4 6 2	Fou PF 4 2 3 3 1 2	<b>Is</b> <b>D</b> <b>D</b> <b>1</b> <b>1</b> <b>1</b> <b>1</b> <b>1</b> <b>1</b> <b>1</b> <b>1</b>	T AS 0 2 9 0 1	echr 0 2 5 1 0	<b>ST</b> 0 1 0 0 1	Fou Blo BS 0 0 0 1 0 1 0	<b>cks</b> <b>BA</b> 2 1 2 3 0	+/- -8 -11 -1 -5 14 1	1 <sup>st</sup> FG% 3PT% FT% 2 <sup>nd</sup> FG% 3PT% FT% GM FG% 3PT%	12-28 5-9 5-5 15-31 1-3 6-9 27-59 6-12	42.99 55.69 1009 48.49 33.39 66.79 45.89 50.09
NO. 11 13 1 5 30 35 0	aska - 71 Name Lat Mayen Derrick Walke Alonzo Verge Bryce McGow Keisei Tomina Eduardo Andr C.J. Wilcher	er F Jr. G lens G aga G e	Min 33:39 27:52 29:36 34:40 25:47 12:08	FG M-A 2-5 7-11 5-13 6-15 3-6 1-2	-11 (0 3P M-A 2-2 0-0 0-1 1-2 2-3 0-0	-6) FT M-A 0-0 0-0 4-4 6-7 0-0 0-1	Re 0R 0 3 0 2 0 0	<b>bour</b> 0R 6 4 4 4 2 4	nds TOT 6 7 4 6 2 4 2 4 2	Fou PF 4 2 3 3 1 2 0	<b>Is</b> <b>D</b> <b>D</b> <b>1</b> <b>1</b> <b>1</b> <b>1</b> <b>1</b> <b>1</b> <b>1</b> <b>1</b>	T AS 0 2 9 0 1 0	echr 70 2 5 1 0 1	<b>ST</b> 0 1 0 1 1 1	Fou Blo BS 0 0 0 1 0	<b>cks</b> <b>BA</b> 2 1 2 3 0 0	+/- -8 -11 -1 -5 14	1 <sup>st</sup> FG% 3PT% FT% 2 <sup>nd</sup> FG% 3PT% FT% GM FG% 3PT% FT%	12-28 5-9 5-5 15-31 1-3 6-9 27-59 6-12 11-14	42.99 55.69 1009 48.49 33.39 66.79 45.89 50.09 78.69
NO. 11 13 1 30 35 0 10	Aska - 71 Name Lat Mayen Derrick Walke Alonzo Verge Bryce McGow Keisei Tomina Eduardo Andm C.J. Wilcher Kobe Webstei	er F Jr. G lens G aga G e	Min 33:39 27:52 29:36 34:40 25:47 12:08 22:00	FG M-A 2-5 7-11 5-13 6-15 3-6 1-2 2-5	-11 (0 3P M-A 2-2 0-0 0-1 1-2 2-3 0-0 1-3	-6) FT M-A 0-0 0-0 4-4 6-7 0-0 0-1 1-2	Re 0R 0 3 0 2 0 0 1	<b>bour</b> <b>DR</b> 6 4 4 4 2 4 1	nds TOT 6 7 4 6 2 4 2 4 2	Fou PF 4 2 3 3 1 2 0	Is TF D 6 1 14 2 14 8 19 0 8 2 2 1 6	T AS 0 2 9 0 1 0 1 0 0	<b>TO</b> 0 2 5 1 0 1 1	<b>ST</b> 0 1 0 1 1 1 1	Fou Blo BS 0 0 0 1 0 1 0 1 0	<b>cks</b> <b>BA</b> 2 1 2 3 0 0 0	+/- -8 -11 -1 -5 14 1 -25	1 <sup>st</sup> FG% 3PT% FT% 2 <sup>nd</sup> FG% 3PT% FT% GM FG% 3PT% FT%	12-28 5-9 5-5 15-31 1-3 6-9 27-59 6-12	42.99 55.69 1009 48.49 33.39 66.79 45.89 50.09 78.69
NO. 11 13 1 30 35 0 10 Tear	Name Lat Mayen Derrick Walke Alonzo Verge Bryce McGow Keisei Tomina Eduardo Andr C.J. Wilcher Kobe Webste m	er F Jr. G lens G aga G e	Min 33:39 27:52 29:36 34:40 25:47 12:08 22:00	FG M-A 2-5 7-11 5-13 6-15 3-6 1-2 2-5	-11 (0 3P M-A 2-2 0-0 0-1 1-2 2-3 0-0 1-3 0-1	-6) FT M-A 0-0 0-0 4-4 6-7 0-0 0-1 1-2 0-0	Re OR 0 3 0 2 0 0 1 0	<b>DR</b> 6 4 4 2 4 1 0 0	nds TOT 6 7 4 6 2 4 2 4 2 0 0	Fou PF 4 2 3 1 2 0 0	ls TF D 6 1 14 2 14 8 19 0 8 2 2 1 6 1 2	T AS 0 2 9 0 1 0 1 0 0	<b>TO</b> 0 2 5 1 0 1 1 1	<b>ST</b> 0 1 0 1 1 1 1	Fou Blo BS 0 0 0 1 0 1 0 1 0	<b>cks</b> <b>BA</b> 2 1 2 3 0 0 0	+/- -8 -11 -1 -5 14 1 -25	1 <sup>st</sup> FG% 3PT% FT% 2 <sup>nd</sup> FG% 3PT% FT% GM FG% 3PT% FT%	12-28 5-9 5-5 15-31 1-3 6-9 27-59 6-12 11-14	42.99 55.69 1009 48.49 33.39 66.79 45.89 50.09 78.69
NO. 11 13 1 5 30 35 0 10	Name Lat Mayen Derrick Walke Alonzo Verge Bryce McGow Keisei Tomina Eduardo Andr C.J. Wilcher Kobe Webste m	er F Jr. G lens G aga G e	Min 33:39 27:52 29:36 34:40 25:47 12:08 22:00	FG M-A 2-5 7-11 5-13 6-15 3-6 1-2 2-5 1-2	-11 (0 3P M-A 2-2 0-0 0-1 1-2 2-3 0-0 1-3 0-1	-6) FT M-A 0-0 0-0 4-4 6-7 0-0 0-1 1-2 0-0	Re OR 0 3 0 2 0 0 1 0 0 0	<b>DR</b> 6 4 4 2 4 1 0 0	nds TOT 6 7 4 6 2 4 2 4 2 0 0	Fou PF 4 2 3 1 2 0 0	Is TF D 6 1 14 2 14 8 19 0 8 2 2 1 6 1 2 0	AS <ul> <li>0</li> <li>2</li> <li>9</li> <li>0</li> <li>1</li> <li>0</li> <li>1</li> <li>13</li> </ul>	<b>TO</b> 0 2 5 1 0 1 1 1 0	<b>ST</b> 0 1 0 1 1 1 1 0 4	Fou Blo BS 0 0 0 1 0 1 0 0 1 0 0 2	ecks BA 2 1 2 3 0 0 0 0 0 8	ONE +/- -8 -11 -1 -5 14 1 -25 -15 -10	1 <sup>st</sup> FG% 3PT% FT% 2 <sup>nd</sup> FG% 3PT% FT% GM FG% 3PT% FT%	12-28 5-9 5-5 15-31 1-3 6-9 27-59 6-12 11-14	42.99 55.69 1009 48.49 33.39 66.79 45.89 50.09 78.69
NO. 11 13 1 30 35 0 10 Tear	Name Lat Mayen Derrick Walke Alonzo Verge Bryce McGow Keisei Tomina Eduardo Andr C.J. Wilcher Kobe Webste m	er F Jr. G lens G aga G e	Min 33:39 27:52 29:36 34:40 25:47 12:08 22:00 14:18	FG M-A 2-5 7-11 5-13 6-15 3-6 1-2 2-5 1-2	-11 (0 3P M-A 2-2 0-0 0-1 1-2 2-3 0-0 1-3 0-1 6-12	-6) FT M-A 0-0 0-0 4-4 6-7 0-0 0-1 1-2 0-0 11-14	Re OR 0 3 0 2 0 0 1 0 0 6	<b>bour</b> <b>o</b> 6 4 4 4 2 4 1 0 0 25	nds ToT 6 7 4 6 2 4 2 4 2 0 0 31	Fou PF 4 2 3 1 2 0 0 15	Image: second system         TF           D         6           1         14           2         14           8         19           0         8           2         2           1         6           1         2           1         2           1         2           0         5	T AS 0 2 9 0 1 0 0 1 0 1 1 3 T	<b>TO</b> 0 2 5 1 0 1 1 1 1 0 11 <b>To</b> <b>Co</b> 2 5 1 0 1 1 1 1 <b>Co</b> 2 5 5 1 0 1 1 1 1 <b>Co</b> 2 5 5	nical ST 0 1 0 0 1 1 1 1 0 4 4 nical	Fou Blo Bs 0 0 1 0 1 0 1 0 2 Fou	IS: N CKS BA 2 1 2 3 0 0 0 0 0 0 0 8 IS: N	+/- -8 -11 -5 14 1 -25 -15 -10 ONE	1 <sup>st</sup> FG% 3PT% FT% 2 <sup>nd</sup> FG% 3PT% FT% GM FG% 3PT% FT%	12-28 5-9 5-5 15-31 1-3 6-9 27-59 6-12 11-14	42.99 55.69 1009 48.49 33.39 66.79 45.89 50.09 78.69
NO. 11 13 1 5 30 35 0 10 Tear Tota	Name Lat Mayen Derrick Walke Alonzo Verge Bryce McGow Keisei Tomina Eduardo Andr C.J. Wilcher Kobe Webste m	r F Jr. G lens G lega G e	Min 33:39 27:52 29:36 34:40 25:47 12:08 22:00 14:18	<b>FG</b> <b>M-A</b> 2-5 7-11 5-13 6-15 3-6 1-2 2-5 1-2 27-59 <b>EB</b>	-11 (0 3P M-A 2-2 0-0 0-1 1-2 2-3 0-0 1-3 0-1 6-12 P	-6) FT M-A 0-0 0-0 4-4 6-7 0-0 0-1 1-2 0-0	Re OR 0 3 0 2 0 0 1 0 0 6 om	<b>bour</b> <b>o</b> 6 4 4 4 2 4 1 0 0 25	nds TOT 6 7 4 6 2 4 2 4 2 0 0	Fou PF 4 2 3 1 2 0 0	Image: second system         TF           D         6           1         14           2         14           8         19           0         8           2         2           1         6           1         2           1         2           1         2           0         5	T AS 0 2 9 0 1 0 0 1 0 1 1 3 T	TO 0 2 5 1 0 1 1 1 1 0 1 1 1 0 1 1 1 0 0 1 1 1 0 0 1 1 1 0 0 1 0 1 0 1 0 0 2 5 5 1 0 0 1 0 1 0 1 0 1 0 1 0 1 0 1 0 1	<b>ST</b> 0 1 0 1 1 1 1 0 4 <b>inical</b>	Fou Blo BS 0 0 1 0 1 0 1 0 1 0 2 Fou Sod S	IS: N CKS BA 2 1 2 3 0 0 0 0 0 0 0 0 0 0 0 0 0	+/- -8 -11 -5 14 1 -25 -15 -10 ONE	1 <sup>st</sup> FG% 3PT% FT% 2 <sup>nd</sup> FG% 3PT% FT% GM FG% 3PT% FT%	12-28 5-9 5-5 15-31 1-3 6-9 27-59 6-12 11-14	42.99 55.69 1009 48.49 33.39 66.79 45.89 50.09 78.69
NO. 11 13 1 5 30 35 0 10 Tear Tota Bigg	Aska - 71 Name Lat Mayen Derrick Walke Alonzo Verge Bryce McGow Keisei Tomina Eduardo Andm C.J. Wilcher Kobe Webste m als	r F Jr. G eens G gga G e r IULL 10 (2 <sup>nd</sup> 1:05)	Min 33:39 27:52 29:36 34:40 25:47 12:08 22:00 14:18 N 12:(1 <sup>s</sup>	ecord: 6 FG M-A 2-5 7-11 5-13 6-15 3-6 1-2 2-5 1-2 27-59 EB est 15:59	-11 (0 3P M-A 2-2 0-0 0-1 1-2 2-3 0-0 1-3 0-1 6-12 6-12	-6) FT M-A 0-0 0-0 4-4 6-7 0-0 0-1 1-2 0-0 2 11-14 Points fr	Re OR 0 3 0 2 0 0 1 0 0 6 om	<b>bour</b> <b>o</b> 6 4 4 4 2 4 1 0 0 25	nds TOT 6 7 4 6 2 4 2 0 0 31 ILL	Fou PF 1 4 2 3 1 2 0 0 15 	Image: second system         TF           D         6           1         14           2         14           8         19           0         8           2         2           1         6           1         2           1         2           1         2           0         5	T AS 0 2 9 0 0 1 0 0 1 0 0 1 1 0 0 1 1 7 T erioc	TO 0 2 5 1 0 1 1 1 0 11 1 0 11 1 1 1 1 1 1 1 1	ST 0 1 0 1 1 1 1 0 4 4 inical	Fou Blo BS 0 0 1 0 1 0 1 0 0 2 Fou S nd	Is: N           BA           2           1           2           1           2           3           0           0           0           0           8           alls: N           corrir           TOT	+/- -8 -11 -5 14 1 -25 -15 -10 ONE	1 <sup>st</sup> FG% 3PT% FT% 2 <sup>nd</sup> FG% 3PT% FT% GM FG% 3PT% FT%	12-28 5-9 5-5 15-31 1-3 6-9 27-59 6-12 11-14	42.99 55.69 1009 48.49 33.39 66.79 45.89 50.09 78.69
NO. 11 13 1 5 30 35 0 10 Tear Tota Bigg Best	Aska - 71 Name Lat Mayen Derrick Walke Alonzo Verge Bryce McGow Keisei Tomin Eduardo Andr C.J. Wilcher Kobe Webste m als gest lead	er F Jr. G ens G aga G e r 10 (2 <sup>nd</sup> 1:05) 11 (1 <sup>st</sup> 5:43)	Min 33:39 27:52 29:36 34:40 25:47 12:08 22:00 14:18 N 12:(1 <sup>s</sup>	ecord: 6 FG M-A 2-5 7-11 5-13 6-15 3-6 1-2 2-5 1-2 27-59 EB est 15:59	-11 (0 3P M-A 2-2 0-0 0-1 1-2 2-3 0-0 1-3 0-1 6-12 6-12 7 7 7 7 7 7 7 7 7 7 7 7 7 7 7 7 7 7 7	-6) FT M-A 0-0 0-0 4-4 6-7 0-0 0-1 1-2 0-0 0-0 0-1 1-2 0-0 0-0 0-1 1-2 0-0 0-0 0-1 1-2 0-0 0-0 0-1 1-2 0-0 0-0 0-1 1-2 0-0 0-0 0-0 0-1 1-2 0-0 0-0 0-0 0-1 1-2 0-0 0-0 0-0 0-1 1-2 0-0 0-0 0-1 1-2 0-0 0-0 0-1 1-2 0-0 0-0 0-0 0-1 1-2 0-0 0-0 0-0 0-1 1-2 0-0 0-0 0-0 0-1 1-2 0-0 0-0 0-0 0-0 0-0 0-0 0-0 0	Re OR 0 3 0 2 0 0 1 0 0 1 0 0 6	bour 0 6 4 4 4 4 2 4 1 0 0 25	nds TOT 6 7 4 6 2 4 2 0 0 31 ILL 14	Fou PF 1 4 2 3 1 2 0 0 15 NE 12 12	Image: second system         TF           D         6           1         14           2         14           8         19           0         8           2         2           1         6           1         2           1         2           1         2           0         5	T AS 0 2 9 0 1 0 0 1 0 1 1 3 T	TO 0 2 5 1 0 1 1 1 1 0 1 1 1 0 1 1 1 0 0 1 1 1 0 0 1 1 1 0 0 1 0 1 0 1 0 0 2 5 5 1 0 0 1 0 1 0 1 0 1 0 1 0 1 0 1 0 1	ST 0 1 0 1 1 1 1 0 4 4 inical	Fou Blo BS 0 0 1 0 1 0 1 0 0 2 Fou Sod S	IS: N CKS BA 2 1 2 3 0 0 0 0 0 0 0 0 0 0 0 0 0	+/- -8 -11 -5 14 1 -25 -15 -10 ONE	1 <sup>st</sup> FG% 3PT% FT% 2 <sup>nd</sup> FG% 3PT% FT% GM FG% 3PT% FT%	12-28 5-9 5-5 15-31 1-3 6-9 27-59 6-12 11-14	42.99 55.69 1009 48.49 33.39 66.79 45.89 50.09 78.69
NO. 11 13 1 30 35 0 10 Tear Tota Bigg Best	aska - 71 Name Lat Mayen Derrick Walke Alonzo Verge Bryce McGow Kobel Venise Kobe Webste m als gest lead t Scoring Run	er F Jr. G vens G gga G e r 10 (2 <sup>nd</sup> 1:05) 11 (1 <sup>st</sup> 5:43)	Min 33:39 27:52 29:36 34:40 25:47 12:08 22:00 14:18 N 12:(1 <sup>s</sup> 13:(2 <sup>n</sup>	ecord: 6 FG M-A 2-5 7-11 5-13 6-15 3-6 1-2 2-5 1-2 27-59 EB est 15:59	-11 (0 3P M-A 2-2 0-0 0-1 1-2 2-3 0-0 1-3 0-0 1-3 0-1 6-12 6-12 5 9 9 9 9 9 9 9 9 9 9 9 9 9 9 9 9 9 9	-6) FT M-A 0-0 0-0 4-4 6-7 0-0 0-1 1-2 0-0 0-1 1-2 0-0 0-1 1-2 0-0 0-1 1-2 0-0 0-1 1-2 0-0 0-1 1-2 0-0 0-1 1-2 0-0 0-1 1-2 0-0 0-1 1-2 0-1 0-1 1-2 0-0 0-1 1-2 0-1 1-2 0-1 0-1 1-2 0-1 0-1 1-2 0-1 1-2 0-1 1-2 0-1 1-2 0-1 1-2 0-1 1-2 0-1 1-2 0-1 1-2 0-1 1-2 0-1 1-2 0-1 1-2 0-1 1-2 0-1 1-2 1-2 0-1 1-2 0-1 1-2 1-2 0-1 1-2 1-2 1-2 1-2 1-2 1-2 1-2 1	Re OR 0 3 0 2 0 0 1 0 0 1 0 6 om Cha	bour 0 6 4 4 4 4 2 4 1 0 0 25	nds TOT 6 7 4 6 2 4 2 0 0 31 ILL 14 44	Fou PF 4 2 3 1 2 0 0 15 12 12 36	Image: second system         TF           T         0         6           1         144         14           2         14         14           0         8         19           0         2         2           1         1         2           5         71           3         F	T AS 0 2 9 0 0 1 0 0 1 0 0 1 1 0 0 1 1 7 T erioc	TO 0 2 5 1 0 1 1 1 0 11 1 0 11 1 1 1 1 1 1 1 1	ST 0 1 0 0 1 1 1 1 0 4 4 4 4 2 9 eric 2 5 5	Fou Blo BS 0 0 1 0 1 0 1 0 0 2 Fou S nd	Is: N           BA           2           1           2           1           2           3           0           0           0           0           8           alls: N           corrir           TOT	+/- -8 -11 -5 14 1 -25 -15 -10 ONE	1 <sup>st</sup> FG% 3PT% FT% 2 <sup>nd</sup> FG% 3PT% FT% GM FG% 3PT% FT%	12-28 5-9 5-5 15-31 1-3 6-9 27-59 6-12 11-14	42.99 55.69 1009 48.49 33.39 66.79 45.89 50.09 78.69



# 2021-22 Nebraska Men's Basketball Combined Team Statistics All games

Game Records					Score by Periods							
Record	Overall	Home	Away	Neutral	Team	1st	2nd	ОТ	тот			
ALL GAMES	6-11	6-6	0-4	0-1	Nebraska	580	640	27	1257			
CONFERENCE	0-6	0-3	0-3	0-0				57	-			
NON-CONFERENCE	6-5	6-3	0-1	0-1	Opponents	608	676	49	1333			

# Team Box Score

No	Player				Tota	l	3-Poir	nt	F-Thre	ow		Rebo	ounds									
NO.	Player	GP-GS	MIN	AVG	FG-FGA	FG%	3FG-3FGA	3FG%	FT-FTA	FT%	OFF	DEF	тот	AVG	PF	DQ	Α	то	BLK	STL	PTS	AVG
5	MCGOWENS, Bryce	17-17	569:49	33.5	85-216	.394	20-79	.253	80-96	.833	15	79	94	5.5	39	1	28	35	8	13	270	15.9
1	VERGE JR., Alonzo	17-17	493:40	29.0	90-210	.429	7-29	.241	55-72	.764	9	77	86	5.1	33	1	99	62	4	26	242	14.2
13	WALKER, Derrick	17-17	453:19	26.7	75-102	.735	0-1	.000	24-35	.686	35	72	107	6.3	42	0	22	31	20	18	174	10.2
0	WILCHER, C.J.	17-1	427:16	25.1	49-109	.450	27-72	.375	11-19	.579	11	31	42	2.5	23	1	16	16	2	15	136	8.0
30	TOMINAGA, Keisei	17-9	363:55	21.4	47-122	.385	31-89	.348	10-12	.833	2	24	26	1.5	15	0	11	6	0	18	135	7.9
10	WEBSTER, Kobe	15-0	301:05	20.1	34-86	.395	15-42	.357	14-22	.636	1	19	20	1.3	16	0	23	10	0	9	97	6.5
2	MCGOWENS, Trey	3-3	68:15	22.8	5-13	.385	0-0	.000	9-14	.643	3	12	15	5.0	5	0	4	5	2	4	19	6.3
11	MAYEN, Lat	16-16	350:25	21.9	26-78	.333	13-53	.245	11-16	.688	10	49	59	3.7	38	1	12	17	4	6	76	4.8
32	BREIDENBACH, Wilhelm	10-0	157:26	15.7	14-39	.359	3-20	.150	6-12	.500	7	20	27	2.7	33	2	6	7	6	10	37	3.7
35	ANDRE, Eduardo	15-0	166:29	11.1	18-33	.545	0-1	.000	16-29	.552	16	35	51	3.4	33	2	4	19	4	12	52	3.5
14	LAKES, Trevor	8-0	71:25	8.9	4-14	.286	3-13	.231	1-2	.500	1	6	7	0.9	7	0	2	1	1	2	12	1.5
23	EDWARDS, Keon	12-5	83:32	7.0	3-16	.188	0-12	.000	1-2	.500	3	6	9	0.8	9	0	2	3	0	2	7	0.6
15	MCGRAW, Chris	6-0	08:33	1.4	0-0	.000	0-0	.000	0-0	.000	0	0	0	0.0	0	0	1	0	0	0	0	0.0
4	CRONIN, Jackson	8-0	09:51	1.2	0-2	.000	0-0	.000	0-0	.000	0	1	1	0.1	0	0	0	0	0	0	0	0.0
Tea	m										18	22	40					2				
Tot	al	17	3525		450-1040	.433	119-411	.290	238-331	.719	131	453	584	34.4	293	8	230	214	51	135	1257	73.9
Ор	ponents	17	3525		483-1106	.437	168-462	.364	199-291	.684	224	514	738	43.4	316	10	256	266	59	124	1333	78.4

# **Team Statistics**

	NEBR	OPP
Scoring	1257	1333
Points per game	73.9	78.4
Scoring margin	-4.5	-
Field goals-att	450-1040	483-1106
Field goal pct	.433	.437
3 point fg-att	119-411	168-462
3-point FG pct	.290	.364
3-pt FG made per game	7.0	9.9
Free throws-att	238-331	199-291
Free throw pct	.719	.684
F-Throws made per game	14.0	11.7
Rebounds	584	738
Rebounds per game	34.4	43.4
Rebounding margin	-9.1	-
Assists	230	256
Assists per game	13.5	15.1
Turnovers	214	266
Turnovers per game	12.6	15.6
Turnover margin	+3.1	-
Assist/turnover ratio	1.1	1.0
Steals	135	124
Steals per game	7.9	7.3
Blocks	51	59
Blocks per game	3.0	3.5
Winning streak	0	-
Home win streak	0	-
Attendance	181710	51581
Home games-Avg/Game	12-15143	4-12895
Neutral site-Avg/Game	-	1-8557

Team Results				
Date	Opponent		Score	Att.
11/09/2021	Western III.	L	74-75	15312
11/12/2021	Sam Houston	w	74-65	15474
11/16/2021	Creighton	L	69-77	15939
11/19/2021	Idaho St.	w	78-60	15274
11/21/2021	Southern U.	w	82-59	15255
11/23/2021	Tennessee St.	W	79-73	15236
11/27/2021	South Dakota	w	83-70	15685
12/01/2021	at NC State	Lot4	100-104	11562
12/04/2021	at Indiana	L	55-68	17222
12/07/2021	Michigan	L	67-102	15426
12/11/2021	vs Auburn	L	68-99	8557
12/19/2021	Kansas St.	L	58-67	15043
12/22/2021	Kennesaw St.	w	88-74	14519
01/02/2022	Ohio St.	Lot	79-87	14478
01/05/2022	at Michigan St.	L	67-79	14797
01/08/2022	at Rutgers	L	65-93	8000
01/11/2022	Illinois	L	71-81	14069





# 2021-22 Nebraska Men's Basketball Combined Team Statistics In Conference games

Game Records					Score by Periods				
Record	Overall	Home	Away	Neutral	Team	1st	2nd	ОТ	тот
ALL GAMES	0-6	0-3	0-3	0-0		185	212	7	404
CONFERENCE	0-6	0-3	0-3	0-0	Nebraska			/	
NON-CONFERENCE	0-0	0-0	0-0	0-0	Opponents	224	271	15	510

# Team Box Score

No	Player				Tota	I	3-Poir	nt	F-Th	row		Rebo	ounds	5								
110.	Flayer	GP-GS	MIN	AVG	FG-FGA	FG%	3FG-3FGA	3FG%	FT-FTA	FT%	OFF	DEF	тот	AVG	PF	DQ	Α	то	BLK	STL	PTS	AVG
5	MCGOWENS, Bryce	6-6	197:00	32.8	27-82	.329	6-26	.231	23-25	.920	7	21	28	4.7	11	0	9	14	1	5	83	13.8
1	VERGE JR., Alonzo	6-6	164:29	27.4	28-70	.400	2-9	.222	17-20	.850	3	21	24	4.0	13	0	28	21	0	5	75	12.5
13	WALKER, Derrick	6-6	158:07	26.4	31-46	.674	0-0	.000	4-8	.500	12	20	32	5.3	15	0	6	10	3	10	66	11.0
0	WILCHER, C.J.	6-0	145:52	24.3	17-40	.425	9-24	.375	2-5	.400	2	7	9	1.5	5	0	3	3	0	4	45	7.5
30	TOMINAGA, Keisei	6-6	139:60	23.3	14-41	.341	10-32	.313	2-2	1.000	0	11	11	1.8	7	0	6	1	0	3	40	6.7
10	WEBSTER, Kobe	6-0	113:14	18.9	13-34	.382	6-17	.353	3-7	.429	0	8	8	1.3	3	0	9	5	0	3	35	5.8
32	BREIDENBACH, Wilhelm	2-0	31:09	15.6	4-10	.400	0-3	.000	1-1	1.000	3	5	8	4.0	5	0	0	1	1	2	9	4.5
11	MAYEN, Lat	6-6	147:33	24.6	10-29	.345	4-18	.222	3-6	.500	5	21	26	4.3	17	1	3	6	1	1	27	4.5
35	ANDRE, Eduardo	6-0	71:46	12.0	8-11	.727	0-0	.000	6-12	.500	6	16	22	3.7	16	2	2	8	3	9	22	3.7
23	EDWARDS, Keon	3-0	15:13	5.1	1-3	.333	0-1	.000	0-0	.000	0	0	0	0.0	2	0	0	1	0	0	2	0.7
4	CRONIN, Jackson	3-0	03:13	1.1	0-1	.000	0-0	.000	0-0	.000	0	0	0	0.0	0	0	0	0	0	0	0	0.0
14	LAKES, Trevor	3-0	34:07	11.4	0-3	.000	0-3	.000	0-0	.000	1	3	4	1.3	3	0	1	1	1	1	0	0.0
15	MCGRAW, Chris	1-0	03:18	3.3	0-0	.000	0-0	.000	0-0	.000	0	0	0	0.0	0	0	1	0	0	0	0	0.0
Tea	im					-					7	4	11									
Tot	al	6	1225		153-370	.414	37-133	.278	61-86	.709	46	137	183	30.5	97	3	68	71	10	43	404	67.3
Op	ponents	6	1225		187-378	.495	64-142	.451	72-95	.758	71	185	256	42.7	93	0	107	84	27	46	510	85.0

# **Team Statistics**

	NEBR	OPP
Scoring	404	510
Points per game	67.3	85.0
Scoring margin	-17.7	-
Field goals-att	153-370	187-378
Field goal pct	.414	.495
3 point fg-att	37-133	64-142
3-point FG pct	.278	.451
3-pt FG made per game	6.2	10.7
Free throws-att	61-86	72-95
Free throw pct	.709	.758
F-Throws made per game	10.2	12.0
Rebounds	183	256
Rebounds per game	30.5	42.7
Rebounding margin	-12.2	-
Assists	68	107
Assists per game	11.3	17.8
Turnovers	71	84
Turnovers per game	11.8	14.0
Turnover margin	+2.2	-
Assist/turnover ratio	1.0	1.3
Steals	43	46
Steals per game	7.2	7.7
Blocks	10	27
Blocks per game	1.7	4.5
Winning streak	0	-
Home win streak	0	-
Attendance	43973	40019
Home games-Avg/Game	3-14658	3-13340
Neutral site-Avg/Game	-	0-0

# **Team Results**

Date	Opponent		Score	Att.
12/04/2021	at Indiana	L	55-68	17222
12/07/2021	Michigan	L	67-102	15426
01/02/2022	Ohio St.	Lot	79-87	14478
01/05/2022	at Michigan St.	L	67-79	14797
01/08/2022	at Rutgers	L	65-93	8000
01/11/2022	Illinois	L	71-81	14069

