

GAME #3

OPPONENT: CREIGHTON DATE: NOV 16 TIPOFF: 6:01 P.M. **ARENA:** PINNACLE BANK ARENA (15.000) TICKETS: HUSKERS.COM/TICKETS

HUSKERHOOPS

O HUSKERHOOPS

TUESDAY'S GAME AT A GLANCE



Head Coach:Greg McDermott Record at Creighton:......255-125 (12th year) Career Record:.......... 355-320 (28th year)

Huskers Radio Network Play-by-Play:Kent Pavelka Jake Muhleisen Analyst:....

2021-22 Record:1-1 (0-0 Big Ten) Head Coach: Fred Hoiberg Record at Nebraska: 15-46 (3rd year) Career Record: 130-102 (8th year)



Play-by-Play: Kevin Kugler Nick Bahe

HUSKERHOOPS

2021-22 SCHEDULE

Date	RK	Opponent	TV/Online	Time
Oct. 27		Peru State (exhibition)	B1G+	W, 97-58
Oct. 31		Colorado (charity exhibition)	B1G+	W, 82-67
Nov. 9	-/-	Western Illinois	B1G+	L, 74-75
Nov. 12	-/-	Sam Houston	B1G+	W, 74-65
Nov. 16		Creighton (Gavitt Games)	FS1	6 p.m.
Nov. 19		Idaho State	B1G+	6 p.m.
Nov. 21		Southern	ESPNU	3 p.m.
Nov. 23		Tennessee State	B1G Network	8 p.m.
Nov. 27		South Dakota	B1G+	1 p.m.
Dec. 1		at NC State (B1G/ACC Challenge)	ESPNU	6:15 p.m
Dec. 4		at Indiana *	B1G Network	TBA
Dec. 7		Michigan *	ESPN2	6 p.m.
Dec. 11		vs. Auburn (Holiday Hoopsgiving)	ESPN2	10:30 a.m.
Dec. 19		Kansas State	B1G Network	5 p.m.
Dec. 22		Kennesaw State	ESPNU	6:30 p.m.
Jan. 2		Ohio State *	B1G Network	7 p.m.
Jan. 5		at Michigan State *	B1G Network	6 p.m.
Jan. 8		at Rutgers *	B1G Network	1 p.m.
Jan. 11		Illinois *	B1G Network	7:30 p.m.
Jan. 14		at Purdue *	FS1	5:30 p.m.
Jan. 17		Indiana *	B1G Network	5 p.m.
Jan. 22		at Ohio State *	B1G Network	1:15/3:30 p.m.
Jan. 25		Wisconsin *	B1G Network	8 p.m.
Jan. 29		Rutgers *	B1G Network	5:30 p.m.
Feb. 1		at Michigan *	B1G Network	8 p.m.
Feb. 5		Northwestern *	B1G Network	Noon
Feb. 9		Minnesota *	B1G Network	8 p.m.
Feb. 13		at Iowa *	FS1	2 p.m.
Feb. 18		Maryland *	B1G Network	8 p.m.
Feb. 22		at Northwestern *	B1G Network	7 p.m.
Feb. 25		lowa *	FS1	8 p.m.
Feb. 28		at Penn State *	B1G Network	6 p.m.
March 6		at Wisconsin *	B1G Network	1 p.m.
March 9-13		at Big Ten Tournament		TBA

*-Big Ten Conference Game; Home games are in red and bold; All times listed as central.

On the air: Tuesday's game with Creighton will be carried on the Huskers Radio Network, including KLIN (1400 AM) in Lincoln, KXSP (590 AM) in Omaha and KRVN (880 AM) in Lexington and will also be available on Huskers.com and the Huskers app. Tuesday's game will be televised on FS1 with Kevin Kugler and Nick Bahe on the call. It is also available on the web, mobile devices and connected TVs via the Fox Sports app.

HUSKERS BATTLE JAYS ON TUESDAY NIGHT

The Nebraska men's basketball team looks for its second straight win Tuesday evening, as the Huskers welcome Creighton to Pinnacle Bank Arena as part of the 2021 Gavitt Tipoff Games. Tipoff between the Huskers and Bluejays is set for 6 p.m. A limited number of 300 Level tickets for Tuesday's game are available by visiting Huskers.com/ Tickets, calling the NU Athletic Ticket Office at 800-8BIGRED during business hours or at the PBA Box Office beginning Tuesday at 4:30 p.m.



Tuesday's matchup is part of the Gavitt Tipoff Games, a series of games between the Big Ten and the Big East conferences. The series is named in honor of Hall of Famer Dave Gavitt, founder of the Big East and a basketball visionary. He had profound and lasting influence on the sport of basketball at the collegiate, professional and Olympic levels. Tuesday's game also marks Creighton's first trip to Pinnacle Bank Arena since 2018, as the last two contests were played in Omaha.

The Huskers (1-1) overcame a slow start to post a 74-65 win over Sam Houston on Friday night. Nebraska shot just 32 percent and trailed 32-27 at the break but turned the tables in the second half. NU shot 50 percent from the field in the second half and went 19-of-23 from the foul line in the final 20 minutes to pull away in the final five minutes. Freshman Bryce McGowens scored a season-high 29 points on 9-of-13 shooting to place three Huskers in double figures. He became just the second Husker freshmen to post multiple 25-point performances in a season, joining Dave Hoppen, the program's all-time scoring leader.

NU got a strong boost from Eduardo Andre, who posted career highs in both points (11) and rebounds (seven) in 15 minutes. The 6-foot-11 forward keyed runs in both halves, including five points in an 11-1 run which turned a five-point deficit into a 51-46 advantage.

Creighton comes into Tuesday's matchup with a 2-0 record following a 51-44 win over Kennesaw State on Thursday. Alex O'Connell's 13 points paced three Bluejays in double figures, while Ryan Nembhard and Ryan Kalkbrenner added 11 and 10 points, respectively. CU held Kennesaw State to 26 percent shooting, including 3-19 from 3-point range.

> Nebraska's went 26-of-36 from the line against Sam Houston, marking the Huskers' most made free throws since going 27-of-36 against Iowa on Jan. 27, 2018.

2021 22 DOGTE AT A CLANCE

					20	21-22 ROSTER AT A GLA	NCE				
No	Name	Pos.	Ht.	Wt.	Yr.	Hometown	GP/GS	MPG	PPG	RPG	APG
0	C.J. Wilcher	G	6-5	221	Fr.	Plainfield, N.J.	2/1	25.0	5.0	3.5	0.5
1	Alonzo Verge Jr.	G	6-3	164	Sr.	Chicago, Ill.	2/2	33.0	19.5	7.0	6.0
2	Trey McGowens	G	6-4	196	Jr.	Pendleton, S.C.	2/2	29.5	8.5	6.0	1.0
3	Quaran McPherson	G	6-3	199	Fr.	Queens, N.Y.	DNP				
4	Jackson Cronin	G	6-1	187	Fr.	Great Neck, N.Y.	DNP				
5	Bryce McGowens	G	6-7	179	Fr.	Pendleton, S.C	2/2	37.5	27.0	5.5	0.5
10	Kobe Webster	G	6-0	176	Sr.	Indianapolis, Ind.	DNP				
11	Lat Mayen	F	6-9	217	Jr.	Adelaide, Australia	1/1	18.0	0.0	0.0	0.0
12	Sam Hoiberg	G	6-0	183	Fr.	Lincoln, Neb.	DNP				
13	Derrick Walker Jr.	F	6-9	239	Jr.	Kansas City, Mo.	2/2	24.5	5.5	8.0	0.0
14	Trevor Lakes	F	6-8	220	Sr.	Lebanon, Ind.	1/0	4.0	0.0	0.0	0.0
15	Chris McGraw	G	6-0	176	So.	Columbus, Ohio	DNP				
21	Jace Piatkowski	G	6-3	177	RFr.	Omaha, Neb.	DNP				
23	Keon Edwards	G	6-7	204	Fr.	Houston, Texas	2/0	4.0	0.0	0.5	0.0
30	Keisei Tominaga	G	6-2	178	So.	Moriyama Nagoya Aichi, Japan	2/0	14.0	1.5	1.5	0.0
32	Wilhelm Breidenbach	F	6-10	227	Fr.	Rancho Santa Margarita, Calif	2/0	14.0	1.5	1.5	0.0
33	Oleg Kojenets	F	7-0	223	Fr.	Kaunas, Lithuania	DNP				
35	Eduardo Andre	F	6-11	236	Fr.	London, England	1/0	15.0	11.0	7.0	0.0

2021-22 NEBRASKA BASKETBALL ROSTER

VL	Name	Pos.	Ht.	Wt.	Yr.	Hometown	Previous School	Twitter	Instagram
	C.J. Wilcher	G	6-5	221	Fr.	Plainfield, N.J.	Xavier	@CJWilcher	cj_wilcher
	Alonzo Verge Jr.	G	6-3	164	Sr.	Chicago, III.	Arizona State	@zo_verge1	
*	Trey McGowens	G	6-4	196	Jr.	Pendleton, S.C.	Pittsburgh	@Trey5mac_	trey.mac
	Quaran McPherson	G	6-3	199	Fr.	Queens, N.Y.	Link Year [Mo.] School	@cbg_quaran	
	Jackson Cronin	G	6-1	187	Fr.	Great Neck, N.Y.	North	@jackson_cronin	jacksoncronin_
	Bryce McGowens	G	6-7	179	Fr.	Pendleton, S.C	Legacy Early College	@BryceMcgowens5	bryce.mcgowens
*	Kobe Webster	G	6-0	176	Sr.	Indianapolis, Ind.	Western Illinois	@k10webster	k10webster
*	Lat Mayen	F	6-9	217	Jr.	Adelaide, Australia	Chipola (Fla.) College	@lattmayen	
	Sam Hoiberg	G	6-0	183	Fr.	Lincoln, Neb.	Pius X	@samhoiberg	samhoiberg
*	Derrick Walker Jr.	F	6-9	239	Jr.	Kansas City, Mo.	Tennessee	@derrick	derric_k
*	Trevor Lakes	F	6-8	220	Sr.	Lebanon, Ind.	Indianapolis	@T_lakes14	tlakes14
	Chris McGraw	G	6-0	176	So.	Columbus, Ohio	Otterbein	@chrismcgraw14	chrismcgraw14
**	Jace Piatkowski	G	6-3	177	RFr.	Omaha, Neb.	Elkhorn South	@jacepiatkowski6	jacepiatkowski
	Keon Edwards	G	6-7	204	Fr.	Houston, Texas	DePaul	@KeonEdwards	kce35
	Keisei Tominaga	G	6-2	178	So.	Moriyama Nagoya Aichi, Japan	Ranger (Texas) College	@KeiseiTominaga	keisei.kbz30
	Wilhelm Breidenbach	F	6-10	227	Fr.	Rancho Santa Margarita, Calif.	Mater Dei	@wilhelmd13	wil.helm
	Oleg Kojenets	F	7-0	223	Fr.	Kaunas, Lithuania	Western Reserve (Ohio) Academy		
*	Eduardo Andre	F	6-11	236	Fr.	London, England	AZ Compass Prep	@EastLDNAndre	andreswrld_
	* * * *	C.J. Wilcher Alonzo Verge Jr. * Trey McGowens Quaran McPherson Jackson Cronin Bryce McGowens * Kobe Webster * Lat Mayen Sam Hoiberg * Derrick Walker Jr. * Trevor Lakes Chris McGraw ** Jace Piatkowski Keon Edwards Keisei Tominaga Wilhelm Breidenbach Oleg Kojenets	C.J. Wilcher G Alonzo Verge Jr. G * Trey McGowens G Quaran McPherson G Jackson Cronin G Bryce McGowens G * Kobe Webster G * Lat Mayen F Sam Hoiberg G * Derrick Walker Jr. F * Trevor Lakes F Chris McGraw G ** Jace Piatkowski G Keon Edwards G Keisei Tominaga G Wilhelm Breidenbach F Oleg Kojenets F	C.J. Wilcher G 6-5 Alonzo Verge Jr. G 6-3 * Trey McGowens G 6-4 Quaran McPherson G 6-3 Jackson Cronin G 6-1 Bryce McGowens G 6-7 * Kobe Webster G 6-0 * Lat Mayen F 6-9 Sam Hoiberg G 6-0 * Derrick Walker Jr. F 6-9 * Derrick Walker Jr. F 6-8 Chris McGraw G 6-0 -0 ** Jace Piatkowski G 6-3 Keon Edwards G 6-7 Keisei Tominaga G 6-2 Wilhelm Breidenbach F 6-10 Oleg Kojenets F 7-0 -0	VL Name Pos. Ht. Wt. C.J. Wilcher G 6-5 221 Alonzo Verge Jr. G 6-3 164 * Trey McGowens G 6-4 196 Quaran McPherson G 6-3 199 Jackson Cronin G 6-1 187 Bryce McGowens G 6-7 179 * Kobe Webster G 6-0 176 * Lat Mayen F 6-9 217 Sam Hoiberg G 6-0 183 * Derrick Walker Jr. F 6-9 239 * Trevor Lakes F 6-8 220 Chris McGraw G 6-0 176 ** Jace Piatkowski G 6-3 177 Keon Edwards G 6-7 204 Keisei Tominaga G 6-2 178 Wilhelm Breidenbach F 6-10 227	VL Name Pos. Ht. Wt. Yr. C.J. Wilcher G 6-5 221 Fr. Alonzo Verge Jr. G 6-3 164 Sr. * Trey McGowens G 6-4 196 Jr. Quaran McPherson G 6-3 199 Fr. Jackson Cronin G 6-1 187 Fr. Bryce McGowens G 6-7 179 Fr. * Kobe Webster G 6-0 176 Sr. * Lat Mayen F 6-9 217 Jr. Sam Hoiberg G 6-0 183 Fr. * Derrick Walker Jr. F 6-9 239 Jr. * Trevor Lakes F 6-8 220 So. ** Jace Piatkowski G 6-3 177 RFr. Keon Edwards G 6-7 204 Fr. Keon Edwards G	VLNamePos.Ht.Wt.Yr.HometownC.J. WilcherG6-5221Fr.Plainfield, N.J.Alonzo Verge Jr.G6-3164Sr.Chicago, Ill.*Trey McGowensG6-4196Jr.Pendleton, S.C.Quaran McPhersonG6-1187Fr.Queens, N.Y.Jackson CroninG6-1187Fr.Great Neck, N.Y.Bryce McGowensG6-7179Fr.Pendleton, S.C.*Kobe WebsterG6-0176Sr.Indianapolis, Ind.*Lat MayenF6-9217Jr.Adelaide, AustraliaSam HoibergG6-0183Fr.Lincoln, Neb.*Derrick Walker Jr.F6-9239Jr.Kansas City, Mo.*Trevor LakesF6-8220Sr.Lebanon, Ind.chris McGrawG6-0176So.Columbus, Ohio**Jace PiatkowskiG6-3177RFr.Omaha, Neb.keon EdwardsG6-7204Fr.Houston, Texaskeisei TominagaG6-2178So.Moriyama Nagoya Aichi, JapanWilhelm BreidenbachF6-10227Fr.Rancho Santa Margarita, Calif.Oleg KojenetsF7-0223Fr.Kaunas, Lithuania	VLNamePos.Ht.Wt.Yr.HometownPrevious SchoolC.J. WilcherG6-5221Fr.Plainfield, N.J.XavierAlonzo Verge Jr.G6-3164Sr.Chicago, Ill.Arizona State*Trey McGowensG6-4196Jr.Pendleton, S.C.PittsburghQuaran McPhersonG6-1187Fr.Queens, N.Y.Link Year [Mo.] SchoolJackson CroninG6-1187Fr.Great Neck, NY.NorthBryce McGowensG6-7179Fr.Pendleton, S.CLegacy Early College*Kobe WebsterG6-0176Sr.Indianapolis, Ind.Western Illinois*Lat MayenF6-9217Jr.Adelaide, AustraliaChipola (Fla.) College*Derrick Walker Jr.F6-9239Jr.Kansas City, Mo.Tennessee*Trevor LakesF6-8220Sr.Lebanon, Ind.Indianapolis**Jace PiatkowskiG6-7204Fr.Houston, TexasDePaul***Jace PiatkowskiG6-7204Fr.Houston, TexasDePaulKeisei TominagaG6-2178So.Moriyama Nagoya Aichi, Japan Ranger (Texas) CollegeMater DeiVilhelm BreidenbachF6-10227Fr.Rancho Santa Margarita, Calif.Mater DeiVilhelm BreidenbachF6-10227 </td <td>C.J. WilcherG6-5221Fr.Plainfield, N.J.Xavier@CIWilcherAlonzo Verge Jr.G6-3164Sr.Chicago, Ill.Arizona State@zo_verge1*Trey McGowensG6-4196Jr.Pendleton, S.C.Pittsburgh@Trey5mac_Quaran McPhersonG6-3199Fr.Queens, N.Y.Link Year [Mo.] School@cbg_quaranJackson CroninG6-1187Fr.Great Neck, N.Y.North@jackson_croninBryce McGowensG6-7179Fr.Pendleton, S.CLegacy Early College@BryceMcgowens5*Kobe WebsterG6-0176Sr.Indianapolis, Ind.Western Illinois@k10webster*Lat MayenF6-9217Jr.Adelaide, AustraliaChipola (Fla.) College@lattmayenSam HoibergG6-0183Fr.Lincoln, Neb.Pius X@samhoiberg*Derrick Walker Jr.F6-9239Jr.Kansas City, Mo.Tennessee@derrick*Trevor LakesF6-8220Sr.Lebanon, Ind.Indianapolis@T_lakes14***Jace PiatkowskiiG6-3177RFr.Omaha, Neb.Elkhorn South@jacepiatkowski6Keon EdwardsG6-7204Fr.Houston, TexasDePaul@KeonEdwardsKeisei TominagaG6-2178So.Moriyama Nagoya Aichi, JapanR</td>	C.J. WilcherG6-5221Fr.Plainfield, N.J.Xavier@CIWilcherAlonzo Verge Jr.G6-3164Sr.Chicago, Ill.Arizona State@zo_verge1*Trey McGowensG6-4196Jr.Pendleton, S.C.Pittsburgh@Trey5mac_Quaran McPhersonG6-3199Fr.Queens, N.Y.Link Year [Mo.] School@cbg_quaranJackson CroninG6-1187Fr.Great Neck, N.Y.North@jackson_croninBryce McGowensG6-7179Fr.Pendleton, S.CLegacy Early College@BryceMcgowens5*Kobe WebsterG6-0176Sr.Indianapolis, Ind.Western Illinois@k10webster*Lat MayenF6-9217Jr.Adelaide, AustraliaChipola (Fla.) College@lattmayenSam HoibergG6-0183Fr.Lincoln, Neb.Pius X@samhoiberg*Derrick Walker Jr.F6-9239Jr.Kansas City, Mo.Tennessee@derrick*Trevor LakesF6-8220Sr.Lebanon, Ind.Indianapolis@T_lakes14***Jace PiatkowskiiG6-3177RFr.Omaha, Neb.Elkhorn South@jacepiatkowski6Keon EdwardsG6-7204Fr.Houston, TexasDePaul@KeonEdwardsKeisei TominagaG6-2178So.Moriyama Nagoya Aichi, JapanR

2021-22 NEBRASKA BASKETBALL COACHING STAFF

Head Coach

Fred Hoiberg, third season (Iowa State, 1995)

Assistant Coaches

Matt Abdelmassih, second season (St. John's, 2007) Armon Gates, third season (Kent State, 2006) Nate Loenser, first season (Iowa State, 2002)

Special Assistant to the Head Coach

Doc Sadler, first season as special assistant, ninth season overall (Arkansas, 1982)

Support Staff

Director of Men's Basketball Strength & Conditioning: Video Coordinator: Director of Basketball Operations: Assistant Director of Basketball Operations: Director of Player Development: Recruiting Coordinator: Graduate Manager: Graduate Manager: Athletic Trainer: Team Nutritionist: Sports Psychologist: NAPL Director: Equipment Manager: Kurt Joseph Matt Holt Luca Virgilio Sheryl Burbach Bertram "Buzzy" Caruthers Athan Katsantonis Hallice Cooke Keenan Holdman R.J. Pietig Jake Blattner Brett Woods Chris Bach Pat Norris

PRONUNCIATION GUIDE

Name	Pronunciation
Matt Abdelmassih	Abdel-massey
Wilheim Breidenbach	bride-en-bock
Athen Katsatonis	kat-san-to-nis
Oleg Kojenets	Oh-leg Co-yah-net
Nate Loenser	Len-zer
Lat Mayen	Latt [rhymes w/ Matt] MAY-en
Quaran McPherson	kr-aan
Jace Piatkowski	Pie-it-COW-ski
Keisei Tominaga	Kay-say Toe-may-nawga
C.J. Wilcher	WILL-chur

HUSKERS RADIO NETWORK



KENT PAVELKA

- Is in his 35th season of calling Husker men's basketball
- Called NU basketball for two stretches from 1974-1996 before returning to play-by-play duties full time in 2006-07
- Called his 1,000th Husker basketball game in 2018-19
 Six-time Nebraska Sportscaster of the Year who was inducted
- into the Nebraska Broadcasters Hall of Fame in 2019



JAKE MUHLEISEN


- Is in his fourth season as full-time color analyst after serving in a part-time basis for five seasons
- Was a four-year starter at guard for Nebraska from 2002-05
- Three-year team captain and started 98 games in his career
- Served as a graduate assistant at Creighton from 2005-07

City	Station	Frequency
Ainsworth	KBRB-AM	1400
Alliance	KCOW-AM	1400
Beatrice	KWBE-AM	1450
Broken Bow	KBBN-FM	95.3
Chadron	KCSR-AM	610
Columbus	KJSK-AM	900
Cozad	KAMI-AM	1580
Fairbury	KGMT-AM	1310
Falls City	KTNC-AM	1230
Fremont	KFMT-FM	
Grand Island	KRGI-AM	1430
Hastings	KHAS-AM	1230
Hastings	KLIQ-FM	94.5
Holdrege	KUVR-AM	1380
Imperial	KADL-FM	
Kearney	KGFW-AM	1340
Lexington	KRVN-AM	880
Lincoln	KLIN-AM	1400
Lincoln	KLIN-FM	99.3
McCook	KSWN-FM	93.9
McCook	KZMC-FM	102.1

	Frequency
KNCY-AM	
KNEN-FM	94.7
KODY-AM	
KXSP-AM	590
KXSP-AM	590
KNEB-AM	960
KNEB-FM	
KSID-AM	1340
KSEZ-FM	
KRFS-AM	
KRFS-FM	
KVSH-AM	
KTIC-AM	
	KNCY-AM KNEN-FM KODY-AM KXSP-AM KXSP-AM KNEB-AM KNEB-FM KSID-AM KRFS-AM KRFS-AM KKSH-AM

Also available nationwide on Huskers.com and the Huskers App. Inside Pinnacle Bank Arena, fans can listen on 87.7 FM.

PROBABLE STARTERS VS. CREIGHTON (BASED OFF LAST GAME)



#1 ALONZO VERGE JR. | G | SR. | 6-4 | 164 | CHICAGO, ILL.

2021-22 Averages: PPG: 19.5 | APG: 6.0 | RPG: 7.0

Worth Noting: Finished with 13 points, seven assists and four steals vs. Sam Houston...Posted his first caree double-double in his debut, finishing with 26 points, a career-high 13 rebounds and five assists...Spent two years at Arizona State and 14.0 points, 3.8 assists and 3.9 rebounds per game in 2020-21...Ranked among the Pac-12 leaders in scoring (15th), assists (seventh), assist-to-turnover ratio (1.55-to-1, sixth) and steals (1.2, 13th)...Was the Pac-12 Sixth Man of the Year in 2019-20, averaging 14.6 points per game, including a 43-point performance off the bench against Saint Mary's...Was a two-time NJCAA All-American at Moberly Area CC, where he set school marks with 1,603 points and 486 assists in two seasons.

Career Bests (includes ASU): Pts: 43 | Reb: 13 | Ast: 9 | Stl: 4 (3x) | Bl: 1 (8x)



#2 TREY MCGOWENS | G | JR. | 6-4 | 196 | PENDLETON, S.C.

2021-22 Averages: PPG: 8.5 | **RPG**: 6.0 | **APG**: 1.0 | **SPG**: 1.5

Worth Noting: Has started all 29 games at Nebraska after starting at Pitt for two seasons...Matched career high with nine boards and had eight points vs. Sam Houston...Had nine points, three rebounds and three steals vs. WIU...Ranked second on the team in scoring (10.7 ppg) and assists (2.3 apg) in 2020-21 while ranking fifth in the Big Ten in steals (1.4 spg)...Had a season-high 20 points and five boards vs. No. 17 Michigan State...Started 32 games at Pitt in 2019-20 and ranked in the top 10 in the ACC in steals (4th) and assists (10th)...Posted 20 double-figure scoring games in 2019-20...Two-time ACC Freshman of the Week... Posted a pair of 30-point games in 2018-19...Top-100 recruit who played at Hargrave Military Academy.

Career Bests (includes Pittsburgh): Pts: 33 | Reb: 9 (2x) | Ast: 9 | Stl: 7



#5 BRYCE MCGOWENS | G | FR. | 6-7 | 179 | PENDLETON, S.C.

2021-22 Averages: PPG: 27.0 | RPG: 5.5

Worth Noting: Five-star recruit who was ranked top-25 nationally by both ESPN and 247Sports...Led NU with 29 points on 9-of-13 shooting (4-of-7 from 3) and five boards vs. Sam Houston...Set a school record with 25 points in his debut - the most ever by a Husker freshman in his first appearance...Totaled 2,341 points in high school...Played in the 2021 Allen Iverson Classic and selected to the Jordan Brand Classic roster...Averaged 21.6 points, 4.7 rebounds, 3.1 assists and 1.1 blocks per contest for Legacy Early College in 2020-21...South Carolina Player of the Year by Gatorade and Max Preps...Spent first three years at Wren High School, where he was a three-time all-state pick and two-time regional player of the year.

Collegiate Career Bests: Pts: 29 | Reb: 6 | Ast: 1 | Stl: 1



#11 LAT MAYEN | F | JR. | 6-9 | 217 | ADELAIDE, AUSTRALIA

2021-22 Averages: PPG: 0.0 | RPG: 0.0 | APG: 0.0

Worth Noting: Second-year starter who made 2021-22 debut against Sam Houston, playing 18 minutes...Started all 27 games in 2020-21, as he averaged 8.6 points and 4.5 rebounds per game...10 double-figure efforts in 2020-21...Posted first career double-double at No. 5 lowa with 14 points and 13 boards...Had a career-high 25 points on 9-of-11 shooting (including 5-of-7 from 3) against Rutgers...Rated the No. 18 JUCO player in 2020 class by JUCORecruiting.com...Averaged 11.8 points and 8.4 boards per game at Chipola...Began career at TCU, where he played in 17 games in 2018-19 before a knee injury...Rated the No. 2 ranked player in Australia by AUSA Hoops.

Career Bests (includes TCU): Pts: 25 | Reb: 13 | Ast: 4 | Stl: 2

#13 DERRICK WALKER | F | JR. | 6-9 | 239 | KANSAS CITY, MO.

2021-22 Averages: PPG: 5.5 | RPG: 8.0 | BPG: 1.5

Worth Noting: Second-year starter who has started last 18 games...Totaled seven points and eight boards vs. Sam Houston...Had four points and eight boards in the opener...Played NU's final 16 games of 2020-21, averaging 5.9 ppg on 60% shooting and 4.8 rpg...Had a career-high 14 points vs. Rutgers... Tallied 12 points, nine boards and three blocks vs. Minnesota...Missed NU's first 11 games with NCAA suspension...Played in 30 games at Tennessee in 2018-19 as the Volunteers reached the NCAA Sweet 16...Helped the Volunteers to an SEC title in 2017-18...Four-star prospect by ESPN who played at Sunrise (Kan.) Christian Academy...Played on MOKAN Elite AAU program with Trae Young and Michael Porter Jr.

Career Bests (includes Tennessee): Pts: 14 | Reb: 9 | Ast: 6 | Bl: 3

THE UNIVERSITY OF NEBRASKA-LINCOLN CURRENTLY REQUIRES A FACE COVERING IN ALL INDOOR SPACES.

3 | NEBRASKA BASKETBALL VS. CREIGHTON

NEBRASKA BASKETBALL

NATIONAL POLLS

ASS	OCIATED PRES	SS (PRES	EASON)	
No	Team (1st)	Record	Points	Prev.
1	Gonzaga (55)	0-0	1,562	1
2	UCLA (8)	0-0	1,459	NR
3	Kansas	0-0	1,427	12
4	Villanova	0-0	1,332	18
5	Texas	0-0	1,315	9
6	Michigan	0-0	1,255	4
7	Purdue	0-0	1,213	20
8	Baylor	0-0	992	3
9	Duke	0-0	963	NR
10	Kentucky	0-0	894	NR
11	Illinois	0-0	861	2
12	Memphis	0-0	831	NR
13	Oregon	0-0	775	NR
14	Alabama	0-0	713	5
15	Houston	0-0	694	6
16	Arkansas	0-0	673	10
17	Ohio State	0-0	581	7
18	Tennessee	0-0	563	NR
19	North Carolina	0-0	547	NR
20	Florida State	0-0	381	14
21	Maryland	0-0	294	NR
22	Auburn	0-0	267	NR
23	Saint Bonaventure	0-0	238	NR
24	UConn	0-0	161	NR
25	Virginia	0-0	125	15

Others receiving votes: Michigan State 87, Indiana 41, USC 30, Arizona 26, Virginia Tech 25, Oklahoma State 25, Xavier 22, Texas Tech 17, Richmond 13, Rutgers 11, Colorado State 11, LSU 7, Belmont 7, San Diego State 5, St. John's 5, Mississippi State 5, Syracuse 5, Drake 4, Colorado 4, BYU 3, Notre Dame 3, Louisville 3

USA TODAY COACHES (PRESEASON)

			LULAUU	14/
No	Team (1st)	Record	Points	Prev.
1	Gonzaga (29)	0-0	771	
2	UCLA (2)	0-0	709	
3	Kansas	0-0	705	
4	Villanova	0-0	658	
5	Texas	0-0	634	
6	Michigan	0-0	627	
7	Purdue	0-0	578	
8	Baylor	0-0	542	
9	Duke	0-0	490	
10	Illinois	0-0	466	
11	Kentucky	0-0	438	
12	Oregon	0-0	382	
13	Alabama	0-0	360	
14	Houston	0-0	343	
15	Arkansas	0-0	340	
16	Memphis	0-0	337	
17	Tennessee	0-0	280	
17	Ohio St.	0-0	280	
19	Florida State	0-0	225	
20	North Carolina	0-0	224	
21	Maryland	0-0	150	
22	Auburn	0-0	87	
23	Connecticut	0-0	73	
24	St. Bonaventure	0-0	71	
25	Virginia	0-0	60	

Others receiving votes: Michigan St 55; Texas Tech 46; Southern California 38; West Virginia 18; Indiana 13; Virginia Tech 9; Loyola-Chicago 9; Oklahoma State 8; Arizona 8; Creighton 7; Syracuse 6; Colorado St. 5; Drake 4; Richmond 3; Notre Dame 3; Iowa 3; Rutgers 2; Louisiana State 2; Colorado 2; Xavier 1; Nevada 1; Butler 1; Boise St. 1.

BIG TEN STANDINGS (AS OF NOV. 14

Team	B1G	Pct.	Overall	Pct.
Illinois	0-0	0.000	2-0	1.000
Indiana	0-0	0.000	2-0	1.000
lowa	0-0	0.000	2-0	1.000
Maryland	0-0	0.000	3-0	1.000
Michigan	0-0	0.000	2-0	1.000
Minnesota	0-0	0.000	3-0	1.000
Northwestern	0-0	0.000	2-0	1.000
Ohio State	0-0	0.000	2-0	1.000
Penn State	0-0	0.000	1-0	1.000
Purdue	0-0	0.000	2-0	1.000
Rutgers	0-0	0.000	2-0	1.000
Wisconsin	0-0	0.000	2-0	1.000
Michigan State	0-0	0.000	1-1	0.500
Nebraska	0-0	0.000	1-1	0.500

Upcoming Schedule/Results

Date	Matchup or Result	Time
Nov. 12	Indiana 85, Northern III. 49	
	Michigan State 90, Western Mich.	46
	Purdue 92, Indiana St. 67	
	Minnesota 73, Western Ky. 69	
	Northwestern 95, High Point 60	
	Illinois 92, Arkansas St. 53	
	Wisconsin 72, Green Bay 34	
	Nebraska 74, Sam Houston 65	
	Iowa 89, Kansas City 57	
	Ohio State 84, Niagara 74	
Nov. 13	Maryland 68, Vermont 57	
	Michigan 77, Prairie View 49	
	Rutgers 48, Merrimack 35	
Nov. 14	Minnesota 87, Princeton 80	
Nov. 15	Bowling Green at Ohio State	5:30 p.m.
	Penn State at UMass	6 p.m.
	Illinois at Marquette	6 p.m.
	Providence at Wisconsin	8 p.m.
Nov. 16	NJIT at Rutgers	6 p.m.
	Wright State at Purdue	6 p.m.
	Creighton at Nebraska	6 p.m.
	North Carolina Central at Iowa	7 p.m.
	New Orleans at Northwestern	7 p.m.
	Seton Hall at Michigan	8 p.m.
Nov. 17	George Mason at Maryland	6 p.m.
	Michigan State at Butler	6 p.m.
	St. John's at Indiana	8 p.m.
Nov. 18	Alabama State at Iowa	5 p.m.
	Ohio State at Xavier	5:30 p.m.
	St. Francis Brooklyn at Penn State	6 p.m.
	Rutgers at DePaul	7:30 p.m.
	Fairleigh Dickinson at Northwester	n 8 p.m.
Nov. 19	Michigan at UNLV	10:30 p.m
	Hofstra at Maryland	5:30 p.m.
	Idaho State at Nebraska	6 p.m.

Hofstra at Maryland	5:30 p.m.
Idaho State at Nebraska	6 p.m.
Purdue Fort Wayne at Minnesota	6 p.m.

BY THE NUMBERS

Nebraska Cornhuskers						
2021-22 Team Statistics (Record: 1-1)						
Category	Nebraska	OPP				
SCORING	148	140				
Points per game	74.0	70.0				
Scoring margin	+4.0	-				
FIELD GOALS-ATT	45-113	54-141				
Field goal pct	.398	.383				
3 POINT FG-ATT	9-42	18-63				
3-point FG pct	.214	.286				
3-pt FG made per game	4.5	9.0				
FREE THROWS-ATT	49-67	14-30				
Free throw pct	.731	.467				
F-Throws made per game	24.5	7.0				
REBOUNDS	77	102				
Rebounds per game	38.5	51.0				
Rebounding margin	-12.5	-				
ASSISTS	16	21				
Assists per game	8.0	10.5				
TURNOVERS	23	36				
Turnovers per game	11.5	18.0				
Turnover margin	+6.5	-				
Assist/turnover ratio	0.7	0.6				
STEALS	16	11				
Steals per game	8.0	5.5				
BLOCKS	9	2				
Blocks per game	4.5	1.0				

ABOUT CREIGHTON

Naharaha Cambuaha

Creighton is 2-0 on the season following wins over Arkansas-Pine Bluff (90-77) and Kennesaw State (51-44). The Bluejays replaced all five starters from a team that 22-9 and reached the NCAA Sweet 16 in 2021. Creighton has been strong defensively, holding its two opponents to 32 percent shooting, including just 24 percent from 3-point range. Greg McDermott is in his 12th year at CU after coaching at Iowa State, Northern Iowa, North Dakota State and Wayne State. McDermott has led the Bluejays to topthree finishes in the Big East in each of the past five years.

Offensively, Duke transfer Alex O'Connell leads Creighton in scoring at 16.5 points per game while also pulling in 7.5 rebounds per contest. Freshman Ryan Nembhard is averaging 13.0 points and 6.0 assists per game while Northwest Missouri State transfer Ryan Hawkins has grabbed a team-high 10.5 rebounds per game while chipping in 11.0 ppg. Sophomore Ryan Kalkbrenner (8.0 ppg, 5.0 rpg) and freshman Arthur Kaluma (9.0 ppg, 6.5 rpg) anchor the interior.

Creighton Bluejays		
2021-22 Team Statistics (Record	d: 1-1)	
Category	Creighton	OPP
SCORING	141	121
Points per game	70.5	60.5
Scoring margin	+10.0	-
FIELD GOALS-ATT	58-117	44-137
Field goal pct	.496	.321
3 POINT FG-ATT	8-44	13-54
3-point FG pct .	.182	.241
3-pt FG made per game	4.0	6.5
FREE THROWS-ATT	17-30	20-25
Free throw pct	.567	.800
F-Throws made per game	8.5	10.0
REBOUNDS	92	73
Rebounds per game	46.0	36.5
Rebounding margin	+9.5	-
ASSISTS	30	16
Assists per game	15.0	8.0
Turnovers	33	20
Turnovers per game	16.5	10.0
Turnover margin	-6.5	-
Assist/turnover ratio	0.9	0.8
Steals	14	13
Steals per game	7.0	6.5
Blocks	9	4
Blocks per game	4.5	2.0

		S	ERIES H	IISTOR	Y		
DATE	LOC.	RESU	LT SCORE	DATE	LOC.	RESULT	SCORE
1922-23	А	L	24-46	12-6-95	Α	W	88-67
1923-24	Н	W	25-21	1-8-97	Н	W	71-52
2-28-25	Α	W	15-11	12-10-97	Α	L	73-84
1-9-26	А	W	20-15	12-9-98	Н	W	76-60
2-15-26	Н	L	11-15	12-9-99	Α	L	72-89
3-4-32	А	L	18-47	1-2-01	Н	L	51-62
3-7-32	Н	L	26-28	12-12-01	Α	L	70-76
12-9-77	Н	W	65-58	12-21-02	Н	L	73-81
12-9-78	А	L	61-78	12-10-03	Α	L	54-61
12-8-79	Н	W	64-55	3-16-04	Α	W	71-70
12-6-80	А	L	61-66 (OT)	12-11-04	Н	L	48-50
12-5-81	Н	W	86-46	12-11-05	А	L	44-70
12-4-82	Α	W	65-62	11-18-06	Н	W	73-61
12-3-83	Н	W	65-56	11-24-07	Α	L	62-74
3-15-84	Α	W	56-54	11-29-08	Н	W	54-52
12-8-84	Α	W	78-73	12-06-09	Α	L	61-67
12-7-85	Н	W	71-52	12-5-10	Н	W	59-54
12-6-86	А	L	66-78	12-4-11	Α	L	66-76
1-3-87	Н	W	70-65 (OT)	12-6-12	Н	L	42-64
12-9-87	А	L	73-88	12-8-13	Α	L	67-82
11-26-88	Н	W	86-77	12-7-14	Н	L	55-65
12-14-89	Α	L	83-86	12-9-15	Α	L	67-83
12-6-90	Н	W	97-63	12-7-16	Н	L	62-77
12-7-91	Α	W	90-85	12-9-17	Α	L	65-75
12-10-92	Н	W	100-83	12-8-18	Н	W	94-75
12-9-93	Α	W	67-53	12-7-19	Α	L	76-95
12-7-94	Н	W	85-57	12-11-20	А	L	74-98

Creig	hton Probable Starters						2021-	22 Stats	
No.	Name	Pos.	Yr.	Ht.	Wt.	G/GS	PPG	RPG	Other
2	Ryan Nembhard	G	Fr.	6-0	167	2/2	13.0	3.0	6.0 apg
5	Alex O'Connell	G	Sr.	6-6	185	2/2	16.5	7.5	3.0 spg
24	Arthur Kaluma	F	Fr.	6-7	220	2/2	9.0	6.5	2.0 bpg
44	Ryan Hawkins	F	Jr.	6-7	222	2/2	11.0	10.0	2.5 apg
11	Ryan Kalkbrenner	С	So.	7-1	256	2/2	8.0	5.5	.875 FG Pct.

Series History: Nebraska and Creighton are meeting for the 55th time in series history on Tuesday night, as Creighton holds a 28-26 lead. The Bluejays have won nine of the past 10 meetings, with the only Husker win coming in the last meeting in Lincoln in 2018. Nebraska is looking for consecutive home wins in the series for the first time since winning three straight times under Doc Sadler (2006-08-10). Tuesday's game will be the fourth head coaching matchup between Nebraska's Fred Hoiberg and Creighton's Greg McDermott. Besides the last two seasons, Iowa State beat Creighton, 91-88, at the Global Sports Hy-Vee Challenge in Des Moines, Iowa on Nov. 21, 2010.



FILLING UP THE VAULT IN 2021-22

With no fans allowed in 2020-21, Nebraska missed out on the fan support which has ranked among the nation's best since opening Pinnacle Bank Arena in August of 2013. From 2013-14 to 2020-21, Nebraska annually ranked in the top 15 nationally in average attendance, averaging sellout crowds in the 15,000-seat arena.

Two years ago, the Huskers established a single-season record with an average of 15,605 fans per game despite posting a 7-25 record. That set NU's single-season record, breaking the mark of 15,569 per game set during the 2014-15 season. Nebraska was one of nine schools in the country to average 15,000+ fans per contest from 2013-14 to 2019-20, joining Kentucky, Syracuse, Louisville, North Carolina, Wisconsin, Indiana, Kansas and Creighton.

CARE	ER T	OTALS	VS. C	REIC	GHTON	1													
Player	GP-GS	Min-Avg	FG-FGA	Pct	3FG-FGA	Pct	FT-FTA	Pct	Off	Def	Tot	Avg	PF	Α	то	Blk	Stl	Pts	Avg
Verge	1-1	37-37.0	6-23	.261	2-5	.400	5-7	.714	0	4	4	4.0	2	0	2	0	2	19	19.0
McGowens	5 1-1	28-28.0	5-7	.714	3-3	1.000	2-5	.400	0	2	2	2.0	2	0	4	0	1	15	15.0
Webster	2-0	60-30.0	12-30	.400	5-17	.294	0-2	.000	2	9	11	5.5	1	5	3	1	1	29	14.5
Edwards	1-0	14-14.0	1-5	.200	1-3	.333	0-0	.00	0	2	2	2.0	3	0	0	0	0	3	3.0
Mayen	1-1	18-18.0	0-1	.000	0-1	.000	2-2	1.000	0	4	4	4.0	4	1	3	0	0	2	2.0
Wilcher	2-0	12-6.0	1-2	.500	1-2	.500	0-0	.000	0	1	1	0.5	2	1	0	0	0	3	1.5
Piatkowsk	ki 1-0	2-2.0	0-0	.000	0-0	.000	0-0	.000	0	0	0	0.0	0	0	0	0	0	0	0.0

Last Season: Teddy Allen had 26 points and nine rebounds, but Nebraska was unable to withstand No. 8 Creighton's second-half run in falling 98-74. Nebraska battled toe-to-toe with Creighton for 25 minutes and was within 55-51 after Trey McGowens' 3-pointer with 14:42 remaining, but the Bluejays seized control with a 23-2 spurt, hitting 9-of-11 shots from the floor, including four 3-pointers.

Marcus Zegarowski's 22 points led five Bluejays in double figures, as Creighton improved to 4-1 on the season. Creighton shot 52 percent from the field, including 61 percent in the second half, and turned 25 Nebraska turnovers into 38 points. For Nebraska, McGowens had 15 points, while Dalano Banton added 12 points and seven boards, as the Huskers shot 44 percent, including 11-of-26 from 3-point range.

LAST TIME OUT

Bryce McGowens' 29 points led three Huskers in double figures, as Nebraska overcame a 10-point second-half deficit to post a 74-65 win over Sam Houston on Nov. 12. McGowens totaled 29 points – tying the second-highest total by a freshman in school history – on 9-of-13 shooting, including four 3-pointers and five rebounds for Nebraska. NU also got 13 points, seven assists and four steals from Alonzo Verge Jr., while Eduardo Andre provided a big spark off the bench with 11 points and seven boards – both career bests - in 15 minutes.

Nebraska trailed 37-27 in the opening minutes of the second half before using runs of 6-0 and 10-1 to take a 51-45 lead with 10:30 left after Andre scored five straight Husker points. Nebraska took control with a 14-5 second-half run, holding Sam Houston State to one field goal in a six-minute stretch to build a 67-57 with 2:26 left.

Savion Flagg led Sam Houston (1-1) with 31 points, but was the only Bearkat in double figures. NU held Demarkus Lampley – a returning all-conference performer - to just seven points on 2-of-14 shooting, as Sam Houston shot just 37.5 percent from the field.

WORTH NOTING

•-NU's roster features four players, including a pair of starters, from last season's game in Omaha (Trey McGowens, Lat Mayen, Kobe Webster and Jace Piatkowski). Webster faced Creighton last year, and also when he was at Western Illinois in 2018-19, a game he posted his only career double-double with 24 points and 10 rebounds. In addition, transfers Alonzo Verge (ASU), C.J. Wilcher (Xavier) and Keon Edwards (DePaul) all faced the Bluejays at their previous schools.

NEBRASKA BASKETBALL

TOP-10 PBA CROWDS

		JP-IU PDA OK	NND 3
No.	Attend.	Opponent	Date
1.	15,998	Wisconsin	March 9, 2014
2.	15,991	Penn State	Feb. 25, 2018
3.	15,987	Tennessee-Martin	Nov. 28, 2014
4.	15,978	Northwestern	March 1, 2014
5.	15,952	lowa	Jan. 27, 2018
6.	15,950	Creighton	Dec. 8, 2018
7.	15,949	Arkansas State	Dec. 14, 2013
8.	15,946	South Dakota State	Nov. 15, 2019
9	15,945	Minnesota	Jan. 26, 2014
10.	15,933	lowa	Feb. 22, 2015

RECORD AT PINNACLE BANK ARENA

Season	Wins	Losses	Pct.
2013-14	15	1	.938
2014-15	10	6	.625
2015-16	10	8	.556
2016-17	8	8	.500
2017-18	16	1	.941
2018-19	13	5	.722
2019-20	5	11	.313
2020-21	6	9	.400
2021-22	1	1	.000
Totals	84	50	.627

2021-22 MISC. STATS

TEAM LEADERS

Double-Figure Scoring Games: Verge-2	; B. McGowens-2; Andre-1
10+ Rebounding Games:	Verge-1
Double-Doubles:	Verge-1
Triple-Doubles:	
20-Point Games:	Verge-1; B. McGowens-2
30-Point Games:	None
40-Point Games:	None
Games Leading NU in Scoring:*	Verge -1; B. McGowens-1
Games Leading NU in Rebounding:*	. Verge -1; T. McGowens-1
Games Leading NU in Assists:*	Verge-2
Games Leading NU in Blocks* Walker-	2; Breidenbach-1; Verge-1
Games Leading NU in Steals T. McGower	ns-1; Tominaga-1; Verge-1

FROSH OPENER STARTERS (SINCE 1995)

Freshman		Pos	Year
Bryce McGo	wens	G	2021-22
C.J. Wilcher	**	G	2021-22
Yvan Ouedr	aogo	F	2019-20
Tai Webster		G	2013-14
Benny Parke	er	G	2012-13
Jorge Brian	Diaz*	C	2009-10
Brandon Ub	el	F	2009-10
Cookie Mille	er	G	2007-08
Sek Henry		G	2006-07
Ryan Ander	son	G	2006-07
Marcus Wal	ker	G	2005-06
Jake Muhlei	sen	G	2001-02
Brian Conkl	n*	F	2000-01
Cookie Belc	her	G	1996-97
Tyronn Lue.		G	1995-96
*-redshirt fr	eshman: **-second-ve	ar freshman because	of COVID-19

the 2019 NIT.

POSTGAME NOTES

minutes.

Bryce McGowens finished with 29 points,

which tied for the second-highest total ever by

a Nebraska freshman (29 also by Ryan Ander-

son in 2006-07 and Shavon Shields in 2012-13).

-Eduardo Andre posted personal bests in

both points (11) and rebounds (seven) in 15

 Trey McGowens tied his career high with nine rebounds (also vs. Georgia Tech, 2020).

Nebraska overcame a 10-point second-half

deficit, the largest the Huskers had overcome

under Fred Hoiberg. The previous high was

eight against both Southern (2019-20) and

at Penn State (2020-21). Prior to Friday, the

last double-digit deficit NU overcame was a

12-point deficit against Butler in first round of

2021-22 MBB QUICK FACTS

UNIVERSITY INFO

Location	Lincoln Neb
Founded	
Enrollment	
Nickname	Cornhuskers, Huskers
Colors	Scarlet & Cream
Affiliation	NCAA Division I
Conference	Big Ten Conference
Home Arena	. Pinnacle Bank Arena
Capacity/Year Opened	
Chancellor	Ronnie Green
Faculty Rep	Scott M. Fuess Jr.
Vice Chancellor, Director of Athletics	Trev Alberts
Athletic Dept. Phone	(402) 472-4224
Assistant A.D./Ticketing	Holly Adam
Ticket Office Phone	111 or 1-800-8BIGRED
Website	Huskers.com

BASKETBALL HISTORY

First year of basketball	1006.07
First year of basketball	
Regular-season conference titles (last)	7 (1950)
Postseason conference titles (last)	1 (1994)
All-time postseason appearances	
All-time postseason record	
NCAA Appearances (last)	
NIT Appearances (last)	

BASKETBALL STAFF

Head Coach	Fred Hoiberg
Alma Mater (Year)	Iowa State (1995)
Record at Nebraska	15-46 (3rd season)
Overall Coaching Record	130-102 (8th season)
Assistant Coaches	Matt Abdelmassih (3rd season)
	Armon Gates (4th season)
	Nate Loenser (1st season)
Special Assistant to the Head O	Coach Doc Sadler (3rd season)
Director of Men's Basketball	
Strength & Conditioning	Kurt Joseph
Director of Operations	Luca Virgilio
Asst. Director of Operations .	Sheryl Burbach
Video Coordinator	Matt Holt
Director of Player Developme	ent Bertram "Buzzy" Caruthers
Recruiting Coordinator	Athan Katsantonis
NAPL Director	Chris Bach
Sports Psychologist	Brett Woods
Graduate ManagersHa	allice Cooke & Keenan Holdman
Assistant Athletic Trainer	
Equipment Manager	Pat Norris

2021-22 TEAM INFORMATION

Head Coach	Fred Hoiberg
2020-21 Record	7-20 (6-9 H, 1-10 A, 0-1 N)
Big Ten Record (Finish)	3-16 (14th)
Big Ten Championship	0-1; lost to Penn State, 66-72
Postseason	None
Starters Returning/Lost	
Lettermen Returning/Lost	7/7
Scholarship Newcomers	

COMMUNICATIONS INFORMATION

Associate A.D./Communications	Keith Mann
Office Phone	(402) 472-2263
Sr. Assoc. Director/MBB Contact	Shamus McKnight
Office/Cell Phone(402)	472-7772/ (402) 540-0268
E-Mail	smcknight@huskers.com
Press Row Phone	(402) 904-5925
Communications Mailing Address	P.O. Box 880123,
	ve, Lincoln, NE 68588-0123

MEDIA WEBSITE

Media can access Nebraska's media site for headshots, press conference video and more.

Huskers.com/media

•-Bryce McGowens joined rare company on Friday against Sam Houston with his 29-point effort. It tied for the secondhighest performance by a freshman in school history and was the most since Shavon Shields also had 29 at Penn State in 2013.

McGowens, whose 25-point effort against WIU set a record for a Husker freshman in his debut, became just the ninth freshman to post multiple 20-point efforts. Only Joe McCray (10, 2004-05), Jerry Fort (6, 1972-73) and Dave Hoppen (5, 1982-83) have more 20-point performances than McGowens.

•-Tuesday's game against Western Illinois featured two of the highest-scoring debuts by any Husker in the last 50 years. Alonzo Verge Jr. (26) and Bryce McGowens (25) became just the third and fourth Huskers in the last five decades to score 20+ points in a Husker debut.

NU	FRESHMAN S	SING	LE-GAME SCORING
No.	Player	Pts.	Opponent (Date)
1.	Tyronn Lue	30	vs. Oregon (11/25/95)
2.	Bryce McGowens	29	Sam Houston (11/12/21)
	Shavon Shields	29	at Penn State (1/19/13)
	Ryan Anderson	29	at Hawaii (12/22/06)
5.	Jamel White	28	Missouri (1/28/06)
	Erick Strickland	28	Missouri (1/30/93)

20-POINT DEBUTS (LAST 50 YEARS)			
<u>No.</u>	Player	Pts.	Year
1.	Alonzo Verge Jr.	26	2021-22
2.	Bryce McGowens	25	2021-22
3.	Joe McCray	23	2004-05
4.	Andre Almeida	20	2010-11

•-Alonzo Verge Jr. posted his first career double-double in

Nebraska's opener with 26 points, a career-high 13 rebounds and five assists against Western Illinois. Last year, only two Big Ten players had a game with at least 25 points, 10 rebounds and five assists - Illinois Ayo Dosunmu (vs. North Carolina A&T) and Purdue's Trevion Williams (vs. Ohio State).

•-Prior to Tuesday. the last Husker to have at least 25 points, 10 rebounds and five assists in a game was Lance Jeter (27 points, 10 rebounds, five assists) in an overtime loss to Iowa State on Feb. 26, 2011.

•-The season opener against WIU marked only the third time since 2007 that Nebraska had two players score 25-or-more points in a game. It also marked the fourth time that NU had multiple 20-point scorers in a game in Fred Hoiberg's tenure.

Opponent (Year)	Result	25+ Points
Wisconsin (2013-14)	W, 77-68	Terran Petteway (26); Shavon Shields (26)
at Michigan State (2018-19)	L, 76-91	James Palmer Jr. (30); Glynn Watson Jr. (25)
Western Illinois (2021-22)	L, 74-75	Alonzo Verge Jr. (26); Bryce McGowens (25)

HUSKERS IN THE GAVITT TIPOFF GAMES

For this season, the Huskers' annual in-state matchup with Creighton is part of the Gavitt Tipoff games. The 2021-22 season marks the sixth time the event has been held with the Big Ten posting a 2-0-3 record in the conference challenge, posting 5-3 wins in both 2018 and 2019 and splitting matchups in 2015, 2016, 2017. Last year, the conferences mutually agreed to cancel the 2020 series after the COVID-19 pandemic delayed the start of the 2020-21 NCAA basketball season and presented scheduling and timing issues.

2021 GAVITT TIPOFF GAMES

Nov. 15 - Illinois at Marquette, 6 p.m. (FS1) Nov. 15 - Providence at Wisconsin, 8 p.m. (FS1) Nov. 16 - Creighton at Nebraska, 6 p.m. (FS1) Nov. 16 - Seton Hall at Michigan, 8 p.m. (FS1) Nov. 17 - Michigan State at Butler, 6 p.m. (FS1) Nov. 17 - St John's at Indiana, 8 p.m. (FS1) Nov. 18 - Ohio State at Xavier, 5:30 p.m. (FS1) Nov. 18 - Rutgers at DePaul, 7:30 p.m. (FS1)

Nebraska is 1-2 all-time in Gavitt Tipoff Games and have not

played in the event since an 80-57 win over Seton Hall in 2018. That is the only other time NU has hosted a Gavitt Tipoff Games contest, as the Huskers traveled to Villanova (2015) and St. John's (2017).

Throughout the eight-year series, each Big Ten program is slated to take part a minimum of four times, while each Big East team is scheduled to participate a minimum of six times.

HUSKERS LOOK TO TAKE ADVANTAGE OF EXPERIENCE

Nebraska's 2021-22 roster has plenty of college experience, as Derrick Walker, Kobe Webster, Alonzo Verge, Lat Mayen and Trevor Lakes all begin their fifth season of college eligibility. Lakes and Webster are "Super Seniors" who took advantage of their free year of eligibility. Nebraska returns three players who have scored at least 1,000 points at the college level. Walker, who turned 24 on Tuesday, and third-year walk-on Jace Piatkowski are the only players remaining from Fred Hoiberg's first team at Nebraska.

The Huskers' starting lineup on Friday against Sam Houston was older than the lineup the NBA's Oklahoma City Thunder started the same evening against Sacramento.

Starting Lineups (Nov. 12, 2021)

	. , .	,	
Nebraska	Age	Oklahoma City	Age
Derrick Walker	24	Shai Gilgeous-Alexander	23
Alonzo Verge Jr.	23	Luguentz Dort	22
Lat Mayen	23	Darius Bazley	21
Trey McGowens	22	Jeremiah Robinson-Earl	21
Bryce McGowens	19	Josh Giddey	19



Trey McGowens had three steals against Western Illinois, the 22nd time in his career he had at least three steals in a game. McGowens is 26th among active Division I players with 168 career steals as of Nov. 14.

A LOOK AT THE HUSKERS

Head Coach Fred Hoiberg begins his third season at the helm of the Husker program with a strong returning corps back for the first time in his tenure. The Huskers return three starters and seven letterwinners while welcoming a consensus top-20 recruiting class which features five-star recruit Bryce McGowens.

The backourt returnees are led by fourth-year junior Trey McGowens, who averaged 10.7 points, 3.9 rebounds and 2.3 assists per game in 2020-21. The combo guard is averaging 8.5 points, 6.0 rebound and 1.5 steals per game this season while typically guarding the opponent's top defender. Arizona State transfer Alonzo Verge Jr. has provided an immediate impact in the Husker backcourt, ranking sixth in the Big Ten in scoring (19.5 ppg) and third in assists (6.0 apg). McGowens has lived up to his five-star label early on, as he leads the Big Ten in scoring at 27.0 ppg, while grabbing 5.5 rebounds per game. NU has relied on newcomers C.J. Wilcher and Keisei Tominaga to provide depth, as Kobe Webster (8.1 ppg, 38 percent from 3-point range) works his way back from an injury. NU went with a four-guard lineup in the opener, as Wilcher made the start.

The Huskers' frontcourt got a boost back on Friday, as Lat Mayen returned to action after missing the opener because of an injury suffered in the Colorado exhibition. Mayen, who averaged 8.6 ppg and 4.5 rpg last season, played 18 minutes in his return. Derrick Walker has been steady inside, leading NU in rebounding at 8.0 per game, while averaging 5.5 points on 60 percent shooting per contest. Eduardo Andre, who had 11 points and seven boards against Sam Houston, Top-100 recruit Wilhelm Breidenbach, DePaul transfer Keon Edwards and Trevor Lakes have also seen action in the Husker frontcourt.

SUPER MCGOWENS BROTHERS

Trey and Bryce McGowens are on the court together for the same team for the first time since they were kids, and provided early highlights for the Big Red. The McGowens brothers are one of 14 brother combos on the same college roster this season and are combining for 35.5 points and 11.5 rebounds per game.

• Bryce leads the Big Ten and is tied for fifth nationally in scoring at 27.0 ppg as of Nov. 14. Currently, he is one of seven freshmen nationally averaging 20.0 ppg during the first week of the season. McGowens is shooting 52 percent from the floor, 39 percent from 3-point range and 81 percent from the line.

• He is just the second Husker freshman to ever put up multiple 25-point games, as he had 25 in the opener against Western Illinois and 25 in the win over Sam Houston. He joins Dave Hoppen, who accomplished the feat during the 1982-83 season (27 vs. K-State; 25 vs. Iowa State).

• As a high schooler, he totaled 2,341 points, including 285 3-pointers and was selected for the 2021 Iverson Classic. He was also selected to the Jordan Brand Classic, but the event was not held

•Last season, he was the Gatorade South Carolina Player of the Year, averaging 21.6 points, 4.7 rebounds and 3.1 assists per contest for Legacy Early College and Coach BJ Jackson.

• Trey has been a proven performer throughout his career, has he has started 93 of 95 games at the college level for Pittsburgh and Nebraska and scored over 1,000 career points. He is also ranks 26th nationally among Division I players with 168 steals.

• The elder McGowens is averaging 8.5 points, 6.0 rebound and 1.5 steals per game, while drawing the opposition's top scoring threat. In Friday's win, he helped limit Sam Houston's Demarkus Lampley, a returning first-team all-conference performer, to 2-of-14 shooting.

• Last season, Trey averaged 10.7 points, 3.9 rebounds and 2.1 assist per game, while starting all 27 games. He reached double figures 17 times in 2020-21, including a season-high 20 points against No. 17 Michigan State.

MCGOWENS, VERGE AMONG TOP IMPACT NEWCOMERS

Nebraska guards Bryce McGowens and Alonzo Verge Jr. were listed among the top impact newcomers by ESPN's Jeff Borzello. The list featured the top 91 players -- and a handful of other notables -- whose wearing of new jerseys in the 2021-22 college basketball season will have the most substantive impact on their teams. McGowens, a five-star recruit and consensus top-25 recruit, was ranked No. 25 overall, including 11th among all freshman nationally. Verge, who came to Nebraska after playing two seasons at Arizona State, was No. 33 overall and 21st among all transfers entering 2021-22.

ZO TAKES THE POINT

Alonzo Verge took over the point guard duties from 2021 NBA Draft pick Dalano Banton, and Verge has provided an immediate impact, averaging 19.5 points, 7.0 rebounds, 6.0 assists and 2.0 steals per game. The 6-foot-4 guard from Chicago enters the week ranked sixth in the Big Ten in scoring, third in assists and eighth in steals.

• He posted his first collegiate double-double in the opener with 26 points - the most points ever in a Husker debut - a career-high 13 rebounds and five assists.

• Verge was a combo guard during his two seasons at Arizona State, where he teamed with current Kansas guard Remy Martin in one of the highest scoring backcourts in the Pac-12.

• He averaged 14.0 points, 3.8 assists and 3.9 rebounds per game in 2020-21, ranking among the Pac-12 leaders in scoring (15th), assists (seventh), assist-to-turnover ratio (1.55-to-1, sixth), steals (1.2, 13th) and free throw percentage (.809, 13th).

• In his first season at ASU, he was the 2020 Pac-12 Sixth Man of the Year and an honorable-mention allconference pick after averaging 14.6 points per game, 3.5 rebounds, 2.3 assists and 1.4 steals per game.

• A two-time NJCAA All-American at Moberly Area (III.) CC, he ranked in the top three nationally in both scoring and assists in 2018-19. He tallied 1,086 points (30.9 ppg in 35 games), but also dished out 8.2 assists per game en route to first-team accolades.

7 | NEBRASKA BASKETBALL VS. CREIGHTON

NEBRASKA BASKETBALL

HUSKERS SIGN FOUR RECRUITS

Nebraska Men's Basketball Coach Fred Hoiberg announced the signings of Denim Dawson, Blaise Keita, Jamarques Lawrence and Ramel Lloyd Jr. to National Letters-of-Intent on Wednesday, the first day of the fall signing period. The four-member group is rated among the top-35 classes nationally by Rivals and 247Sports and follows up a top-20 class the Huskers signed in 2021.

Player	Pos.	Ht.	Wt.	Hometown
Denim Dawson	G/F	6-6	180	San Bernardino, Calif.
Blaise Keita	F	6-11	240	Bamako, Republic of Mali
Jamarques Lawrence	G	6-4	180	Plainfield, N.J.
Ramel Lloyd Jr.	G	6-6	190	Woodland Hills, Calif.

Denim Dawson

• Attends Southern California Academy, but plans to enroll at Nebraska in December.

• Three-star recruit by both Rivals and 247Sports, and he is rated just outside the top-250 recruits nationally by 247Sports.

• Averaged 16 points and five rebounds per game for Orange Lutheran High School, which reached the Division 2AA CIF-SS quarterfinals last spring.

Blaise Keita (prounounced KAY-tuh)

• He is a four-star selection by Rivals and is ranked by 247Sports as the No. 3 junior college player in the 2022 recruiting class.

• Led Coffeyville CC to a 26-3 record and the school's first national title since 1962 last spring, averaging 10.5 points, 7.8 rebounds and 1.6 blocks per game.

• Was the Jayhawk Conference Freshman of the Year and a second-team all-region pick.

 Poured in a career-high 27 points on 13-of-16 shooting, and added nine rebounds and four blocks in Coffeyville's 108-99 victory over Cowley County CC in the NJCAA title game.

Jamarques Lawrence

• Plays at Roselle Catholic, which is 15th in the Max Preps preseason Top 25.

• A three-star recruit by Rivals and 247Sports, which ranked him No. 232 nationally in the class of 2022.

• Averaged 13.6 points, 2.8 rebounds, 2.7 assists and 1.5 steals per game as a junior.

Ramel Lloyd Jr.

• Plays at Sierra Canyon High School, which is No. 1 in the Max Preps Preseason Top 25.

• Is a four-star recruit by ESPN and the No. 8 prospect in California, while being ranked in the top 150 by 247Sports.

• Averaged 16.9 points, 7.7 rebounds, and 5.1 assists per game as Sierra Canyon went 15-2 and lost in the Southern Section Open Division Finals in 2021.

• Selected Nebraska over Arkansas, Oregon, Arizona State and Georgetown.

HUSKERS PLAYING PROFESSIONALLY

NBA	
Player (Years at NU)	Current Team League
Dalano Banton (2020-21)	Toronto Raptors NBA
Isaiah Roby (2017-19)	OKC Thunder NBA
Overseas	
Player (Years at NU)	Current Team League
Kris Douse (2007)	BC MessLuxembourg
Sek Henry (2007-10)	DigonFrance
Ryan Anderson (2007-10)	Niagara Canada
Christian Standhardinger (2010-11).	BerangayPhillipines
Caleb Walker (2011-12)	NancyFrance
Jorge Brian Diaz (2010-12)	Quebradillas Puerto Rico
Ray Gallegos (2010-14)	DoradosMexico
Terran Petteway (2014-15)	Peristeri Greece
Shavon Shields (2013-16)	Olimpia MilanoItaly
Andrew White III (2015-16)	
Tai Webster (2014-17)	ZalgrisLithuania
Jack McVeigh (2016-18)	Adelaide Australia
Duby Okeke (2018)	LeonesDominican Republic
Anton Gill (2017-18)	Corsarios Colombia
Evan Taylor (2017-18)	NurembergGermany
Glynn Watson Jr. (2016-19)	LavrioGreece
James Palmer Jr. (2018-19)	Stai Poland
Isaac Copeland Jr. (2018-19)	Yokohama Ex Japan
Dachon Burke Jr. (2019-20)	PrishtinaKosovo
Matej Kavas (2020)	
Haanif Cheatham (2020)	Apollon Cyprus
Thorir Thorbjarnarson (2018-21)	KR ReykjavikIceland

HOIBERG'S HUSKER TIES

While Fred Hoiberg grew up in Ames and played his high school (Ames High School) and college basketball (Iowa State) there, he was born in Lincoln and has numerous ties to the city and to the University of Nebraska.

• Fred's father (Eric) and mother (Karen) both earned their undergraduate degrees from Nebraska in 1966. In fact, Eric earned his undergraduate degree, Master's degree, and Ph.D. in sociology from the university.

• His maternal grandfather was former Husker basketball coach Jerry Bush. Known as the "Big Bear of the Coliseum," Bush guided NU from 1955 to 1963, and directed two of the greatest upsets ever – a 43-41 victory over top-ranked Kansas and Wilt Chamberlain, and a 55-48 victory over No. 4 Kansas State and Olympian Bob Boozer during the 1957-58 campaign.

• His paternal grandfather (Otto) received his Master's Degree and Ph.D from Nebraska. He joined the faculty of the University of Nebraska in 1948, where he taught sociology and served as director of the community development program in the University of Nebraska Extension Division.

• Fred's son (Sam) is in his first season on the Husker basketball team after walking on. Fred and Sam are one of 20 father-son duos in Division I this season.

HUSKER RECRUITING CLASS SEEING STARS

The Huskers brought one of the nation's top recruiting classes to campus this fall. The class is ranked as high as 13th by ESPN as well as 18th by 247Sports and 21st by Rivals and is the third-highest ranked class in the Big Ten.

Nebraska's five signees are headlined by five-star Bryce McGowens and four-star recruit Wilheim Breidenbach, both of whom were top-100 recruits. McGowens was a consensus top-25 recruit who played in the Iverson Classic and was selected to the Jordan Brand team. NU rounded out the class with junior college All-American Keisei Tominaga and freshmen Oleg Kojenets and Quaran McPherson.

The Huskers three incoming transfers, who do not count in recruiting rankings included a pair of former top-100 recruits in C.J. Wilcher (Xavier) and Keon Edwards (DePaul), while Alonzo Verge spent the last two seasons at Arizona State, where he was the Pac-12 Sixth Man of the Year in 2020.

WHAT'S BACK FOR THE BIG RED

For the first time in Fred Hoiberg's three seasons, the Huskers return a significant portion of their roster. With three starters (Trey McGowens, Lat Mayen and Derek Walker) and two of its top reserves (Kobe Webster and Eduardo Andre), the Huskers return nearly 50 percent of its scoring and more than 40 percent of its rebounding and assists. While it may not seem like large numbers, the two previous teams had just 21 percent (2020-21) and two percent (2019-20) of its points back from the previous season - the lowest two totals for the Huskers over the last 20 years. In Hoiberg's first season, NU returned just one letterwinner and 50 total points - the fewest returning total by any power conference school (Power Five + Big East) in a decade.

Category	2021-22 (Year 3)	2020-21 (Year 2)	2019-20 (Year 1)
Pct. of scoring	49.6 (936/1889)	21.6 (483/2235)	1.9 (50/2586)
Pct. of rebounds	42.1 (411/977)	33.7 (383/1138)	4.2 (53/1277)
Pct. of field goals made	49.9 (335/671)	22.0 (179/815)	7.0 (19/270)
Pct. of field goals attempted	49.8 (799/1604)	20.1 (405/2011)	2.6 (56/2133)
Pct. of 3-point FG made	59.6 (136/228)	19.4 (49/253)	1.5 (4/270)
Pct. of 3-point FG attempted	55.0 (376/684)	16.5 (131/796)	2.9 (23/800)
Pct. of free throws made	40.8 (139/319)	21.6 (76/352)	1.7 (8/484)
Pct. of free throws attempted	41.3 (206/499)	22.9 (134/584)	1.7 (12/694)
Pct. of assists	41.5 (153/369)	13.1 (58/442)	4.1 (19/466)
Pct. of steals	44.6 (86/193)	24.7 (55/223)	5.4 (14/260)
Pct. of blocked shots	44.3 (39/88)	24.1 (19/79)	3.3 (5/151)
Pct. of minutes	50.6 (2745/5425)	26.5 (1731/6525)	4.2 (307/7225)

UP-TEMPO BASKETBALL

One trait of any Fred Hoiberg-coached team is to play at a fast pace. The Huskers have led the Big Ten in pace in each of the last two seasons, ranking 16th nationally by KenPom in 2019-20 and 35th in 2020-21. NU has been the only Big Ten team to rank in the top-50 nationally in each of the past two seasons.

In seven full seasons as a college head coach (five at Iowa State and two at NU), Hoiberg's teams have ranked in the top-50 in tempo five times, including three times in the top-20. Prior to Hoiberg's arrival, the last time a Husker team was in the top-100 nationally in tempo according to KenPom was in 1999-2000 under Danny Nee.

Year	Hoiberg-Coached Team	Big Ten Leader
2010-11	Iowa State (34th)	Iowa (100th)
2011-12	Iowa State (128th)	Iowa (70th)
2012-13	Iowa State (30th)	lowa (95th)
2013-14	Iowa State (12th)	lowa (29th)
2014-15	Iowa State (10th)	Minnesota (47th)
2019-20	Nebraska (16th)	Nebraska
2020-21	Nebraska (35th)	Nebraska

TREY THIEVERY

Fourth-year guard Trey McGowens led Nebraska with 38 steals in his first season, continuing a trend during his college career. The 6-foot-4 guard was fourth in the Big Ten with 1.4 steals per game while starting all 27 games for the Big Red. It marked the third straight season he ranked in the top five in the conference in steals, as he ranked among the ACC leaders in both 2018-19 and 2019-20. McGowens had eight steals in the Huskers' two exhibition contests and added three more in the Huskers' season opener against Western Illinois.

He is one of only four players in power conference programs who have ranked in the top five in steals in each of the past three seasons, joining Jamari Wheeler, LJ Figueroa and Marcus Garrett. McGowens and Wheeler, who has transferred from Penn State to Ohio State, return to college basketball in 2021-22.

Year	SPG	Conf. Rank
2018-19	1.9	3rd (ACC)
2019-20	1.9	4th (ACC)
2020-21	1.4	5th (B1G)



Nebraska is one of only three teams in the country to play a top-10 schedule according to KenPom in each of the last two seasons (also Michigan State and Wisconsin). NU's 2020-21 schedule ranked fourth nationally after ranking eighth nationally in 2019-20.

ALL IN THE FAMILY

Several members of the 2021-22 Huskers have family members who have played basketball at the college or professional levels. The list is led by former NBA players Eric Piatkowski, who spent 14 years in the NBA after scoring nearly 2,000 career points at Nebraska, and Fred Hoiberg, who played in the NBA for a decade after a standout career at Iowa State. Keisei Tominaga's father didn't play college basketball, but was a center on the Japanese national team at the 1998 FIBA World Championship and played professionally in Japan for a decade.

Player	Relative	College (Sport)
Jackson Cronin	Steve (Father)	Tufts (MBB)
Keon Edwards	Kyre (Brother)	Texas A&M-Kingsville
	Pam Owens (Mother)	Western Carolina (WBB)
Sam Hoiberg	Fred (Father)	Iowa State/NBA (MBB)
	Jack (Brother)	Michigan State/UT-Arlington (MBB)
Oleg Kojenets	Aleh (Father)	UNC Wilmingon
	Jurga Paliaukaite (Mother)	UNC Wilmington
Trey & Bryce McGowens	Bobby McGowens (Father)	Clemson (FB)/South Carolina State (MBB/FB)
Jace Piatkowski	Eric Piatkowski (Father)	Nebraska (MBB)
Keisei Tominaga	Hiroyuki (Father)	Played Internationally for Japan
Alonzo Verge Jr.	Alonzo (Father)	Eastern New Mexico (MBB)
C.J. Wilcher	Sergio (Father)	Morgan State (MBB)

BANTON AND ROBY ON NBA ROSTERS

Nebraska had a pair of former players on opening-night NBA rosters with Isaiah Roby and Dalano Banton. The pair gives Nebraska multiple NBA players for the first time since the 2008-09 season (Tyronn Lue and Mikki Moore). In addition, Tyronn Lue is beginning his second season as the head coach of the Los Angeles Clippers.

Roby, a second-round pick in 2019, is in his second full season with the Oklahoma City Thunder after averaging 8.7 points and 5.6 rebounds per game last season. Roby played three seasons at Nebraska and helped the Huskers to a pair of postseason appearances.

Banton was a second-round pick of Toronto in 2021, becoming the Huskers' second NBA Draft pick in the last three years. Banton spent two years at NU and averaged 9.6 points per game in 2020-21 while leading the Huskers in both rebounding (5.9) and assists (3.9) per game. He became the first Husker since 1974 to lead NU in both rebounds and assists in the same season.

AN OLYMPIC EFFORT BY TOMINAGA

Nebraska's 2021-22 roster features an Olympian, as Keisei Tominaga played for his native Japan in 3x3 basketball during the Tokyo Olympics. Tominaga, the youngest player in the eight-team field, helped Japan reach the medal round and finished third among all players in scoring (6.9 ppg), fourth in 1-point shooting (74 percent) and seventh in 2-point shooting (36 percent). He was one of only two active NCAA players to play in the Olympics, joining Virginia's Francisco Caffaro, who played for Argentina in men's basketball.

Tominaga became the third Husker basketball player to play in the Olympics, joining Aleks Maric (2012, Australia) and Ade Dagunduro (2012, Nigeria).

NBA COACHES GO BACK TO SCHOOL

Nebraska Coach Fred Hoiberg is one of nine active NCAA coaches to have coached in the NBA, as he spent three-plus seasons with the Chicago Bulls. Hoiberg's 270 regular-season NBA games rank third among the 10 former NBA coaches in the collegiate ranks.

Coach, School	NBA Head Coach, Years
John Calipari, Kentucky	New Jersey, 1996-99
Leonard Hamilton, Miami	
Fred Hoiberg, Nebraska	Chicago, 2015-18
Lindsey Hunter, Mississippi Valley State	Phoenix, 2013
Eric Musselman, Arkansas	Golden State, 2002-04; Sacramento, 2006-07
Rick Pitino, Iona	New York, 1987-89; Boston, 1997-2001
Reggie Theus, Bethune-Cookman	Sacramento, 2007-09
Darrell Walker, Arkansas Little Rock	Toronto, 1996-98; Washington, 1999-2000
Mike Woodson, Indiana	Atlanta 2004-2010; New York, 2011-14

IT IS ACADEMIC FOR WEBSTER

Kobe Webster became the latest Husker men's basketball player to earn CoSIDA Academic All-America honors, as he was a third-team selection in May of 2021. Webster, who graduated from Western Illinois in 2020, has a 3.75 GPA while working on his master's degree in educational administration.

Webster was the first Husker men's basketball player to be honored since Shavon Shields in 2015 and 2016. NU Head Coach Fred Hoiberg was a two-time Academic All-American at Iowa State (1994 and 1995) and was inducted into the CoSIDA Academic All-America[®] Hall of Fame in 2016. Entering the 2021-22 school year, Nebraska leads all NCAA Division I programs with 347 CoSIDA Academic All-Americans.

NEBRASKA BASKETBALL

HUSKERS WILL BE TESTED IN 2021-22

The Huskers face a 2021-22 schedule which features eight games against teams ranked in the Associated Press preseason poll released on Oct. 18. NU will face No. 22 Auburn in non-conference play as part of Holiday Hoopsgiving, while facing No. 6 Michigan (twice), No. 7 Purdue, No. 11 Illinois, No. 17 Ohio State (twice) and No. 21 Maryland.

In addition, NU will also play five other games against teams receiving votes (Michigan State, Indiana and Rutgers) in the preseason poll.

WORLDWIDE HUSKERS

NU's roster has had an international flavor in recent seasons and that trend will continue in 2021-21. Four Huskers hail from overseas, including Eduardo Andre (London, England), Oleg Kojenets (Kaunas, Lithuania), Lat Mayen (Adelaide, Australia) and Keisei Tominaga (Moriyama Nagoya Aichi, Japan). In three seasons under Hoiberg, NU has had players on its roster from a host of countries, including Australia, Canada, England, France, Iceland and Slovenia.

INTERNATIONAL FLAVOR

Player	Hometown
Eduardo Andre	London, England
Oleg Kojenets	Kaunas, Lithuania
Lat Mayen	Adelaide, Australia
Keisei Tominaga	Moriyama Nagoya Aichi, Japan

RED CARPET EXPERIENCE EXPANDS TO MEN'S BASKETBALL

Nebraska Athletics announced that the Red Carpet Experience will expand for men's basketball for select games during the 2021-22 season. The program provides an opportunity for underserved youth across the state of Nebraska to receive complimentary tickets and experience Husker game days. For men's basketball, the four Red Carpet Experience games are scheduled for Nov. 27 (South Dakota), Dec. 22 (Kennesaw State), Jan. 29 (Rutgers) and Feb. 5 (Northwestern).

Fans can participate in one of two ways

 Log in to their ticket accounts on huskers.com/myaccount and select Return for selected Red Carpet events.

selected Red Carpet events.

• Make a monetary donation to the Red Carpet Experience through the Husker Athletic Fund

Complimentary tickets through the Red Carpet Experience are limited to students in 8th grade or younger, along with one or two accompanying parents/ guardians. The students must be present to get tickets.

For more information on the Red Carpet Experience, contact Dr. Lawrence Chatters at redcarpet@huskers.com.

NEBRASKA HEAD COACH FRED HOIBERG

NEBRASKA (2019-PRESENT)

- Hired as Nebraska's 28th men's basketball coach on March 30, 2019, a position his grandfather (Jerry Bush) held for nine seasons from 1954 to 1963.
- Brought in the highest-ranked recruiting class in school history, as his 2021 class was ranked 13th nationally by ESPN.com

CHICAGO BULLS (2015-18)

- Coached the Chicago Bulls for three-plus seasons, posting a 115-155 record.
- Became just the fifth coach in franchise history to post a winning record in his debut season.
- Took the Bulls to the 2017 NBA Playoffs where they won the first two games against the top-seeded Boston Celtics, as the Bulls were the first No. 8 seed to take a 2-0 lead against a No. 1 seed since 1993.
- Was the fifth coach in NBA history to have each of his first two career playoff victories come on the road.

IOWA STATE (2010-15)

- Served as head coach at his alma mater for five seasons, posting a 115-56 record, which is the top winning percentage in school history (.673).
- Led the Cyclones to four straight NCAA Tournament appearances a program record while his 115 wins were the most in a five-year stretch in school history.
- Guided Iowa State to back-to-back Big 12 Tournament titles in 2014 and 2015.
- Produced four All-Americans, 12 All-Big 12 honorees and 10 players who played in the NBA.
- Named Big 12 Coach of the Year in 2012, as the Cyclones went from three conference wins to 12 in one season.
- Won 28 games and reached the NCAA Sweet 16 in 2014.
- Led the Big 12 in scoring offense in two of his last four seasons and topped the conference in 3-pointers four times in five years.

MINNESOTA TIMBERWOLVES (2005-10)

- Served as Vice President of Basketball Operations in 2009-10, overseeing the day-today operations of basketball programs including college and pro scouting, salary cap management and NBA Draft preparations.
- Was the Assistant General Manager for three seasons, helping the Timberwolves orchestrate a draft-day trade for five-time all-star Kevin Love in 2008.

AS AN NBA PLAYER (1995-2005)

- Spent 10 years in the NBA with the Indiana Pacers (four seasons), Chicago Bulls (four seasons) and Minnesota Timberwolves (two seasons) after being selected in the second round of the 1995 NBA Draft.
- Was a member of three NBA Playoff Teams, including a Timberwolves team that reached the 2004 Western Conference Finals.
- Shot 40 percent from 3-point range during his career and led the NBA in 3-point shooting in his final season (48.3, 2004-05).
- Ended his NBA career abruptly at the age of 33 after undergoing open-heart surgery to repair an aneurysm in his aortic root.

AS A PLAYER AT IOWA STATE (1991-95)

- Started all four seasons at Iowa State, averaging 15.8 points, 6.9 rebounds, 2.8 assists and 1.6 steals per game in his collegiate career.
- His No. 32 was retired by Iowa State in 1997 and Hoiberg is a member of the ISU Hall of Fame.
- Garnered third-team All-America honors as a senior in 1994-95, averaging 19.9 points per game to help the Cyclones win a then-schoolrecord 23 games and was named Big Eight Co-Male Athlete of the Year in 1995.
- Two-time Academic All-American who was inducted into the CoSIDA Academic Hall of Fame in 2016.

FRED HOIBERG'S COLLEGIATE COACHING RECORD

Year	School	Overall Record	Pct.	Conf. Record	Pct	Conf. Finish	Postseason
2010-11	Iowa State	16-16	.500	3-13	.188	12th	None
2011-12	Iowa State	23-11	.676	12-6	.677	T-3rd	NCAA Third Round
2012-13	Iowa State	23-12	.657	11-7	.611	T-4th	NCAA Third Round
2013-14	Iowa State	28-8	.778	11-7	.611	T-3rd	NCAA Sweet 16
2014-15	Iowa State	25-9	.735	12-6	.677	T-2nd	NCAA Second Round
2019-20	Nebraska	7-25	.219	2-18	.100	14th	None
2020-21	Nebraska	7-20	.259	3-16	.158	14th	None
2021-22	Nebraska	1-1	.500	0-0	.000	-	
Totals		130-102	.560	54-73	.425		

NEBRASKA BASKETBALL RADIO/TV ROSTER



0 | C.J. WILCHER Fr. | G | 6-5 | 221 Plainfield, N.J.




11 | LAT MAYEN Jr. | F | 6-9 | 217 Adelaide, Australia



30 | KEISEI TOMINAGA So. | G | 6-2 | 178 Moriyama Nagoya Aichi, Japan



NATE LOENSER Assistant Coach



Sr. | G | 6-3 | 164 Chicago, Ill.



HOIBERG Fr. | G | 6-0 | 183 Lincoln, Neb.



32 | WILHELM BREIDENBACH Fr. | F | 6-10 | 227 Rancho Santa



DOC SADLER Special Assistant to the Head Coach



13 | DERRICK

2 | TREY

MCGOWENS

Jr. | G | 6-4 | 196

Pendleton, S.C.

33 | OLEG **KOJENETS** Fr. | F | 7-0 | 223 Kaunas, Lithuania



LUCA VIRGILIO Director of Basketball Operations



KATSANTONIS Recruiting Coordinator



3 | QUARAN MCPHERSON Fr. | G | 6-3 | 199 Queens, N.Y.



14 | TREVOR LAKES Sr. | F | 6-8 | 220 Lebanon, Ind.



35 | EDUARDO ANDRE Fr. | F | 6-11 | 236 London, England



4 | JACKSON CRONIN Fr. | G | 6-1 | 187 Great Neck, N.Y.



15 | CHRIS MCGRAW So. | G | 6-0 | 176 Columbus, Ohio



FRED HOIBERG Head Coach



MCGOWENS Fr. | G | 6-7 | 179 Pendleton, S.C.



21 | JACE PIATKOWSKI RFr. | G | 6-3 | 177






10 | KOBE WEBSTER Sr. | G | 6-0 | 176 Indianapolis, Ind.



23 | KEON **EDWARDS** Fr. | G | 6-7 | 204 Houston, Texas



ARMON GATES Assistant Coach



MATT HOLT Video Coordinator



KEENAN HOLDMAN Graduate Manager



BUZZY CARUTHERS Director of Player Development



R.J. PIETIG Athletic Trainer

PRONUNCIATION GUIDE

Name	Pronunciation
Matt Abdelmassih	Abdel-massey
Wilheim Breidenbach	briad-in-baak
Athan Katsatonis	kat-san-to-nis
Oleg Kojenets	Oh-leg Co-yah-net
Nate Loenser	Len-zer
Lat Mayen	Latt [rhymes w/ Matt] MAY-en
Quaran McPherson	kr-aan
Jace Piatkowski	Pie-it-COW-ski
Keisei Tominaga	Kay-say Toe-may-nawga
C.J. Wilcher	WILL-chur



PAT NORRIS Equipment Manager



SHERYL BURBACH Assistant Director of **Basketball Operations**



ATHAN



KURT JOSEPH

Director of Men's

Basketball Strength &

Graduate Manager

HALLICE COOKE











_

ebraska Team	
	Never Happene
,	March 1, 196
	Jan. 2, 199
	Dec. 31, 2018 (No. 24
Ranked in the top 25 (USA Today Coaches Poll)	Dec. 31, 2018 (No. 23
Played AP Poll No. 1 ranked team	lost at No. 1 Indiana (47-76), 2/13/201
Defeated AP Poll No. 1 ranked team	at No. 1 Missouri (67-51), 2/6/198
	lost at No. 2 Michigan (47-62), 1/9/1
	vs. No. 2 Oklahoma State (85-69), 2/5/199
	lost at No. 5 Iowa (64-102), 3/4/202
-	vs. No. 3 Texas (70-67), 2/19/201
	lost to No. 6 Illinois (72-77, OT), 2/12/202
•	vs. No. 9 Wisconsin (77-68), 3/9/201
-	vs. No. 21 Maryland (68-61), 3/14/201
	at No. 9 Michigan State (60-51), 2/16/201
Defeated Ranked Team by AP on Road	vs. No. 25 Indiana (66-51), 1/14/201
•	
	750, vs. Nebraska-Omaha (42-56), 1/25/1988
hot 60% from the field	
•	
•	
•	
· · · · ·	
	Never Happene
•	15; vs. Mississippi Valley State (15-37), 11/6/201
•	14; at Northwestern (14-33), 3/7/202
-	0; vs. Jacksonville State (0-5), 12/18/201
	0; Southeastern Louisiana, 11/22/201
	20; vs. Western Illinois (5-20), 11/9/202
	.750, vs. UT-Pan American (9-12), 12/2/2009 -
Had 60 or more rehounds	
Had 30 or more assists	
	25, vs. Doane, 12/17/202

Had 20 or more steals...... 23, vs. Texas Tech, 3/4/1999 - \$ Had 10 or more steals......11, vs. Rutgers, 3/1/2021 Had 15 or more blocked shots......15, vs. Coppin State, Dec. 6, 1996 - \$

Had 20 or more turnovers 20; at Iowa, 3/4/2021 Had 5 or less turnovers...... 5; vs. Purdue, 2/23/2019

Nebraska Player...

Had 20 or more points:	29; Bryce McGowens vs. Sam Houston, 12/12/2021
Had 25 or more points:	29 Bryce McGowens vs. Sam Houston, 12/12/2021
Had 30 or more points:	
Had 40 or more points:	
Had 20 or more points in a half (1st):	

Had Five Players with 10 or more points	vs. Ohio State, 1/21/2012 vs. Minnesota, 2/27/2021 Gowens (11), Kobe Webster (10), Thorir Thorbjarnarson (10)
	vs. McNeese State, 11/25/2020
	McGowens (14); Shamiel Stevenson (14) Dalano Banton;
	Kobe Webster (13); Lat Mayen (13)
	me:vs. Western Illinois, 11/9/21
Two Huskers with 25 or more points, same ga	
Three Huskers with 20 or more points, same g	game:lowa, 3/10/2019 almer Jr. (30), Glynn Watson Jr. (23), Isaiah Roby (23)
Two Huskers with 30 or more points, same ga	(30) & Jaron Boone (30) - only time in school history
	13; Alonzo Verge Jr., 11/9/2021
Had 15 or more rebounds:	19; Yvan Ouedraogo vs. Northwestern, 3/1/2020
	21, Kimani Ffriend vs. Oral Roberts, 12/22/1999
Two Huskers with 10 or more rebounds, same	e game:vs. Doane, 12/17/2020
	(Yvan Ouedraogo-13; Dalano Banton-11)
Three Huskers with 10 or more rebounds, san	ne game: vs. Texas Tech, 1/19/2000
	on Bradford 16; Kimani Ffriend 12; Louis Truscott 11)
Had 5 or more 3-pointers:	7; Kobe Webster at Northwestern (7-12), 3/7/2021
Had 6 or more 3-pointers:	7; Kobe Webster at Northwestern (7-12), 3/7/2021
	7; Kobe Webster at Northwestern (7-12), 3/7/2021
Had 8 or more 3-pointers:	8; Cary Cochran, vs. Baylor (8-13), 2/27/2002 -\$
	7; Alonzo Verge Jr. vs. Sam Houston, 12/12/2021
	10; Dalano Banton vs. Doane, 12/17/2020
	15; Charles Richardson vs. Rutgers, 12/2/2006
Had 18 or more assists:	
Had 5 or more blocked shots:	
	9; Mikki Moore vs. Coppin State, 12/6/1996 - \$
Had 10 of more blocked shots	Never happened
Had 5 or more steals:	5; Teddy Allen vs. North Dakota State, 11/28/2020
Had 6 or more steals:6	; Glynn Watson Jr. vs. Long Beach State, 11/26/2017
Had 7 or more steals:	
Had 8 or more steals:	. 8, Cookie Belcher vs. Oklahoma St., 2/7/2001 - \$
	Never Happened
	:
	. 10; Dalano Banton vs. Doane, 12/17/2020, 13/11/10
•	
	uedraogo and Dalano Banton vs. Doane, 12/17/2020

Yvan Ouedraogo and Dalano Banton vs. Doa	ane, 12/17/2020
Had Double-Double (Points/Assists): 13/10; Dalano Banton vs. Doane, 12/17/2	2020 (13/11/10)
Had Double-Double (Points/Rebounds): Alonzo Verge Jr. vs. Western Illinois, 2	11/9/21 (26/13)
Had Double-Double (Points/Steals):	Vever Happened
Had Double-Double (Points/Blocks):	Vever Happened

\$ - School Record - #- Tied School record As of 11/13/2021

2021-22 GAME BY GAME															
Team	FG-FGA	Pct.	3FG-3FGA	Pct.	FT-FTA	Pct.	0-D	Reb.	PF	А	то	в	s	Pts.	W/L
Western Illinois	30-77	.390	9-33	.273	6-14	.429	23-34	57	25	11	18	1	7	75	
at Nebraska	23-59	.390	5-20	.250	23-31	.742	7-30	37	18	6	12	3	8	74	L
Sam Houston at Nebraska	24-64 22-54	.375 .407	9-30 4-22	.300 .182	8-16 26-36	.500 .722	16-29 10-30	45 40	30 16	10 10	18 11	1 6	4 8	65 74	W

2021-22 SUPERLATIVES

2021-22 OPPONENT TEAM GAME HIGHS

POINTS	74	SAM HOUSTON (11/12/21)
	74	WESTERN ILL. (11/09/21)
FIELD GOALS MADE	23	WESTERN ILL. (11/09/21)
	22	SAM HOUSTON (11/12/21)
FIELD GOAL ATTEMPTS	59	WESTERN ILL. (11/09/21)
	54	SAM HOUSTON (11/12/21)
FIELD GOAL PERCENTAGE	.407 (22-54)	SAM HOUSTON (11/12/21)
	.390 (23-59)	WESTERN ILL. (11/09/21)
3 PT FIELD GOALS MADE	5	WESTERN ILL. (11/09/21)
	4	SAM HOUSTON (11/12/21)
3 PT FG ATTEMPTS	22	SAM HOUSTON (11/12/21)
	20	WESTERN ILL. (11/09/21)
3 PT FG PERCENTAGE	.250 (5-20)	WESTERN ILL. (11/09/21)
	.182 (4-22)	SAM HOUSTON (11/12/21)
FREE THROWS MADE	26	SAM HOUSTON (11/12/21)
	23	WESTERN ILL. (11/09/21)
FREE THROW ATTEMPTS	36	SAM HOUSTON (11/12/21)
	31	WESTERN ILL. (11/09/21)
FREE THROW PERCENTAGE	.742 (23-31)	WESTERN ILL. (11/09/21)
	.722 (26-36)	SAM HOUSTON (11/12/21)
REBOUNDS	40	SAM HOUSTON (11/12/21)
	37	WESTERN ILL. (11/09/21)
ASSISTS	10	SAM HOUSTON (11/12/21)
	6	WESTERN ILL. (11/09/21)
STEALS	8	SAM HOUSTON (11/12/21)
	8	WESTERN ILL. (11/09/21)
BLOCKED SHOTS	6	SAM HOUSTON (11/12/21)
	3	WESTERN ILL. (11/09/21)
TURNOVERS	12	WESTERN ILL. (11/09/21)
	11	SAM HOUSTON (11/12/21)
FOULS	18	WESTERN ILL. (11/09/21)
	16	SAM HOUSTON (11/12/21)

2021-22 NEBRASKA TEAM GAME HIGHS

POINTS	75	WESTERN ILL. (11/09/21)
	65	SAM HOUSTON (11/12/21)
FIELD GOALS MADE	30	WESTERN ILL. (11/09/21)
	24	SAM HOUSTON (11/12/21)
FIELD GOAL ATTEMPTS	77	WESTERN ILL. (11/09/21)
	64	SAM HOUSTON (11/12/21)
FIELD GOAL PERCENTAGE	.390 (30-77)	WESTERN ILL. (11/09/21)
	.375 (24-64)	SAM HOUSTON (11/12/21)
3 PT FIELD GOALS MADE	9	SAM HOUSTON (11/12/21)
	9	WESTERN ILL. (11/09/21)
3 PT FG ATTEMPTS	33	WESTERN ILL. (11/09/21)
	30	SAM HOUSTON (11/12/21)
3 PT FG PERCENTAGE	.300 (9-30)	SAM HOUSTON (11/12/21)
	.273 (9-33)	WESTERN ILL. (11/09/21)
FREE THROWS MADE	8	SAM HOUSTON (11/12/21)
	6	WESTERN ILL. (11/09/21)
FREE THROW ATTEMPTS	16	SAM HOUSTON (11/12/21)
	14	WESTERN ILL. (11/09/21)
FREE THROW PERCENTAGE	.500 (8-16)	SAM HOUSTON (11/12/21)
	.429 (6-14)	WESTERN ILL. (11/09/21)
REBOUNDS	57	WESTERN ILL. (11/09/21)
	45	SAM HOUSTON (11/12/21)
ASSISTS	11	WESTERN ILL. (11/09/21)
	10	SAM HOUSTON (11/12/21)
STEALS	7	WESTERN ILL. (11/09/21)
	4	SAM HOUSTON (11/12/21)
BLOCKED SHOTS	1	SAM HOUSTON (11/12/21)
	1	WESTERN ILL. (11/09/21)
TURNOVERS	18	SAM HOUSTON (11/12/21)
	18	WESTERN ILL. (11/09/21)
FOULS	30	SAM HOUSTON (11/12/21)
	25	WESTERN ILL. (11/09/21)

2021-22 NEBRASKA TEAM GAME LOWS					
POINTS	74	WESTERN ILL. (11/09/21)			
	74	SAM HOUSTON (11/12/21)			
FIELD GOALS MADE	22	SAM HOUSTON (11/12/21)			
	23	WESTERN ILL. (11/09/21)			
FIELD GOAL ATTEMPTS	54	SAM HOUSTON (11/12/21)			
	59	WESTERN ILL. (11/09/21)			
FIELD GOAL PERCENTAGE	.390 (23-59)	WESTERN ILL. (11/09/21)			
	.407 (22-54)	SAM HOUSTON (11/12/21)			
3 PT FIELD GOALS MADE	4	SAM HOUSTON (11/12/21)			
	5	WESTERN ILL. (11/09/21)			
3 PT FG ATTEMPTS	20	WESTERN ILL. (11/09/21)			
	22	SAM HOUSTON (11/12/21)			
3 PT FG PERCENTAGE	.182 (4-22)	SAM HOUSTON (11/12/21)			
	.250 (5-20)	WESTERN ILL. (11/09/21)			
FREE THROWS MADE	23	WESTERN ILL. (11/09/21)			
	26	SAM HOUSTON (11/12/21)			
FREE THROW ATTEMPTS	31	WESTERN ILL. (11/09/21)			
	36	SAM HOUSTON (11/12/21)			
FREE THROW PERCENTAGE	.722 (26-36)	SAM HOUSTON (11/12/21)			
	.742 (23-31)	WESTERN ILL. (11/09/21)			
REBOUNDS	37	WESTERN ILL. (11/09/21)			
	40	SAM HOUSTON (11/12/21)			
ASSISTS	6	WESTERN ILL. (11/09/21)			
	10	SAM HOUSTON (11/12/21)			
STEALS	8	WESTERN ILL. (11/09/21)			
	8	SAM HOUSTON (11/12/21)			
BLOCKED SHOTS	3	WESTERN ILL. (11/09/21)			
	6	SAM HOUSTON (11/12/21)			
TURNOVERS	11	SAM HOUSTON (11/12/21)			
	12	WESTERN ILL. (11/09/21)			
FOULS	16	SAM HOUSTON (11/12/21)			
	18	WESTERN ILL. (11/09/21)			

2021-22 O	PPONENT TEAM	GAME LOWS
POINTS	65	SAM HOUSTON (11/12/21)
	75	WESTERN ILL. (11/09/21)
FIELD GOALS MADE	24	SAM HOUSTON (11/12/21)
	30	WESTERN ILL. (11/09/21)
FIELD GOAL ATTEMPTS	64	SAM HOUSTON (11/12/21)
	77	WESTERN ILL. (11/09/21)
FIELD GOAL PERCENTAGE	.375 (24-64)	SAM HOUSTON (11/12/21)
	.390 (30-77)	WESTERN ILL. (11/09/21)
3 PT FIELD GOALS MADE	9	WESTERN ILL. (11/09/21)
	9	SAM HOUSTON (11/12/21)
3 PT FG ATTEMPTS	30	SAM HOUSTON (11/12/21)
	33	WESTERN ILL. (11/09/21)
3 PT FG PERCENTAGE	.273 (9-33)	WESTERN ILL. (11/09/21)
	.300 (9-30)	SAM HOUSTON (11/12/21)
FREE THROWS MADE	6	WESTERN ILL. (11/09/21)
	8	SAM HOUSTON (11/12/21)
FREE THROW ATTEMPTS	14	WESTERN ILL. (11/09/21)
	16	SAM HOUSTON (11/12/21)
FREE THROW PERCENTAGE	.429 (6-14)	WESTERN ILL. (11/09/21)
	.500 (8-16)	SAM HOUSTON (11/12/21)
REBOUNDS	45	SAM HOUSTON (11/12/21)
	57	WESTERN ILL. (11/09/21)
ASSISTS	10	SAM HOUSTON (11/12/21)
	11	WESTERN ILL. (11/09/21)
STEALS	4	SAM HOUSTON (11/12/21)
	7	WESTERN ILL. (11/09/21)
BLOCKED SHOTS	1	WESTERN ILL. (11/09/21)
	1	SAM HOUSTON (11/12/21)
TURNOVERS	18	WESTERN ILL. (11/09/21)
	18	SAM HOUSTON (11/12/21)
FOULS	25	WESTERN ILL. (11/09/21)
	30	SAM HOUSTON (11/12/21)

Savion Flagg vs Sam Houston (11/12/21) Trenton Massner vs Western III. (11/09/21) Luka Barisic vs Western III. (11/09/21) Will Carius vs Western III. (11/09/21) Javion May vs Sam Houston (11/12/21) George Dixon vs Western III. (11/09/21) Savion Flagg vs Sam Houston (11/12/21) Trenton Massner vs Western III. (11/09/21) Savion Flagg vs Sam Houston (11/12/21) Trenton Massner vs Western III. (11/09/21) Savion Flagg vs Sam Houston (11/12/21) Trenton Massner vs Western III. (11/09/21) Savion Flagg vs Sam Houston (11/12/21) Trenton Massner vs Western III. (11/09/21) Savion Flagg vs Sam Houston (11/12/21) Demarkus Lampley vs Sam Houston (11/12/21) Savion Flagg vs Sam Houston (11/12/21) Trenton Massner vs Western III. (11/09/21) Kian Scroggins vs Sam Houston (11/12/21) Javion May vs Sam Houston (11/12/21) Savion Flagg vs Sam Houston (11/12/21) George Dixon vs Western III. (11/09/21) Savion Flagg vs Sam Houston (11/12/21) Kian Scroggins vs Sam Houston (11/12/21) Savion Flagg vs Sam Houston (11/12/21) George Dixon vs Western III. (11/09/21) Luka Barisic vs Western III. (11/09/21) Jaden Ray vs Sam Houston (11/12/21) Colton Sandage vs Western III. (11/09/21) Jadrian Flores vs Western III. (11/09/21) Cameron Burrell vs Western III. (11/09/21) Tristan Ikpe vs Sam Houston (11/12/21) Cameron Burrell vs Western III. (11/09/21) Savion Flagg vs Sam Houston (11/12/21) Jaden Ray vs Sam Houston (11/12/21) Trenton Massner vs Western III. (11/09/21) Tristan Ikpe vs Sam Houston (11/12/21) Kian Scroggins vs Sam Houston (11/12/21) Will Carius vs Western III. (11/09/21) Colton Sandage vs Western III. (11/09/21) Trenton Massner vs Western III. (11/09/21)

2021-22 SUPERLATIVES

									WO	N/LOS	SM	IARG	JIN									
	1	2	3	4	5	6	7	8	9	10		11	12	13	14	15	16	17	18	19	20	+20
Husker Wins	0	0	0	0	0	0	0	0	1	0		0	0	0	0	0	0	0	0	0	0	0
Husker Losses	1	0	0	0	0	0	0	0	0	0		0	0	0	0	0	0	0	0	0	0	0

2	2021-22 IND	/IDUAL GAME HIGHS	2	021-22 OPP	ONENT GAME HIGHS
Points	29	McGowens, Bryce vs Sam Houston (11/12/21)	Points	31	Savion Flagg vs Sam Houston (11,
	26	Alonzo Verge Jr. vs Western III. (11/09/21)		21	Trenton Massner vs Western III. (
	25	Bryce McGowens vs Western III. (11/09/21)		12	Luka Barisic vs Western III. (11/09
	13	Verge Jr., Alonzo vs Sam Houston (11/12/21)		11	Will Carius vs Western III. (11/09
	11	Andre,Eduardo vs Sam Houston (11/12/21)		8	Javion May vs Sam Houston (11/
Field Goals Made	9	McGowens, Bryce vs Sam Houston (11/12/21)		8	George Dixon vs Western III. (11/
	9	Alonzo Verge Jr. vs Western III. (11/09/21)	Field Goals Made	12	Savion Flagg vs Sam Houston (11
Field Goal Att.	20	Alonzo Verge Jr. vs Western III. (11/09/21)		8	Trenton Massner vs Western III. (
	18	Bryce McGowens vs Western III. (11/09/21)	Field Goal Att.	22	Savion Flagg vs Sam Houston (11
G Pct (min 5 made)	.692 (9-13)	McGowens, Bryce vs Sam Houston (11/12/21)		16	Trenton Massner vs Western III. (
	.450 (9-20)	Alonzo Verge Jr. vs Western III. (11/09/21)	FG Pct (min 5 made)	.545 (12-22)	Savion Flagg vs Sam Houston (11
3-Point FG Made	4	McGowens, Bryce vs Sam Houston (11/12/21)	TO FCC (min 5 made)	.500 (8-16)	Trenton Massner vs Western III. (
	2	C.J. Wilcher vs Western III. (11/09/21)	2 Deint FC Made		
3-Point FG Att.	7	McGowens, Bryce vs Sam Houston (11/12/21)	3-Point FG Made	5	Savion Flagg vs Sam Houston (11,
	6	Bryce McGowens vs Western III. (11/09/21)		4	Trenton Massner vs Western III. (
3-Pt FG Pct (min 2 made)	.571 (4-7)	McGowens, Bryce vs Sam Houston (11/12/21)	3-Point FG Att.	10	Savion Flagg vs Sam Houston (11
	.500 (2-4)	C.J. Wilcher vs Western III. (11/09/21)		9	Demarkus Lampley vs Sam Houst
Free Throws Made	10	Bryce McGowens vs Western III. (11/09/21)	3-Pt FG Pct (min 2 made)	.500 (5-10)	Savion Flagg vs Sam Houston (11
	7	McGowens, Bryce vs Sam Houston (11/12/21)		.500 (4-8)	Trenton Massner vs Western III. (
	7	Alonzo Verge Jr. vs Western III. (11/09/21)	Free Throws Made	2	Kian Scroggins vs Sam Houston (1
Free Throw Att.	12	Bryce McGowens vs Western III. (11/09/21)		2	Javion May vs Sam Houston (11/2
	9	McGowens, Bryce vs Sam Houston (11/12/21)		2	Savion Flagg vs Sam Houston (11
	9	Alonzo Verge Jr. vs Western III. (11/09/21)		2	George Dixon vs Western III. (11/
FT Pct (min 3 made)	.833 (10-12)	Bryce McGowens vs Western III. (11/09/21)	Free Throw Att.	6	Savion Flagg vs Sam Houston (11
	.833 (5-6)	Andre, Eduardo vs Sam Houston (11/12/21)		4	Kian Scroggins vs Sam Houston (1
Rebounds	13	Alonzo Verge Jr. vs Western III. (11/09/21)	Rebounds	11	Savion Flagg vs Sam Houston (11
	9	McGowens, Trey vs Sam Houston (11/12/21)	Rebounds	9	George Dixon vs Western III. (11/
Assists	7	Verge Jr., Alonzo vs Sam Houston (11/12/21)		9	Luka Barisic vs Western III. (11/09
	5	Alonzo Verge Jr. vs Western III. (11/09/21)	Assists		
Steals	4	Verge Jr., Alonzo vs Sam Houston (11/12/21)	Assists	3	Jaden Ray vs Sam Houston (11/1)
	3	Trey McGowens vs Western III. (11/09/21)		3	Colton Sandage vs Western III. (1
	3	Keisei Tominaga vs Western III. (11/09/21)	Steals	2	Jadrian Flores vs Western III. (11/
Blocked Shots	2	Walker, Derrick vs Sam Houston (11/12/21)		2	Cameron Burrell vs Western III. (2
	1	Andre, Eduardo vs Sam Houston (11/12/21)	Blocked Shots	1	Tristan Ikpe vs Sam Houston (11/
	1	McGowens, Bryce vs Sam Houston (11/12/21)		1	Cameron Burrell vs Western III. (2
	1	McGowens, Trey vs Sam Houston (11/12/21)	Turnovers	6	Savion Flagg vs Sam Houston (11
	1	Breidenbach, Wilhelm vs Sam Houston (11/12/21)		4	Jaden Ray vs Sam Houston (11/12
	1	Alonzo Verge Jr. vs Western III. (11/09/21)		4	Trenton Massner vs Western III. (
	1	Derrick Walker vs Western III. (11/09/21)	Fouls	5	Tristan Ikpe vs Sam Houston (11/
	1	Wilhelm Breidenbach vs Western III. (11/09/21)		5	Kian Scroggins vs Sam Houston (1
Turnovers	3	Verge Jr., Alonzo vs Sam Houston (11/12/21)		5	Will Carius vs Western III. (11/09)
	3	Alonzo Verge Jr. vs Western III. (11/09/21)		5	Colton Sandage vs Western III. (1
	3	C.J. Wilcher vs Western III. (11/09/21)		5	Trenton Massner vs Western III. (
Fouls	5	Breidenbach, Wilhelm vs Sam Houston (11/12/21)		5	inclition massiler vs western in. (
Minutes	39	Bryce McGowens vs Western III. (11/09/21)			
	36	McGowens,Bryce vs Sam Houston (11/12/21)			
	35	Alonzo Verge Jr. vs Western III. (11/09/21)			
	33	McGowens,Trey vs Sam Houston (11/12/21)			

2021-22 HUSKER LINEUPS

No.	Starting Lineup	Record
1.	B. McGowens, T. McGowens, Verge Jr., Walker, Wilcher	0-1
2.	Mayen, B. McGowens, T. McGowens, Verge Jr., Walker	1-0

	2021-22 GAME RECAPS									
					(Nebraska Individ	ual Leaders)		
Date	Opponent	Result	Record (B1G)	Attend.	Points	Rebounds	Assists	Steals		
11/9	Western Illinois	L, 74-75	0-1 (0-0)	15,312	Verge (26)	Verge (13)	Verge (5)	T. McGowens, Tominaga (3)		
11/12	Sam Houston	W, 74-65	1-1 (0-0)	15,474	McGowens (29)	McGowens (9)	Verge (7)	Verge (4)		

THE LAST TIME...

	Nebraska	A Nebraska Opponent
Scored 100 or more points	110; vs. Doane, 12/17/20	104; at Iowa, 3/4/2021
Scored 90 or more points	110; vs. Doane, 12/17/20	104; at Iowa, 3/4/2021
Scored 41 to 50 points		50; Northwestern, 2/16/19
Scored 40 or fewer points		38; Southwest Minnesota State, 12/28/18
Shot 70% from the field		.723; Kansas, 2/2/85 (34-47)
Shot 60% from the field	628; vs. Northwestern, 2/3/15 (27-43)	.630; Michigan, 3/5/17 (34-54)
Shot 90% from the free throw line (Min 10 attempts)		.900; at Maryland, 2/16/21 (9-10)
Made 10, 3-Point Field Goals	14; at Northwestern, 3/7/2021 (14-33)	11; at Northwestern, 3/7/2021 (11-25)
Had 60 rebounds	60; vs. Oral Roberts, 12/22/99	62; Colorado, 2/15/75
Had 50 rebounds	55; vs. Doane (12/17/20)	57, Western Illinois, 11/9/21
Had 30 assists		32; at Minnesota, 3/8/20
Had 15 steals	16, vs. McNeese State, 11/25/20	16; at Creighton, 12/11/2020
Had 10 blocked shots	14; at Northwestern, 1/2/18	12; vs. Indiana (BTT), 3/11/20
Had 10 or fewer turnovers	9; vs. Indiana (1/10/20)	8; at Iowa, 3/4/2021
Had 20 or more turnovers	20; at Iowa, 3/4/21	22; at Michigan State, 2/6/21
Had three players with 20 points	vs. Iowa, 3/10/19	Michigan, 1/14/17
	(Palmer Jr. 27; Watson Jr. 23; Roby 23)	(Wagner 23, Irvin 21, Walton 20)
Had three players with 10 rebounds	vs. Texas Tech, 1/19/00	at Kansas, 1/9/02
	(Bradford 16, Ffriend 12, Truscott 11)	(Collison 13, Gooden 12, Simien 10)
Had five players reach double-figure points	vs. Minnesota, 2/27/21	Northwestern, 3/7/21
		(Audige-14; Nance-13; Kopp-12; Beran-11; Buie-11; Berry-10)
Had a player score 40 points	41; Teddy Allen vs. Penn State 2/23/21	41; Marcus Carr, Minnesota, 2/27/21
Had a player score 30 points	41; Teddy Allen vs. Penn State 2/23/21	31; Savion Flagg, Sam Houston, 11/12/21
Had a player grab 15 rebounds	19; Yvan Ouedraogo, 3/1/20	15; Hunter Dickinson, Michigan, 12/25/20
Had a player dish out 10 assists	10; Dalano Banton, 12/17/20	11; Marcus Carr, at Minnesota, 3/8/20
Had a player collect five steals	5; Teddy Allen vs. North Dakota State, 11/28/20	7; Josh Reeves, Penn State, 2/25/18
Had a player block five shots	5; Isaiah Roby vs. Maryland, 2/6/18	5; E.J, Liddell, Ohio State, 2/27/20
Had a player with a triple double	13 pt/11 reb/10 asst.; Dalano Banton vs. Doane, 12/17/20	

SPECALITY STATS

						MIS	C.
Nebraska Record When:	All (W)	All(L)	H(W)	H(L)	A (W)	A (L)	
Ahead at Halftime	0	0	0	0	0	0	
Behind at Halftime	1	1	1	1	0	0	
Tied at Halftime	0	0	0	0	0	0	
Bench Outscores Opponent's	1	0	1	0	0	0	
Opponent Bench Outscores NU	0	1	0	1	0	0	
Bench scoring is even	0	0	0	0	0	0	
Shooting 50% or Better	0	0	0	0	0	0	
Shooting Under 50%	1	1	1	1	0	0	
Opp. Shoots 50% or Better	0	0	0	0	0	0	
Opp. Shoots Under 50%	1	1	1	1	0	0	
Outshooting Opponent (pct.)	1	0	1	0	0	0	
Outshot by Opponent (pct.)	0	0	0	0	0	0	
Shooting is even	0	1	0	1	0	0	
Outrebounding Opponent	0	0	0	0	0	0	
Outrebounded by Opponent	1	1	1	1	0	0	

C. I	REVIEW						
	Rebounds are Even	0	0	0	0	0	0
	Committing More TOs than Opp	0	0	0	0	0	0
	Committing Fewer TOs than Opp	1	1	1	1	0	0
	Turnovers are Even	0	0	0	0	0	0
	Leading with 5:00 left	1	0	1	0	0	0
	Trailing with 5:00 left	0	1	0	1	0	0
	Tied with 5:00 left	0	0	0	0	0	0
	In Overtime	0	0	0	0	0	0
	Scoring 80 or more points	0	0	0	0	0	0
	Scoring 61 to 79 points	1	1	1	1	0	0
	Scoring 60 or fewer points	0	0	0	0	0	0
	Allowing 80 or more points	0	0	0	0	0	0
	Allowing 61 to 79 points	1	1	1	1	0	0
	Allowing 60 or fewer points	0	0	0	0	0	0

MISC.	TOTALS
Biggest margin of victory 9, Sam Houston (11/12) Biggest margin of defeat 1, Western Illinois (11/9) Largest deficit overcome in win 10, Sam Houston (11/12) Largest halftime deficit overcome in win 5, Sam Houston (11/12) Largest lead surrendered in loss 7, Western Illinois (11/9)	Largest halftime lead surrendered in loss None Largest lead at any time 11, Sam Houston (11/12) Largest deficit at any time 10, Sam Houston (11/12) Largest runs without opponent scoring 12, Western Illinois (11/9) Largest opponent run without NU scoring 9, Western Illinois (11/9)

				SPECIALI	FY STATS			
Opponent	NU-Opp Paint	NU-Opp off TO	NU-Opp 2nd Ch.	NU-Opp Bench	Largest Lead	Largest Deficit	Tip	1st Sub(s)
Western Illinois	30-42	21-13	8-22	3-18	7 (6:54, 1st)	7 (13:54 1st)	Ŵ	Tominaga, Breidenbach
Sam Houston	36-24	18-8	14-14	17-12	11 (2nd, 0:35)	10 (1st, 7:22)	W	Wilcher, Tominaga

#0 - C.J. WILCHER | FR. | G | 6-5 | 221 | PLAINFIELD, N.J.



CAREE	R S	TAT	S																						
					Tota	al								Reb	ounds										
Year	GP	GS	Min	Avg	FG	FGA	Pct	3FG	3FGA	Pct	FT	FTA	Pct	Off	Def	Tot	Avg	PF	FO	Ast	то	Blk	Stl	Pts	Avg
2020-21*	14	1	131	9.4	17	39	.436	10	26	.385	2	2	1.000	4	6	10	0.7	8	0	4	6	0	4	46	3.3
2021-22	2	1	50	25.0	3	8	.375	2	7	.286	2	4	.500	1	6	7	3.5	3	0	1	4	0	1	10	5.0
TOTAL	2	1	50	25.0	3	8	.375	2	7	.286	2	4	.500	1	6	7	3.5	3	0	1	4	0	1	10	5.0
All*	16	2	181	11.3	20	47	.426	12	33	.364	4	6	.667	5	12	17	1.1	11	0	5	10	0	5	56	3.5*
-Statistics	from	Xavier																							

MISC. STATS

Category	2021-22	Career
Double-Figure Scoring	0	1
Double-Figure Rebounding	0	0
Double-Figure Assists	0	0
Double-Doubles	0	0
Led NU in Scoring	0	0
Led NU in Rebounding	0	0
Led NU in Assists	0	0
20+ Point Games	0	0
30+ Point Games	0	0
40+ Point Games	0	0

2021-22 GAME-BY-GAME TOTALS 3-PTS REBOUNDS TOTAL Opponent W. Illinois Date GS Min FG FGA Pct 3FG FGA Pct FT FTA Pct Off Def То 11/9/21 32 2 4 .500 2 4 .500 1 2 .500 0 3 3.0 0 0 0 3 Sam Houston 11/12/21 18 250 ٥ 2 000 500 35 ٥ 5.0 Totals 1 50 3 8 .375 2 7 .286 2 4 .500 1 6 7 3.5 3 0 1 0 1 10 5.0

SEASON/NEB/CAREER HIGHS

Points Season: College Career: Rebounds Season: College Career: **Field Goals** Season: College Career: **3-Point Field Goals** Season: College Career: Free Throws Season: College Career: **Free Throw Attempts** Season: College Career: Assists Season College Career: Steals Season: College Career: Blocks Season: College Career: **Minutes Played** Season: College Career:

10, at Marquette (3/6/21)
4, Sam Houston (11/12/21) 6, at Georgetown (3/2/21)
2, Western Illinois (11/9/21) 4, at Marquette (3/6/21)
2, Western Illinois (11/9/21) 2, Three times (last, 11/9/21)
1, Western Illinois (11/9/21)

2, Two times (last, 3/2/21)

2, Western Illinois (11/9/21)

2, Four times (last, 11/9/21)

1. Western Illinois (11/9/21)

1, Five times (last, 11/9/21)

1. Sam Houston (11/12/21)

1, Six times (last, 11/12/21)

1, at Georgetown (3/2/21)

32, Western Illinois (11/9/21)

32, Two times (last, 11/9/21)

None

7, Western Illinois (11/9/21)


NOTING C.J. WILCHER

- Had three points, four rebound and a steal in 19 minutes off the bench against Sam Houston
- Made his Husker debut against Western Illinois, totaling seven points and three boards in 32 minutes of work
- Spent the 2020-21 season at Xavier, playing in 15 games and averaging 3.3 points and 1.1 rebounds per game.
- Had season bests in points (10) and minutes (32) in his first career start at Marguette
- Had seven points in 20 minutes off the bench against Butler in the Big East Tournament
- Was a four-star recruit who ranked No. 81 by ESPN in the class of 2021
- Spent his senior season playing for Dave Boff at Roselle Catholic, averaging 18.8 points, 4.5 rebounds and 2.8 assists per game to earn first-team all-state honors
- Totaled 50 3-pointers as a senior, highlighted by hitting six 3-pointers in a 59-58 win over Gill St. Bernard's in the sectional championship

• Starred for St. Benedict's Prep in Newark during his sophomore and junior campaigns, averaging 18 points, 5.0 rebounds and 4.5 assists in 2018-19 en route to a state runner-up finish.

• Played AAU ball for both Team Rio and City Rocks on the EYBL Circuit, averaging 19.7 points per game with City Rocks in 2019

#1 - ALONZO VERGE JR. | SR. | G | 6-4 | 164 | CHICAGO, ILL



CAREE																									
												Reb	ounds												
Year	GP	GS	Min	Avg	FG	FGA	Pct	3FG	3FGA	Pct	FT	FTA	Pct	Off	Def	Tot	Avg	PF	FO	Ast	TO	Blk	Stl	Pts	Avg
2019-20*	28	9	479	17.1	158	361	.438	22	76	.289	70	95	.737	18	79	97	3.5	45	1	63	60	3	39	408	14.6
2020-21*	23	21	685	29.8	111	284	.391	27	81	.333	72	89	.809	14	76	90	3.9	59	1	87	56	4	28	321	14.0
2021-22	2	2	66	33.0	13	36	.361	1	6	.167	12	17	.706	2	12	14	7.0	3	0	12	6	1	4	39	19.5
TOTAL	2	2	66	33.0	13	36	.361	1	6	.167	12	17	.706	2	12	14	7.0	3	0	12	6	1	4	39	19.5
All*	53	32	1230	23.2	282	681	.414	50	163	.307	154	201	.766	34	167	201	3.8	107	2	162	122	8	71	768	14.5
*-Statistics	s from	n Arizo	na State	5																					

2021-22 GAME-BY-GAME TOTALS MISC. STATS 3-PTS REBOUNDS Category 2021-22 Career TOTAL Opponent W. Illinois Date GS Min FG FG/ Pct 3FG FGA Pct FTA Pc Off Def **Double-Figure Scoring** 2 35 11/9/21 11 20 13 9 .450 2 26.0 1 1 **Double-Figure Rebounding** Sam Houston 11/12/21 31 4 16 .250 ٥ 4 .000 .625 1.0 13 13.0 13 36 .361 .167 12 17 12 14 7.0 Totals 2 66 1 6 .706 2 0 12 **Double-Figure Assists** 0 0 Double-Doubles 1 1 Led NU in Scoring 1 1 Led NU in Rebounding 1 1 Led NU in Assists 2 2 20+ Point Games 13 1 30+ Point Games 0 1 40+ Point Games 0 1

CEACO		DICA			CLIC
SEASC	JNVNI-	- 7/ - 7A	1.4 - 1 - 1	K HI	95

Points

Season

Season

Season:

Season.

Season⁻

Season⁻

Assists

Season:

Steals

Season:

Blocks Season:

Season College Career:

26, Western Illinois (11/9/21) College Career: 43, vs. Saint Mary's (12/18/19) Rebounds 13, Western Illinois (11/9/21) College Career: Same **Field Goals** 9, Western Illinois (11/9/21) College Career: 18, vs. Saint Mary's (12/18/19) **3-Point Field Goals** 1. Western Illinois (11/9/21) College Career: 7, San Diego State (12/10/20) Free Throws 7. Western Illinois (11/9/21) College Career: 10, at Cal (2/16/20) Free Throw Attempts 9 Western Illinois (11/9/21) College Career: 11, Two times (11/26/20) 7. Sam Houston (11/12/21) 9, Washington State (2/27/21) College Career: 4, Sam Houston (11/12/21) College Career: 4. Three times (last. 11/12/21) 1, Western Illinois (11/9/21) College Career: 1, Eight times (last, 11/9/21) **Minutes Played** 34, Western Illinois (11/9/21)

45, UCLA (1/7/21)

NOTING ALONZO VERGE JR.

- Transferred to Nebraska in July of 2021, after testing the waters for the NBA Draft
- Tallied 13 points, seven assists and tied his career high with four steals vs. Sam Houston
- Posted his first career double-double in the Huskers' opener with 26 points, a career-high 13 rebounds and five assists
- Spent the last two seasons at Arizona State, where he averaged in double figures in each of the past two seasons and was the Pac-12 Sixth Man of the Year in 2019-20
- Averaged 14.0 points, 3.8 assists and 3.9 rebounds per game in 2020-21, ranking among the Pac-12 leaders in scoring (15th), assists (seventh), assist-to-turnover ratio (1.55-to-1, sixth), steals (1.2, 13th) and free throw percentage (.809, 13th).
- Had five games of at least 20 points, including a season-high 28-point, eight-rebound effort against Oregon in the Pac-12 Tournament, as he averaged 27.0 ppg, 7.0 rpg, and 3.0 apg in two conference tournament games
- Was 2020 Pac-12 Sixth Man of the Year and an honorable-mention all-conference pick, as he averaged 14.6 points per game, 3.5 rebounds, 2.3 assists and 1.4 steals per game
- Led all bench scorers in Division 1 with 16.9 ppg in 19 games he came off the bench, highlighted by a 43-point effort against Saint Mary's
- Was a two-time NJCAA All-American at Moberly Area CC, where he set school marks with 1,603 points and 486 assists in two seasons
- Earned first-team NJCAA All-American as a sophomore, averaging a national best 30.9 ppg along with 8.2 assists and 4.2 rebounds per game
- First-team all-state by Chicago Tribune and Chicago Sun Times as a senior at Thornton High School, where he averaged 26 points, eight rebounds and seven assists per game

#2 - TREY MCGOWENS | JR. | G | 6-4 | 196 | PENDLETON, S.C



40+ Point Games

	CAREE	RS	TAT	S																						
						Tota									Reb	ounds										
	Year	GP	GS	Min	Avg	FG	FGA	Pct	3FG	3FGA	Pct	FT	FTA	Pct	Off	Def	Tot	Avg	PF	FO	Ast	TO	Blk	Stl	Pts	Avg
	2018-19*	33	32	918	27.8	113	271	.417	32	98	.327	126	165	.764	20	85	105	3.2	93	3	55	80	3	64	384	11.6
	2019-20*	33	32	1110	33.6	124	338	.367	41	132	.311	91	126	.722	13	93	106	3.2	78	1	118	94	2	63	380	11.5
	2020-21	27	27	765	28.3	95	243	.391	29	79	.367	69	105	.657	13	92	105	3.9	70	1	63	62	4	38	288	10.7
	2021-22	2	2	59	29.5	5	11	.455	0	0	.000	7	12	.583	1	11	12	6.0	5	0	2	4	1	3	17	8.5
	TOTAL	29	29	824	28.4	100	254	.394	29	79	.367	76	117	.650	14	103	117	4.0	75	1	65	66	5	41	305	10.5
WW	All*	95	93	2852	30.0	337	863	.390	102	309	.330	293	408	.718	47	281	328	3.5	246	5	238	240	10	168	1069	11.3
25	*-Statistics	s from	n Pittsł	ourgh																						

MISC. STATS			2021-22 G	AME-B)	(-G	AM	IE T	ΌΤ.	ALS																
Category	2021-22	Career					тот			3-PTS					REBOUNI										
Double-Figure Scoring	0	54	Opponent W. Illinois	Date	GS	0.0	FG	FGA	Pct	3FG FGA	Pct	FT		Pct	Off Def	Tot		PF	FO	<u>A</u>	<u>T0</u>	Blk	Stl	Pts	Avg
Double-Figure Rebounding	0	0	Sam Houston	11/9/21 11/12/21	*	26 33	3	ь 5	.500 .400	0 0	.000. .000.	3 4	6 6	.500 .667	0 9	3 9	3.0 6.0	3	0	2	2	0	3 0	8	9.0 8.5
Double-Figure Assists	0	0	Totals		2	59	5	11	.455	0 0	.000	7	12	.583	1 11	12	6.0	5	0	2	4	1	3	17	8.5
Double-Doubles	0	0																							
Led NU in Scoring	0	4																							
Led NU in Rebounding	0	3																							
Led NU in Assists	0	3																							
20+ Point Games	0	8																							
30+ Point Games	0	3																							

SEASON/NEB/CAREER HIGHS

0

0

Points	a construction and the factor of	• Three-year starter at the college level who has scored over 1,000 care
Season:	9, Western Illinois (11/9/21)	the last three years
NEB Career:	20, Michigan State (1/2/21)	• Joins his younger brother, Bryce, in the Husker lineup in 2021-22
College Career:	33, Louisville (1/9/19)	
Rebounds		 Tied his career high with nine boards and also tallied eight points, two
Season:	9, Sam Houston (11/12/21)	 Matched his Husker best with three steals, along with nine points and
NEB Career:	9, Two times (last, 11/12/20)	• Ranked second on the team in scoring (10.7 ppg) and assists (2.3), wh
College Career:	Same	first season at Nebraska in 2020-21
Field Goals		
Season:	3, Western Illinois (11/9/21)	 Reached double figures 17 times in 2020-21, including a season-high 2
NEB Career:	7 vs. North Dakota State (11/28/20)	 Was a two-year starter at Pittsburgh, starting 64 of 66 games at the second starter at the second
College Career:	12, Louisville (1/9/19)	• Averaged 11.5 points, 3.6 assists, 3.3 rebounds and 1.9 steals per gan
3-Point Field Goals		(10th), assist-to-turnover ratio (15th, 1.26-to-1) and minutes played (13th,
Season:	None	
NEB Career:	3, at Creighton (12/11/20)	 Posted 20 double-figure scoring games, including three games of at le
College Career:	4, Three times (last, 1/8/20)	 Started 32 games as a freshman, averaging 11.6 points, 3.2 rebounds,
Free Throws		in steals per game
Season:	4, Sam Houston (11/12/21)	Reached double figures 17 times and tied or set three single-game Pit
NEB Career:	6, two times (last, 1/2/21)	
College Career:	18, Florida State (1/14/19)	throws (18)
Free Throw Attempt		 Scored a career-high 33 points against Louisville, going 12-of-19 from
Season:	6, Two times (last, 11/12/21)	Attended Hargrave (Va.) Military Academy as a senior, averaging 18.4
NEB Career:	9, at Wisconsin (12/20/20)	• Led Wren (S.C.) High School to a 25-3 record and the AAAA State Char
College Career:	19, Florida State (1/14/19)	
Assists		rpg and 3.6 spg
Season:	2, Sam Houston (11/12/21)	 His father (Bobby) played football at Clemson before transferring to S
NEB Career:	6, Indiana (1/10/21)	finishing as the school's all-time receiving leader and helped the school ma
College Career:	9, Georgia Tech (2/8/20)	His mother (Pam) played basketball at Western Carolina and is a high
Steals		• his mother (Pani) played basketball at western carolina and is a high
Season:	3, Western Illinois (11/9/21)	
NEB Career:	3, Seven times (last, 11/9/21)	
College Career:	7, at West Virginia (12/8/18)	
Blocks		
Season:	None	
NEB Career:	1, Four times (3/4/21)	
College Career:	2, Binghamton (12/20/19)	
Minutes Played		
Season:	33, Sam Houston (11/12/21)	
NEB Career:	37, Indiana (1/10/21)	
College Career:	39, Two times (last, 2/29/20)	

NOTING TREY MCGOWENS

reer points and ranked in the top five in the conference in steals

- wo assists and a blocked shot against Sam Houston
 - nd three rebounds in the loss to Western Illinois
- while finishing fifth in the Big Ten with 1.4 steals per game in his
 - 20 points against No. 17 Michigan State
 - school

me, as he ranked among ACC leaders in steals (fourth), assists h, 33.8 per game)

least 20 points

ls, 1.9 steals and 1.7 assists per game, finishing third in the ACC

Pitt freshman records, including points (33), steals (7) and free

- m the field against the Cardinals
- .4 ppg, 6.3 apg, 5.4 rpg and 3.2 spg

ampionship game in 2017 after averaging 18.3 ppg, 6.8 apg, 4.3

South Carolina State to play both football and basketball,

- nake two NCAA Tournament appearances
- h school basketball coach

Avg

#3 - QUARAN MCPHERSON | FR. | G | 6-3 | 199 | QUEENS, NY.



				Tota	al								Reb	ounds										
Year	GP GS	Min	Avg	FG	FGA	Pct	3FG	3FGA	Pct	FT	FTA	Pct	Off	Def	Tot	Avg	PF	FO	Ast	TO	Blk	Stl	Pts	Avg
2020-21	DNP																							

MISC. STATS

2021-22	Career
0	0
0	0
0	0
0	0
0	0
0	0
0	0
0	0
0	0
	2021-22 0 0 0 0 0 0 0 0 0 0 0 0 0 0 0

Opponent W. Illinois

Sam Houston

2021-22 GAME-BY-GAME TOTALS REBOUNDS TOTAL 3-PTS Date 11/9/21 GS Min FG FGA Pct 3FG FGA Pct FT FTA Pct Off Def Tot Ave PF FO то Blk Stl Pts DNF 11/12/21 DNP

SEASON/NEB/CAREER HIGHS		
	ED/OADE	

Points	
Season:	None
NEB Career:	Same
Rebounds	
Season:	None
NEB Career:	Same
Field Goals	
Season:	None
NEB Career:	Same
3-Point Field Goals	
Season:	None
NEB Career:	Same
Free Throws	
Season:	None
NEB Career:	Same
Free Throw Attempts	
Season:	None
NEB Career:	Same
Assists	
Season:	None
NEB Career:	Same
Steals	
Season:	None
NEB Career:	Same
Blocks	
Season:	None
NEB Career:	Same
Minutes Played	
Season:	None
NEB Career:	Same

• Has not played in Nebraska's first two games

• True freshman guard who spent 2020-21 at Link Year (Mo.) School, helping the program to a 26-4 record and a runner-up finish at the 2021 Post-Grad Nationals

NOTING QUARAN MCPHERSON

 Averaged 19 points and four assists per game at Link Year in 2020-21 and was also invited to the 2020 Pangos All-America festival, which featured 40 of the top players in the country in November of 2020.

• Spent his senior season playing for Woodstock (Conn.) Academy, averaging 14.6 points, 7.0 rebounds, 3.0 assists and 1.2 steals per game on a roster which sent 10 players to Division I programs

• Began his high school career at national power Christ the King High School, helping the school to a 19-10 record and a CHSAA Championship in 2019 despite missing the second half of the season to knee surgery, as he was on a 2018-19 roster which also featured Kofi Cockburn (Illinois) and Tyson Walker (Michigan State)

• Had offers from Arizona State, Georgia, St. John's and other high-major programs before choosing Nebraska

#5 - BRYCE MCGOWENS | FR. | G | 6-7 | 179 | PENDLETON, S.C



CARE	ER S	TAT	S																						
					Tota	al								Rebo	ounds										
Year	GP	GS	Min	Avg	FG	FGA	Pct	3FG	3FGA	Pct	FT	FTA	Pct	Off	Def	Tot	Avg	PF	FO	Ast	TO	Blk	Stl	Pts	Avg
2021-22	2	2	75	37.5	16	31	.516	5	13	.385	17	21	.810	1	10	11	5.5	3	0	1	3	1	1	54	27.0
TOTAL	2	2	75	37.5	16	31	.516	5	13	.385	17	21	.810	1	10	11	5.5	3	0	1	3	1	1	54	27.0

MISC. STATS

Category	2021-22	Caree
Double-Figure Scoring	2	2
Double-Figure Rebounding	0	0
Double-Figure Assists	0	0
Double-Doubles	0	0
Led NU in Scoring	1	1
Led NU in Rebounding	0	0
Led NU in Assists	0	0
20+ Point Games	2	2
30+ Point Games	0	0

	2021-22 GAME-BY-GAME TOTALS																								
Career					тот	AL		3-	PTS					RE	BOUND)S									
2	Opponent	Date	GS	Min	FG	FGA	Pct	3FC	G FGA	Pct	FT	FTA	Pct	Of	f Def	Tot	Avg	PF	FO	Α	TO	Blk	Stl	Pts	Avg
2	W. Illinois	11/9/21	*	39	7	18	.389	1	6	.167	10	12	.833	0	6	6	6.0	1	0	0	2	0	1	25	25.0
0	Sam Houston	11/12/21	*	36	9	13	.692	4	7	.571	7	9	.778	1	4	5	5.5	2	0	1	1	1	0	29	27.0
0	Totals		2	75	16	31	.516	5	13	.385	17	21	.810	1	10	11	5.5	3	0	1	3	1	1	54	27.0
0																									
1																									
0																									

SEASON/NEB/CAREER HIGHS

Points	
Season:	29, Sam Houston (11/12/21)
NEB Career:	Same
Rebounds	
Season:	6, Western Illinois (11/9/21)
NEB Career:	Same
Field Goals	
Season:	9, Sam Houston (11/12/21)
NEB Career:	Same
3-Point Field Goals	
Season:	4, Sam Houston (11/12/21)
NEB Career:	Same
Free Throws	
Season:	10, Western Illinois (11/9/21)
NEB Career:	Same
Free Throw Attempts	
Season:	12, Western Illinois (11/9/21)
NEB Career:	Same
Assists	
Season:	1, Sam Houston (11/12/21)
NEB Career:	Same
Steals	
Season:	1, Western Illinois (11/9/21)
NEB Career:	Same
Blocks	
Season:	1, Sam Houston (11/12/21)
NEB Career:	Same
Minutes Played	20 Masters Illingia (11/0/21)
Season:	39, Western Illinois (11/9/21)
NEB Career:	Same

NOTING BRYCE MCGOWENS

• Five-star recruit who was a consensus top-25 player in the class of 2021 and joins his older brother, Trey, in the Nebraska lineup

• Led NU with 29 points against Sam Houston, hitting 9-of-13 shot, including four 3-pointers, while adding five boards

• His 29-point effort was one off Nebraska's freshman mark (Tyronn Lue), and he is one of only two Husker players to ever have multiple 25-point games as a freshman (Dave Hoppen)

• Set Nebraska school record for most points by a freshman in his debut with 25 points, including 10-of-12 from the line, in the loss to Western Illinois

Selected to the Iverson Classic and was a Jordan Brand Classic selection as a senior

• Totaled 2,341 points in high school, including 285 3-pointers while shooting 41 percent from beyond the arc, while also carrying a weighted 4.15 GPA

• Named Gatorade and Max Preps Player of the Year in South Carolina in 2020-21, as he averaged 21.6 points, 4.7 rebounds and 3.1 assists per contest for Legacy Early College and Coach BJ Jackson.

• Was the leading scorer at the St. James NIBC Invitational, posting 20.9 points per contest in seven appearances in a field featuring many of the country's top teams and helped the school to a 14-7 record playing a national schedule as a senior

• Spent his first three seasons at Wren High School, totaling 1,882 points and was a three-time all-state performer and two-time Region 1-AAAA Player of the Year


• His junior season was highlighted by a school-record 67-point performance in the second round of the state tournament, as he hit 22-of-28 shots from the field, including eight 3-pointers.

• His father (Bobby) played football at Clemson before transferring to South Carolina State to play both football and basketball, finishing as the school's all-time receiving leader and helped the school make two NCAA Tournament appearances

. His mother (Pam) played basketball at Western Carolina and is a high school basketball coach

то Blk Stl Pts

#10 - KOBE WEBSTER | SR. | G | 6-0 | 176 | INDIANAPOLIS, IND.



MISC. STATS

CAREE	CAREER STATS																								
	Total Rebounds																								
Year	GP	GS	Min	Avg	FG	FGA	Pct	3FG	3FGA	Pct	FT	FTA	Pct	Off	Def	Tot	Avg	PF	FO	Ast	TO	Blk	Stl	Pts	Avg
2017-18*	28	28	935	33.4	165	383	.431	59	161	.366	57	73	.781	10	106	116	4.1	44	0	97	63	3	20	446	15.9
2018-19*	31	31	1054	34.0	195	455	.429	76	184	.413	60	85	.706	14	123	137	4.4	60	0	97	50	1	34	526	17.0
2019-20*	26	26	876	33.7	173	415	.417	49	147	.333	50	64	.781	12	71	83	3.2	37	0	93	54	3	23	445	17.1
2020-21	27	5	627	23.2	78	204	.382	46	121	.380	17	26	.654	4	43	47	1.7	25	0	34	25	1	16	219	8.1
2021-22	DNF)																							
TOTAL	27	5	627	23.2	78	204	.382	46	121	.380	17	26	.654	4	43	47	1.7	25	0	34	25	1	16	219	8.1
All*	112	90	3492	31.2	611	1457	.419	230	613	.375	184	248	.742	40	343	383	3.4	166	0	321	192	8	<i>93</i>	1636	14.6
* Statistics	from	Weste	rn Illinois	S																					

FT FTA Pct

3-PTS

3FG FGA Pct

2021-22 GAME-BY-GAME TOTALS

Date

11/9/21

11/12/21

Category	2021-22	Career*	
Double-Figure Scoring	0	83	Opponent W. Illinois
Double-Figure Rebounding	0	1	Sam Houston
Double-Figure Assists	0	0	
Double-Doubles	0	1	
Led NU in Scoring	0	3	
Led NU in Rebounding	0	0	
Led NU in Assists	0	0	
20+ Point Games	0	26	
30+ Point Games	0	1	
40+ Point Games	0	1	
*-Includes Western Illinois			

TOTAL

GS Min

DNI

DNP

FG FGA Pct

NC	DTING	KOBE	WEBST	ER

REBOUNDS

Off Def Tot

Avg PF FO

SEASON/NEB/CAREER HIGHS

Points
Season:
NEB Career:
College Career:
Rebounds
Season:
NEB Career:
College Career:
Field Goals
Season:
NEB Career:
College Career:
3-Point Field Goals
Season:
NEB Career:
College Career:
Free Throws
Season:
NEB Career:
College Career:
Free Throw Attempts
Season:
NEB Career:
College Career:
Assists
Season:
NEB Career:
College Career:
Steals

Steals Season NFB Career College Career: Blocks Season⁻ NFB Career College Career: Minutes Played

Season:

NEB Career:

College Career:

8. at Northwestern (3/7/21) 15. Omaha (2/22/20) bals 7, at Northwestern (3/7/21)

None 3, Nevada (11/26/20) 8, Denver (1/11/20)

None

None

None

None

Same

23, at Northwestern (3/7/21)

40, Omaha (2/22/20)

5, Rutgers (3/1/21)

10. Two times (11/6/18)

None 4, Nevada (11/26/20) 10, vs. Denver (1/11/20)

None 5, at Northwestern (3/7/21) 8, Two times (last, 11/28/17)

> None 3. Nevada (11/26/20) 4, St. Mary's (11/11/17)

None 1, at Creighton (12/11/10) 1, Eight times (last, 12/11/20)

> None 34, Three times (3/10/21) 43, at Omaha (1/23/20)

• Super senior who has made nearly 100 starts at the Division I level and ranks in the top 25 nationally of active scorers with 1,636 career points

- Returning third-team Academic All-American who is pursuing a master's degree in higher education administration at Nebraska
- Missed the first two games because of an injury, the first game he has missed in his collegiate career
- Played in all 27 games in 2020-21, including five starts, and averaged 8.1 points and 1.3 assists per game in 2020-21
- Led the Huskers in 3-point percentage (.380) and was second on the team with 46 3-pointers

• Totaled double figures 12 times, including a season-high 23 points and five assists at Northwestern, which included 7-of-12 from 3-point range, and 20 points against ACC Tournament champion Georgia Tech, when he hit 7-of-9 shots from the field, including six 3-pointers

 Played his best basketball down the stretch, averaging 12.8 ppg on 41 percent shooting, including 43 percent from 3-point range over his final six contests.

Three-year starter at Western Illinois, starting 85 games and earning All-Summit League honors in 2019 and 2020

• Started 26 games at WIU in 2019-20, averaging 17.1 points, 3.6 assists and 3.2 rebounds per game en route to second-team allconference honors

- Ranked among league leaders in scoring (sixth), assists (fifth) and assist-to-turnover ratio (1.72-to-1, fourth)
- Had six 20-point games, including a school-record 40-point performance against Omaha, in 2019-20
- Garnered second-team all-Summit League honors in 2018-19 after averaging 17.0 points, 4.0 rebounds and 3.1 assists per game, while finishing fifth in scoring, assist-to-turnover ratio and 3-pointers per game

• Attended Park Tudor School in Indianapolis, helping the school to a pair of state titles in 2014 and 2015 with Jaren Jackson Jr. (Michigan State) and Trevon Bluiett (Xavier)

• Started three seasons at Park Tutor, averaging 16 points, four rebounds and four assists per game as a senior to earn third-team all-state by the AP

• Graduated with a degree in management in 2020, and was a first-team CoSIDA Academic All-District pick in 2019

#11 - LAT MAYEN | JR. | F | 6-9 | 217 | ADELAIDE, AUSTRALIA



CAREE	CAREER STATS																								
Total													Reb	ounds											
Year	GP	GS	Min	Avg	FG	FGA	Pct	3FG	3FGA	Pct	FT	FTA	Pct	Off	Def	Tot	Avg	PF	FO	Ast	TO	Blk	Stl	Pts	Avg
2018-19*	17	0	134	7.9	11	26	.423	7	20	.350	7	9	.778	5	16	21	1.2	14	0	4	11	4	4	36	2.1
2020-21	27	27	690	25.6	82	207	.396	48	138	.348	21	27	.778	22	101	123	4.6	69	2	17	41	15	13	233	8.6
2021-22	1	1	18	18.0	0	4	.000	0	4	.000	0	0	.000	0	0	0	0.0	0	0	0	1	0	0	0	0.0
TOTAL	28	28	708	25.3	82	211	.389	48	142	.338	21	27	.778	22	101	123	4.4	69	2	17	42	15	13	233	8.3
All*	45	28	842	18.7	<i>93</i>	237	.392	55	162	.340	28	36	.778	27	117	144	3.2	83	2	21	53	19	17	269	6.0*
Statistics fr	om T(าม																							

2021-22 GAME-BY-GAME TOTALS MISC. STATS 3-PTS REBOUNDS Category 2021-22 Career* TOTAL Opponent W. Illinois Date GS Min FG FG/ Pct 3FG FGA Pct FT FTA Off Def То **Double-Figure Scoring** 0 11 11/9/21 DNI 0 2 11/12/21 * **Double-Figure Rebounding** Sam Houston 18 0 4 .000 0 .000 0 0 .000 0 0.0 0.0 18 0 0 4 .000 0 .000 0 0.0 0 Totals 1 4 .000 0 0 0 0 0 0 0.0 **Double-Figure Assists** 0 0 Double-Doubles 0 1 Led NU in Scoring 0 4 Led NU in Rebounding 0 3 Led NU in Assists 0 1 20+ Point Games 0 1 30+ Point Games 0 0 *-Includes TCU

SEASON/NEB/CAREER HIGHS

Same

SEASUN/NED	
Points	
Season:	None
NEB Career:	25, Rutgers (3/1/21)
College Career:	Same
Rebounds	
Season:	None
NEB Career:	13, at Iowa (3/4/21)
College Career:	Same
Field Goals	
Season:	None
NEB Career:	9, Rutgers (3/1/21)
College Career:	Same
3-Point Field Goals	
Season:	None
NEB Career:	5, Rutgers (3/1/21)
College Career:	Same
Free Throws	
Season:	None
NEB Career:	3, two times (last, 2/17/21)
College Career:	3, three times (last, 2/17/21)
Free Throw Attempts	
Season:	None
NEB Career:	3, three times (last 2/17/21)
College Career:	4, West Virginia (1/15/19)
Assists	
Season:	None
NEB Career:	4, South Dakota (12/1/20)
College Career:	Same
Steals	
Season:	None
NEB Career:	2, two times (last, 2/17/21)
College Career:	2, three times (last, 2/17/21)
Blocks	
Season:	None
NEB Career:	3, Wisconsin (12/22/20)
College Career:	Same
Minutes Played	
Season:	18, Sam Houston (11/12/21)
NEB Career:	37, Illinois (2/12/21)

College Career:

NOTING LAT MAYEN

- Returning frontcourt starter who missed Nebraska's opener because of injury, but returned to play 18 minutes vs. Sam Houston
- Was one of two Huskers to start all 27 games in 2020-21, as he averaged 8.6 points and 4.5 rebounds per game
- Ranked fourth on the team in scoring, third in rebounding and led NU with 48 3-pointers while shooting 35 percent from beyond the arc
 - Averaged 13.3 points and 6.3 rebounds per game in his final four games, shooting 40 percent from 3-point range
 - Posted his first career double-double with 14 points and a career-high 13 rebounds at No. 5 Iowa
 - Scorched the nets for a career-high 25 points on 9-of-11 shooting, including five 3-pointers, against Rutgers

• Rated the No. 18 JUCO player nationally in 2019-20 at Chipola (Fla.) College, as he averaged 11.8 points, 8.4 rebounds and 2.7 assists per game

- Shot 38 percent from 3-point range while posting eight double-doubles on the year
- Played in 17 games at TCU in 2018-19 before a knee injury ended his redshirt freshman season

• Was one of the top recruits in Australia in the 2017 class, as he was a four-star recruit and the No. 2 ranked player in Australia by AUSA Hoops

 Was a member of the Australian National Program, playing in the 2016 Albert Schweitzer Tournament in Germany on the U18 team and was in the U19 National Team program.

 Averaged 12.0 points, 5.3 rebounds and 0.8 assists for Basketball Australia Centre of Excellence during the 2016-17 season, shooting 39.5 percent from 3-point range

#13 - DEREK WALKER | JR. | F | 6-9 | 239 | KANSAS CITY. MO.



*-Includes Tennessee

College Career:

CAREE	CAREER STATS																								
	Total Rebounds																								
Year	GP	GS	Min	Avg	FG	FGA	Pct	3FG	3FGA	Pct	FT	FTA	Pct	Off	Def	Tot	Avg	PF	FO	Ast	TO	Blk	Stl	Pts	Avg
2017-18*	34	0	299	8.8	28	47	.596	0	0	.000	10	25	.400	29	46	75	2.2	43	0	9	21	7	3	66	1.9
2018-19*	30	0	160	5.3	10	19	.526	0	0	.000	5	19	.263	8	24	32	1.1	28	0	7	6	3	6	25	0.8
2020-21	16	16	332	20.8	42	70	.600	0	1	.000	10	22	.455	23	52	75	4.7	48	1	25	26	13	13	94	5.9
2021-22	2	2	49	24.5	3	5	.600	0	1	.000	5	6	.833	5	11	16	8.0	6	0	0	3	3	1	11	5.5
TOTAL	18	18	381	21.2	45	75	.600	0	2	.000	15	28	.536	28	63	91	5.1	54	1	25	29	16	14	105	5.8
All*	82	18	840	10.2	83	141	.589	0	2	.000	30	72	.417	65	133	198	2.4	125	1	41	56	26	23	196	2.4
* Statistics	* Statistics from Tennessee																								

MISC. STATS 2021-22 GAME-BY-GAME TOTALS 3-PTS REBOUNDS Category 2021-22 Career* TOTAL Opponent W. Illinois Date GS Min FG FGA Pct 3FG FGA Pct FT FTA Pc Off Def **Double-Figure Scoring** 0 3 11/9/21 1.000 29 1 3 .333 1 0 0 **Double-Figure Rebounding** Sam Houston 11/12/21 20 2 2 1.000 0 0 .000 .750 8.0 5.5 .000 .833 Total 49 3 .600 0 1 11 16 8.0 **Double-Figure Assists** 0 0 Double-Doubles 0 0 0 0 Led NU in Scoring Led NU in Rebounding 0 4 Led NU in Assists 0 2 20+ Point Games 0 0 30+ Point Games 0 0

SEASON/NEB/CAREER HIGHS

Same

Points	
Season:	7, Sam Houston (11/12/21)
NEB Career:	14, Rutgers (3/1/21)
College Career:	Same
Rebounds	
Season:	8, Two times (last, 11/12/21)
NEB Career:	9, Minnesota (2/27/21)
College Career:	Same
Field Goals	
Season:	2, Sam Houston (11/12/21)
NEB Career:	7, Rutgers (3/1/21)
College Career:	Same
3-Point Field Goals	
Season:	None
NEB Career:	None
College Career:	None
Free Throws	
Season:	3, Sam Houston (11/12/21)
NEB Career:	Same
College Career:	3, Two times (last, 11/12/21)
Free Throw Attempts	
Season:	4, Sam Houston (11/12/21)
NEB Career:	4, Three times (last, 11/12/21)
College Career:	5, at South Carolina (1/29/19)
Assists	
Season:	None
NEB Career:	6, vs. Penn State (3/10/21)
College Career:	Same
Steals	
Season:	None
NEB Career:	2, Three times (last, 3/7/21)
College Career:	2, Five times (last, 3/7/21)
Blocks	2 Com Houston (44/42/24)
Season:	2, Sam Houston (11/12/21)
NEB Career:	3, Minnesota (2/27/21)
College Career:	Same
Minutes Played	20 Western Illinois (11/0/24)
Season:	28, Western Illinois (11/9/21)
NEB Career:	31, vs. Penn State (3/10/21)

NOTING DERRICK WALKER

- Graduated from Nebraska in May of 2021 and was the first member of his family to earn a college degree
- Returns after starting all 16 games after he was eligible in January of 2021, averaging 5.9 ppg on 60 percent shooting and 4.8 caroms per game
 - Totaled eight points, seven rebounds and two blocks in 20 minutes against Sam Houston
 - Had four points and eight rebounds in the loss to Western Illinois in the season opener

• Closed the 2020-21 season with one of his best performances of the season - an eight-point, eight-rebound, six-assist performance against Penn State in the Big Ten Tournament

- Scored a career-high 14 points against Rutgers on March 1, 2021, as he connected on 7-of-11 shots from the floor
- Missed NU's first 11 games after an NCAA suspension dating back from his time at Tennessee

• Was named to the Tom Osborne Citizenship Team in 2019-20 and was selected to represent Nebraska at the Black Student-Athlete Summit in Austin, Texas, in January of 2020

- Played in 30 games at Tennessee in 2018-19 as the Volunteers reached the NCAA Sweet 16
- Helped the Volunteers to an SEC title in 2017-18, playing in 34 games and averaging 1.9 points and 2.2 rebounds per outing

 A four-star prospect by ESPN who played at Sunrise (Kan.) Christian Academy, averaging 14 points and seven rebounds per game in 2016-17

• Played on MOKAN Elite AAU program with NBA first-round picks Trae Young and Michael Porter Jr.

 Spent freshman-junior years at Raytown High School, the alma mater of former Husker great and current Los Angeles Clippers Coach Tyronn Lue

#14 - TREVOR LAKES | SR. | F | 6-8 | 220 | LEBANON, IND.



MISC. STATS

CAREE	CAREER STATS																								
	Total Rebounds																								
Year	GP	GS	Min	Avg	FG	FGA	Pct	3FG	3FGA	Pct	FT	FTA	Pct	Off	Def	Tot	Avg	PF	FO	Ast	TO	Blk	Stl	Pts	Avg
2017-18*	28	3	378	13.5	53	118	.449	47	104	.452	4	7	.571	9	43	52	1.9	43	0	12	14	6	12	157	5.6
2018-19*	25	25	751	30.0	119	278	.428	87	219	.397	27	32	.844	17	121	138	5.5	55	0	21	19	17	8	352	14.1
2019-20*	30	28	966	32.2	157	344	.456	101	254	.398	55	69	.797	25	162	187	6.2	60	0	29	27	18	20	470	15.7
2020-21	14	1	137	9.8	15	40	.375	12	36	.333	3	4	.750	2	14	16	1.1	4	0	5	2	1	1	45	3.2
2021-22	1	0	4	4.0	0	0	.000	0	0	.000	0	0	.000	0	0	0	0.0	1	0	0	0	0	0	0	0.0
TOTAL	15	1	141	9.4	15	40	.375	12	36	.333	3	4	.750	2	14	16	1.1	5	0	5	2	1	1	45	3.0
All*	98	57	2236	22.8	344	780	.441	247	613	.403	89	112	.795	53	340	393	4.0	163	0	67	62	42	41	1024	10.4
* Statistics	from	Indian	anolis																						

2021-22 GAME-BY-GAME TOTALS

Category	2021-22	Career*	
Double-Figure Scoring	0	52	Opponent W. Illinois
Double-Figure Rebounding	0	2	Sam Houst
Double-Figure Assists	0	0	Totals
Double-Doubles	0	2	
Led NU in Scoring	0	0	
Led NU in Rebounding	0	0	
Led NU in Assists	0	0	
20+ Point Games	0	15	
30+ Point Games	0	0	
*-Includes Indianapolis			

2021-22 0/		TOTAL 3-PTS R																						
Opponent	Date GS Min FG FGA Pct 3FG FGA Pct FT FTA Pct															Avg	PF	FO	А	то	Blk	Stl	Pts	Avg
W. Illinois	11/9/21		4	0	0	.000	0	0	.000	0	0	.000	0	0	0	0.0	1	0	0	0	0	0	0	0.0
Sam Houston	11/12/21		DNP																					
Totals		0	4	0	0	.000	0	0	.000	0	0	.000	0	0	0	0.0	1	0	0	0	0	0	0	0.0

Points Season NEB Career: College Career: Rebounds Season: NFB Career College Career: Field Goals Season: NEB Career: College Career: 3-Point Field Goals Season: NEB Career: College Career:

Free Throws Season:

NEB Career: College Career:

Free Throw Attempts Season:

NEB Career: College Career:

Assists Season:

NEB Career: College Career: Steals Season: NEB Career: College Career: Blocks Season: NEB Career:

Season: NEB Career: College Career: Minutes Played Season:

NEB Career:

College Career:

None 12, Doane (12/17/20) 27, Elmhurst (11/14/18) 0, Doane (12/17/20) 16, Quincy (1/3/19) 0, Three times (last, 2/20/20) 9, Three times (last, 2/20/20) 0, Five times (last, 2/20/20)

None 3, at Iowa (3/4/21) 8, Two times (last, 1/9/20)

None 3, at Iowa (3/4/21) 9, Southern Indiana (1/9/20)

None 2, Doane (12/17/20) 4, at William Jewell (2/17/18)

None 1, at Ohio State (12/30/20) 4, Truman State (2/15/20)

None 1, at Wisconsin (12/21/20) 4, vs. Truman State (3/7/20)

None 26, Doane (12/17/20) 44, at Illinois-Springfield (2/1/20)

NOTING TREVOR LAKES

- Is in his second season at Nebraska after transferring from Division II University of Indianapolis
- Has seen limited time in Nebraska's first two games

• Was originally slated to redshirt in 2020-21, but was ruled eligible on Dec. 17, 2020, and played in 14 games, averaging 3.2 points and 1.1 rebounds per game

• Saw more time after the departure of Teddy Allen, averaging 4.8 ppg in his final four games, including six points at No. 5 lowa and five points at Northwestern and against Penn State at the Big Ten Tournament

• Established season highs in points (12), rebounds (six), assists (two) and minutes (26) against Doane, when he hit 4-of-5 shots from 3-point range

• Averaged 15.7 points and 6.2 rebounds per game last season while leading his conference in 3-pointers per game (3.4/gm) for the second straight year, helping Indianapolis to a 24-6 record and a No. 1 seed in the 2020 NCAA Division II Regional Tournament

• Collected All-GLVC honors as a sophomore in 2018-19, as he led the team in scoring at 14.1 ppg, while pulling down 5.5 rebounds per contest. Lakes paced the conference with 3.5 3-pointers per game and shot 39.7 percent from 3-point range, while ranking among conference leaders in scoring (11th) and rebounding (12th)

• Played at Lebanon High School, averaging 22.5 points, 6.7 rebounds and 1.5 blocks per game as a senior en route to earning IBCA Honorable Mention All-State honors

#23 - KEON EDWARDS | FR. | G | 6-7 | 204 | HOUSTON, TEXAS



CADEED STATS

	КЭ		3																						
					Tota	al								Reb	ounds										
Year	GP	GS	Min	Avg	FG	FGA	Pct	3FG	3FGA	Pct	FT	FTA	Pct	Off	Def	Tot	Avg	PF	FO	Ast	TO	Blk	Stl	Pts	Avg
2020-21*	5	0	39	7.8	3	9	.333	1	3	.333	2	2	1.000	2	2	4	0.8	5	0	0	1	0	0	9	1.8
2021-22	1	0	6	6.0	0	0	.000	0	0	.000	0	0	.000	1	0	1	1.0	2	0	0	0	0	0	0	0.0
2021-22	2	0	8	4.0	0	1	.000	0	1	.000	0	0	.000	1	0	1	0.5	4	0	0	0	0	0	0	0.0
TOTAL	2	0	8	4.0	0	1	.000	0	1	.000	0	0	.000	1	0	1	0.5	4	0	0	0	0	0	0	0.0
All*	7	0	47	6.7	3	10	.300	1	4	.250	2	2	1.000	3	2	5	0.7	9	0	0	1	0	0	9	1.3
*-Statistic	s fror	n DePa	aul																						

MISC. STATS

Category	2021-22	Career
Double-Figure Scoring	0	0
Double-Figure Rebounding	0	0
Double-Figure Assists	0	0
Double-Doubles	0	0
Led NU in Scoring	0	0
Led NU in Rebounding	0	0
Led NU in Assists	0	0
20+ Point Games	0	0
30+ Point Games	0	0

2021-22 GAME-BY-GAME TOTALS

				TOT	AL		3-	PTS					RI	BOUND	DS									
Opponent	Date	GS	Min	FG	FGA	Pct	3FG	FGA	Pct	FT	FTA	Pct	0	f Def	Tot	Avg	PF	FO	Α	TO	Blk	Stl	Pts	Avg
W. Illinois	11/9/21	0	6	0	0	.000	0	0	.000	0	0	.000	1	0	1	1.0	2	0	0	0	0	0	0	0.0
Sam Houston	11/12/21		2	0	1	.000	0	1	.000	0	0	.000	0	0	0	0.5	2	0	0	0	0	0	0	0.0
Totals		0	8	0	1	.000	0	1	.000	0	0	.000	1	0	1	0.5	4	0	0	0	0	0	0	0.0

SEASON/NEB/CAREER HIGHS

Points	
Season:	None
College Career:	3, at Creighton (2/24/21)
Rebounds	
Season:	1, Western Illinois (11/9/21)
College Career:	2, at Creighton (2/24/21)
Field Goals	
Season:	None
College Career:	1, Three times (last, 2/24/21)
3-Point Field Goals	
Season:	None
College Career:	1, at Creighton (2/24/21)
Free Throws	
Season:	None
College Career:	2, vs. UConn (3/11/21)
Free Throw Attempts	
Season:	None
College Career:	2, vs. UConn (3/11/21)
Assists	
Season:	None
College Career:	Same
Steals	
Season:	None
College Career:	Same
Blocks	
Season:	None
College Career:	Same
Minutes Played	
Season:	6, Western Illinois (11/9/21)
College Career:	14, Two times (last, 3/11/21)
	,

NOTING KEON EDWARDS

• Second-year player who provides the Huskers with size, shooting and athleticism from the wing and has added 20 pounds since getting on to campus in June

• Played just two minutes against Sam Houston

• Grabbed an offensive rebound in his minutes of work off the bench against Western Illinois

• Reclassified in December of 2021 and played at DePaul the second semester, totaled nine points and four rebounds in 39 minutes for the Blue Demons

• Played in 14 minutes against UConn in the Big East Tournament and set season bests with three points and two rebounds at Creighton

• Was No. 41 by ESPN.com in the 2021 class before reclassifying, as he was the No. 8 small forward in the class

• Played at Hillcrest (Ariz.) Prep in 2019-20, averaging 14.3 points, 5.5 rebounds, 2.6 assists, 2.4 steals and 1.9 blocks per game while shooting 43 percent from beyond the arc

• Participated in a pair of USA Basketball Men's Junior National Team minicamps in July and October of 2019

#30 - KEISEI TOMINAGA | SO. | G | 6-2 | 178 | MORIYAMA NAGOYA AICHI, JAPAN



	ER S	TAT	S																						
					Tota	al								Reb	ounds										
Year	GP	GS	Min	Avg	FG	FGA	Pct	3FG	3FGA	Pct	FT	FTA	Pct	Off	Def	Tot	Avg	PF	FO	Ast	TO	Blk	Stl	Pts	Avg
2021-22	2	0	28	14.0	1	7	.143	1	7	.143	0	0	.000	1	2	3	1.5	0	0	0	0	0	3	3	1.5
TOTAL	2	0	28	14.0	1	7	.143	1	7	.143	0	0	.000	1	2	3	1.5	0	0	0	0	0	3	3	1.5

MISC. STATS

Category	2021-22	Career
Double-Figure Scoring	0	0
Double-Figure Rebounding	0	0
Double-Figure Assists	0	0
Double-Doubles	0	0
Led NU in Scoring	0	0
Led NU in Rebounding	0	0
Led NU in Assists	0	0
20+ Point Games	0	0
30+ Point Games	0	0

		W. Illinois 11/9/21 18 1 5 .200 1 5 .200 0 0 .000 0 1 1 1.0 0 0 0 0 0 3 3 3 5 Sam Houston 11/12/21 10 0 2 .000 0 2 .000 0 0 .000 1 1 2 1.5 0 0 0 0 0 0 0 0 0 0																								
2	Career					тот	AL		3-	PTS					REI	BOUND	S									
	0	Opponent		GS	Min	FG	FGA	Pct	3FG	FGA	Pct	FT	FTA	Pct	Off	Def	Tot	Avg	PF	FO	Α	TO	Blk	Stl	Pts	Avg
	0	W. Illinois	11/9/21		18	1	5	.200	1	5	.200	0	0	.000	0	1	1	1.0	0	0	0	0	0	3	3	3.0
	0	Sam Houston	11/12/21		10	0	2	.000	0	2	.000	0	0	.000	1	1	2	1.5	0	0	0	0	0	0	0	1.5
	0	Totals		0	28	1	7	.143	1	7	.143	0	0	.000	1	2	3	1.5	0	0	0	0	0	3	3	1.5
	0																									
	0																									
	0																									
	0																									

SEASON/NEB/CAREER HI	CHE
I SEASUN/NED/CAREER HI	

Points	
Season:	3, Western Illinois (11/9/21)
Rebounds	
Season:	2, Sam Houston (11/12/21)
Field Goals	
Season:	1, Western Illinois (11/9/21)
3-Point Field Goals	
Season:	1, Western Illinois (11/9/21)
Free Throws	
Season:	None
Free Throw Attempts	
Season:	None
Assists	
Season:	None
Steals	2 Minstern III:n die (44 /0/24)
Season:	3, Western Illinois (11/9/21)
Blocks	News
Season:	None
Minutes Played	
Season:	18, Western Illinois (11/9/21)

NOTING KEISEI TOMINAGA

- Junior college transfer who has become a fan favorite with his shooting ability and love of basketball
- Grabbed two rebounds in 10 minutes in the win over Sam Houston
- Came off the bench in the opener and had three points and a team-high three steals in 18 minutes of work

• Represented Japan in 3x3 Basketball in the 2020 Tokyo Olympics, finishing third in scoring (6.9 ppg), fourth in 1-point shooting (74 percent) and seventh in 3-point shooting (36 percent) in helping Japan to the medal round

• Spent two seasons at Ranger (Texas) College, helping the program to a 22-4 record and a NJCAA National Tournament semifinals appearance in 2021, and 50 wins in two seasons at the school

• Connected on 198 3-pointers in the last two years, hitting at a 48 percent clip in that span

• Earned second-team NJCAA All-America honors, averaging 16.3 points per game on 51 percent shooting, ranking ninth in 3-pointer per game (3.4/gm) and 19th in 3-point percentage (48.7)


• Led Ranger to the semifinals of the 2021 NJCAA Tournament, averaging 20.3 points, 3.5 rebounds and 2.5 assists per game and earning a spot on the all-tournament team

• Had a 39-point effort, including a school-record 11 3-pointers in 2020-21

• Earned first-team all-conference recognition in 2019-20, averaging 16.8 ppg on 55 percent shooting, including 48 percent from 3-point range, as Ranger went 28-3 before the pandemic ended the season

• His father, Hiroyuki, was a center on the Japan national team and played in the 1998 FIBA World Championship and played professionally in Japan for a decade

#32 - WILHELM BREIDENBACH | FR. | F | 6-10 | 227 | RANCHO SANTA MARGARITA, CALIF.



	-R 3		3																						
					Tota	al								Reb	ounds										
Year	GP	GS	Min	Avg	FG	FGA	Pct	3FG	3FGA	Pct	FT	FTA	Pct	Off	Def	Tot	Avg	PF	FO	Ast	TO	Blk	Stl	Pts	Avg
2021-22	2	0	28	14.0	1	6	.167	0	3	.000	1	1	1.000	1	2	3	1.5	9	1	0	2	2	2	3	1.5
TOTAL	2	0	28	14.0	1	6	.167	0	3	.000	1	1	1.000	1	2	3	1.5	9	1	0	2	2	2	3	1.5

MISC. STATS

Category	2021-22	Career
Double-Figure Scoring	0	0
Double-Figure Rebounding	0	0
Double-Figure Assists	0	0
Double-Doubles	0	0
Led NU in Scoring	0	0
Led NU in Rebounding	0	0
Led NU in Assists	0	0
20+ Point Games	0	0
30+ Point Games	0	0

	2021-22 GA	ME-BA	-G	AM	E		ALS																		
reer	TOTAL 3-PTS											REB	OUND	S											
n	Opponent	Date	GS	Min	FG	FGA	Pct	3FG	FGA	Pct	FT	FTA	Pct	Off	Def	Tot	Avg	PF	FO	Α	TO	Blk	Stl	Pts	Avg
0	W. Illinois	11/9/21		11	0	3	.000	0	2	.000	0	0	.000	0	0	0	0.0	4	0	0	1	1	1	0	0.0
0	Sam Houston	11/12/21		17	1	3	.333	0	1	.000	1	1	1.000	1	2	3	1.5	5	1	0	1	1	1	3	1.5
)	Totals		0	28	1	6	.167	0	3	.000	1	1	1.000	1	2	3	1.5	9	1	0	2	2	2	3	1.5
D																									
0																									
•																									

SEASON/NEB/CAREER HIGHS

Points	
Season:	3, Sam Houston (11/12/21)
Rebounds	
Season:	3, Sam Houston (11/12/21)
Field Goals	
Season:	1, Sam Houston (11/12/21)
3-Point Field Goals	
Season:	None
Free Throws	
Season:	1, Sam Houston (11/12/21)
Free Throw Attempts	
Season:	1, Sam Houston (11/12/21)
Assists	
Season:	None
Steals	
Season:	1, Two times (last, 11/12/21)
Blocks	
Season:	1, Two times (last, 11/12/21)
Minutes Played	
Season:	17, Sam Houston (11/12/21)

NOTING WILHELM BREIDENBACH

- Top 100 recruit who brings a combination of size and skill along with a high basketball IQ
- Totaled three points, three boards, a block and steal in 17 minutes against Sam Houston
- A four-star prospect, he ranked No. 75 in the 2021 ESPN100 and was ranked No. 97 nationally in the 247Sports Composite, which combines all of the major recruiting services
- Was a four-year starter at Mater Dei High School and legendary Coach Gary McKnight, scoring nearly 1,300 points and more than 750 rebounds
- Starred in a frontcourt with three Division I signees, averaging 15.5 points, 7.0 rebounds and 2.8 assists per game in 21 contests before suffering a season-ending knee injury after Mater Dei was 24-0
- Averaged 11.9 points and 8.0 rebounds per game during his junior season, as Mater Dei went 25-8 and reached the CIF Open Division Regional semifinals
 - Played his AAU ball with Team Why Not on the EYBL circuit, helping the team to a runner-up finish in the 2019 Peach Jam
 Selected NU over Marquette, Michigan, Cal and Utah

#33 - OLEG KOJENETS | FR. | F | 7-0 | 223 | KAUNAS, LITHUANIA



CARE	ER S1	ΓΑΤ	S																						
					Tota	ıl								Reb	ounds										
Year	GP	GS	Min	Avg	FG	FGA	Pct	3FG	3FGA	Pct	FT	FTA	Pct	Off	Def	Tot	Avg	PF	FO	Ast	TO	Blk	Stl	Pts	Avg
2021-22	DNP																								

MISC. STATS

Category	2021-22	Career
Double-Figure Scoring	0	0
Double-Figure Rebounding	0	0
Double-Figure Assists	0	0
Double-Doubles	0	0
Led NU in Scoring	0	0
Led NU in Rebounding	0	0
Led NU in Assists	0	0
20+ Point Games	0	0
30+ Point Games	0	0

2021-22 GAME-BY-GAME TOTALS

				TOT	AL		3-PTS					REBOUND	IS									
Opponent	Date	GS	Min	FG	FGA	Pct	3FG FGA	Pct	FT	FTA	Pct	Off Def	Tot	Avg	PF	FO	Α	TO	Blk	Stl	Pts	A
V. Illinois	11/9/21		DNP																			
am Houston	11/12/21		DNP																			

SEASON	NEB/CARE	

Points	
Season:	None
Rebounds	
Season:	None
Field Goals	
Season:	None
3-Point Field Goals	
Season:	None
Free Throws	
Season:	None
Free Throw Attempts	
Season:	None
Assists	
Season:	None
Steals	
Season:	None
Blocks	
Season:	None
Minutes Played	
Season:	None

NOTING OLEG KOJENETS

- Seven-foot center who provides frontcourt depth and an evolving skill set
- Did not play in the season opening loss to Western Illinois

• Was a three-star recruit by both 247Sports and Rivals and was ranked in the top-100 nationally by 247Sports prior to his senior season. He was rated No. 208 nationally and the No. 26 center nationally, in the 2020-21 247Sports Composite

• Was limited to just nine games at Western Reserve Academy in Ohio because of COVID-19, but teamed with Wisconsin freshman Markus liver

• Played for Zalgiris Kaunas' U-18 team at the 2020 adidas Next Generation Tournament, averaging 6.8 points on 50 percent shooting and 4.0 rebounds per game

• Represented Lithuania at the 2019 FIBA U16 European Championships, averaging 9.1 points, 6.3 rebounds and 1.7 blocked shots per game while shooting 49 percent from the field

• Both parents played at UNC Wilmington, as his father (Aleh) was a 6-foot-11 center who played in 114 games and an NCAA Tournament appearance in 2000 before playing professionally overseas

• His mother (Jurgita), was a 6-foot-6 center who holds the school record with 10 blocked shots in a game and ranks in the top-five at UNCW for blocks in season (71, 1998-99) and career (122, 1997-2000).

#35 - EDUARDO ANDRE | FR. | F | 6-11 | 236 | LONDON, ENGLAND



CARE	ER 3	LAU	3																						
	Total													Reb	ounds										
Year	GP	GS	Min	Avg	FG	FGA	Pct	3FG	3FGA	Pct	FT	FTA	Pct	Off	Def	Tot	Avg	PF	FO	Ast	то	Blk	Stl	Pts	Avg
2020-21	20	0	176	8.8	22	34	.647	0	0	.000	9	20	.450	12	31	43	2.2	41	1	9	9	5	5	53	2.7
2021-22	1	0	15	15.0	3	4	.750	0	0	.000	5	6	.833	2	5	7	7.0	0	0	0	0	1	1	11	11.0
TOTAL	21	0	191	9.1	25	38	.658	0	0	.000	14	26	.538	14	36	50	2.4	41	1	9	9	6	6	64	3.0

MISC. STATS

Category	2021-22	Career
Double-Figure Scoring	1	1
Double-Figure Rebounding	0	0
Double-Figure Assists	0	0
Double-Doubles	0	0
Led NU in Scoring	0	0
Led NU in Rebounding	0	0
Led NU in Assists	0	0
20+ Point Games	0	0
30+ Point Games	0	0
Double-Figure Rebounding Double-Figure Assists Double-Doubles Led NU in Scoring Led NU in Rebounding Led NU in Assists 20+ Point Games	0 0 0 0 0	0 0 0 0

	2021-22 GA	AME-BY	- G	AM	E	IOT/	ALS																		
Career									PTS						OUND										
1	Opponent	Date	GS	Min	FG	FGA	Pct	3FC	G FGA	Pct	FT	FTA	Pct	Off	Def	Tot	Avg	PF	FO	Α	TO	Blk	Stl	Pts	Avg
1	W. Illinois	11/9/21		DNP																					
0	Sam Houston	11/12/21		15	3	4	.750	0	0	.000	5	6	.833	2	5	7	7.0	0	0	0	0	1	1	11	11.0
0	Totals		0	15	3	4	.750	0	0	.000	5	6	.833	2	5	7	7.0	0	0	0	0	1	1	11	11.0
0																									
0																									
0																									
0																									

SEASON/NEB/CAREER HIGHS

Points	
Season:	11, Sam Houston (11/12/21)
NEB Career:	Same
Rebounds	
Season:	7, Sam Houston (11/12/21)
NEB Career:	Same
Field Goals	
Season:	3, Sam Houston (11/12/21)
NEB Career:	4, Doane (12/17/20)
3-Point Field Goals	
Season:	None
NEB Career:	Same
Free Throws	
Season:	5, Sam Houston (11/12/21)
NEB Career:	Same
Free Throw Attempts	
Season:	6, Sam Houston (11/12/21)
NEB Career:	Same
Assists	
Season:	None
NEB Career:	2, Two times (last, 3/4/21)
Steals	
Season:	1, Sam Houston (11/12/21)
NEB Career:	2, at Maryland (2/16/21)
Blocks	
Season:	1, Sam Houston (11/12/21)
NEB Career:	2, Doane (12/17/20)
Minutes Played	
Season:	15, Sam Houston (11/12/21)

NFB Career

15, Four times (last, 11/12/21)

NOTING EDUARDO ANDRE

Second-year freshman who possesses size (6-foot-11) and wingspan (7-foot-5) while adding nearly 15 pounds from last season
 Put together one of his best games in the win over Sam Houston, setting career highs in points (11) and rebounds (seven) in 15 minutes, providing a spark off the bench

Appeared in 20 games as a true freshman, averaging 2.7 points on nearly 65 percent shooting and 2.2 rebounds per game
 Played more extensively in the final stretch of the year, averaging 4.7 ppg on 80 percent shooting and 2.8 rpg over his final six contests

• Played one of his best games of the 2020-21 season against Minnesota with seven points and six boards in 15 minutes

• Made his debut against Doane on Dec. 17, 2020, finishing with nine points on 4-of-4 shooting, four rebounds and two blocked shots after missing NU's first six games due to Big Ten protocols

• Three-star recruit who averaged 10.3 points, 9.8 rebounds and 3.9 blocked shots per game at AZ Compass Prep as a high school senior in 2019-20

• Moved to America prior to his sophomore season and spent two years at Woodrow Wilson High School in Dallas, averaging 12.3 points, 11.5 rebounds and 4.3 blocks per game and was named district defensive player of the year

Was a late bloomer to the sport, as he didn't start playing basketball competitively until he was 14 years old and grew up playing soccer
 Chose NU over offers from Illinois, Maryland and Texas A&M among others

#4 - JACKSON CRONIN | FR. | G | 6-1 | 187 | GREAT NECK, N.Y.



CAREE	ER ST	AT	S																						
					Tota	al								Rebo	ounds										
Year	GP	GS	Min	Avg	FG	FGA	Pct	3FG	3FGA	Pct	FT	FTA	Pct	Off	Def	Tot	Avg	PF	FO	Ast	TO	Blk	Stl	Pts	Avg
2021-22	DNP																								
TOTAL	DNP																								

NOTING SAM HOIBERG

- One of two walk-ons added this season, as Cronin earned first-team all-county honors after averaging 21.3 points, 8.0 rebounds and 6.1 assists per game at Great Neck North High School in 2020-21
 Was a four-year performer and two-time All-Nassau County selection, averaging more than 20 points per game as a junior and senior
- Played in the Maccabi Pan American games in 2019 for the U16 USA Team, earning a gold medal.
- Father (Steve) played collegiately at Tufts

#12 - SAM HOIBERG | FR. | G | 6-9 | 184 | LINCOLN, NEB



CARE	ER STAT	5		Tota	1								Rebo	ounds										
Year	GP GS	Min	Avg	FG	FGA	Pct	3FG	3FGA	Pct	FT	FTA	Pct	Off	Def	Tot	Avg	PF	FO	Ast	то	Blk	Stl	Pts	Avg
2021-22	DNP																							
TOTAL	DNP																							

NOTING SAM HOIBERG

• Walk-on who is in his first season at Nebraska after averaging 14.9 points, 4.2 rebounds and 3.8 assists at Lincoln Pius X High School in 2020-21

- Garnered honorable-mention all-state honors as a senior helping the school to an 18-4 mark and berth in the Class A (largest class) state tournament
- Was a two-year starter at Pius X, averaging 14.5 ppg, 4.5 rpg and 3.5 apg in his first season at the school after moving to Lincoln
- Is an accomplished golfer who helped Pius X to state runner-up honors in 2021

• Is the son of NU Head Coach Fred Hoiberg, who played collegiately at Iowa State and in the NBA for a decade, while his oldest brother Jack, spent four seasons at Michigan State before transferring to UT-Arlington for the 2021-22 campaign

#15 - CHRIS MCGRAW | SO. | G | 6-0 | 176 | COLUMBUS, OHIO

	CAREE	R S	TAT	S																						
						Tota	al								Reb	ounds										
12 6	Year	GP	GS	Min	Avg	FG	FGA	Pct	3FG	3FGA	Pct	FT	FTA	Pct	Off	Def	Tot	Avg	PF	FO	Ast	TO	Blk	Stl	Pts	Avg
S. Ina D	2018-19*	4	0	6	1.5	0	1	.000	0	0	.000	0	0	.000	0	0	0	0.0	0	0	2	0	0	0	0	0.0
	2019-20	DNF)																							
	2020-21	Sit-0	Dut																							
	2021-22	DNF)																							
	All	4	0	6	1.5	0	1	.000	0	0	.000	0	0	.000	0	0	0	0.0	0	0	2	0	0	0	0	0.0
	* Statistics	from	Ohio L	Iniversit	у																					
								NOT	ING	CH	RIS	MC	GR/	W												

• Walk-on who is in his second season at Nebraska after transferring from Division III Otterbein University, where he did not play last season because of injury

- Began his collegiate career at Ohio University in 2018-19, playing in four games and recording two assists in six minutes of action
- Was a teammate of Trey McGowens at Hargrave Military Academy in 2017-18, as the team went 33-4 and was ranked fourth nationally

#21 - JACE PIATKOWSKI | R-FR. | F | 6-3 | 177 | OMAHA, NEB.



					Tota	ıl								Rebo	ounds										
Year	GP	GS	Min	Avg	FG	FGA	Pct	3FG	3FGA	Pct	FT	FTA	Pct	Off	Def	Tot	Avg	PF	FO	Ast	то	Blk	Stl	Pts	Av
2020-21	10	0	18	1.8	1	1	1.000	1	1	1.000	1	2	.500	1	1	2	0.2	0	0	0	1	0	0	4	0
2021-22	DNP																								
TOTAL	10	0	18	1.8	1	1	1.000	1	1	1.000	1	2	.500	1	1	2	0.2	0	0	0	1	0	0	4	0

NOTING JACE PIATKOWSKI

• Third-year walk-on who played in 10 games in 2020-21, including seven times in Big Ten play

- Made his debut and hit a 3-pointer in a season-high four minutes against McNeese State
- Played at Elkhorn South, averaging 18.6 points and 3.3 rebounds per game as a senior, to earn honorable-mention all-state honors from the Omaha World-Herald
- His father (Eric) played at Nebraska from 1991-94 and spent 14 years in the NBA
- The elder Piatkowski ranks second in school history with 1,934 points and was a two-time All-Big Eight pick and 1994 Big Eight Tournament MVP

2021-22 BOXSCORES

WESTERN ILLINOIS 75, NEBRASKA 74

c	44						Wes	l Baski stern 121 Pinn Jebraska	III. a acle B	at N lank /	ebr vrena,	ask Linci	a				0	le la	Stand	to bunking	Game Atter	Time: 7:0 Duration: idance: 15
Vest	ern III 75		R	ecord: 1	-0												On	iciais:	Steve N	CJUNKIS	, Juni Pic	iyu, aculi a
				FG	3P	FT	Re	boun	ds	Fou	ıls .	ΤР	AS	то	ст	Blo	cks	+/-		Shooti	ng By P	eriod
NO.	Name		Min	M-A	M-A	M-A	OR	DR T	тот	PF	FD	11	AS	10	51	BS	BA	+ /-	1 st	FG%	13-38	34.2%
2	Tamell Pearso	on F	25:02	3-9	0-2	0-0	2	2	4	1	1	6	2	2	1	0	1	12		3PT%	3-15	20.09
25	Will Carius	F	32:43	4-15	2-8	1-3	3	3	6	5	2	11	1	3	0	0	0	-1		FT%	4-8	50%
44	Luka Barisic	F	19:37	5-11	2-6	0-0	2	7	9	2	1	12	1	2	1	0	0	1	~	FG%	17-39	43.69
15	Colton Sandag	ge G	17:54	3-9	1-6	0-0	1	2	3	5	0	7	3	1	0	0	0	5		3PT%	6-18	33.39
5	Trenton Massi	ner	32:49	8-16	4-8	1-3	0	8	8	5	4	21	1	4	0	0	0	-8		FT%	2-6	33.39
11	Jadrian Flores	3	15:36	1-2	0-1	0-1	2		6	4	2	2	2	1	2	0	1	-5		FG%	30-77	39.09
24	George Dixon		21:52	3-4	0-0	2-3	7	2	9	1	3	8	0	3	0	0	1	-9		3PT% FT%	9-33 6-14	27.39 42.99
22	KJ Lee		08:41	0-2	0-1	1-2	0	2	2	0	1	1	1	0	0	0	0	4		,.		
3	Cameron Burr	rell	20:58	3-8	0-0	1-2	5	3	8	1	4	7	0	1	2	1	0	10		Dead	Ball Rep	ounds:2,
13	Braden Lamar	r	04:48	0-1	0-1	0-0	0	0	0	1	0	0	0	0	1	0	0	-4				
Tear	n						1	1	2			0		1								
												75	11	18	7							
	als aska - 74		Re	30-77		6-14	23	34 3	57	25	18	/5		echr	· ·	1 Fou	3 Is: N	1 ONE				
lebra	aska - 74			ecord: 0	-1 3P	FT	Re	bour	nds	Fo	uls	75 TP		echr	· ·	Fou	ls: N ocks	· ·			ng By P	
NO.	aska - 74 Name		Min	FG M-A	-1 3P M-A	FT M-A	Re	bour DR	nds TOT	Fo PF	uls FD	ТР	T	echr TO	nical ST	Fou Blo BS	IS: N ocks BA	ONE +/-	1 st	FG%	11-33	33.39
NO.	aska - 74 Name Derrick Walke		Min 28:13	FG M-A 1-3	-1 3P M-A 0-1	FT M-A 2-2	Re OR 2	bour DR	nds TOT 8	Fo PF 2	uls FD 2	TP	T AS 0	TO 1	nical ST 0	Fou Blo BS	Is: N ocks BA 0	ONE +/- -5	1 st			33.39 18.29
NO. 13 0	aska - 74 Name Derrick Walke C.J. Wilcher	G	Min 28:13 32:12	FG M-A 1-3 2-4	-1 3P M-A 0-1 2-4	FT M-A 2-2 1-2	Re 0R 2 0	bour DR 6 3	nds TOT 8 3	Fo PF 2 3	uls FD 2 1	TP 4 7	AS 0	TO 1 3	nical ST 0	Fou Blo BS 1 0	Is: N BA 0 0	+/- -5 -6	1 st	FG% 3PT%	11-33 2-11	33.3% 18.2% 88.9%
NO. 13 0	Aska - 74 Name Derrick Walke C.J. Wilcher Alonzo Verge	G Jr. G	Min 28:13 32:12 34:28	FG M-A 1-3 2-4 9-20	-1 3P M-A 0-1 2-4 1-2	FT M-A 2-2 1-2 7-9	Re OR 2 0 2	bour DR 6 3 11	nds TOT 8 3 13	Fo PF 2 3 2	uls FD 2 1 5	TP 4 7 26	T AS 0 1 5	TO 1 3 3	st 0 0	Fou Blo BS 1 0 1	Is: N BA 0 1	+/- -5 -6 6	1 st 2 nd	FG% 3PT% FT%	11-33 2-11 8-9	33.39 18.29 88.99 46.29
NO. 13 1 1 2	aska - 74 Name Derrick Walke C.J. Wilcher Alonzo Verge Trey McGowei	G Jr. G ms G	Min 28:13 32:12 34:28 25:43	ecord: 0 FG M-A 1-3 2-4 9-20 3-6	-1 3P M-A 0-1 2-4 1-2 0-0	FT M-A 2-2 1-2 7-9 3-6	Re OR 2 0 2 1	bour DR 6 3 11 2	nds ror 8 3 13 3	Fo PF 2 3 2 3	uls FD 2 1 5 5	TP 4 7 26 9	T AS 0 1 5 0	TO 1 3 2	nical ST 0 0 0 3	Fou Blo BS 1 0 1 0	Is: N BA 0 1 0	+/- -5 -6 3	1 st 2 nd	FG% 3PT% FT% FG%	11-33 2-11 8-9 12-26	33.39 18.29 88.99 46.29 33.39
NO. 13 0 1 2 5	Aska - 74 Name Derrick Walke C.J. Wilcher Alonzo Verge Trey McGower Bryce McGow	G Jr. G Ins G Vens G	Min 28:13 32:12 34:28 25:43 39:21	ecord: 0 FG M-A 1-3 2-4 9-20 3-6 7-18	-1 3P M-A 0-1 2-4 1-2 0-0 1-6	FT M-A 2-2 1-2 7-9 3-6 10-12	Re OR 2 0 2 1 0	bour DR 6 3 11 2 6	nds TOT 8 3 13 3 6	Fo PF 2 3 2 3 1	FD 2 1 5 7	TP 4 7 26 9 25	T AS 0 1 5 0 0	TO 1 3 2 2	nical ST 0 0 0 3 1	Fou Blo BS 1 0 1 0 0	Is: N BA 0 1 0 0	+/- -5 -6 3 -6	1 st 2 nd GM	FG% 3PT% FT% FG% 3PT% FT% FG%	11-33 2-11 8-9 12-26 3-9 15-22 23-59	33.39 18.29 88.99 46.29 33.39 68.29 39.09
NO. 13 1 1 2 5 30	aska - 74 Name Derrick Walke C.J. Wilcher Alonzo Verge Trey McGowei	G Jr. G Ins G Vens G aga	Min 28:13 32:12 34:28 25:43	ecord: 0 FG M-A 1-3 2-4 9-20 3-6	-1 3P M-A 0-1 2-4 1-2 0-0	FT M-A 2-2 1-2 7-9 3-6	Re OR 2 0 2 1	bour DR 6 3 11 2	nds ror 8 3 13 3	Fo PF 2 3 2 3	uls FD 2 1 5 5	TP 4 7 26 9	T AS 0 1 5 0	TO 1 3 2	nical ST 0 0 0 3	Fou Blo BS 1 0 1 0	BA 0 1 0	+/- -5 -6 3	1 st 2 nd GM	FG% 3PT% FT% 3PT% FT% FG% 3PT%	11-33 2-11 8-9 12-26 3-9 15-22 23-59 5-20	33.39 18.29 88.99 46.29 33.39 68.29 39.09 25.09
NO. 13 0 1 2 5 30 32	Name Derrick Walke C.J. Wilcher Alonzo Verge Trey McGower Bryce McGow Keisei Tomina	G Jr. G Ins G Vens G aga Jenbach	Min 28:13 32:12 34:28 25:43 39:21 17:53	ecord: 0 FG M-A 1-3 2-4 9-20 3-6 7-18 1-5	-1 3P M-A 0-1 2-4 1-2 0-0 1-6 1-5	FT M-A 2-2 1-2 7-9 3-6 10-12 0-0	Re OR 2 0 2 1 0 0 0	bour DR 6 3 11 2 6 1	nds ror 8 3 13 3 6 1	Fo PF 2 3 2 3 1 0	uls FD 2 1 5 5 7 4	TP 4 7 26 9 25 3	T AS 0 1 5 0 0 0	TO 1 3 2 2 0	ST 0 0 3 1 3	Fou Blo BS 1 0 1 0 0 0	0 Cks BA 0 0 1 0 0 0 0 0	+/- -5 -6 3 -6 -1	1 st 2 nd GM	FG% 3PT% FT% 5G% 3PT% FT% 3PT% FT%	11-33 2-11 8-9 12-26 3-9 15-22 23-59 5-20 23-31	33.39 18.29 88.99 46.29 33.39 68.29 39.09 25.09 74.29
NO. 13 0 1 2 5 30 32 23	Name Derrick Walke C.J. Wilcher Alonzo Verge - Trey McGowe Bryce McGow Keisei Tomina Wilhelm Breid	G Jr. G Ins G Vens G aga Jenbach	Min 28:13 32:12 34:28 25:43 39:21 17:53 11:38	ecord: 0 FG M-A 1-3 2-4 9-20 3-6 7-18 1-5 0-3	-1 3P M-A 0-1 2-4 1-2 0-0 1-6 1-5 0-2	FT M-A 2-2 1-2 7-9 3-6 10-12 0-0 0-0	Re OR 2 0 2 1 0 0 0 0	bour DR 6 3 11 2 6 1 0	nds nor 8 3 13 3 6 1 0	Fo PF 2 3 2 3 1 0 4	FD 2 1 5 5 7 4 1	TP 4 7 26 9 25 3 0	T AS 0 1 5 0 0 0 0 0	TO 1 3 2 2 0 1	nical ST 0 0 0 3 1 3 1 3	Fou Blo BS 1 0 1 0 0 1 0	BA 0 0 1 0 0 0 0 0 0 0	ONE -5 -6 3 -6 -1 4	1 st 2 nd GM	FG% 3PT% FT% 5G% 3PT% FT% 3PT% FT%	11-33 2-11 8-9 12-26 3-9 15-22 23-59 5-20 23-31	33.39 18.29 88.99 46.29 33.39 68.29 39.09 25.09 74.29
NO. 13 0 1 2 5 30 32 23	Name Derrick Walke C.J. Wilcher Alonzo Verge - Trey McGowe Bryce McGow Keisei Tomina Wilhelm Breid Keon Edwards Trevor Lakes	G Jr. G Ins G Vens G aga Jenbach	Min 28:13 32:12 34:28 25:43 39:21 17:53 11:38 06:12	ecord: 0 FG M-A 1-3 2-4 9-20 3-6 7-18 1-5 0-3 0-0	-1 3P M-A 0-1 2-4 1-2 0-0 1-6 1-5 0-2 0-0	FT M-A 2-2 1-2 7-9 3-6 10-12 0-0 0-0 0-0 0-0	Re OR 2 1 0 0 0 1 1	bour DR 6 3 11 2 6 1 0 0	nds ror 8 3 13 3 6 1 0 1	Fo PF 2 3 2 3 1 0 4 2	uls FD 2 1 5 5 7 4 1 0	TP 4 7 26 9 25 3 0 0	T AS 0 1 5 0 0 0 0 0 0	TO 1 3 2 2 0 1 0	ST 0 0 3 1 3 1 0	Fou Blo BS 1 0 1 0 0 1 0 0	BA 0 0 1 0 0 0 0 0 0 0 0	ONE -5 -6 3 -6 -1 4 3	1 st 2 nd GM	FG% 3PT% FT% 5G% 3PT% FT% 3PT% FT%	11-33 2-11 8-9 12-26 3-9 15-22 23-59 5-20 23-31	33.39 18.29 88.99 46.29 33.39 68.29 39.09 25.09 74.29
NO. 13 0 1 2 5 30 32 23 14	Name Derrick Walke C.J. Wilcher Alonzo Verge. Trey McGowe Bryce McGow Keisei Tomina Wilhelm Breid Keon Edwards Trevor Lakes n	G Jr. G Ins G Vens G aga Jenbach	Min 28:13 32:12 34:28 25:43 39:21 17:53 11:38 06:12	ecord: 0 FG M-A 1-3 2-4 9-20 3-6 7-18 1-5 0-3 0-0 0-0	-1 3P M-A 0-1 2-4 1-2 0-0 1-6 1-5 0-2 0-0	FT M-A 2-2 1-2 7-9 3-6 10-12 0-0 0-0 0-0 0-0	Re or 2 1 0 0 0 0 1 0	bour DR 6 3 111 2 6 1 0 0 0 0 1	nds ror 8 3 13 3 6 1 0 1 0	Fo PF 2 3 2 3 1 0 4 2	uls FD 2 1 5 5 7 4 1 0 0	TP 4 7 26 9 25 3 0 0 0 0	T AS 0 1 5 0 0 0 0 0 0	echr 1 3 2 2 0 1 0 0 0	ST 0 0 3 1 3 1 0	Fou Blo BS 1 0 1 0 0 1 0 0	BA 0 0 1 0 0 0 0 0 0 0 0	ONE -5 -6 3 -6 -1 4 3	1 st 2 nd GM	FG% 3PT% FT% 5G% 3PT% FT% 3PT% FT%	11-33 2-11 8-9 12-26 3-9 15-22 23-59 5-20 23-31	33.39 18.29 88.99 46.29 33.39 68.29 39.09 25.09 74.29
NO. 13 0 1 2 5 30 32 23 14 Tear	Name Derrick Walke C.J. Wilcher Alonzo Verge. Trey McGowe Bryce McGow Keisei Tomina Wilhelm Breid Keon Edwards Trevor Lakes n	G Jr. G Ins G Vens G aga Jenbach	Min 28:13 32:12 34:28 25:43 39:21 17:53 11:38 06:12	ecord: 0 FG M-A 1-3 2-4 9-20 3-6 7-18 1-5 0-3 0-0 0-0	+1 3P M-A 0-1 2-4 1-2 0-0 1-6 1-5 0-2 0-0 0-0 0-0	FT M-A 2-2 1-2 7-9 3-6 10-12 0-0 0-0 0-0 0-0 0-0	Re OR 2 1 0 2 1 0 0 0 1 0 1 0	bour DR 6 3 111 2 6 1 0 0 0 0 1	nds ror 8 3 13 3 6 1 0 1 0 2	Fo PF 2 3 2 3 1 0 4 2 1	uls FD 2 1 5 5 7 4 1 0 0	TP 4 7 26 9 25 3 0 0 0 0 0	AS 0 1 5 0 0 0 0 0 0 0 0 0 0	TO 1 3 2 2 0 1 0 0 0 0 0 0	st 0 0 0 3 1 3 1 0 0 0 8	Blo Blo 1 0 1 0 0 1 0 0 0 3	Is: N BA 0 0 1 0 0 0 0 0 0 0 1 1	+/- -5 -6 6 3 -6 -1 4 3 -3 -1	1 st 2 nd GM	FG% 3PT% FT% 5G% 3PT% FT% 3PT% FT%	11-33 2-11 8-9 12-26 3-9 15-22 23-59 5-20 23-31	33.39 18.29 88.99 46.29 33.39 68.29 39.09 25.09 74.29
NO. 13 0 1 2 5 30 32 23 14 Tear	Name Derrick Walke C.J. Wilcher Alonzo Verge. Trey McGowe Bryce McGow Keisei Tomina Wilhelm Breid Keon Edwards Trevor Lakes n	G Jr. G Ins G Vens G aga Jenbach	Min 28:13 32:12 34:28 25:43 39:21 17:53 11:38 06:12 04:20	ecord: 0 FG M-A 1-3 2-4 9-20 3-6 7-18 1-5 0-3 0-0 0-0	-1 3P M-A 0-1 2-4 1-2 0-0 1-6 1-5 0-2 0-0 0-0 5-20	FT M-A 2-2 1-2 7-9 3-6 10-12 0-0 0-0 0-0 0-0 0-0 23-31	Re OR 2 0 2 1 0 0 0 1 0 1 7	bour DR 6 3 11 2 6 1 0 0 0 0 1 30	nds ror 8 3 13 3 6 1 0 1 0 2 37	Fo PF 2 3 2 3 1 0 4 2 1 18	uls FD 2 1 5 5 7 4 1 0 0 2 5 2 5 7 2 5 7 4 1 0 0 0	TP 4 7 26 9 25 3 0 0 0 0 0 74	AS 0 1 5 0 0 0 0 0 0 0 0 0 0 0 0 0 7	TO 1 3 2 2 0 1 0 0 0 1 2 2 0 1 1 0 0 1 2 2 0 1 1 2 2 0 1 1 2 2 0 1 1 2 2 0 1 1 0 0 0 1 0 0 0 1 0 0 0 0 0 0 0 0 0 0 0 0 0	ST 0 0 0 3 1 3 1 0 0 0 8 8	Fou Blo BS 1 0 1 0 0 0 1 0 0 0 1 0 0 5 Fou	Is: N BA 0 0 1 0 0 0 0 0 0 0 0 0 0 0 0 0 0 0 0	+/- -5 -6 -6 -1 4 3 -3 -1 ONE	1 st 2 nd GM	FG% 3PT% FT% 5G% 3PT% FT% 3PT% FT%	11-33 2-11 8-9 12-26 3-9 15-22 23-59 5-20 23-31	33.3% 18.2% 88.9% 46.2% 33.3% 68.2% 39.0% 25.0% 74.2%
NO. 13 0 1 2 5 30 32 23 14 Tear Tota	Name Derrick Walke C.J. Wilcher Alonzo Verge. Trey McGowe Bryce McGow Keisei Tomina Wilhelm Breid Keon Edwards Trevor Lakes n	G Jr. G Ins G vens G aga Jenbach s	Min 28:13 32:12 34:28 25:43 39:21 17:53 11:38 06:12 04:20	FG M-A 1-3 2-4 9-20 3-6 7-18 1-5 0-3 0-0 0-0 23-59 EB	-1 3P M-A 0-1 2-4 1-2 0-0 1-6 1-5 0-2 0-0 0-0 5-20 Pc	FT M-A 2-2 1-2 7-9 3-6 10-12 0-0 0-0 0-0 0-0 0-0	Re OR 2 1 0 0 0 1 0 1 0 1 7	20000000000000000000000000000000000000	nds ror 8 3 13 3 6 1 0 1 0 2	Fo PF 2 3 2 3 1 0 4 2 1	uls FD 2 1 5 7 4 1 0 0 2 5 7 2 5 7 4 1 0 0 2 5 8	TP 4 7 26 9 25 3 0 0 0 0 0 74	AS 0 1 5 0 0 0 0 0 0 0 0 0 0 0 0 0 7	TO 1 3 2 2 0 1 0 0 12 echr by F	ST 0 0 0 3 1 3 1 0 0 8 8 iical	Fou Blo BS 1 0 1 0 0 0 0 1 0 0 0 1 0 0 0 5 0 0 0 5 0 0 0 0	Is: N BA 0 0 1 0 0 0 0 0 0 0 1 Is: N corin	+/- -5 -6 6 3 -6 -1 4 3 -3 -3 ONE	1 st 2 nd GM	FG% 3PT% FT% 5G% 3PT% FT% 3PT% FT%	11-33 2-11 8-9 12-26 3-9 15-22 23-59 5-20 23-31	33.39 18.29 88.99 46.29 33.39 68.29 39.09 25.09 74.29
NO. 13 0 1 2 30 32 23 14 Tear Tota Bigg	aska - 74 Name Derrick Walke C.J. Wilcher Alonzo Verge Trey McGowe Bryce McGow Keisei Tomina Bryce McGow Keisei Tomina Wilhelm Breid Keon Edwards Trevor Lakes m as pest lead	G Jr. G vens G ga Jenbach s <u>WIU</u> 7 (1 st 13:57)	Min 28:13 32:12 34:28 25:43 39:21 17:53 11:38 06:12 04:20 NI 7 (1 ^s	ecord: 0 FG M-A 1-3 2-4 9-20 3-6 7-18 1-5 0-3 0-0 0-0 23-59 EB t ⁴ 6:54)	-1 3P M-A 0-1 2-4 1-2 0-0 1-6 1-5 0-2 0-0 0-0 5-20 Po Tu	FT M-A 2-2 1-2 7-9 3-6 10-12 0-0 0-0 0-0 0-0 0-0 23-31	Re OR 2 1 0 0 0 1 0 1 0 1 7	20000000000000000000000000000000000000	nds ror 8 3 13 3 6 1 0 1 0 2 37	Fo PF 2 3 2 3 1 0 4 2 1 18 NE	uls FD 2 1 5 5 7 4 1 0 0 0 25	TP 4 7 26 9 25 3 0 0 0 74	AS 0 1 5 0 0 0 0 0 0 0 0 0 0 0 0 0 0 0 0 0	TO 1 3 2 2 0 1 0 0 12 echr by P 1st	ST 0 0 0 0 3 1 3 1 0 0 8 mical Perio	Fou Blo BS 1 0 1 0 0 1 0 0 1 0 0 1 0 0 1 0 0 5 0 Fou Blo BS 1 0 0 1 0 0 5 7 7 8 8 7 8 7 8 7 8 7 8 7 8 7 8 7 8 7	Is: N BA 0 0 1 0 0 0 0 0 0 0 0 1 Is: N corin TOT	+/- -5 -6 6 3 -6 -1 4 3 -3 -3 ONE	1 st 2 nd GM	FG% 3PT% FT% 5G% 3PT% FT% 3PT% FT%	11-33 2-11 8-9 12-26 3-9 15-22 23-59 5-20 23-31	33.39 18.29 88.99 46.29 33.39 68.29 39.09 25.09 74.29
NO. 13 0 1 2 30 32 23 14 Tear Tota Bigg Bes	aska - 74 Name Derrick Walke C.J. Wilcher Alonzo Verge Trey McGowe Bryce McGow Keisei Tomina Bryce McGow Keisei Tomina Wilhelm Breid Keon Edwards Trevor Lakes m as pest lead	G Jr. G ins G aga lenbach s WIU 7 (1 st 13:57) 9 (2 nd 10:41)	Min 28:13 32:12 34:28 25:43 39:21 17:53 11:38 06:12 04:20 NI 7 (1 ^s	ecord: 0 FG M-A 1-3 2-4 9-20 3-6 7-18 1-5 0-3 0-0 0-0 23-59 EB t ⁴ 6:54)	-1 3P M-A 0-1 2-4 1-2 0-0 1-6 1-5 0-2 0-0 0-0 5-20 Pc Tu Pa	FT M-A 2-2 1-2 7-9 3-6 10-12 0-0 0-0 0-0 0-0 0-0 23-31 23-31	Re OR 2 0 2 1 0 0 1 0 1 7 com rs	b R 6 3 11 2 6 1 0 0 0 1 30	nds ror 8 3 13 3 6 1 0 1 0 2 37	Fo PF 2 3 2 3 1 0 4 2 1 1 8 8 8 8 8 8 8 8 8 8 8 8 8 8 8 8 8	uls FD 2 1 5 7 4 1 0 0 25 B	TP 4 7 26 9 25 3 0 0 0 74	AS 0 1 5 0 0 0 0 0 0 0 0 0 0 0 0 0 7	TO 1 3 2 2 0 1 0 0 12 echr by F	ST 0 0 0 3 1 3 1 0 0 8 8 iical	Fou Blo BS 1 0 1 0 0 1 0 0 1 0 0 1 0 0 1 0 0 5 0 Fou Blo BS 1 0 0 1 0 0 5 7 7 8 8 7 8 7 8 7 8 7 8 7 8 7 8 7 8 7	Is: N BA 0 0 1 0 0 0 0 0 0 0 0 0 0 0 0 0 0 0 0	+/- -5 -6 6 3 -6 -1 4 3 -3 -3 ONE	1 st 2 nd GM	FG% 3PT% FT% 5G% 3PT% FT% 3PT% FT%	11-33 2-11 8-9 12-26 3-9 15-22 23-59 5-20 23-31	33.39 18.29 88.99 46.29 33.39 68.29 39.09 25.09 74.29
NO. 13 0 1 2 5 30 32 23 14 Tear Tota Bigg Best Lead	Aska - 74 Name Derrick Walke C.J. Wilcher Alonzo Verge. Trey McGowe Bryce McGow Keisei Tomina Bryce McGow Keisei Tomina Wilhelm Breid Kson Edward Trevor Lakes n Is Jest lead t Scoring Run	G Jr. G ins G evens G aga Jenbach s 7 (1 st 13:57) 9 (2 nd 10:41) 1	Min 28:13 32:12 34:28 25:43 39:21 17:53 11:38 06:12 04:20 NI 7 (1 ^s 12 (1 ^s	ecord: 0 FG M-A 1-3 2-4 9-20 3-6 7-18 1-5 0-3 0-0 0-0 23-59 EB t ⁴ 6:54)	-1 3P M-A 0-1 2-4 1-2 0-0 1-6 1-5 0-2 0-0 0-0 5-20 5-20 5-20	FT M-A 2-2 1-2 7-9 3-6 10-12 0-0 0-0 0-0 0-0 23-31 ints fm rnove int	Re OR 2 0 2 1 0 0 1 0 1 7 om rs	b R 6 3 11 2 6 1 0 0 0 1 30	nds ror 8 3 13 3 6 1 0 1 0 2 37 MU 16 42	Fo PF 2 3 2 3 1 0 4 2 1 1 8 18 18 18	uls FD 2 1 5 5 7 4 1 0 0 25 B	TP 4 7 26 9 25 3 0 0 0 0 74 Per	AS 0 1 5 0 0 0 0 0 0 0 0 0 0 0 0 0 0 0 0 0	TO 1 3 2 2 0 1 0 0 12 echr by P 1st	ST 0 0 0 0 3 1 3 1 0 0 8 mical Perio	Fou Blo BS 1 0 1 0 0 1 0 0 1 0 0 1 0 0 1 0 0 5 0 Fou 8 5 7 7 8 7 8 7 8 7 8 7 8 7 8 7 8 7 8 7	Is: N BA 0 0 1 0 0 0 0 0 0 0 0 1 Is: N corin TOT	+/- -5 -6 6 3 -6 -1 4 3 -3 -3 ONE	1 st 2 nd GM	FG% 3PT% FT% 5G% 3PT% FT% 3PT% FT%	11-33 2-11 8-9 12-26 3-9 15-22 23-59 5-20 23-31	Veriod 33.3% 18.2% 88.9% 46.2% 33.3% 68.2% 39.0% 25.0% 74.2% ounds: 3,

VCAA					s	am	Basketb Houste Pinacle B Jebraska v	in at l lank Are	lebr 1a, Lin	rask ncoln,	a			a	ficials	: Tim S	tewart, B	Game Atte	Time: 7:3 Duration: ndance: 15
Sam Houston - 65		Re	ecord: 1	-1															
			FG	3P	FT		bounds	Fou	- IТ	PA	NS TO	ST		ocks	+/-			ng By F	
NO. Name		Min	M-A	M-A	M-A		DR TOT	PF I	-	_			BS	BA	-	151	FG% 3PT%	11-32	34.49
12 Tristan Ikpe	F		2-4	0-0	0-0	3	36	5			1 1	1	1	0	-9		3PT% FT%	7-17 3-4	41.29
1 Savion Flagg			12-22	5-10	2-6	3	8 11		5 3		2 6	1	0	2	-12	-14	FG%	13-32	40.6
3 Demarkus La			2-14	2-9	1-2	0	4 4	2			2 2	0	0	2	-13	2	3PT%	2-13	15.49
11 Javion May	G		3-5	0-1	2-2	2	1 3		1 8		1 0	0	0	0	-15		SP1%	2-13 5-12	41.7
24 Donte Power	rs G		1-7	1-4	0-0	2	3 5		2 3		1 2	0	0	1	6	~	IFG%	24-64	37.5
13 Jaden Ray		27:46	3-6	0-2	0-0	0	1 1		2 6		3 4	1	0	1	-9	Gin	3PT%	9-30	30.0
40 Kian Scroggi	ns	13:11	0-0	0-0	2-4	1	78	-	3 2		0 1	0	0	0	0		FT%	8-16	50.0
2 Jarren Cook		16:20	1-4	1-4	1-2	1	0 1		4		0 0	0	0	0	1	_			ounds: 2
10 Damon Niche		05:51	0-2	0-0	0-0	1	0 1	2			0 0	1	0	0	7		Deau	Dairiver	Jourius. 2
54 Kuba Karwov	vski	05:16	0-0	0-0	0-0	0	0 0	1) (0 1	0	0	0	-1				
Team						3	2 5		0	С	1								
Totals			24-64	9-30	8-16	16	29 45	30 1	56	i5 1	10 18	4	1	6	-9				
lebraska - 74		Re	ecord: 1	-1 3P	FT	Re	bounds	Fou	ls l		ical Fo	-	BI	n 2 nd		_	Shooti	ng By F	Period
		Min	FG M-A	3P M-A	M-A	OR	DR TO	PF	ls FD 1	ΓP	AS TO	o s	BI	ocks BA	+/-	1 st	FG%	9-28	32.1
NO. Name 11 Lat Mayen	F	Min 18:12	FG M-A 0-4	3P M-A 0-4	M-A 0-0	OR 0	DR TO	PF 0	Is FD 0	TP	AS TO 0 1	5 ST	Ble BS	DCKS BA	+/-	1 st	FG% 3PT%	9-28 2-13	32.1° 15.4°
NO. Name 11 Lat Mayen 13 Derrick Walk	er F	Min 18:12 19:39	FG M-A 0-4 2-2	3P M-A 0-4 0-0	M-A 0-0 3-4	0R 0 3	DR TO 0 0 5 8	0 4	Is FD 1 0 4	TP 0 7	AS TO 0 1 0 2	0 ST	Ble BS 0 2	DCKS BA 0 0	+/- 8 11	ľ	FG% 3PT% FT%	9-28 2-13 7-13	32.1 15.4 53.8
NO. Name 11 Lat Mayen 13 Derrick Walk 1 Alonzo Verge	er F	Min 18:12 19:39 30:26	FG M-A 0-4 2-2 4-16	3P M-A 0-4 0-0 0-4	M-A 0-0 3-4 5-8	0R 0 3 0	DR TO 0 0 5 8 1 1	0 4 1	Is FD 1 0 4 6	FP 0 7 13	AS TO 0 1 0 2 7 3	0 ST	Bl BS 0 2 0	0 BA 0 0 0	+/- 8 11 17	ľ	FG% 3PT% FT%	9-28 2-13 7-13 13-26	32.1 15.4 53.8 50.0
NO. Name 11 Lat Mayen 13 Derrick Walk 1 Alonzo Verge 2 Trey McGowe	er F e Jr. G ens G	Min 18:12 19:39 30:26 32:50	FG M-A 0-4 2-2 4-16 2-5	3P M-A 0-4 0-0 0-4 0-0	M-A 0-0 3-4 5-8 4-6	0R 0 3 0 0	DR TO 0 0 5 8 1 1 9 9	PF 0 4 1 2	IS FD 0 4 6	FP 0 7 13 8	AS TO 0 1 0 2 7 3 2 2	0 ST	Bl BS 0 2 0 1	0 BA 0 0 0 0 0	+/- 8 11 17 -1	ľ	FG% 3PT% FT% FG% 3PT%	9-28 2-13 7-13 13-26 2-9	32.1 15.4 53.8 50.0 22.2
NO. Name 11 Lat Mayen 13 Derrick Walk 1 Alonzo Verge 2 Trey McGow 5 Bryce McGow	er F e Jr. G ens G	Min 18:12 19:39 30:26 32:50 35:42	FG M-A 0-4 2-2 4-16 2-5 9-13	3P M-A 0-4 0-0 0-4 0-0 4-7	M-A 0-0 3-4 5-8 4-6 7-9	0R 0 3 0 0 1	DR TO 0 0 5 8 1 1 9 9 4 5	PF 0 4 1 2 2	Is FD 1 0 4 6 7 2	0 7 13 8 29	AS T 0 1 0 2 7 3 2 2 1 1	0 ST 0 1 4 0 0	Bl BS 0 2 0 1 1	00000000000000000000000000000000000000	+/- 8 11 17 -1 15	2 ^{ne}	FG% 3PT% FT% FG% 3PT% FT%	9-28 2-13 7-13 13-26 2-9 19-23	32.11 15.49 53.89 50.09 22.29 82.69
NO. Name 11 Lat Mayen 13 Derrick Walk 1 Alonzo Verge 2 Trey McGow 5 Bryce McGow 0 C.J. Wilcher	er F e Jr. G ens G wens G	Min 18:12 19:39 30:26 32:50 35:42 18:48	FG M-A 0-4 2-2 4-16 2-5 9-13 1-4	3P M-A 0-4 0-0 0-4 0-0 4-7 0-3	M-A 0-0 3-4 5-8 4-6 7-9 1-2	0 3 0 0 1 1	DR TO 0 0 5 8 1 1 9 9 4 5 3 4	PF 0 4 1 2 2 0	Is FD 0 4 6 7 1	0 7 13 8 29 3	AS TO 0 1 0 2 7 3 2 2 1 1 0 1	0 ST 0 1 4 0 0 1	Bl BS 0 2 0 1 1 1 0	0 BA 0 0 0 0 0 0 0 0 0	+/- 8 11 17 -1 15 -3	2 ^{ne}	FG% 3PT% FT% FG% 3PT% FT%	9-28 2-13 7-13 13-26 2-9 19-23 22-54	32.11 15.41 53.81 50.01 22.21 82.61 40.71
NO. Name 11 Lat Mayen 13 Derrick Walk 1 Alonzo Verge 2 Trey McGow 5 Bryce McGow 0 C.J. Wilcher 30 Keisei Tomin	er F e Jr. G ens G wens G aga	Min 18:12 19:39 30:26 32:50 35:42 18:48 10:08	FG M-A 0-4 2-2 4-16 2-5 9-13 1-4 0-2	3P M-A 0-4 0-0 0-4 0-0 4-7 0-3 0-2	M-A 0-0 3-4 5-8 4-6 7-9 1-2 0-0	0R 0 3 0 1 1 1 1	DR TO 0 0 5 8 1 1 9 9 4 5 3 4 1 2	PF 0 4 1 2 2 0 0	Is FD 0 4 6 7 1 0	0 7 13 8 29 3 0	AS TO 0 1 0 2 7 3 2 2 1 1 0 1 0 0	0 ST 0 1 4 0 0 1 0	Ble BS 0 2 0 1 1 1 0 0 0	000ks BA 0 0 0 0 0 0 0 0 0	+/- 8 11 17 -1 15 -3 -9	2 ^{ne}	FG% 3PT% FT% FG% 3PT% FT%	9-28 2-13 7-13 13-26 2-9 19-23	32.19 15.49 53.89 50.09 22.29 82.69 40.79 18.29
NO. Name 11 Lat Mayen 13 Derrick Walk 1 Alonzo Verge 2 Trey McGow 5 Bryce McGow 0 C.J. Wilcher 30 Keisei Tomin 32 Wilhelm Brei	er F b Jr. G ens G wens G aga denbach	Min 18:12 19:39 30:26 32:50 35:42 18:48 10:08 16:59	FG M-A 0-4 2-2 4-16 2-5 9-13 1-4 0-2 1-3	3P M-A 0-4 0-0 0-4 0-0 4-7 0-3 0-2 0-1	M-A 0-0 3-4 5-8 4-6 7-9 1-2 0-0 1-1	OR 0 3 0 1 1 1 1	DR TO 0 0 5 8 1 1 9 9 4 5 3 4 1 2 2 3	PF 0 4 1 2 2 0 0 5	IS 1 FD 1 0 4 6 7 2 1 0 2	FP 0 7 13 8 29 3 0 3	AS TO 0 1 0 2 7 3 2 2 1 1 0 1 0 0 0 1	0 ST 0 1 4 0 0 1 0 1 0 1	Ble BS 0 2 0 1 1 0 0 0 1 1	00000000000000000000000000000000000000	+/- 8 11 17 -1 15 -3 -9 3	2 ^{ne}	FG% 3PT% FT% FG% 3PT% FT% FG% 3PT% FT%	9-28 2-13 7-13 13-26 2-9 19-23 22-54 4-22 26-36	32.19 15.49 53.89 50.09 22.29 82.69 40.79 18.29 72.29
NO. Name 11 Lat Mayen 13 Derrick Walk 1 Alonzo Verge 2 Trey McGow 5 Bryce McGow 0 C.J. Wilcher 30 Keisei Tomin 32 Wilhelm Brei 23 Keon Edward	er F s Jr. G ens G wens G aga denbach ds	Min 18:12 19:39 30:26 32:50 35:42 18:48 10:08 16:59 02:16	FG M-A 0-4 2-2 4-16 2-5 9-13 1-4 0-2 1-3 0-1	3P M-A 0-4 0-0 0-4 0-0 4-7 0-3 0-2 0-1 0-1	M-A 0-0 3-4 5-8 4-6 7-9 1-2 0-0 1-1 0-0	OR 0 3 0 1 1 1 1 1 0	DR TO 0 0 5 8 1 1 9 9 4 5 3 4 1 2 2 3 0 0	PF 0 4 1 2 2 0 0 5 5 2	Is FD 0 4 6 7 2 1 0 2	FP 0 7 13 8 29 3 0 3 0 3 0	AS T (0 1 0 2 7 3 2 2 1 1 0 1 0 0 0 1 0 0 0 1 0 0 0 1 0 0 0 1 0 0 0 1 0 1	0 ST 0 1 4 0 0 1 0 1 0 1 0	Blo BS 0 2 0 1 1 1 0 0 1 0 0 1	000ks BA 0 0 0 0 0 0 0 0 0 0 0 0 0	+/- 8 11 17 -1 15 -3 -9 3 -2	2 ^{ne}	FG% 3PT% FT% FG% 3PT% FT% FG% 3PT% FT%	9-28 2-13 7-13 13-26 2-9 19-23 22-54 4-22 26-36	32.19 15.49 53.89 50.09 22.29 82.69 40.79 18.29 72.29
NO. Name 11 Lat Mayen 13 Derrick Walk 1 Alonzo Verge 2 Trey McGow 5 Bryce McGow 0 C.J. Wilcher 30 Keisei Tomin 32 Wilhelm Brei	er F s Jr. G ens G wens G aga denbach ds	Min 18:12 19:39 30:26 32:50 35:42 18:48 10:08 16:59	FG M-A 0-4 2-2 4-16 2-5 9-13 1-4 0-2 1-3	3P M-A 0-4 0-0 0-4 0-0 4-7 0-3 0-2 0-1	M-A 0-0 3-4 5-8 4-6 7-9 1-2 0-0 1-1	OR 0 3 0 1 1 1 1 1 0 2	DR TO 0 0 5 8 1 1 9 9 4 5 3 4 1 2 3 0 0 0 5 7	PF 0 4 1 2 2 0 0 5	Is FD 1 FD 4 6 7 2 1 0 2 0 4	TP / 0 7 113 8 29 3 0 3 0 3 0 111	AS T (0 1 0 2 7 3 2 2 1 1 0 1 0 1 0 0 0 1 0 0 0 0 0 0	0 ST 0 1 4 0 0 1 0 1 0 1	Ble BS 0 2 0 1 1 0 0 0 1 1	00000000000000000000000000000000000000	+/- 8 11 17 -1 15 -3 -9 3	2 ^{ne}	FG% 3PT% FT% FG% 3PT% FT% FG% 3PT% FT%	9-28 2-13 7-13 13-26 2-9 19-23 22-54 4-22 26-36	32.1 15.4 53.8 50.0 22.2 82.6 40.7 18.2 72.2
NO. Name 11 Lat Mayen 13 Derrick Walk 1 Alonzo Verge 2 Trey McGow 5 Bryce McGoo 0 C.J. Wilcher 30 Keisel Tomin 32 Wilhelm Brei 33 Eduardo And Team	er F s Jr. G ens G wens G aga denbach ds	Min 18:12 19:39 30:26 32:50 35:42 18:48 10:08 16:59 02:16	FG M-A 0-4 2-2 4-16 2-5 9-13 1-4 0-2 1-3 0-1 3-4	3P M-A 0-4 0-0 0-4 0-0 4-7 0-3 0-2 0-1 0-1 0-0	M-A 0-0 3-4 5-8 4-6 7-9 1-2 0-0 1-1 0-0 5-6	OR 0 3 0 1 1 1 1 1 0 2 1	DR TO 0 0 5 8 1 1 9 9 4 5 3 4 1 2 3 0 0 0 5 7 0 1	PF 0 4 1 2 2 0 0 5 2 0	Is FD 0 4 6 7 2 0 2 0 4 4	TP 0 7 13 8 29 3 0 3 0 3 0 11 0	AS TO 0 1 0 2 7 3 2 2 1 1 0 1 0 1 0 0 0 1 0 0 0 1 0 0 0 1 0 0 0 1 0 0 0 1 0 0 0 1 0 1	0 ST 0 1 4 0 0 1 0 1 0 1 0 1	Bl BS 0 2 0 1 1 0 0 1 1 0 0 1 1 0 1 1 0 1 1 0 1 1 0 0 1 1 1 0 0 1 1 1 0 0 1 1 1 0 0 1 1 1 0 0 1 1 1 0 0 1 1 1 0 0 1 1 0 0 1 1 0 0 1 1 0 0 1 1 0 0 1 1 0 0 1 1 0 0 1 1 0 0 0 1 1 0 0 0 1 1 0 0 0 1 1 0 0 0 0 0 1 1 0 0 0 0 0 0 1 1 0 0 0 0 0 0 0 0 0 0 0 0 0	0 BA 0 0 0 0 0 0 0 0 0 0 0 1	+/- 8 11 17 -1 15 -3 -9 3 -2 6	2 ^{ne}	FG% 3PT% FT% FG% 3PT% FT% FG% 3PT% FT%	9-28 2-13 7-13 13-26 2-9 19-23 22-54 4-22 26-36	32.19 15.49 53.89 50.09 22.29 82.69 40.79 18.29 72.29
NO. Name 11 Lat Mayen 13 Derrick Walk 1 Alonzo Verge 2 Trey McGow 5 Bryce McGov 0 C.J. Wilcher 30 Keisei Tomin 32 Wilhelm Brei 33 Keon Edward 35 Eduardo And	er F s Jr. G ens G wens G aga denbach ds	Min 18:12 19:39 30:26 32:50 35:42 18:48 10:08 16:59 02:16	FG M-A 0-4 2-2 4-16 2-5 9-13 1-4 0-2 1-3 0-1	3P M-A 0-4 0-0 0-4 0-0 4-7 0-3 0-2 0-1 0-1 0-0	M-A 0-0 3-4 5-8 4-6 7-9 1-2 0-0 1-1 0-0	OR 0 3 0 1 1 1 1 1 0 2 1	DR TO 0 0 5 8 1 1 9 9 4 5 3 4 1 2 3 0 0 0 5 7	PF 0 4 1 2 2 0 0 5 2 0 0 5 2 0 0 16	Is FD 0 4 6 7 2 0 2 0 4 2 0 30 1	TP / 0 7 13 8 29 3 0 3 0 11 0 74	AS TO 0 1 0 2 7 3 2 2 1 1 0 1 0 0 0 0 0 0 0 0 10 1 10	D S ¹ 0 1 4 0 0 0 1 1 0 1 1 0 1	BI BS 0 2 0 1 1 1 0 0 1 0 1 0 1 6	BA 0 0 0 0 0 0 0 0 0 0 1	+/- 8 11 17 -1 15 -3 -9 3 -2 6 9	2 ^{ne}	FG% 3PT% FT% FG% 3PT% FT% FG% 3PT% FT%	9-28 2-13 7-13 13-26 2-9 19-23 22-54 4-22 26-36	32.19 15.49 53.89 50.09 22.29 82.69 40.79 18.29 72.29
13 Derrick Walk 1 Alonzo Verge 2 Trey McGow 5 Bryce McGov 0 C.J. Wilcher 30 Keisei Tomin 32 Wilhelm Brei 23 Keon Edward 35 Eduardo And Team	er F s Jr. G ens G wens G aga denbach is re	Min 18:12 19:39 30:26 32:50 35:42 18:48 10:08 16:59 02:16 15:00	FG M-A 0-4 2-2 4-16 2-5 9-13 1-4 0-2 1-3 0-1 3-4 22-54	3P M-A 0-4 0-0 0-4 0-0 4-7 0-3 0-2 0-1 0-1 0-0	M-A 0-0 3-4 5-8 4-6 7-9 1-2 0-0 1-1 0-0 5-6	OR 0 3 0 1 1 1 1 1 0 2 1	DR TO 0 0 5 8 1 1 9 9 4 5 3 4 1 2 3 0 0 0 5 7 0 1	PF 0 4 1 2 2 0 0 5 2 0 0 5 2 0 0 16	Is FD 0 4 6 7 2 0 2 0 4 2 0 30 1	TP / 0 7 13 8 29 3 0 3 0 11 0 74	AS TO 0 1 0 2 7 3 2 2 1 1 0 1 0 1 0 0 0 1 0 0 0 1 0 0 0 1 0 0 0 1 0 0 0 1 0 0 0 1 0 1	D S ¹ 0 1 4 0 0 0 1 1 0 1 1 0 1	BI BS 0 2 0 1 1 1 0 0 1 0 1 0 1 6	BA 0 0 0 0 0 0 0 0 0 0 1	+/- 8 11 17 -1 15 -3 -9 3 -2 6 9	2 ^{ne}	FG% 3PT% FT% FG% 3PT% FT% FG% 3PT% FT%	9-28 2-13 7-13 13-26 2-9 19-23 22-54 4-22 26-36	32.19 15.49 53.89 50.09 22.29 82.69 40.79 18.29 72.29
NO. Name 11 Lat Mayen 13 Derrick Walk 1 Alorzo Verge 2 Trey McGow 5 Bryce McGoo 0 C.J. Wilcher 0 C.J. Wilcher 32 Keisel Tomin 32 Wilhelm Brei 33 Keon Edward 35 Eduardo And Team Totals	er F Jr. G ens G wens G aga denbach ds re SHSU	Min 18:12 19:39 30:26 32:50 35:42 18:48 10:08 16:59 02:16 15:00 NE	FG M-A 0-4 2-2 4-16 2-5 9-13 1-4 0-2 1-3 0-1 3-4 22-54 B	3P M-A 0-4 0-0 0-4 0-0 4-7 0-3 0-2 0-1 0-1 0-0 4-22	M-A 0-0 3-4 5-8 4-6 7-9 1-2 0-0 1-1 0-0 5-6	0R 0 3 0 0 1 1 1 1 1 1 2 1 1 0 2 1	DR TO 0 0 5 8 1 1 9 9 4 5 3 4 1 2 2 3 0 0 5 7 0 1 30 40	PF 0 4 1 2 2 0 0 5 2 0 0 5 2 0 0 16	Is FD 1 0 4 6 7 7 2 1 0 2 0 4 4 7 80 7 1 0 1 0 2 0 0 4 4 7 0 1 0 1 0 1 0 1 0 1 0 1 0 1 0 1 0 1 0 1	TP J 0 7 13 8 29 3 0 3 0 11 0 74	AS TO 0 1 0 2 7 3 2 2 1 1 0 1 0 0 0 0 0 0 0 0 10 1 10	0 S 0 1 4 0 0 1 0 0 1 0 1 0 1 1 0 1 1 0 0 1 1 0 0 0 1 1 0 0 0 0 0 1 1 4 0 0 0 0 0 0 0 0 0 0 0 0 0	Bill BS 0 2 0 1 1 0 0 1 0 1 0 1 0 1 0 0 1 0 0 1 0 0 8 8 8 9 9 9 9 9 9 9 9 9 9 9 9 9 9 9	000ks BA 0 0 0 0 0 0 0 0 0 1 1 2 nd 1	+/- 8 11 17 -1 15 -3 -9 3 -2 6 9 9 9:27	2 ^{ne}	FG% 3PT% FT% FG% 3PT% FT% FG% 3PT% FT%	9-28 2-13 7-13 13-26 2-9 19-23 22-54 4-22 26-36	32.19 15.49 53.89 50.09 22.29 82.69 40.79 18.29 72.29
NO. Name 11 Lat Mayen 13 Derrick Walk 1 Alonzo Verge 2 Trey McGow 5 Bryce McGoo 0 C.J. Wilcher 30 Keisel Tomin 30 Keisel Tomin 35 Eduardo And Team Totals Biggest lead	er F Jr. G ens G wens G aga denbach is re SHSU 10 (1 st 7:22)	Min 18:12 19:39 30:26 32:50 35:42 18:48 10:08 16:59 02:16 15:00 NE 11 (2 ^{nc}	FG M-A 0-4 2-2 4-16 2-5 9-13 1-4 0-2 1-3 0-1 3-4 22-54 22-54 B d 0:35)	3P M-A 0-4 0-0 0-4 0-0 4-7 0-3 0-2 0-1 0-1 0-1 0-0 4-22 4-22	M-A 0-0 3-4 5-8 4-6 7-9 1-2 0-0 1-1 0-0 5-6 26-36	0R 0 3 0 1 1 1 1 1 0 2 1 1 0 2 1 1 0 0 0 1 1 1 0 2 1 1 0 0 0 0	DR TO 0 0 5 8 1 1 9 9 4 5 3 4 1 2 2 3 0 0 5 7 0 1 30 40	PF 0 4 1 2 2 0 0 5 2 0 5 2 0 16 Tect	Is FD 1 0 4 6 7 7 2 1 0 2 0 4 4 7 80 7 1 0 1 0 2 0 0 4 4 7 0 1 0 1 0 1 0 1 0 1 0 1 0 1 0 1 0 1 0 1	TP J 0 7 13 8 29 3 0 3 0 11 0 74	AS T (0 1 0 2 7 3 2 2 1 1 0 1 0 0 0 0 0 0 0 0 0 0 0 0	0 S ¹ 0 1 4 0 0 1 1 0 1 0 1 0 1 0 1 0 1 0 1 0 0 1 1 0 0 1 1 0 0 0 0 0 0 0 0 0 0 0 0 0	Bill BS 0 2 0 1 1 0 0 1 0 1 0 1 0 1 0 0 1 0 0 1 0 0 8 8 8 9 9 9 9 9 9 9 9 9 9 9 9 9 9 9	000ks BA 0 0 0 0 0 0 0 0 0 1 1 2 nd 1	+/- 8 11 17 -1 15 -3 -9 3 -2 6 9 9 9 9 9	2 ^{ne}	FG% 3PT% FT% FG% 3PT% FT% FG% 3PT% FT%	9-28 2-13 7-13 13-26 2-9 19-23 22-54 4-22 26-36	32.19 15.49 53.89 50.09 22.29 82.69 40.79 18.29 72.29
NO. Name 11 Lat Mayen 13 Derrick Walk 1 Alonzo Verge 2 Tray McGow 5 Bryce McGo 0 C.J. Wilcher 30 Keisel Tomin 32 Wilhelm Brei 35 Eduardo And Team Totals Biggest lead Best Scoring Run	er F Jr. G ens G aga denbach is re SHSU 10 (1 st 7:22) 9 (1 st 8:28)	Min 18:12 19:39 30:26 32:50 35:42 18:48 10:08 16:59 02:16 15:00 NE 11 (2 nc 9 (2 nd	FG M-A 0-4 2-2 4-16 2-5 9-13 1-4 0-2 1-3 0-1 3-4 22-54 22-54 B d 0:35)	3P M-A 0-4 0-0 0-4 0-0 4-7 0-3 0-2 0-1 0-1 0-1 0-0 4-22	M-A 0-0 3-4 5-8 4-6 7-9 1-2 0-0 1-1 1-1 0-0 5-6 26-36 26-36	0R 0 3 0 1 1 1 1 1 1 1 1 0 2 1 1 0 2 1 1 0 8	DR TO 0 0 5 8 1 1 9 9 4 5 3 4 1 2 3 4 1 2 3 4 1 2 3 4 3 4 3 4 3 4 3 4 3 4 3 4 3 4 3 4 3 4 3 4 3 4 3 4 3 4 4 5 8 24	PF 0 4 1 2 0 5 2 0 5 2 0 5 2 0 5 2 0 5 2 0 5 2 0 5 2 0 5 2 0 16 18 36	Is FD 1 0 4 6 7 7 2 1 0 2 0 4 4 7 80 7 1 0 1 0 2 0 0 4 4 7 0 1 0 1 0 1 0 1 0 1 0 1 0 1 0 1 0 1 0 1	TP I 0 7 13 8 29 3 0 3 0 11 0 74 Peri Peri	AS T (0 1 0 2 7 3 2 2 1 1 0 1 0 0 0 1 0 0 0 0 0 0 0 1 1 1 1	0 S 0 1 4 0 0 1 4 0 0 1 0 1 0 1 0 1 0 1 0 0 1 1 0 0 0 0 0 0 0 0 0 0 0 0 0	BI BS 0 2 0 1 1 1 0 0 1 1 0 0 1 1 0 0 1 1 0 0 1 1 0 0 5 0 2 0 0 1 1 1 0 0 0 2 0 0 1 1 1 0 0 0 0	BA 0 1 2 1 2 1 2 1 2 1 2 1 1 1 1	+/- 8 11 17 -1 15 -3 -9 3 -2 6 9 9 9 9 9	2 ^{ne}	FG% 3PT% FT% FG% 3PT% FT% FG% 3PT% FT%	9-28 2-13 7-13 13-26 2-9 19-23 22-54 4-22 26-36	32.19 15.49 53.89 50.09 22.29 82.69 40.79 18.29 72.29
NO. Name 11 Lat Mayen 13 Derrick Walk 14 Aonzo Verge 2 Trey McGow 5 Bryce McGou 0 C.J. Wilcher 30 Keisel Tomin 32 Wilhelm Brei 35 Eduardo And Team Totals Biggest lead Best Scoring Run Lead Changes	er F Jr. G ens G aga denbach Is re SHSU 10 (1 st 7:22) 9 (1 st 8:28)	Min 18:12 19:39 30:26 32:50 35:42 18:48 10:08 16:59 02:16 15:00 NE 11 (2 nc 9 (2 nd 4	FG M-A 0-4 2-2 4-16 2-5 9-13 1-4 0-2 1-3 0-1 3-4 22-54 22-54 B d 0:35)	3P M-A 0-4 0-0 0-4 0-0 4-7 0-3 0-2 0-1 0-1 0-1 0-0 4-22 4-22 Poir Turn Pair Sec	M-A 0-0 3-4 5-8 4-6 7-9 1-2 0-0 1-1 0-0 5-6 26-36 26-36 nover nt from over t	OR 0 3 0 1 1 1 1 1 0 2 1 1 10 0 2 1 1 0 0 2 1 1 0 0 8 8	DR TO 0 0 0 5 8 1 1 9 9 4 5 3 3 4 1 2 2 3 0 0 5 7 0 1 30 40 5 7 0 1 30 40 5 7 7 0 1 30 40 SHS 8 24	PF 0 4 1 2 0 5 2 0 5 2 0 16 Tect 18 36 14	Is FD 1 0 4 6 7 7 2 1 0 2 0 4 4 7 80 7 1 0 1 0 2 0 0 4 4 7 0 1 0 1 0 1 0 1 0 1 0 1 0 1 0 1 0 1 0 1	TP J 0 7 13 8 29 3 0 3 0 11 0 74	AS T (0 1 0 2 7 3 2 2 1 1 0 1 0 0 0 1 0 0 0 0 0 0 0 1 1 1 1	0 S ¹ 0 1 4 0 0 1 1 0 1 0 1 0 1 0 1 0 1 0 1 0 0 1 1 0 0 1 1 0 0 0 0 0 0 0 0 0 0 0 0 0	Bi BS 0 2 0 1 1 1 0 0 1 1 0 1 1 0 0 1 1 0 0 5 0 0 0 0	00000000000000000000000000000000000000	+/- 8 11 17 -1 15 -3 -9 3 -2 6 9 9 9 9 9	2 ^{ne}	FG% 3PT% FT% FG% 3PT% FT% FG% 3PT% FT%	9-28 2-13 7-13 13-26 2-9 19-23 22-54 4-22 26-36	32.19 15.49 53.89 50.09 22.29 82.69 40.79 18.29 72.29
NO. Name 11 Lat Mayen 13 Derrick Walk 1 Alonzo Verge 2 Tray McGow 5 Bryce McGo 0 C.J. Wilcher 30 Keisel Tomin 32 Wilhelm Brei 35 Eduardo And Team Totals Biggest lead Best Scoring Run	er F Jr. G ens G aga denbach is re SHSU 10 (1 st 7:22) 9 (1 st 8:28)	Min 18:12 19:39 30:26 32:50 35:42 18:48 10:08 16:59 02:16 15:00 NE 11 (2 nc 9 (2 nd 4	FG M-A 0-4 2-2 4-16 2-5 9-13 1-4 0-2 1-3 0-1 3-4 22-54 22-54 22-54 B B d(0.35) 11:00)	3P M-A 0-4 0-0 0-4 0-0 4-7 0-3 0-2 0-1 0-1 0-1 0-0 4-22 4-22 Poir Turn Pair Sec	M-A 0-0 3-4 5-8 4-6 7-9 1-2 0-0 1-1 0-0 5-6 26-36 26-36 nover nt ond C t Brea	OR 0 3 0 1 1 1 1 1 0 2 1 1 10 0 2 1 1 0 0 2 1 1 0 0 8 8	DR TO 0 0 5 8 1 1 9 9 4 5 3 4 1 2 3 4 1 2 3 4 1 2 3 4 3 4 3 4 3 4 3 4 3 4 3 4 3 4 3 4 3 4 3 4 3 4 3 4 3 4 4 5 8 24	PF 0 4 1 2 0 5 2 0 5 2 0 5 2 0 5 2 0 5 2 0 5 2 0 5 2 0 5 2 0 16 18 36	Is FD 1 0 4 6 7 7 2 1 0 2 0 4 4 7 80 7 1 0 1 0 2 0 0 4 4 7 0 1 0 1 0 1 0 1 0 1 0 1 0 1 0 1 0 1 0 1	TP I 0 7 13 8 29 3 0 3 0 11 0 74 Peri Peri	AS T (0 1 0 2 7 3 2 2 1 1 0 1 0 0 0 0 0 0 0 0 0 0 0 0	0 S 0 1 4 0 0 1 4 0 0 1 0 1 0 1 0 1 0 1 0 0 1 1 0 0 0 0 0 0 0 0 0 0 0 0 0	BI BS 0 2 0 1 1 1 0 0 1 1 0 0 1 1 0 0 1 1 0 0 1 1 0 0 5 0 2 0 0 1 1 1 0 0 0 2 0 0 1 1 1 0 0 0 0	BA 0 1 2 1 2 1 2 1 2 1 2 1 1 1 1	+/- 8 11 17 -1 15 -3 -9 3 -2 6 9 9 9 9 9	2 ^{ne}	FG% 3PT% FT% FG% 3PT% FT% FG% 3PT% FT%	9-28 2-13 7-13 13-26 2-9 19-23 22-54 4-22 26-36	Period 32.19 15.49 53.89 50.09 22.29 82.69 40.79 18.29 72.29 xounds: 3,

NEBRASKA 74, SAM HOUSTON 65



2021-22 Nebraska Men's Basketball Combined Team Statistics All games

Game Records					Score by Periods				
Record	Overall	Home	Away	Neutral	Team	1st	2nd	ОТ	тот
ALL GAMES	1-1	1-1	0-0	0-0	Nebraska	59	89	0	148
CONFERENCE	0-0	0-0	0-0	0-0				0	-
NON-CONFERENCE	1-1	1-1	0-0	0-0	Opponents	65	75	0	140

Team Box Score

No	Disver				Tota	al	3-Poi	nt	F-Th	row		Reb	ound	s								
NO.	Player	GP-GS	MIN	AVG	FG-FGA	FG%	3FG-3FGA	3FG%	FT-FTA	FT%	OFF	DEF	тот	AVG	PF	DQ	Α	то	BLK	STL	PTS	AVG
5	MCGOWENS, Bryce	2-2	75:03	37.5	16-31	.516	5-13	.385	17-21	.810	1	10	11	5.5	3	0	1	3	1	1	54	27.0
1	VERGE JR., Alonzo	2-2	64:54	32.5	13-36	.361	1-6	.167	12-17	.706	2	12	14	7.0	3	0	12	6	1	4	39	19.5
35	ANDRE, Eduardo	1-0	15:00	15.0	3-4	.750	0-0	.000	5-6	.833	2	5	7	7.0	0	0	0	0	1	1	11	11.0
2	MCGOWENS, Trey	2-2	58:33	29.3	5-11	.455	0-0	.000	7-12	.583	1	11	12	6.0	5	0	2	4	1	3	17	8.5
13	WALKER, Derrick	2-2	47:51	23.9	3-5	.600	0-1	.000	5-6	.833	5	11	16	8.0	6	0	0	3	3	1	11	5.5
0	WILCHER, C.J.	2-1	51:00	25.5	3-8	.375	2-7	.286	2-4	.500	1	6	7	3.5	3	0	1	4	0	1	10	5.0
32	BREIDENBACH, Wilhelm	2-0	28:37	14.3	1-6	.167	0-3	.000	1-1	1.000	1	2	3	1.5	9	1	0	2	2	2	3	1.5
30	TOMINAGA, Keisei	2-0	28:01	14.0	1-7	.143	1-7	.143	0-0	.000	1	2	3	1.5	0	0	0	0	0	3	3	1.5
14	LAKES, Trevor	1-0	04:20	4.3	0-0	.000	0-0	.000	0-0	.000	0	0	0	0.0	1	0	0	0	0	0	0	0.0
11	MAYEN, Lat	1-1	18:12	18.2	0-4	.000	0-4	.000	0-0	.000	0	0	0	0.0	0	0	0	1	0	0	0	0.0
23	EDWARDS, Keon	2-0	08:28	4.2	0-1	.000	0-1	.000	0-0	.000	1	0	1	0.5	4	0	0	0	0	0	0	0.0
Tea	im										2	1	3									
Tot	al	2	400		45-113	.398	9-42	.214	49-67	.731	17	60	77	38.5	34	1	16	23	9	16	148	74.0
Op	ponents	2	400		54-141	.383	18-63	.286	14-30	.467	39	63	102	51.0	55	5	21	36	2	11	140	70.0

Team Statistics

	NEBR	OPP
Scoring	148	140
Points per game	74.0	70.0
Scoring margin	+4.0	-
Field goals-att	45-113	54-141
Field goal pct	.398	.383
3 point fg-att	9-42	18-63
3-point FG pct	.214	.286
3-pt FG made per game	4.5	9.0
Free throws-att	49-67	14-30
Free throw pct	.731	.467
F-Throws made per game	24.5	7.0
Rebounds	77	102
Rebounds per game	38.5	51.0
Rebounding margin	-12.5	-
Assists	16	21
Assists per game	8.0	10.5
Turnovers	23	36
Turnovers per game	11.5	18.0
Turnover margin	+6.5	-
Assist/turnover ratio	0.7	0.6
Steals	16	11
Steals per game	8.0	5.5
Blocks	9	2
Blocks per game	4.5	1.0
Winning streak	1	-
Home win streak	1	-
Attendance	30786	0
Home games-Avg/Game	2-15393	0-0
Neutral site-Avg/Game	-	0-0

Team Results

Date	Opponent		Score	Att.
11/09/2021	Western III.	L	74-75	15312
11/12/2021	Sam Houston	W	74-65	15474

