WOMEN'S BASKETBALL GAME NOTES

@NO. 20 IOWA (FEB. 6)

2019-20 RESULTS (15-7-5-6 RIG TEN)

2019-20	RESULIS (15-7, 5-6 BIG TEN)
Date	Opponent Time/Result
Nov. 2	Rogers State (exhibition) W, 97-33
Nov. 6	Alabama A&M [BTN+] W, 68-46
Nov. 10	at Missouri [SECN+] W, 90-85 OT
Nov. 14	Morgan State [BTN+] W, 78-55
Nov. 17	SIUE [BTN+] (Alumni Weekend) W, 63-49
Nov. 20	Southern [BTN+] (Toys4Tots) W, 73-39
Nov. 24	Creighton [BTN+] L, 74-79
Nov. 29-30	South Point Shootout (Las Vegas)
Nov. 29	vs. USC [Vimeo] W, 67-54
Nov. 30	vs. Sacred Heart [Vimeo] W, 72-49
Dec. 4	Duke [BTN] (B1G/ACC Challenge) W, 83-79
Dec. 14	Oral Roberts [BTN+] W, 77-67
Dec. 22	Manhattan [BTN+] W, 71-51
Dec. 28	Iowa* [BTN+] W, 78-69
Dec. 31	at Michigan State* [BTN] L, 70-78 OT
Jan. 4	(24) Minnesota* [BTN] W, 72-58
Jan. 9	Wisconsin* [NET/BTN+] W, 65-50
Jan. 12	at Rutgers* [BTN+] L, 65-69
Jan. 16	at (20) Maryland* [BTN] L, 69-87
Jan. 19	Michigan* [BTN] (Red Cross) W, 74-71
Jan. 22	Purdue* [BTN+] L, 68-76
Jan. 25	at Wisconsin* [BTN] W, 72-71
Jan. 30	at Minnesota* [BTN+] L, 61-67
Feb. 2	Ohio State* [NET-2/BTN+] L, 74-80 OT
Feb. 6	at (20) lowa* [BTN+] 6:30 p.m.
Feb. 9	(18) Indiana* [BTN+] (Play4Kay) 2 p.m.
Feb. 13	Penn State* [NET/BTN+] 7 p.m.
Feb. 16	at (21) Northwestern* [BTN+] 2 p.m.
Feb. 19	at Ohio State* [BTN+] 6 p.m.
Feb. 22	Illinois* [BTN/BTN+] (Senior Day) TBA
Feb. 27	at (18) Indiana* [BTN/BTN+] TBA
March 4-8	at Big Ten Tournament (Indianapolis)
March 16	NCAA Selection Show [ESPN]
	NCAA 1st & 2nd Rounds [ESPN] TBA
March 27-30	NCAA Regionals [ESPN] TBA
	Dallas, Ft. Wayne, Greenville, Portland
A 110 F	NICAANA / F. LE /NI O.L. NEDA

NCAA Women's Final Four (New Orleans) TBA April 3-5 All times listed are Central. Home games in bold at Pinnacle Bank Arena. ^- Denotes Big Ten Conference game. All of Nebraska's regular-season games can be heard live on the Husker Sports Network, including B107.3 FM in Lincoln and ESPN 590 AM (or CD105.9 FM) in Omaha, and free on Huskers.com. [BTN] - Big Ten Network; [BTN+] - Live Video Streams of live BTN and BTN+ games

> **HUSKERS.COM** TICKETS: 1-800-8-BIG-RED







5-6 BIG TEN

NEBRASKA CORNHUSKERS AT NO. 20 IOWA HAWKEYES

Thursday, Feb. 6, 2020, 6:30 p.m. (CT) Carver-Hawkeye Arena (15,400) - Iowa City, Iowa Live Video: BTN+

Live Radio: Husker Sports Network (6 p.m.) Matt Coatney (PBP), Jeff Griesch (Analyst) Lincoln - B107.3 FM & 1400 AM KLIN

Omaha - ESPN 590 AM

Huskers.com, Huskers App, TuneIn



18-4 **9-2 BIG TEN**

HUSKERS AIM FOR UPSET OF NO. 20 HAWKEYES THURSDAY

- The Nebraska women's basketball team hits the road in the mid-week for a Thursday night Big Ten showdown with No. 20 Iowa.
- Tip-off between the Huskers (15-7, 5-6 Big Ten) and the Hawkeyes (18-4, 9-2 Big Ten) is set for 6:30 p.m. (CT) at Carver-Hawkeye Arena in Iowa City.
- Live radio coverage of Thursday's game can be heard on B107.3 FM and 1400 AM KLIN in Lincoln and ESPN 590 AM in Omaha beginning at 6 p.m. (CT). Stations across the state will also carry the broadcast on the Learfield IMG College Husker Sports Network. Free live audio can be found at Huskers.com, the Huskers App and on TuneIn.
 - A live video stream will be provided by Iowa for BTN+ subscribers.
- The Hawkeyes enter the week tied atop the Big Ten standings after suffering their second Big Ten loss of the season with a 78-63 setback at Michigan on Sunday afternoon in Ann Arbor. The loss to the Wolverines snapped lowa's nine-game winning streak that stretched back to the opening game of Big Ten play - a 78-69 loss at Nebraska on Dec. 28.
- While lowa had its nine-game Big Ten winning streak snapped, it still enters the game against the Cornhuskers with several home winning streaks intact. The Hawkeyes own a 32-game home winning streak at Carver-Hawkeye dating back to Nebraska's 92-74 win over Iowa on Jan. 28, 2018. Iowa has won 18 straight Big Ten home games since the loss to the Huskers.
- Iowa is ranked No. 20 nationally in this week's Associated Press Top 25, but that doesn't tell the full story of the Hawkeyes' position in the big picture. Iowa was No. 5 in the official NCAA RPI last week and entered this week at No. 12 in the RPI.
- In the first meeting this season between Nebraska and Iowa, Husker junior center Kate Cain led five Huskers in double figures with 16 points and 12 rebounds. Nicea Eliely (12), Hannah Whitish (11), Sam Haiby (10) and Leigha Brown (10) helped the Huskers put together one of their most complete efforts of the season.
- Senior point guard Kathleen Doyle led Iowa with 19 points in the first meeting, while sophomore post Monika Czinano added 16 points and 17 rebounds. McKenna Warnock pitched in 14 points and six rebounds off the bench for the Hawkeyes.
 - Nebraska leads the all-time series with Iowa, 15-14.

NEBRASKA ROSTER & STATISTICS

No.	Player	Ht.	Cl.	Pos.	G-GS	PPG	RPG	APG	SPG	BPG
1	Makenzie Helms	5-8	Fr.	G	6-0	0.3	0.5	0.2	0.0	0.0
2	Trinity Brady	5-11	Fr.	G	12-0	1.8	1.3	0.3	0.3	0.1
3	Hannah Whitish***	5-9	Sr.	G	22-22	9.4	3.4	3.4	1.1	0.1
4	Sam Haiby*	5-9	So.	G	22-22	11.0	3.8	3.5	1.6	0.3
5	Nicea Eliely***	6-1	Sr.	G/F	22-22	9.1	4.1	2.5	1.1	0.7
11	Kristian Hudson*	5-5	RSr.	G	13-0	1.2	0.8	0.5	0.3	0.0
13	Ashtyn Veerbeek*	6-2	So.	F	21-21	7.9	4.9	1.1	0.6	0.4
14	Grace Mitchell***	6-2	Sr.	F	15-0	1.7	1.3	0.1	0.3	0.1
31	Kate Cain**	6-5	Jr.	С	22-22	9.2	7.6	0.7	0.5	3.2
32	Leigha Brown*	6-1	So.	G/F	22-0	13.5	3.5	1.8	0.5	0.0
33	Taylor Kissinger** (Out)	6-1	Jr.	G/F	5-0	8.4	2.8	1.2	0.6	0.0
34	Isabelle Bourne	6-2	Fr.	F	22-0	5.9	4.8	0.5	0.5	8.0
44	Kayla Mershon*	6-3	So.	F	22-0	1.5	2.2	0.5	0.3	0.2

NEBRASKA CORNHUSKERS

(15-7 5-6 RIG TEN)

(13-	/, 5-0 DIG EIN/					
No.	Player	Ht.	Yr.	Pos.	PPG	RPG
13	Ashtyn Veerbeek	6-2	So.	F	7.9	4.9
31	Kate Cain	6-5	Jr.	С	9.2	7.6
3	Hannah Whitish	5-9	Sr.	G	9.4	3.4
4	Sam Haiby	5-9	So.	G	11.0	3.8
5	Nicea Eliely	6-1	Sr.	G	9.1	4.1
Off t	he Bench					
32	Leigha Brown	6-1	So.	F	13.5	3.5
34	Isabelle Bourne	6-2	Fr.	F	5.9	4.8
2	Trinity Brady	5-11	Fr.	G	1.8	1.3
14	Grace Mitchell	6-2	Sr.	F	1.7	1.3
44	Kayla Mershon	6-3	So.	F	1.5	2.2
11	Kristian Hudson	5-5	RS _r	.G	1.2	8.0
1	Makenzie Helms	5-8	Fr.	G	0.3	0.5
Out f	or Season					
33	Taylor Kissinger	6-1	Jr.	G	8.4	2.8
Head	Head Coach: Amy Williams (Nebraska, 1998)					
Four	th Season at Nebra	ska (5	7-56)		

IOWA HAWKEYES

13th Season Overall (250-165)

18-4 0-2 RIG TEN

(10-	4, 7-2 DIG I EIN <i>)</i>					
No.	Player	Ht.	Yr.	Pos.	PPG	RPG
43	Amanda Ollinger	6-1	Sr.	F	7.1	8.6
25	Monika Czinano	6-3	So.	F/C	14.7	4.6
3	Makenzie Meyer	5-9	Sr.	G	15.0	3.6
5	Alexis Sevillian	5-5	Jr.	G	6.9	2.4
22	Kathleen Doyle	5-9	Sr.	G	18.7	5.0
Off the	ne Bench					
14	McKenna Warnock	6-1	Fr.	G/F	7.7	4.4
24	Gabbie Marshall	5-6	Fr.	G	4.9	0.9
20	Kate Martin	6-0	So.	G	2.4	2.3
1	Tomi Taiwo	5-10	So.	G	2.0	0.7
11	Megan Meyer	5-8	Fr.	G	1.7	0.4
23	Logan Cook	6-1	So.	F	1.3	1.3
21	Zion Sanders	5-8	Jr.	G	0.6	0.3
31	Paula Valiño Ramos	6-3	Jr.	F/C	0.0	1.0
Head	Coach: Lisa Bluder	(Nor	theri	ı low	a, 198	33)
20th	Season at Iowa (41	4-221)			
36th	Season Overall (77)	0-363)			

HUSKER NUGGETS

- Nebraska is No. 43 in the Massey Ratings (Feb 3), with 11 Big Ten teams in the top 64: Maryland (8), Northwestern (13), Indiana (16), Iowa (18), Purdue (33), Michigan (35), Rutgers (37), Ohio State (38), Minnesota (46) and Michigan State (63). • In the official NCAA RPI (Feb. 3), 10 Big Ten teams are ranked in the top 75: Maryland (9), Iowa (12), Indiana (14), Northwestern (15), Ohio State (25), Purdue (26), Michigan (40), Rutgers
- Through 22 games, Nebraska is allowing an average of 65 points per game, after allowing 70.1 points per game last season. NU's 2018 NCAA Tournament team allowed 63.6.

(45), Minnesota (54) and Nebraska (73).

- Opponents are shooting 37 percent from the field and 30.3 percent from three-point range against NU. Last year, Husker foes hit 41.1 percent, including 33.4 percent from three. In 2017-18, Nebraska led the Big Ten in field goal percentage defense (.371) and three-point field goal percentage defense (.299).
- Nebraska has held eight opponents to 55 points or less this season. Last year, NU held only two foes (Radford-39, Kansas-52) to 55 or less. NU held 11 opponents to 55 or less in 2017-18.
- NU's bench has outscored opponent reserves in 18 of 22 games in 2019-20. The Husker bench has outscored opposing benches in 46 of the last 52 games, including double-digit edges 33 times. • This season, NU's bench has outscored opposing

benches 561-352 (25.5-16.0 ppg).

 Nebraska has hit 10 or more threes 19 times in the last three seasons (84 games), including four times in the last 13 contests. Through the first 20 seasons with the three-point shot in women's basketball (1988-2007), Nebraska hit 10 threes in a game just six times (311 games).

SCOUTING THE IOWA HAWKEYES

- lowa heads into Thursday's game tied atop the Big Ten standings at 9-2, while ranking No. 20 in the AP Poll this week with an 18-4 overall record.
 - The Hawkeyes own a 32-game home winning streak and 18-game Big Ten home winning streak.
 - lowa had its nine-game overall winning streak snapped on Sunday with a 78-63 loss at Michigan.
- The Hawkeyes were outrebounded 39-24 at Michigan, and allowed Michigan to hit 52.7 percent (29-55) of its shots from the field. Iowa also surrendered 12 offensive rebounds.
- Through 11 Big Ten games, lowa is leading the conference in scoring (78.5 ppg), field goal percentage (.490), free throw percentage (.762) and assists (18.8 apg). The Hawkeyes also rank second in the Big Ten in three-point field goal percentage (.358) and three-point field goal percentage defense (.278), and assist-to-turnover ratio (1.2).
- Senior point guard Kathleen Doyle (18.7 ppg, 5.0 rpg, 6.2 apg) is the motor that drives the Hawkeyes in 2019-20. Doyle owns 1,404 points, 398 rebounds, 653 assists and 221 steals in her career. She is averaging a Big Ten-best 21.8 points and a Big Ten-best 5.9 assists in league play. Doyle had 19 points (4-15 FG) but just one assist and five turnovers in the first meeting with Nebraska.
- Fellow senior quard Makenzie Meyer has added 15.0 points per game. During non-conference play, Meyer led the Hawkeyes with 15.9 points per game while adding 4.2 rebounds and 4.0 assists. Meyer, who is in her fourth year as a starter, is averaging 14.0 points, 3.0 rebounds and 4.4 assists. She had just five points (1-7 FG) in the first meeting with the Huskers.
- Junior guard Alexis Sevillian gives the Hawkeyes a very experienced backcourt. Sevillian who is averaging 6.9 points and 2.4 rebounds per game, has started more than 50 games in her career. She had five points (2-10 FG) in the first meeting with the Huskers this season.
- Inside, sophomore Monika Czinano (14.7 ppg, 4.6 rpg) and senior Amanda Ollinger (7.1 ppg, 8.6 rpg) have filled in for National Player of the Year Megan Gustafson (27.8 ppg, 13.4 rpg) and Hannah Stewart (11.1 ppg, 6.7 rpg).
- Czinano is averaging 14.3 points and 5.0 rebounds in Big Ten play while shooting 66.3 percent from the field. However, she has been bothered by an ankle injury the past several games. In the first meeting with Nebraska, Czinano had 16 points (6-8 FG) and 17 rebounds, including eight offensive boards.
- Ollinger has been lowa's biggest warrior on the glass, averaging 7.5 points and 8.5 rebounds in league play while hitting 58.3 percent of her field goal attempts. She had five points and five rebounds in the first meeting with the Huskers.
- Freshman McKenna Warnock has increased her production in league play, averaging 9.4 points and 5.2 rebounds while making a pair of starts in place of Czinano. Warnock has hit 48.4 percent (15-31) of her three-point attempts in Big Ten play. She had 14 points and six rebounds off the bench, including 3-for-3 three-point shooting in the first meeting with Nebraska.
- Freshman guard Gabbie Marshall (2.7 ppg) and sophomore guard Tomi Taiwo (1.4 ppg) have played in every Big Ten game, while redshirt freshman Kate Martin (1.1 ppg) has made eight appearances in conference action.
- lowa owns a minus-3.0 rebound margin and a minus-1.2 turnover margin in Big Ten play, as opponents are averaging 10.3 more field goal attempts per game than the Hawkeyes. Iowa has made nine more field goals than their Big Ten opponents, including 13 more threes, while outscoring opponents by an average of 5.7 points per game at the free throw line.

NEBRASKA VS. IOWA SERIES HISTORY

- Nebraska leads the all-time series with Iowa, 15-14, including a 78-69 win over the Hawkeyes in the first meeting this season in Lincoln (Dec. 28). Iowa swept the season series last year, including a 77-71 decision in Iowa City on Jan. 3, 2019.
 - Leigha Brown led Nebraska with 20 points at Iowa, while Hannah Whitish added 14 for the Huskers.
- The Huskers are 6-6 all-time against Iowa in Lincoln, dating back to a 67-66 win over the Hawkeyes at the Bob Devaney Sports Center on Dec. 22, 1979.
- Nebraska defeated then-No. 20 Iowa 74-65 at Pinnacle Bank Arena on Jan. 16, 2018. The Huskers snapped Iowa's five-game series winning streak despite 29 points and 18 rebounds from Hawkeye All-American Megan Gustafson in that game.
- The Huskers completed a 2018 Big Ten sweep of lowa with a 92-74 win on Jan. 28, 2018, after the Huskers built a 36-point lead midway through the third quarter. Nebraska led 56-26 at the half, and the 56 points were the most ever allowed by the Hawkeyes in a first half at Carver-Hawkeye Arena. That is lowa's last home loss, as the Hawkeyes carry a 32-game home winning streak.
- The Huskers are 4-6 all-time against the Hawkeyes in Iowa City with five of the last seven games being decided by two possessions or less, including one overtime finish (Iowa, 78-72, Jan. 26, 2015).
- Nebraska is 5-2 all-time against lowa on neutral courts dating back to the first meeting in the series, a 71-63 Husker win at the Jennies' Classic in Warrensburg, Mo., on Jan. 13, 1978.
- The Huskers dominated the series in their first years in the Big Ten. From 2011-12 through 2013-14 (three seasons) the Huskers went 8-0 against the Hawkeyes, culminating with a 72-65 victory in the 2014 Big Ten Tournament Championship Game at Bankers Life Fieldhouse in Indianapolis.

NEBRASKA STREAKS

- Kate Cain owns Nebraska's longest streak of consecutive starts (83).
- Nicea Eliely owns Nebraska's second-longest streak of starts (78).
- Nicea Eliely and Leigha Brown are the only Huskers to score points in each of Nebraska's first 22 games this season.
- Kate Cain and Isabelle Bourne are the only Huskers to record at least one rebound for Nebraska in all 22 games this season.

- Eliely was the only Husker to score in all 30 games last season, and the only Husker to score in all of Nebraska's games against Big Ten Conference foes. She has scored in 56 consecutive games overall. She did not score in a win over Penn State on Feb. 22, 2018, the only time in the past three seasons (including 2019-20, 76 games) that Eliely was shut out.
- The Huskers have knocked down at least one three in 364 straight games dating back to a loss at UTEP on Dec. 20, 2008. Nebraska has hit at least two three-pointers in 243 consecutive games.

NUMBERS TO WATCH

- (1) Kate Cain's next block will be the 250th of her career, a continuing school record. Cain ranks 15th in Big Ten history in blocked shots.
 - (2) Kristian Hudson needs two assists to reach 400 in her career (383 at FIU).
- (6) Hannah Whitish is six assists away from No. 6 on the Nebraska career assist list (444, Amy Stephens, 1986-89).
- (11) Hannah Whitish is 11 points away from moving into a tie for No. 19 on the Nebraska career scoring list (1,183, Jan Crouch, 1976-79).
 - (14) Leigha Brown is 14 points away from 600 in her career.
- (19) Kate Cain needs 19 blocks to match the career total of her mother, Alison (Martinsky) Cain, during her career at Fairfield. Alison finished with 1,071 points, 768 rebounds and 268 blocks (No. 2 in Fairfield history).
 - (25) Kate Cain needs 25 blocks to crack the top 10 list in Big Ten Conference history.

HUSKERS ANNOUNCE KISSINGER OUT FOR SEASON

- Nebraska women's basketball coach Amy Williams announced on Dec. 14 that junior guard Taylor Kissinger would undergo hip surgery in early January and be out for the rest of the season. Kissinger underwent surgery on Friday, Jan. 3.
- Kissinger, who was bothered by the nagging injury for several months, averaged 8.4 points and 2.8 rebounds off the bench in five games this season. She missed four games in the concussion protocol after playing in the season-opening win over Alabama A&M (Nov. 6).
- In Nebraska's win over Duke in the Big Ten/ACC Challenge (Dec. 4), Kissinger led the Huskers with 19 points, including a career-high-matching six three-pointers. She also dished out four assists.
- Last season, Kissinger led the Big Ten and ranked No. 4 nationally in three-point field goal percentage (.456, 62-136).
- In her first two seasons, Kissinger averaged 9.4 points and 3.6 rebounds while competing in 55 games with 31 starts.
- Because she only played in five games this season, Kissinger is expected to regain her junior season of eligibility in 2020-21.

WHITISH SHOOTS FOR ANOTHER ALL-BIG TEN HONOR

- All-Big Ten guard Hannah Whitish closed 2018-19 by earning honorable-mention All-Big Ten recognition as a junior. She was second-team All-Big Ten as a sophomore in 2017-18.
 - Whitish is averaging 9.4 points and 3.4 assists to go with 3.4 rebounds as a senior.
 - In Big Ten play, she ranks third among the Huskers at 11.1 points per game.
- Whitish became the first Husker in history to hit the combined career milestones of 1,000 points, 400 assists and 200 three-pointers, crossing the 400-assist plateau in the win over Duke.
 - She ranks eighth in career points (1,172) and third in assists (438) among active Big Ten players.
- \bullet The 5-9 guard from Barneveld, Wis., became the 33rd Husker in history to reach 1,000 career points knocking down a mid-range jumper midway through the first quarter in the win over Southern

ROSTER IN-DEPTH

HUSKER PRONUNCIATION GUIDE Isabelle Bourne BORN Leigha Brown LEE-uh Nicea Eliely NY-see-uh E-ly-lee Sam Haiby HY-bee Taylor Kissinger KISS-in-jur Kayla Mershon MERR-shawn Ashtyn Veerbeek Verr-BEEK

HUSKER HOMES

The 13 members of the 2019-20 Husker women's basketball team came to Nebraska from 10 states and Australia.

Hannah Whitish......WHITE-ish

Tom Goehle (Assistant Coach)......GAILY

Alabama (1): Kristian Hudson Colorado (1): Nicea Eliely Connecticut (1): Makenzie Helms Indiana (2): Trinity Brady, Leigha Brown Iowa (1): Ashtyn Veerbeek Kansas (1): Grace Mitchell Minnesota (2): Sam Haiby, Kayla Mershon Nebraska (1): Taylor Kissinger New York (1): Kate Cain

HUSKERS BY CLASS

Wisconsin (1): Hannah Whitish Australia (1): Isabelle Bourne

Seniors (4): Nicea Eliely, Kristian Hudson, Grace Mitchell, Hannah Whitish Juniors (2): Kate Cain, Taylor Kissinger Sophomores (4): Leigha Brown, Sam Haiby Kayla Mershon, Ashtyn Veerbeek Freshmen (3): Isabelle Bourne, Trinity Brady, Makenzie Helms

HUSKERS BY MAJOR Applied Science (Master's): Kristian Hudson

Business Administration: Nicea Eliely
Criminology & Criminal Justice: Trinity Brady
Management: Leigha Brown, Kate Cain
Ashtyn Veerbeek, Hannah Whitish
Marketing: Kayla Mershon
Mathematics Education: Taylor Kissinger
Nutrition & Health Sciences: Grace Mitchell
Political Science: Makenzie Helms
Undeclared: Isabelle Bourne, Sam Haiby

2019-20 NEBRASKA CORNHUSKERS

No.	Name	Pos.	Ht.	Cl.	Hometown (High School/Other School)	Worth Noting
1	Makenzie Helms	G	5-8	Fr.	East Haven, Conn. (East Haven)	2019 Connecticut Gatorade High School Player of the Year
2	Trinity Brady	G	5-11	Fr.	Indianapolis, Ind. (Hamilton Heights, Tenn.	.) No. 106 Player, Prospects Nation (2019); IBCA Supreme 15 Underclass (Indiana, 2018)
3	Hannah Whitish***	G	5-9	Sr.	Barneveld, Wis. (Barneveld)	Two-Time All-Big Ten; No. 3 at NU (244 3FGM); No. 7 at NU (438 assists)
4	Sam Haiby*	G	5-9	So.	Moorhead, Minn. (Moorhead)	Career-high 28 points in win at Mizzou (11/10); Leads NU in assists & steals
5	Nicea Eliely**	G/F	6-1	Sr.	Colorado Springs, Colo. (Rampart)	NU Defensive MVP (2017, 2019); 12th Husker w/900 pts, 400 reb, 200 assists
11	Kristian Hudson*	G	5-5	RSr.	Birmingham, Ala. (Clay-Chalkville/FIU)	87 Starts, 1,076 Points, 383 Assists at FIU; Medical redshirt 2018-19 (foot)
13	Ashtyn Veerbeek*	F	6-2	So.	Sioux Center, Iowa (Western Christian)	Season highs 14 points vs. Duke (12/4) at Rutgers (1/12)
14	Grace Mitchell***	F	6-2	Sr.	Wellington, Kan. (Wellington)	2016 Kansas HS POY (USA Today), Career-high 10 pts vs. UMKC (11/14/17)
31	Kate Cain**	С	6-5	Jr.	Middletown, N.Y. (Pine Bush)	Lisa Leslie Award Candidate; NU Career Block Record (249); 4 Big Ten double-doubles
32	Leigha Brown*	G/F	6-1	So.	Auburn, Ind. (DeKalb)	Career-high 30 pts vs. Purdue (2/10); NU leading scorer (13.5 ppg, 2019-20)
33	Taylor Kissinger**	G/F	6-1	Jr.	Minden, Neb. (Minden)	Big Ten-best/No. 4 NCAA 45.6% 3FG (62-136) in 2018-19; Out for season (hip)
34	Isabelle Bourne	F	6-2	Fr.	Canberra, Australia (Institute of Sport)	Australian U19 National Team (Silver at 2019 FIBA World Championships)
44	Kayla Mershon*	F	6-3	So.	Chanhassen, Minn. (Minnetonka)	Started NU's final 14 games of 2018-19; made first start of 2019-20 vs. Manhattan

Head Coach: Amy Williams (Nebraska, 1998), 250-165 (13th season overall) 57-56 (Fourth season at Nebraska)

Assistant Coach: Tom Goehle, Fourth Season (Augustana, S.D., 1993)

Assistant Coach: Chuck Love, Fourth Season (Northwestern Oklahoma State, 2008)

Assistant Coach: Tandem Mays, Fourth Season (Tulsa, 2007)

Director of Operations: Amanda Hart, Fourth Season (Dakota Wesleyan, 2014)
Director of Recruiting Operations: Katie Adams, Fifth Season (Rutgers, 2008)
Women's Basketball Strength Coach: Stuart Hart, Third Season (Saint Leo, 1998)

Women's Basketball Athletic Trainer: Ashley Rudolph, Fourth Season (Michigan State, 2010)

Graduate Assistant Manager: Kristina Bayton (Maryland, 2018)

AMY WILLIAMS

(NEBRASKA, 1998) (57-56, Fourth Seasons at Nebraska) (250-165, 13th Season Overall)

Big Ten Coach of the Year (2018) mmit League Coach of the Year (2015, 2016) WNIT Championship Team (2016)



NAIA				
Season	School	Won	Lost	Pct.
2007-08	Rogers State	13	18	.419
2008-09	Rogers State	18	14	.563
2009-10	Rogers State	21	11	.656
2010-11	Rogers State	23	10	.697
2011-12	Rogers State	22	12	.647
Total	5 seasons	97	65	.599
NCAA Divi	sion I			
2012-13	South Dakota	19	16	.543
2013-14	South Dakota	19	14	.576
2014-15	South Dakota	26	8	.765
2015-16	South Dakota	32	6	.842
2016-17	Nebraska	7	22	.241
2017-18	Nebraska	21	11	.656
2018-19	Nebraska	14	16	.467
2019-20	Nebraska	15	7	.682
Div. I Total	8th season	153	100	.605
Overall	13th season	250	165	602

WILLIAMS IN POSTSEASON

Year (Tournament)	Results
2018 (NCAA)	First Round
2016 (WNIT)	Champion
2015 (WNIT)	Second Round
2014 (NCAA)	First Round
2013 (WBI)	Semifinals
2012 (NAIA)	Elite Eight
2011 (NAIA)	First Round

NOTING COACH WILLIAMS

NCAA Tournament (Nebraska, 2018) Summit League Regular-Season Champions (South Dakota, 2015, 2016) NCAA Tournament (South Dakota, 2014)

Summit League Tournament Champions (2014) Four Summit League Championship Game Appearances Assistant Coach, Tulsa (2006-07) Assistant Coach, Oklahoma State (2002-05)

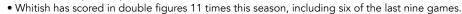
Assistant Coach, Texas-San Antonio (2001) Graduate Assistant, Nebraska-Kearney (1999-2000) Four-Year Letterwinner Nebraska (1995-98)



Nebraska's 2019-20 Coaching Staff (from left): Assistant Coach Chuck Love, Assistant Coach Tandem Mays, Head Coach Amy Williams, Assistant Coach Tom Goehle.

(Nov. 20) to hit the mark.

- She heads into Thursday's game ranked No. 20 in Nebraska history with 1,172 points. She needs 11 points to tie Jan Crouch (1,183, 1976-79) at No. 19 on the Husker list.
- Whitish poured in a season-high 20 points with a careerhigh-tying six threes in a win over Michigan (Jan. 19). She added five assists with no turnovers against the Wolverines.
- She scored 17 points (five threes) in a win over No. 24 Minnesota (Jan. 4). She added 13 at Minnesota (Jan. 30).
- Whitish is coming off a 16-point effort when she also tied a career high with four steals and drew a pair of charges against Ohio State (Feb. 2).
- She had 15 points on five threes in a win over Sacred Heart (Nov. 30). She earned a spot on the All-South Point Shootout team for her performances in Las Vegas (Nov. 29-30).
- Whitish opened the season with 12 points on 4-of-6 threes in a win over Alabama A&M (Nov. 6).
- She added 12 points on team highs of seven rebounds, five assists and a career-high-tying four steals in an overtime win at Missouri (Nov. 10).
- Whitish had 11 points, three rebounds and three assists in a win over Iowa (Dec. 28).



- Whitish has climbed to No. 7 on the Nebraska career assist list with 438.
- She has led Nebraska in assists 10 times this season and has five or more assists eight times.
- Whitish has ascended to No. 3 on the Nebraska career three-point list with 244. She is 23 threes away from Kiera Hardy at No. 2 (267, 2004-07).
- Whitish led the Huskers with 65 three-pointers in 2018-19, which was the third-best total by a junior in school history.
 - She led the Huskers with 10.1 points and 4.3 assists per game last season.
- Whitish erupted for a season-high 28 points at Purdue (Jan. 31, 2019). Whitish added a careerhigh 12 assists to notch her first career double-double. She also tied a career high with six threes.
- Whitish's 12 assists tied for the ninth-best total by a Husker in school history. Only three players in Nebraska history [Rachel Theriot (4), Kathy Hawkins (3), Stacy Imming (1)] have had more than 12 assists in a game.
- Whitish's career high of 29 points came as a sophomore in 2017-18 in back-to-back non-conference wins at Kansas and Drake.
- She owns a team-best 59 career double-figure scoring efforts (11, 2019-20; 17, 2018-19; 18, 2017-18; 13, 2016-17). She has six career 20-point games (1, 2016-17; 3, 2017-18; 1, 2018-19; 1, 2019-20).

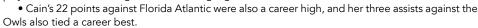
CAIN NAMED TO LISA LESLIE AWARD WATCH LIST

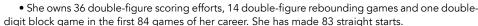
- Kate Cain is among the 20 initial candidates for the 2020 Lisa Leslie Award presented by the Naismith Memorial Basketball Hall of Fame and the Women's Basketball Coaches Association (WBCA), which announced the award watch list on Oct. 25. Cain earned her first spot on the Lisa Leslie Award watch list in 2018-19.
- The greatest shot-blocker in Husker history, Cain set the Nebraska record by notching six blocks at Minnesota (Jan. 30). She finished the night with 241 blocks in her 83rd career game. She surpassed the previous Husker mark of 238 (Janet Smith, 1979-82, 136 games).
- Cain followed with 14 points, 13 rebounds and eight blocks against Ohio State (Feb. 2), pushing her career total to 249. She set the Nebraska junior class season record against the Buckeyes, pushing her season total to 70. Cain also owns the Nebraska freshman (100) and sophomore (79) records.
- Cain's 249 career blocks rank 15th in Big Ten history, and she is 25 blocks from the league's alltime top 10 (274, Alex Wittinger, Illinois, 2016-19).
 - In Big Ten play, Cain leads the conference with 3.4 blocks and 7.3 defensive rebounds per game.
- In Big Ten action, Cain leads the Huskers with 9.0 rebounds per game. She owns four Big Ten double-doubles this season.
- Cain opened the 2019-20 season by recording eight blocks the third-best total in school history - in a win over Alabama A&M (Nov. 6). She added 10 points and seven rebounds in the win.
- She produced her third consecutive double-double with season highs of 19 points and 15 rebounds to go with six blocked shots in the win over No. 24 Minnesota (Jan. 4). She was named to the Big Ten Weekly Honor Roll (Jan. 6).
- Cain notched her first double-double of the year with 16 points and 12 rebounds in the win over Iowa (Dec. 28).
- She added her second straight double-double with 10 points and 14 rebounds to go with four blocks at Michigan State (Dec. 31).
- Cain added a fourth double-double of the year and 11th of her career with 14 points, 13 rebounds and eight blocks against Ohio State (Feb. 2).
 - Cain just missed a double-double with 11 points and nine boards in a win at Wisconsin (Jan. 25).
 - She had 18 points with seven boards and three blocks vs. Creighton (Nov. 24).
- · Cain played an outstanding all-around game with 15 points, eight rebounds and four blocks in a win over Oral Roberts (Dec. 14).
 - She followed with 13 points and eight rebounds against Manhattan (Dec. 22).



(#3) Hannah Whitish, 5-9, Sr., Guard

- Cain played a strong all-around game with 12 points, five rebounds, five blocks and two steals in a win over Duke (Dec. 4). She outperformed Duke's Lisa Leslie Award candidate Jade Williams, limiting Williams to seven points and two rebounds.
- Cain produced double figures with 10 points and five rebounds in Nebraska's win over USC (Nov. 29).
- She had 13 points, five rebounds, four blocks and a season-high three assists in a win over Morgan State (Nov. 14).
- Cain set the Nebraska season block record with 100 as a freshman. She finished No. 8 nationally in total blocks, and No. 7 in NCAA D-I and No. 1 in the Big Ten with 3.1 blocks per game in 2017-18.
- She set the Nebraska sophomore block record with 79 in 2018-19.
- Cain set the Husker single-game block record while also posting the first points (22), rebounds (14) and blocked shots (11) triple-double in school history in a win over Florida Atlantic (Dec. 19, 2017).
- She became just the sixth player in Big Ten Conference history to record 11 or more blocks and just the 10th Big Ten (#31) Kate Cain, 6-5, Jr., Center player to notch double-digit blocks in a single game.





- Cain owns 44 games (12, 2019-20; 17, 2018-19; 15, 2017-18) with three or more blocks in her career. She has recorded five or more blocks 12 times - Clemson (6, Nov. 30, 2017), Kansas (5, Dec. 6, 2017), FAU (11, Dec. 19, 2017), Northwestern (5, Jan. 7, 2018), Iowa (5, Jan. 16, 2018), Maryland (Jan. 8, 2019), Michigan State (7, Feb. 17, 2019), Alabama A&M (8, Nov. 6, 2019), Minnesota (6, Jan. 4), Minnesota (6, Jan. 30, 2020) and Ohio State (8, Feb. 2, 2020).
- Cain was the only player to capture spots on both the Big Ten All-Freshman Team and Big Ten All-Defensive Team in 2017-18. Both five-player teams were chosen by the league coaches.
- She captured four Big Ten Freshman-of-the-Week awards (Nov. 13, Dec. 4, Dec. 11, Dec. 26) during the 2017-18 non-conference.
 - Cain's 56.6 field goal percentage ranked as the second-best mark by a freshman in school history.
- Her 223 rebounds ranked fourth among freshmen in Husker history, and was the sixth NU freshman with 200 boards. She is the only Husker freshman to record 300 points, 200 rebounds and 100 blocks.

ELIELY PREPARED FOR BIG SENIOR SEASON

- One of the top overall defenders in the Big Ten Conference, Nicea Eliely is showing her all-around game at a higher level in 2019-20.
- Nebraska's defensive MVP in both 2017 and 2019, Eliely led the Huskers with a career-high 54 steals in her third year as a starter in 2018-19. She ranked among the top five players in the Big Ten with 1.8 steals per game last season.
- She needs 31 steals to join the top 10 in Husker history in that category.
- Eliely's 107 career starts at Nebraska are the most by any current Husker. She has started 78 consecutive games, which trails only Kate Cain's 83 straight starts among the Huskers.
- Eliely is one of only 12 players in Nebraska history to reach the combined career milestones of 900 points (900), 400 rebounds (427) and 200 assists (241).
- She is one of four Huskers averaging in double figures in Big Ten play (10.1 ppg)
- Through 22 games, Eliely is averaging 9.1 points, 4.1 rebounds, 2.5 assists and 1.1 steals.
- Eliely tied her career high with 19 points at Maryland (Jan. 16). She hit 6-of-10 shots from the field, including both (#5) Nicea Eliely, 6-1, Sr., Guard/Forward of her three-point attempts and all five free throws.



- She set her career high with 19 points as a freshman against Cal (Dec. 4, 2016). She scored a season-high 18 points as a junior against No. 7 Maryland (Feb. 14, 2019).
- She owns 38 career double-figure scoring efforts, including 15 points, five rebounds, three assists and two steals against Purdue (Jan. 22).
- Eliely added 14 points on 5-of-6 shooting at Michigan State (Dec. 31). She also had 11 points and three second-half three-pointers in Nebraska's comeback win over Michigan (Jan. 19).
- She had 13 points in a win over SIUE (Nov. 17), 12 points in wins over Iowa (Dec. 28), USC (Nov. 29) and Morgan State (Nov. 14) and 10 in a 90-85 overtime win at Missouri (Nov. 10).
- Eliely produced her first career double-double with 12 points and a career-high 15 rebounds in the win over Morgan State (Nov. 14). She added three blocks against the Bears.

NEBRASKA

2019-20 QUICK FACTS
InstitutionUniversity of Nebraska
LocationLincoln, Neb.
Population
Enrollment
Founded
NicknameCornhuskers, Huskers
Colors Scarlet and Cream
Home ArenaPinnacle Bank Arena
Capacity 15,000 Conference Big Ten
Athletic Director
2019-20 Overall Record
Home Record11-3
Away Record2-4
Neutral Record2-0
Big Ten Record5-5
2018-19 Overall Record14-16
Big Ten Record9-9
Head CoachAmy Williams
Alma Mater/YearNebraska/1998
Record at Nebraska57-56 (Fourth season) Career Record250-165 (13th season)
NCAA Div. I Record153-100 (Eighth season)
Williams' Nebraska Home Record35-25
Big Ten Conference Record28-33
Big Ten Home Record16-15
Big Ten Road Record12-18
Big Ten Tournament Record1-3
Assistant Coaches: Tom Goehle
Chuck Love
Tandem Mays
Director of Operations Amanda Hart
Director of Recruiting Operations Katie Adams
Strength Coach Stuart Hart
Athletic Trainer Ashley Rudolph
Graduate Assistant Manager Kristina Bayton
Basketball Office Phone(402) 472-6462 Basketball Office Fax(402) 472-0849
Women's Basketball Contact Jeff Griesch
Communications Office Phone (402) 472-2263
Griesch's Direct Line(402) 472-7775
Griesch's Cell Phone(402) 540-0279
Griesch's E-mailjgriesch@huskers.com
Communications Fax(402) 472-2005
Best Way to Contact Williams Through Griesch
Starters Returning/Lost5/1
Letterwinners Returning/Lost10/1
Newcomers3
Returning Starters (5, 2018-19 Stats)
Hannah Whitish, Sr., G (10.1 ppg, 2.9 rpg, 4.3 apg)
Taylor Kissinger, Jr., G/F (8.9 ppg, 3.2 rpg)
Nicea Eliely, Sr., G/F (7.9 ppg, 3.8 rpg, 1.8 spg)
Kate Cain, Jr., C (7.5 ppg, 5.9 rpg, 2.6 bpg)
Kayla Mershon, So., F (3.2 ppg, 3.0 rpg)
Others Returning (5, 2018-19 Stats)
Sam Haiby, So., G (10.0 ppg, 3.0 rpg, 2.6 apg) Leigha Brown, So., G/F (9.6 ppg, 2.6 rpg)
Ashtyn Veerbeek, So., F (6.9 ppg, 2.6 rpg)
Kristian Hudson, RSr., G (2.4 ppg, 1.6 rpg)
Grace Mitchell, Sr., F (1.0 ppg, 1.0 rpg)
Starters Lost (1, 2018-19 Stats)
Maddie Simon, F (6.8 ppg, 3.1 rpg)
Others Lost (0)
2019-20 Newcomers (3)
sabelle Bourne, 6-2, Fr., F
Trinity Brady, 5-11 Fr., G
Makenzie Helms, 5-8, Fr., G

HUSKER CAREER HIGHS

CORING
Player (Game, Date)
Leigha Brown (vs. Purdue, 2/10/19)
Hannah Whitish (at Drake, 12/9/17; at Kansas, 12/6/17)
Sam Haiby (at Missouri, 11/10/19)
Taylor Kissinger (vs. Arkansas, 11/16/17)
Kate Cain (vs. Florida Atlantic, 12/19/17)
Nicea Eliely (at Maryland, 1/16/20; vs. Cal, 12/4/16)
Ashtyn Veerbeek (at Illinois, 1/17/19)
Isabelle Bourne (vs. Ohio State, 2/2/20)
Grace Mitchell (vs. UMKC, 11/14/17)
Kayla Mershon (vs. Maryland, 1/9/19)
Trinity Brady (at Rutgers, 1/12/20)
Kristian Hudson (vs. Drake, 11/7/18)
Makenzie Helms (vs. Sacred Heart, 11/30/19)

DEBOLINDING Points 30 29 28 25 22 19 19 13

Makenzie Helms (vs. Sacred Heart, 11/30/19)

REBOUNDING
Player (Game, Date)
Reboun
Kate Cain (vs. Penn State, 2/22/18)
Nicea Eliely (vs. Morgan State, 11/14/19)
Ashtyn Veerbeek (vs. San Jose State, 12/8/18)
Taylor Kissinger (vs. Kansas, 12/5/18)
Hannah Whitish (vs. SIUE, 11/17/19)
Isabelle Bourne (at Rutgers, 1/12/20; vs. Wisconsin, 1/9/20)
Sam Haiby (vs. Minnesota, 1/4/20)
Leigha Brown (vs. Alabama A&M, 11/6/19)
Kayla Mershon (vs. N'Western, 1/24/19; vs. Kansas, 12/5/18)
Grace Mitchell (vs. Upstate, 11/11/18; vs. Ark., 11/16/17)
Trinity Brady (vs. Manhattan, 12/22/19)
Kristian Hudson (Three Times, vs. Alabama A&M 11/6/19)
Makenzie Helms (vs. Sacred Heart, 11/30/19) Rebounds 20

ASSISTS

ASSISTS
Player (Game, Date)
Assist Hannah Whitish (at Purdue, 1/31/19)
Sam Haiby (vs. Denver, 12/15/18)
Nicea Eliely (vs. ORU, 12/14/19)
Leigha Brown (vs. Morgan St., 11/14/19; vs. Denver, 12/15/18)
Taylor Kissinger (vs. Duke, 12/4/19; vs. Arkansas, 11/16/17)
Ashtyn Veerbeek (vs. ORU, 12/14/19)
Kate Cain (Seven Times, at Maryland, 1/16/20)
Kristian Hudson (Three Times, vs. ORU, 12/14/19)
Kayla Mershon (vs. Iowa, 2/25/19; vs. Michigan, 12/28/18)
Isabelle Bourne (Three Times, vs. Sacred Heart, 11/30/19)
Trinity Brady (vs. Iowa, 12/28/19)
Grace Mitchell (vs. CCU, 11/24/17; at Mich. St., 1/7/17)
Makenzie Helms (vs. Alabama A&M, 11/6/19)

STEALS
Player (Game, Date)
Nicea Eliely (vs. Minnesota, 1/20/19)
Sam Haiby (at Wisconsin, 1/25/20)
Hannah Whitish (Three Times, vs. Ohio St., 2/2/20)
Taylor Kissinger (at Ohio St., 12/31/18; vs. Buffalo, 11/23/17)
Leigha Brown (Four Times, vs. Duke, 12/4/19)
Isabelle Bourne (Three Times, vs. Ohio St., 2/2/20)
Trinity Brady (vs. Iowa, 12/28/19)
Kate Cain (Nine Times, at Wisconsin, 1/25/20)
Kristian Hudson (vs. Morgan St., 11/14/19; vs. Drake, 11/7/18)
Kayla Mershon (Seven Times, at Penn State, 3/2/19)
Grace Mitchell (Three Times, vs. Kansas, 12/5/18)
Ashtyn Veerbeek (Three Times, vs. Purdue 1/22/20)

BLOCKED SHOTS

Player (Game, Date)
Rate Cain (vs. FAU, 12/19/17) - school record
Nicea Eliely (vs. Kansas, 12/5/18)
Ashtyn Veerbeek (Three Times, vs. Northwestern, 1/24/19)
Isabelle Bourne (vs. Ohio St., 2/2/20; at Minnesota, 1/30/20;
Taylor Kissinger (Three Times, vs. Minnesota, 1/20/19)
Kayla Mershon (at Arkansas, 12/18/18)
Hannah Whitish (vs. Maryland, 3/3/18)
Trinity Brady (vs. Manhattan, 12/22/19)
Leigha Brown (Four Times, vs. Sacred Heart, 11/30/19)
Sam Haiby (Nine Times, vs. Purdue, 1/22/20)
Grace Mitchell (Eight Times, vs. Iowa, 12/28/19)

MINUTES PLAYED

MINUTES PLAYED
Player (Game, Date)
Hannah Whitish (vs. Michigan State, 2/26/17)
44
Kate Cain (vs. Michigan, 1/13/18)
Nicea Eliely (vs. Illinois, 3/1/17)
37
Taylor Kissinger (at Washington State, 11/16/18)
36
Sam Haiby (at Missouri, 11/10/19)
35
Leigha Brown (at Missouri, 11/10/19)
33
Kayla Mershon (vs. Purdue, 2/10/19)
18abelle Bourne (vs. Ohio State, 2/2/20)
27
Grace Mitchell (at Illinois, 1/15/17)
22
Kristian Hudson (vs. USC Upstate, 11/11/18)
21
Trinity Brady (vs. Manhattan, 12/22/19)
Makenzie Helms (vs. Morgan State, 11/14/19)

THIPETER POINTERS MADE

THREE-POINTERS MADE THREE-POINTERS MADE
Player (Game, Date)
Taylor Kissinger (vs. Duke, 12/4/19; vs. USC Upstate, 11/11/18) 6
Hannah Whitish (Three Times, vs. Michigan, 1/19/20) 6
Leigha Brown (Three Times; vs. Manhattan, 12/22/19) 4
Nicea Eliely (vs. Illinois, 3/1/17) 4
Ashtyn Veerbeek (at Rutgers, 1/12/20) 4
Sam Haiby (Four Times, vs. Michigan, 1/19/20) 3
Isabelle Bourne (vs. Iowa, 12/28/19) 2
Trinity Brady (at Rutgers, 1/12/20) 2
Trinity Brady (at Rutgers, 1/12/20) 2
Kristian Hudson (vs. USC Upstate, 11/11/18) 2
Grace Mitchell (vs. Southern, 11/20/19) 2
Kayla Mershon (10 Times, vs. Purdue, 1/22/20) 1

- She added a second straight double-double with game highs of 13 points, 10 rebounds, four steals and two blocks to go along with three assists in a win over SIUE (Nov. 17).
 - Eliely had 12 points, four rebounds and five assists in a win over lowa (Dec. 28).
 - She pitched in nine points while going 4-for-5 from the field in a win over Duke (Dec. 4).
- She followed with a career-high seven assists while adding six points, five rebounds, three steals and two blocked shots in a win over Oral Roberts (Dec. 14).
- Eliely had a career-high six steals in a win over No. 23 Minnesota (Jan. 20, 2019), when she had five in the fourth quarter to help the Huskers hold the Gophers without a field goal for the game's final six minutes. She added five steals at Wisconsin (Jan. 27, 2019).

HAIBY EARNS TWO BIG TEN WEEKLY HONORS

- Sophomore Sam Haiby leads Nebraska in assists (3.5 apg) and steals (1.6 spg) on the season, while ranking second in scoring (11.0 ppg).
- Haiby erupted for a career-high 28 points on 11-of-19 shooting to power Nebraska to a 90-85 OT win at Missouri (Nov. 10). She tied a career high with three threes against the Tigers, including the game-tying triple with three seconds left to send the game to OT tied at 76. She scored NU's first eight points and added 18 points after halftime, including two free throws with 13.3 seconds left to seal the win.
- Haiby helped the Huskers go 2-0 in her first week as a starter by leading Nebraska with 18.0 points per game to earn a spot on the Big Ten Weekly Honor Roll (Nov. 11).
- She added her second 20-point game of the year and third of her career with 20 points and a career-high four steals in a win over Oral Roberts (Dec. 14). She earned her second Big Ten Weekly Honor Roll selection (Dec. 16) this season.
- Haiby had 19 points at Michigan State (Dec. 31), when she had 15 points on 6-of-6 shooting in the first half.
- She pumped in 18 points, including 3-of-4 threes and 5-of-6 free throws in a win over Michigan (Jan. 19). She also had four assists against the Wolverines.
 - Haiby added 17 points and a career-high eight boards in a win over No. 24 Minnesota (Jan. 4).
- She had 11 points and a season-high seven assists to go with three steals, three rebounds and a block in a win over Wisconsin (Jan. 9). She added 11 points, six boards, three assists and a career-high five steals to help the Huskers complete a season sweep of the Badgers (Jan. 25).
 - Haiby produced 17 points, seven rebounds and four assists against Creighton (Nov. 24).
- She managed 10 points while leading the Huskers in rebounds (6), assists (5) and steals (3) and adding a block against Purdue (Jan. 22).
- Haiby had 10 points and six assists in a win over Manhattan (Dec. 22), and 10 points in wins over lowa (Dec. 28) and Southern (Nov. 20). She also had 10 points at Minnesota (Jan. 30).
- She opened the season with her first career start in a win over Alabama A&M (Nov. 6). She scored eight points against the Bulldogs, Morgan State (Nov. 14) and SIUE (Nov. 17).
- Haiby finished her freshman season as Nebraska's second-leading scorer with 10.0 points per game while coming off the bench in all 30 contests in 2018-19.
- Haiby scored a season-high 20 points early in her freshman season at Washington State. All 20 came after halftime for the Huskers.
- She was named the Big Ten Freshman of the Week (Feb. 4, 2019) after scoring her then-Big Tenbest with 17 points against Indiana (Feb. 3, 2019), which followed a 13-point effort in a road win at Purdue (Jan. 31, 2019).
- Haiby produced double figures in each of Nebraska's final four games of 2018-19. For the season, she finished in double figures 15 times. She owns 28 double-digit scoring efforts in her career, including 13 as a sophomore in 2019-20.
 - She ranked second among the Huskers with 78 assists (2.6 apg) as a freshman.
 - Haiby led the Huskers in free throws made (76) and attempted (106) in 2018-19.

BROWN BATTLING FOR BIG TEN SIXTH PLAYER AWARD

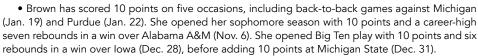
- Leigha Brown is a leading contender for Big Ten Sixth Player of the Year honors in 2019-20.
- Through 22 games, the 6-1 guard/forward from Auburn, Ind., leads the Huskers in scoring with 13.5 points per game, while adding 3.5 rebounds and 1.8 assists off the bench.
- Brown is the only player among the top 30 scorers in the Big Ten who has not started a game this year. The only other non-starter among the league's top 30 scorers is Indiana freshman Mackenzie Holmes (11.7 ppg), who has made a pair of starts.
- Brown leads the Huskers in free throws made (90) and attempted (116) while shooting 77.6 percent at the line. She is the first Husker guard to make more than 76 free throws in a season since . 2013 WNBA first-round draft pick Lindsey Moore in 2012-13 (121-150, .807).
- Brown erupted for a season-high 25 points to go along with five rebounds and four assists in the win over Manhattan (Dec. 22). Brown tied her career high with four three-pointers against the Jaspers. She had 18 points in the first half.
 - Brown went off for 24 points while grabbing five rebounds to play a major role in Nebraska's 90-



(#4) Sam Haiby, 5-9, So., Guard

85 OT win at Missouri (Nov. 10). She scored 18 points after halftime to help the Huskers, and she added a huge assist on Sam Haiby's game-tying three-pointer to send the contest to overtime.

- She added her third 20-point effort of the year with 20 points, including eight in the fourth quarter, to help Nebraska rally from a 10-point deficit to a win at Wisconsin (Jan. 25).
- She led Nebraska with 19 points, including 15 in the second half, at No. 20 Maryland (Jan. 16). She hit 6-of-9 shots from the field including both of her three-point attempts.
- Brown added a game-high 16 points while tying her career high with five assists in a win over Morgan State (Nov. 14). She scored 16 more in a win over Southern (Nov. 20), while pitching in four rebounds and three assists, before contributing 16 again in NU's win over USC (Nov. 29).
- She scored 15 points against Wisconsin (Jan. 9) and a team-high 15 at Minnesota (Jan. 30). She added 15 points in Nebraska's win over Oral Roberts (Dec. 15) and had 14 points and four rebounds against Creighton (Nov. 24).
- She scored 12 points including a pair of threes in a win over SIUE (Nov. 17).



- She owns 17 double-figure efforts on the year, including 10 games with 15 or more points.
- Brown ranked second among the Huskers in scoring during Big Ten play last season with 10.2 points per game to finish the year with averages of 9.6 points, 2.6 rebounds and 1.5 assists.
- She showed her explosiveness several times as a freshman, including a career-high 30-point outburst in a win over Purdue at Pinnacle Bank Arena (Feb. 10, 2019). She scored 22 in the second half against the Boilermakers to earn a spot on the Big Ten Weekly Honor Roll (Feb. 11, 2019).
- Brown had 20 points at NCAA Elite Eight qualifier Iowa (Jan. 3, 2019), which followed a 19-point effort in a win at Ohio State (Dec. 31, 2018). Those two performances earned Brown Big Ten Freshmanof-the-Week honors (Jan. 7, 2019).
 - Brown started Nebraska's final six games of 2018-19 after coming off the bench the first 24.
- She owns 29 double-figure scoring efforts in her career (17, 2019-20; 12, 2018-19), including five
- During a three-game European Tour in August of 2019, Brown led the Huskers by averaging 19.7 points per game in wins over teams from Italy and Spain.

VEERBEEK WORKING FOR BIGGER ROLE IN 2020

- · Ashtyn Veerbeek has worked hard to make greater contributions for the Huskers in 2019-20.
- The 6-2, sophomore, forward from Sioux Center, Iowa, has proven herself as one of the hardest working Huskers, claiming the team's 2019 Lifter-of-the-Year Award as a freshman.
- Through 21 games as a starter this season, Veerbeek is averaging 7.9 points and 4.9 rebounds to go along with 1.1 assists per game. She is shooting 45.6 percent from the field, including 40 percent (18-45) from three-point range and 75.6 percent (34-45) from the free throw line.
- Veerbeek has already produced more three-pointers (18-11), assists (23-18) and steals (12-9) than she did all last season for the Huskers from her power forward spot.
- She put up a season-high-tying 14 points at Rutgers (Jan. 12) when she set a career high by connecting on 4-of-7 three-pointers. She added five boards and three assists.
- Veerbeek set a season high with 14 points on a perfect shooting night in a win over Duke (Dec. 4). She went 5-for-5 from the field, including 3-for-3 from three-point range, while (#13) Ashtyn Veerbeek, 6-2, So., Forward hitting her only free throw attempt. She added five rebounds.



- She put up 13 points against Purdue (Jan. 22) and also scored 13 to go along with six rebounds in a win over Morgan State (Nov. 14).
 - Veerbeek had 12 points and eight rebounds in a win over Southern (Nov. 20).
- She had 11 points on 3-of-5 three-point shooting in a road win at Wisconsin (Jan. 25). Veerbeek's third three came with less than a minute left and gave Nebraska the lead for good to help complete a fourth-quarter rally from a 10-point deficit.
 - She sat out a win over Manhattan (Dec. 22) after suffering an ankle sprain against ORU (Dec. 14).
- Veerbeek opened the season by making her first start in a win over Alabama A&M (Nov. 6). She scored Nebraska's first points with a three on her way to finishing with 10 points and six rebounds.

Ē		
PHOSKERS HUSKERS		
H	1	1
		4

(#32) Leigha Brown, 6-1, So., Guard/Forward

NEB leads after 1st quarter NEB trails after 1st quarter NEB tied after 1st quarter NEB leads at the half NEB is tied at the half NEB is tied at the half NEB leads after 3rd quarter NEB trails after 3rd quarter NEB tied after 3rd quarter NEB in overtime NEB attempts more FG than opponent NEB attempts fewer FG than opponent NEB attempts same FG as opponent NEB makes more FG than opponent NEB makes fewer FG than opponent NEB makes same FG as opponent NEB has better FG Pct. than opponent NEB has better FG Pct. than opponent NEB shoots 50 percent or better FG NEB shoots less than 50 percent FG NEB shoots less than 40 percent FG NEB shoots fewer FT than opponent NEB makes more FT than opponent NEB makes more FT than opponent NEB makes more FT than opponent NEB makes fewer FT than opponent NEB makes same FT as opponent NEB makes fewer FT than opponent NEB makes more FT than opponent NEB makes same FT as opponent NEB has more rebounds than opponent NEB has same rebounds than opponent NEB has fewer o-rebounds than opponent NEB has same co-rebounds than opponent NEB has same turnovers than opponent NEB has fewer assists than opponent NEB has same steals than opponent NEB has sewer steals than opponent NEB has sewer steals than opponent NEB has sewer blocks than opponent NEB commits fewer fouls than opponent NEB commits same fouls as opponent O-0 NEB commits sewer fouls than opponent NEB commits same fouls as opponent O-1 NEB commits same fouls as opponent NEB commits same fouls as opponent O-1 NEB commits same fouls as opponent O-2 NEB h
NEB tied after 1st quarter NEB leads at the half NEB is tied after 3rd quarter NEB trails after 3rd quarter NEB tied after 3rd quarter NEB tied after 3rd quarter NEB in overtime NEB attempts more FG than opponent NEB attempts fewer FG than opponent NEB attempts same FG as opponent NEB attempts same FG as opponent NEB makes fewer FG than opponent NEB makes same FG as opponent NEB makes same FG as opponent NEB has better FG Pct. than opponent NEB has better FG Pct. than opponent NEB shoots 50 percent or better FG NEB shoots less than 50 percent FG NEB shoots less than 40 percent FG NEB shoots fewer FT than opponent NEB shoots same FT as opponent NEB makes more FT than opponent NEB makes fewer FT than opponent NEB makes rebounds than opponent NEB makes same FT as opponent NEB has fewer rebounds than opponent NEB has fewer rebounds than opponent NEB has fewer O-rebounds than opponent NEB has fewer O-rebounds than opponent NEB has fewer assists than opponent NEB has fewer assists than opponent NEB has fewer assists than opponent NEB has fewer steals than opponent NEB has fewer plocks than opponent NEB commits fewer fouls than opponent NEB commits same fouls as opponent O-0 NEB commits more fouls than opponent NEB commits same fouls as opponent O-1 NEB commits same fouls as opponent NEB commits same fouls as opponent NEB commits same fouls as opponent O-1 NEB commits same fouls a
NEB trails at the half NEB is tied at the half NEB leads after 3rd quarter NEB trails after 3rd quarter NEB trails after 3rd quarter NEB tied after 3rd quarter NEB tied after 3rd quarter NEB in overtime 1-1 NEB attempts more FG than opponent NEB attempts same FG as opponent NEB attempts same FG as opponent NEB makes more FG than opponent NEB makes fewer FG than opponent NEB makes same FG as opponent NEB makes same FG as opponent NEB has better FG Pct. than opponent NEB has better FG Pct. than opponent NEB shoots 50 percent or better FG NEB shoots less than 50 percent FG NEB shoots less than 40 percent FG NEB shoots less than 40 percent FG NEB shoots more FT than opponent NEB shoots same FT as opponent NEB makes more FT than opponent NEB has fewer rebounds than opponent NEB has fewer O-rebounds than opponent NEB has fewer assists than opponent NEB has fewer steals than opponent NEB has fewer steals than opponent NEB has same assists as opponent NEB has fewer steals than opponent NEB has same steals as opponent NEB has same steals than opponent NEB has more steals than opponent NEB has more steals than opponent NEB has fewer steals than opponent NEB has sewer steals than opponent NEB has more blocks than opponent NEB has sewer blocks than opponent NEB has sewer blocks than opponent NEB has more blocks than opponent NEB commits more fouls than opponent NEB commits more fouls than opponent NEB commits more fouls than opponent NEB commits seare decided by 9 or fewer points Games are decided by 9 or fewer points
NEB is tied at the half NEB leads after 3rd quarter NEB trails after 3rd quarter NEB tied after 3rd quarter NEB in overtime 1-1 NEB attempts more FG than opponent NEB attempts fewer FG than opponent NEB attempts same FG as opponent NEB makes more FG than opponent NEB makes fewer FG than opponent NEB makes fewer FG than opponent NEB makes same FG as opponent NEB makes same FG as opponent NEB has better FG Pct. than opponent NEB has better FG Pct. than opponent NEB shoots 50 percent or better FG NEB shoots less than 50 percent FG NEB shoots less than 50 percent FG NEB shoots less than 40 percent FG NEB shoots fewer FT than opponent NEB shoots fewer FT than opponent NEB makes more FT than opponent NEB makes fewer FT than opponent NEB makes fewer FT than opponent NEB makes fewer FT than opponent NEB makes same FT as opponent NEB makes same FT as opponent NEB has fewer rebounds than opponent NEB has fewer rebounds than opponent NEB has fewer rebounds than opponent NEB has fewer O-rebounds than opponent NEB has fewer O-rebounds than opponent NEB has fewer assists than opponent NEB has fewer assists than opponent NEB has fewer turnovers than opponent NEB has fewer turnovers than opponent NEB has fewer turnovers than opponent NEB has same turnovers than opponent NEB has same steals than opponent NEB has more steals than opponent NEB has same steals than opponent NEB has more steals than opponent NEB has more steals than opponent NEB has sewer steals than opponent NEB has sewer steals than opponent NEB has more blocks than opponent NEB has sewer steals than opponent NEB has sewer steals than opponent NEB has sewer steals than opponent NEB commits more fouls than opponent NEB commits more fouls than opponent NEB commits more fouls than opponent NEB commits same fouls as opponent O-0 NEB commits more fouls than opponent NEB commits same fouls as opponent O-0 NEB commits more fouls than opponent NEB commits same fouls as opponent O-0 O-0 NEB commits same fouls as opponent O-0
NEB trials after 3rd quarter NEB tied after 3rd quarter NEB in overtime NEB attempts more FG than opponent NEB attempts fewer FG than opponent NEB attempts same FG as opponent NEB makes more FG than opponent NEB makes fewer FG than opponent NEB makes fewer FG than opponent NEB makes fewer FG than opponent NEB makes same FG as opponent NEB has better FG Pct. than opponent NEB has worse FG Pct. than opponent NEB shoots 50 percent or better FG NEB shoots less than 50 percent FG NEB shoots less than 40 percent FG NEB shoots fewer FT than opponent NEB shoots fewer FT than opponent NEB shoots fewer FT than opponent NEB makes more FT than opponent NEB makes fewer FT than opponent NEB makes fewer FT than opponent NEB makes same FT as opponent NEB has fewer rebounds than opponent NEB has fewer rebounds than opponent NEB has same rebounds as opponent NEB has fewer O-rebounds than opponent NEB has fewer O-rebounds than opponent NEB has fewer assists than opponent NEB has fewer assists than opponent NEB has same easists than opponent NEB has fewer turnovers than opponent NEB has fewer turnovers than opponent NEB has fewer steals than opponent NEB has fewer blocks than opponent NEB commits more fouls than opponent NEB commits ame fouls than opponent NEB commits are decided by 9 or fewer p
NEB tied after 3rd quarter NEB in overtime NEB attempts more FG than opponent NEB attempts fewer FG than opponent NEB attempts same FG as opponent NEB makes more FG than opponent NEB makes fewer FG than opponent NEB makes fewer FG than opponent NEB makes fewer FG than opponent NEB makes same FG as opponent NEB has better FG Pct. than opponent NEB has worse FG Pct. than opponent NEB shoots 50 percent or better FG NEB shoots less than 50 percent FG NEB shoots less than 40 percent FG NEB shoots less than 40 percent FG NEB shoots fewer FT than opponent NEB shoots fewer FT than opponent NEB makes more FT than opponent NEB makes fewer FT than opponent NEB makes fewer FT than opponent NEB makes fewer FT than opponent NEB has more rebounds than opponent NEB has fewer rebounds than opponent NEB has same rebounds as opponent NEB has same O-rebounds than opponent NEB has fewer O-rebounds than opponent NEB has fewer assists than opponent NEB has fewer assists than opponent NEB has fewer assists than opponent NEB has fewer steals than opponent NEB has same steals as opponent O-0 NEB commits more fouls than opponent NEB commits same fouls as opponent O-0 NEB commits more fouls than opponent NEB commits same fouls as opponent O-0 NEB commits more fouls than opponent NEB commits same fouls as opponent O-0 NEB commits more fouls than opponent NEB commits same fouls as opponent O-0 NEB commits more fouls
NEB in overtime NEB attempts more FG than opponent NEB attempts fewer FG than opponent NEB attempts same FG as opponent NEB makes more FG than opponent NEB makes fewer FG than opponent NEB makes fewer FG than opponent NEB makes same FG as opponent NEB has better FG Pct. than opponent NEB has worse FG Pct. than opponent NEB shoots 50 percent or better FG NEB shoots less than 50 percent FG NEB shoots less than 40 percent FG NEB shoots less than 40 percent FG NEB shoots fewer FT than opponent NEB shoots fewer FT than opponent NEB makes more FT than opponent NEB makes fewer FT than opponent NEB makes fewer FT than opponent NEB makes same FT as opponent NEB has more rebounds than opponent NEB has fewer rebounds than opponent NEB has same rebounds as opponent NEB has same O-rebounds than opponent NEB has fewer O-rebounds than opponent NEB has same O-rebounds than opponent NEB has same o-rebounds as opponent NEB has fewer assists than opponent NEB has same steals than opponent NEB has fewer blocks than opponent NEB has fewer steals than opponent NEB has same steals as opponent O-0 NEB commits more fouls than opponent NEB commits more fouls than opponent NEB commits more fouls than opponent NEB commits same fouls as opponent O-0 NEB commits more fouls than opponent NEB commits same fouls as opponent O-0 NEB commits are fouls than opponent O-0
NEB attempts fewer FG than opponent NEB attempts same FG as opponent 2-0 NEB makes more FG than opponent NEB makes fewer FG than opponent NEB makes same FG as opponent 3-5 NEB makes same FG as opponent NEB has better FG Pct. than opponent NEB has worse FG Pct. than opponent 3-3 NEB shoots 50 percent or better FG NEB shoots less than 50 percent FG NEB shoots less than 40 percent FG NEB shoots less than 40 percent FG NEB shoots fewer FT than opponent NEB shoots fewer FT than opponent NEB makes more FT than opponent NEB makes fewer FT than opponent NEB makes fewer FT than opponent NEB makes same FT as opponent NEB makes same FT as opponent NEB has more rebounds than opponent NEB has fewer rebounds than opponent NEB has same rebounds as opponent NEB has fewer O-rebounds than opponent NEB has fewer assists than opponent NEB has fewer steals than opponent NEB has fewer fouls than opponent NEB has fewer steals than opponent NEB has fewer fouls than opponent NEB has same steals as opponent NEB commits more fouls than opponent NEB commits same fouls as opponent O-0 NEB has are decided by 9 or fewer points Games are decided by 9 or fewe
NEB makes more FG than opponent NEB makes fewer FG than opponent NEB makes fewer FG than opponent NEB makes same FG as opponent NEB has better FG Pct. than opponent NEB has worse FG Pct. than opponent NEB shoots 50 percent or better FG NEB shoots less than 50 percent FG NEB shoots less than 50 percent FG NEB shoots less than 40 percent FG NEB shoots less than 40 percent FG NEB shoots fewer FT than opponent NEB shoots fewer FT than opponent NEB shoots same FT as opponent NEB makes more FT than opponent NEB makes fewer FT than opponent NEB makes fewer FT than opponent NEB has more rebounds than opponent NEB has more rebounds than opponent NEB has more O-rebounds than opponent NEB has more O-rebounds than opponent NEB has fewer O-rebounds than opponent NEB has fewer assists than opponent NEB has more assists than opponent NEB has more assists than opponent NEB has more turnovers than opponent NEB has fewer turnovers than opponent NEB has more steals than opponent NEB has more steals than opponent NEB has same turnovers as opponent NEB has sewer turnovers than opponent NEB has sewer steals than opponent NEB has some steals than opponent NEB has some steals than opponent NEB has some steals than opponent NEB has sewer blocks than opponent NEB has sewer blocks than opponent NEB has same blocks as opponent O-0 NEB has same steals as opponent O-0 NEB commits more fouls than opponent O-0
NEB makes fewer FG than opponent NEB makes same FG as opponent O-1 NEB has better FG Pct. than opponent NEB shoots 50 percent or better FG NEB shoots less than 50 percent FG NEB shoots less than 50 percent FG NEB shoots less than 40 percent FG NEB shoots less than 40 percent FG NEB shoots fewer FT than opponent NEB shoots fewer FT than opponent NEB shoots same FT as opponent NEB makes more FT than opponent NEB makes fewer FT than opponent NEB makes fewer FT than opponent NEB makes fewer FT than opponent NEB has more rebounds than opponent NEB has more rebounds than opponent NEB has fewer rebounds than opponent NEB has more O-rebounds than opponent NEB has more O-rebounds than opponent NEB has fewer O-rebounds as opponent NEB has fewer assists than opponent NEB has more assists than opponent NEB has more assists than opponent NEB has fewer assists than opponent NEB has fewer assists than opponent NEB has fewer turnovers than opponent NEB has fewer steals than opponent NEB has more steals than opponent NEB has same turnovers as opponent O-0 NEB has more steals than opponent NEB has fewer steals than opponent NEB has fewer steals than opponent NEB has same steals as opponent O-0 NEB has more blocks than opponent NEB has fewer fouls than opponent NEB commits fewer fouls than opponent NEB commits more fouls than opponent NEB commits more fouls than opponent NEB commits fewer fouls than opponent NEB commits more fouls than opponent NEB commits more fouls than opponent NEB commits same fouls as opponent O-0
NEB makes same FG as opponent NEB has better FG Pct. than opponent NEB has worse FG Pct. than opponent 3-3 NEB shoots 50 percent or better FG NEB shoots less than 50 percent FG 15-7 NEB shoots 40 percent or better FG NEB shoots less than 40 percent FG 1-2 NEB shoots more FT than opponent NEB shoots fewer FT than opponent NEB shoots same FT as opponent NEB makes more FT than opponent NEB makes fewer FT than opponent NEB makes fewer FT than opponent NEB makes same FT as opponent NEB has more rebounds than opponent NEB has more rebounds than opponent NEB has same rebounds than opponent NEB has more O-rebounds than opponent NEB has same O-rebounds than opponent NEB has same O-rebounds as opponent NEB has same o-rebounds as opponent NEB has same assists than opponent NEB has more assists than opponent NEB has fewer assists than opponent NEB has same assists as opponent O-0 NEB has more turnovers than opponent NEB has fewer turnovers than opponent NEB has fewer steals than opponent NEB has more steals than opponent NEB has same steals as opponent O-0 NEB has more blocks than opponent NEB has fewer steals than opponent NEB has fewer steals than opponent NEB has same blocks as opponent O-0 NEB has more blocks than opponent NEB commits more fouls than opponent O-1 Games are decided by 20 or more points Games are decided by 9 or fewer points Games are decided by 9 or fewer points Games are decided by 5 or fewer points
NEB has better FG Pct. than opponent NEB has worse FG Pct. than opponent 3-3 NEB shoots 50 percent or better FG NEB shoots less than 50 percent FG 15-7 NEB shoots 40 percent or better FG NEB shoots less than 40 percent FG 1-2 NEB shoots less than 40 percent FG NEB shoots less than 40 percent FG NEB shoots fewer FT than opponent NEB shoots same FT as opponent NEB makes more FT than opponent NEB makes fewer FT than opponent NEB makes fewer FT than opponent NEB makes same FT as opponent NEB has more rebounds than opponent NEB has fewer rebounds than opponent NEB has same rebounds than opponent NEB has fewer O-rebounds than opponent NEB has fewer O-rebounds as opponent NEB has fewer assists than opponent NEB has more assists than opponent NEB has fewer assists than opponent NEB has more turnovers than opponent NEB has more steals than opponent NEB has same turnovers than opponent NEB has fewer steals than opponent NEB has sewer steals than opponent NEB has more steals than opponent NEB has sewer steals than opponent NEB has fewer fouls than opponent NEB has same blocks than opponent NEB commits more fouls th
NEB has worse FG Pct. than opponent NEB shoots 50 percent or better FG NEB shoots less than 50 percent FG 15-7 NEB shoots 40 percent or better FG NEB shoots less than 40 percent FG 1-2 NEB shoots more FT than opponent NEB shoots fewer FT than opponent NEB shoots same FT as opponent NEB makes more FT than opponent NEB makes fewer FT than opponent NEB makes fewer FT than opponent NEB makes fewer FT than opponent NEB has more rebounds than opponent NEB has more rebounds than opponent NEB has same rebounds as opponent NEB has more O-rebounds than opponent NEB has more O-rebounds than opponent NEB has more assists than opponent NEB has more assists than opponent NEB has more assists than opponent NEB has more turnovers than opponent NEB has same assists as opponent NEB has more turnovers than opponent NEB has more steals than opponent NEB has same steals than opponent NEB has more steals than opponent NEB has more blocks than opponent NEB has fewer steals than opponent NEB has same steals as opponent NEB has fewer blocks than opponent NEB has fewer blocks than opponent NEB has same blocks as opponent NEB commits fewer fouls than opponent NEB commits more fouls than opponent NEB commits fewer fouls than opponent NEB commits same fouls as opponent NEB commits same fouls as opponent O-1 Games are decided by 90 or more points Games are decided by 90 or fewer points Games are decided by 50 or fewer points Games are decided by 50 or fewer points
NEB shoots less than 50 percent FG NEB shoots 40 percent or better FG NEB shoots less than 40 percent FG NEB shoots less than 40 percent FG NEB shoots more FT than opponent NEB shoots fewer FT than opponent NEB shoots same FT as opponent NEB shoots same FT as opponent NEB makes more FT than opponent NEB makes fewer FT than opponent NEB makes fewer FT than opponent NEB makes same FT as opponent NEB has more rebounds than opponent NEB has fewer rebounds than opponent NEB has same rebounds than opponent NEB has more O-rebounds than opponent NEB has fewer O-rebounds than opponent NEB has same O-rebounds as opponent NEB has more assists than opponent NEB has fewer assists than opponent NEB has fewer assists than opponent NEB has fewer turnovers than opponent NEB has same assists as opponent NEB has fewer turnovers than opponent NEB has fewer steals than opponent NEB has same steals than opponent NEB has same steals than opponent NEB has fewer steals than opponent NEB has fewer blocks than opponent NEB has fewer blocks than opponent NEB has fewer blocks than opponent NEB commits more fouls than opponent NEB commits more fouls than opponent NEB commits fewer fouls as opponent O-0
NEB shoots 40 percent or better FG NEB shoots less than 40 percent FG 1-2 NEB shoots more FT than opponent NEB shoots fewer FT than opponent NEB shoots same FT as opponent NEB shoots same FT as opponent NEB makes more FT than opponent NEB makes fewer FT than opponent NEB makes fewer FT than opponent NEB makes same FT as opponent NEB has more rebounds than opponent NEB has fewer rebounds than opponent NEB has same rebounds as opponent NEB has more O-rebounds than opponent NEB has fewer O-rebounds than opponent NEB has same O-rebounds as opponent NEB has more assists than opponent NEB has more assists than opponent NEB has more turnovers than opponent NEB has same assists as opponent NEB has same turnovers than opponent NEB has same turnovers than opponent NEB has same turnovers as opponent NEB has fewer steals than opponent NEB has more steals than opponent NEB has same steals as opponent NEB has fewer blocks than opponent NEB has same blocks than opponent NEB has same blocks than opponent NEB has fewer fouls than opponent NEB commits more fouls than opponent NEB commits fewer fouls than opponent NEB commits fewer fouls than opponent NEB commits same fouls as opponent O-0 Games are decided by 20 or more points Games are decided by 9 or fewer points Games are decided by 9 or fewer points Games are decided by 5 or fewer points
NEB shoots less than 40 percent FG NEB shoots more FT than opponent NEB shoots fewer FT than opponent NEB shoots same FT as opponent NEB makes more FT than opponent NEB makes fewer FT than opponent NEB makes fewer FT than opponent NEB makes same FT as opponent NEB has more rebounds than opponent NEB has fewer rebounds than opponent NEB has same rebounds as opponent NEB has same rebounds than opponent NEB has more O-rebounds than opponent NEB has fewer O-rebounds than opponent NEB has same O-rebounds as opponent NEB has more assists than opponent NEB has more assists than opponent NEB has more turnovers than opponent NEB has fewer turnovers than opponent NEB has fewer turnovers than opponent NEB has fewer turnovers than opponent NEB has more steals than opponent NEB has same steals than opponent NEB has fewer steals than opponent NEB has fewer steals than opponent NEB has more blocks than opponent NEB has fewer blocks than opponent NEB has fewer blocks than opponent NEB commits more fouls than opponent NEB commits more fouls than opponent NEB commits fewer fouls than opponent NEB commits fewer fouls than opponent NEB commits more fouls than opponent NEB commits more fouls as opponent O-0 One opponent NEB commits more fouls as opponent NEB commits more fouls as opponent NEB commits more fouls as opponent O-1 One opponent O-1 One opponent O-2 One opponent O-3 One opponent O-4 O-5 One opponent O-6 One opponent O-7 O-7 One opponent O-8 One opponent O-9 One opponent
NEB shoots fewer FT than opponent NEB shoots same FT as opponent O-0 NEB makes more FT than opponent NEB makes fewer FT than opponent NEB makes fewer FT than opponent NEB makes same FT as opponent NEB has more rebounds than opponent NEB has fewer rebounds than opponent NEB has same rebounds as opponent NEB has more O-rebounds than opponent NEB has fewer O-rebounds than opponent NEB has same O-rebounds as opponent NEB has more assists than opponent NEB has more assists than opponent NEB has more turnovers than opponent NEB has more turnovers than opponent NEB has more steals than opponent NEB has same turnovers as opponent NEB has more steals than opponent NEB has more steals than opponent NEB has fewer steals than opponent NEB has more blocks than opponent NEB has more blocks than opponent NEB has fewer blocks than opponent NEB commits more fouls than opponent NEB commits fewer fouls than opponent
NEB shoots same FT as opponent NEB makes more FT than opponent NEB makes fewer FT than opponent NEB makes same FT as opponent NEB makes same FT as opponent NEB has more rebounds than opponent NEB has fewer rebounds than opponent NEB has same rebounds as opponent NEB has more O-rebounds than opponent NEB has fewer O-rebounds than opponent NEB has same O-rebounds as opponent NEB has same O-rebounds as opponent NEB has more assists than opponent NEB has more assists than opponent NEB has same assists as opponent NEB has more turnovers than opponent NEB has fewer turnovers than opponent NEB has same turnovers as opponent NEB has more steals than opponent NEB has more steals than opponent NEB has same steals than opponent NEB has fewer steals than opponent NEB has more blocks than opponent NEB has fewer blocks than opponent NEB commits fewer fouls than opponent NEB commits more fouls than opponent NEB commits fewer fouls than opponent NEB commits fewer fouls than opponent NEB commits same fouls as opponent O-0 Games are decided by 20 or more points Games are decided by 9 or fewer points Games are decided by 9 or fewer points Games are decided by 5 or fewer points Games are decided by 5 or fewer points
NEB makes more FT than opponent 3-4 NEB makes fewer FT than opponent 3-4 NEB makes same FT as opponent 1-0 NEB has more rebounds than opponent 4-3 NEB has fewer rebounds than opponent 4-3 NEB has same rebounds as opponent 1-1 NEB has more O-rebounds than opponent 7-2 NEB has fewer O-rebounds than opponent 8-3 NEB has same O-rebounds as opponent 0-2 NEB has more assists than opponent 2-6 NEB has more assists than opponent 0-0 NEB has more turnovers than opponent 0-0 NEB has fewer turnovers than opponent 7-3 NEB has fewer turnovers than opponent 0-0 NEB has more steals than opponent 0-0 NEB has more steals than opponent 0-0 NEB has more blocks than opponent 13-5 NEB has fewer blocks than opponent 0-0 NEB has more blocks than opponent 0-0 NEB commits more fouls than opponent 0-0 NEB commits fewer fouls than opponent 0-1 NEB commits fewer fouls than opponent 0-1 NEB commits fewer fouls than opponent 0-1 Games are decided by 20 or more points 0-1 Games are decided by 9 or fewer points 0-1 Games are decided by 9 or fewer points 0-1 Games are decided by 5 or fewer points 0-1
NEB makes fewer FT than opponent NEB makes same FT as opponent 1-0 NEB has more rebounds than opponent NEB has fewer rebounds than opponent NEB has same rebounds as opponent 1-1 NEB has more O-rebounds than opponent NEB has fewer O-rebounds than opponent NEB has same O-rebounds as opponent NEB has same O-rebounds as opponent NEB has more assists than opponent NEB has fewer assists than opponent NEB has more turnovers than opponent NEB has more turnovers than opponent NEB has fewer turnovers than opponent NEB has same turnovers as opponent NEB has more steals than opponent NEB has more steals than opponent NEB has fewer steals than opponent NEB has more blocks than opponent NEB has more blocks than opponent NEB has fewer blocks than opponent NEB commits more fouls than opponent NEB commits fewer fouls as opponent O-1 Games are decided by 20 or more points Games are decided by 9 or fewer points Games are decided by 9 or fewer points Games are decided by 5 or fewer points
NEB makes same FT as opponent NEB has more rebounds than opponent NEB has fewer rebounds than opponent NEB has same rebounds as opponent NEB has more O-rebounds than opponent NEB has fewer O-rebounds than opponent NEB has same O-rebounds as opponent NEB has same O-rebounds as opponent NEB has more assists than opponent NEB has fewer assists than opponent NEB has same assists as opponent NEB has more turnovers than opponent NEB has fewer turnovers than opponent NEB has same turnovers as opponent NEB has more steals than opponent NEB has fewer steals than opponent NEB has more blocks than opponent NEB has more blocks than opponent NEB has fewer blocks than opponent NEB commits more fouls than opponent NEB commits fewer fouls as opponent O-1 Games are decided by 20 or more points Games are decided by 9 or fewer points Games are decided by 9 or fewer points Games are decided by 5 or fewer points Games are decided by 5 or fewer points
NEB has fewer rebounds than opponent NEB has same rebounds as opponent 1-1 NEB has more O-rebounds than opponent NEB has fewer O-rebounds than opponent NEB has same O-rebounds as opponent NEB has more assists than opponent NEB has fewer assists than opponent NEB has fewer assists than opponent NEB has more turnovers than opponent NEB has more turnovers than opponent NEB has fewer turnovers than opponent NEB has same turnovers as opponent NEB has more steals than opponent NEB has more steals than opponent NEB has fewer steals than opponent NEB has fewer blocks than opponent NEB has more blocks than opponent NEB has fewer blocks than opponent NEB has fewer blocks than opponent NEB commits more fouls than opponent NEB commits fewer fouls than opponent NEB commits fewer fouls than opponent O-0 Games are decided by 20 or more points Games are decided by 9 or fewer points Games are decided by 9 or fewer points Games are decided by 5 or fewer points Games are decided by 5 or fewer points Games are decided by 5 or fewer points
NEB has more O-rebounds than opponent NEB has fewer O-rebounds than opponent NEB has fewer O-rebounds than opponent NEB has same O-rebounds as opponent NEB has more assists than opponent NEB has fewer assists than opponent NEB has same assists as opponent NEB has more turnovers than opponent NEB has fewer turnovers than opponent NEB has same turnovers than opponent NEB has more steals than opponent NEB has more steals than opponent NEB has fewer steals than opponent NEB has more blocks than opponent NEB has more blocks than opponent NEB has fewer blocks than opponent NEB has fewer blocks than opponent NEB commits more fouls than opponent NEB commits fewer fouls as opponent O-1 Games are decided by 20 or more points Games are decided by 9 or fewer points Games are decided by 9 or fewer points Games are decided by 5 or fewer points Games are decided by 5 or fewer points
NEB has fewer O-rebounds than opponent NEB has same O-rebounds as opponent O-2 NEB has more assists than opponent NEB has fewer assists than opponent O-0 NEB has same assists as opponent NEB has more turnovers than opponent NEB has fewer turnovers than opponent NEB has same turnovers as opponent NEB has more steals than opponent NEB has more steals than opponent NEB has more steals than opponent NEB has same steals as opponent NEB has more blocks than opponent NEB has more blocks than opponent NEB has fewer blocks than opponent NEB has same blocks as opponent NEB commits more fouls than opponent NEB commits fewer fouls than opponent NEB commits fewer fouls than opponent O-1 Games are decided by 20 or more points Games are decided by 9 or fewer points Games are decided by 9 or fewer points Games are decided by 5 or fewer points
NEB has same O-rebounds as opponent NEB has more assists than opponent NEB has fewer assists than opponent NEB has same assists as opponent NEB has more turnovers than opponent NEB has fewer turnovers than opponent NEB has same turnovers as opponent NEB has more steals than opponent NEB has more steals than opponent NEB has same steals as opponent NEB has same steals as opponent NEB has same blocks than opponent NEB has fewer blocks than opponent NEB has fewer blocks than opponent NEB commits more fouls than opponent NEB commits fewer fouls than opponent NEB commits fewer fouls than opponent NEB commits fewer fouls than opponent O-1 Games are decided by 20 or more points Games are decided by 9 or fewer points Games are decided by 9 or fewer points Games are decided by 5 or fewer points Games are decided by 5 or fewer points 4-2
NEB has more assists than opponent NEB has fewer assists than opponent NEB has same assists as opponent NEB has more turnovers than opponent NEB has fewer turnovers than opponent NEB has same turnovers as opponent NEB has same turnovers as opponent NEB has more steals than opponent NEB has fewer steals than opponent NEB has fewer steals than opponent NEB has more blocks than opponent NEB has more blocks than opponent NEB has fewer blocks than opponent NEB commits more fouls than opponent NEB commits more fouls than opponent NEB commits fewer fouls than opponent NEB commits fewer fouls as opponent O-1 Games are decided by 20 or more points Games are decided by 9 or fewer points Games are decided by 9 or fewer points Games are decided by 5 or fewer points Games are decided by 5 or fewer points
NEB has fewer assists than opponent NEB has same assists as opponent NEB has more turnovers than opponent NEB has fewer turnovers than opponent NEB has same turnovers as opponent NEB has same turnovers as opponent NEB has fewer steals than opponent NEB has fewer steals than opponent NEB has same steals as opponent NEB has more blocks than opponent NEB has fewer blocks than opponent NEB has same blocks as opponent NEB commits more fouls than opponent NEB commits fewer fouls than opponent NEB commits fewer fouls than opponent NEB commits fewer fouls as opponent O-1 Games are decided by 20 or more points Games are decided by 9 or fewer points Games are decided by 9 or fewer points Games are decided by 5 or fewer points Games are decided by 5 or fewer points
NEB has more turnovers than opponent NEB has fewer turnovers than opponent NEB has same turnovers as opponent NEB has more steals than opponent NEB has fewer steals than opponent NEB has same steals as opponent NEB has more blocks than opponent NEB has more blocks than opponent NEB has fewer blocks than opponent NEB commits more fouls than opponent NEB commits fewer fouls than opponent NEB commits fewer fouls as opponent NEB commits fewer fouls as opponent O-1 Games are decided by 20 or more points Games are decided by 9 or fewer points Games are decided by 9 or fewer points Games are decided by 5 or fewer points Games are decided by 5 or fewer points
NEB has fewer turnovers than opponent NEB has same turnovers as opponent O-0 NEB has more steals than opponent NEB has fewer steals than opponent O-0 NEB has same steals as opponent O-0 NEB has more blocks than opponent NEB has fewer blocks than opponent NEB has same blocks as opponent O-0 NEB commits more fouls than opponent NEB commits fewer fouls than opponent NEB commits fewer fouls than opponent NEB commits fewer fouls as opponent O-1 Games are decided by 20 or more points Games are decided by 9 or fewer points Games are decided by 5 or fewer points Games are decided by 5 or fewer points 4-2
NEB has same turnovers as opponent NEB has more steals than opponent NEB has fewer steals than opponent NEB has same steals as opponent NEB has more blocks than opponent NEB has fewer blocks than opponent NEB has same blocks as opponent NEB commits more fouls than opponent NEB commits fewer fouls than opponent NEB commits fewer fouls as opponent NEB commits same fouls as opponent O-1 Games are decided by 20 or more points Games are decided by 9 or fewer points Games are decided by 5 or fewer points Games are decided by 5 or fewer points 4-2
NEB has fewer steals than opponent NEB has same steals as opponent 2-0 NEB has more blocks than opponent NEB has fewer blocks than opponent NEB commits more fouls than opponent NEB commits fewer fouls than opponent NEB commits fewer fouls than opponent NEB commits same fouls as opponent O-1 Games are decided by 20 or more points Games are decided by 9 or fewer points Games are decided by 5 or fewer points 4-2
NEB has same steals as opponent NEB has more blocks than opponent NEB has fewer blocks than opponent NEB has same blocks as opponent NEB commits more fouls than opponent NEB commits fewer fouls than opponent NEB commits fewer fouls as opponent O-1 Games are decided by 20 or more points Games are decided by 10 or more points Games are decided by 9 or fewer points Games are decided by 5 or fewer points 4-2
NEB has more blocks than opponent NEB has fewer blocks than opponent NEB has same blocks as opponent NEB commits more fouls than opponent NEB commits fewer fouls than opponent NEB commits same fouls as opponent O-1 Games are decided by 20 or more points Games are decided by 10 or more points Games are decided by 9 or fewer points Games are decided by 5 or fewer points 4-2
NEB has same blocks as opponent NEB commits more fouls than opponent NEB commits fewer fouls than opponent NEB commits same fouls as opponent Games are decided by 20 or more points Games are decided by 10 or more points Games are decided by 9 or fewer points Games are decided by 5 or fewer points 4-2
NEB commits more fouls than opponent NEB commits fewer fouls than opponent NEB commits same fouls as opponent O-1 Games are decided by 20 or more points Games are decided by 10 or more points Games are decided by 9 or fewer points Games are decided by 5 or fewer points 4-2
NEB commits fewer fouls than opponent NEB commits same fouls as opponent O-1 Games are decided by 20 or more points Games are decided by 10 or more points Games are decided by 9 or fewer points Games are decided by 5 or fewer points 4-2
Games are decided by 20 or more points 5-0 Games are decided by 10 or more points 10-1 Games are decided by 9 or fewer points 5-6 Games are decided by 5 or fewer points 4-2
Games are decided by 9 or fewer points 5-6 Games are decided by 5 or fewer points 4-2
Games are decided by 9 or fewer points 5-6 Games are decided by 5 or fewer points 4-2
Games are decided by 5 or fewer points 4-2
Games are decided by 3 or fewer points 2-0
Overtime Games 1-1
Playing on Monday 0-0 Playing on Tuesday 0-1
Playing on Wednesday 3-1
Playing on Thursday 2-2 Playing on Friday 1-0
Playing on Saturday 5-0
Playing on Sunday 4-3 Playing in November 7-1
Playing in November 7-1 Playing in December 4-1
Playing in January 4-4
Playing in February 0-1 Playing in March 0-0

ASSOCIATED PRESS TOP 25 - WEEK 14

(MONDAY, FEB. 3, 2020)

1-South Carolina (21-1) [26] 746 (1)
2-Baylor (19-1) [3]718 (2
3-Oregon (19-2) 673 (3
4-UConn (19-1)
5-Louisville (21-1) [1] 641 (5
6-Stanford (20-2)
7-NC State (21-1) 563 (7)
8-Mississippi State (19-3) 533 (9
9-Oregon State (18-4) 505 (10
10-UCLA (19-2) 462 (8
11-Gonzaga (22-1) 437 (12
12-Arizona (18-3) 413 (16
13-Maryland (17-4) 371 (17
14-DePaul (20-3)
15-Kentucky (17-4) 302 (13
16-Texas A&M (18-4)291 (15
17-Florida State (18-4) 272 (14
18-Indiana (17-5)194 (20
19-Arizona State (16-6)182 (NR
20-lowa (18-4) 172 (18
21-Northwestern (19-3) 171 (23
22-South Dakota (21-2)143 (21
23-Tennessee (17-5) 90 (22
24-Missouri State (18-3) 77 (24
25-Arkansas (18-4)68 (NR
Note: Nebraska 2019-20 opponents in italics
Opponents Receiving Votes:

USA TODAY COACHES TOP 25 (TUESDAY FEB. 4, 2020)

(TOESDAI, FEB. 4, 2020)
1-Baylor (19-1) [18]
2-South Carolina (21-1) [13] 777 (2)
3-Oregon (20-2) [1]
4-Louisville (21-1)706 (4)
5-Stanford (20-2)
6-UConn (19-2)
7-NC State (21-1) 598 (7)
8-Mississippi State (20-3) 553 (8)
9-Oregon State (18-4)536 (10)
10-UCLA (19-2) 490 (9)
11-Gonzaga (22-1) 484 (11)
12-Maryland (18-4) 410 (16)
12-Arizona (18-3) 410 (17)
14-DePaul (20-3)
15-Kentucky (17-4)
16-Texas A&M (18-4) 280 (15)
17-South Dakota (21-2)277 (18)
18-Florida State (18-4)251 (14)
19-Missouri State (18-3)219 (21)
20-lowa (18-4)
21-Arizona State (16-6)148 (20)
22-Indiana (18-5)
23-Northwestern (19-3)116 (NR)
24-Florida Gulf Coast (22-2) 103 (24)
25-Tennessee (17-5) 86 (22)
Note: Nebraska 2019-20 opponents in italics.
Opponents Receiving Votes:
3

- She had 10 points, six rebounds and a career-high-matching two steals against SIUE (Nov. 17).
- Veerbeek owns eight double-figure scoring efforts this season.
- She had nine points, five rebounds, three assists, a block and a steal in a 90-85 OT win at Missouri (Nov. 10). Veerbeek pitched in nine points and six rebounds against Creighton (Nov. 24).
- She had seven points, seven rebounds and a career-high four assists in a win over ORU (Dec. 14), despite suffering an ankle sprain in the second half.
 - Veerbeek scored seven points, including Nebraska's first five, in a win over Wisconsin (Jan. 9).
 - Veerbeek had five points, a season-high 10 rebounds and two blocks in a win over USC (Nov. 29).
 - Last season, Veerbeek averaged 6.9 points and ranked second with 5.5 rebounds per game.
- Veerbeek scored a career-high 19 points and grabbed eight rebounds in a win at Illinois (Jan. 17, 2019). It was one of seven double-figure scoring efforts for Veerbeek on the year.
- She notched her first career double-double with 14 points and a career-high 14 rebounds in a win over San Jose State (Dec. 8, 2019).
- Veerbeek earned a spot on the Miami Thanksgiving Classic All-Tournament Team by producing 13 points and nine rebounds in a win over NCAA Tournament-bound Radford (Nov. 25, 2018).

MERSHON PREPARED FOR ANY ROLE INSIDE

- Kayla Mershon is ready to provide any kind of contribution needed inside for the Huskers as a sophomore in 2019-20.
- The 6-3 forward from Chanhassen, Minn., started Nebraska's final 14 games of 2018-19, providing defensive stability and solid all-around play. Mershon averaged 3.2 points and 3.0 rebounds while also owning Nebraska's best assist-to-turnover ratio (27-12) on the season.
- Mershon is averaging 1.5 points and 2.2 rebounds in 2019-20. She made her only start against Manhattan (Dec. 22) in place of an injured Ashtyn Veerbeek. Mershon finished with four points, four rebounds, two assists and a steal.
- She opened her sophomore season with four points, five rebounds and a block in a win over Alabama A&M (Nov. 6).
- She matched her season highs with four points and a steal in a win over Sacred Heart (Nov. 30).
- Mershon scored four points, two rebounds and a steal in 16 minutes off the bench in a win over ORU (Dec. 14).
- She added four rebounds, a block and a steal in NU's 90-85 OT win at Missouri (Nov. 6). She pitched in two points, four boards and a block in a win over Morgan State (Nov. 14) and had a season-high six rebounds vs. Creighton (Nov. 24).



(#44) Kayla Mershon, 6-3, So., Forward

• She added five rebounds and an assist in Nebraska's win over No. 24 Minnesota (Jan. 4), before getting two points and four boards - all in the first half - at Minnesota (Jan. 30).

GRADUATE TRANSFER HUDSON RETURNS AFTER REDSHIRT

- Nebraska graduate transfer Kristian Hudson returned to the court by scoring four points, grabbing three rebounds and dishing out an assist in NU's win over Alabama A&M (Nov. 6).
- Hudson is averaging 1.2 points and 0.8 rebounds this season, while playing in 13 games.
- She ignited the Huskers with a second-quarter three-pointer her first of the season to spark a 14-5 Nebraska surge that put the Huskers in control the rest of the game in a 78-69 win over lowa (Dec. 28).
- The 5-5 guard from Birmingham, Ala., averaged 2.4 points and 1.6 rebounds through Nebraska's first seven games last season before missing a win over Kansas (Dec. 5, 2019).
- She missed the final 23 games of 2018-19 with a foot injury that required surgery in December, 2018.
- Hudson was a three-year starter at Florida International before joining the Huskers late in the summer of 2018, following her graduation from FIU.
- She had 1,076 points, 372 rebounds, 383 assists and 107 steals in 89 games with 87 starts at FIU. She averaged 14.5 points and 4.5 rebounds per game as a senior in 2017-18.
- Hudson ranks 11th in points (1,109) and fifth in assists (398) among active Big Ten players.



(#11) Kristian Hudson, 5-5, RSr., Guard

AUSTRALIAN BOURNE BRINGS STRONG IDENTITY

- Isabelle Bourne is averaging 5.9 points and 4.8 rebounds through the first 22 games of her college career, including career highs with 13 points, three blocks and two steals in a career-high 27 minutes against Ohio State (Feb. 2).
- She added 11 points and a career-high eight rebounds in a win over Wisconsin (Jan. 9).
- Bourne followed with nine points and a career-high-tying eight rebounds at Rutgers (Jan. 12).
- Over the last eight games, Bourne is averaging 8.6 points and 5.0 rebounds, including eight points, five boards and two blocks in a win at Wisconsin (Jan. 25). She added eight points, four boards and career highs with three blocks and two steals at Minnesota (Jan. 30). She also had eight points, all in the second half, and four rebounds at No. 20 Maryland (Jan. 16).
- Bourne played big in Nebraska's big games early in her career, including then-career highs of eight points and seven rebounds in a Big Ten-opening win over Iowa (Dec. 28). She scored eight straight points in the second quarter while knocking down two threes to cap a 14-5 surge that put the Huskers in the lead the rest of the way.
- In the Big Ten/ACC Challenge win over Duke (Dec. 4), the 6-2 freshman from Canberra, Australia, had six points, seven rebounds and a career-high two blocks.



(#34) Isabelle Bourne, 6-2, Fr., Forward

- She had eight points and six boards in a win over USC (Nov. 29) at the South Point Shootout.
- Bourne had six points and seven rebounds in a win over Manhattan (Dec. 22).
- She had seven points, including her first career three, to go along with three rebounds against Creighton (Nov. 24), and added seven points and four boards against Purdue (Jan. 22).
 - Bourne had eight points and six boards in a win over Morgan State (Nov. 14).
- Bourne was a major factor in Australia's silver medal at the FIBA U19 World Cup, averaging 8.4 points, 5.1 rebounds and 1.1 assists in 23.1 minutes per game over seven contests for the Gems.
- Australia went 5-2 at the World Cup with both losses to the USA U19 team, including an overtime setback in the gold medal game.
- One of the most talented young players in Australia, Bourne joined the Huskers in August of 2019 after helping the Gems to a silver medal at 2019 FIBA Under-19 World Cup in Bangkok, Thailand, July 20-28.
- The Australian U19 National Team entered the tournament ranked No. 7 in the world, but came up just short of the gold medal, falling 74-70 in overtime to the United States.
 - Bourne averaged 8.4 points, 5.1 rebounds and 1.1 assists in 23.1 minutes for the Gems.
- In 2017, Bourne led Australia's U17 team to gold at the Oceania Championship in Guam by averaging 19 points, 9.8 rebounds and 2.6 assists to claim a spot on the all-tournament team.
- She was also the MVP of the 2017 FIBA Under-18 Asia Cup 3-on-3 tournament in Mongolia, leading her team to another gold medal. Bourne was also named to the Gems squad for the 2018 FIBA Under-18 Asian Championships.
- •Bourne trained at the Australian Institute of Sport and Basketball Australia's Centre of Excellence. She was a developmental player in the University of Canberra Capitals program.
- •Issie's sister, Callie, is a sophomore at Idaho State. Callie, a 5-9 guard, led ISU in scoring (12.7 ppg) and rebounding (7.2 rpg) to go along with 1.7 assists and 1.3 steals through 20 games this season for the Bengals. She had a career-high 26 points in a win at Weber State (Jan. 16). Last season, she averaged 4.1 points and 3.6 rebounds while starting 20 games. Their older sister, Emma, plays in the Canberra Capitals Academy.

BRADY MAKES IMPACT AFTER MISSING FIRST 10 GAMES

- Trinity Brady made her regular-season collegiate debut in Nebraska's non-conference finale against Manhattan (Dec. 22). Brady finished with two points, four rebounds, one assist and one block in 16 minutes off the bench.
- Brady put together the most productive game of her young career with seven points on 2-for-2 three-point shooting in just nine minutes off the bench at Rutgers (Jan. 12). She is averaging 1.8 points and 1.3 rebounds while playing in each of the last 12 games.
- She contributed three points, two assists and a steal in the Big Ten-opening win over Iowa (Dec. 28). Brady's first career three-pointer gave Nebraska a 30-27 second-quarter lead early in a 14-5 surge that put the Huskers in control the rest of the game.
- Brady added two points, two rebounds and two steals at Michigan State (Dec. 31). She ignited a 10-0 Husker run in the first quarter to help Nebraska maintain the lead for more than 30 minutes.
- Brady missed Nebraska's first 10 regular-season games after sustaining a concussion in the Huskers' exhibition win over Rogers State (Nov. 2). Brady took contact to her head and neck area late in the game against the Hillcats, but finished with eight points and eight rebounds in the game.
- The final piece of Nebraska's three-player recruiting class, Brady came to Nebraska after completing her senior season at Hamilton Heights Christian Academy in Chattanooga, Tenn. She was ranked as the No. 106 player overall in the 2019 class by Prospects Nation.
- The Lady Hawks finished the season No. 18 in the USA Today Super 25 rankings with a 22-3 overall record. Hamilton Heights Christian Academy fell to Riverdale Baptist in the NACA Championships.

2019-20 BIG TEN STANDINGS

ESI7 ES BIS I EIT STAITBIITS								
Team	Overall							
1. lowa (#20)	18-4 (9-2)							
Northwestern (#21)	19-3 (9-2)							
Maryland (#13)	18-4 (9-2)							
4. Indiana (#18)	18-5 (8-3)							
5. Rutgers	16-5 (6-4)							
6. Purdue	15-8 (6-5)							
7. Michigan	14-7 (5-5)							
Ohio Štate	12-9 (5-5)							
9. Nebraska	15-7 (5-6)							
10. Michigan State	11-11 (4-7)							
Minnesota	14-8 (4-7)							
12. Wisconsin	11-11 (3-8)							
13.Illinois	10-11 (1-9)							
14. Penn State	7-15 (1-10)							

THIS WEEK IN THE BIG TEN

Monday, February 3 Indiana at Purdue, 5 p.m. [BTN] Michigan State at Maryland, 7 p.m. [BTN]

Thursday, February 6
Purdue at Michigan, 5 p.m. [BTN]
Penn State at Rutgers, 6 p.m. [BTN+]
Nebraska at Iowa, 6:30 p.m. [BTN+]
Ohio State at Illinois, 7 p.m. [BTN+]
Maryland at Indiana, 7 p.m. [BTN]
Minnesota at Wisconsin, 7 p.m. [BTN+]

Sunday, February 9 Rutgers at Maryland, 11 a.m. Illinois at Penn State, 1 p.m. [BTN+] Wisconsin at Ohio State, 1 p.m. [BTN+] Iowa at Purdue, 1 p.m. [BTN+] Indiana at Nebraska, 2 p.m. [BTN+]

Monday, February 10 Michigan at Minnesota, 6 p.m. [BTN] Michigan State at Northwestern, 8 p.m. [BTN]

2020 BIG TEN PRESEASON TOP FIVE

Coaches	Media
1. Maryland	Maryland
2. Michigan State	Michigan
3. Indiana	Michigan State
4. Michigan	Indiana
5. Purdue	Minnesota

BIG TEN PLAYER OF THE YEAR

Kaila Charles, Sr., G, Maryland (Coaches & Media)

PRESEASON ALL-BIG TEN

Ali Patberg, Jr., G, Indiana
Kathleen Doyle, Sr., G, Iowa
Kaila Charles, Sr., G, Maryland
Taylor Mikesell, So., G, Maryland
Naz Hillmon, So., F, Michigan
Shay Colley, Sr., G, Michigan State
Destiny Pitts, Jr., G/F, Minnesota
Lindsey Pulliam, Jr., G, Northwestern
Dorka Juhasz, So., F, Ohio State (Coaches Only)
Ae'Rianna Harris, Sr., F, Purdue
Karissa McLaughlin, Jr., G, Purdue

BIG TEN WEEKLY HONORS

Monday, February 3 Player of the Week Naz Hillmon, Michigan

Freshmen of the Week Sydney Hilliard, Wisconsin Jasmine Powell, Minnesota

Honor Roll Grace Berger, Indiana Taiye Bello, Minnesota Lindsey Pulliam, Northwestern

NU CAREER 20-POINT GAME	S
Hannah Whitish (6) at Drake (12/9/17)	29
at Kansas (12/6/17)	29
at Purdue (1/31/19) Michigan State (2/26/17)	28 24
Michigan (1/19/20) at Illinois (1/10/18)	20 20
Leigha Brown (5)	
vs. Purdue (2/10/19) vs. Manhattan (12/22/19)	30 25
at Missouri (11/10/19)	24
at Wisconsin (1/25/20) at Iowa (1/3/19)	20 20
Sam Haiby (3)	
at Missouri (11/10/19) vs. Oral Roberts (12/14/19)	28 20
at Washington State (11/16/18)	20
Taylor Kissinger (2) Arkansas (11/16/17)	25
USC Upstate (11/11/18)	22
Kate Cain (1) Florida Atlantic (12/19/17) - triple-double	22
	MES Games
1. Hannah Whitish (2017-present) 2. Nicea Eliely (2017-present)	59 38
3. Kate Cain (2018-present)	36
4. Leigha Brown (2019-present) 5. Sam Haiby (2019-present)	29 28
6. Taylor Kissinger (2018-present) 7. Ashtyn Veerbeek (2019-present)	2 <i>6</i> 15
8. Isabelle Bourne (2020-present) 9. Grace Mitchell (2017-present)	2
	,
HUSKER DOUBLE-DOUBLES Player (Years) Double-Double-Double-Double-Double-Double-Double-Double-Double-Double-Double-Double-Double-Double-Double-Double-Double-Double-Double-Double-Double-Double-Double-Double-Double-Double-Double-Double-Double-Double-Double-Double-Double-Double-Double-Double-Double-Double-Double-Double-Double-Double-Double-Double-Double-Double-Double-Double-Double-Double-Double-Double-Double-Double-Double-Double-Double-Double-Double-Double-Double-Double-Double-Double-Double-Double-Double-Double-Double-Double-Double-Double-Double-Double-Double-Double-Double-Double-Double-Double-Double-Double-Double-Double-Double-Double-Double-Double-Double-Double-Double-Double-Double-Double-Double-Double-Double-Double-Double-Double-Double-Double-Double-Double-Double-Double-Double-Double-Double-Double-Double-Double-Double-Double-Double-Double-Double-Double-Double-Double-Double-Double-Double-Double-Double-Double-Double-Double-Double-Double-Double-Double-Double-Double-Double-Double-Double-Double-Double-Double-Double-Double-Double-Double-Double-Double-Double-Double-Double-Double-Double-Double-Double-Double-Double-Double-Double-Double-Double-Double-Double-Double-Double-Double-Double-Double-Double-Double-Double-Double-Double-Double-Double-Double-Double-Double-Double-Double-Double-Double-Double-Double-Double-Double-Double-Double-Double-Double-Double-Double-Double-Double-Double-Double-Double-Double-Double-Double-Double-Double-Double-Double-Double-Double-Double-Double-Double-Double-Double-Double-Double-Double-Double-Double-Double-Double-Double-Double-Double-Double-Double-Double-Double-Double-Double-Double-Double-Double-Double-Double-Double-Double-Double-Double-Double-Double-Double-Double-Double-Double-Double-Double-Double-Double-Double-Double-Double-Double-Double-Double-Double-Double-Double-Double-Double-Double-Double-Double-Double-Double-Double-Double-Double-Double-Double-Double-Double-Double-Double-Double-Double-Double-Double-Double-Double-Double-Double-Double-Double-Double-Double-Double-Double-Double-Double-Double-Double-	
1. Kate Cain (2018-present) 11 (1 triple-d 2. Nicea Eliely (2017-present)	ouble) 2
Taylor Kissinger (2018-present) 4. Hannah Whitish (2017-present)	2
Ashtyn Veerbeek (2019-present)	1
NEBRASKA SEASON BLOCKS Player (Years)	S Blocks
1. Kate Cain (2017-18)	100
2. Kate Cain (2018-19) HUSKER FRESHMAN BLOCKS	. 79
Player (Years)) <u>Blocks</u>
1. Kate Cain (2017-18, 32 games) 2. Janet Smith (1978-79, 34 games)	100 54
HUSKER SOPHOMORE BLOC	KS
Player (Years) 1. Kate Cain (2018-19, 30 games)	Blocks 79
2. Janet Smith (1979-80, 40 games)	69
HUSKER JUNIOR BLOCKS	nt. da
1. Kate Cain (2019-20, 22 games)	Blocks 70
2. Catheryn Redmon (2009-10, 34 games) NEBRASKA CAREER BLOCKS	63
Player (Years)	Blocks
1. Kate Cain (2018-present) 2. Janet Smith (1979-82)	249 238
HUSKER SINGLE-GAME BLOC	
	Blocks 11
2. Danielle Page vs. Baylor, Feb. 3, 2007	9
3. Kate Cain vs. Ohio State, Feb. 2, 2020 Kate Cain vs. Alabama A&M, Nov. 6, 20)19 E
7 OR MORE BLOCKS IN A GAM	
Player (Years Lettered) (1. Kate Cain (2018-present)	Games 5
0 D 1 H D (000E 00)	-

. Catheryn Redmon (2008-11) . Katie Morse (2001-04)

- Brady competed for Lawrence North High School in Indianapolis her first three seasons.
- As a junior, Brady averaged 21.0 points, 8.5 rebounds and 4.0 assists to earn a spot on the IBCA Subway Supreme 15 Underclass All-State Team. She was also a member of the Indiana Junior All-Star Team and the Central Indiana Super Team.
- She led Lawrence North to a 20-4 record and produced several huge individual efforts as a junior in 2017-18, including a 38-point performance against Tindley, 30 points in a win over Pike and 28 points against nationally ranked North Central.
- As a sophomore, Brady averaged 15 points and 7.5 rebounds per game for Lawrence North, after averaging 7.2 points and 6.0 rebounds as a freshman.

HELMS NOT AFRAID TO TAKE CHARGE

- Makenzie Helms made her collegiate debut by dishing out an assist in three minutes of action off the bench in Nebraska's season-opening win over Alabama A&M (Nov. 6).
- She returned to action to play a career-high eight minutes, getting the first points (2) and rebounds (2) of her career in a win over Sacred Heart (Nov. 30) at the South Point Shootout in Las Vegas.
- Helms captured Gatorade Connecticut High School Player-of-the-Year honors by averaging 26.5 points, 7.4 rebounds, 6.6 assists and 4.3 steals while leading the East Haven Yellowjackets to the Southern Connecticut Conference title in 2018-19.
- Helms, who was the conference player of the year, led East Haven to a 20-5 overall record and a spot in the Connecticut Class L state quarterfinals.
- She was the first commitment to Nebraska's 2018-19 class, making her intentions known in January of 2018. Her commitment followed a junior season in 2017-18 in which Helms averaged 17.5 points, 5.0 rebounds, 7.2 assists and 4.0 steals per game. East Haven finished No. 3 in the state of Connecticut with a 25-3 record in 2017-18. Helms earned first-team all-state honors and was a USA Today first-team All-Connecticut selection.
- As a sophomore, Helms averaged 16.7 points, 5.0 rebounds, 6.0 assists and 4.0 steals at the Loomis Chaffee School. She earned All-New England accolades as both a freshman and sophomore.
- She played her summer basketball for New Heights NYC, averaging 20 points, six rebounds, eight assists and five steals. ESPN ranked her as the No. 27 point guard in the class of 2019.

2019-20 SCHEDULE KEEPS HUSKERS HOME MORE

- Last season, Nebraska played just 14 regular-season games at home at Pinnacle Bank Arena, including just five non-conference contests. In 2019-20, the Huskers will play 17 regular-season home games in Lincoln, including eight non-conference games.
- As a team, the Huskers will shoot to "Bring IT" from start-to-finish, beginning with their 97-33 exhibition win over Rogers State at Pinnacle Bank Arena (Nov. 2). Rogers State provided Coach Williams with her first head coaching job, and the Oklahoma school currently features former Husker Jasmine Cincore as an assistant coach.
- The Big Red opened regular-season play against a former Husker when Coach Margaret Richards and Alabama A&M came to Lincoln. Richards, who played for coaches Paul Sanderford and Connie Yori at Nebraska as a four-year letterwinner (2001-04). The Huskers battled to a 68-46 win over the Bulldogs in front of 5,250 fans on Wednesday (Nov. 6) at noon inside Pinnacle Bank Arena the third-largest season-opening crowd in school history.
- The game with Alabama A&M was preceded by the Nebraska Life Skills Sportsmanship Pep Rally on the court at Pinnacle Bank Arena, which began at 9:30 a.m. and featured nearly 2,000 students and sponsors from 27 school districts across Nebraska.
- The Huskers made their first road trip a successful one by beating 2019 NCAA Tournament qualifier Missouri 90-85 in overtime at Mizzou Arena (Nov. 10).
- Nebraska returned home to tip a four-game stand featuring Morgan State (Nov. 14), SIUE (Nov. 17), Southern (Nov. 20) and Creighton (Nov. 24). The game with SIUE was part of Alumni Weekend, when the Huskers honored members of the 2010 Big 12 Champion and NCAA Sweet 16 team on the 10th anniversary of their undefeated regular season in 2009-10.
- The Huskers spent Thanksgiving in Las Vegas at the South Point Shootout, where they defeated USC (Nov. 29) and Sacred Heart (Nov. 30).
- Nebraska returned to Pinnacle Bank Arena to take on perennial power Duke in the Big Ten/ACC Challenge (Dec. 4), knocking off the Blue Devils, 83-79.
- Nebraska rolled to a 77-67 win over Oral Roberts (Dec. 14) before closing the non-conference season with a 71-51 win over Manhattan (Dec. 22).
- The Huskers closed a four-game home stand by opening Big Ten play with a 78-69 win at home over defending Big Ten Tournament champion and NCAA Elite Eight qualifier Iowa (Dec. 28).
- The game with lowa tipped off an 18-game conference schedule that includes home battles with Minnesota (Jan. 4), Wisconsin (Jan. 9), Michigan (Jan. 19), Purdue (Jan. 22), Ohio State (Feb. 2), Indiana (Feb. 9), Penn State (Feb. 13) and Illinois (Feb. 22).
- The Huskers opened their nine-game Big Ten road schedule at Michigan State (Dec. 31), followed by road trips to Rutgers (Jan. 12), Maryland (Jan. 16), Wisconsin (Jan. 25), Minnesota (Jan. 30), Iowa (Feb. 6), Northwestern (Feb. 16), Ohio State (Feb. 19) and Indiana (Feb. 27).
- The Big Ten Tournament returns to Bankers Life Fieldhouse in Indianapolis (March 4-8), before the NCAA Tournament Selection Show reveals the 64-team field on March 16.
- NCAA first and second rounds will be held March 20-23, before Regionals are held in Dallas, Texas, Fort Wayne, Ind., Greenville, S.C., and Portland, Ore., March 27-30. The NCAA Women's Final Four will take place at the Smoothie King Center in New Orleans, April 3-5.

NEBRASKA'S HISTORY OF HOME SUCCESS

- Nebraska is 11-3 on its home court at Pinnacle Bank Arena early in 2019-20.
- The Huskers went 15-4 at Pinnacle Bank Arena in 2015-16 after going 12-3 (13-3 at home) in 2014-15. The Huskers are 79-33 (.705) all-time at Pinnacle Bank Arena since the building opened for the 2013-14 campaign. The Big Red went 16-2 at home in 2013-14, suffering their only Big Ten loss to Purdue, 77-75, on Jan. 19, 2014. NU's 16 home wins in 2013-14 tied the school record for single-season home victories.
- The Huskers played the first regular-season game in arena history against USA Today No. 25 UCLA (Nov. 8, 2013) and rolled to a 77-49 win over the Bruins. NU's first win over an AP Top 25 team came with a 76-56 win over No. 24 Michigan State on Feb. 8, 2014. The Huskers added their first-ever win over an AP Top 10 team at the arena with a 94-74 victory over No. 8 Penn State on Feb. 24, 2014.
- NU won its first-ever Big Ten home game at Pinnacle Bank Arena with a 66-65 thriller over Northwestern Jan. 2, 2014, before an 88-85 win over Minnesota on Jan. 16, 2014, marked the first overtime game.
 - NU suffered its first loss at the arena to Washington State (76-72) on Nov. 30, 2013.
- The Huskers are 43-3 all-time in home season openers, following a 68-46 win over Alabama A&M on Nov. 6, 2019. Nebraska had its streak of 12 consecutive season-opening wins snapped with an 83-77 loss to Missouri Valley Conference champion Drake on Nov. 7, 2018.
- The Huskers are 468-163 (.742) all-time at home. The Huskers have gone 204-67 (.753) over the last 17 seasons (including 2019-20), posting double-figure home victory totals 15 times.
- Nebraska played in the Devaney Center from 1976-77 through 2012-13, and added one appearance at Devaney against Utah on Nov. 23, 2014. The Huskers own a 389-130 record at the Devaney Center, including 146-88 (.624) mark in conference play.

NEBRASKA RANKS NEAR TOP IN ATTENDANCE

- Nebraska ranked No. 22 nationally with an average home attendance of 4,101 at Pinnacle Bank Arena in 2018-19. It marked the 10th consecutive year that the Huskers have ranked in the top 25 nationally in average home attendance.
- Nebraska has ranked among the top 25 nationally in average home attendance in each of its first six seasons inside Pinnacle Bank Arena.
- The Huskers opened the 2019-20 season with 5,250 fans at Pinnacle Bank Arena for a Wednesday, noon tip against Alabama A&M on Nov. 6. Nebraska hosted a Life Skills Sportsmanship Pep Rally prior to the game, which included nearly 2,000 students and sponsors from 27 school districts around the Cornhusker State. It was the third-largest opening day crowd in Husker history.
- In 112 all-time home games at Pinnacle Bank Arena, the Huskers own a 79-33 record (.705 winning percentage) while averaging 5,058 fans per game (566,501 total fans/112 games).
- Nebraska attracted a Pinnacle Bank Arena non-conference record crowd of 9,750 to open its stay in the arena with a win over UCLA on Nov. 8, 2013.
- Nebraska set its all-time single-game record with a sellout crowd of 13,595 fans against Missouri at the Devaney Center on Feb. 27, 2010. NU drew 10 straight crowds of more than 10,000 fans at the Devaney Center in 2009-10.
- Nebraska produced its top attendance season in school history by ranking No. 7 nationally with a record 7,390 fans per game at the Bob Devaney Sports Center in 2009-10. The Huskers went 16-0 at the Devaney Center on their way to a perfect 29-0 record, a Big 12 title and a No. 1 seed in the NCAA Tournament.

NEBRASKA SETS PACE IN ALL-SPORT ATTENDANCE

- Nebraska Athletics has long been one of the biggest in-person attractions in all of college sports. Among its seven major team sports (football, men's and women's basketball, volleyball, women's soccer, baseball and softball) the Huskers ranked No. 3 in the nation in 2018-19 with nearly 1.235 million fans attending Nebraska events.
- In NCAA Division I women's attendance, combining the sports of women's basketball, volleyball, softball and soccer, Nebraska ranked No. 2 nationally last year with a combined 251,429 fans at its home events across those four sports. Only South Carolina attracted more fans (259,439) at home.
- In fall and winter sports combined (football, volleyball, soccer, men's and women's basketball) Nebraska also ranked No. 2 in the nation with 1.139 million fans, trailing only Tennessee's 1.159 million.
- Nebraska baseball ranked No. 9 in the nation in average home attendance (4,426), while football (89,034) and men's basketball (15,341) both ranked No. 10 nationally. The Nebraska wrestling team also ranked No. 11 in the country (2,231). Husker volleyball led the nation in average home attendance (8,205), while soccer ranked No. 21 (1,029) and women's basketball (4,101) ranked No. 22.

HUSKER SPORTS NETWORK COVERS WORLD

The Husker Sports Network is in its 26th season producing and marketing the live broadcasts of Nebraska women's basketball in 2019-20. Women's basketball play-by-play announcer Matt Coatney and color commentator Jeff Griesch will team up for their 19th season as the Husker broadcast team.

The Husker Sports Network and Nebraska women's basketball have teamed up for nearly two decades to take every game, home and away, around the world for free on Huskers.com.

In addition to carrying every women's basketball game free on Huskers.com, the Husker Sports Network flagship stations B107.3 FM-KBBK (Lincoln) and ESPN 590 AM-KXSP (Omaha) provide strong signals for Husker women's basketball. When a network conflict occurs in Omaha, the Huskers also could be heard on CD105.9 FM-KKCD. 880-AM-KRVN (Lexington) also provides a huge AM signal

NEBRASKA CAREER 3FG MADE

TILDIO TOTAL TOTAL TOTAL OF THE	
Player (Years)	3FGM
1. Jordan Hooper (2011-14)	295
2. Kiera Hardy (2004-07)	267
3. Hannah Whitish (2017-present)	244
4. Yvonne Turner (2007-10)	183
5. Lindsey Moore (2010-13)	173

NEBRASKA CAREER ASSISTS

Player (Years)	Assists
1. Lindsey Moore (2010-13)	699
2. Meggan Yedsena (1991-94)	696
3. Rachel Theriot (2013-16)	626
4. Jina Johansen (2002-05)	567
5. Nicole Kubik (1997-00)	563
6. Amy Stephens (1986-89)	444
7. Hannah Whitish (2017-present)	438
8. Stacy Imming (1984-87)	402
9. Anna DeForge (1995-98)	392
10. Ami Beiriger (1979-83)	342

NEBRASKA TEAM SEASON BLOCKS

<u>Season</u>	Blocked Shots
1. 2017-18	163
2. 2018-19	156
3. 1979-80	147
4. 2007-08	138
5. 2019-20	128
6. 2009-10	126
7. 1998-99	121
8. 2010-11	118
2001-02	116
10. 2000-01	121

NEBRASKA SEASON 3FG MADE

Season	3FGM
1. 2017-18	250
2. 2013-14	231
3. 2011-12	230
4. 2018-19	227
5. 2009-10	225
6. 2010-11	218
7. 2012-13	214
8. 2016-17	197
9. 2015-16	178
10. 2014-15	173
2006-07	173
2019-20	147

NEBRASKA NCAA APPEARANCES 14 Appearances, 21 Games (8-14 Record)

Season (Sd.) Opponent Site Result vs. (7) Arizona St. Austin, Texas 2018 (10) L, 62-73 2015 (9) vs. (8) Syracuse Columbia, S.C. L, 69-72 Los Angeles, Calif. L, 76-80 2014 (4) vs. (12) BYU 2014 (4) vs. (13) Fresno St. Los Angeles, Calif. W, 74-55 2013 (6) vs. (2) Duke Norfolk, Va. L. 45-53 2013 (6) at (3) Texas A&M College Station, Texas W, 74-63 2013 (6) vs. (11) Chattanooga College Station, Texas W, 73-59

2012 (6) vs. (11) Kansas Little Rock L. 49-57 2010 (1) vs. (4) Kentucky Kansas City L, 67-76 2010 (1) vs. (8) UCLA W, 83-70 Minneapolis 2010 (1) vs. (16) Northern Iowa Minneapolis W, 83-44 2008 (8) at (1) Maryland College Park, Md. L, 64-76 College Park, Md. W, 61-58 2008 (8) vs. (9) Xavier Raleigh, N.C. 2007 (9) vs. (8) Temple L, 61-64 L, 76-93 vs. (5) Boston College Charlottesville, Va. 2000 (12) 1999 (11) vs. (6) Kentucky Los Angeles L, 92-98 1998 (9) at (1) Old Dominion Norfolk, Va. L, 60-75 W, 76-59

L, 62-66

L. 60-78

W, 81-58

L, 82-100

1998 (9) vs. (8) New Mexico Norfolk, Va. 1996 (9) vs. (8) Colo. St. Stanford, Calif. 1993 (6) at (3) USC Los Angeles 1993 (6) vs. (11) San Diego Lincoln 1988 (5) at (4) USC Los Angeles

BIG

NEBRASKA IN BIG TEN STATISTICS

TEAM (Thru Games Feb. 3, 2020)
Scoring Offense - 6th (72.0 ppg)
Scoring Defense - 9th (65.0 ppg)
Scoring Margin - 8th (+7.0 ppg)
Free Throw Pct. - 3rd (.731)
Field Goal Pct. - 6th (.429)
Field Goal Pct. Defense - 4th (.370)
3FG Pct. - 6th (.336)
3FG Pct. Defense - 9th (.303)
Total Rebounds - 2nd (40.8 rpg)
Rebounds Allowed - 12th (38.0 rpg)
Rebound Margin - 5th (+2.8 rpg)
Blocked Shots - 1st (5.8 bpg)
Assists - 7th (14.8 apg)
Steals - 11th (6.8 spg)
Turnover Margin - 12th (-1.2 pg)
Assist-to-Turnover Ratio - 4th (1.0)
Offensive Rebounds - 7th (12.2 rpg)
Defensive Rebounds - 1st (28.6 rpg)
3FG Made - 6th (6.7 pg)

INDIVIDUAL (Thru games Feb. 3, 2020)
Scoring - Leigha Brown - 14th (13.5 ppg)
- Sam Haiby - 32nd (11.0 ppg)
Rebounds - Kate Cain - 9th (7.6 rpg)
Blocked Shots - Kate Cain - 1st (3.2 bpg)
Defensive Rebounds - Kate Cain - 5th (5.6 rpg)
3FG Pct. - Hannah Whitish - 6th (.380)
- Taylor Kissinger - 7th (.370)

3FG Pct.- Hannah Whitish - 6th (.380) - Taylor Kissinger - 7th (.370) FT Pct. - Leigha Brown - 6th (.776) Assists - Sam Haiby - 12th (3.5 apg) Hannah Whitish - 13th (3.4 apg)

Steals - Sam Haiby - 15th (5.4 apg) Steals - Sam Haiby - 15th (1.6 spg) 3FGM - Hannah Whitish - 7th (2.2 pg) - Taylor Kissinger - 9th (2.0 pg) Assist-to-Turnover - Hannah Whitish - 7th (1.6)

NEBRASKA IN NCAA RANKINGS

TEAM (Thru Games Feb. 3, 2020)
Win-Loss Pct. - 75th (.682)
Scoring Offense - 54th (72.0 ppg)
Scoring Defense - 54th (72.0 ppg)
Scoring Margin - 83rd (+7.0 ppg)
FG Pct. - 64th (.429)
FG Pct. - 64th (.429)
FG Pct. Defense - 64th (.370)
FT Pct. - 71st (.731)
FT Made - 21st (313)
FT Attempts - 38th (428)
Total Rebounds - 31st (898)
Rebounds Per Game - 58th (40.8 rpg)
Rebound Margin - 103rd (+2.8 rpg)
3FG Pct - 79th (.336)
3FG Made - 88th (147)
3FG Attempts - 106th (438)
3FG Pct. - 79th (.336)
3FG Pct. Defense - 145th (.303)
Assists - 52nd (326)
Assists Per Game - 72nd (14.8 apg)
Assist-to-Turnover Ratio - 63rd (1.03)
Turnovers Per Game - 76th (14.5 pg)
Turnover Margin - 234th (-1.2 pg)
Fewest Turnovers - 125th (318)
Turnovers Forced - 316th (13.2 pg)
Steals - 217th (150)
Steals Per Game - 248th (6.8 spg)
Blocked Shots - 7th (128)
Blocked Shots Per Game - 8th (5.8 bpg)
Personal Fouls Per Game - 92nd (15.9 pg)
Fewest Fouls - 145th (349)

INDIVIDUAL (Top 150 rankings, Feb. 3, 2020)
Rebounds - Kate Cain - 131st (167)
Blocked Shots - Kate Cain - 5th (70)
Blocked Shots Per Game - Kate Cain - 8th (3.2 bpg)
3FGM - Hannah Whitish - 73rd (49)
3FGA - Hannah Whitish - 107th (129)
3FG Pct. - Hannah Whitish - 69th (.380)
3FG Per Game - Hannah Whitish - 108th (2.2)
Assist-to-Turnover - Hannah Whitish - 120th (1.6)
FTM - Leigha Brown - 37th (90)
FTA - Leigha Brown - 52nd (116)

statewide in central Nebraska, while more than 20 stations carry the Husker Sports Network's women's basketball coverage across the state and the Midwest.

Inside Pinnacle Bank Arena, fans can access the direct radio call of the game at 87.7 FM.

NEBRASKA OVERTIME FACTS

- Nebraska is 23-25 all-time in overtime games, including 12-12 at home, 8-10 in true road games and 3-3 on neutral courts in overtime.
- The Huskers are 1-2 in overtime games in 2019-20 following an 80-74 OT loss to Ohio State (Feb. 2). It was Nebraska's second overtime loss in Big Ten play this season, joining a 78-70 OT loss at Michigan State (Dec. 31, 2019). The Huskers opened road action this season with a 90-85 OT win at Missouri (Nov. 10, 2019).
- The 2019-20 season marks the first time that Nebraska has played three overtime games in the same season since 2011-12 NU's first season in the Big Ten. In 2011-12, the Huskers played a total of seven OT periods in those three games.
 - Nebraska has never played four overtime games in the same season.
- Nebraska's lone overtime game of 2018-19 also came in the Huskers' first road game of the season, but NU suffered an 87-84 double-overtime loss at Washington State (Nov. 16, 2019). It marked the second straight season that Nebraska played a multi-overtime game (also at Drake, Dec. 9, 2017).
- The Huskers went 1-1 in overtime in 2017-18, including a 69-64 overtime loss to No. 23 Michigan at Pinnacle Bank Arena (Jan. 13). The Huskers won their first overtime game of 2017-18 with an 89-85 double-overtime win at Drake (Dec. 9).
- Nebraska was 1-1 in overtime in 2016-17, including a 76-74 win over Michigan State at Pinnacle Bank Arena to close the regular season (Feb. 26, 2017). The Huskers lost 79-69 in OT to Minnesota at the arena (Feb. 4, 2017).
 - The Huskers are 3-5 in overtime games under Coach Amy Williams.
 - Nebraska is 2-3 in overtime games at Pinnacle Bank Arena.
- Nebraska is 5-2 in multi-overtime games with its most recent loss coming in the 87-84 2OT setback at Washington State (Nov. 16, 2018) in Pullman. NU's only other loss in a multi-overtime game came to Purdue in the 2012 Big Ten Championship Game, 74-70 in double-overtime.
- The Huskers defeated Minnesota 88-85 in overtime on Jan. 16, 2014. It marked the first overtime game in the history of Pinnacle Bank Arena. Nebraska's first overtime game in the history of the Bob Devaney Sports Center also came against Minnesota a 68-67 win for the Huskers on Dec. 30, 1977.
- The Huskers have played 15 all-time overtime games against Big Ten opponents and own a 5-10 record. NU is 4-7 against Big Ten opponents in OT since joining the conference in 2011-12.
- Nebraska played its fourth OT game in 73 meetings with Missouri in a 90-85 OT win at Mizzou Arena (Nov. 10, 2019). All four OT games against the Tigers were settled in a single overtime period.
- Nebraska's next most frequent overtime opponents are Big Ten foes Purdue, Minnesota and Wisconsin. The Huskers and Purdue have played three overtime games in 14 all-time meetings. NU's six total overtimes against Purdue are the most against any team in school history.
- The Huskers also have played three overtime games against Minnesota (24 games), including two of the five overtime games in Pinnacle Bank Arena history.
 - In 18 all-time games with Wisconsin the Huskers have played three overtime contests.
- Nebraska has never played back-to-back overtime games at home. The Huskers have played back-to-back overtime games only once in school history, an 83-81 loss to Texas A&M in College Station on Dec. 30, 1985, before returning to Lincoln for an 80-75 win over Eastern Kentucky at the Devaney Center on Jan. 2, 1986.

NEBRASKA POSTS 15TH STRAIGHT PERFECT GSR

In the eyes of the NCAA's Division I Graduation Success Rate (GSR), the Husker women's basketball program has been perfect for 15 consecutive years. Nebraska is the only program among the 14 Big Ten Conference schools to accomplish the perfect score for 15 straight seasons.

The NCAA announced the release of its annual Graduation Success Rate report on Oct. 16, 2019, and Nebraska was a national leader in women's basketball for the 15th straight season, dating back to the initial public tracking of the GSR since 2004-05.

The Nebraska women's basketball program joins the Husker women's tennis and volleyball programs as Husker teams that have produced perfect 100 percent rates each of the last 15 years.

Nebraska was one of just 28 teams in the 64-team field of the 2018 NCAA Tournament to also boast a 100 percent Graduation Success Rate.

Overall, the Nebraska Athletic Department produced a record-high GSR for the seventh consecutive year, reaching 93 percent. A total of 10 Husker programs recorded perfect 100 percent GSR scores, including women's basketball, volleyball, softball, soccer, swimming and diving, rifle, men's and women's gymnastics and men's and women's tennis.

2019-20 OVERALL SEASON STATISTICS

OVERALL RECORD: 15-7 HOME: 11-3 AWAY: 2-4 NEUTRAL: 2-0

Rel	oounc	ls

									Reb	ounds						
Player	G-GS	Min-Avg.	FG-FGA	Pct.	3P-3PA	Pct	. FT-FTA	Pct.	Off-Def	Tot/Avg.	PF-D	Α	то	BK	ST	TP/Avg.
32-Leigha Brown	22-0	557-25.3	95-233	.408	17-56	.304	4 90-116	.776	25-52	77/3.5	39-0	40	31	1	12	297/13.5
4-Sam Haiby	22-22	570-25.9	85-197	.431	23-62	.37	1 50-65	.769	21-63	84/3.8	35-0	76	56	6	36	243/11.0
3-Hannah Whitish	22-22	648-29.4	66-167	.395	49-129	.380	25-33	.758	2-72	74/3.4	29-1	75	46	2	24	206/9.4
31-Kate Cain	22-22	603-27.4	90-170	.529	0-1	.000	23-32	.719	38-129	167/7.6	51-0	15	34	70	11	203/9.2
5-Nicea Eliely	22-22	613-27.9	73-162	.451	14-48	.292	2 41-56	.732	37-53	90/4.1	50-2	56	37	16	24	201/9.1
33-Taylor Kissinger	5-0	97-19.4	14-33	.424	10-27	.370	3 4-8	.500	5-9	14/2.8	5-0	6	3	0	3	42/8.4
13-Ashtyn Veerbeek	21-21	456-21.7	57-125	.456	18-45	.400	34-45	.756	22-80	102/4.9	44-1	23	31	9	12	166/7.9
34-Isabelle Bourne	22-0	363-16.5	49-118	.415	6-29	.20	7 26-35	.743	39-66	105/4.8	46-2	11	35	18	11	130/5.9
2-Trinity Brady	12-0	106-8.8	6-25	.240	4-15	.26	7 5-8	.625	5-10	15/1.3	5-0	4	5	1	3	21/1.8
14-Grace Mitchell	15-0	123-8.2	9-26	.346	4-10	.400	3-9	.333	7-12	19/1.3	13-0	2	5	1	4	25/1.7
44-Kayla Mershon	22-1	232-10.5	11-30	.367	1-7	.143	3 9-17	.529	23-25	48/2.2	24-1	10	11	4	6	32/1.5
11-Kristian Hudson	13-0	83-6.3	6-19	.316	1-7	.143	3 3-4	.750	2-8	10/0.8	4-0	7	5	0	4	16/1.2
1-Makenzie Helms	6-0	22-3.7	1-4	.250	0-2	.000	0-0	.000	0-3	3/0.5	4-0	1	2	0	0	2/0.3
Team									42-48	90/4.1			17			
Total	22	4,475	562-1309	.429	147-438	.33	5 313-428	.731	268-630	898/40.8	349-7	326	318	128	150	1584/72.0
Opponents	22	4,475	522-1410	.370	138-455	.303	3 247-356	.694	304-532	836/38.0	392-8	273	291	70	172	1429/65.0
Score by Periods		1	2 3		4	ОТ	Total				Deadba	all Re	boun	ds		
Nebraska	40	04 36	4 380		403	31	1,584				69	9				
Opponents	30	52 28	8 375		364	40	1,429				58	8				



The 2019-20 Nebraska Women's Basketball Team: Back row (from left) - Director of Operations Amanda Hart, Strength and Conditioning Coach Stuart Hart, Nicea Eliely, Grace Mitchell, Ashtyn Veerbeek, Kate Cain, Kayla Mershon, Isabelle Bourne, Trinity Brady, Assistant Coach Tom Goehle, Assistant Coach Chuck Love, Graduate Manager Kristina Bayton. Front row (from left) - Assistant Coach Tandem Mays, Head Coach Amy Williams, Taylor Kissinger, Sam Haiby, Hannah Whitish, Kristian Hudson, Makenzie Helms, Leigha Brown, Director of Recruiting Operations Katie Adams, Athletic Trainer Ashley Rudolph.

BIG TEN RECORD: 5-6

1-Makenzie Helms

Opponents

1-1.0

154

1-0

201

0-0

190

.000

2019-20 BIG TEN-ONLY STATISTICS

HOME: 4-2

Rebounds G-GS Min-Avg. FG-FGA Pct. 3P-3PA Pct. FT-FTA Pct. Off-Def Tot/Avg. PF-D TO BK ST TP/Avg. 32-Leigha Brown 11-0 292-26.5 42-114 .368 7-24 .292 44-59 .746 8-31 39/3.5 19-0 18 22 0 135/12.3 300-27.3 42-108 .778 125/11.4 4-Sam Haiby 11-11 .389 13-31 .419 28-36 11-41 52/4.7 19-0 44 32 3 23 3-Hannah Whitish 11-11 342-31.1 36-89 .404 29-70 .414 21-29 .724 1-34 35/3.2 16-0 29 23 2 10 122/11.1 5-Nicea Eliely 11-11 324-29.5 39-82 .476 11-24 .458 22-30 .733 15-21 36/3.3 5 111/10.1 331-30.1 39-79 .494 19-80 99/9.0 92/8.4 31-Kate Cain 11-11 0-0 .000 14-17 .824 31-0 17 37 34-Isabelle Bourne 11-0 205-18.6 30-74 .405 5-20 .250 13-18 .722 15-38 53/4.8 30-1 22 12 78/7.1 248-22.5 26-65 .400 10-26 .385 .786 7-31 38/3.5 25-1 3 73/6.6 13-Ashtyn Veerbeek 11-11 11-14 11-0 90-8.2 .286 .500 19/1.7 2-Trinity Brady 6-23 .261 4-14 3-6 3-8 11/1.0 44-Kayla Mershon 11-0 84-7.6 4-9 .444 1-2 .500 1-2 .500 6-12 18/1.6 12-0 0 10/0.9 12-3.0 1.000 11-Kristian Hudson 4-0 1-2 .500 1-1 0-0 .000 0-0 0/0.0 3/0.8

AWAY: 1-4

.000

776

0-0

0

0-0

0/0.0

26

NEUTRAL: 0-0

0

0/0.0

0/0.0

768/69.8

776/70.5

14-Grace Mitchell 5-0 20-4.0 0-0 .000 0-0 .000 0-0 .000 1-1 2/0.4 30-21 51/4.6 Team 13 Total 11 2,250 265-645 .411 81-212 .382 157-211 .744 116-318 434/39.5 183-2 146 173 63 70 288-730 442/40.2 191-3 159 135 43 92 Opponents 11 2,250 .395 67-201 .333 133-192 .693 156-286 2 OT OT **Deadball Rebounds** Score by Periods 1 3 4 Total 197 768 Nebraska 195 186 173 17 0

31

200

0-0

.000



Sam Haiby ranks second among the Huskers in scoring (11.4 ppg), third in rebounding (4.7 rpg) and leads Nebraska in assists (4.0 apg) and steals (2.1 spg), in Big Ten Conference play. Haiby has hit 41.9 percent (13-31) of her three-point attempts and 77.8 percent (28-36) of her free throws in league action.

2019-20 GAME RESULTS

OVERALL RECORD: 15-7 BIG TEN: 5-6 HOME: 11-3 AWAY: 2-4 NEUTRAL: 2-0

<u>Date</u>	Opponent	W/L	Score	Home	Away	Neutral	Total	Big Ten	Att.	High Points	High Rebounds	ls High Assists			
11/6	Alabama A&M	W	68-46	1-0	0-0	0-0	1-0	0-0	5,250	(12) Whitish	(8) Kissinger	(3) Whitish			
												(3) Haiby			
												(3) Eliely			
11/10	at Missouri	W	90-85 OT	1-0	1-0	0-0	2-0	0-0	4,114	(28) Haiby	(7) Whitish	(5) Whitish			
11/14	Morgan State	W	78-55	2-0	1-0	0-0	3-0	0-0	3,377	(16) Brown	(15) Eliely	(5) Brown			
11/17	SIUE	W	53-49	3-0	1-0	0-0	4-0	0-0	3,537	(13) Eliely	(10) Eliely	(5) Whitish			
11/20	Southern	W	73-39	4-0	1-0	0-0	5-0	0-0	3,541	(16) Brown	(8) Veerbeek	(5) Whitish			
11/24	Creighton	L	74-79	4-1	1-0	0-0	5-1	0-0	3,967	(18) Cain	(7) Cain	(5) Whitish			
											(7) Haiby				
11/29	vs. USC+	W	67-54	4-1	1-0	1-0	6-1	0-0	300	(16) Brown	(10) Veerbeek	(5) Whitish			
11/30	vs. Sacred Heart+	W	72-49	4-1	1-0	2-0	7-1	0-0	300	(15) Whitish	(7) Cain	(5) Eliely			
12/4	Duke%	W	83-79	5-1	1-0	2-0	8-1	0-0	4,013	(19) Kissinger	(7) Bourne	(6) Whitish			
12/14	Oral Roberts	W	77-67	6-1	1-0	2-0	9-1	0-0	3,769	(20) Haiby	(8) Cain	(7) Eliely			
12/22	Manhattan	W	71-51	7-1	1-0	2-0	10-1	0-0	4,025	(25) Brown	(8) Cain	(6) Haiby			
12/28	lowa*	W	78-69	8-1	1-0	2-0	11-1	1-0	5,228	(16) Cain	(12) Cain	(5) Eliely			
12/31	at Michigan State*	L	70-78 OT	8-1	1-1	2-0	11-2	1-1	5,121	(19) Haiby	(14) Cain	(3) Brown			
												(3) Haiby			
1/4	(24) Minnesota*	W	72-58	9-1	1-1	2-0	12-2	2-1	5,940	(19) Cain	(15) Cain	(3) Eliely			
												(3) Haiby			
1/9	Wisconsin*	W	65-50	10-1	1-1	2-0	13-2	3-1	3,954	(15) Brown	(8) Bourne	(7) Haiby			
1/12	at Rutgers*	L	65-69	10-1	1-2	2-0	13-3	3-2	2,023	(14) Veerbeek	(8) Bourne	(4) Eliely			
												(4) Whitish			
1/16	at (20) Maryland*	L	69-87	10-1	1-3	2-0	13-4	3-3	3,839	(19) Brown	(8) Cain	(7) Haiby			
										(19) Eliely					
1/19	Michigan*	W	74-71	11-1	1-3	2-0	14-4	4-3	5,030	(20) Whitish	(6) Cain	(5) Whitish			
1/22	Purdue*	L	68-76	11-2	1-3	2-0	14-5	4-4	3,819	(15) Eliely	(6) Haiby	(5) Haiby			
1/25	at Wisconsin*	W	72-71	11-2	2-3	2-0	15-5	5-4	3,191	(20) Brown	(9) Cain	(3) Haiby			
1/30	at Minnesota*	L	61-67	11-2	2-4	2-0	15-6	5-5	3,568	(15) Brown	(6) Cain	(5) Whitish			
2/2	Ohio State*	L	74-80 OT	11-3	2-4	2-0	15-7	5-6	4,189	(16) Whitish	(13) Cain	(7) Haiby			

Home Attendance (Avg.) -- 59,639 (4,260) Road Attendance (Avg.) -- 21,856 (3,643) Neutral Attendance (Avg.) -- 600 (300) Total Attendance (Avg.) -- 82,095 (3,732)

AP Ranking at game time listed before team

⁺ South Point Shootout (Las Vegas, Nev.)

[%] ACC/Big Ten Challenge game

^{*} Big Ten Conference game

[#] Big Ten Tournament game (Bankers Life Fieldhouse, Indianapolis, Ind.)

2019-20 GAME-BY-GAME LINESCORES

Game	FG	FGA	PCT	3FGM	3FGA	PCT	FTM	FTA	PCT	OR	DR	тот	PF	Α	то	BS	ST	TP
Nebraska Alabama A&M	23 20	54 79	.426 .253	5 2	16 16	.313 .125	17 4	24 8	.708 .500	13 25	37 20	50 45	9 17	14 6	14 10	12 3	2 6	68 46
Nebraska	31	76	.408	 8	26	.308	20	28	.714	14	32	46	30	11	13		7	90
at Missouri	23	63	.365	8	28	.286	31	38	.816	10	3 2	45	21	12	19	3	7	85
Nebraska Morgan State	24 23	52 70	.462 .329	2 6	13 22	.154 .273	28 3	35 4	.800 .750	18 20	28 14	46 34	10 25	14 8	15	9 1	11 7	78 55
Nebraska SIUE	24 20	59 59	.407	7	28	.250	8	12 13	.667	16 12	29 20	45 32	14 10	15	14 12	5	8 7	63 49
Nebraska Southern	27 14	57 53	.474 .264	8 4	20 20	.400	11 7	17 10	.647 .700	12 10	31 22	43 32	11 17	19 6	8 13	3 2	8 3	73 39
Nebraska Creighton	30 21	68 57	.441 .368	3 14	16 32	.188 .438	11 23	18 29	.611 .793	14 12	27 29	41 41	26 21	15 16	6 9	5	4 2	74 79
Nebraska vs. USC	29 22	63 67	.460 .328	5 7	18 27	.278 .259	4 3	8 4	.500 .750	10 14	24 23	34 37	11 13	15 13	12 14	7 6	4 8	67 54
Nebraska vs. Sacred Heart	25 14	55 44	.455 .318	7 7	23 27	.304 .259	15 14	20 23	.750 .609	14 7	24 18	38 25	20 19	17 9	16 20	4 2	13 9	72 49
Nebraska Duke	28 33	58 68	.483 .485	12 4	27 17	.444 .235	15 9	20 17	.750 .529	15 19	20 18	35 37	15 18	23 13	20 14	7 2	5 12	83 79
Nebraska Oral Roberts	29 25	65 57	.446 .439	3 9	19 23	.158 .391	16 8	19 12	.842 .667	13 8	26 26	39 34	14 23	19 15	13 19	8 1	11 9	77 67
Nebraska Manhattan	27 19	57 63	.474 .302	6 4	20 6	.300 .667	11 4	16 6	.688 .667	13 11	34 21	47 32	6 17	18 11	14 12	3 1	4 10	71 51
Nebraska Iowa	27 21	62 57	.435 .368	7 6	19 20	.368 .300	17 21	24 29	.708 .724	12 14	28 27	40 41	20 17	16 12	13 18	3 4	7 7	78 69
Nebraska at Michigan State	26 27	61 72	.426 .375	2 7	17 20	.118 .350	16 17	26 25	.615 .680	8 22	27 31	35 53	23 26	12 20	18 19	6 4	10 7	70 78
Nebraska Minnesota	27 23	61 73	.443 .315	10 5	19 18	.526 .278	8 7	13 8	.615 .875	10 11	40 27	50 38	13 14	12 9	16 10	8 3	3 8	72 58
Nebraska Wisconsin	27 20	56 56	.485 .357	7 3	20 10	.350 .300	4 7	5 10	.800 .700	9 8	29 20	38 28	17 11	17 10	16 14	6 2	8 6	65 50
Nebraska at Rutgers	23 28	58 62	.397 .452	12 4	24 11	.500 .364	7 9	12 22	.583 .409	11 11	30 24	41 35	19 13	15 16	17 6	3 6	3 11	65 69
Nebraska at Maryland	23 35	54 68	.426 .515	9 4	19 16	.474 .250	14 13	19 16	.737 .813	12 10	25 21	37 31	17 17	13 14	20 7	0 4	3 11	69 87
Nebraska Michigan	21 27	49 61	.429 .443	12 8	24 14	.500 .571	20 9	24 14	.833 .643	9 16	20 20	29 36	12 21	16 14	9 8	5 4	2 5	74 71
Nebraska Purdue	24 28	60 59	.400 .475	6 8	20 20	.300 .400	14 12	20 14	.700 .857	9 9	22 31	31 40	14 18	13 19	14 16	5 3	9 8	68 76
Nebraska at Wisconsin	20 26	59 68	.339 .382	6 7	18 19	.333 .368	26 12	30 16	.867 .750	13 16	28 25	41 41	17 19	6 18	10 11	8 2	5 3	72 71
Nebraska at Minnesota	24 24	56 65	.429 .369	2 5	9 17	.222 .294	11 14	12 18	.917 .778	12 14	29 21	41 35	16 15	12 14	22 12	8 14	10 1	61 67
Nebraska Ohio State	23 29	69 88	.333 .330	8 10	23 36	.348 .278	20 12	26 20	.769 .600	11 25	38 39	49 64	15 21	14 13	18 14	12 9	9 13	74 80

2019-20 TEAM HIGHS & LOWS

HUSKER TEAM SEASON HIGHS

Points	90	at Missouri, 11/10/19
First Quarter Points	25	Ohio State, 2/2/20
Second Quarter Points	28	Duke, 12/4/19
First Half Points	49	Ohio State, 2/2/20
Third Quarter Points	23	Oral Roberts, 12/14/19
	23	vs. Sacred Heart, 11/30/19
	23	at Missouri, 11/10/19
Fourth Quarter Points	26	Michigan, 1/19/20
		Morgan State, 11/14/19
Second Half Points	48	Morgan State, 11/14/19
Overtime Points		
Field Goals Made	31	at Missouri, 11/10/19
Field Goals Att	76	at Missouri, 11/10/19
Field Goal Pct	48.3	Duke, 12/4/19
Three-Pt. FG Made	12	Michigan, 1/19/20
	12	Duke, 12/4/19
Three-Pt. FG Att	28	SIUE, 11/17/19
Three-Pt. FG Pct	52.6	Minnesota, 1/4/20
Free Throws Made	28	Morgan State, 11/14/19
Free Throws Att	35	Morgan State, 11/14/19
Free Throw Pct	91.7	at Minnesota, 1/30/20
Rebounds	50	Minnesota, 1/4/20
	50	Alabama A&M, 11/6/19
Offensive Rebounds	18	Morgan State, 11/14/19
Defensive Rebounds	40	Minnesota, 1/4/20
Rebound Margin	+15	Manhattan, 12/22/19
Assists	23	Duke, 12/4/19
Steals	13	Sacred Heart, 11/30/19
Blocked Shots	12	Ohio State, 2/2/20
	12	Alabama A&M, 11/6/19
Turnovers	22	at Minnesota, 1/30/20
Fouls		

OPPONENT TEAM SEASON LOWS

OPPONENT TEAM		
Points	39	Southern, 11/20/19
First Quarter Points	7	vs. Sacred Heart, 11/30/19
	7	Southern, 11/20/19
Second Quarter Points	5	Alabama A&M, 11/6/19
First Half Points	14	Alabama A&M, 11/6/19
Third Quarter Points	5	Southern, 11/20/19
Fourth Quarter Points	2	vs. USC, 11/29/19
Second Half Points	20	Southern, 11/20/19
Overtime Points	9	at Missouri, 11/10/19
Field Goals Made	14	vs. Sacred Heart, 11/30/19
	14	Southern, 11/20/19
Field Goals Att	44	vs. Sacred Heart, 11/30/19
Field Goal Pct	25.3	Alabama A&M, 11/6/19
Three-Pt. FG Made	1	SIUE, 11/17/19
Three-Pt. FG Att	10	Wisconsin, 1/9/20
Three-Pt. FG Pct	7.7	SIUE, 11/17/19
Free Throws Made	3	vs. USC, 11/29/19
	3	Morgan State, 11/14/19
Free Throws Att	4	vs. USC, 11/29/19
	4	Morgan State, 11/14/19
Free Throw Pct	40.9	at Rutgers, 1/12/20
Rebounds	25	vs. Sacred Heart, 11/30/19
Offensive Rebounds	7	vs. Sacred Heart, 11/30/19
Defensive Rebounds	14	Morgan State, 11/14/19
Rebound Margin	15	Manhattan, 12/22/19
Assists	5	SIUE, 11/17/19
Steals	2	at Wisconsin, 1/25/20
	2	Creighton, 11/24/19
Blocked Shots	1	at Minnesota, 1/30/20
	1	Manhattan, 12/22/19
	1	Oral Roberts, 12/14/19
Turnovers		
Fouls	10	SIUE, 11/17/19

HUSKER TEAM SEASON LOWS

HUSKER I LAW S	LASON LO	7443
Points		
First Quarter Points	13	Purdue, 1/22/20
	13	Minnesota, 1/4/20
Second Quarter Points	4	SIUE, 11/17/19
First Half Points	23	SIUE, 11/17/19
Third Quarter Points		
		at Wisconsin, 1/25/20
Fourth Quarter Points	9	Ohio State, 2/2/20
Second Half Points	22	at Minnesota, 1/30/20
Overtime Points	6	Ohio State, 2/2/20
Field Goals Made		
Field Goals Att	49	Michigan, 1/19/20
Field Goal Pct	33.3	Ohio State, 2/2/20
Three-Pt. FG Made	2	at Minnesota, 1/30/20
	2	at Michigan State, 12/31/19
	2	Morgan State, 11/14/19
Three-Pt. FG Att	9	at Minnesota, 1/30/20
Three-Pt. FG Pct	11.8	at Michigan State, 12/31/19
Free Throws Made	4	vs. Wisconsin, 1/9/20
	4	vs. USC, 11/29/19
Free Throws Att	5	vs. Wisconsin, 1/9/20
Free Throw Pct		
Rebounds	29	Michigan, 1/19/20
Offensive Rebounds	8	at Michigan State, 12/31/19
Defensive Rebounds	20	Michigan, 1/19/20
Rebound Margin	18	at Michigan State, 12/31/19
Assists	6	at Wisconsin, 1/30/20
Steals	2	Michigan, 1/19/20
	2	Alabama A&M, 11/6/19
Blocked Shots	0	at Maryland, 1/16/20
Turnovers	6	Creighton, 11/24/19
Fouls	6	Manhattan, 12/22/19

OPPONENT TEAM SEASON HIGHS

OFF CHILIT I LAN	ISLASOI	
Points	87	at Maryland, 1/16/20
First Quarter Points	26	Purdue, 1/22/20
	26	at Maryland, 1/16/20
Second Quarter Points	25	Duke, 12/4/19
First Half Points	45	Duke, 12/4/19
Third Quarter Points	23	Creiahton, 11/24/19
Fourth Quarter Points	26	at Marvland. 1/16/20
Second Half Points		
		at Michigan State, 12/31/19
Field Goals Made	35	at Maryland. 1/16/20
Field Goals Att		
Field Goal Pct		
Three-Pt. FG Made		
Three-Pt. FG Att		
Three-Pt. FG Pct		
Free Throws Made		
Free Throws Att		
Free Throw Pct		
Rebounds		
Offensive Rebounds	25	Ohio State. 2/2/20
Defensive Rebounds	39	Ohio State, 2/2/20
		at Michigan State, 12/31/19
Assists	20	at Michigan State, 12/31/19
Steals	14	at Minnesota. 1/30/20
Blocked Shots	9	Ohio State, 2/2/20
		vs. Sacred Heart, 11/30/19
		at Michigan State, 12/31/19

GAME #1 NEBRASKA 68 ALABAMA A&M 46 LINCOLN, NEB., NOV. 6, 2019

Ala. A&M Min FG FT RB PF 4-15 0-1 0 Lewis* 30 9 2 Thomas* 16 0-8 0-0 1 0 0 Cobb* 0-5 0-0 2 0 0 15 1 1 8-21 0-0 Jones* 35 6 1 1 16 5-14 Harper* 33 3-3 30 1-5 0-0 3 3 0 2 Dark 8 1-4 0-2 3 2 0 2 Evans 13 0-3 1-2 3 2 0 0 Stanley 1 0-0 Collins 8 0-2 0 2 0 0 0 Saunders 14 1-2 5 0 Team Rebounds 200 20-79 4-8 45 17 6 6 46 Nebraska Min FG FT RB PF A ST TP Veerbeek* 16 2-4 5-7 6 2 Cain* 21 4-6 2-2 0 Ω Whitish* 4-8 0-0 3 24 3-7 2-2 Haiby* 24 0 3 0 8 1 Eliely* 21 2-7 0-0 3 0 3 Mitchell 13 0-2Brown 18 3-8 4.7 7 2 1 Λ 10 0-0 4 0 2 Bourne 15 1-2 0 20 1-5 2-4 8 0 Kissinaer 1 1 Mershon 15 1-2 2-2 5 0 0 0 Hudson 10 2-3 0-0 3 0 1 0 4 Helms 3 0-0 0-0 0 0 1 0 Team Rebounds 200 23-54 17-24 50 9 Totals 14 2 68

	1st	2nd	3rd	4th	Final
Alabama A&M	9	5	17	15	46
Nebraska	20	15	14	19	68

3FG: Alabama A&M 2-16 (Harper 2-9, Collins 0-2, Jones 0-5); Nebraska 5-16 (Whitish 4-6, Veerbeek 1-2, Haiby 0-1, Eliely 0-1, Mitchell 0-1, Kissinger 0-2, Brown 0-3). **3FG%:** Alabama A&M 12.5; Nebraska 31.3. **FG%:** Alabama A&M 55.3; Nebraska 42.6. **FT%:** Alabama A&M 50.0; Nebraska 70.8. **Steals:** Alabama A&M 6 (Harper 3); Nebraska 2 (Eliely, Whitish 1). **Blocked Shots:** Alabama A&M 3 (Lewis, Cobb, Evans 1); Nebraska 12 (Cain 8). **Turnovers:** Alabama A&M 10; Nebraska 14. **Technical Fouls:** None. **Officials:** Inouye, Forsberg, Burns. **Attendance:** 5,250.

Game Highlights: Hannah Whitish scored a teamhigh 12 points on 4-of-6 three-point shooting to help Nebraska to a 68-46 season-opening win over Alabama A&M at Pinnacle Bank Arena. The Huskers jumped out to an 11-2 lead behind a three from Ashtyn Veerbeek in her first career start and a pair of threes from Whitish. Nebraska extended the lead to 20-9 at the end of the guarter then pushed the margin to 35-14 at the half behind excellent defense. The Big Red opened the second half on an 11-0 run to push the lead to 46-14 with 6:22 left in the third before the Bulldogs rallied. Lincoln Northeast grad Nigeria Jones scored 14 of her game-high 16 points in the second half for former Husker player and current Alabama A&M Head Coach Margaret Richards. Omaha North grad Dariauna Lewis added eight points and a gamehigh nine rebounds for A&M, but Husker Kate Cain finished with 10 points, seven rebounds and eight blocks to help Nebraska reject any Bulldog upset hopes. Veerbeek and fellow sophomore Leigha Brown each scored 10 points for the Big Red.

GAME #2 NEBRASKA 90 MISSOURI 85 OT COLUMBIA, MO., NOV. 10, 2019

<u>Nebraska</u>	Min	FG	FT	RB	PF	Α	ST	TP
Whitish*	41	5-12	0-0	7	5	5	4	12
Haiby*	35	11-19	3-4	2	4	1	1	28
Eliely*	24	3-7	3-4	3	5	0	0	10
Veerbeek*	29	2-4	5-7	5	4	3	1	9
Cain*	22	2-4	0-0	6	1	1	0	2
Hudson	1	0-0	0-0	0	1	0	0	0
Mitchell	10	2-3	0-1	3	1	0	0	4
Brown	33	7-15	8-10	5	3	1	0	24
Bourne	13	0-4	1-2	2	1	0	0	1
Mershon	17	0-4	0-0	4	5	0	1	0
Team Rebo	ound	S		9				
Totals	225	31-76	20-28	46	30	11	7	90

<u>Missouri</u>	Min	FG	FT	RB	PF	Α	ST	TP
Brown*	14	0-1	0-0	1	3	1	0	0
Schuchts*	37	4-9	3-4	10	3	1	1	13
Roundtree*	34	3-5	9-9	10	2	1	1	16
Smith*	39	5-18	10-11	14	2	1	1	20
Chavis*	43	2-11	2-2	1	1	2	1	8
Troup	12	1-2	0-0	1	1	1	1	2
Blackwell	28	7-13	5-10	4	5	4	1	21
Frank	13	1-2	2-2	1	1	0	1	5
Garner	5	0-2	0-0	0	3	1	0	0
Team Reb	ound	s		3				
Totals	225	23-63	31-38	45	21	12	7	85

	1st	2nd	3rd	4th	ОТ	Final	
Nebraska	21	10	23	22	14	90	
Missouri	18	11	22	25	9	85	

3FG: Nebraska 8-26 (Haiby 3-7, Brown 2-4, Whitish 2-6, Eliely 1-3, Mitchell 0-1, Bourne 0-1, Mershon 0-2, Veerbeek 0-2); Missouri 8-28 (Schuchts 2-4, Blackwell 2-6, Chavis 2-8, Roundtree 1-1, Frank 1-2, Brown 0-1, Troup 0-1, Smith 0-5). 3FG%: Nebraska 30.8; Missouri 28.6. FG%: Nebraska 40.8; Missouri 28.6. FG%: Nebraska 40.8; Missouri 36.5. FT%: Nebraska 71.4; Missouri 81.6. Steals: Nebraska 7 (Whitish 4); Missouri 2 (Schuchts, Roundtree, Smith, Chavis, Troup, Blackwell, Frank 1). Blocked Shots: Nebraska 5 (Cain 2); Missouri 3 (Schuchts 2). Turnovers: Nebraska 13; Missouri 19. Technical Fouls: None. Officials: Hall, Preato, Marsh. Attendance: 4,114.

Game Highlights: Sam Haiby scored a career-high 28 points and Leigha Brown added 24 points off the bench to lead Nebraska to a 90-85 overtime win at Missouri. Haiby, who scored 10 points in the first guarter and 18 more after halftime, hit a game-tying three-pointer with three seconds left in regulation to send the game to overtime tied at 76. She added four points in OT, including Nebraska's last field goal and a pair of free throws with 13.3 seconds left to seal the Huskers' first road win against an SEC opponent since 2013. Brown, who also scored 18 points after halftime, added four points of her own in the overtime period to help the Huskers improve to 2-0. Hannah Whitish added 12 points and team highs of seven rebounds, five assists and four steals while also taking several key charges. In the best defensive game of her career, Whitish also became just the third Husker in history to reach 200 career three-pointers. Nicea Eliely gave the Huskers four players in double figures with 10 points, but fouled out midway through the fourth quarter. She was the first of three Huskers to foul out, including Whitish and Kayla Mershon, as the Huskers were whistled for 30 fouls.

GAME #3 NEBRASKA 78 MORGAN STATE 55 LINCOLN, NEB., NOV. 14, 2019

Morgan St.	Min	FG	FT	RB	PF	Α	ST	TP
Redd*	36	5-20	1-2	10	3	0	2	12
Morales*	12	0-2	0-0	2	5	0	1	0
Chavis*	33	5-12	2-2	1	3	2	1	14
McCalla*	30	6-14	0-0	6	3	2	0	13
Mitchell*	35	2-8	0-0	7	2	2	2	4
Skripkina	21	3-6	0-0	1	3	1	0	8
Searcy	18	0-3	0-0	1	3	0	1	0
Demeza	4	0-0	0-0	0	1	0	0	0
Henson	7	2-4	0-0	0	1	1	0	4
Lawhorne	2	0-0	0-0	0	1	0	0	0
Bumbray	2	0-1	0-0	0	0	0	0	0
Team Reb				6				
Totals	200	23-70	3-4	34	25	8	7	55
Nebraska	Min	FG	FT	RB	PF	Α	ST	TP
Veerbeek*		5-10	3-4	6	1	1	1	13
Cain*	22	4-6	5-6	5	2	3	1	13
Whitish*	29	0-4	0-0	1	1	2	3	0
Haiby*	19	2-5	3-4	3	2	2	1	8
Eliely*	33	3-6	6-7	15	0	1	1	12
Brown	30	5-11	6-6	3	0	5	2	16
Mitchell	10	2-3	0-2	0	0	0	0	5
Bourne	15	3-6	2-2	6	1	0	0	8
Hudson	5	0-1	1-2	0	1	0	2	1
Helms	4	0-0	0-0	0	1	0	0	0
Mershon	13	0-0	2-2	4	1	0	0	2
Team Reb	ound	S		3				
Totals	200	24-52	28-35	46	10	14	11	78
		1st	2nd	3rd	4th		Fina	
Morgan St	tate	11	19	18	7		55	•

3FG: Morgan State 6-22 (Skripkina 2-5, Chavis 2-6, Redd 1-2, McCalla 1-6, Searcy 0-1, Henson 0-1, Bumbray 0-1); Nebraska 2-13 (Mitchell 1-1, Haiby 1-3, Veerbeek 0-1, Hudson 0-1, Whitish 0-3, Brown 0-4). **3FG%:** Morgan State 27.3; Nebraska 15.4; **FG%:** Morgan State 32.9; Nebraska 46.2. **FT%:** Morgan State 75.0; Nebraska 80.0. **Steals:** Morgan State 7 (Mitchell, Redd 2); Nebraska 11 (Whitish 3). **Blocked Shots:** Morgan State 1 (Redd 1); Nebraska

Nebraska

22 26

78

9 (Cain 4). Turnovers: Morgan State 14; Nebraska 15. **Technical Fouls:** None. **Officials:** Roberts, Resch, Jefferson. **Attendance:** 3,377.

Game Highlights: Nicea Eliely notched her first career double-double with 12 points and a careerhigh 15 rebounds to help power Nebraska to a 78-55 win over Morgan State at Pinnacle Bank Arena. Eliely, who went 3-of-6 from the field and 6-of-7 at the free throw line, added three blocks and a steal in a strong all-around effort. Leigha Brown pitched in a game-high 16 points and tied her career high with five assists to help the Huskers pull away down the stretch. The game was tied at 30 at the half, and Nebraska led just 52-50 a minute into the fourth quarter before pulling away down the stretch. After hitting just 13-of-36 shots from the field through the first three quarters, the Huskers caught fire to go 11-for-16 in the fourth, including 2-of-3 from three-point range. On the defensive end, NU held the Bears to just 2-for-20 shooting in the final period, outscoring Morgan State 26-7 to close the game. Kate Cain contributed 13 points, five rebounds, four blocks and three assists, while Ashtyn Veerbeek added 13 points and six boards, as Nebraska improved to 3-0 on the season.

GAME#4 NEBDV6KV Y2

GAME #5 NEBRASKA 73 SOUTHERN 39 LINCOLN, NEB., NOV. 20, 2019

GAME #6 CREIGHTON 79 NEBRASKA 74 LINCOLN, NEB., NOV. 24, 2019

IALDKASKA 03
SIUE 49
LINCOLN, NEB., NOV. 17, 2019

SIUE	Min	<u> FG</u>	<u>_FT_</u>	RB	<u> PF</u>	<u> A</u>	<u>ST</u>	<u>TP</u>
King*	31	4-16	0-2	2	1	0	1	8
Keith*	24	3-6	0-0	1	0	1	0	7
Stallworth ³	* 30	3-7	3-4	2	1	1	0	9
Troeckler*	34	4-11	0-1	3	0	0	3	8
Whitlock*	26	2-3	4-4	3	3	1	1	8
Kinnard	18	1-8	1-2	5	2	2	1	3
Lee	3	0-0	0-0	1	0	0	0	0
Thatha	16	1-4	0-0	3	1	0	1	2
Hall	9	2-2	0-0	1	0	0	0	4
Akuen	9	0-2	0-0	4	2	0	0	0
Team Reb	ound	S		7				
Totals	200	20-59	8-13	32	10	5	7	49

<u>Nebraska</u>	Min	FG	FT	RB	PF	Α	ST	TP
Veerbeek*	25	3-7	2-2	6	2	1	2	10
Cain*	23	3-6	0-0	5	3	1	0	6
Whitish*	26	3-7	0-0	9	0	5	1	8
Haiby*	26	3-7	1-2	2	0	2	0	8
Eliely*	32	6-11	1-2	10	2	3	4	13
Brown	25	4-11	2-2	2	1	1	0	12
Bourne	13	1-2	2-4	5	5	0	0	4
Hudson	11	1-5	0-0	1	0	0	0	2
Mitchell	7	0-2	0-0	1	1	0	0	0
Mershon	12	0-1	0-0	2	0	2	1	0
Team Reb	ound	S		2				
Totals	200	24-59	8-12	45	14	15	8	63

	1st	2nd	3rd	4th	Final
SIUE	14	8	10	17	49
Nebraska	19	4	21	19	63

3FG: SIUE 1-13 (Keith 1-4, Kinnard 0-1, Stallworth 0-2, King 0-3, Thatha 0-3); Nebraska 7-28 (Veerbeek 2-4, Brown 2-6, Whitish 2-6, Haiby 1-2, Bourne 0-1, Hudson 0-4, Eliely 0-5). 3FG%: SIUE 7.7; Nebraska 25.0. FG%: SIUE 33.9; Nebraska 40.7. FT%: SIUE 61.5; Nebraska 66.7. Steals: SIUE 7 (Troeckler 3); Nebraska 8 (Eliely 4). Blocked Shots: SIUE 3 (Akuen 3); Nebraska 5 (Eliely 2). Turnovers: SIUE 12; Nebraska 14. Technical Fouls: None. Officials: Bonner, Hallead, Clayton. Attendance: 3,537.

Game Highlights: Nicea Eliely posted her second straight double-double with game highs of 13 points, 10 rebounds, four steals and two blocks to go along with three assists in Nebraska's 63-49 win over Southern Illinois Edwardsville at Pinnacle Bank Arena. Leigha Brown produced double figures for the fourth straight game to open the season, finishing with 12 points. Fellow sophomore Ashtyn Veerbeek added her third game in double figures with 10 points and six rebounds, as Nebraska improved to 4-0 for the first time since 2015-16. Hannah Whitish contributed eight points and five assists to go along with a career-high nine rebounds, while Sam Haiby added eight points of her own in the win. Nebraska bolted to a 19-9 lead after three straight three-pointers in a 57-second span midway through the first quarter. However, the Huskers then went ice cold, scoring just four points over the next 12:26 of the half. NU's defense remained solid, and the Huskers took a 23-22 lead into halftime. Veerbeek hit a pair of third-quarter threes to help the Huskers push the margin to 12 points after three quarters. Nebraska honored its former players on Alumni Weekend, including the members of the 2010 Big 12 Champion Huskers, including former head coach Connie Yori.

Southern	Min	FG	FT	RB	PF	Α	ST	TP
Scott*	24	1-3	0-0	1	0	1	2	3
White*	25	1-4	2-2	2	3	0	0	4
Davis*	24	1-7	0-0	3	2	1	0	2
Rose*	27	3-12	2-4	4	0	2	0	8
Towner*	19	1-8	0-0	1	5	0	0	2
Kincey	14	0-2	0-0	2	0	2	0	0
McWain	20	5-10	2-2	5	2	0	1	15
Moore	22	2-3	0-0	6	2	0	0	4
McGhee	14	0-0	0-0	2	2	0	0	0
Fleming	11	0-4	1-2	2	1	0	0	1
Team Reb	ound	S		4				
Totals	200	14-53	7-10	32	17	6	3	39
<u>Nebraska</u>	Min	FG	FT	RB	PF	Α	ST	TP
Veerbeek*	20	4-6	2-3	8	0	1	0	12
Cain*	18	2-3	0-0	5	1	0	1	4
Whitish*	27	3-5	0-0	5	0	5	1	8
Haiby*	28	3-9	3-4	2	2	4	2	10
Eliely*	27	2-6	2-2	3	2	2	0	6
Brown	23	7-122	1-2	4	3	3	0	16
Bourne	14	1-3	2-2	4	0	2	2	4

	1st	2nd	3rd	4th	Final
Southern	7	12	5	15	39
Nebraska	20	15	20	18	73

1-4 5

200 27-57 11-17 43 11 19 8 73

Hudson

Mitchell

Mershon

Totals

Team Rebounds

15 1-4

14 3-5

14

1-4

3FG: Southern 4-20 (McWain 3-6, Scott 1-2, Moore 0-1, Rose 0-3, Towner 0-3, Davis 0-5); Nebraska 8-20 (Veerbeek 2-2, Mitchell 2-3, Whitish 2-3, Brown 1-3, Haiby 1-4, Bourne 0-1, Hudson 0-1, Mershon 0-1, Eliely 0-2). 3FG%: Southern 20.0; Nebraska 40.0. FG%: Southern 26.4; Nebraska 47.4. FT%: Southern 70.0; Nebraska 64.7. Steals: Southern 3 (Scott 2); Nebraska 8 (Bourne, Haiby 2). Blocked Shots: Southern 2 (Kincey, McGhee 1); Nebraska 3 (Cain 2). Turnovers: Southern 13; Nebraska 8. Technical Fouls: None. Officials: Grinter, McConnell, Pethtel. Attendance: 3.541.

Game Highlights: Nebraska played a strong allaround game and Hannah Whitish became the 33rd 1,000-point scorer in Husker history, as the Big Red rolled to a 73-39 win over defending SWAC champion Southern at Pinnacle Bank Arena. Whitish scored her 1,000th career point on a mid-range jumper near the left elbow midway through the first quarter to give Nebraska a 10-5 lead. That lead grew to 30-14 midway through the second quarter after Whitish buried a pair of three-pointers. She finished the night with eight points to go along with five rebounds and five assists. Leigha Brown led a balanced Big Red attack with a game-high 16 points, while Ashtyn Veerbeek pitched in 12 points and a game-high eight rebounds. Sam Haiby rounded out the Huskers in double figures with 10 points and four assists. All 10 Huskers who played in the game had at least two points and one rebound, and eight of the Huskers added an assist. Nebraska's defense all but shut down an experienced 2019 NCAA Tournament team, holding the Jaguars to 26.4 percent shooting from the field. NU also committed just one second-half turnover against a Southern club that prides itself on pressure defense.

Creighton	Min	FG	FT	RB	PF	Α	ST	TP
Agnew*	38	9-18	3-4	13	3	3	0	26
Griglione*	13	0-3	0-0	0	2	3	0	0
Rembao*	33	2-5	5-6	3	1	2	0	11
Carda*	36	6-12	2-3	3	4	2	1	18
Elger*	34	4-10	7-10	7	4	3	1	18
Parham	17	0-1	0-0	4	4	2	0	0
Brotzki	12	0-4	4-4	5	3	0	0	4
Bachelor	9	0-2	2-2	2	0	1	0	2
Dworak	8	0-2	0-0	0	0	0	0	0
Team Rebo	ound	s		4				
Totals	200	21-57	23-29	41	21	16	2	79
Nebraska	Min	FG	FT	RB	PF	Α	ST	TP
Veerbeek*		4-9	1-1	6	2	1	0	9
Cain*	29	9-15	0-4	7	3	0	0	18
Whitish*	28	2-5	0-0	1	4	5	0	4
Haiby*	29	6-10	4-5	7	3	4	1	17
Eliely*	27	2-7	0-0	5	5	4	2	4
Brown	23	5-10	3-4	4	4	0	0	14
Bourne	10	2-3	2-2	3	2	0	0	7
Kissinger	13	0-4	0-0	0	1	0	0	13
	13	0-4	0-0	U		U	U	13

0-0

14 19 23

200 30-68 11-18 41 26 15 4 74

2nd 3rd 4th

15 23 24

Final

79

74

3FG: Creighton 14-32 (Agnew 5-11, Carda 4-7, Elger 3-5, Rembao 2-4, Bachelor 0-1, Griglione 0-1, Dworak 0-1, Brotzki 0-2); Nebraska 3-16 (Bourne 1-1, Brown 1-2, Haiby 1-3, Eliely 0-1, Mitchell 0-1, Veerbeek 0-2, Whitish 0-2, Kissinger 0-4). 3FG%: Creighton 43.8; Nebraska 18.8. FG%: Creighton 36.8; Nebraska 44.1. FT%: Creighton 79.3; Nebraska 61.1. Steals: Creighton 2 (Carda, Elger 1); Nebraska 4 (Eliely 2). Blocked Shots: Creighton 3 (Agnew, Brotzki, Griglione 1); Nebraska 5 (Cain

3). Turnovers: Creighton 9; Nebraska 6. Technical

Fouls: None. Officials: Napier, Zentz, Br. Enterline. Attendance: 3,967.

Mitchell

Totals

Creighton

Nebraska

Team Rebounds

8 0-1

17

18

Game Highlights: Nebraska outscored Creighton 46-10 in the paint, but the Bluejays knocked down 14 three-pointers to shoot their way to a 79-74 win at Pinnacle Bank Arena. The Jays hit 7-of-20 threes in the first half but were tied with the Huskers at 32-32 at halftime despite 1-for-9 shooting from long range for the Big Red. The Jays hit two quick threes to start the second half and finished 7-for-12 from beyond the arc over the final 20 minutes. CU shot its way to an 11-point fourth-quarter lead before Nebraska rallied late. Kate Cain led the Huskers with 18 points, seven rebounds and three blocks, while Sam Haiby added 17 points, seven rebounds and four assists. Jaylyn Agnew led all players with 26 points and 13 rebounds for CU, while Olivia Elger and Temi Carda each added 18 points. Agnew, Elger and Carda combined to hit 12-of-23 threepointers. Creighton hit just 7-of-25 two-point field goal attempts in the game, as Nebraska out-shot the Jays overall from the field (.441-.368). However, CU outscored Nebraska 23-11 at the free throw line as the Huskers tried to extend the game by fouling down the stretch. NU committed just six turnovers against CU's pressure defense in the game.

GAME #7 NEBRASKA 67 USC 54

LAS VEGAS, NEV., NOV. 29, 2019

Nebraska Min FG FT Veerbeek* 20 10 0 0 2-4 1-2 3 Cain* 28 5-9 0-0 5 2 1 1 10 Whitish* 30 3-5 0-0 3 0 7 1 5 0-0 Haiby* 18 0-2 0 4 1 0 Eliely* 28 5-12 0-0 0 0 12 7-11 2-4 Brown 24 2 1 Mitchell 0-3 0-0 11 1 19 3-9 0-0 0 8 Kissinaer 4 1 2 Bourne 17 4-8 0-0 6 0 2 8 Mershon 0-0 1-2 0 1 0-0 0-0 0 0 0 0 Hudson 1 Team Rebounds 34 11 15 7 67 200 29-63 4-8 Totals USC RB PF Min FG FT Α ST TP Overbeck* 32 3-8 2-2 9 3 2 1 8 Pili* 29 3-12 0 30 3-13 0-0 5 8 Rogers* 3 1 Jeune* 18 3-7 0-0 2 7 Caldwell* 34 1-7 0-0 2 3 Watts 12 3-4 0-0 2 2 0 Λ 7 19 6-10 2 0 Jackson 1-2 8 0 0-0 O 0 0 Miura 0-51 0 White 17 0-1 0-0 2 Team Rebounds Totals 200 22-67 3-4 37 13 13 8 54 1st 2nd 3rd 4th Final Nebraska 20 19 13 15 USC 22 21

3FG: Nebraska 5-18 (Eliely 2-4, Kissinger 2-4, Whitish 1-3, Veerbeek 0-1, Mitchell 0-2); USC 7-27 (Pili 2-5, Rogers 2-9, Watts 1-1, Jeune 1-3, Caldwell 1-4, Miura 0-5). **3FG%:** Nebraska 27.8; USC 25.9. **FG%:** Nebraska 46.0; USC 32.8. **FT%:** Nebraska 50.0; USC 75.0. **Steals:** Nebraska 7 (Kissinger 2); USC 8 (Jeune 3). **Blocked Shots:** Nebraska 4 (Veerbeek 2); USC 6 (Pili 3). **Turnovers:** Nebraska 12; USC 12. **Technical Fouls:** None. **Officials:** Inouye, J. Cross, Sharples. **Attendance:** 300.

Game Highlights: Nebraska outscored USC 15-2 in the final quarter to run away with a 67-54 win over USC on the opening day of the South Point Shootout in Las Vegas. Nebraska led 39-31 at halftime, before USC rallied to send the game to the fourth quarter tied at 52. But the Huskers held the Women of Troy without a field goal in the final 10 minutes, surrendering just two free throws to Kayla Overbeck with 6:57 left. Nebraska shut out USC the rest of the way, ending the game on an 11-0 run. The Huskers were led by Leigha Brown's 16 points, while Nicea Eliely added 12 points and Kate Cain pitched in 10. Isabelle Bourne had one of the best games of her young career with eight points, six rebounds and two assists, while Hannah Whitish made several key plays at both ends of the floor down the stretch. Nebraska played one of its most solid quarters of the season, holding USC without a field goal or an offensive rebound in the fourth. The Huskers also committed just one fourthquarter turnover. Nebraska's strong finish gave the Huskers their fifth consecutive win in the history of the series with USC.

GAME #8 NEBRASKA 72 SACRED HEART 49 LAS VEGAS, NEV., NOV. 30, 2019

Sacred Heart	Min	FG	FT	RB	PF	Α	ST	TP
Woods*	20	2-4	1-1	3	3	1	0	5
Johnson*	25	1-6	0-0	2	2	1	5	3
Dabney*	31	3-9	0-0	2	3	2	1	8
Murphy*	26	0-3	4-5	1	1	1	0	4
Hagood*	31	4-12	7-13	5	3	1	0	16
Davis	20	3-4	2-4	4	1	1	0	10
Cheatham	17	0-2	0-0	5	0	0	1	0
Ziba	13	0-1	0-0	1	2	0	0	0
Smith	12	1-2	0-0	0	2	2	1	3
Stroemel	3	0-0	0-0	1	2	0	0	0
Marshall	2	0-1	0-0	0	0	0	0	0
Team Rebo	ound	S		1				
Totals	200	14-44	14-23	25	19	9	9	49
Nahraeka	Min	FG	FT	PR	PE	Δ	SТ	TP
Nebraska Veerbeek*		FG 1-3	<u>FT</u>	RB 5	PF	A 2	<u>ST</u>	<u>TP</u>
Veerbeek*	15	1-3	2-2	5	2	2	1	4
Veerbeek* Cain*	15 27	1-3 4-7	2-2 0-0	5 7	2 1	2	1	4
Veerbeek* Cain* Whitish*	15 27 23	1-3 4-7 5-11	2-2 0-0 0-0	5 7 3	2 1 1	2 2 4	1 1 3	4 8 15
Veerbeek* Cain* Whitish* Haiby*	15 27 23 25	1-3 4-7 5-11 1-4	2-2 0-0 0-0 2-2	5 7 3 2	2 1 1 0	2 2 4 0	1 1 3 1	4 8 15 4
Veerbeek* Cain* Whitish* Haiby* Eliely*	15 27 23 25 23	1-3 4-7 5-11 1-4 4-7	2-2 0-0 0-0	5 7 3	2 1 1 0 3	2 2 4	1 1 3	4 8 15 4 8
Veerbeek* Cain* Whitish* Haiby* Eliely* Brown	15 27 23 25	1-3 4-7 5-11 1-4	2-2 0-0 0-0 2-2 0-1	5 7 3 2 5 0	2 1 1 0	2 2 4 0 5	1 1 3 1 2	4 8 15 4
Veerbeek* Cain* Whitish* Haiby* Eliely* Brown Kissinger	15 27 23 25 23 13	1-3 4-7 5-11 1-4 4-7 1-7 4-6	2-2 0-0 0-0 2-2 0-1 4-4 1-2	5 7 3 2 5	2 1 1 0 3 2	2 4 0 5	1 1 3 1 2 1	4 8 15 4 8 6 11
Veerbeek* Cain* Whitish* Haiby* Eliely* Brown	15 27 23 25 23 13	1-3 4-7 5-11 1-4 4-7 1-7	2-2 0-0 0-0 2-2 0-1 4-4	5 7 3 2 5 0 2 1	2 1 1 0 3 2 1 2	2 4 0 5 1	1 1 3 1 2 1 1	4 8 15 4 8 6
Veerbeek* Cain* Whitish* Haiby* Eliely* Brown Kissinger Mitchell Bourne	15 27 23 25 23 13 19	1-3 4-7 5-11 1-4 4-7 1-7 4-6 0-0	2-2 0-0 0-0 2-2 0-1 4-4 1-2 2-2	5 7 3 2 5 0 2 1 5	2 1 1 0 3 2 1 2 2	2 2 4 0 5 1 1	1 1 3 1 2 1 1	4 8 15 4 8 6 11 2
Veerbeek* Cain* Whitish* Haiby* Eliely* Brown Kissinger Mitchell	15 27 23 25 23 13 19 12	1-3 4-7 5-11 1-4 4-7 1-7 4-6 0-0 2-5	2-2 0-0 0-0 2-2 0-1 4-4 1-2 2-2 0-0	5 7 3 2 5 0 2 1 5	2 1 1 0 3 2 1 2 2	2 2 4 0 5 1 1 0 2	1 1 3 1 2 1 1 1 0	4 8 15 4 8 6 11 2 4
Veerbeek* Cain* Whitish* Haiby* Eliely* Brown Kissinger Mitchell Bourne Hudson	15 27 23 25 23 13 19 12 12	1-3 4-7 5-11 1-4 4-7 1-7 4-6 0-0 2-5 1-2	2-2 0-0 0-0 2-2 0-1 4-4 1-2 2-2 0-0 2-2	5 7 3 2 5 0 2 1 5	2 1 1 0 3 2 1 2 2	2 2 4 0 5 1 1 0 2	1 1 3 1 2 1 1 1 0	4 8 15 4 8 6 11 2 4
Veerbeek* Cain* Whitish* Haiby* Eliely* Brown Kissinger Mitchell Bourne Hudson Helms	15 27 23 25 23 13 19 12 12 9 7	1-3 4-7 5-11 1-4 4-7 1-7 4-6 0-0 2-5 1-2 1-1	2-2 0-0 0-0 2-2 0-1 4-4 1-2 2-2 0-0 2-2 0-0	5 7 3 2 5 0 2 1 5 2 2	2 1 1 0 3 2 1 2 2 2 2	2 4 0 5 1 1 0 2 0	1 1 3 1 2 1 1 1 0 1	4 8 15 4 8 6 11 2 4 4 2

	1st	2nd	3rd	4th	Final
Sacred Heart	7	11	20	11	49
Nebraska	19	17	23	13	72

3FG: Sacred Heart 7-27 (Davis 2-2, Dabney 2-7, Smith 1-2, Hagood 1-6, Johnson 1-6, Marshall 0-1, Murphy 0-3); Nebraska 7-23 (Whitish 5-11, Kissinger 2-4, Brown 0-1, Cain 0-1, Haiby 0-1, Mershon 0-1, Bourne 0-2, Eliely 0-2). **3FG%:** Sacred Heart 25.9; Nebraska 30.4. **FG%:** Sacred Heart 31.8; Nebraska 45.5. **FT%:** Sacred Heart 60.9; Nebraska 75.0. **Steals:** Sacred Heart 9 (Johnson 5); Nebraska 13 (Whitish 3). **Blocked Shots:** Sacred Heart 2 (Woods, Dabney 1); Nebraska 4 (Cain 2). **Turnovers:** Sacred Heart 20; Nebraska 16. **Technical Fouls:** None. **Officials:** Larance, Vidal, Moistner. **Attendance:** 300.

Game Highlights: Nebraska continued to play solid defense, holding Sacred Heart to just one field goal in the game's first 15 minutes on the way to a 72-49 win at the South Point Shootout in Las Vegas. Hot shooting from Hannah Whitish, who finished with 15 points on five three-pointers, helped the Huskers jump out to a 31-9 lead midway through the second quarter before the Pioneers banked in a three from Jayla Davis for their second field goal of the game with 4:29 left in the first half. Taylor Kissinger added a pair of three-pointers to finish with 11 points, as Nebraska got balanced production up and down the roster. Makenzie Helms notched the first points and rebounds of her career against her home state school from Connecticut. Kate Cain and Nicea Eliely each added eight points, while Leigha Brown pitched in six off the bench. Five Huskers (Ashtyn . Veerbeek, Sam Haiby, Isabelle Bourne, Kristian Hudson, Kayla Mershon) all contributed four points.

GAME #9 NEBRASKA 83 DUKE 79 LINCOLN, NEB., DEC. 4, 2019

Duke	Min	FG	FT	RB	PF	Α	ST	TP
Odom*	34	9-17	2-4	7	4	2	4	20
Akinbode-James ^a	* 30	6-10	1-1	6	3	0	2	13
Gorecki*	37	5-15	3-6	7	3	4	3	14
Goodchild*	39	6-11	1-2	3	2	1	1	15
Baines*	14	1-3	1-2	6	2	3	1	3
Lambert	20	3-5	0-0	3	1	1	0	6
Williams	23	3-7	1-2	2	3	2	1	7
Nwoke	1	0-0	1-2	0	0	0	0	1
Claude	2	0-0	0-0	0	0	0	0	0
Team Rebo	ound	S		3				
Totals	200	33-68	9-17	37	18	13	12	79
<u>Nebraska</u>	Min	FG	FT	RB	PF	Α	ST	TP
Veerbeek*	22	5-5	1-1	5	1	1	0	14
Cain*	29	6-11	0-0	5	3	0	2	12
Whitish*	26	2-7	4-4	0	0	6	0	10
Haiby*	20	2-5	0-1	6	1	5	0	5
Eliely*	22	4-5	1-2	2	2	3	1	9
Brown	27	1-9	6-7	5	2	3	1	8
Bourne	20	2-6	2-3	7	3	0	0	6
Kissinger	25	6-9	1-2	0	1	4	0	19
Mershon	5	0-0	0-0	1	0	1	0	0
Mitchell	3	0-1	0-0	0	2	0	0	0
Team Rebo	ound	S		4				
Totals	200	28-58	15-20	35	15	23	5	83
		1st	2nd	3rd	4th		Fina	I
Duke		20	25	17	17		79	
Nebraska		21	28	16	18		83	

3FG: Duke 4-17 (Goodchild 3-7, Gorecki 1-5, Lambert 0-2, Williams 0-3); Nebraska 12-27 (Kissinger 6-9, Veerbeek 3-3, Whitish 2-7, Haiby 1-3, Brown 0-1, Eliely 0-1, Bourne 0-3). **3FG%:** Duke 23.5; Nebraska 44.4. **FG%:** Duke 48.5; Nebraska 48.3. **FT%:** Duke 52.9; Nebraska 75.0. **Steals:** Duke 12 (Odom 4); Nebraska 5 (Brown, Cain 2). **Blocked Shots:** Duke 2 (Odom, Akinbode-James 1); Nebraska 7 (Cain 5). **Turnovers:** Duke 14; Nebraska 20. **Technical Fouls:** None. **Officials:** Cross, McConnell, Resch. **Attendance:** 4,013.

Game Highlights: Taylor Kissinger tied a career high with six three-pointers to spark the hot-shooting Huskers to an 83-79 win over Duke in the Big Ten/ ACC Challenge. Kissinger went 6-for-9 from long range to lead Nebraska with 19 points, but she was far from the only Husker firing against the Blue Devils. Ashtyn Veerbeek matched her career best with a trio of three-pointers on her way to 14 points on a perfect shooting night. Kate Cain pitched in 12 points, five rebounds and five blocked shots to pull into a tie for No. 3 on the Nebraska career block list with Olympic bronze medalist Danielle Page (207, 2005-08). Hannah Whitish put four Huskers in double figures with 10 points, including a pair of threes. Whitish also knocked down 4-for-4 free throws in the final minute to seal the win. Whitish also led NU with six assists on the night to climb to No. 7 on the Nebraska career list. As a team, Nebraska dished out 23 assists on 28 made baskets, while shooting 48.3 percent from the field, including 44.4 percent from three-point range. Nebraska handed Duke just its third loss in the Big Ten/ACC Challenge with two of those coming to the Huskers at Pinnacle Bank Arena. Leaonna Odom led Duke with 20 points, while Meila Goodchild added 15 points for the Blue Devils.

GAME #10 NEBRASKA 77 ORAL ROBERTS 67 LINCOLN, NEB., DEC. 14, 2019

ORU Min FG FT Brotons* 4-8 1-3 2 0 2 Kirkhart* 22 4-8 2-3 4 5 4 0 10 Torrey* 35 5-13 0-0 2 4 0 0 13 35 0-0 2 3 Garvie* 4-9 2 4 11 8-17 Lippe* 38 2-2 20 0-23-4 6 3 Skalnik Schumacher 13 0-0 0-0 2 3 0 0 0-0 0-0 0 1 0 0 0 Taylor 5 0 Summers 5 0-0 0-0 0 0 0 0 Team Rebounds **Totals** 200 25-57 8-12 34 23 15 9 67 Nebraska Min FG FT RB PF ST TP Veerbeek* 21 3-8 1-2 7 2 4 7-9 2 Cain* 30 1-1 8 1 0 15 Whitish* 30 3-8 0-0 3 0 2 1 8 8-14 2 Haiby* 3-3 4 20 1-7 Eliely* 32 4-6 5 4 6 Brown 23 4-10 7-7 2 0 15 Bourne 13 1-2 0-0 3 2 Mershon 16 2-4 0-0 2 1 0 1 4 0-1 0-0 0 0 3 0 Hudson 8 0 2 0-0 0 0 0 Helms 0-2 1 Team Rebounds Totals 200 29-65 16-19 39 14 19 11 77 2nd 3rd 4th Final Oral Roberts 20 17 17 13 67

3FG: ORU 9-23 (Garvie 3-6, Torrey 3-7, Lippe 3-8, Skalnik 0-2); Nebraska 3-19 (Whitish 2-7, Haiby 1-4, Brown 0-1, Helms 0-1, Mershon 0-1, Veerbeek 0-2, Eliely 0-3). **3FG%:** ORU 39.1; Nebraska 15.8. **FG%:** ORU 43.9; Nebraska 44.6. **FT%:** ORU 66.7; Nebraska 84.2. **Steals:** ORU 9 (Garvie 4); Nebraska 11 (Haiby 4). **Blocked Shots:** ORU 1 (Kirkhart 1); Nebraska 8 (Cain 4). **Turnovers:** ORU 19; Nebraska 13. **Technical Fouls:** None. **Officials:** Cross, Zentz, Pethtel. **Attendance:** 3,769.

24 23 14

Nebraska

77

Game Highlights: Sam Haiby produced her second 20-point scoring effort the season while setting a career high with four steals to lead Nebraska to a 77-67 win over Oral Roberts at Pinnacle Bank Arena. Haiby hit 8-of-14 shots from the field to finish with 20 points, while adding five rebounds for the Huskers. Leigha Brown pitched in a strong game off the bench with 15 points, while Kate Cain carried the load inside for the 9-1 Big Red with 15 points, eight rebounds and four blocks. Cain hit her first seven shots from the field to help Nebraska build as much as a 15-point lead in the second half. Nicea Eliely added a strong all-around game with six points, five rebounds and a career-high seven assists while pitching in three steals and two blocked shots. The Huskers trailed 17-16 at the end of the first quarter, but Haiby (9) and Brown (8) combined for 17 points in the second quarter to help Nebraska race to a 38-25 lead late in the period before taking a 40-30 lead to the locker room at halftime. Oral Roberts never pulled within two possessions in the second half, but the Golden Eagles managed to hang around by hitting nine three-pointers. Keni Jo Lippe led ORU with 21 points and seven rebounds. ORU's starters combined for 64 points, but Nebraska's bench outscored the ORU reserves 21-3 on the afternoon.

GAME #11 NEBRASKA 71 MANHATTAN 51 LINCOLN, NEB., DEC. 22, 2019

Manhattan	Min	FG	FT	RB	PF	Α	ST	ΤP
Miceus*	22	1-7	0-0	2	2	0	1	2
	31	1-7	1-2	5	5	0	1	3
Warley*			0-0	2	4	-		
Cajou*	28	6-11		4		4	1	14
Makela*	13	0-3	0-0		1	0	0	0
LaPointe*	32	5-11	3-4	2	2	2	4	17
Hoier	33	1-3	0-0	11	1	2	3	3
Watkins	17	2-8	0-0	2	0	0	0	6
Morgan	7	0-2	0-0	0	0	0	0	0
Pollock	11	2-8	0-0	2	1	2	0	4
Pendergras		0-0	0-0	0	1	0	0	0
Menna	2	1-1	0-0	0	0	0	0	2
Katsamou		0-0	0-0	0	0	1	0	0
Team Reb				2				
Totals	200	19-63	4-6	32	17	11	10	51
Nehraska	Min	FG	FT	RR	PF	Δ	SТ	ΤP
Nebraska Mershon*		FG	FT	RB ⊿	PF	A	ST	<u>TP</u>
Mershon*	25	2-2	0-2	4	1	2	1	4
Mershon* Cain*	25 23	2-2 6-11	0-2 1-2	4 8	1	2	1	4 13
Mershon* Cain* Whitish*	25 23 23	2-2 6-11 0-6	0-2 1-2 0-0	4 8 4	1 1 0	2 0 4	1 0 0	4 13 0
Mershon* Cain* Whitish* Haiby*	25 23 23 23	2-2 6-11 0-6 4-7	0-2 1-2 0-0 1-2	4 8 4 2	1 1 0 1	2 0 4 6	1 0 0 2	4 13 0 10
Mershon* Cain* Whitish* Haiby* Eliely*	25 23 23 23 23	2-2 6-11 0-6 4-7 2-5	0-2 1-2 0-0 1-2 2-2	4 8 4 2 2	1 1 0 1 2	2 0 4 6 0	1 0 0 2 1	4 13 0 10 6
Mershon* Cain* Whitish* Haiby* Eliely* Brown	25 23 23 23 19 26	2-2 6-11 0-6 4-7 2-5 9-15	0-2 1-2 0-0 1-2 2-2 3-4	4 8 4 2 2 5	1 1 0 1 2	2 0 4 6 0 4	1 0 0 2 1 0	4 13 0 10 6 25
Mershon* Cain* Whitish* Haiby* Eliely* Brown Bourne	25 23 23 23 19 26 18	2-2 6-11 0-6 4-7 2-5 9-15 2-3	0-2 1-2 0-0 1-2 2-2 3-4 2-2	4 8 4 2 2 5 7	1 1 0 1 2 0 0	2 0 4 6 0 4 0	1 0 0 2 1 0	4 13 0 10 6 25 6
Mershon* Cain* Whitish* Haiby* Eliely* Brown Bourne Mitchell	25 23 23 23 19 26 18 14	2-2 6-11 0-6 4-7 2-5 9-15 2-3 2-4	0-2 1-2 0-0 1-2 2-2 3-4 2-2 0-0	4 8 4 2 2 5 7 4	1 1 0 1 2 0 0	2 0 4 6 0 4 0	1 0 0 2 1 0 0	4 13 0 10 6 25 6 5
Mershon* Cain* Whitish* Haiby* Eliely* Brown Bourne Mitchell Brady	25 23 23 23 19 26 18 14	2-2 6-11 0-6 4-7 2-5 9-15 2-3 2-4 0-2	0-2 1-2 0-0 1-2 2-2 3-4 2-2 0-0 2-2	4 8 4 2 2 5 7 4 4	1 1 0 1 2 0 0 1 0	2 0 4 6 0 4 0 0	1 0 0 2 1 0 0 0	4 13 0 10 6 25 6 5 2
Mershon* Cain* Whitish* Haiby* Eliely* Brown Bourne Mitchell Brady Helms	25 23 23 23 19 26 18 14 16 5	2-2 6-11 0-6 4-7 2-5 9-15 2-3 2-4 0-2 0-1	0-2 1-2 0-0 1-2 2-2 3-4 2-2 0-0 2-2 0-0	4 8 4 2 2 5 7 4 4	1 1 0 1 2 0 0 1 0	2 0 4 6 0 4 0 0 1	1 0 0 2 1 0 0 0 0	4 13 0 10 6 25 6 5 2
Mershon* Cain* Whitish* Haiby* Eliely* Brown Bourne Mitchell Brady Helms Hudson	25 23 23 23 19 26 18 14 16 5	2-2 6-11 0-6 4-7 2-5 9-15 2-3 2-4 0-2 0-1	0-2 1-2 0-0 1-2 2-2 3-4 2-2 0-0 2-2	4 8 4 2 2 5 7 4 4 1 2	1 1 0 1 2 0 0 1 0	2 0 4 6 0 4 0 0	1 0 0 2 1 0 0 0	4 13 0 10 6 25 6 5 2
Mershon* Cain* Whitish* Haiby* Eliely* Brown Bourne Mitchell Brady Helms Hudson Team Rebo	25 23 23 19 26 18 14 16 5 8 ounds	2-2 6-11 0-6 4-7 2-5 9-15 2-3 2-4 0-2 0-1 0-1	0-2 1-2 0-0 1-2 2-2 3-4 2-2 0-0 2-2 0-0	4 8 4 2 2 5 7 4 4 1 2 4	1 1 0 1 2 0 0 0 1 0 0	2 0 4 6 0 4 0 0 1	1 0 0 2 1 0 0 0 0	4 13 0 10 6 25 6 5 2 0
Mershon* Cain* Whitish* Haiby* Eliely* Brown Bourne Mitchell Brady Helms Hudson	25 23 23 19 26 18 14 16 5 8 ounds	2-2 6-11 0-6 4-7 2-5 9-15 2-3 2-4 0-2 0-1	0-2 1-2 0-0 1-2 2-2 3-4 2-2 0-0 2-2 0-0	4 8 4 2 2 5 7 4 4 1 2 4	1 1 0 1 2 0 0 1 0	2 0 4 6 0 4 0 0 1	1 0 0 2 1 0 0 0 0	4 13 0 10 6 25 6 5 2

	1st	2nd	3rd	4th	Final
Manhattan	19	6	12	14	51
Nebraska	21	16	13	21	71

3FG: Manhattan 9-29 (LaPointe 4-8, Cajou 2-4, Watkins 2-7, Hoier 1-2, Warley 0-2, Makela 0-2, Morgan 0-2, Pollock 0-2); Nebraska 6-20 (Brown 4-7, Mitchell 1-1, Haiby 1-3, Brady 0-1, Helms 0-1, Eliely 0-2, Whitish 0-5). **3FG%:** Manhattan 31.0; Nebraska 30.0. **FG%:** Manhattan 30.2; Nebraska 47.4. **FT%:** Manhattan 66.7; Nebraska 68.8. **Steals:** Manhattan 10 (LaPointe 4); Nebraska 4 (Haiby 2). **Blocked Shots:** Manhattan 1 (Miceus 1); Nebraska 3 (Cain, Brady, Haiby 1). **Turnovers:** Manhattan 12; Nebraska 14. **Technical Fouls:** None. **Officials:** Dickerson, Steratore, Tieman. **Attendance:** 4,025.

Game Highlights: Leigha Brown scored a seasonhigh 25 points while tying a career high with four three-pointers to shoot Nebraska to a 71-51 win over Manhattan. The Huskers closed nonconference play with a 10-1 record - their best 11-game start since 2014-15. Brown scored 18 points and hit all four of her threes in the first half to help the Huskers push out to a 37-25 halftime lead. She added seven points, four rebounds and three assists in the second half to help Nebraska build a 25-point lead midway through the fourth guarter. Kate Cain contributed a strong game with 13 points and a team-high eight rebounds, while Sam Haiby added 10 points and a game-high six assists. The Huskers, who were playing without starting forward Ashtyn Veerbeek (ankle) welcomed the regular-season debut of freshman Trinity Brady, who managed two points and four rebounds in 16 minutes off the bench. Nebraska's defense was strong again, holding its seventh opponent to 55 points or less through 11 games.

GAME #12 NEBRASKA 78 IOWA 69 LINCOLN, NEB., DEC. 28, 2019

lowa	Min	FG	FT	RB	PF	Α	ST	TP
Ollinger*	22	2-4	1-2	5	4	1	2	5
Czinano*	34	6-8	4-5	17	1	2	1	16
Meyer*	38	1-7	2-2	3	4	4	2	5
Sevillian*	29	2-10	0-0	0	2	3	1	5
Doyle*	27	4-15	10-14	2	3	1	0	19
Marshall	18	1-5	1-2	1	1	1	1	3
Warnock	22	5-8	1-2	6	1	0	0	14
Taiwo	9	0-0	2-2	1	1	0	0	2
Martin	1	0-0	0-0	0	0	0	0	0
Team Reb				6				
Totals	200	21-57	21-29	41	17	12	7	69
						_		
<u>Nebraska</u>		FG	FT	RB	PF	Α_	ST	TP
Veerbeek*		2-6	1-2	2	2	1	1	5
Cain*	31	6-11	4-6	12	4	1	2	16
Whitish*	33	3-9	3-4	3	1	3	0	11
Haiby*	19	2-7	6-6	2	2	1	2	10
Eliely*	29	6-13	0-0	4	4	5	0	12
Brown	25	3-7	3-6	6	2	2	1	3
Brady	13	1-3	0-0	0	0	2	1	3
Bourne	16	3-5	0-0	7	4	1	0	8
Mershon	5	0-0	0-0	1	0	0	0	0
Hudson	2	1-1	0-0	0	0	0	0	3
Mitchell	4 .	0-0	0-0	1	1	0	0	0
Team Reb				2			_	
Totals	200	27-62	17-24	40	20	16	7	78
		1st	2nd	3rd	4th		Fina	ı
Iowa		19	6	12	14		51	•
Nebraska		21	16	13	21		71	
···							′ '	

3FG: lowa 6-20 (Warnock 3-3, Meyer 1-3, Doyle 1-5, Sevillian 1-5, Marshall 0-4); Nebraska 7-19 (Bourne 2-3, Whitish 2-6, Hudson 1-1, Brady 1-3, Brown 1-4, Eliely 0-1, Haiby 0-1). **3FG%:** lowa 30.0; Nebraska 36.8. **FG%:** lowa 36.8; Nebraska 43.5. **FT%:** lowa 72.4; Nebraska 70.8. **Steals:** lowa 7 (Meyer, Ollinger 2); Nebraska 7 (Cain, Haiby 2). **Blocked Shots:** lowa 4 (Czinano, Doyle, Meyer, Ollinger 1); Nebraska 3 (Bourne, Cain, Mitchell 1). **Turnovers:** lowa 18; Nebraska 13. **Technical Fouls:** None. **Officials:** L. Morris, Inouye, Bonner. **Attendance:** 5,228.

Game Highlights: Kate Cain notched her first double-double of the season with 16 points and 12 rebounds to lead five Huskers in double figures, as Nebraska battled to a 78-69 victory over lowa in the Big Ten opener at Pinnacle Bank Arena. Cain hit 6-of-11 shots from the field and helped the Huskers seal the win with four straight free throws in the fourth quarter. It was Cain's eighth career doubledouble. Nicea Eliely added 12 points, four rebounds and a game-high five assists with no turnovers, while Hannah Whitish pitched in 11 points, three rebounds and three assists with no turnovers. Nebraska won the turnover battle 18-13 and outscored Iowa 24-9 in points off turnovers in the contest. Leigha Brown and Sam Haiby each pitched in 10 points, while Isabelle Bourne contributed eight points and seven rebounds in a strong effort in her Big Ten debut. Trailing 25-24 midway through the second quarter, the Huskers got back-to-back threes from Kristian Hudson and Trinity Brady - the first of the season for both players - to take a 30-27 lead. Bourne then scored eight straight points for NU, including a pair of threes to push the Husker lead to eight points. Nebraska did not relinquish the lead the rest of the way.

GAME #13 MICHIGAN STATE 78 NEBRASKA 70 OT EAST LANSING, MICH., DEC. 31, 2019

Nebraska Min FG FT RB PF Veerbeek* 21 3-9 0-0 0 3 Cain* 34 5-7 0-0 14 3 0 0 10 Whitish* 35 2-10 1-2 2 4 2 1 6 2 Haiby* 29 6-10 6-8 4 3 3 19 Eliely* 32 5-6 4-8 0-20-0 3 5 0 Bourne 16 1 Brown 27 3-11 4-6 3 3 3 1

Bradv 13 0-0 2 0 2 1-4 1 2 3 Mershon 14 1-2 1-2 0 0 Mitchell 0-0 0-0 Team Rebounds 225 26-61 16-26 35 23 12 10 70 **Totals**

Mich. St.	Min	FG	FT	RB	PF	Α	ST	TP
Hollie*	17	0-5	0-0	3	1	2	0	0
Parks*	10	2-4	0-0	5	3	2	0	4
McCutcheon	* 41	3-11	8-12	6	3	4	3	15
Joiner*	28	5-11	0-0	6	2	1	1	13
Clouden*	41	6-15	2-4	5	4	7	0	16
Belles	19	5-8	1-3	8	3	0	0	11
Ozment	24	3-6	4-4	2	4	1	1	11
Ayrault	17	0-4	0-0	8	1	2	0	0
Cook	17	3-6	2-2	2	4	1	1	8
Winston	6	0-1	0-0	0	0	0	0	0
Dodd	5	0-1	0-0	1	0	0	1	0
Team Reb	ound	s		7				
Totals	225	27-72	17-25	53	26	20	7	78

	1st	2nd	3rd	4th	ОТ	Final
Nebraska	20	9	17	13	11	70
Michigan State	12	11	17	19	19	78

3FG: Nebraska 2-17 (Haiby 1-1, Whitish 1-6, Eliely 0-1, Mershon 0-1, Veerbeek 0-2, Bourne 0-2, Brown 0-2, Brady 0-2); Michigan State 7-20 (Joiner 3-4, Clouden 2-5, Ozment 1-1, McCutcheon 1-7, Cook 0-1, Ayrault 0-1). 3FG%: Nebraska 11.8; Michigan State 35.0. FG%: Nebraska 42.6; Michigan State 37.5. FT%: Nebraska 61.5; Michigan State 68.0. Steals: Nebraska 10 (Haiby 3); Michigan State 7 (McCutcheon 3). Blocked Shots: Nebraska 6 (Cain 4); Michigan State 4 (Hollie, Parks, Belles, Ozment 1). Turnovers: Nebraska 18; Michigan State 19. Technical Fouls: Michigan State-Merchant. Officials: Hall, Dickerson, Barb Smith. Attendance: 5,121.

Game Highlights: Nebraska held a nine-point lead early in the fourth quarter, but Michigan State tied the score at 59 with 2.2 seconds left in regulation and controlled the overtime in a 78-70 win. Sam Haiby led four Huskers in double figures with a game-high 19 points, while Nicea Eliely added 14 for the Big Red. Kate Cain had a double-double with 10 points and 14 rebounds. Despite Cain's effort, the Huskers were minus-18 on the boards, including minus-15 after halftime. The Spartans pulled down 22 offensive rebounds and turned them into 22 second-chance points. Despite a poor rebounding performance and a 2-for-17 shooting day from three-point range, the Huskers led 59-57 as MSU inbounded the ball with 3.8 seconds left. Nebraska's Isabelle Bourne deflected the inbounds pass then dove for the loose ball, colliding with Spartan Tory Ozment, who also dove for the ball as it rolled to the baseline. Bourne was called for a foul with 2.2 seconds left, and Ozment hit both free throws to send the game to OT. The Spartans led from start to finish in OT to improve to 6-0 at home on the year.

GAME #14 NEBRASKA 72 #24 MINNESOTA 58 LINCOLN, NEB., JAN. 4, 2020

Minnesota	Min	FG	FT	RB	PF	Α	ST	TP
T. Bello*	30	8-20	0-1	5	5	1	2	16
Pitts*	39	5-17	1-1	3	2	4	1	12
Scalia*	28	2-8	0-0	7	2	0	0	5
Brunson*	26	3-8	0-0	2	3	1	0	7
Hubbard*	32	3-11	2-2	4	1	2	1	10
K. Bello	16	0-1	0-0	6	0	0	2	0
Powell	24	2-8	4-4	4	1	1	2	8
Adashchyk	< 5	0-0	0-0	0	0	0	0	0
Team Reb	ound	S		7				
Totals	200	23-73	7-8	38	14	9	8	58
<u>Nebraska</u>		FG	_FT_	RB	PF	Α	ST	TP
Veerbeek*		2-4	0-0	2	1	1	0	5
Cain*	34	9-13	1-2	15	1	1	0	19
Whitish*	30	5-8	2-2	5	0	2	1	17
Haiby*	28	6-11	2-3	8	3	3	2	17
Eliely*	31	1-5	2-4	4	1	3	0	5
Brown	25	4-14	0-0	5	1	0	0	8
Mershon	9	0-2	0-0	5	3	1	0	0
Brady	9	0-2	0-0	1	1	1	0	0
Bourne	10	0-2	1-2	3	2	0	0	1
Team Reb	ound	S		2				
Totals	200	27-61	8-13	50	13	12	3	72
		1st	2nd	3rd	4th		Fina	ı
#24 Minne	sota	10	16	18	14		58	-
Nebraska		13	22	19	18		72	

3FG: Minnesota 5-18 (Hubbard 2-8, Brunson 1-1, Scalia 1-4, Pitts 1-5); Nebraska 10-19 (Whitish 5-8, Haiby 3-5, Eliely 1-2, Veerbeek 1-2, Bourne 0-1, Brown 0-1). 3FG%: Minnesota 27.8; Nebraska 52.6. FG%: Minnesota 31.5; Nebraska 44.3. FT%: Minnesota 87.5; Nebraska 61.5. **Steals:** Minnesota 8 (T. Bello, K. Bello, Powell 2); Nebraska 3 (Haiby 2).

Blocked Shots: Minnesota 3 (T. Bello 2); Nebraska 8 (Cain 6). Turnovers: Minnesota 10; Nebraska 16. Technical Fouls: None. Officials: Kantner, Pethtel, Knight. Attendance: 5,940.

Game Highlights: Kate Cain notched her third straight double-double with 19 points and 15 rebounds while adding six blocked shots to help power Nebraska to a 72-58 win over AP No. 24 Minnesota at Pinnacle Bank Arena. Cain hit 9-of-13 shots from the field while helping Nebraska control the paint at both ends. Sam Haiby and Hannah Whitish added big games outside with 17 points apiece while combining for eight of Nebraska's 10 three-pointers in the victory. $\bar{\text{W}}$ hitish went 5-for-8 from downtown while adding five rebounds. Haiby tied a career high with three threes while setting a career best with eight rebounds to help the Huskers post a 50-38 edge on the boards against the Golden Gophers. Leigha Brown added eight points and five boards off the bench to help the Big Red, while Ashtyn Veerbeek and Nicea Eliely each contributed five points, including three-pointers. Minnesota's Taiye Bello scored 14 of her team-high 16 points in the second half, after Minnesota's Gadiva Hubbard scored all 10 of her points in the first half. Minnesota's leading scorer entering the game - Destiny Pitts - was limited to 12 points on 5-of-17 shooting. The Huskers held one of the nation's best three-point shooting teams to just 27.8 percent from beyond the arc, including 1-for-9 in the second half.

GAME #15 NEBRASKA 65 WISCONSIN 50 LINCOLN, NEB., JAN. 9, 2020

Wisconsin	Min	FG	FT	RB	PF	Α	ST	TP
Laszewski*	24	1-7	1-2	2	2	0	1	3
Lewis*	34	8-16	2-3	10	0	0	1	18
Van Leeuwen ³	*26	2-4	0-0	3	0	4	2	5
Beverley*	28	2-8	1-1	1	1	1	0	6
Hilliard*	28	3-9	3-4	2	0	3	1	9
Pospisilova	18	0-2	0-0	3	3	2	1	0
Gilreath	10	3-5	0-0	0	1	0	0	7
Stauffacher	11	0-3	0-0	1	3	0	0	0
Stapleton	9	1-1	0-0	3	1	0	0	2
Bragg	7	0-1	0-0	0	0	0	0	0
Luehring	5	0-0	0-0	0	0	0	0	0
Team Rebo	unds	5		3				
Totals	200	20-56	7-10	28	11	10	6	50
Nebraska	Min	FG	FT	RB	PF	Α	ST	TP
Veerbeek*	21	3-6	0-0	5	4	0	0	7
Cain*	20	3-7	0-0	7	4	0	0	6
Whitish*	31	3-10	0-0	2	0	4	2	8
Haiby*	25	4-7	2-2	3	2	7	3	11
Eliely*	26	2-5	0-0	4	3	3	1	4
Brown	28	6-10	1-1	3	0	0	1	15
Bourne	24	5-10	0-0	8	2	1	1	11
Mershon	9	1-1	0-0	2	2	1	0	2
Mitchell	5	0-0	0-0	0	0	0	0	0
Brady	5	0-0	1-2	0	0	0	0	1
Hudson	5	0-0	0-0	0	0	1	0	0
Helms	1	0-0	0-0	0	0	0	0	0
Team Rebo	ounds	5		4				
Totals	200	27-56	4-5	38	17	17	8	65
		1st	2nd	3rd	4th	ı	Fina	ı
Wisconsin		12	9	14	15		50	
Nebraska		16	14	18	17		65	

3FG: Wisconsin 3-10 (Van Leeuwen 1-1, Beverley 1-2, Gilreath 1-3, Hilliard 0-1, Stauffacher 0-3); Nebraska 7-20 (Brown 2-3, Whitish 2-8, Bourne 1-2, Haiby 1-3, Veerbeek 1-3, Eliely 0-1). 3FG%: Wisconsin 30.0; Nebraska 35.0. FG%: Wisconsin 35.7: Nebraska 48.2. FT%: Wisconsin 70.0: Nebraska 80.0. Steals: Wisconsin 6 (Van Leeuwen 2); Nebraska 8 (Haiby 3). Blocked Shots: Wisconsin 2 (Laszewski, Stapleton 1); Nebraska 6 (Bourne, Cain 2). Turnovers: Wisconsin 14; Nebraska 16. Technical Fouls: None. Officials: Bob Enterline, Berger, Herriman-Camarota. Attendance: 3,954.

Game Highlights: Leigha Brown led three Huskers in double figures with 15 points off the bench, as Nebraska built a 25-point fourth-quarter lead on its way to a 65-50 victory over Wisconsin at Pinnacle Bank Arena. Brown scored eight straight points off the bench in the first quarter to spark an 11-0 run that turned a 10-5 Husker deficit into a 16-10 lead. The Huskers played outstanding defense during the first-quarter run and into the second quarter. The Big Red built a 24-13 lead midway through the second by holding the Badgers to just one field goal in a 10-minute stretch. The Huskers held a 30-21 lead at halftime, before Wisconsin trimmed the margin with three straight three-point possessions to open the second half. UW cut NU's lead to 35-30 before the Huskers responded with a 14-0 run, closing the third with six straight points before putting up the first eight points in the fourth to build a 21-point lead. Isabelle Bourne was big with 11 points and eight rebounds, while Sam Haiby added 11 points, seven assists and three steals.

Nebraska Min FG

32

Veerbeek* 22

Cain*

GAME #16 RUTGERS 69 NEBRASKA 65

PISCATAWAY, N.J., JAN. 12, 2020

Nebraska Min FG FT RB PF Veerbeek* 33 5-8 0-0 5 5 3 Cain* 26 0-5 0-0 7 0 0 0 Whitish* 34 3-9 1-4 4 4 10 1 1 25 0-0 Haiby* 3-8 5 1 2 Λ 7 4-9 0-0 4 9 Eliely* 31 3 0 9 21 2-5 4-4 2 5 0 Brown Bourne 18 4-11 1-2 8 2 0 9 1 Bradv 9 2-3 1-2 2 0 0 7 1 Mershon 3 0-0 0-0 0 0 0 0 0 Team Rebounds 200 23-58 7-12 41 19 15 3 65 Totals Putgors Min EG DR DE Δ ST TP

Rutgers	141111	<u> </u>	<u> </u>	<u>RD</u>	<u> </u>	<u> </u>	<u> ၁၊ </u>	<u> </u>
Gilles*	32	2-5	0-2	6	3	2	3	5
Wallace*	30	5-11	0-3	6	4	0	1	10
Sanders*	37	6-12	3-4	2	1	6	1	17
Guirantes*	37	6-15	4-7	6	2	5	3	16
Mack*	38	6-12	2-6	9	2	3	3	15
Singleton	8	0-0	0-0	2	0	0	0	0
Broughton	13	2-5	0-0	0	0	0	0	4
Morris	5	1-2	0-0	0	1	0	0	2
Team Rebo	ound	S		4				
Totals	200	28-62	9-22	35	13	16	11	69

	1st	2nd	3rd	4th	Final
Nebraska	18	14	10	23	65
Rutgers	18	17	18	16	69

3FG: Nebraska 12-24 (Veerbeek 4-7, Whitish 3-9, Brady 2-2, Brown 1-1, Haiby 1-1, Eliely 1-2, Bourne 0-2); Rutgers 4-11 (Sanders 2-2, Gilles 1-2, Mack 1-4, Guirantes 0-1, Broughton 0-2). **3FG%:** Nebraska 50.0; Rutgers 36.4. **FG%:** Nebraska 39.7; Rutgers 45.2. **FT%:** Nebraska 58.3; Rutgers 40.9. **Steals:** Nebraska 3 (Bourne, Veerbeek, Whitish 1); Rutgers 11 (Gilles, Guirantes, Mack 3). **Blocked Shots:** Nebraska 3 (Bourne, Cain, Haiby 1); Rutgers 6 (Mack 3). **Turnovers:** Nebraska 17; Rutgers 6. **Technical Fouls:** None. **Officials:** Kroemmenhoek, B. Morris, Karleena Tobin. **Attendance:** 2,023.

Game Highlights: Nebraska knocked down 12-of-24 three-pointers, but Rutgers won the turnover battle 17-6 on its way to a 69-65 win over the Huskers at the RAC in Piscataway. Ashtyn Veerbeek hit a career-high four three-pointers, while Hannah Whitish added three and Trinity Brady connected on two to lead Nebraska's barrage from long range against the Scarlet Knights. While Nebraska was hitting from downtown, Rutgers outscored the Huskers 21-11 in points off turnovers. RU also outscored Nebraska 36-20 in the paint, as the Huskers went jut 11-for-34 inside the arc on their way to a season-low 39.7 percent shooting from the field. The Huskers hit a trio of early threes, including two by Veerbeek, to jump out to an 11-2 lead. However, Rutgers responded with an 11-0 run to take a 13-11 edge. The two teams went to the second guarter tied at 18, and Nebraska held a 29-23 lead late in the second, but Rutgers outscored NU 12-3 in the last 3:45 to take a 35-32 lead at the half. Rutgers used another strong surge late in the third to build a 53-42 lead at the end of the period and pushed the margin to 15 points at 59-44 midway through the fourth. Nebraska exploded on an 11-0 run to cut the lead to 59-55 with 3:07 left, but the Huskers were unable to cut the lead more down the stretch.

GAME #17 #20 MARYLAND 87 NEBRASKA 69

3-7

0-1

COLLEGE PARK, MD., JAN. 16, 2020

1-2 2

0-0 8 3 3 0 0

FT RB PF

Whitish*	27	3-10	1-2	5	2	2	0	10
Haiby*	32	2-8	0-2	5	2	7	1	5
Eliely*	34	6-10	5-5	4	2	0	1	19
Bourne	18	3-7	2-2	4	4	0	0	8
Brown	24	6-9	5-6	2	1	0	3	19
Brady	4	0-1	0-0	1	1	0	0	0
Mershon	4	0-0	0-0	0	0	1	0	0
Hudson	3	0-1	0-0	0	0	0	0	0
Team Reb	ound:	S		6				
Totals	200	23-54	14-19	37	17	13	3	69
84 1	B. 41:	FC	гт	DD	DE		СТ	TD
<u>Maryland</u>	iviin	FG	FT	RB	PF	_A_	ST	TP
Austin*	25	4-8	1-2	7	0	3	2	9
Austin*	25	4-8	1-2	7	0	3	2	9
Austin* Jones*	25 31	4-8 7-12	1-2 0-0	7 6	0	3 1	2	9 14
Austin* Jones* Charles*	25 31 37	4-8 7-12 8-13	1-2 0-0 7-8	7 6 7	0 3 4	3 1 2 1 2	2 1 3	9 14 23
Austin* Jones* Charles* Mikesell*	25 31 37 25	4-8 7-12 8-13 1-4	1-2 0-0 7-8 0-0	7 6 7 2	0 3 4 2	3 1 2 1	2 1 3 1	9 14 23 3
Austin* Jones* Charles* Mikesell* Watson*	25 31 37 25 26	4-8 7-12 8-13 1-4 2-9	1-2 0-0 7-8 0-0 0-0	7 6 7 2 3	0 3 4 2 2	3 1 2 1 2	2 1 3 1	9 14 23 3 4
Austin* Jones* Charles* Mikesell* Watson* Miller	25 31 37 25 26 24	4-8 7-12 8-13 1-4 2-9 4-10	1-2 0-0 7-8 0-0 0-0 3-4	7 6 7 2 3 1	0 3 4 2 2 1	3 1 2 1 2	2 1 3 1 1	9 14 23 3 4 13 16 2
Austin* Jones* Charles* Mikesell* Watson* Miller Owusu	25 31 37 25 26 24 26	4-8 7-12 8-13 1-4 2-9 4-10 7-10	1-2 0-0 7-8 0-0 0-0 3-4 2-2	7 6 7 2 3 1 4	0 3 4 2 2 1 2	3 1 2 1 2 1 4	2 1 3 1 1 1 2	9 14 23 3 4 13 16
Austin* Jones* Charles* Mikesell* Watson* Miller Owusu Masonius	25 31 37 25 26 24 26 5	4-8 7-12 8-13 1-4 2-9 4-10 7-10 1-1	1-2 0-0 7-8 0-0 0-0 3-4 2-2 0-0	7 6 7 2 3 1 4 0	0 3 4 2 2 1 2 3	3 1 2 1 2 1 4 0	2 1 3 1 1 1 2 0	9 14 23 3 4 13 16 2

	1st	2nd	3rd	4th	Final
Nebraska	17	17	21	14	69
#20 Maryland	18	17	18	26	87

3FG: Nebraska 9-19 (Whitish 3-8, Brown 2-2, Eliely 2-2, Haiby 1-2, Veerbeek 1-2, Brady 0-1, Bourne 0-2); Maryland 4-16 (Miller 2-5, Vujacic 1-1, Mikesell 1-3, Owusu 0-1, Watson 0-6). **3FG%:** Nebraska 47.4; Maryland 25.0. **FG%:** Nebraska 42.6; Maryland 51.5. **FT%:** Nebraska 73.7; Maryland 81.3. **Steals:** Nebraska 3 (Haiby, Eliely, Veerbeek 1); Maryland 11 (Charles 3). **Blocked Shots:** Nebraska 0; Maryland 4 (Charles 3). **Turnovers:** Nebraska 20; Maryland 7. **Technical Fouls:** None. **Officials:** Grinter, McConnell, Barb Smith. **Attendance:** 3,839.

Game Highlights: Nebraska jumped out to a 10-4 lead but No. 20 Maryland outscored the Huskers 22-7 to close the first quarter and never looked back in an 87-69 win over the Huskers at the Xfinity Center in College Park. The Big Red played Maryland even in the second quarter and outscored the Terps 21-18 in the third quarter to close the gap to 61-55 heading to the fourth period. But the Huskers could get no closer, as the Terrapins pulled away down the stretch. Nebraska shot well from long range, hitting 9-of-19 three-point attempts, including 2-for-2 shooting from Leigha Brown and Nicea Eliely, who both finished with 19 points. Hannah Whitish added 10 points and a trio of three-pointers. Maryland outscored Nebraska 29-4 in points off turnovers, as the Terrapins forced the Huskers into 20 turnovers. Kaila Charles led the Terp defense with three steals and three blocks, while leading all scorers with 23 points. The All-American added a team-high seven rebounds. Ashley Owusu pitched in 16 points and four assists off the bench for the Terps, while Diamond Miller contributed 13 points off the bench. Stephanie Jones added 14 points, mostly on mid-range jumpshots to help shoot the Terrapins to the lead.

GAME #18 NEBRASKA 74 MICHIGAN 71 LINCOLN, NEB., JAN. 19, 2020

Michigan	Min	FG	FT	RB	PF	Α	ST	TP
Hillmon*	31	6-17	3-6	6	4	4	3	15
Brown*	27	6-8	0-0	2	5	0	2	17
Dilk*	32	4-9	1-2	6	5	4	0	9
Robbins*	1	0-1	1-2	1	0	0	0	1
Johnson*	36	5-11	2-2	8	3	3	0	13
Smeenge	4	0-1	0-0	0	0	0	0	0
Nolan	15	1-2	0-0	3	1	1	0	3
Rauch	31	1-1	0-0	3	0	2	0	3
Sidor	1	0-0	0-0	0	1	0	0	0
Kiser	13	1-5	0-0	2	0	0	0	2
Varejao	9	3-5	2-2	2	2	0	0	8
Team Reb	ound	S		3				
Totals	200	27-61	9-14	36	21	14	5	71
NI - l l	N 4 :	F.C	FT	DD.	DE		ст	TD
Nebraska		FG 0-2	0-0	RB	PF 0	A	ST_	<u>TP</u>
Veerbeek*	30		2-2		4	0	0	0
Cain*		3-6 7-9	2-2 7-9	6 1	0		1	
Whitish*	32			3		5	1	20
Haiby*	31	5-9	5-6		0 2	4	-	18
Eliely*	22 9	3-8 1-3	2-2 0-0	0 1	0	2	0	11
Brady	2	0-0	0-0	1	0	0	0	2
Mitchell	27	0-0 1-8			1	2	0	
Brown	16	1-8 1-4	8-10 3-4	3	4	0	0	10
Bourne				3 1				5
Mershon	9	0-0	0-0	1 7	1	0	0	0
Team Reb			20.24		12	4.	2	74
Totals	200	21-49	20-24	29	12	16	2	74
		1st	2nd	3rd	4th		Fina	I
Michigan		19	15	15	22		71	
– .					~ .			

3FG: Michigan 8-14 (Brown 5-6, Johnson 1-1, Rauch 1-1, Nolan 1-2, Smeenge 0-1, Kiser 0-2); Nebraska 12-24 (Whitish 6-8, Haiby 3-4, Eliely 3-5, Veerbeek 0-1, Bourne 0-1, Brady 0-2, Brown 0-3). **3FG%:** Michigan 57.1; Nebraska 50.0. **FG%:** Michigan 44.3; Nebraska 42.9. **FT%:** Michigan 64.3; Nebraska 83.3. **Steals:** Michigan 5 (Hillmon 3); Nebraska 2 (Haiby, Whitish 1). **Blocked Shots:** Michigan 4 (Johnson, Brown, Nolan, Kiser 1); Nebraska 5 (Cain 3). **Turnovers:** Michigan 8; Nebraska 9. **Technical Fouls:** None. **Officials:** Roberts, Daley, Brooks. **Attendance:** 5,030.

12 20 26

Nebraska

Game Highlights: Nebraska used red-hot threepoint shooting to rally from a 13-point third-quarter deficit to take a seven-point lead in the final minute before holding on for a 74-71 win over Michigan at Pinnacle Bank Arena. Hannah Whitish tied a career high with six three-pointers to finish with a seasonhigh 20 points. Sam Haiby added three threes on her way to 18 points, and Nicea Eliely knocked down three triples to finish with 11 points - all in the second half. Nebraska trailed 34-28 at the half, then surrendered a 7-0 Michigan run to start the second half as the Wolverines built a 41-28 lead. After a Nebraska timeout, Whitish hit her fourth three of the game to spark the Huskers. Eliely added a three as part of a 12-2 NU surge that cut Michigan's lead to 43-40. Michigan pushed the edge back to 49-43 with 50 seconds left in the quarter, but Nebraska closed on a 5-0 run with a buzzer-beating three from Whitish to head to the fourth trailing 49-48. Eliely then hit a three to open the fourth and give NU a 51-49 lead. She gave the Huskers the lead for good with two free throws to make it 57-56, before her final three gave NU a 70-63 edge with 1:15 left.

GAME #19 PURDUE 76 NEBRASKA 68 LINCOLN, NEB., JAN. 22, 2020

Min FG FT RB PF A ST TP Purdue Grant* 25 2-5 1-2 Diagne* 12 1-2 0-0 4 1 0 0 2 McLaughlin* 38 5-11 2 0 2 19 6-6 1 30 5 Hardin* 2-4 Ω - Ω 1 1 Oden* 7-15 Ω - Ω Woltman 2 Ω - Ω Ω - Ω 0 0 0 0 33 10-12 5-6 4 Harris Whilby 8 0-0 1 0 0 3 1-6 1 2 Traylor 13 0-4 0-0 1 1 3 0 Gony 1 0-0 0-0 0 1 0-0 0-0 1 0 0 0 Makolo 3 1 Team Rebounds 200 28-59 12-14 40 18 19 8 76 Totals Nebraska Min PF FG FT RB ST TP Α Veerbeek* 23 4-9 5-6 3 2 0 2 13 Cain* 1-3 Whitish* 28 2-5 1 2 0 1 6 Haiby* 25 4-16 0-0 6 2 5 3 10 Eliely* 31 5-8 3-3 5 1 15 Brown 29 3-6 4-7 2 2 1 10 9 0-0 3 0 0 0 Brady 0-2

	1st	2nd	3rd	4th	Final
Purdue	26	13	15	22	76
Nebraska	13	16	21	18	68

1-1 4 2 0

0-0 2

200 24-60 14-20 31 14 13 9 68

1

21 3-7

11

1-2

Bourne

Mershon

Team Rebounds
Totals 200 2

3FG: Purdue 8-20 (McLaughlin 3-8, Grant 2-3, Hardin 2-4, Whilby 1-3, Oden 0-1, Traylor 0-1); Nebraska 6-20 (Eliely 2-2, Haiby 2-6, Mershon 1-1, Whitish 1-4, Brady 0-1, Brown 0-1, Bourne 0-2, Veerbeek 0-3). **3FG%:** Purdue 40.0; Nebraska 30.0. **FG%:** Purdue 47.5; Nebraska 40.0. **FT%:** Purdue 85.7; Nebraska 70.0. **Steals:** Purdue 8 (Traylor 3); Nebraska 9 (Haiby 3). **Blocked Shots:** Purdue 3 (Harris 3); Nebraska 5 (Cain 3). **Turnovers:** Purdue 16; Nebraska 14. **Technical Fouls:** None. **Officials:** Napier, Forsberg, Knight. **Attendance:** 3,819.

Game Highlights: Nebraska overcame a 21-point second-quarter deficit to take a four-point lead midway through the fourth period, but Purdue executed down the stretch to escape with a 76-68 win over the Huskers at Pinnacle Bank Arena. Nebraska struggled through its worst first quarter of the season, trailing 26-13 after the first 10 minutes, then fell behind 39-18 with 5:21 left in the first half. The Huskers rallied with an 11-0 run to close the half and cut the Purdue margin to 39-29. The Boilermakers pushed the lead back to 13 points midway through the third, before Nebraska closed on a 9-0 run to cut the margin to 54-50 heading to the fourth. NU took its first lead on a Leigha Brown shot that made it 58-56 with 5:48 left. After Purdue briefly regained the lead on a Karissa McLaughlin three, Nicea Eliely scored five straight points to give NU a 63-59 edge with 4:30 left. But Purdue erupted on an 11-0 run over the next three minutes to secure the win. Eliely led Nebraska with 15 points, while Ashtyn Veerbeek added 13. Ae'Rianna Harris led all scorers with 25 points on 10-of-12 shooting while adding a game-high nine rebounds. McLaughlin finished with 19 points, while Dominique Oden added 14 points for the Boilermakers.

GAME #20 NEBRASKA 72 WISCONSIN 71 MADISON, WIS., JAN. 25, 2020

<u>Nebraska</u>	Min	FG	FT	RB	PF	Α	ST	TP
Veerbeek*	21	3-6	2-2	5	3	0	0	11
Cain*	34	4-11	3-3	9	3	1	2	11
Whitish*	26	1-7	2-2	3	1	0	0	5
Haiby*	31	3-8	5-6	6	2	3	5	11
Eliely*	29	1-3	4-5	2	2	1	1	6
Brown	32	5-17	9-10	4	0	1	0	20
Bourne	19	3-5	1-2	5	2	0	0	8
Mershon	1	0-0	0-0	0	2	0	0	0
Brady	2	0-2	0-0	0	1	0	0	0
Mitchell	5	0-0	0-0	0	1	0	0	0
Team Reb	ound:	s		7				
Totals	200	20-59	26-30	41	17	6	8	72
							~~	

Wisconsin	Min	FG	FT	RB	PF	Α	ST	TP
Laszewski*	28	5-13	4-6	9	4	1	0	14
Lewis*	35	8-18	4-6	6	2	2	1	21
Van Leeuwer	*20	1-2	0-0	5	4	1	0	2
Beverley*	35	3-8	2-2	4	2	6	0	9
Hilliard*	24	2-5	0-0	5	3	2	1	4
Pospisilova	a 25	2-6	0-0	2	1	5	0	5
Stauffache	r 8	0-3	0-0	0	0	0	0	0
Gilreath	15	3-5	2-2	2	1	0	0	11
Fredrickso	n 7	1-5	0-0	1	2	1	0	2
Bragg	1	0-0	0-0	0	0	0	0	0
Luehring	2	1-3	0-0	0	0	0	0	3
Team Reb	ound	s		7				
Totals	200	26-68	12-16	41	19	18	2	71

	1st	2nd	3rd	4th	Final
Nebraska	20	18	9	25	72
Wisconsin	19	17	21	14	71

3FG: Nebraska 6-18 (Veerbeek 3-5, Bourne 1-2, Brown 1-3, Whitish 1-3, Brady 0-1, Eliely 0-2, Haiby 0-2); Wisconsin 7-19 (Gilreath 3-5, Lewis 1-1, Luehring 1-2, Pospisilova 1-2, Beverley 1-4, Fredrickson 0-1, Hilliard 0-1, Van Leeuwen 0-1, Stauffacher 0-2). **3FG%:** Nebraska 33.3; Wisconsin 36.8. **FG%:** Nebraska 33.9; Wisconsin 38.2. **FT%:** Nebraska 86.7; Wisconsin 75.0. **Steals:** Nebraska 8 (Haiby 5); Wisconsin 2 (Hilliard, Lewis 1). **Blocked Shots:** Nebraska 5 (Cain 3); Wisconsin 10; Opspisilova 2). **Turnovers:** Nebraska 10; Wisconsin 11. **Technical Fouls:** None. **Officials:** Roberts, Zentz, Bonner. **Attendance:** 3,191.

Game Highlights: Nebraska rallied from a 10-point fourth-quarter deficit to leave Wisconsin with a 72-71 win over the Badgers at the Kohl Center. The Huskers led 38-36 at halftime, but struggled to 3-for-17 shooting in the third quarter and headed to the fourth down 57-47 on the road. The Badgers maintained a 59-49 lead with eight minutes left before back-to-back three-point plays by Kate Cain and Leigha Brown sparked the Huskers. Brown, who led the Huskers with 20 points, added another three-point play later in the quarter and a pair of big free throws to finish with eight points in the decisive fourth quarter. Cain finished with 11 points, a game-high nine rebounds, three blocks and two steals. Ashtyn Veerbeek and Sam Haiby added 11 points each and made the game's biggest plays down the stretch. Just 20 seconds after Wisconsin's Imani Lewis hit her first three of the season to put the Badgers up 68-67, Veerbeek answered with her third three of the game to give Nebraska a 70-68 lead. With 7.7 seconds, Haiby grabbed her careerhigh fifth steal, then buried a pair of free throws two seconds later to seal NU's first Big Ten road win.

GAME #21 MINNESOTA 67 NEBRASKA 61 MINNEAPOLIS, MINN., JAN. 30, 2020

Nebraska	Min	FG	FT	RB	PF	Α	ST	TP
Veerbeek'	19	1-3	0-0	3	1	0	0	2
Cain*	32	1-5	2-2	6	2	0	1	4
Whitish*	30	3-4	5-5	4	2	5	0	13
Haiby*	28	5-14	0-1	3	2	2	2	10
Eliely*	30	3-4	1-1	5	4	2	1	7
Brown	27	6-16	3-3	4	2	2	2	15
Bourne	18	4-7	0-0	4	1	1	2	8
Mershon	7	1-2	0-0	4	2	0	0	2
Brady	7	0-1	0-0	0	0	0	0	0
Hudson	2	0-0	0-0	0	0	0	0	0
Team Reb	ound	S		8				
Totals	200	24-56	11-12	41	16	12	8	61
Minnesota		FG	FT	RB	PF	Α	ST	TP
T. Bello*	33	5-11	3-4	10	3	0	1	13
T. Bello* Powell*	33 38	5-11 7-17	3-4 3-5	10 7	3 1	0	1	13 19
T. Bello* Powell* Scalia*	33 38 27	5-11 7-17 4-11	3-4 3-5 1-1	10 7 1	3 1 1	0 3 1	1 4 1	13 19 11
T. Bello* Powell* Scalia* Brunson*	33 38 27 37	5-11 7-17 4-11 6-13	3-4 3-5 1-1 4-4	10 7 1 0	3 1 1 2	0 3 1 6	1 4 1 5	13 19 11 16
T. Bello* Powell* Scalia* Brunson* Hubbard*	33 38 27 37 34	5-11 7-17 4-11 6-13 1-8	3-4 3-5 1-1 4-4 3-4	10 7 1 0 2	3 1 1 2 3	0 3 1 6 4	1 4 1 5	13 19 11 16 5
T. Bello* Powell* Scalia* Brunson* Hubbard* K. Bello	33 38 27 37 34 12	5-11 7-17 4-11 6-13 1-8 0-1	3-4 3-5 1-1 4-4 3-4 0-0	10 7 1 0 2 6	3 1 1 2 3 1	0 3 1 6 4 0	1 4 1 5 1	13 19 11 16 5 0
T. Bello* Powell* Scalia* Brunson* Hubbard* K. Bello Adashchyl	33 38 27 37 34 12 k 19	5-11 7-17 4-11 6-13 1-8 0-1 1-4	3-4 3-5 1-1 4-4 3-4	10 7 1 0 2 6 1	3 1 1 2 3	0 3 1 6 4	1 4 1 5	13 19 11 16 5
T. Bello* Powell* Scalia* Brunson* Hubbard* K. Bello Adashchyl Team Reb	33 38 27 37 34 12 k 19 ound	5-11 7-17 4-11 6-13 1-8 0-1 1-4	3-4 3-5 1-1 4-4 3-4 0-0 0-0	10 7 1 0 2 6 1 8	3 1 1 2 3 1 4	0 3 1 6 4 0	1 4 1 5 1 1	13 19 11 16 5 0 3
T. Bello* Powell* Scalia* Brunson* Hubbard* K. Bello Adashchyl	33 38 27 37 34 12 k 19 ound	5-11 7-17 4-11 6-13 1-8 0-1 1-4	3-4 3-5 1-1 4-4 3-4 0-0 0-0	10 7 1 0 2 6 1 8	3 1 1 2 3 1	0 3 1 6 4 0	1 4 1 5 1	13 19 11 16 5 0
T. Bello* Powell* Scalia* Brunson* Hubbard* K. Bello Adashchyl Team Reb	33 38 27 37 34 12 k 19 ound	5-11 7-17 4-11 6-13 1-8 0-1 1-4 s 24-65	3-4 3-5 1-1 4-4 3-4 0-0 0-0	10 7 1 0 2 6 1 8 35	3 1 1 2 3 1 4	0 3 1 6 4 0 0	1 4 1 5 1 1 1	13 19 11 16 5 0 3
T. Bello* Powell* Scalia* Brunson* Hubbard* K. Bello Adashchyl Team Reb	33 38 27 37 34 12 k 19 ound	5-11 7-17 4-11 6-13 1-8 0-1 1-4	3-4 3-5 1-1 4-4 3-4 0-0 0-0	10 7 1 0 2 6 1 8	3 1 1 2 3 1 4	0 3 1 6 4 0 0	1 4 1 5 1 1	13 19 11 16 5 0 3

3FG: Nebraska 2-9 (Whitish 2-3, Brown 0-2, Haiby 0-4); Minnesota 5-17 (Scalia 2-5, Powell 2-6, Adashchyk 1-2, Hubbard 0-4). **3FG%:** Nebraska 22.2; Minnesota 29.4. **FG%:** Nebraska 42.9; Minnesota 36.9. **FT%:** Nebraska 91.7; Minnesota 77.8. **Steals:** Nebraska 8 (Bourne, Brown, Haiby 2); Minnesota 14 (Brunson 5). **Blocked Shots:** Nebraska 10 (Cain 6); Minnesota 1 (T. Bello 1). **Turnovers:** Nebraska 22; Minnesota 12. **Technical Fouls:** None. **Officials:** G. Cross, McConnell, Hallead. **Attendance:** 3,568.

Minnesota

15 17 20

Game Highlights: In a back-and-fourth game that featured runs throughout, Minnesota made the game's last surge in the fourth quarter to claim a 67-61 victory over Nebraska at Williams Arena. The Huskers trailed early but closed the first quarter strong to take a 19-15 lead to the second. The teams were tied at 27 before the Huskers erupted on a 12-0 run over a three-minute stretch late in the second quarter. The Gophers ended the run with a last-second three by Masha Adashchyk to end the half and send the Huskers to the locker room with a 39-30 lead. But Minnesota opened the second half with 10 straight points to claim a 40-39 lead. Nebraska rebuilt a six-point lead at 55-49 midway through the fourth, but the Gophers outscored NU 18-6 down the stretch to split the season series with the Huskers. Turnovers plagued Nebraska in the second half, as the Huskers committed 13 miscues. in the final 20 minutes. Minnesota capitalized by outscoring NU 14-0 in points off turnovers in the second half. Leigha Brown (15) and Hannah Whitish (13) led the Huskers on the night, but the duo combined for just five points in the second half. Kate Cain provided a bright spot for the Huskers with six blocked shots, becoming Nebraska's career leader in that category at the end of the night with 241 after 83 career games. She broke the previous mark of 238, set by Janet Smith (1979-82) over a span of 136 career games.

GAME #22 OHIO STATE 80 NEBRASKA 74 OT LINCOLN, NEB., FEB. 2, 2020

Ohio State	Min	FG	FT	RB	PF	Α	ST	TP
Juhasz*	37	4-13	2-6	13	2	1	5	12
Patty*	32	5-15	1-1	12	2	2	2	12
Greene*	31	4-8	0-0	2	3	2	3	8
Sheldon*	19	0-4	0-0	2	4	2	0	0
Miller*	36	5-12	4-5	4	4	4	1	17
Mikulasikova	17	4-8	3-4	3	4	0	0	13
Crooms	19	1-10	0-2	8	0	1	1	2
Bell	30	6-18	2-2	12	2	1	1	16
Satterfield	4	0-0	0-0	1	0	0	0	0
Team Rebo	ound	S		7				
Totals	225	29-88	12-20	64	21	13	13	80
<u>Nebraska</u>	Min	FG	FT	RB	PF	Α	ST	TP
Veerbeek*	18	0-5	2-2	5	3	0	0	2
Cain*	35	6-8	2-2	13	3	0	0	14
Whitish*	36	4-8	5-5	5	3	1	4	16
Haiby*	28	2-10	2-2	6	1	7	1	7
Eliely	33	3-11	1-2	3	0	3	2	9
Brady	10	1-2	1-2	1	0	0	0	4
Brown	28	3-11	3-6	5	3	3	0	9
Bourne	27	4-14	4-5	4	1	0	2	13
Mershon	10	0-0	0-0	2	1	0	0	0
Team Rebo	ound	S		5				
Totals	225	23-69	20-26	49	15	14	9	74
		1st	2nd	3rd	4th	ОТ	Fin	al
Ohio State	•	23	11	19	15	12	80	

3FG: Ohio State 10-36 (Miller 3-6, Mikulasikova 2-3, Juhasz 2-5, Bell 2-10, Patty 1-5, Crooms 0-1, Greene 0-2, Sheldon 0-4); Nebraska 8-23 (Whitish 3-7, Eliely 2-6, Brady 1-2, Haiby 1-2, Bourne 1-3, Veerbeek 0-1, Brown 0-2). **3FG%:** Ohio State 27.8; Nebraska 34.8. **FG%:** Ohio State 33.0; Nebraska 33.3. **FT%:** Ohio State 60.0; Nebraska 76.9. **Steals:** Ohio State 13 (Juhasz 5); Nebraska 76.9. **Steals:** Ohio State 9 (Bell 4); Nebraska 12 (Cain 8). **Turnovers:** Ohio State 14; Nebraska 18. **Technical Fouls:** None. **Officials:** Resch, Enlund, J. Cross. **Attendance:** 4,189.

24 10 9

25

Nebraska

Game Highlights: Nebraska put together its best first half of the season, building a 49-34 halftime lead, but the Huskers struggled through their worst shooting half of the year to fall 80-74 in overtime to Ohio State at Pinnacle Bank Arena. After trailing 17-10 early, the Huskers erupted for 15 points in the final four minutes of the first quarter to take a 25-23 lead on a buzzer-beating three by Hannah Whitish to end their highest scoring first quarter of the year. They continued to surge in the second period, capped by a buzzer-beating layup from Kate Cain to end the half up 15. In the third quarter, NU went 1-for-12 from the field, including 0-for-7 from long range. In the fourth, the Huskers went just 3-for-16. Despite going 4-for-28 from the floor in the second half, Nebraska never trailed in the second half and Ohio State didn't tie it until Kierstan Bell's shot with one minute left to close the scoring in regulation tied at 68. Nebraska led 74-72 with just over a minute left in OT, but the Buckeyes closed the game on an 8-0 run in the final 1:06 to claim the victory. The 21 combined blocks (12, Nebraska; 9, Ohio State) were the most in a game in Husker history. The 113 combined rebounds were the fourth-most in Nebraska history, and the most since 1990.



- Gatorade Connecticut High School Player of the Year (2019)
- USA Today First-Team All-Connecticut (2018, 2019)
- No. 27 Point Guard in the Nation (ESPN, 2019)
- Southern Connecticut Conference Player of the Year (2019)

FRESHMAN (2019-20)

Makenzie Helms made her collegiate debut and recorded an assist in Nebraska's season-opening win over Alabama A&M (Nov. 6). She made her second appearance in a win over Morgan State (Nov. 14). She missed NU's games with SIUE and Southern while battling illness.

She recorded the first points and rebounds of her career in a win over Sacred Heart at the South Point Shootout (Nov. 30).

Helms made her first Big Ten appearance in a win over Wisconsin (Jan. 9).

Helms was the 2019 Connecticut High School Player of the Year after averaging 26.5 points, 7.4 rebounds, 6.6 assists and 4.3 steals at East Haven High School.

She was limited during the summer while recovering from offseason surgery and did not compete in Nebraska's summer tour in Europe. However, she has progressed well since the start of the fall semester and could become a contributor for the Huskers as a freshman.

Nebraska Coach Amy Williams said the creative and competitive instincts of Helms will make her an asset for the Huskers in the future.

"We are excited to add Makenzie to the Husker women's basketball family," Williams said. "She has incredible court vision and creates offense for her teammates with tempo and passing ability. Combining that with her confident scoring mentality and her ability to score at all three levels, Makenzie is a great fit for the versatility we like in our system. She is an intense competitor, and we are eager to have her fighting for the Huskers."

BEFORE NEBRASKA

Helms captured Gatorade Connecticut High School Player-of-the-Year honors by averaging

MAKENZIE HELMS

5-8 Freshman Guard East Haven, Connecticut (East Haven)

26.5 points, 7.4 rebounds, 6.6 assists and 4.3 steals while leading the East Haven Yellowjackets to the Southern Connecticut Conference title.

Helms, who was the conference player of the year, led East Haven to a 20-5 overall record and a spot in the Connecticut Class L state quarterfinals.

She was the first commitment to Nebraska's 2018-19 class, making her intentions known in January of 2018. Her commitment followed a junior season in 2017-18 in which Helms averaged 17.5 points, 5.0 rebounds, 7.2 assists and 4.0 steals per game. East Haven finished No. 3 in the state of Connecticut with a 25-3 record in 2017-18. Helms earned first-team all-state honors and was a USA Today first-team All-Connecticut selection.

As a sophomore, Helms averaged 16.7 points, 5.0 rebounds, 6.0 assists and 4.0 steals at the Loomis Chaffee School. She earned All-New England accolades as both a freshman and sophomore.

She played her summer basketball for New Heights NYC for Coach Rock Rosa, averaging 20 points, six rebounds, eight assists and five steals per contest. ESPN ranked her as the No. 27 point guard in the class of 2019.

DEDSONAL

The daughter of Lance and Jocelyn Helms, Makenzie has two older sisters, Cynthia and Cassie, and a younger brother, Logan.

HELMS' CAREER BESTS

Category Total Game Sacred Heart (11/30/19) **Points** Rebounds Sacred Heart (11/30/19) Alabama A&M (11/6/19) Assists Steals \cap None **Blocks** None Oral Roberts (12/14/19) **FGA** 2 **FGM** Sacred Heart (11/30/19) FTA None FTM \cap None 3-PT FGA Manhattan (12/22/19)

3-PT FGM 0 None

Helms is majoring in political science at Nebraska. She chose Nebraska over Syracuse, Wake Forest, Wisconsin, Iowa State, Kentucky, Yale, Penn, Rutgers and Georgia Tech.

Oral Roberts (12/14/19)

"I chose Nebraska because of the amazing family atmosphere I felt. It was as if I was already a part of the team from the first time I stepped onto campus. Fans and family members approached me at the game last January as if they had known me forever. I had the best experience possible on my unofficial visit and knew this place was meant for me. It is true what they say, "There is no place like Nebraska!"

2019-20 GAME-BY-GAME STATISTICS

				Total		3-Pts.					Rebo	ound	s							
Opponent	G-GS	Date	Min	FG-FGA	Pct.	3FG-FGA	Pct.	FT-FTA	Pct.	Off	Def	Tot	Ávg	.PF-FO	Α	TO	Blk	Stl	Pts	Avg.
Alabama A&M	1-0	11/6	3	0-0	.000	0-0	.000	0-0	.000	0	0	0	0.0	0-0	1	0	0	0	0	0.0
at Missouri		11/10	Did N	lot Play																
Morgan State	2-0	11/14	4	0-0	.000	0-0	.000	0-0	.000	0	0	0	0.0	1-0	0	1	0	0	0	0.0
SIUE		11/17	Did N	lot Play																
Southern		11/20	Did N	lot Play																
Creighton		11/24	Did N	lot Play																
vs. USC		11/29	Did N	lot Play																
vs. Sacred Heart	3-0	11/30	8	1-1	1.000	0-0	.000	0-0	.000	0	2	2	0.7	2-0	0	1	0	0	2	0.7
Duke		12/4	Did N	lot Play																
Oral Roberts	4-0	12/14	2	0-2	.000	0-1	.000	0-0	.000	0	0	0	0.5	1-0	0	0	0	0	0	0.5
Manhattan	5-0	12/22	5	0-1	.000	0-1	.000	0-0	.000	0	1	1	0.6	0-0	0	0	0	0	0	0.4
lowa*		12/28	Did N	lot Play																
at Michigan State*		12/31	Did N	lot Play																
Minnesota*		1/4	Did N	lot Play																
Wisconsin*	6-0	1/9	1	0-0	.000	0-0	.000	0-0	.000	0	0	0	0.5	0-0	0	0	0	0	0	0.3
at Rutgers*		1/12	Did N	lot Play																
at Maryland*		1/16	Did N	lot Play																
Michigan*		1/19	Did N	lot Play																
Purdue*		1/22	Did N	lot Play																
at Wisconsin*		1/25	Did N	lot Play																
at Minnesota*		1/30	Did N	lot Play																
Ohio State*		2/2		lot Play																
Totals	6-0		23	1-4	.250	0-2	.000	0-0	.000	0	3	3	0.5	4-0	1	2	0	0	2	0.3

MAKENZIE HELMS career statistics

Year	G-GS	Min	FG-FGA	Pct.	3P-3PA	Pct.	FT-FTA	Pct.	Off-Def	RebAvg.	PF-D	Α	то	Blk	ST	Pts-Avg.
2019-20	6-0	23	1-4	.250	0-2	.000	0-0	.000	0-3	3-0.5	4-0	1	2	0	0	2-0.3
Career	6-0	23	1-4	.250	0-2	.000	0-0	.000	0-3	3-0.5	4-0	1	2	0	0	2-0.3



- IBCA Subway Supreme 15 Underclass All-State (Lawrence North, 2018)
- Indiana Junior All-Star Team (Lawrence North, 2018)
- Central Indiana Super Team (Lawrence North, 2018)
- No. 106 Player in the Nation (Prospects Nation, 2019)

FRESHMAN (2019-20)

Trinity Brady brings strength and versatility to Nebraska's backcourt as a freshman in 2019-20. One of the top high school players in Indiana in 2017-18, the 5-11 Brady completed her prep career at Hamilton Heights Christian Academy in Tennessee.

Brady missed Nebraska's first 10 games as part of the concussion protocol, before making her regular-season debut in the win over Manhattan (Dec. 22). She has played in all 12 games since returning to the court.

Brady played strong defense while recording two points, four rebounds, an assist and a block in 16 minutes off the bench against the Jaspers. She hit the first three-pointer of her career and added two assists and her first career steal in the win over lowa (Dec. 28). Brady's three gave Nebraska a 30-27 second-quarter lead, and the Huskers led the rest of the way.

She sparked a 10-0 first-quarter run at Michigan State with two points, two steals and two rebounds to help Nebraska lead for much of the game against the Spartans before falling in OT on New Year's Eve in East Lansing.

Brady scored a career-high seven points and knocked down a career-best two threes while adding two rebounds in nine minutes off the bench at Rugers (Jan. 12).

Brady scored eight points and had eight rebounds in an exhibition win over Rogers State (Nov. 2). An opponent fell on Brady inside the paint late in the game, contacting her head and shoulder area.

Nebraska Coach Amy Williams said Brady's skill, work ethic and high basketball IQ could make her a strong contributor to the future of the Husker program.

"Our coaching staff has been very impressed

TRINITY BRADY

5-11 Freshman Guard Indianapolis, Indiana (Heritage Christian (Tenn.) Academy)

with Trinity's coachability and how quickly she picks things up," Williams said. "She is already one of our better help-defenders, and she is determined and focused. She brings a fun, upbeat personality to our team, and we need that energy."

BEFORE NEBRASKA

The final piece of Nebraska's three-player recruiting class, Brady came to Nebraska after completing her senior season at Hamilton Heights Christian Academy in Chattanooga, Tenn. She was ranked as the No. 106 player overall in the 2019 class by Prospects Nation.

The Lady Hawks finished the season No. 18 in the final USA Today Super 25 rankings with a 22-3 overall record. Hamilton Heights Christian Academy fell to Riverdale Baptist in the NACA Championships.

Brady competed for Lawrence North High School in Indianapolis her first three seasons.

As a junior, Brady averaged 21.0 points, 8.5 rebounds and 4.0 assists to earn a spot on the IBCA Subway Supreme 15 Underclass All-State Team. She was also a member of the Indiana Junior All-Star Team and the Central Indiana Super Team.

She led Lawrence North to a 20-4 record and produced several huge individual efforts as a junior in 2017-18, including a 38-point performance against Tindley, 30 points in a win over Pike and 28 points against nationally ranked North Central.

As a sophomore, Brady averaged 15 points and 7.5 rebounds per game for Lawrence North,

BRADY'S CAREER BESTS

Category Total Game Rutgers (1/12/20) **Points** Rebounds Manhattan (12/22/19) lowa (12/28/19) Assists Steals Michigan State (12/31/19) Manhattan (12/22/19) **Blocks** Michigan State (12/31/19) **FGA FGM** Rutgers (1/12/20) Four Times, most recent FTA Ohio State (2/2/20) Manhattan (12/22/19) FTM 3-PT FGA lowa (12/28/19) 3-PT FGM Rutgers (1/12/20)

after averaging 7.2 points and 6.0 rebounds as a freshman.

She played her club basketball with the George Hill Lady Stars for coaches Mike Saunders and DeJuan Howard.

PERSONAL

Trinity is the daughter of Vincent and Jamie Brady, and she has a younger brother, Vincent II.

Brady is majoring in criminology and criminal justice at Nebraska.

She had approximately 20 scholarship offers before ultimately choosing Nebraska over Marquette, Dayton and Illinois.

"I fell in love with the atmosphere when I visited. I really liked the warmth of the relationships the coaches had with each other and the players, and I felt like I would fit in great with the team and the community."

2019-20 GAME-BY-GAME STATISTICS

2019-20 G/	-VIAIL	DI.	GH																	
				T	otal	3-Pts	i				-Reb									
Opponent	G-GS	Date	Min	FG-F	GA Pct.	3FG-FGA	Pct.	FT-FTA	Pct.	Off	Def	Tot	Ávg	.PF-FC) A	TO	Blk	Stl	Pts	Avg.
Alabama A&M		11/6	Did I	Not Play	- Injury								Ĭ							_
at Missouri		11/10	Did I	Not Play	- Injury															
Morgan State		11/14	Did I	Not Play	- Injury															
SIUE		11/17			- Injury															
Southern		11/20			- Injury															
Creighton		11/24			- Injury															
vs. USC		11/29			- Injury															
vs. Sacred Heart		11/30	Did I	Not Play	- Injury															
Duke		12/4	Did I	Not Play	- Injury															
Oral Roberts		12/14			- Injury															
Manhattan	1-0	12/22	16	0-2	.000	0-1	.000	2-2	1.000	2	2	4	4.0	0-0	1	1	1	0	2	2.0
lowa*	2-0	12/28	13	1-3	.333	1-3	.333	0-0	.000	0	0	0	2.0	0-0	2	0	0	1	3	2.5
at Michigan State*	3-0	12/31	13	1-4	.250	0-2	.000	0-0	.000	0	2	2	2.0	1-0	0	0	0	2	2	2.3
Minnesota*	4-0	1/4	9	0-2	.000	0-0	.000	0-0	.000	0	1	1	1.8	1-0	1	2	0	0	0	1.8
Wisconsin*	5-0	1/9	5	0-0	.000	0-0	.000	1-2	.500	0	0	0	1.4	0-0	0	1	0	0	1	1.6
at Rutgers*	6-0	1/12	9	2-3	.667	2-2	1.000	1-2	.500	2	0	2	1.5	1-0	0	0	0	0	7	2.5
at Maryland*	7-0	1/16	4	0-1	.000	0-1	.000	0-0	.000	1	0	1	1.4	1-0	0	0	0	0	0	2.1
Michigan*	8-0	1/19	9	1-3	.333	0-2	.000	0-0	.000	0	1	1	1.4	0-0	0	0	0	0	2	2.1
Purdue*	9-0	1/22	9	0-2	.000	0-1	.000	0-0	.000	0	3	3	1.6	0-0	0	0	0	0	0	1.9
at Wisconsin*	10-0	1/25	2	0-2	.000	0-1	.000	0-0	.000	0	0	0	1.4	1-0	0	0	0	0	0	1.7
at Minnesota*	11-0	1/30	7	0-1	.000	0-0	.000	0-0	.000	0	0	0	1.3	0-0	0	0	0	0	0	1.5
Ohio State*	12-0	2/2	10	1-2	.500	1-2	.500	1-2	.500	0	1	1	1.3	0-0	0	1	0	0	4	1.8
Totals	12-0		106	6-25	.240	4-15	.267	5-8	.625	5	10	15	1.3	5-0	4	5	1	3	21	1.8

TRINITY BRADY career statistics

Year	G-GS	Min	FG-FGA	Pct.	3P-3PA	Pct.	FT-FTA	Pct.	Off-Def	RebAvg.	PF-D	Α	то	Blk	ST	Pts-Avg.
2019-20	12-0	106	6-25	.240	4-15	.267	5-8	.625	5-10	15-1.3	5-0	4	5	1	3	21-1.8
Career	12-0	106	6-25	.240	4-15	.267	5-8	.625	5-10	15-1.3	5-0	4	5	1	3	21-1.8



- All-Big Ten (Second Team, 2018; HM, 2019)
- South Point Shootout All-Tournament (2019)
- No. 3 at Nebraska, Career 3FGM (244)
- No. 7 at Nebraska, Career Assists (438)
- No. 20 at Nebraska, Career Points (1,172)
- Big Ten Player of the Week (Dec. 11, 2017)
- Nebraska Offensive MVP (2018, 2019)
- Nebraska Most Improved Player (2017)
- Big Ten Freshman of the Week (Feb. 20, 2017)
- Tom Osborne Citizenship Team (2017, 2018)
- Wisconsin Miss Basketball (2016)
- Wisconsin Gatorade Player of the Year (2016)
- First-Team All-Wisconsin (2013, 2014, 2015, 2016)

SENIOR (2019-20)

A two-time All-Big Ten selection, Hannah Whitish (pronounced WHITE-ish) is working to lead Nebraska back to the NCAA Tournament.

The 5-9 guard from Barneveld, Wis., became Nebraska's 33rd 1,000-point scorer during an eight-point effort in a win over Southern (Nov. 20). She added five rebounds and five assists.

Whitish has climbed to No. 7 on NU's career assist chart (438). She is the first Husker in history to reach combined career milestones of 1,000 points, 400 assists and 200 three-pointers.

She became just the third Husker in history to reach 200 career threes with her first three-pointer in a win at Missouri (Nov. 10), and has since moved her career total to 244.

Whitish is averaging 9.4 points, 3.4 rebounds, 3.4 assists and 1.1 steals. She had a season-high 20 points and a career-high-tying six threes in a win over Michigan (Jan. 19). She had 17 points in a win over No. 24 Minnesota (Jan. 4). She added 16 against Ohio State (Feb. 2) and tied a career high with four steals.

Whitish had 12 points and a career-high four steals in a 90-85 OT win at Missouri. She had 11 points in a win over Iowa (Dec. 28).

She added eight points and a career-high nine rebounds in a win over SIUE (Nov. 17).

JUNIOR (2018-19)

Whitish was honorable-mention All-Big Ten after leading the Huskers with 10.1 points and

HANNAH WHITISH

5-9 Senior Guard Barneveld, Wisconsin (Barneveld)

4.3 assists per game. She added 2.9 rebounds and 1.0 steal. She knocked down a team-best 65 threes on the year to climb to third on Nebraska's career list with 195. She moved to No. 9 on NU's career assist chart with 363.

Whitish led the Huskers with 17 double-figure scoring efforts in 2018-19, pushing her career total to 48. She scored a season-high 28 points to go along with a career-high 12 assists for her first career double-double in a win at Purdue (Jan. 31). She tied her career best with six threes.

Whitish had 19 in a win at Northwestern (Feb. 21), which followed 16 points in a win over No. 24 Michigan State (Feb. 17) and against Indiana (Feb. 3). She had 15 at No. 5 Louisville (Nov. 29) and scored 14 at No. 19 Iowa (Jan. 3). She also had 13 points at No. 24 Miami (Nov. 23) and at Michigan (Feb. 7).

She scored 12 points in four straight games (at Illinois, Jan. 17; No. 23 Minnesota, Jan. 20; Northwestern, Jan. 24; at Wisconsin, Jan. 27).

SOPHOMORE (2017-18)

Whitish earned second-team All-Big Ten honors and was named Nebraska's offensive MVP after leading the Huskers in scoring (12.6 ppg), assists (4.7 apg), steals (1.3 spg) and three-point shooting (2.3 pg) in 2017-18. She was the only Husker to start all 32 games on the year.

Whitish was a major catalyst in Nebraska's huge team turnaround from a 7-22 season in 2016-17 to a 21-11 campaign in 2017-18. Nebraska's 14-game improvement tied for the largest increase in victories in NCAA Division I women's basketball in 2017-18.

Her 73 made threes marked the third-best total by a sophomore in school history.

Whitish dished out 150 assists, which tied for the fifth-best total by a sophomore in NU history. She ranked among Big Ten leaders with 4.7 assists per game, and she carried nearly a 2-to-1 assist to turnover ratio (150-77).

Whitish erupted for a career-high 29 points, including 25 in the second half, to lead Nebraska

WHITISH'S CAREER BESTS

WITHOUT O CARLLER BLOTO										
Category T	otal	Game								
Points	29	Drake (12/9/17)								
	29	Kansas (12/6/17)								
Rebounds	9	SIUE (11/17/19)								
Assists	12	Purdue (1/31/19)								
Steals	4	Three Times, most recent								
	4	Ohio State (2/2/20)								
Blocks	2	Maryland (3/3/18)								
FGA	19	Drake (12/9/17)								
FGM	9	Michigan State (2/26/17)								
FTA	14	Kansas (12/6/17)								
FTM	11	Kansas (12/6/17)								
3-PT FGA	11	Three Times, most recent								
	11	Illinois (1/10/18)								
3-PT FGM	6	Three Times, most recent								
		Michigan (1/19/20)								

to a road win at Kansas (Dec. 6). She added 29 points, six rebounds and six assists in an 89-84 2OT win at Drake (Dec. (9) to earn Big Ten Player-of-the-Week honors (Dec. 11).

FRESHMAN (2016-17)

Whitish finished with averages of 9.0 points, 2.5 rebounds, a team-best 2.9 assists. She led the Huskers with 57 threes, which ranked as the second-best total by a freshman in Nebraska history. Whitish's 40.7 three-point percentage was a freshman school record.

Whitish started all 16 Big Ten regular-season games and the Big Ten Tournament. She played in all 29 games with 17 starts, scoring in double figures 13 times, including 10 double-digit efforts in 16 regular-season conference games.

PERSONAL

The daughter of Bob and Sherry Whitish, Hannah was born March 20, 1998, in Little Rock, Ark. She has a younger sister Jordyn, 16. Hannah is majoring in management at Nebraska. She earned spots on the Tom Osborne Citizenship Team in 2017 and 2018.

| Total | FeFGA Pct. | 4-8 | 5.00 | 5-12 | 4.17 | 1.4 | 6.00 | 5 | 6.00 | 5 | 6.00 | 6.00 | 1 | 4.55 | 6.00 | 6.25 | 5.8 | 3.30 | 2.4 | 6.25 | 5.8 | 3.30 | 3.9 | 3.30 | 3.8 | 7.78 | 6.88 | 4.00 | 6.44 | 1.44 | 1.75 | 6.48 | 4.00 | 1.4 | 1.43 | 7.75 | 6.88 | 4.00 | 1.4 | 1.43 | 7.75 | 6.88 | 4.00 | 1.4 | 1.43 | 7.75 | 6.88 | 4.00 | 1.4 | 1.43 | 7.75 | 6.88 | 4.00 | 1.4 | 1.43 | 7.75 | 6.88 | 4.00 | 1.4 | 1.43 | 7.75 | 6.88 | 4.00 | 1.4 | 1.43 | 7.75 | 6.88 | 4.00 | 1.4 | 1.43 | 7.75 | 7.75 | 6.88 | 4.00 | 1.4 | 1.43 | 7.75 | 6.88 | 4.00 | 1.4 | 1.43 | 7.75 | 6.88 | 4.00 | 1.4 | 1.43 | 7.75 | 6.88 | 4.00 | 1.4 | 1.43 | 7.75 | 6.88 | 4.00 | 1.4 | 1.43 | 7.75 | 6.88 | 4.00 | 1.4 | 1.43 | 7.75 | 6.88 | 4.00 | 1.4 | 1.43 | 7.75 | 6.88 | 4.00 | 1.4 | 1.43 | 7.75 | 6.88 | 4.00 | 1.4 | 1.43 | 7.75 | 6.88 | 4.00 | 1.4 | 1.43 | 7.75 | 6.88 | 4.00 | 1.4 | 1.43 | 7.75 | 6.88 | 4.00 | 1.4 | 1.43 | 7.75 | 6.88 | 4.00 | 1.4 | 1.43 | 7.75 | 6.88 | 4.00 | 1.4 | 1.43 | 7.75 | 6.88 | 4.00 | 1.4 | 1.43 | 7.75 | 6.88 | 4.00 | 1.4 | 1.43 | 7.75 | 6.88 | 4.00 | 1.4 | 1.43 | 7.75 | 6.88 | 4.00 | 1.4 | 1.43 | 7.75 | 6.88 | 4.00 | 1.4 | 1.43 | 7.75 | 6.88 | 4.00 | 1.4 | 1.43 | 7.75 | 6.88 | 4.00 | 1.4 | 1.43 | 7.75 | 6.88 | 4.00 | 1.4 | 1.43 | 7.75 | 6.88 | 4.00 | 1.4 | 1.43 | 7.75 | 6.88 | 4.00 | 1.4 | 1.43 | 7.75 | 6.88 | 4.00 | 1.4 | 1.43 | 7.75 | 6.88 | 4.00 | 1.4 | 1.43 | 7.75 | 6.88 | 4.00 | 1.4 | 1.43 | 7.75 | 6.88 | 4.00 | 1.4 | 1.43 | 7.75 | 6.88 | 4.00 | 1.4 | 1.43 | 7.75 | 7.75 | 7.75 | 7.75 | 7.75 | 7.75 | 7.75 | 7.75 | 7.75 | 7.75 | 7.75 | 7.75 | 7.75 | 7.75 | 7.75 | 7.75 | 7.75 | 7.75 | 7.75 | 7.75 | 7.75 | 7.75 | 7.75 | 7.75 | 7.75 | 7.75 | 7.75 | 7.75 | 7.75 | 7.75 | 7.75 | 7.75 | 7.75 | 7.75 | 7.75 | 7.75 | 7.75 | 7.75 | 7.75 | 7.75 | 7.75 | 7.75 | 7.75 | 7.75 | 7.75 | 7.75 | 7.75 | 7.75 | 7.75 | 7.75 | 7.75 | 7.75 | 7.75 | 7.75 | 7.75 | 7.75 | 7.75 | 7.75 | 7.75 | 7.75 | 7.75 | 7.75 | 7.75 | 7.75 | 7.75 | 7.75 | 7.75 | 7.75 | 7.75 | 7.75 | 7.75 | 7.75 | 7.75 | 7.75 | 7.75 | 7.75 | 7.75 | 7.75 | 7.75 | 7.75 | 7.75 | 7.75 FICS |--3-Pts.--| 3FG-FGA Pct. 1.667 .333 ~10 2019-20 GAME-BY-GAME STATISTICS --Rebounds--Min 24 41 Opponent Alabama A&M at Missouri **FT-FTA Pct.** 0-0 .000 0-0 .000 Stl Pts Avg. 1 12 12.0 4 12 12.0 TO 2-6 0-3 2-6 2-3 0-2 1-3 5-11 2-7 2-5 2-6 1-6 5-8 3-8 1-4 1-3 2-3 11/6 11/10 0 2-2 3-3 4-4 5-5 11/14 11/17 .000 .000 0 .000 0 .000 0 .000 0 .000 0 .000 0 .000 0 .000 0 .000 0 .750 0 8.0 Morgan State 28 26 27 27 30 23 33 35 30 31 34 27 32 28 26 30 0 8 8 4 7 15 10 8 0 11 3 3 0 11/20 11/24 Southern .667 .000 .333 .455 .286 .286 .000 .333 .167 .625 .250 .333 .375 .750 .250 8.0 6-6 7-7 8-8 Creighton vs. USC 7.3 7.3 8.3 0 0 3 0 1 11/29 11/30 vs. Sacred Heart Duke Oral Roberts 9-9 12/4 10-10 12/14 0 0 0 0 8.4 7.6 7.9 7.8 8.4 8.5 8.6 9.2 9.1 8.9 9.0 12/22 0 0 1 Manhattan 11-11 12/22 12-12 12/28 13-13 12/31 14-14 1/4 15-15 1/9 16-16 1/12 17-17 1/16 lowa* at Michigan State* 6 17 1.000 0 .000 0 .250 0 .500 0 Minnesota³ 0 0 0 8 10 10 Wisconsin* 3-10 3-9 3-10 7-9 2-5 1-7 2 1 0 1 0 0 0 at Rutgers* at Maryland Michigan* 18-18 1/19 19-19 1/22 .000 0 0 0 0 6 5 13 Purdue³ 20-20 1/25 21-21 1/30 .143 .750 at Wisconsin* 1.000 0 .667 1.000 0 at Minnesota³ Ohio State* 72 74 46 49-129 75 Totals 66-167 .395 .380 25-33 .758 3.4 29-1

HANNAH WHITISH career statistics Pct. FG-FGA FT-FTA Off-Def Reb.-Avg. PF-D Year G-GS Min 3P-3PA Pct. Pct. Α TO Blk ST Pts-Avg. 2016-17 29-17 88-215 .409 57-140 27-37 26-0 85 46 4 260-9.0 728 .407 .730 10-62 72-2.5 28 2017-18 32-32 993 133-333 .399 73-192 .380 64-82 .780 11-118 129-4.0 47-1 150 77 5 403-12.6 41 886 9-79 2018-19 30-29 101-274 369 65-177 .367 36-50 .720 88-2.9 42-0 128 82 2 30 303-10.1 22-22 395 49-130 380 25-33 758 2-72 74-3.4 29-1 46 24 206-9.4 2019-20 647 66-167 Career 113-100 3,264 388-989 .392 244-639 .382 152-202 .752 32-331 363-3.2 142-2 438 251 13 123 1,172-10.4



- Big Ten Weekly Honor Roll (Nov. 11; Dec. 16, 2019)
- Big Ten Freshman of the Week (Feb. 4, 2019)
- Nebraska Scholar-Athlete Honor Roll (Fall 2018)
- Tom Osborne Citizenship Team (2019)
- No. 122 Player in the Nation (Prospects Nation, 2018)
- No. 125 Player in the Nation (Blue Star, 2018)
- No. 28 Guard in the Nation (ESPN, 2018)
- First-Team Minnesota Class 4A All-State (2017)

SOPHOMORE (2019-20)

After an impressive freshman season, Sam Haiby (pronounced HY-bee) is looking to take her a game to a higher level in 2019-20.

The 5-9 sophomore guard from Moorhead, Minn., ranks second among the Huskers in scoring (11.0 ppg) and leads Nebraska in assists (3.5 apg) and steals (1.6 spg).

She erupted for a career-high 28 points, including a career-high-tying three threes, in a 90-85 OT win at Missouri (Nov. 10). Her third three came with three seconds left to send the game to overtime. She added the final field goal and two free throws with 13.3 seconds left in OT to seal the win.

Haiby produced her second 20-point game of the season with 20 points, five rebounds and four steals in a win over ORU (Dec. 14). She had 19 points, four rebounds, three assists and three steals at Michigan State (Dec. 31). Haiby pitched in 18 points and tied her career high with three threes in a win over Michigan (Jan. 19). She added 17 points, a career-high eight rebounds and three assists in a win over No. 24 Minnesota (Jan. 4). Haiby also had 17 points, seven rebounds and four assists against Creighton (Nov. 24). She had 11 points, a season-high seven assists and three steals in a win over Wisconsin (Jan. 9). She added 11 points, six rebounds and a career-high five steals in the sweep of the Badgers (Jan. 25).

Haiby opened Big Ten play with 10 points in a win over lowa (Dec. 28).

FRESHMAN (2018-19)

Haiby provided sparks off the bench in all 30 games throughout the season. Nebraska's second-leading scorer, Haiby averaged 10.0 points, 3.0 rebounds and 2.6 assists.

SAM HAIBY

5-9 Sophomore Guard Moorhead, Minnesota (Moorhead)

She scored in double figures 15 times, including each of the final four games.

Haiby erupted for a career-high 20 points - all after halftime - at Washington State (Nov. 16). She recorded her best Big Ten effort with 17 points against Indiana (Feb. 3) and had 17 more at Creighton (Dec. 2).

She was named the Big Ten Freshman of the Week after averaging 15.0 points on 10-of-15 shooting at Purdue (Jan. 31) and Indiana (Feb. 3).

She closed the regular season with a teamhigh 16 points in a win at Penn State (March 2), including 12 points in the fourth quarter. She also had 16 points in a win over No. 23 Minnesota (Jan. 20). She scored six in the fourth quarter including NU's final four points to seal the win.

Haiby added 16 more to go along with a career-high three steals at Arkansas (Dec. 18).

She scored 14 points at No. 24 Miami. She also led NU with 13 points against Drake (Nov. 7). She added 13 points with a career-high three threes in a win at Purdue (Jan. 31).

Haiby scored 12 points four times, including No. 5 Louisville (Nov. 29), Michigan (Dec. 28), No. 12 Iowa (Feb. 25) and against Purdue (March 7). She added 11 points at Northwestern (Feb. 21) and No. 7 Maryland (Feb. 14).

Haiby had a strong game with seven points and career highs of six rebounds, eight assists and a block against Denver (Dec. 15).

BEFORE NEBRASKA

Haiby was ranked as the No. 122 player in the country by Prospects Nation and the No. 125 player in the nation by Blue Star. She was ranked as the No. 28 guard in the country by ESPN.

She overcame an early season knee injury as a senior to average 25.1 points, 7.1 rebounds and 5.3 assists per game, including a monstrous 46-point performance in a 54-49 win over White Bear Lake on Dec. 10, 2017. It followed a 45-point effort in a win over Brainerd on Nov. 28. Haiby finished her high school career with more than 2,000 points. As a junior, she averaged 22.1 points, 7.6 rebounds, 4.4 assists and 4.1 steals, including a huge 44-point performance against Fargo Shanley on Jan. 17, 2017. She was a first-

HAIBY'S CAREER BESTS

IIAIDI O		LLK DLOIO
Category T	otal	Game
Points	28	Missouri (11/10/19)
Rebounds	8	Minnesota (1/4/20)
Assists	8	Denver (12/15/18)
Steals	5	Wisconsin (1/25/20)
Blocks	1	Nine Times, most recent
	1	Purdue (1/22/20)
FGA	19	Missouri (11/10/19)
FGM	11	Missouri (11/10/19)
FTA	11	Creighton (12/2/18)
FTM	10	Penn State (3/2/19)
3-PT FGA	7	Missouri (11/10/19)
3-PT FGM	3	Four Times, most recent
	3	Michigan (1/19/20)

team Minnesota Class 4A selection for Coach Jed Carlson at Moorhead.

Haiby played her club basketball alongside Husker teammate Kayla Mershon for North Tartan and Coach Gerard Coury. Haiby was a part of five consecutive Minnesota State AAU championships with North Tartan.

Haiby was a starting outfielder and pitcher on Moorhead High School's baseball team in the spring of 2017. She was the first pitcher to ever throw a pitch in U.S. Bank Stadium in Minneapolis, taking the mound for the Spuds against the Sartell Sabres at the home of the Minnesota Vikings and Super Bowl LII in the Twin Cities. She also became the first female in history to pitch a scoreless inning in a Minnesota High School boys baseball game in spring 2017.

PERSONAL

The daughter of Jay Haiby and Janet Haiby, Samantha Rae Brianna Haiby was born Sept. 25, 1999 in St. Louis, Mo. She has an older brother, Andrew. She has not declared a major, but she earned a spot on the Nebraska Scholar-Athlete Honor Roll in the fall of 2018. She was a member of the 2019 Tom Osborne Citizenship Team.

Haiby chose Nebraska over Minnesota, Arizona, Creighton, North Dakota State, South Dakota and South Dakota State.

2019-20 GAME-BY-GAME STATISTICS I--Rebounds--I Stl Pts Avg. **3FG-FGA Pct.** 0-1 .000 3-7 .429 1-3 .333 FT-FTA Pct. Of 2-2 1.000 0 3-4 .750 0 3-4 .750 2 Opponent Alabama A&M at Missouri G-GS Date FG-FGA Pct Off Def Tot Avg. PF-FO A 0.0 1-0 1.0 4-0 1.7 2-0 11/6 11/10 3-7 11-19 .429 .579 .400 0 2-2 3-4 3-4 1-2 3-4 8 8 8 10 17 0 4 5 20 10 19 17 24 35 19 25 27 Ó 18.0 2-5 3-7 3-9 Morgan State SIUE 3-3 11/14 1-3 1-2 1-4 1-3 0-0 0-1 1-3 0-1 1-1 3-5 1-3 1-1 1-2 3-4 2-6 0-2 0-4 1-2 0 14.7 4-4 5-5 11/17 11/20 .429 .333 .500 .250 .500 .750 1.8 0-0 1.8 2-0 13.0 12.4 Southern 1.8 2-0 2.7 3-0 2.4 0-0 2.8 1-0 3.0 2-0 2.9 1-0 2.8 2-0 2.9 2-0 3.3 3-0 .800 1 .000 0 1.000 0 11/24 11/29 0 0 0 13.2 11.3 Creighton vs. USC 6-10 0-2 1-4 2-5 8-14 4-7 .600 .000 .250 .400 .571 .571 .333 .000 .000 .333 .250 .333 4-5 0-0 2-2 0-1 3-3 1-2 29 18 25 20 25 23 19 29 28 10.4 9.8 10.8 10.7 vs. Sacred Heart 8-8 11/30 Duke Oral Roberts Manhattan 12/4 .000 3 1.000 2 0 0 1 0 4 2 2 3 2 3 0 1 10-10 12/14 11-11 12/22 .286 .600 .545 12-12 12/28 13-13 12/31 14-14 1/4 2-7 6-10 6-6 6-8 2-3 1.000 .750 .667 10.7 11.3 11.7 .000 0 0 5 4 2 1.000 at Michigan State* Minnesota 6-11 15-15 1/9 16-16 1/12 17-17 1/16 18-18 1/19 1.000 1 .000 2 .000 2 .833 1 .000 3 4-7 3-8 2-8 5-9 Wisconsin* 25 25 32 31 25 31 .571 .375 .250 .556 .250 .375 .333 2-2 2432363 3.3 3.4 3.5 3.5 3.6 3.8 2-0 1-0 2-0 0-0 2-0 2-0 2 3 4 2 3 1 at Rutgers* .500 .750 .333 .000 0-2 5-6 0-0 5-6 0 0 1 at Maryland* 5 18 10 11 Michigan* 11.4 1 3 5 2 1 Purdue* at Wisconsin* 19-19 1/22 20-20 1/25 4-16 3-8 11.3 Ó at Minnesota* Ohio State* 21-21 1/30 22-22 2/2 .000 0-1 2-2 3.7 3.8 2-0 1-0 28 28 5-14 357 000 0 10 200 22-22 570 85-197 .431 23-62 50-65 .769 21 63 84 3.8 76 36 243 11.0

SAM HAIBY career statistics G-GS Min FG-FGA Pct. 3P-3PA Pct. FT-FTA Pct. Off-Def Reb.-Avg. PF-D Α TO Blk ST Pts-Avg. Year 78 2018-19 30-0 630 105-241 .436 15-48 .313 76-106 .717 35-55 90-3.0 46-0 49 3 25 301-10.0 2019-20 22-22 570 85-197 .431 .371 50-65 21-63 84-3.8 35-0 56 36 243-11.0 23-62 .769 76 174-3.3 154 105 544-10.5 52-22 1,200 190-438 .434 38-110 .345 126-171 56-118 81-0 61 Career .737



- Nebraska Defensive MVP (2017, 2019)
- Nebraska Scholar-Athlete Honor Roll (Fall 2017)
- Tom Osborne Citizenship Team (2017, 2018, 2019)
- No. 143 Player in the Nation (Blue Star, 2015)
- No. 25 Guard in the Nation (ESPN, 2015)
- Colorado Class 5A (Second Team, 2016)

SENIOR (2019-20)

Nicea Eliely (pronounced ny-SEE-ah EE-ly-lee) has proven herself as one of the Big Ten's best defenders throughout her career.

The 6-1 senior from Colorado Springs, ranked among the top five players in the Big Ten in steals (1.8 spg), and her solid all-around game could place her in elite company in Husker history by the end of the season.

She is the 12th Husker in history to achieve the combined career milestones of 900 points (900), 400 rebounds (427) and 200 assists (241).

Eliely is averaging 9.1 points, 4.1 rebounds, 2.5 assists and 1.1 steals per game.

Eliely produced a career-high-tying 19 points at No. 20 Maryland (Jan. 16). She followed with 11 points, all in the second half, in Nebraska's comeback win over Michigan (Jan. 19). She added 15 points and five boards against Purdue (Jan. 22). Eliely produced her first career double-double with 12 points and a career-high 15 rebounds in a win over Morgan State (Nov. 14). She added her second double-double with 13 points, 10 boards, three assists, two blocks and four steals in a win over SIUE (Nov. 17).

Eliely scored 14 points on 5-of-6 shooting at Michigan State (Dec. 31). She had 12 points in a win over USC (Nov. 29), and 10 in a win at Missouri (Nov. 10). Eliely had a career-high seven assists to go with six points, three steals and two blocks in a win over ORU (Dec. 14). She opened Big Ten play with 12 points and five assists in a win over lowa (Dec. 28).

JUNIOR (2018-19)

Career 110-107 2,941

Eliely was one of Nebraska's top perimeter defenders as a junior, ranking among the top five

331-722 .461

74-215

NICEA ELIELY

6-1 Senior Guard/Forward Colorado Springs, Colorado (Rampart)

players in the Big Ten with 1.8 steals per game. Eliely, who joined Kate Cain as the only Huskers to start all 30 games in 2018-19, finished with 54 steals, the highest total by a Husker since All-American Lindsey Moore nabbed 60 (2012-13).

Eliely averaged 7.9 points while shooting career bests of 47.8 percent from the field and 80.7 percent from the free throw line. She added 3.8 rebounds and 2.1 assists per game.

She scored in double figures nine times, including a season-high 18 points at No. 7 Maryland (Feb. 14). She followed with 10 points and four steals in a win over No. 24 Michigan State (Feb. 17).

Eliely opened Big Ten play with 14 points in back-to-back wins over Michigan (Dec. 28) and at Ohio State (Dec. 31). She fueled fourth-quarter comebacks in both games combining for 24 points in the final periods.

She added five of her career-high six steals in the fourth quarter in NU's comeback win over No. 23 Minnesota (Jan. 20), helping the Huskers hold the Gophers without a field goal for the final six minutes.

Eliely also had 14 points in a win over Denver (Dec. 15). She had 12 points, five rebounds and five steals at Wisconsin (Jan. 27). She added 12 points at Purdue (Jan. 31).

points at Purdue (Jan. 31). Eliely scored 10 against Drake (Nov. 7) and at No. 24 Miami (Nov. 23). She had a season-high eight rebounds to go along with nine points at Creighton (Dec. 2). She matched the eight rebounds in a win over Kansas (Dec. 5), when she set a career high with four blocks.

SOPHOMORE (2017-18)

Eliely started NU's final 26 games after missing the first three contests of 2017-18 while recovering from an ankle injury that kept her off the court and out of practice for the month of October and the first part of November.

In 29 games, Eliely averaged 8.2 points, 4.0 rebounds, 1.7 assists and 1.2 steals. She also had 20 blocked shots on the season.

8 Michigan (12/28/18) FTM 7 Michigan (12/28/18)

3-PT FGA 8 Illinois (3/1/17) 3-PT FGM 4 Illinois (3/1/17)

ELIELY'S CAREER BESTS

19

15

6

4

13

8

Category Total Game

Points

Assists

Steals

Blocks

FGA

FGM

FTA

Rebounds

Eliely was extremely efficient in Big Ten play, shooting 52 percent (52-100) from the field, including 42.3 percent (11-26) from three-point range. One of Nebraska's best defenders, she played a key role in helping Nebraska lead the Big Ten in both field goal percentage defense and three-point field goal percentage defense.

Maryland (1/16/20)

California (12/4/16)

Minnesota (1/20/19)

California (12/4/16)

California (12/4/16)

Kansas (12/5/18)

Morgan State (11/14/19)

Oral Roberts (12/14/19)

Three Times, most recent

FRESHMAN (2016-17)

Eliely started all 29 games as a true freshman, averaging 7.7 points, 3.7 rebounds, 2.6 assists and a team-leading 1.6 steals per game.

She led the Huskers in both steals (46) and blocked shots (21).

PERSONAL

Queen Nicea Tyana Eliely was born July 12, 1998, in Colorado Springs. She is the daughter of Actual Allah and Yee Fong. Her father, Actual Allah, played basketball collegiately at Colorado State-Pueblo. Nicea is majoring in business administration at Nebraska. She earned spots on the Tom Osborne Citizenship Team in 2017, 2018 and 2019.

Eliely chose Nebraska over Colorado, Wichita State, Colorado State, Northern Colorado and Denver.

I Dahausala I

2019-20 GAME-BY-GAME STATISTICS

				Tota	I	3-Pts.					-Reb	ound:	s							
Opponent	G-GS	Date	Min	FG-FGA	Pct.	3FG-FGA	Pct.	FT-FTA	Pct.	Off	Def	Tot	Ävg	.PF-FO	Α	TO	Blk	Stl	Pts	Avg.
Alabama A&M	1-1	11/6	22	2-7	.286	0-1	.000	0-0	.000	1	2	3	3.0	0-0	3	3	1	1	4	4.0
at Missouri	2-2	11/10	24	3-7	.429	1-3	.333	3-4	.750	1	2	3	3.0	5-1	0	2	0	0	10	7.0
Morgan State	3-3	11/14	33	3-6	.500	0-0	.000	6-7	.857	6	9	15	7.0	0-0	1	0	3	1	12	8.7
SIUE	4-4	11/17	32	6-11	.545	0-5	.000	1-2	.500	4	6	10	7.8	2-0	3	0	2	4	13	9.8
Southern	5-5	11/20	27	2-6	.333	0-2	.000	2-2	1.000	1	2	3	6.8	2-0	2	1	0	0	6	9.0
Creighton	6-6	11/24	28	2-7	.286	0-1	.000	0-0	.000	3	2	5	6.5	5-2	4	1	1	2	4	8.2
vs. ŬŠC	7-7	11/29	28	5-12	.417	2-4	.500	0-0	.000	1	0	1	5.7	1-0	0	0	1	0	12	8.7
vs. Sacred Heart	8-8	11/30	23	4-7	.571	0-2	.000	0-1	.000	2	3	5	5.6	3-0	5	4	1	2	8	8.6
Duke	9-9	12/4	22	4-5	.800	0-1	.000	1-2	.500	0	2	2	5.2	2-0	3	6	0	1	9	8.7
Oral Roberts	10-10	12/14	32	1-7	.143	0-3	.000	4-6	.667	3	2	5	5.2	4-0	7	2	2	3	6	8.4
Manhattan	11-11	12/22	19	2-5	.400	0-2	.000	2-2	1.000	0	2	2	4.9	2-0	0	0	0	1	6	8.2
lowa*	12-12	12/28	29	6-13	.462	0-1	.000	0-0	.000	3	1	4	4.8	4-0	5	0	0	0	12	8.5
at Michigan State*	13-13	12/31	32	5-6	.833	0-1	.000	4-8	.500	1	1	2	4.6	2-0	2	2	0	1	14	8.9
Minnesota*	14-14	1/4	31	1-5	.200	1-2	.500	2-4	.500	0	4	4	4.6	1-0	3	2	1	0	5	8.6
Wisconsin*	15-15	1/9	25	2-5	.400	0-1	.000	0-0	.000	2	2	4	4.5	3-0	3	2	1	1	4	8.3
Rutgers*	16-16		31	4-9	.444	1-2	.500	0-0	.000	2	1	3	4.4	3-0	4	2	Ò	Ó	9	8.4
at Maryland*	17-17		32	6-10	.600	2-2	1.000	5-5	1.000	2	2	4	4.4	2-0	Ó	4	Õ	1	19	9.0
Michigan*	18-18		22	3-8	.375	3-5	.600	2-2	1.000		0	0	4.2	2-0	2	1	2	0	11	9.1
Purdue*	19-19		31	5-8	.625	2-2	1.000	3-3	1.000		4	5	4.2	1-0	3	1	0	2	15	9.4
at Wisconsin*	20-20		29	1-3	.333	0-2	.000	4-5	.800	2	Ó	2	4.1	2-0	ī	1	Õ	1	6	9.3
at Minnesota*	21-21	1/30	30	3-4	.750	0-0	.000	1-1	1.000	1	4	5	4.1	4-0	2	3	ñ	1	7	9.1
Ohio State*	22-22		33	3-11	.273	2-6	.333	1-2	.500	1	2	3	4.1	0-0	3	Õ	1	2	9	9.1
Totals	22-22		614	73-162	.451	14-48	.292	41-56	.732	37	53	90	4.1	50-2	56	37	16	24	201	9.1

NICEA ELIELY career statistics FG-FGA Pct. PF-D Blk Year G-GS Min 3P-3PA Pct. FT-FTA Pct. Off-Def Reb.-Avg. TO Pts-Avg. 107-3.7 2016-17 29-29 81-186 .435 .364 37-59 .627 48-59 70-3 74 70 798 24-66 21 46 223-7.7 2017-18 29-26 90-192 .469 19-50 .380 40-67 .597 42-73 115-4.0 49 239-8.2 761 53-1 63 20 36 87-182 .478 35-80 115-3.8 2018-19 30-30 768 17-51 .333 46-57 .807 70-0 62 66 18 54 237-7.9 .451 14-48 292 41-56 732 37-53 90-4.1 50-2 37 201-9.1 2019-20 22-22 614 73-162 56 16 24

.686

162-265

427-3.9

243-6

241

236

75

160

900-8.2

.344 164-239



- Nebraska Scholar-Athlete Honor Roll (Fall 2018; Spring 2019)
- Tom Osborne Citizenship Team (2019)
- Conference USA Player of the Week (Dec. 26, 2017)
- Conference USA Player of the Week (Jan. 16, 2017)

SENIOR (2019-20)

Kristian Hudson returns to experienced depth and leadership at point guard for the Huskers as a graduate student in 2019-20. In her first year as a graduate student at Nebraska last season, Hudson appeared in seven games with one start before undergoing season-ending foot surgery in mid-December. She was granted a medical redshirt and has had a solid offseason of recovery and practice. She has scored 1,109 points in 109 career

games in her college career.

Hudson opened her fifth collegiate season and second as a Husker with four points, three rebounds and an assist in 10 minutes off the bench in a win over Alabama A&M (Nov. 6).

She matched her season high with four points in a win over Sacred Heart (Nov. 30). She contributed a season-high three assists and a steal in a win over ORU (Dec. 14).

Hudson hit her first three-pointer of the season in the second quarter in NU's win over lowa (Dec. 28). Her shot gave Nebraska a 27-25 lead and sparked a 14-5 Husker surge.

SENIOR (2018-19 - MEDICAL REDSHIRT)

Hudson joined the Nebraska women's basketball team after earning her bachelor's degree from Florida International in just three years. The psychology major not only excelled in the classroom, she also starred on the court for FIU for three seasons.

Hudson appeared in Nebraska's first seven games of 2018-19, including a start in place of an injured Hannah Whitish in a win over USC Upstate (Nov. 11). Hudson had six points, three rebounds and three assists against the Spartans,

KRISTIAN HUDSON

5-5 Senior Guard Birmingham, Alabama (Clay-Chalkville/FIU)

after opening her Husker career with seven points and three assists against Drake (Nov. 7).

Hudson averaged 2.4 points, 1.6 rebounds and 1.1 assists through seven games, before undergoing season-ending foot surgery during Finals Week (Dec. 10-14).

JUNIOR (2017-18, FIU)

Hudson averaged 14.5 points, 4.5 rebounds and 4.7 assists as a junior for the Panthers in 2017-18. She was at her best during the final seven games of her junior season when she averaged 18.3 points, 4.3 rebounds, 6.0 assists and 1.7 steals in 37 minutes per game.

As a junior, Hudson produced 21 double-figure scoring efforts in 29 games, including nine 20-plus scoring efforts.

She recorded season highs with back-to-back 27-point performances while playing the full 40 minutes against North Dakota State (Dec. 20) and Clemson (Dec. 21).

Her performance against Clemson included a career-high-tying 10 rebounds and 10-for-10 free throw shooting. Hudson also notched a double-double with 11 points and a career-highmatching 10 assists at Howard on Dec. 2, 2017.

In her final season at FIU, Hudson shot a career-best .354 from the field, including .340 from three-point range. She also knocked down a career-high .819 at the free throw line.

SOPHOMORE (2016-17, FIU)

As a sophomore, Hudson contributed 12.1 points, 4.6 rebounds and 4.3 assists per game, while improving her field goal percentage to .341 and her three-point field goal percentage to .303. She averaged 36.9 minutes per game, including a remarkable 35-point, eight-rebound, 10-assist effort while playing the full 55 minutes in an 88-87 3OT win over UTEP on Jan. 12, 2017.

Her 35-point, 10-assist outburst against Conference USA-rival UTEP was the first of backto-back double-doubles for Hudson, joining an 11-point, 10-rebound game that included six assists against UTSA on Jan. 14, 2017. Hudson

HUDSON'S CAREER BESTS

Category T	otal	Game
Points	35	UTEP (1/12/17)
Rebounds	10	Clemson (12/21/17)
	10	UTSA (1/14/17)
Assists	10	Three Times, most recent
	10	Howard (12/2/17)
Steals	8	Florida Atlantic (1/7/17)
Blocks	2	UMass-Lowell (12/4/15)
FGA	26	UTSA (2/14/18)
FGM	11	UTEP (1/12/17)
FTA	13	UTEP (1/12/17)
FTM	12	UTEP (1/12/17)
3-PT FGA	9	North Texas (2/8/18)
	9	North Dakota St. (12/20/17)
3-PT FGM	5	Bethune-Cookman (11/13/17)

finished with three 20-point scoring efforts as a sophomore among her 19 double-digit efforts.

FRESHMAN (2015-16, FIU)

As a freshman, she started 29 straight games. She averaged 9.9 points, 3.5 rebounds and 4.0 assists in 35.1 minutes. She shot 30.5 percent, including 23.6 percent from three-point.

Hudson scored in double figures 16 times, including the first 20-point game of her career with 20 points and seven rebounds in a loss at Miami (Dec. 22, 2015). She had her first of five career double-doubles with 12 points and 10 assists against Western Kentucky (Jan. 7, 2016).

PERSONAL

Kristian is the daughter of Juanita Chamblin and Carlos Hudson Sr. She has an older brother, Carlos Jr. She was a psychology major at FIU and earned her bachelor's degree in just three academic years in the summer of 2018. She is working toward her master's degree in applied science at Nebraska. She earned spots on the Nebraska Scholar-Athlete Honor Roll in both semesters of 2018-19. She was a member of the 2019 Tom Osborne Citizenship Team.

I Dahausala I

2019-20 GAME-BY-GAME STATISTICS

				Tota	3-Pts.						ounds	5								
Opponent	G-GS	Date	Min	FG-FGA	Pct.	3FG-FGA	Pct.	FT-FTA		Off	Def	Tot	Ávg	.PF-FO	Α	TO	Blk	Stl	Pts	Avg.
Alabama A&M	1-0	11/6	10	2-3	.667	0-0	.000	0-0	.000	0	3	3	3.0	0-0	1	1	0	0	4	4.0
at Missouri	2-0	11/10	1	0-0	.000	0-0	.000	0-0	.000	0	0	0	1.5	1-0	0	0	0	0	0	2.0
Morgan State	3-0	11/14	6	0-1	.000	0-1	.000	1-2	.500	0	0	0	1.0	1-0	0	2	0	2	1	1.7
SIUE	4-0	11/17	11	1-5	.200	0-4	.000	0-0	.000	0	1	1	1.0	0-0	0	0	0	0	2	1.8
Southern	5-0	11/20	16	1-4	.250	0-1	.000	0-0	.000	0	2	2	1.2	0-0	1	0	0	0	2	1.8
Creighton		11/24	Did N	lot Play																
vs. USC	6-0	11/29	1	0-0	.000	0-0	.000	0-0	.000	0	0	0	1.0	0-0	0	0	0	0	0	1.5
vs. Sacred Heart	7-0	11/30	9	1-2	.500	0-0	.000	2-2	1.000	1	1	2	1.1	2-0	0	0	0	1	4	1.9
Duke		12/4	Did N	lot Play																
Oral Roberts	8-0	12/14	8	0-1	.000	0-0	.000	0-0	.000	0	0	0	1.0	0-0	3	0	0	1	0	1.6
Manhattan	9-0	12/22	8	0-1	.000	0-0	.000	0-0	.000	1	1	2	1.1	0-0	1	0	0	0	0	1.4
lowa*	10-0	12/28	2	1-1	1.000	1-1	1.000	0-0	.000	0	0	0	1.0	0-0	0	0	0	0	3	1.6
at Michigan State*		12/31		lot Play																
Minnesota*		1/4	Did N	lot Play																
Wisconsin*	11-0	1/9	5	0-0	.000	0-0	.000	0-0	.000	0	0	0	0.9	0-0	1	0	0	0	0	1.5
at Rutgers*		1/12	Did N	lot Play																
at Maryland*	12-0	1/16	3	0-1	.000	0-0	.000	0-0	.000	0	0	0	0.8	0-0	0	1	0	0	0	1.3
Michigan*		1/19		lot Play																
Purdue*		1/22		lot Play																
at Wisconsin*		1/25	Did N	lot Play																
at Minnesota*	13-0	1/30	2	0-0	.000	0-0	.000	0-0	.000	0	0	0	8.0	0-0	0	1	0	0	0	1.2
Ohio State*		2/2	Did N	lot Play																
Totals	13-0		82	6-19	.316	1-7	.143	3-4	.750	2	8	10	8.0	4-0	7	5	0	4	16	1.2

KRISTIAN HUDSON career statistics

Year	G-GS	Min	FG-FGA	Pct.	3P-3PA	Pct.	FT-FTA	Pct.	Off-Def	RebAvg.	PF-D	Α	TO	Blk	ST	Pts-Avg.
2015-16	31-29	1,088	109-357	.305	26-110	.236	62-79	.785	19-90	109-3.5	85-4	124	141	4	29	306-9.9
2016-17	29-29	1,069	119-349	.341	23-76	.303	89-119	.748	14-119	133-4.6	63-1	124	133	5	48	350-12.1
2017-18	29-29	1,063	146-413	.354	51-150	.340	77-94	.819	12-118	130-4.5	64-0	135	116	2	30	420-14.5
2018-19	7-1	101	6-26	.231	2-7	.286	3-7	.429	3-8	11-1.6	6-0	8	10	0	3	17-2.4
2019-20	13-0	82	6-19	.316	1-7	.143	3-4	.750	2-8	10-0.8	4-0	7	5	0	4	16-1.2
Career	109-88	3,401	386-1164	.332	103-351	.293	234-303	.772	50-343	393-3.7	222-5	398	405	11	114	1109-10.2



- Miami Thanksgiving Classic All-Tournament (2018)
- Nebraska Lifter of the Year (2019)
- Nebraska Scholar-Athlete Honor Roll Fall (2018)
- Tom Osborne Citizenship Team (2019)
- No. 55 Player in the Nation (Blue Star, 2018)
- No. 66 Player in the Nation (Prospects Nation, 2018)
- No. 68 Player in the Nation (ESPN, 2018)
- No. 9 Forward in the Nation (ESPN, 2018)
- Iowa Class 2A Player of the Year (IBCA, 2017)
- Captain of Iowa Class 2A All-Tournament Team (2017)
- First-Team Iowa Class 2A All-State (Coaches, 2016, 2017, 2018)
- Iowa Elite All-State Volleyball (All Classes, 1 of 9, 2017)
- First-Team Iowa Class 2A All-State Volleyball (2016, 2017)
- Iowa Class 2A All-Tournament Volleyball Team (2015, 2016, 2017)

SOPHOMORE (2019-20)

Ashtyn Veerbeek (pronounced VER-beek) is making a greater impact on Nebraska's lineup as a sophomore in 2019-20.

The 6-2 forward from Sioux Center, Iowa, is making strong contributions as a starter this season, averaging 7.9 points, 4.9 rebounds, and 1.1 assists per game.

She has scored in double figures eight times, including a season-high 14 points on a perfect shooting night in a win over Duke (Dec. 4). She set a career best with four threes while matching her season high with 14 points at Rutgers (Jan. 12). Veerbeek had 13 points against Purdue (Jan. 22) and added 11 on 3-of-5 three-point shooting in a win at Wisconsin (Jan. 25).

She opened the season by making her first career start in a win over Alabama A&M (Nov. 6). She scored NU's first points of the season on a three and finished with 10 points and six boards.

Veerbeek had 13 points and six rebounds in a win over Morgan State (Nov. 14), before putting up 10 points, six rebounds and a career-hightying two steals in a win over SIUE (Nov. 17).

She added 12 points and eight rebounds while going 2-for-2 from three-point range in a

ASHTYN VEERBEEK career statistics

ASHTYN VEERBEEK

6-2 Sophomore Forward Sioux Center, Iowa (Western Christian)

win over Southern (Nov. 20). She had a season-high 10 rebounds in a win over USC (Nov. 29).

Veerbeek had nine points, five rebounds and three assists in a win at Missouri (Nov. 10). She had seven points, seven rebounds and a careerigh four assists in a win over ORU (Dec. 14). She sprained an ankle in the second half against ORU and did not play against Manhattan (Dec. 22).

FRESHMAN (2018-19)

Veerbeek was a valuable contributor off the bench for the Huskers throughout her freshman season. She averaged 6.9 points while ranking second among the Huskers with 5.5 rebounds and 0.9 blocks per game. She came off the bench in all 30 contests.

Veerbeek scored in double figures seven times on the year, including a career-high 19 points to go along with eight rebounds in 22 minutes in a win at Illinois (Jan. 17).

She produced 14 points four times, including a double-double with 14 rebounds in a win over San Jose State (Dec. 8). She added 14 points and nine rebounds in 22 minutes in a win at Purdue (Jan. 31). She also had 14 points in a win over Denver (Dec. 15) and at Arkansas (Dec. 18).

Veerbeek had 13 points and nine rebounds in a win over Radford (Nov. 25) to earn a spot on the Miami Thanksgiving Classic All-Tournament Team. She contributed 10 points and six rebounds against No. 12 Iowa (Feb. 25).

Veerbeek finished the season with a trio of double-figure rebound games including 11 boards, seven points and a career-high three blocks in a win over Kansas (Dec. 5). She also had 10 rebounds to go along with eight points in a road win at Penn State (March 2).

BEFORE NEBRASKA

Veerbeek, who was a two-time first-team lowa Class 2A all-stater in 2017 and 2018, comes to Nebraska from the same high school that produced Husker volleyball All-American and U.S. Olympian Nancy Metcalf Meendering.

Veerbeek put the finishing touches on an outstanding high school career by being named first-team all-state in both basketball and volleyball for the second straight year. On the

VEERBEEK'S CAREER BESTS

Category	Total	Game
Points	19	Illinois (1/17/19)
Rebounds	14	San Jose State (12/8/18)
Assists	4	Oral Roberts (12/14/19)
Steals	2	Three Times, most recent
	2	Purdue (1/22/20)
Blocks	3	Three Times, most recent
	3	Northwestern (1/24/19)
FGA	13	San Jose State (12/8/18)
FGM	7	Purdue (1/31/19)
FTA	9	Illinois (1/17/19)
FTM	8	Denver (12/15/18)
3-PT FGA	7	Rutgers (1/12/20)
3-PT FGM	4	Rutgers (1/12/20)

basketball court, Veerbeek broke the Western Christian single-season scoring record for the second straight year with 619 points, after scoring 592 points as a junior.

Her point total as a senior ranked third among all players in the state of Iowa, while her 346 rebounds led the state. She added 86 blocks to rank eighth across all classes in Iowa.

Veerbeek averaged 25.8 points and 14.4 rebounds as a senior. She finished her career with 1,871 points, 1,041 rebounds, 227 blocks, 203 assists and 99 steals. After earning Class 2A all-state honors as a senior, she was named one of the 50 greatest lowa high school girls players of all time by the Des Moines Register.

PERSONAL

The daughter of Ron and Tammi Veerbeek, Ashtyn was born on Feb. 15, 2000. She has two younger brothers, Trey and Chase. She is majoring in marketing and earned a spot on the Nebraska Scholar-Athlete Honor Roll in the fall of 2018. She was also a member of the 2019 Tom Osborne Citizenship Team.

Ashtyn's mother, Tammi, is the head volleyball coach at Western Christian, a powerhouse that has advanced to 18 consecutive state semifinal appearances. Tammi has coached Western Christian to 11 state volleyball titles - matching the lowa high school state tournament record.

| Creighton | Coll Palester | |---3-Pts.---| 3FG-FGA Pct Stl Pts Avg. 0 10 10.0 1 9 9.5 1 13 10.7 2 10 10.5 0 12 10.8 0 10 10 Off Def Tot Avg. PF-FO Min FG-F(16 2-4 29 2-4 21 5-10 26 3-7 21 4-6 19 4-9 20 2-4 15 1-3 22 5-5 21 3-8 Did Not Play 24 2-6 Pct. FT-F .500 5-7 .000 5-7 .000 3-4 .500 2-2 1.000 2-3 .000 1-1 .000 2-2 1.000 1-2 .000 1-2 6.0 2-0 5.5 4-0 5.7 1-0 5.8 2-0 6.2 0-0 6.2 2-0 6.7 3-0 6.5 2-0 6.3 1-0 6.0 5.5 5.7 5.8 .714 .714 10 9 13 10 12 9 5 4 14 7 1-2 0-2 0-1 2-4 2-2 0-2 0-1 0-0 3-3 0-2 6345658444 0 2 2 1 0 1 2 0 0 0 1 0 1 1.000 1 6 8 6 10 .667 2 1.000 1 10.8 10.5 9.7 9.0 500 5 5 7 1.000 Oral Roberts 10-10 12/14 375 .333 .333 .500 .500 Manhattan 12/22 11-11 12/2 12-12 12/3 13-13 1/4 14-14 1/9 12/28 0-0 0-2 1-2 1-3 4-7 1-2 0-1 0-3 3-5 0-0 2-0 2-0 1-0 4-0 0 5 24 21 23 21 33 22 22 23 21 19 2-6 3-9 2-4 3-6 5-8 3-7 0-2 4-9 .000 .500 .333 .571 .500 .000 .000 1-2 0-0 0-0 0-0 1-2 0-0 5-6 2-2 0-0 .500 .000 .000 .000 .000 .500 .000 .833 1.000 6.0 5.8 5.5 5.4 5.2 5.1 4.9 4.9 at Michigan State 12/31 8.7 6 5 7 Minnesota* Wisconsin* 0 0 0 0 0 0 1 14-14 1/9 15-15 1/12 16-16 1/16 17-17 1/19 18-18 1/22 19-19 1/25 at Rutgers* at Maryland* .625 .429 .000 .444 .500 .333 5-1 2-0 0-0 2-0 3-0 1-0 14 8 0 13 11 2 0 8.7 8.6 8.1 8.4 8.5 Michigan* Purdue* 2 4 2 0 2 0 0 1 0 2 3-6 1-3 0 at Wisconsin* at Minnesota* 20-20 1/30 Ohio State* Totals 21-21 2/2 21-21 .000 0-1 18-45 .000 1.000 3-0 23 .756 22 80 102 4.9 12 166

Year G-GS Min FG-FGA Pct. 3P-3PA Pct. FT-FTA Pct. Off-Def Reb.-Avg. PF-D Α TO Blk ST Pts-Avg. 2018-19 30-0 501 74-180 .411 11-39 .282 47-60 .783 41-123 164-5.5 86-3 18 42 27 9 206-6.9 2019-20 21-21 456 57-125 .456 18-45 .400 34-45 .756 22-80 102-4.9 44-1 23 31 9 166-7.9 957 131-305 .430 81-105 63-203 36 51-21 29-84 .345 .771 266-5.2 130-4 41 73 21 372-7.3 Career



- Big Ten Distinguished Scholar (2018, 2019)
- Academic All-Big Ten (2018, 2019)
- Nebraska Scholar-Athlete Honor Roll (Fall 2016, 2017; Spring 2017, 2018, 2019)
- Sam Foltz Hero 27 Leadership Award (2019)
- Tom Osborne Citizenship Team (2017, 2018, 2019)
- No. 51 Wing in the Nation (ESPN, 2015)
- Kansas Player of the Year (USA Today HS Sports, 2016)
- Kansas Class 4A Player of the Year (2016)
 First-Team Kansas Class 4A All-State (KBCA, 2016)
- Ark Valley-Chisholm Trail League MVP (2016)

SENIOR (2019-20)

A strong, hard-working post player who has given Nebraska consistent depth throughout her career, Grace Mitchell is providing leadership on and off the court as a senior.

The 6-2 forward from Wellington, Kan., has played in 99 career games and is a two-time Big Ten Distinguished Scholar. The two-time academic All-Big Ten choice also earned a prestigious Sam Foltz Hero 27 Leadership Award as one of Nebraska's most committed studentathletes to community involvement.

Mitchell produced season highs of nine points, five rebounds, one assist and one steal in a win over Southern (Nov. 20). She also knocked down a career-high two threes against the Jaguars.

Mitchell added five points, including a threepointer in a win over Morgan State (Nov. 14). She added five points and four rebounds while matching her season high with 14 minutes in a win over Manhattan (Dec. 22). She contributed four points and three rebounds in 10 minutes in a win at Missouri (Nov. 10). Mitchell started the overtime and scored NU's first points of the extra period in a 90-85 win in Columbia.

She opened the season by playing 14 minutes off the bench in Nebraska's win over Alabama A&M (Nov. 6). She started NU's exhibition win over Rogers State (Nov. 2).

Mitchell did not play in Nebraska's win over ORU (Dec. 14) because of a shoulder injury.

GRACE MITCHELL

6-2 Senior Forward Wellington, Kansas (Wellington)

JUNIOR (2018-19)

Mitchell appeared in 26 games as a junior in 2018-19, while continuing to give Nebraska an explosive, powerful athlete in the paint.

Mitchell had a strong effort off the bench against USC Upstate when she scored six points and grabbed a career-high-matching six

She averaged 1.0 points and 1.0 boards per contest. She missed Nebraska's first two Big Ten games against Michigan and at Ohio State with a nagging foot injury, but returned off the bench at No. 19 lowa.

SOPHOMORE (2017-18)

Mitchell was a regular contributor off the bench for the Huskers in 2017-18. The 6-2 forward appeared in 29 games with two starts while averaging 2.0 points and 1.7 rebounds.

Mitchell produced the best effort of her career with 10 points in a win over UMKC (Nov. 14). She added nine points and five rebounds in 16 minutes off the bench in a win at San Jose State (Dec. 17).

She had four points and a career-high six rebounds to help the Huskers notch a win over Arkansas (Nov. 16). She added the first start of her career in place of an injured Maddie Simon against Creighton (Nov. 19). Mitchell managed seven points and five rebounds in 20 minutes against the Jays.

Mitchell made her second start in place of Simon in a win over Coastal Carolina (Nov. 24).

She continued to contribute in Big Ten play with four points in a win at Illinois (Jan. 10), four more against No. 23 Michigan (Jan. 13) and four points in just five minutes in a win over Purdue (Jan. 24). Mitchell's four points against the Boilermakers came on back-to-back baskets to close the first quarter to give Nebraska a 12-11 lead at the end of the period.

Mitchell had four points and four rebounds in a win over Arkansas Pine Bluff (Dec. 2).

She closed her season by pulling down one rebound in six minutes of action off the bench

MITCHELL'S CAREER BESTS

Game Category Total UMKC (11/14/17) **Points** 10 Rebounds 6 USC Upstate (11/11/18) Arkansas (11/16/17) 6 Michigan State (1/7/17) Assists Three Times, most recent Steals Kansas (12/5/18) **Blocks** Eight Times, most recent lowa (12/28/19) **FGA** San Jose State (12/17/17) 10 **FGM** UMKC (11/14/17) San Jose State (12/17/17) FTA 5 FTM San Jose State (12/17/17) 3-PT FGA Southern (11/20/19) 3-PT FGM 2 Southern (11/20/19)

against Arizona State (March 17) in the 2018 NCAA Tournament in Austin, Texas.

FRESHMAN (2016-17)

Mitchell averaged 1.8 points and 1.7 rebounds in 10.7 minutes per game. Mitchell hit 41.2 percent (21-51) of her shots from the field, including 40 percent (4-10) of her threes. She also knocked down 5-of-8 free throws.

PERSONAL

The daughter of Jud Mitchell and Cathy Mitchell, Grace was born April 2, 1998, in Wichita, Kan. Grace has two older sisters, Sarah Jeanne (27), and Elizabeth (24). Grace is a nutrition and health sciences major.

She is a two-time Big Ten Distinguished Scholar and academic All-Big Ten selection (2018, 2019). She is also a six-time Nebraska Scholar-Athlete Honor Roll choice. A 2019 Sam Foltz Hero 27 Leadership Award winner, she is a three-time member of the Tom Osborne Citizenship Team.

She is a member of the Fellowship of Christian Athletes. Grace chose Nebraska over 12 other Division I scholarship offers.

2019-20 GAME-BY-GAME STATISTICS |---3-Pts. **3FG-FGA** Pct. 0-1 .000 0-1 .000 Opponent Alabama A&M at Missouri **FG-FGA Pct.** 0-2 .000 G-GS Date FT-FTA Pct Off Def Tot Avg. PF-FO A Blk Stl Pts 0-0 0-1 .000 0-0 1-0 0 1-0 2-0 11/6 11/10 0-1 0-1 0 10 2.0 .667 2.0 1.000 0-1 1.000 0-2 .000 0-0 .667 1-4 .000 0-0 .000 0-0 1.3 0-0 1.3 1-0 2.0 2-0 1.8 1-0 1.7 1-0 1.6 2-0 10 8 14 Morgan State SIUE 3-0 4-0 11/14 11/17 2-3 0-2 3-5 0-3 0-3 0-0 .667 .000 0 0 0 0 1 0 0 1 5 0 9 3.0 1-1 0-0 2-3 0-1 0-2 0-0 2.3 3.6 3.0 .000 .000 .000 Southern 5-0 11/20 11/24 250 Creighton vs. USC vs. Sacred Heart .000 0 0 002 11/29 11/30 .000 Duke Oral Roberts 9-0 12/4 0-1 .000 0-0 .000 0-0 .000 0 0 0 1.4 2-0 0 0 0 0 22 Did Not Play 14 2-4 Injury .500 10-0 1-1 1 000 0-0 000 17 0 2.5 Manhattan 12/22 3 4 1-0 2 0 0 0-0 .000 0-0 .000 0-0 1-0 0-0 0 12/28 0 1 1.6 1.5 0 0 0 0 0 at Michigan State* 12-0 0-0 .000 .000 Did Not Play Minnesota* 0 Wisconsin* 13-0 1/9 0-0 .000 0-0 .000 0-0 .000 0 0 0 1.4 0-0 0 0 0 0 1.9 Did Not Play 2 0-0 at Rutgers* Michigan* 14-0 1/19 .000 0-0 .000 0-0 000 1 0 0 0 0 0 1 1.4 0-0 1 1.8 Purdue* Did Not Play 5 0-0 15-0 .000 0-0 .000 0-0 .000 0 0 0 1.3 1-0 0 0 0 0 0 1.7 at Wisconsin* Ddd Not Play at Minnesota* 1/30 Ohio State* Did Not Play - Injury 9-26 .346 4-10 .400 3-9 .333 7 12 19 1.3 13-0 2 5 4 25 Totals

GRACE MITCHELL career statistics Pct. Pct. Off-Def Reb.-Avg. Year G-GS Min FG-FGA 3P-3PA Pct. FT-FTA PF-D Α TO Blk ST Pts-Avg. 22-28 7 2016-17 29-0 311 21-51 .412 4-10 .400 5-8 .625 50-1.7 33-0 23 2 7 51-1.8 29-2 .385 7-18 .389 25-1 7 2017-18 247 25-65 1-10 .100 28-22 50-1.7 7 18 2 58-2.0 151 0 - 3.000 .357 11-15 9 5 2018-19 26-0 10-24 417 5-14 26-1026-0 3 3 25-1.03-9 333 2019-20 15-0124 9-26 346 4-10 .400 7-12 19-1.3 13-0 25-1.7 55 Career 99-2 833 65-166 .392 9-33 .273 20-49 .408 68-77 145-1.5 97-1 19 8 23 159-1.6



- Lisa Leslie Award Candidate (2018-19, 2019-20)
- Big Ten All-Defensive Team (2018)
- Big Ten All-Freshman Team (2018)
- Big Ten Weekly Honor Roll (Jan. 6, 2020)
- Four-Time Big Ten Freshman of the Week (Nov. 13, Dec. 4, Dec. 11, Dec. 26, 2017) • Nebraska Career Block Record (249, present)
- Nebraska Season Block Record (100, 2018)
- Nebraska Junior Block Record (70, 2020)
- Nebraska Sophomore Block Record (79, 2019) Nebraska Game Block Record (11 vs. FAU, Dec. 19, 2017)
- First Points-Rebounds-Blocks Triple-Double in School History - vs. FAU, Dec. 19, 2017
- (22 points, 14 rebounds, 11 blocks) • Big Ten Distinguished Scholar (2019)
- Academic All-Big Ten (2019)
- Nebraska Scholar-Athlete Honor Roll (Fall 2017, 2018; Spring 2018, 2019)
- Tom Osborne Citizenship Team (2018, 2019)
- No. 82 Player in the Nation (ESPN, 2016)
- No. 10 Post in the Nation (ESPN, 2016)

JUNIOR (2019-20)

The greatest shot-blocker in Nebraska history, Kate Cain owns a school record 249 career blocks. The 6-5 center from Middletown, N.Y., ranks among NCAA leaders with 3.2 blocks per game, while adding 9.2 points and a teambest 7.6 rebounds in 2019-20.

She owns four double-doubles this season, including season highs of 19 points and 15 rebounds to go with six blocks in a win over No. 24 Minnesota (Jan. 4). It followed 10 points and 14 rebounds at Michigan State (Dec. 31), after she opened Big Ten play with 16 points and 12 rebounds in the win over Iowa (Dec. 28). She added 14 points, 13 rebounds and eight blocks against Ohio State (Feb. 2). She owns 11 career double-doubles.

Cain had 15 points, eight rebounds and four blocks against ORU (Dec. 14), and added 13 points and eight boards vs. Manhattan (Dec. 22).

Cain had 18 points, seven rebounds and three blocks vs. Creighton (Nov. 24). She added 13 points, six boards and four blocks in a win over Morgan State (Nov. 14). In NU's win over Duke (Dec. 4), she had 12 points, five rebounds, five blocks and two steals.

KATE CAIN

6-5 Junior Center Middletown, New York (Pine Bush)

She opened the South Point Shootout with 10 points, five rebounds and her 200th career block in a win over USC (Nov. 29). She had eight blocks along with 10 points and seven boards in NU's win over Alabama A&M (Nov. 6).

SOPHOMORE (2018-19)

Cain set the Husker sophomore record with 79 blocks, while ranking second in the Big Ten and 13th nationally with 2.6 blocks per game.

Cain, who joined Nicea Eliely as the only Huskers to start all 30 games, averaged 7.5 points, 5.9 rebounds and 1.2 assists in 23 minutes per game. Over the final eight games, Cain averaged 8.6 points while hitting 61 percent (30-49) of her shots from the field and 71.4 percent (10-14) of her free throws.

She had 16 points and a season-high 17 rebounds in a win over San Jose State (Dec. 8). She added 16 points against USC Upstate (Nov. 11) and notched a double-double with 10 points, 10 boards and four blocks at Washington State (Nov. 16). She had a season-high seven blocks in a win over No. 24 Michigan State (Feb. 17).

FRESHMAN (2017-18)

Cain earned spots on the Big Ten All-Defensive and Big Ten All-Freshman teams by averaging 9.9 points and team bests of 7.0 rebounds and 3.1 blocks in 2017-18. She led the Big Ten and ranked among the top eight players nationally with a school-record 100 blocks on the season to help the Huskers lead the Big Ten in both field goal percentage defense and three-point field goal percentage defense.

She started NU's last 31 games while playing in all 32 contests in 2017-18. The four-time Big Ten Freshman of the Week produced 22 points, 14 rebounds and a school-record 11 blocks for the first points-rebounds-blocks triple-double in Husker history against Florida Atlantic (Dec. 19).

Cain had six games with five or more blocks, including the top three single-game totals by a freshman in Husker history.

She had five double-doubles, including 14

CAIN'S CAREER BESTS

Category T	otal	Game
Points	22	Florida Atlantic (12/19/17)
Rebounds	20	Penn State (2/22/18)
Assists	3	Seven Times, most recent
	3	Morgan State (11/14/19)
Steals	2	Nine Times, most recent
	2	Wisconsin (1/25/20)
Blocks	11	Florida Atlantic (12/19/17)
FGA	16	Florida Atlantic (12/19/17)
FGM	10	Florida Atlantic (12/19/17)
FTA	8	Maryland (2/14/19)
FTM	5	Morgan State (11/14/19)
	5	Maryland (2/14/19)
3-PT FGA	1	Sacred Heart (11/30/19)
3-PT FGM	0	None

points and 20 rebounds in a win over Penn State (Feb. 22). Her 20 rebounds tied for sixth-best in Husker history, helping NU post a plus-29 rebound margin against Penn State - the largest against a conference foe in Husker history.

Cain had double-doubles against Drake (19 pts., 14 reb.), Arkansas Pine-Bluff (16 pts., 11 reb.) and Arkansas (12 pts., 10 reb.).

The daughter of Tim and Alison Cain, Katherine (Kate) was born May 18, 1999. Kate's father graduated as the all-time leading scorer (1,872 points) at Manhattan College. He was two-time honorable-mention All-American by The Sporting News. Kate's mother, Alison (Martinsky), had 1,071 points, 734 rebounds and 268 blocks at Fairfield.

Kate's older brother, John, is a 6-10 lefthanded pitcher in the Los Angeles Angels organization. He signed a free agent contract in June of 2019 and played with the Burlington Bees and AZL Angels during the summer.

Kate also has a younger brother, Chris.

Kate, a management major, was a Big Ten Distinguished Scholar and an academic All-Big Ten selection in 2019.

7.4 3-0 7.3 2-0

2019-20 GAME-BY-GAME STATISTICS																				
				Tota		3-Pts				I-	-Reb	ound	s							
Opponent	G-GS	Date	Min	FG-FGA	Pct.	3FG-FGA		FT-FTA	Pct.	OH				. PF-F	ОА	TO	Blk	St	Pts	Avg.
Alabama A&M	1-1	11/6	21	4-6	.667	0-0	.000	2-2	1.000	2	5	7	7.0	1-0	0	0	8	0	10	10.0
at Missouri	2-2	11/10	22	1-8	.125	0-0	.000	0-0	.000	1	5	6	6.5	1-0	1	2	2	0	2	6.0
Morgan State	3-3	11/14	22	4-6	.667	0-0	.000	5-6	.833	2	3	5	6.0	2-0	3	4	4	1	13	8.3
SIUE	4-4	11/17	23	3-6	.500	0-0	.000	0-0	.000	3	2	5	5.8	3-0	1	3	1	0	6	7.8
Southern	5-5	11/20	17	2-3	.667	0-0	.000	0-0	.000	1	4	5	5.6	1-0	0	0	2	1	4	7.0
Creighton	6-6	11/24	28	9-15	.600	0-0	.000	0-4	.000	1	6	7	5.8	3-0	0	2	3	0	18	8.8
vs. USC	7-7	11/29	28	5-9	.556	0-0	.000	0-0	.000	1	4	5	5.7	2-0	1	0	1	1	10	9.0
vs. Sacred Heart	8-8	11/30	27	4-7	.571	0-1	.000	0-0	.000	3	4	7	5.9	1-0	2	1	2	1	8	8.9
Duke	9-9	12/4	29	6-11	.545	0-0	.000	0-0	.000	3	2	5	5.8	3-0	0	3	5	2	12	9.2
Oral Roberts	10-10	12/14	30	7-9	.778	0-0	.000	1-1	1.000	Ĭ.	7	8	6.0	2-0	ī	2	4	0	15	9.8
Manhattan	11-11		23	6-11	.545	0-0	.000	1-2	.500	1	7	8	6.2	1-0	Ó	0	1	Õ	13	10.1
lowa*	12-12	12/28	31	6-11	.545	0-0	.000	4-6	.667	3	9	12	6.7	4-0	1	2	1	2	16	10.6
at Michigan State*		12/31	34	5-7	.714	0-0	.000	0-0	.000	3	11	14	7.2	3-0	Ó	0	4	Ō	10	10.5
Minnesota*	14-14		34	9-13	.692	0-0	.000	1-2	.500	4	11	15	7.8	1-0	1	Õ	6	Õ	19	11.1
Wisconsin*	15-15		20	3-7	.429	0-0	.000	0-0	.000	'n	7	7	7.7	4-0	Ó	ñ	2	Ô	6	10.8
at Rutgers*	16-16		26	0-5	.000	0-0	.000	0-0	.000	Õ	7	7	7.7	1-0	Õ	3	1	Õ	Õ	10.1
at Maryland*	17-17		32	0-1	.000	0-0	.000	0-0	.000	1	7	Ŕ	7.7	3-0	3	1	Ò	Õ	Õ	9.5
Michigan*	18-18		30	3-6	.500	0-0	.000	2-2		Ò	6	6	7.6	4-0	Õ	'n	ž	ñ	8	9.4
Purdue*	19-19		23	2-5	400	0-0	000	0-0	000	ñ	2	2	7.3	3-0	ñ	1	3	ñ	4	9.7

1.000 4 1.000 2

KATE CAIN career statistics G-GS FG-FGA Pct. 3P-3PA FT-FTA Off-Def Reb.-Avg. PF-D TO Blk Year Min Pct. Pct. ST Pts-Avg. Α 2017-18 32-31 831 146-258 .566 0-0 .000 24-56 .429 58-165 223-7.0 95-3 33 40 100 19 316-9.9 2018-19 30-30 687 105-200 .525 0-0 .000 16-27 .593 43-135 178-5.9 82-3 35 40 79 15 226-7.5 <u> 203-9.2</u> 2019-20 22-22 603 90-170 .529 .000 23-32 .719 38-129 167-7.6 51-0 70 0 - 115 34 11 84-83 2,121 341-628 .543 0 - 1.000 63-115 .548 139-429 568-6.8 228-6 83 114 249 745-8.9 Career

34 32

20-20 1/25

at Wisconsin*

at Minnesota* Ohio State* Totals



- Big Ten Weekly Honor Roll (Dec. 23, 2019)
- Big Ten Weekly Honor Roll (Feb. 11, 2019)
- Big Ten Freshman of the Week (Jan. 7, 2019)
- Nebraska Scholar-Athlete Honor Roll (Fall 2018)
- Tom Osborne Citizenship Team (2019)
- No. 21 Forward in the Nation (ESPN, 2017)
- IBCA Supreme 15 Underclass All-State (2017)
- Indiana Class 4A All-State (2nd Team, 2016)
- Indiana Class 4A All-State (HM, 2015)
- IBCA State Player of the Week (Nov. 6, 2017)

SOPHOMORE (2019-20)

Leigha Brown (pronounced LEE-uh) is the most productive Sixth Player in the Big Ten, averaging 13.5 points, 3.5 rebounds and 1.8 assists off the bench as a sophomore.

The 6-1 wing from Auburn, Ind., has been Nebraska's most consistent offensive threat through the first 22 games in 2019-20. She has produced double figures 17 times.

Brown erupted for a season-high 25 points and tied a career high with four threes in a win over Manhattan (Dec. 22). She pitched in five rebounds and four assists against the Jaspers.

She had 24 points and five rebounds in a 90-85 OT win at Missouri (Nov. 10). She scored 18 after halftime, including four in OT to help NU seal their first road win over an SEC school since the 2013 NCAA Tournament.

Brown led NU with 20 points, including eight in the fourth quarter, to help rally the Huskers from a 10-point deficit to a road win at Wisconsin (Jan. 25). She pumped in 19 points at No. 20 Maryland (Jan. 16). She had 16 points and a career-high-tying five assists in a win over Morgan State (Nov. 14). She had 16 more in a win over Southern (Nov. 20) before getting 16 in a win over USC (Nov. 29).

Brown had 15 points in wins over Wisconsin (Jan. 9) and ORU (Dec. 14), and 15 more at Minnesota (Jan. 30). She had 14 against Creighton (Nov. 24) and 12 against SIUE (Nov. 17). She opened with 10 points and a career-high seven rebounds against Alabama A&M (Nov. 6).

Brown scored 10 each in Big Ten wins over lowa (Dec. 28) and Michigan (Jan. 12), while also getting 10 against Michigan State (Dec. 31) and Purdue (Jan. 22).

LEIGHA BROWN

6-1 Sophomore Guard/Forward Auburn, Indiana (DeKalb)

32

FRESHMAN (2018-19)

Brown worked her way into Nebraska's lineup for the final six games of her freshman season.

An explosive scorer, Brown put up Nebraska's top scoring night of the year with 30 points in 25 minutes off the bench in a win over Purdue (Feb. 10) to earn a spot on the Big Ten Weekly Honor Roll. She started NU's next six games, with the first starts coming in place of an ill Taylor Kissinger against No. 7 Maryland (Feb. 14) and No. 24 Michigan State (Feb. 17).

For the season, Brown averaged 9.6 points, 2.6 rebounds and 1.5 assists, including 10.2 points, 3.0 rebounds and 1.6 assists in Big Ten play. She had 11 double-digit scoring efforts, including eight in Big Ten play.

In her 30-point performance against Purdue, she scored 22 in the second half. She set career highs with four threes and 10 free throws made while tying a career high with two steals. She tied a career best with four threes in a win over No. 24 Michigan State. She finished with 14 points.

Brown added 20 points while matching a career best with two steals at No. 19 lowa (Jan. 3). She was named the Big Ten Freshman of the Week (Jan. 7), for her performance against lowa and a 19-point effort to go along with four rebounds, three assists and a steal in a Big Ten road win at Ohio State (Dec. 31).

Brown opened Big Ten play with 11 points and five rebounds in a win over Michigan (Dec. 28). She had 18 points and a career-high six rebounds against Rutgers (Jan. 13), before adding 10 points in a win at Illinois (Jan. 17).

In her first six Big Ten games, Brown averaged 13.7 points and 3.5 rebounds in 20.2 minutes. She had 18 points on 8-of-11 shooting in a win over San Jose State (Dec. 8). She added 17 points and career highs of five assists and two steals in a win over Denver (Dec. 15). She scored 13 points in a win over Radford (Nov. 25).

BEFORE NEBRASKA

Brown averaged 28.0 points, 11.5 rebounds, 5.0 assists, 1.7 steals and 1.4 blocks as a senior at DeKalb High School in 2017-18. She

BROWN'S CAREER BESTS

Category Total Game Purdue (2/10/19) Points 30 Rebounds Alabama A&M (11/6/19) Morgan State (11/14/19) Assists Denver (12/15/18) Steals Five Times, most recent Duke (12/4/19) **Blocks** Four Times, most recent Sacred Heart (11/30/19) **FGA** 15 Manhattan (12/22/19) 15 Missouri (11/10/19) **FGM** 9 Manhattan (12/22/19) FTA Purdue (2/10/19) Ohio State (12/31/18) 12 FTM 10 Purdue (2/10/19) 3-PT FGA 6 SIUE (11/17/19) Purdue (2/10/19) 6 3-PT FGM 4 Three Times, most recent Manhattan (12/22/19)

averaged 22.9 points, 10.8 rebounds, 2.9 assists and 1.2 blocks for Coach Brett Eltzroth on her way to 2017 IBCA Supreme 15 Underclass All-State honors as a junior. She earned second-team Class 4A all-state honors after averaging 17.9 points, 8.4 rebounds and 3.3 assists as a sophomore in 2015-16.

Brown closed her high school career with 1,798 points, 810 rebounds, 325 assists, 161 steals and 86 blocked shots. In the first game of her senior season, Brown had a triple-double (34 points, 20 rebounds 10 assists). Her second game, she erupted for a career-high 53 points to go along with 24 rebounds in a win over Lakeland High School (Nov. 3, 2018).

PERSONAL

The daughter of Jenese Brown and Nate Brown, Leigha was born July 14, 2000 in Auburn, Ind. She has a younger sister, Jayla. Leigha is a management major and earned a spot on the Nebraska Scholar-Athlete Honor Roll in the fall of 2018. She was also a member of the 2019 Tom Osborne Citizenship Team.

2019-20 GAME-BY-GAME STATISTICS

2019-20 G/	AME	:-RA·	-GA																	
				Tota	I	3-Pts					Reb	ound	s							
Opponent	G-GS	Date	Min	FG-FGA		3FG-FGA		FT-FTA	Pct.	Off	Def	Tot	Ävg	.PF-FO	Α	TO	Blk	Stl	Pts	Avg.
Alabama A&M	1-0	11/6	18	3-8	.375	0-3	.000	4-7	.571	1	6	7	7.0	2-0	1	2	0	0	10	10.0
at Missouri	2-0	11/10	33	7-15	.467	2-4	.500	8-10	.800	2	3	5	6.0	3-0	1	2	0	0	24	17.0
Morgan State	3-0	11/14	30	5-11	.455	0-4	.000	6-6	1.000	1	2	3	5.0	0-0	5	0	0	2	16	16.7
SIUE	4-0	11/17	24	4-11	.364	2-6	.333	2-2	1.000	1	1	2	4.3	1-0	1	0	0	0	12	15.5
Southern	5-0	11/20	23	7-12	.583	1-3	.333	1-2	.500	2	2	4	4.2	3-0	3	0	0	0	16	15.6
Creighton	6-0	11/24	24	5-10	.500	1-2	.500	3-4	.750	2	2	4	4.2	4-0	0	0	0	0	14	15.3
vs. USC	7-0	11/29	24	7-11	.636	0-0	.000	2-4	.500	1	0	1	3.7	2-0	2	1	0	1	16	15.4
vs. Sacred Heart	8-0	11/30	13	1-7	.143	0-1	.000	4-4	1.000	0	0	0	3.3	2-0	1	0	1	1	6	14.3
Duke	9-0	12/4	27	1-9	.111	0-1	.000	6-7	.857	2	3	5	3.4	2-0	3	1	0	2	8	13.6
Oral Roberts	10-0	12/14	23	4-10	.400	0-1	.000	7-7	1.000	2	0	2	3.3	1-0	1	1	0	0	15	13.7
Manhattan	11-0	12/22	26	9-15	.600	4-7	.571	3-4	.750	3	2	5	3.5	0-0	4	2	0	0	25	14.7
lowa*	12-0	12/28	25	3-7	.429	1-4	.250	3-6	.500	2	4	6	3.7	2-0	2	3	0	1	10	14.3
at Michigan State*	13-0	12/31	27	3-11	.273	0-2	.000	4-6	.667	2	1	3	3.6	3-0	3	0	0	1	10	14.0
Minnesota*	14-0	1/4	25	4-14	.286	0-1	.000	0-0	.000	2	3	5	3.7	1-0	0	3	0	0	8	13.6
Wisconsin*	15-0	1/9	28	6-10	.600	2-3	.667	1-1	1.000	1	2	3	3.7	0-0	0	4	0	1	15	13.7
at Rutgers*	16-0	1/12	21	2-5	.400	1-1	1.000	4-4	1.000	0	2	2	3.6	4-0	2	1	0	0	9	13.4
at Maryland*	17-0	1/16	24	6-9	.667	2-2	1.000		.833	0	2	2	3.5	1-0	0	3	0	0	19	13.7
Michigan*	18-0	1/19	27	1-8	.125	0-3	.000	8-10	.800	0	3	3	3.4	1-0	2	3	0	0	10	13.5
Purdue*	19-0	1/22	29	3-6	.500	0-1	.000	4-7	.571	0	2	2	3.4	2-0	3	1	0	1	10	13.3
at Wisconsin*	20-0	1/25	31	5-17	.294	1-3	.333	9-10	.900	0	4	4	3.4	0-0	1	0	0	0	20	13.7
at Minnesota*	21-0	1/30	27	6-16	.375	0-2	.000	3-3	1.000	0	4	4	3.4	2-0	2	2	0	2	15	13.7
Ohio State*	22-0	2/2	28	3-11	.273	0-2	.000	3-6	.500	1	4	5	3.5	3-0	3	2	0	0	9	13.5
Totals	22-0		557	95-233	.408	17-56	.304	90-116	.776	25	52	77	3.5	39-0	40	31	1	12	297	13.5

LEIGHA BROWN career statistics

Year	G-GS	Min	FG-FGA	Pct.	3P-3PA	Pct.	FT-FTA	Pct.	Off-Def I	RebAvg.	PF-D	Α	TO	Blk	ST	Pts-Avg.
2018-19	30-6	568	94-223	.422	32-89	.360	69-94	.734	24-55	79-2.6	48-1	45	30	3	23	289-9.6
2019-20	22-0	557	95-233	.408	17-56	.304	90-116	.776	25-52	77-3.5	39-0	40	31	1	12	297-13.5
Career	52-6	1,127	189-456	.414	49-145	.338	159-210	.757	49-107	156-3.0	87-1	85	61	4	35	586-11.3



- Big 3FG Pct. Leader (.456, 2019)
- Academic All-Big Ten (2019)
- Nebraska Scholar-Athlete Honor Roll (Fall 2017, 2018; Spring 2018, 2019)
- Tom Osborne Citizenship Team (2018, 2019)
- No. 26 Player in the Nation (Prospects Nation, 2016)
- No. 38 Player in the Nation (ESPN, 2016)
- No. 44 Player in the Nation (Blue Star, 2016)
- All-Nebraska (First Team, USA Today, 2016)
- Nebraska Super-State
 - (Second Team, Lincoln Journal Star, 2016) (Third Team, Lincoln Journal Star, 2015)
- Nebraska Class C-1 (First Team, 2015, 2016, 2017)

JUNIOR (2019-20)

One of the nation's most accurate longrange shooters, Taylor Kissinger battled a pair of early season injuries before being forced out for the season prior to Nebraska's game with Oral Roberts (Dec. 14). Kissinger, who battled a hip injury throughout preseason and non-conference play, underwent season-ending hip surgery on Jan. 3.

Kissinger had four points and pulled down a team-high eight rebounds off the bench in Nebraska's season-opening win over Alabama A&M (Nov. 6), then entered the concussion protocol after a collision in practice (Nov. 8). She missed Nebraska's next four games. Priot os uccumbing to the hip injury, Kissinger tied a career high with six three-pointers to finish with a team-high 19 points in a win over Duke (Dec. 4). She also tied a career high with four assists.

She scored 11 points in a win over over Sacred Heart (Nov. 30), after putting up eight points in a win over USC (Nov. 29). Kissinger returned to action against Creighton (Nov. 24), but had just one full practice leading up to the game.

Kissinger ranked No. 4 nationally and led the Big Ten with her .456 three-point percentage as a sophomore.

The 6-1 shooter from Minden, Neb., made 24 starts while enjoying her healthiest season since early in her high school career.

TAYLOR KISSINGER 33

6-1 Junior Guard/Forward Minden, Nebraska (Minden)

SOPHOMORE (2018-19)

Kissinger led the Big Ten by tying the Nebraska season three-point field goal percentage record (.456, 62-136). Her 62 threes were the fifth-best total by a sophomore in Husker history.

She averaged 8.9 points, 3.2 rebounds and 1.2 assists. She stared NU's first 24 games, before missing starts at No. 7 Maryland (Feb. 14) and No. 24 Michigan State (Feb. 17) while recovering from illness.

She came off the bench the final six games, producing double figures in three of those six games, including a 15-point effort on 5-of-10 three-point shooting in the Big Ten Tournament against Purdue (March 7). Her five threes were the third-best total by a Husker in Big Ten Tournament history.

She closed the regular season with 14 points on 4-of-5 three-point shooting in a road win at Penn State (March 2).

Kissinger had a record-setting effort against USC Upstate (Nov. 11) when she went a perfect 6-for-6 from three-point range on her way to a season-high 22 points.

She had 18 points in a win over Denver (Dec. 15), after getting 17 vs. San Jose State (Dec. 8).

Kissinger posted her second career double-double with 11 points and a career-high 11 rebounds in a win over KU (Dec. 5).

She notched 12 double-figure efforts on the year, including 15 points at Wisconsin (Jan. 27), 12 at Michigan (Feb. 7).

FRESHMAN (2017-18)

Kissinger averaged 10.0 points, 4.1 rebounds and 1.4 assists in 25 games with seven starts. She shot 40.8 percent from the field, including 36.2 percent from three-point range, while knocking down 71.7 percent of her free throws. She joined Kate Cain (9.9 ppg) as the first pair of Husker freshmen to both average 9.9 points per game since Debra Powell and Crystal Coleman in 1981-82.

Kissinger made an instant impact, averaging a team-best 14.0 points per game through NU's first seven contests before suffering a knee injury

KISSINGER'S CAREER BESTS

Category To	otal	Game
Points	25	Arkansas (11/16/17)
Rebounds	11	Kansas (12/5/18)
Assists	4	Duke (12/4/19)
	4	Arkansas (11/16/17)
Steals	3	Ohio State (12/31/18)
	3	Buffalo (11/23/17)
Blocks	2	Three Times, most recent
	2	Minnesota (1/20/19)
FGA	15	Arkansas (11/16/17)
FGM	9	Arkansas (11/16/17)
FTA	6	Michigan State (2/17/19)
	6	lowa (1/16/18)
FTM	6	Michigan State (2/17/19)
3-PT FGA	14	(/
3-PT FGM	6	Duke (12/4/19)
	6	USC Upstate (11/11/18)

late in a one-point loss to Clemson (Nov. 30).

She missed six consecutive games for the Huskers to close non-conference play.

Kissinger produced 12 double-figure scoring efforts in 25 contests, including a career-high 25 points in a win over Arkansas (Nov. 16).

PERSONAL

The daughter of Brian and Amy Kissinger, Taylor was born March 10, 1999. Her parents were both collegiate student-athletes, with Brian playing basketball and Amy playing volleyball at NCAA Division II Nebraska-Kearney. Kissinger's older twin sisters were both Division I guards. Brooke completed her playing career at Creighton in 2018-19, after spending her first two seasons at Illinois. Jamie completed her eligibility at San Diego in 2017-18. Taylor's brother Derek played college basketball at NAIA Hastings College.

A mathematics education major, Taylor is a four-time member of the Nebraska Scholar-Athlete Honor Roll. She also earned spots on the Tom Osborne Citizenship Team in 2018 and 2019.

2019-20 GAME-BY-GAME STATISTICS

				To	tal	3-P				-		ound	s							
Opponent	G-GS	Date	Min	FG-FG	A Pct.	3FG-FC	GA Pct.	FT-FTA	Pct.	Off	De	f Tot	Ävq	.PF-FC) A	TO	Blk	St	Pts	Avg.
Alabama A&M	1-0	11/6	20	1-5	.200	0-2	.000	2-4	.500	4	4	8	8.0	1-0	1	1	0	0	4	4.0
at Missouri		11/10	Did N	Not Play	- Injury															
Morgan State		11/14	Did N	Not Play	- Injury															
SIUE		11/17	Did N	Not Play	- Injury															
Southern		11/20	Did N	Not Play	- Injury															
Creighton	2-0	11/24	13	0-4	.0Ó0	0-4	.000	0-0	.000	0	0	0	4.0	1-0	0	1	0	0	0	2.0
vs. USC	3-0	11/29	19	3-9	.333	2-8	.250	0-0	.000	1	3	4	4.0	1-0	0	1	0	2	8	4.0
vs. Sacred Heart	4-0	11/30	19	4-6	.667	2-4	.500	1-2	.500	0	2	2	3.5	1-0	1	0	0	1	11	5.8
Duke	5-0	12/4	25	6-9	.667	6-9	.667	1-2	.500	0	0	0	2.8	1-0	4	0	0	0	19	8.4
Oral Roberts		12/14	Did N	Not Play	- Hip Injur	v (Out for	r Season)													
Totals	5-0		96	14-33	.424	10-27	.370	4-8	.500	5	9	14	2.8	5-0	6	3	0	3	42	8.4

TAYLOR KISSINGER career statistics

Year	G-GS	Min	FG-FGA	Pct.	3P-3PA	Pct.	FT-FTA	Pct.	Off-Def I	RebAvg.	PF-D	Α	TO	Blk	ST	Pts-Avg.
2017-18	25-7	532	84-206	.408	50-138	.362	33-46	.717	37-66	103-4.1	36-0	36	41	13	11	251-10.0
2018-19	30-24	695	87-203	.429	62-136	.456	30-34	.882	34-63	97-3.2	59-0	36	37	4	22	266-8.9
2019-20	5-0	96	14-33	.424	10-27	.370	4-8	.500	5-9	14-2.8	5-0	6	3	0	3	42-8.4
Career	60-31	1.323	185-442	.419	122-301	.405	67-88	.761	76-138	214-3.6	100-0	78	81	17	36	559-9.3



- Australian U19 National Team (2019)
- Australian U18 National Team (2018)
- Australian U17 National Team (2017)
- Australian U17 3-on-3 Team (2018)

FRESHMAN (2019-20)

Isabelle Bourne has made immediate contributions as a freshman. The 6-2 forward from Canberra, Australia, is averaging 5.9 points and 4.8 rebounds through 22 games.

Bourne produced career highs with 13 points, three blocks and two steals while playing a career-high 27 minutes against Ohio State (Feb. 2). She notched her first career double-digit scoring game with 11 points and a career-high eight rebounds in NU's win over Wisconsin (Jan. 9).

Bourne had nine points and a career-high matching eight boards at Rutgers (Jan. 12).

She has provided Nebraska with consistency inside off the bench, scoring five or more points in eight consecutive games. She also has at least two rebounds in every game this season.

The last eight games, Bourne is averaging 8.6 points and 5.0 rebounds, including eight points, four boards and career highs with three blocks and two steals at Minnesota (Jan. 30).

Bourne opened Big Ten play with eight points and seven rebounds to go with a career-high two three-pointers in a win over lowa (Dec. 28).

She also played a strong role inside with six points, seven rebounds and two blocks in a win over Duke (Dec. 4). She added six points and seven more rebounds vs. Manhattan (Dec. 22).

Bourne had eight points, six rebounds and two assists in a win over USC (Nov. 29). She added eight points, five boards and two blocks in a win at Wisconsin (Jan. 25).

Bourne also had eight points, six rebounds and a block in a win over Morgan State (Nov. 14). She added seven points on 2-of-3 shooting including her first career three-pointer, while adding three boards vs. Creighton (Nov. 24).

She had five points and three rebounds in a win over Michigan (Jan. 19). Bourne added four points and five rebounds in a win over SIUE (Nov. 17), before getting four points, four boards, two

ISABELLE BOURNE

6-2 Freshman Forward Canberra, Australia (Institute of Sport)

assists and two steals against Southern (Nov. 20).

Bourne has extensive international experience and is coming off an impressive summer with the Australian U19 National Team. Bourne (who also likes to be called "Issie" - sounds like IZZY) was a major factor in Australia's silver medal at the FIBA U19 World Cup, averaging 8.4 points, 5.1 rebounds and 1.1 assists in 23.1 minutes per game over seven contests for the Gems.

Australia went 5-2 at the World Cup with both losses to the USA U19 team, including an overtime setback in the gold medal game.

BEFORE NEBRASKA

One of the most talented young players in Australia, Bourne joined the Huskers in August of 2019 after helping the Gems to a silver medal at 2019 FIBA Under-19 World Cup in Bangkok, Thailand, July 20-28.

The Australian U19 National Team entered the tournament ranked No. 7 in the world, but came up just short of the gold medal, falling 74-70 in overtime to the United States.

In 2017, Bourne led Australia's U17 team to gold at the Oceania Championship in Guam by averaging 19 points, 9.8 rebounds and 2.6 assists to claim a spot on the all-tournament team. She was also the MVP of the 2017 FIBA Under-18 Asia Cup 3-on-3 tournament in Mongolia, leading her team to another gold medal. Bourne was also named to the Gems squad for the 2018 FIBA Under-18 Asian Championships.

Bourne trained at the Australian Institute of Sport and Basketball Australia's Centre of Excellence under Coach Kristen Veal. She was also a developmental player in the University of Canberra Capitals program.

PERSONAL

Her older sister, Callie, is a sophomore guard at Idaho State, and her oldest sister, Emma, also

BOURNE'S CAREER BESTS

Category To	otal	Game
Points	13	Ohio State (2/2/20)
Rebounds	8	Rutgers (1/12/20)
	8	Wisconsin (1/9/20)
Assists	2	Four Times, most recent
	2	Michigan State (12/31/19)
Steals	2	Three Times, most recent
	2	Ohio State (2/2/20)
Blocks	3	Ohio State (2/2/20)
	3	Minnesota (1/30/20)
FGA	14	Ohio State (2/2/20)
FGM	5	Wisconsin (1/9/20)
FTA	5	Ohio State (2/2/20)
FTM	4	Ohio State (2/2/20)
3-PT FGA	3	Three Times, most recent
	3	Ohio State (2/2/20)
3-PT FGM	2	lowa (12/28/19)

plays in the Canberra Capitals Academy. Callie, a 5-9 guard, leads Idaho State in scoring (12.7 ppg) and rebounding (7.2 rpg) to go along with 1.7 assists and 1.3 steals through 20 games this season. She had a career-high 26 points in a win at Weber State (Jan. 16). Last season, she averaged 4.1 points and 3.6 rebounds.

Isabelle's father, Trent, played Australian Football, while her mother, Ann, was a basketball player.

Bourne chose Nebraska over Marquette, Arizona State and Utah.

"I really connected with the coaches when I first met them, and then was very impressed with the team culture, facilities and Lincoln when I came on an official visit," Bourne said. "I also knew two former players who spoke very highly of the NU experience."

I--Rehounds--I

2019-20 GAME-BY-GAME STATISTICS |--Total---| |--3-Pts,---|

				Iota		3-Pts.					Kebo	ounas	5							
Opponent	G-GS	Date	Min	FG-FGA		3FG-FGA	Pct.	FT-FTA	Pct.	Off	Def	Tot	Ávg	PF-FO	Α	TO	Blk	Stl	Pts /	Avg.
Alabama A&M	1-0	11/6	15	1-2	.500	0-0	.000	0-0	.000	1	3	4	4.0	1-0	0	2	1	0	2	2.0
at Missouri	2-0	11/10	13	0-4	.000	0-1	.000	1-2	.500	1	1	2	3.0	1-0	0	1	1	0	1	1.5
Morgan State	3-0	11/14	14	3-6	.500	0-0	.000	2-2	1.000	2	4	6	4.0	1-0	0	1	1	0	8	3.7
SIUE	4-0	11/17	13	1-2	.500	0-1	.000	2-4	.500	4	1	5	4.3	5-1	0	3	0	0	4	3.8
Southern	5-0	11/20	13	1-3	.333	0-1	.000	2-2	1.000		2	4	4.2	0-0	2	1	0	2	4	3.8
Creighton	6-0	11/24	11	2-3	.667	1-1	1.000		1.000	0	3	3	4.0	2-0	0	0	0	0	7	4.3
vs. USC	7-0	11/29	17	4-8	.500	0-0	.000	0-0	.000	2	4	6	4.3	0-0	2	0	0	1	8	4.9
vs. Sacred Heart	8-0	11/30	12	2-5	.400	0-2	.000	0-0	.000	4	1	5	4.4	2-0	2	1	0	0	4	4.8
Duke	9-0	12/4	20	2-6	.333	0-3	.000	2-3	.667	4	3	7	4.7	3-0	0	1	2	0	6	4.9
Oral Roberts	10-0	12/14	13	1-2	.500	0-0	.000	0-0	.000	2	1	3	4.5	1-0	0	0	1	0	2	4.6
Manhattan	11-0	12/22	18	2-3	.667	0-0	.000	2-2	1.000	2	5	_	4.7	0-0	0	3	0	0	6	4.7
lowa*	12-0	12/28	16	3-5	.600	2-3	.667	0-0	.000	1	6	/	4.9	4-0	1	2	1	0	8	5.0
at Michigan State*	13-0	12/31	16	0-2	.000	0-2	.000	0-0	.000	0	3	3	4.8	5-1	2	4	0	1	0	4.6
Minnesota*	14-0	1/4	10	0-2	.000	0-1	.000	1-2	.500	1	2	3	4.6	2-0	0	1	0	0	1.	4.4
Wisconsin*	15-0	1/9	24	5-10	.500	1-2	.500	0-0	.000	2	6	8	4.9	2-0	1	1	2	1	11	4.8
at Rutgers*	16-0	1/12	19	4-11	.364	0-2	.000	1-2	.500	3	5	8	5.1	3-0	0	1	1	1	9	5.1
at Maryland*	17-0	1/16	18	3-7	.429	0-2	.000	2-2	1.000	1	3	4	5.0	4-0	0	3	Ü	0	8	5.2
Michigan*	18-0	1/19	16	1-4	.250	0-1	.000	3-4	.750	2	1	3	4.9	4-0	Ü	1	Ü	U	5	5.2
Purdue*	19-0	1/22	21	3-7	.429	0-2	.000	1-1	1.000	2	2	4	4.8	2-0	0	4	0	1	/	5.3
at Wisconsin*	20-0	1/25	18	3-5	.600	1-2	.500	1-2	.500	1	4	5	4.9	2-0	0	4	2	Ũ	8	5.5
at Minnesota*	21-0	1/30	18	4-7	.571	0-0	.000	0-0	.000	1	3	4	4.8	1-0	ı	1	3	2	8	5.6
Ohio State*	22-0	2/2	27	4-14	.286	1-3	.333	4-5	.800	20	3	4	4.8	1-0	U	25	3	44	13	5.9
Totals	22-0		363	49-118	.415	6-29	.207	26-35	.743	39	66	105	4.8	46-2	11	35	18	11	130	5.9

ISABELLE BOURNE career statistics

Year	G-GS	Min	FG-FGA	Pct.	3P-3PA	Pct.	FT-FTA	Pct.	Off-Def	RebAvg.	PF-D	Α	то	Blk	ST	Pts-Avg.
2019-20	22-0	363	49-118	.415	6-29	.207	26-35	.743	39-66	105-4.8	46-2	11	35	18	11	130-5.9
Career	22-0	363	49-118	415	6-29	207	26-35	743	39-66	105-4.8	46-2	11	35	18	11	130-5.9



- Nebraska Scholar-Athlete Honor Roll (Fall 2018)
- Tom Osborne Citizenship Team (2019)
- No. 132 Player in the Nation (Prospects Nation, 2018)
- No. 14 Wing in the Nation (ESPN)
- USA Basketball Team Tryout (2016)

SOPHOMORE (2019-20)

Kayla Mershon (pronounced MER-shawn) played her way into Nebraska's starting lineup during the second half of her freshman season.

The 6-3 forward from Chanhassen, Minn., provides a steady and consistent presence inside at both ends of the court, while also supplying versatility to the Huskers.

As a sophomore, Mershon is averaging 1.5 points and 2.2 rebounds. She made her first start of the season in place of an injured Ashtyn Veerbeek in Nebraska's win over Manhattan (Dec. 22). She had four points, four rebounds, two assists and a steal against the Jaspers.

Mershon opened the season with four points, five rebounds and a block in 15 solid minutes off the bench in a win over Alabama A&M (Nov. 6). She added four rebounds and a block in a win at Missouri (Nov. 10), before getting two points, four rebounds and another block in a win over Morgan State (Nov. 14).

She matched her season high with four points in a win over Sacred Heart (Nov. 30), before getting four more points in a win over Oral Roberts (Dec. 14). Mershon notched a season-high six rebounds against Creighton (Nov. 24) and added five boards in a win over No. 24 Minnesota (Jan. 4).

FRESHMAN (2018-19)

Mershon earned her way into the starting lineup for the final 14 games of the season, after coming off the bench in her first 16 games as a true freshman.

A solid defender and good facilitator who rarely turns the ball over, Mershon averaged 3.2 points and 3.0 rebounds on the season.

Over the final seven games, Mershon averaged 4.4 points, 4.0 rebounds, 1.3 assists and 1.1 steals, including a career-high-tying

KAYLA MERSHON

6-3 Sophomore Forward Chanhassen, Minnesota (Minnetonka)

eight points in a win at Penn State (March 2). She added four rebounds, an assist, a block and two steals against the Lady Lions.

Mershon established her career high with eight points, while adding four boards off the bench against No. 9 Maryland (Jan. 8). She added seven points, three rebounds, two assists and a steal the next time out against Rutgers (Jan. 13), before making her first career start in a win at Illinois (Jan. 17). She scored five points against the Illini, including NU's final points at the free throw line.

Mershon grabbed a career-high seven rebounds off the bench in a win over Kansas (Dec. 5), before matching that total with seven boards against Northwestern (Jan. 24).

She established a career best with three assists in Nebraska's Big Ten-opening win over Michigan (Dec. 28), before matching that mark with three assists against No. 12 Iowa (Feb. 25).

She notched two steals on seven occasions, including at Arkansas (Dec. 18) when she also blocked a career-high two shots.

Mershon played a career-high 30 minutes in a win over Purdue (Feb. 10).

In Big Ten play, Mershon hit 36.4 percent of her threes (8-22) and 75 percent (18-24) of her free throws, while averaging 3.6 points and 3.5 rebounds per game.

BEFORE NEBRASKA

A six-time high school basketball letterwinner, Mershon was a four-time first-team All-Lake Conference for Coach Leah Dasovich. Mershon averaged 12 points and 10 rebounds as a junior in 2016-17. She helped Minnetonka to its first state title in 2016.

She capped her high school career by averaging 12.7 points, 9.1 rebounds, 1.8 assists, 1.2 steals and 1.5 blocks as a senior.

She was ranked the No. 132 overall player in the country by Prospects Nation and was rated as the No. 14 wing nationally by ESPN.

Mershon also has played club basketball at the highest level for Coach Gerard Coury and the

MERSHON'S CAREER BESTS

MILKOITOI		CAKEEK DEG 10
Category To	tal	Game
Points	8	Penn State (3/2/19)
	8	Maryland (1/8/19)
Rebounds	7	Northwestern (1/24/19)
	7	Kansas (12/5/18)
Assists	3	lowa (2/25/19)
	3	Michigan (12/28/18)
Steals	2	Seven Times, most recent
	2	Penn State (3/2/19)
Blocks	2	Arkansas (12/18/18)
FGA	6	Purdue (3/7/19)
FGM	3	Penn State (3/2/19)
FTA	6	Arkansas (12/18/18)
FTM	4	Northwestern (2/21/19)
	4	Arkansas (12/18/18)
3-PT FGA	3	Maryland (2/14/19)
3-PT FGM	1	10 Times, most recent
	1	Purdue (1/22/20)

North Tartan program, which won the Minnesota State AAU title seven years in a row. Mershon played for North Tartan alongside current Husker Sam Haiby.

She was also invited to Nike All-American National Elite Camp in 2014, and advanced to the second round of tryouts for USA Basketball in 2016. She also competed internationally with North Tartan in Europe against national teams from France and the Netherlands.

PERSONAL

The daughter of Rick and Leslie Mershon, Kayla was born May 30, 1999, in Royal Oak, Mich. She has two sisters, Lauren and Ally. Kayla is majoring in marketing and earned a spot on the Nebraska Scholar-Athlete Honor Roll in the fall of 2018. She was also a member of the 2019 Tom Osborne Citizenship Team.

Kayla chose Nebraska over Indiana, Iowa, Arkansas, Oregon, DePaul, Utah, Minnesota, Princeton, Wake Forest, Colorado, Creighton, Saint Louis, Drake and South Dakota State.

2019-20 GAME-BY-GAME STATISTICS

				Tota	1	3-Pts					Reb	ounds	s							
Opponent	G-GS	Date	Min	FG-FGA	Pct.	3FG-FGA	Pct.	FT-FTA	Pct.	Off	Def	f Tot	Ávg	PF-FO	Α	TO	Blk	Stl	Pts	Avg.
Alabama A&M	1-0	11/6	14	1-2	.500	0-0	.000	2-2	1.000	2	3	5	5.0	0-0	0	1	1	0	4	4.0
at Missouri	2-0	11/10	17	0-4.	.000	0-2	.000	0-0	.000	3	1	4	4.5	5-1	0	0	1	0	0	2.0
Morgan State	3-0	11/14	13	0-0	.000	0-0	.000	2-2	1.000	3	1	4	4.3	1-0	0	0	1	0	2	2.0
SIUE	4-0	11/17	12	0-1	.000	0-0	.000	0-0	.000	2	0	2	3.8	0-0	2	1	0	1	0	1.5
Southern	5-0	11/20	15	1-4	.250	0-1	.000	0-0	.000	0	1	1	3.2	1-0	0	0	0	1	2	1.6
Creighton	6-0	11/24	13	0-2	.000	0-0	.000	1-2	.500	5	1	6	3.7	1-0	1	0	1	0	1	1.5
vs. USC	7-0	11/29	4	0-0	.000	0-0	.000	1-2	.500	0	0	0	3.1	0-0	0	1	0	0	1	1.4
vs. Sacred Heart	8-0	11/30	15	1-2	.500	0-1	.000	2-5	.400	0	1	1	2.9	2-0	0	2	0	1	4	1.8
Duke	9-0	12/4	5	0-0	.000	0-0	.000	0-0	.000	1	0	1	2.7	0-0	1	1	0	0	0	1.6
Oral Roberts	10-0	12/14	16	2-4	.500	0-1	.000	0-0	.000	0	2	2	2.6	1-0	0	1	0	1	4	1.8
Manhattan	11-1	12/22	25	2-2	1.000	0-0	.000	0-2	.000	1	3	4	2.7	1-0	2	0	0	1	4	2.0
lowa*	12-1	12/28	5	0-0	.000	0-0	.000	0-0	.000	0	1	1	2.6	0-0	0	0	0	0	0	1.8
at Michigan State*	13-1	12/31	14	1-2	.500	0-1	.000	1-2	.500	1	0	1	2.5	1-0	0	1	0	0	3	1.9
Minnesota*	14-1	1/4	9	0-2	.000	0-0	.000	0-0	.000	2	3	5	2.6	3-0	1	0	0	0	0	1.8
Wisconsin*	15-1	1/9	9	1-1	1.000	0-0	.000	0-0	.000	1	1	2	2.6	2-0	1	1	0	0	2	1.8
at Rutgers*	16-1	1/12	2	0-0	.000	0-0	.000	0-0	.000	0	0	0	2.4	0-0	0	0	0	0	0	1.7
at Maryland*	17-1	1/16	4	0-0	.000	0-0	.000	0-0	.000	0	0	0	2.3	0-0	1	0	0	0	0	1.6
Michigan*	18-1	1/19	9	0-0	.000	0-0	.000	0-0	.000	0	1	1	2.2	1-0	0	0	0	0	0	1.5
Purdue*	19-1	1/22	11	1-2	.500	1-1	1.000	0-0	.000	1	1	2	2.2	0-0	1	0	0	0	3	1.6
at Wisconsin*	20-1	1/25	1	0-0	.000	0-0	.000	0-0	.000	0	0	0	2.1	2-0	0	1	0	0	0	1.5
at Minnesota*	21-1	1/30	/	1-2	.500	0-0	.000	0-0	.000	0	4	4	2.2	2-0	0	1	0	0	2	1.5
Ohio State*	22-1	2/2	10	0-0	.000	0-0	.000	0-0	.000	1_	1_	2	2.2	1-0	0	0	0	0	0	1.5
Totals	22-1		231	11-30	.367	1-7	.143	9-17	.529	23	25	48	2.2	24-1	10	11	4	5	32	1.5

KAYLA MERSHON career statistics

Year	G-GS	Min	FG-FGA	Pct.	3P-3PA	Pct.	FT-FTA	Pct.	Off-Def I	RebAvg.	PF-D	Α	TO	Blk	ST	Pts-Avg.
2018-19	30-14	523	31-85	.365	9-29	.310	26-41	.634	29-61	90-3.0	41-0	27	12	11	21	97-3.2
2019-20	22-1	231	11-30	.367	1-7	.143	9-17	.529	23-25	48-2.2	24-1	10	11	4	5	32-1.5
Career	52-15	754	42-115	.365	10-36	.278	35-58	.603	52-86	138-2.7	64-1	37	23	15	26	129-2.5



2019-20 Nebraska Women's Basketball Combined Team Statistics All games

Page 1/1 **as of Feb 02, 2020**

Game Records

Record	Overall	Home	Away	Neutral
ALL GAMES	15-7	11-3	2-4	2-0
CONFERENCE	5-6	4-2	1-4	0-0
NON-CONFERENCE	10-1	7-1	1-0	2-0

Team Box Score

NI.	Diaman				Total		3-Poi	nt	F-Thre	ow		Rebo	unds	;								
NO.	Player	GP-GS	MIN	AVG	FG-FGA	FG%	3FG-FGA	3FG%	FT-FTA	FT%	OFF	DEF	TOT	AVG	PF	DQ	Α	то	BLK	STL	PTS	AVG
32	BROWN, Leigha	22-0	556:48	25.3	95-233	.408	17-56	.304	90-116	.776	25	52	77	3.5	39	0	40	31	1	12	297	13.5
4	HAIBY, Sam	22-22	570:10	25.9	85-197	.431	23-62	.371	50-65	.769	21	63	84	3.8	35	0	76	56	6	36	243	11.0
3	WHITISH, Hannah	22-22	647:46	29.4	66-167	.395	49-129	.380	25-33	.758	2	72	74	3.4	29	1	75	46	2	24	206	9.4
31	CAIN, Kate	22-22	602:52	27.4	90-170	.529	0-1	.000	23-32	.719	38	129	167	7.6	51	0	15	34	70	11	203	9.2
5	ELIELY, Nicea	22-22	613:29	27.9	73-162	.451	14-48	.292	41-56	.732	37	53	90	4.1	50	2	56	37	16	24	201	9.1
33	KISSINGER, Taylor	5-0	96:40	19.3	14-33	.424	10-27	.370	4-8	.500	5	9	14	2.8	5	0	6	3	0	3	42	8.4
13	VEERBEEK, Ashtyn	21-21	456:08	21.7	57-125	.456	18-45	.400	34-45	.756	22	80	102	4.9	44	1	23	31	9	12	166	7.9
34	BOURNE, Isabelle	22-0	363:25	16.5	49-118	.415	6-29	.207	26-35	.743	39	66	105	4.8	46	2	11	35	18	11	130	5.9
2	BRADY, Trinity	12-0	105:51	8.8	6-25	.240	4-15	.267	5-8	.625	5	10	15	1.3	5	0	4	5	1	3	21	1.8
14	MITCHELL, Grace	15-0	123:04	8.2	9-26	.346	4-10	.400	3-9	.333	7	12	19	1.3	13	0	2	5	1	4	25	1.7
44	MERSHON, Kayla	22-1	231:37	10.5	11-30	.367	1-7	.143	9-17	.529	23	25	48	2.2	24	1	10	11	4	6	32	1.5
11	HUDSON, Kristian	13-0	82:31	6.3	6-19	.316	1-7	.143	3-4	.750	2	8	10	0.8	4	0	7	5	0	4	16	1.2
1	HELMS, Makenzie	6-0	22:26	3.7	1-4	.250	0-2	.000	0-0	.000	0	3	3	0.5	4	0	1	2	0	0	2	0.3
Tea	am										42	48	90					17				
Tot	tal	22	4473		562-1309	.429	147-438	.336	313-428	.731	268	630	898	40.8	349	7	326	318	128	150	1584	72.0
Op	ponents	22	4475		522-1410	.370	138-455	.303	247-356	.694	304	532	836	38.0	392	8	273	291	70	172	1429	65.0

Team Statistics

	NEBR	OPI
Scoring	1584	1429
Points per game	72.0	65.0
Scoring margin	+7.0	-
Field goals-att	562-1309	522-1410
Field goal pct	.429	.370
3 point fg-att	147-438	138-455
3-point FG pct	.336	.303
3-pt FG made per game	6.7	6.3
Free throws-att	313-428	247-356
Free throw pct	.731	.694
F-Throws made per game	14.2	11.2
Rebounds	898	836
Rebounds per game	40.8	38.0
Rebounding margin	+2.8	-
Assists	326	273
Assists per game	14.8	12.4
Turnovers	318	291
Turnovers per game	14.5	13.2
Turnover margin	-1.2	-
Assist/turnover ratio	1.0	0.9
Steals	150	172
Steals per game	6.8	7.8
Blocks	128	70
Blocks per game	5.8	3.2
Winning streak	0	-
Home win streak	0	-
Attendance	59639	21856
Home games-Avg/Game	14-4260	6-3643
Neutral site-Avg/Game	-	2-220

Team Results

Date	Opponent		Score	Att.
11/06/2019	Alabama A&M	W	68-46	5250
11/10/2019	at Missouri	Wot	90-85	4114
11/14/2019	Morgan St.	W	78-55	3377
11/17/2019	SIUE	W	63-49	3537
11/20/2019	Southern U.	W	73-39	3541
11/24/2019	Creighton	L	74-79	3967
11/29/2019	vs Southern California	w	67-54	300
11/30/2019	vs Sacred Heart	W	72-49	140
12/04/2019	Duke	W	83-79	4013
12/14/2019	Oral Roberts	W	77-67	3769
12/22/2019	Manhattan	W	71-51	4025
12/28/2019	Iowa	W	78-69	5228
12/31/2019	at Michigan St.	Lot	70-78	5121
01/04/2020	Minnesota	W	72-58	5940
01/09/2020	Wisconsin	W	65-50	3954
01/12/2020	at Rutgers	L	65-69	2023
01/16/2020	at Maryland	L	69-87	3839
01/19/2020	Michigan	W	74-71	5030
01/22/2020	Purdue	L	68-76	3819
01/25/2020	at Wisconsin	W	72-71	3191
01/30/2020	at Minnesota	L	61-67	3568
02/02/2020	Ohio St.	Lot	74-80	4189



2019-20 Nebraska Women's Basketball Combined Team Statistics In Conference games

Page 1/1 **as of Feb 02, 2020**

Game Records

Record	Overall	Home	Away	Neutral
ALL GAMES	5-6	4-2	1-4	0-0
CONFERENCE	5-6	4-2	1-4	0-0
NON-CONFERENCE	0-0	0-0	0-0	0-0

Score by Periods						
Team	1st	2nd	3rd	4th	ОТ	тот
Nebraska	195	186	173	197	17	768
Opponents	201	154	190	200	31	776

Team Box Score

NI.	Diaman				Tota	ıl	3-Poi	int	F-Thre	ow		Rebo	unds	5								
NO.	Player	GP-GS	MIN	AVG	FG-FGA	FG%	3FG-FGA	3FG%	FT-FTA	FT%	OFF	DEF	TOT	AVG	PF	DQ	Α	то	BLK	STL	PTS	AVG
32	BROWN, Leigha	11-0	291:37	26.5	42-114	.368	7-24	.292	44-59	.746	8	31	39	3.5	19	0	18	22	0	6	135	12.3
4	HAIBY, Sam	11-11	300:26	27.3	42-108	.389	13-31	.419	28-36	.778	11	41	52	4.7	19	0	44	32	3	23	125	11.4
3	WHITISH, Hannah	11-11	341:48	31.1	36-89	.404	29-70	.414	21-29	.724	1	34	35	3.2	16	0	29	23	2	10	122	11.1
5	ELIELY, Nicea	11-11	324:12	29.5	39-82	.476	11-24	.458	22-30	.733	15	21	36	3.3	24	0	28	18	5	9	111	10.1
31	CAIN, Kate	11-11	331:23	30.1	39-79	.494	0-0	.000	14-17	.824	19	80	99	9.0	31	0	6	17	37	5	92	8.4
34	BOURNE, Isabelle	11-0	204:32	18.6	30-74	.405	5-20	.250	13-18	.722	15	38	53	4.8	30	1	5	22	12	8	78	7.1
13	VEERBEEK, Ashtyn	11-11	247:36	22.5	26-65	.400	10-26	.385	11-14	.786	7	31	38	3.5	25	1	8	15	3	6	73	6.6
2	BRADY, Trinity	11-0	89:52	8.2	6-23	.261	4-14	.286	3-6	.500	3	8	11	1.0	5	0	3	4	0	3	19	1.7
44	MERSHON, Kayla	11-0	83:50	7.6	4-9	.444	1-2	.500	1-2	.500	6	12	18	1.6	12	0	4	4	0	0	10	0.9
11	HUDSON, Kristian	4-0	11:56	3.0	1-2	.500	1-1	1.000	0-0	.000	0	0	0	0.0	0	0	1	2	0	0	3	0.8
1	HELMS, Makenzie	1-0	00:48	0.8	0-0	.000	0-0	.000	0-0	.000	0	0	0	0.0	0	0	0	0	0	0	0	0.0
14	MITCHELL, Grace	5-0	19:47	4.0	0-0	.000	0-0	.000	0-0	.000	1	1	2	0.4	2	0	0	1	1	0	0	0.0
Tea	im										30	21	51					13				
Tot	:al	11	2248		265-645	.411	81-212	.382	157-211	.744	116	318	434	39.5	183	2	146	173	63	70	768	69.8
Op	ponents	11	2250		288-730	.395	67-201	.333	133-192	.693	156	286	442	40.2	191	3	159	135	43	92	776	70.5

Team Statistics

	NEBR	OPF
Scoring	768	776
Points per game	69.8	70.5
Scoring margin	-0.7	-
Field goals-att	265-645	288-730
Field goal pct	.411	.395
3 point fg-att	81-212	67-201
3-point FG pct	.382	.333
3-pt FG made per game	7.4	6.1
Free throws-att	157-211	133-192
Free throw pct	.744	.693
F-Throws made per game	14.3	12.1
Rebounds	434	442
Rebounds per game	39.5	40.2
Rebounding margin	-0.7	-
Assists	146	159
Assists per game	13.3	14.5
Turnovers	173	135
Turnovers per game	15.7	12.3
Turnover margin	-3.5	-
Assist/turnover ratio	0.8	1.2
Steals	70	92
Steals per game	6.4	8.4
Blocks	63	43
Blocks per game	5.7	3.9
Winning streak	0	-
Home win streak	0	-
Attendance	28160	17742
Home games-Avg/Game	6-4693	5-3548
Neutral site-Avg/Game	-	0-0

Team Results

Date	Opponent	Score	Att.	
12/28/2019	lowa	W	78-69	5228
12/31/2019	at Michigan St.	Lot	70-78	5121
01/04/2020	Minnesota	W	72-58	5940
01/09/2020	Wisconsin	W	65-50	3954
01/12/2020	at Rutgers	L	65-69	2023
01/16/2020	at Maryland	L	69-87	3839
01/19/2020	Michigan	W	74-71	5030
01/22/2020	Purdue	L	68-76	3819
01/25/2020	at Wisconsin	W	72-71	3191
01/30/2020	at Minnesota	L	61-67	3568
02/02/2020	Ohio St.	Lot	74-80	4189



NCAA Statistics

Nebraska - 2019-20 Women's Basketball Ranking Summary thru games 02/03/2020

Statistic	National	Conference	Value	National Leader	Value	Conference	Value
Statistic	Rank	Rank	value	National Leader	value	Conference Leader	value
Assist Turnover Ratio (348 ranked)	63	4	1.03	Oregon	1.87	Northwestern	1.51
Assists (348 ranked)	52	7	326	Drake	473	lowa	438
Assists Per Game (348 ranked)	72	7	14.8	Baylor	23.0	lowa	19.9
Blocked Shots (347 ranked)	7	1	128	South Carolina	183	Nebraska	128
Blocked Shots Per Game (348 ranked)	8	1	5.8	South Carolina	8.3	Nebraska	5.8
Defensive Rebounds per Game (30 ranked)				Oregon St.	32.6		
Fewest Fouls (345 ranked)	145	5	349	Penn	216	Northwestern	309
Fewest Turnovers (348 ranked)	125	6	318	Penn	192	Northwestern	266
				Princeton	192		
Field-Goal Percentage (348 ranked)	64	6	42.9	Baylor	50.8	lowa	48.2
Field-Goal Percentage Defense (348 ranked)	64	4	37.0	Baylor	30.7	Rutgers	33.5
Free Throw Attempts (348 ranked)	38	4	428	Troy	553	Indiana	451
Free Throws Made (348 ranked)	21	4	313	Denver	384	lowa	331
Free-Throw Percentage (348 ranked)	71	3	73.1	William & Mary	80.1	Minnesota	75.6
Offensive Rebounds per Game (30 ranked)				Troy	23.4	Maryland	16.0
Personal Fouls Per Game (348 ranked)	92	5	15.9	UConn	11.0	Northwestern	14.0
Rebound Margin (348 ranked)	103	5	2.8	Troy	15.1	Maryland	8.2
Rebounds (348 ranked)	31	2	898	Troy	1,109	Maryland	925
Rebounds Per Game (348 ranked)	58	2	40.82	Troy	55.45	Maryland	42.05
Scoring Defense (348 ranked)	187	9	65.0	Princeton	49.3	Rutgers	55.0
Scoring Margin (348 ranked)	83	8	7.0	Baylor	34.1	Maryland	24.7
Scoring Offense (348 ranked)	54	6	72.0	Oregon	86.2	Maryland	81.7
Steals (348 ranked)	217	11	150	Alcorn	309	Maryland	283
Steals Per Game (348 ranked)	248	11	6.8	Alcorn	14.7	Maryland	12.9
Three Pt FG Defense (348 ranked)	145	9	30.3	Old Dominion	23.0	Indiana	25.2
Three-Point Field Goals Attempted (150 ranked)	106	5	438	FGCU	839	Ohio St.	489
Three-Point Field Goals Made (348 ranked)	88	6	147	FGCU	280	lowa	170
Three-Point Field Goals Per Game (348 ranked)	113	6	6.7	FGCU	11.7	lowa	7.7
Three-Point Field-Goal Percentage (348 ranked)	79	6	33.6	Baylor	41.5	Maryland	37.1
Turnover Margin (348 ranked)	234	12	-1.23	FGCU	10.79	Maryland	7.09
Turnovers Forced (348 ranked)	316	14	13.23	Alcorn	28.14	Maryland	22.55
Turnovers Per Game (348 ranked)	76	6	14.5	FGCU	10.5	Northwestern	12.1
Won-Lost Percentage (347 ranked)	75	6	68.2	Gonzaga	95.7	Northwestern	86.4

Statistic	Player	National Rank	Conference Rank	Value	National Leader	Value	Conference Leader	Value
Assist Turnover Ratio (250 ranked)	Hannah Whitish Sam Haiby	120 207	9 16	1.63 1.36	Kelly Campbell, DePaul	6.05	Sydney Wood, Northwestern	2.77
Assists (147 ranked)					Sabrina Ionescu, Oregon	190	Kathleen Doyle, Iowa	136
Assists Per Game (250 ranked)	Sam Haiby Hannah Whitish	210 218			Sabrina Ionescu, Oregon	8.6	Kathleen Doyle, Iowa	6.2
Blocked Shots (145 ranked)	Kate Cain	5	1	70	Sara Hamson, BYU		Kate Cain, Nebraska Ae'Rianna Harris, Purdue	70 70
Blocked Shots Per Game (227 ranked)	Kate Cain	8	1	3.18	Sara Hamson, BYU	4.48	Kate Cain, Nebraska	3.18
Defensive Rebounds per Game (30 ranked)					Natalie Kucowski, Lafayette	9.7		
Double Doubles (48 ranked)					Unique Thompson, Auburn	19	Taiye Bello, Minnesota	11
Field Goal Attempts (148 ranked)					Lindsey Pulliam, Northwestern	396	Lindsey Pulliam, Northwestern	396
Field Goals Made (148 ranked)					Chelsey Perry, UT Martin	175	Lindsey Pulliam, Northwestern	154
Field-Goal Percentage (250 ranked)					Monika Czinano, Iowa	69.4	Monika Czinano, Iowa	69.4
Final Points (200 ranked)					Stella Johnson, Rider	478	Kamaria McDaniel, Penn St.	437
Free Throw Attempts (149 ranked)	Leigha Brown	52	7	116	Keni Jo Lippe, Oral Roberts	171	Kamaria McDaniel, Penn St.	150
Free Throws Made (142 ranked)	Leigha Brown	37	5	90	Keni Jo Lippe, Oral Roberts	136	Kathleen Doyle, Iowa	114
Free-Throw Percentage (250 ranked)	Leigha Brown	154	5	77.6	Jaylyn Agnew, Creighton	93.0	Makenzie Meyer, Iowa	84.6
Minutes Played (150 ranked)					Taylor Kalmer, San Diego St.	891:11	Karissa McLaughlin, Purdue	813:30
Minutes Played Per Game (150 ranked)					Rose Caverly, Vermont	39.40	Arella Guirantes, Rutgers	36.04
Offensive Rebounds per Game (30 ranked)					Antoinette Lewis, South Alabama	5.4	Taiye Bello, Minnesota	4.5
Points Per Game (250 ranked)					Stella Johnson, Rider	25.2	Kamaria McDaniel, Penn St.	19.9
Rebounds (145 ranked)	Kate Cain	131	9	167	Natalie Kucowski, Lafayette	265	Taiye Bello, Minnesota	220
Rebounds Per Game (249 ranked)	Kate Cain	181	9	7.6	Natalie Kucowski, Lafayette	13.3	Taiye Bello, Minnesota	10.5
Steals (137 ranked)					Stephanie Karcz, Loyola Maryland	122	Veronica Burton, Northwestern	81
Steals Per Game (249 ranked)					Stephanie Karcz, Loyola Maryland	5.81	Veronica Burton, Northwestern	3.68
Three-Point Field Goals Attempted (147 ranked)	Hannah Whitish	107	5	129	Taylor Robertson, Oklahoma	233	Karissa McLaughlin, Purdue	158
Three-Point Field Goals Made (140 ranked)	Hannah Whitish	73	6	49	Taylor Robertson, Oklahoma	105	Makenzie Meyer, Iowa Taylor Mikesell, Maryland	57 57
Three-Point Field Goals Per Game (249 ranked)	Hannah Whitish	108	6	2.23	Taylor Robertson, Oklahoma	5.00	Makenzie Meyer, Iowa Taylor Mikesell, Maryland	2.59 2.59
Three-Point Field-Goal Percentage (178 ranked	Hannah Whitish	69	5	38.0	Abi Scheid, Northwestern	50.5	Abi Scheid, Northwestern	50.5
Triple Doubles (3 ranked)					Sabrina Ionescu, Oregon	5		

Iowa - 2019-20 Women's Basketball Ranking Summary thru games 02/03/2020

Statistic		Conference	Value	National Leader	Value	Conference	Value
	Rank	Rank				Leader	value
Assist Turnover Ratio (348 ranked)	16	2	1.27	Oregon	1.87	Northwestern	1.51
Assists (348 ranked)	5	1	438	Drake	473	lowa	438
Assists Per Game (348 ranked)	4	1	19.9	Baylor	23.0	lowa	19.9
Blocked Shots (347 ranked)	94	9	82	South Carolina	183	Nebraska	128
Blocked Shots Per Game (348 ranked)	117	9	3.7	South Carolina	8.3	Nebraska	5.8
Defensive Rebounds per Game (30 ranked)				Oregon St.	32.6		
Fewest Fouls (345 ranked)	96	3	330	Penn	216	Northwestern	309
Fewest Turnovers (348 ranked)	204	10	344	Penn		Northwestern	266
				Princeton	192		
Field-Goal Percentage (348 ranked)	5	1		Baylor		Iowa	48.2
Field-Goal Percentage Defense (348 ranked)	174	9		Baylor	30.7	Rutgers	33.5
Free Throw Attempts (348 ranked)	22	2	445	Troy	553	Indiana	451
Free Throws Made (348 ranked)	9	1	331	Denver	384	Iowa	331
Free-Throw Percentage (348 ranked)	50	2	74.4	William & Mary	80.1	Minnesota	75.6
Offensive Rebounds per Game (30 ranked)				Troy	23.4	Maryland	16.0
Personal Fouls Per Game (348 ranked)	46	3	15.0	UConn	11.0	Northwestern	14.0
Rebound Margin (348 ranked)	214	13	-1.0	Troy	15.1	Maryland	8.2
Rebounds (348 ranked)	149	11	806	Troy	1,109	Maryland	925
Rebounds Per Game (348 ranked)	227	11	36.64	Troy	55.45	Maryland	42.05
Scoring Defense (348 ranked)	275	12	68.9	Princeton	49.3	Rutgers	55.0
Scoring Margin (348 ranked)	52	5	10.2	Baylor	34.1	Maryland	24.7
Scoring Offense (348 ranked)	14	2	79.0	Oregon	86.2	Maryland	81.7
Steals (348 ranked)	155	9	168	Alcorn	309	Maryland	283
Steals Per Game (348 ranked)	190	9	7.6	Alcorn	14.7	Maryland	12.9
Three Pt FG Defense (348 ranked)	105	6	29.6	Old Dominion	23.0	Indiana	25.2
Three-Point Field Goals Attempted (150 ranked)	79	3	462	FGCU	839	Ohio St.	489
Three-Point Field Goals Made (348 ranked)	34	1	170	FGCU	280	Iowa	170
Three-Point Field Goals Per Game (348 ranked)	46	1	7.7	FGCU	11.7	Iowa	7.7
Three-Point Field-Goal Percentage (348 ranked)	22	2	36.8	Baylor	41.5	Maryland	37.1
Turnover Margin (348 ranked)	184	10	-0.09	FGCU	10.79	Maryland	7.09
Turnovers Forced (348 ranked)	222	11	15.55	Alcorn	28.14	Maryland	22.55
Turnovers Per Game (348 ranked)	148	9	15.6	FGCU	10.5	Northwestern	12.1
Won-Lost Percentage (347 ranked)	24	2	81.8	Gonzaga	95.7	Northwestern	86.4

Statistic	Player	National Rank	Conference Rank	Value	National Leader	Value	Conference Leader	Value
Assist Turnover Ratio (250 ranked)	Kathleen Doyle Makenzie Meyer	126 160		1.62 1.51	Kelly Campbell, DePaul	6.05	Sydney Wood, Northwestern	2.77
Assists (147 ranked)	Kathleen Doyle Makenzie Meyer	5 72	1		Sabrina Ionescu, Oregon	190	Kathleen Doyle, Iowa	136
Assists Per Game (250 ranked)	Kathleen Doyle Makenzie Meyer	8 109		6.2	Sabrina Ionescu, Oregon	8.6	Kathleen Doyle, Iowa	6.2
Blocked Shots (145 ranked)	Amanda Ollinger	39	3	41	Sara Hamson, BYU	94	Kate Cain, Nebraska Ae'Rianna Harris, Purdue	70 70
Blocked Shots Per Game (227 ranked)	Amanda Ollinger	51	4	1.86	Sara Hamson, BYU	4.48	Kate Cain, Nebraska	3.18
Defensive Rebounds per Game (30 ranked)					Natalie Kucowski, Lafayette	9.7		
Double Doubles (48 ranked)					Unique Thompson, Auburn	19	Taiye Bello, Minnesota	11
Field Goal Attempts (148 ranked)	Kathleen Doyle	78	4	294	Lindsey Pulliam, Northwestern	396	Lindsey Pulliam, Northwestern	396
Field Goals Made (148 ranked)	Kathleen Doyle Monika Czinano	51 55	4 5	135 134	Chelsey Perry, UT Martin	175	Lindsey Pulliam, Northwestern	154
Field-Goal Percentage (250 ranked)	Monika Czinano Kathleen Doyle	1 143	1 10	69.4 45.9	Monika Czinano, Iowa	69.4	Monika Czinano, Iowa	69.4
Final Points (200 ranked)	Kathleen Doyle Makenzie Meyer Monika Czinano	20 115 167	3 7 11	411 329 309		478	Kamaria McDaniel, Penn St.	437
Free Throw Attempts (149 ranked)	Kathleen Dovle	11	2	144	Keni Jo Lippe, Oral Roberts	171	Kamaria McDaniel, Penn St.	150
Free Throws Made (142 ranked)	Kathleen Doyle	9	1	114	Keni Jo Lippe, Oral Roberts	136	Kathleen Doyle, Iowa	114
Free-Throw Percentage (250 ranked)	Makenzie Meyer Kathleen Doyle	35 123	1 3	84.6 79.2	Jaylyn Agnew, Creighton	93.0	Makenzie Meyer, Iowa	84.6
Minutes Played (150 ranked)	Makenzie Meyer Kathleen Doyle	36 102	4 8	773:36 735:57	Taylor Kalmer, San Diego St.	891:11	Karissa McLaughlin, Purdue	813:30
Minutes Played Per Game (150 ranked)	Makenzie Meyer	85	3	35.16	Rose Caverly, Vermont	39.40	Arella Guirantes, Rutgers	36.04
Offensive Rebounds per Game (30 ranked)					Antoinette Lewis, South Alabama	5.4	Taiye Bello, Minnesota	4.5
Points Per Game (250 ranked)	Kathleen Doyle Makenzie Meyer Monika Czinano	33 174 189	4 7 8	18.7 15.0 14.7		25.2	Kamaria McDaniel, Penn St.	19.9
Rebounds (145 ranked)	Amanda Ollinger	61	3	189	Natalie Kucowski, Lafayette	265	Taiye Bello, Minnesota	220
Rebounds Per Game (249 ranked)	Amanda Ollinger	91	5	8.6	Natalie Kucowski, Lafayette	13.3	Taiye Bello, Minnesota	10.5
Steals (137 ranked)					Stephanie Karcz, Loyola Maryland	122	Veronica Burton, Northwestern	81
Steals Per Game (249 ranked)					Stephanie Karcz, Loyola Maryland	5.81	Veronica Burton, Northwestern	3.68
Three-Point Field Goals Attempted (147 ranked)	Makenzie Meyer	68	2	140	Taylor Robertson, Oklahoma	233	Karissa McLaughlin, Purdue	158
Three-Point Field Goals Made (140 ranked)	Makenzie Meyer	30	1	57	Taylor Robertson, Oklahoma	105	Makenzie Meyer, Iowa Taylor Mikesell, Maryland	57 57
Three-Point Field Goals Per Game (249 ranked)	Makenzie Meyer	45	1	2.59	Taylor Robertson, Oklahoma	5.00	Makenzie Meyer, Iowa Taylor Mikesell, Maryland	2.59 2.59
Three-Point Field-Goal Percentage (178 ranked)	Makenzie Meyer	42	4	40.7	Abi Scheid, Northwestern	50.5	Abi Scheid, Northwestern	50.5
Triple Doubles (3 ranked)	· ·				Sabrina Ionescu, Oregon	5		

NEBRASKA RADIO & TV ROSTER



Makenzie Helms 5-8, Freshman, Guard East Haven, Connecticut



Trinity Brady 5-11, Freshman, Guard Indianapolis, Indiana



Hannah Whitish 5-9, Senior, Guard Barneveld, Wisconsin



Sam Haiby 5-9, Sophomore, Guard Moorhead, Minnesota



Nicea Eliely 6-1, Senior, Guard Colorado Springs, Colorado



Kristian Hudson 5-5, Senior, Guard Birmingham, Alabama



Ashtyn Veerbeek 6-2, Sophomore, Forward Sioux Center, Iowa



Grace Mitchell 6-2, Senior, Forward Wellington, Kansas



Kate Cain 6-5, Junior, Center Middletown, New York



Leigha Brown 6-1, Sophomore, Guard Auburn, Indiana



Taylor Kissinger 6-1, Junior, Guard/Forward Minden, Nebraska



Isabelle Bourne 6-2, Freshman, Forward Canberra, Australia



Kayla Mershon 6-3, Sophomore, Forward Chanhassen, Minnesota



Ashley Rudolph Athletic Trainer Fourth Season



Stuart Hart Strength & Conditioning Coach Third Season





Tom Goehle Assistant Coach Fourth Season



Chuck Love Assistant Coach Fourth Season



Tandem Mays Assistant Coach Fourth Season



Amy Williams Head Coach Fourth Season