# NEBRASKA

#### **WOMEN'S BASKETBALL GAME NOTES**

VS. ILLINOIS (FEB. 22)

#### 2019-20 RESULTS (16-11, 6-10 BIG TEN)

2019-20	KESULI S (10-11, 0-10 BIG 1 EN)	
Date	Opponent Time/Result	
Nov. 2	Rogers State (exhibition) W, 97-33	
Nov. 6	Alabama A&M [BTN+] W, 68-46	
Nov. 10	at Missouri [SECN+] W, 90-85 OT	
Nov. 14	Morgan State [BTN+] W, 78-55	
Nov. 17	SIUE [BTN+] (Alumni Weekend) W, 63-49	
Nov. 20	Southern [BTN+] (Toys4Tots) W, 73-39	
Nov. 24	Creighton [BTN+] L, 74-79	
Nov. 29-30	South Point Shootout (Las Vegas)	
Nov. 29	vs. USC [Vimeo] W, 67-54	
Nov. 30	vs. Sacred Heart [Vimeo] W, 72-49	
Dec. 4	Duke [BTN] (B1G/ACC Challenge) W, 83-79	
Dec. 14	Oral Roberts [BTN+] W, 77-67	
Dec. 22	Manhattan [BTN+] W, 71-51	
Dec. 28	Iowa* [BTN+] W, 78-69	
Dec. 31	at Michigan State* [BTN] L, 70-78 OT	
Jan. 4	(24) Minnesota* [BTN] W, 72-58	
Jan. 9	Wisconsin* [NET/BTN+] W, 65-50	
Jan. 12	at Rutgers* [BTN+] L, 65-69	
Jan. 16	at (20) Maryland* [BTN] L, 69-87	
Jan. 19	Michigan* [BTN] (Red Cross) W, 74-71	
Jan. 22	Purdue* [BTN+] L, 68-76	
Jan. 25	at Wisconsin* [BTN] W, 72-71	
Jan. 30	at Minnesota* [BTN+] L, 61-67	
Feb. 2	Ohio State* [NET-2/BTN+] L, 74-80 OT	
Feb. 6	at (20) Iowa* [BTN+] L, 60-76	
Feb. 9	(18) Indiana* [BTN+] (Play4Kay) L, 53-57	
Feb. 13	Penn State* [NET/BTN+] W, 75-58	
Feb. 16	at (19) Northwestern* [BTN+] L, 56-60	
Feb. 19	at Ohio State* [BTN+] L, 52-65	
Feb. 22	Illinois* [BTN+] (Senior Day) 2 p.m.	
Feb. 27	at (24) Indiana* [BTN] 5 p.m.	
March 4-8	at Big Ten Tournament (Indianapolis)	
March 16	NCAA Selection Show [ESPN]	
March 20-23	NCAA 1st & 2nd Rounds [ESPN] TBA	
March 27-30	NCAA Regionals [ESPN] TBA	
	Dallas, Ft. Wayne, Greenville, Portland	

April 3-5 NCAA Women's Final Four (New Orleans) TBA All times listed are Central. Home games in bold at Pinnacle Bank Arena. ^- Denotes Big Ten Conference game. All of Nebraska's regular-season games can be heard live on the Husker Sports Network, including B107.3 FM in Lincoln and ESPN 590 AM (or CD105.9 FM) in Omaha, and free on Huskers.com. [BTN] - Big Ten Network; [BTN+] - Live Video Streams of live BTN and BTN+ games

HUSKERS.COM TICKETS: 1-800-8-BIG-RED







**6-10 BIG TEN** 

#### NEBRASKA CORNHUSKERS VS. ILLINOIS FIGHTING ILLINI

Saturday, Feb. 22, 2020, 2 p.m. (CT) Pinnacle Bank Arena (15,000) - Lincoln, Nebraska Tickets: Huskers.com

Live Video: BTN+ (Student U)

Live Radio: Husker Sports Network (1:45 p.m.) Matt Coatney (PBP), Jeff Griesch (Analyst) Lincoln - B107.3 FM; Omaha - ESPN 590 AM Huskers.com, Huskers App, Tuneln



#### **HUSKERS HOPE TO HONOR SENIORS WITH WIN SATURDAY**

- The Nebraska women's basketball team will complete its 2019-20 regular-season home schedule by playing host to Illinois on Senior Day on Saturday afternoon in Lincoln.
- Tip-off between the Huskers (16-11, 6-10 Big Ten) and the Fighting Illini (11-15, 2-13 Big Ten) is set for 2 p.m. (CT) at Pinnacle Bank Arena with tickets on sale now at Huskers.com.
- Live radio coverage of Saturday's game can be heard on B107.3 FM in Lincoln and ESPN 590 AM in Omaha beginning at 1:45 p.m. (CT). Stations across the state will also carry the broadcast on the Learfield IMG College Husker Sports Network. Free live audio can be found at Huskers.com, the Huskers App and on TuneIn.
  - Live video will be provided by Nebraska's BTN Student U for BTN+ subscribers.
- Saturday's game will mark the final regular-season home game for four Nebraska seniors Nicea Eliely, Kristian Hudson, Grace Mitchell and Hannah Whitish. Eliely, Mitchell and Whitish have each played more than 100 games in Husker uniforms since joining the Nebraska program as freshmen in 2016-17. The trio also helped the Huskers earn a trip to the 2018 NCAA Tournament and hopes to help Nebraska to another postseason bid in 2020. Hudson is in her second season as a graduate transfer for the Huskers after playing her first three seasons at Florida International.
  - The quartet of Nebraska seniors will be honored on the court during postgame ceremonies.
- Nebraska is coming off a 65-52 setback at RPI No. 22 Ohio State on Wednesday. The Huskers struggled with their shooting strokes through the first three quarters but continued to fight and play solid defense against the Buckeyes, who averaged 84 points through their previous five games.
- The Huskers have held four straight Big Ten foes to 65 or fewer points. At the same time, Nebraska has failed to score 65 points of its own in four of the last five contests.
- Kate Cain continues to rewrite the Nebraska record book for blocked shots. The 6-5 center from Middletown, N.Y., has smashed the Husker career mark with 274 blocks in 89 games. The previous record, which stood for 38 years, was 238 blocks in 136 games by Janet Smith (1979-82).
- Cain's two blocks at Ohio State Wednesday also placed her in a tie for 10th on the Big Ten career block list with former Illinois forward Alex Wittinger (2016-19).
- Cain has pushed her Nebraska junior season record total to 95 blocks the second-best season total overall in school history, trailing only her 100 blocks as a freshman in 2017-18. Cain leads the Big Ten and ranks third nationally with 3.5 blocks per game.

#### **NEBRASKA ROSTER & STATISTICS**

No.	Player	Ht.	CI.	Pos.	G-GS	PPG	RPG	APG	SPG	BPG
1	Makenzie Helms	5-8	Fr.	G	10-0	0.8	0.5	0.7	0.1	0.0
2	Trinity Brady	5-11	Fr.	G	17-0	1.6	1.1	0.2	0.2	0.1
3	Hannah Whitish***	5-9	Sr.	G	27-27	8.9	3.2	3.5	1.0	0.1
4	Sam Haiby*	5-9	So.	G	27-27	10.4	4.0	3.3	1.4	0.3
5	Nicea Eliely***	6-1	Sr.	G/F	27-27	8.4	4.1	2.4	1.1	0.6
11	Kristian Hudson*	5-5	RSr.	G	17-0	0.9	0.8	0.5	0.3	0.0
13	Ashtyn Veerbeek*	6-2	So.	F	26-26	7.3	4.5	1.0	0.6	0.4
14	Grace Mitchell***	6-2	Sr.	F	20-0	1.3	1.0	0.1	0.3	0.1
31	Kate Cain**	6-5	Jr.	С	27-27	9.6	7.7	0.7	0.7	3.5
32	Leigha Brown*	6-1	So.	G/F	27-0	13.6	3.4	2.0	0.5	0.1
33	Taylor Kissinger** (Out)	6-1	Jr.	G/F	5-0	8.4	2.8	1.2	0.6	0.0
34	Isabelle Bourne	6-2	Fr.	F	27-0	5.9	4.5	0.5	0.5	0.9
44	Kayla Mershon*	6-3	So.	F	26-0	1.4	2.6	0.5	0.3	0.2

#### **NEBRASKA CORNHUSKERS**

#### (16-11, 6-10 BIG TEN)

(10-	II, O-IU DIG I EIN	,				
No.	Player	Ht.	Yr.	Pos.	<b>PPG</b>	<b>RPG</b>
13	Ashtyn Veerbeek	6-2	So.	F	7.3	4.5
31	Kate Cain	6-5	Jr.	С	9.6	7.7
3	Hannah Whitish	5-9	Sr.	G	8.9	3.2
4	Sam Haiby	5-9	So.	G	10.4	4.0
5	Nicea Eliely	6-1	Sr.	G	8.4	4.1
Off t	he Bench					
32	Leigha Brown	6-1	So.	F	13.6	3.4
34	Isabelle Bourne	6-2	Fr.	F	5.9	4.5
2	Trinity Brady	5-11	Fr.	G	1.6	1.1
44	Kayla Mershon	6-3	So.	F	1.4	2.6
14	Grace Mitchell	6-2	Sr.	F	1.3	1.0
11	Kristian Hudson	5-5	RSr.	.G	0.9	0.8
1	Makenzie Helms	5-8	Fr.	G	8.0	0.5
Out f	or Season					
33	Taylor Kissinger	6-1	Jr.	G	8.4	2.8
Head	Coach: Amy William	ıs (Ne	brasl	ка, 19	98)	
	th Season at Nebra					
13th	Season Overall (25	1-169	١			

#### **ILLINOIS FIGHTING ILLINI**

#### (11-15, 2-13 BIG TEN)

VIII-IS	), 2-13 DIG 1 LIV					
No.	Player	Ht.	Yr.	Pos.	<b>PPG</b>	RPG
44	Kennedi Myles	6-2	Fr.	F	8.9	8.4
50	Ali Andrews	6-2	Sr.	F	8.6	3.7
1	Brandi Beasley	5-7	Sr.	G	8.2	2.2
10	Jeanae Terry	5-11	Fr.	G	6.2	3.6
13	Petra Holesinska	5-9	RJr.	G	13.8	2.9
Off th	ne Bench					
11	Jada Peebles	5-10	Fr.	G	5.2	0.9
30	Courtney Joens	5-10	Sr.	G	5.1	3.7
23	Mackenzie Blazek	6-3	So.	F	4.6	4.1
0	J-Naya Ephraim	5-9	So.	G	2.7	2.4
5	Cierra Rice	5-9	RSr.	G	2.7	0.7
21	Nancy Panagiotopoulou	6-3	RSo	.F	1.2	0.8
2	Lyric Robins		Jr.	F	0.8	0.8
4	Ćarolyn Weleski	5-10	So.	G	0.5	0.5
12		5-7	Fr.	G	0.4	0.0
Head	Coach: Nancy Fahe	ev (Wi	scon	sin, 1	981)	
	Season at Illinois (3					
	Season Overall (767					

#### **HUSKER NUGGETS**

- The Big Ten features 11 teams in the top 64 of the Massey Ratings: Maryland (4), Northwestern (7), Iowa (15), Indiana (16), Ohio State (28), Michigan (30), Purdue (34), Rutgers (36), Nebraska (48), Michigan State (53), Minnesota (59).
- The Big Ten has 11 teams in the NCAA RPI Top 100: Maryland (3), Northwestern (10), Iowa (12), Indiana (19), Ohio State (22), Michigan (35), Purdue (37), Rutgers (46), Minnesota (72), Nebraska (86), Michigan State (92).
- Through 27 games, Nebraska is allowing an average of 64.6 points per game, after allowing 70.1 points per game last season. NU's 2018 NCAA Tournament team allowed 63.6.
- Opponents are shooting 36.7 percent from the field and 31 percent from three-point range against NU. Last year, Husker foes hit 41.1 percent, including 33.4 percent from three. In 2017-18, Nebraska led the Big Ten in field goal percentage defense (.371) and three-point field goal percentage defense (.299).
   Nebraska has held eight opponents to 55 points or less this season. Last year, NII held only two
- Nebraska has held eight opponents to 55 points or less this season. Last year, NU held only two foes (Radford-39, Kansas-52) to 55 or less. NU held 11 opponents to 55 or less in 2017-18.
- NU's bench has outscored opponent reserves in 22 of 27 games in 2019-20. The Husker bench has outscored opposing benches in 50 of the last 57 games, including double-digit edges 36 times.
  This season, NU's bench has outscored opposing benches 680-423 (25.2-15.7 ppg).
- Nebraska has hit 10 or more threes 19 times in the last three seasons (89 games), including four times in the last 18 contests. Through the first 20 seasons with the three-point shot in women's basketball (1988-2007), Nebraska hit 10 threes in a game just six times (311 games).

#### SCOUTING THE ILLINOIS FIGHTING ILLINI

- Illinois and Coach Nancy Fahey come to Lincoln with an 11-15 overall record and a 2-13 Big Ten mark following an 80-59 loss at Michigan on Wednesday night. Illinois got its second Big Ten win with a 70-66 victory at Penn State on Feb. 9. Illinois' other Big Ten win came with a 74-71 victory over Minnesota (Jan. 12).
- A member of the Women's Basketball Hall of Fame, Fahey led Washington University in St. Louis to five NCAA Division III national championships in her 31 seasons as head coach of the Bears.
  - Former Nebraska assistant LaKale Malone is the associate head coach for the Illini.
- Illinois is led by junior shooter Petra Holesinska, who is averaging 13.8 points and 2.9 rebounds. Holesinska ranks among the Big Ten's best long-range shooters, hitting 42.7 percent (67-157) of her threes, including 37.8 percent in league play.
- Holesinska is the only Illini player averaging in double figures, but Kennedi Myles has added 8.9 points and a team-best 8.4 rebounds. Myles, a 6-2 freshman forward, averaged a double-double with 10.8 points and 10.5 rebounds in non-conference play, but her production has dipped to 7.4 points and 6.8 boards in her first season of league action.
- Senior Ali Andrews adds size, experience and a long-range threat for the Illini. The 6-2 forward is averaging 8.6 points and 3.7 rebounds. She is shooting 38.6 percent (34-88) from long range.
- Brandi Beasley joins Andrews as a senior in the starting five, averaging 8.2 points, 2.2 rebounds and 2.3 assists. Beasley has started more than 100 games in her Illinois career and posted career numbers of more than 1,300 points, 400 rebounds and 400 assists. She had 21 points, six rebounds and three assists in Wednesday's loss at Michigan.
- Freshman Jeanae Terry, a 5-11 guard, is averaging 6.2 points and 3.6 rebounds while rounding out the starting five. Another freshman, 5-10 guard Jada Peebles, has started 11 games during the season, and has contributed 5.2 points.
- Seniors Courtney Joens (5.1 ppg, 3.7 rpg) and Cierra Rice (2.7 ppg) and sophomores Mackenzie Blazek (4.6 ppg, 4.1 rpg) and J-Naya Ephraim (2.7 ppg, 2.4 rpg) complete the list of significant contributors for the Fighting Illini.
- In Big Ten play, Illinois has been outscored by an average of 18.8 points per game (76.6-57.8), taking 11 of its 13 Big Ten losses by double digits. The Illini have been out-rebounded 43.3-30.1 (-13.2 rpg) in conference action this season. Last year, Illinois was outscored by an average of 10 points (74.3-64.3) and out-rebounded by 6.9 points (39.4-32.5) in league play. The Illini have not had a winning season since 2012-13 (19-14, 9-7), which is the last time Illinois won more than six Big Ten games.

#### NEBRASKA VS. ILLINOIS SERIES HISTORY

- Nebraska owns a 13-5 edge in the all-time series with Illinois, including a 77-67 win in the last meeting between the schools in Champaign on Jan. 17, 2019. Freshman Ashtyn Veerbeek led four Huskers in double figures with 19 points and eight rebounds off the bench.
- The Huskers own a three-game series winning streak since losing to the Illini 79-70 in the Big Ten Tournament in Indianapolis (March 1, 2017). Hannah Whitish (16) and Nicea Eliely (14) combined for 30 points, 10 rebounds and 15 assists for Nebraska as freshmen in that game, but Illini freshmen Ali Andrews (24) and Brandi Beasley (20) joined forces for 44 points, 12 rebounds and six steals.
- Overall, Nebraska is 6-2 against Illinois in Champaign, 1-2 on neutral courts and 6-1 against the Illini in Lincoln. Nebraska has won four straight games against Illinois in Lincoln.
- Nebraska's series with Illinois dates back to an 89-86 Husker win over the Illini at the Bob Devaney Sports Center in Lincoln on March 3, 1982.

#### **NEBRASKA STREAKS**

- Kate Cain owns Nebraska's longest streak of consecutive starts (88).
- Nicea Eliely owns Nebraska's second-longest streak of starts (83).
- Kate Cain has recorded multiple blocks in 10 consecutive games and 21 of 27 games this season.
- Nicea Eliely and Leigha Brown are the only Huskers to score points in each of Nebraska's first 27 games this season.
  - Kate Cain is the only Husker to record at least one rebound in all 27 games this season.
- Eliely was the only Husker to score in all 30 games last season, and the only Husker to score in all of Nebraska's games against Big Ten Conference foes. She has scored in 61 consecutive games overall. She did not score in a win over Penn State on Feb. 22, 2018, the only time in the past three seasons (including 2019-20, 81 games) that Eliely was shut out.
- The Huskers have knocked down at least one three in 369 straight games dating back to a loss at UTEP on Dec. 20, 2008. Nebraska has hit at least two three-pointers in 248 consecutive games.

#### **NUMBERS TO WATCH**

- (1) Kristian Hudson needs one assist to reach 400 in her career (383 at FIU).
- (1) Leigha Brown's next assist will be the 100th of her career.
- (2) Sam Haiby needs two rebounds to reach 200 in her career.
- (3) Ashtyn Veerbeek needs three points to reach 400 in her career.
- (4.0) Kate Cain and Kristian Hudson posted perfect 4.0 grade-point averages during the fall semester of 2019.
- (5) Kate Cain is five blocks away from her own Nebraska single-season block record (100) set as a freshman in 2017-18. Cain owns the top three season block totals in school history.

#### **HUSKERS ANNOUNCE KISSINGER OUT FOR SEASON**

- Nebraska women's basketball coach Amy Williams announced on Dec. 14 that junior guard Taylor Kissinger would undergo hip surgery in early January and be out for the rest of the season. Kissinger underwent surgery on Friday, Jan. 3.
- Kissinger, who was bothered by the nagging injury for several months, averaged 8.4 points and 2.8 rebounds off the bench in five games this season. She missed four games in the concussion protocol after playing in the season-opening win over Alabama A&M (Nov. 6).
- In Nebraska's win over Duke in the Big Ten/ACC Challenge (Dec. 4), Kissinger led the Huskers with 19 points, including a career-high-matching six three-pointers. She also dished out four assists.
- Last season, Kissinger led the Big Ten and ranked No. 4 nationally in three-point field goal percentage (.456, 62-136).
- In her first two seasons, Kissinger averaged 9.4 points and 3.6 rebounds while competing in 55 games with 31 starts.
- Because she only played in five games this season, Kissinger is expected to regain her junior season of eligibility in 2020-21.

### WHITISH SHOOTS FOR ANOTHER ALL-BIG TEN HONOR

- All-Big Ten guard Hannah Whitish closed 2018-19 by earning honorable-mention All-Big Ten recognition as a junior. She was second-team All-Big Ten as a sophomore in 2017-18.
- Whitish is averaging 8.9 points, 3.2 rebounds and 3.5 assists as a senior.
- In Big Ten play, she ranks third among the Huskers with 9.7 points per game.
- Whitish became the first Husker in history to hit the combined career milestones of 1,000 points, 400 assists and 200 three-pointers, crossing the 400-assist plateau in the win over Duke.
- She ranks ninth in career points (1,205) and third in assists (458) among active Big Ten players.
- The 5-9 guard from Barneveld, Wis., heads into Senior Day against Illinois ranked No. 19 at Nebraska with 1,205 points. She needs 38 to tie Brooke Schwartz (1,243, 1997-2000) at No. 18 on the all-time Husker scoring list.
- Whitish poured in a season-high 20 points with a careerhigh-tying six threes in a win over Michigan (Jan. 19). She added five assists with no turnovers against the Wolverines.
- She scored 17 in a win over No. 24 Minnesota (Jan. 4) and added 13 at Minnesota (Jan. 30).
- Whitish produced a 16-point effort when she also tied a career high with four steals and drew a pair of charges against Ohio State (Feb. 2).
- She had 15 points on five threes in a win over Sacred Heart (Nov. 30). She earned a spot on the All-South Point Shootout team for her performances in Las Vegas (Nov. 29-30).
  - She managed 14 points and five assists while knocking down four threes at lowa (Feb. 6).
  - Whitish opened the season with 12 points on 4-of-6 threes in a win over Alabama A&M (Nov. 6).
- She added 12 points on team highs of seven rebounds, five assists and a career-high-tying four steals in an overtime win at Missouri (Nov. 10).



(#3) Hannah Whitish, 5-9, Sr., Guard

#### **ROSTER IN-DEPTH**

<b>HUSKER PRONUNCIAT</b>	ION GUIDE
Isabelle Bourne	BORN
Leigha Brown	LEE-uh
Nicea Eliely	NY-see-uh E-ly-lee
Sam Haiby	HÝ-bee
Taylor Kissinger	KISS-in-jur
Kayla Mershon	MERR-shawn
Ashtyn Veerbeek	
Hannah Whitish	WHITE-ish
Tom Goehle (Assistant Coach)	GAILY

#### **HUSKER HOMES**

The 13 members of the 2019-20 Husker women's basketball team came to Nebraska from 10 states and Australia.

Alabama (1): Kristian Hudson Colorado (1): Nicea Eliely Connecticut (1): Makenzie Helms Indiana (2): Trinity Brady, Leigha Brown Iowa (1): Ashtyn Veerbeek Kansas (1): Grace Mitchell Minnesota (2): Sam Haiby, Kayla Mershon

Nebraska (1): Taylor Kissinger New York (1): Kate Cain Wisconsin (1): Hannah Whitish

Wisconsin (1): Hannah Whitish Australia (1): Isabelle Bourne

#### **HUSKERS BY CLASS**

Seniors (4): Nicea Eliely, Kristian Hudson, Grace Mitchell, Hannah Whitish Juniors (2): Kate Cain, Taylor Kissinger Sophomores (4): Leigha Brown, Sam Haiby Kayla Mershon, Ashtyn Veerbeek Freshmen (3): Isabelle Bourne, Trinity Brady, Makenzie Helms

## HUSKERS BY MAJOR Applied Science (Master's): Kristian Hudson

Business Administration: Nicea Eliely
Criminology & Criminal Justice: Trinity Brady
Management: Leigha Brown, Kate Cain
Ashtyn Veerbeek, Hannah Whitish
Marketing: Kayla Mershon
Mathematics Education: Taylor Kissinger
Nutrition & Health Sciences: Grace Mitchell
Political Science: Makenzie Helms
Undeclared: Isabelle Bourne, Sam Haiby

#### 2019-20 NEBRASKA CORNHUSKERS

No.	Name	Pos.	Ht.	CI.	Hometown (High School/Other School)	Worth Noting
1	Makenzie Helms	G	5-8	Fr.	East Haven, Conn. (East Haven)	2019 Connecticut Gatorade High School Player of the Year
2	Trinity Brady	G	5-11	Fr.	Indianapolis, Ind. (Hamilton Heights, Tenn.	No. 106 Player, Prospects Nation (2019); IBCA Supreme 15 Underclass (Indiana, 2018)
3	Hannah Whitish***	G	5-9	Sr.	Barneveld, Wis. (Barneveld)	Two-Time All-Big Ten; No. 3 at NU (253 3FGM); No. 6 at NU (458 assists)
4	Sam Haiby*	G	5-9	So.	Moorhead, Minn. (Moorhead)	Career-high 28 points in win at Mizzou (11/10); Leads NU in steals
5	Nicea Eliely**	G/F	6-1	Sr.	Colorado Springs, Colo. (Rampart)	NU Defensive MVP (2017, 2019); 12th Husker w/900 pts, 400 reb, 200 assists
11	Kristian Hudson*	G	5-5	RSr.	Birmingham, Ala. (Clay-Chalkville/FIU)	87 Starts, 1,076 Points, 383 Assists at FIU; Medical redshirt 2018-19 (foot)
13	Ashtyn Veerbeek*	F	6-2	So.	Sioux Center, Iowa (Western Christian)	Season highs 14 points vs. Duke (12/4) at Rutgers (1/12)
14	Grace Mitchell***	F	6-2	Sr.	Wellington, Kan. (Wellington)	2016 Kansas HS POY (USA Today), Career-high 10 pts vs. UMKC (11/14/17)
31	Kate Cain**	С	6-5	Jr.	Middletown, N.Y. (Pine Bush)	NU Career Block Record (274); 5 Big Ten double-doubles; Big Ten Block Leader
32	Leigha Brown*	G/F	6-1	So.	Auburn, Ind. (DeKalb)	Career-high 30 pts vs. Purdue (2/10); NU leading scorer (13.6 ppg, 2019-20)
33	Taylor Kissinger**	G/F	6-1	Jr.	Minden, Neb. (Minden)	Big Ten-best/No. 4 NCAA 45.6% 3FG (62-136) in 2018-19; Out for season (hip)
34	Isabelle Bourne	F	6-2	Fr.	Canberra, Australia (Institute of Sport)	Australian U19 National Team (Silver at 2019 FIBA World Championships)
44	Kayla Mershon*	F	6-3	So.	Chanhassen, Minn. (Minnetonka)	Started NU's final 14 games of 2018-19; made first start of 2019-20 vs. Manhattan

Head Coach: Amy Williams (Nebraska, 1998), 251-169 (13th season overall) 58-60 (Fourth season at Nebraska)

Assistant Coach: Tom Goehle, Fourth Season (Augustana, S.D., 1993)

Assistant Coach: Chuck Love, Fourth Season (Northwestern Oklahoma State, 2008)

Assistant Coach: Tandem Mays, Fourth Season (Tulsa, 2007)

Director of Operations: Amanda Hart, Fourth Season (Dakota Wesleyan, 2014)
Director of Recruiting Operations: Katie Adams, Fifth Season (Rutgers, 2008)
Women's Basketball Strength Coach: Stuart Hart, Third Season (Saint Leo, 1998)

Women's Basketball Athletic Trainer: Ashley Rudolph, Fourth Season (Michigan State, 2010)

Graduate Assistant Manager: Kristina Bayton (Maryland, 2018)

## **AMY WILLIAMS**

(NEBRASKA, 1998) (58-60, Fourth Seasons at Nebraska) (251-169, 13th Season Overall)

Big Ten Coach of the Year (2018) immit League Coach of the Year (2015, 2016) WNIT Championship Team (2016)



16

169

154 104

251

.467

<u>.593</u>

.597

.598

#### **NAIA**

2018-19

2019-20

Overall

Season	School	Won	Lost	Pct.
2007-08	Rogers State	13	18	.419
2008-09	Rogers State	18	14	.563
2009-10	Rogers State	21	11	.656
2010-11	Rogers State	23	10	.697
2011-12	Rogers State	22	12	.647
Total	5 seasons	97	65	.599
NCAA Divi	sion I			
2012-13	South Dakota	19	16	.543
2013-14	South Dakota	19	14	.576
2014-15	South Dakota	26	8	.765
2015-16	South Dakota	32	6	.842
2016-17	Nebraska	7	22	.241
2017 10	Mahuadia	24	11	454

#### WILLIAMS IN POSTSEASON

Nebraska

**Nebraska** 

13th season

Div. I Total 8th season

Year (Tournament)	Results
2018 (NCAA)	First Round
2016 (WNIT)	Champion
2015 (WNIT)	Second Round
2014 (NCAA)	First Round
2013 (WBI)	Semifinals
2012 (NAIA)	Elite Eight
2011 (NAIA)	First Round

#### **NOTING COACH WILLIAMS**

Four-Year Letterwinner Nebraska (1995-98)

NCAA Tournament (Nebraska, 2018) Summit League Regular-Season Champions (South Dakota, 2015, 2016) NCAA Tournament (South Dakota, 2014) Summit League Tournament Champions (2014) Four Summit League Championship Game Appearances Assistant Coach, Tulsa (2006-07) Assistant Coach, Oklahoma State (2002-05) Assistant Coach, Texas-San Antonio (2001) Graduate Assistant, Nebraska-Kearney (1999-2000)



Nebraska's 2019-20 Coaching Staff (from left): Assistant Coach Chuck Love, Assistant Coach Tandem Mays, Head Coach Amy Williams, Assistant Coach Tom Goehle.

- Whitish had 11 points, three rebounds and three assists in a win over Iowa (Dec. 28).
- Whitish has scored in double figures 12 times this season.
- Whitish has climbed to No. 6 on the Nebraska career assist list with 458.
- Whitish has led Nebraska in assists 14 times this season and has five or more assists 10 times.
- Whitish has ascended to No. 3 on the Nebraska career three-point list with 253. She is 14 threes away from Kiera Hardy at No. 2 (267, 2004-07).
- Whitish led the Huskers with 65 three-pointers in 2018-19, which was the third-best total by a junior in school history.
  - She led the Huskers with 10.1 points and 4.3 assists per game last season.
- Whitish erupted for a season-high 28 points at Purdue (Jan. 31, 2019). Whitish added a careerhigh 12 assists to notch her first career double-double. She also tied a career high with six threes.
- Whitish's 12 assists tied for the ninth-best total by a Husker in school history. Only three players in Nebraska history [Rachel Theriot (4), Kathy Hawkins (3), Stacy Imming (1)] have had more than 12 assists in a game.
- Whitish's career high of 29 points came as a sophomore in 2017-18 in back-to-back non-conference wins at Kansas and Drake.
- She owns a team-best 60 career double-figure scoring efforts (12, 2019-20; 17, 2018-19; 18, 2017-18; 13, 2016-17). She has six career 20-point games (1, 2016-17; 3, 2017-18; 1, 2018-19; 1, 2019-20).

#### CAIN LEADS BIG TEN, RANKS NO. 3 IN NCAA BLOCKS

- The greatest shot-blocker in Nebraska history, Kate Cain is in the midst of one of the most tenacious defensive stretches by any Husker ever. Over the last eight games, Cain is averaging 14.9 stops per game (67 defensive rebounds, 42 blocks, 10 steals). Through the first 19 games, Cain was one of the Big Ten's most effective defenders, averaging 8.4 stops (99 defensive rebounds, 53 blocks, 8 steals).
- Cain has taken her defense to a new level in the second half of Big Ten play, averaging 5.6 blocks over the last seven games, increasing her Big Ten-leading average to 3.5 blocks.
- In Big Ten play, Cain not only leads the conference in blocks (3.9 bpg), she also leads the league in defensive rebounds (7.3 drpg). While Cain is averaging a combined 11.2 combined stops per game in those two categories, no other Big Ten player is averaging 9.0. The only other Big Ten players averaging 2.0 blocks and 6.0 rebounds in conference play are Purdue's Ae'Rianna Harris (2.5 bpg, 6.3 drpg) and Iowa's Amanda Ollinger (2.1 bpg, 6.8 drpg).
- During league play, across the three primary defensive categories, Cain is responsible for 191 total stops (117 (#31) Kate Cain, 6-5, Jr., Center defensive rebounds, 62 blocks, 12 steals), while Ollinger ranks

second with 152 (102 defensive rebounds, 32 blocks, 18 steals) and Harris, who is the two-time reigning Big Ten Defensive Player of the Year is third with 144 (94 defensive rebounds, 37 blocks, 13 steals).

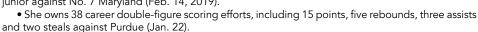
- Cain, who has shattered the Nebraska career block record (274), joined the Big Ten's all-time top 10 in blocks (274, Alex Wittinger, Illinois, 2016-19) with two blocks at Ohio State (Feb. 19).
- The 6-5 Cain owns 95 blocks on the year, needs five blocks to tie her Nebraska season record (100, 2017-18).
- Cain, who was among the 20 initial candidates for the 2020 Lisa Leslie Award, is averaging 9.6 points and 7.7 rebounds on the season.
- She owns five Big Ten double-doubles this season, including 12 points, 12 rebounds, seven blocks and a career-high four steals at No. 19 Northwestern (Feb. 16).
- Cain had 14 points, 13 rebounds and eight blocks against Ohio State (Feb. 2), before just missing a double-double with 13 points and nine boards at OSU (Feb. 19).
- She added five blocks each against both No. 20 Iowa and No. 18 Indiana before getting six blocks in a win over Penn State (Feb. 13).
- Since going without a block for the only time this season at No. 20 Maryland (Jan. 16), Cain owns three or more blocks in nine straight games, including at least five in each of her last six contests.
- Cain opened the 2019-20 season by recording eight blocks the third-best total in school history - in a win over Alabama A&M (Nov. 6). She added 10 points and seven rebounds in the win.
- She posted her third double-double with season highs of 19 points and 15 rebounds to go with six blocks in a win over No. 24 Minnesota (Jan. 4), earning a Big Ten Weekly Honor Roll spot (Jan. 6).
- Cain got her first double-double with 16 points and 12 rebounds in the win over Iowa (Dec. 28).
- She added her second double-double with 10 points, 14 rebounds and four blocks at Michigan State (Dec. 31).
  - She had 18 points with seven boards and three blocks vs. Creighton (Nov. 24).
  - Cain added 15 points, eight rebounds and four blocks in a win over Oral Roberts (Dec. 14).
  - She followed with 13 points and eight rebounds against Manhattan (Dec. 22).
- Cain played a strong all-around game with 12 points, five rebounds, five blocks and two steals in a win over Duke (Dec. 4).
- She had 12 points, seven rebounds and five blocks to go with two steals at No. 20 Iowa (Feb. 6), before adding 12 points, four boards, five blocks and two steals against No. 18 Indiana (Feb. 9).



- She produced double figures with 10 points and five rebounds in NU's win over USC (Nov. 29).
- She had 13 points, five rebounds, four blocks and a season-high three assists in a win over Morgan State (Nov. 14).
- Cain set the Nebraska season block record with 100 as a freshman. She finished No. 8 nationally in total blocks, and No. 7 in NCAA D-I and No. 1 in the Big Ten with 3.1 blocks per game in 2017-18.
  - She set the Nebraska sophomore block record with 79 in 2018-19.
- Cain set the Husker single-game block record while also posting the first points (22), rebounds (14) and blocked shots (11) triple-double in school history in a win over Florida Atlantic (Dec. 19, 2017).
- She became just the sixth player in Big Ten Conference history to record 11 or more blocks and just the 10th Big Ten player to notch double-digit blocks in a single game.
- Cain's 22 points against Florida Atlantic were also a career high, and her three assists against the Owls also tied a career best.
- She owns 40 double-figure scoring efforts, 15 double-figure rebounding games and one doubledigit block game in the first 89 games of her career. She has made 88 straight starts.
- Cain owns 48 games (15, 2019-20; 17, 2018-19; 15, 2017-18) with three or more blocks in her career. She has recorded five or more blocks 16 times - Clemson (6, Nov. 30, 2017), Kansas (5, Dec. 6, 2017), FAU (11, Dec. 19, 2017), Northwestern (5, Jan. 7, 2018), Iowa (5, Jan. 16, 2018), Maryland (Jan. 8, 2019), Michigan State (7, Feb. 17, 2019), Alabama A&M (8, Nov. 6, 2019), Minnesota (6, Jan. 4), Minnesota (6, Jan. 30, 2020), Ohio State (8, Feb. 2, 2020), Iowa (5, Feb. 6, 2020), Indiana (5, Feb. 9, 2020), Penn State (Feb. 13, 2020) and Northwestern (7, Feb. 16, 2020).
- Cain was the only player to capture spots on both the Big Ten All-Freshman Team and Big Ten All-Defensive Team in 2017-18. Both five-player teams were chosen by the league coaches.
- She captured four Big Ten Freshman-of-the-Week awards (Nov. 13, Dec. 4, Dec. 11, Dec. 26) during the 2017-18 non-conference.
  - Cain's 56.6 field goal percentage ranked as the second-best mark by a freshman in school history.
- Her 223 rebounds ranked fourth among freshmen in Husker history, and was the sixth NU freshman with 200 boards. She is the only Husker freshman to record 300 points, 200 rebounds and 100 blocks.

#### ELIELY FINISHING SENIOR SEASON STRONG

- One of the top overall defenders in the Big Ten Conference, Nicea Eliely is showing her all-around game at a higher level in 2019-20.
- Nebraska's defensive MVP in both 2017 and 2019, Eliely led the Huskers with a career-high 54 steals in her third year as a starter in 2018-19. She ranked among the top five players in the Big Ten with 1.8 steals per game last season.
- She needs 26 steals to join the top 10 in Husker history in that category.
- Eliely's 112 career starts at Nebraska are the most by any current Husker. She has started 83 consecutive games, which trails only Kate Cain's 88 straight starts among the Huskers.
- Eliely is one of only 12 players in Nebraska history to reach the combined career milestones of 900 points (925), 400 rebounds (448) and 200 assists (249).
- Through 27 games, Eliely is averaging 8.4 points, 4.1 rebounds, 2.4 assists and 1.1 steals.
- Eliely tied her career high with 19 points at Maryland (Jan. 16). She hit 6-of-10 shots from the field, including both of her three-point attempts and all five free throws.
- She set her career high with 19 points as a freshman against (#5) Nicea Eliely, 6-1, Sr., Guard/Forward Cal (Dec. 4, 2016). She scored a season-high 18 points as a junior against No. 7 Maryland (Feb. 14, 2019).



- Eliely added 14 points on 5-of-6 shooting at Michigan State (Dec. 31). She also had 11 points and three second-half three-pointers in Nebraska's comeback win over Michigan (Jan. 19).
- She had 13 points in a win over SIUE (Nov. 17), 12 points in wins over Iowa (Dec. 28), USC (Nov. 29) and Morgan State (Nov. 14) and 10 in a 90-85 overtime win at Missouri (Nov. 10).
- Eliely produced her first career double-double with 12 points and a career-high 15 rebounds in the win over Morgan State (Nov. 14). She added three blocks against the Bears.
- She added a second straight double-double with game highs of 13 points, 10 rebounds, four steals and two blocks to go along with three assists in a win over SIUE (Nov. 17).
  - Eliely had 12 points, four rebounds and five assists in a win over Iowa (Dec. 28).
  - She pitched in nine points while going 4-for-5 from the field in a win over Duke (Dec. 4).
- She followed with a career-high seven assists while adding six points, five rebounds, three steals and two blocked shots in a win over Oral Roberts (Dec. 14).
- Eliely had a career-high six steals in a win over No. 23 Minnesota (Jan. 20, 2019), when she had five in the fourth quarter to help the Huskers hold the Gophers without a field goal for the game's final six minutes. She added five steals at Wisconsin (Jan. 27, 2019).



# **NEBRASKA**

2019-20 QUICK FACTS
InstitutionUniversity of Nebraska
Location Lincoln, Neb.
Population284,736
Enrollment
Founded1869
NicknameCornhuskers, Huskers
Colors Scarlet and Cream
Home ArenaPinnacle Bank Arena
Capacity15,000
Conference Big Ten
Athletic Director Bill Moos
2019-20 Overall Record16-11
Home Record12-4
Away Record2-7
Neutral Record2-0
Big Ten Record6-10
Head CoachAmy Williams
Alma Mater/YearNebraska/1998
Record at Nebraska58-60 (Fourth season)
Career Record251-169 (13th season)
NCAA Div. I Record154-104 (Eighth season)
Williams' Nebraska Home Record
Big Ten Conference Record29-37
Big Ten Home Record17-16
Big Ten Road Record12-21
Big Ten Tournament Record1-3
Assistant Coaches: Tom Goehle
Chuck Love
Tandem Mays
Director of Operations Amanda Hart
Director of Recruiting Operations Katie Adams Strength Coach Stuart Hart
Athletic Trainer Ashley Rudolph Graduate Assistant Manager Kristina Bayton
Basketball Office Phone(402) 472-6462
Basketball Office Fax(402) 472-0402
Women's Basketball Contact Jeff Griesch
Communications Office Phone (402) 472-2263
Griesch's Direct Line(402) 472-2263
Griesch's Cell Phone(402) 540-0279
Griesch's E-mailjgriesch@huskers.com
Communications Fax(402) 472-2005
Best Way to Contact Williams Through Griesch
Starters Returning/Lost5/1
Letterwinners Returning/Lost10/1
Newcomers
Returning Starters (5, 2018-19 Stats)
Hannah Whitish, Sr., G (10.1 ppg, 2.9 rpg, 4.3 apg)
Taylor Kissinger, Jr., G/F (8.9 ppg, 3.2 rpg)
Nicea Eliely, Sr., G/F (7.9 ppg, 3.8 rpg, 1.8 spg)
Kate Cain, Jr., C (7.5 ppg, 5.9 rpg, 2.6 bpg)
Kayla Mershon, So., F (3.2 ppg, 3.0 rpg)
Others Returning (5, 2018-19 Stats)
Sam Haiby, So., G (10.0 ppg, 3.0 rpg, 2.6 apg)
Leigha Brown, So., G/F (9.6 ppg, 2.6 rpg)
Ashtyn Veerbeek, So., F (6.9 ppg, 5.5 rpg)
Kristian Hudson, RSr., G (2.4 ppg, 1.6 rpg)
Grace Mitchell, Sr., F (1.0 ppg, 1.0 rpg)
Starters Lost (1, 2018-19 Stats)
Maddie Simon, F (6.8 ppg, 3.1 rpg)
Others Lost (0)
2019-20 Newcomers (3)
Isabelle Bourne, 6-2, Fr., F
Trinity Brady, 5-11 Fr., G
Makenzie Helms, 5-8, Fr., G

#### **HUSKER CAREER HIGHS**

SCORING
Player (Game, Date)
Poin
Leigha Brown (vs. Purdue, 2/10/19)
Hannah Whitish (at Drake, 12/9/17; at Kansas, 12/6/17)
Sam Haiby (at Missouri, 11/10/19)
Taylor Kissinger (vs. Arkansas, 11/16/17)
Kate Cain (vs. Florida Atlantic, 12/19/17)
Nicea Eliely (at Maryland, 1/16/20; vs. Cal, 12/4/16)
Ashtyn Veerbeek (at Illinois, 1/17/19)
Isabelle Bourne (vs. Ohio State, 2/2/20)
Grace Mitchell (vs. UMKC, 11/14/17)
Kayla Mershon (vs. Maryland, 1/9/19)
Trinity Brady (at Rutgers, 1/12/20)
Kristian Hudson (vs. Drake, 11/7/18)
Makenzie Helms (vs. Penn St., 2/13/20; vs. Indiana, 2/9/20)

DEBOLINDING

#### REBOUNDING

REBOUNDING
Player (Game, Date)
Kate Cain (vs. Penn State, 2/22/18)
Nicea Eliely (vs. Morgan State, 11/14/19)
Ashtyn Veerbeek (vs. San Jose State, 12/8/18)
Taylor Kissinger (vs. Kansas, 12/5/18)
Kayla Mershon (at Ohio State, 2/19/20)
Hannah Whitish (vs. SIUE, 11/17/19)
Isabelle Bourne (at Rutgers, 1/12/20; vs. Wisconsin, 1/9/20)
Sam Haiby (vs. Minnesota, 1/4/20)
Leigha Brown (vs. Alabama A&M, 11/6/19)
Grace Mitchell (vs. Upstate, 11/11/18; vs. Ark., 11/16/17)
Trinity Brady (vs. Manhattan, 12/22/19)
Kristian Hudson (Three Times, vs. Alabama A&M 11/6/19)
Makenzie Hellms (vs. Sacred Heart, 11/30/19) Rebounds 20

#### ASSISTS

ASSISTS
Player (Game, Date)
Assist Hannah Whitish (at Purdue, 1/31/19)
Sam Haiby (vs. Denver, 12/15/18)
Nicea Eliely (vs. ORU, 12/14/19)
Leigha Brown (vs. Morgan St., 11/14/19; vs. Denver, 12/15/18)
Taylor Kissinger (vs. Duke, 12/4/19; vs. Arkansas, 11/16/17)
Ashtyn Veerbeek (vs. ORU, 12/14/19)
Kate Cain (Seven Times, at Maryland, 1/16/20)
Makenzie Helms (at Northwestern, 2/16/20; vs. Indiana, 2/9/20)
Kristian Hudson (Three Times, vs. ORU, 12/14/19)
Kayla Mershon (vs. Iowa, 2/25/19; vs. Michigan, 12/28/18)
Isabelle Bourne (Three Times, vs. Sacred Heart, 11/30/19)
Trinity Brady (vs. Iowa, 12/28/19)
Grace Mitchell (vs. CCU, 11/24/17; at Mich. St., 1/7/17)

STEALS
Player (Game, Date)
Nicea Eliely (vs. Minnesota, 1/20/19)
Sam Haiby (at Wisconsin, 1/25/20)
Kate Cain (at Northwestern, 2/16/20)
Hannah Whitish (Three Times, vs. Ohio St., 2/2/20)
Taylor Kissinger (at Ohio St., 1/23/1/18; vs. Buffalo, 11/23/17)
Leigha Brown (Four Times, vs. Duke, 1/24/19)
Isabelle Bourne (Three Times, vs. Ohio St., 2/2/20)
Trinity Brady (vs. Iowa, 12/28/19)
Kristian Hudson (vs. Morgan St., 11/14/19; vs. Drake, 11/7/18)
Kayla Mershon (Eight Times, at Ohio State, 2/19/20)
Grace Mitchell (Three Times, vs. Kansas, 12/5/18)
Ashtyn Veerbeek (Four Times, vs. Penn St., 2/13/20)
Makenzie Helms (at Ohio State, 2/19/20)

#### **BLOCKED SHOTS**

BLOCKED SHOTS
Player (Game, Date)

Kate Cain (vs. FAU, 12/19/17) - school record
Nicea Eliely (vs. Kansas, 12/5/18)
Ashtyn Veerbeek (Three Times, vs. Northwestern, 1/24/19)
Isabelle Bourne (Three Times, vs. Indiana, 2/9/20)
Leigha Brown (vs. Indiana, 2/9/20)
Leigha Brown (vs. Indiana, 2/9/20)
Kayla Mershon (vs. Penn St., 2/13/20; at Arkansas, 12/18/18)
Hannah Whitish (vs. Maryland, 3/3/18)
Trinity Brady (vs. Manhattan, 12/22/19)
Sam Haiby (10 Times, vs. Penn St., 2/13/20)
Grace Mitchell (Nime Times, at Iowa, 2/6/20) Grace Mitchell (Nine Times, at Iowa, 2/6/20)

#### MINUTES PLAYED

MINUTES PLAYED
Player (Game, Date)
Player (Game, Date)
Hannah Whitish (vs. Michigan State, 2/26/17)
Kate Cain (vs. Michigan, 1/13/18)
Nicea Eliely (vs. Illinois, 3/11/17)
Taylor Kissinger (at Washington State, 11/16/18)
Sam Haiby (at Missouri, 11/10/19)
Leigha Brown (at Missouri, 11/10/19)
Leigha Brown (at Missouri, 11/10/19)
Kashtyn Veerbeek (at Rutgers, 1/12/20)
Kayla Mershon (vs. Purdue, 2/10/19)
Isabelle Bourne (vs. Ohio State, 2/2/20)
Grace Mitchell (at Illinois, 1/15/17)
Kristian Hudson (vs. USC Upstate, 11/11/18)
Trinity Brady (vs. Manhattan, 12/22/19)
Makenzie Helms (vs. Penn State, 2/13/20)

Makenzie Helms (vs. Penn State, 2/13/20)

THREE-POINTERS MADE
Player (Game, Date)
Taylor Kissinger (vs. Duke, 12/4/19; vs. USC Upstate, 11/11/18) 6
Hannah Whitish (Three Times, vs. Michigan, 1/19/20) 6
Leigha Brown (Three Times; vs. Manhattan, 12/22/19) 4
Nicea Eliely (vs. Illinois, 3/1/17) 4
Ashtyn Veerbeek (at Rutgers, 1/12/20) 4
Sam Haiby (Four Times, vs. Michigan, 1/19/20) 3
Isabelle Bourne (vs. Iowa, 12/28/19) 2
Trinity Brady (at Rutgers, 1/12/20) 2
Kristian Hudson (vs. USC Upstate, 11/11/18) 2
Grace Mitchell (vs. Southern, 11/20/19) 2
Kayla Mershon (10 Times, vs. Purdue, 1/22/20) 1

#### HAIBY EARNS TWO BIG TEN WEEKLY HONORS

• Sophomore Sam Haiby ranks second among the Huskers in scoring (10.4 ppg) and assists (3.4 apg) while leading Nebraska in steals (1.5 spg) on the season.

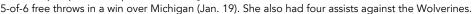
• Haiby erupted for a career-high 28 points on 11-of-19 shooting to power Nebraska to a 90-85 OT win at Missouri (Nov. 10). She tied a career high with three threes against the Tigers, including the game-tying triple with three seconds left to send the game to OT tied at 76. She scored NU's first eight points and added 18 points after halftime, including two free throws with 13.3 seconds left to seal the win.

• Haiby helped the Huskers go 2-0 in her first week as a starter by leading Nebraska with 18.0 points per game to earn a spot on the Big Ten Weekly Honor Roll (Nov. 11).

• She added her second 20-point game of the year and third of her career with 20 points and a career-high four steals in a win over Oral Roberts (Dec. 14). She earned her second Big Ten Weekly Honor Roll selection (Dec. 16) this season.

• Haiby had 19 points at Michigan State (Dec. 31), when she had 15 points on 6-of-6 shooting in the first half.

• She pumped in 18 points, including 3-of-4 threes and



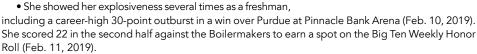
(#4) Sam Haiby, 5-9, So., Guard

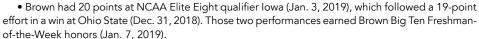
- Haiby added 17 points and a career-high eight boards in a win over No. 24 Minnesota (Jan. 4).
- She had 11 points and a season-high seven assists to go with three steals, three rebounds and a block in a win over Wisconsin (Jan. 9). She added 11 points, six boards, three assists and a career-high five steals to help the Huskers complete a season sweep of the Badgers (Jan. 25).
  - Haiby produced 17 points, seven rebounds and four assists against Creighton (Nov. 24).
  - She had 12 points at Ohio State (Feb. 19).
- She managed 10 points while leading the Huskers in rebounds (6), assists (5) and steals (3) and adding a block against Purdue (Jan. 22).
- Haiby had 10 points and six assists in a win over Manhattan (Dec. 22), and 10 points in wins over lowa (Dec. 28), Penn State (Feb. 13) and Southern (Nov. 20). She also had 10 at Minnesota (Jan. 30).
- She opened the season with her first career start in a win over Alabama A&M (Nov. 6). She scored eight points against the Bulldogs, Morgan State (Nov. 14) and SIUE (Nov. 17).
- Haiby finished her freshman season as Nebraska's second-leading scorer with 10.0 points per game while coming off the bench in all 30 contests in 2018-19.
- Haiby scored a season-high 20 points early in her freshman season at Washington State. All 20 came after halftime for the Huskers.
- She was named the Big Ten Freshman of the Week (Feb. 4, 2019) after scoring her then-Big Tenbest with 17 points against Indiana (Feb. 3, 2019), which followed a 13-point effort in a road win at Purdue (Jan. 31, 2019).
- Haiby produced double figures in each of Nebraska's final four games of 2018-19. For the season, she finished in double figures 15 times. She owns 30 double-digit scoring efforts in her career, including 15 as a sophomore in 2019-20.
  - She ranked second among the Huskers with 78 assists (2.6 apg) as a freshman.
  - Haiby led the Huskers in free throws made (76) and attempted (106) in 2018-19.

#### BROWN BATTLING FOR BIG TEN SIXTH PLAYER AWARD

- Leigha Brown is a leading contender for Big Ten Sixth Player of the Year honors in 2019-20.
- Through 27 games, the 6-1 guard/forward from Auburn, Ind., leads the Huskers in scoring with 13.6 points per game, while adding 3.4 rebounds and 2.0 assists off the bench.
  - Brown is the only non-starter among the top 30 scorers in the Big Ten.
- Brown leads the Huskers in free throws made (104) and attempted (135) while shooting 77 percent at the line. She is the first Husker guard to make 100 free throws in a season since 2013 WNBA firstround draft pick Lindsey Moore in 2012-13 (121-150, .807).
- Brown erupted for a season-high 25 points to go along with five rebounds and four assists in the win over Manhattan (Dec. 22). Brown tied her career high with four three-pointers against the Jaspers. She had 18 points in the first half.
- Brown went off for 24 points while grabbing five rebounds to play a major role in Nebraska's 90-85 OT win at Missouri (Nov. 10). She scored 18 points after halftime to help the Huskers, and she added a huge assist on Sam Haiby's game-tying three-pointer to send the contest to overtime.
- She added her third 20-point effort of the year with 20 points, including eight in the fourth quarter, to help Nebraska rally from a 10-point deficit to a win at Wisconsin (Jan. 25).
- Brown produced 20 points at Iowa (Feb. 6) and added her fifth 20-point performance of the year in a win over Penn State (Feb. 13).
- She led Nebraska with 19 points, including 15 in the second half, at No. 20 Maryland (Jan. 16). She hit 6-of-9 shots from the field including both of her three-point attempts.
- Brown added a game-high 16 points while tying her career high with five assists in a win over Morgan State (Nov. 14). She scored 16 more in a win over Southern (Nov. 20), while pitching in four rebounds and three assists, before contributing 16 again in NU's win over USC (Nov. 29).

- She scored 15 points against Wisconsin (Jan. 9) and a team-high 15 at Minnesota (Jan. 30). She added 15 points in Nebraska's win over Oral Roberts (Dec. 15) and had 14 points and four rebounds against Creighton (Nov. 24). She also had a team-high 14 at No. 19 Northwestern (Feb. 16).
- Brown scored 12 points including a pair of threes in a win over SIUE (Nov. 17).
- Brown has scored 10 points on five occasions, including back-to-back games against Michigan (Jan. 19) and Purdue (Jan. 22). She opened her sophomore season with 10 points and a career-high seven rebounds in a win over Alabama A&M (Nov. 6). She opened Big Ten play with 10 points and six rebounds in a win over Iowa (Dec. 28), before adding 10 points at Michigan State (Dec. 31).
- She owns 20 double-figure efforts on the year, including 12 games with 15 or more points.
- Brown ranked second among the Huskers in scoring during Big Ten play last season with 10.2 points per game to finish the year with averages of 9.6 points, 2.6 rebounds and 1.5 assists.





- Brown started Nebraska's final six games of 2018-19 after coming off the bench the first 24.
- She owns 32 double-figure scoring efforts in her career (20, 2019-20; 12, 2018-19), including seven 20-point games.
- During a three-game European Tour in August of 2019, Brown led the Huskers by averaging 19.7 points per game in wins over teams from Italy and Spain.

#### **VEERBEEK WORKING FOR BIGGER ROLE IN 2020**

- Ashtyn Veerbeek has worked hard to make greater contributions for the Huskers in 2019-20.
- The 6-2, sophomore, forward from Sioux Center, Iowa, has proven herself as one of the hardest working Huskers, claiming the team's 2019 Lifter-of-the-Year Award as a freshman.
- Through 26 games as a starter this season, Veerbeek is averaging 7.3 points and 4.5 rebounds to go along with 1.0 assist per game. She is shooting 43.5 percent from the field, including 35.1 percent (20-57) from three-point range and 75.5 percent (37-49) from the free throw line.
- Veerbeek has produced more three-pointers (20-11), assists (26-18) and steals (16-9) than she did all last season for the Huskers from her power forward spot.
- She put up a season-high-tying 14 points at Rutgers (Jan. 12) when she set a career high by connecting on 4-of-7 three-pointers. She added five boards and three assists.
- Veerbeek set a season high with 14 points on a perfect shooting night in a win over Duke (Dec. 4). She went 5-for-5 from the field, including 3-for-3 from three-point range, while (#13) Ashtyn Veerbeek, 6-2, So., Forward hitting her only free throw attempt. She added five rebounds.
- She put up 13 points against Purdue (Jan. 22) and also scored 13 to go along with six rebounds in a win over Morgan State (Nov. 14).
- Veerbeek had 12 points and eight rebounds in a win over Southern (Nov. 20), and 12 points, four rebounds, two steals and a block in a win over Penn State (Feb. 13).
- She had 11 points on 3-of-5 three-point shooting in a road win at Wisconsin (Jan. 25). Veerbeek's third three came with less than a minute left and gave Nebraska the lead for good to help complete a fourth-quarter rally from a 10-point deficit.
  - She sat out a win over Manhattan (Dec. 22) after suffering an ankle sprain against ORU (Dec. 14).
- Veerbeek opened the season by making her first start in a win over Alabama A&M (Nov. 6). She scored Nebraska's first points with a three on her way to finishing with 10 points and six rebounds.
  - She had 10 points, six rebounds and a career-high-matching two steals against SIUE (Nov. 17).
  - Veerbeek owns nine double-figure scoring efforts this season.
- She had nine points, five rebounds, three assists, a block and a steal in a 90-85 OT win at Missouri (Nov. 10). Veerbeek pitched in nine points and six rebounds against Creighton (Nov. 24).



(#32) Leigha Brown, 6-1, So., Guard/Forward



## ASSOCIATED PRESS TOP 25 - WEEK 16

(MONDAY, FEB. 17, 2020)

1-South Carolina (24-1) [27]	747 (1)
2-Baylor (23-1) [2]	
3-Oregon (24-2) [1]	700 (3)
4-Stanford (23-3)	
5-Louisville (23-3)	
6-UConn (21-3)	605 (5)
7-Maryland (22-4)	557 (10)
8-UCLA (21-3)	554 (7)
9-Mississippi State (22-4)	516 (6)
10-NC State (22-3)	481 (4)
11-Arizona (21-4)	
12-DePaul (24-3)	413 (13)
13-Gonzaga (25-2)	337 (15)
14-Kentucky (19-5)	320 (18)
15-Oregon State (19-6)	311 (11)
16-Texas A&M (20-5)	307 (16)
17-Florida State (20-5)	269 (14)
18-Northwestern (22-3)	263 (19)
19-lowa (21-5)	
20-South Dakota (24-2)	167 (21)
21-Arizona State (18-8)	148 (22)
22-Arkansas (20-5)	
23-Missouri State (21-3)	122 (24)
24-Indiana (20-7)	
25-Princeton (19-1)	52 (NR)
Note: Nebraska 2019-20 opponent	ts in italics.
Opponents Receiving Votes:	

## USA TODAY COACHES TOP 25

(TUESDAY, FEB. 18, 2020)

(10E0DAI,1ED.10,2020)
1-South Carolina (25-1) [20] 761 (1)
2-Baylor (23-1) [8]746 (2)
3-Oregon (24-2) [3]
4-Stanford (23-3)
5-UConn (21-3) 650 (6)
6-Louisville (23-3)611 (9)
7-UCLA (22-3) 572 (8)
8-Maryland (22-4)537 (10)
9-Mississippi State (22-4) 515 (5)
10-NC State (22-3) 500 (4)
11-Arizona (21-4) 462 (12)
12-DePaul (24-3) 428 (13)
13-Gonzaga (25-2) 365 (15)
14-Oregon State (19-7) 318 (11)
14-South Dakota (24-2) 305 (16)
15-Kentucky (19-5)
16-Texas A&M (20-5)259 (18)
18-Florida State (20-5)258 (14)
18-Missouri State (21-3)258 (17)
20-Northwestern (22-3) 219 (21)
21-lowa (21-5)141 (20)
22-Florida Gulf Coast (26-2) 140 (22)
23-Princeton (19-1) 117 (25)
24-Arizona State (18-8)
25-Arkansas (20-5)74 (NR)
Note: Nebraska 2019-20 opponents in italics.
Opponents Receiving Votes:
26-Indiana (36); 32-Ohio State (1)

- She had seven points, seven rebounds and a career-high four assists in a win over ORU (Dec. 14), despite suffering an ankle sprain in the second half.
  - Veerbeek scored seven points, including Nebraska's first five, in a win over Wisconsin (Jan. 9).
  - Veerbeek had five points, a season-high 10 rebounds and two blocks in a win over USC (Nov. 29).
  - Last season, Veerbeek averaged 6.9 points and ranked second with 5.5 rebounds per game.
- Veerbeek scored a career-high 19 points and grabbed eight rebounds in a win at Illinois (Jan. 17, 2019). It was one of seven double-figure scoring efforts for Veerbeek on the year.
- She notched her first career double-double with 14 points and a career-high 14 rebounds in a win over San Jose State (Dec. 8, 2019).
- Veerbeek earned a spot on the Miami Thanksgiving Classic All-Tournament Team by producing 13 points and nine rebounds in a win over NCAA Tournament-bound Radford (Nov. 25, 2018).

#### MERSHON PREPARED FOR ANY ROLE INSIDE

- Kayla Mershon is ready to provide any kind of contribution needed inside for the Huskers as a sophomore in 2019-20.
- The 6-3 forward from Chanhassen, Minn., started Nebraska's final 14 games of 2018-19, providing defensive stability and solid all-around play. Mershon averaged 3.2 points and 3.0 rebounds while also owning Nebraska's best assist-to-turnover ratio (27-12) on the season.
- Mershon is averaging 1.4 points and 2.6 rebounds in 2019-20. She made her only start against Manhattan (Dec. 22) in place of an injured Ashtyn Veerbeek. Mershon finished with four points, four rebounds, two assists and a steal.
- Mershon pulled down a career-high nine rebounds and tied her career best with two steals in 13 minutes off the bench at Ohio State (Feb. 19).
- She opened her sophomore season with four points, five rebounds and a block in a win over Alabama A&M (Nov. 6).
- She matched her season highs with four points and a steal in a win over Sacred Heart (Nov. 30).
- Mershon scored four points, two rebounds and a steal in 16 minutes off the bench in a win over ORU (Dec. 14).
  - She added four rebounds, a block and a steal in NU's 90-85

OT win at Missouri (Nov. 6). She pitched in two points, four boards and a block in a win over Morgan State (Nov. 14) and had six rebounds against Creighton (Nov. 24).

• She added five rebounds and an assist in Nebraska's win over No. 24 Minnesota (Jan. 4), before getting two points and four boards - all in the first half - at Minnesota (Jan. 30). Mershon also had five rebounds, including four on the offensive end, to go with a career-high two blocks in the win over Penn State (Feb. 13).



(#44) Kayla Mershon, 6-3, So., Forward

#### GRADUATE TRANSFER HUDSON RETURNS AFTER REDSHIRT

- Nebraska graduate transfer Kristian Hudson returned to the court by scoring four points, grabbing three rebounds and dishing out an assist in NU's win over Alabama A&M (Nov. 6).
- Hudson is averaging 0.9 points and 0.8 rebounds this season, while playing in 17 games.
- Off the court, Hudson posted a 4.0 GPA in the fall of 2019 while pursuing her master's degree in applied science.
- She was recently chosen to participate in the WBCA's "So You Want To Be A Coach" program in conjunction with the national coaches convention and the NCAA Women's Final Four in New Orleans.
- She ignited the Huskers with a second-quarter three-pointer her first of the season to spark a 14-5 Nebraska surge that put the Huskers in control the rest of the game in a 78-69 win over Iowa (Dec. 28).
- The 5-5 guard from Birmingham, Ala., averaged 2.4 points and 1.6 rebounds through Nebraska's first seven games last season before missing a win over Kansas (Dec. 5, 2019).
- She missed the final 23 games of 2018-19 with a foot injury that required surgery in December, 2018.
- Hudson was a three-year starter at Florida International before joining the Huskers late in the summer of 2018, following her graduation from FIU.



(#11) Kristian Hudson, 5-5, RSr., Guard

- She had 1,076 points, 372 rebounds, 383 assists and 107 steals in 89 games with 87 starts at FIU. She averaged 14.5 points and 4.5 rebounds per game as a senior in 2017-18.
  - Hudson ranks 15th in points (1,109) and seventh in assists (399) among active Big Ten players.

Overall

23-4 (14-2)

23-3 (13-2) 21-5 (12-3)

17-9 (10-5)

20-7 (10-5)

17-10 (8-7)

13-12 (6-8)

16-11 (6-10)

15-11 (5-10) 11-16 (3-13)

7-19 (1-14)

Team (NCAA RPI)

Iowa (#10) Ohio State (#23)

Indiana (#18)

Rutgers (#47)

Michigan (#35)

Michigan State (#92)

Purdue (#34)

10. Nebraska (#80)

11. Minnesota (#71)

13. Illinois (#181)

12. Wisconsin (#137)

14. Penn State (#207)

Maryland (#3)

Northwestern (#12)

#### **AUSTRALIAN BOURNE BRINGS STRONG IDENTITY**

- Isabelle Bourne is averaging 5.9 points and 4.5 rebounds through the first 27 games of her college career, including career highs with 13 points, three blocks and two steals in a career-high 27 minutes against Ohio State (Feb. 2).
- She added 11 points and a career-high eight rebounds in a win over Wisconsin (Jan. 9), before adding her third doubledigit effort in Big Ten play with 11 points and four boards in a win over Penn State (Feb. 13).
- Bourne had nine points and a career-high-tying eight rebounds at Rutgers (Jan. 12).
- Bourne played big in Nebraska's big games early in her career, including then-career highs of eight points and seven rebounds in a Big Ten-opening win over lowa (Dec. 28). She scored eight straight points in the second quarter while knocking down two threes to cap a 14-5 surge that put the Huskers in the lead the rest of the way.
- The 6-2 freshman from Canberra, Australia, had six points, seven rebounds in a win over Duke, after getting eight points and six boards in a win over USC (Nov. 29) at the South Point Shootout.
- She had seven points, including her first career three, to go along with three rebounds against Creighton (Nov. 24), and added seven points and four boards against Purdue (Jan. 22).
- Bourne was a major factor in Australia's silver medal at the FIBA U19 World Cup, averaging 8.4 points, 5.1 rebounds and 1.1 assists in 23.1 minutes per game over seven contests for the Gems.
- Australia went 5-2 at the World Cup with both losses to the USA U19 team, including an overtime setback in the gold medal game.
- One of the most talented young players in Australia, Bourne joined the Huskers in August of 2019 after helping the Gems to a silver medal at 2019 FIBA Under-19 World Cup in Bangkok, Thailand, July 20-28.
- The Australian U19 National Team entered the tournament ranked No. 7 in the world, but came up just short of the gold medal, falling 74-70 in overtime to the United States.
  - Bourne averaged 8.4 points, 5.1 rebounds and 1.1 assists in 23.1 minutes for the Gems.
- In 2017, Bourne led Australia's U17 team to gold at the Oceania Championship in Guam by averaging 19 points, 9.8 rebounds and 2.6 assists to claim a spot on the all-tournament team.
- She was also the MVP of the 2017 FIBA Under-18 Asia Cup 3-on-3 tournament in Mongolia, leading her team to another gold medal. Bourne was also named to the Gems squad for the 2018 FIBA Under-18 Asian Championships.
- •Bourne trained at the Australian Institute of Sport and Basketball Australia's Centre of Excellence. She was a developmental player in the University of Canberra Capitals program.
- •Issie's sister, Callie, is a sophomore at Idaho State. Callie, a 5-9 guard, led ISU in scoring (12.6 ppg) and rebounding (6.9 rpg) to go along with 1.9 assists and 1.4 steals through 24 games this season for the Bengals. She had a career-high 26 points in a win at Weber State (Jan. 16). Last season, she averaged 4.1 points and 3.6 rebounds while starting 20 games. Their older sister, Emma, plays in the Canberra Capitals Academy.

## **BRADY MAKES IMPACT AFTER MISSING FIRST 10 GAMES**

- Trinity Brady made her regular-season collegiate debut in Nebraska's non-conference finale against Manhattan (Dec. 22). Brady finished with two points, four rebounds, one assist and one block in 16 minutes off the bench.
- Brady put together the most productive game of her young career with seven points on 2-for-2 three-point shooting in just nine minutes off the bench at Rutgers (Jan. 12).
- Brady, who has played in 17 straight games, added five points as part of a 10-0 Nebraska run midway through the second quarter against No. 18 Indiana. The run helped the Huskers rally from a 25-point first-half deficit to tie the game in the fourth before losing in the closing seconds.
  - She is averaging 1.6 points and 1.1 rebounds per game.
- She contributed three points, two assists and a steal in the Big Ten-opening win over lowa (Dec. 28). Brady's first career three-pointer gave Nebraska a 30-27 second-quarter lead early in a 14-5 surge that put the Huskers in control the rest of the game.
- Brady added two points, two rebounds and two steals at Michigan State (Dec. 31). She ignited a 10-0 Husker run in the first quarter to help Nebraska maintain the lead for more than 30 minutes.
- Brady missed Nebraska's first 10 regular-season games after sustaining a concussion in the Huskers' exhibition win over Rogers State (Nov. 2). Brady took contact to her head and neck area late in the game against the Hillcats, but finished with eight points and eight rebounds in the game.
- The final piece of Nebraska's three-player recruiting class, Brady came to Nebraska after completing her senior season at Hamilton Heights Christian Academy in Chattanooga, Tenn. She was ranked as the No. 106 player overall in the 2019 class by Prospects Nation.
- The Lady Hawks finished the season No. 18 in the USA Today Super 25 rankings with a 22-3 overall record. Hamilton Heights Christian Academy fell to Riverdale Baptist in the NACA Championships.
  - Brady competed for Lawrence North High School in Indianapolis her first three seasons.



(#34) Isabelle Bourne, 6-2, Fr., Forward

#### THIS WEEK IN THE BIG TEN

2019-20 BIG TEN STANDINGS

Monday, February 17 Minnesota at Michigan State, 6 p.m. [BTN]

Wednesday, February 19 Illinois at Michigan, 6 p.m. [BTN+] Nebraska at Ohio State, 6 p.m. [BTN+] Rutgers at Northwestern, 7 p.m. [BTN+] Maryland at Wisconsin, 7 p.m. [BTN+]

Thursday, February 20 Michigan State at Purdue, 6 p.m. [BTN]

Saturday, February 22 Northwestern at Wisconsin, 11 a.m. [BTN+] Ohio State at Rutgers, 1 p.m. [BTN+] Penn State at Iowa, 2 p.m. [BTN+] Illinois at Nebraska, 2 p.m. [BTN+] Indiana at Minnesota, 5 p.m. [BTN+]

Sunday, February 23 Michigan at Michigan State, 4 p.m. [BTN]

#### 2020 BIG TEN PRESEASON TOP FIVE

CoachesMedia1. MarylandMaryland2. Michigan StateMichigan3. IndianaMichigan State4. MichiganIndiana5. PurdueMinnesota

#### **BIG TEN PLAYER OF THE YEAR**

Kaila Charles, Sr., G, Maryland (Coaches & Media)

#### PRESEASON ALL-BIG TEN

Ali Patberg, Jr., G, Indiana
Kathleen Doyle, Sr., G, Iowa
Kaila Charles, Sr., G, Maryland
Taylor Mikesell, So., G, Maryland
Naz Hillmon, So., F, Michigan
Shay Colley, Sr., G, Michigan State
Destiny Pitts, Jr., G/F, Minnesota
Lindsey Pulliam, Jr., G, Northwestern
Dorka Juhasz, So., F, Ohio State (Coaches Only)
Ae'Rianna Harris, Sr., F, Purdue
Karissa McLaughlin, Jr., G, Purdue

#### **BIG TEN WEEKLY HONORS**

Monday, February 17 Player of the Week Stephanie Jones, Maryland

Freshmen of the Week Madison Greene, Ohio State

Honor Roll Ali Patberg, Indiana Veronica Burton, Northwestern Madison Greene, Ohio State

<b>NU CAREER 20-POINT GAME</b>	S
Leigha Brown (7) vs. Purdue (2/10/19)	30
vs. Manhattan (12/22/19)	25
at Missouri (11/10/19) vs. Penn State (2/13/20)	24 20
at Iowa (2/6/20) at Wisconsin (1/25/20)	20 20
at lowa (1/3/19)	20
Hannah Whitish (6) at Drake (12/9/17)	29
at Kansas (12/6/17)	29
at Purdue (1/31/19) Michigan State (2/26/17)	28 24
Michigan (1/19/20) at Illinois (1/10/18)	20 20
Sam Haiby (3)	
at Missouri (11/10/19) vs. Oral Roberts (12/14/19)	28 20
at Washington State (11/16/18)	20
Taylor Kissinger (2)	25
Arkansas (11/16/17) USC Upstate (11/11/18)	25 22
Kate Cain (1)	22
Florida Atlantic (12/19/17) - triple-double	22
NU CAREER DOUBLE FIGURE GAM Player (Years)	MES iames
1. Hannah Whitish (2017-present) 2. Kate Cain (2018-present)	60 40
3. Nicea Eliely (2017-present)	38
4. Leigha Brown (2019-present) 5. Sam Haiby (2019-present)	32 30
6. Taylor Kissinger (2018-present) 7. Ashtyn Veerbeek (2019-present)	26 16
8. Isabelle Bourne (2020-present)	3
9. Grace Mitchell (2017-present)	
HUSKER DOUBLE-DOUBLES Player (Years) Double-Do	
	<u>ubles</u>
1. Kate Cain (2018-present) 12 (1 triple-do 2. Nicea Eliely (2017-present)	ouble)
2. Nicea Eliely (2017-present) Taylor Kissinger (2018-present)	ouble)
Nicea Eliely (2017-present)     Taylor Kissinger (2018-present)     Hannah Whitish (2017-present)     Ashtyn Veerbeek (2019-present)	oubles ouble) 2 2 1
Nicea Eliely (2017-present)     Taylor Kissinger (2018-present)     Hannah Whitish (2017-present)     Ashtyn Veerbeek (2019-present)     NEBRASKA SEASON BLOCKS	ouble) 2 2 1 1
2. Nicea Eliely (2017-present) Taylor Kissinger (2018-present) 4. Hannah Whitish (2017-present) Ashtyn Veerbeek (2019-present)  NEBRASKA SEASON BLOCKS Player (Years) 1. Kate Cain (2017-18)	ouble) 2 2 1 1 1 8locks
Nicea Eliely (2017-present)     Taylor Kissinger (2018-present)     Hannah Whitish (2017-present)     Ashtyn Veerbeek (2019-present)      NEBRASKA SEASON BLOCKS Player (Years)	ouble) 2 2 1 1
2. Nicea Eliely (2017-present) Taylor Kissinger (2018-present) 4. Hannah Whitish (2017-present) Ashtyn Veerbeek (2019-present)  NEBRASKA SEASON BLOCKS Player (Years) 1. Kate Cain (2017-18) 2. Kate Cain (2019-20) 3. Kate Cain (2018-19)  HUSKER FRESHMAN BLOCKS	Slocks 100 95 79
2. Nicea Eliely (2017-present) Taylor Kissinger (2018-present) 4. Hannah Whitish (2017-present) Ashtyn Veerbeek (2019-present)  NEBRASKA SEASON BLOCKS Player (Years) 1. Kate Cain (2017-18) 2. Kate Cain (2019-20) 3. Kate Cain (2018-19)  HUSKER FRESHMAN BLOCKS	Blocks 100 95
2. Nicea Eliely (2017-present) Taylor Kissinger (2018-present) 4. Hannah Whitish (2017-present) Ashtyn Veerbeek (2019-present)  NEBRASKA SEASON BLOCKS Player (Years) 1. Kate Cain (2017-18) 2. Kate Cain (2019-20) 3. Kate Cain (2018-19)  HUSKER FRESHMAN BLOCKS Player (Years) 1. Kate Cain (2017-18, 32 games) 2. Janet Smith (1978-79, 34 games)	Blocks 100 95 79 Blocks 100 54
2. Nicea Eliely (2017-present) Taylor Kissinger (2018-present) 4. Hannah Whitish (2017-present) Ashtyn Veerbeek (2019-present)  NEBRASKA SEASON BLOCKS Player (Years) 1. Kate Cain (2017-18) 2. Kate Cain (2019-20) 3. Kate Cain (2018-19)  HUSKER FRESHMAN BLOCKS Player (Years) 1. Kate Cain (2017-18, 32 games) 2. Janet Smith (1978-79, 34 games)  HUSKER SOPHOMORE BLOCK	Blocks 100 95 79 Blocks 100 54
2. Nicea Eliely (2017-present) Taylor Kissinger (2018-present) 4. Hannah Whitish (2017-present) Ashtyn Veerbeek (2019-present)  NEBRASKA SEASON BLOCKS Player (Years) 1. Kate Cain (2017-18) 2. Kate Cain (2018-19)  HUSKER FRESHMAN BLOCKS Player (Years) 1. Kate Cain (2017-18, 32 games) 2. Janet Smith (1978-79, 34 games)  HUSKER SOPHOMORE BLOCK Player (Years) 1. Kate Cain (2018-19, 30 games)	Blocks 100 95 79 Blocks 100 54 <b>(S</b> Blocks 79
2. Nicea Eliely (2017-present) Taylor Kissinger (2018-present) 4. Hannah Whitish (2017-present) Ashtyn Veerbeek (2019-present)  NEBRASKA SEASON BLOCKS Player (Years) 1. Kate Cain (2017-18) 2. Kate Cain (2019-20) 3. Kate Cain (2018-19)  HUSKER FRESHMAN BLOCKS Player (Years) 1. Kate Cain (2017-18, 32 games) 2. Janet Smith (1978-79, 34 games) HUSKER SOPHOMORE BLOCK Player (Years) 1. Kate Cain (2018-19, 30 games) 2. Janet Smith (1979-80, 40 games)	Blocks 100 95 79 Blocks 100 54
2. Nicea Eliely (2017-present) Taylor Kissinger (2018-present) 4. Hannah Whitish (2017-present) Ashtyn Veerbeek (2019-present)  NEBRASKA SEASON BLOCKS Player (Years) 1. Kate Cain (2017-18) 2. Kate Cain (2018-19)  HUSKER FRESHMAN BLOCKS Player (Years) 1. Kate Cain (2017-18, 32 games) 2. Janet Smith (1978-79, 34 games) HUSKER SOPHOMORE BLOCK Player (Years) 1. Kate Cain (2018-19, 30 games) 2. Janet Smith (1979-80, 40 games) HUSKER JUNIOR BLOCKS Player (Years)	Blocks 100 54 (S) Blocks 100 54 (S) Blocks 79 69
2. Nicea Eliely (2017-present) Taylor Kissinger (2018-present) 4. Hannah Whitish (2017-present) Ashtyn Veerbeek (2019-present)  NEBRASKA SEASON BLOCKS Player (Years) 1. Kate Cain (2017-18) 2. Kate Cain (2018-19)  HUSKER FRESHMAN BLOCKS Player (Years) 1. Kate Cain (2017-18, 32 games) 2. Janet Smith (1978-79, 34 games) HUSKER SOPHOMORE BLOCK Player (Years) 1. Kate Cain (2018-19, 30 games) 1. Kate Cain (2018-19, 30 games) 2. Janet Smith (1979-80, 40 games) HUSKER JUNIOR BLOCKS	Blocks 100 54 8locks 100 54 8locks 79 69
2. Nicea Eliely (2017-present) Taylor Kissinger (2018-present) 4. Hannah Whitish (2017-present) Ashtyn Veerbeek (2019-present)  NEBRASKA SEASON BLOCKS Player (Years) 1. Kate Cain (2017-18) 2. Kate Cain (2018-19)  HUSKER FRESHMAN BLOCKS Player (Years) 1. Kate Cain (2017-18, 32 games) 2. Janet Smith (1978-79, 34 games) HUSKER SOPHOMORE BLOCK Player (Years) 1. Kate Cain (2018-19, 30 games) 2. Janet Smith (1979-80, 40 games) HUSKER JUNIOR BLOCKS Player (Years) 1. Kate Cain (2019-20, 25 games) 2. Catheryn Redmon (2009-10, 34 games) NEBRASKA CAREER BLOCKS	Blocks 100 95 79 Blocks 100 95 79 Blocks 79 69 Blocks 79 69
2. Nicea Eliely (2017-present) Taylor Kissinger (2018-present) 4. Hannah Whitish (2017-present) Ashtyn Veerbeek (2019-present)  NEBRASKA SEASON BLOCKS Player (Years) 1. Kate Cain (2017-18) 2. Kate Cain (2018-19)  HUSKER FRESHMAN BLOCKS Player (Years) 1. Kate Cain (2017-18, 32 games) 2. Janet Smith (1978-79, 34 games) HUSKER SOPHOMORE BLOCK Player (Years) 1. Kate Cain (2018-19, 30 games) 2. Janet Smith (1979-80, 40 games) HUSKER JUNIOR BLOCKS Player (Years) 1. Kate Cain (2019-20, 25 games) 2. Catheryn Redmon (2009-10, 34 games) NEBRASKA CAREER BLOCKS Player (Years) 1. Kate Cain (2018-present)	Blocks 100 54  (S) Blocks 79 69 Blocks 79 69 Blocks 79 69 Blocks 75 63 Blocks 274
2. Nicea Eliely (2017-present) Taylor Kissinger (2018-present) 4. Hannah Whitish (2017-present) Ashtyn Veerbeek (2019-present)  NEBRASKA SEASON BLOCKS Player (Years) 1. Kate Cain (2017-18) 2. Kate Cain (2019-20) 3. Kate Cain (2018-19)  HUSKER FRESHMAN BLOCKS Player (Years) 1. Kate Cain (2017-18, 32 games) 2. Janet Smith (1978-79, 34 games) HUSKER SOPHOMORE BLOCK Player (Years) 1. Kate Cain (2018-19, 30 games) 2. Janet Smith (1979-80, 40 games) HUSKER JUNIOR BLOCKS Player (Years) 1. Kate Cain (2019-20, 25 games) 2. Catheryn Redmon (2009-10, 34 games) NEBRASKA CAREER BLOCKS Player (Years) 1. Kate Cain (2018-present) 2. Janet Smith (1979-82)	Blocks 100 54 CS Blocks 79 69 Blocks 274 238
2. Nicea Eliely (2017-present) Taylor Kissinger (2018-present) 4. Hannah Whitish (2017-present) Ashtyn Veerbeek (2019-present)  NEBRASKA SEASON BLOCKS Player (Years) 1. Kate Cain (2017-18) 2. Kate Cain (2018-19)  HUSKER FRESHMAN BLOCKS Player (Years) 1. Kate Cain (2017-18, 32 games) 2. Janet Smith (1978-79, 34 games) HUSKER SOPHOMORE BLOCK Player (Years) 1. Kate Cain (2018-19, 30 games) 2. Janet Smith (1979-80, 40 games) HUSKER JUNIOR BLOCKS Player (Years) 1. Kate Cain (2019-20, 25 games) 2. Catheryn Redmon (2009-10, 34 games) NEBRASKA CAREER BLOCKS Player (Years) 1. Kate Cain (2018-present) 2. Janet Smith (1979-82) HUSKER SINGLE-GAME BLOC Player, Game	Blocks 100 54 CS Blocks 79 69 Blocks 274 238
2. Nicea Eliely (2017-present) Taylor Kissinger (2018-present) 4. Hannah Whitish (2017-present) Ashtyn Veerbeek (2019-present)  NEBRASKA SEASON BLOCKS Player (Years) 1. Kate Cain (2017-18) 2. Kate Cain (2018-19)  HUSKER FRESHMAN BLOCKS Player (Years) 1. Kate Cain (2017-18, 32 games) 2. Janet Smith (1978-79, 34 games) HUSKER SOPHOMORE BLOCK Player (Years) 1. Kate Cain (2018-19, 30 games) 2. Janet Smith (1979-80, 40 games) HUSKER JUNIOR BLOCKS Player (Years) 1. Kate Cain (2019-20, 25 games) 2. Catheryn Redmon (2009-10, 34 games) NEBRASKA CAREER BLOCKS Player (Years) 1. Kate Cain (2018-present) 2. Janet Smith (1979-82) HUSKER SINGLE-GAME BLOCK Player, Game 1. Kate Cain vs. FAU, Dec. 19, 2017	Blocks 100 54 Slocks 79 69 8locks 95 63 8locks 274 238 KS 8locks 11
2. Nicea Eliely (2017-present) Taylor Kissinger (2018-present) 4. Hannah Whitish (2017-present) Ashtyn Veerbeek (2019-present)  NEBRASKA SEASON BLOCKS Player (Years) 1. Kate Cain (2017-18) 2. Kate Cain (2018-19)  HUSKER FRESHMAN BLOCKS Player (Years) 1. Kate Cain (2017-18, 32 games) 2. Janet Smith (1978-79, 34 games) HUSKER SOPHOMORE BLOCK Player (Years) 1. Kate Cain (2018-19, 30 games) 2. Janet Smith (1979-80, 40 games) HUSKER JUNIOR BLOCKS Player (Years) 1. Kate Cain (2019-20, 25 games) 2. Catheryn Redmon (2009-10, 34 games) NEBRASKA CAREER BLOCKS Player (Years) 1. Kate Cain (2018-present) 2. Janet Smith (1979-82)  HUSKER SINGLE-GAME BLOC Player, Game 1. Kate Cain vs. FAU, Dec. 19, 2017 2. Danielle Page vs. Baylor, Feb. 3, 2007 3. Kate Cain vs. Ohio State, Feb. 2, 2020	Blocks 100 54 CS 8locks 79 69 8locks 274 238 KS 8locks 11 9 8
2. Nicea Eliely (2017-present) Taylor Kissinger (2018-present) 4. Hannah Whitish (2017-present) Ashtyn Veerbeek (2019-present)  NEBRASKA SEASON BLOCKS Player (Years) 1. Kate Cain (2017-18) 2. Kate Cain (2018-19)  HUSKER FRESHMAN BLOCKS Player (Years) 1. Kate Cain (2017-18, 32 games) 2. Janet Smith (1978-79, 34 games) 4. HUSKER SOPHOMORE BLOCK Player (Years) 1. Kate Cain (2018-19, 30 games) 2. Janet Smith (1979-80, 40 games) 4. Kate Cain (2018-19, 30 games) 5. Janet Smith (1979-80, 40 games) 6. Catheryn Redmon (2009-10, 34 games) 7. Kate Cain (2018-present) 7. Kate Cain (2018-present) 7. Kate Cain (2018-present) 7. Janet Smith (1979-82)  HUSKER SINGLE-GAME BLOCK Player, Game 1. Kate Cain vs. FAU, Dec. 19, 2017 7. Danielle Page vs. Baylor, Feb. 3, 2007 7. Kate Cain vs. Alabama A&M, Nov. 6, 2018	Blocks 100 54 KS 8locks 274 238 KS 8locks 11 9 8
2. Nicea Eliely (2017-present) Taylor Kissinger (2018-present) 4. Hannah Whitish (2017-present) Ashtyn Veerbeek (2019-present)  NEBRASKA SEASON BLOCKS Player (Years) 1. Kate Cain (2017-18) 2. Kate Cain (2018-19)  HUSKER FRESHMAN BLOCKS Player (Years) 1. Kate Cain (2017-18, 32 games) 2. Janet Smith (1978-79, 34 games) 4. HUSKER SOPHOMORE BLOCK Player (Years) 1. Kate Cain (2018-19, 30 games) 2. Janet Smith (1979-80, 40 games) 4. Kate Cain (2018-19, 30 games) 5. Janet Smith (1979-80, 40 games) 6. Catheryn Redmon (2009-10, 34 games) 7. Kate Cain (2018-present) 7. Kate Cain (2018-present) 8. Janet Smith (1979-82)  HUSKER SINGLE-GAME BLOCK Player (Years) 1. Kate Cain vs. FAU, Dec. 19, 2017 1. Canielle Page vs. Baylor, Feb. 3, 2007 1. Kate Cain vs. Ohio State, Feb. 2, 2020 Kate Cain vs. Alabama A&M, Nov. 6, 2017  7. OR MORE BLOCKS IN A GAM	Blocks 100 54 KS 8locks 274 238 KS 8locks 11 9 8

- As a junior, Brady averaged 21.0 points, 8.5 rebounds and 4.0 assists to earn a spot on the IBCA Subway Supreme 15 Underclass All-State Team. She was also a member of the Indiana Junior All-Star Team and the Central Indiana Super Team.
- She led Lawrence North to a 20-4 record and produced several huge individual efforts as a junior in 2017-18, including a 38-point performance against Tindley, 30 points in a win over Pike and 28 points against nationally ranked North Central.

#### HELMS NOT AFRAID TO TAKE CHARGE

- Makenzie Helms made her collegiate debut by dishing out an assist in three minutes of action off the bench in Nebraska's season-opening win over Alabama A&M (Nov. 6).
- She returned to action to play eight minutes, getting the first points (2) and rebounds (2) of her career in a win over Sacred Heart (Nov. 30) at the South Point Shootout in Las Vegas.
- Helms has appeared in five Big Ten Conference games, making her greatest impact against No. 18 Indiana. After Nebraska fell behind 36-11, Helms entered in the second quarter and sparked a 10-0 Husker run. She converted the first three-point play of her career and dished out three assists in just seven total minutes. Nebraska rallied to tie the game midway through the fourth quarter before losing in the closing seconds to the Hoosiers.
  - She added three points in a career-high 12 minutes in a win over Penn State (Feb. 13).
  - Helms contributed three assists in just over four minutes at No. 19 Northwestern (Feb. 16).
- Helms captured Gatorade Connecticut High School Player-of-the-Year honors by averaging 26.5 points, 7.4 rebounds, 6.6 assists and 4.3 steals while leading the East Haven Yellowjackets to the Southern Connecticut Conference title in 2018-19.
- Helms, who was the conference player of the year, led East Haven to a 20-5 overall record and a spot in the Connecticut Class L state quarterfinals.
- She was the first commitment to Nebraska's 2018-19 class, making her intentions known in January of 2018. Her commitment followed a junior season in 2017-18 in which Helms averaged 17.5 points, 5.0 rebounds, 7.2 assists and 4.0 steals per game. East Haven finished No. 3 in the state of Connecticut with a 25-3 record in 2017-18. Helms earned first-team all-state honors and was a USA Today first-team All-Connecticut selection.
- She played her summer basketball for New Heights NYC, averaging 20 points, six rebounds, eight assists and five steals. ESPN ranked her as the No. 27 point guard in the class of 2019.

### 2019-20 SCHEDULE KEEPS HUSKERS HOME MORE

- Last season, Nebraska played just 14 regular-season games at home at Pinnacle Bank Arena, including just five non-conference contests. In 2019-20, the Huskers will play 17 regular-season home games in Lincoln, including eight non-conference games.
- As a team, the Huskers will shoot to "Bring IT" from start-to-finish, beginning with their 97-33 exhibition win over Rogers State at Pinnacle Bank Arena (Nov. 2). Rogers State provided Coach Williams with her first head coaching job, and the Oklahoma school currently features former Husker Jasmine Cincore as an assistant coach.
- The Big Red opened regular-season play against a former Husker when Coach Margaret Richards and Alabama A&M came to Lincoln. Richards, who played for coaches Paul Sanderford and Connie Yori at Nebraska as a four-year letterwinner (2001-04). The Huskers battled to a 68-46 win over the Bulldogs in front of 5,250 fans on Wednesday (Nov. 6) at noon inside Pinnacle Bank Arena the third-largest season-opening crowd in school history.
- The game with Alabama A&M was preceded by the Nebraska Life Skills Sportsmanship Pep Rally on the court at Pinnacle Bank Arena, which began at 9:30 a.m. and featured nearly 2,000 students and sponsors from 27 school districts across Nebraska.
- The Huskers made their first road trip a successful one by beating 2019 NCAA Tournament qualifier Missouri 90-85 in overtime at Mizzou Arena (Nov. 10).
- Nebraska returned home to tip a four-game stand featuring Morgan State (Nov. 14), SIUE (Nov. 17), Southern (Nov. 20) and Creighton (Nov. 24). The game with SIUE was part of Alumni Weekend, when the Huskers honored members of the 2010 Big 12 Champion and NCAA Sweet 16 team on the 10th anniversary of their undefeated regular season in 2009-10.
- The Huskers spent Thanksgiving in Las Vegas at the South Point Shootout, where they defeated USC (Nov. 29) and Sacred Heart (Nov. 30).
- Nebraska returned to Pinnacle Bank Arena to take on perennial power Duke in the Big Ten/ACC Challenge (Dec. 4), knocking off the Blue Devils, 83-79.
- Nebraska rolled to a 77-67 win over Oral Roberts (Dec. 14) before closing the non-conference season with a 71-51 win over Manhattan (Dec. 22).
- The Huskers closed a four-game home stand by opening Big Ten play with a 78-69 win at home over defending Big Ten Tournament champion and NCAA Elite Eight qualifier Iowa (Dec. 28).
- The game with Iowa tipped off an 18-game conference schedule that includes home battles with Minnesota (Jan. 4), Wisconsin (Jan. 9), Michigan (Jan. 19), Purdue (Jan. 22), Ohio State (Feb. 2), Indiana (Feb. 9), Penn State (Feb. 13) and Illinois (Feb. 22).
- The Huskers opened their nine-game Big Ten road schedule at Michigan State (Dec. 31), followed by road trips to Rutgers (Jan. 12), Maryland (Jan. 16), Wisconsin (Jan. 25), Minnesota (Jan. 30), Iowa (Feb. 6), Northwestern (Feb. 16), Ohio State (Feb. 19) and Indiana (Feb. 27).
- The Big Ten Tournament returns to Bankers Life Fieldhouse in Indianapolis (March 4-8), before the NCAA Tournament Selection Show reveals the 64-team field on March 16.
- NCAA first and second rounds will be held March 20-23, before Regionals are held in Dallas, Texas, Fort Wayne, Ind., Greenville, S.C., and Portland, Ore., March 27-30. The NCAA Women's Final Four will take place at the Smoothie King Center in New Orleans, April 3-5.

\_\_\_\_ 1

#### NEBRASKA'S HISTORY OF HOME SUCCESS

- Nebraska is 12-4 on its home court at Pinnacle Bank Arena early in 2019-20.
- The Huskers went 15-4 at Pinnacle Bank Arena in 2015-16 after going 12-3 (13-3 at home) in 2014-15. The Huskers are 80-34 (.702) all-time at Pinnacle Bank Arena since the building opened for the 2013-14 campaign. The Big Red went 16-2 at home in 2013-14, suffering their only Big Ten loss to Purdue, 77-75, on Jan. 19, 2014. NU's 16 home wins in 2013-14 tied the school record for single-season home victories.
- The Huskers played the first regular-season game in arena history against USA Today No. 25 UCLA (Nov. 8, 2013) and rolled to a 77-49 win over the Bruins. NU's first win over an AP Top 25 team came with a 76-56 win over No. 24 Michigan State on Feb. 8, 2014. The Huskers added their first-ever win over an AP Top 10 team at the arena with a 94-74 victory over No. 8 Penn State on Feb. 24, 2014.
- NU won its first-ever Big Ten home game at Pinnacle Bank Arena with a 66-65 thriller over Northwestern Jan. 2, 2014, before an 88-85 win over Minnesota on Jan. 16, 2014, marked the first overtime game.
  - NU suffered its first loss at the arena to Washington State (76-72) on Nov. 30, 2013.
- The Huskers are 43-3 all-time in home season openers, following a 68-46 win over Alabama A&M on Nov. 6, 2019. Nebraska had its streak of 12 consecutive season-opening wins snapped with an 83-77 loss to Missouri Valley Conference champion Drake on Nov. 7, 2018.
- The Huskers are 469-164 (.741) all-time at home. The Huskers have gone 205-68 (.751) over the last 17 seasons (including 2019-20), posting double-figure home victory totals 15 times.
- Nebraska played in the Devaney Center from 1976-77 through 2012-13, and added one appearance at Devaney against Utah on Nov. 23, 2014. The Huskers own a 389-130 record at the Devaney Center, including 146-88 (.624) mark in conference play.

#### NEBRASKA RANKS NEAR TOP IN ATTENDANCE

- Nebraska ranked No. 22 nationally with an average home attendance of 4,101 at Pinnacle Bank Arena in 2018-19. It marked the 10th consecutive year that the Huskers have ranked in the top 25 nationally in average home attendance.
- Nebraska has ranked among the top 25 nationally in average home attendance in each of its first six seasons inside Pinnacle Bank Arena.
- The Huskers opened the 2019-20 season with 5,250 fans at Pinnacle Bank Arena for a Wednesday, noon tip against Alabama A&M on Nov. 6. Nebraska hosted a Life Skills Sportsmanship Pep Rally prior to the game, which included nearly 2,000 students and sponsors from 27 school districts around the Cornhusker State. It was the third-largest opening day crowd in Husker history.
- In 114 all-time home games at Pinnacle Bank Arena, the Huskers own an 80-34 record (.702 winning percentage) while averaging 5,058 fans per game (576,568 total fans/114 games).
- Nebraska attracted a Pinnacle Bank Arena non-conference record crowd of 9,750 to open its stay in the arena with a win over UCLA on Nov. 8, 2013.
- Nebraska set its all-time single-game record with a sellout crowd of 13,595 fans against Missouri at the Devaney Center on Feb. 27, 2010. NU drew 10 straight crowds of more than 10,000 fans at the Devaney Center in 2009-10.
- Nebraska produced its top attendance season in school history by ranking No. 7 nationally with a record 7,390 fans per game at the Bob Devaney Sports Center in 2009-10. The Huskers went 16-0 at the Devaney Center on their way to a perfect 29-0 record, a Big 12 title and a No. 1 seed in the NCAA Tournament.

#### **NEBRASKA SETS PACE IN ALL-SPORT ATTENDANCE**

- Nebraska Athletics has long been one of the biggest in-person attractions in all of college sports. Among its seven major team sports (football, men's and women's basketball, volleyball, women's soccer, baseball and softball) the Huskers ranked No. 3 in the nation in 2018-19 with nearly 1.235 million fans attending Nebraska events.
- In NCAA Division I women's attendance, combining the sports of women's basketball, volleyball, softball and soccer, Nebraska ranked No. 2 nationally last year with a combined 251,429 fans at its home events across those four sports. Only South Carolina attracted more fans (259,439) at home.
- In fall and winter sports combined (football, volleyball, soccer, men's and women's basketball) Nebraska also ranked No. 2 in the nation with 1.139 million fans, trailing only Tennessee's 1.159 million.
- Nebraska baseball ranked No. 9 in the nation in average home attendance (4,426), while football (89,034) and men's basketball (15,341) both ranked No. 10 nationally. The Nebraska wrestling team also ranked No. 11 in the country (2,231). Husker volleyball led the nation in average home attendance (8,205), while soccer ranked No. 21 (1,029) and women's basketball (4,101) ranked No. 22.

#### **HUSKER SPORTS NETWORK COVERS WORLD**

The Husker Sports Network is in its 26th season producing and marketing the live broadcasts of Nebraska women's basketball in 2019-20. Women's basketball play-by-play announcer Matt Coatney and color commentator Jeff Griesch will team up for their 19th season as the Husker broadcast team.

The Husker Sports Network and Nebraska women's basketball have teamed up for nearly two decades to take every game, home and away, around the world for free on Huskers.com.

In addition to carrying every women's basketball game free on Huskers.com, the Husker Sports Network flagship stations B107.3 FM-KBBK (Lincoln) and ESPN 590 AM-KXSP (Omaha) provide strong signals for Husker women's basketball. When a network conflict occurs in Omaha, the Huskers also

#### **NEBRASKA CAREER 3FG MADE**

TILDIO COLO I OL MILETINO DI COLO	
Player (Years)	3FGM
1. Jordan Hooper (2011-14)	295
2. Kiera Hardy (2004-07)	267
3. Hannah Whitish (2017-present)	253
4. Yvonne Turner (2007-10)	183
5. Lindsey Moore (2010-13)	173

#### **NEBRASKA CAREER ASSISTS**

Player (Years)	<u>Assists</u>
1. Lindsey Moore (2010-13)	699
2. Meggan Yedsena (1991-94)	696
3. Rachel Theriot (2013-16)	626
4. Jina Johansen (2002-05)	567
5. Nicole Kubik (1997-00)	563
6. Hannah Whitish (2017-present)	458
7. Amy Stephens (1986-89)	444
8. Stacy Imming (1984-87)	402
9. Anna DeForge (1995-98)	392
10. Ami Beiriger (1979-83)	342

#### **NEBRASKA TEAM SEASON BLOCKS**

INEDICACICA I EAINI CEA	
Season	Blocked Shots
1. 2019-20	169
2. 2017-18	163
3. 2018-19	156
4. 1979-80	147
5. 2007-08	138
6. 2009-10	126
7. 1998-99	121
8. 2010-11	118
9. 2001-02	116
10. 2000-01	109

#### **NEBRASKA SEASON 3FG MADE**

	O
Season	3FGM
1. 2017-18	250
2. 2013-14	231
3. 2011-12	230
4. 2018-19	235
5. 2009-10	225
6. 2010-11	218
7. 2012-13	214
8. 2016-17	197
9. 2015-16	178
10. 2014-15	173
2006-07	173
2019-20	172

#### **NEBRASKA NCAA APPEARANCES**

14 Appearances, 21 Games (8-14 Record) Season (Sd.) Opponent Site Result vs. (7) Arizona St. Austin, Texas 2018 (10) L, 62-73 2015 (9) vs. (8) Syracuse Columbia, S.C. L, 69-72 2014 (4) vs. (12) BYU Los Angeles, Calif. L, 76-80 2014 (4) vs. (13) Fresno St. Los Angeles, Calif. W, 74-55 2013 (6) vs. (2) Duke Norfolk, Va. L. 45-53 2013 (6) at (3) Texas A&M College Station, Texas W, 74-63 2013 (6) vs. (11) Chattanooga College Station, Texas W, 73-59 vs. (11) Kansas 2012 (6) Little Rock L. 49-57 2010 (1) vs. (4) Kentucky Kansas City L, 67-76 2010 (1) vs. (8) UCLA W, 83-70 Minneapolis 2010 (1) vs. (16) Northern Iowa Minneapolis W, 83-44 2008 (8) at (1) Maryland College Park, Md. L, 64-76 College Park, Md. W, 61-58 2008 (8) vs. (9) Xavier Raleigh, N.C. 2007 (9) vs. (8) Temple L, 61-64 L, 76-93 vs. (5) Boston College Charlottesville, Va. 2000 (12) 1999 (11) vs. (6) Kentucky Los Angeles L, 92-98 1998 (9) at (1) Old Dominion Norfolk, Va. L, 60-75

vs. (8) New Mexico Norfolk, Va.

vs. (11) San Diego Lincoln

Stanford, Calif

Los Angeles

Los Angeles

vs. (8) Colo. St.

at (3) USC

at (4) USC

1998 (9)

1996 (9)

1993 (6)

1993 (6)

1988 (5)

W, 76-59

L, 62-66

L. 60-78

W, 81-58

L, 82-100

# BIG

#### NEBRASKA IN BIG TEN STATISTICS

TEAM (Thru Games Feb. 19, 2020)
Scoring Offense - 8th (69.6 ppg)
Scoring Defense - 7th (64.6 ppg)
Scoring Margin - 9th (+5.0 ppg)
Free Throw Pct. - 4th (.731)
Field Goal Pct. - 9th (.421)
Field Goal Pct. Defense - 2nd (.367)
3FG Pct. - 8th (.323)
3FG Pct. Defense - 9th (.310)
Total Rebounds - 2nd (40.5 rpg)
Rebounds Allowed - 13th (38.9 rpg)
Rebound Margin - 7th (+1.6 rpg)
Blocked Shots - 1st (6.3 bpg)
Assists - 6th (14.8 apg)
Steals - 11th (6.7 spg)
Turnover Margin - 12th (-1.4 pg)
Assist-to-Turnover Ratio - 4th (1.0)
Offensive Rebounds - 1st (28.8 rpg)
3FG Made - 7th (6.4 pg)

INDIVIDUAL (Thru games Feb. 19, 2020)
Scoring - Leigha Brown - 14th (13.6 ppg)
Rebounds - Kate Cain - 8th (7.7 rpg)
Blocked Shots - Kate Cain - 1st (3.5 bpg)
- Isabelle Bourne - 15th (0.9 bpg)
Defensive Rebounds - Kate Cain - 3rd (6.1 rpg)
3FG Pct.- Hannah Whitish - 6th (.382)
- Taylor Kissinger - 7th (.370)
FT Pct. - Leigha Brown - 9th (.770)
Assists - Hannah Whitish - 9th (3.5 apg)
Steals - Sam Haiby - 20th (1.4 spg)
3FGM - Hannah Whitish - 7th (2.1 pg)
- Taylor Kissinger - 8th (2.0 pg)
Assist-to-Turnover - Hannah Whitish - 8th (1.7)

#### **NEBRASKA IN NCAA RANKINGS**

TEAM (Thru Games Feb. 19, 2020)
Win-Loss Pct. - 124th (.593)
Scoring Offense - 87th (69.6 ppg)
Scoring Defense - 181st (64.6 ppg)
Scoring Margin - 106th (+5.0 ppg)
FG Pct. - 82nd (.421)
FG Pct. Defense - 44th (.367)
FT Pct. - 80th (.731)
FT Made - 29th (356)
FT Attempts - 55th (487)
Total Rebounds - 11th (1,093)
Rebounds Per Game - 58th (40.5 rpg)
Rebound Margin - 143rd (+1.6 rpg)
3FG Per Game - 134th (6.4 pg)
3FG Pct. - 116th (.323)
3FG Made - 92nd (172)
3FG Attempts - 95th (532)
3FG Pct. Defense - 170th (.310)
Assists - 38th (400)
Assists Per Game - 69th (14.8 apg)
Assist-to-Turnover Ratio - 60th (1.04)
Turnovers Per Game - 75th (14.3 pg)
Turnover Margin - 245th (-1.4 pg)
Fewest Turnovers - 152nd (386)
Turnovers Forced - 325th (12.9 pg)
Steals - 211th (181)
Steals Per Game - 254th (6.7 spg)
Blocked Shots - 3rd (169)
Blocked Shots Per Game - 6th (6.3 bpg)
Personal Fouls Per Game - 96th (15.8 pg)
Fewest Fouls - 182nd (426)

INDIVIDUAL (Top 150 rankings, Feb. 19, 2020)
Rebounds - Kate Cain - 97th (207)
Blocked Shots - Kate Cain - 3rd (95)
Blocked Shots Per Game - Kate Cain - 3rd (3.5 bpg)
3FGM - Hannah Whitish - 66th (58)
3FGA - Hannah Whitish - 105th (152)
3FG Pct. - Hannah Whitish - 64th (.382)
3FG Per Game - Hannah Whitish - 119th (2.2)
Assists - Hannah Whitish - 139th (95)
Assist-to-Turnover - Hannah Whitish - 115th (1.7)
FTM - Leigha Brown - 42nd (104)
FTA - Leigha Brown - 56th (135)

could be heard on CD105.9 FM-KKCD. 880-AM-KRVN (Lexington) also provides a huge AM signal statewide in central Nebraska, while more than 20 stations carry the Husker Sports Network's women's basketball coverage across the state and the Midwest.

Inside Pinnacle Bank Arena, fans can access the direct radio call of the game at 87.7 FM.

#### NEBRASKA OVERTIME FACTS

- Nebraska is 23-25 all-time in overtime games, including 12-12 at home, 8-10 in true road games and 3-3 on neutral courts in overtime.
- The Huskers are 1-2 in overtime games in 2019-20 following an 80-74 OT loss to Ohio State (Feb. 2). It was Nebraska's second overtime loss in Big Ten play this season, joining a 78-70 OT loss at Michigan State (Dec. 31, 2019). The Huskers opened road action this season with a 90-85 OT win at Missouri (Nov. 10, 2019).
- The 2019-20 season marks the first time that Nebraska has played three overtime games in the same season since 2011-12 NU's first season in the Big Ten. In 2011-12, the Huskers played a total of seven OT periods in those three games.
  - Nebraska has never played four overtime games in the same season.
- Nebraska's lone overtime game of 2018-19 also came in the Huskers' first road game of the season, but NU suffered an 87-84 double-overtime loss at Washington State (Nov. 16, 2019). It marked the second straight season that Nebraska played a multi-overtime game (also at Drake, Dec. 9, 2017).
- The Huskers went 1-1 in overtime in 2017-18, including a 69-64 overtime loss to No. 23 Michigan at Pinnacle Bank Arena (Jan. 13). The Huskers won their first overtime game of 2017-18 with an 89-85 double-overtime win at Drake (Dec. 9).
- Nebraska was 1-1 in overtime in 2016-17, including a 76-74 win over Michigan State at Pinnacle Bank Arena to close the regular season (Feb. 26, 2017). The Huskers lost 79-69 in OT to Minnesota at the arena (Feb. 4, 2017).
  - The Huskers are 3-5 in overtime games under Coach Amy Williams.
  - Nebraska is 2-3 in overtime games at Pinnacle Bank Arena.
- Nebraska is 5-2 in multi-overtime games with its most recent loss coming in the 87-84 2OT setback at Washington State (Nov. 16, 2018) in Pullman. NU's only other loss in a multi-overtime game came to Purdue in the 2012 Big Ten Championship Game, 74-70 in double-overtime.
- The Huskers defeated Minnesota 88-85 in overtime on Jan. 16, 2014. It marked the first overtime game in the history of Pinnacle Bank Arena. Nebraska's first overtime game in the history of the Bob Devaney Sports Center also came against Minnesota a 68-67 win for the Huskers on Dec. 30, 1977.
- The Huskers have played 15 all-time overtime games against Big Ten opponents and own a 5-10 record. NU is 4-7 against Big Ten opponents in OT since joining the conference in 2011-12.
- Nebraska played its fourth OT game in 73 meetings with Missouri in a 90-85 OT win at Mizzou Arena (Nov. 10, 2019). All four OT games against the Tigers were settled in a single overtime period.
- Nebraska's next most frequent overtime opponents are Big Ten foes Purdue, Minnesota and Wisconsin. The Huskers and Purdue have played three overtime games in 14 all-time meetings. NU's six total overtimes against Purdue are the most against any team in school history.
- The Huskers also have played three overtime games against Minnesota (24 games), including two of the five overtime games in Pinnacle Bank Arena history.
  - In 18 all-time games with Wisconsin the Huskers have played three overtime contests.
- Nebraska has never played back-to-back overtime games at home. The Huskers have played back-to-back overtime games only once in school history, an 83-81 loss to Texas A&M in College Station on Dec. 30, 1985, before returning to Lincoln for an 80-75 win over Eastern Kentucky at the Devaney Center on Jan. 2, 1986.

#### NEBRASKA POSTS 15TH STRAIGHT PERFECT GSR

In the eyes of the NCAA's Division I Graduation Success Rate (GSR), the Husker women's basketball program has been perfect for 15 consecutive years. Nebraska is the only program among the 14 Big Ten Conference schools to accomplish the perfect score for 15 straight seasons.

The NCAA announced the release of its annual Graduation Success Rate report on Oct. 16, 2019, and Nebraska was a national leader in women's basketball for the 15th straight season, dating back to the initial public tracking of the GSR since 2004-05.

The Nebraska women's basketball program joins the Husker women's tennis and volleyball programs as Husker teams that have produced perfect 100 percent rates each of the last 15 years.

Nebraska was one of just 28 teams in the 64-team field of the 2018 NCAA Tournament to also boast a 100 percent Graduation Success Rate.

Overall, the Nebraska Athletic Department produced a record-high GSR for the seventh consecutive year, reaching 93 percent. A total of 10 Husker programs recorded perfect 100 percent GSR scores, including women's basketball, volleyball, softball, soccer, swimming and diving, rifle, men's and women's gymnastics and men's and women's tennis.

## **2019-20 OVERALL SEASON STATISTICS**

**OVERALL RECORD: 16-11 HOME: 12-4 AWAY: 2-7 NEUTRAL: 2-0** 

Rebounds	
----------	--

									Rel	oounds						
Player	G-GS	Min-Avg.	FG-FGA	Pct.	3P-3PA	Pct	. FT-FTA	Pct.	Off-Def	Tot/Avg.	PF-D	Α	TO	BK	ST	TP/Avg.
32-Leigha Brown	27-0	692-25.6	120-291	.412	23-75	.307	7 104-135	.770	27-66	93/3.4	48-0	54	42	3	14	367/13.6
4-Sam Haiby	27-27	697-25.8	98-238	.412	28-77	.364	1 58-75	.773	25-83	108/4.0	42-0	89	64	7	39	282/10.4
31-Kate Cain	27-27	741-27.4	115-214	.537	0-1	.000	28-39	.718	41-166	207/7.7	64-0	18	40	95	18	258/9.6
3-Hannah Whitish	27-27	790-29.3	77-199	.387	58-152	.382	27-35	.771	4-82	86/3.2	32-1	95	56	3	26	239/8.9
33-Taylor Kissinger	5-0	97-19.4	14-33	.424	10-27	.370	4-8	.500	5-9	14/2.8	5-0	6	3	0	3	42/8.4
5-Nicea Eliely	27-27	735-27.2	83-193	.430	14-55	.255	46-62	.742	45-66	111/4.1	60-3	64	48	17	29	226/8.4
13-Ashtyn Veerbeek	26-26	549-21.1	67-154	.435	20-57	.351	37-49	.755	27-91	118/4.5	56-2	26	33	11	16	191/7.3
34-Isabelle Bourne	27-0	449-16.6	61-148	.412	8-38	.211	30-43	.698	44-78	122/4.5	60-2	13	44	24	13	160/5.9
2-Trinity Brady	17-0	150-8.8	9-36	.250	5-21	.238	5-8	.625	5-13	18/1.1	8-0	4	6	1	3	28/1.6
44-Kayla Mershon	27-1	290-10.7	14-45	.311	1-9	.111	9-18	.500	35-36	71/2.6	26-1	14	11	6	9	38/1.4
14-Grace Mitchell	20-0	145-7.2	9-29	.310	4-11	.364	1 3-9	.333	7-13	20/1.0	14-0	2	6	2	5	25/1.3
11-Kristian Hudson	17-0	90-5.3	6-19	.316	1-7	.143	3-4	.750	3-10	13/0.8	4-0	8	6	0	5	16/0.9
1-Makenzie Helms	10-0	49-4.9	3-8	.375	0-2	.000	2-2	1.000	0-5	5/0.5	7-0	7	6	0	1	8/0.8
Team									48-59	107/4.0			21			
Total	27	5475	676-1607	.421	172-532	.323	356-487	.731	316-777	1093/40.5	426-9	400	386	169 '	181	1880/69.6
Opponents	27	5475	639-1742	.367	172-555	.310	295-420	.702	376-673	1049/38.9	458-8	345	348	83 2	204	1745/64.6
Score by Periods		1	2 3		4	ОТ	Total				Deadba	all Re	boun	ds		
Nebraska	4	66 44	2 460		479	31	1,880	81								
Opponents	4	49 37	0 452		434	40	1,745				69	9				



The 2019-20 Nebraska Women's Basketball Team: Back row (from left) - Director of Operations Amanda Hart, Strength and Conditioning Coach Stuart Hart, Nicea Eliely, Grace Mitchell, Ashtyn Veerbeek, Kate Cain, Kayla Mershon, Isabelle Bourne, Trinity Brady, Assistant Coach Tom Goehle, Assistant Coach Chuck Love, Graduate Manager Kristina Bayton. Front row (from left) - Assistant Coach Tandem Mays, Head Coach Amy Williams, Taylor Kissinger, Sam Haiby, Hannah Whitish, Kristian Hudson, Makenzie Helms, Leigha Brown, Director of Recruiting Operations Katie Adams, Athletic Trainer Ashley Rudolph.

# 2019-20 BIG TEN-ONLY STATISTICS

BIG TEN RECORD: 6-10 HOME: 5-3 AWAY: 1-7 NEUTRAL: 0-0

									Reb	ounds						
Player	G-GS	Min-Avg.	FG-FGA	Pct.	3P-3PA	Pct.	FT-FTA	Pct.	Off-Def	Tot/Avg.	PF-D	Α	то	ВК	ST	TP/Avg.
32-Leigha Brown	16-0	427-26.7	67-172	.390	13-43	.302	58-78	.744	10-45	55/3.4	28-0	32	33	2	8	205/12.8
4-Sam Haiby	16-16	427-26.7	55-149	.369	18-46	.391	36-46	.783	15-61	76/4.8	26-0	57	40	4	26	164/10.3
3-Hannah Whitish	16-16	484-30.3	47-121	.388	38-93	.409	23-31	.742	3-44	47/2.9	19-0	49	33	3	12	155/9.7
31-Kate Cain	16-16	470-29.3	64-123	.520	0-0	.000	19-24	.792	22-117	139/8.7	44-0	9	23	62	12	147/9.2
5-Nicea Eliely	16-16	445-27.8	49-113	.434	11-31	.355	27-36	.750	23-34	57/3.6	34-1	36	29	6	14	136/8.5
34-Isabelle Bourne	16-0	290-18.1	42-104	.404	7-29	.241	17-26	.654	20-50	70/4.4	44-1	7	31	18	10	108/6.8
13-Ashtyn Veerbeek	16-16	341-21.3	36-94	.383	12-38	.316	14-18	.778	12-42	53/3.4	37-2	11	17	5	10	98/6.1
2-Trinity Brady	16-0	134-8.3	9-34	.265	5-20	.250	3-6	.500	3-11	14/0.9	8-0	3	5	0	3	26/1.6
1-Makenzie Helms	5-0	27-5.4	2-4	.500	0-0	.000	2-2	1.000	0-2	2/0.4	3-0	6	4	0	1	6/1.2
44-Kayla Mershon	16-0	142-8.9	7-24	.292	1-4	.250	1-3	.333	18-23	41/2.6	14-0	8	4	2	3	16/1.0
11-Kristian Hudson	8-0	19-2.4	1-2	.500	1-1	1.000	0-0	.000	1-2	3/0.4	0-0	2	3	0	1	3/0.4
14-Grace Mitchell	10-0	41-4.1	0-3	.000	0-1	.000	0-0	.000	1-2	3/0.3	3-0	0	2	2	1	0/0.0
Team									36-32	68/4.3			17			
Total	16	3250	379-943	.402	106-306	.346	200-270	.741	164-465	629/39.3	260-4	220	241	104	101	1064/66.5
Opponents	16	3250	405-1062	.381	101-301	.336	181-256	.707	228-427	655/40.9	257-3	231	192	56	124	1092/68.3
Score by Periods		1	2 :	3	4	ОТ	Total	Deadball Rebounds								





Sam Haiby ranks third among the Huskers in scoring (10.3 ppg), second in rebounding (4.8 rpg) and leads Nebraska in assists (3.6 apg) and steals (1.6 spg), in Big Ten Conference play. Haiby has hit 39.1 percent (18-46) of her three-point attempts and 78.3 percent (36-46) of her free throws in league action.

# **2019-20 GAME RESULTS**

### OVERALL RECORD: 16-11 BIG TEN: 6-10 HOME: 12-4 AWAY: 2-7 NEUTRAL: 2-0

Date	Opponent	W/L	Score	Home	Away	Neutral	Total	Big Ten	Att.	High Points	High Rebounds	High Assists	
11/6	Alabama A&M	W	68-46	1-0	0-0	0-0	1-0	0-0	5,250	(12) Whitish	(8) Kissinger	(3) Whitish	
												(3) Haiby	
												(3) Eliely	
11/10	at Missouri	W	90-85 OT	1-0	1-0	0-0	2-0	0-0	4,114	(28) Haiby	(7) Whitish	(5) Whitish	
11/14	Morgan State	W	78-55	2-0	1-0	0-0	3-0	0-0	3,377	(16) Brown	(15) Eliely	(5) Brown	
11/17	SIUE	W	53-49	3-0	1-0	0-0	4-0	0-0	3,537	(13) Eliely	(10) Eliely	(5) Whitish	
11/20	Southern	W	73-39	4-0	1-0	0-0	5-0	0-0	3,541	(16) Brown	(8) Veerbeek	(5) Whitish	
11/24	Creighton	L	74-79	4-1	1-0	0-0	5-1	0-0	3,967	(18) Cain	(7) Cain	(5) Whitish	
											(7) Haiby		
11/29	vs. USC+	W	67-54	4-1	1-0	1-0	6-1	0-0	300	(16) Brown	(10) Veerbeek	(5) Whitish	
11/30	vs. Sacred Heart+	W	72-49	4-1	1-0	2-0	7-1	0-0	300	(15) Whitish	(7) Cain	(5) Eliely	
12/4	Duke%	W	83-79	5-1	1-0	2-0	8-1	0-0	4,013	(19) Kissinger	(7) Bourne	(6) Whitish	
12/14	Oral Roberts	W	77-67	6-1	1-0	2-0	9-1	0-0	3,769	(20) Haiby	(8) Cain	(7) Eliely	
12/22	Manhattan	W	71-51	7-1	1-0	2-0	10-1	0-0	4,025	(25) Brown	(8) Cain	(6) Haiby	
12/28	lowa*	W	78-69	8-1	1-0	2-0	11-1	1-0	5,228	(16) Cain	(12) Cain	(5) Eliely	
12/31	at Michigan State*	L	70-78 OT	8-1	1-1	2-0	11-2	1-1	5,121	(19) Haiby	(14) Cain	(3) Brown	
												(3) Haiby	
1/4	(24) Minnesota*	W	72-58	9-1	1-1	2-0	12-2	2-1	5,940	(19) Cain	(15) Cain	(3) Eliely	
												(3) Haiby	
1/9	Wisconsin*	W	65-50	10-1	1-1	2-0	13-2	3-1	3,954	(15) Brown	(8) Bourne	(7) Haiby	
1/12	at Rutgers*	L	65-69	10-1	1-2	2-0	13-3	3-2	2,023	(14) Veerbeek	(8) Bourne	(4) Eliely	
												(4) Whitish	
1/16	at (20) Maryland*	L	69-87	10-1	1-3	2-0	13-4	3-3	3,839	(19) Brown	(8) Cain	(7) Haiby	
										(19) Eliely			
1/19	Michigan*	W	74-71	11-1	1-3	2-0	14-4	4-3	5,030	(20) Whitish	(6) Cain	(5) Whitish	
1/22	Purdue*	L	68-76	11-2	1-3	2-0	14-5	4-4	3,819	(15) Eliely	(6) Haiby	(5) Haiby	
1/25	at Wisconsin*	W	72-71	11-2	2-3	2-0	15-5	5-4	3,191	(20) Brown	(9) Cain	(3) Haiby	
1/30	at Minnesota*	L	61-67	11-2	2-4	2-0	15-6	5-5	3,568	(15) Brown	(6) Cain	(5) Whitish	
2/2	Ohio State*	L	74-80 OT	11-3	2-4	2-0	15-7	5-6	4,189	(16) Whitish	(13) Cain	(7) Haiby	
2/6	at (20) lowa*	L	60-76	11-3	2-5	2-0	15-8	5-7	6,967	(20) Brown	(7) Cain	(5) Whitish	
2/9	(18) Indiana*	L	53-57	11-4	2-5	2-0	15-9	5-8	6,160	(12) Cain	(7) Bourne	(4) Brown	
											(7) Haiby		
2/13	Penn State*	W	75-58	12-4	2-5	2-0	16-9	6-8	3,907	(20) Brown	(8) Cain	(4) Brown	
												(4) Haiby	
												(4) Whitish	
2/16	at (19) Northwestern*	L	56-60	12-4	2-6	2-0	16-10	6-9	2,172	(14) Brown	(12) Cain	(5) Whitish	
2/19	at Ohio State*	L	52-65	12-4	2-7	2-0	16-11	6-10	3,896	(13) Cain	(9) Cain	(3) Whitish	
											(9) Mershon	(3) Brown	

Home Attendance (Avg.) -- 69,706 (4,357) Road Attendance (Avg.) -- 34,891 (3,877) Neutral Attendance (Avg.) -- 600 (300) Total Attendance (Avg.) -- 105,197 (3,896)

AP Ranking at game time listed before team

<sup>+</sup> South Point Shootout (Las Vegas, Nev.)

<sup>%</sup> ACC/Big Ten Challenge game

<sup>\*</sup> Big Ten Conference game

<sup>#</sup> Big Ten Tournament game (Bankers Life Fieldhouse, Indianapolis, Ind.)

# 2019-20 GAME-BY-GAME LINESCORES

Game Nebraska Alabama A&M	<b>FG 23</b> 20	<b>FGA 54</b> 79	<b>PCT</b> . <b>426</b> .253	<b>3FGM 5</b> 2	<b>3FGA 16</b> 16	<b>PCT .313</b> .125	FTM 17 4	<b>FTA 24</b> 8	<b>PCT .708</b> .500	OR 13 25	<b>DR 37</b> 20	<b>TOT 50</b> 45	<b>PF 9</b> 17	<b>A 14</b> 6	<b>TO 14</b> 10	<b>BS 12</b> 3	<b>ST 2</b> 6	<b>TP 68</b> 46
Nebraska at Missouri	<b>31</b> 23	<b>76</b> 63	<b>.408</b> .365	<b>8</b> 8	<b>26</b> 28	<b>.308</b> .286	<b>20</b> 31	<b>28</b> 38	<b>.714</b> .816	<b>14</b> 10	<b>32</b> 35	<b>46</b> 45	<b>30</b> 21	<b>11</b> 12	<b>13</b> 19	<b>5</b>	<b>7</b>	<b>90</b> 85
<b>Nebraska</b> Morgan State	<b>24</b> 23	<b>52</b> 70	<b>.462</b> .329	<b>2</b> 6	<b>13</b> 22	<b>.154</b> .273	<b>28</b> 3	<b>35</b> 4	<b>.800</b> .750	<b>18</b> 20	<b>28</b> 14	<b>46</b> 34	<b>10</b> 25	<b>14</b> 8	<b>15</b> 14	<b>9</b> 1	<b>11</b> 7	<b>78</b> 55
<b>Nebraska</b> SIUE	<b>24</b> 20	<b>59</b> 59	<b>.407</b> .339	<b>7</b> 1	<b>28</b> 13	<b>.250</b> .077	<b>8</b> 8	<b>12</b> 13	<b>.667</b> .615	<b>16</b> 12	<b>29</b> 20	<b>45</b> 32	<b>14</b> 10	<b>15</b> 5	<b>14</b> 12	<b>5</b> 3	<b>8</b> 7	<b>63</b> 49
<b>Nebraska</b> Southern	<b>27</b> 14	<b>57</b> 53	<b>.474</b> .264	<b>8</b> 4	<b>20</b> 20	<b>.400</b> .200	<b>11</b> 7	<b>17</b> 10	<b>.647</b> .700	<b>12</b> 10	<b>31</b> 22	<b>43</b> 32	<b>11</b> 17	<b>19</b> 6	<b>8</b> 13	<b>3</b> 2	<b>8</b> 3	<b>73</b> 39
<b>Nebraska</b> Creighton	<b>30</b> 21	<b>68</b> 57	<b>.441</b> .368	<b>3</b> 14	<b>16</b> 32	<b>.188</b> .438	<b>11</b> 23	<b>18</b> 29	<b>.611</b> .793	<b>14</b> 12	<b>27</b> 29	<b>41</b> 41	<b>26</b> 21	<b>15</b> 16	<b>6</b> 9	<b>5</b> 3	<b>4</b> 2	<b>74</b> 79
Nebraska vs. USC	<b>29</b> 22	<b>63</b> 67	<b>.460</b> .328	<b>5</b> 7	<b>18</b> 27	<b>.278</b> .259	<b>4</b> 3	<b>8</b> 4	<b>.500</b> .750	<b>10</b> 14	<b>24</b> 23	<b>34</b> 37	<b>11</b> 13	<b>15</b> 13	<b>12</b> 14	<b>7</b> 6	<b>4</b> 8	<b>67</b> 54
Nebraska vs. Sacred Heart	<b>25</b> 14	<b>55</b> 44	<b>.455</b> .318	<b>7</b> 7	<b>23</b> 27	<b>.304</b> .259	<b>15</b> 14	<b>20</b> 23	<b>.750</b> .609	<b>14</b> 7	<b>24</b> 18	<b>38</b> 25	<b>20</b> 19	<b>17</b> 9	<b>16</b> 20	<b>4</b> 2	<b>13</b> 9	<b>72</b> 49
<b>Nebraska</b> Duke	<b>28</b> 33	<b>58</b> 68	<b>.483</b> .485	<b>12</b> 4	<b>27</b> 17	<b>.444</b> .235	<b>15</b> 9	<b>20</b> 17	<b>.750</b> .529	<b>15</b> 19	<b>20</b> 18	<b>35</b> 37	<b>15</b> 18	<b>23</b> 13	<b>20</b> 14	<b>7</b> 2	<b>5</b> 12	<b>83</b> 79
<b>Nebraska</b> Oral Roberts	<b>29</b> 25	<b>65</b> 57	<b>.446</b> .439	<b>3</b> 9	<b>19</b> 23	<b>.158</b> .391	<b>16</b> 8	<b>19</b> 12	<b>.842</b> .667	<b>13</b> 8	<b>26</b> 26	<b>39</b> 34	<b>14</b> 23	<b>19</b> 15	<b>13</b> 19	<b>8</b> 1	<b>11</b> 9	<b>77</b> 67
<b>Nebraska</b> Manhattan	<b>27</b> 19	<b>57</b> 63	<b>.474</b> .302	<b>6</b> 4	<b>20</b> 6	<b>.300</b>	<b>11</b> 4	<b>16</b> 6	<b>.688</b> .667	<b>13</b>	<b>34</b> 21	<b>47</b> 32	<b>6</b> 17	<b>18</b>	<b>14</b> 12	<b>3</b>	<b>4</b> 10	<b>71</b> 51
<b>Nebraska</b> Iowa	<b>27</b> 21	<b>62</b> 57	<b>.435</b> .368	<b>7</b> 6	<b>19</b> 20	<b>.368</b>	<b>17</b> 21	<b>24</b> 29	<b>.708</b> .724	<b>12</b> 14	<b>28</b> 27	<b>40</b> 41	<b>20</b> 17	<b>16</b> 12	<b>13</b> 18	<b>3</b> 4	<b>7</b>	<b>78</b> 69
Nebraska at Michigan State	<b>26</b> 27	<b>61</b> 72	<b>.426</b> .375	<b>2</b> 7	<b>17</b> 20	<b>.118</b> .350	<b>16</b> 17	<b>26</b> 25	<b>.615</b> .680	<b>8</b> 22	<b>27</b> 31	<b>35</b> 53	<b>23</b> 26	<b>12</b> 20	<b>18</b> 19	<b>6</b> 4	<b>10</b> 7	<b>70</b> 78
Nebraska Minnesota	<b>27</b> 23	<b>61</b> 73	<b>.443</b> .315	<b>10</b> 5	<b>19</b> 18	<b>.526</b> .278	<b>8</b> 7	<b>13</b>	<b>.615</b> .875	<b>10</b> 11	<b>40</b> 27	<b>50</b> 38	<b>13</b> 14	<b>12</b> 9	<b>16</b> 10	<b>8</b>	<b>3</b>	<b>72</b> 58
<b>Nebraska</b> Wisconsin	<b>27</b> 20	<b>56</b> 56	<b>.485</b> .357	<b>7</b> 3	<b>20</b> 10	<b>.350</b>	<b>4</b> 7	<b>5</b> 10	<b>.800</b> .700	<b>9</b> 8	<b>29</b> 20	<b>38</b> 28	<b>17</b> 11	<b>17</b> 10	<b>16</b> 14	<b>6</b> 2	<b>8</b> 6	<b>65</b> 50
Nebraska at Rutgers	<b>23</b> 28	<b>58</b> 62	<b>.397</b> .452	<b>12</b> 4	<b>24</b> 11	<b>.500</b> .364	<b>7</b> 9	<b>12</b> 22	<b>.583</b> .409	<b>11</b> 11	<b>30</b> 24	<b>41</b> 35	<b>19</b> 13	<b>15</b> 16	<b>17</b> 6	<b>3</b> 6	<b>3</b> 11	<b>65</b> 69
Nebraska at Maryland	<b>23</b> 35	<b>54</b> 68	<b>.426</b> .515	<b>9</b> 4	<b>19</b> 16	<b>.474</b> .250	<b>14</b> 13	<b>19</b> 16	<b>.737</b> .813	<b>12</b> 10	<b>25</b> 21	<b>37</b> 31	<b>17</b> 17	<b>13</b> 14	<b>20</b> 7	<b>0</b> 4	<b>3</b> 11	<b>69</b> 87
<b>Nebraska</b> Michigan	<b>21</b> 27	<b>49</b> 61	<b>.429</b> .443	<b>12</b> 8	<b>24</b> 14	<b>.500</b> .571	<b>20</b> 9	<b>24</b> 14	<b>.833</b> .643	<b>9</b> 16	<b>20</b> 20	<b>29</b> 36	<b>12</b> 21	<b>16</b> 14	<b>9</b> 8	<b>5</b> 4	<b>2</b> 5	<b>74</b> 71
<b>Nebraska</b> Purdue	<b>24</b> 28	<b>60</b> 59	<b>.400</b> .475	<b>6</b> 8	<b>20</b> 20	<b>.300</b> .400	<b>14</b> 12	<b>20</b> 14	<b>.700</b> .857	<b>9</b> 9	<b>22</b> 31	<b>31</b> 40	<b>14</b> 18	<b>13</b> 19	<b>14</b> 16	<b>5</b>	<b>9</b> 8	<b>68</b> 76
Nebraska at Wisconsin	<b>20</b> 26	<b>59</b> 68	<b>.339</b> .382	<b>6</b> 7	<b>18</b> 19	<b>.333</b> .368	<b>26</b> 12	<b>30</b> 16	<b>.867</b> .750	<b>13</b> 16	<b>28</b> 25	<b>41</b> 41	<b>17</b> 19	<b>6</b> 18	<b>10</b> 11	<b>8</b> 2	<b>5</b> 3	<b>72</b> 71
<b>Nebraska</b> at Minnesota	<b>24</b> 24	<b>56</b> 65	<b>.429</b> .369	<b>2</b> 5	<b>9</b> 17	<b>.222</b> .294	<b>11</b> 14	<b>12</b> 18	<b>.917</b> .778	<b>12</b> 14	<b>29</b> 21	<b>41</b> 35	<b>16</b> 15	<b>12</b> 14	<b>22</b> 12	<b>8</b> 14	<b>10</b> 1	<b>61</b> 67
<b>Nebraska</b> Ohio State	<b>23</b> 29	<b>69</b> 88	<b>.333</b> .330	<b>8</b> 10	<b>23</b> 36	<b>.348</b> .278	<b>20</b> 12	<b>26</b> 20	<b>.769</b> .600	<b>11</b> 25	<b>38</b> 39	<b>49</b> 64	<b>15</b> 21	<b>14</b> 13	<b>18</b> 14	<b>12</b> 9	<b>9</b> 13	<b>74</b> 80
Nebraska at lowa	<b>22</b> 28	<b>67</b> 62	<b>.328</b> .452	<b>8</b> 9	<b>30</b> 19	<b>.267</b> .474	<b>8</b> 11	<b>14</b> 16	<b>.571</b> .688	<b>14</b> 13	<b>24</b> 34	<b>38</b> 47	<b>20</b> 11	<b>16</b> 23	<b>8</b> 13	<b>6</b> 2	<b>6</b> 4	<b>60</b> 76
<b>Nebraska</b> Indiana	<b>22</b> 21	<b>61</b> 69	<b>.361</b> .304	<b>5</b> 4	<b>18</b> 15	<b>.278</b> .267	<b>4</b> 11	<b>8</b> 16	<b>.500</b>	<b>9</b> 16	<b>34</b> 33	<b>43</b> 49	<b>17</b> 14	<b>15</b> 10	<b>16</b> 10	<b>11</b> 3	<b>5</b> 7	<b>53</b> 57
<b>Nebraska</b> Penn State	<b>27</b> 22	<b>58</b> 69	<b>.466</b> .319	<b>6</b> 8	<b>12</b> 29	<b>.500</b> .276	<b>15</b> 6	<b>17</b> 6	<b>.882</b> 1.000	<b>10</b> 15	<b>32</b> 22	<b>42</b> 37	<b>12</b> 18	<b>17</b> 13	<b>13</b> 13	<b>12</b> 1	<b>7</b>	<b>75</b> 58
Nebraska at Northwestern	<b>22</b> 19	<b>51</b> 66	<b>.431</b> .288	<b>4</b> 5	<b>14</b> 16	<b>.286</b> .313	<b>8</b> 17	<b>11</b> 19	<b>.727</b> .895	<b>6</b> 16	<b>28</b> 20	<b>34</b> 36	<b>18</b> 12	<b>15</b> 13	<b>15</b> 7	<b>8</b> 3	<b>6</b> 8	<b>56</b> 60
Nebraska at Ohio State	<b>21</b> 27	<b>61</b> 66	<b>.344</b> .409	<b>2</b> 8	<b>20</b> 21	<b>.100</b> .381	<b>8</b> 3	<b>9</b> 7	<b>.889</b> .429	<b>9</b> 12	<b>29</b> 32	<b>38</b> 44	<b>10</b> 11	<b>11</b> 13	<b>16</b> 14	<b>4</b> 2	<b>7</b> 8	<b>52</b> 65

# **2019-20 TEAM HIGHS & LOWS**

### **HUSKER TEAM SEASON HIGHS**

Points	90	at Missouri, 11/10/19
First Quarter Points	25	Ohio State, 2/2/20
Second Quarter Points	28	Duke, 12/4/19
First Half Points	49	Ohio State, 2/2/20
Third Quarter Points	26	Penn State, 2/13/20
Fourth Quarter Points	26	Michigan, 1/19/20
	26	Morgan State, 11/14/19
Second Half Points	48	Morgan State, 11/14/19
Overtime Points	14	at Missouri, 11/10/19
Field Goals Made	31	at Missouri, 11/10/19
		at Missouri, 11/10/19
Field Goal Pct	48.3	Duke, 12/4/19
Three-Pt. FG Made	12	Michigan, 1/19/20
	12	at Rutgers, 1/12/20
Three-Pt. FG Att	30	at Iowa, 2/6/20
Three-Pt. FG Pct		
Free Throws Made	28	Morgan State, 11/14/19
Free Throws Att	35	Morgan State, 11/14/19
Free Throw Pct	91.7	at Minnesota, 1/30/20
Rebounds	50	Minnesota, 1/4/20
		Alabama A&M, 11/6/19
Offensive Rebounds	18	Morgan State, 11/14/19
Defensive Rebounds	40	Minnesota, 1/4/20
Rebound Margin	+15	Manhattan, 12/22/19
Assists	23	Duke, 12/4/19
Steals	13	Sacred Heart, 11/30/19
Blocked Shots	12	Penn State, 2/13/20
	12	Ohio State, 2/2/20
	12	Alabama A&M, 11/6/19
Turnovers	22	at Minnesota, 1/30/20
Fouls	30	at Missouri, 11/10/19

### **OPPONENT TEAM SEASON LOWS**

OPPONENT TEAM	<b>USEASON</b>	LOWS
Points	39	Southern, 11/20/19
First Quarter Points	7	vs. Sacred Heart, 11/30/19
	7	Southern, 11/20/19
Second Quarter Points	5	Alabama A&M, 11/6/19
First Half Points	14	Alabama A&M, 11/6/19
Third Quarter Points	5	Southern, 11/20/19
Fourth Quarter Points	2	vs. USC, 11/29/19
Second Half Points	16	Indiana, 2/9/20
Overtime Points	9	at Missouri, 11/10/19
Field Goals Made	14	vs. Sacred Heart, 11/30/19
	14	Southern, 11/20/19
Field Goals Att	44	vs. Sacred Heart, 11/30/19
Field Goal Pct	25.3	Alabama A&M, 11/6/19
Three-Pt. FG Made	1	SIUE, 11/17/19
Three-Pt. FG Att		
Three-Pt. FG Pct	7.7	SIUE, 11/17/19
Free Throws Made	3	at Ohio State, 2/19/20
	3	Morgan State, 11/14/19
Free Throws Att	4	vs. USC, 11/29/19
	4	Morgan State, 11/14/19
Free Throw Pct	40.9	at Rutgers, 1/12/20
Rebounds	25	vs. Sacred Heart, 11/30/19
Offensive Rebounds	7	vs. Sacred Heart, 11/30/19
Defensive Rebounds	14	Morgan State, 11/14/19
Rebound Margin	15	Manĥattan, 12/22/19
Assists	5	SIUE, 11/17/19
Steals		
	2	Creighton, 11/24/19
Blocked Shots	1	Penn State, 2/13/20
	1	at Minnesota, 1/30/20
	1	Manhattan, 12/22/19
	1	Oral Roberts, 12/14/19
		Morgan State, 11/14/19
Turnovers	6	at Rutgers, 1/12/20
Fouls	10	SIUE, 11/17/19

#### **HUSKER TEAM SEASON LOWS**

Points	52	at Ohio State, 2/19/20
First Quarter Points	JZ L	at Offic State, 2/17/20
Second Quarter Points		
		at Ohio State, 2/19/20
		at Minnesota, 1/30/20
	9	at Wisconsin, 1/25/20
Fourth Quarter Points		
Second Half Points		
Overtime Points		
Field Goals Made	20	at Wisconsin, 1/25/20
Field Goals Att		
Field Goal Pct	32.8	at lowa, 2/6/20
Three-Pt. FG Made	2	at Ohio State, 2/19/20
	2	at Minnesota, 1/30/20
	2	at Michigan State, 12/31/19
	2	Morgan State, 11/14/19
Three-Pt. FG Att	9	at Minnesota, 1/30/20
Three-Pt. FG Pct	10.0	at Ohio State, 2/19/20
Free Throws Made	4	Indiana, 2/9/20
Free Throws Att		
Free Throw Pct		
Rebounds		
Offensive Rehounds	6	at Northwestern, 2/16/20
Defensive Rebounds	20	Michigan 1/19/20
	20	Duke 12/4/19
		at Michigan State, 12/31/19
Assists	10 	at Wisconsin 1/30/20
Steals	0	Michigan 1/19/20
3teais	∠ າ	Alabama A&M, 11/6/19
Diadrad Chata	∠ ∩	Alabama AXIVI, 11/0/17
Blocked Shots	∪	at ividiyidilu, 1/10/20
Turnovers	0	Creignton, 11/24/19
Fouls	6	Manhattan, 12/22/19

## **OPPONENT TEAM SEASON HIGHS**

Points	87	at Maryland, 1/16/20
First Quarter Points		
	26	Purdue, 1/22/20
	26	at Maryland, 1/16/20
Second Quarter Points	25	Duke, 12/4/19
First Half Points	45	Duke, 12/4/19
Third Quarter Points	23	Creighton, 11/24/19
Fourth Quarter Points	26	at Maryland, 1/16/20
Second Half Points	47	Creighton, 11/24/19
		at Missouri, 11/10/19
		at Michigan State, 12/31/19
Field Goals Made	35	at Maryland, 1/16/20
Field Goals Att	88	Ohio State, 2/2/20
Field Goal Pct	51.5	Maryland, 1/16/20
Three-Pt. FG Made	14	Creighton, 11/24/19
Three-Pt. FG Att	36	Ohio State, 2/2/20
Three-Pt. FG Pct	57.1	Michigan, 1/19/20
Free Throws Made	31	at Missouri, 11/10/19
Free Throws Att	38	at Missouri, 11/10/19
Free Throw Pct	100.0 (6-6)	Penn State, 2/13/20
Rebounds		
Offensive Rebounds	25	Ohio State, 2/2/20
	25	Alabama A&M, 11/6/19
Defensive Rebounds	39	Ohio State, 2/2/20
Rebound Margin	+18	at Michigan State, 12/31/19
Assists	23	at Iowa, 2/6/20
Steals	14	at Minnesota, 1/30/20
Blocked Shots		
Turnovers	20	vs. Sacred Heart, 11/30/19
Fouls	26	at Michigan State, 12/31/19

#### GAME #1 NEBRASKA 68 ALABAMA A&M 46 LINCOLN, NEB., NOV. 6, 2019

#### Ala. A&M Min FG FT RB PF 4-15 0-1 0 Lewis\* 30 9 2 Thomas\* 16 0-8 0-0 1 0 0 Cobb\* 0-5 0-0 2 0 0 15 1 1 8-21 0-0 Jones\* 35 6 1 1 16 5-14 Harper\* 33 3-3 30 1-5 0-0 3 3 0 2 Dark 8 1-4 0-2 3 2 0 2 Evans 13 0-3 1-2 3 2 0 0 Stanley 1 0-0 2 Collins 8 0-2 0 0 0 0 Saunders 14 1-2 5 0 Team Rebounds 200 20-79 4-8 45 17 6 6 46 Nebraska Min FG FT RB PF A ST TP Veerbeek\* 16 2-4 5-7 6 2 Cain\* 21 4-6 2-2 0 0 10 Whitish\* 4-8 0-0 3 24 3-7 2-2 Haiby\* 24 0 3 0 8 1 Eliely\* 21 2-7 0-0 3 0 3 4 Mitchell 13 0-2Brown 18 3-8 4.7 7 2 1 Λ 10 0-0 4 0 0 2 Bourne 15 1-2 20 1-5 2-4 8 0 Kissinaer 1 1 Mershon 15 1-2 2-2 5 0 0 0 Hudson 10 2-3 0-0 3 0 1 0 4 Helms 3 0-0 0-0 0 0 1 0 Team Rebounds 200 23-54 17-24 50 9 Totals 14 2 68

	1st	2nd	3rd	4th	Final
Alabama A&M	9	5	17	15	46
Nebraska	20	15	14	19	68

**3FG:** Alabama A&M 2-16 (Harper 2-9, Collins 0-2, Jones 0-5); Nebraska 5-16 (Whitish 4-6, Veerbeek 1-2, Haiby 0-1, Eliely 0-1, Mitchell 0-1, Kissinger 0-2, Brown 0-3). **3FG%:** Alabama A&M 12.5; Nebraska 31.3. **FG%:** Alabama A&M 50.0; Nebraska 70.8. **Steals:** Alabama A&M 6 (Harper 3); Nebraska 2 (Eliely, Whitish 1). **Blocked Shots:** Alabama A&M 3 (Lewis, Cobb, Evans 1); Nebraska 12 (Cain 8). **Turnovers:** Alabama A&M 10; Nebraska 14. **Technical Fouls:** None. **Officials:** Inouye, Forsberg, Burns. **Attendance:** 5,250.

Game Highlights: Hannah Whitish scored a teamhigh 12 points on 4-of-6 three-point shooting to help Nebraska to a 68-46 season-opening win over Alabama A&M at Pinnacle Bank Arena. The Huskers jumped out to an 11-2 lead behind a three from Ashtyn Veerbeek in her first career start and a pair of threes from Whitish. Nebraska extended the lead to 20-9 at the end of the guarter then pushed the margin to 35-14 at the half behind excellent defense. The Big Red opened the second half on an 11-0 run to push the lead to 46-14 with 6:22 left in the third before the Bulldogs rallied. Lincoln Northeast grad Nigeria Jones scored 14 of her game-high 16 points in the second half for former Husker player and current Alabama A&M Head Coach Margaret Richards. Omaha North grad Dariauna Lewis added eight points and a gamehigh nine rebounds for A&M, but Husker Kate Cain finished with 10 points, seven rebounds and eight blocks to help Nebraska reject any Bulldog upset hopes. Veerbeek and fellow sophomore Leigha Brown each scored 10 points for the Big Red.

# GAME #2 NEBRASKA 90 MISSOURI 85 OT COLUMBIA, MO., NOV. 10, 2019

<u>Nebraska</u>	Min	FG	FT	RB	PF	Α	ST	TP
Whitish*	41	5-12	0-0	7	5	5	4	12
Haiby*	35	11-19	3-4	2	4	1	1	28
Eliely*	24	3-7	3-4	3	5	0	0	10
Veerbeek*	29	2-4	5-7	5	4	3	1	9
Cain*	22	2-4	0-0	6	1	1	0	2
Hudson	1	0-0	0-0	0	1	0	0	0
Mitchell	10	2-3	0-1	3	1	0	0	4
Brown	33	7-15	8-10	5	3	1	0	24
Bourne	13	0-4	1-2	2	1	0	0	1
Mershon	17	0-4	0-0	4	5	0	1	0
Team Reb	ound	S		9				
Totals	225	31-76	20-28	46	30	11	7	90

Missouri	Min	FG	FT	RB	PF	Α	ST	TP
Brown*	14	0-1	0-0	1	3	1	0	0
Schuchts*	37	4-9	3-4	10	3	1	1	13
Roundtree*	34	3-5	9-9	10	2	1	1	16
Smith*	39	5-18	10-11	14	2	1	1	20
Chavis*	43	2-11	2-2	1	1	2	1	8
Troup	12	1-2	0-0	1	1	1	1	2
Blackwell	28	7-13	5-10	4	5	4	1	21
Frank	13	1-2	2-2	1	1	0	1	5
Garner	5	0-2	0-0	0	3	1	0	0
Team Reb	ound	s		3				
Totals	225	23-63	31-38	45	21	12	7	85

	1st	2nd	3rd	4th	ОТ	Final
Nebraska	21	10	23	22	14	90
Missouri	18	11	22	25	9	85

3FG: Nebraska 8-26 (Haiby 3-7, Brown 2-4, Whitish 2-6, Eliely 1-3, Mitchell 0-1, Bourne 0-1, Mershon 0-2, Veerbeek 0-2); Missouri 8-28 (Schuchts 2-4, Blackwell 2-6, Chavis 2-8, Roundtree 1-1, Frank 1-2, Brown 0-1, Troup 0-1, Smith 0-5). 3FG%: Nebraska 30.8; Missouri 28.6. FG%: Nebraska 40.8; Missouri 26.5. FT%: Nebraska 71.4; Missouri 81.6. Steals: Nebraska 7 (Whitish 4); Missouri 2 (Schuchts, Roundtree, Smith, Chavis, Troup, Blackwell, Frank 1). Blocked Shots: Nebraska 5 (Cain 2); Missouri 3 (Schuchts 2). Turnovers: Nebraska 13; Missouri 19. Technical Fouls: None. Officials: Hall, Preato, Marsh. Attendance: 4,114.

Game Highlights: Sam Haiby scored a career-high 28 points and Leigha Brown added 24 points off the bench to lead Nebraska to a 90-85 overtime win at Missouri. Haiby, who scored 10 points in the first guarter and 18 more after halftime, hit a game-tying three-pointer with three seconds left in regulation to send the game to overtime tied at 76. She added four points in OT, including Nebraska's last field goal and a pair of free throws with 13.3 seconds left to seal the Huskers' first road win against an SEC opponent since 2013. Brown, who also scored 18 points after halftime, added four points of her own in the overtime period to help the Huskers improve to 2-0. Hannah Whitish added 12 points and team highs of seven rebounds, five assists and four steals while also taking several key charges. In the best defensive game of her career, Whitish also became just the third Husker in history to reach 200 career three-pointers. Nicea Eliely gave the Huskers four players in double figures with 10 points, but fouled out midway through the fourth quarter. She was the first of three Huskers to foul out, including Whitish and Kayla Mershon, as the Huskers were whistled for 30 fouls.

### GAME #3 NEBRASKA 78 MORGAN STATE 55 LINCOLN, NEB., NOV. 14, 2019

Morgan St.		FG	FT	RB	PF	Α	ST	TP
Redd*	36	5-20	1-2	10	3	0	2	12
Morales*	12	0-2	0-0	2	5	0	1	0
Chavis*	33	5-12	2-2	1	3	2	1	14
McCalla*	30	6-14	0-0	6	3	2	0	13
Mitchell*	35	2-8	0-0	7	2	2	2	4
Skripkina	21	3-6	0-0	1	3	1	0	8
Searcy	18	0-3	0-0	1	3	0	1	0
Demeza	4	0-0	0-0	0	1	0	0	0
Henson	7	2-4	0-0	0	1	1	0	4
Lawhorne	2	0-0	0-0	0	1	0	0	0
Bumbray	2	0-1	0-0	0	0	0	0	0
Team Reb				6				
Totals	200	23-70	3-4	34	25	8	7	55
Nebraska	Min	FG	FT	RB	PF	Α	ST	TP
Veerbeek*		5-10	3-4	6	1	1	1	13
Cain*	22	4-6	5-6	5	2	3	1	13
Whitish*	29	0-4	0-0	1	1	2	3	0
Haiby*	19	2-5	3-4	3	2	2	1	8
Eliely*	33	3-6	6-7	15	0	1	1	12
Brown	30	5-11	6-6	3	0	5	2	16
Mitchell	10	2-3	0-2	0	0	0	0	5
Bourne	15	3-6	2-2	6	1	0	0	8
Hudson	5	0-1	1-2	0	1	0	2	1
Helms	4	0-0	0-0	0	1	0	0	0
Mershon	13	0-0	2-2	4	1	0	0	2
Team Reb	ound	s		3				
Totals	200	24-52	28-35	46	10	14	11	78
		4.			4.1			
Morgan St		<b>1st</b> 11	<b>2nd</b> 19	<b>3rd</b> 18	<b>4th</b> 7		Fina 55	I

**3FG:** Morgan State 6-22 (Skripkina 2-5, Chavis 2-6, Redd 1-2, McCalla 1-6, Searcy 0-1, Henson 0-1, Bumbray 0-1); Nebraska 2-13 (Mitchell 1-1, Haiby 1-3, Veerbeek 0-1, Hudson 0-1, Whitish 0-3, Brown 0-4). **3FG%:** Morgan State 27.3; Nebraska 15.4. **FG%:** Morgan State 32.9; Nebraska 46.2. **FT%:** Morgan State 75.0; Nebraska 80.0. **Steals:** Morgan State 7 (Mitchell, Redd 2); Nebraska 11 (Whitish 3). **Blocked Shots:** Morgan State 1 (Redd 1); Nebraska 9 (Cain 4). **Turnovers:** Morgan State 14; Nebraska 15. **Technical Fouls:** None. **Officials:** Roberts, Resch, Jefferson. **Attendance:** 3,377.

Nebraska

22 26

78

Game Highlights: Nicea Eliely notched her first career double-double with 12 points and a careerhigh 15 rebounds to help power Nebraska to a 78-55 win over Morgan State at Pinnacle Bank Arena. Eliely, who went 3-of-6 from the field and 6-of-7 at the free throw line, added three blocks and a steal in a strong all-around effort. Leigha Brown pitched in a game-high 16 points and tied her career high with five assists to help the Huskers pull away down the stretch. The game was tied at 30 at the half, and Nebraska led just 52-50 a minute into the fourth quarter before pulling away down the stretch. After hitting just 13-of-36 shots from the field through the first three quarters, the Huskers caught fire to go 11-for-16 in the fourth, including 2-of-3 from three-point range. On the defensive end, NU held the Bears to just 2-for-20 shooting in the final period, outscoring Morgan State 26-7 to close the game. Kate Cain contributed 13 points, five rebounds, four blocks and three assists, while Ashtyn Veerbeek added 13 points and six boards, as Nebraska improved to 3-0 on the season.

# GAME #4 NEBRASKA 63 SIUE 49

#### NEBRASKA 73 SOUTHERN 39 LINCOLN, NEB., NOV. 20, 2019

**GAME #5** 

#### GAME #6 CREIGHTON 79 NEBRASKA 74 LINCOLN, NEB., NOV. 24, 2019

## LINCOLN, NEB., NOV. 17, 2019

SIUE	Min	<u>FG</u>	<u> FT </u>	<u>RB</u>	<u> PF</u>	<u> A</u>	<u>ST</u>	<u>TP</u>
King*	31	4-16	0-2	2	1	0	1	8
Keith*	24	3-6	0-0	1	0	1	0	7
Stallworth <sup>3</sup>	* 30	3-7	3-4	2	1	1	0	9
Troeckler*	34	4-11	0-1	3	0	0	3	8
Whitlock*	26	2-3	4-4	3	3	1	1	8
Kinnard	18	1-8	1-2	5	2	2	1	3
Lee	3	0-0	0-0	1	0	0	0	0
Thatha	16	1-4	0-0	3	1	0	1	2
Hall	9	2-2	0-0	1	0	0	0	4
Akuen	9	0-2	0-0	4	2	0	0	0
Team Reb	ounds	3		7				
Tatala	200	20 E0	0 1 2	22	10	_	7	40

iotais	200	20-59	0-13	32	10	Э	,	49
<u>Nebraska</u>	Min	FG	FT	RB	PF	Α	ST	TP
Veerbeek*	25	3-7	2-2	6	2	1	2	10
Cain*	23	3-6	0-0	5	3	1	0	6
Whitish*	26	3-7	0-0	9	0	5	1	8
Haiby*	26	3-7	1-2	2	0	2	0	8
Eliely*	32	6-11	1-2	10	2	3	4	13
Brown	25	4-11	2-2	2	1	1	0	12
Bourne	13	1-2	2-4	5	5	0	0	4
Hudson	11	1-5	0-0	1	0	0	0	2
Mitchell	7	0-2	0-0	1	1	0	0	0
Mershon	12	0-1	0-0	2	0	2	1	0
Team Reb	ound	S		2				

	1st	2nd	3rd	4th	Final
SIUE	14	8	10	17	49
Nebraska	19	4	21	19	63

Totals

200 24-59 8-12 45 14 15 8 63

**3FG:** SIUE 1-13 (Keith 1-4, Kinnard 0-1, Stallworth 0-2, King 0-3, Thatha 0-3); Nebraska 7-28 (Veerbeek 2-4, Brown 2-6, Whitish 2-6, Haiby 1-2, Bourne 0-1, Hudson 0-4, Eliely 0-5). **3FG%:** SIUE 7.7; Nebraska 25.0. **FG%:** SIUE 33.9; Nebraska 40.7. **FT%:** SIUE 61.5; Nebraska 66.7. **Steals:** SIUE 7 (Trocekler 3); Nebraska 8 (Eliely 4). **Blocked Shots:** SIUE 3 (Akuen 3); Nebraska 5 (Eliely 2). **Turnovers:** SIUE 12; Nebraska 14. **Technical Fouls:** None. **Officials:** Bonner, Hallead, Clayton. **Attendance:** 3,537.

Game Highlights: Nicea Eliely posted her second straight double-double with game highs of 13 points, 10 rebounds, four steals and two blocks to go along with three assists in Nebraska's 63-49 win over Southern Illinois Edwardsville at Pinnacle Bank Arena. Leigha Brown produced double figures for the fourth straight game to open the season, finishing with 12 points. Fellow sophomore Ashtyn Veerbeek added her third game in double figures with 10 points and six rebounds, as Nebraska improved to 4-0 for the first time since 2015-16. Hannah Whitish contributed eight points and five assists to go along with a career-high nine rebounds, while Sam Haiby added eight points of her own in the win. Nebraska bolted to a 19-9 lead after three straight three-pointers in a 57-second span midway through the first quarter. However, the Huskers then went ice cold, scoring just four points over the next 12:26 of the half. NU's defense remained solid, and the Huskers took a 23-22 lead into halftime. Veerbeek hit a pair of third-quarter threes to help the Huskers push the margin to 12 points after three quarters. Nebraska honored its former players on Alumni Weekend, including the members of the 2010 Big 12 Champion Huskers, including former head coach Connie Yori.

<b>Southern</b>	Min	FG	FT	RB	PF	Α	ST	TP
Scott*	24	1-3	0-0	1	0	1	2	3
White*	25	1-4	2-2	2	3	0	0	4
Davis*	24	1-7	0-0	3	2	1	0	2
Rose*	27	3-12	2-4	4	0	2	0	8
Towner*	19	1-8	0-0	1	5	0	0	2
Kincey	14	0-2	0-0	2	0	2	0	0
McWain	20	5-10	2-2	5	2	0	1	15
Moore	22	2-3	0-0	6	2	0	0	4
McGhee	14	0-0	0-0	2	2	0	0	0
Fleming	11	0-4	1-2	2	1	0	0	1
Team Reb	ound	s		4				
Totals	200	14-53	7-10	32	17	6	3	39

<u>Nebraska</u>	Min	FG	FT	RB	PF	Α	ST	TP
Veerbeek'	20	4-6	2-3	8	0	1	0	12
Cain*	18	2-3	0-0	5	1	0	1	4
Whitish*	27	3-5	0-0	5	0	5	1	8
Haiby*	28	3-9	3-4	2	2	4	2	10
Eliely*	27	2-6	2-2	3	2	2	0	6
Brown	23	7-122	1-2	4	3	3	0	16
Bourne	14	1-3	2-2	4	0	2	2	4
Hudson	15	1-4	0-0	2	0	1	0	2
Mitchell	14	3-5	1-4	5	2	1	1	9
Mershon	14	1-4	0-0	1	1	0	1	2
Team Reb	ound	S		4				
Totals	200	27-57	11-17	43	11	19	8	73

	1st	2nd	3rd	4th	Final
Southern	7	12	5	15	39
Nebraska	20	15	20	18	73

**3FG:** Southern 4-20 (McWain 3-6, Scott 1-2, Moore 0-1, Rose 0-3, Towner 0-3, Davis 0-5); Nebraska 8-20 (Veerbeek 2-2, Mitchell 2-3, Whitish 2-3, Brown 1-3, Haiby 1-4, Bourne 0-1, Hudson 0-1, Mershon 0-1, Eliely 0-2). **3FG%:** Southern 20.0; Nebraska 40.0. **FG%:** Southern 26.4; Nebraska 47.4. **FT%:** Southern 70.0; Nebraska 64.7. **Steals:** Southern 3 (Scott 2); Nebraska 8 (Bourne, Haiby 2). **Blocked Shots:** Southern 2 (Kincey, McGhee 1); Nebraska 3 (Cain 2). **Turnovers:** Southern 13; Nebraska 8. **Technical Fouls:** None. **Officials:** Grinter, McConnell, Pethtel. **Attendance:** 3.541.

Game Highlights: Nebraska played a strong allaround game and Hannah Whitish became the 33rd 1,000-point scorer in Husker history, as the Big Red rolled to a 73-39 win over defending SWAC champion Southern at Pinnacle Bank Arena. Whitish scored her 1,000th career point on a mid-range jumper near the left elbow midway through the first quarter to give Nebraska a 10-5 lead. That lead grew to 30-14 midway through the second quarter after Whitish buried a pair of three-pointers. She finished the night with eight points to go along with five rebounds and five assists. Leigha Brown led a balanced Big Red attack with a game-high 16 points, while Ashtyn Veerbeek pitched in 12 points and a game-high eight rebounds. Sam Haiby rounded out the Huskers in double figures with 10 points and four assists. All 10 Huskers who played in the game had at least two points and one rebound, and eight of the Huskers added an assist. Nebraska's defense all but shut down an experienced 2019 NCAA Tournament team, holding the Jaguars to 26.4 percent shooting from the field. NU also committed just one second-half turnover against a Southern club that prides itself on pressure defense.

Creighton	Min	FG	FT	RB	PF	Α	ST	TP
Agnew*	38	9-18	3-4	13	3	3	0	26
Griglione*	13	0-3	0-0	0	2	3	0	0
Rembao*	33	2-5	5-6	3	1	2	0	11
Carda*	36	6-12	2-3	3	4	2	1	18
Elger*	34	4-10	7-10	7	4	3	1	18
Parham	17	0-1	0-0	4	4	2	0	0
Brotzki	12	0-4	4-4	5	3	0	0	4
Bachelor	9	0-2	2-2	2	0	1	0	2
Dworak	8	0-2	0-0	0	0	0	0	0
Team Rebo	ound	s		4				
Totals	200	21-57	23-29	41	21	16	2	79
Nebraska	Min	FG	FT	RB	PF	Α	ST	TP
Veerbeek*	19	4-9	1-1	6	2	1	0	9

<u>Nebraska</u>	Min	<u>FG</u>	<u>FT</u>	RB	<u>PF</u>	_A_	<u>ST</u>	<u>TP</u>
Veerbeek'	19	4-9	1-1	6	2	1	0	9
Cain*	29	9-15	0-4	7	3	0	0	18
Whitish*	28	2-5	0-0	1	4	5	0	4
Haiby*	29	6-10	4-5	7	3	4	1	17
Eliely*	27	2-7	0-0	5	5	4	2	4
Brown	23	5-10	3-4	4	4	0	0	14
Bourne	10	2-3	2-2	3	2	0	0	7
Kissinger	13	0-4	0-0	0	1	0	0	13
Mershon	13	0-2	1-2	6	1	1	0	13
Mitchell	8	0-1	0-0	1	1	0	1	0
Team Reb	ound	S		1				
Totals	200	30-68	11-18	41	26	15	4	74

**1st 2nd 3rd 4th Final**Creighton 17 15 23 24 79

14

19 23

74

18

Nebraska

**3FG:** Creighton 14-32 (Agnew 5-11, Carda 4-7, Elger 3-5, Rembao 2-4, Bachelor 0-1, Griglione 0-1, Dworak 0-1, Brotzki 0-2); Nebraska 3-16 (Bourne 1-1, Brown 1-2, Haiby 1-3, Eliely 0-1, Mitchell 0-1, Veerbeek 0-2, Whitish 0-2, Kissinger 0-4). **3FG%:** Creighton 43.8; Nebraska 18.8. **FG%:** Creighton 36.8; Nebraska 44.1. **FT%:** Creighton 79.3; Nebraska 61.1. **Steals:** Creighton 2 (Carda, Elger 1); Nebraska 4 (Eliely 2). **Blocked Shots:** Creighton 3 (Agnew, Brotzki, Griglione 1); Nebraska 5 (Cain 3). **Turnovers:** Creighton 9; Nebraska 6. **Technical Fouls:** None. **Officials:** Napier, Zentz, Br. Enterline. **Attendance:** 3,967.

Game Highlights: Nebraska outscored Creighton 46-10 in the paint, but the Bluejays knocked down 14 three-pointers to shoot their way to a 79-74 win at Pinnacle Bank Arena. The Jays hit 7-of-20 threes in the first half but were tied with the Huskers at 32-32 at halftime despite 1-for-9 shooting from long range for the Big Red. The Jays hit two quick threes to start the second half and finished 7-for-12 from beyond the arc over the final 20 minutes. CU shot its way to an 11-point fourth-quarter lead before Nebraska rallied late. Kate Cain led the Huskers with 18 points, seven rebounds and three blocks, while Sam Haiby added 17 points, seven rebounds and four assists. Jaylyn Agnew led all players with 26 points and 13 rebounds for CU, while Olivia Elger and Temi Carda each added 18 points. Agnew, Elger and Carda combined to hit 12-of-23 threepointers. Creighton hit just 7-of-25 two-point field goal attempts in the game, as Nebraska out-shot the Jays overall from the field (.441-.368). However, CU outscored Nebraska 23-11 at the free throw line as the Huskers tried to extend the game by fouling down the stretch. NU committed just six turnovers against CU's pressure defense in the game.

#### GAME #7 NEBRASKA 67 USC 54

#### LAS VEGAS, NEV., NOV. 29, 2019

#### Nebraska Min FG FT Veerbeek\* 20 10 0 0 2-4 1-2 3 5 Cain\* 28 5-9 0-0 5 2 1 1 10 Whitish\* 30 3-5 0-0 3 0 7 1 5 0-0 Haiby\* 18 0-2 0 4 1 0 Eliely\* 28 5-12 0-0 0 0 12 7-11 2-4 Brown 24 2 1 16 Mitchell 0-3 0-0 0 1 19 3-9 0-0 0 2 8 Kissinaer 4 1 Bourne 17 4-8 0-0 6 0 2 8 Mershon 0-0 1-2 0 1 0-0 0-0 0 0 0 0 Hudson 1 Team Rebounds 200 29-63 4-8 34 11 15 7 67 Totals USC RB PF Min FG FT ST TP Overbeck\* 32 3-8 2-2 9 3 2 1 8 29 0 Pili\* 3-12 30 3-13 0-0 5 Rogers\* 3 1 2 8 Jeune\* 18 3-7 0-0 2 7 Caldwell\* 34 1-7 0-0 2 3 Watts 12 3-4 0-0 2 2 0 0 7 19 6-10 2 0 Jackson 1-2 8 0 0-0 O 0 0 0 Miura 0-51 White 17 0-1 0-0 2 Team Rebounds Totals 200 22-67 3-4 37 13 13 8 54 1st 2nd 3rd 4th Final Nebraska 20 19 13 15 67 USC 22 21

**3FG:** Nebraska 5-18 (Eliely 2-4, Kissinger 2-4, Whitish 1-3, Veerbeek 0-1, Mitchell 0-2); USC 7-27 (Pili 2-5, Rogers 2-9, Watts 1-1, Jeune 1-3, Caldwell 1-4, Miura 0-5). **3FG%:** Nebraska 27.8; USC 25.9. **FG%:** Nebraska 46.0; USC 32.8. **FT%:** Nebraska 50.0; USC 75.0. **Steals:** Nebraska 7 (Kissinger 2); USC 8 (Jeune 3). **Blocked Shots:** Nebraska 4 (Veerbeek 2); USC 6 (Pili 3). **Turnovers:** Nebraska 12; USC 12. **Technical Fouls:** None. **Officials:** Inouye, J. Cross, Sharples. **Attendance:** 300.

Game Highlights: Nebraska outscored USC 15-2 in the final quarter to run away with a 67-54 win over USC on the opening day of the South Point Shootout in Las Vegas. Nebraska led 39-31 at halftime, before USC rallied to send the game to the fourth quarter tied at 52. But the Huskers held the Women of Troy without a field goal in the final 10 minutes, surrendering just two free throws to Kayla Overbeck with 6:57 left. Nebraska shut out USC the rest of the way, ending the game on an 11-0 run. The Huskers were led by Leigha Brown's 16 points, while Nicea Eliely added 12 points and Kate Cain pitched in 10. Isabelle Bourne had one of the best games of her young career with eight points, six rebounds and two assists, while Hannah Whitish made several key plays at both ends of the floor down the stretch. Nebraska played one of its most solid quarters of the season, holding USC without a field goal or an offensive rebound in the fourth. The Huskers also committed just one fourthquarter turnover. Nebraska's strong finish gave the Huskers their fifth consecutive win in the history of the series with USC.

# GAME #8 NEBRASKA 72 SACRED HEART 49 LAS VEGAS, NEV., NOV. 30, 2019

Sacred Heart	Min	FG	FT	RB	PF	Α	ST	TP
Woods*	20	2-4	1-1	3	3	1	0	5
Johnson*	25	1-6	0-0	2	2	1	5	3
Dabney*	31	3-9	0-0	2	3	2	1	8
Murphy*	26	0-3	4-5	1	1	1	0	4
Hagood*	31	4-12	7-13	5	3	1	0	16
Davis	20	3-4	2-4	4	1	1	0	10
Cheatham	17	0-2	0-0	5	0	0	1	0
Ziba	13	0-1	0-0	1	2	0	0	0
Smith	12	1-2	0-0	0	2	2	1	3
Stroemel	3	0-0	0-0	1	2	0	0	0
Marshall	2	0-1	0-0	0	0	0	0	0
Team Rebo	ound	s		1				
Totals	200	14-44	14-23	25	19	9	9	49
<u>Nebraska</u>	Min	FG	FT	RB	PF	Α	ST	TP
Veerbeek*	15	1-3	2-2	5	2	2	1	4
Cain*	27	4-7	0-0	7	1	2	1	8
Whitish*	23	5-11	0-0	3	1	4	3	15
Haiby*	25	1-4	2-2	2	0	0	1	4
Eliely*	23	4-7	0-1	5	3	5	2	8
Brown	13	1-7	4-4	0	2	1	1	6
Kissinger	19	4-6	1-2	2	1	1	1	11
Mitchell	12	0-0	2-2	1	2	0	1	2
Bourne	12	2-5	0-0	5	2	2	0	4
Hudson	9	1-2	2-2	2	2	0	1	4
	7	1-2	~ ~	_				
Helms	7	1-1	0-0	2	2	0	0	2
Helms Mershon				2 1		0	0	2 4
	7 15	1-1 1-2	0-0	2	2			

	TST	∠na	3ra	4tn	Finai
Sacred Heart	7	11	20	11	49
Nebraska	19	17	23	13	72

**3FG:** Sacred Heart 7-27 (Davis 2-2, Dabney 2-7, Smith 1-2, Hagood 1-6, Johnson 1-6, Marshall 0-1, Murphy 0-3); Nebraska 7-23 (Whitish 5-11, Kissinger 2-4, Brown 0-1, Cain 0-1, Haiby 0-1, Mershon 0-1, Bourne 0-2, Eliely 0-2). **3FG%:** Sacred Heart 25.9; Nebraska 30.4. **FG%:** Sacred Heart 31.8; Nebraska 45.5. **FT%:** Sacred Heart 60.9; Nebraska 75.0. **Steals:** Sacred Heart 9 (Johnson 5); Nebraska 13 (Whitish 3). **Blocked Shots:** Sacred Heart 2 (Woods, Dabney 1); Nebraska 4 (Cain 2). **Turnovers:** Sacred Heart 20; Nebraska 16. **Technical Fouls:** None. **Officials:** Larance, Vidal, Moistner. **Attendance:** 300.

Game Highlights: Nebraska continued to play solid defense, holding Sacred Heart to just one field goal in the game's first 15 minutes on the way to a 72-49 win at the South Point Shootout in Las Vegas. Hot shooting from Hannah Whitish, who finished with 15 points on five three-pointers, helped the Huskers jump out to a 31-9 lead midway through the second quarter before the Pioneers banked in a three from Jayla Davis for their second field goal of the game with 4:29 left in the first half. Taylor Kissinger added a pair of three-pointers to finish with 11 points, as Nebraska got balanced production up and down the roster. Makenzie Helms notched the first points and rebounds of her career against her home state school from Connecticut. Kate Cain and Nicea Eliely each added eight points, while Leigha Brown pitched in six off the bench. Five Huskers (Ashtyn . Veerbeek, Sam Haiby, Isabelle Bourne, Kristian Hudson, Kayla Mershon) all contributed four points.

#### GAME #9 NEBRASKA 83 DUKE 79 LINCOLN, NEB., DEC. 4, 2019

Duke	Min	FG	FT	RB	PF	Α	ST	TP
Odom*	34	9-17	2-4	7	4	2	4	20
Akinbode-James	* 30	6-10	1-1	6	3	0	2	13
Gorecki*	37	5-15	3-6	7	3	4	3	14
Goodchild*	39	6-11	1-2	3	2	1	1	15
Baines*	14	1-3	1-2	6	2	3	1	3
Lambert	20	3-5	0-0	3	1	1	0	6
Williams	23	3-7	1-2	2	3	2	1	7
Nwoke	1	0-0	1-2	0	0	0	0	1
Claude	2	0-0	0-0	0	0	0	0	0
Team Reb				3				
Totals	200	33-68	9-17	37	18	13	12	79
Nebraska	Min	FG	FT	RB	PF	Α	ST	TP
Veerbeek*		5-5	1-1	5	1	1	0	14
Cain*	29	6-11	0-0	5	3	0	2	12
Whitish*	26	2-7	4-4	0	0	6	0	10
Haiby*	20	2-5	0-1	6	1	5	0	5
Eliely*	22	4-5	1-2	2	2	3	1	9
Brown	27	1-9	6-7	5	2	3	1	8
Bourne	20	2-6	2-3	7	3	0	0	6
Kissinger	25	6-9	1-2	0	1	4	0	19
Mershon	5	0-0	0-0	1	0	1	Ō	0
Mitchell	3	0-1	0-0	0	2	0	0	0
Team Reb	ound			4				
Totals		28-58	15-20	35	15	23	5	83
					4			
Dula		1st	2nd	3rd	4th		Fina	ı
Duke		20	25	17	17		79	
Nebraska		21	28	16	18		83	

**3FG:** Duke 4-17 (Goodchild 3-7, Gorecki 1-5, Lambert 0-2, Williams 0-3); Nebraska 12-27 (Kissinger 6-9, Veerbeek 3-3, Whitish 2-7, Haiby 1-3, Brown 0-1, Eliely 0-1, Bourne 0-3). **3FG%:** Duke 23.5; Nebraska 44.4. **FG%:** Duke 48.5; Nebraska 48.3. **FT%:** Duke 52.9; Nebraska 75.0. **Steals:** Duke 12 (Odom 4); Nebraska 5 (Brown, Cain 2). **Blocked Shots:** Duke 2 (Odom, Akinbode-James 1); Nebraska 7 (Cain 5). **Turnovers:** Duke 14; Nebraska 20. **Technical Fouls:** None. **Officials:** Cross, McConnell, Resch. **Attendance:** 4,013.

Game Highlights: Taylor Kissinger tied a career high with six three-pointers to spark the hot-shooting Huskers to an 83-79 win over Duke in the Big Ten/ ACC Challenge. Kissinger went 6-for-9 from long range to lead Nebraska with 19 points, but she was far from the only Husker firing against the Blue Devils. Ashtyn Veerbeek matched her career best with a trio of three-pointers on her way to 14 points on a perfect shooting night. Kate Cain pitched in 12 points, five rebounds and five blocked shots to pull into a tie for No. 3 on the Nebraska career block list with Olympic bronze medalist Danielle Page (207, 2005-08). Hannah Whitish put four Huskers in double figures with 10 points, including a pair of threes. Whitish also knocked down 4-for-4 free throws in the final minute to seal the win. Whitish also led NU with six assists on the night to climb to No. 7 on the Nebraska career list. As a team, Nebraska dished out 23 assists on 28 made baskets, while shooting 48.3 percent from the field, including 44.4 percent from three-point range. Nebraska handed Duke just its third loss in the Big Ten/ACC Challenge with two of those coming to the Huskers at Pinnacle Bank Arena. Leaonna Odom led Duke with 20 points, while Meila Goodchild added 15 points for the Blue Devils.

#### GAME #10 NEBRASKA 77 ORAL ROBERTS 67 LINCOLN, NEB., DEC. 14, 2019

#### ORU Min FG FT Brotons\* 4-8 1-3 2 0 2 Kirkhart\* 22 4-8 2-3 4 5 4 0 10 Torrey\* 35 5-13 0-0 2 4 0 0 13 35 0-0 2 3 Garvie\* 4-9 2 4 11 8-17 Lippe\* 38 2-2 20 0-23-4 6 3 Skalnik Schumacher 13 0-0 0-0 2 3 0 0 0-0 0-0 0 1 0 0 0 Taylor 5 0 Summers 5 0-0 0-0 0 0 0 0 Team Rebounds Totals 200 25-57 8-12 34 23 15 9 67 Nebraska Min FG FT RB PF ST TP Veerbeek\* 21 3-8 1-2 7 2 4 7-9 2 Cain\* 30 1-1 8 1 0 15 Whitish\* 30 3-8 0-0 3 0 2 1 8 8-14 2 Haiby\* 3-3 4 20 1-7 Eliely\* 32 4-6 5 4 6 Brown 23 4-10 7-7 2 0 15 Bourne 13 1-2 0-0 3 2 Mershon 16 2-4 0-0 2 1 0 1 4 0-1 0-0 0 0 3 0 Hudson 8 0 2 0-0 0 0 0 Helms 0-2 1 Team Rebounds Totals 200 29-65 16-19 39 14 19 11 77 2nd 3rd 4th Final Oral Roberts 20 17 17 13 67

**3FG:** ORU 9-23 (Garvie 3-6, Torrey 3-7, Lippe 3-8, Skalnik 0-2); Nebraska 3-19 (Whitish 2-7, Haiby 1-4, Brown 0-1, Helms 0-1, Mershon 0-1, Veerbeek 0-2, Eliely 0-3). **3FG%:** ORU 39.1; Nebraska 15.8. **FG%:** ORU 43.9; Nebraska 44.6. **FT%:** ORU 66.7; Nebraska 84.2. **Steals:** ORU 9 (Garvie 4); Nebraska 11 (Haiby 4). **Blocked Shots:** ORU 1 (Kirkhart 1); Nebraska 8 (Cain 4). **Turnovers:** ORU 19; Nebraska 13. **Technical Fouls:** None. **Officials:** Cross, Zentz, Pethtel. **Attendance:** 3,769.

24 23 14

Nebraska

77

Game Highlights: Sam Haiby produced her second 20-point scoring effort the season while setting a career high with four steals to lead Nebraska to a 77-67 win over Oral Roberts at Pinnacle Bank Arena. Haiby hit 8-of-14 shots from the field to finish with 20 points, while adding five rebounds for the Huskers. Leigha Brown pitched in a strong game off the bench with 15 points, while Kate Cain carried the load inside for the 9-1 Big Red with 15 points, eight rebounds and four blocks. Cain hit her first seven shots from the field to help Nebraska build as much as a 15-point lead in the second half. Nicea Eliely added a strong all-around game with six points, five rebounds and a career-high seven assists while pitching in three steals and two blocked shots. The Huskers trailed 17-16 at the end of the first quarter, but Haiby (9) and Brown (8) combined for 17 points in the second quarter to help Nebraska race to a 38-25 lead late in the period before taking a 40-30 lead to the locker room at halftime. Oral Roberts never pulled within two possessions in the second half, but the Golden Eagles managed to hang around by hitting nine three-pointers. Keni Jo Lippe led ORU with 21 points and seven rebounds. ORU's starters combined for 64 points, but Nebraska's bench outscored the ORU reserves 21-3 on the afternoon.

# GAME #11 NEBRASKA 71 MANHATTAN 51 LINCOLN, NEB., DEC. 22, 2019

Manhattan	Min	FG	FT	RB	PF	Α	ST	ΤP
Miceus*	22	1-7	0-0	2	2	0	1	2
	31	1-7	1-2	5	5	0	1	3
Warley*			0-0	2	4	-		
Cajou*	28	6-11		4		4	1	14
Makela*	13	0-3	0-0		1	0	0	0
LaPointe*	32	5-11	3-4	2	2	2	4	17
Hoier	33	1-3	0-0	11	1	2	3	3
Watkins	17	2-8	0-0	2	0	0	0	6
Morgan	7	0-2	0-0	0	0	0	0	0
Pollock	11	2-8	0-0	2	1	2	0	4
Pendergras		0-0	0-0	0	1	0	0	0
Menna	2	1-1	0-0	0	0	0	0	2
Katsamou		0-0	0-0	0	0	1	0	0
Team Reb				2				
Totals	200	19-63	4-6	32	17	11	10	51
Nehraska	Min	FG	FT	RR	PF	Δ	SТ	ΤP
Nebraska Mershon*		<b>FG</b>	<b>FT</b>	<b>RB</b> ⊿	<b>PF</b>	<b>A</b>	<b>ST</b>	<u>TP</u>
Mershon*	25	2-2	0-2	4	1	2	1	4
Mershon* Cain*	25 23	2-2 6-11	0-2 1-2	4 8	1	2	1	4 13
Mershon* Cain* Whitish*	25 23 23	2-2 6-11 0-6	0-2 1-2 0-0	4 8 4	1 1 0	2 0 4	1 0 0	4 13 0
Mershon* Cain* Whitish* Haiby*	25 23 23 23	2-2 6-11 0-6 4-7	0-2 1-2 0-0 1-2	4 8 4 2	1 1 0 1	2 0 4 6	1 0 0 2	4 13 0 10
Mershon* Cain* Whitish* Haiby* Eliely*	25 23 23 23 23	2-2 6-11 0-6 4-7 2-5	0-2 1-2 0-0 1-2 2-2	4 8 4 2 2	1 1 0 1 2	2 0 4 6 0	1 0 0 2 1	4 13 0 10 6
Mershon* Cain* Whitish* Haiby* Eliely* Brown	25 23 23 23 19 26	2-2 6-11 0-6 4-7 2-5 9-15	0-2 1-2 0-0 1-2 2-2 3-4	4 8 4 2 2 5	1 1 0 1 2	2 0 4 6 0 4	1 0 0 2 1 0	4 13 0 10 6 25
Mershon* Cain* Whitish* Haiby* Eliely* Brown Bourne	25 23 23 23 19 26 18	2-2 6-11 0-6 4-7 2-5 9-15 2-3	0-2 1-2 0-0 1-2 2-2 3-4 2-2	4 8 4 2 2 5 7	1 1 0 1 2 0 0	2 0 4 6 0 4 0	1 0 0 2 1 0	4 13 0 10 6 25 6
Mershon* Cain* Whitish* Haiby* Eliely* Brown Bourne Mitchell	25 23 23 23 19 26 18 14	2-2 6-11 0-6 4-7 2-5 9-15 2-3 2-4	0-2 1-2 0-0 1-2 2-2 3-4 2-2 0-0	4 8 4 2 2 5 7 4	1 1 0 1 2 0 0	2 0 4 6 0 4 0	1 0 0 2 1 0 0	4 13 0 10 6 25 6 5
Mershon* Cain* Whitish* Haiby* Eliely* Brown Bourne Mitchell Brady	25 23 23 23 19 26 18 14	2-2 6-11 0-6 4-7 2-5 9-15 2-3 2-4 0-2	0-2 1-2 0-0 1-2 2-2 3-4 2-2 0-0 2-2	4 8 4 2 2 5 7 4 4	1 1 0 1 2 0 0 1 0	2 0 4 6 0 4 0 0	1 0 0 2 1 0 0 0	4 13 0 10 6 25 6 5 2
Mershon* Cain* Whitish* Haiby* Eliely* Brown Bourne Mitchell Brady Helms	25 23 23 23 19 26 18 14 16 5	2-2 6-11 0-6 4-7 2-5 9-15 2-3 2-4 0-2 0-1	0-2 1-2 0-0 1-2 2-2 3-4 2-2 0-0 2-2 0-0	4 8 4 2 2 5 7 4 4	1 1 0 1 2 0 0 1 0	2 0 4 6 0 4 0 0 1	1 0 0 2 1 0 0 0 0	4 13 0 10 6 25 6 5 2
Mershon* Cain* Whitish* Haiby* Eliely* Brown Bourne Mitchell Brady Helms Hudson	25 23 23 23 19 26 18 14 16 5	2-2 6-11 0-6 4-7 2-5 9-15 2-3 2-4 0-2 0-1	0-2 1-2 0-0 1-2 2-2 3-4 2-2 0-0 2-2	4 8 4 2 2 5 7 4 4 1 2	1 1 0 1 2 0 0 1 0	2 0 4 6 0 4 0 0	1 0 0 2 1 0 0 0	4 13 0 10 6 25 6 5 2
Mershon* Cain* Whitish* Haiby* Eliely* Brown Bourne Mitchell Brady Helms Hudson Team Rebo	25 23 23 19 26 18 14 16 5 8 ounds	2-2 6-11 0-6 4-7 2-5 9-15 2-3 2-4 0-2 0-1 0-1	0-2 1-2 0-0 1-2 2-2 3-4 2-2 0-0 2-2 0-0	4 8 4 2 2 5 7 4 4 1 2 4	1 1 0 1 2 0 0 0 1 0 0	2 0 4 6 0 4 0 0 1	1 0 0 2 1 0 0 0 0	4 13 0 10 6 25 6 5 2 0
Mershon* Cain* Whitish* Haiby* Eliely* Brown Bourne Mitchell Brady Helms Hudson	25 23 23 19 26 18 14 16 5 8 ounds	2-2 6-11 0-6 4-7 2-5 9-15 2-3 2-4 0-2 0-1	0-2 1-2 0-0 1-2 2-2 3-4 2-2 0-0 2-2 0-0	4 8 4 2 2 5 7 4 4 1 2 4	1 1 0 1 2 0 0 1 0	2 0 4 6 0 4 0 0 1	1 0 0 2 1 0 0 0 0	4 13 0 10 6 25 6 5 2

	1st	2nd	3rd	4th	Final
Manhattan	19	6	12	14	51
Nebraska	21	16	13	21	71

**3FG:** Manhattan 9-29 (LaPointe 4-8, Cajou 2-4, Watkins 2-7, Hoier 1-2, Warley 0-2, Makela 0-2, Morgan 0-2, Pollock 0-2); Nebraska 6-20 (Brown 4-7, Mitchell 1-1, Haiby 1-3, Brady 0-1, Helms 0-1, Eliely 0-2, Whitish 0-5). **3FG%:** Manhattan 31.0; Nebraska 30.0. **FG%:** Manhattan 30.2; Nebraska 47.4. **FT%:** Manhattan 66.7; Nebraska 68.8. **Steals:** Manhattan 10 (LaPointe 4); Nebraska 4 (Haiby 2). **Blocked Shots:** Manhattan 1 (Miceus 1); Nebraska 3 (Cain, Brady, Haiby 1). **Turnovers:** Manhattan 12; Nebraska 14. **Technical Fouls:** None. **Officials:** Dickerson, Steratore, Tieman. **Attendance:** 4,025.

Game Highlights: Leigha Brown scored a seasonhigh 25 points while tying a career high with four three-pointers to shoot Nebraska to a 71-51 win over Manhattan. The Huskers closed nonconference play with a 10-1 record - their best 11-game start since 2014-15. Brown scored 18 points and hit all four of her threes in the first half to help the Huskers push out to a 37-25 halftime lead. She added seven points, four rebounds and three assists in the second half to help Nebraska build a 25-point lead midway through the fourth guarter. Kate Cain contributed a strong game with 13 points and a team-high eight rebounds, while Sam Haiby added 10 points and a game-high six assists. The Huskers, who were playing without starting forward Ashtyn Veerbeek (ankle) welcomed the regular-season debut of freshman Trinity Brady, who managed two points and four rebounds in 16 minutes off the bench. Nebraska's defense was strong again, holding its seventh opponent to 55 points or less through 11 games.

### GAME #12 NEBRASKA 78 IOWA 69 LINCOLN, NEB., DEC. 28, 2019

lowa	Min	FG	FT	RB	PF	Α	ST	TP
Ollinger*	22	2-4	1-2	5	4	1	2	5
Czinano*	34	6-8	4-5	17	1	2	1	16
Meyer*	38	1-7	2-2	3	4	4	2	5
Sevillian*	29	2-10	0-0	0	2	3	1	5
Doyle*	27	4-15	10-14	2	3	1	0	19
Marshall	18	1-5	1-2	1	1	1	1	3
Warnock	22	5-8	1-2	6	1	0	0	14
Taiwo	9	0-0	2-2	1	1	0	0	2
Martin	1	0-0	0-0	0	0	0	0	0
Team Reb				6				
Totals	200	21-57	21-29	41	17	12	7	69
						_		
<u>Nebraska</u>		FG	FT	RB	PF	Α_	ST	TP
Veerbeek*		2-6	1-2	2	2	1	1	5
Cain*	31	6-11	4-6	12	4	1	2	16
Whitish*	33	3-9	3-4	3	1	3	0	11
Haiby*	19	2-7	6-6	2	2	1	2	10
Eliely*	29	6-13	0-0	4	4	5	0	12
Brown	25	3-7	3-6	6	2	2	1	3
Brady	13	1-3	0-0	0	0	2	1	3
Bourne	16	3-5	0-0	7	4	1	0	8
Mershon	5	0-0	0-0	1	0	0	0	0
Hudson	2	1-1	0-0	0	0	0	0	3
Mitchell	4 .	0-0	0-0	1	1	0	0	0
Team Reb				2			_	
Totals	200	27-62	17-24	40	20	16	7	78
		1st	2nd	3rd	4th		Fina	ı
Iowa		19	6	12	14		51	•
Nebraska		21	16	13	21		71	
···							′ '	

**3FG:** lowa 6-20 (Warnock 3-3, Meyer 1-3, Doyle 1-5, Sevillian 1-5, Marshall 0-4); Nebraska 7-19 (Bourne 2-3, Whitish 2-6, Hudson 1-1, Brady 1-3, Brown 1-4, Eliely 0-1, Haiby 0-1). **3FG%:** lowa 30.0; Nebraska 36.8. **FG%:** lowa 36.8; Nebraska 43.5. **FT%:** lowa 72.4; Nebraska 70.8. **Steals:** lowa 7 (Meyer, Ollinger 2); Nebraska 7 (Cain, Haiby 2). **Blocked Shots:** lowa 4 (Czinano, Doyle, Meyer, Ollinger 1); Nebraska 3 (Bourne, Cain, Mitchell 1). **Turnovers:** lowa 18; Nebraska 13. **Technical Fouls:** None. **Officials:** L. Morris, Inouye, Bonner. **Attendance:** 5,228.

Game Highlights: Kate Cain notched her first double-double of the season with 16 points and 12 rebounds to lead five Huskers in double figures, as Nebraska battled to a 78-69 victory over lowa in the Big Ten opener at Pinnacle Bank Arena. Cain hit 6-of-11 shots from the field and helped the Huskers seal the win with four straight free throws in the fourth quarter. It was Cain's eighth career doubledouble. Nicea Eliely added 12 points, four rebounds and a game-high five assists with no turnovers, while Hannah Whitish pitched in 11 points, three rebounds and three assists with no turnovers. Nebraska won the turnover battle 18-13 and outscored Iowa 24-9 in points off turnovers in the contest. Leigha Brown and Sam Haiby each pitched in 10 points, while Isabelle Bourne contributed eight points and seven rebounds in a strong effort in her Big Ten debut. Trailing 25-24 midway through the second quarter, the Huskers got back-to-back threes from Kristian Hudson and Trinity Brady - the first of the season for both players - to take a 30-27 lead. Bourne then scored eight straight points for NU, including a pair of threes to push the Husker lead to eight points. Nebraska did not relinquish the lead the rest of the way.

# GAME #13 MICHIGAN STATE 78 NEBRASKA 70 OT

#### EAST LANSING, MICH., DEC. 31, 2019

<u>Nebraska</u>	Min	FG	FT	RB	PF	Α	ST	TP
Veerbeek*	21	3-9	0-0	3	2	0	1	6
Cain*	34	5-7	0-0	14	3	0	0	10
Whitish*	35	2-10	1-2	2	4	2	1	6
Haiby*	29	6-10	6-8	4	2	3	3	19
Eliely*	32	5-6	4-8	2	2	2	1	14
Bourne	16	0-2	0-0	3	5	2	1	0
Brown	27	3-11	4-6	3	3	3	1	10
Brady	13	1-4	0-0	2	1	0	2	2
Mershon	14	1-2	1-2	1	1	0	0	3
Mitchell	4	0-0	0-0	0	0	0	0	0
Team Reb	ound	S		1				
Totals	225	26-61	16-26	35	23	12	10	70

Mich. St.	Min	FG	FT	RB	PF	Α	ST	TP
Hollie*	17	0-5	0-0	3	1	2	0	0
Parks*	10	2-4	0-0	5	3	2	0	4
McCutcheon	* 41	3-11	8-12	6	3	4	3	15
Joiner*	28	5-11	0-0	6	2	1	1	13
Clouden*	41	6-15	2-4	5	4	7	0	16
Belles	19	5-8	1-3	8	3	0	0	11
Ozment	24	3-6	4-4	2	4	1	1	11
Ayrault	17	0-4	0-0	8	1	2	0	0
Cook	17	3-6	2-2	2	4	1	1	8
Winston	6	0-1	0-0	0	0	0	0	0
Dodd	5	0-1	0-0	1	0	0	1	0
Team Reb	ounds	5		7				
Totals	225	27-72	17-25	53	26	20	7	78

	1st	2nd	3rd	4th	ОТ	Fina
Nebraska	20	9	17	13	11	70
Michigan State	12	11	17	19	19	78

**3FG:** Nebraska 2-17 (Haiby 1-1, Whitish 1-6, Eliely 0-1, Mershon 0-1, Veerbeek 0-2, Bourne 0-2, Brown 0-2, Brady 0-2); Michigan State 7-20 (Joiner 3-4, Clouden 2-5, Ozment 1-1, McCutcheon 1-7, Cook 0-1, Ayrault 0-1). **3FG%:** Nebraska 11.8; Michigan State 35.0. **FG%:** Nebraska 42.6; Michigan State 37.5. **FT%:** Nebraska 61.5; Michigan State 68.0. **Steals:** Nebraska 10 (Haiby 3); Michigan State 7 (McCutcheon 3). **Blocked Shots:** Nebraska 6 (Cain 4); Michigan State 4 (Hollie, Parks, Belles, Ozment 1). **Turnovers:** Nebraska 18; Michigan State 19. **Technical Fouls:** Michigan State-Merchant. **Officials:** Hall, Dickerson, Barb Smith. **Attendance:** 5,121.

Game Highlights: Nebraska held a nine-point lead early in the fourth quarter, but Michigan State tied the score at 59 with 2.2 seconds left in regulation and controlled the overtime in a 78-70 win. Sam Haiby led four Huskers in double figures with a game-high 19 points, while Nicea Eliely added 14 for the Big Red. Kate Cain had a double-double with 10 points and 14 rebounds. Despite Cain's effort, the Huskers were minus-18 on the boards, including minus-15 after halftime. The Spartans pulled down 22 offensive rebounds and turned them into 22 second-chance points. Despite a poor rebounding performance and a 2-for-17 shooting day from three-point range, the Huskers led 59-57 as MSU inbounded the ball with 3.8 seconds left. Nebraska's Isabelle Bourne deflected the inbounds pass then dove for the loose ball, colliding with Spartan Tory Ozment, who also dove for the ball as it rolled to the baseline. Bourne was called for a foul with 2.2 seconds left, and Ozment hit both free throws to send the game to OT. The Spartans led from start to finish in OT to improve to 6-0 at home on the year.

### GAME #14 NEBRASKA 72 #24 MINNESOTA 58 LINCOLN, NEB., JAN. 4, 2020

Minnesota	Min	FG	FT	RB	PF	Α	ST	TP
T. Bello*	30	8-20	0-1	5	5	1	2	16
Pitts*	39	5-17	1-1	3	2	4	1	12
Scalia*	28	2-8	0-0	7	2	0	0	5
Brunson*	26	3-8	0-0	2	3	1	0	7
Hubbard*	32	3-11	2-2	4	1	2	1	10
K. Bello	16	0-1	0-0	6	0	0	2	0
Powell	24	2-8	4-4	4	1	1	2	8
Adashchyk	< 5	0-0	0-0	0	0	0	0	0
Team Reb	ound	s		7				
Totals	200	23-73	7-8	38	14	9	8	58
							~-	
<u>Nebraska</u>		FG_	FT_	RB	PF	_A_	ST	<u>TP</u>
Veerbeek*		2-4	0-0	2	1	1	0	5
Cain*	34	9-13	1-2	15	1	1	0	19
Whitish*	30	5-8	2-2	5	0	2	1	17
Haiby*	28	6-11	2-3	8	3	3	2	17
Eliely*	31	1-5	2-4	4	1	3	0	5
Brown	25	4-14	0-0	5	1	0	0	8
Mershon	9	0-2	0-0	5	3	1	0	0
Brady	9	0-2	0-0	1	1	1	0	0
Bourne	10	0-2	1-2	3	2	0	0	1
Team Reb	ound	S		2				
Totals	200	27-61	8-13	50	13	12	3	72
		1st	2nd	3rd	4th	ı	Fina	ı
#24 Minne	sota	10	16	18	14		58	
Nebraska		13	22	19	18		72	

3FG: Minnesota 5-18 (Hubbard 2-8, Brunson 1-1, Scalia 1-4, Pitts 1-5); Nebraska 10-19 (Whitish 5-8, Haiby 3-5, Eliely 1-2, Veerbeek 1-2, Bourne 0-1, Brown 0-1). 3FG%: Minnesota 27.8; Nebraska 52.6. FG%: Minnesota 31.5; Nebraska 44.3. FT%: Minnesota 87.5; Nebraska 61.5. Steals: Minnesota 8 (T. Bello, K. Bello, Powell 2); Nebraska 3 (Haiby 2). Blocked Shots: Minnesota 3 (T. Bello 2); Nebraska 8 (Cain 6). Turnovers: Minnesota 10; Nebraska 16. Technical Fouls: None. Officials: Kantner, Pethtel, Knight. Attendance: 5,940.

Game Highlights: Kate Cain notched her third straight double-double with 19 points and 15 rebounds while adding six blocked shots to help power Nebraska to a 72-58 win over AP No. 24 Minnesota at Pinnacle Bank Arena. Cain hit 9-of-13 shots from the field while helping Nebraska control the paint at both ends. Sam Haiby and Hannah Whitish added big games outside with 17 points apiece while combining for eight of Nebraska's 10 three-pointers in the victory.  $\bar{\text{W}}$ hitish went 5-for-8 from downtown while adding five rebounds. Haiby tied a career high with three threes while setting a career best with eight rebounds to help the Huskers post a 50-38 edge on the boards against the Golden Gophers. Leigha Brown added eight points and five boards off the bench to help the Big Red, while Ashtyn Veerbeek and Nicea Eliely each contributed five points, including three-pointers. Minnesota's Taiye Bello scored 14 of her team-high 16 points in the second half, after Minnesota's Gadiva Hubbard scored all 10 of her points in the first half. Minnesota's leading scorer entering the game - Destiny Pitts - was limited to 12 points on 5-of-17 shooting. The Huskers held one of the nation's best three-point shooting teams to just 27.8 percent from beyond the arc, including 1-for-9 in the second half.

### GAME #15 NEBRASKA 65 WISCONSIN 50 LINCOLN, NEB., JAN. 9, 2020

Wisconsin		FG	FT	RB	PF	Α	ST	TP
Laszewski*		1-7	1-2	2	2	0	1	3
Lewis*	34	8-16	2-3	10	0	0	1	18
Van Leeuwen		2-4	0-0	3	0	4	2	5
Beverley*	28	2-8	1-1	1	1	1	0	6
Hilliard*	28	3-9	3-4	2	0	3	1	9
Pospisilova		0-2	0-0	3	3	2	1	0
Gilreath	10	3-5	0-0	0	1	0	0	7
Stauffache		0-3	0-0	1	3	0	0	0
Stapleton	9	1-1	0-0	3	1	0	0	2
Bragg	7	0-1	0-0	0	0	0	0	0
Luehring	5	0-0	0-0	0	0	0	0	0
Team Rebo				3				
Totals	200	20-56	7-10	28	11	10	6	50
Nebraska	N./I:	FG	FT	RB	PF	Α	ST	TP
Veerbeek*	21	3-6	0-0	5	4	0	0	7
Cain*	20	3-7	0-0	7	4	0	0	6
Whitish*	31	3-10	0-0	2	0	4	2	8
Haiby*	25	3-10 4-7	2-2	3	2	7	3	11
Eliely*	26	2-5	0-0	4	3	3	1	4
Brown	28	6-10	1-1	3	0	0	1	15
Bourne	24	5-10	0-0	8	2	1	1	11
Mershon	9	1-1	0-0	2	2	1	0	2
Mitchell	5	0-0	0-0	0	0	0	0	0
Brady	5	0-0	1-2	0	0	0	0	1
Hudson	5	0-0	0-0	0	0	1	0	0
Helms	1	0-0	0-0	0	0	0	0	0
Team Rebo	-		0 0	4	Ü	Ü	Ü	Ü
Totals		27-56	4-5	38	17	17	8	65
	_,		. •			• •	-	
		1st	2nd	3rd	4th		Fina	I
Wisconsin		12	9	14	15		50	
Nebraska		16	14	18	17		65	

**3FG:** Wisconsin 3-10 (Van Leeuwen 1-1, Beverley 1-2, Gilreath 1-3, Hilliard 0-1, Stauffacher 0-3); Nebraska 7-20 (Brown 2-3, Whitish 2-8, Bourne 1-2, Haiby 1-3, Veerbeek 1-3, Eliely 0-1). **3FG%:** Wisconsin 30.0; Nebraska 35.0. **FG%:** Wisconsin 35.7; Nebraska 48.2. **FT%:** Wisconsin 70.0; Nebraska 80.0. **Steals:** Wisconsin 6 (Van Leeuwen 2); Nebraska 8 (Haiby 3). **Blocked Shots:** Wisconsin 2 (Laszewski, Stapleton 1); Nebraska 6 (Bourne, Cain 2). **Turnovers:** Wisconsin 14; Nebraska 16. **Technical Fouls:** None. **Officials:** Bob Enterline, Berger, Herriman-Camarota. **Attendance:** 3,954.

Game Highlights: Leigha Brown led three Huskers in double figures with 15 points off the bench, as Nebraska built a 25-point fourth-quarter lead on its way to a 65-50 victory over Wisconsin at Pinnacle Bank Arena. Brown scored eight straight points off the bench in the first quarter to spark an 11-0 run that turned a 10-5 Husker deficit into a 16-10 lead. The Huskers played outstanding defense during the first-quarter run and into the second quarter. The Big Red built a 24-13 lead midway through the second by holding the Badgers to just one field goal in a 10-minute stretch. The Huskers held a 30-21 lead at halftime, before Wisconsin trimmed the margin with three straight three-point possessions to open the second half. UW cut NU's lead to 35-30 before the Huskers responded with a 14-0 run, closing the third with six straight points before putting up the first eight points in the fourth to build a 21-point lead. Isabelle Bourne was big with 11 points and eight rebounds, while Sam Haiby added 11 points, seven assists and three steals.

#### **GAME #16 RUTGERS 69 NEBRASKA 65 PISCATAWAY, N.J., JAN. 12, 2020**

#### Nebraska Min FG FT RB PF Veerbeek\* 33 5-8 0-0 5 5 3 Cain\* 26 0-5 0-0 7 0 0 0 Whitish\* 34 3-9 1-4 4 4 10 1 1 25 0-0 Haiby\* 3-8 5 1 2 0 7 4-9 0-0 9 Eliely\* 31 3 4 0 21 2-5 4-4 2 5 0 9 Brown Bourne 18 4-11 1-2 8 2 0 9 1 Bradv 9 2-3 1-2 2 0 0 7 1 Mershon 3 0-0 0-0 0 0 0 0 0 Team Rebounds

200 23-58 7-12 41 19 15 3 65

Totals

Rutgers	Min	FG	FT	RB	PF	Α	ST	TP
Gilles*	32	2-5	0-2	6	3	2	3	5
Wallace*	30	5-11	0-3	6	4	0	1	10
Sanders*	37	6-12	3-4	2	1	6	1	17
Guirantes*	37	6-15	4-7	6	2	5	3	16
Mack*	38	6-12	2-6	9	2	3	3	15
Singleton	8	0-0	0-0	2	0	0	0	0
Broughton	13	2-5	0-0	0	0	0	0	4
Morris	5	1-2	0-0	0	1	0	0	2
Team Reb	ound	S		4				
Totals	200	28-62	9-22	35	13	16	11	69

	1st	2nd	3rd	4th	Final
Nebraska	18	14	10	23	65
Rutgers	18	17	18	16	69

3FG: Nebraska 12-24 (Veerbeek 4-7, Whitish 3-9, Brady 2-2, Brown 1-1, Haiby 1-1, Eliely 1-2, Bourne 0-2); Rutgers 4-11 (Sanders 2-2, Gilles 1-2, Mack 1-4, Guirantes 0-1, Broughton 0-2). 3FG%: Nebraska 50.0; Rutgers 36.4. FG%: Nebraska 39.7; Rutgers 45.2. FT%: Nebraska 58.3; Rutgers 40.9. Steals: Nebraska 3 (Bourne, Veerbeek, Whitish 1); Rutgers 11 (Gilles, Guirantes, Mack 3). Blocked Shots: Nebraska 3 (Bourne, Cain, Haiby 1); Rutgers 6 (Mack 3). Turnovers: Nebraska 17; Rutgers 6. Technical Fouls: None. Officials: Kroemmenhoek, B. Morris, Karleena Tobin. Attendance: 2,023.

Game Highlights: Nebraska knocked down 12-of-24 three-pointers, but Rutgers won the turnover battle 17-6 on its way to a 69-65 win over the Huskers at the RAC in Piscataway. Ashtyn Veerbeek hit a career-high four three-pointers, while Hannah Whitish added three and Trinity Brady connected on two to lead Nebraska's barrage from long range against the Scarlet Knights. While Nebraska was hitting from downtown, Rutgers outscored the Huskers 21-11 in points off turnovers. RU also outscored Nebraska 36-20 in the paint, as the Huskers went jut 11-for-34 inside the arc on their way to a season-low 39.7 percent shooting from the field. The Huskers hit a trio of early threes, including two by Veerbeek, to jump out to an 11-2 lead. However, Rutgers responded with an 11-0 run to take a 13-11 edge. The two teams went to the second guarter tied at 18, and Nebraska held a 29-23 lead late in the second, but Rutgers outscored NU 12-3 in the last 3:45 to take a 35-32 lead at the half. Rutgers used another strong surge late in the third to build a 53-42 lead at the end of the period and pushed the margin to 15 points at 59-44 midway through the fourth. Nebraska exploded on an 11-0 run to cut the lead to 59-55 with 3:07 left, but the Huskers were unable to cut the lead more down the stretch.

## **GAME #17 #20 MARYLAND 87 NEBRASKA 69**

## COLLEGE PARK, MD., JAN. 16, 2020

Nebraska Min FG FT RB PF A ST TP

Veerbeek*	22	3-7	1-2	2	2	0	1	8
Cain*	32	0-1	0-0	8	3	3	0	0
Whitish*	27	3-10	1-2	5	2	2	0	10
Haiby*	32	2-8	0-2	5	2	7	1	5
Eliely*	34	6-10	5-5	4	2	0	1	19
Bourne	18	3-7	2-2	4	4	0	0	8
Brown	24	6-9	5-6	2	1	0	3	19
Brady	4	0-1	0-0	1	1	0	0	0
Mershon	4	0-0	0-0	0	0	1	0	0
Hudson	3	0-1	0-0	0	0	0	0	0
Team Reb	ound	S		6				
Totals	200	23-54	14-19	37	17	13	3	69
<u>Maryland</u>	Min	FG	FT	RB	PF	Α	ST	TP
Auctin*	25	1Ω	1 2	7	Λ	3	2	0

<u>Maryland</u>	<u>Min</u>	<u>FG</u>	<u> FT</u>	<u>RB</u>	<u> PF</u>	<u> A</u>	<u>ST</u>	<u>TP</u>
Austin*	25	4-8	1-2	7	0	3	2	9
Jones*	31	7-12	0-0	6	3	1	1	14
Charles*	37	8-13	7-8	7	4	2	3	23
Mikesell*	25	1-4	0-0	2	2	1	1	3
Watson*	26	2-9	0-0	3	2	2	1	4
Miller	24	4-10	3-4	1	1	1	1	13
Owusu	26	7-10	2-2	4	2	4	2	16
Masonius	5	1-1	0-0	0	3	0	0	2
Vujacic	1	1-1	0-0	1	0	0	0	3
Team Reb	ound	S		0				
Totals	200	35-68	13-16	31	17	14	11	87

	1st	2nd	3rd	4th	Final
Nebraska	17	17	21	14	69
#20 Maryland	18	17	18	26	87

3FG: Nebraska 9-19 (Whitish 3-8, Brown 2-2, Eliely 2-2, Haiby 1-2, Veerbeek 1-2, Brady 0-1, Bourne 0-2); Maryland 4-16 (Miller 2-5, Vujacic 1-1, Mikesell 1-3, Owusu 0-1, Watson 0-6). 3FG%: Nebraska 47.4; Maryland 25.0. FG%: Nebraska 42.6; Maryland 51.5. FT%: Nebraska 73.7; Maryland 81.3. Steals: Nebraska 3 (Haiby, Eliely, Veerbeek 1); Maryland 11 (Charles 3). Blocked Shots: Nebraska 0; Maryland 4 (Charles 3). Turnovers: Nebraska 20; Maryland 7. Technical Fouls: None. Officials: Grinter, McConnell, Barb Smith. Attendance: 3.839.

Game Highlights: Nebraska jumped out to a 10-4 lead but No. 20 Maryland outscored the Huskers 22-7 to close the first quarter and never looked back in an 87-69 win over the Huskers at the Xfinity Center in College Park. The Big Red played Maryland even in the second quarter and outscored the Terps 21-18 in the third quarter to close the gap to 61-55 heading to the fourth period. But the Huskers could get no closer, as the Terrapins pulled away down the stretch. Nebraska shot well from long range, hitting 9-of-19 three-point attempts, including 2-for-2 shooting from Leigha Brown and Nicea Eliely, who both finished with 19 points. Hannah Whitish added 10 points and a trio of three-pointers. Maryland outscored Nebraska 29-4 in points off turnovers, as the Terrapins forced the Huskers into 20 turnovers. Kaila Charles led the Terp defense with three steals and three blocks, while leading all scorers with 23 points. The All-American added a team-high seven rebounds. Ashley Owusu pitched in 16 points and four assists off the bench for the Terps, while Diamond Miller contributed 13 points off the bench. Stephanie Jones added 14 points, mostly on mid-range jumpshots to help shoot the Terrapins to the lead.

### **GAME #18 NEBRASKA 74 MICHIGAN 71 LINCOLN, NEB., JAN. 19, 2020**

<u>Michigan</u>	Min	FG	FT	RB	PF	Α	ST	TP
Hillmon*	31	6-17	3-6	6	4	4	3	15
Brown*	27	6-8	0-0	2	5	0	2	17
Dilk*	32	4-9	1-2	6	5	4	0	9
Robbins*	1	0-1	1-2	1	0	0	0	1
Johnson*	36	5-11	2-2	8	3	3	0	13
Smeenge	4	0-1	0-0	0	0	0	0	0
Nolan	15	1-2	0-0	3	1	1	0	3
Rauch	31	1-1	0-0	3	0	2	0	3
Sidor	1	0-0	0-0	0	1	0	0	0
Kiser	13	1-5	0-0	2	0	0	0	2
Varejao	9	3-5	2-2	2	2	0	0	8
Team Reb	ound	s		3				
Totals	200	27-61	9-14	36	21	14	5	71
<u>Nebraska</u>	Min	FG	FT	RB	PF	Α	ST	TP
Veerbeek*	22	0-2	0-0	3	0	3	0	0
Cain*	30	3-6	2-2	6	4	0	0	8
Whitish*	32	7-9	7-9	1	0	5	1	20
Haiby*	31	5-9	5-6	3	0	4	1	18
Eliely*	22	3-8	2-2	0	2	2	0	11
Brady	9	1-3	0-0	1	0	0	0	2
Mitchell	2	0-0	0-0	1	0	0	0	0
Brown	27	1-8	8-10	3	1	2	0	10
Bourne	16	1-4	3-4	3	4	0	0	5
Mershon	9	0-0	0-0	1	1	0	0	0
Team Reb	ound	s		7				
Totals	200	21-49	20-24	29	12	16	2	74
		1st	2nd	3rd	4th	1	Fina	1
Michigan		19	15	15	22		71	

3FG: Michigan 8-14 (Brown 5-6, Johnson 1-1, Rauch 1-1, Nolan 1-2, Smeenge 0-1, Kiser 0-2); Nebraska 12-24 (Whitish 6-8, Haiby 3-4, Eliely 3-5, Veerbeek 0-1, Bourne 0-1, Brady 0-2, Brown 0-3). 3FG%: Michigan 57.1; Nebraska 50.0. FG%: Michigan 44.3; Nebraska 42.9. FT%: Michigan 64.3; Nebraska 83.3. Steals: Michigan 5 (Hillmon 3); Nebraska 2 (Haiby, Whitish 1). Blocked Shots: Michigan 4 (Johnson, Brown, Nolan, Kiser 1); Nebraska 5 (Cain 3). Turnovers: Michigan 8; Nebraska 9. Technical Fouls: None. Officials: Roberts, Daley, Brooks. Attendance: 5,030.

12 20 26

16

Nebraska

Game Highlights: Nebraska used red-hot threepoint shooting to rally from a 13-point third-quarter deficit to take a seven-point lead in the final minute before holding on for a 74-71 win over Michigan at Pinnacle Bank Arena. Hannah Whitish tied a career high with six three-pointers to finish with a seasonhigh 20 points. Sam Haiby added three threes on her way to 18 points, and Nicea Eliely knocked down three triples to finish with 11 points - all in the second half. Nebraska trailed 34-28 at the half, then surrendered a 7-0 Michigan run to start the second half as the Wolverines built a 41-28 lead. After a Nebraska timeout, Whitish hit her fourth three of the game to spark the Huskers. Eliely added a three as part of a 12-2 NU surge that cut Michigan's lead to 43-40. Michigan pushed the edge back to 49-43 with 50 seconds left in the quarter, but Nebraska closed on a 5-0 run with a buzzer-beating three from Whitish to head to the fourth trailing 49-48. Eliely then hit a three to open the fourth and give NU a 51-49 lead. She gave the Huskers the lead for good with two free throws to make it 57-56, before her final three gave NU a 70-63 edge with 1:15 left.

# GAME #19 PURDUE 76 NEBRASKA 68 LINCOLN, NEB., JAN. 22, 2020

#### Min FG FT RB PF A ST TP Purdue Grant\* 25 2-5 1-2 Diagne\* 12 1-2 0-0 4 1 0 0 2 McLaughlin\* 38 5-11 2 0 2 19 6-6 1 30 5 Hardin\* 2-4 $\Omega$ - $\Omega$ 1 1 Oden\* 7-15 $\Omega$ - $\Omega$ Woltman 2 $\Omega$ - $\Omega$ $\Omega$ - $\Omega$ 0 0 0 0 33 10-12 5-6 4 Harris Whilby 8 0-0 1 0 0 3 1-6 1 2 Traylor 13 0-4 0-0 1 1 3 0 Gony 1 0-0 0-0 0 1 0-0 0-0 1 0 0 0 Makolo 3 1 Team Rebounds 200 28-59 12-14 40 18 19 8 76 Totals Nebraska Min PF FG FT RB ST TP Α Veerbeek\* 23 4-9 5-6 3 2 0 2 13 Cain\* 1-3 Whitish\* 28 2-5 1 2 0 1 6 Haiby\* 25 4-16 0-0 6 2 5 3 10 Eliely\* 31 5-8 3-3 5 1 15 Brown 29 3-6 4-7 2 2 1 10 9 0-0 3 0 0 0 Brady 0-2

	1st	2nd	3rd	4th	Final
Purdue	26	13	15	22	76
Nebraska	13	16	21	18	68

1-1 4 2 0

0-0 2

200 24-60 14-20 31 14 13 9 68

1

21 3-7

11

1-2

Bourne

Mershon

Team Rebounds
Totals 200 2

**3FG:** Purdue 8-20 (McLaughlin 3-8, Grant 2-3, Hardin 2-4, Whilby 1-3, Oden 0-1, Traylor 0-1); Nebraska 6-20 (Eliely 2-2, Haiby 2-6, Mershon 1-1, Whitish 1-4, Brady 0-1, Brown 0-1, Bourne 0-2, Veerbeek 0-3). **3FG%:** Purdue 40.0; Nebraska 30.0. **FG%:** Purdue 47.5; Nebraska 40.0. **FT%:** Purdue 85.7; Nebraska 70.0. **Steals:** Purdue 8 (Traylor 3); Nebraska 9 (Haiby 3). **Blocked Shots:** Purdue 3 (Harris 3); Nebraska 5 (Cain 3). **Turnovers:** Purdue 16; Nebraska 14. **Technical Fouls:** None. **Officials:** Napier, Forsberg, Knight. **Attendance:** 3,819.

Game Highlights: Nebraska overcame a 21-point second-quarter deficit to take a four-point lead midway through the fourth period, but Purdue executed down the stretch to escape with a 76-68 win over the Huskers at Pinnacle Bank Arena. Nebraska struggled through its worst first quarter of the season, trailing 26-13 after the first 10 minutes, then fell behind 39-18 with 5:21 left in the first half. The Huskers rallied with an 11-0 run to close the half and cut the Purdue margin to 39-29. The Boilermakers pushed the lead back to 13 points midway through the third, before Nebraska closed on a 9-0 run to cut the margin to 54-50 heading to the fourth. NU took its first lead on a Leigha Brown shot that made it 58-56 with 5:48 left. After Purdue briefly regained the lead on a Karissa McLaughlin three, Nicea Eliely scored five straight points to give NU a 63-59 edge with 4:30 left. But Purdue erupted on an 11-0 run over the next three minutes to secure the win. Eliely led Nebraska with 15 points, while Ashtyn Veerbeek added 13. Ae'Rianna Harris led all scorers with 25 points on 10-of-12 shooting while adding a game-high nine rebounds. McLaughlin finished with 19 points, while Dominique Oden added 14 points for the Boilermakers.

### GAME #20 NEBRASKA 72 WISCONSIN 71 MADISON, WIS., JAN. 25, 2020

<u>Nebraska</u>	Min	FG	FT	RB	PF	Α	ST	TP
Veerbeek*	21	3-6	2-2	5	3	0	0	11
Cain*	34	4-11	3-3	9	3	1	2	11
Whitish*	26	1-7	2-2	3	1	0	0	5
Haiby*	31	3-8	5-6	6	2	3	5	11
Eliely*	29	1-3	4-5	2	2	1	1	6
Brown	32	5-17	9-10	4	0	1	0	20
Bourne	19	3-5	1-2	5	2	0	0	8
Mershon	1	0-0	0-0	0	2	0	0	0
Brady	2	0-2	0-0	0	1	0	0	0
Mitchell	5	0-0	0-0	0	1	0	0	0
Team Reb	ound:	s		7				
Totals	200	20-59	26-30	41	17	6	8	72
							~~	

Wisconsin	Min	FG	FT	RB	PF	Α	ST	TP
Laszewski*	28	5-13	4-6	9	4	1	0	14
Lewis*	35	8-18	4-6	6	2	2	1	21
Van Leeuwer	*20	1-2	0-0	5	4	1	0	2
Beverley*	35	3-8	2-2	4	2	6	0	9
Hilliard*	24	2-5	0-0	5	3	2	1	4
Pospisilova	a 25	2-6	0-0	2	1	5	0	5
Stauffache	r 8	0-3	0-0	0	0	0	0	0
Gilreath	15	3-5	2-2	2	1	0	0	11
Fredrickso	n 7	1-5	0-0	1	2	1	0	2
Bragg	1	0-0	0-0	0	0	0	0	0
Luehring	2	1-3	0-0	0	0	0	0	3
Team Reb	ound	s		7				
Totals	200	26-68	12-16	41	19	18	2	71

	1st	2nd	3rd	4th	Final
Nebraska	20	18	9	25	72
Wisconsin	19	17	21	14	71

**3FG:** Nebraska 6-18 (Veerbeek 3-5, Bourne 1-2, Brown 1-3, Whitish 1-3, Brady 0-1, Eliely 0-2, Haiby 0-2); Wisconsin 7-19 (Gilreath 3-5, Lewis 1-1, Luehring 1-2, Pospisilova 1-2, Beverley 1-4, Fredrickson 0-1, Hilliard 0-1, Van Leeuwen 0-1, Stauffacher 0-2). **3FG%:** Nebraska 33.3; Wisconsin 36.8. **FG%:** Nebraska 33.9; Wisconsin 38.2. **FT%:** Nebraska 86.7; Wisconsin 75.0. **Steals:** Nebraska 8 (Haiby 5); Wisconsin 2 (Hilliard, Lewis 1). **Blocked Shots:** Nebraska 5 (Cain 3); Wisconsin 10; Opspisilova 2). **Turnovers:** Nebraska 10; Wisconsin 11. **Technical Fouls:** None. **Officials:** Roberts, Zentz, Bonner. **Attendance:** 3,191.

Game Highlights: Nebraska rallied from a 10-point fourth-quarter deficit to leave Wisconsin with a 72-71 win over the Badgers at the Kohl Center. The Huskers led 38-36 at halftime, but struggled to 3-for-17 shooting in the third quarter and headed to the fourth down 57-47 on the road. The Badgers maintained a 59-49 lead with eight minutes left before back-to-back three-point plays by Kate Cain and Leigha Brown sparked the Huskers. Brown, who led the Huskers with 20 points, added another three-point play later in the quarter and a pair of big free throws to finish with eight points in the decisive fourth quarter. Cain finished with 11 points, a game-high nine rebounds, three blocks and two steals. Ashtyn Veerbeek and Sam Haiby added 11 points each and made the game's biggest plays down the stretch. Just 20 seconds after Wisconsin's Imani Lewis hit her first three of the season to put the Badgers up 68-67, Veerbeek answered with her third three of the game to give Nebraska a 70-68 lead. With 7.7 seconds, Haiby grabbed her careerhigh fifth steal, then buried a pair of free throws two seconds later to seal NU's first Big Ten road win.

#### GAME #21 MINNESOTA 67 NEBRASKA 61 MINNEAPOLIS, MINN., JAN. 30, 2020

Nebraska	Min	FG	FT	RB	PF	Α	ST	TP
Veerbeek'	19	1-3	0-0	3	1	0	0	2
Cain*	32	1-5	2-2	6	2	0	1	4
Whitish*	30	3-4	5-5	4	2	5	0	13
Haiby*	28	5-14	0-1	3	2	2	2	10
Eliely*	30	3-4	1-1	5	4	2	1	7
Brown	27	6-16	3-3	4	2	2	2	15
Bourne	18	4-7	0-0	4	1	1	2	8
Mershon	7	1-2	0-0	4	2	0	0	2
Brady	7	0-1	0-0	0	0	0	0	0
Hudson	2	0-0	0-0	0	0	0	0	0
Team Reb	ound	S		8				
Totals	200	24-56	11-12	41	16	12	8	61
Minnesota		FG	FT	RB	PF	Α	ST	TP
T. Bello*	33	5-11	3-4	10	3	0	1	13
T. Bello* Powell*	33 38	5-11 7-17	3-4 3-5	10 7	3 1	0	1	13 19
T. Bello* Powell* Scalia*	33 38 27	5-11 7-17 4-11	3-4 3-5 1-1	10 7 1	3 1 1	0 3 1	1 4 1	13 19 11
T. Bello* Powell* Scalia* Brunson*	33 38 27 37	5-11 7-17 4-11 6-13	3-4 3-5 1-1 4-4	10 7 1 0	3 1 1 2	0 3 1 6	1 4 1 5	13 19 11 16
T. Bello* Powell* Scalia* Brunson* Hubbard*	33 38 27 37 34	5-11 7-17 4-11 6-13 1-8	3-4 3-5 1-1 4-4 3-4	10 7 1 0 2	3 1 1 2 3	0 3 1 6 4	1 4 1 5	13 19 11 16 5
T. Bello* Powell* Scalia* Brunson* Hubbard* K. Bello	33 38 27 37 34 12	5-11 7-17 4-11 6-13 1-8 0-1	3-4 3-5 1-1 4-4 3-4 0-0	10 7 1 0 2 6	3 1 1 2 3 1	0 3 1 6 4 0	1 4 1 5 1	13 19 11 16 5 0
T. Bello* Powell* Scalia* Brunson* Hubbard* K. Bello Adashchyl	33 38 27 37 34 12 k 19	5-11 7-17 4-11 6-13 1-8 0-1 1-4	3-4 3-5 1-1 4-4 3-4	10 7 1 0 2 6 1	3 1 1 2 3	0 3 1 6 4	1 4 1 5	13 19 11 16 5
T. Bello* Powell* Scalia* Brunson* Hubbard* K. Bello Adashchyl Team Reb	33 38 27 37 34 12 k 19 ound	5-11 7-17 4-11 6-13 1-8 0-1 1-4	3-4 3-5 1-1 4-4 3-4 0-0 0-0	10 7 1 0 2 6 1 8	3 1 1 2 3 1 4	0 3 1 6 4 0	1 4 1 5 1 1	13 19 11 16 5 0 3
T. Bello* Powell* Scalia* Brunson* Hubbard* K. Bello Adashchyl	33 38 27 37 34 12 k 19 ound	5-11 7-17 4-11 6-13 1-8 0-1 1-4	3-4 3-5 1-1 4-4 3-4 0-0 0-0	10 7 1 0 2 6 1 8	3 1 1 2 3 1	0 3 1 6 4 0	1 4 1 5 1	13 19 11 16 5 0
T. Bello* Powell* Scalia* Brunson* Hubbard* K. Bello Adashchyl Team Reb	33 38 27 37 34 12 k 19 ound	5-11 7-17 4-11 6-13 1-8 0-1 1-4 s 24-65	3-4 3-5 1-1 4-4 3-4 0-0 0-0	10 7 1 0 2 6 1 8 35	3 1 1 2 3 1 4	0 3 1 6 4 0 0	1 4 1 5 1 1 1	13 19 11 16 5 0 3
T. Bello* Powell* Scalia* Brunson* Hubbard* K. Bello Adashchyl Team Reb	33 38 27 37 34 12 k 19 ound	5-11 7-17 4-11 6-13 1-8 0-1 1-4	3-4 3-5 1-1 4-4 3-4 0-0 0-0	10 7 1 0 2 6 1 8	3 1 1 2 3 1 4	0 3 1 6 4 0 0	1 4 1 5 1 1	13 19 11 16 5 0 3

**3FG:** Nebraska 2-9 (Whitish 2-3, Brown 0-2, Haiby 0-4); Minnesota 5-17 (Scalia 2-5, Powell 2-6, Adashchyk 1-2, Hubbard 0-4). **3FG%:** Nebraska 22.2; Minnesota 29.4. **FG%:** Nebraska 42.9; Minnesota 36.9. **FT%:** Nebraska 91.7; Minnesota 77.8. **Steals:** Nebraska 8 (Bourne, Brown, Haiby 2); Minnesota 14 (Brunson 5). **Blocked Shots:** Nebraska 10 (Cain 6); Minnesota 1 (T. Bello 1). **Turnovers:** Nebraska 22; Minnesota 12. **Technical Fouls:** None. **Officials:** G. Cross, McConnell, Hallead. **Attendance:** 3,568.

Minnesota

15 17 20

Game Highlights: In a back-and-fourth game that featured runs throughout, Minnesota made the game's last surge in the fourth quarter to claim a 67-61 victory over Nebraska at Williams Arena. The Huskers trailed early but closed the first quarter strong to take a 19-15 lead to the second. The teams were tied at 27 before the Huskers erupted on a 12-0 run over a three-minute stretch late in the second quarter. The Gophers ended the run with a last-second three by Masha Adashchyk to end the half and send the Huskers to the locker room with a 39-30 lead. But Minnesota opened the second half with 10 straight points to claim a 40-39 lead. Nebraska rebuilt a six-point lead at 55-49 midway through the fourth, but the Gophers outscored NU 18-6 down the stretch to split the season series with the Huskers. Turnovers plagued Nebraska in the second half, as the Huskers committed 13 miscues. in the final 20 minutes. Minnesota capitalized by outscoring NU 14-0 in points off turnovers in the second half. Leigha Brown (15) and Hannah Whitish (13) led the Huskers on the night, but the duo combined for just five points in the second half. Kate Cain provided a bright spot for the Huskers with six blocked shots, becoming Nebraska's career leader in that category at the end of the night with 241 after 83 career games. She broke the previous mark of 238, set by Janet Smith (1979-82) over a span of 136 career games.

#### GAME #22 OHIO STATE 80 NEBRASKA 74 OT LINCOLN, NEB., FEB. 2, 2020

#### Ohio State Min FG FT RB PF A ST TP Juhasz\* 4-13 13 37 2-6 5 12 Patty\* 32 5-15 1-1 12 2 2 2 12 Greene\* 31 4-8 0-0 2 3 3 8 Sheldon\* 19 0-40-0 2 4 Ω Ω Miller\* 4-5 36 5-12 4 Mikulasikova 17 4-8 3-4 3 0 0 13 Crooms 19 1-10 0-28 0 1 2 Bell 30 6-18 2-2 12 2 1 1 16 Satterfield 4 0-0 0-0 1 0 0 0 0 Team Rebounds Totals 225 29-88 12-20 64 21 13 13 80

<u>Nebraska</u>	Min	FG	FT	RB	PF	Α	ST	TP
Veerbeek*	18	0-5	2-2	5	3	0	0	2
Cain*	35	6-8	2-2	13	3	0	0	14
Whitish*	36	4-8	5-5	5	3	1	4	16
Haiby*	28	2-10	2-2	6	1	7	1	7
Eliely	33	3-11	1-2	3	0	3	2	9
Brady	10	1-2	1-2	1	0	0	0	4
Brown	28	3-11	3-6	5	3	3	0	9
Bourne	27	4-14	4-5	4	1	0	2	13
Mershon	10	0-0	0-0	2	1	0	0	0
Team Rebo	ound	s		5				
Totals	225	23-69	20-26	49	15	14	9	74

	1st	2nd	3rd	4th	ОТ	Final
Ohio State	23	11	19	15	12	80
Nebraska	25	24	10	9	6	74

**3FG:** Ohio State 10-36 (Miller 3-6, Mikulasikova 2-3, Juhasz 2-5, Bell 2-10, Patty 1-5, Crooms 0-1, Greene 0-2, Sheldon 0-4); Nebraska 8-23 (Whitish 3-7, Eliely 2-6, Brady 1-2, Haiby 1-2, Bourne 1-3, Veerbeek 0-1, Brown 0-2). **3FG%:** Ohio State 27.8; Nebraska 34.8. **FG%:** Ohio State 33.0; Nebraska 33.3. **FT%:** Ohio State 60.0; Nebraska 76.9. **Steals:** Ohio State 13 (Juhasz 5); Nebraska 9 (Whitish 4). **Blocked Shots:** Ohio State 9 (Bell 4); Nebraska 12 (Cain 8). **Turnovers:** Ohio State 14; Nebraska 18. **Technical Fouls:** None. **Officials:** Resch, Enlund, J. Cross. **Attendance:** 4,189.

Game Highlights: Nebraska put together its best first half of the season, building a 49-34 halftime lead, but the Huskers struggled through their worst shooting half of the year to fall 80-74 in overtime to Ohio State at Pinnacle Bank Arena. After trailing 17-10 early, the Huskers erupted for 15 points in the final four minutes of the first quarter to take a 25-23 lead on a buzzer-beating three by Hannah Whitish to end their highest scoring first quarter of the year. They continued to surge in the second period, capped by a buzzer-beating layup from Kate Cain to end the half up 15. In the third quarter, NU went 1-for-12 from the field, including 0-for-7 from long range. In the fourth, the Huskers went just 3-for-16. Despite going 4-for-28 from the floor in the second half, Nebraska never trailed in the second half and Ohio State didn't tie it until Kierstan Bell's shot with one minute left to close the scoring in regulation tied at 68. Nebraska led 74-72 with just over a minute left in OT, but the Buckeyes closed the game on an 8-0 run in the final 1:06 to claim the victory. The 21 combined blocks (12, Nebraska; 9, Ohio State) were the most in a game in Husker history. The 113 combined rebounds were the fourth-most in Nebraska history, and the most since 1990.

#### GAME #23 #20 IOWA 76 NEBRASKA 60 IOWA CITY, IOWA, FEB. 6, 2020

<u>Nebraska</u>	Min	FG	FT	RB	PF	Α	ST	TP
Veerbeek*	17	0-5	0-0	4	3	0	1	0
Cain*	25	5-10	2-2	7	3	0	2	12
Whitish*	33	5-16	0-0	3	0	5	0	14
Haiby*	32	1-10	2-2	4	2	4	1	5
Eliely*	13	1-4	0-0	3	5	1	1	2
Brown	34	7-14	4-7	3	2	2	0	20
Bourne	16	2-4	0-2	2	4	1	0	5
Mershon	15	1-3	0-1	3	0	2	0	2
Brady	6	0-1	0-0	1	0	0	0	0
Mitchell	7	0-0	0-0	1	1	0	0	0
Hudson	2	0-0	0-0	0	0	1	1	0
Team Reb	ound	S		7				
Totals	200	22-67	8-14	38	20	16	6	60
	n 4 ·	F.C			ь-		сŦ	
lowa	Min	FG_	_FT_	RB	PF_	_A_	<u>ST</u>	<u>TP</u>
Ollinger*	30	4-8	3-4	13	1	0	0	11
Czinano*	34	11-20	1-4	8	1	2	0	23
Meyer*	37	1-6	2-2	8	3	3	0	5
Sevillian*	34	4-6	0-0	4	0	1	1	11
Doyle*	36	5-15	3-4	5	1	15	1	15
Warnock	10	2-4	2-2	2	4	2	0	8
Marshall	6	0-1	0-0	0	0	0	0	0
Sanders	4	0-0	0-0	0	0	0	0	0
Martin	6	1-1	0-0	1	1	0	0	3
Taiwo	3	0-1	0-0	1	0	0	0	0
Team Reb	ound	S		5				
Totals	200	28-62	11-16	47	11	23	2	76

	1st	2nd	3rd	4th	Final
Nebraska	13	19	13	15	60
#20 Iowa	13	22	22	19	76

**3FG:** Nebraska 8-30 (Whitish 4-13, Brown 2-5, Bourne 1-2, Haiby 1-5, Brady 0-1, Eliely 0-1, Veerbeek 0-3); lowa 9-19 (Sevillian 3-5, Warnock 2-3, Doyle 2-5, Martin 1-1, Meyer 1-3, Marshall 0-1, Taiwo 0-1). **3FG%:** Nebraska 26.7; lowa 47.4. **FG%:** Nebraska 32.8; lowa 45.2. **FT%:** Nebraska 57.1; lowa 68.8. **Steals:** Nebraska 6 (Cain 2); lowa 2 (Doyle, Sevillian 1). **Blocked Shots:** Nebraska 6 (Cain 5); lowa 4 (Ollinger 3). **Turnovers:** Nebraska 8; lowa 13. **Technical Fouls:** None. **Officials:** Roberts, Knight, Cruse. **Attendance:** 6,967.

Game Highlights: Nebraska struggled through a cold shooting night to score a season-low 60 points in a 76-60 loss at No. 20 Iowa. The Huskers, who hit a season-low 32.8 percent from the field for the game, connected on just 33.3 percent in the first half but trailed just 35-32 at the break. In a possession game throughout the first half, lowa's Kathleen Doyle sent the Hawkeyes to the locker room with the lead on her three-pointer with 49 seconds left for the final points of the half. Led by Doyle's seven points in the third quarter and six from Monika Czinano, the Hawkeyes went 8-for-16 from the floor in the third quarter, while the Huskers went iust 5-for-15. Iowa went to the fourth quarter with a double-digit lead it did not relinquish. Czinano led Iowa with 23 points, while Doyle added a doubledouble with 15 points and 15 assists. Amanda Ollinger added a double-double of her own for the Hawkeyes with 11 points and 13 rebounds. Leigha Brown led Nebraska with 20 points off the bench, including 14 in the first half. Hannah Whitish pitched in 14 points, while Kate Cain added 12 points, seven rebounds and five blocked shots.

#### GAME #24 #18 INDIANA 57 NEBRASKA 53 LINCOLN, NEB., FEB. 9, 2020

<u>Indiana</u>	Min	FG	FT	RB	PF	Α	ST	TP
Gulbe*	23	2-10	3-4	8	3	0	0	7
Wise*	31	4-10	0-0	5	1	0	1	10
Penn*	33	5-14	2-2	4	0	2	2	14
Patberg*	37	4-14	2-4	3	4	4	3	10
Berger*	38	3-13	3-4	15	0	3	1	9
Holmes	19	3-7	1-2	7	3	1	0	7
Warthen	6	0-1	0-0	0	1	0	0	0
Allen	10	0-0	0-0	1	2	0	0	0
Wilson	3	0-0	0-0	0	0	0	0	0
Team Reb	ounds	5		6				
Totals	200	21-69	11-16	49	14	10	7	57
<u>Nebraska</u>		FG	FT	RB	PF	Α	ST	TP
Veerbeek'		0-2	0-0	3	3	2	0	0
Cain*	25	6-10	0-2	4	2	0	0	12
Whitish*	28	2-7	0-0	3	1	3	1	6
Haiby*	18	2-6	0-0	7	0	2	0	5
Eliely*	26	3-10	0-1	5	2	0	2	6
Brown	26	2-12	2-2	4	4	4	1	7
Bourne	25	3-6	1-2	7	3	0	1	7
Brady	12	2-4	0-0	1	2	0	0	5
Mershon	13	1-2	0-0	4	0	1	0	2
Hudson	2	0-0	0-0	1	0	0	0	0
Helms	7	1-1	1-1	0	0	3	0	3
Mitchell	4	0-1	0-0	0	0	0	0	0
Team Reb				4				
Totals	200	22-61	4-8	43	17	15	5	53
		1st	2nd	3rd	4th		Fina	
#18 Indian	26	15	10	6		57	•	
Nebraska	6	17	17	13		53		

3FG: Indiana 4-15 (Wise 2-5, Penn 2-6, Patberg 0-1, Warthen 0-1, Gulbe 0-2); Nebraska 5-18 (Whitish 2-4, Brady 1-2, Haiby 1-3, Brown 1-4, Veerbeek 0-1, Bourne 0-2, Eliely 0-2). 3FG%: Indiana 26.7; Nebraska 27.8. FG%: Indiana 30.4; Nebraska 36.1. FT%: Indiana 68.8; Nebraska 50.0. Steals: Indiana 7 (Patberg 3); Nebraska 5 (Eliely 2). Blocked Shots: Indiana 3 (Gulbe 2); Nebraska 11 (Cain 5). Turnovers: Indiana 10; Nebraska 16. Technical Fouls: None. Officials: Daley, Barb Smith, Marsh. Attendance: 6,160.

Game Highlights: Nebraska battled back from a 25-point first-half deficit to tie the game twice in the fourth quarter, but No. 18 Indiana made two big plays and two big free throws in the final 30 seconds to escape with a 57-53 win. Nebraska fell behind 12-0 in the first four minutes and trailed 26-6 at the end of one quarter. Indiana pushed the lead to 36-11 with six minutes left in the half. NU got a spark from freshmen Trinity Brady and Makenzie Helms, who combined for eight straight points in a 1:10 span to cap a 10-0 Husker run that cut the Indiana lead to 36-21 with 2:51 left in the half. However, the Hoosiers regrouped to take a 41-23 lead to halftime and still held a 50-33 lead with four minutes left in the third quarter. A three by Hannah Whitish and a pair of buckets by Isabelle Bourne helped the Huskers close the third on a 7-1 surge. NU then outscored Indiana 11-0 over the first seven minutes of the fourth to tie the game at 51. With the game tied at 53 with 30 seconds left, Grace Berger made a reverse layup for IU's only field goal in the game's final 14 minutes. Brenna Wise took a charge with 19 seconds left, and Jaelyn Penn sank two free throws with 18 seconds remaining to seal the win.

Nebraska Min FG

#19 Northwestern 16

32

32

Veerbeek\* 26

Cain\*

Whitish\*

#### GAME #25 NEBRASKA 75 PENN STATE 58 LINCOLN, NEB., FEB. 13, 2020

Penn St.	Min	FG	FT	RB	PF	Α	ST	TP
Ebo*	22	2-7	1-1	6	1	1	0	5
Frazier*	28	3-10	1-1	7	4	5	1	7
McDaniel*	29	3-15	2-2	6	3	4	1	8
Bembry*	19	0-2	0-0	3	1	0	3	0
Marisa*	38	6-13	0-0	1	2	2	0	15
Smith	17	2-8	2-2	3	1	0	2	6
Hagans	18	3-6	0-0	2	4	0	0	8
Camden	24	3-8	0-0	1	1	1	0	9
James	4	0-0	0-0	2	1	0	0	0
Semion	1	0-0	0-0	0	0	0	0	0
Team Reb	ound	S		6				
Totals	200	22-69	6-6	37	18	13	7	58

<u>Nebraska</u>	Min	FG	FT	RB	PF	Α	ST	TP
Veerbeek*	21	4-8	3-4	4	0	0	2	12
Cain*	29	3-8	0-0	8	4	2	1	6
Whitish*	24	1-1	2-2	2	0	4	0	5
Haiby*	20	3-4	3-4	4	3	4	0	10
Eliely*	28	3-7	2-2	5	0	4	1	8
Brown	26	7-12	4-4	6	2	3	1	20
Bourne	15	5-9	0-0	4	2	0	1	11
Brady	10	0-1	0-0	0	0	0	0	0
Mershon	13	0-5	0-0	5	0	0	1	0
Helms	12	1-3	1-1	1	1	0	0	3
Mitchell	2	0-0	0-0	0	0	0	0	0
Hudson	1	0-0	0-0	1	0	0	0	0
Team Reb	ounds	5		2				
Totals	200	27-58	15-17	42	12	17	7	75

	1st	2nd	3rd	4th	Final
Penn State	20	11	12	15	58
Nebraska	16	16	26	17	75

**3FG:** Penn State 8-29 (Camden 3-8, Marisa 3-8, Hagans 2-4, Bembry 0-2, Frazier 0-2, McDaniel 0-5); Nebraska 6-12 (Brown 2-3, Haiby 1-1, Whitish 1-1, Bourne 1-2, Veerbeek 1-4, Mershon 0-1). **3FG%:** Penn State 27.6; Nebraska 50.0. **FG%:** Penn State 31.9; Nebraska 46.6. **FT%:** Penn State 100.0; Nebraska 88.2. **Steals:** Penn State 7 (Bembry 3); Nebraska 7 (Veerbeek 2). **Blocked Shots:** Penn State 1 (McDaniel 1); Nebraska 12 (Cain 6). **Turnovers:** Penn State 13; Nebraska 13. **Technical Fouls:** None. **Officials:** Grinter, Inouye, J. Cross. **Attendance:** 3,907.

Game Highlights: Nebraska finished the first half on an 8-0 run then erupted for its best third quarter of the year on its way to a 75-58 win over Penn State at Pinnacle Bank Arena. The Huskers trailed 31-24 with 2:30 left in the second quarter, before closing the half with eight straight points to take a 32-31 lead to the locker room. Nebraska then put up a seasonhigh 26 points in the third quarter while holding Penn State to 12, taking firm control with a 58-43 lead heading to the fourth. Penn State trimmed the margin to 12 early in the period, before Isabelle Bourne scored seven of Nebraska's points in a 9-0 run over a two-minute span to take its biggest lead at 69-48. Bourne finished with 11 points as one of four Huskers in double figures. Leigha Brown led all scorers with 20 points to go along with six rebounds and three assists in a strong effort. Ashtyn Veerbeek pitched in 12 points, including 10 in the first half, while Sam Haiby added 10 points, four rebounds and four assists. Kate Cain continued her torrid blocked shot pace with six rejections as Nebraska matched its season high with 12 blocks.

#### GAME #26 #19 NORTHWESTERN 60 NEBRASKA 56 EVANSTON, ILL., FEB. 16, 2020

0-0 2

0-0 12 3 1 4 12

0-0 4 2

4-7

6-10

2-4

FT RB PF

0 0

5

1

6

5

VVIIICISII	52	2 7	0 0	-	_	9	•	U
Haiby*	28	2-9	2-2	7	1	2	1	7
Eliely*	27	2-5	1-1	5	2	2	0	5
Brown	28	5-8	4-6	0	1	2	0	14
Bourne	13	1-6	1-2	0	2	0	0	3
Brady	3	0-0	0-0	0	0	0	0	0
Mershon	4	0-1	0-0	2	0	0	0	0
Helms	5	0-0	0-0	1	2	3	0	0
Mitchell	2	0-1	0-0	0	0	0	0	0
Team Reb	ound	S		1				
Totals	200	22-51	8-11	34	18	15	6	56
<u>Northwestern</u>		FG	FT	RB	PF	Α_	ST	TP
Wolf*	21	2-12	0-0	2	0	1	0	4
Scheid*	38	4-11	0-0	5	0	4	1	9
Wood*	28	2-8	0-0	6	3	1	0	4
Pulliam*	37	1-13	7-8	10	3	1	2	9
Burton*	36	5-11	9-9	3	3	2	3	21
Shaw	6	0-0	1-2	2	1	0	0	1
Hamilton	27	4-9	0-0	2	2	4	2	10
Galernik	7	1-2	0-0	0	0	0	0	2
Team Reb	ound	s		6	•	-	-	
	ound			6	0 <b>12</b>	0 <b>13</b>	0 <b>8</b>	2 <b>60</b>
Team Reb	ound	s <b>19-66</b>	17-19	6 <b>36</b>	12	13	8	60
Team Reb	ound	s		6	12	13	-	60

**3FG:** Nebraska 4-14 (Whitish 2-3, Veerbeek 1-1, Haiby 1-4, Eliely 0-1, Bourne 0-2, Brown 0-3); Northwestern 5-16 (Burton 2-4, Hamilton 2-6, Scheid 1-5, Pulliam 0-1). **3FG%:** Nebraska 28.6; Northwestern 31.3. **FG%:** Nebraska 43.1; Northwestern 28.8. **FT%:** Nebraska 72.7; Northwestern 89.5. **Steals:** Nebraska 6 (Cain 4); Northwestern 8 (Burton 3). **Blocked Shots:** Nebraska 6 (Cain 7); Northwestern 3 (Wolf 2). **Turnovers:** Nebraska 15; Northwestern 7. **Technical Fouls:** Nebraska-Cain. **Officials:** L. Morris, Thompson, Hallead. **Attendance:** 2,172.

13

13 18

Game Highlights: Nebraska led 56-51 with 2:45 left but No. 19 Northwestern finished the game on a 9-0 run to escape with a 60-56 victory over the Huskers at Welsh-Ryan Arena. Nebraska got a great all-around effort from Kate Cain, who notched her fifth Big Ten double-double of the season with 12 points and 12 rebounds to go along with seven blocks and a career-high four steals. Cain and the Huskers held Northwestern to just 28.8 percent shooting from the field, but the Wildcats produced 16 offensive rebounds and were plus-eight in turnovers on the day against the Big Red. Leigha Brown added 14 points off the bench for Nebraska, including the Huskers' final bucket with 2:45 left. Northwestern's Veronica Burton led all scorers with 21 points, including a 9-for-9 effort at the free throw line. Jordan Hamilton added 10 points off the bench for the Cats, including a big three with 1:45 left that tied the game at 56. Lindsey Pulliam closed the win with the final four points to finish with nine points and 10 rebounds, despite going 1-for-13 from the field on the afternoon. Nebraska trailed 16-11 late in the first quarter but took a 33-29 lead to halftime. The Husker lead grew to 38-29 early in the third quarter, before the Wildcats rallied to take a 49-48 lead midway through the fourth.

# GAME #27 OHIO STATE 65 NEBRASKA 52 COLUMBUS, OHIO, FEB. 19, 2020

<u>Nebraska</u>	Min	FG	FT	RB	PF	Α	ST	TP
Veerbeek*	17	2-7	0-0	3	1	1	1	4
Cain*	26	5-6	3-3	9	1	0	0	13
Whitish*	26	1-4	0-0	0	0	3	0	2
Haiby*	29	5-12	1-2	2	1	1	1	12
Eliely*	28	1-5	2-2	3	1	1	1	4
Bourne	17	1-5	2-2	4	3	1	0	4
Brown	21	4-12	0-0	3	0	3	0	9
Brady	12	1-5	0-0	1	1	0	0	2
Hudson	2	0-0	0-0	1	0	0	0	0
Mershon	13	1-4	0-0	9	2	1	2	2
Helms	3	0-0	0-0	0	0	0	1	0
Mitchell	6	0-1	0-0	0	0	0	1	0
Team Reb	ound:	S		3				
Totals	200	21-61	8-9	38	10	11	7	52
Ohio St	Min	FG	FT	RR	PF	Δ	ST	ΤP
Ohio St.	<u>Min</u>	<b>FG</b>	FT 3_3	<b>RB</b>	<b>PF</b>	<b>A</b>	<b>ST</b>	<u>TP</u>
Juhasz*	31	6-13	3-3	16	1	2	1	16
Juhasz* Patty*	31 22	6-13 5-9	3-3 0-0	16 7	1 0	2	1 0	16 11
Juhasz* Patty* Greene*	31 22 27	6-13 5-9 0-5	3-3 0-0 0-0	16 7 3	1 0 3	2 0 4	1 0 0	16 11 0
Juhasz* Patty* Greene* Sheldon*	31 22 27 29	6-13 5-9 0-5 3-9	3-3 0-0 0-0 0-0	16 7 3 2	1 0 3 1	2 0 4 2	1 0 0 3	16 11 0 8
Juhasz* Patty* Greene* Sheldon* Miller*	31 22 27 29 35	6-13 5-9 0-5 3-9 6-9	3-3 0-0 0-0 0-0 0-2	16 7 3 2 1	1 0 3 1 2	2 0 4 2 1	1 0 0 3 3	16 11 0 8 13
Juhasz* Patty* Greene* Sheldon* Miller* Mikulasikova	31 22 27 29 35 18	6-13 5-9 0-5 3-9 6-9 3-6	3-3 0-0 0-0 0-0 0-2 0-0	16 7 3 2 1 2	1 0 3 1 2 0	2 0 4 2 1 0	1 0 0 3	16 11 0 8 13 7
Juhasz* Patty* Greene* Sheldon* Miller* Mikulasikova Crooms	31 22 27 29 35 18 16	6-13 5-9 0-5 3-9 6-9 3-6 1-4	3-3 0-0 0-0 0-0 0-2 0-0 0-2	16 7 3 2 1 2 3	1 0 3 1 2 0 2	2 0 4 2 1 0 4	1 0 0 3 3 0 1	16 11 0 8 13 7 2
Juhasz* Patty* Greene* Sheldon* Miller* Mikulasikova Crooms Bell	31 22 27 29 35 18 16	6-13 5-9 0-5 3-9 6-9 3-6 1-4 3-11	3-3 0-0 0-0 0-0 0-2 0-0 0-2 0-0	16 7 3 2 1 2 3 5	1 0 3 1 2 0 2 2	2 0 4 2 1 0 4 0	1 0 0 3 3 0 1 0	16 11 0 8 13 7 2 8
Juhasz* Patty* Greene* Sheldon* Miller* Mikulasikova Crooms Bell Wone Arana	31 22 27 29 35 18 16 18 2 4	6-13 5-9 0-5 3-9 6-9 3-6 1-4 3-11 0-0	3-3 0-0 0-0 0-0 0-2 0-0 0-2	16 7 3 2 1 2 3 5	1 0 3 1 2 0 2	2 0 4 2 1 0 4	1 0 0 3 3 0 1	16 11 0 8 13 7 2
Juhasz* Patty* Greene* Sheldon* Miller* Mikulasikova Crooms Bell Wone Arana Team Rebo	31 22 27 29 35 18 16 18 2 4 50und	6-13 5-9 0-5 3-9 6-9 3-6 1-4 3-11 0-0	3-3 0-0 0-0 0-0 0-2 0-0 0-2 0-0 0-0	16 7 3 2 1 2 3 5 0 5	1 0 3 1 2 0 2 2	2 0 4 2 1 0 4 0	1 0 0 3 3 0 1 0	16 11 0 8 13 7 2 8 0
Juhasz* Patty* Greene* Sheldon* Miller* Mikulasikova Crooms Bell Wone Arana	31 22 27 29 35 18 16 18 2 4 50und	6-13 5-9 0-5 3-9 6-9 3-6 1-4 3-11 0-0	3-3 0-0 0-0 0-0 0-2 0-0 0-2 0-0	16 7 3 2 1 2 3 5	1 0 3 1 2 0 2 2	2 0 4 2 1 0 4 0	1 0 0 3 3 0 1 0	16 11 0 8 13 7 2 8
Juhasz* Patty* Greene* Sheldon* Miller* Mikulasikova Crooms Bell Wone Arana Team Rebo	31 22 27 29 35 18 16 18 2 4 50und	6-13 5-9 0-5 3-9 6-9 3-6 1-4 3-11 0-0	3-3 0-0 0-0 0-0 0-2 0-0 0-2 0-0 0-0	16 7 3 2 1 2 3 5 0 5	1 0 3 1 2 0 2 2	2 0 4 2 1 0 4 0 0	1 0 0 3 3 0 1 0	16 11 0 8 13 7 2 8 0
Juhasz* Patty* Greene* Sheldon* Miller* Mikulasikova Crooms Bell Wone Arana Team Rebo	31 22 27 29 35 18 16 18 2 4 50und	6-13 5-9 0-5 3-9 6-9 3-6 1-4 3-11 0-0 s 27-66	3-3 0-0 0-0 0-0 0-2 0-0 0-2 0-0 0-0	16 7 3 2 1 2 3 5 0 5	1 0 3 1 2 0 2 2 0	2 0 4 2 1 0 4 0 0	1 0 0 3 3 0 1 0 0	16 11 0 8 13 7 2 8 0

**3FG:** Nebraska 2-20 (Haiby 1-2, Brown 1-4, Bourne 0-1, Mershon 0-1, Mitchell 0-1, Whitish 0-2, Brady 0-3, Eliely 0-3, Veerbeek 0-3); Ohio State 8-21 (Bell 2-5, Sheldon 2-6, Patty 1-1, Mikulasikova 1-2, Juhasz 1-3, Miller 1-3, Crooms 0-1). **3FG%:** Nebraska 10.0; Ohio State 38.1. **FG%:** Nebraska 34.4; Ohio State 40.9. **FT%:** Nebraska 88.9; Ohio State 42.9. **Steals:** Nebraska 7 (Mershon 2); Ohio State 8 (Miller, Sheldon 3). **Blocked Shots:** Nebraska 4 (Cain 2, Bourne 2); Ohio State 2 (Miller, Patty 1). **Turnovers:** Nebraska 16; Ohio State 14. **Technical Fouls:** None. **Officials:** Kantner, G. Cross, McConnell. **Attendance:** 3,896.

Game Highlights: Nebraska struggled through 0-for-16 three-point shooting over the first three quarters and was not able to recover, as Ohio State notched a 65-52 win over the Huskers at Value City Arena. Both teams worked to find offense in the first 10 minutes, heading to the second quarter tied at 12. But Dorka Juhasz caught fire for the Buckeyes in the second quarter with 12 points, including nine in a 14-0 run that put Ohio State in control. Juhasz, who finished with 16 points and 16 rebounds, had 12 points and 10 boards in the first half alone to help OSU to a 33-20 halftime lead. The Huskers, who went 0-for-13 from long range in the first half, couldn't get going in the third either, trailing 53-33 heading to the final quarter. But Leigha Brown and Sam Haiby hit threes early in the third and Nebraska used a 12-3 surge to cut the Buckeye lead to 11 at 56-45 with six minutes left. The Huskers had multiple possessions to cut the lead to single digits, holding OSU scoreless for more than five minutes in the fourth quarter. But Nebraska was unable to get over the hump, as Ohio State secured the season sweep of the Big Red.



- Gatorade Connecticut High School Player of the Year (2019)
- USA Today First-Team All-Connecticut (2018, 2019)
- No. 27 Point Guard in the Nation (ESPN, 2019)
- Southern Connecticut Conference Player of the Year (2019)

#### FRESHMAN (2019-20)

Makenzie Helms made her collegiate debut and recorded an assist in Nebraska's season-opening win over Alabama A&M (Nov. 6). She made her second appearance in a win over Morgan State (Nov. 14). She missed NU's games with SIUE and Southern while battling illness.

She recorded the first points and rebounds of her career in a win over Sacred Heart at the South Point Shootout (Nov. 30).

Helms made her first Big Ten appearance in a win over Wisconsin (Jan. 9).

She made her most significant contributions of the year with three points and three assists in seven minutes off the bench against No. 18 Indiana. Helms helped spark a 10-0 Nebraska run midway through the second quarter that helped rally the Huskers from a 25-point deficit to eventually tie the Hoosiers in the fourth quarter.

She followed with a career-high 12 minutes against Penn State, adding another three-point play in the first half to help rally the Huskers to a halftime lead. Helms added three assists in just over four minutes at No. 19 Northwestern (Feb. 16).

Helms was the 2019 Connecticut High School Player of the Year after averaging 26.5 points, 7.4 rebounds, 6.6 assists and 4.3 steals at East Haven High School.

She was limited during the summer while recovering from offseason surgery and did not compete in Nebraska's summer tour in Europe. However, she has progressed well since the start of the fall semester and could become a contributor for the Huskers as a freshman.

Nebraska Coach Amy Williams said the creative and competitive instincts of Helms will make her an asset for the Huskers in the future.

# **MAKENZIE HELMS**

5-8 Freshman Guard East Haven, Connecticut (East Haven)

"We are excited to add Makenzie to the Husker women's basketball family," Williams said. "She has incredible court vision and creates offense for her teammates with tempo and passing ability. Combining that with her confident scoring mentality and her ability to score at all three levels, Makenzie is a great fit for the versatility we like in our system. She is an intense competitor, and we are eager to have her fighting for the Huskers."

#### **BEFORE NEBRASKA**

Helms captured Gatorade Connecticut High School Player-of-the-Year honors by averaging 26.5 points, 7.4 rebounds, 6.6 assists and 4.3 steals while leading the East Haven Yellowjackets to the Southern Connecticut Conference title.

Helms, who was the conference player of the year, led East Haven to a 20-5 overall record and a spot in the Connecticut Class L state quarterfinals.

She was the first commitment to Nebraska's 2018-19 class, making her intentions known in January of 2018. Her commitment followed a junior season in 2017-18 in which Helms averaged 17.5 points, 5.0 rebounds, 7.2 assists and 4.0 steals per game. East Haven finished No. 3 in the state of Connecticut with a 25-3 record in 2017-18. Helms earned first-team all-state honors and was a USA Today first-team All-Connecticut selection.

As a sophomore, Helms averaged 16.7 points, 5.0 rebounds, 6.0 assists and 4.0 steals at the Loomis Chaffee School. She earned All-New England accolades as both a freshman and sophomore.

#### **HELMS' CAREER BESTS**

Category Tot	al	Game
Points	3	Penn State (2/13/20)
		Indiana (2/9/20)
Rebounds	2	Sacred Heart (11/30/19)
Assists	3	Northwestern (2/16/20)
	3	Indiana (2/9/20)
Steals	1	Ohio State (2/19/20)
Blocks	0	None
FGA	3	Penn State (2/13/20)
FGM	1	Three Times, most recent
	1	Penn State (2/13/20)
FTA	1	Penn State (2/13/20)
	1	Indiana (2/9/20)
FTM	1	Penn State (2/13/20)
	1	Indiana (2/9/20)
3-PT FGA	1	Manhattan (12/22/19)
	1	Oral Roberts (12/14/19)
3-PT FGM	0	None

She played her summer basketball for New Heights NYC for Coach Rock Rosa, averaging 20 points, six rebounds, eight assists and five steals per contest. ESPN ranked her as the No. 27 point guard in the class of 2019.

#### **PERSONAL**

The daughter of Lance and Jocelyn Helms, Makenzie has two older sisters, Cynthia and Cassie, and a younger brother, Logan.

Helms is majoring in political science at Nebraska. She chose Nebraska over Syracuse, Wake Forest, Wisconsin, Iowa State, Kentucky, Yale, Penn, Rutgers and Georgia Tech.

#### 2019-20 GAME-BY-GAME STATISTICS |---Total---| FG-FGA Pct |---3-Pts.---| 3FG-FGA Pct I--Rebounds--Off Def Tot Avg. PF-FO Opponent Alabama A&M at Missouri Min G-GS Date 11/6 11/10 Did Not Play Morgan State SIUE 4 0-0 Did Not Play 2-0 11/14 .000 0-0 .000 0-0 .000 0 0 0 0.0 1-0 0 0 0 0 0.0 Southern 11/20 Did Not Play Did Not Play Creighton vs. USC 11/29 Did Not Play vs. Sacred Heart 1.000 .000 0-0 2-0 0 0.7 3-0 0-0 .000 0 2 2 0.7 0 0 Did Not Play Duke 12/4 0-2 0-1 Oral Roberts .000 .000 0-0 .000 0-0 .000 0.5 1-0 0 0-1 Manhattan 12/22 lowa\* at Michigan State Did Not Play 12/31 Did Not Play Minnesota\* Wisconsin\* Did Not Play 1 0-0 1/9 0-0 0 0 6-0 .000 .000 0-0 .000 0 0 0 0.5 0-0 0 0 0 Did Not Play at Rutgers\* at Maryland\* Did Not Play Michigan\* Purdue\* Did Not Play Did Not Play at Wisconsin' Did Not Play at Minnesota\* Did Not Play Ohio State\* 2/2 Did Not Play at lowa\* 2/6 2/9 2/13 2/16 Did Not Play 0.4 0-0 0.5 1-0 0.6 2-0 1.000 1.000 0 Indiana\* 12 1-3 .333 0-0 .000 1-1 0-0 1.000 0 .000 0 enn State\* 8-0 9-0 0 0 at Northwestern<sup>3</sup> at Ohio State\* Totals 3-8

#### MAKENZIE HELMS career statistics Off-Def Reb.-Avg. Pts-Avg. G-GS Min FG-FGA Pct. 3P-3PA Pct. FT-FTA Pct. PF-D Α TO Blk ST Year 3-8 .000 1.000 5-0.5 8-0.8 2019-20 10-0 49 375 0-5 7-0 2-2 1.000 Career 10-0 49 3-8 .375 0-2 .000 0-5 5-0.5 7-0 O 8.0.8



- IBCA Subway Supreme 15 Underclass All-State (Lawrence North, 2018)
- Indiana Junior All-Star Team (Lawrence North, 2018)
- Central Indiana Super Team (Lawrence North, 2018)
- No. 106 Player in the Nation (Prospects Nation, 2019)

#### FRESHMAN (2019-20)

Trinity Brady brings strength and versatility to Nebraska's backcourt as a freshman in 2019-20. One of the top high school players in Indiana in 2017-18, the 5-11 Brady completed her prep career at Hamilton Heights Christian Academy in Tennessee.

Brady missed Nebraska's first 10 games as part of the concussion protocol, before making her regular-season debut in the win over Manhattan (Dec. 22). She has played in all 17 games since returning to the court.

Brady played strong defense while recording two points, four rebounds, an assist and a block in 16 minutes off the bench against the Jaspers. She hit the first three-pointer of her career and added two assists and her first career steal in the win over lowa (Dec. 28). Brady's three gave Nebraska a 30-27 second-quarter lead, and the Huskers led the rest of the way.

She sparked a 10-0 first-quarter run at Michigan State with two points, two steals and two rebounds to help Nebraska lead for much of the game against the Spartans before falling in OT on New Year's Eve in East Lansing.

Brady scored a career-high seven points and knocked down a career-best two threes while adding two rebounds in nine minutes off the bench at Rutgers (Jan. 12).

She scored five points in a 10-0 secondquarter run that sparked Nebraska in a rally from a 25-point first-half deficit against No. 18 Indiana (Feb. 9). The Huskers eventually tied the game in the fourth quarter.

Brady scored eight points and had eight rebounds in an exhibition win over Rogers State (Nov. 2). An opponent fell on Brady inside the paint late in the game, contacting her head and shoulder area.

## TRINITY BRADY

5-11 Freshman Guard Indianapolis, Indiana (Heritage Christian (Tenn.) Academy)

Nebraska Coach Amy Williams said Brady's skill, work ethic and high basketball IQ could make her a strong contributor to the future of the Husker program.

"Our coaching staff has been very impressed with Trinity's coachability and how quickly she picks things up," Williams said. "She is already one of our better help-defenders, and she is determined and focused. She brings a fun, upbeat personality to our team, and we need that energy."

#### **BEFORE NEBRASKA**

The final piece of Nebraska's three-player recruiting class, Brady came to Nebraska after completing her senior season at Hamilton Heights Christian Academy in Chattanooga, Tenn. She was ranked as the No. 106 player overall in the 2019 class by Prospects Nation.

The Lady Hawks finished the season No. 18 in the final USA Today Super 25 rankings with a 22-3 overall record. Hamilton Heights Christian Academy fell to Riverdale Baptist in the NACA Championships.

Brady competed for Lawrence North High School in Indianapolis her first three seasons.

As a junior, Brady averaged 21.0 points, 8.5 rebounds and 4.0 assists to earn a spot on the IBCA Subway Supreme 15 Underclass All-State Team. She was also a member of the Indiana Junior All-Star Team and the Central Indiana Super Team.

She led Lawrence North to a 20-4 record and produced several huge individual efforts as a junior in 2017-18, including a 38-point performance against Tindley, 30 points in a win over Pike and 28 points against nationally ranked North Central.

#### **BRADY'S CAREER BESTS**

Category Total Game Rutgers (1/12/20) **Points** Rebounds Manhattan (12/22/19) Assists lowa (12/28/19) Michigan State (12/31/19) Steals Manhattan (12/22/19) **Blocks** Ohio State (2/19/20) **FGA FGM** Indiana (2/9/20) Rutgers (1/12/20) Four Times, most recent FTA Ohio State (2/2/20) Manhattan (12/22/19) FTM 3-PT FGA Ohio State (2/19/20) lowa (12/28/19) 3-PT FGM Rutgers (1/12/20)

As a sophomore, Brady averaged 15 points and 7.5 rebounds per game for Lawrence North, after averaging 7.2 points and 6.0 rebounds as a freshman.

She played her club basketball with the George Hill Lady Stars for coaches Mike Saunders and DeJuan Howard.

#### **PERSONAL**

Trinity is the daughter of Vincent and Jamie Brady, and she has a younger brother, Vincent II.

Brady is majoring in criminology and criminal justice at Nebraska.

She had approximately 20 scholarship offers before ultimately choosing Nebraska over Marquette, Dayton and Illinois.

"I fell in love with the atmosphere when I visited. I really liked the warmth of the relationships the coaches had with each other and the players, and I felt like I would fit in great with the team and the community."

#### 2019-20 GAME-BY-GAME STATISTICS

				Tota	al	3-Pts	s				Rebounds									
Opponent	G-GS	Date	Min	FG-FGA		3FG-FGA	Pct.	FT-FTA	Pct.	Off	Def	Tot	Ávg	.PF-FO	) A	TO	Blk	Stl	Pts	Avg.
Alabama A&M		11/6	Did N	Not Play -	Injury								_							-
at Missouri		11/10	Did N	Not Play -	Injury															
Morgan State		11/14	Did N	Not Play -	Injury															
SIUE		11/17	Did N	Not Play -	Injury															
Southern		11/20	Did N	Not Play -	Injury															
Creighton		11/24		Not Play -																
vs. USC		11/29	Did N	Not Play -	Injury															
vs. Sacred Heart		11/30	Did N	Not Play -	Injury															
Duke		12/4	Did N	Not Play -	Injury															
Oral Roberts		12/14	Did N	Not Play -	Injury															
Manhattan	1-0	12/22	16	0-2	.000	0-1	.000	2-2	1.000		2	4	4.0	0-0	1	1	1	0	2	2.0
lowa*	2-0	12/28	13	1-3	.333	1-3	.333	0-0	.000	0	0	0	2.0	0-0	2	0	0	1	3	2.5
at Michigan State*	3-0	12/31	13	1-4	.250	0-2	.000	0-0	.000	0	2	2	2.0	1-0	0	0	0	2	2	2.3
Minnesota*	4-0	1/4	9	0-2	.000	0-0	.000	0-0	.000	0	1	1	1.8	1-0	1	2	0	0	0	1.8
Wisconsin*	5-0	1/9	5	0-0	.000	0-0	.000	1-2	.500	0	0	0	1.4	0-0	0	1	0	0	1	1.6
at Rutgers*	6-0	1/12	9	2-3	.667	2-2	1.000	1-2	.500	2	0	2	1.5	1-0	0	0	0	0	7	2.5
at Maryland*	7-0	1/16	4	0-1	.000	0-1	.000	0-0	.000	1	0	1	1.4	1-0	0	0	0	0	0	2.1
Michigan*	8-0	1/19	9	1-3	.333	0-2	.000	0-0	.000	0	1	1	1.4	0-0	0	0	0	0	2	2.1
Purdue*	9-0	1/22	9	0-2	.000	0-1	.000	0-0	.000	0	3	3	1.6	0-0	0	0	0	0	0	1.9
at Wisconsin*	10-0	1/25	2	0-2	.000	0-1	.000	0-0	.000	0	0	0	1.4	1-0	0	0	0	0	0	1.7
at Minnesota*	11-0	1/30	/	0-1	.000	0-0	.000	0-0	.000	0	0	0	1.3	0-0	0	0	0	0	0	1.5
Ohio State*	12-0	2/2	10	1-2	.500	1-2	.500	1-2	.500	0	1	1	1.3	0-0	0	1	0	0	4	1.8
at lowa*	13-0	2/6	6	0-1	.000	0-1	.000	0-0	.000	Ŏ	1	1	1.2	0-0	0	0	0	0	0	1.6
Indiana*	14-0	2/9	12	2-4	.500	1-2	.500	0-0	.000	0	1	1	1.2	2-0	0	0	0	0	5	1.9
Penn State*	15-0	2/13	10	0-1	.000	0-0	.000	0-0	.000	0	0	0	1.1	0-0	0	0	0	0	0	1.7
at Northwestern*	16-0	2/16	3	0-0	.000	0-0	.000	0-0	.000	0	0	0	1.1	0-0	0	1	0	0	0	1.6
at Ohio State*	17-0	2/9	12	1-5	.200	0-3	.000	0-0	.000	Ū	1	1	1.1	1-0	0	0	0	0	2	1.6
Totals	17-0		149	9-36	.250	5-21	.238	5-8	.625	5	13	18	1.1	8-0	4	6	1	3	28	1.6

#### **TRINITY BRADY career statistics**

Year	G-GS	Min	FG-FGA	Pct.	3P-3PA	Pct.	FT-FTA	Pct.	Off-Def	RebAvg.	PF-D	Α	то	Blk	ST	Pts-Avg.
2019-20	17-0	149	9-36	.250	5-21	.238	5-8	.625	5-13	18-1.1	8-0	4	6	1	3	28-1.6
Career	17-0	149	9-36	250	5-21	238	5-8	.625	5-13	18-1.1	8-0	4	6	1	3	28-1.6



- All-Big Ten (Second Team, 2018; HM, 2019)
- South Point Shootout All-Tournament (2019)
- No. 3 at Nebraska, Career 3FGM (253)
- No. 6 at Nebraska, Career Assists (458)
- No. 19 at Nebraska, Career Points (1,205)
- Big Ten Player of the Week (Dec. 11, 2017)
- Nebraska Offensive MVP (2018, 2019)
- Nebraska Most Improved Player (2017)
- Big Ten Freshman of the Week (Feb. 20, 2017)
- Nebraska Scholar-Athlete Honor Roll (Fall 2019)
- Tom Osborne Citizenship Team (2017, 2018)
- Wisconsin Miss Basketball (2016)
- First-Team All-Wisconsin (2013, 2014, 2015, 2016)

#### **SENIOR (2019-20)**

A two-time All-Big Ten selection, Hannah Whitish (pronounced WHITE-ish) ranks No. 19 in Nebraska history with 1,205 points.

The 5-9 guard from Barneveld, Wis., has climbed to No. 6 on NU's career assist chart (458). She is the first Husker in history to reach combined career milestones of 1,000 points, 400 assists and 200 three-pointers.

She became just the third Husker in history to reach 200 career threes with her first three-pointer in a win at Missouri (Nov. 10), and has since moved her career total to 253.

Whitish is averaging 8.9 points, 3.2 rebounds, 3.5 assists and 1.0 steal. She had a season-high 20 points and a career-high-tying six threes in a win over Michigan (Jan. 19). She had 17 points in a win over No. 24 Minnesota (Jan. 4). She added 16 against Ohio State (Feb. 2) and tied a career high with four steals. Whitish had 12 points and a career-high four steals in a 90-85 OT win at Missouri.

#### **JUNIOR (2018-19)**

Whitish was honorable-mention All-Big Ten after leading the Huskers with 10.1 points and 4.3 assists per game. She added 2.9 rebounds and 1.0 steal. She knocked down a team-best 65 threes on the year to climb to third on Nebraska's career list with 195. She moved to No. 9 on NU's career assist chart with 363.

Whitish led the Huskers with 17 double-figure

# **HANNAH WHITISH**

5-9 Senior Guard Barneveld, Wisconsin (Barneveld)

scoring efforts in 2018-19, pushing her career total to 48. She scored a season-high 28 points to go along with a career-high 12 assists for her first career double-double in a win at Purdue (Jan. 31). She tied her career best with six threes.

Whitish had 19 in a win at Northwestern (Feb. 21), which followed 16 points in a win over No. 24 Michigan State (Feb. 17) and against Indiana (Feb. 3). She had 15 at No. 5 Louisville (Nov. 29) and scored 14 at No. 19 Iowa (Jan. 3). She also had 13 points at No. 24 Miami (Nov. 23) and at Michigan (Feb. 7).

She scored 12 points in four straight games (at Illinois, Jan. 17; No. 23 Minnesota, Jan. 20; Northwestern, Jan. 24; at Wisconsin, Jan. 27).

#### **SOPHOMORE (2017-18)**

Whitish earned second-team All-Big Ten honors and was named Nebraska's offensive MVP after leading the Huskers in scoring (12.6 ppg), assists (4.7 apg), steals (1.3 spg) and three-point shooting (2.3 pg) in 2017-18. She was the only Husker to start all 32 games on the year.

Whitish was a major catalyst in Nebraska's huge team turnaround from a 7-22 season in 2016-17 to a 21-11 campaign in 2017-18. Nebraska's 14-game improvement tied for the largest increase in victories in NCAA Division I women's basketball in 2017-18.

Her 73 made threes marked the third-best total by a sophomore in school history.

Whitish dished out 150 assists, which tied for the fifth-best total by a sophomore in NU history. She ranked among Big Ten leaders with 4.7 assists per game, and she carried nearly a 2-to-1 assist to turnover ratio (150-77).

Whitish erupted for a career-high 29 points, including 25 in the second half, to lead Nebraska to a road win at Kansas (Dec. 6). She added 29 points, six rebounds and six assists in an 89-

#### WHITISH'S CAREER BESTS

4411111011	00	AKEEK DEGIG
Category 7	otal	Game
Points	29	Drake (12/9/17)
	29	Kansas (12/6/17)
Rebounds	9	SIUE (11/17/19)
Assists	12	Purdue (1/31/19)
Steals	4	Three Times, most recent
	4	Ohio State (2/2/20)
Blocks	2	Maryland (3/3/18)
FGA	19	Drake (12/9/17)
FGM	9	Michigan State (2/26/17)
FTA	14	Kansas (12/6/17)
FTM	11	Kansas (12/6/17)
3-PT FGA	13	lowa (2/6/20)
3-PT FGM	6	Three Times, most recent
		Michigan (1/19/20)

84 2OT win at Drake (Dec. (9) to earn Big Ten Player-of-the-Week honors (Dec. 11).

#### FRESHMAN (2016-17)

Whitish finished with averages of 9.0 points, 2.5 rebounds, a team-best 2.9 assists. She led the Huskers with 57 threes, which ranked as the second-best total by a freshman in Nebraska history. Whitish's 40.7 three-point percentage was a freshman school record.

Whitish started all 16 Big Ten regular-season games and the Big Ten Tournament. She played in all 29 games with 17 starts, scoring in double figures 13 times, including 10 double-digit efforts in 16 regular-season conference games.

#### **PERSONAL**

The daughter of Bob and Sherry Whitish, Hannah was born March 20, 1998, in Little Rock, Ark. She has a younger sister Jordyn, 16. Hannah is majoring in management at Nebraska. She earned spots on the Tom Osborne Citizenship Team in 2017 and 2018.

I--Rehounds--I

## 2019-20 GAME-BY-GAME STATISTICS

				1016		J-1 ts	>			1	I/GD	ounu	3I							
Opponent	G-GS	Date	Min	FG-FGA	Pct.	3FG-FGA	Pct.	FT-FTA	Pct.	Off	Def	f Tot	Ávg	. PF-FC	) A	TO	Blk	Stl	Pts	Avg.
Alabama A&M	1-1	11/6	24	4-8	.500	4-6	.667	0-0	.000	0	3	3	3.0	1-0	3	1	0	1	12	12.0
at Missouri	2-2	11/10	41	5-12	.417	2-6	.333	0-0	.000	1	6	7	5.0	5-1	5	4	0	4	12	12.0
Morgan State	3-3	11/14	28	0-4	.000	0-3	.000	0-0	.000	0	1	1	3.7	1-0	2	3	0	3	0	8.0
SIUE	4-4	11/17	26	3-7	.429	2-6	.333	0-0	.000	0	9	9	5.0	0-0	5	3	0	1	8	8.0
Southern	5-5	11/20	27	3-5	.600	2-3	.667	0-0	.000	0	5	5	5.0	0-0	5	3	0	1	8	8.0
Creighton	6-6	11/24	27	2-5	.400	0-2	.000	0-0	.000	0	1	1	4.3	4-0	5	0	0	0	4	7.3
vs. USC	7-7	11/29	30	3-5	.600	1-3	.333	0-0	.000	0	3	3	4.1	1-0	5	2	0	0	7	7.3
vs. Sacred Heart	8-8	11/30	23	5-11	.455	5-11	.455	0-0	.000	0	3	3	4.0	1-0	4	3	0	3	15	8.3
Duke	9-9	12/4	26	2-7	.286	2-7	.286	4-4	1.000		0	0	3.6	0-0	6	1	0	0	10	8.4
Oral Roberts	10-10		30	3-8	.375	2-7	.286	0-0	.000	0	3	3	3.5	0-0	2	2	0	1	8	8.4
Manhattan	11-11		23	0-6	.000	0-5	.000	0-0	.000	0	4	4	3.5	0-0	4	1	0	0	0	7.6
lowa*		12/28	33	3-9	.333	2-6	.333	3-4	.750	0	3	3	3.5	1-0	3	0	0	0	11	7.9
at Michigan State*	13-13		35	2-10	.200	1-6	.167	1-2	.500	1	1	2	3.4	4-0	2	4	1	1	6	7.8
Minnesota*	14-14		30	5-8	.625	5-8	.625	2-2	1.000		5	5	3.5	0-0	2	4	1	1	17	8.4
Wisconsin*	15-15		31	3-10	.300	2-8	.250	0-0	.000	0	2	2	3.4	0-0	4	1	0	2	8	8.4
at Rutgers*	16-16		34	3-9	.333	3-9	.333	1-4	.250	0	4	4	3.4	1-0	4	3	0	1	10	8.5
at Maryland*	17-17		27	3-10	.300	3-8	.375	1-2	.500	0	5	5	3.5	2-0	2	1	0	0	10	8.6
Michigan*	18-18		32	7-9	.778	6-8	.750	0-0	.000	0	1	1	3.4	0-0	5	0	0	1	20	9.2
Purdue*	19-19		28	2-5	.400	1-4	.250	1-3	.333	0	1	1	3.3	2-0	1	3	0	0	6	9.1
at Wisconsin*	20-20		26	1-7	.143	1-3	.333	2-2	1.000		3	3	3.3	1-0	0	2	0	0	5	8.9
at Minnesota*	21-21		30	3-4	.750	2-3	.667	5-5	1.000		4	4	3.3	2-0	5	1	0	0	13	9.0
Ohio State*	22-22		36	4-8	.500	3-7	.429	5-5	1.000	0	5	5	3.4	3-0	1	4	0	4	16	9.4
at lowa*	23-23		33	5-16	.313	4-13	.308	0-0	.000	2	1	3	3.3	0-0	5	1	0	0	14	9.6
Indiana*	24-24		28	2-7 1-1	.286	2-4 1-1	.500	0-0	.000	0	3	2	3.3	1-0	3	2	ı	ı	6	9.4 9.2
Penn State*	25-25		24 32	2-4	1.000		1.000	2-2	1.000	0	4	4	3.3	0-0	4	2	0	1	5 6	
at Northwestern*	26-26 27-27		32 26	2-4 1-4	.500 .250	2-3 0-2	.667 .000	0-0 0-0	.000	U	4	4	3.3	2-0 0-0	2	3	0	1	0	9.1 8.9
at Ohio State*	27-27	2/17	790	77-199	.387	58-152	.382	27-35	.771	4	82	86	3.2	32-1	95	<u>5</u> 6	3	26	239	
Totals	21-21		790	11-199	.36/	30-132	.382	27-35	.//	4	02	00	J.Z	3Z-1	75	36	3	26	239	0.9

### **HANNAH WHITISH career statistics**

Year	G-GS	Min	FG-FGA	Pct.	3P-3PA	Pct.	FT-FTA	Pct.	Off-Def	RebAvg.	PF-D	Α	TO	Blk	ST	Pts-Avg.
2016-17	29-17	728	88-215	.409	57-140	.407	27-37	.730	10-62	72-2.5	26-0	85	46	4	28	260-9.0
2017-18	32-32	993	133-333	.399	73-192	.380	64-82	.780	11-118	129-4.0	47-1	150	77	5	41	403-12.6
2018-19	30-29	886	101-274	.369	65-177	.367	36-50	.720	9-79	88-2.9	42-0	128	82	2	30	303-10.1
2019-20	27-27	790	77-199	.387	58-152	.382	27-35	.771	4-82	86-3.2	32-1	95	56	3	26	239-8.9
Career 1	18-105	3,407	399-1021	.391	253-661	.383	154-204	.755	34-341	375-3.2	145-2	458	261	14	125	1,205-10.2



- Big Ten Weekly Honor Roll (Nov. 11; Dec. 16, 2019)
- Big Ten Freshman of the Week (Feb. 4, 2019)
- Nebraska Scholar-Athlete Honor Roll (Fall 2018)
- Tom Osborne Citizenship Team (2019)
- No. 122 Player in the Nation (Prospects Nation, 2018)
- No. 125 Player in the Nation (Blue Star, 2018)
- No. 28 Guard in the Nation (ESPN, 2018)
- First-Team Minnesota Class 4A All-State (2017)

#### **SOPHOMORE (2019-20)**

Sam Haiby (pronounced HY-bee) ranks second among the Huskers in scoring (10.4 ppg) and assists (3.3 apg) while leading Nebraska in steals (1.4 spg).

The 5-9 sophomore from Moorhead, Minn., had a career-high 28 points, including a career-high three threes, in a 90-85 OT win at Missouri (Nov. 10). Her third three came with three seconds left to send the game to overtime. She added the final field goal and two free throws with 13.3 seconds left in OT to seal the win.

Haiby produced her second 20-point game of the season with 20 points, five rebounds and four steals in a win over ORU (Dec. 14). She had 19 points, four rebounds, three assists and three steals at Michigan State (Dec. 31). Haiby pitched in 18 points and tied her career high with three threes in a win over Michigan (Jan. 19). She added 17 points, a career-high eight rebounds and three assists in a win over No. 24 Minnesota (Jan. 4). Haiby also had 17 points, seven rebounds and four assists against Creighton (Nov. 24). She had 11 points, a season-high seven assists and three steals in a win over Wisconsin (Jan. 9). She added 11 points, six rebounds and a career-high five steals in the sweep of the Badgers (Jan. 25).

#### FRESHMAN (2018-19)

Haiby provided sparks off the bench in all 30 games throughout the season. Nebraska's second-leading scorer, Haiby averaged 10.0 points, 3.0 rebounds and 2.6 assists.

She scored in double figures 15 times, including each of the final four games.

Haiby erupted for a career-high 20 points all after halftime - at Washington State (Nov. 16). She recorded her best Big Ten effort with 17

## ΔΜ ΗΔΙΒΥ

5-9 Sophomore Guard Moorhead, Minnesota (Moorhead)

points against Indiana (Feb. 3) and had 17 more at Creighton (Dec. 2).

She was named the Big Ten Freshman of the Week after averaging 15.0 points on 10-of-15 shooting at Purdue (Jan. 31) and Indiana (Feb. 3).

She closed the regular season with a teamhigh 16 points in a win at Penn State (March 2), including 12 points in the fourth quarter. She also had 16 points in a win over No. 23 Minnesota (Jan. 20). She scored six in the fourth quarter including NU's final four points to seal the win.

Haiby added 16 more to go along with a career-high three steals at Arkansas (Dec. 18).

She scored 14 points at No. 24 Miami. She also led NU with 1'3 points against Drake (Nov. 7). She added 13 points with a career-high three threes in a win at Purdue (Jan. 31).

Haiby scored 12 points four times, including No. 5 Louisville (Nov. 29), Michigan (Dec. 28), No. 12 Iowa (Feb. 25) and against Purdue (March 7). She added 11 points at Northwestern (Feb. 21) and No. 7 Maryland (Feb. 14).

Haiby had a strong game with seven points and career highs of six rebounds, eight assists and a block against Denver (Dec. 15).

#### **BEFORE NEBRASKA**

Haiby was ranked as the No. 122 player in the country by Prospects Nation and the No. 125 player in the nation by Blue Star. She was ranked as the No. 28 guard in the country by ESPN.

She overcame an early season knee injury as a senior to average 25.1 points, 7.1 rebounds and 5.3 assists per game, including a monstrous 46-point performance in a 54-49 win over White Bear Lake on Dec. 10, 2017. It followed a 45-point effort in a win over Brainerd on Nov. 28. Haiby finished her high school career with more than 2,000 points. As a junior, she averaged 22.1 points, 7.6 rebounds, 4.4 assists and 4.1 steals, including a 44-point effort against Fargo Shanley on Jan. 17, 2017. She was a first-team Minnesota Class 4A pick for Coach Jed Carlson.

#### HAIBY'S CAREER BESTS

Category To	otal	Game
Points	28	Missouri (11/10/19)
Rebounds	8	Minnesota (1/4/20)
Assists	8	Denver (12/15/18)
Steals	5	Wisconsin (1/25/20)
Blocks	1	10 Times, most recent
	1	Penn State (2/13/20)
FGA	19	Missouri (11/10/19)
FGM	11	Missouri (11/10/19)
FTA	11	Creighton (12/2/18)
FTM	10	Penn State (3/2/19)
3-PT FGA	7	Missouri (11/10/19)
3-PT FGM	3	Four Times, most recent
	3	Michigan (1/19/20)

Haiby played her club basketball alongside Husker teammate Kayla Mershon for North Tartan and Coach Gerard Coury. Haiby was a part of five consecutive Minnesota State AAU championships with North Tartan.

Haiby was a starting outfielder and pitcher on Moorhead High School's baseball team in the spring of 2017. She was the first pitcher to ever throw a pitch in U.S. Bank Stadium in Minneapolis, taking the mound for the Spuds against the Sartell Sabres at the home of the Minnesota Vikings and Super Bowl LII in the Twin Cities. She also became the first female in history to pitch a scoreless inning in a Minnesota High School boys baseball game in spring 2017.

#### **PERSONAL**

The daughter of Jay Haiby and Janet Haiby, Samantha Rae Brianna Haiby was born Sept. 25, 1999 in St. Louis, Mo. She has an older brother, Andrew. She has not declared a major, but she earned a spot on the Nebraska Scholar-Athlete Honor Roll in the fall of 2018. She was a member of the 2019 Tom Osborne Citizenship Team.

#### ---Total------3-Pts.---

2019-20 GAME-BY-GAME STATISTICS

2017 20 07	-1141F		~																	
				Tota	l	3-Pts					Reb	ounds	s							
Opponent	G-GS	Date	Min	FG-FGA	Pct.	3FG-FGA	Pct.	FT-FTA	Pct.	Off	De	f Tot	Ávq	.PF-FO	Α	TO	Blk	Stl	Pts	Avg.
Alabama A&M	1-1	11/6	24	3-7	.429	0-1	.000	2-2	1.000	0	0	0	0.0	1-0	3	0	1	0	8	8.0
at Missouri	2-2	11/10	35	11-19	.579	3-7	.429	3-4	.750	0	2	2	1.0	4-0	1	2	0	1	28	18.0
Morgan State	3-3	11/14	19	2-5	.400	1-3	.333	3-4	.750	2	1	3	1.7	2-0	2	2	0	1	8	14.7
SIUE	4-4	11/17	25	3-7	.429	1-2	.500	1-2	.500	1	1	2	1.8	0-0	2	1	1	0	8	13.0
Southern	5-5	11/20	27	3-9	.333	1-4	.250	3-4	.750	0	2	2	1.8	2-0	4	0	0	2	10	12.4
Creighton	6-6	11/24	29	6-10	.600	1-3	.333	4-5	.800	1	6	7	2.7	3-0	4	1	0	1	17	13.2
vs. USC	7-7	11/29	18	0-2	.000	0-0	.000	0-0	.000	0	1	1	2.4	0-0	4	4	0	1	0	11.3
vs. Sacred Heart	8-8	11/30	25	1-4	.250	0-1	.000	2-2	1.000	0	2	2	2.4	0-0	0	2	0	1	4	10.4
Duke	9-9	12/4	20	2-5	.400	1-3	.333	0-1	.000	3	3	6	2.8	1-0	5	4	0	0	5	9.8
Oral Roberts	10-10	12/14	25	8-14	.571	1-4	.250	3-3	1.000	2	3	5	3.0	2-0	1	3	0	4	20	10.8
Manhattan	11-11	12/22	23	4-7	.571	1-3	.333	1-2	.500	1	1	2	2.9	1-0	6	5	1	2	10	10.7
lowa*	12-12		19	2-7	.286	0-1	.000	6-6	1.000	1	1	2	2.8	2-0	1	5	0	2	10	10.7
at Michigan State*			29	6-10	.600	1-1	1.000	6-8	.750	0	4	4	2.9	2-0	3	4	0	3	19	11.3
Minnesota*	14-14		28	6-11	.545	3-5	.600	2-3	.667	1	7	8	3.3	3-0	3	2	0	2	17	11.7
Wisconsin*	15-15		25	4-7	.571	1-3	.333	2-2	1.000	1	2	3	3.3	2-0	7	2	1	3	11	11.7
at Rutgers*	16-16		25	3-8	.375	1-1	1.000	0-0	.000	2	4	6	3.4	1-0	2	3	1	0	7	11.4
at Maryland*	17-17		32	2-8	.250	1-2	.500	0-2	.000	2	3	5	3.5	2-0	7	4	0	1	5	11.0
Michigan*	18-18		31	5-9	.556	3-4	.750	5-6	.833	1	2	3	3.5	0-0	4	2	0	1	18	11.4
Purdue*	19-19		25	4-16	.250	2-6	.333	0-0	.000	3	3	6	3.6	2-0	5	3	1	3	10	11.3
at Wisconsin*	20-20		31	3-8	.375	0-2	.000	5-6	.833	0	6	6	3.8	2-0	3	1	0	5	11	11.3
at Minnesota*	21-21		28	5-14	.357	0-4	.000	0-1	.000	0	3	3	3.7	2-0	2	6	0	2	10	11.2
Ohio State*	22-22		28	2-10	.200	1-2	.500	2-2	1.000		6	6	3.8	1-0	7	0	0	1	7	11.0
at lowa*		2/6	32	1-10	.100	1-5	.200	2-2	1.000	0	4	4	3.8	2-0	4	1	0	1	5	10.8
Indiana*	24-24		18	2-6	.333	1-3	.333	0-0	.000	1	6	7	4.0	0-0	2	4	0	0	5	10.5
Penn State*	25-25		20	3-4	.750	1-1	1.000	3-4	.750	1	3	4	4.0	3-0	4	0	1	0	10	10.5
at Northwestern*	26-26		28	2-9	.222	1-4	.250	2-2	1.000	1	6	7	4.1	1-0	2	1	0	1	7	10.4
at Ohio State*		2/19	29	5-12	.417	1-2	.500	1-2	.500	1_	1	2	4.0	1-0	1_	2	0	1_	12	10.4
Totals	27-27		697	98-238	.412	28-77	.364	58-75	.773	25	83	108	4.0	42-0	89	64	7	39	282	10.4

## **SAM HAIBY career statistics**

Year	G-GS	Min	FG-FGA	Pct.	3P-3PA	Pct.	FT-FTA	Pct.	Off-Def I	RebAvg.	PF-D	Α	TO	Blk	ST	Pts-Avg.
2018-19	30-0	630	105-241	.436	15-48	.313	76-106	.717	35-55	90-3.0	46-0	78	49	3	25	301-10.0
2019-20	27-27	697	98-238	.412	28-77	.364	58-75	.773	25-83	108-4.0	42-0	89	64	7	39	282-10.4
Career	57-27	1,327	203-479	.424	43-125	.344	134-181	.740	60-138	198-3.5	88-0	167	113	10	64	583-10.2



- Nebraska Defensive MVP (2017, 2019)
- Nebraska Scholar-Athlete Honor Roll (Fall 2017, 2019)
- Tom Osborne Citizenship Team (2017, 2018, 2019)
- No. 143 Player in the Nation (Blue Star, 2015)
- No. 25 Guard in the Nation (ESPN, 2015)
- Colorado Class 5A (Second Team, 2016)

#### **SENIOR (2019-20)**

Nicea Eliely (pronounced ny-SEE-ah EE-lylee) has proven herself as one of the Big Ten's best defenders throughout her career.

The 6-1 senior from Colorado Springs, ranked among the top five players in the Big Ten in steals (1.8 spg), and her solid all-around game could place her in elite company in Husker history by the end of the season.

She is the 12th Husker in history to achieve the combined career milestones of 900 points (925), 400 rebounds (448) and 200 assists (249).

Eliely is averaging 8.4 points, 4.1 rebounds, 2.4 assists and 1.1 steals per game.

Eliely produced a career-high-tying 19 points at No. 20 Maryland (Jan. 16). She followed with 11 points, all in the second half, in Nebraska's comeback win over Michigan (Jan. 19). She added 15 points and five boards against Purdue (Jan. 22). Eliely produced her first career double-double with 12 points and a career-high 15 rebounds in a win over Morgan State (Nov. 14). She added her second double-double with 13 points, 10 boards, three assists, two blocks and four steals in a win over SIUE (Nov. 17).

Eliely scored 14 points on 5-of-6 shooting at Michigan State (Dec. 31). She had 12 points in a win over USC (Nov. 29), and 10 in a win at Missouri (Nov. 10). Eliely had a career-high seven assists to go with six points, three steals and two blocks in a win over ORU (Dec. 14). She opened Big Ten play with 12 points and five assists in a win over lowa (Dec. 28).

**JUNIOR (2018-19)** 

Eliely was one of Nebraska's top perimeter defenders as a junior, ranking among the top five

## NICEA ELIE

6-1 Senior Guard/Forward Colorado Springs, Colorado (Rampart)

players in the Big Ten with 1.8 steals per game. Eliely, who joined Kate Cain as the only Huskers to start all 30 games in 2018-19, finished with 54 steals, the highest total by a Husker since All-American Lindsey Moore nabbed 60 (2012-13).

Eliely averaged 7.9 points while shooting career bests of 47.8 percent from the field and 80.7 percent from the free throw line. She added 3.8 rebounds and 2.1 assists per game.

She scored in double figures nine times, including a season-high 18 points at No. 7 Maryland (Feb. 14). She followed with 10 points and four steals in a win over No. 24 Michigan State (Feb. 17).

Eliely opened Big Ten play with 14 points in back-to-back wins over Michigan (Dec. 28) and at Ohio State (Dec. 31). She fueled fourthquarter comebacks in both games combining for 24 points in the final periods.

She added five of her career-high six steals in the fourth quarter in NU's comeback win over No. 23 Minnesota (Jan. 20), helping the Huskers hold the Gophers without a field goal for the final six minutes.

Eliely also had 14 points in a win over Denver (Dec. 15). She had 12 points, five rebounds and five steals at Wisconsin (Jan. 27). She added 12 points at Purdue (Jan. 31).

scored 10 against Drake (Nov. 7) and at No. 24 Miami (Nov. 23). She had a season-high eight rebounds to go along with nine points at Creighton (Dec. 2). She matched the eight rebounds in a win over Kansas (Dec. 5), when she set a career high with four blocks.

#### **SOPHOMORE (2017-18)**

Eliely started NU's final 26 games after missing the first three contests of 2017-18 while recovering from an ankle injury that kept her off the court and out of practice for the month of October and the first  $\dot{p}$ art of November.

#### **ELIELY'S CAREER BESTS**

Category T	otal	Game
Points	19	Maryland (1/16/20)
	19	California (12/4/16)
Rebounds	15	Morgan State (11/14/19)
Assists	7	Oral Roberts (12/14/19)
Steals	6	Minnesota (1/20/19)
Blocks	4	Kansas (12/5/18)
FGA	13	California (12/4/16)
FGM	8	California (12/4/16)
FTA	8	Three Times, most recent
	8	Michigan (12/28/18)
FTM	7	Michigan (12/28/18)
3-PT FGA	8	Illinois (3/1/17)
3-PT FGM	4	Illinois (3/1/17)

In 29 games, Eliely averaged 8.2 points, 4.0 rebounds, 1.7 assists and 1.2 steals. She also had 20 blocked shots on the season.

Eliely was extremely efficient in Big Ten play, shooting 52 percent (52-100) from the field, including 42.3 percent (11-26) from three-point range. One of Nebraska's best defenders, she played a key role in helping Nebraska lead the Big Ten in both field goal percentage defense and three-point field goal percentage defense.

#### FRESHMAN (2016-17)

45 66

Eliely started all 29 games as a true freshman, averaging 7.7 points, 3.7 rebounds, 2.6 assists and a team-leading 1.6 steals per game.

#### **PERSONAL**

Queen Nicea Tyana Eliely was born July 12, 1998, in Colorado Springs. She is the daughter of Actual Allah and Yee Fong. Her father, Actual Allah, played basketball collegiately at Colorado State-Pueblo. Nicea is majoring in business administration at Nebraska. She earned spots on the Tom Osborne Citizenship Team in 2017, 2018 and 2019.

#### 2019-20 GAME-BY-GAME STATISTICS Opponent G-GS Date Min FG-FGA Pct. 3FG-FGA Alabama A&M 1-1 11/6 22 2-7 286 0-1 Alosma A&M 1-2 11/10 24 3-7 429 1-3 Morgan State 3-3 11/14 33 3-6 .500 0-0 |---3-Pts. 3FG-FGA Pct. .000 .333 .000 .000 .750 .857 Off Def Tot Avg. PF-FO 3-4 6-7 3.0 7.0 10 12 5-1 0-0 3 15 7.0 8.7 Morgan State SIUE 10 3 5 4-4 5-5 11/17 6-11 2-6 2-7 5-12 4-7 4-5 .545 .333 .286 .417 .571 .800 .143 .400 .462 .833 .200 .444 .600 .375 .625 .333 .273 .250 .300 .429 .400 .000 .000 .000 .500 .000 1-2 2-2 0-0 0-0 0-1 1-2 4-6 2-2 0-0 .500 4 1.000 1 7.8 2-0 6.8 2-0 6.5 5-2 5.7 1-0 5.6 3-0 5.2 2-0 4.9 2-0 4.8 4-0 4.6 1-0 4.5 3-0 4.4 2-0 4.1 2-0 4.1 4-0 4.1 0-0 4.0 5-1 4.0 1-1 4.1 2-0 9.8 9.0 32 27 28 28 23 22 32 19 29 31 25 31 29 30 33 13 26 28 27 6 2 2 0 3 2 4 0 2 0 2 1 13 6 4 12 8 9 Southern 11/20 .000 .000 .000 .000 11/24 11/29 Creighton vs. USC 8.2 8.7 8.6 8.7 0 4 6 2 0 0 2 2 2 2 4 1 vs. Sacred Heart Duke 11/30 12/4 Ó .000 .667 3 1.000 0 .000 3 .500 1 0 0 8.4 8.2 8.5 8.9 Oral Roberts Manhattan 10-10 12/14 11-11 12/22 1-7 2-5 6-13 5-6 1-5 2-5 4-9 2 1 1 4 2 1 2 0 3 1 0 1 0 6 12 14 12-12 12/28 13-13 12/31 14-14 1/4 15-15 1/9 .000 4-8 .500 2-4 .000 0-0 .500 0-0 1.000 5-5 .600 2-2 1.000 3-3 .000 4-5 .000 1-1 .333 1-2 .000 0-0 .000 0-1 .000 2-2 .000 1-1 at Michigan State .500 0 .000 2 .000 2 1.000 2 1.000 0 8.6 8.3 5 4 9 19 11 Minnesota Wisconsin\* 16-16 1/12 17-17 1/16 18-18 1/19 Rutgers\* at Maryland\* Michigan\* 0 0 2 0 1 0 2 1 8.4 9.0 9.1 9.4 9.3 9.1 9.1 8.8 8.7 6-10 3-8 Purdue\* 19-19 1/22 20-20 1/25 5-8 1-3 3-4 3-11 1-4 3-10 1.000 1 .800 2 15 4 0 4 2 1 4 52533555 0 0 at Wisconsin' 6 7 21-21 1/30 22-22 2/2 23-23 2/6 24-24 2/9 at Minnesota\* Ohio State\* 1 000 1 3 0 2 1 .500 .000 .000 at Iowa\* Indiana\* Penn State\* at Northwestern\* 25-25 2/13 26-26 2/16 3-7 2-5 4 4.1 4.2 0-0 2-0 1.000 1 4 3 8 87 1.000 at Ohio State\* Totals .000 1 4 29 226

NICEA	ELIE	Y ca	reer sto	ıtisti	cs											
Year	G-GS	Min	FG-FGA	Pct.	3P-3PA	Pct.	FT-FTA	Pct.	Off-Def	RebAvg.	PF-D	Α	то	Blk	ST	Pts-Avg.
2016-17	29-29	798	81-186	.435	24-66	.364	37-59	.627	48-59	107-3.7	70-3	74	70	21	46	223-7.7
2017-18	29-26	761	90-192	.469	19-50	.380	40-67	.597	42-73	115-4.0	53-1	49	63	20	36	239-8.2
2018-19	30-30	768	87-182	.478	17-51	.333	46-57	.807	35-80	115-3.8	70-0	62	66	18	54	237-7.9
2019-20	27-27	735	83-193	.430	14-55	.255	46-62	.742	45-66	111-4.1	60-3	64	48	17	29	226-8.4
Career 1	15-112	3,063	341-753	.453	74-222	.333	169-245	.690	170-278	448-3.9	253-7	249	247	76	165	925-8.0



- WBCA "So You Want To Be A Coach" Participant
- Nebraska Scholar-Athlete Honor Roll (Fall 2018, 2019; Spring 2019)
- Tom Osborne Citizenship Team (2019)
- Conference USA Player of the Week (Dec. 26, 2017)
- Conference USA Player of the Week (Jan. 16, 2017)

#### **SENIOR (2019-20)**

Kristian Hudson provides experience and depth at point guard as a graduate student in 2019-20. In her first year at Nebraska last season, Hudson appeared in seven games with one start before undergoing season-ending foot surgery in mid-December. She was granted a medical redshirt. She has scored 1,109 points in 113 career games in her college career.

Hudson opened her fifth collegiate season and second as a Husker with four points, three rebounds and an assist in 10 minutes off the bench in a win over Alabama A&M (Nov. 6).

She matched her season high with four points in a win over Sacred Heart (Nov. 30). She contributed a season-high three assists and a steal in a win over ORU (Dec. 14).

Hudson hit her first three-pointer of the season in the second quarter in NU's win over lowa (Dec. 28). Her shot gave Nebraska a 27-25 lead and sparked a 14-5 Husker surge.

#### **SENIOR (2018-19 - MEDICAL REDSHIRT)**

Hudson joined the Nebraska women's basketball team after earning her bachelor's degree from Florida International in just three years. The psychology major not only excelled in the classroom, she also starred on the court for FIU for three seasons.

Hudson appeared in Nebraska's first seven games of 2018-19, including a start in place of an injured Hannah Whitish in a win over USC Upstate (Nov. 11). Hudson had six points, three rebounds and three assists against the Spartans, after opening her Husker career with seven points and three assists against Drake (Nov. 7).

Hudson averaged 2.4 points, 1.6 rebounds and 1.1 assists through seven games, before

# KRISTIAN HUDSON

5-5 Senior Guard Birmingham, Alabama (Clay-Chalkville/FIU)

undergoing season-ending foot surgery during Finals Week (Dec. 10-14).

#### **JUNIOR (2017-18, FIU)**

Hudson averaged 14.5 points, 4.5 rebounds and 4.7 assists as a junior for the Panthers in 2017-18. She was at her best during the final seven games of her junior season when she averaged 18.3 points, 4.3 rebounds, 6.0 assists and 1.7 steals in 3.7 minutes per game.

As a junior, Hudson produced 21 double-figure scoring efforts in 29 games, including nine 20-plus scoring efforts. She recorded season highs with 27-point efforts against North Dakota State (Dec. 20) and Clemson (Dec. 21).

Her performance against Clemson included a career-high-tying 10 rebounds and 10-for-10 free throw shooting. Hudson also notched a double-double with 11 points and a career-highmatching 10 assists at Howard on Dec. 2, 2017.

#### **SOPHOMORE (2016-17, FIU)**

As a sophomore, Hudson contributed 12.1 points, 4.6 rebounds and 4.3 assists per game, while improving her field goal percentage to .341 and her three-point field goal percentage to .303. She averaged 36.9 minutes per game, including a remarkable 35-point, eight-rebound, 10-assist effort while playing the full 55 minutes in an 88-87 3OT win over UTEP on Jan. 12, 2017.

Her 35-point, 10-assist outburst against Conference USA-rival UTEP was the first of back-to-back double-doubles for Hudson, joining an 11-point, 10-rebound game that included six assists against UTSA on Jan. 14, 2017. Hudson finished with three 20-point scoring efforts as a sophomore among her 19 double-digit efforts.

#### FRESHMAN (2015-16, FIU)

As a freshman, she started 29 straight games. She averaged 9.9 points, 3.5 rebounds and 4.0

#### **HUDSON'S CAREER BESTS**

11000011	-	AILLIN DEGIG
Category To	otal	Game
Points	35	UTEP (1/12/17)
Rebounds	10	Clemson (12/21/17)
	10	UTSA (1/14/17)
Assists	10	Three Times, most recent
	10	Howard (12/2/17)
Steals	8	Florida Atlantic (1/7/17)
Blocks	2	UMass-Lowell (12/4/15)
FGA	26	UTSA (2/14/18)
FGM	11	UTEP (1/12/17)
FTA	13	UTEP (1/12/17)
FTM	12	UTEP (1/12/17)
3-PT FGA	9	North Texas (2/8/18)
	9	North Dakota St. (12/20/17)

assists in 35.1 minutes. She shot 30.5 percent, including 23.6 percent from three-point.

5 Bethune-Cookman (11/13/17)

Hudson scored in double figures 16 times, including the first 20-point game of her career with 20 points and seven rebounds in a loss at Miami (Dec. 22, 2015). She had her first of five career double-doubles with 12 points and 10 assists against Western Kentucky (Jan. 7, 2016).

#### **PERSONAL**

3-PT FGM

Kristian is the daughter of Juanita Chamblin and Carlos Hudson Sr. She has an older brother, Carlos Jr. She was a psychology major at FIU and earned her bachelor's degree in three academic years in the summer of 2018. She is working toward her master's degree in applied science at Nebraska. She is a three-time Nebraska Scholar-Athlete Honor Roll selection. She was a member of the 2019 Tom Osborne Citizenship Team.

## 2019-20 GAME-BY-GAME STATISTICS

	3-Pts.					Rebo	ounds	s												
Opponent	G-GS	Date	Min	FG-FGA	Pct.	3FG-FGA	Pct.	FT-FTA	Pct.	Off	Def	Tot	Ávg	.PF-FO	Α	TO	Blk	Stl	Pts	Avg.
Alabama A&M	1-0	11/6	10	2-3	.667	0-0	.000	0-0	.000	0	3	3	3.0	0-0	1	1	0	0	4	4.0
at Missouri	2-0	11/10	1	0-0	.000	0-0	.000	0-0	.000	0	0	0	1.5	1-0	0	0	0	0	0	2.0
Morgan State	3-0	11/14	6	0-1	.000	0-1	.000	1-2	.500	0	0	0	1.0	1-0	0	2	0	2	1	1.7
SIUE	4-0	11/17	11	1-5	.200	0-4	.000	0-0	.000	0	1	1	1.0	0-0	0	0	0	0	2	1.8
Southern	5-0	11/20	16	1-4	.250	0-1	.000	0-0	.000	0	2	2	1.2	0-0	1	0	0	0	2	1.8
Creighton		11/24	Did N	lot Play																
vs. USC	6-0	11/29	1	0-0	.000	0-0	.000	0-0	.000	0	0	0	1.0	0-0	0	0	0	0	0	1.5
vs. Sacred Heart	7-0	11/30	9	1-2	.500	0-0	.000	2-2	1.000	1	1	2	1.1	2-0	0	0	0	1	4	1.9
Duke		12/4	Did N	lot Play																
Oral Roberts	8-0	12/14	8	0-1	.000	0-0	.000	0-0	.000	0	0	0	1.0	0-0	3	0	0	1	0	1.6
Manhattan	9-0	12/22	8	0-1	.000	0-0	.000	0-0	.000	1	1	2	1.1	0-0	1	0	0	0	0	1.4
lowa*	10-0	12/28	2	1-1	1.000	1-1	1.000	0-0	.000	0	0	0	1.0	0-0	0	0	0	0	3	1.6
at Michigan State*		12/31	Did N	lot Play																
Minnesota*		1/4	Did N	lot Play																
Wisconsin*	11-0	1/9	5	0-0	.000	0-0	.000	0-0	.000	0	0	0	0.9	0-0	1	0	0	0	0	1.5
at Rutgers*		1/12	Did N	lot Play																
at Maryland*	12-0	1/16	3	0-1	.000	0-0	.000	0-0	.000	0	0	0	0.8	0-0	0	1	0	0	0	1.3
Michigan*		1/19		lot Play																
Purdue*		1/22		lot Play																
at Wisconsin*		1/25		lot Play																
at Minnesota*	13-0	1/30	2	0-0	.000	0-0	.000	0-0	.000	0	0	0	8.0	0-0	0	1	0	0	0	1.2
Ohio State*		2/2		lot Play																
at lowa*	14-0	2/6	2	0-0	.000	0-0	.000	0-0	.000	0	0	0	0.7	0-0	1	0	0	1	0	1.1
Indiana*	15-0	2/9	2	0-0	.000	0-0	.000	0-0	.000	1	0	1	0.7	0-0	0	0	0	0	0	1.1
Penn State*	16-0	2/13	1	0-0	.000	0-0	.000	0-0	.000	0	1	1	0.8	0-0	0	0	0	0	0	1.0
at Northwestern*		2/16	Did N	lot Play																
at Ohio State*	17-0	2/19	2	0-0	.000	0-0	.000	0-0	.000	0	1	1	0.8	0-0	0	1	0	0	0	0.9
Totals	17-0		90	6-19	.316	1-7	.143	3-4	.750	3	10	13	0.8	4-0	8	6	0	5	16	0.9

#### **KRISTIAN HUDSON career statistics**

Year	G-GS	Min	FG-FGA	Pct.	3P-3PA	Pct.	FT-FTA	Pct.	Off-Def	RebAvg.	PF-D	Α	TO	Blk	ST	Pts-Avg.
2015-16	31-29	1,088	109-357	.305	26-110	.236	62-79	.785	19-90	109-3.5	85-4	124	141	4	29	306-9.9
2016-17	29-29	1,069	119-349	.341	23-76	.303	89-119	.748	14-119	133-4.6	63-1	124	133	5	48	350-12.1
2017-18	29-29	1,063	146-413	.354	51-150	.340	77-94	.819	12-118	130-4.5	64-0	135	116	2	30	420-14.5
2018-19	7-1	101	6-26	.231	2-7	.286	3-7	.429	3-8	11-1.6	6-0	8	10	0	3	17-2.4
2019-20	17-0	90	6-19	.316	1-7	.143	3-4	.750	3-10	13-0.8	4-0	8	6	0	5	16-0.9
Career	113-88	3,409	386-1164	.332	103-351	.293	234-303	.772	51-345	396-3.5	222-5	399	406	11	115	1109-9.8



- Miami Thanksgiving Classic All-Tournament (2018)
- Nebraska Lifter of the Year (2019)
- Nebraska Scholar-Athlete Honor Roll Fall (2018, 2019)
- Tom Osborne Citizenship Team (2019)
- No. 55 Player in the Nation (Blue Star, 2018)
- No. 66 Player in the Nation (Prospects Nation, 2018)
- No. 68 Player in the Nation (ESPN, 2018)
- No. 9 Forward in the Nation (ESPN, 2018)
- Iowa Class 2A Player of the Year (IBCA, 2017)
- Captain of Iowa 2A All-Tournament Team (2017)
- First-Team Iowa Class 2A All-State (Coaches, 2016, 2017, 2018)

#### **SOPHOMORE (2019-20)**

Ashtyn Veerbeek (pronounced VER-beek) is making a greater impact on Nebraska's lineup as a sophomore in 2019-20. The 6-2 forward from Sioux Center, Iowa, is averaging 7.3 points, 4.5 rebounds and 1.0 assist per game.

She has scored in double figures nine times, including a season-high 14 points on a perfect shooting night in a win over Duke (Dec. 4). She set a career best with four threes while matching her season high with 14 points at Rutgers (Jan. 12). Veerbeek had 13 points against Purdue (Jan. 22) and 11 on 3-of-5 three-point shooting in a win at Wisconsin (Jan. 25). She had a 12-point effort in a win over Penn State (Feb. 13).

She opened the season by making her first career start in a win over Alabama A&M (Nov. 6). She scored NU's first points of the season on a three and finished with 10 points and six boards.

Veerbeek had 13 points and six rebounds in a win over Morgan State (Nov. 14), before putting up 10 points, six rebounds and a career-hightying two steals in a win over SIUE (Nov. 17).

She added 12 points and eight rebounds while going 2-for-2 from three-point range in a win over Southern (Nov. 20). She had a season-high 10 rebounds in a win over USC (Nov. 29).

Veerbeek had nine points, five rebounds and three assists in a win at Missouri (Nov. 10). She had seven points, seven rebounds and a careerhigh four assists in a win over ORU (Dec. 14). She sprained an ankle in the second half against ORU and did not play against Manhattan (Dec. 22).

ASHTYN VEERBEEK career statistics

# **ASHTYN VEERBEEK**

6-2 Sophomore Forward Sioux Center, Iowa (Western Christian)

#### FRESHMAN (2018-19)

Veerbeek was a valuable contributor off the bench for the Huskers throughout her freshman season. She averaged 6.9 points while ranking second among the Huskers with 5.5 rebounds and 0.9 blocks per game. She came off the bench in all 30 contests.

Veerbeek scored in double figures seven times on the year, including a career-high 19 points to go along with eight rebounds in 22 minutes in a win at Illinois (Jan. 17).

She produced 14 points four times, including a double-double with 14 rebounds in a win over San Jose State (Dec. 8). She added 14 points and nine rebounds in 22 minutes in a win at Purdue (Jan. 31). She also had 14 points in a win over Denver (Dec. 15) and at Arkansas (Dec. 18).

Veerbeek had 13 points and nine rebounds in a win over Radford (Nov. 25) to earn a spot on the Miami Thanksgiving Classic All-Tournament Team. She contributed 10 points and six rebounds against No. 12 Iowa (Feb. 25).

Veerbeek finished the season with a trio of double-figure rebound games including 11 boards, seven points and a career-high three blocks in a win over Kansas (Dec. 5). She also had 10 rebounds to go along with eight points in a road win at Penn State (March 2).

#### **BEFORE NEBRASKA**

Veerbeek, who was a two-time first-team lowa Class 2A all-stater in 2017 and 2018, comes to Nebraska from the same high school that produced Husker volleyball All-American and U.S. Olympian Nancy Metcalf Meendering.

Veerbeek put the finishing touches on an outstanding high school career by being named first-team all-state in both basketball and volleyball for the second straight year. On the basketball court, Veerbeek broke the Western Christian single-season scoring record for the second straight year with 619 points, after scoring 592 points as a junior.

#### VEERBEEK'S CAREER BESTS

tal	l Game								
19	Illinois (1/17/19)								
14	San Jose State (12/8/18)								
4	Oral Roberts (12/14/19)								
2	Three Times, most recent								
2	Purdue (1/22/20)								
3	Three Times, most recent								
3	Northwestern (1/24/19)								
13	San Jose State (12/8/18)								
7	Purdue (1/31/19)								
9	Illinois (1/17/19)								
8	Denver (12/15/18)								
7	Rutgers (1/12/20)								
4	Rutgers (1/12/20)								
	19 14 4 2 3 3 13 7 9 8 7								

Her point total as a senior ranked third among all players in the state of Iowa, while her 346 rebounds led the state. She added 86 blocks to rank eighth across all classes in Iowa.

Veerbeek averaged 25.8 points and 14.4 rebounds as a senior. She finished her career with 1,871 points, 1,041 rebounds, 227 blocks, 203 assists and 99 steals. After earning Class 2A all-state honors as a senior, she was named one of the 50 greatest lowa high school girls players of all time by the Des Moines Register.

#### **PERSONAL**

The daughter of Ron and Tammi Veerbeek, Ashtyn was born on Feb. 15, 2000. She has two younger brothers, Trey and Chase. She is majoring in marketing and earned a spot on the Nebraska Scholar-Athlete Honor Roll in the fall of 2018 and 2019. She was also a member of the 2019 Tom Osborne Citizenship Team.

Ashtyn's mother, Tammi, is the head volleyball coach at Western Christian, a powerhouse that has advanced to 18 consecutive state semifinal appearances. Tammi has coached Western Christian to 11 state volleyball titles - matching the lowa high school state tournament record.

#### 2019-20 GAME-BY-GAME STATISTICS |--3-Pts.--| 3FG-FGA Pct. |---Total---| FG-FGA Pct |--Rebounds--| Off Def Tot Avg. PF-FO A Stl Pts Avg. 0 10 10.0 1 9 9.5 Opponent Alabama A&M at Missouri G-GS Date FT-FTA Pct Min FG-FC 16 2-4 29 2-4 21 5-10 26 3-7 21 4-6 19 4-9 20 2-4 15 1-3 22 5-5 21 3-8 Did Not Play 24 2-6 6.0 5.5 5.7 5.8 .714 .714 1-2 0-2 0-1 2-4 2-2 0-2 0-1 0-0 3-3 0-2 10 9 13 10 12 9 5 4 14 7 4-0 5.8 2-0 6.2 0-0 6.2 2-0 6.7 2 6.5 .500 .500 .429 .667 .444 .500 .333 1.000 4-0 Õ .000 5-7 .000 3-4 .500 2-2 1.000 2-3 .000 1-1 .000 1-2 .000 2-2 1.000 1-1 10.7 10.5 10.8 Morgan State SIUE 11/14 0 4 5 6 5 8 4 4 4 6 6 8 1 2 0 0 0 1 Southern 5-5 .667 2 1.000 1 11/20 10.8 10.5 9.7 9.0 2-0 3-0 2-0 1-0 Creighton vs. USC 6-6 7-7 11/24 11/29 6 10 0 2 0 0 1 .500 vs. Sacred Heart 11/30 1.000 6.5 5 5 7 0 12/4 6.3 6.4 Duke 1.000 1 Oral Roberts Manhattan 10-10 12/14 375 12/22 njury .333 .333 .500 .500 .625 .429 .000 .444 .500 .333 .000 .000 11-11 12/2 12-12 12/3 13-13 1/4 14-14 1/9 12/28 12/31 8.9 8.7 8.4 Iowa\* at Michigan State\* 24 21 23 21 33 22 22 23 21 19 18 17 13 21 26 2-6 3-9 2-4 3-6 5-8 3-7 0-2 4-9 3-6 1-3 0-5 0-5 0-2 4-8 4-7 0-0 0-2 1-2 1-3 4-7 1-2 0-1 0-3 3-5 0-0 0-1 1-4 1-1 .000 .000 .500 .333 .571 .500 .000 .000 .000 1-2 0-0 0-0 0-0 1-2 0-0 5-6 2-2 0-0 0-0 3-4 0-0 .500 .000 .000 .000 .000 .500 .000 .833 1.000 6.0 5.8 5.5 5.4 5.4 5.2 5.1 4.9 4.9 0 5 6 5 7 14 132551224 2-0 2-0 1-0 4-0 5-1 2-0 0-0 2-0 3-0 1-0 3-0 0-0 5-2 0 0 0 Minnesota\* Wisconsin\* 0 0 0 0 1 0 3 2 2 0 1 0 8.3 15-15 1/12 16-16 1/16 17-17 1/19 at Rutgers\* at Maryland\* 8 0 13 11 Michigan\* Purdue\* 0 1 0 0 2 0 8.1 8.4 8.5 8.2 7.9 7.5 7.2 7.4 7.5 18-18 1/22 19-19 1/25 at Wisconsin<sup>3</sup> at Minnesota\* 20-20 1/30 21-21 2/2 .000 1 1.000 1 4.9 4.9 4.8 4.7 4.7 4.6 2 2 0 0 12 9 2 4 2 3 2 2 000200 2 3 0 0 0 0 1 0 2 0 0 0 Ohio State\* 22-22 2/6 23-23 2/9 .000 .000 .750 at lowa\* 4 3 4 2 2 0 2 0 Indiana\* Penn State\* at Northwestern\* 24-24 2/13 25-25 2/16 .250 1.000 at Ohio State\* 26-26 2/19 17 550 2-7 67-154 0-3 20-57 3 4.5 118 4.5 .435 16 191 27 26 33 26-26

#### Year G-GS Min FG-FGA Pct. 3P-3PA Pct. FT-FTA Pct. Off-Def Reb.-Avg. PF-D Α TO Blk ST Pts-Avg. 2018-19 30-0 501 74-180 .411 11-39 .282 47-60 .783 41-123 164-5.5 86-3 18 42 27 9 206-6.9 2019-20 26-26 550 67-154 .435 20-57 351 37-49 .755 27-91 118-4.5 56-2 33 191-7.3 26 11 16 56-26 1,051 141-334 .422 31-96 397-7.1 .323 84-109 .771 68-214 282-5.0 142-5 75 38 25 Career 44



- Big Ten Distinguished Scholar (2018, 2019)
- Academic All-Big Ten (2018, 2019)
- Nebraska Scholar-Athlete Honor Roll (Fall 2016, 2017, 2019; Spring 2017, 2018, 2019)
- Sam Foltz Hero 27 Leadership Award (2019)
- Tom Osborne Citizenship Team (2017, 2018, 2019)
- No. 51 Wing in the Nation (ESPN, 2015)
- Kansas Player of the Year (USA Today HS Sports, 2016)
- Kansas Class 4A Player of the Year (2016)
  First-Team Kansas Class 4A All-State (KBCA, 2016)
- Ark Valley-Chisholm Trail League MVP (2016)

#### **SENIOR (2019-20)**

A strong, hard-working post player who has given Nebraska consistent depth throughout her career, Grace Mitchell is providing leadership on and off the court as a senior.

The 6-2 forward from Wellington, Kan., has played in 104 career games and is a two-time Big Ten Distinguished Scholar. The two-time academic All-Big Ten choice also earned a prestigious Sam Foltz Hero 27 Leadership Award as one of Nebraska's most committed studentathletes to community involvement.

Mitchell produced season highs of nine points, five rebounds, one assist and one steal in a win over Southern (Nov. 20). She also knocked down a career-high two threes against the

Mitchell added five points, including a threepointer in a win over Morgan State (Nov. 14). She added five points and four rebounds while matching her season high with 14 minutes in a win over Manhattan (Dec. 22). She contributed four points and three rebounds in 10 minutes in a win at Missouri (Nov. 10). Mitchell started the overtime and scored NU's first points of the extra period in a 90-85 win in Columbia.

She opened the season by playing 14 minutes off the bench in Nebraska's win over Alabama A&M (Nov. 6). She started NU's exhibition win over Rogers State (Nov. 2).

Mitchell did not play in Nebraska's win over ORU (Dec. 14) because of a shoulder injury.

# **GRACE MITCHELL**

6-2 Senior Forward Wellington, Kansas (Wellington)

#### **JUNIOR (2018-19)**

Mitchell appeared in 26 games as a junior in 2018-19, while continuing to give Nebraska an explosive, powerful athlete in the paint.

Mitchell had a strong effort off the bench against USC Upstate when she scored six points and grabbed a career-high-matching six

She averaged 1.0 points and 1.0 boards per contest. She missed Nebraska's first two Big Ten games against Michigan and at Ohio State with a nagging foot injury, but returned off the bench at No. 19 lowa.

#### **SOPHOMORE (2017-18)**

Mitchell was a regular contributor off the bench for the Huskers in 2017-18. The 6-2 forward appeared in 29 games with two starts while averaging 2.0 points and 1.7 rebounds.

Mitchell produced the best effort of her career with 10 points in a win over UMKC (Nov. 14). She added nine points and five rebounds in 16 minutes off the bench in a win at San Jose State (Dec. 17).

She had four points and a career-high six rebounds to help the Huskers notch a win over Arkansas (Nov. 16). She added the first start of her career in place of an injured Maddie Simon against Creighton (Nov. 19). Mitchell managed seven points and five rebounds in 20 minutes against the Jays.

Mitchell made her second start in place of Simon in a win over Coastal Carolina (Nov. 24).

She continued to contribute in Big Ten play with four points in a win at Illinois (Jan. 10), four more against No. 23 Michigan (Jan. 13) and four points in just five minutes in a win over Purdue (Jan. 24). Mitchell's four points against the Boilermakers came on back-to-back baskets to close the first quarter to give Nebraska a 12-11 lead at the end of the period.

Mitchell had four points and four rebounds in a win over Arkansas Pine Bluff (Dec. 2).

#### MITCHELL'S CAREER BESTS

Category T	otal	Game									
Points	10	UMKC (11/14/17)									
Rebounds	6	USC Upstate (11/11/18)									
	6	Arkansas (11/16/17)									
Assists	2	Michigan State (1/7/17)									
Steals	2	Three Times, most recent									
	2	Kansas (12/5/18)									
Blocks	1	Nine Times, most recent									
	1	lowa (2/6/20)									
FGA	10	San Jose State (12/17/17)									
FGM	4	UMKC (11/14/17)									
FTA	5	San Jose State (12/17/17)									
FTM	3	San Jose State (12/17/17)									
3-PT FGA	3	Southern (11/20/19)									
3-PT FGM	2	Southern (11/20/19)									

She closed her season by pulling down one rebound in six minutes of action off the bench against Arizona State (March 17) in the 2018 NCAA Tournament in Austin, Texas.

#### FRESHMAN (2016-17)

Mitchell averaged 1.8 points and 1.7 rebounds in 10.7 minutes per game. Mitchell hit 41.2 percent (21-51) of her shots from the field, including 40 percent (4-10) of her threes.

#### PERSONAL

The daughter of Jud Mitchell and Cathy Mitchell, Grace was born April 2, 1998, in Wichita, Kan. Grace has two older sisters, Sarah Jeanne (27), and Elizabeth (24). Grace is a nutrition and health sciences major.

She is a two-time Big Ten Distinguished Scholar and academic All-Big Ten selection (2018, 2019). She is also a six-time Nebraska Scholar-Athlete Honor Roll choice. A 2019 Sam Foltz Hero 27 Leadership Award winner, she is a three-time member of the Tom Osborne Citizenship Team.

#### 2019-20 GAME-BY-GAME STATISTICS ---Total---I G-FGA Pct. -2 .000 **FT-FTA Pct.** 0-0 .000 Off Def Tot Avg. PF-FO A Blk Stl Pts Avg. Opponent Alabama A&M 2.0 1-0 1.3 0-0 1.3 1-0 2.0 2-0 1.8 1-0 1.7 1-0 2-3 2-3 0-2 at Missouri 11/10 10 10 2.0 4 5 0 9 0 .667 .000 .600 .000 Morgan State SIUE 3-0 1.000 11/14 1-1 0-0 2-3 0-1 0-2 3.0 0-2 0-0 1-4 0-0 0-0 .000 .000 .250 .000 .000 2.3 3.6 3.0 2.6 4-0 11/17 8 .000 Õ Southern 3-5 0-3 0-3 .667 .000 .000 0 0 0 5-0 4 0 0 11/20 6-0 7-0 11/24 11/29 Ó Creighton vs. USC 8 11 vs. Sacred Heart 11/30 12 0-0 0-1 .000 0-0 0-0 .000 2-2 0-0 1.000 0 .000 0 2-0 2-0 0 0 Duke Oral Roberts Did Not Play 12/14 .500 .000 .000 Manhattan 2-4 0-0 12/22 14 1.000 0-0 1-0 1-0 0 0 0 000 0-0 0-0 .000 0-0 .000 0-0 1.6 1.5 2.3 lowa\* 12/28 .000 0 0 at Michigan State\* 12-0 .000 Ó 0 0-0 Ó Did Not Play Minnesota<sup>3</sup> 1/4 5 0-0 Did Not Play Wisconsin\* 13-0 .000 0-0 .000 0-0 .000 0 0 0 1.4 0-0 0 0 0 0 0 1.9 1/12 at Rutgers<sup>3</sup> 2 0-0 Did Not Play Michigan\* 14-0 .000 0-0 .000 0-0 .000 1 0 1 1.4 0-0 0 1 0 0 0 1.8 Purdue<sup>3</sup> at Wisconsin\* 15-0 1/25 0-0 .000 0-0 .000 0-0 000 0 0 0 1.3 1-0 0 0 Ω 1.7 Ddd Not Play 1/30 at Minnesota Did Not Play 7 0-0 Ohio State\* at Iowa\* 2/2 Injury .000 .000 17-0 18-0 19-0 2/9 2/13 2/16 .000.000.000. 0-0 0-0 0-0 .000 .000 .000. 0 0 0 0 0 0 0 0 0 0 0 1.5 1.4 1.3 Indiana\* 0-1 0-0 0 0 0 0 0-0 0 Penn State\* 0-1 Ò at Northwestern<sup>3</sup> at Ohio State\* 144 9-29 Totals 20-0 .310 4-11 .364 3-9 13 20 1.0 14-0 2 5 25

#### **GRACE MITCHELL career statistics** Pct. FT-FTA Off-Def Reb.-Avg. Pts-Avg. G-GS Min FG-FGA 3P-3PA Pct. Pct. PF-D Α TO Blk ST Year 22-28 7 2016-17 29-0 311 21-51 .412 4-10 .400 5-8 .625 50-1.7 33-0 23 2 7 51-1.8 29-2 .385 7-18 .389 50-1.7 25-1 7 2017-18 247 25-65 1-10 .100 28-22 7 18 2 58-2.0 151 .000 .357 11-15 26-1.0 9 3 5 2018-19 26-0 10-24 417 0-35-14 26-0 3 25-1.03-9 333 20-1.0 2019-20 20-0 144 9-29 310 4-11 364 7-13 14-0 25 - 1.3Career 104-2 853 65-169 .385 9-34 .265 20-49 .408 68-78 146-1.4 98-1 19 56 24 159-1.5



- Lisa Leslie Award Watch List (2018-19, 2019-20)
- Big Ten All-Defensive Team (2018)
- Big Ten All-Freshman Team (2018)
- Big Ten Weekly Honor Roll (Jan. 6, 2020)
- Four-Time Big Ten Freshman of the Week
- (Nov. 13, Dec. 4, Dec. 11, Dec. 26, 2017) Nebraska Career Block Record (274, present)
- Nebraska Season Block Record (100, 2018)
- Nebraska Junior Block Record (95, 2020)
- Nebraska Sophomore Block Record (79, 2019) Nebraska Game Block Record (11 vs. FAU, Dec. 19, 2017)
- First Points-Rebounds-Blocks Triple-Double
- in School History vs. FAU, Dec. 19, 2017 (22 points, 14 rebounds, 11 blocks)
- Big Ten Distinguished Scholar (2019)
- Academic All-Big Ten (2019)
- Nebraska Scholar-Athlete Honor Roll (Fall 2017, 2018, 2019; Spring 2018, 2019)
- Tom Osborne Citizenship Team (2018, 2019) • No. 82 Player in the Nation (ESPN, 2016)
- No. 10 Post in the Nation (ESPN, 2016)

#### **JUNIOR (2019-20)**

The greatest shot-blocker in Nebraska history, Kate Cain owns a school record 274 career blocks. The 6-5 center from Middletown, N.Y., leads the Big Ten and ranks third in the NCAA with 3.5 blocks per game, while adding 9.6 points and a team-best 7.7 rebounds.

She owns five double-doubles this season, including season highs of 19 points and 15 rebounds to go with six blocks in a win over No. 24 Minnesota (Jan. 4). It followed 10 points and 14 rebounds at Michigan State (Dec. 31), after she opened Big Ten play with 16 points and 12 rebounds in the win over lowa (Dec. 28). She added 14 points, 13 rebounds and eight blocks against Ohio State (Feb. 2), before going for 12 points, 12 boards, seven blocks and a careerhigh four steals at No. 19 Northwestern (Feb. 16). She owns 12 career double-doubles.

Cain had 15 points, eight rebounds and four blocks against ORU (Dec. 14), and added 13 points and eight boards vs. Manhattan (Dec. 22).

Cain had 18 points, seven rebounds and three blocks vs. Creighton (Nov. 24). She added 13 points, nine boards and two blocks at Ohio State (Feb. 19). In NU's win over Duke (Dec. 4),

## KATE CAIN

6-5 Junior Center Middletown, New York (Pine Bush)

she had 12 points, five rebounds, five blocks and two steals.

She opened the South Point Shootout with 10 points, five rebounds and her 200th career block in a win over USC (Nov. 29). She had eight blocks along with 10 points and seven boards in NU's win over Alabama A&M (Nov. 6).

#### **SOPHOMORE (2018-19)**

Cain set the Husker sophomore record with 79 blocks, while ranking second in the Big Ten and 13th nationally with 2.6 blocks per game.

Cain, who joined Nicea Eliely as the only Huskers to start all 30 games, averaged 7.5 points and 5.9 rebounds.

She had 16 points and a season-high 17 rebounds in a win over San Jose State (Dec. 8). She added 16 points against USC Upstate (Nov. 11) and notched a double-double with 10 points, 10 boards and four blocks at Washington State (Nov. 16). She had a season-high seven blocks in a win over No. 24 Michigan State (Feb. 17).

#### FRESHMAN (2017-18)

Cain earned spots on the Big Ten All-Defensive and Big Ten All-Freshman teams by averaging 9.9 points and team bests of 7.0 rebounds and 3.1 blocks in 2017-18. She led the Big Ten and ranked among the top eight players nationally with a school-record 100 blocks on the season to help the Huskers lead the Big Ten in both field goal percentage defense and three-point field goal percentage defense.

She started NU's last 31 games while playing in all 32 contests in 2017-18. The four-time Big Ten Freshman of the Week produced 22 points, 14 rebounds and a school-record 11 blocks for the first points-rebounds-blocks triple-double in Husker history against Florida Atlantic (Dec. 19).

Cain had six games with five or more blocks. She had five double-doubles, including 14 points and 20 rebounds in a win over Penn State (Feb. 22). Her 20 rebounds tied for sixth-best

#### **CAIN'S CAREER BESTS**

otal	Game
22	Florida Atlantic (12/19/17)
20	Penn State (2/22/18)
3	Seven Times, most recent
3	Morgan State (11/14/19)
4	Northwestern (2/16/20)
11	Florida Atlantic (12/19/17)
16	Florida Atlantic (12/19/17)
10	Florida Atlantic (12/19/17)
8	Maryland (2/14/19)
5	Morgan State (11/14/19)
5	Maryland (2/14/19)
1	Sacred Heart (11/30/19)
0	None
	22 20 3 3 4 11 16 10 8 5

in Husker history, helping NU post a plus-29 rebound margin against Penn State - the largest against a conference foe in Husker history.

Cain had double-doubles against Drake (19 pts., 14 reb.), Arkansas Pine-Bluff (16 pts., 11 reb.) and Arkansas (12 pts., 10 reb.).

#### **PERSONAL**

The daughter of Tim and Alison Cain, Katherine (Kate) was born May 18, 1999. Kate's father graduated as the all-time leading scorer (1,872 points) at Manhattan College. He was two-time honorable-mention Ăll-American by The Sporting News. Kate's mother, Alison (Martinsky), had 1,071 points, 734 rebounds and 268 blocks at Fairfield.

Kate's older brother, John, is a 6-10 left-handed pitcher in the LA Angels organization. He signed a free agent contract in June of 2019 and played with the Burlington Bees and AZL Angels during the summer.

Kate also has a younger brother, Chris.

Kate, a management major, was a Big Ten Distinguished Scholar and an academic All-Big Ten selection in 2019.

#### | Component | G-GS | Date | Min | FG-FGA | Pct. | SFG-FGA | Normal | Minnesota\* | M |--Rebounds--| Off Def Tot Avg. PF-Pct. 1.000 .000 .833 .000 .000 0 2 6.0 8.3 7.8 7.0 6.5 6.0 5.8 5.8 5.7 5.9 5.8 6.0 6.2 7.7 7.7 7.7 7.7 7.6 7.4 7.4 7.4 7.4 7.7 7.7 .000 8.8 9.0 8.9 9.2 9.8 10.1 0 18 10 5 7 5 8 12 14 15 7 .000 .000 .000 1.000 .500 8 12 15 13 3 2 0 .500 1 .667 3 .000 3 .500 4 .000 0 .000 0 .000 1 1.000 0 .000 0 16 10 19 10.6 10.5 11.1 10.8 10.1 9.5 9.4 9.2 9.3 9.0 9.2 9.3 9.5 9 11 11 7 7 7 2 0 0 0 3 1 0 0 3 0 0 6 0 0 8 4 11 8 6 2 9 0 6 2 5 4 11 1.000 2 1.000 2 6 13 7 4 8 12 6 8 5 5 6 7 4 14 12 12 6 0 3 2 1 1.000 2 1.000 1 .000 0 .000 0 6 4 8 11 0 0 1 at Ohio State\* Totals <u>5-6</u> 115-214

KAIE	CAIN	care	er statis	TICS												
Year	G-GS	Min	FG-FGA	Pct.	3P-3PA	Pct.	FT-FTA	Pct.	Off-Def	RebAvg.	PF-D	Α	TO	Blk	ST	Pts-Avg.
2017-18	32-31	831	146-258	.566	0-0	.000	24-56	.429	58-165	223-7.0	95-3	33	40	100	19	316-9.9
2018-19	30-30	687	105-200	.525	0-0	.000	16-27	.593	43-135	178-5.9	82-3	35	40	79	15	226-7.5
2019-20	27-27	741	115-214	.537	0-1	.000	28-39	.718	41-166	207-7.7	64-0	18	40	95	18	<u> 258-9.6</u>
Career	89-88	2,259	366-672	.545	0-1	.000	68-122	.557	142-466	608-6.8	241-6	86	120	274	52	800-9.0



- Big Ten Weekly Honor Roll (Dec. 23, 2019)
- Big Ten Weekly Honor Roll (Feb. 11, 2019)
- Big Ten Freshman of the Week (Jan. 7, 2019)
- Nebraska Scholar-Athlete Honor Roll (Fall 2018)
- Tom Osborne Citizenship Team (2019)
- No. 21 Forward in the Nation (ESPN, 2017)
- IBCA Supreme 15 Underclass All-State (2017)
- Indiana Class 4A All-State (2nd Team, 2016)

#### **SOPHOMORE (2019-20)**

Leigha Brown (pronounced LEE-uh) is the most productive Sixth Player in the Big Ten, averaging 13.6 points, 3.4 rebounds and 2.0 assists off the bench as a sophomore.

The 6-1 wing from Auburn, Ind., has been Nebraska's most consistent offensive threat in 2019-20. She has produced double figures 20 times, including five 20-point games.

Brown erupted for a season-high 25 points and tied a career high with four threes in a win over Manhattan (Dec. 22). She pitched in five rebounds and four assists against the Jaspers.

She had 24 points and five rebounds in a 90-85 OT win at Missouri (Nov. 10). She scored 18 after halftime, including four in OT to help NU seal their first road win over an SEC school since the 2013 NCAA Tournament.

Brown led NU with 20 points, including eight in the fourth quarter, to help rally the Huskers from a 10-point deficit to a road win at Wisconsin (Jan. 25). She added 20 points at Iowa (Feb. 6), and 20 more in a win over Penn State (Feb. 13). Brown had 19 at No. 20 Maryland (Jan. 16). She had 16 points and a career-high-tying five assists in a win over Morgan State (Nov. 14). She had 16 more in a win over Southern (Nov. 20) before getting 16 in a win over USC (Nov. 29).

Brown had 15 points in wins over Wisconsin (Jan. 9) and ORU (Dec. 14), and 15 more at Minnesota (Jan. 30).

#### FRESHMAN (2018-19)

Brown worked her way into Nebraska's lineup for the final six games of her freshman season.

An explosive scorer, Brown put up Nebraska's top scoring night of the year with 30 points in 25 minutes off the bench in a win over Purdue (Feb. 10) to earn a spot on the Big Ten Weekly

## **LEIGHA BROWN**

6-1 Sophomore Guard/Forward Auburn, Indiana (DeKalb)

**32** 

Honor Roll. She started NU's next six games, with the first starts coming in place of an ill Taylor Kissinger against No. 7 Maryland (Feb. 14) and No. 24 Michigan State (Feb. 17).

For the season, Brown averaged 9.6 points, 2.6 rebounds and 1.5 assists, including 10.2 points, 3.0 rebounds and 1.6 assists in Big Ten play. She had 11 double-digit scoring efforts, including eight in Big Ten play.

In her 30-point performance against Purdue, she scored 22 in the second half. She set career highs with four threes and 10 free throws made while tying a career high with two steals. She tied a career best with four threes in a win over No. 24 Michigan State. She finished with 14 points.

Brown added 20 points while matching a career best with two steals at No. 19 lowa (Jan. 3). She was named the Big Ten Freshman of the Week (Jan. 7), for her performance against lowa and a 19-point effort to go along with four rebounds, three assists and a steal in a Big Ten road win at Ohio State (Dec. 31).

Brown opened Big Ten play with 11 points and five rebounds in a win over Michigan (Dec. 28). She had 18 points and a career-high six rebounds against Rutgers (Jan. 13), before adding 10 points in a win at Illinois (Jan. 17).

In her first six Big Ten games, Brown averaged 13.7 points and 3.5 rebounds in 20.2 minutes. She had 18 points on 8-of-11 shooting in a win over San Jose State (Dec. 8). She added 17 points and career highs of five assists and two steals in a win over Denver (Dec. 15). She scored 13 points in a win over Radford (Nov. 25).

#### **BEFORE NEBRASKA**

Brown averaged 28.0 points, 11.5 rebounds, 5.0 assists, 1.7 steals and 1.4 blocks as a senior at DeKalb High School in 2017-18. She averaged 22.9 points, 10.8 rebounds, 2.9 assists and 1.2 blocks for Coach Brett Eltzroth on her way to 2017 IBCA Supreme 15 Underclass All-

#### **BROWN'S CAREER BESTS**

Category To	otal	Game
Points	30	Purdue (2/10/19)
Rebounds	7	Alabama A&M (11/6/19)
Assists	5	Morgan State (11/14/19)
	5	Denver (12/15/18)
Steals	2	Five Times, most recent
	2	Duke (12/4/19)
Blocks	2	Indiana (2/9/20)
FGA	17	Wisconsin (1/25/20)
FGM	9	Manhattan (12/22/19)
FTA	12	Purdue (2/10/19)
	12	Ohio State (12/31/18)
FTM	10	Purdue (2/10/19)
3-PT FGA	6	SIUE (11/17/19)
	6	Purdue (2/10/19)
3-PT FGM	4	Three Times, most recent
	4	Manhattan (12/22/19)

State honors as a junior. She earned second-team Class 4A all-state honors after averaging 17.9 points, 8.4 rebounds and 3.3 assists as a sophomore in 2015-16.

Brown closed her high school career with 1,798 points, 810 rebounds, 325 assists, 161 steals and 86 blocked shots. In the first game of her senior season, Brown had a triple-double (34 points, 20 rebounds 10 assists). Her second game, she erupted for a career-high 53 points to go along with 24 rebounds in a win over Lakeland High School (Nov. 3, 2018).

#### **PERSONAL**

The daughter of Jenese Brown and Nate Brown, Leigha was born July 14, 2000 in Auburn, Ind. She has a younger sister, Jayla. Leigha is a management major and earned a spot on the Nebraska Scholar-Athlete Honor Roll in the fall of 2018. She was also a member of the 2019 Tom Osborne Citizenship Team.

I--Rebounds--I

#### 2019-20 GAME-BY-GAME STATISTICS

Opponent	G-GS	Date	Min	FG-FGA	Pct.	3FG-FGA	Pct.	FT-FTA	Pct.	Off	Def	Tot	Ávg	.PF-FO	Α	TO	Blk	Stl	Pts	Avg.
Alabama A&M	1-0	11/6	18	3-8	.375	0-3	.000	4-7	.571	1	6	7	7.0	2-0	1	2	0	0	10	10.0
at Missouri	2-0	11/10	33	7-15	.467	2-4	.500	8-10	.800	2	3	5	6.0	3-0	1	2	0	0	24	17.0
Morgan State	3-0	11/14	30	5-11	.455	0-4	.000	6-6	1.000	1	2	3	5.0	0-0	5	0	0	2	16	16.7
SIUE	4-0	11/17	24	4-11	.364	2-6	.333	2-2	1.000	1	1	2	4.3	1-0	1	0	0	0	12	15.5
Southern	5-0	11/20	23	7-12	.583	1-3	.333	1-2	.500	2	2	4	4.2	3-0	3	0	0	0	16	15.6
Creighton	6-0	11/24	24	5-10	.500	1-2	.500	3-4	.750	2	2	4	4.2	4-0	0	0	0	0	14	15.3
vs. USC	7-0	11/29	24	7-11	.636	0-0	.000	2-4	.500	1	0	1	3.7	2-0	2	1	0	1	16	15.4
vs. Sacred Heart	8-0	11/30	13	1-7	.143	0-1	.000	4-4	1.000	0	0	0	3.3	2-0	1	0	1	1	6	14.3
Duke	9-0	12/4	27	1-9	.111	0-1	.000	6-7	.857	2	3	5	3.4	2-0	3	1	0	2	8	13.6
Oral Roberts	10-0	12/14	23	4-10	.400	0-1	.000	7-7	1.000	2	0	2	3.3	1-0	1	1	0	0	15	13.7
Manhattan	11-0	12/22	26	9-15	.600	4-7	.571	3-4	.750	3	2	5	3.5	0-0	4	2	0	0	25	14.7
lowa*	12-0	12/28	25	3-7	.429	1-4	.250	3-6	.500	2	4	6	3.7	2-0	2	3	0	1	10	14.3
at Michigan State*	13-0	12/31	27	3-11	.273	0-2	.000	4-6	.667	2	1	3	3.6	3-0	3	0	0	1	10	14.0
Minnesota*	14-0	1/4	25	4-14	.286	0-1	.000	0-0	.000	2	3	5	3.7	1-0	0	3	0	0	8	13.6
Wisconsin*	15-0	1/9	28	6-10	.600	2-3	.667	1-1	1.000	1	2	3	3.7	0-0	0	4	0	1	15	13.7
at Rutgers*	16-0	1/12	21	2-5	.400	1-1	1.000	4-4	1.000		2	2	3.6	4-0	2	1	0	0	9	13.4
at Maryland*	17-0	1/16	24	6-9	.667	2-2	1.000		.833	0	2	2	3.5	1-0	0	3	0	0	19	13.7
Michigan*	18-0	1/19	27	1-8	.125	0-3	.000	8-10	.800	0	3	3	3.4	1-0	2	3	0	0	10	13.5
Purdue*	19-0	1/22	29	3-6	.500	0-1	.000	4-7	.571	0	2	2	3.4	2-0	3	1	0	1	10	13.3
at Wisconsin*	20-0	1/25	31	5-17	.294	1-3	.333	9-10	.900	0	4	4	3.4	0-0	1	0	0	0	20	13.7
at Minnesota*	21-0	1/30	27	6-16	.375	0-2	.000	3-3	1.000	0	4	4	3.4	2-0	2	2	0	2	15	13.7
Ohio State*	22-0	2/2	28	3-11	.273	0-2	.000	3-6	.500	1	4	5	3.5	3-0	3	2	0	0	9	13.5
at lowa*	23-0	2/6	34	7-14	.500	2-5	.400	4-7	.571	1	2	3	3.5	2-0	2	1	0	0	20	13.8
Indiana*	24-0	2/9	26	2-12	.167	1-4	.250	2-2	1.000	0	4	4	3.5	4-0	4	2	2	1	7	13.5
Penn State*	25-0	2/13	26	7-12	.583	2-3	.667	4-4	1.000	1	5	6	3.6	2-0	3	2	0	1	20	13.8
at Northwestern*	26-0	2/16	28	5-8	.625	0-3	.000	4-6	.667	0	0	0	3.5	1-0	2	2	0	0	14	13.8
at Ohio State*	27-0	2/19	21	4-12	.333	1-4	.250	0-0	.000	0	3	3	3.4	0-0	3	4	0	0	9	13.6
Totals	27-0		692	120-291	.412	23-75	.307	104-13	5.770	27	66	93	3.4	48-0	54	42	3	14	367	13.6

### **LEIGHA BROWN career statistics**

Year	G-GS	Min	FG-FGA	Pct.	3P-3PA	Pct.	FT-FTA	Pct.	Off-Def I	RebAvg.	PF-D	Α	TO	Blk	ST	Pts-Avg.
2018-19	30-6	568	94-223	.422	32-89	.360	69-94	.734	24-55	79-2.6	48-1	45	30	3	23	289-9.6
2019-20	27-0	692	120-291	.412	23-75	.307	104-135	.770	27-66	93-3.4	48-0	54	42	3	14	367-13.6
Career	57-6	1,260	214-514	.416	55-164	.335	173-229	.755	51-121	172-3.0	96-1	99	72	6	37	656-11.5



- Big 3FG Pct. Leader (.456, 2019)
- Academic All-Big Ten (2019)
- Nebraska Scholar-Athlete Honor Roll (Fall 2017, 2018, 2019; Spring 2018, 2019)
- Tom Osborne Citizenship Team (2018, 2019)
- No. 26 Player in the Nation (Prospects Nation, 2016)
- No. 38 Player in the Nation (ESPN, 2016)
- No. 44 Player in the Nation (Blue Star, 2016)
- All-Nebraska (First Team, USA Today, 2016)
- Nebraska Super-State
  - (Second Team, Lincoln Journal Star, 2016) (Third Team, Lincoln Journal Star, 2015)
- Nebraska Class C-1 (First Team, 2015, 2016, 2017)

#### **JUNIOR (2019-20)**

One of the nation's most accurate longrange shooters, Taylor Kissinger battled a pair of early season injuries before being forced out for the season prior to Nebraska's game with Oral Roberts (Dec. 14). Kissinger, who battled a hip injury throughout preseason and non-conference play, underwent season-ending hip surgery on Jan. 3.

Kissinger had four points and pulled down a team-high eight rebounds off the bench in Nebraska's season-opening win over Alabama A&M (Nov. 6), then entered the concussion protocol after a collision in practice (Nov. 8). She missed Nebraska's next four games. Priot osuccumbing to the hip injury, Kissinger tied a career high with six three-pointers to finish with a team-high 19 points in a win over Duke (Dec. 4). She also tied a career high with four assists.

She scored 11 points in a win over over Sacred Heart (Nov. 30), after putting up eight points in a win over USC (Nov. 29). Kissinger returned to action against Creighton (Nov. 24), but had just one full practice leading up to the game.

Kissinger ranked No. 4 nationally and led the Big Ten with her .456 three-point percentage as a sophomore.

The 6-1 shooter from Minden, Neb., made 24 starts while enjoying her healthiest season since early in her high school career.

# TAYLOR KISSINGER

6-1 Junior Guard/Forward Minden, Nebraska (Minden)

#### **SOPHOMORE (2018-19)**

Kissinger led the Big Ten by tying the Nebraska season three-point field goal percentage record (.456, 62-136). Her 62 threes were the fifth-best total by a sophomore in Husker history.

She averaged 8.9 points, 3.2 rebounds and 1.2 assists. She stared NU's first 24 games, before missing starts at No. 7 Maryland (Feb. 14) and No. 24 Michigan State (Feb. 17) while recovering from illness.

She came off the bench the final six games, producing double figures in three of those six games, including a 15-point effort on 5-of-10 three-point shooting in the Big Ten Tournament against Purdue (March 7). Her five threes were the third-best total by a Husker in Big Ten Tournament history.

She closed the regular season with 14 points on 4-of-5 three-point shooting in a road win at Penn State (March 2).

Kissinger had a record-setting effort against USC Upstate (Nov. 11) when she went a perfect 6-for-6 from three-point range on her way to a season-high 22 points.

She had 18 points in a win over Denver (Dec. 15), after getting 17 vs. San Jose State (Dec. 8).

Kissinger posted her second career doubledouble with 11 points and a career-high 11 rebounds in a win over KU (Dec. 5).

She notched 12 double-figure efforts on the year, including 15 points at Wisconsin (Jan. 27), 12 at Michigan (Feb. 7).

#### FRESHMAN (2017-18)

Kissinger averaged 10.0 points, 4.1 rebounds and 1.4 assists in 25 games with seven starts. She shot 40.8 percent from the field, including 36.2 percent from three-point range, while knocking down 71.7 percent of her free throws. She joined Kate Cain (9.9 ppg) as the first pair of Husker freshmen to both average 9.9 points per game since Debra Powell and Crystal Coleman in 1981-82.

Kissinger made an instant impact, averaging a team-best 14.0 points per game through NU's first seven contests before suffering a knee injury

#### **KISSINGER'S CAREER BESTS**

Category To	otal	Game
Points	25	Arkansas (11/16/17)
Rebounds	11	Kansas (12/5/18)
Assists	4	Duke (12/4/19)
	4	Arkansas (11/16/17)
Steals	3	Ohio State (12/31/18)
	3	Buffalo (11/23/17)
Blocks	2	Three Times, most recent
	2	Minnesota (1/20/19)
FGA	15	Arkansas (11/16/17)
FGM	9	Arkansas (11/16/17)
FTA	6	Michigan State (2/17/19)
	6	lowa (1/16/18)
FTM	6	Michigan State (2/17/19)
3-PT FGA	14	Buffalo (11/23/17)
3-PT FGM	6	Duke (12/4/19)
	6	USC Upstate (11/11/18)

late in a one-point loss to Clemson (Nov. 30). She missed six consecutive games for the Huskers to close non-conference play.

Kissinger produced 12 double-figure scoring efforts in 25 contests, including a career-high 25 points in a win over Arkansas (Nov. 16).

#### **PERSONAL**

The daughter of Brian and Amy Kissinger, Taylor was born March 10, 1999. Her parents were both collegiate student-athletes, with Brian playing basketball and Amy playing volleyball at NCAA Division II Nebraska-Kearney. Kissinger's older twin sisters were both Division I guards. Brooke completed her playing career at Creighton in 2018-19, after spending her first two seasons at Illinois. Jamie completed her eligibility at San Diego in 2017-18. Taylor's brother Derek played college basketball at NAIA Hastings College.

A mathematics education major, Taylor is a five-time member of the Nebraska Scholar-Athlete Honor Roll. She also earned spots on the Tom Osborne Citizenship Team in 2018 and 2019.

#### 2019-20 GAME-BY-GAME STATISTICS

				Tot	:al	3-Pt	s			-		ound	s							
Opponent	G-GS	Date	Min	FG-FG/	A Pct.	3FG-FG	\ Pct.	FT-FTA	Pct.	Off	De	f Tot	Ávg	.PF-F0	ОΑ	TO	Blk	Stl	Pts	Avg.
Alabama A&M	1-0	11/6	20	1-5	.200	0-2	.000	2-4	.500	4	4	8	8.0	1-0	1	1	0	0	4	4.0
at Missouri		11/10		Not Play -																
Morgan State		11/14	Did I	Not Play -	Injury															
SIUE		11/17	Did I	Not Play -	Injury															
Southern		11/20	Did I	Not Play -	Injury															
Creighton	2-0	11/24	13	0-4	.000	0-4	.000	0-0	.000	0	0	0	4.0	1-0	0	1	0	0	0	2.0
vs. USC	3-0	11/29	19	3-9	.333	2-8	.250	0-0	.000	1	3	4	4.0	1-0	0	1	0	2	8	4.0
vs. Sacred Heart	4-0	11/30	19	4-6	.667	2-4	.500	1-2	.500	0	2	2	3.5	1-0	1	0	0	1	11	5.8
Duke	5-0	12/4	25	6-9	.667	6-9	.667	1-2	.500	0	0	0	2.8	1-0	4	0	0	0	19	8.4
Oral Roberts		12/14	Did I	Not Play -	Hip Injur	ry (Out for S	Season)													
Totals	5-0		96	14-33	.424	10-27	.370	4-8	.500	5	9	14	2.8	5-0	6	3	0	3	42	8.4

#### **TAYLOR KISSINGER career statistics**

Year	G-GS	Min	FG-FGA	Pct.	3P-3PA	Pct.	FT-FTA	Pct.	Off-Def I	RebAvg.	PF-D	Α	TO	Blk	ST	Pts-Avg.
2017-18	25-7	532	84-206	.408	50-138	.362	33-46	.717	37-66	103-4.1	36-0	36	41	13	11	251-10.0
2018-19	30-24	695	87-203	.429	62-136	.456	30-34	.882	34-63	97-3.2	59-0	36	37	4	22	266-8.9
2019-20	5-0	96	14-33	.424	10-27	.370	4-8	.500	5-9	14-2.8	5-0	6	3	0	3	42-8.4
Career	60-31	1.323	185-442	.419	122-301	.405	67-88	.761	76-138	214-3.6	100-0	78	81	17	36	559-9.3



- Australian U19 National Team (2019)
- Australian U18 National Team (2018)
- Australian U17 National Team (2017)
- Australian U17 3-on-3 Team (2018)
- Nebraska Scholar-Athlete Honor Roll (Fall 2019)

#### FRESHMAN (2019-20)

Isabelle Bourne has made immediate contributions as a freshman. The 6-2 forward from Canberra, Australia, is averaging 5.9 points and 4.5 rebounds through 27 games.

Bourne produced career highs with 13 points, three blocks and two steals while playing a career-high 27 minutes against Ohio State (Feb. 2). She notched her first career double-digit scoring game with 11 points and a career-high eight rebounds in NU's win over Wisconsin (Jan. 9). She added her third double-digit game with 11 points and four rebounds in just 15 minutes in a win over Penn State (Feb. 13).

Bourne had nine points and a career-high matching eight boards at Rutgers (Jan. 12).

Bourne opened Big Ten play with eight points and seven rebounds to go with a career-high two three-pointers in a win over lowa (Dec. 28).

She also played a strong role inside with six points, seven rebounds and two blocks in a win over Duke (Dec. 4). She added six points and seven more rebounds vs. Manhattan (Dec. 22).

Bourne had eight points, six rebounds and two assists in a win over USC (Nov. 29). She added eight points, five boards and two blocks in a win at Wisconsin (Jan. 25).

Bourne also had eight points, six rebounds and a block in a win over Morgan State (Nov. 14). She added seven points on 2-of-3 shooting including her first career three-pointer, while adding three boards vs. Creighton (Nov. 24).

She had five points and three rebounds in a win over Michigan (Jan. 19). Bourne added four points and five rebounds in a win over SIUE (Nov. 17), before getting four points, four boards, two assists and two steals against Southern (Nov. 20).

Bourne has extensive international experience and is coming off an impressive summer with the Australian U19 National Team. Bourne (who also

## ISABELLE BOURNE

6-2 Freshman Forward Canberra, Australia (Institute of Sport)

likes to be called "Issie" - sounds like IZZY) was a major factor in Australia's silver medal at the FIBA U19 World Cup, averaging 8.4 points, 5.1 rebounds and 1.1 assists in 23.1 minutes per game over seven contests for the Gems.

Australia went 5-2 at the World Cup with both losses to the USA U19 team, including an overtime setback in the gold medal game.

#### **BEFORE NEBRASKA**

One of the most talented young players in Australia, Bourne joined the Huskers in August of 2019 after helping the Gems to a silver medal at 2019 FIBA Under-19 World Cup in Bangkok, Thailand, July 20-28.

The Australian U19 National Team entered the tournament ranked No. 7 in the world, but came up just short of the gold medal, falling 74-70 in overtime to the United States.

In 2017, Bourne led Australia's U17 team to gold at the Oceania Championship in Guam by averaging 19 points, 9.8 rebounds and 2.6 assists to claim a spot on the all-tournament team. She was also the MVP of the 2017 FIBA Under-18 Asia Cup 3-on-3 tournament in Mongolia, leading her team to another gold medal. Bourne was also named to the Gems squad for the 2018 FIBA Under-18 Asian Championships.

Bourne trained at the Australian Institute of Sport and Basketball Australia's Centre of Excellence under Coach Kristen Veal. She was also a developmental player in the University of Canberra Capitals program.

#### **PERSONAL**

Her older sister, Callie, is a sophomore guard at Idaho State, and her oldest sister, Emma, also

#### **BOURNE'S CAREER BESTS**

Category Total Game Ohio State (2/2/20) **Points** 13 Rebounds Rutgers (1/12/20) Wisconsin (1/9/20) Four Times, most recent Assists Michigan State (12/31/19) Three Times, most recent Steals Ohio State (2/2/20) Three Times, most recent Blocks 3 Indiana (2/2/20) Ohio State (2/2/20) **FGA** Wisconsin (1/9/20) **FGM** FTA Ohio State (2/2/20) Ohio State (2/2/20) FTM 3-PT FGA Three Times, most recent Ohio State (2/2/20) 3-PT FGM 2 lowa (12/28/19)

plays in the Canberra Capitals Academy. Callie, a 5-9 guard, leads Idaho State in scoring (12.6 ppg) and rebounding (6.9 rpg) to go along with 1.9 assists and 1.4 steals through 24 games this season. She had a career-high 26 points in a win at Weber State (Jan. 16). Last season, she averaged 4.1 points and 3.6 rebounds.

Isabelle's 'father, Trent, played Australian Football, while her mother, Ann, was a basketball player.

Bourne has not declared a major but she did earn a spot on the Nebraska Scholar-Athlete Honor Roll in the fall of 2019.

Bourne chose Nebraska over Marquette, Arizona State and Utah.

|--Rebounds--|

#### 2019-20 GAME-BY-GAME STATISTICS

Opponent	G-GS	Date	Min	FG-FGA	Pct.	3FG-FGA	Pct.	FT-FTA	Pct.	Off	Def	Tot	Avg	.PF-FO	Α	TO	Blk	Stl	Pts /	Avg.
Alabama A&M	1-0	11/6	15	1-2	.500	0-0	.000	0-0	.000	1	3	4	4.0	1-0	0	2	1	0	2	2.0
at Missouri	2-0	11/10	13	0-4	.000	0-1	.000	1-2	.500	1	1	2	3.0	1-0	0	1	1	0	1	1.5
Morgan State	3-0	11/14	14	3-6	.500	0-0	.000	2-2	1.000	2	4	6	4.0	1-0	0	1	1	0	8	3.7
SIUE	4-0	11/17	13	1-2	.500	0-1	.000	2-4	.500	4	1	5	4.3	5-1	0	3	0	0	4	3.8
Southern	5-0	11/20	13	1-3	.333	0-1	.000	2-2	1.000		2	4	4.2	0-0	2	1	0	2	4	3.8
Creighton	6-0	11/24	11	2-3	.667	1-1	1.000	2-2	1.000	0	3	3	4.0	2-0	0	0	0	0	7	4.3
vs. USC	7-0	11/29	17	4-8	.500	0-0	.000	0-0	.000	2	4	6	4.3	0-0	2	0	0	1	8	4.9
vs. Sacred Heart	8-0	11/30	12	2-5	.400	0-2	.000	0-0	.000	4	1	5	4.4	2-0	2	1	0	0	4	4.8
Duke	9-0	12/4	20	2-6	.333	0-3	.000	2-3	.667	4	3	7	4.7	3-0	0	1	2	0	6	4.9
Oral Roberts	10-0	12/14	13	1-2	.500	0-0	.000	0-0	.000	2	1	3	4.5	1-0	0	0	1	0	2	4.6
Manhattan	11-0	12/22	18	2-3	.667	0-0	.000	2-2	1.000	2	5	7	4.7	0-0	0	3	0	0	6	4.7
lowa*	12-0	12/28	16	3-5	.600	2-3	.667	0-0	.000	1	6	7	4.9	4-0	1	2	1	0	8	5.0
at Michigan State*	13-0	12/31	16	0-2	.000	0-2	.000	0-0	.000	0	3	3	4.8	5-1	2	4	0	1	0	4.6
Minnesota*	14-0	1/4	10	0-2	.000	0-1	.000	1-2	.500	1	2	3	4.6	2-0	0	1	0	0	1	4.4
Wisconsin*	15-0	1/9	24	5-10	.500	1-2	.500	0-0	.000	2	6	8	4.9	2-0	1	1	2	1	11	4.8
at Rutgers*	16-0	1/12	19	4-11	.364	0-2	.000	1-2	.500	3	5	8	5.1	3-0	0	1	1	1	9	5.1
at Maryland*	17-0	1/16	18	3-7	.429	0-2	.000	2-2	1.000	1	3	4	5.0	4-0	0	3	0	0	8	5.2
Michigan*	18-0	1/19	16	1-4	.250	0-1	.000	3-4	.750	2	1	3	4.9	4-0	0	1	0	0	5	5.2
Purdue*	19-0	1/22	21	3-7	.429	0-2	.000	1-1	1.000	2	2	4	4.8	2-0	0	4	0	1	/	5.3
at Wisconsin*	20-0	1/25	18	3-5	.600	1-2	.500	1-2	.500	1	4	5	4.9	2-0	0	2	2	0	8	5.5
at Minnesota*	21-0	1/30	18	4-7	.571	0-0	.000	0-0	.000	1	3	4	4.8	1-0	1	1	3	2	8	5.6
Ohio State*	22-0	2/2	27	4-14	.286	1-3	.333	4-5	.800	1	3	4	4.8	1-0	0	2	3	2	13	5.9
at lowa*	23-0	2/6	16	2-4	.500	1-2	.500	0-2	.000	1	1	2	4.7	4-0	1	2	0	0	5	5.9
Indiana*	24-0	2/9	25	3-6	.500	0-2	.000	1-2	.500	1	6	/	4.8	3-0	0	3	3	1	/_	5.9
Penn State*	25-0	2/13	15	5-9	.556	1-2	.500	0-0	.000	1	3	4	4.7	2-0	0	0	1	1	11	6.1
at Northwestern*	26-0	2/16	13	1-6	.167	0-2	.000	1-2	.500	0	0	0	4.5	2-0	0	2	0	0	3	6.0
at Ohio State*	27-0	2/19	17	1-5	.200	0-1	.000	2-2	1.000	2	2	4	4.5	3-0	1_	2	2	U	4	5.9
Totals	27-0		449	61-148	.412	8-38	.211	30-43	.698	44	78	122	4.5	60-2	13	44	24	13	160	5.9

#### **ISABELLE BOURNE** career statistics

Year	G-GS	Min	FG-FGA	Pct.	3P-3PA	Pct.	FT-FTA	Pct.	Off-Def	RebAvg.	PF-D	Α	TO	Blk	ST	Pts-Avg.
2019-20	27-0	449	61-148	.412	8-38	.211	30-43	.698	44-78	122-4.5	60-2	13	44	24	13	160-5.9
Career	27-0	449	61-148	412	8-38	211	30-43	698	44-78	122-4 5	60-2	13	44	24	13	160-5 9



- Nebraska Scholar-Athlete Honor Roll (Fall 2018)
- Tom Osborne Citizenship Team (2019)
- No. 132 Player in the Nation (Prospects Nation, 2018)
- No. 14 Wing in the Nation (ESPN)
- USA Basketball Team Tryout (2016)

#### **SOPHOMORE (2019-20)**

Kayla Mershon (pronounced MER-shawn) played her way into Nebraska's starting lineup during the second half of her freshman season.

The 6-3 forward from Chanhassen, Minn., provides a steady and consistent presence inside at both ends of the court, while also supplying versatility to the Huskers.

As a sophomore, Mershon is averaging 1.4 points and 2.6 rebounds. She made her first start of the season in place of an injured Ashtyn Veerbeek in Nebraska's win over Manhattan (Dec. 22). She had four points, four rebounds, two assists and a steal against the Jaspers.

Mershon opened the season with four points, five rebounds and a block in 15 solid minutes off the bench in a win over Alabama A&M (Nov. 6). She added four rebounds and a block in a win at Missouri (Nov. 10), before getting two points, four rebounds and another block in a win over Morgan State (Nov. 14).

She matched her season high with four points in a win over Sacred Heart (Nov. 30), before getting four more points in a win over Oral Roberts (Dec. 14). Mershon notched a season-high six rebounds against Creighton (Nov. 24) and added five boards in a win over No. 24 Minnesota (Jan. 4).

#### FRESHMAN (2018-19)

Mershon earned her way into the starting lineup for the final 14 games of the season, after coming off the bench in her first 16 games as a true freshman.

A solid defender and good facilitator who rarely turns the ball over, Mershon averaged 3.2 points and 3.0 rebounds on the season.

Over the final seven games, Mershon averaged 4.4 points, 4.0 rebounds, 1.3 assists and 1.1 steals, including a career-high-tying

# **KAYLA MERSHON**

6-3 Sophomore Forward Chanhassen, Minnesota (Minnetonka)

eight points in a win at Penn State (March 2). She added four rebounds, an assist, a block and two steals against the Lady Lions.

Mershon established her career high with eight points, while adding four boards off the bench against No. 9 Maryland (Jan. 8). She added seven points, three rebounds, two assists and a steal the next time out against Rutgers (Jan. 13), before making her first career start in a win at Illinois (Jan. 17). She scored five points against the Illini, including NU's final points at the free throw line.

Mershon grabbed a career-high seven rebounds off the bench in a win over Kansas (Dec. 5), before matching that total with seven boards against Northwestern (Jan. 24).

She established a career best with three assists in Nebraska's Big Ten-opening win over Michigan (Dec. 28), before matching that mark with three assists against No. 12 Iowa (Feb. 25).

She notched two steals on seven occasions, including at Arkansas (Dec. 18) when she also blocked a career-high two shots.

Mershon played a career-high 30 minutes in a win over Purdue (Feb. 10).

In Big Ten play, Mershon hit 36.4 percent of her threes (8-22) and 75 percent (18-24) of her free throws, while averaging 3.6 points and 3.5 rebounds per game.

#### **BEFORE NEBRASKA**

A six-time high school basketball letterwinner, Mershon was a four-time first-team All-Lake Conference for Coach Leah Dasovich. Mershon averaged 12 points and 10 rebounds as a junior in 2016-17. She helped Minnetonka to its first state title in 2016.

She capped her high school career by averaging 12.7 points, 9.1 rebounds, 1.8 assists, 1.2 steals and 1.5 blocks as a senior.

She was ranked the No. 132 overall player in the country by Prospects Nation and was rated as the No. 14 wing nationally by ESPN.

#### **MERSHON'S CAREER BESTS**

Category To	tal	Game
Points	8	Penn State (3/2/19)
	8	Maryland (1/8/19)
Rebounds	9	Ohio State (2/19/20)
Assists	3	lowa (2/25/19)
	3	Michigan (12/28/18)
Steals	2	Eight Times, most recent
	2	Ohio State (2/19/20)
Blocks	2	Penn State (2/13/20)
	2	Arkansas (12/18/18)
FGA	6	Purdue (3/7/19)
FGM	3	Penn State (3/2/19)
FTA	6	Arkansas (12/18/18)
FTM	4	Northwestern (2/21/19)
	4	Arkansas (12/18/18)
3-PT FGA	3	Maryland (2/14/19)
3-PT FGM	1	10 Times, most recent
	1	Purdue (1/22/20)

Mershon also has played club basketball at the highest level for Coach Gerard Coury and the North Tartan program, which won the Minnesota State AAU title seven years in a row. Mershon played for North Tartan alongside current Husker Sam Haibv.

She was also invited to Nike All-American National Elite Camp in 2014, and advanced to the second round of tryouts for USA Basketball in 2016. She also competed internationally with North Tartan in Europe against national teams from France and the Netherlands.

#### **PERSONAL**

The daughter of Rick and Leslie Mershon, Kayla was born May 30, 1999, in Royal Oak, Mich. She has two sisters, Lauren and Ally. Kayla is majoring in marketing and earned a spot on the Nebraska Scholar-Athlete Honor Roll in the fall of 2018. She was also a member of the 2019 Tom Osborne Citizenship Team.

#### 2019-20 GAME-BY-GAME STATISTICS

				Tota	al	3-Pts					Reb	ound	s							
Opponent	G-GS	Date	Min	FG-FGA		3FG-FGA	Pct.	FT-FTA	Pct.	Off	Def	f Tot	Ävg	.PF-FO	Α	TO	Blk	Stl	Pts	Avg.
Alabama A&M	1-0	11/6	14	1-2	.500	0-0	.000	2-2	1.000	2	3	5	5.0	0-0	0	1	1	0	4	4.0
at Missouri	2-0	11/10	17	0-4.	.000	0-2	.000	0-0	.000	3	1	4	4.5	5-1	0	0	1	0	0	2.0
Morgan State	3-0	11/14	13	0-0	.000	0-0	.000	2-2	1.000	3	1	4	4.3	1-0	0	0	1	0	2	2.0
SIUE	4-0	11/17	12	0-1	.000	0-0	.000	0-0	.000	2	0	2	3.8	0-0	2	1	0	1	0	1.5
Southern	5-0	11/20	15	1-4	.250	0-1	.000	0-0	.000	0	1	1	3.2	1-0	0	0	0	1	2	1.6
Creighton	6-0	11/24	13	0-2	.000	0-0	.000	1-2	.500	5	1	6	3.7	1-0	1	0	1	0	1	1.5
vs. USC	7-0	11/29	4	0-0	.000	0-0	.000	1-2	.500	0	0	0	3.1	0-0	0	1	0	0	1	1.4
vs. Sacred Heart	8-0	11/30	15	1-2	.500	0-1	.000	2-5	.400	0	1	1	2.9	2-0	0	2	0	1	4	1.8
Duke	9-0	12/4	5	0-0	.000	0-0	.000	0-0	.000	1	0	1	2.7	0-0	1	1	0	0	0	1.6
Oral Roberts	10-0	12/14	16	2-4	.500	0-1	.000	0-0	.000	0	2	2	2.6	1-0	0	1	0	1	4	1.8
Manhattan	11-1	12/22	25	2-2	1.000	0-0	.000	0-2	.000	1	3	4	2.7	1-0	2	0	0	1	4	2.0
lowa*	12-1	12/28	5	0-0	.000	0-0	.000	0-0	.000	0	1	1	2.6	0-0	0	0	0	0	0	1.8
at Michigan State*	13-1	12/31	14	1-2	.500	0-1	.000	1-2	.500	1	0	1	2.5	1-0	0	1	0	0	3	1.9
Minnesota*	14-1	1/4	9	0-2	.000	0-0	.000	0-0	.000	2	3	5	2.6	3-0	1	0	0	0	0	1.8
Wisconsin*	15-1	1/9	9	1-1	1.000	0-0	.000	0-0	.000	1	1	2	2.6	2-0	1	1	0	0	2	1.8
at Rutgers*	16-1	1/12	2	0-0	.000	0-0	.000	0-0	.000	0	0	0	2.4	0-0	0	0	0	0	0	1.7
at Maryland*	17-1	1/16	4	0-0	.000	0-0	.000	0-0	.000	0	0	0	2.3	0-0	1	0	0	0	0	1.6
Michigan*	18-1	1/19	9	0-0	.000	0-0	.000	0-0	.000	0	1	1	2.2	1-0	0	0	0	0	0	1.5
Purdue*	19-1	1/22	11	1-2	.500	1-1	1.000	0-0	.000	1	1	2	2.2	0-0	1	0	0	0	3	1.6
at Wisconsin*	20-1	1/25	1	0-0	.000	0-0	.000	0-0	.000	0	0	0	2.1	2-0	0	1	0	0	0	1.5
at Minnesota*	21-1	1/30	7	1-2	.500	0-0	.000	0-0	.000	0	4	4	2.2	2-0	0	1	0	0	2	1.5
Ohio State*	22-1	2/2	10	0-0	.000	0-0	.000	0-0	.000	1	1	2	2.2	1-0	0	0	0	0	0	1.5
at lowa*	23-1	2/6	15	1-3	.333	0-0	.000	0-1	.000	2	1	3	2.2	0-0	2	0	0	0	2	1.5
Indiana*	24-1	2/9	13	1-2	.500	0-0	.000	0-0	.000	3	1	4	2.3	0-0	1	0	0	0	2	1.5
Penn State*	25-1	2/13	13	0-5	.000	0-1	.000	0-0	.000	4	1	5	2.4	0-0	0	0	2	1	0	1.4
at Northwestern*	26-1	2/16	4	0-1	.000	0-0	.000	0-0	.000	1	1	2	2.4	0-0	0	0	0	0	0	1.4
at Ohio State*	27-1	2/19	13	1-4	.250	0-1	.000	0-0	.000	2	7	9	2.6	2-0	1_	0	0	2	2	1.4
Totals	27-1		289	14-45	.311	1-9	.111	9-18	.500	35	36	71	2.6	26-1	14	11	6	8	38	1.4

## **KAYLA MERSHON career statistics**

Year	G-GS	Min	FG-FGA	Pct.	3P-3PA	Pct.	FT-FTA	Pct.	Off-Def I	RebAvg.	PF-D	Α	TO	Blk	ST	Pts-Avg.
2018-19	30-14	523	31-85	.365	9-29	.310	26-41	.634	29-61	90-3.0	41-0	27	12	11	21	97-3.2
2019-20	27-1	289	14-45	.311	1-9	.111	9-18	.500	35-36	71-2.6	26-1	14	11	6	8	38-1.4
Career	57-15	812	45-130	.346	10-38	.263	35-59	.593	64-97	161-2.8	66-1	41	23	17	29	135-2.4



## 2019-20 Nebraska Women's Basketball Combined Team Statistics All games

Page 1/1 **as of Feb 20, 2020** 

**Game Records** 

Record	Overall	Home	Away	Neutral
ALL GAMES	16-11	12-4	2-7	2-0
CONFERENCE	6-10	5-3	1-7	0-0
NON-CONFERENCE	10-1	7-1	1-0	2-0

#### **Team Box Score**

NI.	Diaman				Total	l	3-Poi	nt	F-Thr	ow		Reb	ounds									
NO.	Player	GP-GS	MIN	AVG	FG-FGA	FG%	3FG-FGA	3FG%	FT-FTA	FT%	OFF	DEF	TOT	AVG	PF	DQ	Α	то	BLK	STL	PTS	AVG
32	BROWN, Leigha	27-0	692:24	25.6	120-291	.412	23-75	.307	104-135	.770	27	66	93	3.4	48	0	54	42	3	14	367	13.6
4	HAIBY, Sam	27-27	696:32	25.8	98-238	.412	28-77	.364	58-75	.773	25	83	108	4.0	42	0	89	64	7	39	282	10.4
31	CAIN, Kate	27-27	741:04	27.4	115-214	.537	0-1	.000	28-39	.718	41	166	207	7.7	64	0	18	40	95	18	258	9.6
3	WHITISH, Hannah	27-27	790:23	29.3	77-199	.387	58-152	.382	27-35	.771	4	82	86	3.2	32	1	95	56	3	26	239	8.9
33	KISSINGER, Taylor	5-0	96:40	19.3	14-33	.424	10-27	.370	4-8	.500	5	9	14	2.8	5	0	6	3	0	3	42	8.4
5	ELIELY, Nicea	27-27	734:37	27.2	83-193	.430	14-55	.255	46-62	.742	45	66	111	4.1	60	3	64	48	17	29	226	8.4
13	VEERBEEK, Ashtyn	26-26	549:32	21.1	67-154	.435	20-57	.351	37-49	.755	27	91	118	4.5	56	2	26	33	11	16	191	7.3
34	BOURNE, Isabelle	27-0	449:12	16.6	61-148	.412	8-38	.211	30-43	.698	44	78	122	4.5	60	2	13	44	24	13	160	5.9
2	BRADY, Trinity	17-0	149:34	8.8	9-36	.250	5-21	.238	5-8	.625	5	13	18	1.1	8	0	4	6	1	3	28	1.6
44	MERSHON, Kayla	27-1	289:48	10.7	14-45	.311	1-9	.111	9-18	.500	35	36	71	2.6	26	1	14	11	6	9	38	1.4
14	MITCHELL, Grace	20-0	144:39	7.2	9-29	.310	4-11	.364	3-9	.333	7	13	20	1.0	14	0	2	6	2	5	25	1.3
11	HUDSON, Kristian	17-0	89:49	5.3	6-19	.316	1-7	.143	3-4	.750	3	10	13	0.8	4	0	8	6	0	5	16	0.9
1	HELMS, Makenzie	10-0	48:35	4.9	3-8	.375	0-2	.000	2-2	1.000	0	5	5	0.5	7	0	7	6	0	1	8	0.8
Tea	am										48	59	107					21				
Tot	tal	27	5473		676-1607	.421	172-532	.323	356-487	.731	316	777	1093	40.5	426	9	400	386	169	181	1880	69.6
Op	ponents	27	5475		639-1742	.367	172-555	.310	295-420	.702	376	673	1049	38.9	458	8	345	348	83	204	1745	64.6

#### **Team Statistics**

	NEBR	OPP
Scoring	1880	1745
Points per game	69.6	64.6
Scoring margin	+5.0	-
Field goals-att	676-1607	639-1742
Field goal pct	.421	.367
3 point fg-att	172-532	172-555
3-point FG pct	.323	.310
3-pt FG made per game	6.4	6.4
Free throws-att	356-487	295-420
Free throw pct	.731	.702
F-Throws made per game	13.2	10.9
Rebounds	1093	1049
Rebounds per game	40.5	38.9
Rebounding margin	+1.6	-
Assists	400	345
Assists per game	14.8	12.8
Turnovers	386	348
Turnovers per game	14.3	12.9
Turnover margin	-1.4	-
Assist/turnover ratio	1.0	1.0
Steals	181	204
Steals per game	6.7	7.6
Blocks	169	83
Blocks per game	6.3	3.1
Winning streak	0	-
Home win streak	1	-
Attendance	69706	34891
Home games-Avg/Game	16-4357	9-3877
Neutral site-Avg/Game	-	2-220

#### **Team Results**

Date	Opponent		Score	Att.
11/06/2019	Alabama A&M	W	68-46	5250
11/10/2019	at Missouri	Wot	90-85	4114
11/14/2019	Morgan St.	W	78-55	3377
11/17/2019	SIUE	W	63-49	3537
11/20/2019	Southern U.	w	73-39	3541
11/24/2019	Creighton	L	74-79	3967
11/29/2019	vs Southern California	W	67-54	300
11/30/2019	vs Sacred Heart	W	72-49	140
12/04/2019	Duke	W	83-79	4013
12/14/2019	Oral Roberts	W	77-67	3769
12/22/2019	Manhattan	W	71-51	4025
12/28/2019	Iowa	W	78-69	5228
12/31/2019	at Michigan St.	Lot	70-78	5121
01/04/2020	Minnesota	W	72-58	5940
01/09/2020	Wisconsin	w	65-50	3954
01/12/2020	at Rutgers	L	65-69	2023
01/16/2020	at Maryland	L	69-87	3839
01/19/2020	Michigan	W	74-71	5030
01/22/2020	Purdue	L	68-76	3819
01/25/2020	at Wisconsin	w	72-71	3191
01/30/2020	at Minnesota	L	61-67	3568
02/02/2020	Ohio St.	Lot	74-80	4189
02/06/2020	at Iowa	L	60-76	6967
02/09/2020	Indiana	L	53-57	6160
02/13/2020	Penn St.	W	75-58	3907
02/16/2020	at Northwestern	L	56-60	2172
02/19/2020	at Ohio St.	L	52-65	3896



### 2019-20 Nebraska Women's Basketball Combined Team Statistics In Conference games

Page 1/1 **as of Feb 20, 2020** 

**Game Records** 

Record	Overall	Home	Away	Neutral
ALL GAMES	6-10	5-3	1-7	0-0
CONFERENCE	6-10	5-3	1-7	0-0
NON-CONFERENCE	0-0	0-0	0-0	0-0

Score by Periods

Team	1st	2nd	3rd	4th	ОТ	ТОТ
Nebraska	257	264	253	273	17	1064
Opponents	288	236	267	270	31	1092

#### **Team Box Score**

	III DOX SCOIC																					
N.	Player				Total		3-Poi	nt	F-Thr	ow		Rebo	unds									
NO.	Player	GP-GS	MIN	AVG	FG-FGA	FG%	3FG-FGA	3FG%	FT-FTA	FT%	OFF	DEF	TOT	AVG	PF	DQ	Α	то	BLK	STL	PTS	AVG
32	BROWN, Leigha	16-0	427:14	26.7	67-172	.390	13-43	.302	58-78	.744	10	45	55	3.4	28	0	32	33	2	8	205	12.8
4	HAIBY, Sam	16-16	426:48	26.7	55-149	.369	18-46	.391	36-46	.783	15	61	76	4.8	26	0	57	40	4	26	164	10.3
3	WHITISH, Hannah	16-16	484:25	30.3	47-121	.388	38-93	.409	23-31	.742	3	44	47	2.9	19	0	49	33	3	12	155	9.7
31	CAIN, Kate	16-16	469:35	29.3	64-123	.520	0-0	.000	19-24	.792	22	117	139	8.7	44	0	9	23	62	12	147	9.2
5	ELIELY, Nicea	16-16	445:20	27.8	49-113	.434	11-31	.355	27-36	.750	23	34	57	3.6	34	1	36	29	6	14	136	8.5
34	BOURNE, Isabelle	16-0	290:18	18.1	42-104	.404	7-29	.241	17-26	.654	20	50	70	4.4	44	1	7	31	18	10	108	6.8
13	VEERBEEK, Ashtyn	16-16	341:00	21.3	36-94	.383	12-38	.316	14-18	.778	12	42	54	3.4	37	2	11	17	5	10	98	6.1
2	BRADY, Trinity	16-0	133:34	8.3	9-34	.265	5-20	.250	3-6	.500	3	11	14	0.9	8	0	3	5	0	3	26	1.6
1	HELMS, Makenzie	5-0	26:56	5.4	2-4	.500	0-0	.000	2-2	1.000	0	2	2	0.4	3	0	6	4	0	1	6	1.2
44	MERSHON, Kayla	16-0	142:00	8.9	7-24	.292	1-4	.250	1-3	.333	18	23	41	2.6	14	0	8	4	2	3	16	1.0
11	HUDSON, Kristian	8-0	19:14	2.4	1-2	.500	1-1	1.000	0-0	.000	1	2	3	0.4	0	0	2	3	0	1	3	0.4
14	MITCHELL, Grace	10-0	41:22	4.1	0-3	.000	0-1	.000	0-0	.000	1	2	3	0.3	3	0	0	2	2	1	0	0.0
Tea	ım										36	32	68					17				
Tot	tal	16	3248		379-943	.402	106-306	.346	200-270	.741	164	465	629	39.3	260	4	220	241	104	101	1064	66.5
Op	ponents	16	3250		405-1062	.381	101-301	.336	181-256	.707	228	427	655	40.9	257	3	231	192	56	124	1092	68.3

#### **Team Statistics**

	NEBR	OPF
Scoring	1064	1092
Points per game	66.5	68.3
Scoring margin	-1.8	-
Field goals-att	379-943	405-1062
Field goal pct	.402	.381
3 point fg-att	106-306	101-301
3-point FG pct	.346	.336
3-pt FG made per game	6.6	6.3
Free throws-att	200-270	181-256
Free throw pct	.741	.707
F-Throws made per game	12.5	11.3
Rebounds	629	655
Rebounds per game	39.3	40.9
Rebounding margin	-1.6	-
Assists	220	231
Assists per game	13.8	14.4
Turnovers	241	192
Turnovers per game	15.1	12.0
Turnover margin	-3.1	-
Assist/turnover ratio	0.9	1.2
Steals	101	124
Steals per game	6.3	7.8
Blocks	104	56
Blocks per game	6.5	3.5
Winning streak	0	-
Home win streak	1	-
Attendance	38227	30777
Home games-Avg/Game	8-4778	8-3847
Neutral site-Avg/Game	-	0-0

#### Team Results

ream kesuits				
Date	Opponent		Score	Att.
12/28/2019	Iowa	W	78-69	5228
12/31/2019	at Michigan St.	Lot	70-78	5121
01/04/2020	Minnesota	W	72-58	5940
01/09/2020	Wisconsin	W	65-50	3954
01/12/2020	at Rutgers	L	65-69	2023
01/16/2020	at Maryland	L	69-87	3839
01/19/2020	Michigan	w	74-71	5030
01/22/2020	Purdue	L	68-76	3819
01/25/2020	at Wisconsin	w	72-71	3191
01/30/2020	at Minnesota	L	61-67	3568
02/02/2020	Ohio St.	Lot	74-80	4189
02/06/2020	at Iowa	L	60-76	6967
02/09/2020	Indiana	L	53-57	6160
02/13/2020	Penn St.	W	75-58	3907
02/16/2020	at Northwestern	L	56-60	2172
02/19/2020	at Ohio St.	L	52-65	3896



### **NCAA Statistics**

## Nebraska - 2019-20 Women's Basketball Ranking Summary thru games 02/19/2020

OL MARK	National Conference			Madamathanahan	Value Conference Value		
Statistic	Rank	Rank	value	National Leader	Value Leader	Value	
Assist Turnover Ratio (348 ranked)	60	4	1.04	Oregon	1.85 Northwestern	1.53	
Assists (348 ranked)	38	4	400	Drake	558 lowa	517	
Assists Per Game (348 ranked)	69	6	14.8	Drake	22.3 lowa	19.9	
Blocked Shots (348 ranked)	3	1	169	South Carolina	218 Nebraska	169	
Blocked Shots Per Game (347 ranked)	6	1	6.3	South Carolina	8.4 Nebraska	6.3	
Defensive Rebounds per Game (30 ranked)	24	1	28.8	Oregon St.	31.9 Nebraska	28.8	
Fewest Fouls (345 ranked)	182	6	426	UConn	273 Northwestern	362	
Fewest Turnovers (348 ranked)	152	5	386	Penn	235 Northwestern	307	
Field-Goal Percentage (348 ranked)	82	9	42.1	Oregon	50.7 lowa	48.5	
Field-Goal Percentage Defense (348 ranked)	44	2	36.7	Baylor	30.5 Rutgers	34.8	
Free Throw Attempts (348 ranked)	55	6	487	Troy	638 Indiana	541	
Free Throws Made (348 ranked)	29	4	356	Denver	437 lowa Indiana	385 385	
Free-Throw Percentage (348 ranked)	80	4	73.1	William & Mary	80.9 Minnesota	75.7	
Offensive Rebounds per Game (30 ranked)				Troy	22.9 Maryland	15.4	
Personal Fouls Per Game (348 ranked)	96	6	15.8	UConn	10.9 Northwestern	13.9	
Rebound Margin (348 ranked)	143	7	1.6	Troy	14.7 Maryland	8.0	
Rebounds (348 ranked)	11	2	1,093	Troy	1,309 Maryland	1,120	
Rebounds Per Game (348 ranked)	58	2	40.48	Troy	54.54 Maryland	41.48	
Scoring Defense (348 ranked)	181	7	64.6	Princeton	48.0 Rutgers	55.8	
Scoring Margin (348 ranked)	106	9	5.0	Baylor	32.4 Maryland	25.3	
Scoring Offense (348 ranked)	87	8	69.6	Oregon	85.9 Maryland	82.9	
Steals (348 ranked)	211	11	181	Alcorn	363 Maryland	342	
Steals Per Game (348 ranked)	254	11	6.7	Alcorn	14.5 Maryland	12.7	
Three Pt FG Defense (348 ranked)	170	9	31.0	Old Dominion	23.3 Indiana	26.9	
Three-Point Field Goals Attempted (150 ranked)	95	5	532	FGCU	965 Ohio St.	606	
Three-Point Field Goals Made (348 ranked)	92	7	172	FGCU	332 lowa	201	
Three-Point Field Goals Per Game (348 ranked)	134	7	6.4	FGCU	11.9 lowa	7.7	
Three-Point Field-Goal Percentage (348 ranked)	116	8	32.3	Baylor	40.3 lowa	37.1	
Turnover Margin (348 ranked)	245	12	-1.41	FGCU	10.29 Maryland	7.63	
Turnovers Forced (348 ranked)	325	14	12.89	Alcorn	27.08 Maryland	22.41	
Turnovers Per Game (348 ranked)	75	4	14.3	FGCU	10.7 Northwestern	11.8	
Won-Lost Percentage (348 ranked)	124	9	59.3	Stony Brook South Carolina	96.2 Northwestern 96.2	88.5	

Statistic	Player	National Rank	Conference, Rank	Value	National Leader	Value	Conference Leader	Value
Assist Turnover Ratio (250 ranked)	Hannah Whitish	115			Kelly Campbell, DePaul	5.62	Sydney Wood, Northwestern	2.83
	Sam Haiby	186	13	1.39				
Assists (145 ranked)	Hannah Whitish	139	9		Sabrina Ionescu, Oregon		Kathleen Doyle, Iowa	165
Assists Per Game (249 ranked)	Hannah Whitish	197	9		Sabrina Ionescu, Oregon	8.7	Kathleen Doyle, Iowa	6.3
Blocked Shots (147 ranked)	Kate Cain	3	1	95	Sara Hamson, BYU	109	Kate Cain, Nebraska	95
Blocked Shots Per Game (250 ranked)	Kate Cain	3	1	3.52	Sara Hamson, BYU	4.54	Kate Cain, Nebraska	3.52
Defensive Rebounds per Game (30 ranked)					Ellie Harmeyer, Belmont	9.6		
Double Doubles (39 ranked)					Unique Thompson, Auburn	19	Imani Lewis, Wisconsin Taiye Bello, Minnesota	11 11
Field Goal Attempts (150 ranked)					Vivian Gray, Oklahoma St.	468	Lindsey Pulliam, Northwestern	456
Field Goals Made (147 ranked)					Chelsey Perry, UT Martin	222	Lindsey Pulliam, Northwestern	175
Field-Goal Percentage (249 ranked)					Monika Czinano, Iowa	70.2	Monika Czinano, Iowa	70.2
Final Points (200 ranked)	Leigha Brown	165	11	367	Chelsey Perry, UT Martin	576	Kamaria McDaniel, Penn St.	507
Free Throw Attempts (149 ranked)	Leigha Brown	56	7	135	Keni Jo Lippe, Oral Roberts	208	Kamaria McDaniel, Penn St.	177
Free Throws Made (150 ranked)	Leigha Brown	42	6	104	Keni Jo Lippe, Oral Roberts		Arella Guirantes, Rutgers Kamaria McDaniel, Penn St.	131 131
Free-Throw Percentage (250 ranked)	Leigha Brown	170	8	77.0	Jaylyn Agnew, Creighton	93.8	Makenzie Meyer, Iowa	83.7
Minutes Played (150 ranked)					Dor Saar, Maine	1046:10	Ali Patberg, Indiana	959:32
Minutes Played Per Game (150 ranked)					Rose Caverly, Vermont	39.40	Arella Guirantes, Rutgers	36.34
Offensive Rebounds per Game (30 ranked)					Antoinette Lewis, South Alabama	5.3	Naz Hillmon, Michigan	4.1
Points Per Game (244 ranked)					Stella Johnson, Rider	25.0	Kamaria McDaniel, Penn St.	19.5
Rebounds (146 ranked)	Kate Cain	97	8	207	IIa Lane, UC Santa Barbara	315	Taiye Bello, Minnesota	246
Rebounds Per Game (249 ranked)	Kate Cain	166	8	7.7	IIa Lane, UC Santa Barbara	13.1	Taiye Bello, Minnesota	9.8
Steals (142 ranked)					Stephanie Karcz, Loyola Maryland	131	Veronica Burton, Northwestern	91
Steals Per Game (247 ranked)					Stephanie Karcz, Loyola Maryland	5.24	Veronica Burton, Northwestern	3.50
Three-Point Field Goals Attempted (150 ranked)	Hannah Whitish	105	6	152	Taylor Robertson, Oklahoma	269	Taylor Mikesell, Maryland	171
Three-Point Field Goals Made (137 ranked)	Hannah Whitish	66	5	58	Taylor Robertson, Oklahoma	116	Taylor Mikesell, Maryland	71
Three-Point Field Goals Per Game (248 ranked)	Hannah Whitish	119	6	2.15	Taylor Robertson, Oklahoma	4.64	Taylor Mikesell, Maryland	2.63
Three-Point Field-Goal Percentage (165 ranked	Hannah Whitish	64	5	38.2	Abi Scheid, Northwestern	48.1	Abi Scheid, Northwestern	48.1
Triple Doubles (3 ranked)					Sabrina Ionescu, Oregon	6		

#### **NCAA Statistics**

### Illinois - 2019-20 Women's Basketball Ranking Summary thru games 02/19/2020

0	National Conference			V 1 N 11 11 1		Conference	
Statistic	Rank		Value	National Leader	Value	Leader	Value
Assist Turnover Ratio (348 ranked)	164	13	0.82	Oregon	1.85	Northwestern	1.53
Assists (348 ranked)	165	13	323	Drake	558	lowa	517
Assists Per Game (348 ranked)	217	13	12.4	Drake	22.3	lowa	19.9
Blocked Shots (348 ranked)	202	14	71	South Carolina	218	Nebraska	169
Blocked Shots Per Game (347 ranked)	224	14	2.7	South Carolina	8.4	Nebraska	6.3
Defensive Rebounds per Game (30 ranked)				Oregon St.	31.9	Nebraska	28.8
Fewest Fouls (345 ranked)	215	8	437	UConn	273	Northwestern	362
Fewest Turnovers (348 ranked)	174	7	394	Penn	235	Northwestern	307
Field-Goal Percentage (348 ranked)	275	14	37.6	Oregon	50.7	lowa	48.5
Field-Goal Percentage Defense (348 ranked)	315	14	42.9	Baylor	30.5	Rutgers	34.8
Free Throw Attempts (348 ranked)	170	13	423	Troy	638	Indiana	541
Free Throws Made (348 ranked)	241	14	269	Denver	437	lowa Indiana	385 385
Free-Throw Percentage (348 ranked)	298	14	63.6	William & Mary	80.9	Minnesota	75.7
Offensive Rebounds per Game (30 ranked)				Troy	22.9	Maryland	15.4
Personal Fouls Per Game (348 ranked)	161	9	16.8	UConn	10.9	Northwestern	13.9
Rebound Margin (348 ranked)	321	14	-6.8	Troy	14.7	Maryland	8.0
Rebounds (348 ranked)	236	14	892	Troy	1,309	Maryland	1,120
Rebounds Per Game (348 ranked)	302	14	34.31	Troy	54.54	Maryland	41.48
Scoring Defense (348 ranked)	299	13	70.6	Princeton	48.0	Rutgers	55.8
Scoring Margin (348 ranked)	292	14	-7.8	Baylor	32.4	Maryland	25.3
Scoring Offense (348 ranked)	223	14	62.8	Oregon	85.9	Maryland	82.9
Steals (348 ranked)	64	5	236	Alcorn	363	Maryland	342
Steals Per Game (348 ranked)	90	6	9.1	Alcorn	14.5	Maryland	12.7
Three Pt FG Defense (348 ranked)	340	14	36.3	Old Dominion	23.3	Indiana	26.9
Three-Point Field Goals Attempted (150 ranked)	104	6	522	FGCU	965	Ohio St.	606
Three-Point Field Goals Made (348 ranked)	76	4	179	FGCU	332	lowa	201
Three-Point Field Goals Per Game (348 ranked)	92	5	6.9	FGCU	11.9	lowa	7.7
Three-Point Field-Goal Percentage (348 ranked)	63	6	34.3	Baylor	40.3	lowa	37.1
Turnover Margin (348 ranked)	140	7	1.12	FGCU	10.29	Maryland	7.63
Turnovers Forced (348 ranked)	179	6	16.27	Alcorn	27.08	Maryland	22.41
Turnovers Per Game (348 ranked)	127	8	15.2	FGCU	10.7	Northwestern	11.8
Won-Lost Percentage (348 ranked)	231	12	42.3	Stony Brook South Carolina	96.2 96.2	Northwestern	88.5

a	D'	National Conference V					Conference	M-line.
Statistic	Player	Rank	Rank	value	National Leader	Value	Leader	Value
Assist Turnover Ratio (250 ranked)	Jeanae Terry	67	6	1.93	Kelly Campbell, DePaul	5.62	Sydney Wood, Northwestern	2.83
Assists (145 ranked)					Sabrina Ionescu, Oregon	226	Kathleen Doyle, Iowa	165
Assists Per Game (249 ranked)					Sabrina Ionescu, Oregon	8.7	Kathleen Doyle, Iowa	6.3
Blocked Shots (147 ranked)					Sara Hamson, BYU	109	Kate Cain, Nebraska	95
Blocked Shots Per Game (250 ranked)					Sara Hamson, BYU	4.54	Kate Cain, Nebraska	3.52
Defensive Rebounds per Game (30 ranked)					Ellie Harmeyer, Belmont	9.6		
Double Doubles (39 ranked)					Unique Thompson, Auburn		Imani Lewis, Wisconsin Taiye Bello, Minnesota	11 11
Field Goal Attempts (150 ranked)					Vivian Gray, Oklahoma St.	468	Lindsey Pu <b>ll</b> iam, Northwestern	456
Field Goals Made (147 ranked)					Chelsey Perry, UT Martin	222	Lindsey Pu <b>ll</b> iam, Northwestern	175
Field-Goal Percentage (249 ranked)					Monika Czinano, Iowa	70.2	Monika Czinano, Iowa	70.2
Final Points (200 ranked)	Petra HolesÃnská	185	13	359	Chelsey Perry, UT Martin	576	Kamaria McDaniel, Penn St.	507
Free Throw Attempts (149 ranked)					Keni Jo Lippe, Oral Roberts	208	Kamaria McDaniel, Penn St.	177
Free Throws Made (150 ranked)					Keni Jo Lippe, Oral Roberts		Arella Guirantes, Rutgers Kamaria McDaniel, Penn St.	131 131
Free-Throw Percentage (250 ranked)					Jaylyn Agnew, Creighton	93.8	Makenzie Meyer, Iowa	83.7
Minutes Played (150 ranked)					Dor Saar, Maine	1046:10	Ali Patberg, Indiana	959:32
Minutes Played Per Game (150 ranked)					Rose Caverly, Vermont	39.40	Arella Guirantes, Rutgers	36.34
Offensive Rebounds per Game (30 ranked)					Antoinette Lewis, South Alabama	5.3	Naz Hillmon, Michigan	4.1
Points Per Game (244 ranked)					Stella Johnson, Rider	25.0	Kamaria McDaniel, Penn St.	19.5
Rebounds (146 ranked)	Kennedi Myles	87	6	211	IIa Lane, UC Santa Barbara	315	Taiye Bello, Minnesota	246
Rebounds Per Game (249 ranked)	Kennedi Myles	99	6	8.4	IIa Lane, UC Santa Barbara	13.1	Taiye Bello, Minnesota	9.8
Steals (142 ranked)	Kennedi Myles	75	5	53	Stephanie Karcz, Loyola Maryland	131	Veronica Burton, Northwestern	91
Steals Per Game (247 ranked)	Kennedi Myles	87	4	2.12	Stephanie Karcz, Loyola Maryland	5.24	Veronica Burton, Northwestern	3.50
Three-Point Field Goals Attempted (150 ranked)	Petra HolesÃnská	87	4	157	Taylor Robertson, Oklahoma	269	Taylor Mikesell, Maryland	171
Three-Point Field Goals Made (137 ranked)	Petra HolesÃnskÃi	30	2	67	Taylor Robertson, Oklahoma	116	Taylor Mikesell, Maryland	71
Three-Point Field Goals Per Game (248 ranked)	Petra HolesÃnskÃ;	47	2	2.58	Taylor Robertson, Oklahoma	4.64	Taylor Mikesell, Maryland	2.63
Three-Point Field-Goal Percentage (165 ranked)	Petra HolesÃnskÃ;	23	2	42.7	Abi Scheid, Northwestern	48.1	Abi Scheid, Northwestern	48.1
Triple Doubles (3 ranked)					Sabrina Ionescu, Oregon	6		

## **NEBRASKA RADIO & TV ROSTER**



Makenzie Helms 5-8, Freshman, Guard East Haven, Connecticut



Trinity Brady 5-11, Freshman, Guard Indianapolis, Indiana



Hannah Whitish 5-9, Senior, Guard Barneveld, Wisconsin



Sam Haiby 5-9, Sophomore, Guard Moorhead, Minnesota



Nicea Eliely 6-1, Senior, Guard Colorado Springs, Colorado



Kristian Hudson 5-5, Senior, Guard Birmingham, Alabama



Ashtyn Veerbeek 6-2, Sophomore, Forward Sioux Center, Iowa



Grace Mitchell 6-2, Senior, Forward Wellington, Kansas



Kate Cain 6-5, Junior, Center Middletown, New York



Leigha Brown 6-1, Sophomore, Guard Auburn, Indiana



Taylor Kissinger 6-1, Junior, Guard/Forward Minden, Nebraska



Isabelle Bourne 6-2, Freshman, Forward Canberra, Australia



Kayla Mershon 6-3, Sophomore, Forward Chanhassen, Minnesota



Ashley Rudolph Athletic Trainer Fourth Season



Stuart Hart Strength & Conditioning Coach Third Season





Tom Goehle Assistant Coach Fourth Season



Chuck Love Assistant Coach Fourth Season



Tandem Mays Assistant Coach Fourth Season



Amy Williams Head Coach Fourth Season