WOMEN'S BASKETBALL GAME NOTES

@ NORTHWESTERN (FEB. 16)

2019-20	RESULTS (16-9, 6-8 BIG)	ΓEN)
Date	Opponent Ti	me/Result
Nov. 2	Rogers State (exhibition)	W, 97-33
Nov. 6	Alabama A&M [BTN+]	W, 68-46
Nov. 10	at Missouri [SECN+] W	, 90-85 OT
Nov. 14	Morgan State [BTN+]	W, 78-55
Nov. 17	SIUE [BTN+] (Alumni Weekend)	W, 63-49
Nov. 20	Southern [BTN+] (Toys4Tots)	W, 73-39
Nov. 24	Creighton [BTN+]	L, 74-79
Nov. 29-30	South Point Shootout (Las Vegas)	
Nov. 29	vs. USC [Vimeo]	W, 67-54
Nov. 30	vs. Sacred Heart [Vimeo]	W, 72-49
Dec. 4	Duke [BTN] (B1G/ACC Challenge)	W, 83-79
Dec. 14	Oral Roberts [BTN+]	W, 77-67
Dec. 22	Manhattan [BTN+]	W, 71-51
Dec. 28	lowa* [BTN+]	W, 78-69
Dec. 31	at Michigan State* [BTN] L	, 70-78 OT
Jan. 4	(24) Minnesota* [BTN]	W, 72-58
Jan. 9	Wisconsin* [NET/BTN+]	W, 65-50
Jan. 12	at Rutgers* [BTN+]	L, 65-69
Jan. 16	at (20) Maryland* [BTN]	L, 69-87
Jan. 19	Michigan* [BTN] (Red Cross)	W, 74-71
Jan. 22	Purdue* [BTN+]	L, 68-76
Jan. 25	at Wisconsin* [BTN]	W, 72-71
Jan. 30	at Minnesota* [BTN+]	L, 61-67
Feb. 2		74-80 OT
Feb. 6	at (20) lowa* [BTN+]	L, 60-76
Feb. 9	(18) Indiana* [BTN+] (Play4Kay)	L, 53-57
Feb. 13	Penn State* [NET/BTN+]	W, 75-58
Feb. 16	at (19) Northwestern* [BTN+]	2 p.m.
Feb. 19	at Ohio State* [BTN+]	6 p.m.
Feb. 22	Illinois* [BTN+] (Senior Day)	2 p.m.
Feb. 27	at (20) Indiana* [BTN/BTN+]	TBA
March 4-8	at Big Ten Tournament (Indianapo	lis)
March 16	NCAA Selection Show [ESPN]	
	NCAA 1st & 2nd Rounds [ESPN]	TBA
March 27-30	NCAA Regionals [ESPN]	TBA

NCAA Women's Final Four (New Orleans) TBA April 3-5 All times listed are Central. Home games in bold at Pinnacle Bank Arena. ^- Denotes Big Ten Conference game. All of Nebraska's regular-season games can be heard live on the Husker Sports Network, including B107.3 FM in Lincoln and ESPN 590 AM (or CD105.9 FM) in Omaha, and free on Huskers.com. [BTN] - Big Ten Network; [BTN+] - Live Video Streams of live BTN and BTN+ games

Dallas, Ft. Wayne, Greenville, Portland

HUSKERS.COM TICKETS: 1-800-8-BIG-RED







6-8 BIG TEN

NEBRASKA CORNHUSKERS **AT 19/21 NORTHWESTERN WILDCATS**

Sunday, Feb. 16, 2020, 2 p.m. (CT) Welsh-Ryan Arena (7,039) - Evanston, Illinois Live Video: BTN+

Live Radio: Husker Sports Network (1:45 p.m.) Matt Coatney (PBP), Jeff Griesch (Analyst) Lincoln - B107.3 FM; Omaha - ESPN 590 AM Huskers.com, Huskers App, TuneIn



11-2 BIG TEN

HUSKERS AIM FOR UPSET OF NO. 19 NORTHWESTERN

- The Nebraska women's basketball team shoots for an upset on Sunday afternoon, when the Huskers travel to Evanston, Ill., to take on No. 19 Northwestern.
- Tip-off between the Huskers (16-9, 6-8 Big Ten) and the Wildcats (21-3, 11-2 Big Ten) is set for 2 p.m. (CT) at Welsh-Ryan Arena.
- Live radio coverage of Sunday's game can be heard on B107.3 FM in Lincoln and ESPN 590 AM in Omaha beginning at 1:45 p.m. (CT). Stations across the state will also carry the broadcast on the Learfield IMG College Husker Sports Network. Free live audio can be found at Huskers.com, the Huskers App and on TuneIn.
 - Live video will be provided by Northwestern for BTN+ subscribers.
- Nebraska snapped a four-game losing skid on Thursday with a 75-58 win over Penn State at Pinnacle Bank Arena in Lincoln. Leigha Brown led four Huskers in double figures with 20 points, while adding six rebounds and three assists off the bench. A leading candidate for Big Ten Sixth Player of the Year, Brown leads all conference reserves in scoring at 13.8 points per game, while adding 3.6 rebounds and 2.0 assists per game.
- Fellow sophomores Sam Haiby (10.5 ppg, 4.0 rpg, 3.4 apg, 1.5 spg) and Ashtyn Veerbeek (7.4 ppg, 4.7 rpg) added double-digit scoring nights against the Lady Lions, while freshman forward Isabelle Bourne also pitched in 11 points and four boards off the bench.
- Kate Cain continues to rewrite the Nebraska record book for blocked shots. The 6-5 center from Middletown, N.Y., has smashed the Husker career mark with 265 blocks in 87 games. The previous record, which stood for 38 years, was 238 blocks in 136 games by Janet Smith (1979-82).
- Cain had six blocks to go along with six points and eight rebounds in the win over Penn State. Cain has pushed her Nebraska junior season record total to 86 - the second-best season total in school history, trailing only her 100 blocks as a freshman in 2017-18. Cain, who leads the Big Ten with 3.4 blocks per game, is averaging 6.0 blocks over the past five games with five straight games of five or more blocks. Her 86 total blocks rank third nationally this season.
- Cain enters Sunday's game needing three blocks to match the career total (268) of her mother, Alison (Martinsky) Cain during her four-year career at Fairfield. Kate is also nine blocks away from joining the Big Ten's all-time top 10 (274).

NEBRASKA ROSTER & STATISTICS

No.	Player	Ht.	Cl.	Pos.	G-GS	PPG	RPG	APG	SPG	BPG
1	Makenzie Helms	5-8	Fr.	G	8-0	1.0	0.5	0.5	0.0	0.0
2	Trinity Brady	5-11	Fr.	G	15-0	1.7	1.1	0.3	0.2	0.1
3	Hannah Whitish***	5-9	Sr.	G	25-25	9.2	3.3	3.5	1.0	0.1
4	Sam Haiby*	5-9	So.	G	25-25	10.5	4.0	3.4	1.5	0.3
5	Nicea Eliely***	6-1	Sr.	G/F	25-25	8.7	4.1	2.4	1.1	0.7
11	Kristian Hudson*	5-5	RSr.	G	16-0	1.0	0.8	0.5	0.3	0.0
13	Ashtyn Veerbeek*	6-2	So.	F	24-24	7.4	4.7	1.0	0.6	0.4
14	Grace Mitchell***	6-2	Sr.	F	18-0	1.4	1.1	0.1	0.2	0.1
31	Kate Cain**	6-5	Jr.	С	25-25	9.3	7.4	0.7	0.6	3.4
32	Leigha Brown*	6-1	So.	G/F	25-0	13.8	3.6	2.0	0.6	0.1
33	Taylor Kissinger** (Out)	6-1	Jr.	G/F	5-0	8.4	2.8	1.2	0.6	0.0
34	Isabelle Bourne	6-2	Fr.	F	25-0	6.1	4.7	0.5	0.5	0.9
44	Kayla Mershon*	6-3	So.	F	24-0	1.4	2.4	0.5	0.3	0.2

NEBRASKA CORNHUSKERS

(16-	9, 6-8 BIG TEN)					
No.	Player	Ht.	Yr.	Pos.	PPG	RPG
13	Ashtyn Veerbeek	6-2	So.	F	7.4	4.7
31	Kate Cain	6-5	Jr.	С	9.3	7.4
3	Hannah Whitish	5-9	Sr.	G	9.2	3.3
4	Sam Haiby	5-9	So.	G	10.5	4.0
5	Nicea Eliely	6-1	Sr.	G	8.7	4.1
Off t	he Bench					
32	Leigha Brown	6-1	So.	F	13.8	3.6
34	Isabelle Bourne	6-2	Fr.	F	6.1	4.7
2	Trinity Brady	5-11	Fr.	G	1.7	1.1
44	Kayla Mershon	6-3	So.	F	1.4	2.4
14	Grace Mitchell	6-2	Sr.	F	1.4	1.1
11	Kristian Hudson	5-5	RS _r	.G	1.0	8.0
1	Makenzie Helms	5-8	Fr.	G	1.0	0.5
Out	or Season					
22	Tankan Mississan	Z 4	L.	_	0.4	20

33 Taylor Kissinger 6-1 Jr. G 8.4 Head Coach: Amy Williams (Nebraska, 1998) Fourth Season at Nebraska (58-58) 13th Season Overall (251-167)

19/21 NORTHWESTERN WILDCATS

(21-3, 11-2 BIG TEN)

No.	Player	Ht.	Yr.	Pos.	PPG	RPG	
21	Abbie Wolf	6-4	Sr.	F/C	11.7	6.9	
44	Abi Scheid	6-2	Sr.	F/C	11.7	4.6	
10	Lindsey Pulliam	5-10	Jr.	G	19.0	4.3	
12	Veronica Burton	5-9	So.	G	10.8	5.2	
3	Sydney Wood	5-11	So.	G	4.8	4.4	
Off t	he Bench						
24	Jordan Hamilton	5-8	Jr.	G	4.7	1.9	
15	Courtney Shaw	6-0	So.	F	4.1	2.6	
22	Byrdy Galernik	5-8	Sr.	G	3.1	0.5	
0	Jess Sancataldo	6-0	So.	G	8.0	0.6	
2	Lauryn Satterwhite	5-7	So.	G	0.8	0.7	
Head Coach: Joe McKeown (Kent State, 1979)							
11th:	Season at Northwes	stern	(203	-176)			
34th	Season Overall (71)	2-350					

HUSKER NUGGETS

- Nebraska is No. 44 in the Massey Ratings (Feb. 14), with 11 Big Ten teams in the top 64: Maryland (4), Northwestern (7), Indiana (15), Iowa (17), Michigan (28), Ohio State (31), Purdue (35), Rutgers (40), Nebraska (44), Minnesota (51) and Michigan State (57).
- In the official NCAA RPI (Feb. 14), 11 Big Ten teams are ranked in the top 100: Maryland (3), Iowa (9), Northwestern (14), Indiana (15), Ohio State (25), Michigan (35), Purdue (37), Rutgers (54), Minnesota (62), Nebraska (81), Michigan State (90).
- Through 25 games, Nebraska is allowing an average of 64.8 points per game, after allowing 70.1 points per game last season. NU's 2018 NCAA Tournament team allowed 63.6.
- Opponents are shooting 36.8 percent from the field and 30.7 percent from three-point range against NU. Last year, Husker foes hit 41.1 percent, including 33.4 percent from three. In 2017-18, Nebraska led the Big Ten in field goal percentage defense (.371) and three-point field goal percentage defense (.299).
- Nebraska has held eight opponents to 55 points or less this season. Last year, NU held only two foes (Radford-39, Kansas-52) to 55 or less. NU held 11 opponents to 55 or less in 2017-18.
- NU's bench has outscored opponent reserves in 21 of 25 games in 2019-20. The Husker bench has outscored opposing benches in 49 of the last 55 games, including double-digit edges 36 times. This season, NU's bench has outscored opposing benches 646-393 (25.8-15.7 ppg),
- Nebraska has hit 10 or more threes 19 times in the last three seasons (87 games), including four times in the last 16 contests. Through the first 20 seasons with the three-point shot in women's basketball (1988-2007), Nebraska hit 10 threes in a game just six times (311 games).

SCOUTING THE NORTHWESTERN WILDCATS

- One of the biggest surprises in the Big Ten this season, Northwestern is in the hunt for the Big Ten regular-season title. The Wildcats enter Sunday's game ranked No. 19 by the Associated Press and No. 21 by the USA Today Coaches with a 21-3 overall record and an 11-2 Big Ten mark.
- Although the Wildcats were coming off a 21-win season that culminated with a runner-up finish in the 2019 Postseason WNIT, they were not projected to finish among the top five teams in the Big Ten by either the coaches or the media in the preseason.
- The Wildcats have won four straight games following a 66-60 win at Michigan Thursday to complete a season sweep of the Wolverines. Northwestern's streak started with an 81-73 victory over Michigan.
- Northwestern's only Big Ten losses have come at Big Ten leader and current No. 10 Maryland (70-61, Jan. 26) and to the Big Ten's third-place team and current No. 17 Iowa (77-51, Jan. 5) in Evanston. The Wildcats also own an 81-58 win over the Terps in Evanston (Dec. 31), and NU knocked off current AP No. 20 Indiana, 71-69 in OT in Bloomington (Jan. 16).
 - Northwestern's only other loss came to current No. 13 DePaul (70-68, Dec. 1) at Welsh-Ryan.
 - For Northwestern, Indiana and Maryland, their only losses this season are to current top-25 foes.
- Junior Lindsey Pulliam leads a balanced Wildcat lineup. A first-team All-Big Ten choice in 2019, the 5-10 guard ranks third in the Big Ten in scoring overall (19.0 ppg) and in conference play (20.0 ppg). Pulliam is the focal point of the offense but she is far from alone.
- Senior Abi Scheid is having a remarkably efficient season, averaging 11.7 points and 4.6 rebounds per game. The 6-2 forward/center is shooting a sizzling 50 percent (58-116) from three-point range, including 55.4 percent (31-56) in Big Ten play. Scheid is shooting 56.4 percent from the field in league play and averaging 12.5 points and nearly three assists per Big Ten contest.
- Joining Scheid in giving Northwestern one of the most formidable inside games in the Big Ten is senior Abbie Wolf. A 6-4 forward/center, Wolf is one of the Big Ten's most improved players, averaging 11.7 points and 6.9 rebounds per game. For the season, Wolf is shooting 54.5 percent from the field. She also has nearly a 1-to-1 assist-to-turnover ratio and leads the Wildcats with 32 blocked shots. Last season, Wolf averaged 5.3 points and 3.4 rebounds per game.
- While Wolf's numbers pop off the page, sophomore Veronica Burton might be the most significant reason for Northwestern's emergence. The 5-9 point guard is averaging 10.8 points, 5.0 assists and a Big Ten-best 3.5 steals per game. Burton has a 2.5-to-1 assist-to-turnover ratio, while also grabbing 5.2 rebounds per game. She also ranks second among the Wildcats with 16 blocked shots. In 232 fewer minutes played than last season, Burton already has more rebounds (124-121), assists (121-113) and steals (83-81) than a year ago. She also needs just nine points to match last year's total.
- Fellow sophomore Sydney Wood has rounded out NU's starting five, averaging 4.8 points, 4.4 rebounds, 3.3 assists and 2.0 steals. Wood scored a season-high 14 points on a perfect shooting night to go along with three rebounds, three assists and three steals in Thursday's win at Michigan.
- Long-time head coach Joe McKeown can also rely on three steady and experienced contributors off the bench in junior guard Jordan Hamilton (4.7 ppg, 1.9 rpg), sophomore forward Courtney Shaw (4.1 ppg, 2.6 rpg) and senior guard Byrdy Galernik (3.1 ppg).
- As a team, Northwestern is averaging 70.8 points per game. The Wildcats feature a stingy defense that surrenders just 56 points per contest. Northwestern also owns the Big Ten's best turnover margin (+6.5), while matching the opposition on the glass. The Wildcats are shooting a solid 43.4 percent from the field, including an outstanding 35.3 percent from three-point range. They have hit 68.7 percent of their free throws on the year, and that number has improved to 72.2 percent in Big Ten play.

NEBRASKA VS. NORTHWESTERN SERIES HISTORY

- Nebraska leads the all-time series with Northwestern, 10-7, including a 71-64 win over the Wildcats in last season's meeting at the renovated Welsh-Ryan Arena (Feb. 21). The Huskers have won two straight in Evanston, including a 69-59 win at Evanston Township High School (Jan. 7, 2018).
- Hannah Whitish led the Huskers with 19 points and five threes to go with five assists in Evanston last season. Sam Haiby added 11 points in 17 minutes off the bench, while departed senior Maddie Simon contributed 15 points on 6-of-6 shooting, including two threes.
- Departed Northwestern senior Pallas Kunaiyi-Akpanah led the Wildcats with 19 points and 13 rebounds in the loss, while Lindsey Pulliam added 14 points but went just 5-for-21 from the field. Veronica Burton had eight points, nine assists and three steals.
 - Nebraska is 4-3 all-time in Lincoln, but Northwestern has won the last two at Pinnacle Bank Arena.
 - The Huskers are 5-4 against the Cats in Evanston, and 1-0 at the Big Ten Tournament (2012).

NEBRASKA STREAKS

- Kate Cain owns Nebraska's longest streak of consecutive starts (86).
- Nicea Eliely owns Nebraska's second-longest streak of starts (81).
- Nicea Eliely and Leigha Brown are the only Huskers to score points in each of Nebraska's first 25 games this season.
- Kate Cain and Isabelle Bourne are the only Huskers to record at least one rebound for Nebraska in all 25 games this season.
- Eliely was the only Husker to score in all 30 games last season, and the only Husker to score in all of Nebraska's games against Big Ten Conference foes. She has scored in 59 consecutive games overall. She did not score in a win over Penn State on Feb. 22, 2018, the only time in the past three seasons (including 2019-20, 79 games) that Eliely was shut out.
- The Huskers have knocked down at least one three in 367 straight games dating back to a loss at UTEP on Dec. 20, 2008. Nebraska has hit at least two three-pointers in 246 consecutive games.

NUMBERS TO WATCH

- (1) Kristian Hudson needs one assist to reach 400 in her career (383 at FIU).
- (3) Hannah Whitish is three points away from 1,200 in her career.
- (3) Kate Cain needs three blocks to match the career total of her mother, Alison (Martinsky) Cain, during her career at Fairfield. Alison finished with 1,071 points, 768 rebounds and 268 blocks (No. 2 in Fairfield history).
 - (9) Kate Cain needs nine blocks to crack the top 10 list in Big Ten Conference history.
 - (13) Kate Cain is 13 rebounds away from 600 in her career.
- (14) Kate Cain is 14 blocks away from her own Nebraska single-season block record (100) set as a freshman in 2017-18. Cain owns the top three season block totals in school history.

HUSKERS ANNOUNCE KISSINGER OUT FOR SEASON

- Nebraska women's basketball coach Amy Williams announced on Dec. 14 that junior guard Taylor Kissinger would undergo hip surgery in early January and be out for the rest of the season. Kissinger underwent surgery on Friday, Jan. 3.
- Kissinger, who was bothered by the nagging injury for several months, averaged 8.4 points and 2.8 rebounds off the bench in five games this season. She missed four games in the concussion protocol after playing in the season-opening win over Alabama A&M (Nov. 6).
- In Nebraska's win over Duke in the Big Ten/ACC Challenge (Dec. 4), Kissinger led the Huskers with 19 points, including a career-high-matching six three-pointers. She also dished out four assists.
- Last season, Kissinger led the Big Ten and ranked No. 4 nationally in three-point field goal percentage (.456, 62-136).
- In her first two seasons, Kissinger averaged 9.4 points and 3.6 rebounds while competing in 55 games with 31 starts.
- Because she only played in five games this season, Kissinger is expected to regain her junior season of eligibility in 2020-21.

WHITISH SHOOTS FOR ANOTHER ALL-BIG TEN HONOR

- All-Big Ten guard Hannah Whitish closed 2018-19 by earning honorable-mention All-Big Ten recognition as a junior. She was second-team All-Big Ten as a sophomore in 2017-18.
 - Whitish is averaging 9.2 points, 3.3 rebounds and 3.5 assists as a senior.
 - In Big Ten play, she ranks second among the Huskers with 10.5 points per game.
- Whitish became the first Husker in history to hit the combined career milestones of 1,000 points, 400 assists and 200 three-pointers, crossing the 400-assist plateau in the win over Duke.
 - She ranks eighth in career points (1,197) and third in assists (450) among active Big Ten players.
- The 5-9 guard from Barneveld, Wis., became the 33rd Husker in history to reach 1,000 career points knocking down a mid-range jumper midway through the first quarter in the win over Southern (Nov. 20) to hit the mark.
- She heads into Sunday's game ranked No. 19 in Nebraska history with 1,197 points. She needs 46 points to tie Brooke Schwartz (1,243, 1997-2000) at No. 18 on the Husker list.
- Whitish poured in a season-high 20 points with a career-high-tying six threes in a win over Michigan (Jan. 19). She added five assists with no turnovers against the Wolverines.
 - She scored 17 in a win over No. 24 Minnesota (Jan. 4) and added 13 at Minnesota (Jan. 30).
- Whitish produced a 16-point effort when she also tied a career high with four steals and drew a pair of charges against Ohio State (Feb. 2).
- She had 15 points on five threes in a win over Sacred Heart (Nov. 30). She earned a spot on the All-South Point Shootout team for her performances in Las Vegas (Nov. 29-30).

ROSTER IN-DEPTH

HUSKER PRONUNCIATION GUIDE Isabelle Bourne BORN Leigha Brown LEE-uh Nicea Eliely NY-see-uh E-ly-lee Sam Haiby HY-bee Taylor Kissinger KISS-in-jur Kayla Mershon MERR-shawn Ashtyn Veerbeek Verr-BEEK Hannah Whitish WHITE-ish Tom Goehle (Assistant Coach) GAILY

HUSKER HOMES

The 13 members of the 2019-20 Husker women's basketball team came to Nebraska from 10 states and Australia.

Alabama (1): Kristian Hudson Colorado (1): Nicea Eliely Connecticut (1): Makenzie Helms Indiana (2): Trinity Brady, Leigha Brown Iowa (1): Ashtyn Veerbeek Kansas (1): Grace Mitchell Minnesota (2): Sam Haiby, Kayla Mershon

Nebraska (1): Taylor Kissinger New York (1): Kate Cain Wisconsin (1): Hannah Whitish Australia (1): Isabelle Bourne

HUSKERS BY CLASS

Seniors (4): Nicea Eliely, Kristian Hudson, Grace Mitchell, Hannah Whitish Juniors (2): Kate Cain, Taylor Kissinger Sophomores (4): Leigha Brown, Sam Haiby Kayla Mershon, Ashtyn Veerbeek Freshmen (3): Isabelle Bourne, Trinity Brady, Makenzie Helms

HUSKERS BY MAJOR

Applied Science (Master's): Kristian Hudson Business Administration: Nicea Eliely Criminology & Criminal Justice: Trinity Brady Management: Leigha Brown, Kate Cain Ashtyn Veerbeek, Hannah Whitish Marketing: Kayla Mershon Mathematics Education: Taylor Kissinger Nutrition & Health Sciences: Grace Mitchell Political Science: Makenzie Helms Undeclared: Isabelle Bourne, Sam Haiby

2019-20 NEBRASKA CORNHUSKERS

No.	Name	Pos.	Ht.	Cl.	Hometown (High School/Other School)	Worth Noting
1	Makenzie Helms	G	5-8	Fr.	East Haven, Conn. (East Haven)	2019 Connecticut Gatorade High School Player of the Year
2	Trinity Brady	G	5-11	Fr.	Indianapolis, Ind. (Hamilton Heights, Tenn.	No. 106 Player, Prospects Nation (2019); IBCA Supreme 15 Underclass (Indiana, 2018)
3	Hannah Whitish***	G	5-9	Sr.	Barneveld, Wis. (Barneveld)	Two-Time All-Big Ten; No. 3 at NU (251 3FGM); No. 6 at NU (450 assists)
4	Sam Haiby*	G	5-9	So.	Moorhead, Minn. (Moorhead)	Career-high 28 points in win at Mizzou (11/10); Leads NU in steals
5	Nicea Eliely**	G/F	6-1	Sr.	Colorado Springs, Colo. (Rampart)	NU Defensive MVP (2017, 2019); 12th Husker w/900 pts, 400 reb, 200 assists
11	Kristian Hudson*	G	5-5	RSr.	Birmingham, Ala. (Clay-Chalkville/FIU)	87 Starts, 1,076 Points, 383 Assists at FIU; Medical redshirt 2018-19 (foot)
13	Ashtyn Veerbeek*	F	6-2	So.	Sioux Center, Iowa (Western Christian)	Season highs 14 points vs. Duke (12/4) at Rutgers (1/12)
14	Grace Mitchell***	F	6-2	Sr.	Wellington, Kan. (Wellington)	2016 Kansas HS POY (USA Today), Career-high 10 pts vs. UMKC (11/14/17)
31	Kate Cain**	С	6-5	Jr.	Middletown, N.Y. (Pine Bush)	Lisa Leslie Award Candidate; NU Career Block Record (265); 4 Big Ten double-doubles
32	Leigha Brown*	G/F	6-1	So.	Auburn, Ind. (DeKalb)	Career-high 30 pts vs. Purdue (2/10); NU leading scorer (13.8 ppg, 2019-20)
33	Taylor Kissinger**	G/F	6-1	Jr.	Minden, Neb. (Minden)	Big Ten-best/No. 4 NCAA 45.6% 3FG (62-136) in 2018-19; Out for season (hip)
34	Isabelle Bourne	F	6-2	Fr.	Canberra, Australia (Institute of Sport)	Australian U19 National Team (Silver at 2019 FIBA World Championships)
44	Kayla Mershon*	F	6-3	So.	Chanhassen, Minn. (Minnetonka)	Started NU's final 14 games of 2018-19; made first start of 2019-20 vs. Manhattan

Head Coach: Amy Williams (Nebraska, 1998), 251-167 (13th season overall) 58-58 (Fourth season at Nebraska)

Assistant Coach: Tom Goehle, Fourth Season (Augustana, S.D., 1993)

Assistant Coach: Chuck Love, Fourth Season (Northwestern Oklahoma State, 2008)

Assistant Coach: Tandem Mays, Fourth Season (Tulsa, 2007)

Director of Operations: Amanda Hart, Fourth Season (Dakota Wesleyan, 2014)
Director of Recruiting Operations: Katie Adams, Fifth Season (Rutgers, 2008)
Women's Basketball Strength Coach: Stuart Hart, Third Season (Saint Leo, 1998)

Women's Basketball Athletic Trainer: Ashley Rudolph, Fourth Season (Michigan State, 2010)

Graduate Assistant Manager: Kristina Bayton (Maryland, 2018)

AMY WILLIAMS (NEBRASKA, 1998)

(58-58, Fourth Seasons at Nebraska) (251-167, 13th Season Overall)

Big Ten Coach of the Year (2018) mmit League Coach of the Year (2015, 2016) WNIT Championship Team (2016)



NAIA

Season	School	Won	Lost	Pct.
2007-08	Rogers State	13	18	.419
2008-09	Rogers State	18	14	.563
2009-10	Rogers State	21	11	.656
2010-11	Rogers State	23	10	.697
2011-12	Rogers State	22	12	.647
Total	5 seasons	97	65	.599
NCAA Divis	sion I			
2012-13	South Dakota	19	16	.543
2013-14	South Dakota	19	14	.576
2014-15	South Dakota	26	8	.765
2015-16	South Dakota	32	6	.842
2016-17	Nebraska	7	22	.241
2017-18	Nebraska	21	11	.656
2018-19	Nebraska	14	16	.467
2019-20	Nebraska	16	9	.640
Div. I Total	8th season	154	102	.602
Overall	13th season	251	167	.600

WILLIAMS IN POSTSEASON

Year (Tournament)	Results
2018 (NCAA)	First Round
2016 (WNIT)	Champion
2015 (WNIT)	Second Round
2014 (NCAA)	First Round
2013 (WBI)	Semifinals
2012 (NAIA)	Elite Eight
2011 (NAIA)	First Round

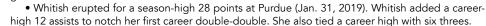
NOTING COACH WILLIAMS

NCAA Tournament (Nebraska, 2018) Summit League Regular-Season Champions (South Dakota, 2015, 2016) NCAA Tournament (South Dakota, 2014) Summit League Tournament Champions (2014) Four Summit League Championship Game Appearances Assistant Coach, Tulsa (2006-07) Assistant Coach, Oklahoma State (2002-05) Assistant Coach, Texas-San Antonio (2001) Graduate Assistant, Nebraska-Kearney (1999-2000) Four-Year Letterwinner Nebraska (1995-98)



Nebraska's 2019-20 Coaching Staff (from left): Assistant Coach Chuck Love, Assistant Coach Tandem Mays, Head Coach Amy Williams, Assistant Coach Tom Goehle.

- She managed 14 points and five assists while knocking down four threes at Iowa (Feb. 6).
- Whitish opened the season with 12 points on 4-of-6 threes in a win over Alabama A&M (Nov. 6).
- She added 12 points on team highs of seven rebounds, five assists and a career-high-tying four steals in an overtime win at Missouri (Nov. 10).
- Whitish had 11 points, three rebounds and three assists in a win over Iowa (Dec. 28).
 - Whitish has scored in double figures 12 times this season.
- Whitish has climbed to No. 6 on the Nebraska career assist list with 450, passing Husker great Amy Stephens (444, 1986-89) against No. 18 Indiana (Feb. 9).
- Whitish has led Nebraska in assists 12 times this season and has five or more assists nine times.
- Whitish has ascended to No. 3 on the Nebraska career three-point list with 251. She is 16 threes away from Kiera Hardy at No. 2 (267, 2004-07).
- Whitish led the Huskers with 65 three-pointers in 2018-19, which was the third-best total by a junior in school history.
- She led the Huskers with 10.1 points and 4.3 assists per game last season.



- Whitish's 12 assists tied for the ninth-best total by a Husker in school history. Only three players in Nebraska history [Rachel Theriot (4), Kathy Hawkins (3), Stacy Imming (1)] have had more than 12 assists in a game.
- Whitish's career high of 29 points came as a sophomore in 2017-18 in back-to-back non-conference wins at Kansas and Drake.
- She owns a team-best 60 career double-figure scoring efforts (12, 2019-20; 17, 2018-19; 18, 2017-18; 13, 2016-17). She has six career 20-point games (1, 2016-17; 3, 2017-18; 1, 2018-19; 1, 2019-20).

CAIN NAMED TO LISA LESLIE AWARD WATCH LIST

- Kate Cain was among the 20 initial candidates for the 2020 Lisa Leslie Award presented by the Naismith Memorial Basketball Hall of Fame and the Women's Basketball Coaches Association (WBCA), which announced the award watch list on Oct. 25. Cain earned her first spot on the Lisa Leslie Award watch list in 2018-19.
- The greatest shot-blocker in Husker history, Cain set the Nebraska record by notching six blocks at Minnesota (Jan. 30). She finished the night with 241 blocks in her 83rd career game. She surpassed the previous Husker mark of 238 (Janet Smith, 1979-82, 136 games).
- Cain followed with 14 points, 13 rebounds and eight blocks against Ohio State (Feb. 2). She set the Nebraska junior class season record against the Buckeyes.
- She added five blocks each against both No. 20 Iowa and No. 18 Indiana before getting six blocks in a win over Penn State to push her junior season record total to 86 - the second-best season total in Nebraska history trailing only her
- own Nebraska record 100 blocks as a freshman in 2017-18. • Cain's 265 career blocks rank 15th in Big Ten history, and (#31) Kate Cain, 6-5, Jr., Center
- she is nine blocks from the league's all-time top 10 (274, Alex Wittinger, Illinois, 2016-19). • Since going without a block for the only time this season at No. 20 Maryland (Jan. 16), Cain has
- recorded three or more blocks in each of her last eight games, including at least five in each of her last five games. She is averaging 6.0 blocks over the last five contests.
 - In Big Ten play, Cain leads the conference with 3.8 blocks and 7.0 defensive rebounds per game.
- In Big Ten action, Cain leads the Huskers with 8.4 rebounds per game. She owns four Big Ten double-doubles this season.
- Cain opened the 2019-20 season by recording eight blocks the third-best total in school history - in a win over Alabama A&M (Nov. 6). She added 10 points and seven rebounds in the win.
- She produced her third consecutive double-double with season highs of 19 points and 15 rebounds to go with six blocked shots in the win over No. 24 Minnesota (Jan. 4). She was named to the Big Ten Weekly Honor Roll (Jan. 6).
- Cain notched her first double-double of the year with 16 points and 12 rebounds in the win over Iowa (Dec. 28).
- She added her second straight double-double with 10 points and 14 rebounds to go with four blocks at Michigan State (Dec. 31).
- Cain added a fourth double-double of the year and 11th of her career with 14 points, 13 rebounds and eight blocks against Ohio State (Feb. 2).



(#3) Hannah Whitish, 5-9, Sr., Guard

- Cain just missed a double-double with 11 points and nine boards in a win at Wisconsin (Jan. 25).
- She had 18 points with seven boards and three blocks vs. Creighton (Nov. 24).
- · Cain played an outstanding all-around game with 15 points, eight rebounds and four blocks in a win over Oral Roberts (Dec. 14).
 - She followed with 13 points and eight rebounds against Manhattan (Dec. 22).
- · Cain played a strong all-around game with 12 points, five rebounds, five blocks and two steals in a win over Duke (Dec. 4). She outperformed Duke's Lisa Leslie Award candidate Jade Williams, limiting Williams to seven points and two rebounds.
- Cain had 12 points, seven rebounds and five blocks to go with two steals at No. 20 Iowa (Feb. 6), before adding 12 points, four boards, five blocks and two steals against No. 18 Indiana (Feb. 9).
 - She produced double figures with 10 points and five rebounds in NU's win over USC (Nov. 29).
- She had 13 points, five rebounds, four blocks and a season-high three assists in a win over Morgan State (Nov. 14).
- Cain set the Nebraska season block record with 100 as a freshman. She finished No. 8 nationally in total blocks, and No. 7 in NCAA D-I and No. 1 in the Big Ten with 3.1 blocks per game in 2017-18.
 - \bullet She set the Nebraska sophomore block record with 79 in 2018-19.
- Cain set the Husker single-game block record while also posting the first points (22), rebounds (14) and blocked shots (11) triple-double in school history in a win over Florida Atlantic (Dec. 19, 2017).
- She became just the sixth player in Big Ten Conference history to record 11 or more blocks and just the 10th Big Ten player to notch double-digit blocks in a single game.
- Cain's 22 points against Florida Atlantic were also a career high, and her three assists against the Owls also tied a career best.
- She owns 38 double-figure scoring efforts, 14 double-figure rebounding games and one doubledigit block game in the first 87 games of her career. She has made 86 straight starts.
- Cain owns 47 games (14, 2019-20; 17, 2018-19; 15, 2017-18) with three or more blocks in her career. She has recorded five or more blocks 15 times - Clemson (6, Nov. 30, 2017), Kansas (5, Dec. 6, 2017), FAU (11, Dec. 19, 2017), Northwestern (5, Jan. 7, 2018), Iowa (5, Jan. 16, 2018), Maryland (Jan. 8, 2019), Michigan State (7, Feb. 17, 2019), Alabama A&M (8, Nov. 6, 2019), Minnesota (6, Jan. 4), Minnesota (6, Jan. 30, 2020), Ohio State (8, Feb. 2, 2020), Iowa (5, Feb. 6, 2020), Indiana (5, Feb. 9, 2020) and Penn State (Feb. 13, 2020).
- Cain was the only player to capture spots on both the Big Ten All-Freshman Team and Big Ten All-Defensive Team in 2017-18. Both five-player teams were chosen by the league coaches.
- She captured four Big Ten Freshman-of-the-Week awards (Nov. 13, Dec. 4, Dec. 11, Dec. 26) during the 2017-18 non-conference.
 - Cain's 56.6 field goal percentage ranked as the second-best mark by a freshman in school history.
- Her 223 rebounds ranked fourth among freshmen in Husker history, and was the sixth NU freshman with 200 boards. She is the only Husker freshman to record 300 points, 200 rebounds and 100 blocks.

ELIELY PREPARED FOR BIG SENIOR SEASON

- \bullet One of the top overall defenders in the Big Ten Conference, Nicea Eliely is showing her all-around game at a higher level in 2019-20.
- Nebraska's defensive MVP in both 2017 and 2019. Eliely led the Huskers with a career-high 54 steals in her third year as a starter in 2018-19. She ranked among the top five players in the Big Ten with 1.8 steals per game last season.
- She needs 27 steals to join the top 10 in Husker history in that category.
- Eliely's 110 career starts at Nebraska are the most by any current Husker. She has started 81 consecutive games, which trails only Kate Cain's 86 straight starts among the Huskers.
- Eliely is one of only 12 players in Nebraska history to reach the combined career milestones of 900 points (916), 400 rebounds (440) and 200 assists (246).
- Through 25 games, Eliely is averaging 8.7 points, 4.1 rebounds, 2.4 assists and 1.1 steals.
- Eliely tied her career high with 19 points at Maryland (Jan. 16). She hit 6-of-10 shots from the field, including both of her three-point attempts and all five free throws.
- She set her career high with 19 points as a freshman against Cal (Dec. 4, 2016). She scored a season-high 18 points as a junior against No. 7 Maryland (Feb. 14, 2019).
- She owns 38 career double-figure scoring efforts, including 15 points, five rebounds, three assists and two steals against Purdue (Jan. 22).
- Eliely added 14 points on 5-of-6 shooting at Michigan State (Dec. 31). She also had 11 points and three second-half three-pointers in Nebraska's comeback win over Michigan (Jan. 19).
- She had 13 points in a win over SIUE (Nov. 17), 12 points in wins over Iowa (Dec. 28), USC (Nov. 29) and Morgan State (Nov. 14) and 10 in a 90-85 overtime win at Missouri (Nov. 10).
- Eliely produced her first career double-double with 12 points and a career-high 15 rebounds in the win over Morgan State (Nov. 14). She added three blocks against the Bears.
- She added a second straight double-double with game highs of 13 points, 10 rebounds, four steals and two blocks to go along with three assists in a win over SIUE (Nov. 17).



(#5) Nicea Eliely, 6-1, Sr., Guard/Forward

NEBRASKA

2019-20 QUICK FACTS
InstitutionUniversity of Nebraska
Location Lincoln, Neb.
Population
Enrollment
Founded1869
NicknameCornhuskers, Huskers
ColorsScarlet and Cream
Home ArenaPinnacle Bank Arena
Capacity
Conference Big Ten Athletic Director Bill Moos
2019-20 Overall Record16-9
Home Record10-9
Away Record2-5
Neutral Record2-0
Big Ten Record6-8
2018-19 Overall Record14-16
Big Ten Record9-9
Head CoachAmy Williams
Alma Mater/YearNebraska/1998
Record at Nebraska58-58 (Fourth season)
Career Record251-167 (13th season)
NCAA Div. I Record154-102 (Eighth season) Williams' Nebraska Home Record36-26
Big Ten Conference Record
Big Ten Home Record17-16
Big Ten Road Record12-19
Big Ten Tournament Record1-3
Assistant Coaches:Tom Goehle
Chuck Love
Tandem Mays
Director of OperationsAmanda Hart
Director of Recruiting Operations Katie Adams
Strength Coach Stuart Hart
Athletic Trainer Ashley Rudolph
Graduate Assistant Manager Kristina Bayton Basketball Office Phone(402) 472-6462
Basketball Office Fax(402) 472-0462
Women's Basketball Contact Jeff Griesch
Communications Office Phone (402) 472-2263
Griesch's Direct Line(402) 472-7775
Griesch's Cell Phone(402) 540-0279
Griesch's E-mailjgriesch@huskers.com
Communications Fax(402) 472-2005
Best Way to Contact Williams Through Griesch
Starters Returning/Lost5/1
Letterwinners Returning/Lost10/1
Newcomers
Returning Starters (5, 2018-19 Stats)
Hannah Whitish, Sr., G (10.1 ppg, 2.9 rpg, 4.3 apg) Taylor Kissinger, Jr., G/F (8.9 ppg, 3.2 rpg)
Nicea Eliely, Sr., G/F (7.9 ppg, 3.8 rpg, 1.8 spg)
Kate Cain, Jr., C (7.5 ppg, 5.9 rpg, 2.6 bpg)
Kayla Mershon, So., F (3.2 ppg, 3.0 rpg)
Others Returning (5, 2018-19 Stats)
Sam Haiby, So., G (10.0 ppg, 3.0 rpg, 2.6 apg)
Leigha Brown, So., G/F (9.6 ppg, 2.6 rpg)
Ashtyn Veerbeek, So., F (6.9 ppg, 5.5 rpg)
Kristian Hudson, RSr., G (2.4 ppg, 1.6 rpg)
Grace Mitchell, Sr., F (1.0 ppg, 1.0 rpg)
Starters Lost (1, 2018-19 Stats)
Maddie Simon, F (6.8 ppg, 3.1 rpg)
Others Lost (0)
2019-20 Newcomers (3)
2019-20 Newcomers (3)
2019-20 Newcomers (3) Isabelle Bourne, 6-2, Fr., F Trinity Brady, 5-11 Fr., G

HUSKER CAREER HIGHS

SCORING
Player (Game, Date)
Poin
Leigha Brown (vs. Purdue, 2/10/19)
Hannah Whitish (at Drake, 12/9/17; at Kansas, 12/6/17)
Sam Haiby (at Missouri, 11/10/19)
Taylor Kissinger (vs. Arkansas, 11/16/17)
Kate Cain (vs. Florida Atlantic, 12/19/17)
Nicea Eliely (at Maryland, 1/16/20; vs. Cal, 12/4/16)
Ashtyn Veerbeek (at Illinois, 1/17/19)
Isabelle Bourne (vs. Ohio State, 2/2/20)
Grace Mitchell (vs. UMKC, 11/14/17)
Kayla Mershon (vs. Maryland, 1/9/19)
Trinity Brady (at Rutgers, 1/12/20)
Kristian Hudson (vs. Drake, 11/7/18)
Makenzie Helms (vs. Penn St., 2/13/20; vs. Indiana, 2/9/20)

REBOUNDING

REBOUNDING
Player (Game, Date)
Kate Cain (vs. Penn State, 2/22/18)
Nicea Eliely (vs. Morgan State, 11/14/19)
Ashtyn Veerbeek (vs. San Jose State, 12/8/18)
Taylor Kissinger (vs. Kansas, 12/5/18)
Hannah Whitish (vs. SIUE, 11/17/19)
Isabelle Bourne (at Rutgers, 1/12/20; vs. Wisconsin, 1/9/20)
Sam Haiby (vs. Minnesota, 1/4/20)
Leigha Brown (vs. Alabama A&M, 11/6/19)
Kayla Mershon (vs. N'Western, 1/24/19; vs. Kansas, 12/5/18)
Grace Mitchell (vs. Upstate, 11/11/18; vs. Ark., 11/16/17)
Trinity Brady (vs. Manhattan, 12/22/19)
Kristian Hudson (Three Times, vs. Alabama A&M 11/6/19)
Makenzie Hellms (vs. Sacred Heart, 11/30/19) Rebounds 20

ASSISTS

ASSISTS
Player (Game, Date)
Assist Hannah Whitish (at Purdue, 1/31/19)
Sam Haiby (vs. Denver, 12/15/18)
Nicea Eliely (vs. ORU, 12/14/19)
Leigha Brown (vs. Morgan St., 11/14/19; vs. Denver, 12/15/18)
Taylor Kissinger (vs. Duke, 12/4/19; vs. Arkansas, 11/16/17)
Ashtyn Veerbeek (vs. ORU, 12/14/19)
Kate Cain (Seven Times, at Maryland, 1/16/20)
Makenzie Helms (vs. Indiana, 2/9/20)
Kristian Hudson (Three Times, vs. ORU, 12/14/19)
Kayla Mershon (vs. lowa, 2/25/19; vs. Michigan, 12/28/18)
Isabelle Bourne (Three Times, vs. Sacred Heart, 11/30/19)
Trinity Brady (vs. Iowa, 12/28/19)
Grace Mitchell (vs. CCU, 11/24/17; at Mich. St., 1/7/17)

STEALS
Player (Game, Date)
Nicea Eliely (vs. Minnesota, 1/20/19)
Sam Haiby (at Wisconsin, 1/25/20)
Hannah Whitish (Three Times, vs. Ohio St., 2/2/20)
Taylor Kissinger (at Ohio St., 12/31/18; vs. Buffalo, 11/23/17)
Leigha Brown (Four Times, vs. Duke, 12/4/19)
Isabelle Bourne (Three Times, vs. Ohio St., 2/2/20)
Trinity Brady (vs. Iowa, 12/28/19)
Kate Cain (10 Times, at Iowa, 2/6/20)
Kristian Hudson (vs. Morgan St., 11/14/19; vs. Drake, 11/7/18)
Kayla Mershon (Seven Times, at Penn State, 3/2/19)
Grace Mitchell (Three Times, vs. Kansas, 12/5/18)
Ashtyn Veerbeek (Four Times, vs. Penn St., 2/13/20)

BLOCKED SHOTS

Player (Garne, Date)
Kate Cain (vs. FAU, 12/19/17) - school record
Nicea Eliely (vs. Kansas, 12/5/18)
Ashtyn Veerbeek (Three Times, vs. Northwestern, 1/24/19)
Isabelle Bourne (Three Times, vs. Indiana, 2/9/20)
Leigha Brown (vs. Indiana, 2/9/20)
Leigha Brown (vs. Indiana, 2/9/20)
Laylor Kissinger (Three Times, vs. Minnesota, 1/20/19)
Kayla Mershon (vs. Penn St., 2/13/20) at Arkansas, 12/18/18)
Hannah Whitish (vs. Maryland, 3/3/18)
Trinity Brady (vs. Manhattan, 12/22/19)
Sam Haiby (10 Times, vs. Penn St., 2/13/20)
Grace Mitchell (Nine Times, at Iowa, 2/6/20)

MINUTES PLAYED

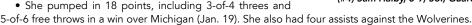
MINUTES PLAYED
Player (Game, Date)
Minutes
Hannah Whitish (vs. Michigan State, 2/26/17)
Kate Cain (vs. Michigan, 1/13/18)
Nicea Eliely (vs. Illinois, 3/1/17)
S7
Taylor Kissinger (at Washington State, 11/16/18)
S6 Sam Haiby (at Missouri, 11/10/19)
Leigha Brown (at Missouri, 11/10/19)
S3
Ashtyn Veerbeek (at Rutgers, 1/12/20)
S3
Kayla Mershon (vs. Purdue, 2/10/19)
S1
Sabelle Bourne (vs. Ohio State, 2/2/20)
S7
Grace Mitchell (at Illinois, 1/15/17)
Z7
Kristian Hudson (vs. USC Upstate, 11/11/18)
Z1
Trinity Brady (vs. Manhattan, 12/22/19)
Makenzie Helms (vs. Penn State, 2/13/20)
TUBEE DOINTERS MADE

THREE-POINTERS MADE THREE-POINTERS MADE
Player (Game, Date)
3FG Made
Taylor Kissinger (vs. Duke, 12/4/19; vs. USC Upstate, 11/11/18) 6
Hannah Whitish (Ihree Times, vs. Michigan, 1/19/20)
Leigha Brown (Three Times; vs. Manhattan, 12/22/19)
4 Nicea Eliely (vs. Illinois, 3/1/17)
4 Ashtyn Veerbeek (at Rutgers, 1/12/20)
5am Haiby (Four Times, vs. Michigan, 1/19/20)
1 Isabelle Bourne (vs. Iowa, 12/28/19)
2 Trinity Brady (at Rutgers, 1/12/20)
2 Kristian Hudson (vs. USC Upstate, 11/11/18)
2 Grace Mitchell (vs. Southern, 11/20/19)
2 Kayla Mershon (10 Times, vs. Purdue, 1/22/20) Grace Witchen (vs. 50ddfern, 1772) Kayla Mershon (10 Times, vs. Purdue, 1/22/20)

- Eliely had 12 points, four rebounds and five assists in a win over Iowa (Dec. 28).
- She pitched in nine points while going 4-for-5 from the field in a win over Duke (Dec. 4).
- · She followed with a career-high seven assists while adding six points, five rebounds, three steals and two blocked shots in a win over Oral Roberts (Dec. 14).
- Eliely had a career-high six steals in a win over No. 23 Minnesota (Jan. 20, 2019), when she had five in the fourth quarter to help the Huskers hold the Gophers without a field goal for the game's final six minutes. She added five steals at Wisconsin (Jan. 27, 2019).

HAIBY EARNS TWO BIG TEN WEEKLY HONORS

- Sophomore Sam Haiby ranks second among the Huskers in scoring (10.5 ppg) and assists (3.4 apg) while leading Nebraska in steals (1.5 spg) on the season.
- Haiby erupted for a career-high 28 points on 11-of-19 shooting to power Nebraska to a 90-85 OT win at Missouri (Nov. 10). She tied a career high with three threes against the Tigers, including the game-tying triple with three seconds left to send the game to OT tied at 76. She scored NU's first eight points and added 18 points after halftime, including two free throws with 13.3 seconds left to seal the win.
- Haiby helped the Huskers go 2-0 in her first week as a starter by leading Nebraska with 18.0 points per game to earn a spot on the Big Ten Weekly Honor Roll (Nov. 11).
- She added her second 20-point game of the year and third of her career with 20 points and a career-high four steals in a win over Oral Roberts (Dec. 14). She earned her second Big Ten Weekly Honor Roll selection (Dec. 16) this season.
- Haiby had 19 points at Michigan State (Dec. 31), when she had 15 points on 6-of-6 shooting in the first half.



- Haiby added 17 points and a career-high eight boards in a win over No. 24 Minnesota (Jan. 4).
- She had 11 points and a season-high seven assists to go with three steals, three rebounds and a block in a win over Wisconsin (Jan. 9). She added 11 points, six boards, three assists and a career-high five steals to help the Huskers complete a season sweep of the Badgers (Jan. 25).
 - Haiby produced 17 points, seven rebounds and four assists against Creighton (Nov. 24).
- She managed 10 points while leading the Huskers in rebounds (6), assists (5) and steals (3) and adding a block against Purdue (Jan. 22).
- Haiby had 10 points and six assists in a win over Manhattan (Dec. 22), and 10 points in wins over lowa (Dec. 28), Penn State (Feb. 13) and Southern (Nov. 20). She also had 10 at Minnesota (Jan. 30).
- She opened the season with her first career start in a win over Alabama A&M (Nov. 6). She scored eight points against the Bulldogs, Morgan State (Nov. 14) and SIUE (Nov. 17).
- Haiby finished her freshman season as Nebraska's second-leading scorer with 10.0 points per game while coming off the bench in all 30 contests in 2018-19.
- Haiby scored a season-high 20 points early in her freshman season at Washington State. All 20 came after halftime for the Huskers.
- She was named the Big Ten Freshman of the Week (Feb. 4, 2019) after scoring her then-Big Tenbest with 17 points against Indiana (Feb. 3, 2019), which followed a 13-point effort in a road win at Purdue (Jan. 31, 2019).
- Haiby produced double figures in each of Nebraska's final four games of 2018-19. For the season, she finished in double figures 15 times. She owns 29 double-digit scoring efforts in her career, including 14 as a sophomore in 2019-20.
 - She ranked second among the Huskers with 78 assists (2.6 apg) as a freshman.
 - Haiby led the Huskers in free throws made (76) and attempted (106) in 2018-19.

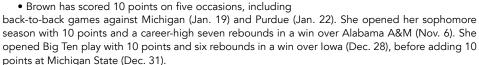
BROWN BATTLING FOR BIG TEN SIXTH PLAYER AWARD

- Leigha Brown is a leading contender for Big Ten Sixth Player of the Year honors in 2019-20.
- Through 25 games, the 6-1 guard/forward from Auburn, Ind., leads the Huskers in scoring with 13.8 points per game, while adding 3.6 rebounds and 2.0 assists off the bench.
- Brown is the only player among the top 30 scorers in the Big Ten who has not started a game this year. The only other non-starter among the league's top 30 scorers is Ohio State freshman Kierstan Bell (11.3 ppg), who has made 10 starts.
- Brown leads the Huskers in free throws made (100) and attempted (129) while shooting 77.5 percent at the line. She is the first Husker guard to make 100 free throws in a season since 2013 WNBA . first-round draft pick Lindsey Moore in 2012-13 (121-150, .807).
- Brown erupted for a season-high 25 points to go along with five rebounds and four assists in the win over Manhattan (Dec. 22). Brown tied her career high with four three-pointers against the Jaspers. She had 18 points in the first half.
- Brown went off for 24 points while grabbing five rebounds to play a major role in Nebraska's 90-85 OT win at Missouri (Nov. 10). She scored 18 points after halftime to help the Huskers, and she added a huge assist on Sam Haiby's game-tying three-pointer to send the contest to overtime.



(#4) Sam Haiby, 5-9, So., Guard

- She added her third 20-point effort of the year with 20 points, including eight in the fourth quarter, to help Nebraska rally from a 10-point deficit to a win at Wisconsin (Jan. 25).
- Brown produced 20 points at Iowa (Feb. 6) and added her fifth 20-point performance of the year in a win over Penn State (Feb. 13).
- She led Nebraska with 19 points, including 15 in the second half, at No. 20 Maryland (Jan. 16). She hit 6-of-9 shots from the field including both of her three-point attempts.
- Brown added a game-high 16 points while tying her career high with five assists in a win over Morgan State (Nov. 14). She scored 16 more in a win over Southern (Nov. 20), while pitching in four rebounds and three assists, before contributing 16 again in NU's win over USC (Nov. 29).
- She scored 15 points against Wisconsin (Jan. 9) and a team-high 15 at Minnesota (Jan. 30). She added 15 points in Nebraska's win over Oral Roberts (Dec. 15) and had 14 points and four rebounds against Creighton (Nov. 24).
- She scored 12 points including a pair of threes in a win over SIUE (Nov. 17).



- She owns 19 double-figure efforts on the year, including 12 games with 15 or more points.
- Brown ranked second among the Huskers in scoring during Big Ten play last season with 10.2 points per game to finish the year with averages of 9.6 points, 2.6 rebounds and 1.5 assists.
- She showed her explosiveness several times as a freshman, including a career-high 30-point outburst in a win over Purdue at Pinnacle Bank Arena (Feb. 10, 2019). She scored 22 in the second half against the Boilermakers to earn a spot on the Big Ten Weekly Honor Roll (Feb. 11, 2019).
- Brown had 20 points at NCAA Elite Eight qualifier Iowa (Jan. 3, 2019), which followed a 19-point effort in a win at Ohio State (Dec. 31, 2018). Those two performances earned Brown Big Ten Freshman-of-the-Week honors (Jan. 7, 2019).
 - Brown started Nebraska's final six games of 2018-19 after coming off the bench the first 24.
- She owns 31 double-figure scoring efforts in her career (19, 2019-20; 12, 2018-19), including seven 20-point games.
- During a three-game European Tour in August of 2019, Brown led the Huskers by averaging 19.7 points per game in wins over teams from Italy and Spain.

VEERBEEK WORKING FOR BIGGER ROLE IN 2020

- Ashtyn Veerbeek has worked hard to make greater contributions for the Huskers in 2019-20.
- The 6-2, sophomore, forward from Sioux Center, Iowa, has proven herself as one of the hardest working Huskers, claiming the team's 2019 Lifter-of-the-Year Award as a freshman.
- Through 24 games as a starter this season, Veerbeek is averaging 7.4 points and 4.7 rebounds to go along with 1.0 assist per game. She is shooting 43.6 percent from the field, including 35.8 percent (19-53) from three-point range and 75.5 percent (37-49) from the free throw line.
- Veerbeek has already produced more three-pointers (19-11), assists (25-18) and steals (15-9) than she did all last season for the Huskers from her power forward spot.
- She put up a season-high-tying 14 points at Rutgers (Jan. 12) when she set a career high by connecting on 4-of-7 three-pointers. She added five boards and three assists.
- Veerbeek set a season high with 14 points on a perfect shooting night in a win over Duke (Dec. 4). She went 5-for-5 from the field, including 3-for-3 from three-point range, while hitting her only free throw attempt. She added five rebounds.



(#13) Ashtyn Veerbeek, 6-2, So., Forward

- She put up 13 points against Purdue (Jan. 22) and also scored 13 to go along with six rebounds in a win over Morgan State (Nov. 14).
- Veerbeek had 12 points and eight rebounds in a win over Southern (Nov. 20), and 12 points, four rebounds, two steals and a block in a win over Penn State (Feb. 13).
- She had 11 points on 3-of-5 three-point shooting in a road win at Wisconsin (Jan. 25). Veerbeek's third three came with less than a minute left and gave Nebraska the lead for good to help complete a fourth-quarter rally from a 10-point deficit.
 - She sat out a win over Manhattan (Dec. 22) after suffering an ankle sprain against ORU (Dec. 14).
 - Veerbeek opened the season by making her first start in a win over Alabama A&M (Nov. 6). She

Ê	
HUSKERS	
H	1
	4

(#32) Leigha Brown, 6-1, So., Guard/Forward

HUSKERS BY THE NUMBERS	
NEB leads after 1st quarter	11-4
NEB trails after 1st quarter	5-2
NEB tied after 1st quarter NEB leads at the half	0-2 14-3
NEB trails at the half	1-5
NEB is tied at the half	1-1
NEB leads after 3rd quarter	13-3
NEB trails after 3rd quarter NEB tied after 3rd quarter	2-6 1-0
NEB in overtime	1-1
NEB attempts more FG than opponent	5-3
NEB attempts fewer FG than opponent	9-6
NEB attempts same FG as opponent	2-0
NEB makes more FG than opponent	13-2
NEB makes fewer FG than opponent	3-6
NEB makes same FG as opponent	0-1
NEB has better FG Pct. than opponent	13-5
NEB has worse FG Pct. than opponent	3-4
NEB shoots 50 percent or better FG	0-0
NEB shoots less than 50 percent FG	16-9
NEB shoots 40 percent or better FG	15-5
NEB shoots less than 40 percent FG	1-4
NEB shoots more FT than opponent	11-4
NEB shoots fewer FT than opponent	5-5
NEB shoots same FT as opponent	0-0
NEB makes more FT than opponent	12-4
NEB makes fewer FT than opponent	3-6
NEB makes same FT as opponent	1-0
NEB has more rebounds than opponent	11-3
NEB has fewer rebounds than opponent	4-5 1-1
NEB has same rebounds as opponent	
NEB has more O-rebounds than opponent	7-3 9-4
NEB has fewer O-rebounds than opponent NEB has same O-rebounds as opponent	9-4 0-2
NEB has more assists than opponent NEB has fewer assists than opponent	14-2 2-7
NEB has same assists as opponent	0-0
NEB has more turnovers than opponent	8-5
NEB has fewer turnovers than opponent	7-4
NEB has same turnovers as opponent	1-0
NEB has more steals than opponent	7-4
NEB has fewer steals than opponent	6-5
NEB has same steals as opponent	3-0
NEB has more blocks than opponent	14-7
NEB has fewer blocks than opponent NEB has same blocks as opponent	2-2 0-0
NEB commits more fouls than opponent	5-4
NEB commits fewer fouls than opponent	11-4
NEB commits same fouls as opponent	0-1
Games are decided by 20 or more points Games are decided by 10 or more points	5-0
Games are decided by 10 or more points	11-2
Games are decided by 9 or fewer points Games are decided by 5 or fewer points	5-7 4-3
Games are decided by 3 or fewer points	2-0
Overtime Games	1-1
Playing on Monday	0-0
Playing on Tuesday	0-1
Playing on Wednesday Playing on Thursday	3-1 3-3
Playing on Friday	1-0
Playing on Saturday	5-0
Playing on Sunday	4-4
Playing in November	7-1
Playing in December Playing in January	4-1 4-4
Playing in February	1-3

ASSOCIATED PRESS TOP 25 - WEEK 15

(MONDAY, FEB. 10, 2020)

1-South Carolina (21-1) [27] 747 (1)
2-Baylor (21-1) [3]716 (2)
3-Oregon (22-2) 697 (3)
4-NC State (22-1)
5-UConn (20-2)
6-Mississippi State (22-3) 605 (8)
7-UCLA (21-2) 576 (10)
8-Stanford (21-3)547 (6)
9-Louisville (21-3)506 (5)
10-Maryland (20-4) 450 (13)
11-Oregon State (19-5) 428 (9)
12-Arizona (19-4) 426 (12)
13-DePaul (22-3)
14-Florida State (20-4) 368 (17)
15-Gonzaga (23-2) 324 (11)
16-Texas A&M (18-5)251 (16)
17-lowa (20-4)
18-Kentucky (18-5)221 (15)
19-Northwestern (19-3) 191 (21)
20-Indiana (19-6) 176 (18)
20-South Dakota (22-2) 146 (21)
22-Arizona State (16-8) 128 (19)
23-Arkansas (19-5) 118 (25)
24-Missouri State (20-3) 106 (24)
25-Tennessee (17-6) 47 (23)
Note: Nebraska 2019-20 opponents in italics.
Opponents Receiving Votes:

USA TODAY COACHES TOP 25 (TUESDAY FEB. 11, 2020)

(I OLODAI, I LD. II, 2020)
1-South Carolina (23-1) [17] 782 (2
2-Baylor (21-1) [12]774 (1
3-Oregon (22-2) [3]
4-NC State (22-1) 668 (7)
5-Mississippi State (22-3) 643 (8
6-UConn (20-3) 620 (6
7-Stanford (21-3) 610 (5
8-UCLA (21-2) 604 (10
9-Louisville (21-3)538 (4)
10-Maryland (20-4)
11-Oregon State (19-5) 471 (9
12-Arizona (19-4)
13-DePaul (22-3) 414 (14
14-Florida State (20-4) 344 (18
15-Gonzaga (23-2) 334 (11)
16-South Dakota (22-2)
17-Missouri State (20-3) 242 (19
18-Texas A&M (18-5)239 (16
19-Kentucky (18-5)212 (15
20-lowa (20-4)
21-Northwestern (20-3) 179 (23
22-Florida Gulf Coast (24-2) 120 (24
23-Indiana (19-6)
24-Arizona State (16-8) 88 (21
25-Princeton (17-1)86 (NR
Note: Nebraska 2019-20 opponents in italics
Opponents Receiving Votes:
<u> </u>

scored Nebraska's first points with a three on her way to finishing with 10 points and six rebounds.

- She had 10 points, six rebounds and a career-high-matching two steals against SIUE (Nov. 17).
- Veerbeek owns nine double-figure scoring efforts this season.
- She had nine points, five rebounds, three assists, a block and a steal in a 90-85 OT win at Missouri (Nov. 10). Veerbeek pitched in nine points and six rebounds against Creighton (Nov. 24).
- She had seven points, seven rebounds and a career-high four assists in a win over ORU (Dec. 14), despite suffering an ankle sprain in the second half.
 - Veerbeek scored seven points, including Nebraska's first five, in a win over Wisconsin (Jan. 9).
 - Veerbeek had five points, a season-high 10 rebounds and two blocks in a win over USC (Nov. 29).
 - Last season, Veerbeek averaged 6.9 points and ranked second with 5.5 rebounds per game.
- Veerbeek scored a career-high 19 points and grabbed eight rebounds in a win at Illinois (Jan. 17, 2019). It was one of seven double-figure scoring efforts for Veerbeek on the year.
- She notched her first career double-double with 14 points and a career-high 14 rebounds in a win over San Jose State (Dec. 8, 2019).
- Veerbeek earned a spot on the Miami Thanksgiving Classic All-Tournament Team by producing 13 points and nine rebounds in a win over NCAA Tournament-bound Radford (Nov. 25, 2018).

MERSHON PREPARED FOR ANY ROLE INSIDE

- Kayla Mershon is ready to provide any kind of contribution needed inside for the Huskers as a sophomore in 2019-20.
- The 6-3 forward from Chanhassen, Minn., started Nebraska's final 14 games of 2018-19, providing defensive stability and solid all-around play. Mershon averaged 3.2 points and 3.0 rebounds while also owning Nebraska's best assist-to-turnover ratio (27-12) on the season.
- Mershon is averaging 1.4 points and 2.4 rebounds in 2019-20. She made her only start against Manhattan (Dec. 22) in place of an injured Ashtyn Veerbeek. Mershon finished with four points, four rebounds, two assists and a steal.
- She opened her sophomore season with four points, five rebounds and a block in a win over Alabama A&M (Nov. 6).
- She matched her season highs with four points and a steal in a win over Sacred Heart (Nov. 30).
- Mershon scored four points, two rebounds and a steal in 16 minutes off the bench in a win over ORU (Dec. 14).
- She added four rebounds, a block and a steal in NU's 90-85 OT win at Missouri (Nov. 6). She pitched in two points, four boards and a block in a win over Morgan State (Nov. 14) and had a season-high six rebounds vs. Creighton (Nov. 24).



(#44) Kayla Mershon, 6-3, So., Forward

• She added five rebounds and an assist in Nebraska's win over No. 24 Minnesota (Jan. 4), before getting two points and four boards - all in the first half - at Minnesota (Jan. 30). Mershon also had five rebounds, including four on the offensive end, to go with a career-high two blocks in the win over Penn State (Feb. 13).

GRADUATE TRANSFER HUDSON RETURNS AFTER REDSHIRT

- Nebraska graduate transfer Kristian Hudson returned to the court by scoring four points, grabbing three rebounds and dishing out an assist in NU's win over Alabama A&M (Nov. 6).
- Hudson is averaging 1.0 points and 0.8 rebounds this season, while playing in 16 games.
- She ignited the Huskers with a second-quarter three-pointer her first of the season to spark a 14-5 Nebraska surge that put the Huskers in control the rest of the game in a 78-69 win over Iowa (Dec. 28).
- The 5-5 guard from Birmingham, Ala., averaged 2.4 points and 1.6 rebounds through Nebraska's first seven games last season before missing a win over Kansas (Dec. 5, 2019).
- She missed the final 23 games of 2018-19 with a foot injury that required surgery in December, 2018.
- Hudson was a three-year starter at Florida International before joining the Huskers late in the summer of 2018, following her graduation from FIU.
- She had 1,076 points, 372 rebounds, 383 assists and 107 steals in 89 games with 87 starts at FIU. She averaged 14.5 points and 4.5 rebounds per game as a senior in 2017-18.
- Hudson ranks 11th in points (1,109) and fifth in assists (399) among active Big Ten players.

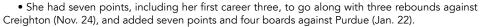


(#11) Kristian Hudson, 5-5, RSr., Guard

Overall

AUSTRALIAN BOURNE BRINGS STRONG IDENTITY

- Isabelle Bourne is averaging 6.1 points and 4.7 rebounds through the first 25 games of her college career, including career highs with 13 points, three blocks and two steals in a career-high 27 minutes against Ohio State (Feb. 2).
- She added 11 points and a career-high eight rebounds in a win over Wisconsin (Jan. 9), before adding her third doubledigit effort in Big Ten play with 11 points and four boards in a win over Penn State (Feb. 13).
- Bourne had nine points and a career-high-tying eight rebounds at Rutgers (Jan. 12).
- Over the last 11 games, Bourne is averaging 8.4 points and 4.8 rebounds. She has scored at least five points in all 11 games. She also has 15 of her 22 blocks on the season during the stretch, including three games with three blocks.
- Bourne played big in Nebraska's big games early in her career, including then-career highs of eight points and seven rebounds in a Big Ten-opening win over lowa (Dec. 28). She scored eight straight points in the second quarter while knocking down two threes to cap a 14-5 surge that put the Huskers in the lead the rest of the way.
- The 6-2 freshman from Canberra, Australia, had six points, seven rebounds in a win over Duke, after getting eight points and six boards in a win over USC (Nov. 29) at the South Point Shootout.



• Bourne was a major factor in Australia's silver medal at the FIBA U19 World Cup, averaging 8.4 points, 5.1 rebounds and 1.1 assists in 23.1 minutes per game over seven contests for the Gems.

- Australia went 5-2 at the World Cup with both losses to the USA U19 team, including an overtime setback in the gold medal game.
- One of the most talented young players in Australia, Bourne joined the Huskers in August of 2019 after helping the Gems to a silver medal at 2019 FIBA Under-19 World Cup in Bangkok, Thailand, July 20-28.
- The Australian U19 National Team entered the tournament ranked No. 7 in the world, but came up just short of the gold medal, falling 74-70 in overtime to the United States.
 - Bourne averaged 8.4 points, 5.1 rebounds and 1.1 assists in 23.1 minutes for the Gems.
- In 2017, Bourne led Australia's U17 team to gold at the Oceania Championship in Guam by averaging 19 points, 9.8 rebounds and 2.6 assists to claim a spot on the all-tournament team.
- She was also the MVP of the 2017 FIBA Under-18 Asia Cup 3-on-3 tournament in Mongolia, leading her team to another gold medal. Bourne was also named to the Gems squad for the 2018 FIBA Under-18 Asian Championships.
- •Bourne trained at the Australian Institute of Sport and Basketball Australia's Centre of Excellence. She was a developmental player in the University of Canberra Capitals program.
- •Issie's sister, Callie, is a sophomore at Idaho State. Callie, a 5-9 guard, led ISU in scoring (12.7 ppg) and rebounding (7.0 rpg) to go along with 1.9 assists and 1.5 steals through 23 games this season for the Bengals. She had a career-high 26 points in a win at Weber State (Jan. 16). Last season, she averaged 4.1 points and 3.6 rebounds while starting 20 games. Their older sister, Emma, plays in the Canberra Capitals Academy.

BRADY MAKES IMPACT AFTER MISSING FIRST 10 GAMES

- Trinity Brady made her regular-season collegiate debut in Nebraska's non-conference finale against Manhattan (Dec. 22). Brady finished with two points, four rebounds, one assist and one block in 16 minutes off the bench.
- Brady put together the most productive game of her young career with seven points on 2-for-2 three-point shooting in just nine minutes off the bench at Rutgers (Jan. 12).
- Brady, who has played in 15 straight games, added five points as part of a 10-0 Nebraska run midway through the second quarter against No. 18 Indiana. The run helped the Huskers rally from a 25-point first-half deficit to tie the game in the fourth before losing in the closing seconds.
 - She is averaging 1.7 points and 1.1 rebounds per game.
- She contributed three points, two assists and a steal in the Big Ten-opening win over Iowa (Dec. 28). Brady's first career three-pointer gave Nebraska a 30-27 second-quarter lead early in a 14-5 surge that put the Huskers in control the rest of the game.
- Brady added two points, two rebounds and two steals at Michigan State (Dec. 31). She ignited a 10-0 Husker run in the first quarter to help Nebraska maintain the lead for more than 30 minutes.
- Brady missed Nebraska's first 10 regular-season games after sustaining a concussion in the Huskers' exhibition win over Rogers State (Nov. 2). Brady took contact to her head and neck area late in the game against the Hillcats, but finished with eight points and eight rebounds in the game.
- The final piece of Nebraska's three-player recruiting class, Brady came to Nebraska after completing her senior season at Hamilton Heights Christian Academy in Chattanooga, Tenn. She was ranked as the No. 106 player overall in the 2019 class by Prospects Nation.
- The Lady Hawks finished the season No. 18 in the USA Today Super 25 rankings with a 22-3 overall record. Hamilton Heights Christian Academy fell to Riverdale Baptist in the NACA Championships.
 - Brady competed for Lawrence North High School in Indianapolis her first three seasons.



(#34) Isabelle Bourne, 6-2, Fr., Forward

Maryland (#10) 21-4 (12-2) 21-3 (11-2) Northwestern (#19) lowa (#17) 20-5 (11-3) Indiana (#20) 20-6 (10-4) 15-9 (8-5) 17-7 (7-6) **Ohio State** Rutgers Michigan Purdue 16-10 (7-7) Nebraska 16-9 (6-8) 12-12 (5-8) 10. Michigan State

2019-20 BIG TEN STANDINGS

 11. Minnesota
 15-10 (5-9)

 12. Wisconsin
 11-14 (3-11)

 13. Illinois
 11-13 (2-11)

 14. Penn State
 7-18 (1-13)

THIS WEEK IN THE BIG TEN

Monday, February 10 Michigan at Minnesota, 6 p.m. [BTN] Michigan State at Northwestern, 8 p.m. [BTN]

Thursday, February 13
Iowa at Maryland, 5 p.m. [BTN]
Northwestern at Michigan, 6 p.m. [BTN+]
Rutgers at Michigan State, 6 p.m. [BTN+]
Minnesota at Ohio State, 6 p.m. [BTN+]
Indiana at Illinois, 7 p.m. [BTN+]
Penn State at Nebraska, 7 p.m. [NET/BTN+]
Purdue at Wisconsin, 7 p.m. [BTN+]

Sunday, February 16
Michigan at Rutgers, 11 a.m. [BTN]
Ohio State at Indiana, 1 p.m. [BTN]
Maryland at Penn State 1 p.m. [BTN+]
Purdue at Illinois, 2 p.m. [BTN+]
Wisconsin at Iowa, 2 p.m. [BTN+]
Nebraska at Northwestern, 2 p.m. [BTN+]

Monday, February 17 Minnesota at Michigan State, 6 p.m. [BTN]

2020 BIG TEN PRESEASON TOP FIVE

Coaches Media
1. Maryland Maryland
2. Michigan State Michigan State
3. Indiana Michigan State
4. Michigan Indiana
5. Purdue Minnesota

BIG TEN PLAYER OF THE YEAR

Kaila Charles, Sr., G, Maryland (Coaches & Media)

PRESEASON ALL-BIG TEN

Ali Patberg, Jr., G, Indiana
Kathleen Doyle, Sr., G, Iowa
Kaila Charles, Sr., G, Maryland
Taylor Mikesell, So., G, Maryland
Naz Hillmon, So., F, Michigan
Shay Colley, Sr., G, Michigan State
Destiny Pitts, Jr., G/F, Minnesota
Lindsey Pulliam, Jr., G, Northwestern
Dorka Juhasz, So., F, Ohio State (Coaches Only)
Ae'Rianna Harris, Sr., F, Purdue
Karissa McLaughlin, Jr., G, Purdue

BIG TEN WEEKLY HONORS

Monday, February 10 Player of the Week Kaila Charles, Maryland

Freshmen of the Week Ashley Owusu, Maryland

Honor Roll Kathleen Doyle, Iowa Naz Hillmon, Michigan Abby Laszewski, Wisconsin

NU CAREER 20-POINT GAMES	
Leigha Brown (7) vs. Purdue (2/10/19)	30
vs. Manhattan (12/22/19)	25
at Missouri (11/10/19) vs. Penn State (2/13/20)	24 20
at lowa (2/6/20) at Wisconsin (1/25/20)	20 20
at Iowa (1/3/19)	20
Hannah Whitish (6) at Drake (12/9/17)	29
at Kansas (12/6/17)	29
at Purdue (1/31/19) Michigan State (2/26/17)	28 24
Michigan (1/19/20) at Illinois (1/10/18)	20 20
Sam Haiby (3)	
at Missouri (11/10/19) vs. Oral Roberts (12/14/19)	28 20
at Washington State (11/16/18)	20
Taylor Kissinger (2) Arkansas (11/16/17)	25
USC Upstate (11/11/18)	22
Kate Cain (1) Florida Atlantic (12/19/17) - triple-double	22
NU CAREER DOUBLE FIGURE GAM	
1. Hannah Whitish (2017-present)	<u>mes</u> 60
2. Kate Cain (2018-present) Nicea Eliely (2017-present)	38 38
4. Leigha Brown (2019-present)	31
5. Sam Haiby (2019-present) 6. Taylor Kissinger (2018-present)	29 26
7. Ashtyn Veerbeek (2019-present) 8. Isabelle Bourne (2020-present)	16 3
9. Grace Mitchell (2017-present)	1
HUSKER DOUBLE-DOUBLES Player (Years) Double-Dou	hles
1. Kate Cain (2018-present) 11 (1 triple-dou	ıble)
Nicea Eliely (2017-present) Taylor Kissinger (2018-present)	2 2 1
4. Hannah Whitish (2017-present) Ashtyn Veerbeek (2019-present)	1
NEBRASKA SEASON BLOCKS	
1. Kate Cain (2017-18)	<u>ocks</u> 100
2. Kate Cain (2019-20) 3. Kate Cain (2018-19)	86 79
HUSKER FRESHMAN BLOCKS	
Player (Years) Blo 1. Kate Cain (2017-18, 32 games)	<u>ocks</u> 100
2. Janet Smith (1978-79, 34 games)	54
HUSKER SOPHOMORE BLOCK Player (Years) Block	S ocks
1. Kate Cain (2018-19, 30 games) 2. Janet Smith (1979-80, 40 games)	79 69
HUSKER JUNIOR BLOCKS	07
Player (Years) Blo	ocks
1. Kate Cain (2019-20, 25 games) 2. Catheryn Redmon (2009-10, 34 games)	86 63
NEBRASKA CAREER BLOCKS	
Player (Years) Bloom 1. Kate Cain (2018-present)	<u>ocks</u> 265
2. Janet Smith (1979-82)	238
HUSKER SINGLE-GAME BLOCK Player, Game Block	S ocks
1. Kate Cain vs. FAU, Dec. 19, 2017 2. Danielle Page vs. Baylor, Feb. 3, 2007	11 9
3. Kate Cain vs. Ohio State, Feb. 2, 2020 Kate Cain vs. Alabama A&M, Nov. 6, 2019	8
7 OR MORE BLOCKS IN A GAME	
Player (Years Lettered) Ga	<u>mes</u>
1. Kate Cain (2018-present) 2. Danielle Page (2005-08)	5 3

- As a junior, Brady averaged 21.0 points, 8.5 rebounds and 4.0 assists to earn a spot on the IBCA Subway Supreme 15 Underclass All-State Team. She was also a member of the Indiana Junior All-Star Team and the Central Indiana Super Team.
- She led Lawrence North to a 20-4 record and produced several huge individual efforts as a junior in 2017-18, including a 38-point performance against Tindley, 30 points in a win over Pike and 28 points against nationally ranked North Central.
- As a sophomore, Brady averaged 15 points and 7.5 rebounds per game for Lawrence North, after averaging 7.2 points and 6.0 rebounds as a freshman.

HELMS NOT AFRAID TO TAKE CHARGE

- Makenzie Helms made her collegiate debut by dishing out an assist in three minutes of action off the bench in Nebraska's season-opening win over Alabama A&M (Nov. 6).
- She returned to action to play eight minutes, getting the first points (2) and rebounds (2) of her career in a win over Sacred Heart (Nov. 30) at the South Point Shootout in Las Vegas.
- Helms has appeared in three Big Ten Conference games, making her greatest impact against No. 18 Indiana. After Nebraska fell behind 36-11, Helms entered in the second quarter and sparked a 10-0 Husker run. She converted the first three-point play of her career and dished out three assists in just seven total minutes. Nebraska rallied to tie the game midway through the fourth quarter before losing in the closing seconds to the Hoosiers.
- She added three points and a rebound in a career-high 12 minutes in a win over Penn State (Feb. 3).
- Helms captured Gatorade Connecticut High School Player-of-the-Year honors by averaging 26.5 points, 7.4 rebounds, 6.6 assists and 4.3 steals while leading the East Haven Yellowjackets to the Southern Connecticut Conference title in 2018-19.
- Helms, who was the conference player of the year, led East Haven to a 20-5 overall record and a spot in the Connecticut Class L state quarterfinals.
- She was the first commitment to Nebraska's 2018-19 class, making her intentions known in January of 2018. Her commitment followed a junior season in 2017-18 in which Helms averaged 17.5 points, 5.0 rebounds, 7.2 assists and 4.0 steals per game. East Haven finished No. 3 in the state of Connecticut with a 25-3 record in 2017-18. Helms earned first-team all-state honors and was a USA Today first-team All-Connecticut selection.
- As a sophomore, Helms averaged 16.7 points, 5.0 rebounds, 6.0 assists and 4.0 steals at the Loomis Chaffee School. She earned All-New England accolades as both a freshman and sophomore.
- She played her summer basketball for New Heights NYC, averaging 20 points, six rebounds, eight assists and five steals. ESPN ranked her as the No. 27 point guard in the class of 2019.

2019-20 SCHEDULE KEEPS HUSKERS HOME MORE

- Last season, Nebraska played just 14 regular-season games at home at Pinnacle Bank Arena, including just five non-conference contests. In 2019-20, the Huskers will play 17 regular-season home games in Lincoln, including eight non-conference games.
- As a team, the Huskers will shoot to "Bring IT" from start-to-finish, beginning with their 97-33 exhibition win over Rogers State at Pinnacle Bank Arena (Nov. 2). Rogers State provided Coach Williams with her first head coaching job, and the Oklahoma school currently features former Husker Jasmine Cincore as an assistant coach.
- The Big Red opened regular-season play against a former Husker when Coach Margaret Richards and Alabama A&M came to Lincoln. Richards, who played for coaches Paul Sanderford and Connie Yori at Nebraska as a four-year letterwinner (2001-04). The Huskers battled to a 68-46 win over the Bulldogs in front of 5,250 fans on Wednesday (Nov. 6) at noon inside Pinnacle Bank Arena the third-largest season-opening crowd in school history.
- The game with Alabama A&M was preceded by the Nebraska Life Skills Sportsmanship Pep Rally on the court at Pinnacle Bank Arena, which began at 9:30 a.m. and featured nearly 2,000 students and sponsors from 27 school districts across Nebraska.
- The Huskers made their first road trip a successful one by beating 2019 NCAA Tournament qualifier Missouri 90-85 in overtime at Mizzou Arena (Nov. 10).
- Nebraska returned home to tip a four-game stand featuring Morgan State (Nov. 14), SIUE (Nov. 17), Southern (Nov. 20) and Creighton (Nov. 24). The game with SIUE was part of Alumni Weekend, when the Huskers honored members of the 2010 Big 12 Champion and NCAA Sweet 16 team on the 10th anniversary of their undefeated regular season in 2009-10.
- The Huskers spent Thanksgiving in Las Vegas at the South Point Shootout, where they defeated USC (Nov. 29) and Sacred Heart (Nov. 30).
- Nebraska returned to Pinnacle Bank Arena to take on perennial power Duke in the Big Ten/ACC Challenge (Dec. 4), knocking off the Blue Devils, 83-79.
- Nebraska rolled to a 77-67 win over Oral Roberts (Dec. 14) before closing the non-conference season with a 71-51 win over Manhattan (Dec. 22).
- The Huskers closed a four-game home stand by opening Big Ten play with a 78-69 win at home over defending Big Ten Tournament champion and NCAA Elite Eight qualifier Iowa (Dec. 28).
- The game with lowa tipped off an 18-game conference schedule that includes home battles with Minnesota (Jan. 4), Wisconsin (Jan. 9), Michigan (Jan. 19), Purdue (Jan. 22), Ohio State (Feb. 2), Indiana (Feb. 9), Penn State (Feb. 13) and Illinois (Feb. 22).
- The Huskers opened their nine-game Big Ten road schedule at Michigan State (Dec. 31), followed by road trips to Rutgers (Jan. 12), Maryland (Jan. 16), Wisconsin (Jan. 25), Minnesota (Jan. 30), Iowa (Feb. 6), Northwestern (Feb. 16), Ohio State (Feb. 19) and Indiana (Feb. 27).

- The Big Ten Tournament returns to Bankers Life Fieldhouse in Indianapolis (March 4-8), before the NCAA Tournament Selection Show reveals the 64-team field on March 16.
- NCAA first and second rounds will be held March 20-23, before Regionals are held in Dallas, Texas, Fort Wayne, Ind., Greenville, S.C., and Portland, Ore., March 27-30. The NCAA Women's Final Four will take place at the Smoothie King Center in New Orleans, April 3-5.

NEBRASKA'S HISTORY OF HOME SUCCESS

- Nebraska is 12-4 on its home court at Pinnacle Bank Arena early in 2019-20.
- The Huskers went 15-4 at Pinnacle Bank Arena in 2015-16 after going 12-3 (13-3 at home) in 2014-15. The Huskers are 80-34 (.702) all-time at Pinnacle Bank Arena since the building opened for the 2013-14 campaign. The Big Red went 16-2 at home in 2013-14, suffering their only Big Ten loss to Purdue, 77-75, on Jan. 19, 2014. NU's 16 home wins in 2013-14 tied the school record for single-season home victories.
- The Huskers played the first regular-season game in arena history against USA Today No. 25 UCLA (Nov. 8, 2013) and rolled to a 77-49 win over the Bruins. NU's first win over an AP Top 25 team came with a 76-56 win over No. 24 Michigan State on Feb. 8, 2014. The Huskers added their first-ever win over an AP Top 10 team at the arena with a 94-74 victory over No. 8 Penn State on Feb. 24, 2014.
- NU won its first-ever Big Ten home game at Pinnacle Bank Arena with a 66-65 thriller over Northwestern Jan. 2, 2014, before an 88-85 win over Minnesota on Jan. 16, 2014, marked the first overtime game.
 - NU suffered its first loss at the arena to Washington State (76-72) on Nov. 30, 2013.
- The Huskers are 43-3 all-time in home season openers, following a 68-46 win over Alabama A&M on Nov. 6, 2019. Nebraska had its streak of 12 consecutive season-opening wins snapped with an 83-77 loss to Missouri Valley Conference champion Drake on Nov. 7, 2018.
- The Huskers are 469-164 (.741) all-time at home. The Huskers have gone 205-68 (.751) over the last 17 seasons (including 2019-20), posting double-figure home victory totals 15 times.
- Nebraska played in the Devaney Center from 1976-77 through 2012-13, and added one appearance at Devaney against Utah on Nov. 23, 2014. The Huskers own a 389-130 record at the Devaney Center, including 146-88 (.624) mark in conference play.

NEBRASKA RANKS NEAR TOP IN ATTENDANCE

- Nebraska ranked No. 22 nationally with an average home attendance of 4,101 at Pinnacle Bank Arena in 2018-19. It marked the 10th consecutive year that the Huskers have ranked in the top 25 nationally in average home attendance.
- Nebraska has ranked among the top 25 nationally in average home attendance in each of its first six seasons inside Pinnacle Bank Arena.
- The Huskers opened the 2019-20 season with 5,250 fans at Pinnacle Bank Arena for a Wednesday, noon tip against Alabama A&M on Nov. 6. Nebraska hosted a Life Skills Sportsmanship Pep Rally prior to the game, which included nearly 2,000 students and sponsors from 27 school districts around the Cornhusker State. It was the third-largest opening day crowd in Husker history.
- In 114 all-time home games at Pinnacle Bank Arena, the Huskers own an 80-34 record (.702 winning percentage) while averaging 5,058 fans per game (576,568 total fans/114 games).
- Nebraska attracted a Pinnacle Bank Arena non-conference record crowd of 9,750 to open its stay in the arena with a win over UCLA on Nov. 8, 2013.
- Nebraska set its all-time single-game record with a sellout crowd of 13,595 fans against Missouri at the Devaney Center on Feb. 27, 2010. NU drew 10 straight crowds of more than 10,000 fans at the Devaney Center in 2009-10.
- Nebraska produced its top attendance season in school history by ranking No. 7 nationally with a record 7,390 fans per game at the Bob Devaney Sports Center in 2009-10. The Huskers went 16-0 at the Devaney Center on their way to a perfect 29-0 record, a Big 12 title and a No. 1 seed in the NCAA Tournament.

NEBRASKA SETS PACE IN ALL-SPORT ATTENDANCE

- Nebraska Athletics has long been one of the biggest in-person attractions in all of college sports. Among its seven major team sports (football, men's and women's basketball, volleyball, women's soccer, baseball and softball) the Huskers ranked No. 3 in the nation in 2018-19 with nearly 1.235 million fans attending Nebraska events.
- In NCAA Division I women's attendance, combining the sports of women's basketball, volleyball, softball and soccer, Nebraska ranked No. 2 nationally last year with a combined 251,429 fans at its home events across those four sports. Only South Carolina attracted more fans (259,439) at home.
- In fall and winter sports combined (football, volleyball, soccer, men's and women's basketball) Nebraska also ranked No. 2 in the nation with 1.139 million fans, trailing only Tennessee's 1.159 million.
- Nebraska baseball ranked No. 9 in the nation in average home attendance (4,426), while football (89,034) and men's basketball (15,341) both ranked No. 10 nationally. The Nebraska wrestling team also ranked No. 11 in the country (2,231). Husker volleyball led the nation in average home attendance (8,205), while soccer ranked No. 21 (1,029) and women's basketball (4,101) ranked No. 22.

HUSKER SPORTS NETWORK COVERS WORLD

The Husker Sports Network is in its 26th season producing and marketing the live broadcasts of Nebraska women's basketball in 2019-20. Women's basketball play-by-play announcer Matt Coatney and color commentator Jeff Griesch will team up for their 19th season as the Husker broadcast team.

The Husker Sports Network and Nebraska women's basketball have teamed up for nearly two decades to take every game, home and away, around the world for free on Huskers.com.

NEBRASKA CAREER 3FG MADE

Player (Years)	3FGM
1. Jordan Hooper (2011-14)	295
2. Kiera Hardy (2004-07)	267
3. Hannah Whitish (2017-present)	251
4. Yvonne Turner (2007-10)	183
5. Lindsey Moore (2010-13)	173

NEBRASKA CAREER ASSISTS

Player (Years)	Assists
1. Lindsey Moore (2010-13)	699
2. Meggan Yedsena (1991-94)	696
3. Rachel Theriot (2013-16)	626
4. Jina Johansen (2002-05)	567
5. Nicole Kubik (1997-00)	563
6. Hannah Whitish (2017-present)	450
7. Amy Stephens (1986-89)	444
8. Stacy Imming (1984-87)	402
9. Anna DeForge (1995-98)	392
10. Ami Beiriger (1979-83)	342

NEBRASKA TEAM SEASON BLOCKS

INEDICACICA I EAIV	I CEACOIT BECOIL
<u>Season</u>	Blocked Shots
1. 2017-18	163
2. 2019-20	157
3. 2018-19	156
4. 1979-80	147
5. 2007-08	138
6. 2009-10	126
7. 1998-99	121
8. 2010-11	118
9. 2001-02	116
10. 2000-01	109

NEBRASKA SEASON 3FG MADE

Season	3FGM
1. 2017-18	250
2. 2013-14	231
3. 2011-12	230
4. 2018-19	227
5. 2009-10	225
6. 2010-11	218
7. 2012-13	214
8. 2016-17	197
9. 2015-16	178
10. 2014-15	173
2006-07	173
2019-20	166

NEBRASKA NCAA APPEARANCES

14 Appearances, 21 Games (8-14 Record)

Season (Su.)	Opponent	JILE	Result
2018 (10)	vs. (7) Arizona St.	Austin, Texas	L, 62-73
2015 (9)	vs. (8) Syracuse	Columbia, S.C.	L, 69-72
2014 (4)	vs. (12) BYU	Los Angeles, Calif.	L, 76-80
2014 (4)	vs. (13) Fresno St.	Los Angeles, Calif.	W, 74-55
2013 (6)	vs. (2) Duke	Norfolk, Va.	L, 45-53
2013 (6)	at (3) Texas A&M	College Station, Texas	W, 74-63
2013 (6)	vs. (11) Chattanooga	College Station, Texas	W, 73-59
2012 (6)	vs. (11) Kansas	Little Rock	L, 49-57
2010 (1)	vs. (4) Kentucky	Kansas City	L, 67-76
2010 (1)	vs. (8) UCLA	Minneapolis	W, 83-70
2010 (1)	vs. (16) Northern low	a Minneapolis	W, 83-44
2008 (8)	at (1) Maryland	College Park, Md.	L, 64-76
2008 (8)	vs. (9) Xavier	College Park, Md.	W, 61-58
2007 (9)	vs. (8) Temple	Raleigh, N.C.	L, 61-64
2000 (12)	vs. (5) Boston College	Charlottesville, Va.	L, 76-93
1999 (11)	vs. (6) Kentucky	Los Angeles	L, 92-98
1998 (9)	at (1) Old Dominion	Norfolk, Va.	L, 60-75
1998 (9)	vs. (8) New Mexico	Norfolk, Va.	W, 76-59
1996 (9)	vs. (8) Colo. St.	Stanford, Calif.	L, 62-66
1993 (6)	at (3) USC	Los Angeles	L, 60-78
1993 (6)	vs. (11) San Diego	Lincoln	W, 81-58
1988 (5)	at (4) USC	Los Angeles	L, 82-100

NEBRASKA IN BIG TEN STATISTICS

TEAM (Thru Games Feb. Scoring Offense - 7th (70.9 ppg) Scoring Defense - 7th (64.8 ppg) Scoring Margin - 7th (+6.1 ppg) Free Throw Pct. - 4th (.728) Field Goal Pct. - 9th (.423) Field Goal Pct. Defense - 3rd (.368) 3FG Pct. - 7th (.333) 3FG Pct. Defense - 9th (.307) Total Rebounds - 2nd (40.8 rpg) Rebounds Allowed - 13th (38.8 rpg) Rebound Margin - 5th (+2.1 rpg)
Blocked Shots - 1st (6.3 bpg)
Assists - 5th (15.0 apg) Steals - 11th (6.7 spg)
Turnover Margin - 12th (-1.1 pg)
Assist-to-Turnover Ratio - 4th (1.1) Offensive Rebounds - 7th (12.0 rpg) Defensive Rebounds - 1st (28.8 rpg) 3FG Made - 6th (6.6 pg)

3FG Made - 6th (6.6 pg)

INDIVIDUAL (Thru games Feb. 13, 2020)
Scoring - Leigha Brown - 13th (13.8 ppg)
Rebounds - Kate Cain - 10th (7.4 rpg)
Blocked Shots - Kate Cain - 1st (3.4 bpg)
- Isabelle Bourne - 15th (0.9 bpg)
Defensive Rebounds - Kate Cain - 3rd (5.9 rpg)
3FG Pct.- Hannah Whitish - 6th (.381)
- Taylor Kissinger - 7th (.370)
FT Pct. - Leigha Brown - 7th (.775)
Assists - Hannah Whitish - 9th (3.5 apg)
- Sam Haiby - 13th (3.4 apg)
Steals - Sam Haiby - 14th (1.5 spg)
3FGM - Hannah Whitish - 7th (2.2 pg)
- Taylor Kissinger - 8th (2.0 pg)
Assist-to-Turnover - Hannah Whitish - 7th (1.7)

NEBRASKA IN NCAA RANKINGS

TEAM (Thru Games Feb. 13, 2020) Win-Loss Pct. - 88th (.640) Scoring Offense - 63rd (70.9 ppg) Scoring Defense - 185th (64.8 ppg) Scoring Margin - 92nd (+6.1 ppg) FG Pct. - 79th (.423) FG Pct. Defense - 57th (.368) FT Pct. - 81st (.728) FT Made - 29th (340) FT Made - 29th (340)
FT Attempts - 48th (467)
Total Rebounds - 19th (1,021)
Rebounds Per Game - 51st (40.8 rpg)
Rebound Margin - 129th (+2.1 rpg)
3FG Per Game - 115th (6.6 pg)
3FG Pct. - 84th (.333)
3FG Made - 80th (166)
3FG Attempts - 96th (498)
3FG Pct. Defense - 159th (.307)
Assists - 37th (374)
Assists - 37th (374) Assists - 37th (374)
Assists Per Game - 63rd (15.0 apg)
Assist-to-Turnover Ratio - 58th (1.05)
Turnovers Per Game - 68th (14.2 pg)
Turnover Margin - 230th (-1.1 pg)
Fewest Turnovers - 134th (355)
Turnovers Forced - 321st (13.1 pg)
Steals - 210th (168)
Steals Per Game - 251st (6.7 spg)
Blocked Shots - 3rd (157)
Blocked Shots Per Game - 5th (6.3 bpg)
Personal Fouls Per Game - 98th (15.9 pg)
Fewest Fouls - 171st (398) Fewest Fouls - 171st (398)

INDIVIDUAL (Top 150 rankings, Feb. 13, 2020) Rebounds - Kate Cain - 132nd (186) Blocked Shots - Kate Cain - 3rd (86) Blocked Shots Per Game - Kate Cain - 3rd (3.4 bpg) 3FGM - Hannah Whitish - 62nd (56) 3FGA - Hannah Whitish - 90th (147) 3FG Pct. - Hannah Whitish - 66th (.381) 3FG Per Game - Hannah Whitish - 103rd (2.2) Assist-to-Turnover - Hannah Whitish - 111th (1.7) FTM - Leigha Brown - 34th (100) FTA - Leigha Brown - 52nd (129)

In addition to carrying every women's basketball game free on Huskers.com, the Husker Sports Network flagship stations B107.3 FM-KBBK (Lincoln) and ESPN 590 AM-KXSP (Omaha) provide strong signals for Husker women's basketball. When a network conflict occurs in Omaha, the Huskers also could be heard on CD105.9 FM-KKCD. 880-AM-KRVN (Lexington) also provides a huge AM signal statewide in central Nebraska, while more than 20 stations carry the Husker Sports Network's women's basketball coverage across the state and the Midwest.

Inside Pinnacle Bank Arena, fans can access the direct radio call of the game at 87.7 FM.

NEBRASKA OVERTIME FACTS

- ullet Nebraska is 23-25 all-time in overtime games, including 12-12 at home, 8-10 in true road games and 3-3 on neutral courts in overtime.
- The Huskers are 1-2 in overtime games in 2019-20 following an 80-74 OT loss to Ohio State (Feb. 2). It was Nebraska's second overtime loss in Big Ten play this season, joining a 78-70 OT loss at Michigan State (Dec. 31, 2019). The Huskers opened road action this season with a 90-85 OT win at Missouri (Nov. 10, 2019).
- The 2019-20 season marks the first time that Nebraska has played three overtime games in the same season since 2011-12 - NU's first season in the Big Ten. In 2011-12, the Huskers played a total of seven OT periods in those three games.
 - Nebraska has never played four overtime games in the same season.
- Nebraska's lone overtime game of 2018-19 also came in the Huskers' first road game of the season, but NU suffered an 87-84 double-overtime loss at Washington State (Nov. 16, 2019). It marked the second straight season that Nebraska played a multi-overtime game (also at Drake, Dec. 9, 2017).
- The Huskers went 1-1 in overtime in 2017-18, including a 69-64 overtime loss to No. 23 Michigan at Pinnacle Bank Arena (Jan. 13). The Huskers won their first overtime game of 2017-18 with an 89-85 double-overtime win at Drake (Dec. 9).
- Nebraska was 1-1 in overtime in 2016-17, including a 76-74 win over Michigan State at Pinnacle Bank Arena to close the regular season (Feb. 26, 2017). The Huskers lost 79-69 in OT to Minnesota at the arena (Feb. 4, 2017).
 - The Huskers are 3-5 in overtime games under Coach Amy Williams.
 - Nebraska is 2-3 in overtime games at Pinnacle Bank Arena.
- Nebraska is 5-2 in multi-overtime games with its most recent loss coming in the 87-84 2OT setback at Washington State (Nov. 16, 2018) in Pullman. NU's only other loss in a multi-overtime game came to Purdue in the 2012 Big Ten Championship Game, 74-70 in double-overtime.
- The Huskers defeated Minnesota 88-85 in overtime on Jan. 16, 2014. It marked the first overtime game in the history of Pinnacle Bank Arena. Nebraska's first overtime game in the history of the Bob Devaney Sports Center also came against Minnesota - a 68-67 win for the Huskers on Dec. 30, 1977.
- The Huskers have played 15 all-time overtime games against Big Ten opponents and own a 5-10 record. NU is 4-7 against Big Ten opponents in OT since joining the conference in 2011-12.
- Nebraska played its fourth OT game in 73 meetings with Missouri in a 90-85 OT win at Mizzou Arena (Nov. 10, 2019). All four OT games against the Tigers were settled in a single overtime period.
- Nebraska's next most frequent overtime opponents are Big Ten foes Purdue, Minnesota and Wisconsin. The Huskers and Purdue have played three overtime games in 14 all-time meetings. NU's six total overtimes against Purdue are the most against any team in school history.
- The Huskers also have played three overtime games against Minnesota (24 games), including two of the five overtime games in Pinnacle Bank Arena history.
 - In 18 all-time games with Wisconsin the Huskers have played three overtime contests.
- Nebraska has never played back-to-back overtime games at home. The Huskers have played back-to-back overtime games only once in school history, an 83-81 loss to Texas A&M in College Station on Dec. 30, 1985, before returning to Lincoln for an 80-75 win over Eastern Kentucky at the Devaney Center on Jan. 2, 1986.

NEBRASKA POSTS 15TH STRAIGHT PERFECT GSR

In the eyes of the NCAA's Division I Graduation Success Rate (GSR), the Husker women's basketball program has been perfect for 15 consecutive years. Nebraska is the only program among the 14 Big Ten Conference schools to accomplish the perfect score for 15 straight seasons.

The NCAA announced the release of its annual Graduation Success Rate report on Oct. 16, 2019, and Nebraska was a national leader in women's basketball for the 15th straight season, dating back to the initial public tracking of the GSR since 2004-05.

The Nebraska women's basketball program joins the Husker women's tennis and volleyball programs as Husker teams that have produced perfect 100 percent rates each of the last 15 years.

Nebraska was one of just 28 teams in the 64-team field of the 2018 NCAA Tournament to also boast a 100 percent Graduation Success Rate.

Overall, the Nebraska Athletic Department produced a record-high GSR for the seventh consecutive year, reaching 93 percent. A total of 10 Husker programs recorded perfect 100 percent GSR scores, including women's basketball, volleyball, softball, soccer, swimming and diving, rifle, men's and women's gymnastics and men's and women's tennis.

2019-20 OVERALL SEASON STATISTICS

OVERALL RECORD: 16-9 HOME: 12-4 AWAY: 2-5 NEUTRAL: 2-0

							Rebounds									
Player	G-GS	Min-Avg.	FG-FGA	Pct.	3P-3PA	Pct	. FT-FTA	Pct.	Off-Def	Tot/Avg.	PF-D	Α	TO	BK	ST	TP/Avg.
32-Leigha Brown	25-0	643-25.7	111-271	.410	22-68	.324	1 100-129	.775	27-63	90/3.6	47-0	49	36	3	14	344/13.8
4-Sam Haiby	25-25	640-25.6	91-217	.419	26-71	.366	5 55-71	.775	23-76	99/4.0	40-0	86	61	7	37	263/10.5
31-Kate Cain	25-25	682-27.3	104-198	.525	0-1	.000	25-36	.694	39-147	186/7.4	60-0	17	39	86	14	233/9.3
3-Hannah Whitish	25-25	733-29.3	74-191	.387	56-147	.381	27-35	.771	4-78	82/3.3	30-1	87	51	3	25	231/9.2
5-Nicea Eliely	25-25	680-27.2	80-183	.437	14-51	.275	43-59	.729	41-62	103/4.1	57-3	61	43	17	28	217/8.7
33-Taylor Kissinger	5-0	97-19.4	14-33	.424	10-27	.370	4-8	.500	5-9	14/2.8	5-0	6	3	0	3	42/8.4
13-Ashtyn Veerbeek	24-24	507-21.1	61-140	.436	19-53	.358	37-49	.755	26-87	113/4.7	50-1	25	32	10	15	178/7.4
34-Isabelle Bourne	25-0	419-16.8	59-137	.431	8-35	.229	27-39	.692	42-76	118/4.7	55-2	12	40	22	13	153/6.1
2-Trinity Brady	15-0	134-9.0	8-31	.258	5-18	.278	5-8	.625	5-12	17/1.1	7-0	4	5	1	3	26/1.7
44-Kayla Mershon	25-1	272-10.8	13-40	.325	1-8	.125	9-18	.500	32-28	60/2.4	24-1	13	11	6	7	36/1.4
14-Grace Mitchell	18-0	136-7.6	9-27	.333	4-10	.400	3-9	.333	7-13	20/1.1	14-0	2	6	2	4	25/1.4
11-Kristian Hudson	16-0	88-5.5	6-19	.316	1-7	.143	3-4	.750	3-9	12/0.8	4-0	8	5	0	5	16/1.0
1-Makenzie Helms	8-0	41-5.2	3-8	.375	0-2	.000	2-2	1.000	0-4	4/0.5	5-0	4	4	0	0	8/1.0
Team									47-56	103/4.1			19			
Total	25	5075	633-1495	.423	166-498	.333	340-467	.728	301-720	1021/40.8	398-8	374	355	157	168	1772/70.9
Opponents	25	5075	593-1610	.368	159-518	.307	275-394	.698	348-621	969/38.8	435-8	319	327	78	188	1620/64.8
Score by Periods		1	2 3		4	ОТ	Total				Deadba	all Re	boun	ds		
Nebraska	43	39 41	6 436		448	31	1,772				7	4				
Opponents	42	21 33	6 419		404	40	1,620				6	3				



The 2019-20 Nebraska Women's Basketball Team: Back row (from left) - Director of Operations Amanda Hart, Strength and Conditioning Coach Stuart Hart, Nicea Eliely, Grace Mitchell, Ashtyn Veerbeek, Kate Cain, Kayla Mershon, Isabelle Bourne, Trinity Brady, Assistant Coach Tom Goehle, Assistant Coach Chuck Love, Graduate Manager Kristina Bayton. Front row (from left) - Assistant Coach Tandem Mays, Head Coach Amy Williams, Taylor Kissinger, Sam Haiby, Hannah Whitish, Kristian Hudson, Makenzie Helms, Leigha Brown, Director of Recruiting Operations Katie Adams, Athletic Trainer Ashley Rudolph.

2019-20 BIG TEN-ONLY STATISTICS

BIG TEN RECORD: 6-8 HOME: 5-3 AWAY: 1-5 NEUTRAL: 0-0

									Reb	ounds							
<u>Player</u>	G-GS	Min-Avg.	FG-FGA	Pct.	3P-3PA	Pct.	FT-FTA	Pct.	Off-Def	Tot/Avg.	PF-D	Α	то	ВК	ST	TP/Avg.	
32-Leigha Brown	14-0	378-27.0	58-152	.382	12-36	.333	54-72	.750	10-42	52/3.7	27-0	27	27	2	8	182/13.0	
3-Hannah Whitish	14-14	427-30.5	44-113	.389	36-88	.409	23-31	.742	3-40	43/3.1	17-0	41	28	3	11	147/10.5	
4-Sam Haiby	14-14	370-26.4	48-128	.375	16-40	.400	33-42	.786	13-54	67/4.8	24-0	54	37	4	24	145/10.4	
5-Nicea Eliely	14-14	391-27.9	46-103	.447	11-27	.407	24-33	.727	19-30	49/3.5	31-1	33	24	6	13	3 127/9.1	
31-Kate Cain	14-14	411-29.4	53-107	.495	0-0	.000	16-21	.762	20-98	118/8.4	40-0	8	22	53	8	122/8.7	
34-Isabelle Bourne	14-0	260-18.6	40-93	.430	7-26	.269	14-22	.636	18-48	66/4.7	39-1	6	27	16	10	101/7.2	
13-Ashtyn Veerbeek	14-14	298-21.3	30-80	.375	11-34	.324	14-18	.778	11-38	49/3.5	31-1	10	16	4	9	85/6.1	
1-Makenzie Helms	3-0	20-6.6	2-4	.500	0-0	.000	2-2	1.000	0-1	1/0.3	1-0	3	2	0	0	6/2.0	
2-Trinity Brady	14-0	118-8.5	8-29	.276	5-17	.294	3-6	.500	3-10	13/0.9	7-0	3	4	0	3	24/1.7	
44-Kayla Mershon	14-0	124-8.9	6-19	.316	1-3	.333	1-3	.333	15-15	30/2.1	12-0	7	4	2	1	14/1.0	
11-Kristian Hudson	7-0	17-2.5	1-2	.500	1-1	1.000	0-0	.000	1-1	2/0.3	0-0	2	2	0	1	3/0.4	
14-Grace Mitchell	8-0	33-4.1	0-1	.000	0-0	.000	0-0	.000	1-2	3/0.4	3-0	0	2	2	0	0/0.0	
Team									35-29	64/4.6			15				
Total	14	2850	336-831	.404	100-272	.368	184-250	.736	149-408	557/39.8	232-3	194	210	92	88	956/68.3	
Opponents	14	2850	359-930	.386	88-264	.333	161-230	.700	200-375	575/41.1	234-3	205	171	51	108	967/69.1	
Score by Periods		1	2 :	3	4	ОТ	Total	tal Deadball Rebounds									





Sam Haiby ranks third among the Huskers in scoring (10.4 ppg), second in rebounding (4.8 rpg) and leads Nebraska in assists (3.9 apg) and steals (1.7 spg), in Big Ten Conference play. Haiby has hit 40 percent (16-40) of her three-point attempts and 78.6 percent (33-42) of her free throws in league action.

2019-20 GAME RESULTS

OVERALL RECORD: 16-9 BIG TEN: 6-8 HOME: 12-4 AWAY: 2-5 NEUTRAL: 2-0

Date	Opponent	W/L	Score	Home	Away	Neutral	Total	Big Ten	Att.	High Points	High Rebounds	High Assists				
11/6	Alabama A&M	W	68-46	1-0	0-0	0-0	1-0	0-0	5,250	(12) Whitish	(8) Kissinger	(3) Whitish				
												(3) Haiby				
												(3) Eliely				
11/10	at Missouri	W	90-85 OT	1-0	1-0	0-0	2-0	0-0	4,114	(28) Haiby	(7) Whitish	(5) Whitish				
11/14	Morgan State	W	78-55	2-0	1-0	0-0	3-0	0-0	3,377	(16) Brown	(15) Eliely	(5) Brown				
11/17	SIUE	W	53-49	3-0	1-0	0-0	4-0	0-0	3,537	(13) Eliely	(10) Eliely	(5) Whitish				
11/20	Southern	W	73-39	4-0	1-0	0-0	5-0	0-0	3,541	(16) Brown	(8) Veerbeek	(5) Whitish				
11/24	Creighton	L	74-79	4-1	1-0	0-0	5-1	0-0	3,967	(18) Cain	(7) Cain	(5) Whitish				
											(7) Haiby					
11/29	vs. USC+	W	67-54	4-1	1-0	1-0	6-1	0-0	300	(16) Brown	(10) Veerbeek	(5) Whitish				
11/30	vs. Sacred Heart+	W	72-49	4-1	1-0	2-0	7-1	0-0	300	(15) Whitish	(7) Cain	(5) Eliely				
12/4	Duke%	W	83-79	5-1	1-0	2-0	8-1	0-0	4,013	(19) Kissinger	(7) Bourne	(6) Whitish				
12/14	Oral Roberts	W	77-67	6-1	1-0	2-0	9-1	0-0	3,769	(20) Haiby	(8) Cain	(7) Eliely				
12/22	Manhattan	W	71-51	7-1	1-0	2-0	10-1	0-0	4,025	(25) Brown	(8) Cain	(6) Haiby				
12/28	lowa*	W	78-69	8-1	1-0	2-0	11-1	1-0	5,228	(16) Cain	(12) Cain	(5) Eliely				
12/31	at Michigan State*	L	70-78 OT	8-1	1-1	2-0	11-2	1-1	5,121	(19) Haiby	(14) Cain	(3) Brown				
												(3) Haiby				
1/4	(24) Minnesota*	W	72-58	9-1	1-1	2-0	12-2	2-1	5,940	(19) Cain	(15) Cain	(3) Eliely				
												(3) Haiby				
1/9	Wisconsin*	W	65-50	10-1	1-1	2-0	13-2	3-1	3,954	(15) Brown	(8) Bourne	(7) Haiby				
1/12	at Rutgers*	L	65-69	10-1	1-2	2-0	13-3	3-2	2,023	(14) Veerbeek	(8) Bourne	(4) Eliely				
												(4) Whitish				
1/16	at (20) Maryland*	L	69-87	10-1	1-3	2-0	13-4	3-3	3,839	(19) Brown	(8) Cain	(7) Haiby				
										(19) Eliely						
1/19	Michigan*	W	74-71	11-1	1-3	2-0	14-4	4-3	5,030	(20) Whitish	(6) Cain	(5) Whitish				
1/22	Purdue*	L	68-76	11-2	1-3	2-0	14-5	4-4	3,819	(15) Eliely	(6) Haiby	(5) Haiby				
1/25	at Wisconsin*	W	72-71	11-2	2-3	2-0	15-5	5-4	3,191	(20) Brown	(9) Cain	(3) Haiby				
1/30	at Minnesota*	L	61-67	11-2	2-4	2-0	15-6	5-5	3,568	(15) Brown	(6) Cain	(5) Whitish				
2/2	Ohio State*	L	74-80 OT	11-3	2-4	2-0	15-7	5-6	4,189	(16) Whitish	(13) Cain	(7) Haiby				
2/6	at (20) Iowa*	L	60-76	11-3	2-5	2-0	15-8	5-7	6,967	(20) Brown	(7) Cain	(5) Whitish				
2/9	(18) Indiana*	L	53-57	11-4	2-5	2-0	15-9	5-8	6,160	(12) Cain	(7) Bourne	(4) Brown				
											(7) Haiby					
2/13	Penn State*	W	75-58	12-4	2-5	2-0	16-9	6-8	3,907	(20) Brown	(8) Cain	(4) Brown				
												(4) Haiby				
												(4) Whitish				

Home Attendance (Avg.) -- 69,706 (4,357) Road Attendance (Avg.) -- 28,823 (4,118) Neutral Attendance (Avg.) -- 600 (300) Total Attendance (Avg.) -- 99,129 (3,965)

AP Ranking at game time listed before team

⁺ South Point Shootout (Las Vegas, Nev.)

[%] ACC/Big Ten Challenge game

^{*} Big Ten Conference game

[#] Big Ten Tournament game (Bankers Life Fieldhouse, Indianapolis, Ind.)

2019-20 GAME-BY-GAME LINESCORES

Game	FG	FGA	PCT	3FGM	3FGA	PCT	FTM	FTA	PCT	OR	DR	тот	PF	Α	то	BS	ST	TP
Nebraska Alabama A&M	23 20	54 79	.426 .253	5 2	16 16	.313 .125	17 4	24 8	.708 .500	13 25	37 20	50 45	9 17	14 6	14 10	12 3	2 6	68 46
Nebraska at Missouri	31 23	76 63	.408 .365	8 8	26 28	.308 .286	20 31	28 38	.714 .816	14 10	32 35	46 45	30 21	11 12	13 19	5 3	7 7	90 85
Nebraska Morgan State	24 23	52 70	.462 .329	2 6	13 22	.154 .273	28 3	35 4	.800 .750	18 20	28 14	46 34	10 25	14 8	15 14	9 1	11 7	78 55
Nebraska SIUE	24 20	59 59	.407 .339	7 1	28 13	.250 .077	8 8	12 13	.667 .615	16 12	29 20	45 32	14 10	15 5	14 12	5	8 7	63 49
Nebraska Southern	27 14	57 53	.474 .264	8 4	20 20	.400 .200	11 7	17 10	.647 .700	12 10	31 22	43 32	11 17	19 6	8 13	3 2	8 3	73 39
Nebraska Creighton	30 21	68 57	.441 .368	3 14	16 32	.188 .438	11 23	18 29	.611 .793	14 12	27 29	41 41	26 21	15 16	6 9	5 3	4 2	74 79
Nebraska vs. USC	29 22	63 67	.460 .328	5 7	18 27	.278 .259	4 3	8 4	.500 .750	10 14	24 23	34 37	11 13	15 13	12 14	7 6	4 8	67 54
Nebraska vs. Sacred Heart	25 14	55 44	.455 .318	7 7	23 27	.304 .259	15 14	20 23	.750 .609	14 7	24 18	38 25	20 19	17 9	16 20	4 2	13 9	72 49
Nebraska Duke	28 33	58 68	.483 .485	12 4	27 17	.444 .235	15 9	20 17	.750 .529	15 19	20 18	35 37	15 18	23 13	20 14	7 2	5 12	83 79
Nebraska Oral Roberts	29 25	65 57	.446 .439	3 9	19 23	.158 .391	16 8	19 12	.842 .667	13 8	26 26	39 34	14 23	19 15	13 19	8 1	11 9	77 67
Nebraska Manhattan	27 19	57 63	.474 .302	6 4	20 6	.300 .667	11 4	16 6	.688 .667	13 11	34 21	47 32	6 17	18 11	14 12	3 1	4 10	71 51
Nebraska Iowa	27 21	62 57	.435 .368	7 6	19 20	.368 .300	17 21	24 29	.708 .724	12 14	28 27	40 41	20 17	16 12	13 18	3 4	7 7	78 69
Nebraska at Michigan State	26 27	61 72	.426 .375	2 7	17 20	.118 .350	16 17	26 25	.615 .680	8 22	27 31	35 53	23 26	12 20	18 19	6 4	10 7	70 78
Nebraska Minnesota	27 23	61 73	.443 .315	10 5	19 18	.526 .278	8 7	13 8	.615 .875	10 11	40 27	50 38	13 14	12 9	16 10	8 3	3 8	72 58
Nebraska Wisconsin	27 20	56 56	.485 .357	7 3	20 10	.350 .300	4 7	5 10	.800 .700	9 8	29 20	38 28	17 11	17 10	16 14	6 2	8 6	65 50
Nebraska at Rutgers	23 28	58 62	.397 .452	12 4	24 11	.500 .364	7 9	12 22	.583 .409	11 11	30 24	41 35	19 13	15 16	17 6	3 6	3 11	65 69
Nebraska at Maryland	23 35	54 68	.426 .515	9 4	19 16	.474 .250	14 13	19 16	.737 .813	12 10	25 21	37 31	17 17	13 14	20 7	0 4	3 11	69 87
Nebraska Michigan	21 27	49 61	.429 .443	12 8	24 14	.500 .571	20 9	24 14	.833 .643	9 16	20 20	29 36	12 21	16 14	9 8	5 4	2 5	74 71
Nebraska Purdue	24 28	60 59	.400 .475	6 8	20 20	.300 .400	14 12	20 14	.700 .857	9 9	22 31	31 40	14 18	13 19	14 16	5 3	9 8	68 76
Nebraska at Wisconsin	20 26	59 68	.339 .382	6 7	18 19	.333 .368	26 12	30 16	.867 .750	13 16	28 25	41 41	17 19	6 18	10 11	8 2	5 3	72 71
Nebraska at Minnesota	24 24	56 65	.429 .369	2 5	9 17	.222 .294	11 14	12 18	.917 .778	12 14	29 21	41 35	16 15	12 14	22 12	8 14	10 1	61 67
Nebraska Ohio State	23 29	69 88	.333 .330	8 10	23 36	.348 .278	20 12	26 20	.769 .600	11 25	38 39	49 64	15 21	14 13	18 14	12 9	9 13	74 80
Nebraska at Iowa	22 28	67 62	.328 .452	8 9	30 19	.267 .474	8 11	14 16	.571 .688	14 13	24 34	38 47	20 11	16 23	8 13	6 2	6 4	60 76
Nebraska Indiana	22 21	61 69	.361 .304	5 4	18 15	.278 .267	4 11	8 16	.500 .688	9 16	34 33	43 49	17 14	15 10	16 10	11 3	5 7	53 57
Nebraska Penn State	27 22	58 69	.466 .319	6 8	12 29	.500 .276	15 6	17 6	.882 1.000	10 15	32 22	42 37	12 18	17 13	13 13	12 1	7 7	75 58

2019-20 TEAM HIGHS & LOWS

HUSKER TEAM SEASON HIGHS

1100KEK TEAM O		
		at Missouri, 11/10/19
First Quarter Points	25	Ohio State, 2/2/20
		Duke, 12/4/19
		Ohio State, 2/2/20
	49	Duke, 12/4/19
		Penn State, 2/13/20
Fourth Quarter Points	26	Michigan, 1/19/20
		Morgan State, 11/14/19
Second Half Points	48	Morgan State, 11/14/19
Overtime Points	14	at Missouri, 11/10/19
		at Missouri, 11/10/19
Field Goals Att	76	at Missouri, 11/10/19
Field Goal Pct	48.3	Duke, 12/4/19
Three-Pt. FG Made	12	Michigan, 1/19/20
	12	at Rutgers, 1/12/20
		Duke, 12/4/19
		at lowa, 2/6/20
Three-Pt. FG Pct	52.6	Minnesota, 1/4/20
		Morgan State, 11/14/19
Free Throws Att	35	Morgan State, 11/14/19
		at Minnesota, 1/30/20
		Minnesota, 1/4/20
		Alabama A&M, 11/6/19
		Morgan State, 11/14/19
Defensive Rehounds	40	Minnesota, 1/4/20
		Manhattan, 12/22/19
		Duke, 12/4/19
		Sacred Heart, 11/30/19
Blocked Shots	12	Penn State, 2/13/20
Diocked Shots	12	Ohio State, 2/2/20
•••••	12	Alabama A&M, 11/6/19
Turnovors	1∠ 22	at Minnesota, 1/30/20
rouis	30	at Missouri, 11/10/19

OPPONENT TEAM SEASON LOWS

OPPONENT TEAM		
Points		
First Quarter Points	.7	.vs. Sacred Heart, 11/30/19
	.7	.Southern, 11/20/19
Second Quarter Points	.5	.Alabama A&M, 11/6/19
First Half Points	.14	.Alabama A&M, 11/6/19
Third Quarter Points	5	.Southern, 11/20/19
Fourth Quarter Points	.2	.vs. USC, 11/29/19
Second Half Points	.16	.Indiana, 2/9/20
Overtime Points	.9	.at Missouri, 11/10/19
Field Goals Made	14	.vs. Sacred Heart, 11/30/19
	14	.Southern, 11/20/19
Field Goals Att	44	.vs. Sacred Heart, 11/30/19
Field Goal Pct	25.3	.Alabama A&M, 11/6/19
Three-Pt. FG Made	1	.SIUE, 11/17/19
Three-Pt. FG Att	10	.Wisconsin, 1/9/20
Three-Pt. FG Pct	7.7	.SIUE, 11/17/19
Free Throws Made		
Free Throws Att		
	.4	.Morgan State, 11/14/19
Free Throw Pct	.40.9	.at Rutgers, 1/12/20
Rebounds	25	.vs. Sacred Heart, 11/30/19
Offensive Rebounds	7	.vs. Sacred Heart, 11/30/19
Defensive Rebounds	14	.Morgan State, 11/14/19
Rebound Margin	15	.Manhattan, 12/22/19
Assists	5	.SIUE, 11/17/19
Steals	2	.at Wisconsin, 1/25/20
	2	.Creighton, 11/24/19
Blocked Shots	1	.Penn State, 2/13/20
	1	.at Minnesota, 1/30/20
	1	.Manhattan, 12/22/19
	1	.Oral Roberts, 12/14/19
Turnovers		
Fouls		

HUSKER TEAM SEASON LOWS

HOSKER I LAW S	LASCIA	LOVVS
Points		
First Quarter Points	6	Indiana, 2/9/20
Second Quarter Points.	4	SIUE, 11/17/19
First Half Points		
	23	SIUE, 11/17/19
Third Quarter Points	9	at Minnesota, 1/30/20
	9	at Wisconsin, 1/25/20
Fourth Quarter Points	9	Ohio State, 2/2/20
Second Half Points	22	at Minnesota, 1/30/20
Overtime Points	6	Ohio State, 2/2/20
Field Goals Made	20	at Wisconsin, 1/25/20
Field Goals Att	49	Michigan, 1/19/20
Field Goal Pct	32.8	at Iowa, 2/6/20
Three-Pt. FG Made	2	at Minnesota, 1/30/20
	2	at Michigan State, 12/31/19
	2	Morgan State, 11/14/19
Three-Pt. FG Att	9	at Minnesota, 1/30/20
Three-Pt. FG Pct	11.8	at Michigan State, 12/31/19
Free Throws Made	4	Indiana, 2/9/20
		Wisconsin, 1/9/20
		vs. USC, 11/29/19
Free Throws Att	5	Wisconsin, 1/9/20
Free Throw Pct	50.0	vs. USC, 11/29/19
Rebounds	29	Michigan, 1/19/20
Offensive Rebounds	8	at Michigan State, 12/31/19
		Michigan, 1/19/20
	20	Duke, 12/4/19
Rebound Margin	18	at Michigan State, 12/31/19
Assists	6	at Wisconsin, 1/30/20
Steals	2	Michigan, 1/19/20
	2	Alabama A&M, 11/6/19
Blocked Shots	0	at Maryland, 1/16/20
		Creighton, 11/24/19
		Manhattan, 12/22/19

OPPONENT TEAM SEASON HIGHS

Points	87	at Maryland, 1/16/20
First Quarter Points	26	Indiana, 2/9/20
	26	at Maryland, 1/16/20
Second Quarter Points	25	Duke, 12/4/19
First Half Points	45	Duke, 12/4/19
Third Quarter Points	23	Creighton, 11/24/19
Fourth Quarter Points	26	at Maryland, 1/16/20
Second Half Points	47	Creighton, 11/24/19
		at Missouri, 11/10/19
Overtime	19	at Michigan State, 12/31/19
Field Goals Made	35	at Maryland, 1/16/20
Field Goals Att	88	Ohio State, 2/2/20
Field Goal Pct	51.5	Maryland, 1/16/20
Three-Pt. FG Made	14	Creighton, 11/24/19
Three-Pt. FG Att	36	Ohio State, 2/2/20
Three-Pt. FG Pct	57.1	Michigan, 1/19/20
Free Throws Made	31	at Missouri, 11/10/19
Free Throws Att	38	at Missouri, 11/10/19
Free Throw Pct	100.0 (6-6)	Penn State, 2/13/20
Rebounds		
Offensive Rebounds	25	Ohio State, 2/2/20
	25	Alabama A&M, 11/6/19
Defensive Rebounds		
Rebound Margin	+18	at Michigan State, 12/31/19
Assists	23	at Iowa, 2/6/20
Steals	14	at Minnesota, 1/30/20
Blocked Shots		
Turnovers	20	vs. Sacred Heart, 11/30/19
Fouls	26	at Michigan State, 12/31/19

GAME #1 NEBRASKA 68 ALABAMA A&M 46 LINCOLN, NEB., NOV. 6, 2019

Ala. A&M Min FG FT RB PF 4-15 0-1 0 Lewis* 30 9 2 Thomas* 16 0-8 0-0 1 0 0 Cobb* 0-5 0-0 2 0 0 15 1 1 8-21 0-0 Jones* 35 6 1 1 2 16 5-14 Harper* 33 3-3 30 1-5 0-0 3 3 0 2 Dark 8 1-4 0-2 3 2 0 2 Evans 13 0-3 1-2 3 2 0 0 Stanley 1 0-0 Collins 8 0-2 0 2 0 0 0 Saunders 14 1-2 5 0 Team Rebounds 200 20-79 4-8 45 17 6 6 46 Nebraska Min FG FT RB PF A ST TP Veerbeek* 16 2-4 5-7 6 2 Cain* 21 4-6 2-2 0 0 10 Whitish* 4-8 0-0 24 3 3-7 2-2 Haiby* 24 0 3 0 8 1 Eliely* 21 2-7 0-0 3 0 3 Mitchell 13 0-2Brown 18 3-8 4.7 7 2 1 Λ 10 0-0 4 0 2 Bourne 15 1-2 0 20 1-5 2-4 8 0 Kissinaer 1 1 Mershon 15 1-2 2-2 5 0 0 0 Hudson 10 2-3 0-0 3 0 1 0 4 Helms 3 0-0 0-0 0 0 1 0 Team Rebounds 200 23-54 17-24 50 9 Totals 14 2 68

	1st	2nd	3rd	4th	Final
Alabama A&M	9	5	17	15	46
Nebraska	20	15	14	19	68

3FG: Alabama A&M 2-16 (Harper 2-9, Collins 0-2, Jones 0-5); Nebraska 5-16 (Whitish 4-6, Veerbeek 1-2, Haiby 0-1, Eliely 0-1, Mitchell 0-1, Kissinger 0-2, Brown 0-3). **3FG%:** Alabama A&M 12.5; Nebraska 31.3. **FG%:** Alabama A&M 55.3; Nebraska 42.6. **FT%:** Alabama A&M 50.0; Nebraska 70.8. **Steals:** Alabama A&M 6 (Harper 3); Nebraska 2 (Eliely, Whitish 1). **Blocked Shots:** Alabama A&M 3 (Lewis, Cobb, Evans 1); Nebraska 12 (Cain 8). **Turnovers:** Alabama A&M 10; Nebraska 14. **Technical Fouls:** None. **Officials:** Inouye, Forsberg, Burns. **Attendance:** 5,250.

Game Highlights: Hannah Whitish scored a teamhigh 12 points on 4-of-6 three-point shooting to help Nebraska to a 68-46 season-opening win over Alabama A&M at Pinnacle Bank Arena. The Huskers jumped out to an 11-2 lead behind a three from Ashtyn Veerbeek in her first career start and a pair of threes from Whitish. Nebraska extended the lead to 20-9 at the end of the guarter then pushed the margin to 35-14 at the half behind excellent defense. The Big Red opened the second half on an 11-0 run to push the lead to 46-14 with 6:22 left in the third before the Bulldogs rallied. Lincoln Northeast grad Nigeria Jones scored 14 of her game-high 16 points in the second half for former Husker player and current Alabama A&M Head Coach Margaret Richards. Omaha North grad Dariauna Lewis added eight points and a gamehigh nine rebounds for A&M, but Husker Kate Cain finished with 10 points, seven rebounds and eight blocks to help Nebraska reject any Bulldog upset hopes. Veerbeek and fellow sophomore Leigha Brown each scored 10 points for the Big Red.

GAME #2 NEBRASKA 90 MISSOURI 85 OT COLUMBIA, MO., NOV. 10, 2019

<u>Nebraska</u>	Min	FG	FT	RB	PF	Α	ST	TP
Whitish*	41	5-12	0-0	7	5	5	4	12
Haiby*	35	11-19	3-4	2	4	1	1	28
Eliely*	24	3-7	3-4	3	5	0	0	10
Veerbeek*	29	2-4	5-7	5	4	3	1	9
Cain*	22	2-4	0-0	6	1	1	0	2
Hudson	1	0-0	0-0	0	1	0	0	0
Mitchell	10	2-3	0-1	3	1	0	0	4
Brown	33	7-15	8-10	5	3	1	0	24
Bourne	13	0-4	1-2	2	1	0	0	1
Mershon	17	0-4	0-0	4	5	0	1	0
Team Reb	ound	S		9				
Totals	225	31-76	20-28	46	30	11	7	90

Missouri	Min	FG	FT	RB	PF	Α	ST	TP
Brown*	14	0-1	0-0	1	3	1	0	0
Schuchts*	37	4-9	3-4	10	3	1	1	13
Roundtree*	34	3-5	9-9	10	2	1	1	16
Smith*	39	5-18	10-11	14	2	1	1	20
Chavis*	43	2-11	2-2	1	1	2	1	8
Troup	12	1-2	0-0	1	1	1	1	2
Blackwell	28	7-13	5-10	4	5	4	1	21
Frank	13	1-2	2-2	1	1	0	1	5
Garner	5	0-2	0-0	0	3	1	0	0
Team Reb	ound	S		3				
Totals	225	23-63	31-38	45	21	12	7	85

	1st	2nd	3rd	4th	ОТ	Final
Nebraska	21	10	23	22	14	90
Missouri	18	11	22	25	9	85

3FG: Nebraska 8-26 (Haiby 3-7, Brown 2-4, Whitish 2-6, Eliely 1-3, Mitchell 0-1, Bourne 0-1, Mershon 0-2, Veerbeek 0-2); Missouri 8-28 (Schuchts 2-4, Blackwell 2-6, Chavis 2-8, Roundtree 1-1, Frank 1-2, Brown 0-1, Troup 0-1, Smith 0-5). 3FG%: Nebraska 30.8; Missouri 28.6. FG%: Nebraska 40.8; Missouri 26.5. FT%: Nebraska 71.4; Missouri 81.6. Steals: Nebraska 7 (Whitish 4); Missouri 2 (Schuchts, Roundtree, Smith, Chavis, Troup, Blackwell, Frank 1). Blocked Shots: Nebraska 5 (Cain 2); Missouri 3 (Schuchts 2). Turnovers: Nebraska 13; Missouri 19. Technical Fouls: None. Officials: Hall, Preato, Marsh. Attendance: 4,114.

Game Highlights: Sam Haiby scored a career-high 28 points and Leigha Brown added 24 points off the bench to lead Nebraska to a 90-85 overtime win at Missouri. Haiby, who scored 10 points in the first guarter and 18 more after halftime, hit a game-tying three-pointer with three seconds left in regulation to send the game to overtime tied at 76. She added four points in OT, including Nebraska's last field goal and a pair of free throws with 13.3 seconds left to seal the Huskers' first road win against an SEC opponent since 2013. Brown, who also scored 18 points after halftime, added four points of her own in the overtime period to help the Huskers improve to 2-0. Hannah Whitish added 12 points and team highs of seven rebounds, five assists and four steals while also taking several key charges. In the best defensive game of her career, Whitish also became just the third Husker in history to reach 200 career three-pointers. Nicea Eliely gave the Huskers four players in double figures with 10 points, but fouled out midway through the fourth quarter. She was the first of three Huskers to foul out, including Whitish and Kayla Mershon, as the Huskers were whistled for 30 fouls.

GAME #3 NEBRASKA 78 MORGAN STATE 55 LINCOLN, NEB., NOV. 14, 2019

Morgan St.	Min	FG	FT	RB	PF	Α	ST	TP
Redd*	36	5-20	1-2	10	3	0	2	12
Morales*	12	0-2	0-0	2	5	0	1	0
Chavis*	33	5-12	2-2	1	3	2	1	14
McCalla*	30	6-14	0-0	6	3	2	0	13
Mitchell*	35	2-8	0-0	7	2	2	2	4
Skripkina	21	3-6	0-0	1	3	1	0	8
Searcy	18	0-3	0-0	1	3	0	1	0
Demeza	4	0-0	0-0	0	1	0	0	0
Henson	7	2-4	0-0	0	1	1	0	4
Lawhorne	2	0-0	0-0	0	1	0	0	0
Bumbray	2	0-1	0-0	0	0	0	0	0
Team Reb	ound	S		6				
Totals	200	23-70	3-4	34	25	8	7	55
<u>Nebraska</u>		FG	FT	RB	PF	Α	ST	TP
Veerbeek*		5-10	3-4	6	1	1	1	13
Cain*	22	4-6	5-6	5	2	3	1	13
Whitish*	29	0-4	0-0	1	1	2	3	0
Haiby*	19	2-5	3-4	3	2	2	1	8
Eliely*	33	3-6	6-7	15	0	1	1	12
Brown	30	5-11	6-6	3	0	5	2	16
Mitchell	10	2-3	0-2	0	0	0	0	5
Bourne	15	3-6	2-2	6	1	0	0	8
Hudson	5	0-1	1-2	0	1	0	2	1
Helms	4	0-0	0-0	0	1	0	0	0
Mershon	13	0-0	2-2	4	1	0	0	2
Team Reb				3				
Totals	200	24-52	28-35	46	10	14	11	78
		1-4	ا د	21	4.1.		r:	
		1st	2nd	3rd	4th		Fina	1

3FG: Morgan State 6-22 (Skripkina 2-5, Chavis 2-6, Redd 1-2, McCalla 1-6, Searcy 0-1, Henson 0-1, Bumbray 0-1); Nebraska 2-13 (Mitchell 1-1, Haiby 1-3, Veerbeek 0-1, Hudson 0-1, Whitish 0-3, Brown 0-4). **3FG%:** Morgan State 27.3; Nebraska 15.4. **FG%:** Morgan State 32.9; Nebraska 46.2. **FT%:** Morgan State 75.0; Nebraska 80.0. **Steals:** Morgan State 7 (Mitchell, Redd 2); Nebraska 11 (Whitish 3).

19

18 7

22 26

55

78

11

Morgan State

Nebraska

Blocked Shots: Morgan State 1 (Redd 1); Nebraska 9 (Cain 4). Turnovers: Morgan State 14; Nebraska 15. Technical Fouls: None. Officials: Roberts, Resch, Jefferson. Attendance: 3,377.

Game Highlights: Nicea Eliely notched her first career double-double with 12 points and a careerhigh 15 rebounds to help power Nebraska to a 78-55 win over Morgan State at Pinnacle Bank Arena. Eliely, who went 3-of-6 from the field and 6-of-7 at the free throw line, added three blocks and a steal in a strong all-around effort. Leigha Brown pitched in a game-high 16 points and tied her career high with five assists to help the Huskers pull away down the stretch. The game was tied at 30 at the half, and Nebraska led just 52-50 a minute into the fourth quarter before pulling away down the stretch. After hitting just 13-of-36 shots from the field through the first three quarters, the Huskers caught fire to go 11-for-16 in the fourth, including 2-of-3 from three-point range. On the defensive end, NU held the Bears to just 2-for-20 shooting in the final period, outscoring Morgan State 26-7 to close the game. Kate Cain contributed 13 points, five rebounds, four blocks and three assists, while Ashtyn Veerbeek added 13 points and six boards, as Nebraska improved to 3-0 on the season.

GAME #4

GAME #5 NEBRASKA 73 SOUTHERN 39 LINCOLN, NEB., NOV. 20, 2019

GAME #6 CREIGHTON 79 NEBRASKA 74 LINCOLN, NEB., NOV. 24, 2019

NEBRASKA 63
SIUE 49
LINCOLN, NEB., NOV. 17, 2019

SIUE	Min	FG	FT	RB	PF	Α	ST	TP
King*	31	4-16	0-2	2	1	0	1	8
Keith*	24	3-6	0-0	1	0	1	0	7
Stallworth ³	* 30	3-7	3-4	2	1	1	0	9
Troeckler*	34	4-11	0-1	3	0	0	3	8
Whitlock*	26	2-3	4-4	3	3	1	1	8
Kinnard	18	1-8	1-2	5	2	2	1	3
Lee	3	0-0	0-0	1	0	0	0	0
Thatha	16	1-4	0-0	3	1	0	1	2
Hall	9	2-2	0-0	1	0	0	0	4
Akuen	9	0-2	0-0	4	2	0	0	0
Team Reb	ound	s		7				
Totals	200	20-59	8-13	32	10	5	7	49

<u>Nebraska</u>	Min	FG	FT	RB	PF	Α	ST	TP
Veerbeek*	25	3-7	2-2	6	2	1	2	10
Cain*	23	3-6	0-0	5	3	1	0	6
Whitish*	26	3-7	0-0	9	0	5	1	8
Haiby*	26	3-7	1-2	2	0	2	0	8
Eliely*	32	6-11	1-2	10	2	3	4	13
Brown	25	4-11	2-2	2	1	1	0	12
Bourne	13	1-2	2-4	5	5	0	0	4
Hudson	11	1-5	0-0	1	0	0	0	2
Mitchell	7	0-2	0-0	1	1	0	0	0
Mershon	12	0-1	0-0	2	0	2	1	0
Team Reb	ound	S		2				
Totale	200	24-50	8-12	15	1/	15	2	43

	1st	2nd	3rd	4th	Final
SIUE	14	8	10	17	49
Nebraska	19	4	21	19	63

3FG: SIUE 1-13 (Keith 1-4, Kinnard 0-1, Stallworth 0-2, King 0-3, Thatha 0-3); Nebraska 7-28 (Veerbeek 2-4, Brown 2-6, Whitish 2-6, Haiby 1-2, Bourne 0-1, Hudson 0-4, Eliely 0-5). 3FG%: SIUE 7.7; Nebraska 25.0. FG%: SIUE 33.9; Nebraska 40.7. FT%: SIUE 61.5; Nebraska 66.7. Steals: SIUE 7 (Troeckler 3); Nebraska 8 (Eliely 4). Blocked Shots: SIUE 3 (Akuen 3); Nebraska 5 (Eliely 2). Turnovers: SIUE 12; Nebraska 14. Technical Fouls: None. Officials: Bonner, Hallead, Clayton. Attendance: 3,537.

Game Highlights: Nicea Eliely posted her second straight double-double with game highs of 13 points, 10 rebounds, four steals and two blocks to go along with three assists in Nebraska's 63-49 win over Southern Illinois Edwardsville at Pinnacle Bank Arena. Leigha Brown produced double figures for the fourth straight game to open the season, finishing with 12 points. Fellow sophomore Ashtyn Veerbeek added her third game in double figures with 10 points and six rebounds, as Nebraska improved to 4-0 for the first time since 2015-16. Hannah Whitish contributed eight points and five assists to go along with a career-high nine rebounds, while Sam Haiby added eight points of her own in the win. Nebraska bolted to a 19-9 lead after three straight three-pointers in a 57-second span midway through the first quarter. However, the Huskers then went ice cold, scoring just four points over the next 12:26 of the half. NU's defense remained solid, and the Huskers took a 23-22 lead into halftime. Veerbeek hit a pair of third-quarter threes to help the Huskers push the margin to 12 points after three quarters. Nebraska honored its former players on Alumni Weekend, including the members of the 2010 Big 12 Champion Huskers, including former head coach Connie Yori.

Southern	Min	FG	FT	RB	PF	Α	ST	TP
Scott*	24	1-3	0-0	1	0	1	2	3
White*	25	1-4	2-2	2	3	0	0	4
Davis*	24	1-7	0-0	3	2	1	0	2
Rose*	27	3-12	2-4	4	0	2	0	8
Towner*	19	1-8	0-0	1	5	0	0	2
Kincey	14	0-2	0-0	2	0	2	0	0
McWain	20	5-10	2-2	5	2	0	1	15
Moore	22	2-3	0-0	6	2	0	0	4
McGhee	14	0-0	0-0	2	2	0	0	0
Fleming	11	0-4	1-2	2	1	0	0	1
Team Reb				4				
Totals	200	14-53	7-10	32	17	6	3	39
Nebraska	Min	FG	FT	RB	PF	Α	ST	TP
Nebraska Veerbeek		FG 4-6	FT 2-3	RB	PF 0	A	ST	TP 12
Veerbeek'	20	4-6	2-3	8	0	1	0	12
Veerbeek' Cain*	' 20 18	4-6 2-3	2-3 0-0	8 5 5 2	0 1 0 2	1 0	0	12 4
Veerbeek' Cain* Whitish*	20 18 27	4-6 2-3 3-5 3-9 2-6	2-3 0-0 0-0 3-4 2-2	8 5 5 2 3	0 1 0 2 2	1 0 5 4 2	0 1 1	12 4 8
Veerbeek* Cain* Whitish* Haiby*	20 18 27 28	4-6 2-3 3-5 3-9 2-6 7-122	2-3 0-0 0-0 3-4 2-2 1-2	8 5 5 2	0 1 0 2 2 3	1 0 5 4 2 3	0 1 1 2 0 0	12 4 8 10
Veerbeek* Cain* Whitish* Haiby* Eliely* Brown Bourne	20 18 27 28 27	4-6 2-3 3-5 3-9 2-6	2-3 0-0 0-0 3-4 2-2 1-2 2-2	8 5 5 2 3 4 4	0 1 0 2 2	1 0 5 4 2 3 2	0 1 1 2 0 0 2	12 4 8 10 6 16 4
Veerbeek* Cain* Whitish* Haiby* Eliely* Brown	20 18 27 28 27 23	4-6 2-3 3-5 3-9 2-6 7-122	2-3 0-0 0-0 3-4 2-2 1-2	8 5 5 2 3 4 4 2	0 1 0 2 2 3 0	1 0 5 4 2 3 2	0 1 1 2 0 0 2 0	12 4 8 10 6 16 4 2
Veerbeek* Cain* Whitish* Haiby* Eliely* Brown Bourne Hudson Mitchell	20 18 27 28 27 23 14 15	4-6 2-3 3-5 3-9 2-6 7-122 1-3	2-3 0-0 0-0 3-4 2-2 1-2 2-2 0-0 1-4	8 5 5 2 3 4 4 2 5	0 1 0 2 2 3 0 0	1 0 5 4 2 3 2 1	0 1 1 2 0 0 2 0 1	12 4 8 10 6 16 4 2 9
Veerbeek* Cain* Whitish* Haiby* Eliely* Brown Bourne Hudson Mitchell Mershon	20 18 27 28 27 23 14 15 14	4-6 2-3 3-5 3-9 2-6 7-122 1-3 1-4 3-5 1-4	2-3 0-0 0-0 3-4 2-2 1-2 2-2 0-0	8 5 5 2 3 4 4 2 5	0 1 0 2 2 3 0	1 0 5 4 2 3 2	0 1 1 2 0 0 2 0	12 4 8 10 6 16 4 2
Veerbeek? Cain* Whitish* Haiby* Eliely* Brown Bourne Hudson Mitchell Mershon Team Reb	20 18 27 28 27 23 14 15 14 14 ound	4-6 2-3 3-5 3-9 2-6 7-122 1-3 1-4 3-5 1-4 s	2-3 0-0 0-0 3-4 2-2 1-2 2-2 0-0 1-4 0-0	8 5 5 2 3 4 4 2 5 1	0 1 0 2 2 3 0 0 2	1 0 5 4 2 3 2 1 1 0	0 1 1 2 0 0 2 0 1 1	12 4 8 10 6 16 4 2 9
Veerbeek* Cain* Whitish* Haiby* Eliely* Brown Bourne Hudson Mitchell Mershon	20 18 27 28 27 23 14 15 14 14 ound	4-6 2-3 3-5 3-9 2-6 7-122 1-3 1-4 3-5 1-4	2-3 0-0 0-0 3-4 2-2 1-2 2-2 0-0 1-4	8 5 5 2 3 4 4 2 5 1 4	0 1 0 2 2 3 0 0	1 0 5 4 2 3 2 1	0 1 1 2 0 0 2 0 1	12 4 8 10 6 16 4 2 9

3FG: Southern 4-20 (McWain 3-6, Scott 1-2, Moore 0-1, Rose 0-3, Towner 0-3, Davis 0-5); Nebraska 8-20 (Veerbeek 2-2, Mitchell 2-3, Whitish 2-3, Brown 1-3, Haiby 1-4, Bourne 0-1, Hudson 0-1, Mershon 0-1, Eliely 0-2). 3FG%: Southern 20.0; Nebraska 40.0. FG%: Southern 26.4; Nebraska 47.4. FT%: Southern 70.0; Nebraska 64.7. Steals: Southern 3 (Scott 2); Nebraska 8 (Bourne, Haiby 2). Blocked Shots: Southern 2 (Kincey, McGhee 1); Nebraska 3 (Cain 2). Turnovers: Southern 13; Nebraska 8. Technical

Fouls: None. Officials: Grinter, McConnell, Pethtel.

12 5

15

2nd 3rd 4th

20 18

Final

39

1st

20

Attendance: 3.541.

Southern

Nebraska

Game Highlights: Nebraska played a strong allaround game and Hannah Whitish became the 33rd 1,000-point scorer in Husker history, as the Big Red rolled to a 73-39 win over defending SWAC champion Southern at Pinnacle Bank Arena. Whitish scored her 1,000th career point on a mid-range jumper near the left elbow midway through the first quarter to give Nebraska a 10-5 lead. That lead grew to 30-14 midway through the second quarter after Whitish buried a pair of three-pointers. She finished the night with eight points to go along with five rebounds and five assists. Leigha Brown led a balanced Big Red attack with a game-high 16 points, while Ashtyn Veerbeek pitched in 12 points and a game-high eight rebounds. Sam Haiby rounded out the Huskers in double figures with 10 points and four assists. All 10 Huskers who played in the game had at least two points and one rebound, and eight of the Huskers added an assist. Nebraska's defense all but shut down an experienced 2019 NCAA Tournament team, holding the Jaguars to 26.4 percent shooting from the field. NU also committed just one second-half turnover against a Southern club that prides itself on pressure defense.

Creighton	Min	FG	FT	RB	PF	Α	ST	TP
Agnew*	38	9-18	3-4	13	3	3	0	26
Griglione*	13	0-3	0-0	0	2	3	0	0
Rembao*	33	2-5	5-6	3	1	2	0	11
Carda*	36	6-12	2-3	3	4	2	1	18
Elger*	34	4-10	7-10	7	4	3	1	18
Parham	17	0-1	0-0	4	4	2	0	0
Brotzki	12	0-4	4-4	5	3	0	0	4
Bachelor	9	0-2	2-2	2	0	1	0	2
Dworak	8	0-2	0-0	0	0	0	0	0
Team Rebo	ounds	5		4				
Totals	200	21-57	23-29	41	21	16	2	79
NI - I I	N 4:	F.C		DD.	DE		ст	TD
Nebraska		FG	FT	RB	PF	Α	ST	<u>TP</u>
Veerbeek*	19	4-9	1-1	6	2	1	0	9
Veerbeek* Cain*	19 29	4-9 9-15	1-1 0-4	6 7	2	1	0	9 18
Veerbeek*	19	4-9	1-1	6	2	1	0	9
Veerbeek* Cain*	19 29	4-9 9-15	1-1 0-4	6 7	2	1	0	9 18
Veerbeek* Cain* Whitish*	19 29 28	4-9 9-15 2-5	1-1 0-4 0-0	6 7 1	2 3 4	1 0 5	0 0 0	9 18 4
Veerbeek* Cain* Whitish* Haiby*	19 29 28 29	4-9 9-15 2-5 6-10	1-1 0-4 0-0 4-5	6 7 1 7	2 3 4 3	1 0 5 4	0 0 0 1	9 18 4 17
Veerbeek* Cain* Whitish* Haiby* Eliely*	19 29 28 29 27	4-9 9-15 2-5 6-10 2-7	1-1 0-4 0-0 4-5 0-0	6 7 1 7 5	2 3 4 3 5	1 0 5 4 4	0 0 0 1 2	9 18 4 17 4
Veerbeek* Cain* Whitish* Haiby* Eliely* Brown	19 29 28 29 27 23	4-9 9-15 2-5 6-10 2-7 5-10	1-1 0-4 0-0 4-5 0-0 3-4	6 7 1 7 5 4	2 3 4 3 5 4	1 0 5 4 4 0	0 0 0 1 2	9 18 4 17 4 14
Veerbeek* Cain* Whitish* Haiby* Eliely* Brown Bourne	19 29 28 29 27 23 10	4-9 9-15 2-5 6-10 2-7 5-10 2-3	1-1 0-4 0-0 4-5 0-0 3-4 2-2	6 7 1 7 5 4 3	2 3 4 3 5 4 2	1 0 5 4 4 0 0	0 0 0 1 2 0	9 18 4 17 4 14 7
Veerbeek* Cain* Whitish* Haiby* Eliely* Brown Bourne Kissinger	19 29 28 29 27 23 10	4-9 9-15 2-5 6-10 2-7 5-10 2-3 0-4	1-1 0-4 0-0 4-5 0-0 3-4 2-2 0-0	6 7 1 7 5 4 3 0	2 3 4 3 5 4 2	1 0 5 4 4 0 0	0 0 0 1 2 0 0	9 18 4 17 4 14 7 13
Veerbeek* Cain* Whitish* Haiby* Eliely* Brown Bourne Kissinger Mershon	19 29 28 29 27 23 10 13 13	4-9 9-15 2-5 6-10 2-7 5-10 2-3 0-4 0-2 0-1	1-1 0-4 0-0 4-5 0-0 3-4 2-2 0-0 1-2	6 7 1 7 5 4 3 0 6	2 3 4 3 5 4 2 1	1 0 5 4 4 0 0 0	0 0 0 1 2 0 0 0	9 18 4 17 4 14 7 13 13

3FG: Creighton 14-32 (Agnew 5-11, Carda 4-7, Elger 3-5, Rembao 2-4, Bachelor 0-1, Griglione 0-1, Dworak 0-1, Brotzki 0-2); Nebraska 3-16 (Bourne 1-1, Brown 1-2, Haiby 1-3, Eliely 0-1, Mitchell 0-1, Veerbeek 0-2, Whitish 0-2, Kissinger 0-4). 3FG%: Creighton 43.8; Nebraska 18.8. FG%: Creighton 36.8; Nebraska 44.1. FT%: Creighton 79.3; Nebraska 61.1. Steals: Creighton 2 (Carda, Elger 1); Nebraska 4 (Eliely 2). Blocked Shots: Creighton 3 (Agnew, Brotzki, Griglione 1); Nebraska 5 (Cain 3). Turnovers: Creighton 9; Nebraska 6. Technical Fouls: None. Officials: Napier, Zentz, Br. Enterline. Attendance: 3,967.

14 19 23

2nd 3rd 4th

15 23 24

Final

79

74

1st

17

18

Creighton

Nebraska

Game Highlights: Nebraska outscored Creighton 46-10 in the paint, but the Bluejays knocked down 14 three-pointers to shoot their way to a 79-74 win at Pinnacle Bank Arena. The Jays hit 7-of-20 threes in the first half but were tied with the Huskers at 32-32 at halftime despite 1-for-9 shooting from long range for the Big Red. The Jays hit two quick threes to start the second half and finished 7-for-12 from beyond the arc over the final 20 minutes. CU shot its way to an 11-point fourth-quarter lead before Nebraska rallied late. Kate Cain led the Huskers with 18 points, seven rebounds and three blocks, while Sam Haiby added 17 points, seven rebounds and four assists. Jaylyn Agnew led all players with 26 points and 13 rebounds for CU, while Olivia Elger and Temi Carda each added 18 points. Agnew, Elger and Carda combined to hit 12-of-23 threepointers. Creighton hit just 7-of-25 two-point field goal attempts in the game, as Nebraska out-shot the Jays overall from the field (.441-.368). However, CU outscored Nebraska 23-11 at the free throw line as the Huskers tried to extend the game by fouling down the stretch. NU committed just six turnovers against CU's pressure defense in the game.

GAME #7 NEBRASKA 67 USC 54

LAS VEGAS, NEV., NOV. 29, 2019

Nebraska Min FG FT Veerbeek* 20 10 0 0 2-4 1-2 3 Cain* 28 5-9 0-0 5 2 1 1 10 Whitish* 30 3-5 0-0 3 0 7 1 5 0-0 Haiby* 18 0-2 0 4 1 0 Eliely* 28 5-12 0-0 0 0 12 7-11 2-4 Brown 24 2 1 16 Mitchell 0-3 0-0 1 19 3-9 0-0 0 8 Kissinaer 4 1 Bourne 17 4-8 0-0 6 0 2 8 Mershon 0-0 1-2 0 1 0-0 0-0 0 0 0 0 Hudson 1 Team Rebounds 34 11 15 7 67 200 29-63 4-8 Totals USC RB PF Min FG FT Α ST TP Overbeck* 32 3-8 2-2 9 3 2 1 8 29 Pili* 3-12 0 30 3-13 0-0 5 8 Rogers* 3 1 Jeune* 18 3-7 0-0 2 7 Caldwell* 34 1-7 0-0 2 3 Watts 12 3-4 0-0 2 2 0 Λ 7 19 6-10 2 0 Jackson 1-2 8 0 9 0-0 O 0 0 0 Miura 0-51 White 17 0-1 0-0 2 Team Rebounds **Totals** 200 22-67 3-4 37 13 13 8 54 1st 2nd 3rd 4th Final Nebraska 20 19 13 15 67 USC 22 21

3FG: Nebraska 5-18 (Eliely 2-4, Kissinger 2-4, Whitish 1-3, Veerbeek 0-1, Mitchell 0-2); USC 7-27 (Pili 2-5, Rogers 2-9, Watts 1-1, Jeune 1-3, Caldwell 1-4, Miura 0-5). **3FG%:** Nebraska 27.8; USC 25.9. **FG%:** Nebraska 46.0; USC 32.8. **FT%:** Nebraska 50.0; USC 75.0. **Steals:** Nebraska 7 (Kissinger 2); USC 8 (Jeune 3). **Blocked Shots:** Nebraska 4 (Veerbeek 2); USC 6 (Pili 3). **Turnovers:** Nebraska 12; USC 12. **Technical Fouls:** None. **Officials:** Inouye, J. Cross, Sharples. **Attendance:** 300.

Game Highlights: Nebraska outscored USC 15-2 in the final quarter to run away with a 67-54 win over USC on the opening day of the South Point Shootout in Las Vegas. Nebraska led 39-31 at halftime, before USC rallied to send the game to the fourth quarter tied at 52. But the Huskers held the Women of Troy without a field goal in the final 10 minutes, surrendering just two free throws to Kayla Overbeck with 6:57 left. Nebraska shut out USC the rest of the way, ending the game on an 11-0 run. The Huskers were led by Leigha Brown's 16 points, while Nicea Eliely added 12 points and Kate Cain pitched in 10. Isabelle Bourne had one of the best games of her young career with eight points, six rebounds and two assists, while Hannah Whitish made several key plays at both ends of the floor down the stretch. Nebraska played one of its most solid quarters of the season, holding USC without a field goal or an offensive rebound in the fourth. The Huskers also committed just one fourthquarter turnover. Nebraska's strong finish gave the Huskers their fifth consecutive win in the history of the series with USC.

GAME #8 NEBRASKA 72 SACRED HEART 49 LAS VEGAS, NEV., NOV. 30, 2019

Sacred Heart	Min	FG	FT	RB	PF	Α	ST	TP
Woods*	20	2-4	1-1	3	3	1	0	5
Johnson*	25	1-6	0-0	2	2	1	5	3
Dabney*	31	3-9	0-0	2	3	2	1	8
Murphy*	26	0-3	4-5	1	1	1	0	4
Hagood*	31	4-12	7-13	5	3	1	0	16
Davis	20	3-4	2-4	4	1	1	0	10
Cheatham	17	0-2	0-0	5	0	0	1	0
Ziba	13	0-1	0-0	1	2	0	0	0
Smith	12	1-2	0-0	0	2	2	1	3
Stroemel	3	0-0	0-0	1	2	0	0	0
Marshall	2	0-1	0-0	0	0	0	0	0
Team Rebo	ound	S		1				
Totals	200	14-44	14-23	25	19	9	9	49
			CT	DD	DE		ст	TD
Nebraska Voorbook*		FG 1 3	<u>FT</u>	RB	<u>PF</u>	A 2	<u>ST</u>	<u>TP</u>
Veerbeek*	15	1-3	2-2	5	2	2	1	4
Veerbeek* Cain*	15 27	1-3 4-7	2-2 0-0	5 7	2 1	2	1	4
Veerbeek* Cain* Whitish*	15 27 23	1-3 4-7 5-11	2-2 0-0 0-0	5 7 3	2 1 1	2 2 4	1 1 3	4 8 15
Veerbeek* Cain* Whitish* Haiby*	15 27 23 25	1-3 4-7 5-11 1-4	2-2 0-0 0-0 2-2	5 7 3 2	2 1 1 0	2 2 4 0	1 1 3 1	4 8 15 4
Veerbeek* Cain* Whitish* Haiby* Eliely*	15 27 23 25 23	1-3 4-7 5-11 1-4 4-7	2-2 0-0 0-0 2-2 0-1	5 7 3 2 5	2 1 1 0 3	2 2 4 0 5	1 1 3 1 2	4 8 15 4 8
Veerbeek* Cain* Whitish* Haiby* Eliely* Brown	15 27 23 25 23 13	1-3 4-7 5-11 1-4 4-7 1-7	2-2 0-0 0-0 2-2 0-1 4-4	5 7 3 2 5 0	2 1 1 0 3 2	2 4 0 5	1 1 3 1 2 1	4 8 15 4 8 6
Veerbeek* Cain* Whitish* Haiby* Eliely* Brown Kissinger	15 27 23 25 23 13	1-3 4-7 5-11 1-4 4-7 1-7 4-6	2-2 0-0 0-0 2-2 0-1 4-4 1-2	5 7 3 2 5 0 2	2 1 1 0 3 2	2 4 0 5 1	1 1 3 1 2 1 1	4 8 15 4 8 6 11
Veerbeek* Cain* Whitish* Haiby* Eliely* Brown Kissinger Mitchell	15 27 23 25 23 13 19	1-3 4-7 5-11 1-4 4-7 1-7 4-6 0-0	2-2 0-0 0-0 2-2 0-1 4-4 1-2 2-2	5 7 3 2 5 0 2 1	2 1 1 0 3 2 1 2	2 2 4 0 5 1 1	1 1 3 1 2 1 1	4 8 15 4 8 6 11 2
Veerbeek* Cain* Whitish* Haiby* Eliely* Brown Kissinger Mitchell Bourne	15 27 23 25 23 13 19 12	1-3 4-7 5-11 1-4 4-7 1-7 4-6 0-0 2-5	2-2 0-0 0-0 2-2 0-1 4-4 1-2 2-2 0-0	5 7 3 2 5 0 2 1 5	2 1 1 0 3 2 1 2 2	2 2 4 0 5 1 1 0 2	1 1 3 1 2 1 1 1 0	4 8 15 4 8 6 11 2 4
Veerbeek* Cain* Whitish* Haiby* Eliely* Brown Kissinger Mitchell Bourne Hudson	15 27 23 25 23 13 19 12 12	1-3 4-7 5-11 1-4 4-7 1-7 4-6 0-0 2-5 1-2	2-2 0-0 0-0 2-2 0-1 4-4 1-2 2-2 0-0 2-2	5 7 3 2 5 0 2 1 5	2 1 1 0 3 2 1 2 2	2 2 4 0 5 1 1 0 2	1 1 3 1 2 1 1 1 0	4 8 15 4 8 6 11 2 4
Veerbeek* Cain* Whitish* Haiby* Eliely* Brown Kissinger Mitchell Bourne Hudson Helms	15 27 23 25 23 13 19 12 12 9	1-3 4-7 5-11 1-4 4-7 1-7 4-6 0-0 2-5 1-2 1-1	2-2 0-0 0-0 2-2 0-1 4-4 1-2 2-2 0-0 2-2 0-0	5 7 3 2 5 0 2 1 5 2 2	2 1 1 0 3 2 1 2 2 2 2	2 4 0 5 1 1 0 2 0	1 1 3 1 2 1 1 1 0 1	4 8 15 4 8 6 11 2 4 4 2
Veerbeek* Cain* Whitish* Haiby* Eliely* Brown Kissinger Mitchell Bourne Hudson	15 27 23 25 23 13 19 12 12 9 7	1-3 4-7 5-11 1-4 4-7 1-7 4-6 0-0 2-5 1-2 1-1	2-2 0-0 0-0 2-2 0-1 4-4 1-2 2-2 0-0 2-2	5 7 3 2 5 0 2 1 5	2 1 1 0 3 2 1 2 2	2 2 4 0 5 1 1 0 2	1 1 3 1 2 1 1 1 0	4 8 15 4 8 6 11 2 4

	TST	∠na	3ra	4tn	Finai
Sacred Heart	7	11	20	11	49
Nebraska	19	17	23	13	72

3FG: Sacred Heart 7-27 (Davis 2-2, Dabney 2-7, Smith 1-2, Hagood 1-6, Johnson 1-6, Marshall 0-1, Murphy 0-3); Nebraska 7-23 (Whitish 5-11, Kissinger 2-4, Brown 0-1, Cain 0-1, Haiby 0-1, Mershon 0-1, Bourne 0-2, Eliely 0-2). **3FG%:** Sacred Heart 25.9; Nebraska 30.4. **FG%:** Sacred Heart 31.8; Nebraska 45.5. **FT%:** Sacred Heart 60.9; Nebraska 75.0. **Steals:** Sacred Heart 9 (Johnson 5); Nebraska 13 (Whitish 3). **Blocked Shots:** Sacred Heart 2 (Woods, Dabney 1); Nebraska 4 (Cain 2). **Turnovers:** Sacred Heart 20; Nebraska 16. **Technical Fouls:** None. **Officials:** Larance, Vidal, Moistner. **Attendance:** 300.

Game Highlights: Nebraska continued to play solid defense, holding Sacred Heart to just one field goal in the game's first 15 minutes on the way to a 72-49 win at the South Point Shootout in Las Vegas. Hot shooting from Hannah Whitish, who finished with 15 points on five three-pointers, helped the Huskers jump out to a 31-9 lead midway through the second quarter before the Pioneers banked in a three from Jayla Davis for their second field goal of the game with 4:29 left in the first half. Taylor Kissinger added a pair of three-pointers to finish with 11 points, as Nebraska got balanced production up and down the roster. Makenzie Helms notched the first points and rebounds of her career against her home state school from Connecticut. Kate Cain and Nicea Eliely each added eight points, while Leigha Brown pitched in six off the bench. Five Huskers (Ashtyn . Veerbeek, Sam Haiby, Isabelle Bourne, Kristian Hudson, Kayla Mershon) all contributed four points.

GAME #9 NEBRASKA 83 DUKE 79 LINCOLN, NEB., DEC. 4, 2019

Duke	Min	FG	FT	RB	PF	Α	ST	TP
Odom*	34	9-17	2-4	7	4	2	4	20
Akinbode-James	* 30	6-10	1-1	6	3	0	2	13
Gorecki*	37	5-15	3-6	7	3	4	3	14
Goodchild*	39	6-11	1-2	3	2	1	1	15
Baines*	14	1-3	1-2	6	2	3	1	3
Lambert	20	3-5	0-0	3	1	1	0	6
Williams	23	3-7	1-2	2	3	2	1	7
Nwoke	1	0-0	1-2	0	0	0	0	1
Claude	2	0-0	0-0	0	0	0	0	0
Team Reb	ound	S		3				
Totals	200	33-68	9-17	37	18	13	12	79
<u>Nebraska</u>	Min	FG	FT	RB	PF	Α	ST	TP
Veerbeek*	22	5-5	1-1	5	1	1	0	14
Cain*	29	6-11	0-0	5	3	0	2	12
Whitish*	26	2-7	4-4	0	0	6	0	10
Haiby*	20	2-5	0-1	6	1	5	0	5
Eliely*	22	4-5	1-2	2	2	3	1	9
Brown	27	1-9	6-7	5	2	3	1	8
Bourne	20	2-6	2-3	7	3	0	0	6
Kissinger	25	6-9	1-2	0	1	4	0	19
Mershon	5	0-0	0-0	1	0	1	0	0
Mitchell	3	0-1	0-0	0	2	0	0	0
Team Reb	ound	S		4				
Totals	200	28-58	15-20	35	15	23	5	83
		4	al	al	441-		-:	
Duke		1st 20	2nd 25	3rd 17	4th 17		Fina 79	
Nebraska		21	28	16	18		83	
Nebraska		Z I	28	10	18		03	

3FG: Duke 4-17 (Goodchild 3-7, Gorecki 1-5, Lambert 0-2, Williams 0-3); Nebraska 12-27 (Kissinger 6-9, Veerbeek 3-3, Whitish 2-7, Haiby 1-3, Brown 0-1, Eliely 0-1, Bourne 0-3). **3FG%:** Duke 23.5; Nebraska 44.4. **FG%:** Duke 48.5; Nebraska 48.3. **FT%:** Duke 52.9; Nebraska 75.00. **Steals:** Duke 12 (Odom 4); Nebraska 5 (Brown, Cain 2). **Blocked Shots:** Duke 2 (Odom, Akinbode-James 1); Nebraska 7 (Cain 5). **Turnovers:** Duke 14; Nebraska 20. **Technical Fouls:** None. **Officials:** Cross, McConnell, Resch. **Attendance:** 4,013.

Game Highlights: Taylor Kissinger tied a career high with six three-pointers to spark the hot-shooting Huskers to an 83-79 win over Duke in the Big Ten/ ACC Challenge. Kissinger went 6-for-9 from long range to lead Nebraska with 19 points, but she was far from the only Husker firing against the Blue Devils. Ashtyn Veerbeek matched her career best with a trio of three-pointers on her way to 14 points on a perfect shooting night. Kate Cain pitched in 12 points, five rebounds and five blocked shots to pull into a tie for No. 3 on the Nebraska career block list with Olympic bronze medalist Danielle Page (207, 2005-08). Hannah Whitish put four Huskers in double figures with 10 points, including a pair of threes. Whitish also knocked down 4-for-4 free throws in the final minute to seal the win. Whitish also led NU with six assists on the night to climb to No. 7 on the Nebraska career list. As a team, Nebraska dished out 23 assists on 28 made baskets, while shooting 48.3 percent from the field, including 44.4 percent from three-point range. Nebraska handed Duke just its third loss in the Big Ten/ACC Challenge with two of those coming to the Huskers at Pinnacle Bank Arena. Leaonna Odom led Duke with 20 points, while Meila Goodchild added 15 points for the Blue Devils.

GAME #10 NEBRASKA 77 ORAL ROBERTS 67 LINCOLN, NEB., DEC. 14, 2019

ORU Min FG FT Brotons* 4-8 1-3 2 2 0 Kirkhart* 22 4-8 2-3 4 5 4 0 10 Torrey* 35 5-13 0-0 2 4 0 0 13 35 0-0 2 3 Garvie* 4-9 2 4 11 8-17 2-2 Lippe* 38 Skalnik 20 0-23-4 6 3 Schumacher 13 0-0 0-0 2 3 0 0 0-0 0-0 0 1 0 0 0 Taylor 5 Summers 0 5 0-0 0-0 0 0 0 0 Team Rebounds Totals 200 25-57 8-12 34 23 15 9 67 FG Nebraska Min FT RB ST TP Veerbeek* 21 3-8 1-2 7 2 4 7-9 2 Cain* 30 1-1 8 1 0 15 Whitish* 30 3-8 0-0 3 0 2 1 8 Haiby* 8-14 2 3-3 4 20 32 1-7 Eliely* 4-6 5 4 3 6 Brown 23 4-10 7-7 2 0 15 Bourne 13 1-2 3 2 Mershon 16 2-4 0-0 2 1 0 1 4 0-1 0-0 0 0 3 0 Hudson 8 0 2 0-0 0 0 Helms 0-2 1 Team Rebounds **Totals** 200 29-65 16-19 39 14 19 11 77 2nd 3rd 4th Final

3FG: ORU 9-23 (Garvie 3-6, Torrey 3-7, Lippe 3-8, Skalnik 0-2); Nebraska 3-19 (Whitish 2-7, Haiby 1-4, Brown 0-1, Helms 0-1, Mershon 0-1, Veerbeek 0-2, Eliely 0-3). **3FG%:** ORU 39.1; Nebraska 15.8; **FG%:** ORU 43.9; Nebraska 44.6. **FT%:** ORU 66.7; Nebraska 84.2. **Steals:** ORU 9 (Garvie 4); Nebraska 11 (Haiby 4). **Blocked Shots:** ORU 1 (Kirkhart 1); Nebraska 8 (Cain 4). **Turnovers:** ORU 19; Nebraska 13. **Technical Fouls:** None. **Officials:** Cross, Zentz,

13

24 23 14

17

Pethtel. Attendance: 3,769.

20 17

67

77

Oral Roberts

Nebraska

Game Highlights: Sam Haiby produced her second 20-point scoring effort the season while setting a career high with four steals to lead Nebraska to a 77-67 win over Oral Roberts at Pinnacle Bank Arena. Haiby hit 8-of-14 shots from the field to finish with 20 points, while adding five rebounds for the Huskers. Leigha Brown pitched in a strong game off the bench with 15 points, while Kate Cain carried the load inside for the 9-1 Big Red with 15 points, eight rebounds and four blocks. Cain hit her first seven shots from the field to help Nebraska build as much as a 15-point lead in the second half. Nicea Eliely added a strong all-around game with six points, five rebounds and a career-high seven assists while pitching in three steals and two blocked shots. The Huskers trailed 17-16 at the end of the first quarter, but Haiby (9) and Brown (8) combined for 17 points in the second quarter to help Nebraska race to a 38-25 lead late in the period before taking a 40-30 lead to the locker room at halftime. Oral Roberts never pulled within two possessions in the second half, but the Golden Eagles managed to hang around by hitting nine three-pointers. Keni Jo Lippe led ORU with 21 points and seven rebounds. ORU's starters combined for 64 points, but Nebraska's bench outscored the ORU reserves 21-3 on the afternoon.

GAME #11 NEBRASKA 71 MANHATTAN 51 LINCOLN, NEB., DEC. 22, 2019

Manhattan	Min	FG	FT	RB	PF	Α	ST	TP
Miceus*	22	1-7	0-0	2	2	0	1	2
Warley*	31	1-9	1-2	5	5	0	1	3
Cajou*	28	6-11	0-0	2	4	4	1	14
Makela*	13	0-3	0-0	4	1	0	0	0
LaPointe*	32	5-11	3-4	2	2	2	4	17
Hoier	33	1-3	0-0	11	1	2	3	3
Watkins	17	2-8	0-0	2	0	0	0	6
Morgan	7	0-2	0-0	0	0	0	0	0
Pollock	11	2-8	0-0	2	1	2	0	4
Pendergras	s 3	0-0	0-0	0	1	0	0	0
Menna	2	1-1	0-0	0	0	0	0	2
Katsamou	ri 1	0-0	0-0	0	0	1	0	0
Team Reb	ound	3		2				
Totals	200	19-63	4-6	32	17	11	10	51
<u>Nebraska</u>		FG	FT	RB	PF	Α	ST	TP
Mershon*	25	2-2	0-2	4	1	2	1	4
Mershon* Cain*	25 23	2-2 6-11	0-2 1-2	4 8	1	2	1	4 13
Mershon* Cain* Whitish*	25 23 23	2-2 6-11 0-6	0-2 1-2 0-0	4 8 4	1 1 0	2 0 4	1 0 0	4 13 0
Mershon* Cain* Whitish* Haiby*	25 23 23 23	2-2 6-11 0-6 4-7	0-2 1-2 0-0 1-2	4 8 4 2	1 1 0 1	2 0 4 6	1 0 0 2	4 13 0 10
Mershon* Cain* Whitish* Haiby* Eliely*	25 23 23 23 23	2-2 6-11 0-6 4-7 2-5	0-2 1-2 0-0 1-2 2-2	4 8 4 2 2	1 1 0 1 2	2 0 4 6 0	1 0 0 2 1	4 13 0 10 6
Mershon* Cain* Whitish* Haiby* Eliely* Brown	25 23 23 23 19 26	2-2 6-11 0-6 4-7 2-5 9-15	0-2 1-2 0-0 1-2 2-2 3-4	4 8 4 2 2 5	1 1 0 1 2 0	2 0 4 6 0 4	1 0 0 2 1 0	4 13 0 10 6 25
Mershon* Cain* Whitish* Haiby* Eliely* Brown Bourne	25 23 23 23 19 26 18	2-2 6-11 0-6 4-7 2-5 9-15 2-3	0-2 1-2 0-0 1-2 2-2 3-4 2-2	4 8 4 2 2 5 7	1 1 0 1 2 0 0	2 0 4 6 0 4 0	1 0 0 2 1 0	4 13 0 10 6 25 6
Mershon* Cain* Whitish* Haiby* Eliely* Brown Bourne Mitchell	25 23 23 23 19 26 18 14	2-2 6-11 0-6 4-7 2-5 9-15 2-3 2-4	0-2 1-2 0-0 1-2 2-2 3-4 2-2 0-0	4 8 4 2 2 5 7 4	1 1 0 1 2 0 0	2 0 4 6 0 4 0	1 0 0 2 1 0 0	4 13 0 10 6 25 6 5
Mershon* Cain* Whitish* Haiby* Eliely* Brown Bourne Mitchell Brady	25 23 23 23 19 26 18 14	2-2 6-11 0-6 4-7 2-5 9-15 2-3 2-4 0-2	0-2 1-2 0-0 1-2 2-2 3-4 2-2 0-0 2-2	4 8 4 2 2 5 7 4 4	1 1 0 1 2 0 0 1 0	2 0 4 6 0 4 0 0	1 0 0 2 1 0 0 0	4 13 0 10 6 25 6 5 2
Mershon* Cain* Whitish* Haiby* Eliely* Brown Bourne Mitchell Brady Helms	25 23 23 23 19 26 18 14 16 5	2-2 6-11 0-6 4-7 2-5 9-15 2-3 2-4 0-2 0-1	0-2 1-2 0-0 1-2 2-2 3-4 2-2 0-0 2-2 0-0	4 8 4 2 2 5 7 4 4	1 1 0 1 2 0 0 1 0	2 0 4 6 0 4 0 0 1	1 0 0 2 1 0 0 0 0	4 13 0 10 6 25 6 5 2
Mershon* Cain* Whitish* Haiby* Eliely* Brown Bourne Mitchell Brady Helms Hudson	25 23 23 23 19 26 18 14 16 5	2-2 6-11 0-6 4-7 2-5 9-15 2-3 2-4 0-2 0-1	0-2 1-2 0-0 1-2 2-2 3-4 2-2 0-0 2-2	4 8 4 2 2 5 7 4 4 1 2	1 1 0 1 2 0 0 1 0	2 0 4 6 0 4 0 0	1 0 0 2 1 0 0 0	4 13 0 10 6 25 6 5 2
Mershon* Cain* Whitish* Haiby* Eliely* Brown Bourne Mitchell Brady Helms	25 23 23 23 19 26 18 14 16 5	2-2 6-11 0-6 4-7 2-5 9-15 2-3 2-4 0-2 0-1	0-2 1-2 0-0 1-2 2-2 3-4 2-2 0-0 2-2 0-0	4 8 4 2 2 5 7 4 4	1 1 0 1 2 0 0 1 0	2 0 4 6 0 4 0 0 1	1 0 0 2 1 0 0 0 0	4 13 0 10 6 25 6 5 2
Mershon* Cain* Whitish* Haiby* Eliely* Brown Bourne Mitchell Brady Helms Hudson	25 23 23 29 26 18 14 16 5 8 ounds	2-2 6-11 0-6 4-7 2-5 9-15 2-3 2-4 0-2 0-1	0-2 1-2 0-0 1-2 2-2 3-4 2-2 0-0 2-2 0-0	4 8 4 2 2 5 7 4 4 1 2 4	1 1 0 1 2 0 0 1 0	2 0 4 6 0 4 0 0 1	1 0 0 2 1 0 0 0 0	4 13 0 10 6 25 6 5 2

	1st	2nd	3rd	4th	Final
Manhattan	19	6	12	14	51
Nebraska	21	16	13	21	71

3FG: Manhattan 9-29 (LaPointe 4-8, Cajou 2-4, Watkins 2-7, Hoier 1-2, Warley 0-2, Makela 0-2, Morgan 0-2, Pollock 0-2); Nebraska 6-20 (Brown 4-7, Mitchell 1-1, Haiby 1-3, Brady 0-1, Helms 0-1, Eliely 0-2, Whitish 0-5). **3FG%:** Manhattan 31.0; Nebraska 30.0. **FG%:** Manhattan 30.2; Nebraska 47.4. **FT%:** Manhattan 66.7; Nebraska 68.8. **Steals:** Manhattan 10 (LaPointe 4); Nebraska 4 (Haiby 2). **Blocked Shots:** Manhattan 1 (Miceus 1); Nebraska 3 (Cain, Brady, Haiby 1). **Turnovers:** Manhattan 12; Nebraska 14. **Technical Fouls:** None. **Officials:** Dickerson, Steratore, Tieman. **Attendance:** 4,025.

Game Highlights: Leigha Brown scored a seasonhigh 25 points while tying a career high with four three-pointers to shoot Nebraska to a 71-51 win over Manhattan. The Huskers closed nonconference play with a 10-1 record - their best 11-game start since 2014-15. Brown scored 18 points and hit all four of her threes in the first half to help the Huskers push out to a 37-25 halftime lead. She added seven points, four rebounds and three assists in the second half to help Nebraska build a 25-point lead midway through the fourth quarter. Kate Cain contributed a strong game with 13 points and a team-high eight rebounds, while Sam Haiby added 10 points and a game-high six assists. The Huskers, who were playing without starting forward Ashtyn Veerbeek (ankle) welcomed the regular-season debut of freshman Trinity Brady, who managed two points and four rebounds in 16 minutes off the bench. Nebraska's defense was strong again, holding its seventh opponent to 55 points or less through 11 games.

GAME #12 NEBRASKA 78 IOWA 69 LINCOLN, NEB., DEC. 28, 2019

lowa	Min	FG	FT	RB	PF	Α	ST	TP
Ollinger*	22	2-4	1-2	5	4	1	2	5
Czinano*	34	6-8	4-5	17	1	2	1	16
Meyer*	38	1-7	2-2	3	4	4	2	5
Sevillian*	29	2-10	0-0	0	2	3	1	5
Doyle*	27	4-15	10-14	2	3	1	0	19
Marshall	18	1-5	1-2	1	1	1	1	3
Warnock	22	5-8	1-2	6	1	0	0	14
Taiwo	9	0-0	2-2	1	1	0	0	2
Martin	1	0-0	0-0	0	0	0	0	0
Team Reb	ound	s		6				
Totals	200	21-57	21-29	41	17	12	7	69
Nebraska	Min	FG	FT	RB	PF	Α	ST	TP
Veerbeek*	24	2-6	1-2	2	2	1	1	5
Cain*	31	6-11	4-6	12	4	1	2	16
Whitish*	33	3-9	3-4	3	1	3	0	11
Haiby*	19	2-7	6-6	2	2	1	2	10
Eliely*	29	6-13	0-0	4	4	5	0	12
Brown	25	3-7	3-6	6	2	2	1	3
Brady	13	1-3	0-0	0	0	2	1	3
Bourne	16	3-5	0-0	7	4	1	0	8
Mershon	5	0-0	0-0	1	0	0	0	0
Hudson	2	1-1	0-0	0	0	0	0	3
Mitchell	4	0-0	0-0	1	1	0	0	0
Team Reb	ound	S		2				
Totals	200	27-62	17-24	40	20	16	7	78
		1st	2nd	3rd	4th	ı	Fina	I
lowa		19	6	12	14		51	
Nebraska		21	16	13	21		71	

3FG: lowa 6-20 (Warnock 3-3, Meyer 1-3, Doyle 1-5, Sevillian 1-5, Marshall 0-4); Nebraska 7-19 (Bourne 2-3, Whitish 2-6, Hudson 1-1, Brady 1-3, Brown 1-4, Eliely 0-1, Haiby 0-1). **3FG%:** lowa 30.0; Nebraska 36.8. **FG%:** lowa 36.8; Nebraska 43.5. **FT%:** lowa 72.4; Nebraska 70.8. **Steals:** lowa 7 (Meyer, Ollinger 2); Nebraska 7 (Cain, Haiby 2). **Blocked Shots:** lowa 4 (Czinano, Doyle, Meyer, Ollinger 1); Nebraska 3 (Bourne, Cain, Mitchell 1). **Turnovers:** lowa 18; Nebraska 13. **Technical Fouls:** None. **Officials:** L. Morris, Inouye, Bonner. **Attendance:** 5,228.

Game Highlights: Kate Cain notched her first double-double of the season with 16 points and 12 rebounds to lead five Huskers in double figures, as Nebraska battled to a 78-69 victory over lowa in the Big Ten opener at Pinnacle Bank Arena. Cain hit 6-of-11 shots from the field and helped the Huskers seal the win with four straight free throws in the fourth quarter. It was Cain's eighth career doubledouble. Nicea Eliely added 12 points, four rebounds and a game-high five assists with no turnovers, while Hannah Whitish pitched in 11 points, three rebounds and three assists with no turnovers. Nebraska won the turnover battle 18-13 and outscored Iowa 24-9 in points off turnovers in the contest. Leigha Brown and Sam Haiby each pitched in 10 points, while Isabelle Bourne contributed eight points and seven rebounds in a strong effort in her Big Ten debut. Trailing 25-24 midway through the second quarter, the Huskers got back-to-back threes from Kristian Hudson and Trinity Brady - the first of the season for both players - to take a 30-27 lead. Bourne then scored eight straight points for NU, including a pair of threes to push the Husker lead to eight points. Nebraska did not relinquish the lead the rest of the way.

GAME #13 MICHIGAN STATE 78 NEBRASKA 70 OT

EAST LANSING, MICH., DEC. 31, 2019

<u>Nebraska</u>	Min	FG	FT	RB	PF	Α	ST	TP
Veerbeek*	21	3-9	0-0	3	2	0	1	6
Cain*	34	5-7	0-0	14	3	0	0	10
Whitish*	35	2-10	1-2	2	4	2	1	6
Haiby*	29	6-10	6-8	4	2	3	3	19
Eliely*	32	5-6	4-8	2	2	2	1	14
Bourne	16	0-2	0-0	3	5	2	1	0
Brown	27	3-11	4-6	3	3	3	1	10
Brady	13	1-4	0-0	2	1	0	2	2
Mershon	14	1-2	1-2	1	1	0	0	3
Mitchell	4	0-0	0-0	0	0	0	0	0
Team Reb	ound	S		1				
Totals	225	26-61	16-26	35	23	12	10	70

Mich. St.	Min	FG	FT	RB	PF	Α	ST	TP
Hollie*	17	0-5	0-0	3	1	2	0	0
Parks*	10	2-4	0-0	5	3	2	0	4
McCutcheon	* 41	3-11	8-12	6	3	4	3	15
Joiner*	28	5-11	0-0	6	2	1	1	13
Clouden*	41	6-15	2-4	5	4	7	0	16
Belles	19	5-8	1-3	8	3	0	0	11
Ozment	24	3-6	4-4	2	4	1	1	11
Ayrault	17	0-4	0-0	8	1	2	0	0
Cook	17	3-6	2-2	2	4	1	1	8
Winston	6	0-1	0-0	0	0	0	0	0
Dodd	5	0-1	0-0	1	0	0	1	0
Team Reb	ound	s		7				
Totals	225	27-72	17-25	53	26	20	7	78

	1st	2nd	3rd	4th	ОТ	Final
Nebraska	20	9	17	13	11	70
Michigan State	12	11	17	19	19	78

3FG: Nebraska 2-17 (Haiby 1-1, Whitish 1-6, Eliely 0-1, Mershon 0-1, Veerbeek 0-2, Bourne 0-2, Brown 0-2, Brady 0-2); Michigan State 7-20 (Joiner 3-4, Clouden 2-5, Ozment 1-1, McCutcheon 1-7, Cook 0-1, Ayrault 0-1). **3FG%:** Nebraska 11.8; Michigan State 35.0. **FG%:** Nebraska 42.6; Michigan State 37.5. **FT%:** Nebraska 61.5; Michigan State 68.0. **Steals:** Nebraska 10 (Haiby 3); Michigan State 7 (McCutcheon 3). **Blocked Shots:** Nebraska 6 (Cain 4); Michigan State 4 (Hollie, Parks, Belles, Ozment 1). **Turnovers:** Nebraska 18; Michigan State 19. **Technical Fouls:** Michigan State-Merchant. **Officials:** Hall, Dickerson, Barb Smith. **Attendance:** 5,121.

Game Highlights: Nebraska held a nine-point lead early in the fourth quarter, but Michigan State tied the score at 59 with 2.2 seconds left in regulation and controlled the overtime in a 78-70 win. Sam Haiby led four Huskers in double figures with a game-high 19 points, while Nicea Eliely added 14 for the Big Red. Kate Cain had a double-double with 10 points and 14 rebounds. Despite Cain's effort, the Huskers were minus-18 on the boards, including minus-15 after halftime. The Spartans pulled down 22 offensive rebounds and turned them into 22 second-chance points. Despite a poor rebounding performance and a 2-for-17 shooting day from three-point range, the Huskers led 59-57 as MSU inbounded the ball with 3.8 seconds left. Nebraska's Isabelle Bourne deflected the inbounds pass then dove for the loose ball, colliding with Spartan Tory Ozment, who also dove for the ball as it rolled to the baseline. Bourne was called for a foul with 2.2 seconds left, and Ozment hit both free throws to send the game to OT. The Spartans led from start to finish in OT to improve to 6-0 at home on the year.

GAME #14 NEBRASKA 72 #24 MINNESOTA 58 LINCOLN, NEB., JAN. 4, 2020

Minnesota	Min	FG	FT	RB	PF	Α	ST	TP
T. Bello*	30	8-20	0-1	5	5	1	2	16
Pitts*	39	5-17	1-1	3	2	4	1	12
Scalia*	28	2-8	0-0	7	2	0	0	5
Brunson*	26	3-8	0-0	2	3	1	0	7
Hubbard*	32	3-11	2-2	4	1	2	1	10
K. Bello	16	0-1	0-0	6	0	0	2	0
Powell	24	2-8	4-4	4	1	1	2	8
Adashchyk	< 5	0-0	0-0	0	0	0	0	0
Team Reb	ound	S		7				
Totals	200	23-73	7-8	38	14	9	8	58
							- -	
<u>Nebraska</u>		FG_	_FT_	RB	PF	Α_	ST	<u>TP</u>
Veerbeek*		2-4	0-0	2	1	1	0	5
Cain*	34	9-13	1-2	15	1	1	0	19
Whitish*	30	5-8	2-2	5	0	2	1	17
Haiby*	28	6-11	2-3	8	3	3	2	17
Eliely*	31	1-5	2-4	4	1	3	0	5
Brown	25	4-14	0-0	5	1	0	0	8
Mershon	9	0-2	0-0	5	3	1	0	0
Brady	9	0-2	0-0	1	1	1	0	0
Bourne	10	0-2	1-2	3	2	0	0	1
Team Reb				2				
Totals	200	27-61	8-13	50	13	12	3	72
		1st	2nd	3rd	4th		Fina	ı
#24 Minne	sota	10	16	18	14		58	
Nebraska		13	22	19	18		72	

3FG: Minnesota 5-18 (Hubbard 2-8, Brunson 1-1, Scalia 1-4, Pitts 1-5); Nebraska 10-19 (Whitish 5-8, Haiby 3-5, Eliely 1-2, Veerbeek 1-2, Bourne 0-1, Brown 0-1). **3FG%:** Minnesota 27.8; Nebraska 52.6. **FG%:** Minnesota 31.5; Nebraska 44.3. **FT%:** Minnesota 87.5; Nebraska 61.5. **Steals:** Minnesota 8 (T. Bello, K. Bello, Powell 2); Nebraska 3 (Haiby 2). **Blocked Shots:** Minnesota 3 (T. Bello 2); Nebraska 8 (Cain 6). **Turnovers:** Minnesota 10; Nebraska 16. **Technical Fouls:** None. **Officials:** Kantner, Pethtel, Knight. **Attendance:** 5,940.

Game Highlights: Kate Cain notched her third straight double-double with 19 points and 15 rebounds while adding six blocked shots to help power Nebraska to a 72-58 win over AP No. 24 Minnesota at Pinnacle Bank Arena. Cain hit 9-of-13 shots from the field while helping Nebraska control the paint at both ends. Sam Haiby and Hannah Whitish added big games outside with 17 points apiece while combining for eight of Nebraska's 10 three-pointers in the victory. $\bar{\text{W}}$ hitish went 5-for-8 from downtown while adding five rebounds. Haiby tied a career high with three threes while setting a career best with eight rebounds to help the Huskers post a 50-38 edge on the boards against the Golden Gophers. Leigha Brown added eight points and five boards off the bench to help the Big Red, while Ashtyn Veerbeek and Nicea Eliely each contributed five points, including three-pointers. Minnesota's Taiye Bello scored 14 of her team-high 16 points in the second half, after Minnesota's Gadiva Hubbard scored all 10 of her points in the first half. Minnesota's leading scorer entering the game - Destiny Pitts - was limited to 12 points on 5-of-17 shooting. The Huskers held one of the nation's best three-point shooting teams to just 27.8 percent from beyond the arc, including 1-for-9 in the second half.

GAME #15 NEBRASKA 65 WISCONSIN 50 LINCOLN, NEB., JAN. 9, 2020

Wisconsin		FG	FT	RB	PF	Α	ST	TP
Laszewski*		1-7	1-2	2	2	0	1	3
Lewis*	34	8-16	2-3	10	0	0	1	18
Van Leeuwen		2-4	0-0	3	0	4	2	5
Beverley*	28	2-8	1-1	1	1	1	0	6
Hilliard*	28	3-9	3-4	2	0	3	1	9
Pospisilova		0-2	0-0	3	3	2	1	0
Gilreath	10	3-5	0-0	0	1	0	0	7
Stauffache		0-3	0-0	1	3	0	0	0
Stapleton	9	1-1	0-0	3	1	0	0	2
Bragg	7	0-1	0-0	0	0	0	0	0
Luehring	5	0-0	0-0	0	0	0	0	0
Team Rebo				3				
Totals	200	20-56	7-10	28	11	10	6	50
<u>Nebraska</u>		FG	FT	RB	PF	Α	ST	TP
Veerbeek*		3-6	0-0	5	4	0	0	7
Cain*	20	3-7	0-0	7	4	0	0	6
Whitish*	31	3-10	0-0	2	0	4	2	8
Haiby*	25	4-7	2-2	3	2	7	3	11
Eliely*	26	2-5	0-0	4	3	3	1	4
Brown	28	6-10	1-1	3	0	0	1	15
Bourne	24	5-10	0-0	8	2	1	1	11
Mershon	9	1-1	0-0	2	2	1	0	2
Mitchell	5	0-0	0-0	0	0	0	0	0
Brady	5	0-0	1-2	0	0	0	0	1
Hudson	5	0-0	0-0	0	0	1	0	0
Helms	1	0-0	0-0	0	0	0	0	0
Team Rebo				4				
Totals	200	27-56	4-5	38	17	17	8	65
		4.	٠.	٠.	4.1			
\A/:		1st	2nd	3rd	4th		Fina	ı
Wisconsin		12	9	14	15		50	
Nebraska		16	14	18	17		65	

3FG: Wisconsin 3-10 (Van Leeuwen 1-1, Beverley 1-2, Gilreath 1-3, Hilliard 0-1, Stauffacher 0-3); Nebraska 7-20 (Brown 2-3, Whitish 2-8, Bourne 1-2, Haiby 1-3, Veerbeek 1-3, Eliely 0-1). **3FG%:** Wisconsin 30.0; Nebraska 35.0. **FG%:** Wisconsin 35.7; Nebraska 48.2. **FT%:** Wisconsin 70.0; Nebraska 80.0. **Steals:** Wisconsin 6 (Van Leeuwen 2); Nebraska 8 (Haiby 3). **Blocked Shots:** Wisconsin 2 (Laszewski, Stapleton 1); Nebraska 6 (Bourne, Cain 2). **Turnovers:** Wisconsin 14; Nebraska 16. **Technical Fouls:** None. **Officials:** Bob Enterline, Berger, Herriman-Camarota. **Attendance:** 3,954.

Game Highlights: Leigha Brown led three Huskers in double figures with 15 points off the bench, as Nebraska built a 25-point fourth-quarter lead on its way to a 65-50 victory over Wisconsin at Pinnacle Bank Arena. Brown scored eight straight points off the bench in the first quarter to spark an 11-0 run that turned a 10-5 Husker deficit into a 16-10 lead. The Huskers played outstanding defense during the first-quarter run and into the second quarter. The Big Red built a 24-13 lead midway through the second by holding the Badgers to just one field goal in a 10-minute stretch. The Huskers held a 30-21 lead at halftime, before Wisconsin trimmed the margin with three straight three-point possessions to open the second half. UW cut NU's lead to 35-30 before the Huskers responded with a 14-0 run, closing the third with six straight points before putting up the first eight points in the fourth to build a 21-point lead. Isabelle Bourne was big with 11 points and eight rebounds, while Sam Haiby added 11 points, seven assists and three steals.

Nebraska Min FG

32

Veerbeek* 22

Cain*

GAME #16 RUTGERS 69 NEBRASKA 65

PISCATAWAY, N.J., JAN. 12, 2020

Nebraska Min FG FT RB PF Veerbeek* 33 5-8 0-0 5 5 3 Cain* 26 0-5 0-0 7 0 0 0 Whitish* 34 3-9 1-4 4 4 10 1 1 25 0-0 Haiby* 3-8 5 1 2 Λ 7 4-9 9 Eliely* 31 0-0 3 4 0 9 21 2-5 4-4 2 5 0 Brown Bourne 18 4-11 1-2 8 2 0 9 1 9 2-3 1-2 2 0 0 7 Bradv 1 Mershon 3 0-0 0-0 0 0 0 0 0 Team Rebounds 200 23-58 7-12 41 19 15 3 65 Totals <u>Rutgers</u> Min FG FT RB PF ST TP Gilles* 32 2-5 0-2 3 2 3 6 5 0 Wallace* 30 5-11 0-3 6 4 1 10 Sanders* 37 6-12 3-4 2 1 6 1 17 4-7 2 3 Guirantes* 37 6-15 6

		1st	2nd	3rd	4th		Fina	I
Totals	200	28-62	9-22	35	13	16	11	69
Team Rebo	ound	S		4				
Morris	5	1-2	0-0	0	1	0	0	2
Broughton	13	2-5	0-0	0	0	0	0	4
Singleton	8	0-0	0-0	2	0	0	0	0
Mack*	38	6-12	2-6	9	2	3	3	15

	1st	2nd	3rd	4th	Final
Nebraska	18	14	10	23	65
Rutgers	18	17	18	16	69

3FG: Nebraska 12-24 (Veerbeek 4-7, Whitish 3-9, Brady 2-2, Brown 1-1, Haiby 1-1, Eliely 1-2, Bourne 0-2); Rutgers 4-11 (Sanders 2-2, Gilles 1-2, Mack 1-4, Guirantes 0-1, Broughton 0-2). **3FG%:** Nebraska 50.0; Rutgers 36.4. **FG%:** Nebraska 39.7; Rutgers 45.2. **FT%:** Nebraska 58.3; Rutgers 40.9. **Steals:** Nebraska 3 (Bourne, Veerbeek, Whitish 1); Rutgers 11 (Gilles, Guirantes, Mack 3). **Blocked Shots:** Nebraska 3 (Bourne, Cain, Haiby 1); Rutgers 6 (Mack 3). **Turnovers:** Nebraska 17; Rutgers 6. **Technical Fouls:** None. **Officials:** Kroemmenhoek, B. Morris, Karleena Tobin. **Attendance:** 2,023.

Game Highlights: Nebraska knocked down 12-of-24 three-pointers, but Rutgers won the turnover battle 17-6 on its way to a 69-65 win over the Huskers at the RAC in Piscataway. Ashtyn Veerbeek hit a career-high four three-pointers, while Hannah Whitish added three and Trinity Brady connected on two to lead Nebraska's barrage from long range against the Scarlet Knights. While Nebraska was hitting from downtown, Rutgers outscored the Huskers 21-11 in points off turnovers. RU also outscored Nebraska 36-20 in the paint, as the Huskers went jut 11-for-34 inside the arc on their way to a season-low 39.7 percent shooting from the field. The Huskers hit a trio of early threes, including two by Veerbeek, to jump out to an 11-2 lead. However, Rutgers responded with an 11-0 run to take a 13-11 edge. The two teams went to the second guarter tied at 18, and Nebraska held a 29-23 lead late in the second, but Rutgers outscored NU 12-3 in the last 3:45 to take a 35-32 lead at the half. Rutgers used another strong surge late in the third to build a 53-42 lead at the end of the period and pushed the margin to 15 points at 59-44 midway through the fourth. Nebraska exploded on an 11-0 run to cut the lead to 59-55 with 3:07 left, but the Huskers were unable to cut the lead more down the stretch.

GAME #17 #20 MARYLAND 87 NEBRASKA 69

3-7

0-1

COLLEGE PARK, MD., JAN. 16, 2020

1-2 2 2

0-0 8 3 3 0 0

FT RB PF

0

1

Whitish*	27	3-10	1-2	5	2	2	0	10
Haiby*	32	2-8	0-2	5	2	7	1	5
Eliely*	34	6-10	5-5	4	2	0	1	19
Bourne	18	3-7	2-2	4	4	0	0	8
Brown	24	6-9	5-6	2	1	0	3	19
Brady	4	0-1	0-0	1	1	0	0	0
Mershon	4	0-0	0-0	0	0	1	0	0
Hudson	3	0-1	0-0	0	0	0	0	0
Team Reb	ound	S		6				
Totals	200	23-54	14-19	37	17	13	3	69
Maryland	Min	FG	FT	RB	PF	Α	ST	TP
Austin*	25	4-8	1-2	7	0	3	2	9
Jones*	31	7-12	0-0	6	3	1	1	14
Charles*	37	8-13	7-8	7	4	2	3	23
Mikesell*	25	1-4	0-0	2	2	1	1	3
Watson*	26	2-9	0-0	3	2	2	1	4
Miller	24	4-10	3-4	1	1	1	1	13
Owusu	26	7-10	2-2	4	2	4	2	16
Masonius	5	1-1	0-0	0	3	0	0	2
Vujacic	1	1-1	0-0	1	0	0	0	3
Team Reb								
ream kep	ound	S		0				

 1st
 2nd
 3rd
 4th
 Final

 Nebraska
 17
 17
 21
 14
 69

 #20 Maryland
 18
 17
 18
 26
 87

3FG: Nebraska 9-19 (Whitish 3-8, Brown 2-2, Eliely 2-2, Haiby 1-2, Veerbeek 1-2, Brady 0-1, Bourne 0-2); Maryland 4-16 (Miller 2-5, Vujacic 1-1, Mikesell 1-3, Owusu 0-1, Watson 0-6). 3FG%: Nebraska 47.4; Maryland 25.0. FG%: Nebraska 42.6; Maryland 51.5. FT%: Nebraska 73.7; Maryland 81.3. Steals: Nebraska 3 (Haiby, Eliely, Veerbeek 1); Maryland 11 (Charles 3). Blocked Shots: Nebraska 0; Maryland 4 (Charles 3). Turnovers: Nebraska 20; Maryland 7. Technical Fouls: None. Officials: Grinter, McConnell, Barb Smith. Attendance: 3,839.

Game Highlights: Nebraska jumped out to a 10-4 lead but No. 20 Maryland outscored the Huskers 22-7 to close the first quarter and never looked back in an 87-69 win over the Huskers at the Xfinity Center in College Park. The Big Red played Maryland even in the second quarter and outscored the Terps 21-18 in the third quarter to close the gap to 61-55 heading to the fourth period. But the Huskers could get no closer, as the Terrapins pulled away down the stretch. Nebraska shot well from long range, hitting 9-of-19 three-point attempts, including 2-for-2 shooting from Leigha Brown and Nicea Eliely, who both finished with 19 points. Hannah Whitish added 10 points and a trio of three-pointers. Maryland outscored Nebraska 29-4 in points off turnovers, as the Terrapins forced the Huskers into 20 turnovers. Kaila Charles led the Terp defense with three steals and three blocks, while leading all scorers with 23 points. The All-American added a team-high seven rebounds. Ashley Owusu pitched in 16 points and four assists off the bench for the Terps, while Diamond Miller contributed 13 points off the bench. Stephanie Jones added 14 points, mostly on mid-range jumpshots to help shoot the Terrapins to the lead.

GAME #18 NEBRASKA 74 MICHIGAN 71 LINCOLN, NEB., JAN. 19, 2020

Michigan	Min	FG	FT	RB	PF	Α	ST	TP
Hillmon*	31	6-17	3-6	6	4	4	3	15
Brown*	27	6-8	0-0	2	5	0	2	17
Dilk*	32	4-9	1-2	6	5	4	0	9
Robbins*	1	0-1	1-2	1	0	0	0	1
Johnson*	36	5-11	2-2	8	3	3	0	13
Smeenge	4	0-1	0-0	0	0	0	0	0
Nolan	15	1-2	0-0	3	1	1	0	3
Rauch	31	1-1	0-0	3	0	2	0	3
Sidor	1	0-0	0-0	0	1	0	0	0
Kiser	13	1-5	0-0	2	0	0	0	2
Varejao	9	3-5	2-2	2	2	0	0	8
Team Reb	ound	S		3				
Totals	200	27-61	9-14	36	21	14	5	71
<u>Nebraska</u>		FG	FT	RB	PF	Α	ST	TP
Veerbeek*		0-2	0-0	3	0	3	0	0
Cain*	30	3-6	2-2	6	4	0	0	8
Whitish*	32	7-9	7-9	1	0	5	1	20
Haiby*	31	5-9	5-6	3	0	4	1	18
Eliely*	22	3-8	2-2	0	2	2	0	11
Brady	9	1-3	0-0	1	0	0	0	2
Mitchell	2	0-0	0-0	1	0	0	0	0
Brown	27	1-8	8-10	3	1	2	0	10
Bourne	16	1-4	3-4	3	4	0	0	5
Mershon	9	0-0	0-0	1	1	0	0	0
Team Reb				7				
Totals	200	21-49	20-24	29	12	16	2	74
		1st	2nd	3rd	4th		Fina	ı
Michigan		19	15	15	22		71	
					_			

3FG: Michigan 8-14 (Brown 5-6, Johnson 1-1, Rauch 1-1, Nolan 1-2, Smeenge 0-1, Kiser 0-2); Nebraska 12-24 (Whitish 6-8, Haiby 3-4, Eliely 3-5, Veerbeek 0-1, Bourne 0-1, Brady 0-2, Brown 0-3). **3FG%:** Michigan 57.1; Nebraska 50.0. **FG%:** Michigan 44.3; Nebraska 42.9. **FT%:** Michigan 64.3; Nebraska 83.3. **Steals:** Michigan 5 (Hillmon 3); Nebraska 2 (Haiby, Whitish 1). **Blocked Shots:** Michigan 4 (Johnson, Brown, Nolan, Kiser 1); Nebraska 5 (Cain 3). **Turnovers:** Michigan 8; Nebraska 9. **Technical Fouls:** None. **Officials:** Roberts, Daley, Brooks. **Attendance:** 5,030.

12 20 26

Nebraska

Game Highlights: Nebraska used red-hot threepoint shooting to rally from a 13-point third-quarter deficit to take a seven-point lead in the final minute before holding on for a 74-71 win over Michigan at Pinnacle Bank Arena. Hannah Whitish tied a career high with six three-pointers to finish with a seasonhigh 20 points. Sam Haiby added three threes on her way to 18 points, and Nicea Eliely knocked down three triples to finish with 11 points - all in the second half. Nebraska trailed 34-28 at the half, then surrendered a 7-0 Michigan run to start the second half as the Wolverines built a 41-28 lead. After a Nebraska timeout, Whitish hit her fourth three of the game to spark the Huskers. Eliely added a three as part of a 12-2 NU surge that cut Michigan's lead to 43-40. Michigan pushed the edge back to 49-43 with 50 seconds left in the quarter, but Nebraska closed on a 5-0 run with a buzzer-beating three from Whitish to head to the fourth trailing 49-48. Eliely then hit a three to open the fourth and give NU a 51-49 lead. She gave the Huskers the lead for good with two free throws to make it 57-56, before her final three gave NU a 70-63 edge with 1:15 left.

Brown

Brady

Totals

Bourne

Mershon

Team Rebounds

29

9

11

3-6

0-2

3-7 21

1-2

2019-20 GAME-BY-GAME BOX SCORES

Nobracka Min EG

GAME #19 PURDUE 76 NEBRASKA 68 LINCOLN, NEB., JAN. 22, 2020

<u>Purdue</u> Min FG FT RB PF A ST TP Grant* 25 2-5 1-2 Diagne* 12 1-2 0-0 4 1 0 0 2 McLaughlin* 38 5-11 2 2 19 6-6 1 30 5 Hardin* 2-4 Ω - Ω 1 1 6 Oden* 7-15 35 Ω - Ω Woltman 2 Ω - Ω Ω - Ω 0 0 0 0 Harris 33 10-12 5-6 Whilby 8 0-0 1 0 0 3 1-6 1 2 Traylor 13 0-4 Ω - Ω 1 1 3 0 Gony 1 0-0 0-0 1 0-0 0-0 1 0 0 Makolo 3 1 Team Rebounds 200 28-59 12-14 40 18 19 8 76 Totals Nebraska Min PF FG FT RB Α Veerbeek* 23 4-9 5-6 3 2 0 2 13 Cain* Whitish* 28 1-3 0 2-5 1 2 1 6 Haiby* 25 4-16 0-0 6 2 5 3 10 Eliely* 31 5-8 3-3 5 1 15

	1st	2nd	3rd	4th	Final
Purdue	26	13	15	22	76
Nebraska	13	16	21	18	68

4-7 2 2

0-0 3 0 0 0

1-1 4 2 0

0-0 2

200 24-60 14-20 31 14 13 9 68

1 10

1

0

3FG: Purdue 8-20 (McLaughlin 3-8, Grant 2-3, Hardin 2-4, Whilby 1-3, Oden 0-1, Traylor 0-1); Nebraska 6-20 (Eliely 2-2, Haiby 2-6, Mershon 1-1, Whitish 1-4, Brady 0-1, Brown 0-1, Bourne 0-2, Veerbeek 0-3). 3FG%: Purdue 40.0; Nebraska 30.0. FG%: Purdue 47.5; Nebraska 40.0. FT%: Purdue 85.7; Nebraska 70.0. Steals: Purdue 8 (Traylor 3); Nebraska 9 (Haiby 3). Blocked Shots: Purdue 3 (Harris 3); Nebraska 5 (Cain 3). Turnovers: Purdue 16; Nebraska 14. Technical Fouls: None. Officials: Napier, Forsberg, Knight. Attendance: 3,819.

Game Highlights: Nebraska overcame a 21-point second-quarter deficit to take a four-point lead midway through the fourth period, but Purdue executed down the stretch to escape with a 76-68 win over the Huskers at Pinnacle Bank Arena. Nebraska struggled through its worst first quarter of the season, trailing 26-13 after the first 10 $\rm \dot{m}$ inutes, then fell behind 39-18 with 5:21 left in the first half. The Huskers rallied with an 11-0 run to close the half and cut the Purdue margin to 39-29. The Boilermakers pushed the lead back to 13 points midway through the third, before Nebraska closed on a 9-0 run to cut the margin to 54-50 heading to the fourth. NU took its first lead on a Leigha Brown shot that made it 58-56 with 5:48 left. After Purdue briefly regained the lead on a Karissa McLaughlin three, Nicea Eliely scored five straight points to give NU a 63-59 edge with 4:30 left. But Purdue erupted on an 11-0 run over the next three minutes to secure the win. Eliely led Nebraska with 15 points, while Ashtyn Veerbeek added 13. Ae'Rianna Harris led all scorers with 25 points on 10-of-12 shooting while adding a game-high nine rebounds. McLaughlin finished with 19 points, while Dominique Oden added 14 points for the Boilermakers.

GAME #20 NEBRASKA 72 WISCONSIN 71 MADISON, WIS., JAN. 25, 2020

ET DR DE A CT TD

<u>ivebraska</u>	<u>iviin</u>	<u> </u>	<u> </u>	<u>RB</u>	<u> </u>	<u> </u>	<u> </u>	<u> 1P</u>
Veerbeek*	21	3-6	2-2	5	3	0	0	11
Cain*	34	4-11	3-3	9	3	1	2	11
Whitish*	26	1-7	2-2	3	1	0	0	5
Haiby*	31	3-8	5-6	6	2	3	5	11
Eliely*	29	1-3	4-5	2	2	1	1	6
Brown	32	5-17	9-10	4	0	1	0	20
Bourne	19	3-5	1-2	5	2	0	0	8
Mershon	1	0-0	0-0	0	2	0	0	0
Brady	2	0-2	0-0	0	1	0	0	0
Mitchell	5	0-0	0-0	0	1	0	0	0
Team Rebo	ound	S		7				
Totals	200	20-59	26-30	41	17	6	8	72
Wisconsin	Min	FG	FT	RB	PF	Α	ST	TP
Laszewski*	28	5-13	4-6	9	4	1	0	14
Lewis*	35	8-18	4-6	6	2	2	1	21

Wisconsin	<u>Min</u>	FG	<u>FT</u>	RB	PF	Α	ST	TP
Laszewski ³	* 28	5-13	4-6	9	4	1	0	14
Lewis*	35	8-18	4-6	6	2	2	1	21
Van Leeuwer	n*20	1-2	0-0	5	4	1	0	2
Beverley*	35	3-8	2-2	4	2	6	0	9
Hilliard*	24	2-5	0-0	5	3	2	1	4
Pospisilov	a 25	2-6	0-0	2	1	5	0	5
Stauffache	er 8	0-3	0-0	0	0	0	0	0
Gilreath	15	3-5	2-2	2	1	0	0	11
Fredrickso	n 7	1-5	0-0	1	2	1	0	2
Bragg	1	0-0	0-0	0	0	0	0	0
Luehring	2	1-3	0-0	0	0	0	0	3
Team Reb	ound	S		7				
Totals	200	26-68	12-16	41	19	18	2	71

	1st	2nd	3rd	4th	Final
Nebraska	20	18	9	25	72
Wisconsin	19	17	21	14	71

3FG: Nebraska 6-18 (Veerbeek 3-5, Bourne 1-2, Brown 1-3, Whitish 1-3, Brady 0-1, Eliely 0-2, Haiby 0-2); Wisconsin 7-19 (Gilreath 3-5, Lewis 1-1, Luehring 1-2, Pospisilova 1-2, Beverley 1-4, Fredrickson 0-1, Hilliard 0-1, Van Leeuwen 0-1, Stauffacher 0-2). 3FG%: Nebraska 33.3; Wisconsin 36.8. FG%: Nebraska 33.9; Wisconsin 38.2. FT%: Nebraska 86.7; Wisconsin 75.0. Steals: Nebraska 8 (Haiby 5); Wisconsin 2 (Hilliard, Lewis 1). Blocked Shots: Nebraska 5 (Cain 3); Wisconsin 3 (Pospisilova 2). Turnovers: Nebraska 10; Wisconsin 11. Technical Fouls: None. Officials: Roberts, Zentz, Bonner. Attendance: 3,191.

Game Highlights: Nebraska rallied from a 10-point fourth-quarter deficit to leave Wisconsin with a 72-71 win over the Badgers at the Kohl Center. The Huskers led 38-36 at halftime, but struggled to 3-for-17 shooting in the third quarter and headed to the fourth down 57-47 on the road. The Badgers maintained a 59-49 lead with eight minutes left before back-to-back three-point plays by Kate Cain and Leigha Brown sparked the Huskers. Brown, who led the Huskers with 20 points, added another three-point play later in the quarter and a pair of big free throws to finish with eight points in the decisive fourth quarter. Cain finished with 11 points, a game-high nine rebounds, three blocks and two steals. Ashtyn Veerbeek and Sam Haiby added 11 points each and made the game's biggest plays down the stretch. Just 20 seconds after Wisconsin's Imani Lewis hit her first three of the season to put the Badgers up 68-67, Veerbeek answered with her third three of the game to give Nebraska a 70-68 lead. With 7.7 seconds, Haiby grabbed her careerhigh fifth steal, then buried a pair of free throws two seconds later to seal NU's first Big Ten road win.

GAME #21 MINNESOTA 67 NEBRASKA 61

MINNEAPOLIS, MINN., JAN. 30, 2020

in FG	FT	RB	PF	Α	ST	TP
9 1-3	0-0	3	1	0	0	2
2 1-5	2-2	6	2	0	1	4
3-4	5-5	4	2	5	0	13
3 5-14	0-1	3	2	2	2	10
3-4	1-1	5	4		1	7
7 6-16	3-3	4	2	2	2	15
3 4-7	0-0	4	1	1	2	8
1-2	0-0	4	2	0	0	2
0-1	0-0	0	0	0	0	0
0-0	0-0	0	0	0	0	0
nds		8				
0 24-5	5 11-12	2 41	16	12	8	61
	гт	DD.	DE		СŦ	TO
in FG	FT 2.4	<u>RB</u>	PF	A	ST	<u>TP</u>
3 5-11	3-4	10	3	0	1	13
3 5-11 3 7-17	3-4 3-5	10 7	3 1	0	1 4	13 19
3 5-11 3 7-17 7 4-11	3-4 3-5 1-1	10 7 1	3 1 1	0 3 1	1 4 1	13 19 11
3 5-11 3 7-17 7 4-11 7 6-13	3-4 3-5 1-1 4-4	10 7 1 0	3 1 1 2	0 3 1 6	1 4 1 5	13 19 11 16
3 5-11 3 7-17 7 4-11 7 6-13 4 1-8	3-4 3-5 1-1 4-4 3-4	10 7 1 0 2	3 1 1 2 3	0 3 1 6 4	1 4 1 5	13 19 11 16 5
5-11 3 7-17 7 4-11 7 6-13 4 1-8 2 0-1	3-4 3-5 1-1 4-4 3-4 0-0	10 7 1 0 2 6	3 1 1 2 3 1	0 3 1 6 4 0	1 4 1 5 1	13 19 11 16 5 0
3 5-11 3 7-17 7 4-11 7 6-13 4 1-8 2 0-1 9 1-4	3-4 3-5 1-1 4-4 3-4	10 7 1 0 2 6 1	3 1 1 2 3	0 3 1 6 4	1 4 1 5	13 19 11 16 5
3 5-11 3 7-17 7 4-11 7 6-13 4 1-8 2 0-1 9 1-4	3-4 3-5 1-1 4-4 3-4 0-0 0-0	10 7 1 0 2 6 1 8	3 1 1 2 3 1 4	0 3 1 6 4 0	1 4 1 5 1 1	13 19 11 16 5 0 3
3 5-11 3 7-17 7 4-11 7 6-13 4 1-8 2 0-1 9 1-4	3-4 3-5 1-1 4-4 3-4 0-0 0-0	10 7 1 0 2 6 1 8	3 1 1 2 3 1	0 3 1 6 4 0	1 4 1 5 1	13 19 11 16 5 0
3 5-11 3 7-17 7 4-11 7 6-13 4 1-8 2 0-1 9 1-4 nds 0 24-6	3-4 3-5 1-1 4-4 3-4 0-0 0-0	10 7 1 0 2 6 1 8	3 1 1 2 3 1 4	0 3 1 6 4 0 0	1 4 1 5 1 1	13 19 11 16 5 0 3
3 5-11 3 7-17 7 4-11 7 6-13 4 1-8 2 0-1 9 1-4	3-4 3-5 1-1 4-4 3-4 0-0 0-0	10 7 1 0 2 6 1 8 3 35	3 1 1 2 3 1 4	0 3 1 6 4 0 0	1 4 1 5 1 1 1	13 19 11 16 5 0 3
	9 1-3 2 1-5 0 3-4 3 5-14 0 3-4 7 6-16 3 4-7 1-2 0-1 0-0	9 1-3 0-0 2 1-5 2-2 0 3-4 5-5 3 5-14 0-1 0 3-4 1-1 7 6-16 3-3 3 4-7 0-0 1-2 0-0 0-1 0-0 0-0 0-0	9 1-3 0-0 3 2 1-5 2-2 6 0 3-4 5-5 4 3 5-14 0-1 3 0 3-4 1-1 5 7 6-16 3-3 4 1-2 0-0 4 1-2 0-0 4 0-1 0-0 0 0-0 0-0 0	9 1-3 0-0 3 1 2 1-5 2-2 6 2 0 3-4 5-5 4 2 3 5-14 0-1 3 2 0 3-4 1-1 5 4 7 6-16 3-3 4 2 8 4-7 0-0 4 1 1-2 0-0 4 2 0-1 0-0 0 0 0-0 0-0 0 0	9 1-3 0-0 3 1 0 2 1-5 2-2 6 2 0 0 3-4 5-5 4 2 5 3 5-14 0-1 3 2 2 0 3-4 1-1 5 4 2 7 6-16 3-3 4 2 2 3 4-7 0-0 4 1 1 1-2 0-0 4 2 0 0-1 0-0 0 0 0 0-0 0-0 0 0	9 1-3 0-0 3 1 0 0 2 1-5 2-2 6 2 0 1 0 3-4 5-5 4 2 5 0 3 5-14 0-1 3 2 2 2 2 0 3-4 1-1 5 4 2 1 7 6-16 3-3 4 2 2 2 1-2 0-0 4 1 1 2 1-2 0-0 4 2 0 0 0-1 0-0 0 0 0 0 0

3FG: Nebraska 2-9 (Whitish 2-3, Brown 0-2, Haiby 0-4); Minnesota 5-17 (Scalia 2-5, Powell 2-6, Adashchvk 1-2, Hubbard 0-4). 3FG%: Nebraska 22.2; Minnesota 29.4. FG%: Nebraska 42.9; Minnesota 36.9. FT%: Nebraska 91.7; Minnesota 77.8. Steals: Nebraska 8 (Bourne, Brown, Haiby 2); Minnesota 14 (Brunson 5). Blocked Shots: Nebraska 10 (Cain 6); Minnesota 1 (T. Bello 1). Turnovers: Nebraska 22; Minnesota 12. Technical Fouls: None. Officials: G. Cross, McConnell, Hallead. Attendance: 3,568.

Game Highlights: In a back-and-fourth game that featured runs throughout, Minnesota made the game's last surge in the fourth quarter to claim a 67-61 victory over Nebraska at Williams Arena. The Huskers trailed early but closed the first quarter strong to take a 19-15 lead to the second. The teams were tied at 27 before the Huskers erupted on a 12-0 run over a three-minute stretch late in the second quarter. The Gophers ended the run with a last-second three by Masha Adashchyk to end the half and send the Huskers to the locker room with a 39-30 lead. But Minnesota opened the second half with 10 straight points to claim a 40-39 lead. Nebraska rebuilt a six-point lead at 55-49 midway through the fourth, but the Gophers outscored NU 18-6 down the stretch to split the season series with the Huskers. Turnovers plagued Nebraska in the second half, as the Huskers committed 13 miscues in the final 20 minutes. Minnesota capitalized by outscoring NU 14-0 in points off turnovers in the second half. Leigha Brown (15) and Hannah Whitish (13) led the Huskers on the night, but the duo combined for just five points in the second half. Kate Cain provided a bright spot for the Huskers with six blocked shots, becoming Nebraska's career leader in that category at the end of the night with 241 after 83 career games. She broke the previous mark of 238, set by Janet Smith (1979-82) over a span of 136 career games.

GAME #22 OHIO STATE 80 NEBRASKA 74 OT LINCOLN, NEB., FEB. 2, 2020

Ohio State Min FG FT RB PF A ST TP Juhasz* 37 4-13 2-6 13 5 12 Patty* 32 5-15 1-1 12 2 2 2 12 Greene* 31 4-8 0-0 2 3 3 8 Sheldon* 19 0-0 2 4 0-4Ω Ω Miller* 36 5-12 4-5 17 Mikulasikova 17 4-8 3-4 3 0 0 13 Crooms 19 1-10 0-2 8 0 1 2 30 6-18 2-2 12 2 Bell 1 1 16 Satterfield 4 0-0 0-0 1 0 0 0 Ω Team Rebounds

225 29-88 12-20 64 21 13 13 80

Totals

<u>Nebraska</u>	Min	FG	FT	RB	PF	Α	ST	TP
Veerbeek*	18	0-5	2-2	5	3	0	0	2
Cain*	35	6-8	2-2	13	3	0	0	14
Whitish*	36	4-8	5-5	5	3	1	4	16
Haiby*	28	2-10	2-2	6	1	7	1	7
Eliely	33	3-11	1-2	3	0	3	2	9
Brady	10	1-2	1-2	1	0	0	0	4
Brown	28	3-11	3-6	5	3	3	0	9
Bourne	27	4-14	4-5	4	1	0	2	13
Mershon	10	0-0	0-0	2	1	0	0	0
Team Reb	ound	S		5				
Totals	225	23-69	20-26	49	15	14	9	74

	1st	2nd	3rd	4th	ОТ	Final	
Ohio State	23	11	19	15	12	80	
Nebraska	25	24	10	9	6	74	

3FG: Ohio State 10-36 (Miller 3-6, Mikulasikova 2-3, Juhasz 2-5, Bell 2-10, Patty 1-5, Crooms 0-1, Greene 0-2, Sheldon 0-4); Nebraska 8-23 (Whitish 3-7, Eliely 2-6, Brady 1-2, Haiby 1-2, Bourne 1-3, Veerbeek 0-1, Brown 0-2). 3FG%: Ohio State 27.8; Nebraska 34.8. FG%: Ohio State 33.0: Nebraska 33.3. FT%: Ohio State 60.0; Nebraska 76.9. Steals: Ohio State 13 (Juhasz 5); Nebraska 9 (Whitish 4). Blocked Shots: Ohio State 9 (Bell 4); Nebraska 12 (Cain 8). Turnovers: Ohio State 14; Nebraska 18. Technical Fouls: None. Officials: Resch, Enlund, J. Cross. Attendance: 4,189.

Game Highlights: Nebraska put together its best first half of the season, building a 49-34 halftime lead, but the Huskers struggled through their worst shooting half of the year to fall 80-74 in overtime to Ohio State at Pinnacle Bank Arena. After trailing 17-10 early, the Huskers erupted for 15 points in the final four minutes of the first quarter to take a 25-23 lead on a buzzer-beating three by Hannah Whitish to end their highest scoring first quarter of the year. They continued to surge in the second period, capped by a buzzer-beating layup from Kate Cain to end the half up 15. In the third quarter, NU went 1-for-12 from the field, including 0-for-7 from long range. In the fourth, the Huskers went just 3-for-16. Despite going 4-for-28 from the floor in the second half, Nebraska never trailed in the second half and Ohio State didn't tie it until Kierstan Bell's shot with one minute left to close the scoring in regulation tied at 68. Nebraska led 74-72 with just over a minute left in OT, but the Buckeyes closed the game on an 8-0 run in the final 1:06 to claim the victory. The 21 combined blocks (12, Nebraska; 9, Ohio State) were the most in a game in Husker history. The 113 combined rebounds were the fourth-most in Nebraska history, and the most since 1990.

GAME #23 #20 IOWA 76 **NEBRASKA 60** IOWA CITY, IOWA, FEB. 6, 2020

<u>Nebraska</u>	Min	FG	FT	RB	PF	Α	ST	TP
Veerbeek*	17	0-5	0-0	4	3	0	1	0
Cain*	25	5-10	2-2	7	3	0	2	12
Whitish*	33	5-16	0-0	3	0	5	0	14
Haiby*	32	1-10	2-2	4	2	4	1	5
Eliely*	13	1-4	0-0	3	5	1	1	2
Brown	34	7-14	4-7	3	2	2	0	20
Bourne	16	2-4	0-2	2	4	1	0	5
Mershon	15	1-3	0-1	3	0	2	0	2
Brady	6	0-1	0-0	1	0	0	0	0
Mitchell	7	0-0	0-0	1	1	0	0	0
Hudson	2	0-0	0-0	0	0	1	1	0
Team Rebo	ound	s		7				
Totals	200	22-67	8-14	38	20	16	6	60
lowa	Min	FG	FT	RB	PF	Α_	ST	TP
Ollinger*	30	4-8	3-4	13	1	0	0	11
Czinano*	34	11-20	1-4	8	1	2	0	23
Meyer*	37	1-6	2-2	8	3	3	0	5
Sevillian*	34	4-6	0-0	4	0	1	1	11
Doyle*	36	5-15	3-4	5	1	15	1	15
Warnock	10	2-4	2-2	2	4	2	0	8
Marshall	6	0-1	0-0	0	0	0	0	0
Sanders	4	0-0	0-0	0	0	0	0	0
Martin	6	1-1	0-0	1	1	0	0	3
Taiwo	3	0-1	0-0	1	0	0	0	0
Team Rebo	ound	S		5				
Totals				•				

	1st	2nd	3rd	4th	Final
Nebraska	13	19	13	15	60
#20 Iowa	13	22	22	19	76

3FG: Nebraska 8-30 (Whitish 4-13, Brown 2-5, Bourne 1-2, Haiby 1-5, Brady 0-1, Eliely 0-1, Veerbeek 0-3); Iowa 9-19 (Sevillian 3-5, Warnock 2-3, Doyle 2-5, Martin 1-1, Meyer 1-3, Marshall 0-1, Taiwo 0-1). 3FG%: Nebraska 26.7; Iowa 47.4. FG%: Nebraska 32.8; Iowa 45.2. FT%: Nebraska 57.1; Iowa 68.8. Steals: Nebraska 6 (Cain 2); Iowa 2 (Doyle, Sevillian 1). Blocked Shots: Nebraska 6 (Cain 5); Iowa 4 (Ollinger 3). Turnovers: Nebraska 8; Iowa 13. Technical Fouls: None. Officials: Roberts, Knight, Cruse. Attendance: 6,967.

Game Highlights: Nebraska struggled through a cold shooting night to score a season-low 60 points in a 76-60 loss at No. 20 Iowa. The Huskers, who hit a season-low 32.8 percent from the field for the game, connected on just 33.3 percent in the first half but trailed just 35-32 at the break. In a possession game throughout the first half, lowa's Kathleen Doyle sent the Hawkeyes to the locker room with the lead on her three-pointer with 49 seconds left for the final points of the half. Led by Doyle's seven points in the third quarter and six from Monika Czinano, the Hawkeyes went 8-for-16 from the floor in the third quarter, while the Huskers went just 5-for-15. Iowa went to the fourth quarter with a double-digit lead it did not relinquish. Czinano led lowa with 23 points, while Doyle added a doubledouble with 15 points and 15 assists. Amanda Ollinger added a double-double of her own for the Hawkeyes with 11 points and 13 rebounds. Leigha Brown led Nebraska with 20 points off the bench, including 14 in the first half. Hannah Whitish pitched in 14 points, while Kate Cain added 12 points, seven rebounds and five blocked shots.

GAME #24 #18 INDIANA 57 NEBRASKA 53 LINCOLN, NEB., FEB. 9, 2020

		,	,		-,-			
Indiana	Min	FG	FT	RB	PF	Α	ST	TP
Gulbe*	23	2-10	3-4	8	3	0	0	7
Wise*	31	4-10	0-0	5	1	0	1	10
Penn*	33	5-14	2-2	4	0	2	2	14
Patberg*	37	4-14	2-4	3	4	4	3	10
Berger*	38	3-13	3-4	15	0	3	1	9
Holmes	19	3-7	1-2	7	3	1	0	7
Warthen	6	0-1	0-0	0	1	0	0	0
Allen	10	0-0	0-0	1	2	0	0	0
Wilson	3	0-0	0-0	0	0	0	0	0
Team Reb				6				
Totals	200	21-69	11-16	49	14	10	7	57
<u>Nebraska</u>		FG	FT	RB	PF	<u>A</u>	ST	TP
Veerbeek'		0-2	0-0	3	3	2	0	0
Cain*	25	6-10	0-2	4	2	0	0	12
Whitish*	28	2-7	0-0	3	1	3	1	6
Haiby*	18	2-6	0-0	7	0	2	0	5
Eliely*	26	3-10	0-1	5	2	0	2	6
Brown	26	2-12	2-2	4	4	4	1	7
Bourne	25	3-6	1-2	7	3	0	1	7
Brady	12	2-4	0-0	1	2	0	0	5
Mershon	13	1-2	0-0	4	0	1	0	2
Hudson	2	0-0	0-0	1	0	0	0	0
Helms	7	1-1	1-1	0	0	3	0	3
Mitchell	4	0-1	0-0	0	0	0	0	0
Team Reb				4	4-	4-	_	
Totals	200	22-61	4-8	43	17	15	5	53
		1st	2nd	3rd	4th		Fina	
#18 Indiar	าล	26	15	10	6		57	•
Nebraska	10	6	17	17	13		53	

3FG: Indiana 4-15 (Wise 2-5, Penn 2-6, Patberg 0-1, Warthen 0-1, Gulbe 0-2); Nebraska 5-18 (Whitish 2-4, Brady 1-2, Haiby 1-3, Brown 1-4, Veerbeek 0-1, Bourne 0-2, Eliely 0-2). 3FG%: Indiana 26.7; Nebraska 27.8. FG%: Indiana 30.4; Nebraska 36.1. FT%: Indiana 68.8; Nebraska 50.0. Steals: Indiana 7 (Patberg 3); Nebraska 5 (Eliely 2). Blocked Shots: Indiana 3 (Gulbe 2); Nebraska 11 (Cain 5). Turnovers: Indiana 10; Nebraska 16. Technical Fouls: None. Officials: Daley, Barb Smith, Marsh. Attendance: 6,160.

Game Highlights: Nebraska battled back from a 25-point first-half deficit to tie the game twice in the fourth quarter, but No. 18 Indiana made two big plays and two big free throws in the final 30 seconds to escape with a 57-53 win. Nebraska fell behind 12-0 in the first four minutes and trailed 26-6 at the end of one quarter. Indiana pushed the lead to 36-11 with six minutes left in the half. NU got a spark from freshmen Trinity Brady and Makenzie Helms, who combined for eight straight points in a 1:10 span to cap a 10-0 Husker run that cut the Indiana lead to 36-21 with 2:51 left in the half. However, the Hoosiers regrouped to take a 41-23 lead to halftime and still held a 50-33 lead with four minutes left in the third quarter. A three by Hannah Whitish and a pair of buckets by Isabelle Bourne helped the Huskers close the third on a 7-1 surge. NU then outscored Indiana 11-0 over the first seven minutes of the fourth to tie the game at 51. With the game tied at 53 with 30 seconds left, Grace Berger made a reverse layup for IU's only field goal in the game's final 14 minutes. Brenna Wise took a charge with 19 seconds left, and Jaelyn Penn sank two free throws with 18 seconds remaining to seal the win.

GAME #25 NEBRASKA 75 PENN STATE 58 LINCOLN, NEB., FEB. 13, 2020

Penn St.	Min	FG	FT	RB	PF	Α	ST	TP
Ebo*	22	2-7	1-1	6	1	1	0	5
Frazier*	28	3-10	1-1	7	4	5	1	7
McDaniel ³	* 29	3-15	2-2	6	3	4	1	8
Bembry*	19	0-2	0-0	3	1	0	3	0
Marisa*	38	6-13	0-0	1	2	2	0	15
Smith	17	2-8	2-2	3	1	0	2	6
Hagans	18	3-6	0-0	2	4	0	0	8
Camden	24	3-8	0-0	1	1	1	0	9
James	4	0-0	0-0	2	1	0	0	0
Semion	1	0-0	0-0	0	0	0	0	0
Team Reb				6				
Totals	200	22-69	6-6	37	18	13	7	58
							~-	
Nebraska		FG	FT	RB	PF	Α	ST	TP
Veerbeek'	* 21	4-8	3-4	4	0	0	2	12
Veerbeek' Cain*	* 21 29	4-8 3-8	3-4 0-0	4 8	0	0 2	2	12 6
Veerbeek' Cain* Whitish*	* 21 29 24	4-8 3-8 1-1	3-4 0-0 2-2	4 8 2	0 4 0	0 2 4	2 1 0	12 6 5
Veerbeek ³ Cain* Whitish* Haiby*	* 21 29 24 20	4-8 3-8 1-1 3-4	3-4 0-0 2-2 3-4	4 8 2 4	0 4 0 3	0 2 4 4	2 1 0 0	12 6 5 10
Veerbeek ³ Cain* Whitish* Haiby* Eliely*	* 21 29 24 20 28	4-8 3-8 1-1 3-4 3-7	3-4 0-0 2-2 3-4 2-2	4 8 2 4 5	0 4 0 3 0	0 2 4 4 4	2 1 0 0 1	12 6 5 10 8
Veerbeek? Cain* Whitish* Haiby* Eliely* Brown	* 21 29 24 20 28 26	4-8 3-8 1-1 3-4 3-7 7-12	3-4 0-0 2-2 3-4 2-2 4-4	4 8 2 4 5 6	0 4 0 3 0 2	0 2 4 4 4 3	2 1 0 0 1 1	12 6 5 10 8 20
Veerbeek? Cain* Whitish* Haiby* Eliely* Brown Bourne	* 21 29 24 20 28 26 15	4-8 3-8 1-1 3-4 3-7 7-12 5-9	3-4 0-0 2-2 3-4 2-2 4-4 0-0	4 8 2 4 5 6 4	0 4 0 3 0 2 2	0 2 4 4 4 3 0	2 1 0 0 1 1	12 6 5 10 8 20 11
Veerbeek' Cain* Whitish* Haiby* Eliely* Brown Bourne Brady	* 21 29 24 20 28 26 15	4-8 3-8 1-1 3-4 3-7 7-12 5-9 0-1	3-4 0-0 2-2 3-4 2-2 4-4 0-0 0-0	4 8 2 4 5 6 4 0	0 4 0 3 0 2 2	0 2 4 4 4 3 0	2 1 0 0 1 1 1 0	12 6 5 10 8 20 11 0
Veerbeek* Cain* Whitish* Haiby* Eliely* Brown Bourne Brady Mershon	21 29 24 20 28 26 15 10	4-8 3-8 1-1 3-4 3-7 7-12 5-9 0-1 0-5	3-4 0-0 2-2 3-4 2-2 4-4 0-0 0-0	4 8 2 4 5 6 4 0 5	0 4 0 3 0 2 2 0	0 2 4 4 4 3 0 0	2 1 0 0 1 1 1 0	12 6 5 10 8 20 11 0
Veerbeek' Cain* Whitish* Haiby* Eliely* Brown Bourne Brady Mershon Helms	21 29 24 20 28 26 15 10 13	4-8 3-8 1-1 3-4 3-7 7-12 5-9 0-1 0-5 1-3	3-4 0-0 2-2 3-4 2-2 4-4 0-0 0-0 0-0	4 8 2 4 5 6 4 0 5	0 4 0 3 0 2 2 0 0	0 2 4 4 4 3 0 0 0	2 1 0 0 1 1 1 0 1 0	12 6 5 10 8 20 11 0 0 3
Veerbeek* Cain* Whitish* Haiby* Eliely* Brown Bourne Brady Mershon	21 29 24 20 28 26 15 10	4-8 3-8 1-1 3-4 3-7 7-12 5-9 0-1 0-5	3-4 0-0 2-2 3-4 2-2 4-4 0-0 0-0	4 8 2 4 5 6 4 0 5	0 4 0 3 0 2 2 0	0 2 4 4 4 3 0 0	2 1 0 0 1 1 1 0	12 6 5 10 8 20 11 0

	1st	2nd	3rd	4th	Final
Penn State	20	11	12	15	58
Nebraska	16	16	26	17	75

Totals 200 27-58 15-17 42 12 17 7 75

Team Rebounds

3FG: Penn State 8-29 (Camden 3-8, Marisa 3-8, Hagans 2-4, Bembry 0-2, Frazier 0-2, McDaniel 0-5); Nebraska 6-12 (Brown 2-3, Haiby 1-1, Whitish 1-1, Bourne 1-2, Veerbeek 1-4, Mershon 0-1). **3FG%:** Penn State 27.6; Nebraska 50.0. **FG%:** Penn State 31.9; Nebraska 46.6. **FT%:** Penn State 100.0; Nebraska 88.2. **Steals:** Penn State 7 (Bembry 3); Nebraska 7 (Veerbeek 2). **Blocked Shots:** Penn State 1 (McDaniel 1); Nebraska 12 (Cain 6). **Turnovers:** Penn State 13; Nebraska 13. **Technical Fouls:** None. **Officials:** Grinter, Inouye, J. Cross. **Attendance:** 3,907.

Game Highlights: Nebraska finished the first half on an 8-0 run then erupted for its best third quarter of the year on its way to a 75-58 win over Penn State at Pinnacle Bank Arena. The Huskers trailed 31-24 with 2:30 left in the second quarter, before closing the half with eight straight points to take a 32-31 lead to the locker room. Nebraska then put up a seasonhigh 26 points in the third quarter while holding Penn State to 12, taking firm control with a 58-43 lead heading to the fourth. Penn State trimmed the margin to 12 early in the period, before Isabelle Bourne scored seven of Nebraska's points in a 9-0 run over a two-minute span to take its biggest lead at 69-48. Bourne finished with 11 points as one of four Huskers in double figures. Leigha Brown led all scorers with 20 points to go along with six rebounds and three assists in a strong effort. Ashtyn Veerbeek pitched in 12 points, including 10 in the first half, while Sam Haiby added 10 points, four rebounds and four assists. Kate Cain continued her torrid blocked shot pace with six rejections as Nebraska matched its season high with 12 blocks.



- Gatorade Connecticut High School Player of the Year (2019)
- USA Today First-Team All-Connecticut (2018, 2019)
- No. 27 Point Guard in the Nation (ESPN, 2019)
- Southern Connecticut Conference Player of the Year (2019)

FRESHMAN (2019-20)

Makenzie Helms made her collegiate debut and recorded an assist in Nebraska's season-opening win over Alabama A&M (Nov. 6). She made her second appearance in a win over Morgan State (Nov. 14). She missed NU's games with SIUE and Southern while battling illness.

She recorded the first points and rebounds of her career in a win over Sacred Heart at the South Point Shootout (Nov. 30).

Helms made her first Big Ten appearance in a win over Wisconsin (Jan. 9).

She made her most significant contributions of the year with three points and three assists in seven minutes off the bench against No. 18 Indiana. Helms helped spark a 10-0 Nebraska run midway through the second quarter that helped rally the Huskers from a 25-point deficit to eventually tie the Hoosiers in the fourth quarter.

She followed with a career-high 12 minutes against Penn State, adding another three-point play in the first half to help rally the Huskers to a halftime lead.

Helms was the 2019 Connecticut High School Player of the Year after averaging 26.5 points, 7.4 rebounds, 6.6 assists and 4.3 steals at East Haven High School.

She was limited during the summer while recovering from offseason surgery and did not compete in Nebraska's summer tour in Europe. However, she has progressed well since the start of the fall semester and could become a contributor for the Huskers as a freshman.

Nebraska Coach Amy Williams said the creative and competitive instincts of Helms will make her an asset for the Huskers in the future.

"We are excited to add Makenzie to the Husker women's basketball family," Williams

MAKENZIE HELMS

5-8 Freshman Guard East Haven, Connecticut (East Haven)

said. "She has incredible court vision and creates offense for her teammates with tempo and passing ability. Combining that with her confident scoring mentality and her ability to score at all three levels, Makenzie is a great fit for the versatility we like in our system. She is an intense competitor, and we are eager to have her fighting for the Huskers."

BEFORE NEBRASKA

Helms captured Gatorade Connecticut High School Player-of-the-Year honors by averaging 26.5 points, 7.4 rebounds, 6.6 assists and 4.3 steals while leading the East Haven Yellowjackets to the Southern Connecticut Conference title.

Helms, who was the conference player of the year, led East Haven to a 20-5 overall record and a spot in the Connecticut Class L state quarterfinals.

She was the first commitment to Nebraska's 2018-19 class, making her intentions known in January of 2018. Her commitment followed a junior season in 2017-18 in which Helms averaged 17.5 points, 5.0 rebounds, 7.2 assists and 4.0 steals per game. East Haven finished No. 3 in the state of Connecticut with a 25-3 record in 2017-18. Helms earned first-team all-state honors and was a USA Today first-team All-Connecticut selection.

As a sophomore, Helms averaged 16.7 points, 5.0 rebounds, 6.0 assists and 4.0 steals at the Loomis Chaffee School. She earned All-New England accolades as both a freshman and sophomore.

She played her summer basketball for New Heights NYC for Coach Rock Rosa, averaging 20 points, six rebounds, eight assists and five steals per contest. ESPN ranked her as the No. 27 point guard in the class of 2019.

HELMS' CAREER BESTS

Category Tot	al	Game
Points	3	Penn State (2/13/20)
		Indiana (2/9/20)
Rebounds	2	Sacred Heart (11/30/19)
Assists	3	Indiana (2/9/20)
Steals	0	None
Blocks	0	None
FGA	3	Penn State (2/13/20)
FGM	1	Three Times, most recent
	1	Penn State (2/13/20)
FTA	1	Penn State (2/13/20)
	1	Indiana (2/9/20)
FTM	1	Penn State (2/13/20)
	1	Indiana (2/9/20)
3-PT FGA	1	Manhattan (12/22/19)
	1	Oral Roberts (12/14/19)

PERSONAL

The daughter of Lance and Jocelyn Helms, Makenzie has two older sisters, Cynthia and Cassie, and a younger brother, Logan.

Helms is majoring in political science at Nebraska. She chose Nebraska over Syracuse, Wake Forest, Wisconsin, Iowa State, Kentucky, Yale, Penn, Rutgers and Georgia Tech.

"I chose Nebraska because of the amazing family atmosphere I felt. It was as if I was already a part of the team from the first time I stepped onto campus. Fans and family members approached me at the game last January as if they had known me forever. I had the best experience possible on my unofficial visit and knew this place was meant for me. It is true what they say, "There is no place like Nebraska!"

2019-20 GAME-BY-GAME STATISTICS |---Total---| FG-FGA Pct. 0-0 .000 Opponent Alabama A&M at Missouri Min 11/6 11/10 Did Not Play Morgan State 0-0 .000 .000 0-0 0 0 0.0 1-0 0 0 Did Not Play 11/17 Southern Did Not Play Creighton vs. USC 11/24 Did Not Play 11/29 Did Not Play 1.000 0-0 .000 0-0 2 vs. Sacred Heart 3-0 .000 0 2 0.7 2-0 0 0 0 2 0.7 Duke Oral Roberts 12/4 12/14 Did Not Play .000 .000 0-0 0 0-2 0-1 12/22 12/28 Manhattan Did Not Play lowa* Did Not Play at Michigan State* 12/31 Did Not Play Minnesota³ Wisconsin* at Rutgers* 1 0-0 Did Not Play 6-0 .000 0-0 .000 0-0 .000. 0 0 0.5 0-0 0 0 0 0 0 0.3 at Maryland* 1/16 Did Not Play Michigan* Did Not Play Purdue³ 1/22 Did Not Play at Wisconsin* 1/25 Did Not Play 1/30 Did Not Play at Minnesota³ Did Not Play Did Not Play Ohio State* 2/2 2/6 at lowa* 1.000 Indiana* Penn State

MAKENZIE HELMS career statistics FG-FGA Pct. Off-Def Reb.-Avg. Pts-Avg. Year G-GS Min 3P-3PA Pct. FT-FTA Pct. PF-D Α TO Blk ST 8-0 3-8 .000 1.000 4-0.5 8-1.0 2019-20 375 0 - 45-0 2-2 1.000 8-1.0 Career 8-0 42 3-8 .375 0-2 .000 0-4 4-0.5 5-0 O O



- IBCA Subway Supreme 15 Underclass All-State (Lawrence North, 2018)
- Indiana Junior All-Star Team (Lawrence North, 2018)
- Central Indiana Super Team (Lawrence North, 2018)
- No. 106 Player in the Nation (Prospects Nation, 2019)

FRESHMAN (2019-20)

Trinity Brady brings strength and versatility to Nebraska's backcourt as a freshman in 2019-20. One of the top high school players in Indiana in 2017-18, the 5-11 Brady completed her prep career at Hamilton Heights Christian Academy in Tennessee.

Brady missed Nebraska's first 10 games as part of the concussion protocol, before making her regular-season debut in the win over Manhattan (Dec. 22). She has played in all 15 games since returning to the court.

Brady played strong defense while recording two points, four rebounds, an assist and a block in 16 minutes off the bench against the Jaspers. She hit the first three-pointer of her career and added two assists and her first career steal in the win over lowa (Dec. 28). Brady's three gave Nebraska a 30-27 second-quarter lead, and the Huskers led the rest of the way.

She sparked a 10-0 first-quarter run at Michigan State with two points, two steals and two rebounds to help Nebraska lead for much of the game against the Spartans before falling in OT on New Year's Eve in East Lansing.

Brady scored a career-high seven points and knocked down a career-best two threes while adding two rebounds in nine minutes off the bench at Rutgers (Jan. 12).

She scored five points in a 10-0 secondquarter run that sparked Nebraska in a rally from a 25-point first-half deficit against No. 18 Indiana (Feb. 9). The Huskers eventually tied the game in the fourth quarter.

Brady scored eight points and had eight rebounds in an exhibition win over Rogers State (Nov. 2). An opponent fell on Brady inside the paint late in the game, contacting her head and shoulder area.

TRINITY BRADY

5-11 Freshman Guard Indianapolis, Indiana (Heritage Christian (Tenn.) Academy)

Nebraska Coach Amy Williams said Brady's skill, work ethic and high basketball IQ could make her a strong contributor to the future of the Husker program.

"Our coaching staff has been very impressed with Trinity's coachability and how quickly she picks things up," Williams said. "She is already one of our better help-defenders, and she is determined and focused. She brings a fun, upbeat personality to our team, and we need that energy."

BEFORE NEBRASKA

The final piece of Nebraska's three-player recruiting class, Brady came to Nebraska after completing her senior season at Hamilton Heights Christian Academy in Chattanooga, Tenn. She was ranked as the No. 106 player overall in the 2019 class by Prospects Nation.

The Lady Hawks finished the season No. 18 in the final USA Today Super 25 rankings with a 22-3 overall record. Hamilton Heights Christian Academy fell to Riverdale Baptist in the NACA Championships.

Brady competed for Lawrence North High School in Indianapolis her first three seasons.

As a junior, Brady averaged 21.0 points, 8.5 rebounds and 4.0 assists to earn a spot on the IBCA Subway Supreme 15 Underclass All-State Team. She was also a member of the Indiana Junior All-Star Team and the Central Indiana Super Team.

She led Lawrence North to a 20-4 record and produced several huge individual efforts as a junior in 2017-18, including a 38-point performance against Tindley, 30 points in a win over Pike and 28 points against nationally ranked North Central.

BRADY'S CAREER BESTS

Category Total Game Rutgers (1/12/20) **Points** Rebounds Manhattan (12/22/19) Assists lowa (12/28/19) Michigan State (12/31/19) Steals Manhattan (12/22/19) **Blocks** Indiana (2/9/20) FGA Michigan State (12/31/19) **FGM** Indiana (2/9/20) Rutgers (1/12/20) Four Times, most recent FTA Ohio State (2/2/20) FTM Manhattan (12/22/19) 3-PT FGA lowa (12/28/19)

As a sophomore, Brady averaged 15 points and 7.5 rebounds per game for Lawrence North, after averaging 7.2 points and 6.0 rebounds as a freshman.

Rutgers (1/12/20)

She played her club basketball with the George Hill Lady Stars for coaches Mike Saunders and DeJuan Howard.

PERSONAL

3-PT FGM

Trinity is the daughter of Vincent and Jamie Brady, and she has a younger brother, Vincent II.

Brady is majoring in criminology and criminal justice at Nebraska.

She had approximately 20 scholarship offers before ultimately choosing Nebraska over Marquette, Dayton and Illinois.

"I fell in love with the atmosphere when I visited. I really liked the warmth of the relationships the coaches had with each other and the players, and I felt like I would fit in great with the team and the community."

2019-20 GAME-BY-GAME STATISTICS

			-		,,,,,,,,,,,,,,,,,,,,,,,,,,,,,,,,,,,,,,,		_													
				To	tal	3-P	ts			ŀ	-Reb	ound	s							
Opponent	G-GS	Date	Min	FG-FG	A Pct.	3FG-FC	A Pct.	FT-FTA	Pct.	Off	De	f Tot	Ävg	.PF-FC	ΟА	TO	Blk	Stl	Pts	Avg.
Alabama A&M		11/6	Did 1	Not Play	- Injury								Ĭ							
at Missouri		11/10		Not Play																
Morgan State		11/14	Did 1	Not Play	- Injury															
SIUE		11/17		Not Play																
Southern		11/20	Did 1	Not Play	- Injury															
Creighton		11/24		Not Play																
vs. USC		11/29	Did 1	Not Play	- Injury															
vs. Sacred Heart		11/30	Did 1	Not Play	- Injury															
Duke		12/4		Not Play																
Oral Roberts		12/14		Not Play																
Manhattan	1-0	12/22	16	0-2	.0Ó0	0-1	.000	2-2	1.000	2	2	4	4.0	0-0	1	1	1	0	2	2.0
lowa*	2-0	12/28	13	1-3	.333	1-3	.333	0-0	.000	0	0	0	2.0	0-0	2	0	0	1	3	2.5
at Michigan State*	3-0	12/31	13	1-4	.250	0-2	.000	0-0	.000	0	2	2	2.0	1-0	0	0	0	2	2	2.3
Minnesota*	4-0	1/4	9	0-2	.000	0-0	.000	0-0	.000	0	1	1	1.8	1-0	1	2	0	0	0	1.8
Wisconsin*	5-0	1/9	5	0-0	.000	0-0	.000	1-2	.500	0	0	0	1.4	0-0	0	1	0	0	1	1.6
at Rutgers*	6-0	1/12	9	2-3	.667	2-2	1.000	1-2	.500	2	0	2	1.5	1-0	0	0	0	0	7	2.5
at Maryland*	7-0	1/16	4	0-1	.000	0-1	.000	0-0	.000	1	0	1	1.4	1-0	0	0	0	0	0	2.1
Michigan*	8-0	1/19	9	1-3	.333	0-2	.000	0-0	.000	0	1	1	1.4	0-0	0	0	0	0	2	2.1
Purdue*	9-0	1/22	9	0-2	.000	0-1	.000	0-0	.000	0	3	3	1.6	0-0	0	0	0	0	0	1.9
at Wisconsin*	10-0	1/25	2	0-2	.000	0-1	.000	0-0	.000	0	0	0	1.4	1-0	0	0	0	0	0	1.7
at Minnesota*	11-0	1/30	7	0-1	.000	0-0	.000	0-0	.000	0	0	0	1.3	0-0	0	0	0	0	0	1.5
Ohio State*	12-0	2/2	10	1-2	.500	1-2	.500	1-2	.500	0	1	1	1.3	0-0	0	1	0	0	4	1.8
at lowa*	13-0	2/6	6	0-1	.000	0-1	.000	0-0	.000	0	1	1	1.2	0-0	0	0	0	0	0	1.6
Indiana*	14-0	2/9	12	2-4	.500	1-2	.500	0-0	.000	0	1	1	1.2	2-0	0	0	0	0	5	1.9
Penn State*	15-0	2/13	10	0-1	.000	0-0	.000	0-0	.000	0	0	0	1.1	0-0	0	0	0	0	0	1.7
Totals	15-0		134	8-31	.258	5-18	.278	5-8	.625	5	12	17	1.1	7-0	4	5	1	3	26	1.7

TRINITY BRADY career statistics

Year	G-GS	Min	FG-FGA	Pct.	3P-3PA	Pct.	FT-FTA	Pct.	Off-Def	RebAvg.	PF-D	Α	то	Blk	ST	Pts-Avg.
2019-20	15-0	134	8-31	.258	5-18	.278	5-8	.625	5-12	17-1.1	7-0	4	5	1	3	26-1.7
Career	15-0	134	8-31	.258	5-18	278	5-8	625	5-12	17-1.1	7-0	4	5	1	3	26-1.7



- All-Big Ten (Second Team, 2018; HM, 2019)
- South Point Shootout All-Tournament (2019)
- No. 3 at Nebraska, Career 3FGM (251)
- No. 6 at Nebraska, Career Assists (450)
- No. 19 at Nebraska, Career Points (1,197)
- Big Ten Player of the Week (Dec. 11, 2017)
- Nebraska Offensive MVP (2018, 2019)
- Nebraska Most Improved Player (2017)
- Big Ten Freshman of the Week (Feb. 20, 2017)
- Tom Osborne Citizenship Team (2017, 2018)
- Wisconsin Miss Basketball (2016)
- Wisconsin Gatorade Player of the Year (2016)
- First-Team All-Wisconsin (2013, 2014, 2015, 2016)

SENIOR (2019-20)

A two-time All-Big Ten selection, Hannah Whitish (pronounced WHITE-ish) is working to lead Nebraska back to the NCAA Tournament.

The 5-9 guard from Barneveld, Wis., became Nebraska's 33rd 1,000-point scorer during an eight-point effort in a win over Southern (Nov. 20). She added five rebounds and five assists.

Whitish has climbed to No. 6 on NU's career assist chart (450). She is the first Husker in history to reach combined career milestones of 1,000 points, 400 assists and 200 three-pointers.

She became just the third Husker in history to reach 200 career threes with her first three-pointer in a win at Missouri (Nov. 10), and has since moved her career total to 251.

Whitish is averaging 9.2 points, 3.3 rebounds, 3.5 assists and 1.0 steal. She had a season-high 20 points and a career-high-tying six threes in a win over Michigan (Jan. 19). She had 17 points in a win over No. 24 Minnesota (Jan. 4). She added 16 against Ohio State (Feb. 2) and tied a career high with four steals.

Whitish had 12 points and a career-high four steals in a 90-85 OT win at Missouri. She had eight points and a career-high nine boards in a win over SIUE (Nov. 17).

JUNIOR (2018-19)

Whitish was honorable-mention All-Big Ten after leading the Huskers with 10.1 points and 4.3 assists per game. She added 2.9 rebounds

HANNAH WHITISH

5-9 Senior Guard Barneveld, Wisconsin (Barneveld)

and 1.0 steal. She knocked down a team-best 65 threes on the year to climb to third on Nebraska's career list with 195. She moved to No. 9 on NU's career assist chart with 363.

Whitish led the Huskers with 17 double-figure scoring efforts in 2018-19, pushing her career total to 48. She scored a season-high 28 points to go along with a career-high 12 assists for her first career double-double in a win at Purdue (Jan. 31). She tied her career best with six threes.

Whitish had 19 in a win at Northwestern (Feb. 21), which followed 16 points in a win over No. 24 Michigan State (Feb. 17) and against Indiana (Feb. 3). She had 15 at No. 5 Louisville (Nov. 29) and scored 14 at No. 19 Iowa (Jan. 3). She also had 13 points at No. 24 Miami (Nov. 23) and at Michigan (Feb. 7).

She scored 12 points in four straight games (at Illinois, Jan. 17; No. 23 Minnesota, Jan. 20; Northwestern, Jan. 24; at Wisconsin, Jan. 27).

SOPHOMORE (2017-18)

Whitish earned second-team All-Big Ten honors and was named Nebraska's offensive MVP after leading the Huskers in scoring (12.6 ppg), assists (4.7 apg), steals (1.3 spg) and three-point shooting (2.3 pg) in 2017-18. She was the only Husker to start all 32 games on the year.

Whitish was a major catalyst in Nebraska's huge team turnaround from a 7-22 season in 2016-17 to a 21-11 campaign in 2017-18. Nebraska's 14-game improvement tied for the largest increase in victories in NCAA Division I women's basketball in 2017-18.

Her 73 made threes marked the third-best total by a sophomore in school history.

Whitish dished out 150 assists, which tied for the fifth-best total by a sophomore in NU history. She ranked among Big Ten leaders with 4.7 assists per game, and she carried nearly a 2-to-1 assist to turnover ratio (150-77).

Whitish erupted for a career-high 29 points, including 25 in the second half, to lead Nebraska

WHITISH'S CAREER BESTS

Category T	otal	Game							
Points	29	Drake (12/9/17)							
	29	Kansas (12/6/17)							
Rebounds	9	SIUE (11/17/19)							
Assists	12	Purdue (1/31/19)							
Steals	4	Three Times, most recent							
	4	Ohio State (2/2/20)							
Blocks	2	Maryland (3/3/18)							
FGA	19	Drake (12/9/17)							
FGM	9	Michigan State (2/26/17)							
FTA	14	Kansas (12/6/17)							
FTM	11	Kansas (12/6/17)							
3-PT FGA	13	lowa (2/6/20)							
3-PT FGM	6	Three Times, most recent							
		Michigan (1/19/20)							

to a road win at Kansas (Dec. 6). She added 29 points, six rebounds and six assists in an 89-84 2OT win at Drake (Dec. (9) to earn Big Ten Player-of-the-Week honors (Dec. 11).

FRESHMAN (2016-17)

Whitish finished with averages of 9.0 points, 2.5 rebounds, a team-best 2.9 assists. She led the Huskers with 57 threes, which ranked as the second-best total by a freshman in Nebraska history. Whitish's 40.7 three-point percentage was a freshman school record.

Whitish started all 16 Big Ten regular-season games and the Big Ten Tournament. She played in all 29 games with 17 starts, scoring in double figures 13 times, including 10 double-digit efforts in 16 regular-season conference games.

PERSONAL

The daughter of Bob and Sherry Whitish, Hannah was born March 20, 1998, in Little Rock, Ark. She has a younger sister Jordyn, 16. Hannah is majoring in management at Nebraska. She earned spots on the Tom Osborne Citizenship Team in 2017 and 2018.

I Dahamala I

2019-20 GAME-BY-GAME STATISTICS

				Tota	ıl	3-Pts					Rebo	ounds	S							
Opponent	G-GS	Date	Min	FG-FGA		3FG-FGA	Pct.	FT-FTA		Off	Def	Tot	Ávg	.PF-FO	Α	TO	Blk	Stl	Pts	Avg.
Alabama A&M	1-1	11/6	24	4-8	.500	4-6	.667	0-0	.000	0	3	3	3.0	1-0	3	1	0	1	12	12.0
at Missouri	2-2	11/10	41	5-12	.417	2-6	.333	0-0	.000	1	6	7	5.0	5-1	5	4	0	4	12	12.0
Morgan State	3-3	11/14	28	0-4	.000	0-3	.000	0-0	.000	0	1	1	3.7	1-0	2	3	0	3	0	8.0
SIUE	4-4	11/17	26	3-7	.429	2-6	.333	0-0	.000	0	9	9	5.0	0-0	5	3	0	1	8	8.0
Southern	5-5	11/20	27	3-5	.600	2-3	.667	0-0	.000	0	5	5	5.0	0-0	5	3	0	1	8	8.0
Creighton	6-6	11/24	27	2-5	.400	0-2	.000	0-0	.000	0	1	1	4.3	4-0	5	0	0	0	4	7.3
vs. USC	7-7	11/29	30	3-5	.600	1-3	.333	0-0	.000	0	3	3	4.1	1-0	5	2	0	0	7	7.3
vs. Sacred Heart	8-8	11/30	23	5-11	.455	5-11	.455	0-0	.000	0	3	3	4.0	1-0	4	3	0	3	15	8.3
Duke	9-9	12/4	26	2-7	.286	2-7	.286	4-4	1.000		0	0	3.6	0-0	6	1	0	0	10	8.4
Oral Roberts	10-10	12/14	30	3-8	.375	2-7	.286	0-0	.000	0	3	3	3.5	0-0	2	2	0	1	8	8.4
Manhattan		12/22	23	0-6	.000	0-5	.000	0-0	.000	0	4	4	3.5	0-0	4	1	0	0	0	7.6
lowa*	12-12		33	3-9	.333	2-6	.333	3-4	.750	0	3	3	3.5	1-0	3	0	0	0	11	7.9
at Michigan State*	13-13	12/31	35	2-10	.200	1-6	.167	1-2	.500	1	1	2	3.4	4-0	2	4	1	1	6	7.8
Minnesota*	14-14		30	5-8	.625	5-8	.625	2-2	1.000	0	5	5	3.5	0-0	2	4	1	1	17	8.4
Wisconsin*	15-15		31	3-10	.300	2-8	.250	0-0	.000	0	2	2	3.4	0-0	4	1	0	2	8	8.4
at Rutgers*		1/12	34	3-9	.333	3-9	.333	1-4	.250	0	4	4	3.4	1-0	4	3	0	1	10	8.5
at Maryland*	17-17		27	3-10	.300	3-8	.375	1-2	.500	0	5	5	3.5	2-0	2	1	0	0	10	8.6
Michigan*	18-18		32	7-9	.778	6-8	.750	0-0	.000	0	1	1	3.4	0-0	5	0	0	1	20	9.2
Purdue*	19-19		28	2-5	.400	1-4	.250	1-3	.333	0	1	1	3.3	2-0	1	3	0	0	6	9.1
at Wisconsin*	20-20		26	1-7	.143	1-3	.333	2-2	1.000		3	3	3.3	1-0	0	2	0	0	5	8.9
at Minnesota*	21-21		30	3-4	.750	2-3	.667	5-5	1.000		4	4	3.3	2-0	5	1	0	0	13	9.0
Ohio State*	22-22		36	4-8	.500	3-7	.429	5-5	1.000	0	5	5	3.4	3-0	1	4	0	4	16	9.4
at lowa*	23-23		33	5-16	.313	4-13	.308	0-0	.000	2	1	3	3.3	0-0	5	1	0	0	14	9.6
Indiana*	24-24		28	2-7	.286	2-4	.500	0-0	.000	0	3	3	3.3	1-0	3	2	1	1	6	9.4
Penn State*	25-25	2/13	24	1-1	1.000	1-1	1.000	2-2	1.000		2	2	3.3	0-0	4	2	0	0	5	9.2
Totals	25-25		732	74-191	.387	56-147	.381	27-35	.771	4	78	82	3.3	30-1	87	51	3	25	231	9.2

HANNAH WHITISH career statistics

Year	G-GS	Min	FG-FGA	Pct.	3P-3PA	Pct.	FT-FTA	Pct.	Off-Def	RebAvg.	PF-D	Α	TO	Blk	ST	Pts-Avg.
2016-17	29-17	728	88-215	.409	57-140	.407	27-37	.730	10-62	72-2.5	26-0	85	46	4	28	260-9.0
2017-18	32-32	993	133-333	.399	73-192	.380	64-82	.780	11-118	129-4.0	47-1	150	77	5	41	403-12.6
2018-19	30-29	886	101-274	.369	65-177	.367	36-50	.720	9-79	88-2.9	42-0	128	82	2	30	303-10.1
2019-20	25-25	732	74-191	.387	56-147	.381	27-35	.771	4-78	82-3.3	30-1	87	51	3	25	231-9.2
Career 1	16-103	3.349	396-1013	.391	251-656	.383	154-204	.755	34-337	371-3.2	143-2	450	256	14	124	1.197-10.3



- Big Ten Weekly Honor Roll (Nov. 11; Dec. 16, 2019)
- Big Ten Freshman of the Week (Feb. 4, 2019)
- Nebraska Scholar-Athlete Honor Roll (Fall 2018)
- Tom Osborne Citizenship Team (2019)
- No. 122 Player in the Nation
- (Prospects Nation, 2018)
- No. 125 Player in the Nation (Blue Star, 2018)
- No. 28 Guard in the Nation (ESPN, 2018)
- First-Team Minnesota Class 4A All-State (2017)

SOPHOMORE (2019-20)

After an impressive freshman season, Sam Haiby (pronounced HY-bee) is looking to take her a game to a higher level in 2019-20.

The 5-9 sophomore guard from Moorhead, Minn., ranks second among the Huskers in scoring (10.5 ppg) and assists (3.4 apg) while leading Nebraska in steals (1.5 spg).

She erupted for a career-high 28 points, including a career-high-tying three threes, in a 90-85 OT win at Missouri (Nov. 10). Her third three came with three seconds left to send the game to overtime. She added the final field goal and two free throws with 13.3 seconds left in OT to seal the win.

Haiby produced her second 20-point game of the season with 20 points, five rebounds and four steals in a win over ORU (Dec. 14). She had 19 points, four rebounds, three assists and three steals at Michigan State (Dec. 31). Haiby pitched in 18 points and tied her career high with three threes in a win over Michigan (Jan. 19). She added 17 points, a career-high eight rebounds and three assists in a win over No. 24 Minnesota (Jan. 4). Haiby also had 17 points, seven rebounds and four assists against Creighton (Nov. 24). She had 11 points, a season-high seven assists and three steals in a win over Wisconsin (Jan. 9). She added 11 points, six rebounds and a career-high five steals in the sweep of the Badgers (Jan. 25).

Haiby opened Big Ten play with 10 points in a win over Iowa (Dec. 28).

FRESHMAN (2018-19)

Haiby provided sparks off the bench in all 30 games throughout the season. Nebraska's second-leading scorer, Haiby averaged 10.0 points, 3.0 rebounds and 2.6 assists.

SAM HAIBY

5-9 Sophomore Guard Moorhead, Minnesota (Moorhead)

She scored in double figures 15 times, including each of the final four games.

Haiby erupted for a career-high 20 points - all after halftime - at Washington State (Nov. 16). She recorded her best Big Ten effort with 17 points against Indiana (Feb. 3) and had 17 more at Creighton (Dec. 2).

She was named the Big Ten Freshman of the Week after averaging 15.0 points on 10-of-15 shooting at Purdue (Jan. 31) and Indiana (Feb. 3).

She closed the regular season with a teamhigh 16 points in a win at Penn State (March 2), including 12 points in the fourth quarter. She also had 16 points in a win over No. 23 Minnesota (Jan. 20). She scored six in the fourth quarter including NU's final four points to seal the win.

Haiby added 16 more to go along with a career-high three steals at Arkansas (Dec. 18).

She scored 14 points at No. 24 Miami. She also led NU with 13 points against Drake (Nov. 7). She added 13 points with a career-high three threes in a win at Purdue (Jan. 31).

Haiby scored 12 points four times, including No. 5 Louisville (Nov. 29), Michigan (Dec. 28), No. 12 Iowa (Feb. 25) and against Purdue (March 7). She added 11 points at Northwestern (Feb. 21) and No. 7 Maryland (Feb. 14).

Haiby had a strong game with seven points and career highs of six rebounds, eight assists and a block against Denver (Dec. 15).

BEFORE NEBRASKA

Haiby was ranked as the No. 122 player in the country by Prospects Nation and the No. 125 player in the nation by Blue Star. She was ranked as the No. 28 guard in the country by ESPN.

She overcame an early season knee injury as a senior to average 25.1 points, 7.1 rebounds and 5.3 assists per game, including a monstrous 46-point performance in a 54-49 win over White Bear Lake on Dec. 10, 2017. It followed a 45-point effort in a win over Brainerd on Nov. 28. Haiby finished her high school career with more than 2,000 points. As a junior, she averaged 22.1 points, 7.6 rebounds, 4.4 assists and 4.1 steals,

HAIBY'S CAREER BESTS

Category To	otal	Game						
Points	28	Missouri (11/10/19)						
Rebounds	8	Minnesota (1/4/20)						
Assists	8	Denver (12/15/18)						
Steals	5	Wisconsin (1/25/20)						
Blocks	1	10 Times, most recent						
	1	Penn State (2/13/20)						
FGA	19	Missouri (11/10/19)						
FGM	11	Missouri (11/10/19)						
FTA	11	Creighton (12/2/18)						
FTM	10	Penn State (3/2/19)						
3-PT FGA	7	Missouri (11/10/19)						
3-PT FGM	3	Four Times, most recent						
	3	Michigan (1/19/20)						

including a 44-point effort against Fargo Shanley on Jan. 17, 2017. She was a first-team Minnesota Class 4A pick for Coach Jed Carlson.

Haiby played her club basketball alongside Husker teammate Kayla Mershon for North Tartan and Coach Gerard Coury. Haiby was a part of five consecutive Minnesota State AAU championships with North Tartan.

Haiby was a starting outfielder and pitcher on Moorhead High School's baseball team in the spring of 2017. She was the first pitcher to ever throw a pitch in U.S. Bank Stadium in Minneapolis, taking the mound for the Spuds against the Sartell Sabres at the home of the Minnesota Vikings and Super Bowl LII in the Twin Cities. She also became the first female in history to pitch a scoreless inning in a Minnesota High School boys baseball game in spring 2017.

PERSONAL

The daughter of Jay Haiby and Janet Haiby, Samantha Rae Brianna Haiby was born Sept. 25, 1999 in St. Louis, Mo. She has an older brother, Andrew. She has not declared a major, but she earned a spot on the Nebraska Scholar-Athlete Honor Roll in the fall of 2018. She was a member of the 2019 Tom Osborne Citizenship Team.

2019-20 GAME-BY-GAME STATISTICS

2019-20 GAME-BY-GAME STATISTICS																				
				Tota	ıl	3-Pts.						ound								
Opponent	G-GS		Min	FG-FGA		3FG-FGA		FT-FTA			De	<u>F Tot</u>	Ävg	.PF-FC) A	TO	Blk	Stl		Avg.
Alabama A&M	1-1	11/6	24	3-7	.429	0-1	.000	2-2	1.000	0	0	0	0.0	1-0	3	0	1	0	8	8.0
at Missouri	2-2	11/10	35	11-19	.579	3-7	.429	3-4	.750	0	2	2	1.0	4-0	1	2	0	1	28	18.0
Morgan State	3-3	11/14	19	2-5	.400	1-3	.333	3-4	.750	2	1	3	1.7	2-0	2	2	0	1	8	14.7
SIUE	4-4	11/17	25	3-7	.429	1-2	.500	1-2	.500	1	1	2	1.8	0-0	2	1	1	0	8	13.0
Southern	5-5	11/20	27	3-9	.333	1-4	.250	3-4	.750	0	2	2	1.8	2-0	4	0	0	2	10	12.4
Creighton	6-6	11/24	29	6-10	.600	1-3	.333	4-5	.800	1	6	7	2.7	3-0	4	1	0	1	17	13.2
vs. USC	7-7	11/29	18	0-2	.000	0-0	.000	0-0	.000	0	1	1	2.4	0-0	4	4	0	1	0	11.3
vs. Sacred Heart	8-8	11/30	25	1-4	.250	0-1	.000	2-2	1.000		2	2	2.4	0-0	0	2	0	1	4	10.4
Duke	9-9	12/4	20	2-5	.400	1-3	.333	0-1	.000	3	3	6	2.8	1-0	5	4	0	0	5	9.8
Oral Roberts	10-10		25	8-14	.571	1-4	.250	3-3	1.000	2	3	5	3.0	2-0	1	3	0	4	20	10.8
Manhattan			23	4-7	.571	1-3	.333	1-2	.500	1	1	2	2.9	1-0	6	5	1	2	10	10.7
lowa*		12/28	19	2-7	.286	0-1	.000	6-6	1.000		1	2	2.8	2-0	1	5	0	2	10	10.7
at Michigan State*	13-13		29	6-10	.600	1-1	1.000	6-8	.750	0	4	4	2.9	2-0	3	4	0	3	19	11.3
Minnesota*	14-14		28	6-11	.545	3-5	.600	2-3	.667	1	7	8	3.3	3-0	3	2	0	2	17	11.7
Wisconsin*	15-15		25	4-7	.571	1-3	.333	2-2	1.000	1	2	3	3.3	2-0	7	2	1	3	11	11.7
at Rutgers*	16-16		25	3-8	.375	1-1	1.000		.000	2	4	6	3.4	1-0	2	3	1	0	7	11.4
at Maryland*	17-17		32	2-8	.250	1-2	.500	0-2	.000	2	3	5	3.5	2-0	7	4	0	1	5	11.0
Michigan*	18-18		31	5-9	.556	3-4	.750	5-6	.833	1	2	3	3.5	0-0	4	2	0	1	18	11.4
Purdue*	19-19		25	4-16	.250	2-6	.333	0-0	.000	3	3	6	3.6	2-0	5	3	1	3	10	11.3
at Wisconsin*	20-20		31	3-8	.375	0-2	.000	5-6	.833	0	6	6	3.8	2-0	3	1	0	5	11	11.3
at Minnesota*	21-21		28	5-14	.357	0-4	.000	0-1	.000	0	3	3	3.7	2-0	2	6	0	2	10	11.2
Ohio State*	22-22		28	2-10	.200	1-2	.500	2-2	1.000		6	6	3.8	1-0	7	0	0	1	7	11.0
at lowa*	23-23		32	1-10	.100	1-5	.200	2-2	1.000	0	4	4	3.8	2-0	4	1	0	1	5	10.8
Indiana*	24-24		18	2-6	.333	1-3	.333	0-0	.000	1	6	7	4.0	0-0	2	4	0	0	5	10.5
Penn State*	25-25	2/13	20	3-4	.750	1-1	1.000	3-4	.750	1	3	4	4.0	3-0	4	0	1	0	10	10.5
Totals	25-25		640	91-217	.419	26-71	.366	55-71	.775	23	76	99	4.0	40-0	86	61	7	37	263	10.5

SAM HAIBY career statistics

Year	G-GS	Min	FG-FGA	Pct.	3P-3PA	Pct.	FT-FTA	Pct.	Off-Def I	RebAvg.	PF-D	Α	TO	Blk	ST	Pts-Avg.
2018-19	30-0	630	105-241	.436	15-48	.313	76-106	.717	35-55	90-3.0	46-0	78	49	3	25	301-10.0
2019-20	25-25	640	91-217	.419	26-71	.366	55-71	.775	23-76	99-4.0	40-0	86	61	7	37	263-10.5
Career	55-25	1,270	196-458	.428	41-119	.345	131-177	.740	58-131	189-3.4	86-0	164	110	10	62	564-10.3



- Nebraska Defensive MVP (2017, 2019)
- Nebraska Scholar-Athlete Honor Roll (Fall 2017)
- Tom Osborne Citizenship Team (2017, 2018, 2019)
- No. 143 Player in the Nation (Blue Star, 2015)
- No. 25 Guard in the Nation (ESPN, 2015)
- Colorado Class 5A (Second Team, 2016)

SENIOR (2019-20)

Nicea Eliely (pronounced ny-SEE-ah EE-lylee) has proven herself as one of the Big Ten's best defenders throughout her career.

The 6-1 senior from Colorado Springs, ranked among the top five players in the Big Ten in steals (1.8 spg), and her solid all-around game could place her in elite company in Husker history by the end of the season.

She is the 12th Husker in history to achieve the combined career milestones of 900 points (916), 400 rebounds (440) and 200 assists (246).

Eliely is averaging 8.7 points, 4.1 rebounds, 2.4 assists and 1.1 steals per game.

Eliely produced a career-high-tying 19 points at No. 20 Maryland (Jan. 16). She followed with 11 points, all in the second half, in Nebraska's comeback win over Michigan (Jan. 19). She added 15 points and five boards against Purdue (Jan. 22). Eliely produced her first career double-double with 12 points and a career-high 15 rebounds in a win over Morgan State (Nov. 14). She added her second double-double with 13 points, 10 boards, three assists, two blocks and four steals in a win over SIUE (Nov. 17).

Eliely scored 14 points on 5-of-6 shooting at Michigan State (Dec. 31). She had 12 points in a win over USC (Nov. 29), and 10 in a win at Missouri (Nov. 10). Eliely had a career-high seven assists to go with six points, three steals and two blocks in a win over ORU (Dec. 14). She opened Big Ten play with 12 points and five assists in a win over lowa (Dec. 28).

JUNIOR (2018-19)

Eliely was one of Nebraska's top perimeter defenders as a junior, ranking among the top five

NICEA ELIELY

6-1 Senior Guard/Forward Colorado Springs, Colorado (Rampart)

players in the Big Ten with 1.8 steals per game. Eliely, who joined Kate Cain as the only Huskers to start all 30 games in 2018-19, finished with 54 steals, the highest total by a Husker since All-American Lindsey Moore nabbed 60 (2012-13).

Eliely averaged 7.9 points while shooting career bests of 47.8 percent from the field and 80.7 percent from the free throw line. She added 3.8 rebounds and 2.1 assists per game.

She scored in double figures nine times, including a season-high 18 points at No. 7 Maryland (Feb. 14). She followed with 10 points and four steals in a win over No. 24 Michigan State (Feb. 17).

Eliely opened Big Ten play with 14 points in back-to-back wins over Michigan (Dec. 28) and at Ohio State (Dec. 31). She fueled fourthquarter comebacks in both games combining for 24 points in the final periods.

She added five of her career-high six steals in the fourth quarter in NU's comeback win over No. 23 Minnesota (Jan. 20), helping the Huskers hold the Gophers without a field goal for the final six minutes.

Eliely also had 14 points in a win over Denver (Dec. 15). She had 12 points, five rebounds and five steals at Wisconsin (Jan. 27). She added 12 points at Purdue (Jan. 31).

scored 10 against Drake (Nov. 7) and at No. 24 Miami (Nov. 23). She had a season-high eight rebounds to go along with nine points at Creighton (Dec. 2). She matched the eight rebounds in a win over Kansas (Dec. 5), when she set a career high with four blocks.

SOPHOMORE (2017-18)

Eliely started NU's final 26 games after missing the first three contests of 2017-18 while recovering from an ankle injury that kept her off the court and out of practice for the month of October and the first part of November.

In 29 games, Eliely averaged 8.2 points, 4.0

ELIELY'S CAREER BESTS

Category To	otal	Game
Points	19	Maryland (1/16/20)
	19	California (12/4/16)
Rebounds	15	Morgan State (11/14/19)
Assists	7	Oral Roberts (12/14/19)
Steals	6	Minnesota (1/20/19)
Blocks	4	Kansas (12/5/18)
FGA	13	California (12/4/16)
FGM	8	California (12/4/16)
FTA	8	Three Times, most recent
	8	Michigan (12/28/18)
FTM	7	Michigan (12/28/18)
3-PT FGA	8	Illinois (3/1/17)
3-PT FGM	4	Illinois (3/1/17)

rebounds, 1.7 assists and 1.2 steals. She also had 20 blocked shots on the season.

Eliely was extremely efficient in Big Ten play, shooting 52 percent (52-100) from the field, including 42.3 percent (11-26) from three-point range. One of Nebraska's best defenders, she played a key role in helping Nebraska lead the Big Ten in both field goal percentage defense and three-point field goal percentage defense.

FRESHMAN (2016-17)

Eliely started all 29 games as a true freshman, averaging 7.7 points, 3.7 rebounds, 2.6 assists and a team-leading 1.6 steals per game.

She led the Huskers in both steals (46) and blocked shots (21).

PERSONAL

Queen Nicea Tyana Eliely was born July 12, 1998, in Colorado Springs. She is the daughter of Actual Allah and Yee Fong. Her father, Actual Allah, played basketball collegiately at Colorado State-Pueblo. Nicea is majoring in business administration at Nebraska. She earned spots on the Tom Osborne Citizenship Team in 2017, 2018 and 2019.

2019-20 G	ΔΜΕ	-RV	-GA	MFS	ΤΔΤΙ	STICS														
2017 20 0			UA.	Tota		I3-Pts.					Reb	ound	sl							
Opponent	G-GS	Date	Min	FG-FGA		3FG-FGA		FT-FTA	Pct.					. PF-F	ОΑ	TO	Blk	Stl	Pts .	Avg.
Alabama A&M	1-1	11/6	22	2-7	.286	0-1	.000	0-0	.000	1	2	3	3.0	0-0	3	3	1	1	4	4.0
at Missouri	2-2	11/10	24	3-7	.429	1-3	.333	3-4	.750	1	2	3	3.0	5-1	0	2	0	0	10	7.0
Morgan State	3-3	11/14	33	3-6	.500	0-0	.000	6-7	.857	6	9	15	7.0	0-0	1	0	3	1	12	8.7
SIUE	4-4	11/17	32	6-11	.545	0-5	.000	1-2	.500	4	6	10	7.8	2-0	3	0	2	4	13	9.8
Southern	5-5	11/20	27	2-6	.333	0-2	.000	2-2	1.000	1	2	3	6.8	2-0	2	1	0	0	6	9.0
Creighton	6-6	11/24	28	2-7	.286	0-1	.000	0-0	.000	3	2	5	6.5	5-2	4	1	1	2	4	8.2
vs. ŬŠC	7-7	11/29	28	5-12	.417	2-4	.500	0-0	.000	1	0	1	5.7	1-0	0	0	1	0	12	8.7
vs. Sacred Heart	8-8	11/30	23	4-7	.571	0-2	.000	0-1	.000	2	3	5	5.6	3-0	5	4	1	2	8	8.6
Duke	9-9	12/4	22	4-5	.800	0-1	.000	1-2	.500	0	2	2	5.2	2-0	3	6	0	1	9	8.7
Oral Roberts	10-10	12/14	32	1-7	.143	0-3	.000	4-6	.667	3	2	5	5.2	4-0	7	2	2	3	6	8.4
Manhattan	11-11	12/22	19	2-5	.400	0-2	.000	2-2	1.000	0	2	2	4.9	2-0	0	0	0	1	6	8.2
lowa*	12-12	12/28	29	6-13	.462	0-1	.000	0-0	.000	3	1	4	4.8	4-0	5	0	0	0	12	8.5
at Michigan State*	13-13	12/31	32	5-6	.833	0-1	.000	4-8	.500	1	1	2	4.6	2-0	2	2	0	1	14	8.9
Minnesota*	14-14	1/4	31	1-5	.200	1-2	.500	2-4	.500	0	4	4	4.6	1-0	3	2	1	0	5	8.6
Wisconsin*	15-15	1/9	25	2-5	.400	0-1	.000	0-0	.000	2	2	4	4.5	3-0	3	2	1	1	4	8.3
Rutgers*	16-16	1/12	31	4-9	.444	1-2	.500	0-0	.000	2	1	3	4.4	3-0	4	2	0	0	9	8.4
at Maryland*	17-17	1/16	32	6-10	.600	2-2	1.000	5-5	1.000	2	2	4	4.4	2-0	0	4	0	1	19	9.0
Michigan*	18-18	1/19	22	3-8	.375	3-5	.600	2-2	1.000	0	0	0	4.2	2-0	2	1	2	0	11	9.1
Purdue*	19-19	1/22	31	5-8	.625	2-2	1.000	3-3	1.000	1	4	5	4.2	1-0	3	1	0	2	15	9.4
at Wisconsin*	20-20	1/25	29	1-3	.333	0-2	.000	4-5	.800	2	0	2	4.1	2-0	1	1	0	1	6	9.3
at Minnesota*	21-21	1/30	30	3-4	.750	0-0	.000	1-1	1.000	1	4	5	4.1	4-0	2	3	0	1	7	9.1
Ohio State*	22-22	2/2	33	3-11	.273	2-6	.333	1-2	.500	1	2	3	4.1	0-0	3	0	1	2	9	9.1
at lowa*	23-23	2/6	13	1-4	.250	0-1	.000	0-0	.000	2	1	3	4.0	5-1	1	2	0	1	2	8.8
Indiana*	24-24	2/9	26	3-10	.300	0-2	.000	0-1	.000	1	4	5	4.1	2-0	0	1	0	2	6	8.7
Penn State*	25-25	2/13	28	3-7	.429	0-0	.000	2-2	1.000	1	4	5	4.1	0-0	4	3	1	1	8	8.7
Totals	25-25		681	80-183	.437	14-51	.275	43-59	.729	41	62	103	4.1	57-3	61	43	17	28	217	8.7

NICEA ELIELY career statistics FG-FGA Pct. FT-FTA Off-Def Reb.-Avg. PF-D Blk Year G-GS Min 3P-3PA Pct. Pct. TO Pts-Avg. 107-3.7 2016-17 29-29 81-186 .435 .364 37-59 48-59 70-3 74 70 21 223-7.7 798 24-66 .627 46 40-67 2017-18 29-26 90-192 19-50 .380 .597 42-73 115-4.0 49 239-8.2 761 .469 53-1 63 20 36 2018-19 .478 115-3.8 30-30 768 87-182 17-51 333 46-57 .807 35-80 70-0 62 66 18 54 237-7.9 25-25 681 80-183 .437 14-51 275 43-59 729 41-62 103-4.1 43 28 217-8.7 2019-20 57-3 61 17 Career 113-110 3,008 338-743 .455 74-218 .339 166-242 .686 166-274 440-3.9 250-7 246 242 76 916-8.1 164



- WBCA "So You Want To Be A Coach" Participant
- Nebraska Scholar-Athlete Honor Roll (Fall 2018; Spring 2019)
- Tom Osborne Citizenship Team (2019)
- Conference USA Player of the Week (Dec. 26, 2017)
- Conference USA Player of the Week (Jan. 16, 2017)

SENIOR (2019-20)

Kristian Hudson provides experience and depth at point guard as a graduate student in 2019-20. In her first year at Nebraska last season, Hudson appeared in seven games with one start before undergoing season-ending foot surgery in mid-December. She was granted a medical redshirt. She has scored 1,109 points in 112 career games in her college career.

Hudson opened her fifth collegiate season and second as a Husker with four points, three rebounds and an assist in 10 minutes off the bench in a win over Alabama A&M (Nov. 6).

She matched her season high with four points in a win over Sacred Heart (Nov. 30). She contributed a season-high three assists and a steal in a win over ORU (Dec. 14).

Hudson hit her first three-pointer of the season in the second quarter in NU's win over Iowa (Dec. 28). Her shot gave Nebraska a 27-25 lead and sparked a 14-5 Husker surge.

SENIOR (2018-19 - MEDICAL REDSHIRT)

Hudson joined the Nebraska women's basketball team after earning her bachelor's degree from Florida International in just three years. The psychology major not only excelled in the classroom, she also starred on the court for FIU for three seasons.

Hudson appeared in Nebraska's first seven games of 2018-19, including a start in place of an injured Hannah Whitish in a win over USC Upstate (Nov. 11). Hudson had six points, three rebounds and three assists against the Spartans, after opening her Husker career with seven points and three assists against Drake (Nov. 7).

Hudson averaged 2.4 points, 1.6 rebounds and 1.1 assists through seven games, before

KRISTIAN HUDSON career statistics

KRISTIAN HUDSON

5-5 Senior Guard Birmingham, Alabama (Clay-Chalkville/FIU)

undergoing season-ending foot surgery during Finals Week (Dec. 10-14).

JUNIOR (2017-18, FIU)

Hudson averaged 14.5 points, 4.5 rebounds and 4.7 assists as a junior for the Panthers in 2017-18. She was at her best during the final seven games of her junior season when she averaged 18.3 points, 4.3 rebounds, 6.0 assists and 1.7 steals in 37 minutes per game.

As a junior, Hudson produced 21 double-figure scoring efforts in 29 games, including nine 20-plus scoring efforts. She recorded season highs with 27-point efforts against North Dakota State (Dec. 20) and Clemson (Dec. 21).

Her performance against Clemson included a career-high-tying 10 rebounds and 10-for-10 free throw shooting. Hudson also notched a double-double with 11 points and a career-highmatching 10 assists at Howard on Dec. 2, 2017.

In her final season at FIU, Hudson shot a career-best .354 from the field, including .340 from three-point range. She also knocked down a career-high .819 at the free throw line.

SOPHOMORE (2016-17, FIU)

As a sophomore, Hudson contributed 12.1 points, 4.6 rebounds and 4.3 assists per game, while improving her field goal percentage to .341 and her three-point field goal percentage to .303. She averaged 36.9 minutes per game, including a remarkable 35-point, eight-rebound, 10-assist effort while playing the full 55 minutes in an 88-87 3OT win over UTEP on Jan. 12, 2017.

Her 35-point, 10-assist outburst against Conference USA-rival UTEP was the first of back-to-back double-doubles for Hudson, joining an 11-point, 10-rebound game that included six assists against UTSA on Jan. 14, 2017. Hudson finished with three 20-point scoring efforts as a sophomore among her 19 double-digit efforts.

HUDSON'S CAREER BESTS

Category To	otal	Game
Points	35	UTEP (1/12/17)
Rebounds	10	Clemson (12/21/17)
	10	UTSA (1/14/17)
Assists	10	Three Times, most recent
	10	Howard (12/2/17)
Steals	8	Florida Atlantic (1/7/17)
Blocks	2	UMass-Lowell (12/4/15)
FGA	26	UTSA (2/14/18)
FGM	11	UTEP (1/12/17)
FTA	13	UTEP (1/12/17)
FTM	12	UTEP (1/12/17)
3-PT FGA	9	North Texas (2/8/18)
	9	North Dakota St (12/20/17)

FRESHMAN (2015-16, FIU)

As a freshman, she started 29 straight games. She averaged 9.9 points, 3.5 rebounds and 4.0 assists in 35.1 minutes. She shot 30.5 percent, including 23.6 percent from three-point.

5 Bethune-Cookman (11/13/17)

Hudson scored in double figures 16 times, including the first 20-point game of her career with 20 points and seven rebounds in a loss at Miami (Dec. 22, 2015). She had her first of five career double-doubles with 12 points and 10 assists against Western Kentucky (Jan. 7, 2016).

PERSONAL

3-PT FGM

Kristian is the daughter of Juanita Chamblin and Carlos Hudson Sr. She has an older brother, Carlos Jr. She was a psychology major at FIU and earned her bachelor's degree in just three academic years in the summer of 2018. She is working toward her master's degree in applied science at Nebraska. She earned spots on the Nebraska Scholar-Athlete Honor Roll in both semesters of 2018-19. She was a member of the 2019 Tom Osborne Citizenship Team.

2019-20 GAME-BY-GAME STATISTICS |---3-Pts.---| 3FG-FGA Po 0-0 .0 0-0 .0 -Total---| |---Total---| FG-FGA Pct Off Def Tot Avg. PF-FO A 0 3 3 3.0 0-0 1 0 0 0 1.5 1-0 0 .000 .000 **FT-FTA Pct.** 0-0 .000 0-0 .000 Blk Stl Pts Avg. 0 0 4 4.0 0 0 0 2.0 Opponent Alabama A&M TO 1-0 2-0 11/6 11/10 .667 .000 0-0 1-2 0-0 at Missouri 0-0 2.0 0 Morgan State 3-0 4-0 0-1 0-4 .000 .500 0-1 1-5 .000 0 2 2 0 0 6 11 1.0 11/17 .200 0-0 0 Southern 5-0 0-1 Õ 0-0 Ŏ Ŏ 1.8 Creighton vs. USC Did Not Play 11/24 11/29 .000 .000 6-0 7-0 0-0 0-0 2-2 1.5 1.9 0-0 vs. Sacred Heart 1.000 1 Duke Oral Roberts 12/4 12/14 Did Not Play 8-0 9-0 .000 .000 1.000 .000 0-0 .000 0-0 1.000 0-0 0-0 0-0 0-0 0-1 0-1 0-0 0 0 1.0 0 0 1.6 1.4 12/22 12/28 Manhattan 0 10-0 lowa* at Michigan State* Did Not Play 12/31 Minnesota³ Did Not Play Wisconsin* 11-0 0-0 .000 0-0 .000 0-0 .000 0 0 0 0.9 0-0 1 0 0 0 0 1.5 at Rutgers* Did Not Play at Maryland* 12-0 .000 0-0 .000 0-0 .000. 0 0 0.8 0-0 0 0 0 0 1.3 1/16 0-1Michigan* Did Not Play Purdue³ 1/22 Did Not Play at Wisconsin* Did Not Play 13-0 .000 0-0 .000 0-0 .000. 0 0 0.8 0-0 0 0 0 0 1.2 at Minnesota³ 1/30 0-0 2/2 2/6 2/9 Did Not Play 2 0-0 Ohio State* 14-0 .000 0-0 .000 .000 0 0 0 0.7 0-0 0 0 0 0-0 1.1 at lowa* 15-0 16-0 .000 0-0 0-0 .000 0-0 0-0 Indiana* 0-0 0 0 0 0 Penn State 88 3-4 12 6-19 .316 .143 0.8 4-0

G-GS Min FG-FGA Pct. 3P-3PA Pct. FT-FTA Pct. Off-Def Reb.-Avg. PF-D Α TO Blk ST Pts-Avg. Year 31-29 1,088 62-79 109-357 .305 .236 .785 19-90 109-3.5 85-4 141 29 306-9.9 2015-16 26-110 124 4 29-29 1,069 133-4.6 2016-17 119-349 .341 23-76 .303 89-119 .748 14-119 63-1 124 133 5 48 350-12.1 2017-18 29-29 1,063 146-413 .354 51-150 .340 77-94 .819 12-118 130-4.5 64-0 135 116 2 30 420-14.5 11-1.6 2-7 .286 3-7 0 17-2.4 2018-19 7-1 101 6-26 .231 .429 3-8 8 10 3 6-0 2019-20 16-0 88 6-19 .316 <u>.143</u> 3-4 750 3-9 12-0.8 4-0 <u>16-1.0</u> 234-303 Career 112-88 3,407 386-1164 .332 103-351 51-344 .293 .772 395-3.5 222-5 399 405 11 115 1109-9.9



- Miami Thanksgiving Classic All-Tournament (2018)
- Nebraska Lifter of the Year (2019)
- Nebraska Scholar-Athlete Honor Roll Fall (2018)
- Tom Osborne Citizenship Team (2019)
- No. 55 Player in the Nation (Blue Star, 2018)
- No. 66 Player in the Nation (Prospects Nation, 2018)
- No. 68 Player in the Nation (ESPN, 2018)
- No. 9 Forward in the Nation (ESPN, 2018)
- Iowa Class 2A Player of the Year (IBCA, 2017)
- Captain of Iowa Class 2A All-Tournament Team (2017)
- First-Team Iowa Class 2A All-State
- (Coaches, 2016, 2017, 2018)
 Iowa Elite All-State Volleyball
 (All Classes, 1 of 9, 2017)

SOPHOMORE (2019-20)

Ashtyn Veerbeek (pronounced VER-beek) is making a greater impact on Nebraska's lineup as a sophomore in 2019-20. The 6-2 forward from Sioux Center, Iowa, is averaging 7.4 points, 4.7 rebounds, and 1.0 assist per game.

She has scored in double figures nine times, including a season-high 14 points on a perfect shooting night in a win over Duke (Dec. 4). She set a career best with four threes while matching her season high with 14 points at Rutgers (Jan. 12). Veerbeek had 13 points against Purdue (Jan. 22) and 11 on 3-of-5 three-point shooting in a win at Wisconsin (Jan. 25). She is coming off a 12-point effort in a win over Penn State (Feb. 13).

She opened the season by making her first career start in a win over Alabama A&M (Nov. 6). She scored NU's first points of the season on a three and finished with 10 points and six boards.

Veerbeek had 13 points and six rebounds in a win over Morgan State (Nov. 14), before putting up 10 points, six rebounds and a career-hightying two steals in a win over SIUE (Nov. 17).

She added 12 points and eight rebounds while going 2-for-2 from three-point range in a win over Southern (Nov. 20). She had a seasonhigh 10 rebounds in a win over USC (Nov. 29).

Veerbeek had nine points, five rebounds and three assists in a win at Missouri (Nov. 10). She had seven points, seven rebounds and a career-

ASHTYN VEERBEEK

6-2 Sophomore Forward Sioux Center, Iowa (Western Christian)

high four assists in a win over ORU (Dec. 14). She sprained an ankle in the second half against ORU and did not play against Manhattan (Dec. 22).

FRESHMAN (2018-19)

Veerbeek was a valuable contributor off the bench for the Huskers throughout her freshman season. She averaged 6.9 points while ranking second among the Huskers with 5.5 rebounds and 0.9 blocks per game. She came off the bench in all 30 contests.

Veerbeek scored in double figures seven times on the year, including a career-high 19 points to go along with eight rebounds in 22 minutes in a win at Illinois (Jan. 17).

She produced 14 points four times, including a double-double with 14 rebounds in a win over San Jose State (Dec. 8). She added 14 points and nine rebounds in 22 minutes in a win at Purdue (Jan. 31). She also had 14 points in a win over Denver (Dec. 15) and at Arkansas (Dec. 18).

Veerbeek had 13 points and nine rebounds in a win over Radford (Nov. 25) to earn a spot on the Miami Thanksgiving Classic All-Tournament Team. She contributed 10 points and six rebounds against No. 12 lowa (Feb. 25).

Veerbeek finished the season with a trio of double-figure rebound games including 11 boards, seven points and a career-high three blocks in a win over Kansas (Dec. 5). She also had 10 rebounds to go along with eight points in a road win at Penn State (March 2).

BEFORE NEBRASKA

Veerbeek, who was a two-time first-team lowa Class 2A all-stater in 2017 and 2018, comes to Nebraska from the same high school that produced Husker volleyball All-American and U.S. Olympian Nancy Metcalf Meendering.

Veerbeek put the finishing touches on an outstanding high school career by being named first-team all-state in both basketball and volleyball for the second straight year. On the basketball court, Veerbeek broke the Western Christian single-season scoring record for the

VEERBEEK'S CAREER BESTS

Category To	otal	Game
Points	19	Illinois (1/17/19)
Rebounds	14	San Jose State (12/8/18)
Assists	4	Oral Roberts (12/14/19)
Steals	2	Three Times, most recent
	2	Purdue (1/22/20)
Blocks	3	Three Times, most recent
	3	Northwestern (1/24/19)
FGA	13	San Jose State (12/8/18)
FGM	7	Purdue (1/31/19)
FTA	9	Illinois (1/17/19)
FTM	8	Denver (12/15/18)
3-PT FGA	7	Rutgers (1/12/20)
3-PT FGM	4	Rutgers (1/12/20)

second straight year with 619 points, after scoring 592 points as a junior.

Her point total as a senior ranked third among all players in the state of Iowa, while her 346 rebounds led the state. She added 86 blocks to rank eighth across all classes in Iowa.

Veerbeek averaged 25.8 points and 14.4 rebounds as a senior. She finished her career with 1,871 points, 1,041 rebounds, 227 blocks, 203 assists and 99 steals. After earning Class 2A all-state honors as a senior, she was named one of the 50 greatest lowa high school girls players of all time by the Des Moines Register.

PERSONAL

The daughter of Ron and Tammi Veerbeek, Ashtyn was born on Feb. 15, 2000. She has two younger brothers, Trey and Chase. She is majoring in marketing and earned a spot on the Nebraska Scholar-Athlete Honor Roll in the fall of 2018. She was also a member of the 2019 Tom Osborne Citizenship Team.

Ashtyn's mother, Tammi, is the head volleyball coach at Western Christian, a powerhouse that has advanced to 18 consecutive state semifinal appearances. Tammi has coached Western Christian to 11 state volleyball titles - matching the lowa high school state tournament record.

2019-20 GAME-BY-GAME STATISTICS

			•																	
				Tota	ll	3-Pts					Reb	ound	sl							
Opponent	G-GS	Date	Min	FG-FGA		3FG-FGA		FT-FTA	Pct.	Off	Def	Tot	Ávg	.PF-FO	Α	TO	Blk	Stl	Pts	Avg.
Alabama A&M	1-1	11/6	16	2-4	.500	1-2	.500	5-7	.714	0	6	6	6.0	2-0	1	2	0	0	10	10.0
at Missouri	2-2	11/10	29	2-4	.500	0-2	.000	5-7	.714	2	3	5	5.5	4-0	3	0	1	1	9	9.5
Morgan State	3-3	11/14	21	5-10	.500	0-1	.000	3-4	.750	2	4	6	5.7	1-0	1	2	0	1	13	10.7
SIUE	4-4	11/17	26	3-7	.429	2-4	.500	2-2	1.000	1	5	6	5.8	2-0	1	2	1	2	10	10.5
Southern	5-5	11/20	21	4-6	.667	2-2	1.000	2-3	.667	2	6	8	6.2	0-0	1	1	1	0	12	10.8
Creighton	6-6	11/24	19	4-9	.444	0-2	.000	1-1	1.000	1	5	6	6.2	2-0	1	1	0	0	9	10.5
vs. USC	7-7	11/29	20	2-4	.500	0-1	.000	1-2	.500	2	8	10	6.7	3-0	0	2	2	0	5	9.7
vs. Sacred Heart	8-8	11/30	15	1-3	.333	0-0	.000	2-2	1.000	1	4	5	6.5	2-0	2	2	0	1	4	9.0
Duke	9-9	12/4	22	5-5	1.000	3-3	1.000	1-1	1.000	1	4	5	6.3	1-0	1	2	0	0	14	9.6
Oral Roberts	10-10		21	3-8	.375	0-2	.000	1-2	.500	3	4	7	6.4	2-0	4	2	1	1	7	9.3
Manhattan		12/22		Not Play - I	njury															
lowa*	11-11		24	2-6	.333	0-0	.000	1-2	.500	1	1	2	6.0	2-0	1	1	0	1	5	8.9
at Michigan State*	12-12		21	3-9	.333	0-2	.000	0-0	.000	0	3	3	5.8	2-0	0	1	1	1	6	8.7
Minnesota*	13-13		23	2-4	.500	1-2	.500	0-0	.000	0	2	2	5.5	1-0	1	0	0	0	5	8.4
Wisconsin*	14-14		21	3-6	.500	1-3	.333	0-0	.000	0	5	5	5.4	4-0	0	3	0	0	7	8.3
at Rutgers*	15-15	1/12	33	5-8	.625	4-7	.571	0-0	.000	0	5	5	5.4	5-1	3	2	0	1	14	8.7
at Maryland*	16-16		22	3-7	.429	1-2	.500	1-2	.500	1	1	2	5.2	2-0	0	2	0	1	8	8.6
Michigan*	17-17		22	0-2	.000	0-1	.000	0-0	.000	1	2	3	5.1	0-0	3	0	0	0	0	8.1
Purdue*	18-18		23	4-9	.444	0-3	.000	5-6	.833	1	2	3	4.9	2-0	0	1	1	2	13	8.4
at Wisconsin*	19-19		21	3-6	.500	3-5	.600	2-2	1.000	1	4	5	4.9	3-0	0	0	0	0	11	8.5
at Minnesota*	20-20		19	1-3	.333	0-0	.000	0-0	.000	1	2	3	4.9	1-0	0	2	1	0	2	8.2
Ohio State*	21-21		18	0-5	.000	0-1	.000	2-2	1.000	1	4	5	4.9	3-0	0	3	0	0	2	7.9
at lowa*	22-22		17	0-5	.000	0-3	.000	0-0	.000	2	2	4	4.8	3-0	0	0	0	1	0	7.5
Indiana*	23-23		13	0-2	.000	0-1	.000	0-0	.000	0	3	3	4.7	3-0	2	0	0	0	0	7.2
Penn State*	24-24	2/13	21	4-8	.500	1-4	.250	3-4	.750	2	2	4	4.7	0-0	0	1	1	2	12	7.4
Totals	24-24		507	61-140	.436	19-53	.358	37-49	.755	26	87	113	4.7	50-1	25	32	10	15	178	7.4

ASHTYN VEERBEEK career statistics

Year	G-GS	Min	FG-FGA	Pct.	3P-3PA	Pct.	FT-FTA	Pct.	Off-Def I	RebAvg.	PF-D	Α	TO	Blk	ST	Pts-Avg.
2018-19	30-0	501	74-180	.411	11-39	.282	47-60	.783	41-123	164-5.5	86-3	18	42	27	9	206-6.9
2019-20	24-24	507	61-140	.436	19-53	.358	37-49	.755	26-87	113-4.7	50-1	25	32	10	15	178-7.4
Career	54-24	1,008	135-320	.422	30-92	.326	84-109	.771	67-210	277-5.1	136-4	43	74	37	24	384-7.1



- Big Ten Distinguished Scholar (2018, 2019)
- Academic All-Big Ten (2018, 2019)
- Nebraska Scholar-Athlete Honor Roll (Fall 2016, 2017; Spring 2017, 2018, 2019)
- Sam Foltz Hero 27 Leadership Award (2019)
- Tom Osborne Citizenship Team (2017, 2018, 2019)
- No. 51 Wing in the Nation (ESPN, 2015)
- Kansas Player of the Year (USA Today HS Sports, 2016)
- Kansas Class 4A Player of the Year (2016)
 First-Team Kansas Class 4A All-State (KBCA, 2016)
- Ark Valley-Chisholm Trail League MVP (2016)

SENIOR (2019-20)

A strong, hard-working post player who has given Nebraska consistent depth throughout her career, Grace Mitchell is providing leadership on and off the court as a senior.

The 6-2 forward from Wellington, Kan., has played in 102 career games and is a two-time Big Ten Distinguished Scholar. The two-time academic All-Big Ten choice also earned a prestigious Sam Foltz Hero 27 Leadership Award as one of Nebraska's most committed studentathletes to community involvement.

Mitchell produced season highs of nine points, five rebounds, one assist and one steal in a win over Southern (Nov. 20). She also knocked down a career-high two threes against the Jaguars.

Mitchell added five points, including a threepointer in a win over Morgan State (Nov. 14). She added five points and four rebounds while matching her season high with 14 minutes in a win over Manhattan (Dec. 22). She contributed four points and three rebounds in 10 minutes in a win at Missouri (Nov. 10). Mitchell started the overtime and scored NU's first points of the extra period in a 90-85 win in Columbia.

She opened the season by playing 14 minutes off the bench in Nebraska's win over Alabama A&M (Nov. 6). She started NU's exhibition win over Rogers State (Nov. 2).

Mitchell did not play in Nebraska's win over ORU (Dec. 14) because of a shoulder injury.

GRACE MITCHELL

6-2 Senior Forward Wellington, Kansas (Wellington)

JUNIOR (2018-19)

Mitchell appeared in 26 games as a junior in 2018-19, while continuing to give Nebraska an explosive, powerful athlete in the paint.

Mitchell had a strong effort off the bench against USC Upstate when she scored six points and grabbed a career-high-matching six

She averaged 1.0 points and 1.0 boards per contest. She missed Nebraska's first two Big Ten games against Michigan and at Ohio State with a nagging foot injury, but returned off the bench at No. 19 lowa.

SOPHOMORE (2017-18)

Mitchell was a regular contributor off the bench for the Huskers in 2017-18. The 6-2 forward appeared in 29 games with two starts while averaging 2.0 points and 1.7 rebounds.

Mitchell produced the best effort of her career with 10 points in a win over UMKC (Nov. 14). She added nine points and five rebounds in 16 minutes off the bench in a win at San Jose State (Dec. 17).

She had four points and a career-high six rebounds to help the Huskers notch a win over Arkansas (Nov. 16). She added the first start of her career in place of an injured Maddie Simon against Creighton (Nov. 19). Mitchell managed seven points and five rebounds in 20 minutes against the Jays.

Mitchell made her second start in place of Simon in a win over Coastal Carolina (Nov. 24).

She continued to contribute in Big Ten play with four points in a win at Illinois (Jan. 10), four more against No. 23 Michigan (Jan. 13) and four points in just five minutes in a win over Purdue (Jan. 24). Mitchell's four points against the Boilermakers came on back-to-back baskets to close the first quarter to give Nebraska a 12-11 lead at the end of the period.

Mitchell had four points and four rebounds in a win over Arkansas Pine Bluff (Dec. 2).

MITCHELL'S CAREER BESTS

Category 7	otal	Game
Points	10	UMKC (11/14/17)
Rebounds	6	USC Upstate (11/11/18)
	6	Arkansas (11/16/17)
Assists	2	Michigan State (1/7/17)
Steals	2	Three Times, most recent
	2	Kansas (12/5/18)
Blocks	1	Nine Times, most recent
	1	lowa (2/6/20)
FGA	10	San Jose State (12/17/17)
FGM	4	UMKC (11/14/17)
FTA	5	San Jose State (12/17/17)
FTM	3	San Jose State (12/17/17)
3-PT FGA	3	Southern (11/20/19)
3-PT FGM	2	Southern (11/20/19)

She closed her season by pulling down one rebound in six minutes of action off the bench against Arizona State (March 17) in the 2018 NCAA Tournament in Austin, Texas.

FRESHMAN (2016-17)

Mitchell averaged 1.8 points and 1.7 rebounds in 10.7 minutes per game. Mitchell hit 41.2 percent (21-51) of her shots from the field, including 40 percent (4-10) of her threes. She also knocked down 5-of-8 free throws.

PERSONAL

The daughter of Jud Mitchell and Cathy Mitchell, Grace was born April 2, 1998, in Wichita, Kan. Grace has two older sisters, Sarah Jeanne (27), and Elizabeth (24). Grace is a nutrition and health sciences major.

She is a two-time Big Ten Distinguished Scholar and academic All-Big Ten selection (2018, 2019). She is also a six-time Nebraska Scholar-Athlete Honor Roll choice. A 2019 Sam Foltz Hero 27 Leadership Award winner, she is a three-time member of the Tom Osborne Citizenship Team.

2019-20 GAME-BY-GAME STATISTICS

2019-20 G	2019-20 GAIVIE-DI -GAIVIE STATISTICS																			
				Tota		3-Pts				ŀ	-Reb	ound	s							
Opponent	G-GS	Date	Min	FG-FGA	Pct.	3FG-FGA	Pct.	FT-FTA	Pct.	Off	De	f Tot	Ávg	. PF-FC) A	TO	Blk	St	Pts	Avg.
Alabama A&M	1-0	11/6	14	0-2	.000	0-1	.000	0-0	.000	1	0	1	1.0	0-0	0	0	0	0	0	0.0
at Missouri	2-0	11/10	10	2-3	.667	0-1	.000	0-1	.000	0	3	3	2.0	1-0	0	0	0	0	4	2.0
Morgan State	3-0	11/14	10	2-3	.667	1-1	1.000	0-2	.000	0	0	0	1.3	0-0	0	0	0	0	5	3.0
SIUE	4-0	11/17	8	0-2	.000	0-0	.000	0-0	.000	0	1	1	1.3	1-0	0	0	0	0	0	2.3
Southern	5-0	11/20	14	3-5	.600	2-3	.667	1-4	.250	4	1	5	2.0	2-0	1	1	0	1	9	3.6
Creighton	6-0	11/24	8	0-3	.000	0-1	.000	0-0	.000	0	1	1	1.8	1-0	0	0	0	1	0	3.0
vs. USC	7-0	11/29	11	0-3	.000	0-2	.000	0-0	.000	0	1	1	1.7	1-0	1	0	0	1	0	2.6
vs. Sacred Heart	8-0	11/30	12	0-0	.000	0-0	.000	2-2	1.000	0	1	1	1.6	2-0	0	0	0	1	2	2.5
Duke	9-0	12/4	3	0-1	.000	0-0	.000	0-0	.000	0	0	0	1.4	2-0	0	1	0	0	0	2.2
Oral Roberts		12/14	Did N	Not Play - I	niurv															
Manhattan	10-0	12/22	14	2-4	.500	1-1	1.000	0-0	.000	1	3	4	1.7	1-0	0	2	0	0	5	2.5
lowa*	11-0	12/28	4	0-0	.000	0-0	.000	0-0	.000	0	1	1	1.6	1-0	0	0	1	0	0	2.3
at Michigan State*	12-0	12/31	4	0-0	.000	0-0	.000	0-0	.000	0	0	0	1.5	0-0	0	0	0	0	Ó	2.1
Minnesota*		1/4	Did N	Not Play																
Wisconsin*	13-0	1/9	5	0-0	.000	0-0	.000	0-0	.000	0	0	0	1.4	0-0	0	0	0	0	0	1.9
at Rutgers*		1/12	Did N	Not Play																
Michigan*	14-0	1/19	2	0-0	.000	0-0	.000	0-0	.000	1	0	1	1.4	0-0	0	1	0	0	0	1.8
Purdue*		1/22	Did N	Not Play																
at Wisconsin*	15-0	1/25	5	0-0	.000	0-0	.000	0-0	.000	0	0	0	1.3	1-0	0	0	0	0	0	1.7
at Minnesota*		1/30	Ddd	Not Play						-	-	-			-	-	-	-	-	
Ohio State*		2/2		Not Play - I	niurv															
at lowa*	16-0	2/6	7	0-0	.000	0-0	.000	0-0	.000	0	1	1	1.3	1-0	0	0	1	0	0	1.6
Indiana*	17-0	2/9	4	0-1	.000	0-0	.000	0-0	.000	Õ	Ò	Ó	1.2	0-0	Õ	Õ	Ó	Õ	Õ	1.5
Penn State*	18-0	2/13	2	0-0	.000	0-0	.000	0-0	.000	Õ	Õ	Ŏ	1.1	0-0	Ŏ	ī	Ŏ	Õ	Ŏ	1.4
Totals	18-0		136	9-27	.333	4-10	.400	3-9	.333	7	13	20	1.1	14-0	2	6	2	4	25	1.4

GRACE MITCHELL career statistics

Year	G-GS	Min	FG-FGA	Pct.	3P-3PA	Pct.	FT-FTA	Pct.	Off-Def I	RebAvg.	PF-D	Α	TO	Blk	ST	Pts-Avg.
2016-17	29-0	311	21-51	.412	4-10	.400	5-8	.625	22-28	50-1.7	33-0	7	23	2	7	51-1.8
2017-18	29-2	247	25-65	.385	1-10	.100	7-18	.389	28-22	50-1.7	25-1	7	18	2	7	58-2.0
2018-19	26-0	151	10-24	.417	0-3	.000	5-14	.357	11-15	26-1.0	26-0	3	9	3	5	25-1.0
2019-20	18-0	136	9-27	.333	4-10	.400	3-9	.333	7-13	20-1.1	14-0	2	6	2	4	25-1.4
Career	102-2	845	65-167	.389	9-33	.273	20-49	.408	68-78	146-1.4	98-1	19	56	9	23	159-1.6



- Lisa Leslie Award Candidate (2018-19, 2019-20)
- Big Ten All-Defensive Team (2018)
- Big Ten All-Freshman Team (2018)
- Big Ten Weekly Honor Roll (Jan. 6, 2020)
- Four-Time Big Ten Freshman of the Week (Nov. 13, Dec. 4, Dec. 11, Dec. 26, 2017)

 Nebraska Career Block Record (265, present)
- Nebraska Season Block Record (100, 2018)
- Nebraska Junior Block Record (86, 2020)
- Nebraska Sophomore Block Record (79, 2019)
- Nebraska Game Block Record (11 vs. FAU, Dec. 19, 2017)
 First Points-Rebounds-Blocks Triple-Double in School History - vs. FAU, Dec. 19, 2017
- (22 points, 14 rebounds, 11 blocks) • Big Ten Distinguished Scholar (2019)
- Academic All-Big Ten (2019)
- Nebraska Scholar-Athlete Honor Roll (Fall 2017, 2018; Spring 2018, 2019)
- Tom Osborne Citizenship Team (2018, 2019)
- No. 82 Player in the Nation (ESPN, 2016)
- No. 10 Post in the Nation (ESPN, 2016)

JUNIOR (2019-20)

The greatest shot-blocker in Nebraska history, Kate Cain owns a school record 265 career blocks. The 6-5 center from Middletown, N.Y., ranks among NCAA leaders with 3.4 blocks per game, while adding 9.3 points and a teambest 7.4 rebounds in 2019-20.

She owns four double-doubles this season, including season highs of 19 points and 15 rebounds to go with six blocks in a win over No. 24 Minnesota (Jan. 4). It followed 10 points and 14 rebounds at Michigan State (Dec. 31), after she opened Big Ten play with 16 points and 12 rebounds in the win over lowa (Dec. 28). She added 14 points, 13 rebounds and eight blocks against Ohio State (Feb. 2). She owns 11 career double-doubles.

Cain had 15 points, eight rebounds and four blocks against ORU (Dec. 14), and added 13 points and eight boards vs. Manhattan (Dec. 22).

Cain had 18 points, seven rebounds and three blocks vs. Creighton (Nov. 24). She added 13 points, six boards and four blocks in a win over Morgan State (Nov. 14). In NU's win over Duke (Dec. 4), she had 12 points, five rebounds, five blocks and two steals.

KATE CAIN

6-5 Junior Center Middletown, New York (Pine Bush)

She opened the South Point Shootout with 10 points, five rebounds and her 200th career block in a win over USC (Nov. 29). She had eight blocks along with 10 points and seven boards in NU's win over Alabama A&M (Nov. 6).

SOPHOMORE (2018-19)

Cain set the Husker sophomore record with 79 blocks, while ranking second in the Big Ten and 13th nationally with 2.6 blocks per game.

Cain, who joined Nicea Eliely as the only Huskers to start all 30 games, averaged 7.5 points, 5.9 rebounds and 1.2 assists in 23 minutes per game. Over the final eight games, Cain averaged 8.6 points while hitting 61 percent (30-49) of her shots from the field and 71.4 percent (10-14) of her free throws.

She had 16 points and a season-high 17 rebounds in a win over San Jose State (Dec. 8). She added 16 points against USC Upstate (Nov. 11) and notched a double-double with 10 points, 10 boards and four blocks at Washington State (Nov. 16). She had a season-high seven blocks in a win over No. 24 Michigan State (Feb. 17).

FRESHMAN (2017-18)

Cain earned spots on the Big Ten All-Defensive and Big Ten All-Freshman teams by averaging 9.9 points and team bests of 7.0 rebounds and 3.1 blocks in 2017-18. She led the Big Ten and ranked among the top eight players nationally with a school-record 100 blocks on the season to help the Huskers lead the Big Ten in both field goal percentage defense and three-point field goal percentage defense.

She started NU's last 31 games while playing in all 32 contests in 2017-18. The four-time Big Ten Freshman of the Week produced 22 points, 14 rebounds and a school-record 11 blocks for the first points-rebounds-blocks triple-double in Husker history against Florida Atlantic (Dec. 19).

Cain had six games with five or more blocks. She had five double-doubles, including 14 points and 20 rebounds in a win over Penn State

CAIN'S CAREER BESTS

Category To	otal	Game
Points	22	Florida Atlantic (12/19/17)
Rebounds	20	Penn State (2/22/18)
Assists	3	Seven Times, most recent
	3	Morgan State (11/14/19)
Steals	2	10 Times, most recent
	2	lowa (2/6/20)
Blocks	11	Florida Atlantic (12/19/17)
FGA	16	Florida Atlantic (12/19/17)
FGM	10	Florida Atlantic (12/19/17)
FTA	8	Maryland (2/14/19)
FTM	5	Morgan State (11/14/19)
	5	Maryland (2/14/19)
3-PT FGA	1	Sacred Heart (11/30/19)
3-PT FGM	0	None

(Feb. 22). Her 20 rebounds tied for sixth-best in Husker history, helping NU post a plus-29 rebound margin against Penn State - the largest against a conference foe in Husker history.

Cain had double-doubles against Drake (19 pts., 14 reb.), Arkansas Pine-Bluff (16 pts., 11 reb.) and Arkansas (12 pts., 10 reb.).

PERSONAL

The daughter of Tim and Alison Cain, Katherine (Kate) was born May 18, 1999. Kate's father graduated as the all-time leading scorer (1,872 points) at Manhattan College. He was a two-time honorable-mention All-American by The Sporting News. Kate's mother, Alison (Martinsky), had 1,071 points, 734 rebounds and 268 blocks at Fairfield.

Kate's older brother, John, is a 6-10 lefthanded pitcher in the LA Angels organization. He signed a free agent contract in June of 2019 and played with the Burlington Bees and AZL Angels during the summer.

Kate also has a younger brother, Chris.

Kate, a management major, was a Big Ten Distinguished Scholar and an academic All-Big Ten selection in 2019.

2019-20 G	ΔΜΕ	-BY	-GA	ME ST	ΓΔΤΙ:	STICS														
			•	Tota		3-Pts.				I	Reh	ound	el							
Opponent	G-GS	Date	Min	FG-FGA		3FG-FGA	Pct.	FT-FTA	Pct.					. PF-FC	Α (TO	Blk	Stl	Pts	Avg.
Alabama A&M	1-1	11/6	21	4-6	.667	0-0	.000	2-2	1.000	2	5	7	7.0	1-0	0	0	8	0	10	10.0
at Missouri	2-2	11/10	22	1-8	.125	0-0	.000	0-0	.000	1	5	6	6.5	1-0	1	2	2	0	2	6.0
Morgan State	3-3	11/14	22	4-6	.667	0-0	.000	5-6	.833	2	3	5	6.0	2-0	3	4	4	1	13	8.3
SIUĔ	4-4	11/17	23	3-6	.500	0-0	.000	0-0	.000	3	2	5	5.8	3-0	1	3	1	0	6	7.8
Southern	5-5	11/20	17	2-3	.667	0-0	.000	0-0	.000	1	4	5	5.6	1-0	0	0	2	1	4	7.0
Creighton	6-6	11/24	28	9-15	.600	0-0	.000	0-4	.000	1	6	7	5.8	3-0	0	2	3	0	18	8.8
vs. USC	7-7	11/29	28	5-9	.556	0-0	.000	0-0	.000	1	4	5	5.7	2-0	1	0	1	1	10	9.0
vs. Sacred Heart	8-8	11/30	27	4-7	.571	0-1	.000	0-0	.000	3	4	7	5.9	1-0	2	1	2	1	8	8.9
Duke	9-9	12/4	29	6-11	.545	0-0	.000	0-0	.000	3	2	5	5.8	3-0	0	3	5	2	12	9.2
Oral Roberts	10-10	12/14	30	7-9	.778	0-0	.000	1-1	1.000	ĭ	7	8	6.0	2-0	Ĭ.	2	4	0	15	9.8
Manhattan	11-11	12/22	23	6-11	.545	0-0	.000	1-2	.500	1	7	8	6.2	1-0	0	0	1	0	13	10.1
lowa*	12-12	12/28	31	6-11	.545	0-0	.000	4-6	.667	3	9	12	6.7	4-0	1	2	1	2	16	10.6
at Michigan State*	13-13	12/31	34	5-7	.714	0-0	.000	0-0	.000	3	11	14	7.2	3-0	0	0	4	0	10	10.5
Minnesota*	14-14	1/4	34	9-13	.692	0-0	.000	1-2	.500	4	11	15	7.8	1-0	1	0	6	0	19	11.1
Wisconsin*	15-15	1/9	20	3-7	.429	0-0	.000	0-0	.000	0	7	7	7.7	4-0	0	0	2	0	6	10.8
at Rutgers*	16-16	1/12	26	0-5	.000	0-0	.000	0-0	.000	0	7	7	7.7	1-0	0	3	1	0	0	10.1
at Maryland*	17-17	1/16	32	0-1	.000	0-0	.000	0-0	.000	1	7	8	7.7	3-0	3	1	0	0	0	9.5
Michigan*	18-18	1/19	30	3-6	.500	0-0	.000	2-2	1.000	0	6	6	7.6	4-0	0	0	3	0	8	9.4
Purdue*	19-19	1/22	23	2-5	.400	0-0	.000	0-0	.000	0	2	2	7.3	3-0	0	1	3	0	4	9.2
at Wisconsin*	20-20	1/25	34	4-11	.364	0-0	.000	3-3	1.000	4	5	9	7.4	3-0	1	1	3	2	11	9.3
at Minnesota*	21-21	1/30	32	1-5	.200	0-0	.000	2-2	1.000	2	4	6	7.3	2-0	0	3	6	1	4	9.0
Ohio State*	22-22	2/2	35	6-8	.750	0-0	.000	2-2	1.000	2	11	13	7.6	3-0	0	6	8	0	14	9.2
at lowa*	23-23	2/6	25	5-10	.500	0-0	.000	2-2	1.000	1	6	7	7.6	3-0	0	0	5	2	12	9.3
Indiana*	24-24	2/9	25	6-10	.600	0-0	.000	0-2	.000	0	4	4	7.4	2-0	0	3	5	0	12	9.5
Penn State*	25-25	2/13	29	3-8	.375	0-0	.000	0-0	.000	0	8	8	7.4	4-0	2	2	6	1	6	9.3
Totals	25-25		682	104-198	.525	0-1	.000	25-36	.694	39	147	186	7.4	60-0	17	39	86	14	233	9.3

KATE CAIN career statistics G-GS FG-FGA Pct. Off-Def Reb.-Avg. PF-D Blk Min 3P-3PA Pct. FT-FTA Pct. TO ST Pts-Avg. Year Α 2017-18 32-31 831 146-258 .566 0-0 .000 24-56 .429 58-165 223-7.0 95-3 33 40 100 19 316-9.9 2018-19 30-30 687 105-200 .525 0-0 .000 16-27 .593 43-135 178-5.9 82-3 35 40 79 15 226-7.5 25-25 682 104-198 .525 .000 .694 39-147 186-7.4 60-0 39 86 <u>233-9.3</u> 2019-20 0 - 1<u> 25-36</u> 17 14 87-86 2,198 355-656 .541 0-1 .000 65-119 .546 140-447 587-6.7 237-6 85 119 265 48 775-8.9 Career



- Big Ten Weekly Honor Roll (Dec. 23, 2019)
- Big Ten Weekly Honor Roll (Feb. 11, 2019)
- Big Ten Freshman of the Week (Jan. 7, 2019)
- Nebraska Scholar-Athlete Honor Roll (Fall 2018)
- Tom Osborne Citizenship Team (2019)
- No. 21 Forward in the Nation (ESPN, 2017)
- IBCA Supreme 15 Underclass All-State (2017)
- Indiana Class 4A All-State (2nd Team, 2016)

SOPHOMORE (2019-20)

Leigha Brown (pronounced LEE-uh) is the most productive Sixth Player in the Big Ten, averaging 13.8 points, 3.6 rebounds and 2.0 assists off the bench as a sophomore.

The 6-1 wing from Auburn, Ind., has been Nebraska's most consistent offensive threat in 2019-20. She has produced double figures 19 times, including five 20-point games.

Brown erupted for a season-high 25 points and tied a career high with four threes in a win over Manhattan (Dec. 22). She pitched in five rebounds and four assists against the Jaspers.

She had 24 points and five rebounds in a 90-85 OT win at Missouri (Nov. 10). She scored 18 after halftime, including four in OT to help NU seal their first road win over an SEC school since the 2013 NCAA Tournament.

Brown led NU with 20 points, including eight in the fourth quarter, to help rally the Huskers from a 10-point deficit to a road win at Wisconsin (Jan. 25). She added 20 points at Iowa (Feb. 6), and 20 more in a win over Penn State (Feb. 13). Brown had 19 at No. 20 Maryland (Jan. 16). She had 16 points and a career-high-tying five assists in a win over Morgan State (Nov. 14). She had 16 more in a win over Southern (Nov. 20) before getting 16 in a win over USC (Nov. 29).

Brown had 15 points in wins over Wisconsin (Jan. 9) and ORU (Dec. 14), and 15 more at Minnesota (Jan. 30).

FRESHMAN (2018-19)

Brown worked her way into Nebraska's lineup for the final six games of her freshman season.

An explosive scorer, Brown put up Nebraska's top scoring night of the year with 30 points in 25 minutes off the bench in a win over Purdue (Feb. 10) to earn a spot on the Big Ten Weekly

LEIGHA BROWN

6-1 Sophomore Guard/Forward Auburn, Indiana (DeKalb)

Honor Roll. She started NU's next six games, with the first starts coming in place of an ill Taylor Kissinger against No. 7 Maryland (Feb. 14) and No. 24 Michigan State (Feb. 17).

For the season, Brown averaged 9.6 points, 2.6 rebounds and 1.5 assists, including 10.2 points, 3.0 rebounds and 1.6 assists in Big Ten play. She had 11 double-digit scoring efforts, including eight in Big Ten play.

In her 30-point performance against Purdue, she scored 22 in the second half. She set career highs with four threes and 10 free throws made while tying a career high with two steals. She tied a career best with four threes in a win over No. 24 Michigan State. She finished with 14 points.

Brown added 20 points while matching a career best with two steals at No. 19 lowa (Jan. 3). She was named the Big Ten Freshman of the Week (Jan. 7), for her performance against lowa and a 19-point effort to go along with four rebounds, three assists and a steal in a Big Ten road win at Ohio State (Dec. 31).

Brown opened Big Ten play with 11 points and five rebounds in a win over Michigan (Dec. 28). She had 18 points and a career-high six rebounds against Rutgers (Jan. 13), before adding 10 points in a win at Illinois (Jan. 17).

In her first six Big Ten games, Brown averaged 13.7 points and 3.5 rebounds in 20.2 minutes. She had 18 points on 8-of-11 shooting in a win over San Jose State (Dec. 8). She added 17 points and career highs of five assists and two steals in a win over Denver (Dec. 15). She scored 13 points in a win over Radford (Nov. 25).

BEFORE NEBRASKA

Brown averaged 28.0 points, 11.5 rebounds, 5.0 assists, 1.7 steals and 1.4 blocks as a senior at DeKalb High School in 2017-18. She averaged 22.9 points, 10.8 rebounds, 2.9 assists and 1.2 blocks for Coach Brett Eltzroth on her way to 2017 IBCA Supreme 15 Underclass All-

BROWN'S CAREER BESTS

Category Total Game Purdue (2/10/19) **Points** 30 Rebounds Alabama A&M (11/6/19) Morgan State (11/14/19) Assists Denver (12/15/18) Steals Five Times, most recent Duke (12/4/19) **Blocks** Indiana (2/9/20) 17 Wisconsin (1/25/20) **FGA FGM** Q Manhattan (12/22/19) FTA 12 Purdue (2/10/19) 12 Ohio State (12/31/18) Purdue (2/10/19) SIUE (11/17/19) 3-PT FGA 6 Purdue (2/10/19) 3-PT FGM Three Times, most recent 4 Manhattan (12/22/19)

State honors as a junior. She earned second-team Class 4A all-state honors after averaging 17.9 points, 8.4 rebounds and 3.3 assists as a sophomore in 2015-16.

Brown closed her high school career with 1,798 points, 810 rebounds, 325 assists, 161 steals and 86 blocked shots. In the first game of her senior season, Brown had a triple-double (34 points, 20 rebounds 10 assists). Her second game, she erupted for a career-high 53 points to go along with 24 rebounds in a win over Lakeland High School (Nov. 3, 2018).

PERSONAL

The daughter of Jenese Brown and Nate Brown, Leigha was born July 14, 2000 in Auburn, Ind. She has a younger sister, Jayla. Leigha is a management major and earned a spot on the Nebraska Scholar-Athlete Honor Roll in the fall of 2018. She was also a member of the 2019 Tom Osborne Citizenship Team.

I--Rebounds--I

2019-20 GAME-BY-GAME STATISTICS

				IU ta		3-1 13				1	I/GD	ound	9I							
Opponent	G-GS	Date	Min	FG-FGA	Pct.	3FG-FGA	Pct.	FT-FTA	Pct.	Off	Def	f Tot	Ávg	.PF-FO	Α	TO	Blk	Stl	Pts	Avg.
Alabama A&M	1-0	11/6	18	3-8	.375	0-3	.000	4-7	.571	1	6	7	7.0	2-0	1	2	0	0	10	10.0
at Missouri	2-0	11/10	33	7-15	.467	2-4	.500	8-10	.800	2	3	5	6.0	3-0	1	2	0	0	24	17.0
Morgan State	3-0	11/14	30	5-11	.455	0-4	.000	6-6	1.000	1	2	3	5.0	0-0	5	0	0	2	16	16.7
SIUE	4-0	11/17	24	4-11	.364	2-6	.333	2-2	1.000	1	1	2	4.3	1-0	1	0	0	0	12	15.5
Southern	5-0	11/20	23	7-12	.583	1-3	.333	1-2	.500	2	2	4	4.2	3-0	3	0	0	0	16	15.6
Creighton	6-0	11/24	24	5-10	.500	1-2	.500	3-4	.750	2	2	4	4.2	4-0	0	0	0	0	14	15.3
vs. USC	7-0	11/29	24	7-11	.636	0-0	.000	2-4	.500	1	0	1	3.7	2-0	2	1	0	1	16	15.4
vs. Sacred Heart	8-0	11/30	13	1-7	.143	0-1	.000	4-4	1.000	0	0	0	3.3	2-0	1	0	1	1	6	14.3
Duke	9-0	12/4	27	1-9	.111	0-1	.000	6-7	.857	2	3	5	3.4	2-0	3	1	0	2	8	13.6
Oral Roberts	10-0	12/14	23	4-10	.400	0-1	.000	7-7	1.000	2	0	2	3.3	1-0	1	1	0	0	15	13.7
Manhattan	11-0	12/22	26	9-15	.600	4-7	.571	3-4	.750	3	2	5	3.5	0-0	4	2	0	0	25	14.7
lowa*	12-0	12/28	25	3-7	.429	1-4	.250	3-6	.500	2	4	6	3.7	2-0	2	3	0	1	10	14.3
at Michigan State*	13-0	12/31	27	3-11	.273	0-2	.000	4-6	.667	2	1	3	3.6	3-0	3	0	0	1	10	14.0
Minnesota*	14-0	1/4	25	4-14	.286	0-1	.000	0-0	.000	2	3	5	3.7	1-0	0	3	0	0	8	13.6
Wisconsin*	15-0	1/9	28	6-10	.600	2-3	.667	1-1	1.000	1	2	3	3.7	0-0	0	4	0	1	15	13.7
at Rutgers*	16-0	1/12	21	2-5	.400	1-1	1.000	4-4	1.000	0	2	2	3.6	4-0	2	1	0	0	9	13.4
at Maryland*	17-0	1/16	24	6-9	.667	2-2	1.000	5-6	.833	0	2	2	3.5	1-0	0	3	0	0	19	13.7
Michigan*	18-0	1/19	27	1-8	.125	0-3	.000	8-10	.800	0	3	3	3.4	1-0	2	3	0	0	10	13.5
Purdue*	19-0	1/22	29	3-6	.500	0-1	.000	4-7	.571	0	2	2	3.4	2-0	3	1	0	1	10	13.3
at Wisconsin*	20-0	1/25	31	5-17	.294	1-3	.333	9-10	.900	0	4	4	3.4	0-0	1	0	0	0	20	13.7
at Minnesota*	21-0	1/30	27	6-16	.375	0-2	.000	3-3	1.000	0	4	4	3.4	2-0	2	2	0	2	15	13.7
Ohio State*	22-0	2/2	28	3-11	.273	0-2	.000	3-6	.500	1	4	5	3.5	3-0	3	2	0	0	9	13.5
at lowa*	23-0	2/6	34	7-14	.500	2-5	.400	4-7	.571	1	2	3	3.5	2-0	2	1	0	0	20	13.8
Indiana*	24-0	2/9	26	2-12	.167	1-4	.250	2-2	1.000	0	4	4	3.5	4-0	4	2	2	1	7	13.5
Penn State*	25-0	2/13	26	7-12	.583	2-3	.667	4-4	1.000	1	5	6	3.6	2-0	3	2	0	1_	20	13.8
Totals	25-0		643	111-271	.410	22-68	.324	100-129	7.775	27	63	90	3.6	47-0	49	36	3	14	344	13.8

LEIGHA BROWN career statistics

Year	G-GS	Min	FG-FGA	Pct.	3P-3PA	Pct.	FT-FTA	Pct.	Off-Def F	RebAvg.	PF-D	Α	TO	Blk	ST	Pts-Avg.
2018-19	30-6	568	94-223	.422	32-89	.360	69-94	.734	24-55	79-2.6	48-1	45	30	3	23	289-9.6
2019-20	25-0	643	111-271	.410	22-68	.324	100-129	.775	27-63	90-3.6	47-0	49	36	3	14	344-13.8
Career	55-6	1,211	205-494	.415	54-157	.344	169-223	.758	51-118	169-3.1	95-1	94	66	6	37	633-11.1



- Big 3FG Pct. Leader (.456, 2019)
- Academic All-Big Ten (2019)
- Nebraska Scholar-Athlete Honor Roll (Fall 2017, 2018; Spring 2018, 2019)
- Tom Osborne Citizenship Team (2018, 2019)
- No. 26 Player in the Nation (Prospects Nation, 2016)
- No. 38 Player in the Nation (ESPN, 2016)
- No. 44 Player in the Nation (Blue Star, 2016)
- All-Nebraska (First Team, USA Today, 2016)
- Nebraska Super-State
 - (Second Team, Lincoln Journal Star, 2016) (Third Team, Lincoln Journal Star, 2015)
- Nebraska Class C-1 (First Team, 2015, 2016, 2017)

JUNIOR (2019-20)

One of the nation's most accurate longrange shooters, Taylor Kissinger battled a pair of early season injuries before being forced out for the season prior to Nebraska's game with Oral Roberts (Dec. 14). Kissinger, who battled a hip injury throughout preseason and non-conference play, underwent season-ending hip surgery on Jan. 3.

Kissinger had four points and pulled down a team-high eight rebounds off the bench in Nebraska's season-opening win over Alabama A&M (Nov. 6), then entered the concussion protocol after a collision in practice (Nov. 8). She missed Nebraska's next four games. Priot osuccumbing to the hip injury, Kissinger tied a career high with six three-pointers to finish with a team-high 19 points in a win over Duke (Dec. 4). She also tied a career high with four assists.

She scored 11 points in a win over over Sacred Heart (Nov. 30), after putting up eight points in a win over USC (Nov. 29). Kissinger returned to action against Creighton (Nov. 24), but had just one full practice leading up to the game.

Kissinger ranked No. 4 nationally and led the Big Ten with her .456 three-point percentage as a sophomore.

The 6-1 shooter from Minden, Neb., made 24 starts while enjoying her healthiest season since early in her high school career.

TAYLOR KISSINGER

6-1 Junior Guard/Forward Minden, Nebraska (Minden)

SOPHOMORE (2018-19)

Kissinger led the Big Ten by tying the Nebraska season three-point field goal percentage record (.456, 62-136). Her 62 threes were the fifth-best total by a sophomore in Husker history.

She averaged 8.9 points, 3.2 rebounds and 1.2 assists. She stared NU's first 24 games, before missing starts at No. 7 Maryland (Feb. 14) and No. 24 Michigan State (Feb. 17) while recovering from illness.

She came off the bench the final six games, producing double figures in three of those six games, including a 15-point effort on 5-of-10 three-point shooting in the Big Ten Tournament against Purdue (March 7). Her five threes were the third-best total by a Husker in Big Ten Tournament history.

She closed the regular season with 14 points on 4-of-5 three-point shooting in a road win at Penn State (March 2).

Kissinger had a record-setting effort against USC Upstate (Nov. 11) when she went a perfect 6-for-6 from three-point range on her way to a season-high 22 points.

She had 18 points in a win over Denver (Dec. 15), after getting 17 vs. San Jose State (Dec. 8).

Kissinger posted her second career double-double with 11 points and a career-high 11 rebounds in a win over KU (Dec. 5).

She notched 12 double-figure efforts on the year, including 15 points at Wisconsin (Jan. 27), 12 at Michigan (Feb. 7).

FRESHMAN (2017-18)

Kissinger averaged 10.0 points, 4.1 rebounds and 1.4 assists in 25 games with seven starts. She shot 40.8 percent from the field, including 36.2 percent from three-point range, while knocking down 71.7 percent of her free throws. She joined Kate Cain (9.9 ppg) as the first pair of Husker freshmen to both average 9.9 points per game since Debra Powell and Crystal Coleman in 1981-82.

Kissinger made an instant impact, averaging a team-best 14.0 points per game through NU's first seven contests before suffering a knee injury

KISSINGER'S CAREER BESTS

Category Total Game Points Arkansas (11/16/17) Kansas (12/5/18) Rebounds 11 Duke (12/4/19) Assists Arkansas (11/16/17) Ohio State (12/31/18) Steals Buffalo (11/23/17) Blocks Three Times, most recent Minnesota (1/20/19) **FGA** 15 Arkansas (11/16/17) **FGM** Arkansas (11/16/17) FTA Michigan State (2/17/19) lowa (1/16/18) FTM Michigan State (2/17/19) 3-PT FGA 14 Buffalo (11/23/17) 3-PT FGM Duke (12/4/19) 6 USC Upstate (11/11/18)

late in a one-point loss to Clemson (Nov. 30). She missed six consecutive games for the

Huskers to close non-conference play.

Kissinger produced 12 double-figure scoring efforts in 25 contests, including a career-high 25 points in a win over Arkansas (Nov. 16).

PERSONAL

The daughter of Brian and Amy Kissinger, Taylor was born March 10, 1999. Her parents were both collegiate student-athletes, with Brian playing basketball and Amy playing volleyball at NCAA Division II Nebraska-Kearney. Kissinger's older twin sisters were both Division I guards. Brooke completed her playing career at Creighton in 2018-19, after spending her first two seasons at Illinois. Jamie completed her eligibility at San Diego in 2017-18. Taylor's brother Derek played college basketball at NAIA Hastings College.

A mathematics education major, Taylor is a four-time member of the Nebraska Scholar-Athlete Honor Roll. She also earned spots on the Tom Osborne Citizenship Team in 2018 and 2019.

2019-20 GAME-BY-GAME STATISTICS

				Tot	:al	3-Pt	s			-		ound	s							
Opponent	G-GS	Date	Min	FG-FG/	A Pct.	3FG-FG	\ Pct.	FT-FTA	Pct.	Off	De	f Tot	Ávg	.PF-F	0 A	TO	Blk	St	Pts	Avg.
Alabama A&M	1-0	11/6	20	1-5	.200	0-2	.000	2-4	.500	4	4	8	8.0	1-0	1	1	0	0	4	4.0
at Missouri		11/10		Not Play -																
Morgan State		11/14	Did I	Not Play -	Injury															
SIUE		11/17	Did I	Not Play -	Injury															
Southern		11/20	Did I	Not Play -	Injury															
Creighton	2-0	11/24	13	0-4	.000	0-4	.000	0-0	.000	0	0	0	4.0	1-0	0	1	0	0	0	2.0
vs. USC	3-0	11/29	19	3-9	.333	2-8	.250	0-0	.000	1	3	4	4.0	1-0	0	1	0	2	8	4.0
vs. Sacred Heart	4-0	11/30	19	4-6	.667	2-4	.500	1-2	.500	0	2	2	3.5	1-0	1	0	0	1	11	5.8
Duke	5-0	12/4	25	6-9	.667	6-9	.667	1-2	.500	0	0	0	2.8	1-0	4	0	0	0	19	8.4
Oral Roberts		12/14	Did I	Not Play -	Hip Injur	ry (Out for S	Season)													
Totals	5-0		96	14-33	.424	10-27	.370	4-8	.500	5	9	14	2.8	5-0	6	3	0	3	42	8.4

TAYLOR KISSINGER career statistics

Year	G-GS	Min	FG-FGA	Pct.	3P-3PA	Pct.	FT-FTA	Pct.	Off-Def I	RebAvg.	PF-D	Α	TO	Blk	ST	Pts-Avg.
2017-18	25-7	532	84-206	.408	50-138	.362	33-46	.717	37-66	103-4.1	36-0	36	41	13	11	251-10.0
2018-19	30-24	695	87-203	.429	62-136	.456	30-34	.882	34-63	97-3.2	59-0	36	37	4	22	266-8.9
2019-20	5-0	96	14-33	.424	10-27	.370	4-8	.500	5-9	14-2.8	5-0	6	3	0	3	42-8.4
Career	60-31	1.323	185-442	.419	122-301	.405	67-88	.761	76-138	214-3.6	100-0	78	81	17	36	559-9.3



- Australian U19 National Team (2019)
- Australian U18 National Team (2018)
- Australian U17 National Team (2017)
- Australian U17 3-on-3 Team (2018)

FRESHMAN (2019-20)

Isabelle Bourne has made immediate contributions as a freshman. The 6-2 forward from Canberra, Australia, is averaging 6.1 points and 4.7 rebounds through 25 games.

Bourne produced career highs with 13 points, three blocks and two steals while playing a career-high 27 minutes against Ohio State (Feb. 2). She notched her first career double-digit scoring game with 11 points and a career-high eight rebounds in NU's win over Wisconsin (Jan. 9). She added her third double-digit game with 11 points and four rebounds in just 15 minutes in a win over Penn State (Feb. 13).

Bourne had nine points and a career-high matching eight boards at Rutgers (Jan. 12).

She has provided Nebraska with consistency inside off the bench, scoring five or more points in eight consecutive games. She also has at least two rebounds in every game this season.

Bourne opened Big Ten play with eight points and seven rebounds to go with a career-high two three-pointers in a win over lowa (Dec. 28).

She also played a strong role inside with six points, seven rebounds and two blocks in a win over Duke (Dec. 4). She added six points and seven more rebounds vs. Manhattan (Dec. 22).

Bourne had eight points, six rebounds and two assists in a win over USC (Nov. 29). She added eight points, five boards and two blocks in a win at Wisconsin (Jan. 25).

Bourne also had eight points, six rebounds and a block in a win over Morgan State (Nov. 14). She added seven points on 2-of-3 shooting including her first career three-pointer, while adding three boards vs. Creighton (Nov. 24).

She had five points and three rebounds in a win over Michigan (Jan. 19). Bourne added four points and five rebounds in a win over SIUE (Nov. 17), before getting four points, four boards, two assists and two steals against Southern (Nov. 20).

ISABELLE BOURNE

6-2 Freshman Forward Canberra, Australia (Institute of Sport)

Bourne has extensive international experience and is coming off an impressive summer with the Australian U19 National Team. Bourne (who also likes to be called "Issie" - sounds like IZZY) was a major factor in Australia's silver medal at the FIBA U19 World Cup, averaging 8.4 points, 5.1 rebounds and 1.1 assists in 23.1 minutes per game over seven contests for the Gems.

Australia went 5-2 at the World Cup with both losses to the USA U19 team, including an overtime setback in the gold medal game.

BEFORE NEBRASKA

One of the most talented young players in Australia, Bourne joined the Huskers in August of 2019 after helping the Gems to a silver medal at 2019 FIBA Under-19 World Cup in Bangkok, Thailand, July 20-28.

The Australian U19 National Team entered the tournament ranked No. 7 in the world, but came up just short of the gold medal, falling 74-70 in overtime to the United States.

In 2017, Bourne led Australia's U17 team to gold at the Oceania Championship in Guam by averaging 19 points, 9.8 rebounds and 2.6 assists to claim a spot on the all-tournament team. She was also the MVP of the 2017 FIBA Under-18 Asia Cup 3-on-3 tournament in Mongolia, leading her team to another gold medal. Bourne was also named to the Gems squad for the 2018 FIBA Under-18 Asian Championships.

Bourne trained at the Australian Institute of Sport and Basketball Australia's Centre of Excellence under Coach Kristen Veal. She was also a developmental player in the University of Canberra Capitals program.

PERSONAL

Her older sister, Callie, is a sophomore guard at Idaho State, and her oldest sister, Emma, also plays in the Canberra Capitals Academy. Callie,

BOURNE'S CAREER BESTS

U U,	AIREEN DEG 10
otal	Game
13	Ohio State (2/2/20)
8	Rutgers (1/12/20)
8	Wisconsin (1/9/20)
2	Four Times, most recent
2	Michigan State (12/31/19)
2	Three Times, most recent
2	Ohio State (2/2/20)
3	Three Times, most recent
3	Indiana (2/2/20)
14	Ohio State (2/2/20)
5	Wisconsin (1/9/20)
5	Ohio State (2/2/20)
4	Ohio State (2/2/20)
3	Three Times, most recent
3	Ohio State (2/2/20)
2	lowa (12/28/19)
	13 8 2 2 2 2 3 3 14 5 4 3 3

a 5-9 guard, leads Idaho State in scoring (12.7 ppg) and rebounding (7.0 rpg) to go along with 1.9 assists and 1.5 steals through 23 games this season. She had a career-high 26 points in a win at Weber State (Jan. 16). Last season, she averaged 4.1 points and 3.6 rebounds.

Isabelle's 'father, Trent, played Australian Football, while her mother, Ann, was a basketball player.

Bourne chose Nebraska over Marquette, Arizona State and Utah.

"I really connected with the coaches when I first met them, and then was very impressed with the team culture, facilities and Lincoln when I came on an official visit," Bourne said. "I also knew two former players who spoke very highly of the NU experience."

I--Rehounds--I

2019-20 GAME-BY-GAME STATISTICS

				IOT2		3-PTS						ouna								
Opponent	G-GS	Date	Min	FĠ-FGA	Pct.	3FG-FGA	Pct.	FT-FTA	Pct.	Off	Def	f Tot	Ávg	.PF-FO	Α	TO	Blk	Stl	Pts .	Avg.
Alabama A&M	1-0	11/6	15	1-2	.500	0-0	.000	0-0	.000	1	3	4	4.0	1-0	0	2	1	0	2	2.0
at Missouri	2-0	11/10	13	0-4	.000	0-1	.000	1-2	.500	1	1	2	3.0	1-0	0	1	1	0	1	1.5
Morgan State	3-0	11/14	14	3-6	.500	0-0	.000	2-2	1.000	2	4	6	4.0	1-0	0	1	1	0	8	3.7
SIUE	4-0	11/17	13	1-2	.500	0-1	.000	2-4	.500	4	1	5	4.3	5-1	0	3	0	0	4	3.8
Southern	5-0	11/20	13	1-3	.333	0-1	.000	2-2	1.000	2	2	4	4.2	0-0	2	1	0	2	4	3.8
Creighton	6-0	11/24	11	2-3	.667	1-1	1.000	2-2	1.000	0	3	3	4.0	2-0	0	0	0	0	7	4.3
vs. ŬSC	7-0	11/29	17	4-8	.500	0-0	.000	0-0	.000	2	4	6	4.3	0-0	2	0	0	1	8	4.9
vs. Sacred Heart	8-0	11/30	12	2-5	.400	0-2	.000	0-0	.000	4	1	5	4.4	2-0	2	1	0	0	4	4.8
Duke	9-0	12/4	20	2-6	.333	0-3	.000	2-3	.667	4	3	7	4.7	3-0	0	1	2	0	6	4.9
Oral Roberts	10-0	12/14	13	1-2	.500	0-0	.000	0-0	.000	2	1	3	4.5	1-0	0	0	1	0	2	4.6
Manhattan	11-0	12/22	18	2-3	.667	0-0	.000	2-2	1.000	2	5	7	4.7	0-0	0	3	0	0	6	4.7
lowa*	12-0	12/28	16	3-5	.600	2-3	.667	0-0	.000	1	6	7	4.9	4-0	1	2	1	0	8	5.0
at Michigan State*	13-0	12/31	16	0-2	.000	0-2	.000	0-0	.000	0	3	3	4.8	5-1	2	4	0	1	0	4.6
Minnesota*	14-0	1/4	10	0-2	.000	0-1	.000	1-2	.500	1	2	3	4.6	2-0	0	1	0	0	1	4.4
Wisconsin*	15-0	1/9	24	5-10	.500	1-2	.500	0-0	.000	2	6	8	4.9	2-0	1	1	2	1	11	4.8
at Rutgers*	16-0	1/12	19	4-11	.364	0-2	.000	1-2	.500	3	5	8	5.1	3-0	0	1	1	1	9	5.1
at Maryland*	17-0	1/16	18	3-7	.429	0-2	.000	2-2	1.000	1	3	4	5.0	4-0	0	3	0	0	8	5.2
Michigan*	18-0	1/19	16	1-4	.250	0-1	.000	3-4	.750	2	1	3	4.9	4-0	0	1	0	0	5	5.2
Purdue*	19-0	1/22	21	3-7	.429	0-2	.000	1-1	1.000	2	2	4	4.8	2-0	0	4	0	1	7	5.3
at Wisconsin*	20-0	1/25	18	3-5	.600	1-2	.500	1-2	.500	1	4	5	4.9	2-0	0	2	2	0	8	5.5
at Minnesota*	21-0	1/30	18	4-7	.571	0-0	.000	0-0	.000	1	3	4	4.8	1-0	1	1	3	2	8	5.6
Ohio State*	22-0	2/2	27	4-14	.286	1-3	.333	4-5	.800	1	3	4	4.8	1-0	0	2	3	2	13	5.9
at lowa*	23-0	2/6	16	2-4	.500	1-2	.500	0-2	.000	1	1	2	4.7	4-0	1	2	0	0	5	5.9
Indiana*	24-0	2/9	25	3-6	.500	0-2	.000	1-2	.500	1	6	7	4.8	3-0	0	3	3	1	7	5.9
Penn State*	25-0	2/13	15	5-9	.556	1-2	.500	0-0	.000	1	3	4	4.7	2-0	0	0	1	1	11	6.1
Totals	25-0		419	59-137	.431	8-35	.229	27-39	.692	42	76	118	4.7	55-2	12	40	22	13	153	6.1

ISABELLE BOURNE career statistics

Year	G-GS	Min	FG-FGA	Pct.	3P-3PA	Pct.	FT-FTA	Pct.	Off-Def	RebAvg.	PF-D	Α	TO	Blk	ST	Pts-Avg.
2019-20	25-0	419	59-137	.431	8-35	.229	27-39	.692	42-76	118-4.7	55-2	12	40	22	13	153-6.1
Career	25-0	419	59-137	431	8-35	229	27-39	692	42-76	118-47	55-2	12	40	22	13	153-61



- Nebraska Scholar-Athlete Honor Roll (Fall 2018)
- Tom Osborne Citizenship Team (2019)
- No. 132 Player in the Nation (Prospects Nation, 2018)
- No. 14 Wing in the Nation (ESPN)
- USA Basketball Team Tryout (2016)

SOPHOMORE (2019-20)

Kayla Mershon (pronounced MER-shawn) played her way into Nebraska's starting lineup during the second half of her freshman season.

The 6-3 forward from Chanhassen, Minn., provides a steady and consistent presence inside at both ends of the court, while also supplying versatility to the Huskers.

As a sophomore, Mershon is averaging 1.4 points and 2.4 rebounds. She made her first start of the season in place of an injured Ashtyn Veerbeek in Nebraska's win over Manhattan (Dec. 22). She had four points, four rebounds, two assists and a steal against the Jaspers.

Mershon opened the season with four points, five rebounds and a block in 15 solid minutes off the bench in a win over Alabama A&M (Nov. 6). She added four rebounds and a block in a win at Missouri (Nov. 10), before getting two points, four rebounds and another block in a win over Morgan State (Nov. 14).

She matched her season high with four points in a win over Sacred Heart (Nov. 30), before getting four more points in a win over Oral Roberts (Dec. 14). Mershon notched a season-high six rebounds against Creighton (Nov. 24) and added five boards in a win over No. 24 Minnesota (Jan. 4).

FRESHMAN (2018-19)

Mershon earned her way into the starting lineup for the final 14 games of the season, after coming off the bench in her first 16 games as a true freshman.

A solid defender and good facilitator who rarely turns the ball over, Mershon averaged 3.2 points and 3.0 rebounds on the season.

Over the final seven games, Mershon averaged 4.4 points, 4.0 rebounds, 1.3 assists and 1.1 steals, including a career-high-tying

KAYLA MERSHON

6-3 Sophomore Forward Chanhassen, Minnesota (Minnetonka)

eight points in a win at Penn State (March 2). She added four rebounds, an assist, a block and two steals against the Lady Lions.

Mershon established her career high with eight points, while adding four boards off the bench against No. 9 Maryland (Jan. 8). She added seven points, three rebounds, two assists and a steal the next time out against Rutgers (Jan. 13), before making her first career start in a win at Illinois (Jan. 17). She scored five points against the Illini, including NU's final points at the free throw line.

Mershon grabbed a career-high seven rebounds off the bench in a win over Kansas (Dec. 5), before matching that total with seven boards against Northwestern (Jan. 24).

She established a career best with three assists in Nebraska's Big Ten-opening win over Michigan (Dec. 28), before matching that mark with three assists against No. 12 Iowa (Feb. 25).

She notched two steals on seven occasions, including at Arkansas (Dec. 18) when she also blocked a career-high two shots.

Mershon played a career-high 30 minutes in a win over Purdue (Feb. 10).

In Big Ten play, Mershon hit 36.4 percent of her threes (8-22) and 75 percent (18-24) of her free throws, while averaging 3.6 points and 3.5 rebounds per game.

BEFORE NEBRASKA

A six-time high school basketball letterwinner, Mershon was a four-time first-team All-Lake Conference for Coach Leah Dasovich. Mershon averaged 12 points and 10 rebounds as a junior in 2016-17. She helped Minnetonka to its first state title in 2016.

She capped her high school career by averaging 12.7 points, 9.1 rebounds, 1.8 assists, 1.2 steals and 1.5 blocks as a senior.

She was ranked the No. 132 overall player in the country by Prospects Nation and was rated as the No. 14 wing nationally by ESPN.

MERSHON'S CAREER BESTS

Category Tot	al	Game
Points	8	Penn State (3/2/19)
	8	Maryland (1/8/19)
Rebounds	7	Northwestern (1/24/19)
	7	Kansas (12/5/18)
Assists	3	lowa (2/25/19)
	3	Michigan (12/28/18)
Steals	2	Seven Times, most recent
	2	Penn State (3/2/19)
Blocks	2	Penn State (2/13/20)
	2	Arkansas (12/18/18)
FGA	6	Purdue (3/7/19)
FGM	3	Penn State (3/2/19)
FTA	6	Arkansas (12/18/18)
FTM	4	Northwestern (2/21/19)
	4	Arkansas (12/18/18)
3-PT FGA	3	Maryland (2/14/19)
3-PT FGM	1	10 Times, most recent
	1	Purdue (1/22/20)

Mershon also has played club basketball at the highest level for Coach Gerard Coury and the North Tartan program, which won the Minnesota State AAU title seven years in a row. Mershon played for North Tartan alongside current Husker Sam Haiby.

She was also invited to Nike All-American National Elite Camp in 2014, and advanced to the second round of tryouts for USA Basketball in 2016. She also competed internationally with North Tartan in Europe against national teams from France and the Netherlands.

PERSONAL

The daughter of Rick and Leslie Mershon, Kayla was born May 30, 1999, in Royal Oak, Mich. She has two sisters, Lauren and Ally. Kayla is majoring in marketing and earned a spot on the Nebraska Scholar-Athlete Honor Roll in the fall of 2018. She was also a member of the 2019 Tom Osborne Citizenship Team.

2019-20 GAME-BY-GAME STATISTICS

2019-20 G	AME	:-RY	-GA	ME S	IAIR	SIICS														
				Tota	I	3-Pts.					Reb	ound	s							
Opponent	G-GS	Date	Min	FG-FGA	Pct.	3FG-FGA	Pct.	FT-FTA	Pct.	Off	Def	f Tot	Ävg	.PF-FO	Α	TO	Blk	St	Pts	Avg.
Alabama A&M	1-0	11/6	14	1-2	.500	0-0	.000	2-2	1.000	2	3	5	5.0	0-0	0	1	1	0	4	4.0
at Missouri	2-0	11/10	17	0-4.	.000	0-2	.000	0-0	.000	3	1	4	4.5	5-1	0	0	1	0	0	2.0
Morgan State	3-0	11/14	13	0-0	.000	0-0	.000	2-2	1.000	3	1	4	4.3	1-0	0	0	1	0	2	2.0
SIUE	4-0	11/17	12	0-1	.000	0-0	.000	0-0	.000	2	0	2	3.8	0-0	2	1	0	1	0	1.5
Southern	5-0	11/20	15	1-4	.250	0-1	.000	0-0	.000	0	1	1	3.2	1-0	0	0	0	1	2	1.6
Creighton	6-0	11/24	13	0-2	.000	0-0	.000	1-2	.500	5	1	6	3.7	1-0	1	0	1	0	1	1.5
vs. USC	7-0	11/29	4	0-0	.000	0-0	.000	1-2	.500	0	0	0	3.1	0-0	0	1	0	0	1	1.4
vs. Sacred Heart	8-0	11/30	15	1-2	.500	0-1	.000	2-5	.400	0	1	1	2.9	2-0	0	2	0	1	4	1.8
Duke	9-0	12/4	5	0-0	.000	0-0	.000	0-0	.000	1	0	1	2.7	0-0	1	1	0	0	0	1.6
Oral Roberts	10-0	12/14	16	2-4	.500	0-1	.000	0-0	.000	0	2	2	2.6	1-0	0	1	0	1	4	1.8
Manhattan	11-1	12/22	25	2-2	1.000	0-0	.000	0-2	.000	1	3	4	2.7	1-0	2	0	0	1	4	2.0
lowa*	12-1	12/28	5	0-0	.000	0-0	.000	0-0	.000	0	1	1	2.6	0-0	0	0	0	0	0	1.8
at Michigan State*	13-1	12/31	14	1-2	.500	0-1	.000	1-2	.500	1	0	1	2.5	1-0	0	1	0	0	3	1.9
Minnesota*	14-1	1/4	9	0-2	.000	0-0	.000	0-0	.000	2	3	5	2.6	3-0	1	0	0	0	0	1.8
Wisconsin*	15-1	1/9	9	1-1	1.000	0-0	.000	0-0	.000	1	1	2	2.6	2-0	1	1	0	0	2	1.8
at Rutgers*	16-1	1/12	2	0-0	.000	0-0	.000	0-0	.000	0	0	0	2.4	0-0	0	0	0	0	0	1.7
at Maryland*	17-1	1/16	4	0-0	.000	0-0	.000	0-0	.000	0	0	0	2.3	0-0	1	0	0	0	0	1.6
Michigan*	18-1	1/19	9	0-0	.000	0-0	.000	0-0	.000	0	1	1	2.2	1-0	0	0	0	0	0	1.5
Purdue*	19-1	1/22	11	1-2	.500	1-1	1.000	0-0	.000	1	1	2	2.2	0-0	1	0	0	0	3	1.6
at Wisconsin*	20-1	1/25	1	0-0	.000	0-0	.000	0-0	.000	0	0	0	2.1	2-0	0	1	0	0	0	1.5
at Minnesota*	21-1	1/30	7	1-2	.500	0-0	.000	0-0	.000	0	4	4	2.2	2-0	Ó	1	0	0	2	1.5
Ohio State*	22-1	2/2	10	0-0	.000	0-0	.000	0-0	.000	1	1	2	2.2	1-0	0	0	0	0	0	1.5
at lowa*	23-1	2/6	15	1-3	.333	0-0	.000	0-1	.000	2	1	3	2.2	0-0	2	0	0	0	2	1.5
Indiana*	24-1	2/9	13	1-2	.500	0-0	.000	0-0	.000	3	1	4	2.3	0-0	1	Ó	0	0	2	1.5
Penn State*	25-1	2/13	13	0-5	.000	0-1	.000	0-0	.000	4	1	5	2.4	0-0	0	Õ	2	1	Ō	1.4
Totals	25-1		272	13-40	.325	1-8	.125	9-18	.500	32	28	60	2.4	24-1	13	11	6	6	36	1.4

KAYLA MERSHON career statistics

Year	G-GS	Min	FG-FGA	Pct.	3P-3PA	Pct.	FT-FTA	Pct.	Off-Def I	RebAvg.	PF-D	Α	TO	Blk	ST	Pts-Avg.
2018-19	30-14	523	31-85	.365	9-29	.310	26-41	.634	29-61	90-3.0	41-0	27	12	11	21	97-3.2
2019-20	25-1	272	13-40	.325	1-8	.125	9-18	.500	32-28	60-2.4	24-1	13	11	6	6	36-1.4
Career	55-15	795	44-125	.352	10-37	.270	35-59	.593	61-89	150-2.7	64-1	40	23	17	27	133-2.4



2019-20 Nebraska Women's Basketball Combined Team Statistics All games

Page 1/1 **as of Feb 14, 2020**

Game Records

Record	Overall	Home	Away	Neutral
ALL GAMES	16-9	12-4	2-5	2-0
CONFERENCE	6-8	5-3	1-5	0-0
NON-CONFERENCE	10-1	7-1	1-0	2-0

Team Box Score

NI.	Diaman				Tota	l	3-Poi	nt	F-Thr	ow		Reb	ounds									
NO.	Player	GP-GS	MIN	AVG	FG-FGA	FG%	3FG-FGA	3FG%	FT-FTA	FT%	OFF	DEF	TOT	AVG	PF	DQ	Α	то	BLK	STL	PTS	AVG
32	BROWN, Leigha	25-0	643:04	25.7	111-271	.410	22-68	.324	100-129	.775	27	63	90	3.6	47	0	49	36	3	14	344	13.8
4	HAIBY, Sam	25-25	639:39	25.6	91-217	.419	26-71	.366	55-71	.775	23	76	99	4.0	40	0	86	61	7	37	263	10.5
31	CAIN, Kate	25-25	682:30	27.3	104-198	.525	0-1	.000	25-36	.694	39	147	186	7.4	60	0	17	39	86	14	233	9.3
3	WHITISH, Hannah	25-25	732:43	29.3	74-191	.387	56-147	.381	27-35	.771	4	78	82	3.3	30	1	87	51	3	25	231	9.2
5	ELIELY, Nicea	25-25	680:24	27.2	80-183	.437	14-51	.275	43-59	.729	41	62	103	4.1	57	3	61	43	17	28	217	8.7
33	KISSINGER, Taylor	5-0	96:40	19.3	14-33	.424	10-27	.370	4-8	.500	5	9	14	2.8	5	0	6	3	0	3	42	8.4
13	VEERBEEK, Ashtyn	24-24	506:38	21.1	61-140	.436	19-53	.358	37-49	.755	26	87	113	4.7	50	1	25	32	10	15	178	7.4
34	BOURNE, Isabelle	25-0	419:08	16.8	59-137	.431	8-35	.229	27-39	.692	42	76	118	4.7	55	2	12	40	22	13	153	6.1
2	BRADY, Trinity	15-0	134:20	9.0	8-31	.258	5-18	.278	5-8	.625	5	12	17	1.1	7	0	4	5	1	3	26	1.7
44	MERSHON, Kayla	25-1	272:05	10.9	13-40	.325	1-8	.125	9-18	.500	32	28	60	2.4	24	1	13	11	6	7	36	1.4
14	MITCHELL, Grace	18-0	136:27	7.6	9-27	.333	4-10	.400	3-9	.333	7	13	20	1.1	14	0	2	6	2	4	25	1.4
11	HUDSON, Kristian	16-0	87:50	5.5	6-19	.316	1-7	.143	3-4	.750	3	9	12	0.8	4	0	8	5	0	5	16	1.0
1	HELMS, Makenzie	8-0	41:20	5.2	3-8	.375	0-2	.000	2-2	1.000	0	4	4	0.5	5	0	4	4	0	0	8	1.0
Tea	ım										47	56	103					19				
Tot	:al	25	5073		633-1495	.423	166-498	.333	340-467	.728	301	720	1021	40.8	398	8	374	355	157	168	1772	70.9
Op	ponents	25	5075		593-1610	.368	159-518	.307	275-394	.698	348	621	969	38.8	435	8	319	327	78	188	1620	64.8

Team Statistics

	NEBR	OPP
Scoring	1772	1620
Points per game	70.9	64.8
Scoring margin	+6.1	-
Field goals-att	633-1495	593-1610
Field goal pct	.423	.368
3 point fg-att	166-498	159-518
3-point FG pct	.333	.307
3-pt FG made per game	6.6	6.4
Free throws-att	340-467	275-394
Free throw pct	.728	.698
F-Throws made per game	13.6	11.0
Rebounds	1021	969
Rebounds per game	40.8	38.8
Rebounding margin	+2.1	-
Assists	374	319
Assists per game	15.0	12.8
Turnovers	355	327
Turnovers per game	14.2	13.1
Turnover margin	-1.1	-
Assist/turnover ratio	1.1	1.0
Steals	168	188
Steals per game	6.7	7.5
Blocks	157	78
Blocks per game	6.3	3.1
Winning streak	1	-
Home win streak	1	-
Attendance	69706	28823
Home games-Avg/Game	16-4357	7-4118
Neutral site-Avg/Game	-	2-220

Team Results

Date	Opponent		Score	Att.
11/06/2019	Alabama A&M	W	68-46	5250
11/10/2019	at Missouri	Wot	90-85	4114
11/14/2019	Morgan St.	W	78-55	3377
11/17/2019	SIUE	W	63-49	3537
11/20/2019	Southern U.	W	73-39	3541
11/24/2019	Creighton	L	74-79	3967
11/29/2019	vs Southern California	W	67-54	300
11/30/2019	vs Sacred Heart	W	72-49	140
12/04/2019	Duke	W	83-79	4013
12/14/2019	Oral Roberts	W	77-67	3769
12/22/2019	Manhattan	W	71-51	4025
12/28/2019	lowa	W	78-69	5228
12/31/2019	at Michigan St.	Lot	70-78	5121
01/04/2020	Minnesota	W	72-58	5940
01/09/2020	Wisconsin	W	65-50	3954
01/12/2020	at Rutgers	L	65-69	2023
01/16/2020	at Maryland	L	69-87	3839
01/19/2020	Michigan	W	74-71	5030
01/22/2020	Purdue	L	68-76	3819
01/25/2020	at Wisconsin	W	72-71	3191
01/30/2020	at Minnesota	L	61-67	3568
02/02/2020	Ohio St.	Lot	74-80	4189
02/06/2020	at Iowa	L	60-76	6967
02/09/2020	Indiana	L	53-57	6160
02/13/2020	Penn St.	W	75-58	3907



2019-20 Nebraska Women's Basketball Combined Team Statistics In Conference games

Page 1/1 **as of Feb 14, 2020**

Game Records

Record	Overall	Home	Away	Neutral
ALL GAMES	6-8	5-3	1-5	0-0
CONFERENCE	6-8	5-3	1-5	0-0
NON-CONFERENCE	0-0	0-0	0-0	0-0

Score by Periods						
Team	1st	2nd	3rd	4th	ОТ	тот
Nebraska	230	238	229	242	17	956
Opponents	260	202	234	240	31	967

Team Box Score

	III BUX SCUIE										1				ı							
Nο.	Player				Tota		3-Poi	nt	F-Thr	ow		Rebo	unds	·								
	layer	GP-GS	MIN	AVG	FG-FGA	FG%	3FG-FGA	3FG%	FT-FTA	FT%	OFF	DEF	TOT	AVG	PF	DQ	Α	то	BLK	STL	PTS	AVG
32	BROWN, Leigha	14-0	377:54	27.0	58-152	.382	12-36	.333	54-72	.750	10	42	52	3.7	27	0	27	27	2	8	182	13.0
3	WHITISH, Hannah	14-14	426:45	30.5	44-113	.389	36-88	.409	23-31	.742	3	40	43	3.1	17	0	41	28	3	11	147	10.5
4	HAIBY, Sam	14-14	369:55	26.4	48-128	.375	16-40	.400	33-42	.786	13	54	67	4.8	24	0	54	37	4	24	145	10.4
5	ELIELY, Nicea	14-14	391:07	27.9	46-103	.447	11-27	.407	24-33	.727	19	30	49	3.5	31	1	33	24	6	13	127	9.1
31	CAIN, Kate	14-14	411:01	29.4	53-107	.495	0-0	.000	16-21	.762	20	98	118	8.4	40	0	8	22	53	8	122	8.7
34	BOURNE, Isabelle	14-0	260:14	18.6	40-93	.430	7-26	.269	14-22	.636	18	48	66	4.7	39	1	6	27	16	10	101	7.2
13	VEERBEEK, Ashtyn	14-14	298:06	21.3	30-80	.375	11-34	.324	14-18	.778	11	38	49	3.5	31	1	10	16	4	9	85	6.1
1	HELMS, Makenzie	3-0	19:41	6.6	2-4	.500	0-0	.000	2-2	1.000	0	1	1	0.3	1	0	3	2	0	0	6	2.0
2	BRADY, Trinity	14-0	118:21	8.5	8-29	.276	5-17	.294	3-6	.500	3	10	13	0.9	7	0	3	4	0	3	24	1.7
44	MERSHON, Kayla	14-0	124:18	8.9	6-19	.316	1-3	.333	1-3	.333	15	15	30	2.1	12	0	7	4	2	1	14	1.0
11	HUDSON, Kristian	7-0	17:15	2.5	1-2	.500	1-1	1.000	0-0	.000	1	1	2	0.3	0	0	2	2	0	1	3	0.4
14	MITCHELL, Grace	8-0	33:10	4.1	0-1	.000	0-0	.000	0-0	.000	1	2	3	0.4	3	0	0	2	2	0	0	0.0
Tea	m										35	29	64					15				
Tot	al	14	2848		336-831	.404	100-272	.368	184-250	.736	149	408	557	39.8	232	3	194	210	92	88	956	68.3
Op	ponents	14	2850		359-930	.386	88-264	.333	161-230	.700	200	375	575	41.1	234	3	205	171	51	108	967	69.1

Team Statistics

	NEBR	OPF
Scoring	956	967
Points per game	68.3	69.1
Scoring margin	-0.8	-
Field goals-att	336-831	359-930
Field goal pct	.404	.386
3 point fg-att	100-272	88-264
3-point FG pct	.368	.333
3-pt FG made per game	7.1	6.3
Free throws-att	184-250	161-230
Free throw pct	.736	.700
F-Throws made per game	13.1	11.5
Rebounds	557	575
Rebounds per game	39.8	41.1
Rebounding margin	-1.3	-
Assists	194	205
Assists per game	13.9	14.6
Turnovers	210	171
Turnovers per game	15.0	12.2
Turnover margin	-2.8	-
Assist/turnover ratio	0.9	1.2
Steals	88	108
Steals per game	6.3	7.7
Blocks	92	51
Blocks per game	6.6	3.6
Winning streak	1	-
Home win streak	1	-
Attendance	38227	24709
Home games-Avg/Game	8-4778	6-4118
Neutral site-Avg/Game	-	0-0

Team Results

realli Kesuits				
Date	Opponent		Score	Att.
12/28/2019	Iowa	W	78-69	5228
12/31/2019	at Michigan St.	Lot	70-78	5121
01/04/2020	Minnesota	W	72-58	5940
01/09/2020	Wisconsin	W	65-50	3954
01/12/2020	at Rutgers	L	65-69	2023
01/16/2020	at Maryland	L	69-87	3839
01/19/2020	Michigan	w	74-71	5030
01/22/2020	Purdue	L	68-76	3819
01/25/2020	at Wisconsin	w	72-71	3191
01/30/2020	at Minnesota	L	61-67	3568
02/02/2020	Ohio St.	Lot	74-80	4189
02/06/2020	at Iowa	L	60-76	6967
02/09/2020	Indiana	L	53-57	6160
02/13/2020	Penn St.	W	75-58	3907



NCAA Statistics

Nebraska - 2019-20 Women's Basketball Ranking Summary thru games 02/13/2020

Statistic		Conference	Value	National Leader	Value	Conference Leader	Value
	Rank			1-		Leader	
Assist Turnover Ratio (348 ranked)	58			Oregon		Northwestern	1.49
Assists (348 ranked)	37	6		Drake		lowa	496
Assists Per Game (348 ranked)	63	5	15.0	Baylor	22.7	lowa	19.8
Blocked Shots (347 ranked)	3		157	South Carolina	205	Nebraska	157
Blocked Shots Per Game (347 ranked)	5	1	6.3	South Carolina	8.2	Nebraska	6.3
Defensive Rebounds per Game (30 ranked)	28	1	28.8	Oregon St.	32.1	Nebraska	28.8
Fewest Fouls (345 ranked)	171	6	398	Penn	245	Northwestern	337
Fewest Turnovers (348 ranked)	134	5	355	Penn	215	Northwestern	289
Field-Goal Percentage (348 ranked)	79	9	42.3	Baylor	50.6	lowa	48.2
Field-Goal Percentage Defense (348 ranked)	57	3	36.8	Baylor	30.3	Rutgers	34.0
Free Throw Attempts (347 ranked)	48	5	467	Troy	609	Indiana	505
Free Throws Made (348 ranked)	29	4	340	Denver	420	lowa	366
Free-Throw Percentage (348 ranked)	81	4	72.8	William & Mary	80.3	Minnesota	76.1
Offensive Rebounds per Game (30 ranked)				Troy	23.3	Maryland	15.4
Personal Fouls Per Game (348 ranked)	98	5	15.9	UConn	11.0	Northwestern	14.0
Rebound Margin (348 ranked)	129	5	2.1	Troy	15.2	Maryland	7.8
Rebounds (348 ranked)	19	2	1,021	Troy	1,269	Maryland	1,031
Rebounds Per Game (348 ranked)	51	2	40.84	Troy	55.17	Maryland	41.24
Scoring Defense (348 ranked)	185	7	64.8	Princeton	48.5	Rutgers	55.4
Scoring Margin (348 ranked)	92	7	6.1	Baylor	33.4	Maryland	24.7
Scoring Offense (348 ranked)	63	7	70.9	Oregon	85.9	Maryland	81.9
Steals (348 ranked)	210	11	168	Alcorn	333	Maryland	315
Steals Per Game (348 ranked)	251	11	6.7	Alcorn	14.5	Maryland	12.6
Three Pt FG Defense (348 ranked)	159	9	30.7	Old Dominion	23.3	Indiana	26.2
Three-Point Field Goals Attempted (150 ranked)	96	5	498	FGCU	899	Ohio St.	563
Three-Point Field Goals Made (348 ranked)	80	5	166	FGCU	300	lowa	191
Three-Point Field Goals Per Game (348 ranked)	115	6	6.6	FGCU	11.5	lowa	7.6
Three-Point Field-Goal Percentage (348 ranked)	84	7	33.3	Baylor	41.3	lowa	36.7
Turnover Margin (348 ranked)	230	12	-1.12	FGCU	10.35	Maryland	7.28
Turnovers Forced (348 ranked)	321	14	13.08	Alcorn	27.43	Maryland	22.32
Turnovers Per Game (348 ranked)	68	4		FGCU		Northwestern	12.0
Won-Lost Percentage (348 ranked)	88	7	64.0	South Carolina		Northwestern	87.5
,				Stony Brook	96.0		

		National	Conference			Conference			
Statistic	Player	Rank	Rank	Value	National Leader	Value	Conference Leader	Value	
Assist Turnover Ratio (250 ranked)	Hannah Whitish	111	8	1.71	Kelly Campbell, DePaul	5.54	Sydney Wood, Northwestern	2.76	
	Sam Haiby	180	15	1.41					
Assists (148 ranked)					Sabrina Ionescu, Oregon	205	Kathleen Doyle, Iowa	160	
Assists Per Game (249 ranked)	Hannah Whitish	204	10	3.5	Sabrina Ionescu, Oregon	8.5	Kathleen Doyle, Iowa	6.4	
	Sam Haiby	214	13	3.4					
Blocked Shots (147 ranked)	Kate Cain	3	1	86	Sara Hamson, BYU	101	Kate Cain, Nebraska	86	
Blocked Shots Per Game (224 ranked)	Kate Cain	3	1	3.44	Sara Hamson, BYU	4.39	Kate Cain, Nebraska	3.44	
Defensive Rebounds per Game (29 ranked)					Ellie Harmeyer, Belmont	9.6			
Double Doubles (46 ranked)					Unique Thompson, Auburn	19	Taiye Bello, Minnesota	11	
Field Goal Attempts (148 ranked)					Vivian Gray, Oklahoma St.	452	Lindsey Pulliam, Northwestern	426	
Field Goals Made (148 ranked)					Chelsey Perry, UT Martin	213	Naz Hillmon, Michigan Kamaria McDaniel, Penn St.	164 164	
							Lindsey Pulliam, Northwestern	164	
Field-Goal Percentage (250 ranked)					Monika Czinano, Iowa	70.1	Monika Czinano, Iowa	70.1	
Final Points (200 ranked)	Leigha Brown	169	12	344	Chelsey Perry, UT Martin	554	Kamaria McDaniel, Penn St.	485	
Free Throw Attempts (146 ranked)	Leigha Brown	52	7	129	Keni Jo Lippe, Oral Roberts	198	Kamaria McDaniel, Penn St.	164	
Free Throws Made (148 ranked)	Leigha Brown	34	4	100	Keni Jo Lippe, Oral Roberts	158	Kathleen Doyle, Iowa	122	
Free-Throw Percentage (250 ranked)	Leigha Brown	158	6	77.5	Jaylyn Agnew, Creighton	93.3	Makenzie Meyer, Iowa	83.3	
Minutes Played (150 ranked)					Dor Saar, Maine	1006:10	Ali Patberg, Indiana	922:50	
Minutes Played Per Game (150 ranked)					Rose Caverly, Vermont	39.40	Arella Guirantes, Rutgers	36.25	
Offensive Rebounds per Game (30 ranked)					Antoinette Lewis, South Alabama	5.2	Naz Hillmon, Michigan	4.2	
Points Per Game (244 ranked)					Stella Johnson, Rider	24.9	Kamaria McDaniel, Penn St.	19.4	
Rebounds (149 ranked)	Kate Cain	132	9	186	Ila Lane, UC Santa Barbara	298	Taiye Bello, Minnesota	238	
Rebounds Per Game (240 ranked)	Kate Cain	196	9	7.4	Natalie Kucowski, Lafayette	13.4	Taiye Bello, Minnesota	9.9	
Steals (142 ranked)					Stephanie Karcz, Loyola Maryland	125	Veronica Burton, Northwestern	83	
Steals Per Game (247 ranked)					Stephanie Karcz, Loyola Maryland	5.43	Veronica Burton, Northwestern	3.46	
Three-Point Field Goals Attempted (149 ranked)	Hannah Whitish	90	5	147	Taylor Robertson, Oklahoma	261	Karissa McLaughlin, Purdue	169	
Three-Point Field Goals Made (147 ranked)	Hannah Whitish	62	6	56	Taylor Robertson, Oklahoma	112	Taylor Mikesell, Maryland	65	
Three-Point Field Goals Per Game (250 ranked)	Hannah Whitish	103	6	2.24	Taylor Robertson, Oklahoma	4.67	Taylor Mikesell, Maryland	2.60	
Three-Point Field-Goal Percentage (178 ranked	Hannah Whitish	66	5	38.1	Abi Scheid, Northwestern	50.0	Abi Scheid, Northwestern	50.0	
Triple Doubles (3 ranked)					Sabrina Ionescu, Oregon	6			

NCAA Statistics

Northwestern - 2019-20 Women's Basketball Ranking Summary thru games 02/13/2020

Statistic	National	Conference	Value	National Leader	Value	Conference	Value
Statistic	Rank	Rank	Value		Value	Leader	value
Assist Turnover Ratio (348 ranked)	4	1	1.49	Oregon	1.84	Northwestern	1.49
Assists (348 ranked)	11	3	432	Drake	529	lowa	496
Assists Per Game (348 ranked)	10	2	18.0	Baylor	22.7	lowa	19.8
Blocked Shots (347 ranked)	91	9	92	South Carolina	205	Nebraska	157
Blocked Shots Per Game (347 ranked)	96	6	3.8	South Carolina	8.2	Nebraska	6.3
Defensive Rebounds per Game (30 ranked)				Oregon St.	32.1	Nebraska	28.8
Fewest Fouls (345 ranked)	37	1	337	Penn	245	Northwestern	337
Fewest Turnovers (348 ranked)	21	1	289	Penn	215	Northwestern	289
Field-Goal Percentage (348 ranked)	52	6	43.4	Baylor	50.6	lowa	48.2
Field-Goal Percentage Defense (348 ranked)	63	5	37.0	Baylor	30.3	Rutgers	34.0
Free Throw Attempts (347 ranked)	82	8	438	Troy	609	Indiana	505
Free Throws Made (348 ranked)	87	9	301	Denver	420	lowa	366
Free-Throw Percentage (348 ranked)	182	8	68.7	William & Mary	80.3	Minnesota	76.1
Offensive Rebounds per Game (30 ranked)				Troy	23.3	Maryland	15.4
Personal Fouls Per Game (348 ranked)	20	1	14.0	UConn	11.0	Northwestern	14.0
Rebound Margin (348 ranked)	194	11	0.0	Troy	15.2	Maryland	7.8
Rebounds (348 ranked)	187	13	871	Troy	1,269	Maryland	1,031
Rebounds Per Game (348 ranked)	236	13	36.29	Troy	55.17	Maryland	41.24
Scoring Defense (348 ranked)	25	2	56.0	Princeton	48.5	Rutgers	55.4
Scoring Margin (348 ranked)	22	2	14.8	Baylor	33.4	Maryland	24.7
Scoring Offense (348 ranked)	67	8	70.8	Oregon	85.9	Maryland	81.9
Steals (348 ranked)	19	2	254	Alcorn	333	Maryland	315
Steals Per Game (348 ranked)	25	2	10.6	Alcorn	14.5	Maryland	12.6
Three Pt FG Defense (348 ranked)	84	4	29.2	Old Dominion	23.3	Indiana	26.2
Three-Point Field Goals Attempted (150 ranked)				FGCU	899	Ohio St.	563
Three-Point Field Goals Made (348 ranked)	154	9	140	FGCU	300	lowa	191
Three-Point Field Goals Per Game (348 ranked)	177	8	5.8	FGCU	11.5	lowa	7.6
Three-Point Field-Goal Percentage (348 ranked)	37	4	35.3	Baylor	41.3	lowa	36.7
Turnover Margin (348 ranked)	15	2	6.46	FGCU	10.35	Maryland	7.28
Turnovers Forced (348 ranked)	70	2	18.50	Alcorn	27.43	Maryland	22.32
Turnovers Per Game (348 ranked)	13	1	12.0	FGCU	10.5	Northwestern	12.0
Won-Lost Percentage (348 ranked)	14	1	87.5	South Carolina	96.0	Northwestern	87.5
				Stony Brook	96.0		

Statistic	Player	National Rank	Conference Rank	Value	National Leader	Value	Conference Leader	Value
Assist Turnover Ratio (250 ranked)	Sydney Wood	10	1		Kelly Campbell, DePaul	5.54	Sydney Wood, Northwestern	2.76
Assists (148 ranked)	Veronica Burton	19 30	2	2.47	Sabrina Ionescu. Oregon	205	Kathleen Dovle, Iowa	160
Assists Per Game (249 ranked)	Veronica Burton Sydney Wood	37 238	3		Sabrina Ionescu, Oregon		Kathleen Doyle, Iowa	6.4
Blocked Shots (147 ranked)	Abbie Wolf	118	7	32	Sara Hamson, BYU	101	Kate Cain, Nebraska	86
Blocked Shots Per Game (224 ranked)	Abbie Wolf	124	6	1.33	Sara Hamson, BYU	4.39	Kate Cain, Nebraska	3.44
Defensive Rebounds per Game (29 ranked)					Ellie Harmeyer, Belmont	9.6		
Double Doubles (46 ranked)					Unique Thompson, Auburn	19	Taiye Bello, Minnesota	11
Field Goal Attempts (148 ranked)	Lindsey Pulliam	4	1	426	Vivian Gray, Oklahoma St.	452	Lindsey Pulliam, Northwestern	426
Field Goals Made (148 ranked)	Lindsey Pulliam	22	1	164	Chelsey Perry, UT Martin	213	Naz Hillmon, Michigan Kamaria McDaniel, Penn St. Lindsey Pulliam, Northwestern	164 164 164
Field-Goal Percentage (250 ranked)	Abbie Wolf	33	3	54.5	Monika Czinano, Iowa	70.1	Monika Czinano, Iowa	70.1
Final Points (200 ranked)	Lindsey Pulliam	16	3	457	Chelsey Perry, UT Martin	554	Kamaria McDaniel, Penn St.	485
Free Throw Attempts (146 ranked)	Lindsey Pulliam	50	6	130	Keni Jo Lippe, Oral Roberts	198	Kamaria McDaniel, Penn St.	164
Free Throws Made (148 ranked)	Lindsey Pulliam	46	6	96	Keni Jo Lippe, Oral Roberts	158	Kathleen Doyle, Iowa	122
Free-Throw Percentage (250 ranked)	Veronica Burton Lindsey Pulliam	170 216	8 11	76.9 73.8	Jaylyn Agnew, Creighton	93.3	Makenzie Meyer, Iowa	83.3
Minutes Played (150 ranked)	Abi Scheid	115	10	816:37	Dor Saar, Maine	1006:10	Ali Patberg, Indiana	922:50
Minutes Played Per Game (150 ranked)					Rose Caverly, Vermont	39.40	Arella Guirantes, Rutgers	36.25
Offensive Rebounds per Game (30 ranked)					Antoinette Lewis, South Alabama	5.2	Naz Hillmon, Michigan	4.2
Points Per Game (244 ranked)	Lindsey Pulliam	25	3	19.0	Stella Johnson, Rider	24.9	Kamaria McDaniel, Penn St.	19.4
Rebounds (149 ranked)					IIa Lane, UC Santa Barbara	298	Taiye Bello, Minnesota	238
Rebounds Per Game (240 ranked)					Natalie Kucowski, Lafayette	13.4	Taiye Bello, Minnesota	9.9
Steals (142 ranked)	Veronica Burton Sydney Wood	6 102	1 5	83 47	Stephanie Karcz, Loyola Maryland	125	Veronica Burton, Northwestern	83
Steals Per Game (247 ranked)	Veronica Burton Sydney Wood	8 143	1 6	3.46 1.96	Stephanie Karcz, Loyola Maryland	5.43	Veronica Burton, Northwestern	3.46
Three-Point Field Goals Attempted (149 ranked)					Taylor Robertson, Oklahoma	261	Karissa McLaughlin, Purdue	169
Three-Point Field Goals Made (147 ranked)	Abi Scheid	50	4	58	Taylor Robertson, Oklahoma	112	Taylor Mikesell, Maryland	65
Three-Point Field Goals Per Game (250 ranked)	Abi Scheid	64	4	2.42	Taylor Robertson, Oklahoma	4.67	Taylor Mikesell, Maryland	2.60

NEBRASKA RADIO & TV ROSTER



Makenzie Helms 5-8, Freshman, Guard East Haven, Connecticut



Trinity Brady 5-11, Freshman, Guard Indianapolis, Indiana



Hannah Whitish 5-9, Senior, Guard Barneveld, Wisconsin



Sam Haiby 5-9, Sophomore, Guard Moorhead, Minnesota



Nicea Eliely 6-1, Senior, Guard Colorado Springs, Colorado



Kristian Hudson 5-5, Senior, Guard Birmingham, Alabama



Ashtyn Veerbeek 6-2, Sophomore, Forward Sioux Center, Iowa



Grace Mitchell 6-2, Senior, Forward Wellington, Kansas



Kate Cain 6-5, Junior, Center Middletown, New York



Leigha Brown 6-1, Sophomore, Guard Auburn, Indiana



Taylor Kissinger 6-1, Junior, Guard/Forward Minden, Nebraska



Isabelle Bourne 6-2, Freshman, Forward Canberra, Australia



Kayla Mershon 6-3, Sophomore, Forward Chanhassen, Minnesota



Ashley Rudolph Athletic Trainer Fourth Season



Stuart Hart Strength & Conditioning Coach Third Season





Tom Goehle Assistant Coach Fourth Season



Chuck Love Assistant Coach Fourth Season



Tandem Mays Assistant Coach Fourth Season



Amy Williams Head Coach Fourth Season