

STANFORD BASEBALL







CONTACT: Tyler Geivett > 650.313.9338 > tgeivett@stanford.edu

2022 SCHEDULE

H: 26-7 | A: 13-8 | N: 8-3

FEBRU	JARY (6-2)	
Fri.	18	Cal State Fullerton	W, 1-0
Sat.	19	Cal State Fullerton	L, 11-0
Sun.	20	Cal State Fullerton	W, 11-1
Tue.	22	Santa Clara	W, 5-0 🖁
Fri.	25	vs. Louisiana !	W, 5-1 7
Sun.	27	vs. Indiana !	W, 13-0 (7) 7
00		vs. #2 Arkansas !	W, 5-0 7
Mon.	28	at UTSA	L, 6-5 (10)
1.1011.	20	4013/1	L, 0 3 (10)
MARC	H (6-6)	1	
Fri.	4	CSUN	L, 9-3
Sat.	5	CSUN	W, 6-2
Sun.	6	CSUN	W, 3-2
Fri.	11	Oregon *	L, 4-3
Sat.	12	Oregon *	L, 16-13
Sun.	13	Oregon *	W, 10-6
Sat.	19	at #16 Arizona *	L, 3-2 🗑
Sun.	20	at #16 Arizona *	L, 6-5
Mon.	21	at #16 Arizona *	L, 10-3
Fri.	25		
Sat.		Washington State *	W, 8-7 (12)
	26	Washington State *	W, 7-1
Sun.	27	Washington State *	W, 8-3
APRIL	/12 E\		
Fri.	1	at #3 Oregon State *	W, 1-0 (10) 🗑
Sat.	2		L, 3-2 (11)
		at #3 Oregon State *	
Sun. Tue.	3	at #3 Oregon State *	W, 8-5 🐨
rue. Fri.	5	Saint Mary's	L, 8-1
	8	Arizona State *	W, 8-0
Sat.	9	Arizona State *	W, 10-6
Sun.	10	Arizona State *	W, 16-10
Tue.	12	San Francisco	W, 6-5
Thu.	14	at #12 UCLA *	W, 9-1 🖤
Fri.	15	at #12 UCLA *	L, 5-4 🧱
Sat.	16	at #12 UCLA *	W, 11-0 🦁
Tue.	19	at Cal Poly	W, 10-8
Fri.	22	vs. Grand Canyon ^	W, 11-1
Sat.	23	vs. Grand Canyon ^	L, 5-1
		at San Diego State	W, 9-6
Sun.	24	at San Diego State	W, 6-4
Fri.	29	at Washington *	L, 4-3
Sat.	30	at Washington *	W, 6-2
MAY (1			
Sun.	1	at Washington *	L, 11-10
Tue.	3	UC Davis	W, 16-6
Fri.	6	California *	W, 6-2 🦁
Sat.	7	California *	W, 8-7 🕎
Sun.	8	California *	W, 11-3 🦁
Tue.	10	at San Francisco	W, 9-7
Fri.	13	at Utah *	W, 5-0
Sat.	14	at Utah *	W, 8-2
Sun.	15	at Utah *	W, 7-6
Tue.	17	at Santa Clara	W, 19-0
Thu.	19	USC *	W, 7-1 👻
Fri.	20	USC *	W, 22-3 🤎
Sat.	21	USC *	W, 12-5 🖁
Wed.	25	vs. Arizona State #	W, 6-3 🖁
Thu.	26	vs. Arizona #	W, 15-8 🦁
Sat.	28	vs. Arizona #	W, 5-4 🖁
Sun.	29	vs. #4 Oregon State #	W, 9-5 = ²
		ŭ	, –
JUNE			
Fri.	3	Binghamton %	W, 20-7 📑
Sat.	4	#13 Texas State %	L, 5-2 ₹
Sun.	5	#20 UC Santa Barbara %	W, 8-4 💳
		#13 Texas State %	W, 8-4 ≡ ∪
Mon.	6	#13 Texas State %	W, 4-3 🚾
Sat	11	Connecticut &	I 13-12 ₩

OVERALL: 47-18 | PAC-12: 21-9

LEADING OFF

STANFORD made its second consecutive appearance in the College World Series ... entered the CWS ranked No. 1 in the nation according to Collegiate Baseball, No. 2 in the D1Baseball, Baseball America and NCBWA polls, and No. 4 in the USA Today Coaches poll ... finished the year ranked No. 5 in the D1Baseball Poll, No. 6 in the USA Today Coaches Poll and No. 7 according to NCBWA, Baseball America and College Baseball Foundation ... carried the No. 2 national seed into the NCAA tournament ... won both the Pac-12 regular season and tournament championships .. hosted a regional for the 20th time in program history and won a bracket featuring No. 13 Texas State, No. 20 UC Santa Barbara and Binghamton to advance to the super regionals ... defeated Connecticut in the super regional round and is now 12-3 in super regional games played at Sunken Diamond and has advanced to the College World Series in all six seasons it has hosted a super regional - doing so in five consecutive years from 1999 through 2003 before this season ... with a win over Connecticut on June 13, the Cardinal is 10-0 in winner-take-all postseason games played at Sunken Diamond ... won five elimination games during the regional and super regional rounds to advance to Omaha ... made its 18th College World Series appearance (37th postseason appearance overall), including its second in as many seasons ... 18 appearances are seventhmost in the nation ... owns a 41-33 overall record at the College World Series ... is the only D1 program to host a regional in each of the last five tournaments ... owns a 159-86 (.649) all-time record in 37 postseasons, including a 78-22 (.780) record in games played at Sunken Diamond . went 16-1 in the month of May while hitting .339 with 33 doubles, six triples and 48 RBIs to outscore opponents 175-73 ... won 22 of the last 26 games, 25 of 31, 28 of 35, 33 of 41, and 38 of 48 ... managed a 17-game win streak from May 3 - June 3 - the second-longest unbeaten streak for the Cardinal since opening the 1998 season 16-0-1 ... it was also the longest win streak since winning a program-record 18 straight from April 16 - May 24, 1996 ... Stanford finished the regular season having swept Cal, Utah and USC in the final three weekend series of the year ... the last time Stanford swept three consecutive series was in 1996 - 4/19 - 4/21/96 at Arizona, 4/26 - 4/28/96 vs. UCLA, 5/3 - 5/5/96 vs. California ... has led all teams in postseason home runs the last two years (22 in 2021; 23 in 2022) ... scored first in 35 of 65 games this year and went 26-9 when scoring first ... batted .321 with 163 runs scored, 37 doubles, five triples and 41 home runs over the last six series in Pac-12 play ... went 4-0 and hit .354 with eight doubles, two triples and 11 home runs to win the Pac-12 Tournament championship ... ranked second in the Pac-12 in average (.309) and led the Conference in slugging (.536) and home runs (118) while hitting 71 in the last 27 games overall ... also led the Pac-12 in shutouts (9) and ranked third in FRA (4.23).

2022 STANFORD BASEBALL YEAR IN REVIEW

- BRETT BARRERA ABCA All-Region second team ... second team All-America according to College Baseball Foundation ... All-Pac-12 first team . hit .372 in the regular season to claim the Pac-12 batting crown ... was named Karbach Round Rock Classic Tournament MVP (.636, 2 R, 2B, 2 HR, 8 RBIs) ... led the team in batting average (.351) and was second in triples (3) and doubles (19) ... had a seven-game hit streak end on March 5 and a pair of eight-game hit streaks snapped on March 27 and May 28, but hit safely in 52 of his 63 games with an at bat this year - including 28 of his last 32 overall ... had an 11-game hit streak snapped at Utah on May 13 (.404, 19x47, 12 R, 2B, 3B, 2 HR, 8 RBIs) ... had a string of 42 straight games having reached base snapped on May 28, but reached in all but four of his starts ... hit .372 (45 for 121) with 29 runs scored, 11 doubles, a triple, five homers and 28 RBIs in Pac-12 play ... posted a team-best 29 multi-hit games ... CoSIDA Academic All-District.
- DREW BOWSER was named ABCA All-Region second team ... Pac-12 All-Tournament after batting .444 (8 for 18) and connecting for four home runs and two doubles while scoring six runs and driving in eight to post a 1.222 slugging percentage ... hit .286 (6 for 21) with six runs scored, a double, three home runs and eight RBIs in the Stanford Regional to earn a spot on the All-Regional team ... strung together a 17-game hit streak from May 14 - June 12 (.371, 26x70, 23 R, 4 2B, 3B, 12 HR, 27 RBIs) ... belted a pair of home runs vs. Connecticut on June 11 ... six homers and drove in 12 runs during the postseason run ... six home runs were the most of any player in the postseason.
- ADAM CRAMPTON Pac-12 Defensive Player of the Year ... All-Pac-12 defensive team ... All-Stanford Regional after batting .313 (5 for 16) with four RBIs ... named Pac-12 All-Tournament after hitting .467 (7 for 15) with two runs scored, a double and three RBIs while playing perfect defense .. named to Karbach Round Rock Classic All-Tournament team (.364, R, 22B, 3 RBIs) ... third career home run was a go-ahead two-run shot in the fifth inning at San Francisco (May 10) ... batted .424 (14 for 33) with four runs scored, three doubles, a triple and seven RBIs in the postseason ... had five postseason sac bunts to lead all players and finish the year with 13 overall - the second-most in a season in Stanford history.
- DAVID ESQUER was named Pac-12 Coach of the Year for the second time while at Stanford (2018) and third overall (2001, California) ABCA West Region Coach of the Year ... won his 100th game at the helm of the program on March 4, 2021 as Stanford walked off with a 7-6 victory over San Francisco in 10 innings ... 700th career win came in a 5-4 triumph vs. Arizona on May 28 at Pac-12 Tournament ... has amassed a 182-72 overall record at Stanford and owns a 707-539-2 record as a Division I head coach (18 seasons at California) 717 win percentage at Stanford is the best in program history ... 300th career Pac-12 win came against USC on May 21 to claim sole possession of 2022 Pac-12 title ... made his ninth postseason appearance as a head coach (fourth with Stanford) ... previously guided California to Omaha in 2011 while earning National Coach of the Year honors.
- $\textbf{CARTER GRAHAM} \ Second-team \ All-America \ by \ Baseball \ America \ and \ third-team \ All-America \ according to \ Collegiate \ Baseball \ and \ Perfect \ Game$... ABCA All-Region first team ... All-Pac-12 first team ... named All-Stanford Regional after hitting .313 (5 for 16) with four runs scored, a double, two homers and seven RBIs ... had a 15-game hitting streak from February 27-March 27 (.410, 17 R, 3 2B, 6 HR, 20 RBIs) ... hit safely in all but 12 games he played this year, including 49 of his last 59 overall ... had an eight-game hitting streak snapped on April 15 (.406, 13x32, 11 R, 3 2B, 3 HR, 15 RBIs) ... led the team in RBIs (79) and home runs (22), was second in runs scored (64), and third in average (.331) ... led the Pac-12 in homers . 22 homers were fourth-most in Stanford history while the 79 RBIs were sixth-most ... collected an RBI in 40 of 64 games played this season including a string of six straight from Feb. 25 - March 5 ... collected multiple RBIs in five straight games from April 8-14 ... first two career home runs came at UTSA on Feb. 28 ... added a multi-homer game vs. UC Davis on May 3 and one more vs. No. 13 Texas State in an elimination game on June 5 ... hit .365 (46 for 126) with 34 runs scored, seven doubles, 11 homers and 42 RBIs in Pac-12 play ... posted 24 multi-hit games and a team-best 22 multi-RBI contests ... CoSIDA Academic All-District.
- KODY HUFF All-Pac-12 first team ... batted .412 (7 for 17) with seven runs scored, a double, a homer and three RBIs to earn Stanford All-Regional honors ... named to Karbach Round Rock Classic All-Tournament team (.500, 4 R, 2B, HR, 2 RBIs) ... led the team in doubles (21) ... compiled 16 multi-RBI games ... batted .368 (7 for 19) with two doubles, two homers and six RBIs over a five-game hit streak from March 26-April 3 ... hit .500 (7 for 14) with five runs scored, a double, two homers and seven RBIs in the series vs. California - totaling multiple hits and multiple RBIs in all three games ... launched a pair of home runs while finishing 3 for 5 with five runs scored and four RBIs vs. Arizona on May 26 (second career multi-homer game) ... belted a grand slam in a six-run fourth inning vs. Connecticut to help punch Stanford's ticket to Omaha on June 13 ... carried a six-game hit streak into the College World Series (.458, 11x24, 6 R, 2B, 2 HR, 10 RBIs) ... hit .333 (12 for 36) with nine runs scored, two doubles, two homers and 10 RBIs in the postseason ... CoSIDA Academic All-District.
- BROCK JONES Second-team All-America by D1Baseball and third-team All-American according to Baseball America and the ABCA ... ABCA All-Region first team ... ABCA Gold Glove winner ... All-Pac-12 first team ... All-Pac-12 defensive team ... homered in six straight games from May 15 to May 25 ... led the team in runs scored (78), triples (5) and on-base percentage (.451) while ranking second in home runs (21) and first in slugging (.664) ... 21 homers ranked eighth in Stanford history while 78 runs scored were fifth ... had a six-game hit streak snapped on April 1 (.333, 8 R, 2B, 3B, 2 HR, 6 RBIs) and an 11-game streak end on May 6 (.413, 19x46, 16 R, 2 2B, 3B, 6 HR, 19 RBIs) ... multiple hits in five of six games from

BY THE NUMBERS

Stanford was +82 in home runs this

118 while allowing just 36.

- launching a program-record

Stanford hit 23 home runs in the

postseason to lead all teams for the

second straight year.

Stanford made its 18th appearance in the College World Series - advancing for the second straight year.

Stanford posted nine shutouts this season - second in the nation and fifth-most in program history.

All times Pacific | Home Games in Bold

- * Pac-12 Conference game | ! Round Rock Classic ^ Game played at SDSU | # Pac-12 Tournament % Stanford Regional | & Stanford Super Regional

College World Series

11

12

13

18

20

Sat.

Sun.

Mon.

Sat.

Mon.

Pac-12 Networks | 🗲 FloBaseball | 🧮 ESPN Networks

Connecticut &

Connecticut &

Connecticut &

#23 Arkansas \$

#25 Auburn \$

L. 13-12 =

W, 8-2 =2

L. 17-2

L, 6-2 🧧

W, 10-5 =2

April 23-May 3 ... 23 multi-hit games and 16 multi-RBI contests ... reached in all but two games this year ... hit safely in 31 of his last 35 games while launching 18 homers over the span ... connected for two homers and a double at No. 12 UCLA on April 16 ... homered twice, doubled and managed a career-best seven RBIs as part of a 3 for 4 day vs. UC Davis on May 3 ... launched a pair of solo homers on May 13 at Utah and posted his sixth career multi-homer game (fourth of the season) when he hit three against Connecticut on June 11 ... managed 55 walks to average 0.85 per game ... hit .350 (41 for 117) with 42 runs scored, seven doubles, three triples, 13 homers and 30 RBIs in Pac-12 play ... finished the year on an eight-game hit streak (.382, 13x34, 9 R, 3 2B, 4 HR, 9 RBIs) ... COSIDA Academic All-America second team and Academic All-District ... consensus preseason All-America selection ... named an All-American according to Baseball America, D1Baseball and Perfect Game (second team) in 2021 ... played for 2021 USA Baseball Collegiate National Team.

- » VINCENT MARTINEZ homered in all three games and batted .455 (5 for 11) with four runs scored, four homers and nine RBIs in the series sweep of ASU ... batted .250 (12 for 48) with nine runs scored, three doubles, five homers and 10 RBIs in Pac-12 play.
- QUINN MATHEWS ABCA All-Region second team ... All-Pac-12 honorable mention ... posted a 9-2 record with a 3.08 ERA and nine saves over 27 appearances (nine starts) ... began the year as a starter but moved to the bullpen to shore up the back end of games for the Cardinal ... struck out 111 over 99 1/3 innings (10.01 strikeouts per game) while limiting opponents to a .213 average against ... finished second in the Pac-12 in ERA, wins, strikeouts, saves and hits allowed per game (6.98) ... nine saves were eighth-most in Stanford history ... was the nation's only pitcher with both nine wins and nine saves this year ... Karbach Round Rock Classic All-Tournament Team .. Stanford All-Regional team ... three-time Pac-12 Pitcher of the Week (February 28, March 28, April 18) ... the first pitcher to be honored three times in the same season since UCLA's Ryan Garcia in 2019 and first Stanford pitcher to capture this award three times in the same season since Mark Appel in 2013 ... 10 strikeouts with two hits allowed over six shutout innings to earn victory vs. No. 2 Arkansas (Feb. 27) ... earned Pac-12 and National Pitcher of the Week for his start vs. the Razorbacks ... seven shutout innings, allowing three hits and two walks with a career-best 11 strikeouts, to collect the victory vs. Washington State (March 26) ... earned Pac-12 Pitcher of the Week for his effort ... posted a win and a save while striking out 13 in eight innings over two appearances at No. 3 Oregon State (April 1-3) ... closed out a 1-0 shutout on April 1 by working a 1-2-3 10th inning with two strikeouts to record first career save ... returned on April 3 to strike out a career-high tying 11 batters over seven relief innings ... threw 120 pitches over the seven innings, striking out two in a 1-2-3 eighth inning before striking out the side in order in the ninth to collect the victory ... seven shutout innings with eight strikeouts at No. 12 UCLA to earn a victory (April 16) ... claimed his third Pac-12 Pitcher of the Week selection ... earned the save after pitching the final 4 2/3 innings with seven strikeouts vs. USC (May 21) ... pitched the final six innings of an NCAA elimination game to earn the victory over UCSB (June 5) ... recorded a pair of six-out saves in the super regional vs. Connecticut (6 IP, 4 H, ER, 4 BB, 8 K).
- » BRADEN MONTGOMERY Pac-12 Freshman of the Year ... Collegiate Baseball and Perfect Game Freshman All-American and a second-team Freshman All-American according to NCBWA... All-Pac-12 honorable mention ... was a semifinalist for the 2022 John Olerud Two-Way Player of the Year ... hit safely in eight straight games from March 20-April 3 ... homered in all three games and batted .462 (6 for 13) with four runs scored, a double, three homers and nine RBIs in the series sweep of ASU ... made collegiate debut on Opening Day vs. Cal State Fullerton, striking out a pair to record his first career save in a 1-0 shutout victory ... debuted in the field on February 20 and went 3 for 5 with two homer runs, six RBIs and three runs scored ... first freshman with a multi-homer game since Alex Blandino hit two vs. Arizona State on April 20, 2012 ... added a second multi-homer game vs. Grand Canyon on April 22 ... homered and collected the save in a 3-2 win vs. CSUN on March 6 ... 18 home runs ranked third on the team and were a Stanford freshman record.
- EDDIE PARK was named Most Outstanding Player at Stanford Regional after batting .700 (14 for 20) with five runs scored, a double and two RBIs ... hit safely in all but 15 games with an at bat this year and reached in all but five ... finished the year on a 13-game hit streak (.520, 26x50, 11 R, 4 2B, 4 RBIs) ... first 41 career hits were singles, but his 42nd and 43rd were doubles ... now owns nine doubles and a triple as part of his 94 career hits ... batted .538 (21 for 39) with nine runs scored, three doubles and two RBIs during the postseason this year ... 21 hits were tied with Tommy Troy for the most of any player in the postseason.
- » TOMMY TROY hit .600 (12 for 20) with eight runs scored, four doubles, three homers and seven RBIs to earn All-Regional honors at the Stanford Regional ... solo home run tied the game at 3-3 in the bottom of the ninth of championship final vs. No. 13 Texas State in regional round ... batted .500 (21 for 42) with 12 runs scored, five doubles, five homers and nine RBIs during the postseason run ... 41 total bases during the NCAA tournament led all postseason participants, while his 21 hits were tied for most with Eddie Park ... was named to Karbach Round Rock Classic All-Tournament team (.455, 2 R, 2B, RBI).
- ALEX WILLIAMS First-team All-America by Collegiate Baseball and College Baseball Foundation, second-team All-America by NCBWA and third-team by the ABCA ... ABCA All-Region first team ... Pac-12 Pitcher of the Year ... Pac-12 Scholar-Athlete of the Year ... All-Pac-12 first team ... All-Pac-12 defensive team ... College Baseball Foundation National Pitcher of the Year Semifinalist ... managed a quality start in nine of his 18 starts this season ... went 8-4 with a 3.20 ERA while striking out 96 compared to 25 walks over 101 1/3 innings ... ranked third in Pac-12 in ERA, wins and strikeouts ... held opponents to a .229 average against and posted a pair of complete games . went 6-0 with a 0.45 ERA over his last eight starts in the regular season ... 5-0 with a 1.36 ERA and 64 strikeouts over 10 starts in Pac-12 play this year (10 ER in 66 1/3 IP) ... earned the win on Opening Day after tossing three scoreless innings vs. Cal State Fullerton (Feb. 18) allowed one run on three hits with six strikeouts over five innings to earn the victory over Louisiana from the Karbach Round Rock Classic (Feb. 25) ... no decision in a 1-0 Cardinal victory at No. 3 Oregon State after tossing 6 1/3 scoreless with three strikeout (April 1) three-hit shutout with six strikeouts to beat Arizona State and earn Pac-12 Pitcher of the Week (April 8) ... earned the victory at No. 12 UCLA after tossing five innings and allowing an unearned run with eight strikeouts (April 14) ... tossed eight innings and allowed one run on seven hits and two walks with five strikeouts to earn the victory vs. Grand Canyon (April 22) ... allowed two unearned runs on four hits with seven strikeouts over 8.1/3 innings to beat Cal (May 6) to earn Pac-12 Pitcher of the Week ... eight shutout frames on 88 pitches while allowing three hits and striking out six in a victory at Utah (May 13) ... complete game allowing one run on four hits with four strikeouts vs. USC in final regular-season start (May 19) ... CoSIDA Academic All-America and Academic All-District ... Tom Hansen Conference Medal winner ... Senior CLASS Award finalist ... Senior CLASS Award All-America first team.

A LOOK BACK

- Stanford posted a 47-18 overall record and a 21-9 mark in the Pac-12 en route to an appearance in the 2022 College World Series the 18th in program history and second in as many years.
- » The Cardinal also claimed the Pac-12 regular season title for the second time with David Esquer at the helm (2018) and won the inaugural Pac-12 tournament championship.
- » Putting together one of the best runs of baseball in program history, Stanford strung together a 17-game win streak from May 3 to June 3 the longest unbeaten streak since beginning the 1998 season 16-0-1 and the longest win streak since winning a program-best 18 straight from April 16 May 24, 1996.
- The Cardinal finished the year having won 22 of the last 26, 25 of 31, 28 of 35, 33 of 41, and 38 of 48 overall.
- » Stanford set a program record with 118 home runs and finished second in the nation in shutouts (9).
- » For the second consecutive season, the Cardinal led all teams in postseason homers (23) ... Stanford also led the field in hits (128) and doubles (24).

REPRESENTING THE GOLDEN STATE & THE PAC-12

- » Stanford was the last Division I baseball team from California still competing in the NCAA Tournament at the start of super regionals
- » The Cardinal were joined by UC Santa Barbara (Stanford Regional), UCLA (Auburn Regional) and San Diego (Corvallis Regional) in the tournament field.
- Stanford was also the last team from California competing a year ago the only team from California to reach a super regional.
- » Oregon State hosted Auburn in a super regional, but was defeated in a winner-take-all game on Monday leaving Stanford as the last Pac-12 school remaining.

	202	P	AC-12 PRESEASON PO	DLL					
SCHOOL	PAC-12	%	GB	OVERALL	%	STRK	NO	SCHOOL (1ST)	PTS
Stanford	21-9	.700	-	47-18	.723	L2	1.	Stanford (8)	98
Oregon State	20-10	.667	1	48-18	.727	L1	2.	Oregon State (1)	84
UCLA	19-11	.633	2	40-24	.625	L1	3.	Arizona	77
Oregon	18-12	.600	3	36-25	.590	L1	4.	UCLA (2)	75
Arizona	16-14	.533	5	39-25	.609	L1	5.	Oregon	70
Washington	14-16	.467	7	30-26	.536	L2	6.	California	53
California	14-16	.467	7	29-27	.518	L2	7.	Arizona State	46
Arizona State	13-17	.433	8	26-32	.448	L1	8.	USC	34
Washington State	12-18	.400	9	27-26	.509	W4		Washington State	34
Utah	10-20	.333	11	26-27-1	.481	L3	10.	Washington	19
USC	8-22	.267	13	25-28	.472	L3	11.	Utah	15

	QUICK FACTS
UNIVERSITY INFORMATION	
Location	Stanford, Calif
	1891
	16,937 (7,645 undergraduate
	Cardina
	Cardinal and White
	Pac-12
	Persis Drel
	Bernard Mui
	Jeff Kosef
	1-800-STANFORI
	.Klein Field at Sunken Diamond
	2,113 Seats 4,000 Tota
	335-400-33!
	www.gostanford.con
	G
BASEBALL STAFF	
Clarke & Elizabeth Nelson Direct	or of Baseball David Esque
	Fifth at Stanford, 23rd overal
	Stanford '8'
	182-72
	82-34
	707-539-2
	300-292
	oach Thomas Eager (fifth season . Steve Rodriguez (third season
	Andre Mercurio (first season
	Jeanette Morgant
	s CoordinatorCJ Bake
video, recimology will divide	5 coordinatore5 bane
Position Starters Returning I Starting Pitchers Returning I Letterwinners Returning Los	College World Series Lost
Position Starters Returning I Starting Pitchers Returning I Letterwinners Returning Los Newcomers	College World Series Lost
Position Starters Returning I Starting Pitchers Returning I Letterwinners Returning Los Newcomers	College World Serie Lost7 : Lost3 st29 !
Position Starters Returning I Starting Pitchers Returning I Letterwinners Returning Los Newcomers	College World Series Lost
Position Starters Returning I Starting Pitchers Returning I Letterwinners Returning Los Newcomers	College World Serie Lost
Position Starters Returning I Starting Pitchers Returning Letterwinners Returning Los Newcomers	College World Series Lost
Position Starters Returning I Starting Pitchers Returning Letterwinners Returning Los Newcomers	College World Serie Lost
Position Starters Returning I Starting Pitchers Returning Letterwinners Returning Los Newcomers	College World Serie Lost
Position Starters Returning I Starting Pitchers Returning Letterwinners Returning Los Newcomers	
Position Starters Returning I Starting Pitchers Returning L Letterwinners Returning Los Newcomers	College World Serie Lost
Position Starters Returning I Starting Pitchers Returning L Letterwinners Returning Los Newcomers	
Position Starters Returning I Starting Pitchers Returning L Letterwinners Returning Los Newcomers	
Position Starters Returning I Starting Pitchers Returning Letterwinners Returning Los Newcomers	College World Serie Lost
Position Starters Returning I Starting Pitchers Returning L Letterwinners Returning Los Newcomers	
Position Starters Returning I Starting Pitchers Returning Letterwinners Returning Los Newcomers	College World Serie Lost
Position Starters Returning I Starting Pitchers Returning Letterwinners Returning Los Newcomers BASEBALL HISTORY NCAA Championships (2) CWS Appearances (18) 41-33	
Position Starters Returning I Starting Pitchers Returning Letterwinners Returning Los Newcomers BASEBALL HISTORY NCAA Championships (2) CWS Appearances (18) 41-33	
Position Starters Returning I Starting Pitchers Returning Letterwinners Returning Los Newcomers BASEBALL HISTORY NCAA Championships (2) CWS Appearances (18) 41-33	1982 1983 1985 1987 1988 1997 1999 2000 2001 2002 2003 2008 2021 2022 2003 2006 2008 2012 2022 2003 2006 2008 2012 2012 2014 2019 2021 2022 2033 1984 1985 1986 1987 1994 1995 1994 1991 1992 1994 1995 1996 1989 1999 2000 2001 2002 2003 2006 2008 2010 2011 2012 2017 2018 2019 2021 2022 2023 2017 2018 2019 2021 2022 2023 2017 2018 2019 2021 2022 2023 2021 2021 2022 2023 2021 2021 2022 2023 2021 2021 2021 2022 2023 2021 2021 2022 2023 2021 2021 2022 2023 2024
Position Starters Returning I Starting Pitchers Returning Letterwinners Returning Los Newcomers	College World Series Lost
Position Starters Returning I Starting Pitchers Returning Letterwinners Returning Los Newcomers	College World Serie Lost
Position Starters Returning I Starting Pitchers Returning Letterwinners Returning Los Newcomers	College World Serie Lost
Position Starters Returning I Starting Pitchers Returning Letterwinners Returning Los Newcomers	College World Series Lost
Position Starters Returning I Starting Pitchers Returning Letterwinners Returning Los Newcomers BASEBALL HISTORY NCAA Championships (2) CWS Appearances (18) 41-33	College World Serie Lost
Position Starters Returning I Starting Pitchers Returning Letterwinners Returning Los Newcomers BASEBALL HISTORY NCAA Championships (2) CWS Appearances (18) 41-33	College World Serie Lost

ATHLETIC COMMUNICATIONS

Baseball Contact	Tyler Geivett
Cell Phone	650-313-9338
Email	tgeivett@stanford.edu
Mailing Address	Stanford Athletic Communications
	641 East Campus Drive
	Arrillaga Family Sports Center
	Stanford, CA, 94305

......1997 (Southern Division) | 1998 (Southern Division)

Pac-12 Conference Tournament Championships (1)

FORMER CARDINAL IN THE PROS

PLAYER (MLB) Mark Appel Kris Bubic Jason Castro Tommy Edman Nico Hoerner Jed Lowrie Stephen Piscotty Cal Quantrill Austin Slater

ORGANIZATION Philadelphia Phillies Kansas City Royals **Houston Astros** St. Louis Cardinals Chicago Cubs Oakland Athletics Oakland Athletics Cleveland Guardians San Francisco Giants

PLAYER (TRIPLE-A) **ORGANIZATION** Tristan Beck San Francisco Giants Alex Blandino Seattle Mariners Quinn Brodey New York Mets Oakland Athletics Drew Jackson **Kyle Stowers Baltimore Orioles**

PLAYER (DOUBLE-A) ORGANIZATION Andrew Daschbach **Baltimore Orioles Baltimore Orioles** Maverick Handley Colton Hock Miami Marlins Will Matthiessen Pittsburgh Pirates Erik Miller Philadelphia Phillies Tim Tawa Arizona Diamondbacks Matt Winaker New York Mets **ORGANIZATION**

PLAYER (A) Brendan Beck New York Yankees Nick Brueser Oakland Athletics Jack Little Los Angeles Dodgers **Christian Robinson** Carson Rudd

Atlanta Braves Cincinnati Reds

List current as of July 1, 2022

CARDINAL RANKINGS

	BA	CBF	CB	D1	NCBWA	USA
Pre.	7	7	5	6	5	5
Feb. 21	5	10	5	6	4	NP
Feb. 28	2	3	2	6	3	3
Mar. 7	2	4	5	5	4	5
Mar. 14	10	T8	14	12	11	11
Mar. 21	18	17			19	24
Mar. 28	24	13			20	
Apr. 4	14	11	16		22	RV
Apr. 11	11	12	15	22	18	23
Apr. 18	6	7	6	7	8	12
Apr. 25	4	6	4	6	5	9
May 2	10	9	12	11	12	11
May 9	9	6	10	8	9	7
May 16	5	3	4	4	8	4
May 23	4	2	3	3	3	4
May 30	2	NP	2	2	2	4
June 6	NP	NP	2	NP	2	NP
June 13	NP	NP	1	NP	NP	NP
Final	7	7	8	5	7	6

BA - Baseball America

CBF - College Baseball Foundation

CB - Collegiate Baseball

D1 - D1Baseball.com

NCBWA - National Collegiate Baseball Writers Association **USA** - USA Today Coaches Poll

OMAHA NOTES

- Stanford went 0-2 in Omaha for the first time in program history ... had been the only school to make more than five CWS appearances without going 0-2 at
 - Stanford is the third No. 2 overall seed to go 0-2 in Omaha, joining LSU (2003) and Cal State Fullerton (2009).
 - Stanford is 12-6 in its 18 'first games' at the College World Series ... had a streak of seven straight CWS-opening wins come to a halt last year with the loss to NC State ... Stanford's seven straight wins in CWS openers entering had been tied for the second-longest streak in CWS history, trailing Texas (8 straight from 1982-93) and Arizona State (7 straight from 1972-81)
 - David Esquer became the 13th coach to lead multiple schools to the CWS last year, having also guided Bay Area rival California to the 2011 CWS ... Jim Schlossnagle (TCU/Texas A&M) has since joined the list as the 14th.
 - Esquer is one of 17 men to play in the CWS as a student-athlete and later as a head coach (and the 12th to do so at his alma mater), and one of three men (joining Augie Garrido, Mike Gillespie) to coach multiple schools to the CWS in addition to playing in the CWS.
 - Esquer is also one of four men (joining North Carolina's Mike Fox, Stanford's Mark Marquess and St. John's Joe Russo) to earn All-Tournament Team honors at the CWS and later return as a head coach.
 - Stanford managed just four total runs in Omaha in 2022, but after scoring 14 runs on June 21, 2021 vs. Arizona, the Cardinal has scored 10 or more runs in at least one game at the CWS during seven of its last nine trips to Omaha.

ALL-AMERICA ACE & NATIONAL PITCHER OF THE YEAR SEMIFINALIST

- Senior Alex Williams was named one of 25 semifinalists for the 2022 College Baseball Hall of Fame National Pitcher of the Year Award.
- He was also named to Collegiate Baseball's and College Baseball Foundation's All-America first team, NCBWA's second team and ABCA's third team as a starting pitcher.
- The 2022 Pac-12 Pitcher of the Year went 8-4 with a 3.20 ERA over 18 starts this season ... the ABCA All-Region first team selection logged 101 1/3 innings, striking out 96 compared to 25 walks.
- The native of Castro Valley, Calif. went 5-0 in Pac-12 play, sporting a 1.36 ERA over 10 starts and 66 1/3 innings.
- Particularly impressive over his last eight turns in the regular season, the right-hander went 6-0 with a 0.45 ERA (3 ER in 59 2/3 innings) over that string.
- Williams, a two-time Pac-12 Pitcher of the Week selection, was one of two Pac-12 pitchers on the Pitcher of the Year list, joining Oregon State's Cooper Hjerpe the 2022 National Pitcher of the Year.

GRAHAM EARNS ALL-AMERICA SELECTIONS

- Following a breakout sophomore campaign, Carter Graham earned a spot on the Baseball America All-America second team, and third-team selections according to Collegiate Baseball and Perfect Game.
- Graham, an All-Pac-12 and ABCA All-Region first team selection, led the Pac-12 in home runs with 22 and paced Stanford in RBIs (79).
- Graham hit .331 with 64 runs scored, 13 doubles, a triple and the 22 home runs.
- Graham strung together a 15-game hitting streak during the year, and hit safely in all but 12 of his 64 games played.
- One of the most productive players for the Cardinal this season, Graham collected an RBI in 40 of 64 games and posted 24 multi-hit games and a team-best 22 multi-RBI contests.
- Terrorizing Pac-12 pitching, Graham hit .365 with 34 runs scored, seven doubles, 11 homers and 42 RBIs in Pac-12 play.

JONES EARNS ALL-AMERICA HONORS FOR SECOND STRAIGHT YEAR

- A 2021 All-American after hitting .311 with 18 homers and 62 RBIs a year ago, Brock Jones once again earned All-America honors as a junior this year.
- The native of Fresno, Calif. landed on the D1Baseball All-America second team and earned third-team selections according to Baseball American and the
- An All-Pac-12 and ABCA All-Region first team honoree, Jones led Stanford in runs scored (78), triples (5) and on-base percentage (.451) while ranking second in home runs (21) and first in slugging (.664).
 - Jones batted .324 and drew 55 walks while reaching in all but two games this year and collecting 23 multi-hit games.
- He hit .350 with 42 runs scored, seven doubles, three triples, 13 homers and 30 RBIs in Pac-12 play and finished the season having hit safely in eight straight

MONTGOMERY A TOP TWO-WAY PLAYER & FRESHMAN ALL-AMERICAN

- Freshman Braden Montgomery was a semifinalist for the 2022 John Olerud Two-Way Player of the Year, presented by the College Baseball Foundation.
- The native of Madison, Miss. also earned Freshman All-America honors from Collegiate Baseball, Perfect Game and the NCBWA (second team).
- Montgomery hit .294 with 50 runs scored, 16 doubles, two triples and 18 home runs while driving in 57.
- His 18 home runs were a Stanford freshman record, besting the 12 from Paul Carey in 1987.
- Stanford's starting right fielder also managed seven outfield assists.
- On the mound, the native of Madison, Miss. compiled a pair of saves with 28 strikeouts over 18 2/3 innings of work.
- Montgomery made 15 appearances, including three starts, pitching to a 5.79 ERA and limiting opponents to a .182 average against.
- Montgomery was not selected as a finalist for the Olerud award when the list of five finalists was announced on May 31
- The award is named for the former Washington State University standout who achieved success both as a first baseman and left-handed pitcher during the late 1980s and was inducted into the National College Baseball Hall of Fame in 2007.
- The 2022 recipient of the John Olerud Two-Way Player of the Year was Paul Skenes of Air Force.

REGION COACH OF THE YEAR

- Having guided Stanford back to Omaha for the second consecutive season, Clarke and Elizabeth Nelson Director of Baseball David Esquer was named ABCA West Region Coach of the Year.
- Esquer, the 2022 Pac-12 Coach of the Year, guided Stanford to a 47-18 overall record and a 21-9 mark in the Pac-12 en route to an appearance in the 2022 College World Series - the 18th in program history and second under his command.
- The Cardinal also claimed the Pac-12 regular season title for the second time with Esquer at the helm (2018) and won the inaugural Pac-12 tournament
- Putting together one of the best runs of baseball in program history, Stanford strung together a 17-game win streak from May 3 to June 3 the longest unbeaten streak since beginning the 1998 season 16-0-1 and the longest win streak since winning a program-best 18 straight from April 16 - May 24, 1996.
- The Cardinal finished the year having won 22 of the last 26, 25 of 31, 28 of 35, 33 of 41, and 38 of 48 overall.
- Esquer won his 700th career game during the 2022 campaign reaching the milestone by way of a 5-4 triumph over Arizona on May 28 at the Pac-12 Tournament.
- Through five seasons at Stanford, Esquer has compiled a 182-72 overall record to post a .717 winning percentage the highest percentage of any coach in Stanford baseball history.
- Having completed his 23rd season as a Division I head coach, Esquer carries a 707-539-2 career record.
- The region coach of the year selection is the second for Esquer after winning the award in 2011 while at California ... he would ultimately be named National Coach of the Year according to NCBWA that same season.

JONES' GLOVE IS GOLD

- Junior Brock Jones was tabbed an ABCA/Rawlings Gold Glove recipient as an outfielder, it was announced on June 22.
- Jones was joined by Ryan Cermak (Illinois State) and Levi Usher (Louisville) as the outfielders on the list.
- 2022 Pac-12 Defender of the Year Adam Crampton had been named a finalist for the Gold Glove at shortstop, but that was ultimately awarded to Kentucky's
- Jones patrolled center field for the Cardinal throughout the 2022 season, posting a .990 fielding percentage with three outfield assists.
- Offensively, Jones batted .324 with 78 runs scored, 13 doubles, five triples, 21 homers and 57 RBIs to help guide Stanford to a second consecutive College World Series berth.

PAC-12 RANKINGS THIS WEEK / MOST RECENT POLL												
Poll	ARIZ	ASU	CAL	ORE	OSU	STAN	UCLA	USC	UTAH	WASH	WSU	
Baseball America	25				11	7	23					
College Baseball Foundation	RV				10	7	25					
Collegiate Baseball	24				11	8	20					
D1Baseball					10	5	22					
NCBWA	RV			RV	10	7	27					
USA Today	RV			RV	10	6	23					

WILLIAMS, JONES TABBED ACADEMIC ALL-AMERICA

- Senior Alex Williams and junior Brock Jones were named CoSIDA Academic All-Americans, the organization announced on June 8.
- Williams earned a spot on the first team, while Jones landed on the second team for the second consecutive season.
- Williams is just the third Cardinal baseball player to be named to the first team, joining Tom Williams (1972) and Brendan Beck (2021).
- The 2022 Pac-12 Scholar-Athlete of the Year, Williams carried a 3.42 GPA as a management science and engineering major.
- Jones, an All-Pac-12 first team selection, carried a 3.59 GPA as a science, technology and society major.

WILLIAMS GARNERS TOM HANSEN MEDAL

- Alex Williams (baseball) and Brooke Forde (women's swimming and diving) were selected as Stanford's 2021-22 Pac-12 Tom Hansen Conference Medal recipients.
- A Conference Medal is awarded annually to each member institution's outstanding senior male and female student-athlete based on the exhibition of the greatest combination of performance and achievement in scholarship, athletics and leadership.
- Conference medal winners have been named every year since the 1960-61 academic year. In 2009, the Pac 12 renamed the award the Tom Hansen Conference Medal in honor of Hansen, who retired at the end of June 2009 after serving for 26 years as Commissioner of the Pac-10.

CARDINAL POWERS ITS WAY TO OMAHA

- Stanford dropped the opening game of a super regional against Connecticut before rebounding to win the final two and take the series.
- The Cardinal trailed 13-6 on Saturday in game one, but scored six times (highlighted by four homers) in the ninth to gain momentum for the next day.
- Stanford hit eight homers in the game-one loss the most for the Cardinal since launching eight against Washington State on May 2, 2004.
- The Cardinal finished the three games batting .372 with 30 runs scored, six doubles, 12 homers and a .743 slugging percentage.
- Brock Jones and Drew Bowser each hit three homers, with Jones batting .385 with four runs scored
- Tommy Troy and Braden Montgomery connected for two homers, with Troy batting .533 over the three

STANFORD REGIONAL WRAP

- Stanford went 4-1 to win the Stanford Regional.
- The Cardinal opened the regional with a 20-7 victory over Binghamton the most runs scored by the Cardinal in postseason history (19 - 3x, last: vs. Richmond on June 1, 2003) ... included in the lopsided victory was a 10-run second inning - the first time Stanford has scored 10+ in a frame since scoring 10 in the fourth inning at Utah on May 5, 2018.
- The win over the Bearcats ran Stanford's win streak to 17 games one short of the program record set in 1996.
- After dropping a 5-2 decision to No. 13 Texas State, Stanford won a pair of games on Sunday vs. No. 20 UCSB (8-4) and Texas State (8-4) to force a winner-take-all regional final on Monday.
- Knotted 1-1 after eight innings Monday, Texas State scored two in the top of the ninth to take a 3-1 lead into the bottom of the inning.
- Sophomore Drew Bowser led off the ninth with a solo homer before Tommy Troy connected for a soloshot of his own to tie the game.
- Eddie Park singled, moved to second on a sac bunt, and following an intentional walk to Brock Jones. scampered to third on a wild pitch.
- Taking just his 13th career at bat, freshman Trevor Haskins delivered the walk-off single to plate Park, complete the comeback, and send Stanford to the super regional.
- Park was named Most Outstanding Player of the regional after batting .700 (14 for 20) with five runs scored, a double and two RBIs.
- Park was joined by Troy (.600, 12x20, 8 R, 4 2B, 3 HR, 7 RBIs), Kody Huff (.412, 7x17, 7 R, 2B, 3B, 3 RBIs), Adam Crampton (.313, 5x16, R, 3B, 4 RBIs), Carter Graham (.313, 5x16, 4 R, 2B, 2 HR, 7 RBIs), Bowser (.286, 6x21, 6 R, 2B, 3 HR, 8 RBIs) and Quinn Mathews (W, 6 IP, 4 H, 2 ER, 3 BB, 3 K) on the All-Regional team
- The Cardinal as a team hit .376 in the regional, collecting 13 doubles, two triples, 10 homers and 40

CARDINAL CLEANS UP PAC-12 YEARLY AWARDS

- Stanford captured four of the five major Pac-12 yearly awards with David Esquer named Coach of the Year, Alex Williams winning Pitcher of the Year, Adam Crampton earning Defensive Player of the Year and Braden Montgomery taking home Freshman of the Year.
- Eight Cardinal players earned All-Pac-12 honors, with Brett Barrera, Carter Graham, Kody Huff, Brock Jones and Williams earning a spot on the first team ... Quinn Mathews and Braden Montgomery earned honorable mention selections.
- Crampton, Jones and Williams also found themselves on the Pac-12 All-Defensive team
- Stanford has now won consecutive Pac-12 Pitcher of the Year awards after Brendan Beck earned the honor in 2021 ... the Cardinal has claimed nine Pitcher of the Year selections in program history.
- Montgomery is the fifth Pac-12 Freshman of the Year in program history, including the first since Cal Ouantrill in 2014.
- Crampton is the third Defensive Player of the Year, including the second under Esquer after Maverick Handley won the award in 2019.
- 2022 marks the second Coach of the Year selection for Esquer while at Stanford (2018) ... it is the 11th time in program history (Mark Marquess - nine times) ... Esquer had previously captured Pac-10 Coach of the Year while at California in 2001.

WIN STREAKING

- Stanford strung together a 17-game win streak from May 3 to June 3 the longest unbeaten streak since beginning the 1998 season 16-0-1 and the longest win streak since winning a program-best 18 straight from April 16 - May 24, 1996.
- Over the 17-game win streak, the Cardinal batted .348 while outscoring opponents 185-69.
- Stanford collected 35 doubles, six triples and 50 home runs (allowed only four home runs).
- Cardinal pitchers compiled a 3.76 ERA with 128 strikeouts in 153 innings while holding opponents to a .241 average against over the streak.
- As part of the 17-game win streak, Stanford's pitching staff allowed a home run to UC Davis with one out in the fifth inning on May 3 ... the Cardinal did not allow another home run until two outs in the first inning of the final game of the regular season on May 21 - a span of 10 full games and 95 1/3 innings without allowing a home run

ONORS

C	ARDINAL	HONO
ALL-AMERICA		KARBACH RO
Brett Barrera Carter Graham	2nd: CBF 2nd: BA	ALL-TOURNA Brett Barrera
Carter Granam	3rd: CB, PG	Adam Cramp
Brock Jones	2nd: D1Baseball 3rd: BA, ABCA	Kody Huff Quinn Mathe
Braden Montgomery	PG, NCBWA (2nd)	Tommy Troy
Alex Williams	1st: CB, CBF	STANFORD A
	2nd: NCBWA	Drew Bowser
	3rd: ABCA	Adam Cramp Carter Graha
ABCA ALL-REGION		Kody Huff
Carter Graham Brock Jones	First Team First Team	Quinn Mathe Eddie Park
Alex Williams	First Team	Tommy Troy
Brett Barrera	Second Team	DDECEACON
Drew Bowser Quinn Mathews	Second Team Second Team	PRESEASON Brock Jones
ABCA REGION COACH OF THE YEAD David Esquer	West	PAC-12 TOM
ABCA GOLD GLOVE		Alex Williams
Brock Jones	OF	Alex Williams
COLLEGE BASEBALL FOUNDATION NATIONAL PITCHER OF THE YEAR		Brock Jones
Alex Williams	Semifinalist	COSIDA ACA Brett Barrera
USA BASEBALL GOLDEN SPIKES A		Carter Graha
Brock Jones	Watch List	Kody Huff Brock Jones
BUSTER POSEY AWARD Kody Huff	Watch List	Alex Williams
JOHN OLERUD TWO-WAY PLAYER		
Braden Montgomery	Semifinalist	
BOBBY BRAGAN COLLEGIATE SLU Brock Jones	Watch List	
SENIOR CLASS AWARD Alex Williams	Finalist	
SENIOR CLASS AWARD ALL-AMER Alex Williams	First Team	
	riise reaiii	
PAC-12 OF THE YEAR AWARDS Adam Crampton	Defensive Player	
David Esquer	Coach	
Braden Montgomery Alex Williams	Freshman Pitcher	
Alex Williams	Scholar-Athlete	
ALL-PAC-12		
Brett Barrera	INF	
Carter Graham Kody Huff	1B C	
Brock Jones	OF	
Alex Williams Quinn Mathews	SP SP (HM)	
Braden Montgomery	OF (HM)	
ALL-PAC-12 DEFENSIVE TEAM		
Adam Crampton	SS	
Brock Jones Alex Williams	OF P	
	r	
PAC-12 ALL-TOURNAMENT TEAM Drew Bowser	3B	
Adam Crampton	SS	
NCBWA NATIONAL PLAYER OF TH Brock Jones	E MONTH May	
COLLEGIATE BASEBALL NEWSPAR	PER	
NATIONAL PLAYER/PITCHER OF T		
Quinn Mathews Vincent Martinez	April 4 April 11	
Brock Jones	May 23	
COLLEGE BASEBALL FOUNDATION	N	
NATIONAL PITCHER OF THE WEEK		
Quinn Mathews		
COLLEGE BASEBALL FOUNDATION JOHN OLERUD TWO-WAY PLAYER		
Braden Montgomery	March 29	
	May 17	
PAC-12 PITCHER OF THE WEEK		
Quinn Mathews	March 1 March 28	
Quinn Mathews Alex Williams	April 11	
Quinn Mathews	April 18	
Alex Williams	May 9	

PAC-12 PLAYER OF THE WEEK

Brett Barrera **Brock Jones**

March 1

May 23

RBACH ROUND ROCK CLASSIC

ALL-TOURNAMENT TEAM	
Brett Barrera	DH / MVP
Adam Crampton	INF
Kody Huff	C
Quinn Mathews	SP
Tommy Troy	INF

ANFORD ALL-REGIONAL TEAM 3В ew Bows am Cramptor SS rter Graham 1В dv Huff inn Mathews OF / MVP die Park

RESEASON ALL-AMERICA

1st: CB | PG | D1 | NCBWA 2nd: BA

DH

C-12 TOM HANSEN CONFERENCE MEDAL

SIDA ACADEMIC ALL-AMERICA First Team ock Jones Second Team

SIDA ACADEMIC ALL-DISTRICT

INF ett Barrera rter Graham INF dy Huff ock Jones ex Williams

- Stanford posted nine shutouts the second-most in the nation this year (Vanderbilt, 10) and fifth-most in Stanford history.
- Five pitchers combined in the first two shutouts this year vs. Cal State Fullerton (Feb. 18) and Santa Clara (Feb. 22), with Ty Uber, Joey Dixon and Braden Montgomery contributing to both.
- Drew Dowd and Dixon teamed to blank Indiana from the Round Rock Classic before Quinn Mathews, Tommy O'Rourke and Montgomery shut out No. 2 Arkansas that same day.
- Stanford allowed just two runs over 46 innings pitched from the eighth inning vs. Cal State Fullerton on Feb. 19 through the first inning of a game at UTSA on Feb 28.
- An unearned run allowed at UTSA in the second inning on Feb. 28 ended a string of 25 consecutive scoreless innings pitched.
- National answer at 6 154 in the second immigrant etc. 26 index a string of 25 consective scoreties simmings procedure. State of Stanford's fifth shutout came in a 1-0 victory in 10 innings at No. 3 Oregon State as Williams, O'Rourke, Dixon and Mathews combined to blank the Beavers to open a three-game series. Williams contributed a three-hit shutout with six strikeouts vs. Arizona State on April 8 for the sixth shutout.
- Stanford's seventh shutout came at No. 12 UCLA on April 16 as Mathews (7 IP) and Brandt Pancer (2 IP) combined for an 11-0 win.
- The eighth shutout came on May 13 at Utah as three pitchers, including Williams (8 IP) and Mathews (IP), combined for a 5-0 win.
- Stanford's final shutout came in a 19-0 victory at Santa Clara on May 17 as six pitchers combined to blank the Broncos.
- Stanford starters went 26-6 with a 3.94 ERA while pitching 278 2/3 innings.
- The Cardinal pitched to a 4.23 ERA (third in Pac-12 & 26th nationally) and recorded a 1.38 WHIP ... Stanford also managed 9.22 strikeouts per nine innings while striking out 595 second-most in Stanford history.
- Stanford featured two of the top five pitchers in the Pac-12 in terms of ERA (Mathews 2nd, 3.08; Williams 3rd, 3.20)
- Mathews (three selections) and Williams (two selections) combined for five Pac-12 honors in the 12 weeks this season ... the last school to win the award five-plus times in a season was UCLA with six in 2019.

LONG BALLS LEADING THE WAY

- Stanford hit a program-record 118 home runs compared to 36 allowed this year (+82 in home run differential) ... the 118 home runs topped the previous Stanford record of 102 from 1997 ... Carter Graham led the way with a Pac-12-best 22, followed by Brock Jones with 21 (second in Pac-12), Braden Montgomery and Drew Bowser with 18 (third in Pac-12), Kody Huff with 13 (ninth in Pac-12) and Brett Barrera with 11 ... Montgomery, Graham, Jones, Huff, Bowser, Tommy Troy and Vincent Martinez have each posted multi-homer games, including four from Jones, three from Graham, and two from Montgomery and Bowser.
- The Cardinal hit 23 homers in the postseason this year the most of any team in the field.
- Stanford's lineup featured six different players with double-digit homers, while 11 different Cardinal hit at least one.
- The Cardinal homered in just two of its first six games, but connected for at least one in 11 of its next 14 including three three times.
- While Stanford did not hit a homer in the four games preceding a three-game series against Arizona State, the Cardinal hit nine homers in the series against the Sun Devils including four homers in the Sunday finale.
- Stanford's season high in homers came on June 11 vs. Connecticut when it hit eight the most for the Cardinal since launching eight against Washington State on May 2, 2004 ... Stanford has also managed a six-homer game this year - accomplishing the feat on May 20 against USC ... the six round-trippers, hit by six different players, were the most for the Cardinal since hitting seven at Arizona on May 16, 2004 ... the Cardinal has connected for five home runs three times in a game this year (vs. UC Davis, May 3; at Santa Clara, May 17; vs. Arizona, May 26).
- The Cardinal finished first in the Pac-12 in home runs with 118 (eighth nationally) and averaged a conference-best 1.82 per game (14th nationally). Stanford managed multiple homers in 21 of its last 27 games overall collecting 71 round-trippers over those 27 contests. Stanford went 38-10 when hitting at least one home run in a game and 29-7 when hitting two or more this season.

- Stanford hit just two home runs over 16 games played in 2020, but connected for seven in the first three games last season including four on Opening Day vs. Santa Clara.
- Held homerless just 14 times in 2021, the Cardinal launched 85 through 56 games to rank first in the conference and 13th in the nation.
- The Cardinal also hit 22 home runs in the 2021 postseason the most of any team in the field.
- Stanford was 34-8 when hitting at least one home run in a game and 22-4 when hitting two or more in 2021.

VYING FOR SPOTS WITH TEAM USA

- Ryan Bruno and Braden Montgomery were named to the 50-man 2022 Collegiate National Team Training Camp roster that will compete in a five-game intrasquad series in North Carolina from June 30-July 4.
- The roster is made up of the best non-draft eligible college baseball players in the country.
- Players will arrive in Cary for Training Camp on June 28, and then compete in a five-game Stars vs. Stripes intrasquad series in North Carolina before the staff will name a final 26-man national team roster on July 5.
- Led by Manager Mike Bianco (Ole Miss), who led Ole Miss to its first College World Series title this season, Team USA will then travel to Haarlem, Netherlands, to compete in Honkbalweek Haarlem.
- Thirty-one different schools are represented on the 2022 Collegiate National Team roster, with Stanford being one of 13 boasting multiple athletes.

A TALE OF TWO HALVES?

- Some of Stanford's hottest bats down the stretch were slow to get going over the first half of the season.
- Drawing a line in the sand at 30 games, here are some of the biggest improvements from the first 30 to the last 35:
 - Tommy Troy: 23 GP, .238, 15x63, 6 R, 2 2B, 2 3B, 4 RBIs / 32 GP, .392, 47x120, 28 R, 13 2B, 3B, 7 HR, 19 RBIs
 - Brock Jones: 30 GP, .262, 28x107, 27 R, 7 2B, 3 3B, 3 HR, 12 RBIs / 35 GP, .370, 54x146, 51 R, 6 2B, 2 3B, 18 HR, 45 RBIs
 - Drew Bowser: 28 GP, .243, 25x103, 17 R, 4 2B, 4 HR, 11 RBIs / 34 GP, .331, 45x136, 33 R, 7 2B, 3B, 14 HR, 39 RBIs
- Stanford went 19-11 over its first 30 games and went 28-7 over the last 35.
- Three of Stanford's nine regular starters were hitting .300 or better at the 30-game mark while eight of nine hit .300 or better over the last 35 games.

RBIS COMING IN BUNCHES

- Stanford featured eight different players with at least five RBIs in a game this season, and four of the eight did it twice.
- Brock Jones posted the high-water mark posting seven RBIs as part of a 3 for 4 day that included a pair of homers vs. UC Davis on May 3 ... he added a five-RBI game vs. Connecticut on June 11 after launching a trio
- Vincent Martinez had six RBIs against Arizona State on April 10, connecting for two home runs, including a tie-breaking grand slam, to finish 2 for 4.
- Freshman Braden Montgomery went 3 for 5 with two home runs, six RBIs and three runs scored on February 20 vs. Cal State Fullerton.

 Brett Barrera managed five at Santa Clara on May 17 and five more vs. USC on May 20 the latter performance highlighted by a grand slam.
- Drew Bowser twice used a grand slam to help post five RBIs in a game at Santa Clara on May 17 and vs. Binghamton on June 3 Tommy Troy also had five vs. Binghamton on June 3 as he finished 4 for 5 with a pair of homers.
- Carter Graham had five RBIs vs. Oregon on March 12 before launching two homers to eventually finish with five driven in vs. Texas State on June 5.
- Kody Huff used a grand slam to help drive in five as part of a 3 for 4 day vs. Connecticut on June 13.

- Five Pac-12 programs were selected to the 2022 NCAA Baseball Championship, including Conference champion Stanford and runner-up Oregon State among the top-16 national seeds to host regional play ... Oregon, Arizona and UCLA were also selected to the tournament field.
- The Cardinal (No. 2) and Beavers (No. 3) were national seeds and each advanced to the super regional round ... Stanford was the last Pac-12 team competing.
- Oregon State welcomed New Mexico State, San Diego and Vanderbilt to the Corvallis Regional ... Oregon State dropped a super regional to Auburn in three.
- The Ducks headed to Louisville to take on Michigan, No. 12 seed Louisville and Southeast Missouri St.
- The Wildcats played in the Coral Gables Regional, clashing with Ole Miss, No. 6 Miami and Canisius.
- The Bruins opened tournament play against Florida State in the Auburn Regional that also featured No. 14 Auburn and Southeastern Louisiana.
- Pac-12 programs have combined to win 29 of the 75 NCAA baseball championships all-time, 14 more than the next closest conference ... the league also boasts nine Golden Spikes Award winners, tied for the most all-time, and paces its peers with eight No. 1 overall MLB Draft picks, including in four of the past 11 drafts and two of the past three (note prior to 2022 draft)
- The Conference has had a representative in all but seven NCAA College World Series fields since the championship began in 1947 ... a Pac-12 team has finished either first or second in 39 of those championships.
- Pac-12 programs account for six of the 15 schools that have captured multiple college baseball national championships double the number of schools of any other conference.

CARDINAL WINS INAUGURAL PAC-12 TOURNAMENT

- Stanford went 4-0 to win the inaugural Pac-12 Baseball Tournament in Scottsdale, Ariz.
- The Cardinal opened the tournament with a 6-3 victory over Arizona State before defeating Arizona 15-8 and 5-4 in the next two contests to earn a spot in the Pac-12 Tournament championship game. Facing No. 4 Oregon State (the second seed in the tournament), Stanford defeated the Beavers 9-5 to win the title.
- Stanford hit .354 with 35 runs scored, eight doubles, two triples and 11 homers during the four games in Scottsdale.
- Sophomore Drew Bowser batted .444 with six runs scored, two doubles, four homers and eight RBIs to earn All-Tournament honors at third base.
- Junior Adam Crampton also earned a spot on the All-Tournament team at shortstop after batting .467 with two runs scored and three RBIs.
- Sophomore Brandt Pancer made two appearances in relief for the Cardinal, going 1-0 with a save while allowing two runs and striking out five over five innings of work ... he was credited with the save in the championship game vs. Oregon State.

SCHOLAR-ATHLETE OF THE YEAR

- Alex Williams was named 2022 Pac-12 Baseball Scholar-Athlete of the Year, the Conference office announced at the 2022 Pac-12 Baseball Tournament.
- The award, which is presented in each of the 24 sports the Pac-12 sponsors, was established to honor collegiate student-athletes that are standouts both academically and in their sports discipline.
- Williams is the fourth Stanford baseball player to garner the award, including the second consecutive after Zach Grech earned the honor a year ago ... Andrew Triggs (2012) and Mark Appel (2013) had previously won
- The native of Castro Valley, Calif. was named the 2022 Pac-12 Pitcher of the Year and earned a spot on the All-Pac-12 first team.
- Williams went 5-0 in Pac-12 play, sporting a 1.36 ERA over 10 starts and 66 1/3 innings.
- Particularly impressive over his last eight turns in the regular season, the right-hander went 6-0 with a 0.45 ERA over that string.

 A finalist for the Senior Class Award, Williams was a CoSIDA Academic All-American and carried a 3.43 GPA as a management science & engineering major.
- In his first two seasons at Stanford, Williams volunteered with the Miracle League and participated in visits to children's hospitals ... he has also worked at baseball camps, where he helps develop the youth in the area ... while at home, Williams has volunteered at his local church leading a youth bible study for children ages 4-12.

ON TOP EARLY

- » Stanford outscored opponents 123-71 in the first two innings this year 57-33 in the first and 66-38 in the second.
- » Stanford was 26-9 when scoring first this year.
- » Stanford outscored its postseason opponents 24-6 in the first two innings during 2021 16-3 in the regional round, 7-0 in the Lubbock Super Regional and 1-3 in the College World Series.
- This year, Stanford outscored its postseason opponents 31-19 in the first two innings.

JONES TABBED DICK HOWSER TROPHY NATIONAL PLAYER OF THE MONTH

- » Junior Brock Jones earned NCBWA Dick Howser Trophy National Player of the Month for May after helping guide Stanford to a 16-1 mark.
- » Jones slugged 11 homers and drove in 27 runs during the 17-game month for Stanford.
- » He hit .412 (28 for 68) with 32 runs scored, two doubles and one triple while hitting safely in all but two games (nine multi-hit games)
- » Jones had a 15-12 walk-strikeout ratio, sporting a .956 slugging and a .529 on-base percentage, stealing 7-of-8 bases.
- » The native of Fresno, Calif. had a string of six consecutive games with a home run stretching May 15-25.

TOP OF THE SENIOR CLASS

- » Senior Alex Williams was one of 10 baseball student-athletes selected as a finalist for the 2022 Senior CLASS Award® an award eventually bestowed on Navy's Christian Policelli.
- » Following a nation-wide vote, Williams was ultimately named to the Senior CLASS Award All-America first team.
- » To be eligible for the award, a student-athlete must be classified as an NCAA Division I senior or graduate student and have notable achievements in four areas of excellence: community, classroom, character and competition. The complete list of candidates follows this release.
- » An acronym for Celebrating Loyalty and Achievement for Staying in School®, the Senior CLASS Award focuses on the total student-athlete and encourages students to use their platform in athletics to make a positive impact as leaders in their communities.

ERRORS CAN BE COSTLY

- » Stanford committed just two errors over the first seven games of the year, going 6-1 over that string.
- » The Cardinal made 24 errors over the next 13 games, going 6-7 over the span.
- » Errors came in bunches for the Cardinal this year, as it committed four-plus in a game three different times.
- » Stanford played perfect defense in 30 games, committed one error 24 times, two errors five times, three errors three times, four errors twice and five errors once.
- » Stanford went 42-12 when making one or fewer errors this year, but 5-6 when making more than one.

SOPHOMORE ARMS OUT OF THE BULLPEN

- Stanford relievers combined for 302 1/3 innings out of the bullpen 163 (54%) coming from sophomore arms.
- » Ryan Bruno and Tommy O'Rourke were the most used arms out of the bullpen, with Bruno making 30 appearances and O'Rourke 28.
- » Bruno struck out 71 over 39 2/3 innings to average 16.11 strikeouts per nine innings pitched.
- » In his career, O'Rourke has appeared in 55 games, including two spot starts, and has pitched 57 innings while amassing a 4.26 ERA with 60 strikeouts ... the right-hander has inherited 52 runners in his career, allowing 20 to score.
- Joey Dixon allowed six earned runs and sported a 1-1 record and two saves to accompany a 1.84 ERA over his 19 relief appearances in 2021, spanning a string of 29 1/3 innings ... over his career, Dixon has made 39 relief appearances, compiling a 3-4 record with three saves and a 2.94 ERA (22 ER in 67 1/3 IP) out of the bullpen.

KARBACH ROUND ROCK CLASSIC CHAMPIONS

- Stanford captured the 2022 Karbach Round Rock Classic tournament championship by going 3-0 at Dell Diamond.
- » The Cardinal defeated Louisiana 5-1 in the opener before shutting out Indiana 13-0 and No. 2 Arkansas 5-0 to take the title.
- » Following conclusion of play, designated hitter Brett Barrera was named Tournament MVP.
- » Joining Barrera on the All-Tournament team were infielders Adam Crampton and Tommy Troy, starting pitcher Quinn Mathews, and catcher Kody Huff.
- » Barrera hit .636 (7 for 11) with two runs scored, a double, two homers and eight RBI over the three games.
- » Huff went 5 for 10 (.500) with four runs scored, a double, a homer and two RBIs.
- » Troy was 5 for 11 (.455) with two runs scored, a double and one RBI.
- » Crampton hit .364 (4 for 11) with a run scored, two doubles and three RBIs.
- Mathews managed a career-high 10 strikeouts with two hits allowed over six shutout innings to earn victory vs. Arkansas.
- The Cardinal outscored the field 23-1 in Round Rock and the pitchers posted a 0.36 ERA while allowing 13 hits and striking out 34 ... Stanford hit .365 while holding opponents to a .155 average against.

PAC-12 & NATIONAL PLAYER OF THE WEEK

- Junior Brock Jones homered in all four games over the week ending May 22, and posted multiple hits in every contest, to earn Pac-12 Player of the Week and a National Player of the Week nod by Collegiate Baseball on May 23.
- » The native of Fresno, Calif. finished the four-game week batting .625 (10 for 16) with 11 runs scored, four homers and 10 RBIs ... he reached at a .700 clip and slugged 1.375.
- » Included in the week was a .667 average (8 for 12) with eight runs scored, three homers and eight RBIs against USC.
- » The national honor was the second of Jones' career (March 8, 2021), while the conference honor was the first of his career.

WILLIAMS DOMINANT AGAINST CAL TO EARN PAC-12 WEEKLY HONOR

- » Senior Alex Williams allowed two unearned runs on four hits with seven strikeouts over 8 1/3 innings to guide Stanford to victory over Cal on May 6, earning Pac-12 Pitcher of the Week honors at the conclusion of the weekend.
- » The selection is the second of William's season after also earning the honor on April 11.
- » The right-hander threw 123 pitches and faced one over the minimum from the second through the eighth allowing a two-out single in the third and getting a double play ball to erase a leadoff single in the sixth.
- » Williams surrendered a run in the first, and left the game with runners at the corners and one out in the ninth after an error allowed the leadoff man to reach in the final frame.

THIRD PAC-12 WEEKLY HONOR FOR MATHEWS

- » Junior Quinn Mathews earned his third Pac-12 Pitcher of the Week honor on April 18 following the UCLA series.
- Mathews tossed seven shutout innings, allowing four hits and three walks while striking out eight, to guide Stanford to its seventh shutout of the year on April 16.
- » He is the first pitcher to be honored three times in the same season since UCLA's Ryan Garcia in 2019
- Mathews is also the first Stanford pitcher to capture this award three times in the same season since Mark Appel in 2013

MARTINEZ LAUDED FOR IMPRESSIVE WEEKEND VS. ARIZONA STATE

- » Senior Vincent Martinez homered in all three games of a series against Arizona State, including connecting for a pair in Sunday's finale, earning a spot on Collegiate Baseball's National Players of the Week on April 11.
- » Martinez finished the weekend 5 for 11 (.455) with four runs scored, four homers and nine RBIs ... he connected for two home runs, including a tie-breaking grand slam in the fourth inning, as Stanford scored a season-best 16 runs on a season-high 22 hits to earn a series sweep on Sunday ... the native of San Marcos, Calif. finished Sunday 2 for 4 with two runs scored, a walk and six RBIs his final two coming on a two-run home run in the bottom of the seventh ... the six RBIs are the most in a game for Martinez in his career, while Sunday served as his first multi-homer game and ran his season home run total to five.
- » Over four games that week, Martinez posted a .417 average, 1.417 slugging percentage, four runs scored, four homers and nine RBIs ... contributing crucial long balls all weekend, his solo home run on Friday proved to be the game winner, while his solo homer on Saturday tied the game at two in the fifth.
- » Martinez' selection was the second from Collegiate Baseball for Stanford this year, as Quinn Mathews was lauded on April 4.

WILLIAMS' THREE-HIT SHUTOUT EARNS PAC-12 WEEKLY HONOR

- » Alex Williams was named Pac-12 Pitcher of the Week on April 11 after tossing a three-hit shutout vs. Arizona State on April 8.
- The complete game, the first in the Pac-12 this season, was the third of Williams' career including the first since tossing a shutout at No. 8 Texas Tech to send Stanford to the 2021 College World Series.
 Williams needed 101 pitches to navigate the nine innings, working around singles in the fifth, sixth and eighth, and a walk in the fourth for ASU's only baserunners ... the right-hander struck out six batters in the win.
- » Williams faced one over the minimum in the final four innings, using a double play ball in the eighth to erase a leadoff single.
- » The selection is the second of Williams' career, having previously earned a selection on February 18, 2020.

NATIONAL RECOGNITION FOR MATHEWS

- Junior Quinn Mathews collected a National Pitcher of the Week selection from *Collegiate Baseball* on April 4.
- Mathews posted a win and a save in a three-game series win at then-No. 3 Oregon State from April 1-3.
- » Mathews, who was originally slated to start Saturday's game two, closed out a 1-0 shutout on Friday by working a 1-2-3 10th inning with two strikeouts ... the save was the first of Mathews' career.
- Mathews did not pitch on Saturday, but returned on Sunday to strike out a career-high tying 11 batters over seven relief innings ... the native of Aliso Viejo, Calif. entered the game with the bases loaded and nobody out in the third inning before taking the Cardinal the rest of the way ... Mathews, who threw 120 pitches, struck out two in a 1-2-3 eighth inning before striking out the side in order in the ninth to collect the victory and move to 4-1 on the season ... all told, Mathews faced one over the minimum with eight strikeouts over his final four innings of work.
- Over two appearances in the series, Mathews allowed one run over eight innings with 13 strikeouts.
- » The Collegiate Baseball Player of the Week selection is the first of Mathews' career.

HUFF UP FOR THE BUSTER POSEY AWARD

- Junior Kody Huff was one of 77 catchers listed on the initial Buster Posey National Collegiate Catcher of the Year Award watch list.
- » Huff was not included in the updated semifinalist list released on May 19.
- » The three finalists are Michael Carico (Davidson), Zach Morgan (Fresno State) and Kevin Parada (Georgia Tech), and a final vote among the national committee will occur during the College World Series.
- » All finalists will be brought to Wichita and the winner will be announced on June 29.
- » Joining Huff from the Pac-12 on the initial list were Cole Elvis (Cal), Garret Guillemette (USC) and Daniel Susac (Arizona).

MATHEWS HONORED AGAIN

- » Junior Quinn Mathews was named Pac-12 Pitcher of the Week for the second time this year on March 28 (also March 1)
- Mathews managed a career-high 11 strikeouts over seven shutout innings in a victory over Washington State on March 26.
- The lefty struck out six through three innings and eight through four en route to surpassing his previous high of 10 against No. 2 Arkansas on February 27 of this season.
- » Mathews is the first Stanford pitcher to win the award multiple times in the same season since Brendan Beck did it twice in 2021.

SWEEP OF THE PAC-12 WEEKLY AWARDS, MATHEWS NAMED NATIONAL PITCHER OF THE WEEK

- stanford swept the Pac-12 weekly awards as announced on February 28, with Brett Barrera earning Pac-12 Player of the Week and Quinn Mathews winning Pac-12 Pitcher of the Week.
- Barrera batted 7 for 11 with two home runs and eight RBIs at the Round Rock Classic, capping a week in which he hit safely in all four games played including posting multiple hits in the final three.
- » With the selection, Barrera became the first Stanford player to win Pac-12 Player of the Week since Andrew Daschbach in May 2019.
- » Mathews managed a career-high 10 strikeouts with two hits allowed over six shutout innings to earn the victory vs. No. 2 Arkansas.
- » The selections marked the first time Stanford has won both awards in the same week since March 6, 2017 when Hunter Simmons won Player of the Week and Colton Hock won Pitcher of the Week.
- » In addition to Pac-12 Pitcher of the Week, Mathews was also named National Pitcher of the Week by the College Baseball Foundation.

BROCK JONES IS ONE TO WATCH

- » Junior Brock Jones was listed on the watch list for USA Baseball's Golden Spikes Award and the Bobby Bragan Collegiate Slugger Award.
- Jones was not listed on the list of semifinalists for the Golden Spikes Award released on May 24.
- » Jones was one of 55 players on the preseason Golden Spikes Award watch list, beginning the process of identifying the top amateur baseball player in the country for the 2022 season.
- » Sixteen different collegiate athletic conferences were represented on the 2022 preseason watch list with six of those conferences boasting multiple selections, including the Atlantic Coast, Big 12, Big West, Colonial Athletic Association, Pac-12, and Southeastern Conferences.
- » There were a total of seven players on the list from the Pac-12, with California (Dylan Beavers & Josh White) and Arizona State (Ethan Long & Sean McLain) each boasting two ... Jones is also joined by Max Rajcic (UCLA) and Daniel Susac (Arizona).
- » The three finalists for the Golden Spikes Award are Hjerpe (Oregon State), Ivan Melendez (Texas) and Kevin Parada (Georgia Tech).
- » The Bobby Bragan Collegiate Slugger Award (BBCSA) watch list consisted of 44 players representing 18 conferences.
- » The 2022 winner of the BBCSA and Golden Spikes Award was Ivan Melendez (Texas).
- » The BBCSA started out in 2017 as an honor going to the top college hitter in Texas ... in 2019, the award expanded as a regional award covering Division I programs in Texas, Arkansas, Louisiana, New Mexico and Oklahoma ... the BBCSA became a national award in 2020; however, no winner was announced due to the Covid-19 pandemic.
- Six players from the Pac-12 were on the watch list for the BBCSA, including Jones, Dylan Beavers (California), Cole Elvis (California), Josh Kasevich (Oregon), Tanner Smith (Oregon) and Daniel Susac (Arizona).

JONESING FOR MORE ON BROCK JONES?

- » Junior Brock Jones was a consensus preseason All-America selection, earning a spot on the first team according to Collegiate Baseball, Perfect Game, D1Baseball and the NCBWA, and a second-team selection from Baseball America.
- Jones, who competed last summer with USA Baseball's Collegiate National Team, was a second-team All-American according to Baseball America, Perfect Game and D1Baseball a year ago.
- » Reached safely in all but five games last year while hitting .311 with 18 home runs to rank first in the Pac-12 and 16th nationally.
- » Compiled a team-high 62 RBIs, 56 runs scored and a .453 on-base percentage while amassing 32 extra-base hits, including 13 doubles and a triple, while finishing with a .646 slugging percentage to rank third in the Pac-12.
- » Recorded 16 multi-hit and 13 multi-RBI games last season and finished with 23 runs scored, three doubles, six homers and 22 RBIs in Pac-12 play.
- » Showing patience at the plate, Jones walked a team-best 49 times to rank third in the Pac-12 and 11th nationally.
- Jones was one of two Pac-12 players with 10-plus home runs (18) and 10-plus stolen bases (14) in 2021.
- » In postseason play last year, Jones hit .361 with 13 runs scored, five doubles, five home runs and 18 RBIs the most RBIs of any player in the tournament ... became just the third player since BBCOR bats were adopted in 2011 to have 18 or more postseason RBIs (20 Adley Rutschman, Oregon State, 2018; Preston Tucker, Florida, 2011) ... upon reaching the College World Series, he managed a pair of three-hit games, batting .429 overall with three runs scored, two doubles, two homers and eight RBIs in Omaha to earn a spot on the College World Series All-Tournament team.
- Hit three homers, including a grand slam, against Texas Tech on June 12, 2021 to total six RBIs and help Stanford to the College World Series.

BASEBALL COACHING ENDOWMENT CELEBRATES KATHY WOLFF

- » With a gift from an anonymous donor family, a newly endowed assistant coach position will pay tribute to Kathy Wolff a longtime administrative associate for more than two decades to Stanford's baseball and women's volleyball programs.
- » Thomas Eager will be the inaugural Kathy Wolff Assistant Baseball Coach.
- » Often considered the "heart and soul" of the baseball program, Wolff was hired as an administrative assistant in the marketing department in 1985 ... the native of Palo Alto began working with the baseball program in 1987, later adding administrative duties with the women's volleyball program.
- » Wolff, who saw the Cardinal win two national championships during her first two seasons with the program, helped coordinate 11 trips to the College World Series in Omaha ... the beloved member of the Stanford Baseball family was busy coordinating another College World Series trip when she passed away on June 11, 2008 ... the Cardinal honored Wolff that year by wearing "KW" patches on its sleeves throughout the College World Series run.
- » In addition to helping the program recruit and retain the best coaching staff, the endowed assistant coaching position recognizes the influence that Wolff still has on the athletics department today ... Stanford's Department of Athletics, Physical Education and Recreation (DAPER) annually recognizes a staff member with the Kathy Wolff Award for best exemplifying her spirit—a passion for Stanford and an ongoing desire to help and support his/her colleagues ... in the week leading up to baseball season every year, the athletics department celebrates Cake Week—a time when staff members are encouraged to continue Wolff's tradition of bringing in baked goods to enjoy together.

MARQUESS NAMED TO COLLEGE BASEBALL HALL OF FAME

- » Legendary Stanford head coach Mark Marquess, who spent 41 years with the Cardinal and retired in 2017 as the eighth-winningest coach in NCAA history, was named a member of the National College Baseball Hall of Fame Class of 2021.
- » The latest class was inducted as part of the virtual College Baseball Night of Champions ceremony on June 26.
- » Headlining the class alongside Marquess were 1995 National Player of the Year Todd Helton from Tennessee and Auburn pitcher Gregg Olson.
- When he retired from coaching following the 2017 season, Marquess had compiled a record of 1,627-878-7 for a .649 winning percentage.
- » Marquess led Stanford to the College World Series 14 times with back-to-back titles in 1987 and 1988.
- » Of his 41 seasons as a coach, 30 of his teams reached the postseason and he sent more than 200 players into professional baseball.
- » A member of the ABCA Hall of Fame, Marquess was a three-time NCAA Coach of the Year recipient and nine-time Pac-10 Coach of the Year pick.
- » Marquess finished with a career 133-66 record in postseason play, including an 84-29 mark in the NCAA Regionals, a 13-10 ledger in the NCAA Super Regionals and a 36-25 (.590) record at the 14 College World Series.
- » A three-year starter at first base for Stanford (1967-69), he earned first-team All-America honors in 1967 and garnered second-team All-America recognition in 1968.
- Having played in the 1967 College World Series before embarking on his coaching career, Marquess is one of 17 people to play in the College World Series and later lead a team to Omaha as a head coach ... is one of 12 to play in and then lead his alma mater to Omaha.

NO PLACE LIKE HOME

- often considered one of the most beautiful college baseball facilities in the country, Klein Field at Sunken Diamond is the home to Stanford baseball.
- » The "Sunken Diamond" name comes from the excavation to provide fill for the earthen berm within which Stanford Stadium was built in 1921, leaving a large, sunken field.

 The fixed seating capacity of Klein Field at Sunken Diamond is 2,113 ... with the addition of disabled seating and general admission lawn seating, the total capacity of the facility is 4,000.
- » The original dimensions were 360 feet to left field, 350 to right, and 500 feet to center ... in 1978, a new seven-foot high fence was installed, bringing the dimensions to the current 335 to both left and right field, and 400 to center ... the outfield fence was increased to 10 feet in 1995.

2022 (6-4; t-7th College World Series) 2022 (6-4; F-1 th College words Series) MCAA Regional -- Stanford, Calif. (4-1) June 3 Stanford 20, Binghamton 7 June 4 Texas State 5, Stanford 2 June 5 Stanford 8, I'C Santa Barbara 4 June 6 Stanford 4, Texas State 4 June 6 Stanford 4, Texas State 3

NCAA Super Regional -- Stanford, Calif. (2-1) June 11 Connecticut 13, Stanford 12 June 12 Stanford 8, Connecticut 2 June 13 Stanford 10, Connecticut 5

College World Series (0-2) June 18 Arkansas 17, Stanford 2 June 20 Auburn 6, Stanford 2

2021 (6-3; t-5th College World Series) NCAA Regional -- Stanford, Calif. (3-1) June 4 Stanford 9, North Dakota State 1 June 5 Stanford 12, UC Irvine 4 June 6 UC Irvine 8, Stanford 4 June 7 Stanford 11, UC Irvine 8

NCAA Super Regional -- Lubbock, Texas (2-0) June 11 Stanford 15, Texas Tech 3 June 12 Stanford 9, Texas Tech 0

College World Series (1-2, t-5th) June 19 NC State 10, Stanford 4 June 21 Stanford 14, Arizona 5 June 23 Vanderbilt 6, Stanford 5

2019 (4-3; NCAA Super Regional) NCAA Regional -- Stanford, Calif. (4-1) May 31 Stanford 11, Sacramento State 0 June 1 Fresno State 7, Stanford 2 June 2 Stanford 12, Sacramento State 3 June 2 Stanford 9, Fresno State 6 June 3 Stanford 9, Fresno State 7

NCAA Super Regional -- Starkville, Miss. (0-2) June 8 Mississippi State 6, Stanford 2 June 9 Mississippi State 8, Stanford 1

2018 (2-2; NCAA Regional) NCAA Regional -- Stanford, Calif. (2-2) June 1 Stanford 4, Wright State 3 June 2 Cal State Fullerton 2, Stanford 1 June 3 Stanford 4, Baylor 2 June 3 Cal State Fullerton 5, Stanford 2

2017 (2-2; NCAA Regional) 2017 (2-2; N.C.AR Regional) NCAA Regional - Stanford, Calif. (2-2) June 1 Stanford 10, Sacramento State 0 June 2 Cal State Fullerton 4, Stanford 1 June 3 Stanford 9, BV 1 June 3 State Fullerton 4, Stanford 2

2014 (5-3; NCAA Super Regional) NCAA Regional – Bloomington, Ind. (4-1) May 30 Stanford 8, Indiana State 1 May 31 Indiana 4, Stanford 2 June 1 Stanford 12, Youngstown State 4 June 1 Stanford 10, Indiana 7 June 2 Stanford 5, Indiana 4

NCAA Super Regional – Nashville, Tenn. (1-2) June 6 Vanderbilt 11, Stanford 6 June 7 Stanford 5, Vanderbilt 4 June 8 Vanderbilt 12, Stanford 5

2012 (3-2; NCAA Super Regional) NCAA Regional – Stanford, Calif. (3-0) June 1 Stanford 9, Fresno State 1 June 2 Stanford 5, Pepperdine 4 June 3 Stanford 8, Pepperdine 7

NCAA Super Regional – Tallahasee, Fla. (0-2) June 8 Florida State 17, Stanford 1 June 10 Florida State 18, Stanford 7

2011 (3-2; NCAA Super Regional) NCAA Regional – Fullerton, Calif. (3-0) June 3 Stanford 10, Kansas State 3 June 4 Stanford 1, Cal State Fullerton 0 June 5 Stanford 14, Illinois 2

NCAA Super Regional – Chapel Hill, N.C. (0-2) June 10 North Carolina 5, Stanford 2 June 11 North Carolina 7, Stanford 5

2010 (0-2; NCAA Regional) NCAA Regional - Fullerton, Calif. (0-2) June 4 New Mexico 9, Stanford 5 June 5 at CS Fullerton 6, Stanford 5

2008 (8-3; t-3rd College World Series) NCAA Regional - Stanford, Calif. (4-1) May 30 UC Davis 4, Stanford 2 May 31 Stanford 5, Arkansas 1 June 1 Stanford 8, UC Davis 4 June 1 Stanford 3, Pepperdine 1 June 2 Stanford 9, Pepperdine 7

NCAA Super Regional – Fullerton, Calif. (2-0) June 6 Stanford 4, Cal State Fullerton 3 June 7 Stanford 8, Cal State Fullerton 5

College World Series (2-2, t-3rd) June 14 Stanford 16, Florida State 5 June 16 Georgia 4, Stanford 3 June 18 Stanford 8, Miami 3 June 21 Georgia 10, Stanford 8

2006 (3-2; NCAA Super Regional) NCAA Regional - Austin, Texas (3-0) June 2 Stanford 7, North Carolina State 2 June 3 Stanford 12, Texas 8 June 4 Stanford 17, North Carolina State 7

NCAA Super Regional - Corvallis, Ore. (0-2) June 10 Oregon State 4, Stanford 3 June 11 Oregon State 15, Stanford 0 2005 (2-2; NCAA Regional) NCAA Regional - Waco, Texas (2-2) June 4 TCU 5, Stanford 1 June 5 Stanford 6, UTSA 2 June 5 Stanford 12, TCU 4 June 6 Baylor 4, Stanford 3 (12)

2004 (2-2; NCAA Regional) NCAA Regional – Stanford, Calif. (2-2) June 4 Stanford 10, UNILV 4 June 5 Long Beach State 7, Stanford 4 June 5 Stanford 7, St. John's 2 June 6 Long Beach State 8, Stanford 4

2003 (10-3; 2nd College World Series) NCAA Regional – Stanford, Calif. (3-0) May 30 Stanford 9, Illinois-Chicago 2 May 31 Stanford 13, UC Riverside 6 June 1 Stanford 19, Richmond 6

NCAA Super Regional – Stanford, Calif. (2-0) June 6 Stanford 5, Long Beach State 1 June 7 Stanford 4, Long Beach State 2

College World Series (5-3, 2nd)
June 13 Stanford 8, South Carolina 0
June 15 Cal State Fullerton 6, Stanford 5
June 17 Stanford 13, South Carolina 6
June 18 Stanford 5, Cal State Fullerton 3
June 19 Stanford 7, Cal State Fullerton 5 (10)
June 21 Rice 4, Stanford 3 (10) *
June 22 Stanford 8, Rice 3*
June 23 Rice 14, Stanford 2*
*CWS Championship Series CWS Championship Series

2002 (7-2; t-3rd College World Series) NCAA Regional – Stanford, Calif. (3-0) May 31 Stanford 3, Cal State Fullerton 2 (13) June 1 Stanford 5, Long Beach State 4 June 2 Stanford 8, Long Beach State 4

NCAA Super Regional – Stanford, Calif. (2-0) June 7 Stanford 4, USC 2 June 8 Stanford 5, USC 3

College World Series (2-2, t-3rd) June 15 Stanford 4, Notre Dame 3 June 17 Texas 8, Stanford 7 June 18 Stanford 5, Notre Dame 3 June 20 Texas 6, Stanford 5

2001 (9-3; 2nd College World Series)
NCAA Regional – Stanford, Calif. (4-1)
May 25 Stanford 4, Marist 3
May 26 Texas 4, Stanford 3 (DH Gm 1)
May 26 Stanford 6, Marist 0 (DH Gm 2)
May 27 Stanford 10, Texas 9 (10) (DH Gm 1)
May 27 Stanford 4, Texas 3 (DH Gm 2)

NCAA Super Regional – Stanford, Calif. (2-1) June 1 Stanford 11, South Carolina 1 June 2 South Carolina 4, Stanford 3 June 3 Stanford 3, South Carolina 2

College World Series (3-1, 2nd)
June 8 Stanford 13, Tulane 11
June 10 Stanford 5, Cal State Fullerton 2 (10)
June 13 Stanford 4, Cal State Fullerton 1 June 16 Miami 12, Śtanford 1

2000 (8-3; 2nd College World Series) NCAA Regional – Stanford, Calif. (3-1) May 26 Stanford 5, Fresno State 1 May 27 Stanford 8, Alabama 6 May 28 Alabama 14, Stanford 9 May 28 Stanford 16, Alabama 6

NCAA Super Regional – Stanford, Calif. (2-1) June 2 Nebraska 7, Stanford 3 June 3 Stanford 7, Nebraska 1 June 4 Stanford 5, Nebraska 3

College World Series (3-1, 2nd) June 9 Stanford 6, Louisiana-Lafayette 4 June 11 Stanford 10, Clemson 4 June 15 Stanford 19, Louisiana-Lafayette 9 June 17 LSU 6, Stanford 5

STANFORD IN THE POSTSEASON (159-86 OVERALL)

per Regional)

stin, Texas (3-0)

orth Carolina State 2

Texas 8

North Carolina State 7

North Carolina State 7

May 28 Stanford 7, North Carolina 4

May 30 Stanford 7, Nevada 4

NCAA Super Regional – Stanford, Calif. (2-0) June 4 Stanford 1, USC 0 June 5 Stanford 5, USC 3

College World Series (2-2, t-3rd)
June 12 Stanford 9, Cal State Fullerton 2
June 14 Stanford 10, Florida State 6
June 17 Florida State 6, Stanford 6
June 18 Florida State 14, Stanford 11 (13)

1998 (1-2; NCAA Regional) NCAA West Regional – Stanford, Calif. (1-2) May 21 Loyola Marymount 6, Stanford 2 May 22 Stanford 19, Minnesota 1 May 23 Long Beach State 5, Stanford 1

1997 (6-2; t-3rd College World Series) NCAA West Regional – Stanford, Calif. (4-0) May 22 Stanford 12, Northeastern 3 May 23 Stanford 3, Texas A&M 1 May 24 Stanford 9, Santa Clara 2 May 25 Stanford 5, Fresno State 2

College World Series (2-2, t-3rd) May 30 Stanford 8, Auburn 3 June 1 LSU 10, Stanford 5 June 3 Stanford 11, Auburn 4 June 4 LSU 13, Stanford 9

1996 (2-2; NCAA Regional) NCAA West Regional - Stanford, Calif. (2-2) May 23 Stanford 10, Cal State Northridge 5 May 24 Stanford 8, Mississippi State 6 May 25 Florida State 5, Stanford 4 May 25 CS Northridge 4, Stanford 3

1995 (6-3; t-5th College World Series) NCAA Midwest Regional - Wichita, Kan. (5-1) May 27 Stanford 10, Arkansas 3 May 28 Stanford 8, Lamar 1 May 28 Texas Tech 3, Stanford 1 May 29 Stanford 16, Lamar 9 May 29 Stanford 3, Texas Tech 2 May 30 Stanford 6, Texas Tech 5

College World Series (1-2, t-5th)
June 3 Cal State Fullerton 6, Stanford 5
June 5 Stanford 8, Clemson 3
June 6 Tennessee 6, Stanford 2

1994 (0-2; NCAA Regional) NCAA Central Regional - Austin, Texas (0-2) May 27 Texas 8, Stanford 4 May 28 Oklahoma 10, Stanford 4

1992 (2-2; NCAA Regional) NCAA South II Regional – Tallahassee, Fla. (2-2) May 21 Stanford 2, Stetson 1 (12) May 22 Stanford 7, Georgia 3 May 23 W. Carolina 5, Stanford 0 May 23 Florida State 9, Stanford 4

1991 (2-2; NCAA Regional) NCAA West II Regional – Fresno, Calif. (2-2) May 23 Stanford 12, San Diego State 5 May 24 Fresno State 4, Stanford 2 May 25 Stanford 15, Miami 7 May 25 Fresno State 7, Stanford 5

1990 (7-2; t-3rd College World Series) NCAA West I Regional – Stanford, Calif. (4-0) May 24 Stanford 7, Campbell 0 May 25 Stanford 6, Middle Tennessee St. 1 May 26 Stanford 6, San Diego State 2 May 28 Stanford 6, San Diego State 2

College World Series (3-2, t-3rd)
June 1 Stanford 5, Georgia Southern 4
June 3 Georgia 16, Stanford 2
June 5 Stanford 6, Mississippi State 1
June 6 Stanford 4, Georgia 2
June 8 Georgia 5, Stanford 1

1988 (9-2; National Champions) May 27 St. John's 5, Stanford 3 May 27 St. John's 5, Stanford 3 May 27 Stanford 7, Fordham 5 May 29 Stanford 8, Rutgers 1 May 30 Stanford 6, Kentucky 5 May 31 Stanford 16, Kentucky 2

College World Series (5-1, 1st)
June 4 Stanford 10, Fresno State 3
June 6 Cal State Fullerton 5, Stanford 3
June 7 Stanford 2, Miami 1
June 9 Stanford 4, Cal State Fullerton 1
June 10 Stanford 9, Cal State Fullerton 5
June 11 Stanford 9, Arizona State 4

1987 (9-1; National Champions) 1937 (9-1; National Champions)
MCAA West I Regional – Stanford, Calif. (4-0)
May 22 Stanford 10, Minnesota 1
May 23 Stanford 12, UC Santa Barbara 5
May 24 Stanford 12, Washington State 11
May 25 Stanford 9, Oral Roberts 4

College World Series (5-1, 1st)
June 1 Stanford 3, Georgia 2 completion of game started May 31
June 2 Stanford 6, Texas 1
June 4 Oklahoma State 6, Stanford 2
June 5 Stanford 6, LSU 5 (10)
June 6 Stanford 9, Texas 3
June 7 Stanford 9, Oklahoma State 5

1986 (3-2; NCAA Regional) NCAA Midwest Regional - Stillwater, Okla. (3-2) May 22 Stanford 11, Appalachian State 1 May 23 Stanford 2, Arkansas 0 May 24 Oklahoma St. 16, Stanford 8 May 24 Stanford 10, Oregon State 7 May 25 Oklahoma St. 3, Stanford 0

1985 (4-3; t-5th College World Series) NCAA West I Regional – Stanford, Calif. (3-1) May 24 Stanford 17, Oregon State 3 May 25 Stanford 9, Nebraska 8 May 26 Pepperdine 5, Stanford 1 May 27 Stanford 7, Pepperdine 1

College World Series (1-2, t-5th) June 1 Miami 17, Stanford 3 June 2 Stanford 9, Arizona 2 June 6 Arkansas 10, Stanford 4

1984 (2-2; NCAA Regional) NCAA West II Regional – Tempe, Ariz. (2-2) May 25 Hawaii 10, Stanford 7 May 26 Stanford 31, Washington State 1 May 27 Stanford 11, Hawaii 7 May 27 Arizona State 5, Stanford 4

1983 (4-2; t-5th College World Series) NCAA West I Regional – Stanford, Calif. (3-0) May 27 Stanford 14, Oregon State 0 May 28 Stanford 4, San Diego State 3 May 29 Stanford 11, UC Santa Barbara 5

College World Series (1-2, t-5th) June 3 Oklahoma State 3, Stanford 1 June 5 Stanford 3, James Madison 1 June 8 Michigan 11, Stanford 4

1982 (4-2; t-5th College World Series) NCAA West I Regional – Fresno, Calif. (3-0) May 27 Stanford 10, Hawaii May 28 Stanford 17, Fresno State 10 May 28 Stanford 15, Pepperdine 8

College World Series (1-2, t-5th) June 5 Stanford 15, South Carolina 4 June 8 Texas 8, Stanford 6 (12) June 9 Maine 8, Stanford 5

1981 (3-2; NCAA Regional) NCAA Central Regional - Austin, Texas (3-2) May 22 Lamar 6, Stanford 5 May 23 Stanford 2, Brigham Young 1 May 24 Stanford 9, Lamar 1 May 26 Stanford 9, Texas 8 May 26 Texas 10, Stanford 2

1967 (5-3; t-3rd College World Series) District-8 Tournament – Stanford, Calif. (0-1) June 2 Fresno State 7, Stanford 3

District-8 Tournament - Fresno, Calif. (2-0) June 3 Stanford 6, Fresno State 3 June 3 Stanford 6, Fresno State 4

College World Series (3-2, t-3rd) June 12 Stanford 12, Houston 1 June 13 Stanford 6, Auburn 3 June 14 Arizona State 5, Stanford 3 June 15 Stanford 5, Auburn 3 (7) June 17 Arizona State 4, Stanford 3 (14)

1965 (2-3; District-8 Tournament) District-8 Tournament - Stanford, Calif. (2-1)
San Fernando Valley State 2, Stanford 1
Stanford 12, San Fernando Valley State 0
Stanford 11, San Fernando Valley State 6

District-8 Tournament – Pullman, Wash. (0-2) Washington State 2, Stanford 1 Washington State 13, Stanford 3

1953 (1-2; t-5th College World Series) College World Series (1-2, t-5th) June 11 Michigan 4, Stanford 0 June 12 Stanford 7, Houston 6 June 13 Lafayette 4, Stanford 3

STARTING PITCHER SUMMARY

STARTER	LAST START (DEC-IP-H-R-ER-HR-BB-K)	GS	QS	R	R/G TM W-L
Joey Dixon	6/13 vs. Connecticut (ND-0.0-3-3-3-0-0-0)	7	2	85	12.14 7-0
Drew Dowd	6/20 vs. #25 Auburn (ND-4.0-3-0-0-1-6)	15	4	104	6.93 11-4
Cody Jensen	4/10 vs. Arizona State (ND-0.0-1-3-3-0-0-0)	1	0	16	16.00 1-0
Quinn Mathews	5/1 at Washington (ND-6.0-6-3-3-1-1-6)	9	6	63	7.00 5-4
Braden Montgomery	4/19 at Cal Poly (ND-0.2-2-1-1-0-2-1)	3	0	17	5.67 2-1
Tommy O'Rourke	5/29 vs. #4 Oregon State (W-2.0-1-0-0-0-0)	2	0	28	14.00 2-0
Ty Uber	6/12 vs. Connecticut (ND-0.2-2-1-1-0-1-2)	10	1	73	7.30 8-2
Alex Williams	6/18 vs. #23 Arkansas (L-4.1-8-5-5-1-2-6)	18	9	103	5.72 11-7
TOTALS	26-6 RECORD	65	22	489	7.52 47-18

STARTING PITCHERS GAME LOG

#	OF STARTERS USED	ERA	W-L	<u> </u>	<u>H</u>	<u>R</u>	<u>ER</u>	<u>HR</u>	<u>BB</u>	<u>so</u>
8	Dixon, Dowd, Jensen	3.94	26-6	278.2	257	135	122	19	102	275
	Mathews Montgomery O'Rou	rke III	er Wil	liams						

STARTER	DATE		DEC	IP	Н	R	ER	HR	BB	SO
Alex Williams	2/18	Cal State Fullerton	W	3.0	2	0	0	0	0	1
Quinn Mathews	2/19	Cal State Fullerton	L	3.0	4	3	3	0	2	4
Drew Dowd	2/20	Cal State Fullerton	W	5.2	3	1	1	0	2	4
Ty Uber	2/22	Santa Clara	W	4.0	2	0	0	0	1	5
Alex Williams Drew Dowd	2/25	vs. Louisiana	W	5.0	3	1	1	0	0	6
	2/27	vs. Indiana vs. #2 Arkansas	W	4.0	3 2	0	0	0	2 4	8
Quinn Mathews Ty Uber	2/27 2/28	at UTSA	ND	6.0 3.0	5	4	2	0	0	10 4
Alex Williams	3/4	CSUN	L	4.0	7	5	4	1	1	4
Ouinn Mathews	3/5	CSUN	W	7.0	3	0	0	0	2	6
Drew Dowd	3/6	CSUN	ND	3.1	3	1	1	0	3	1
Alex Williams	3/11	Oregon	ND	6.0	7	2	2	0	0	10
Quinn Mathews	3/12	Oregon	ND	4.1	8	8	6	1	1	6
Drew Dowd	3/13	Oregon	W	6.0	8	3	3	1	2	6
Alex Williams	3/19	at #16 Arizona	ND	7.0	3	1	0	0	2	10
Quinn Mathews	3/20	at #16 Arizona	ND	7.0	9	4	3	1	2	8
Drew Dowd	3/21	at #16 Arizona	ND	6.0	5	3	3	1	2	9
Alex Williams	3/25	Washington State	ND	1.2	3	6	6	0	2	3
Quinn Mathews	3/26	Washington State	W	7.0	3	0	0	0	3	11
Drew Dowd	3/27	Washington State	W	7.0	5	3	2	0	2	6
Alex Williams	4/1	at #3 Oregon State	ND	6.1	6	0	0	0	2	3
Ty Uber	4/2	at #3 Oregon State	ND	4.0	4	2	2	0	2	5
Drew Dowd	4/3	at #3 Oregon State	ND	2.0	3	4	4	0	2	3
Braden Montgomery	4/5	Saint Mary's	L	1.0	2	1	1	0	0	3
Alex Williams	4/8	Arizona State	W	9.0	3	0	0	0	1	6
Drew Dowd	4/9	Arizona State	ND	2.0	4	2	2	1	0	2
Cody Jensen	4/10	Arizona State	ND ND	0.0	1	3 2	3 2	0	0	0
Braden Montgomery Alex Williams	4/12 4/14	San Francisco at #12 UCLA	W	3.0 5.0	1 2	1	0	0	1 4	5 8
Orew Dowd	4/14	at #12 UCLA	ND	1.1	3	2	2	1	2	1
Quinn Mathews	4/15	at #12 UCLA	W	7.0	4	0	0	0	3	8
Braden Montgomery	4/19	at Cal Poly	ND	0.2	2	1	1	0	2	1
Alex Williams	4/22	vs. Grand Canyon	W	8.0	7	1	1	0	2	5
Drew Dowd	4/23	vs. Grand Canyon	ND	6.0	5	1	1	0	1	3
Ty Uber	4/23	at San Diego State	W	5.0	3	1	1	0	2	2
Quinn Mathews	4/24	at San Diego State	ND	4.1	6	3	3	0	3	5
Alex Williams	4/29	at Washington	ND	6.0	5	1	1	0	3	7
Drew Dowd	4/30	at Washington	W	5.0	4	1	1	1	1	3
Quinn Mathews	5/1	at Washington	ND	6.0	6	3	3	1	1	6
Joey Dixon	5/3	UC Davis	W	2.0	0	0	0	0	2	2
Alex Williams	5/6	California	W	8.1	4	2	0	0	0	7
Drew Dowd	5/7	California	ND	0.1	4	6	6	0	1	0
Гу Uber	5/8	California	W	6.0	4	2	2	0	1	6
Drew Dowd	5/10	at San Francisco	ND	1.2	2	2	2	0	1	3
Alex Williams	5/13	at Utah	W	8.0	3	0	0	0	1	6
Joey Dixon	5/14	at Utah	W	5.0	7	2	2	0	2	4
Гу Uber	5/15	at Utah	ND	1.0	1	4	4	0	4	0
Tommy O'Rourke	5/17	at Santa Clara	W	2.0	1	0	0	0	0	0
Alex Williams Joey Dixon	5/19	USC USC	W	9.0 7.0	4 4	1 1	1 0	0	1 2	4
,	5/20	USC	ND	1.0	3	3	3	0	1	1
Гу Uber Гу Uber	5/21 5/25	vs. Arizona State	ND	3.1	3 4	0	0	0	1	1
Alex Williams	5/26	vs. Arizona	ND	4.2	8	4	4	1	2	4
Joey Dixon	5/28	vs. Arizona	W	6.0	5	2	2	0	2	5
Fommy O'Rourke	5/29	vs. #4 Oregon State	ND	3.0	1	1	1	0	1	4
Joey Dixon	6/3	Binghamton	ND	4.0	8	4	4	0	1	1
Alex Williams	6/4	#13 Texas State	L	4.2	5	5	5	3	2	5
Drew Dowd	6/5	#20 UC Santa Barbara		3.0	1	2	2	1	2	5
Ty Uber	6/5	#13 Texas State	W	5.0	3	3	3	2	4	2
Joey Dixon	6/6	#13 Texas State	ND	1.2	3	1	1	0	2	1
Alex Williams	6/11	Connecticut	L	1.1	7	7	6	1	0	1
Ty Uber	6/12	Connecticut	ND	0.2	2	1	1	0	1	2
Joey Dixon	6/13	Connecticut	ND	0.0	3	3	3	0	0	0
						_	_	1	_	_
Alex Williams	6/18	vs. #23 Arkansas	L	4.1	8	5	5	1	2	6

BULLPEN SUMMARY (RELIEF APPEARANCES ONLY)

STARTER	LAST APP (DEC-IP-H-R-ER-HR-BB-K)	RI/RS
Ryan Bruno	6/20 vs. #25 Auburn (ND-1.0-0-0-0-1-2)	28/8
Joey Dixon	5/7 vs. California (ND-5.0-6-1-1-0-0-4)	15/10
Drew Dowd	6/13 vs. Connecticut (ND-3.0-3-0-0-0-3-1)	7/3
Nathan Fleischli	6/18 vs. #23 Arkansas (ND-1.0-2-2-2-0-1-1)	3/0
Cody Jensen	6/18 vs. #23 Arkansas (ND-1.0-5-6-6-1-2-1)	17/5
Nicolas Lopez	4/23 vs. Grand Canyon (ND-0.1-0-0-0-0-0)	3/1
Quinn Mathews	6/20 vs. #25 Auburn (L-3.0-6-6-6-0-2-1)	13/4
Max Meier	6/18 vs. #23 Arkansas (ND-1.2-3-3-3-0-1-2)	7/3
Braden Montgomery	6/6 vs. #13 Texas State (ND-1.2-1-2-2-0-3-3)	5/4
Justin Moore	5/17 at Santa Clara (ND-2.0-0-0-0-0-2)	3/1
Tommy O'Rourke	6/18 vs. #23 Arkansas (ND-0.1-2-0-0-0-0)	27/13
Brandt Pancer	6/20 vs. #25 Auburn (ND-1.0-2-0-0-0-1)	27/13
Ty Uber	5/3 vs. UC Davis (ND-2.2-0-0-0-3-5)	6/0
TOTALS	21-12 RECORD, 15 SAVES	161/65

		BULLPEN								_
BULLPEN TOTALS		ERA W-L-S IP 4.50 21-12-15 302.1	H 283	R 165		ER 151	HR 17	BE		SO 320
# RELIEVERS	DATE	OPPONENT	DEC	IP	н	R	ER	HR	ВВ	so
4	2/18	Cal State Fullerton	S	6.0	3	0	0	0	3	4
5	2/19	Cal State Fullerton	ND	6.0	12	8	8	2	2	6
3	2/20	Cal State Fullerton	ND	3.1	0	0	0	0	0	3
4	2/22	Santa Clara	ND	5.0	1	0	0	0	0	6
3	2/25	vs. Louisiana	ND	4.0	2	0	0	0	1	4
1	2/27	vs. Indiana	S	3.0	2	0	0	0	0	1
2	2/27	vs. #2 Arkansas	ND	3.0	1 6	0 2	0	0	2	5
5 4	2/28 3/4	at UTSA CSUN	L ND	6.0 5.0	5	4	1 2	0	1	10 3
2	3/5	CSUN	ND	2.0	2	2	1	0	1	2
3	3/6	CSUN	W/S	5.2	1	1	1	0	3	4
3	3/11	Oregon	L	3.0	4	2	2	1	2	4
5	3/12	Oregon	Ĺ	4.2	8	8	6	0	3	10
3	3/13	Oregon	ND	3.0	5	3	3	1	1	1
2	3/19	at #16 Arizona	L	1.0	3	2	1	0	0	0
4	3/20	at #16 Arizona	L	1.0	1	2	2	0	2	0
4	3/21	at #11 Arizona	L	2.0	3	7	7	1	8	1
5	3/25	Washington State	W	10.1	4	1	1	1	5	10
2	3/26	Washington State	ND	2.0	3	1	1	0	0	3
2	3/27	Washington State	ND	2.0	0	0	0	0	0	2
3	4/1	at #3 Oregon State	W/S	3.2	3	0	0	0	3	6
5	4/2	at #3 Oregon State	L	6.2	5	1	1	0	2	8
1	4/3	at #3 Oregon State	W	7.0	3	1	1	0	4	11
6	4/5	Saint Mary's	ND	8.0	9	7	7	1	4	9
0 6	4/8 4/9	Arizona State Arizona State	W/S	7.0	7	omplet 4	.e Garr 4	1e 0	4	10
5	4/10	Arizona State	W	9.0	14	7	7	0	5	7
4	4/10	San Francisco	W	6.0	5	3	2	0	3	11
2	4/14	at #12 UCLA	ND	4.0	2	0	0	0	0	3
2	4/15	at #12 UCLA	L	6.2	6	3	2	0	2	8
1	4/16	at #12 UCLA	ND	2.0	1	0	0	0	1	1
6	4/19	at Cal Poly	W/S	8.1	10	7	7	1	4	12
1	4/22	vs. Grand Canyon	ND	1.0	0	0	0	0	1	0
3	4/23	vs. Grand Canyon	L	2.0	6	4	4	2	0	1
4	4/23	at San Diego State	S	4.0	4	5	5	0	3	4
3	4/24	at San Diego State	W	4.2	2	1	1	0	3	6
2	4/29	at Washington	L	2.0	3	3	2	0	1	0
3	4/30	at Washington	S	4.0	2	1	1	0	1	2
5	5/1	at Washington	L	2.1	7	8	7	1	4	3
5	5/3	UC Davis	ND	7.0	8	6	6	1	7	9
1	5/6	California	ND W	0.2	1	0	0	0	0	1
4 2	5/7 5/8	California California	ND	8.2 3.0	7 5	1 1	1 1	0	3	7
6	5/10	at San Francisco	W/S	7.1	4	5	5	0	6	8
2	5/13	at Utah	ND	1.0	2	0	0	0	1	0
2	5/14	at Utah	ND	4.0	2	0	0	0	3	4
2	5/15	at Utah	W	8.0	6	2	2	0	1	7
5	5/17	at Santa Clara	ND	7.0	2	0	0	0	3	8
0	5/19	USC			C	omplet	e Gan	ne		
2	5/20	USC	ND	2.0	3	2	2	0	1	1
2	5/21	USC	W/S	8.0	6	2	2	0	0	9
3	5/25	vs. Arizona State	W/S	5.2	6	3	2	0	4	3
3	5/26	vs. Arizona	W	4.1	6	4	4	0	4	5
1	5/28	vs. Arizona	S	3.0	3	2	2	0	2	0
3	5/29	vs. #4 Oregon State	W/S	6.0	6	4	3	0	6	9
3	6/3	Binghamton	W	5.0	7	3	3	1	0	5
3	6/4	#13 Texas State	ND	3.1	1	0	0	0	1	6
1	6/5 6/5	#20 UC Santa Barba		6.0	4	2	2	1	3	3
2 5	6/5 6/6	#13 Texas State #13 Texas State	ND W	4.0 7.1	1	1 2	0 2	0	4	5 10
5 4	6/6 6/11	Connecticut	ND	7.1 7.2	7 10	6	6	1	2	8
3	6/11	Connecticut	W/S	8.1	2	1	1	0	6	11
3	6/13	Connecticut	W/S	9.0	8	2	2	1	5	8
5	6/18	vs. #23 Arkansas	ND	4.2	13	12	12	1	5	5

D	ITC	٠ш	ED	CI	Δ	DE	E	۱D	ΔΙ	M	~	E	c

										PIT	CHERS'	PPEARAN											
#34 RY DATE	AN BRUNO OPPONENT	DEC	IP	Н	R	ER	HR	ВВ	so	BF	NP	#20 NA	ATHAN FLEISCHLI OPPONENT	DEC	IP	Н	R	ER	HR	ВВ	so	BF	NP
2/19	Cal State Fullerton	ND	1.0	1	0	0	0	2	3	6	29	4/5	Saint Mary's	ND	1.2	1	0	0	0	1	2	7	20
2/20	Cal State Fullerton	ND	1.0	0	0	0	0	0	3	3	15	4/10	Arizona State	ND	1.0	3	2	2	0	0	1	5	23
2/28	at UTSA	ND	2.0	1	0	0	0	1	4	8	43	4/12	San Francisco	ND	0.2	2	1	1	0	1	2	6	20
3/4 3/12	CSUN Oregon	ND ND	2.0	1 2	2	1	0	1	2 5	8 7	30 37	4/22 5/1	vs. Grand Canyon at Washington	ND ND	1.0 1.2	0 1	0	0 1	0	1 1	0 1	4 7	14 33
3/12	Oregon	ND	0.1	1	1	1	0	1	0	3	15	5/3	UC Davis	ND	0.2	3	3	3	0	2	0	7	36
3/20	at #16 Arizona	ND	0.2	0	0	0	0	0	0	2	7	5/10	at San Francisco	ND	0.2	2	1	1	0	0	0	4	9
3/21	at #11 Arizona	ND	0.1	1	3	3	1	2	1	4	22	6/4	#13 Texas State	ND	1.0	0	0	0	0	0	1	3	11
3/25	Washington State	W	1.2	0	0	0	0	2	4	8	43	6/11	Connecticut	ND	2.0	3	2	2	0	0	2	9	29
4/2 4/9	at #3 Oregon State Arizona State	ND ND	0.2 1.2	0	0	0	0	1 3	2 4	3 8	17 39	6/18	vs. #23 Arkansas	ND	1.0	2	2	2	0	1	1	6	19
4/12	San Francisco	W	2.0	0	0	0	0	2	2	9	36	#18 CC	DDY JENSEN										
4/19	at Cal Poly	S	1.0	0	0	0	0	0	3	3	12	DATE	OPPONENT	DEC	IP	Н	R	ER	HR	ВВ	so	BF	NP
4/23	at San Diego State	ND	0.0	0	1	1	0	1	0	1	6	2/20	Cal State Fullerton	ND	1.1	0	0	0	0	0	0	4	10
4/24	at San Diego State	W	2.2	0	0	0	0	1	4	8	33	2/22	Santa Clara	ND	1.0	0	0	0	0	0	0	3	8
4/30 5/1	at Washington at Washington	ND L	0.2	1 0	1 2	1 2	0	1 2	0 1	4	15 18	2/25 2/28	vs. Louisiana at UTSA	ND ND	1.0 1.0	1 0	0	0	0	0	1 2	4 4	19 16
5/7	California	ND	0.1	1	0	0	0	0	2	3	11	3/5	CSUN	ND	1.0	1	1	1	0	1	0	6	16
5/8	California	ND	1.2	2	1	1	0	1	2	8	30	3/11	Oregon	ND	0.2	0	0	0	0	0	0	2	5
5/14	at Utah	ND	2.0	2	0	0	0	2	1	9	28	3/13	Oregon	ND	1.2	3	2	2	1	0	1	7	28
5/17	at Santa Clara	ND	1.0	0	0	0	0	1	2	4	15	3/21	at #11 Arizona	ND	0.2	0	0	0	0	0	0	2	5
5/25	vs. Arizona State	W	2.1	2 1	0	0	0	2	1 5	10 10	41 47	3/25	Washington State	ND	1.2 1.0	0	0	0	0	0	1 0	6 3	14 14
5/29 6/4	vs. #4 Oregon State #13 Texas State	ND	1.1	1	0	0	0	3 1	4	8	28	3/27 4/2	Washington State at #3 Oregon State	ND ND	0.1	1	0	0	0	1	0	3	18
6/5	#13 Texas State	ND	2.0	0	0	0	0	1	4	7	31	4/5	Saint Mary's	ND	1.0	5	3	3	0	0	1	8	29
6/6	#13 Texas State	ND	0.2	0	0	0	0	0	2	2	10	4/10	*Arizona Śtate	ND	0.0	1	3	3	0	0	0	3	9
6/12	Connecticut	ND	2.0	1	0	0	0	1	4	8	31	4/14	at #12 UCLA	ND	1.0	1	0	0	0	0	1	4	17
6/13	Connecticut	W	3.0	1	1	1	1	1	3	12	43	4/19	at Cal Poly	W	2.1	3	0	0	0	1	3	10	46
6/18 6/20	vs. #23 Arkansas vs. #25 Auburn	ND ND	0.2 1.0	1 0	1	1	0	1 1	1 2	4	30 24	4/24 5/3	at San Diego State UC Davis	ND ND	0.0 1.1	0 3	0 3	0 3	0 1	2 1	0	2 9	10 27
0/20	v3. #23 / tabarri	ND	1.0	Ü	Ü	Ü	Ü	-	-	•	2.1	5/10	at San Francisco	ND	1.0	1	1	1	0	0	1	6	19
#23 JO	EY DIXON											5/17	at Santa Clara	ND	1.0	1	0	0	0	0	0	3	15
DATE	OPPONENT	DEC	IP	Н	R	ER	HR	ВВ	SO	BF	NP	6/11	Connecticut	ND	2.0	0	0	0	0	0	3	7	19
2/18	Cal State Fullerton Santa Clara	ND ND	2.2	1 1	0	0	0	2	0	10 7	33 19	6/18 * - Game	vs. #23 Arkansas Started	ND	1.0	5	6	6	1	2	1	10	33
2/22 2/25	vs. Louisiana	ND	2.0	1	0	0	0	0	1 1	6	20												
2/27	vs. Indiana	S	3.0	2	0	0	0	0	1	10	38		COLAS LOPEZ										
3/6	CSUN	W	3.2	0	0	0	0	0	4	12	49	DATE	OPPONENT	DEC	IP	Н	R	ER	HR	ВВ	so	BF	NP
3/11	Oregon	ND	1.2	3	1	1	0	0	2	9	20	2/19 3/4	Cal State Fullerton CSUN	ND ND	1.0 0.2	0 1	0	0	0	0	0	3	17 8
3/12	Oregon at #16 Arizona	ND ND	0.2	1 1	0 1	0 1	0	0	1 0	3 2	13 6	3/25	Washington State	ND	0.0	1	0	0	0	0	0	2	4
3/19 3/20	at #16 Arizona	L	0.0	1	1	1	0	1	0	2	9	4/5	Saint Mary's	ND	0.1	1	3	3	0	2	1	4	21
3/25	Washington State	ND	4.1	2	1	1	1	1	4	17	68	4/23	vs. Grand Canyon	ND	0.1	0	0	0	0	0	0	1	2
4/1	at #3 Oregon State	W	1.2	1	0	0	0	1	2	7	26	#25 Q1											
4/2	at #3 Oregon State	L	0.2	2	1	1	0	0	1	4	13	DATE	JINN MATHEWS OPPONENT	DEC	IP	Н	R	ER	HR	ВВ	so	BF	NP
4/9	Arizona State	ND ND	0.1	1 1	2	2	0	1 0	0	4 3	15 12	2/19	*Cal State Fullerton	L	3.0	4	3	3	0	2	4	15	68
4/10	Arizona State	ND	1.0 2.0	2	1	1	0	0		9					1.0	0	0				3	3	13
4/12		ND									41	2/22	Santa Clara	ND	1.0	U	U	0	0	0			105
4/12 4/14	San Francisco at #12 UCLA	ND ND	3.0	1	0	0	0	0	4 2	11	41 47	2/27	*vs. #2 Arkansas	W	6.0	2	0	0	0	4	10	24	
,				1 3		0						2/27 3/5	*vs. #2 Arkansas *CSUN	W W	6.0 7.0	2	0	0			10 6	25	100
4/14 4/23 4/29	at #12 UCLA at San Diego State at Washington	ND ND L	3.0 2.0 1.2	1 3 3	0 3 3	0 3 2	0 0 0	0 1 1	2 2 0	11 10 10	47 37 27	2/27 3/5 3/12	*vs. #2 Arkansas *CSUN *Oregon	W W ND	6.0 7.0 4.1	2 3 8	0 0 8	0 0 6	0 0 1	4 2 1	10 6 6	25 25	100 93
4/14 4/23 4/29 5/1	at #12 UCLA at San Diego State at Washington at Washington	ND ND L ND	3.0 2.0 1.2 0.1	1 3 3 4	0 3 3 2	0 3 2 2	0 0 0	0 1 1 0	2 2 0 1	11 10 10 5	47 37 27 16	2/27 3/5 3/12 3/20	*vs. #2 Arkansas *CSUN *Oregon *at #16 Arizona	W W ND ND	6.0 7.0 4.1 7.0	2	0	0	0	4	10 6	25	100 93 110
4/14 4/23 4/29 5/1 5/3	at #12 UCLA at San Diego State at Washington at Washington *UC Davis	ND ND L ND W	3.0 2.0 1.2 0.1 2.0	1 3 3 4 0	0 3 3 2 0	0 3 2 2 0	0 0 0 0	0 1 1 0 2	2 2 0 1 2	11 10 10 5 8	47 37 27 16 38	2/27 3/5 3/12	*vs. #2 Arkansas *CSUN *Oregon	W W ND	6.0 7.0 4.1	2 3 8 9	0 0 8 4	0 0 6 3	0 0 1 1	4 2 1 2	10 6 6 8	25 25 31	100 93
4/14 4/23 4/29 5/1	at #12 UCLA at San Diego State at Washington at Washington	ND ND L ND	3.0 2.0 1.2 0.1	1 3 3 4	0 3 3 2	0 3 2 2	0 0 0	0 1 1 0	2 2 0 1	11 10 10 5	47 37 27 16	2/27 3/5 3/12 3/20 3/26 4/1 4/3	*vs. #2 Arkansas *CSUN *Oregon *at #16 Arizona *Washington State at #3 Oregon State at #3 Oregon State	W W ND ND W S	6.0 7.0 4.1 7.0 7.0 1.0 7.0	2 3 8 9 3 0 3	0 0 8 4 0 0	0 0 6 3 0 0	0 0 1 1 0 0	4 2 1 2 3 0 4	10 6 6 8 11 2	25 25 31 27 3 28	100 93 110 108 9 120
4/14 4/23 4/29 5/1 5/3 5/7	at #12 UCLA at San Diego State at Washington at Washington *UC Davis California *at Utah *USC	ND ND L ND W ND	3.0 2.0 1.2 0.1 2.0 5.0	1 3 3 4 0 6 7 4	0 3 3 2 0 1 2	0 3 2 2 0 1 2	0 0 0 0 0 0	0 1 1 0 2 0 2 2	2 2 0 1 2 4 4	11 10 10 5 8 21 23 27	47 37 27 16 38 74 80 88	2/27 3/5 3/12 3/20 3/26 4/1 4/3 4/9	*vs. #2 Arkansas *CSUN *Oregon *at #16 Arizona *Washington State at #3 Oregon State at #3 Oregon State Arizona State	W W ND ND W S W	6.0 7.0 4.1 7.0 7.0 1.0 7.0	2 3 8 9 3 0 3	0 0 8 4 0 0 1	0 0 6 3 0 0 1	0 0 1 1 0 0 0	4 2 1 2 3 0 4 0	10 6 6 8 11 2 11 0	25 25 31 27 3 28 1	100 93 110 108 9 120 4
4/14 4/23 4/29 5/1 5/3 5/7 5/14 5/20 5/28	at #12 UCLA at San Diego State at Washington at Washington *UC Davis California *at Utah *USC *Arizona	ND ND L ND W ND W W	3.0 2.0 1.2 0.1 2.0 5.0 5.0 7.0 6.0	1 3 4 0 6 7 4 5	0 3 3 2 0 1 2 1 2	0 3 2 2 0 1 2 0 2	0 0 0 0 0 0 0	0 1 1 0 2 0 2 2 2 2	2 2 0 1 2 4 4 1 5	11 10 10 5 8 21 23 27 26	47 37 27 16 38 74 80 88 85	2/27 3/5 3/12 3/20 3/26 4/1 4/3 4/9 4/10	*vs. #2 Arkansas *CSUN *Oregon *at #16 Arizona *Washington State at #3 Oregon State at #3 Oregon State Arizona State Arizona State	W W ND ND W S W S	6.0 7.0 4.1 7.0 7.0 1.0 7.0 0.1 5.0	2 3 8 9 3 0 3 0 5	0 0 8 4 0 0 1 0 2	0 0 6 3 0 0 1 0 2	0 0 1 1 0 0 0 0	4 2 1 2 3 0 4 0 5	10 6 6 8 11 2 11 0 3	25 25 31 27 3 28 1 25	100 93 110 108 9 120 4 99
4/14 4/23 4/29 5/1 5/3 5/7 5/14 5/20 5/28 6/3	at #12 UCLA at San Diego State at Washington at Washington *UC Davis California *at Utah *USC *Arizona *Binghamton	ND ND L ND W ND W W W	3.0 2.0 1.2 0.1 2.0 5.0 5.0 7.0 6.0 4.0	1 3 3 4 0 6 7 4 5 8	0 3 3 2 0 1 2 1 2 4	0 3 2 2 0 1 2 0 2 4	0 0 0 0 0 0 0	0 1 1 0 2 0 2 2 2 2 2	2 2 0 1 2 4 4 1 5	11 10 10 5 8 21 23 27 26 21	47 37 27 16 38 74 80 88 85 75	2/27 3/5 3/12 3/20 3/26 4/1 4/3 4/9 4/10 4/16	*vs. #2 Arkansas *CSUN *Oregon *at #16 Arizona *Washington State at #3 Oregon State at #3 Oregon State Arizona State Arizona State *at #12 UCLA	W W ND ND W S W S	6.0 7.0 4.1 7.0 7.0 1.0 7.0 0.1 5.0 7.0	2 3 8 9 3 0 3 0 5 4	0 0 8 4 0 0 1 0 2	0 0 6 3 0 0 1 0 2	0 0 1 1 0 0 0 0	4 2 1 2 3 0 4 0 5 3	10 6 6 8 11 2 11 0 3 8	25 25 31 27 3 28 1 25 27	100 93 110 108 9 120 4 99 113
4/14 4/23 4/29 5/1 5/3 5/7 5/14 5/20 5/28 6/3 6/6	at #12 UCLA at San Diego State at Washington at Washington *UC Davis California *at Utah *USC *Arizona *Binghamton *#13 Texas State	ND ND L ND W ND W W W ND	3.0 2.0 1.2 0.1 2.0 5.0 7.0 6.0 4.0 1.2	1 3 4 0 6 7 4 5 8 3	0 3 3 2 0 1 2 1 2 4 1	0 3 2 2 0 1 2 0 2 4 1	0 0 0 0 0 0 0 0	0 1 1 0 2 0 2 2 2 2 2 1 2	2 2 0 1 2 4 4 1 5 1	11 10 10 5 8 21 23 27 26 21 9	47 37 27 16 38 74 80 88 85 75 38	2/27 3/5 3/12 3/20 3/26 4/1 4/3 4/9 4/10	*vs. #2 Arkansas *CSUN *Oregon *at #16 Arizona *Washington State at #3 Oregon State at #3 Oregon State Arizona State Arizona State	W W ND ND W S W S	6.0 7.0 4.1 7.0 7.0 1.0 7.0 0.1 5.0	2 3 8 9 3 0 3 0 5	0 0 8 4 0 0 1 0 2	0 0 6 3 0 0 1 0 2	0 0 1 1 0 0 0 0	4 2 1 2 3 0 4 0 5	10 6 6 8 11 2 11 0 3	25 25 31 27 3 28 1 25	100 93 110 108 9 120 4 99
4/14 4/23 4/29 5/1 5/3 5/7 5/14 5/20 5/28 6/3	at #12 UCLA at San Diego State at Washington at Washington *UC Davis California *at Utah *USC *Arizona *Binghamton *#13 Texas State *Connecticut	ND ND L ND W ND W W W	3.0 2.0 1.2 0.1 2.0 5.0 5.0 7.0 6.0 4.0	1 3 3 4 0 6 7 4 5 8	0 3 3 2 0 1 2 1 2 4	0 3 2 2 0 1 2 0 2 4	0 0 0 0 0 0 0	0 1 1 0 2 0 2 2 2 2 2	2 2 0 1 2 4 4 1 5	11 10 10 5 8 21 23 27 26 21	47 37 27 16 38 74 80 88 85 75	2/27 3/5 3/12 3/20 3/26 4/1 4/3 4/9 4/10 4/16 4/23 4/24 5/1	*vs. #2 Arkansas *CSUN *Oregon *at #16 Arizona *Washington State at #3 Oregon State at #3 Oregon State Arizona State Arizona State *at #12 UCLA at San Diego State *at San Diego State *at Washington	W W ND ND W S W S W ND ND ND ND ND	6.0 7.0 4.1 7.0 7.0 1.0 7.0 0.1 5.0 7.0 1.0 4.1 6.0	2 3 8 9 3 0 3 0 5 4 0 6 6	0 0 8 4 0 0 1 0 2 0 0 3 3	0 0 6 3 0 0 1 0 2 0 0 3 3 3	0 0 1 1 0 0 0 0 0 0 0 0	4 2 1 2 3 0 4 0 5 3 1 3	10 6 8 11 2 11 0 3 8 2 5 6	25 25 31 27 3 28 1 25 27 3 22 25	100 93 110 108 9 120 4 99 113 19 90 105
4/14 4/23 4/29 5/1 5/3 5/7 5/14 5/20 5/28 6/3 6/6 6/13	at #12 UCLA at San Diego State at Washington at Washington *UC Davis California *at Utah *USC *Arizona *Binghamton #13 Texas State *Connecticut Started	ND ND L ND W ND W W W ND	3.0 2.0 1.2 0.1 2.0 5.0 7.0 6.0 4.0 1.2	1 3 4 0 6 7 4 5 8 3	0 3 3 2 0 1 2 1 2 4 1	0 3 2 2 0 1 2 0 2 4 1	0 0 0 0 0 0 0 0	0 1 1 0 2 0 2 2 2 2 2 1 2	2 2 0 1 2 4 4 1 5 1	11 10 10 5 8 21 23 27 26 21 9	47 37 27 16 38 74 80 88 85 75 38	2/27 3/5 3/12 3/20 3/26 4/1 4/3 4/9 4/10 4/16 4/23 4/24 5/1 5/6	*vs. #2 Arkansas *CSUN *Oregon *at #16 Arizona *Washington State at #3 Oregon State at #3 Oregon State Arizona State Arizona State *at #12 UCLA at San Diego State *at Washington California	W W ND ND W S W S W ND ND ND ND	6.0 7.0 4.1 7.0 7.0 1.0 7.0 0.1 5.0 7.0 1.0 4.1 6.0 0.2	2 3 8 9 3 0 5 4 0 6 6 1	0 0 8 4 0 0 1 0 2 0 0 3 3	0 0 6 3 0 0 1 0 2 0 0 3 3 0	0 0 1 1 0 0 0 0 0 0 0 0	4 2 1 2 3 0 4 0 5 3 1 3	10 6 8 11 2 11 0 3 8 2 5 6	25 25 31 27 3 28 1 25 27 3 22 25 3	100 93 110 108 9 120 4 99 113 19 90 105 13
4/14 4/23 4/29 5/1 5/3 5/7 5/14 5/20 5/28 6/3 6/6 6/13 • Game \$	at #12 UCLA at San Diego State at Washington at Washington *UC Davis California *at Utah *USC *Arizona *Binghamton *#13 Texas State *Connecticut	ND ND L ND W ND W W W ND ND ND	3.0 2.0 1.2 0.1 2.0 5.0 7.0 6.0 4.0 1.2 0.0	1 3 4 0 6 7 4 5 8 3 3	0 3 3 2 0 1 2 1 2 4 1 3	0 3 2 2 0 1 2 0 2 4 1 3	0 0 0 0 0 0 0 0 0	0 1 1 0 2 0 2 2 2 2 1 2 0	2 2 0 1 2 4 4 1 5 1	11 10 10 5 8 21 23 27 26 21 9 4	47 37 27 16 38 74 80 88 85 75 38 14	2/27 3/5 3/12 3/20 3/26 4/1 4/3 4/9 4/10 4/16 4/23 4/24 5/1 5/6 5/7	*vs. #2 Arkansas *CSUN *Oregon *at #16 Arizona *Washington State at #3 Oregon State Arizona State Arizona State Arizona State *at #12 UCLA at San Diego State *at San Diego State *at Washington California California	W W ND ND W S W S W ND ND ND ND ND ND ND ND ND W	6.0 7.0 4.1 7.0 7.0 1.0 7.0 0.1 5.0 7.0 1.0 4.1 6.0 0.2 2.0	2 3 8 9 3 0 3 0 5 4 0 6 6 1	0 0 8 4 0 0 1 0 2 0 0 3 3	0 0 6 3 0 0 1 0 2 0 0 3 3 0 0	0 0 1 1 0 0 0 0 0 0 0 0 0 0 0	4 2 1 2 3 0 4 0 5 3 1 3 1 0 3	10 6 8 11 2 11 0 3 8 2 5 6 1	25 25 31 27 3 28 1 25 27 3 22 25	100 93 110 108 9 120 4 99 113 19 90 105 13 32
4/14 4/23 4/29 5/1 5/3 5/7 5/14 5/20 5/28 6/3 6/6 6/13	at #12 UCLA at San Diego State at Washington at Washington *UC Davis California *at Utah *USC *Arizona *Binghamton *#13 Texas State *Connecticut Started	ND ND L ND W ND W W W ND	3.0 2.0 1.2 0.1 2.0 5.0 7.0 6.0 4.0 1.2	1 3 4 0 6 7 4 5 8 3	0 3 3 2 0 1 2 1 2 4 1	0 3 2 2 0 1 2 0 2 4 1	0 0 0 0 0 0 0 0	0 1 1 0 2 0 2 2 2 2 2 1 2	2 2 0 1 2 4 4 1 5 1	11 10 10 5 8 21 23 27 26 21 9	47 37 27 16 38 74 80 88 85 75 38	2/27 3/5 3/12 3/20 3/26 4/1 4/3 4/9 4/10 4/16 4/23 4/24 5/1 5/6	*vs. #2 Arkansas *CSUN *Oregon *at #16 Arizona *Washington State at #3 Oregon State at #3 Oregon State Arizona State Arizona State *at #12 UCLA at San Diego State *at Washington California	W W ND ND W S W S W ND ND ND ND	6.0 7.0 4.1 7.0 7.0 1.0 7.0 0.1 5.0 7.0 1.0 4.1 6.0 0.2	2 3 8 9 3 0 5 4 0 6 6 1	0 0 8 4 0 0 1 0 2 0 0 3 3 0	0 0 6 3 0 0 1 0 2 0 0 3 3 0	0 0 1 1 0 0 0 0 0 0 0 0	4 2 1 2 3 0 4 0 5 3 1 3	10 6 8 11 2 11 0 3 8 2 5 6	25 25 31 27 3 28 1 25 27 3 22 25 3 8	100 93 110 108 9 120 4 99 113 19 90 105 13
4/14 4/23 4/29 5/1 5/3 5/7 5/14 5/20 6/3 6/6 6/13 • - Games #49 DRTE	at #12 UCLA at San Diego State at Washington at Washington *UC Davis California *at Utah *USC *Arizona *Binghamton *#13 Texas State *Connecticut started *EEW DOWD OPPONENT *Cal State Fullerton *vs. Indiana	ND ND L ND W ND W W W ND ND ND	3.0 2.0 1.2 0.1 2.0 5.0 7.0 6.0 4.0 1.2 0.0	1 3 4 0 6 7 4 5 8 3 3	0 3 3 2 0 1 2 1 2 4 1 3	0 3 2 2 0 1 2 0 2 4 1 3	0 0 0 0 0 0 0 0 0 0	0 1 1 0 2 0 2 2 2 2 1 2 0	2 2 0 1 2 4 4 1 5 1 1 0	11 10 10 5 8 21 23 27 26 21 9 4	47 37 27 16 38 74 80 88 85 75 38 14	2/27 3/5 3/12 3/20 3/26 4/1 4/3 4/9 4/10 4/16 4/23 4/24 5/1 5/6 5/7 5/10	*vs. #2 Arkansas *CSUN *Oregon *at #16 Arizona *Washington State at #3 Oregon State at #3 Oregon State Arizona State Arizona State *at #12 UCLA at San Diego State *at San Diego State *at Washington California California at San Francisco	W W ND ND W S W S ND ND ND W S ND W S ND W	6.0 7.0 4.1 7.0 7.0 1.0 7.0 0.1 5.0 7.0 1.0 4.1 6.0 0.2 2.0 1.0	2 3 8 9 3 0 3 0 5 4 0 6 6 1	0 0 8 4 0 0 1 0 2 0 0 3 3 3 0 0 0 0 0 0 0 0 0 0 0 0 0	0 0 6 3 0 0 1 0 2 0 0 3 3 0 0 0 3 0 0 0 0 0 0 0 0 0 0	0 0 1 1 0 0 0 0 0 0 0 0 0 0 0 0 0	4 2 1 2 3 0 4 0 5 3 1 3 1 0 3 2	10 6 8 11 2 11 0 3 8 2 5 6 1 1 1 0 3	25 25 31 27 3 28 1 25 27 3 22 25 3 8 6	100 93 110 108 9 120 4 99 113 19 90 105 13 32 22 13 49
4/14 4/23 4/29 5/1 5/3 5/7 5/14 5/20 5/28 6/3 6/6 6/13 Game S #49 DR DATE 2/20 2/27 3/6	at #12 UCLA at San Diego State at Washington at Washington *UC Davis California *at Utah *USC *Arizona *Binghamton *#13 Texas State *Connecticut Started REW DOWD OPPONENT *Cal State Fullerton *vs. Indiana *CSUN	ND ND L ND W ND W W ND ND ND ND	3.0 2.0 1.2 0.1 2.0 5.0 5.0 7.0 6.0 4.0 1.2 0.0	1 3 3 4 0 6 7 4 5 8 3 3 3	0 3 3 2 0 1 2 1 2 4 1 3	0 3 2 2 0 1 2 0 2 4 1 3	0 0 0 0 0 0 0 0 0 0 0 0 0 0	0 1 1 0 2 0 2 2 2 2 2 1 2 0	2 2 0 1 2 4 4 1 5 1 1 0	11 10 10 5 8 21 23 27 26 21 9 4 BF 23 18	47 37 27 16 38 74 80 88 85 75 38 14	2/27 3/5 3/12 3/20 3/26 4/1 4/3 4/9 4/10 4/16 4/23 4/24 5/1 5/6 5/7 5/10 5/13 5/15	*vs. #2 Arkansas *CSUN *Oregon *at #16 Arizona *Washington State at #3 Oregon State at #3 Oregon State Arizona State Arizona State *at #12 UCLA at San Diego State *at San Diego State *at San Diego State at Washington California California at San Francisco at Utah at Utah USC	W W ND ND W S W S ND ND ND W S ND ND W S ND ND W S ND ND W S ND W S ND W S	6.0 7.0 4.1 7.0 7.0 1.0 7.0 0.1 5.0 7.0 1.0 4.1 6.0 0.2 2.0 1.0 4.0 4.2	2 3 8 9 3 0 3 0 5 4 0 6 6 6 1 0 2 3	0 0 8 4 0 0 1 0 2 0 0 3 3 3 0 0 0 0 0 0 0 0 0 0 0 0 0	0 0 6 3 0 0 1 0 2 0 0 3 3 0 0 0 0 0 0 0 0 0 0 0 0 0 0	0 0 1 1 0 0 0 0 0 0 0 0 0 0 0 0 0 0 0 0	4 2 1 2 3 0 4 0 5 3 1 3 1 0 3 2 1 0 0 0 0 0 0 0 0 0 0 0 0 0 0 0 0 0 0	10 6 8 11 2 11 0 3 8 2 5 6 1 1 1 0 3 7	25 25 31 27 3 28 1 25 27 3 22 25 3 8 6 3 13 18	100 93 110 108 9 120 4 99 113 19 90 105 13 32 22 13 49 67
4/14 4/23 4/29 5/1 5/3 5/7 5/14 5/20 5/28 6/3 6/6 6/13 *-Game \$ #49 DR DATE 2/20 2/27 3/6 3/13	at #12 UCLA at San Diego State at Washington at Washington *UC Davis California *at Utah *USC *Arizona *Binghamton *#13 Texas State *Connecticut Started CEW DOWD OPPONENT *Cal State Fullerton *vs. Indiana *CSUN *Oregon	ND ND L ND W ND W W W ND ND ND ND ND	3.0 2.0 1.2 0.1 2.0 5.0 5.0 7.0 6.0 4.0 1.2 0.0	1 3 3 4 0 6 7 4 5 8 3 3 3 3	0 3 3 2 0 1 2 1 2 4 1 3	0 3 2 2 0 1 2 0 2 4 1 3	0 0 0 0 0 0 0 0 0 0 0 0 0 0 0 0 0 0 0	0 1 1 0 2 0 2 2 2 2 1 2 0 8 8 8 8 8 8 8 8 8 8 8 8 8 8 8 8 8 8	2 2 0 1 2 4 4 4 1 5 1 1 0	11 10 10 5 8 21 23 27 26 21 9 4 BF 23 18 14 27	47 37 27 16 38 74 80 88 85 75 38 14 NP 80 79 47 98	2/27 3/5 3/12 3/20 3/26 4/11 4/3 4/9 4/10 4/16 4/23 4/24 5/1 5/6 5/7 5/10 5/13 5/15 5/21 5/25	*vs. #2 Arkansas *CSUN *Oregon *at #16 Arizona *Washington State at #3 Oregon State at #3 Oregon State Arizona State Arizona State Arizona State *at #12 UCLA at San Diego State *at San Diego State *at San Diego State at Washington California California at San Francisco at Utah at Utah USC vs. Arizona State	W W ND ND W S W S ND ND W S ND W S S ND ND W S ND ND W S ND W S S ND W S S ND W S S	6.0 7.0 4.1 7.0 7.0 0.1 5.0 7.0 4.1 6.0 0.2 2.0 1.0 4.0 4.2	2 3 8 9 3 0 5 4 0 6 6 6 1 0 2 3 0	0 0 8 4 0 0 1 0 2 0 0 3 3 3 0 0 0 0 0 0 0 0 0 0 0 0 0	0 0 6 3 0 0 1 0 2 0 0 3 3 0 0 0 0 0 0 0 0 0 0 0 0 0 0	0 0 1 1 1 0 0 0 0 0 0 0 0 0 0 0 0 0 0 0	4 2 1 2 3 0 4 0 5 3 1 3 1 0 0 3 2 1 1 0 0 0 0 1 0 0 0 0 0 0 0 0 0 0 0 0	10 6 6 8 11 2 11 0 3 8 2 5 6 6 1 1 1 0 3 7 1	25 25 31 27 3 28 1 25 27 3 22 25 3 8 6 3 13 18 4	100 93 110 108 9 120 4 99 113 19 90 105 13 32 22 13 49 67 16
4/14 4/23 4/29 5/1 5/3 5/7 5/14 5/20 6/3 6/6 6/13 - Games #49 DRTE 2/20 2/27 3/6 3/13 3/21	at #12 UCLA at San Diego State at Washington at Washington *UC Davis California *at Utah *USC *Arizona *Binghamton *#13 Texas State *Connecticut Started CEW DOWD OPPONENT *Cal State Fullerton *vs. Indiana *CSUN *Oregon *at #11 Arizona	ND ND L ND W W W ND ND ND ND ND W W W ND	3.0 2.0 1.2 0.1 2.0 5.0 5.0 6.0 4.0 1.2 0.0	1 3 3 4 0 6 7 4 5 8 3 3 3 3 4 8 5 5 8 5 7	0 3 3 2 0 1 2 1 2 4 1 3 8 R 1 0 1 1 2 3 3 3 3 3 3 3 3 3 3 3 3 3 3 3 3 3	0 3 2 2 0 1 2 0 2 4 1 3	0 0 0 0 0 0 0 0 0 0 0 0 0 0 0 0 0 0 0	0 1 1 0 2 0 2 2 2 2 2 1 2 0 0	2 2 0 1 2 4 4 1 5 1 1 0	11 10 10 5 8 21 23 27 26 21 9 4 BF 23 18 14 27 25	47 37 27 16 38 74 80 88 85 75 38 14 NP 80 79 47 98 109	2/27 3/5 3/12 3/20 3/26 4/1 4/3 4/9 4/10 4/16 4/23 4/24 5/1 5/6 5/7 5/10 5/13 5/15 5/25 5/28	*vs. #2 Arkansas *CSUN *Oregon *at #16 Arizona *Washington State at #3 Oregon State at #3 Oregon State Arizona State Arizona State *at #12 UCLA at San Diego State *at #32 Diego State *at Washington California California at San Francisco at Utah at Utah USC vs. Arizona State vs. Arizona	W W ND ND W S W S ND ND W S ND W S S ND S ND	6.0 7.0 4.1 7.0 7.0 1.0 0.1 5.0 7.0 1.0 4.1 6.0 0.2 2.0 1.0 4.0 4.2 1.0 3.0	2 3 8 9 3 0 5 4 0 6 6 6 1 0 2 3 0 3	0 0 8 4 0 0 1 1 0 2 0 0 3 3 3 0 0 0 0 0 0 0 0 0 0 0 0 0	0 0 6 3 0 0 1 0 2 0 0 0 3 3 3 0 0 0 0 0 0 0 0 0 0 0 0	0 0 1 1 1 0 0 0 0 0 0 0 0 0 0 0 0 0 0 0	4 2 1 2 3 0 4 0 5 3 1 3 1 0 3 2 1 0 0 0 1 0 0 0 0 0 0 0 0 0 0 0 0 0 0	10 6 6 8 11 2 11 0 3 8 2 5 6 6 1 1 1 0 3 7 1 1 0 0 3 7	25 25 31 27 3 28 1 25 27 3 22 25 3 8 6 3 13 18 4	100 93 110 108 9 120 4 99 113 19 90 105 13 32 22 13 49 67 16 39
4/14 4/23 4/29 5/1 5/3 5/7 5/14 5/20 5/28 6/3 6/6 6/13 • - Game 5 #49 DRT DATE 2/20 2/27 3/6 3/13 3/21 3/27	at #12 UCLA at San Diego State at Washington at Washington *UC Davis California *at Utah *USC *Arizona *Binghamton *#13 Texas State *Connecticut Started CEW DOWD OPPONENT *Cal State Fullerton *vs. Indiana *CSUN *Oregon	ND ND L ND W ND W W W ND ND ND ND ND	3.0 2.0 1.2 0.1 2.0 5.0 5.0 7.0 6.0 4.0 1.2 0.0	1 3 3 4 0 6 7 4 5 8 3 3 3 3	0 3 3 2 0 1 2 1 2 4 1 3	0 3 2 2 0 1 2 0 2 4 1 3	0 0 0 0 0 0 0 0 0 0 0 0 0 0 0 0 0 0 0	0 1 1 0 2 0 2 2 2 2 1 2 0 8 8 8 8 8 8 8 8 8 8 8 8 8 8 8 8 8 8	2 2 0 1 2 4 4 4 1 5 1 1 0	11 10 10 5 8 21 23 27 26 21 9 4 BF 23 18 14 27	47 37 27 16 38 74 80 88 85 75 38 14 NP 80 79 47 98	2/27 3/5 3/12 3/20 3/26 4/11 4/3 4/9 4/10 4/16 4/23 4/24 5/1 5/6 5/7 5/10 5/13 5/15 5/21 5/25	*vs. #2 Arkansas *CSUN *Oregon *at #16 Arizona *Washington State at #3 Oregon State at #3 Oregon State Arizona State Arizona State Arizona State *at #12 UCLA at San Diego State *at San Diego State *at San Diego State at Washington California California at San Francisco at Utah at Utah USC vs. Arizona State	W W ND ND W S W S ND ND W S ND W S S ND ND W S ND ND W S ND W S S ND W S S ND W S S	6.0 7.0 4.1 7.0 7.0 0.1 5.0 7.0 4.1 6.0 0.2 2.0 1.0 4.0 4.2	2 3 8 9 3 0 5 4 0 6 6 6 1 0 2 3 0	0 0 8 4 0 0 1 0 2 0 0 3 3 3 0 0 0 0 0 0 0 0 0 0 0 0 0	0 0 6 3 0 0 1 0 2 0 0 3 3 0 0 0 0 0 0 0 0 0 0 0 0 0 0	0 0 1 1 1 0 0 0 0 0 0 0 0 0 0 0 0 0 0 0	4 2 1 2 3 0 4 0 5 3 1 3 1 0 0 3 2 1 1 0 0 0 0 1 0 0 0 0 0 0 0 0 0 0 0 0	10 6 6 8 11 2 11 0 3 8 2 5 6 6 1 1 1 0 3 7 1	25 25 31 27 3 28 1 25 27 3 22 25 3 8 6 3 13 18 4	100 93 110 108 9 120 4 99 113 19 90 105 13 32 22 13 49 67 16
4/14 4/23 4/29 5/1 5/3 5/7 5/14 5/20 6/3 6/6 6/13 - Games #49 DRTE 2/20 2/27 3/6 3/13 3/21	at #12 UCLA at San Diego State at Washington at Washington *UC Davis California *at Utah *USC *Arizona *Binghamton *#13 Texas State *Connecticut Started *EEW DOWD OPPONENT *Cal State Fullerton *vs. Indiana *CSUN *Oregon *at #11 Arizona *Washington State	ND ND L ND W W W ND ND ND ND ND W W W ND ND ND ND ND ND ND ND W W ND ND W ND W W ND W N	3.0 2.0 1.2 0.1 2.0 5.0 5.0 6.0 4.0 1.2 0.0	1 3 3 4 0 6 7 4 5 8 3 3 3 8 5 5 5	0 3 3 2 0 1 2 1 2 4 1 3 8 R 1 0 1 1 2 4 1 3 3 3 3 3 3 3 3 3 3 3 3 3 3 3 3 3 3	0 3 2 2 0 0 1 2 0 2 4 1 3 3	0 0 0 0 0 0 0 0 0 0 0 0 0 0 0 0 0 0 0	0 1 1 0 2 0 2 2 2 2 2 1 2 0 0	2 2 0 1 2 4 4 4 1 5 1 1 0	11 10 10 5 8 21 23 27 26 21 9 4 BF 23 18 14 27 25 28	47 37 27 16 38 74 80 88 85 75 38 14 NP 80 79 47 98 109 98	2/27 3/5 3/12 3/20 3/26 4/1 4/3 4/9 4/10 4/16 4/23 4/24 5/1 5/6 5/7 5/10 5/13 5/15 5/25 5/25 6/5	*vs. #2 Arkansas *CSUN *Oregon *at #16 Arizona *Washington State at #3 Oregon State Arizona State Arizona State Arizona State *at San Diego State *at San Diego State *at San Diego State *at Washington California California at San Francisco at Utah at Utah USC vs. Arizona State vs. Arizona #20 UC Santa Barbara	W W ND ND W S W W S ND ND W S S S S W	6.0 7.0 4.1 7.0 7.0 1.0 7.0 0.1 5.0 7.0 1.0 4.1 6.0 0.2 2.0 1.0 4.2 4.2 1.0 3.0 6.0	2 3 8 9 3 0 5 4 0 6 6 6 1 0 2 3 0 3	0 0 8 4 0 0 1 0 2 0 0 0 3 3 3 0 0 0 0 0 0 0 0 0 0 0 0	0 0 6 3 0 0 1 1 0 2 0 0 0 3 3 0 0 0 0 0 0 0 0 0 0 0 0 0	0 0 1 1 1 0 0 0 0 0 0 0 0 0 0 0 0 0 0 0	4 2 1 2 3 0 4 0 5 5 3 1 0 3 2 1 0 0 0 1 0 0 0 1 0 0 0 0 1 0 0 0 0 1 0	10 6 6 8 11 2 11 0 3 8 2 5 6 6 1 1 1 0 3 7 7	25 25 31 27 3 28 1 25 27 3 22 25 3 8 6 3 13 18 4 14 26	100 93 110 108 9 120 4 99 113 19 90 105 13 32 22 21 34 49 67 16 39 111
4/14 4/23 4/29 5/1 5/3 5/7 5/14 5/20 5/28 6/3 6/6 6/13 *-Game \$ #49 DRTE 2/20 2/27 3/6 3/13 3/21 3/27 4/3 4/9 4/15	at #12 UCLA at San Diego State at Washington at Washington *UC Davis California *at Utah *USC *Arizona *Binghamton *#13 Texas State *Connecticut Started REW DOWD OPPONENT *Cal State Fullerton *vs. Indiana *CSUN *Oregon *at #11 Arizona *Washington State *at #3 Oregon State *Arizona State *at #12 UCLA	ND ND L ND W W W W ND	3.0 2.0 1.2 0.1 2.0 5.0 5.0 7.0 6.0 4.0 1.2 0.0 9 5.2 4.0 3.1 6.0 6.0 7.0 2.0 2.0 1.1	1 3 3 4 0 6 7 4 5 8 3 3 3 3 8 5 5 5 5 3 4 3 4 3 3 4 3 3 4 3 3 3 4 3 3 3 4 3 3 4 3	0 3 3 2 0 1 2 1 2 4 1 3 3 3 3 4 4 2 2 2	0 3 2 2 0 0 1 2 0 2 4 1 3 3 2 1 3 2 4 1 3 2 4 4 1 3 2 4 4 1 4 1 3 4 4 4 4 4 4 4 4 4 4 4 4 4 4	0 0 0 0 0 0 0 0 0 0 0 0 0 0 0 0 0 0 0	0 1 1 0 2 0 2 2 2 2 1 2 0 0 2 2 2 2 2 2	2 2 0 1 2 4 4 4 1 5 1 1 0	11 10 10 5 8 21 23 27 26 21 9 4 BF 23 18 14 27 25 28 11 11	47 37 27 16 38 74 80 88 85 75 38 14 NP 80 79 47 98 109 98 49 55 34	2/27 3/5 3/12 3/20 3/26 4/11 4/3 4/9 4/10 4/16 4/23 4/24 5/1 5/6 5/7 5/10 5/13 5/15 5/21 5/25 6/5 6/12 6/12 6/13	*vs. #2 Arkansas *CSUN *Oregon *at #16 Arizona *Washington State at #3 Oregon State at #3 Oregon State Arizona State Arizona State *at #12 UCLA at San Diego State *at San Diego State *at San Diego State *at San Francisco at Utah at Utah USC vs. Arizona State vs. Arizona #20 UC Santa Barbara Connecticut connecticut vs. #25 Auburn	W W ND ND W S W S ND ND W S ND W S S W S S W S S W S S W S S W S	6.0 7.0 4.1 7.0 7.0 1.0 7.0 0.1 5.0 7.0 4.1 6.0 0.2 2.0 1.0 4.0 4.2 1.0 6.0 3.0 6.0 3.0	2 3 8 9 3 0 3 0 5 4 0 6 6 6 1 0 2 3 0 3 0 3 0 3 0 3 0 3 0 3 0 3 0 3 0	0 0 8 4 0 0 1 0 2 0 0 0 3 3 3 0 0 0 0 0 0 0 0 0 0 0 0	0 0 6 3 0 0 1 1 0 2 0 0 0 3 3 3 0 0 0 0 0 0 0 0 0 0 0 0	0 0 1 1 1 0 0 0 0 0 0 0 0 0 0 0 0 0 0 0	4 2 1 2 3 0 4 0 5 3 1 3 1 0 0 3 2 1 0 0 0 0 0 1 0 0 0 1 0 0 0 1 0 0 0 0	10 6 6 8 11 1 0 3 8 2 5 6 6 1 1 1 0 3 7 1 1 0 0 3 7	25 25 31 27 3 28 1 25 27 3 22 25 3 8 6 3 13 18 4 14 26 12	100 93 110 108 9 120 4 99 113 19 90 105 13 32 22 13 49 67 16 39 111 45
4/14 4/23 4/29 5/1 5/3 5/7 5/14 5/20 6/3 6/6 6/13 - Games #49 DRTE 2/20 2/27 3/6 3/13 3/21 3/27 4/3 4/9 4/15 4/19	at #12 UCLA at San Diego State at Washington at Washington *UC Davis California *at Utah *USC *Arizona *Binghamton *#13 Texas State *Connecticut Started *EEW DOWD OPPONENT *Cal State Fullerton *vs. Indiana *CSUN *Oregon *at #11 Arizona *Washington State *at #3 Oregon State *Arizona State *Arizona State *at #12 UCLA at Cal Poly	ND N	3.0 2.0 1.2 0.1 5.0 5.0 7.0 6.0 1.2 0.0 1.2 4.0 6.0 7.0 2.0 2.0 1.1 1.0	1 3 3 4 0 6 7 4 5 8 3 3 3 8 5 5 5 3 3 4 4 3 3 4 4 3 3 4 5 5 5 5 5 5	0 3 3 2 0 1 1 2 4 1 3 8 R 1 0 1 3 3 3 4 1 3 3 4 1 1 3 3 3 3 4 4 1 1 3 3 3 4 4 1 2 1 3 3 3 4 4 1 2 1 3 3 3 4 4 4 2 2 1 3 3 3 4 4 2 2 2 1 2 1 2 1 2 1 2 1 2 1 2 1 2 1	0 3 2 2 0 1 2 0 2 4 1 3 3 1 0 1 3 3 2 4 1 0 1 1 0 1 1 0 1 1 0 1 1 0 1 0 1 1 0 1 1 0 1 1 0 1 1 0 1 1 0 1	0 0 0 0 0 0 0 0 0 0 0 0 0 0 0 0 0 0 0	0 1 1 0 2 0 2 2 2 2 1 2 0 0 2 2 2 2 2 3 0 0 0 0 0 0 0 0 0 0 0	2 2 0 1 1 2 4 4 4 1 5 1 1 0 8 8 9 6 3 3 2 2 1 1 2 2 1 1 2 1 2 1 2 1 2 1 2 1	11 10 10 5 8 21 23 27 26 21 9 4 BF 23 18 14 27 25 28 11 11 9 6	47 37 27 16 38 74 80 88 85 75 38 14 NP 80 79 47 98 109 98 49 55 34 26	2/27 3/5 3/12 3/20 3/26 4/1 4/3 4/9 4/10 4/16 4/23 4/24 5/1 5/6 5/7 5/13 5/15 5/21 5/25 6/5 6/12 6/13	*vs. #2 Arkansas *CSUN *Oregon *at #16 Arizona *Washington State at #3 Oregon State at #3 Oregon State Arizona State Arizona State *at #12 UCLA at San Diego State *at San Diego State *at San Diego State *at San Francisco at Utah at Utah USC vs. Arizona State vs. Arizona #20 UC Santa Barbara Connecticut connecticut vs. #25 Auburn	W W ND ND W S W S ND ND W S S S W S S S S	6.0 7.0 4.1 7.0 7.0 1.0 7.0 0.1 5.0 7.0 4.1 6.0 0.2 2.0 4.0 4.2 1.0 4.2 1.0 3.0 3.0 3.0 3.0	2 3 8 9 3 0 3 0 5 4 0 6 6 6 1 0 2 3 0 0 3 0 0 4 0 0 0 0 0 0 0 0 0 0 0 0 0	0 0 8 4 0 0 0 1 1 0 2 0 0 0 0 0 0 0 0 0 0 0 0 0	0 0 6 3 0 0 1 0 2 0 0 0 3 3 3 0 0 0 0 0 0 0 0 0 0 0 0	0 0 1 1 1 0 0 0 0 0 0 0 0 0 0 0 0 0 0 0	4 2 1 2 3 0 4 0 5 3 1 1 3 2 1 0 0 0 0 1 1 0 0 0 1 0 0 1 0 1 0 1 0	10 6 8 11 2 11 0 3 8 8 2 5 6 6 1 1 1 0 3 7 1 1 0 0 3 7 1 1 0 0 3 1 1 0 0 3 1 0 0 3 1 0 1 0 3 1 0 0 3 1 0 3 1 0 3 1 0 3 1 0 3 3 4 4 4 0 3 3 4 4 4 0 3 3 4 4 4 4 4	25 25 31 27 3 28 1 25 27 3 22 25 3 8 6 3 13 18 4 4 14 26 12 14	100 93 110 108 9 120 4 99 113 19 90 105 13 32 22 13 49 67 16 39 111 45 65
4/14 4/23 4/29 5/1 5/3 5/7 5/14 5/20 6/3 6/6 6/13 - Game 5 #49 DRT DATE 2/20 2/27 3/6 3/13 3/21 3/27 4/3 4/9 4/15 4/19 4/23	at #12 UCLA at San Diego State at Washington at Washington *UC Davis California *at Utah *USC *Arizona *Binghamton *#13 Texas State *Connecticut Started *EEW DOWD OPPONENT *Cal State Fullerton *vs. Indiana *CSUN *Oregon *at #11 Arizona *Washington State *at #3 Oregon State *Arizona State *at #12 UCLA at Cal Poly *vs. Grand Canyon	ND ND L ND W W ND	3.0 2.0 1.2 0.1 5.0 5.0 7.0 6.0 4.0 1.2 0.0 1.2 4.0 6.0 7.0 2.0 2.0 6.0 1.1 1.0 6.0	1 3 3 4 0 6 7 4 5 8 3 3 3 3 8 5 5 5 3 4 3 1 5 5	0 3 3 2 0 1 2 1 1 2 4 1 1 3 3 3 3 4 4 2 2 2 1 1 1	0 3 2 2 0 0 1 2 0 2 4 1 3 3 3 2 4 2 4 1 2 4 1 2 4 4 2 4 4 2 4 1 2 4 4 4 2 4 4 4 4	0 0 0 0 0 0 0 0 0 0 0 0 0 0 0 0 0 0 0	0 1 1 0 2 0 2 2 2 2 1 2 0 0 2 2 2 2 2 2	2 2 0 1 1 2 4 4 4 1 5 1 1 0 0 8 8 0 6 6 3 2 2 1 1 2 2 3 2 3 2 3 2 3 2 3 2 3 2 3	11 10 5 8 21 23 27 26 21 9 4 BF 23 18 14 27 25 28 11 11 9 6 24	47 37 27 16 38 74 80 88 85 75 38 14 NP 80 79 47 98 109 98 49 55 34 26 74	2/27 3/5 3/12 3/20 3/26 4/11 4/3 4/9 4/10 4/16 4/23 4/24 5/1 5/6 5/7 5/10 5/13 5/15 5/21 5/25 6/5 6/12 6/12 6/13	*vs. #2 Arkansas *CSUN *Oregon *at #16 Arizona *Washington State at #3 Oregon State at #3 Oregon State Arizona State Arizona State *at #12 UCLA at San Diego State *at San Diego State *at San Diego State *at San Francisco at Utah at Utah USC vs. Arizona State vs. Arizona #20 UC Santa Barbara Connecticut connecticut vs. #25 Auburn	W W ND ND W S W S ND ND W S S S W S S S S	6.0 7.0 4.1 7.0 7.0 1.0 7.0 0.1 5.0 7.0 4.1 6.0 0.2 2.0 4.0 4.2 1.0 4.2 1.0 3.0 3.0 3.0 3.0	2 3 8 9 3 0 3 0 5 4 0 6 6 6 1 0 2 3 0 0 3 0 0 4 0 0 0 0 0 0 0 0 0 0 0 0 0	0 0 8 4 0 0 0 1 1 0 2 0 0 0 0 0 0 0 0 0 0 0 0 0	0 0 6 3 0 0 1 0 2 0 0 0 3 3 3 0 0 0 0 0 0 0 0 0 0 0 0	0 0 1 1 1 0 0 0 0 0 0 0 0 0 0 0 0 0 0 0	4 2 1 2 3 0 4 0 5 3 1 1 3 2 1 0 0 0 0 1 1 0 0 0 1 0 0 1 0 1 0 1 0	10 6 8 11 2 11 0 3 8 8 2 5 6 6 1 1 1 0 3 7 1 1 0 0 3 7 1 1 0 0 3 1 1 0 0 3 1 0 0 3 1 0 1 0 3 1 0 0 3 1 0 3 1 0 3 1 0 3 1 0 3 3 4 4 4 0 3 3 4 4 4 0 3 3 4 4 4 4 4	25 25 31 27 3 28 1 25 27 3 22 25 3 8 6 3 13 18 4 4 14 26 12 14	100 93 110 108 9 120 4 99 113 19 90 105 13 32 22 13 49 67 16 39 111 45 65
4/14 4/23 4/29 5/1 5/3 5/7 5/14 5/20 6/3 6/6 6/13 - Games #49 DRTE 2/20 2/27 3/6 3/13 3/21 3/27 4/3 4/9 4/15 4/19	at #12 UCLA at San Diego State at Washington at Washington *UC Davis California *at Utah *USC *Arizona *Binghamton *#13 Texas State *Connecticut Started *EEW DOWD OPPONENT *Cal State Fullerton *vs. Indiana *CSUN *Oregon *at #11 Arizona *Washington State *at #3 Oregon State *Arizona State *Arizona State *at #12 UCLA at Cal Poly	ND N	3.0 2.0 1.2 0.1 5.0 5.0 7.0 6.0 1.2 0.0 1.2 4.0 6.0 7.0 2.0 2.0 1.1 1.0	1 3 3 4 0 6 7 4 5 8 3 3 3 8 5 5 5 3 3 4 4 3 3 4 4 3 3 4 5 5 5 5 5 5	0 3 3 2 0 1 1 2 4 1 3 8 R 1 0 1 3 3 3 4 1 3 3 4 1 1 3 3 3 3 4 4 1 1 3 3 3 4 4 1 2 1 3 3 3 4 4 1 2 1 3 3 3 4 4 4 2 2 1 3 3 3 4 4 2 2 2 1 2 1 2 1 2 1 2 1 2 1 2 1 2 1	0 3 2 2 0 1 2 0 2 4 1 3 3 1 0 1 3 3 2 4 1 0 1 1 0 1 1 0 1 1 0 1 1 0 1 0 1 1 0 1 1 0 1 1 0 1 1 1 0 1	0 0 0 0 0 0 0 0 0 0 0 0 0 0 0 0 0 0 0	0 1 1 0 2 0 2 2 2 2 1 2 0 0 2 2 2 2 2 3 0 0 0 0 0 0 0 0 0 0 0	2 2 0 1 1 2 4 4 4 1 5 1 1 0 8 8 9 6 3 3 2 2 1 1 2 2 1 1 2 1 2 1 2 1 2 1 2 1	11 10 10 5 8 21 23 27 26 21 9 4 BF 23 18 14 27 25 28 11 11 9 6	47 37 27 16 38 74 80 88 85 75 38 14 NP 80 79 47 98 109 98 49 55 34 26	2/27 3/5 3/12 3/20 3/26 4/11 4/3 4/9 4/10 4/16 4/23 4/24 5/1 5/6 5/7 5/10 5/13 5/15 5/21 5/25 6/5 6/12 6/12 6/13	*vs. #2 Arkansas *CSUN *Oregon *at #16 Arizona *Washington State at #3 Oregon State at #3 Oregon State Arizona State Arizona State *at #12 UCLA at San Diego State *at San Diego State *at San Diego State *at San Francisco at Utah at Utah USC vs. Arizona State vs. Arizona #20 UC Santa Barbara Connecticut connecticut vs. #25 Auburn	W W ND ND W S W S ND ND W S S S W S S S S	6.0 7.0 4.1 7.0 7.0 1.0 7.0 0.1 5.0 7.0 4.1 6.0 0.2 2.0 4.0 4.2 1.0 4.2 1.0 3.0 3.0 3.0 3.0	2 3 8 9 3 0 3 0 5 4 0 6 6 6 1 0 2 3 0 0 3 0 0 4 0 0 0 0 0 0 0 0 0 0 0 0 0	0 0 8 4 0 0 0 1 1 0 2 0 0 0 0 0 0 0 0 0 0 0 0 0	0 0 6 3 0 0 1 0 2 0 0 0 3 3 3 0 0 0 0 0 0 0 0 0 0 0 0	0 0 1 1 1 0 0 0 0 0 0 0 0 0 0 0 0 0 0 0	4 2 1 2 3 0 4 0 5 3 1 1 3 2 1 0 0 0 0 1 1 0 0 0 1 0 0 1 0 1 0 1 0	10 6 8 11 2 11 0 3 8 8 2 5 6 6 1 1 1 0 3 7 1 1 0 0 3 7 1 1 0 0 3 1 1 0 0 3 1 0 0 3 1 0 1 0 3 1 0 0 3 1 0 3 1 0 3 1 0 3 1 0 3 3 4 4 4 0 3 3 4 4 4 0 3 3 4 4 4 4 4	25 25 31 27 3 28 1 25 27 3 22 25 3 8 6 3 13 18 4 4 14 26 12 14	100 93 110 108 9 120 4 99 113 19 90 105 13 32 22 13 49 67 16 39 111 45 65
4/14 4/23 4/29 5/1 5/3 5/7 5/14 5/20 5/28 6/3 6/6 6/13Games #49 DRT DATE 2/20 2/27 3/6 3/13 3/21 4/3 4/9 4/15 4/19 4/23 4/30	at #12 UCLA at San Diego State at Washington at Washington *UC Davis California *at Utah *USC *Arizona *Binghamton *#13 Texas State *Connecticut started *EEW DOWD OPPONENT *Cal State Fullerton *vs. Indiana *CSUN *Oregon *at #11 Arizona *Washington State *at #3 Oregon State *Arizona State *at #12 UCLA at Cal Poly *vs. Grand Canyon *at Washington	ND ND L ND W W W W ND	3.0 2.0 1.2 0.1 5.0 5.0 7.0 6.0 4.0 4.0 1.2 2.0 5.2 4.0 3.1 1.2 6.0 7.0 2.0 2.0 1.1 1.0 5.0 5.2 4.0 5.2 4.0 5.2 4.0 5.2 5.2 4.0 5.2 5.2 5.2 5.2 5.2 5.2 5.2 5.2 5.2 5.2	1 3 3 4 0 6 7 4 5 8 8 3 3 3 8 5 5 5 3 4 3 4 3 4 3 5 5 5 5 4 3 3 4 5 5 5 4 4 5 5 5 5	0 3 3 2 0 1 2 1 2 4 1 3 3 8 1 0 1 2 4 1 3 3 3 4 1 1 0 1 1 1 1 1 1 1 1 1 1 1 1 1 1 1 1	0 3 2 2 0 0 1 2 0 0 2 4 1 3 3 3 2 4 2 2 1 1 1 6 6 2	0 0 0 0 0 0 0 0 0 0 0 0 0 0 0 0 0 0 0	0 1 1 0 2 0 2 2 2 2 1 2 0 0 2 2 2 2 2 2	2 2 0 1 1 2 4 4 4 1 5 1 1 0 0 8 1 1 6 9 6 9 6 9 6 9 8 9 9 6 9 9 8 9 8 9 9 8 9 8	11 10 10 5 8 21 23 27 26 21 9 4 BF 23 18 14 27 25 28 11 11 9 6 24 20	47 37 27 16 38 74 80 88 85 75 38 14 NP 80 79 47 98 109 98 49 55 34 26 74 73	2/27 3/5 3/12 3/20 3/26 4/11 4/3 4/9 4/10 4/16 4/23 4/24 5/1 5/6 5/7 5/10 5/13 5/15 5/21 5/25 6/5 6/12 6/12 6/13	*vs. #2 Arkansas *CSUN *Oregon *at #16 Arizona *Washington State at #3 Oregon State at #3 Oregon State Arizona State Arizona State *at #12 UCLA at San Diego State *at San Diego State *at San Diego State *at San Francisco at Utah at Utah USC vs. Arizona State vs. Arizona #20 UC Santa Barbara Connecticut connecticut vs. #25 Auburn	W W ND ND W S W S ND ND W S S S W S S S S	6.0 7.0 4.1 7.0 7.0 1.0 7.0 0.1 5.0 7.0 4.1 6.0 0.2 2.0 4.0 4.2 1.0 4.2 1.0 3.0 3.0 3.0 3.0	2 3 8 9 3 0 3 0 5 4 0 6 6 6 1 0 2 3 0 0 3 0 0 4 0 0 0 0 0 0 0 0 0 0 0 0 0	0 0 8 4 0 0 0 1 1 0 2 0 0 0 0 0 0 0 0 0 0 0 0 0	0 0 6 3 0 0 1 0 2 0 0 0 3 3 3 0 0 0 0 0 0 0 0 0 0 0 0	0 0 1 1 1 0 0 0 0 0 0 0 0 0 0 0 0 0 0 0	4 2 1 2 3 0 4 0 5 3 1 1 3 2 1 0 0 0 0 1 1 0 0 0 1 0 0 1 0 1 0 1 0	10 6 8 11 2 11 0 3 8 8 2 5 6 6 1 1 1 0 3 7 1 1 0 0 3 7 1 1 0 0 3 1 1 0 0 3 1 0 0 3 1 0 1 0 3 1 0 0 3 1 0 3 1 0 3 1 0 3 1 0 3 3 4 4 4 0 3 3 4 4 4 0 3 3 4 4 4 4 4	25 25 31 27 3 28 1 25 27 3 22 25 3 8 6 3 13 18 4 4 14 26 12 14	100 93 110 108 9 120 4 99 113 19 90 105 13 32 22 13 49 67 16 39 111 45 65
4/14 4/23 4/29 5/1 5/3 5/7 5/14 5/20 6/6 6/13Games #49 DRTE 2/20 2/27 3/6 3/13 3/21 3/27 4/3 4/15 4/19 4/23 4/30 5/7 5/10 5/15	at #12 UCLA at San Diego State at Washington at Washington *UC Davis California *at Utah *USC *Arizona *Binghamton #13 Texas State *Connecticut Started *EEW DOWD OPPONENT *Cal State Fullerton *vs. Indiana *CSUN *Oregon *at #11 Arizona *Washington State *at #3 Oregon State *Arizona State *at #12 UCLA at Cal Poly *vs. Grand Canyon *at Washington *california *at San Francisco at Utah	ND N	3.0 2.0 1.2 0.1 5.0 5.0 7.0 6.0 1.2 0.0 1.2 4.0 6.0 7.0 6.0 6.0 7.0 6.0 6.0 7.0 6.0 6.0 7.0 6.0 6.0 7.0 6.0 6.0 6.0 6.0 6.0 6.0 6.0 6.0 6.0 6	1 3 3 4 0 6 7 4 5 8 3 3 3 8 5 5 5 3 4 4 3 1 5 5 4 4 4 2 4	0 3 3 2 0 1 2 1 1 2 4 1 3 3 3 3 4 4 2 2 1 1 1 6 6 2 2 2	0 3 2 2 0 1 2 0 0 2 4 1 3 3 3 2 4 2 2 1 1 1 6 6 2 2 2	0 0 0 0 0 0 0 0 0 0 0 0 0 0 0 0 0 0 0	0 1 1 0 2 0 2 2 2 1 2 0 0 2 2 2 2 2 2 2	2 2 0 1 1 2 4 4 4 1 5 1 1 0 8 8 1 6 9 6 3 2 2 3 3 3 3 3 3 3 3 3 3 3 3 3 3 3 3	11 10 5 8 21 23 27 26 21 9 4 BF 23 18 14 27 25 28 11 11 9 6 24 20 7 7 11 17	47 37 27 16 38 74 80 88 85 75 38 14 NP 80 79 47 98 109 98 49 55 34 26 74 73 28 48 62	2/27 3/5 3/12 3/20 3/26 4/11 4/3 4/9 4/10 4/16 4/23 4/24 5/1 5/6 5/7 5/10 5/13 5/15 5/21 5/25 6/5 6/12 6/12 6/13	*vs. #2 Arkansas *CSUN *Oregon *at #16 Arizona *Washington State at #3 Oregon State at #3 Oregon State Arizona State Arizona State *at #12 UCLA at San Diego State *at San Diego State *at San Diego State *at San Francisco at Utah at Utah USC vs. Arizona State vs. Arizona #20 UC Santa Barbara Connecticut connecticut vs. #25 Auburn	W W ND ND W S W S ND ND W S S S W S S S S	6.0 7.0 4.1 7.0 7.0 1.0 7.0 0.1 5.0 7.0 4.1 6.0 0.2 2.0 4.0 4.2 1.0 4.2 1.0 3.0 3.0 3.0 3.0	2 3 8 9 3 0 3 0 5 4 0 6 6 6 1 0 2 3 0 0 3 0 0 4 0 0 0 0 0 0 0 0 0 0 0 0 0	0 0 8 4 0 0 0 1 1 0 2 0 0 0 0 0 0 0 0 0 0 0 0 0	0 0 6 3 0 0 1 0 2 0 0 0 3 3 3 0 0 0 0 0 0 0 0 0 0 0 0	0 0 1 1 1 0 0 0 0 0 0 0 0 0 0 0 0 0 0 0	4 2 1 2 3 0 4 0 5 3 1 1 3 2 1 0 0 0 0 1 1 0 0 0 1 0 0 1 0 1 0 1 0	10 6 8 11 2 11 0 3 8 8 2 5 6 6 1 1 1 0 3 7 1 1 0 0 3 7 1 1 0 0 3 1 1 0 0 3 1 0 0 3 1 0 1 0 3 1 0 0 3 1 0 3 1 0 3 1 0 3 1 0 3 3 4 4 4 0 3 3 4 4 4 0 3 3 4 4 4 4 4	25 25 31 27 3 28 1 25 27 3 22 25 3 8 6 3 13 18 4 4 14 26 12 14	100 93 110 108 9 120 4 99 113 19 90 105 13 32 22 13 49 67 16 39 111 45 65
4/14 4/23 4/29 5/1 5/3 5/7 5/14 5/20 6/6 6/13Games #49 DRTE 2/20 2/27 3/6 3/13 3/21 3/27 4/3 4/9 4/15 4/19 4/23 4/30 5/7 5/10 5/15 5/21	at #12 UCLA at San Diego State at Washington at Washington *UC Davis California *at Utah *USC *Arizona *Binghamton *#13 Texas State *Connecticut Started *CONNENT *Cal State Fullerton *vs. Indiana *CSUN *Oregon *at #11 Arizona *Washington State *at #3 Oregon State *Arizona State *Arizona State *Arizona State *Arizona State *Arizona Canyon *at Washington *California *at San Francisco at Utah USC	ND N	3.0 2.0 1.2 0.1 5.0 5.0 7.0 6.0 4.0 1.2 0.0 1.2 4.0 2.0 2.0 6.0 7.0 2.0 2.0 6.0 1.1 1.0 6.0 6.0 1.1 1.0 4.0 3.1 1.0 4.0 4.0 3.1 1.0 4.0 4.0 4.0 4.0 4.0 4.0 4.0 4.0 5.0 6.0 6.0 6.0 6.0 6.0 6.0 6.0 6.0 6.0 6	1 3 3 4 0 0 6 7 4 5 8 3 3 3 3 8 5 5 5 3 4 4 4 4 2 4 3 3	0 3 3 2 0 1 2 1 1 2 4 1 3 3 3 3 4 4 2 2 2 1 1 1 6 6 2 2 0 0	0 3 2 2 0 0 1 2 0 2 4 1 3 3 3 2 4 2 2 4 1 1 0 1 1 1 1 1 1 1 1 1 1 1 1 1 1 1 1	0 0 0 0 0 0 0 0 0 0 0 0 0 0 0 0 0 0 0	0 1 1 0 2 0 2 2 2 1 2 0 0 2 2 2 2 2 2 2	2 2 0 1 1 2 4 4 4 1 5 1 1 0 0 8 0 4 8 8 1 9 6 6 3 2 3 3 3 3 3 3 3 3 3 3 3 3 3 3 3 3	11 10 5 8 21 23 27 26 21 9 4 8 8 8 21 23 27 26 21 9 4 27 25 28 11 11 9 6 24 20 7 7 11 11 11 11 11 11 11 11 11 11 11 11	47 37 27 16 38 74 80 88 85 75 38 14 NP 80 79 47 98 49 55 34 26 74 73 28 48 62 45	2/27 3/5 3/12 3/20 3/26 4/11 4/3 4/9 4/10 4/16 4/23 4/24 5/1 5/6 5/7 5/10 5/13 5/15 5/21 5/25 6/5 6/12 6/12 6/13	*vs. #2 Arkansas *CSUN *Oregon *at #16 Arizona *Washington State at #3 Oregon State at #3 Oregon State Arizona State Arizona State *at #12 UCLA at San Diego State *at San Diego State *at San Diego State *at San Francisco at Utah at Utah USC vs. Arizona State vs. Arizona #20 UC Santa Barbara Connecticut connecticut vs. #25 Auburn	W W ND ND W S W S ND ND W S S S W S S S S	6.0 7.0 4.1 7.0 7.0 1.0 7.0 0.1 5.0 7.0 4.1 6.0 0.2 2.0 4.0 4.2 1.0 4.2 1.0 3.0 3.0 3.0 3.0	2 3 8 9 3 0 3 0 5 4 0 6 6 6 1 0 2 3 0 0 3 0 0 4 0 0 0 0 0 0 0 0 0 0 0 0 0	0 0 8 4 0 0 0 1 1 0 2 0 0 0 0 0 0 0 0 0 0 0 0 0	0 0 6 3 0 0 1 0 2 0 0 0 3 3 3 0 0 0 0 0 0 0 0 0 0 0 0	0 0 1 1 1 0 0 0 0 0 0 0 0 0 0 0 0 0 0 0	4 2 1 2 3 0 4 0 5 3 1 1 3 2 1 0 0 0 0 1 1 0 0 0 1 0 0 1 0 1 0 1 0	10 6 8 11 2 11 0 3 8 8 2 5 6 6 1 1 1 0 3 7 1 1 0 0 3 7 1 1 0 0 3 1 1 0 0 3 1 0 0 3 1 0 1 0 3 1 0 0 3 1 0 3 1 0 3 1 0 3 1 0 3 3 4 4 4 0 3 3 4 4 4 0 3 3 4 4 4 4 4	25 25 31 27 3 28 1 25 27 3 22 25 3 8 6 3 13 18 4 4 14 26 12 14	100 93 110 108 9 120 4 99 113 19 90 105 13 32 22 13 49 67 16 39 111 45 65
4/14 4/23 4/29 5/1 5/3 5/7 5/14 5/20 5/28 6/3 6/6 6/13Games #49 DRT DATE 2/20 2/27 3/6 3/13 3/21 4/3 4/9 4/15 4/19 4/23 4/30 5/7 5/10 5/15 5/21 5/25	at #12 UCLA at San Diego State at Washington at Washington *UC Davis California *at Utah *USC *Arizona *Binghamton *#13 Texas State *Connecticut Started *EEW DOWD OPPONENT *Cal State Fullerton *vs. Indiana *CSUN *Oregon *at #11 Arizona *Washington State *at #3 Oregon State *at #3 Oregon State *Arizona State *at #12 UCLA at Cal Poly *vs. Grand Canyon *at Washington *California *at San Francisco at Utah USC vs. Arizona State	ND N	3.0 2.0 1.2 0.1 5.0 7.0 6.0 4.0 4.0 3.1 2.0 2.0 2.0 2.0 6.0 7.0 2.0 2.0 2.0 2.0 3.1 1.2 4.0 2.0 3.1 1.2 4.0 2.0 3.1 4.0 4.0 4.0 4.0 4.0 4.0 4.0 4.0 4.0 4.0	1 3 3 4 0 6 7 4 5 8 8 3 3 3 8 5 5 3 4 4 3 4 4 4 4 4 4 4 4 4 4 4 4 4 4	0 3 3 2 0 1 2 1 1 2 4 1 1 3 3 3 3 4 4 2 2 2 1 1 1 6 6 2 2 2 0 3 3	0 3 2 2 0 0 1 2 0 2 4 1 3 3 2 4 1 2 2 4 1 3 2 2 1 1 1 1 1 1 1 1 1 1 1 1 1 1 1 1	0 0 0 0 0 0 0 0 0 0 0 0 0 0 0 0 0 0 0	0 1 1 0 2 0 2 2 2 2 1 2 0 0 2 2 2 2 2 2	2 2 0 1 1 2 4 4 4 1 5 1 1 0 0 8 1 6 3 2 1 2 3 3 3 3 3 3 3 3 3 3 3 3 3 3 3 3	11 10 10 5 8 21 23 27 26 21 9 4 BF 23 18 14 27 25 28 11 11 9 6 24 20 7 11 17 11 17	47 37 27 16 38 74 80 88 85 75 38 14 NP 80 79 47 98 109 98 49 55 34 26 74 73 28 48 62 45 43	2/27 3/5 3/12 3/20 3/26 4/11 4/3 4/9 4/10 4/16 4/23 4/24 5/1 5/6 5/7 5/10 5/13 5/15 5/21 5/25 6/5 6/12 6/12 6/13	*vs. #2 Arkansas *CSUN *Oregon *at #16 Arizona *Washington State at #3 Oregon State at #3 Oregon State Arizona State Arizona State *at #12 UCLA at San Diego State *at San Diego State *at San Diego State *at San Francisco at Utah at Utah USC vs. Arizona State vs. Arizona #20 UC Santa Barbara Connecticut connecticut vs. #25 Auburn	W W ND ND W S W S ND ND W S S S W S S S S	6.0 7.0 4.1 7.0 7.0 1.0 7.0 0.1 5.0 7.0 4.1 6.0 0.2 2.0 4.0 4.2 1.0 4.2 1.0 3.0 3.0 3.0 3.0	2 3 8 9 3 0 3 0 5 4 0 6 6 6 1 0 2 3 0 0 3 0 0 4 0 0 0 0 0 0 0 0 0 0 0 0 0	0 0 8 4 0 0 0 1 1 0 2 0 0 0 0 0 0 0 0 0 0 0 0 0	0 0 6 3 0 0 1 0 2 0 0 0 3 3 3 0 0 0 0 0 0 0 0 0 0 0 0	0 0 1 1 1 0 0 0 0 0 0 0 0 0 0 0 0 0 0 0	4 2 1 2 3 0 4 0 5 3 1 1 3 2 1 0 0 0 0 1 1 0 0 0 1 0 0 1 0 1 0 1 0	10 6 8 11 2 11 0 3 8 8 2 5 6 6 1 1 1 0 3 7 1 1 0 0 3 7 1 1 0 0 3 1 1 0 0 3 1 0 0 3 1 0 1 0 3 1 0 0 3 1 0 3 1 0 3 1 0 3 1 0 3 3 4 4 4 0 3 3 4 4 4 0 3 3 4 4 4 4 4	25 25 31 27 3 28 1 25 27 3 22 25 3 8 6 3 13 18 4 4 14 26 12 14	100 93 110 108 9 120 4 99 113 19 90 105 13 32 22 13 49 67 16 39 111 45 65
4/14 4/23 4/29 5/1 5/3 5/7 5/14 5/20 6/6 6/13Games #49 DRTE 2/20 2/27 3/6 3/13 3/21 3/27 4/3 4/9 4/15 4/19 4/23 4/30 5/7 5/10 5/15 5/21	at #12 UCLA at San Diego State at Washington at Washington *UC Davis California *at Utah *USC *Arizona *Binghamton *#13 Texas State *Connecticut Started *CONNENT *Cal State Fullerton *vs. Indiana *CSUN *Oregon *at #11 Arizona *Washington State *at #3 Oregon State *Arizona State *Arizona State *Arizona State *Arizona State *Arizona Canyon *at Washington *California *at San Francisco at Utah USC	ND ND L ND W W ND	3.0 2.0 1.2 0.1 5.0 5.0 7.0 6.0 4.0 1.2 0.0 1.2 4.0 2.0 2.0 6.0 7.0 2.0 2.0 6.0 1.1 1.0 6.0 6.0 1.1 1.0 4.0 3.1 1.0 4.0 4.0 3.1 1.0 4.0 4.0 4.0 4.0 4.0 4.0 4.0 4.0 5.0 6.0 6.0 6.0 6.0 6.0 6.0 6.0 6.0 6.0 6	1 3 3 4 0 0 6 7 4 5 8 3 3 3 3 8 5 5 5 3 4 4 4 4 2 4 3 3	0 3 3 2 0 1 2 1 1 2 4 1 3 3 3 3 4 4 2 2 2 1 1 1 6 6 2 2 0 0	0 3 2 2 0 0 1 2 0 2 4 1 3 3 3 2 4 2 2 4 1 1 0 1 1 1 1 1 1 1 1 1 1 1 1 1 1 1 1	0 0 0 0 0 0 0 0 0 0 0 0 0 0 0 0 0 0 0	0 1 1 0 2 0 2 2 2 1 2 0 0 2 2 2 2 2 2 2	2 2 0 1 1 2 4 4 4 1 5 1 1 0 0 8 0 4 8 8 1 9 6 6 3 2 3 3 3 3 3 3 3 3 3 3 3 3 3 3 3 3	11 10 5 8 21 23 27 26 21 9 4 8 8 8 21 23 27 26 21 9 4 27 25 28 11 11 9 6 24 20 7 7 11 11 11 11 11 11 11 11 11 11 11 11	47 37 27 16 38 74 80 88 85 75 38 14 NP 80 79 47 98 49 55 34 26 74 73 28 48 62 45	2/27 3/5 3/12 3/20 3/26 4/11 4/3 4/9 4/10 4/16 4/23 4/24 5/1 5/6 5/7 5/10 5/13 5/15 5/21 5/25 6/5 6/12 6/12 6/13	*vs. #2 Arkansas *CSUN *Oregon *at #16 Arizona *Washington State at #3 Oregon State at #3 Oregon State Arizona State Arizona State *at #12 UCLA at San Diego State *at San Diego State *at San Diego State *at San Francisco at Utah at Utah USC vs. Arizona State vs. Arizona #20 UC Santa Barbara Connecticut connecticut vs. #25 Auburn	W W ND ND W S W S ND ND W S S S W S S S S	6.0 7.0 4.1 7.0 7.0 1.0 7.0 0.1 5.0 7.0 4.1 6.0 0.2 2.0 4.0 4.2 1.0 4.2 1.0 3.0 3.0 3.0 3.0	2 3 8 9 3 0 3 0 5 4 0 6 6 6 1 0 2 3 0 0 3 0 0 4 0 0 0 0 0 0 0 0 0 0 0 0 0	0 0 8 4 0 0 0 1 1 0 2 0 0 0 0 0 0 0 0 0 0 0 0 0	0 0 6 3 0 0 1 0 2 0 0 0 3 3 3 0 0 0 0 0 0 0 0 0 0 0 0	0 0 1 1 1 0 0 0 0 0 0 0 0 0 0 0 0 0 0 0	4 2 1 2 3 0 4 0 5 3 1 1 3 2 1 0 0 0 0 1 1 0 0 0 1 0 0 1 0 1 0 1 0	10 6 8 11 2 11 0 3 8 8 2 5 6 6 1 1 1 0 3 7 1 1 0 0 3 7 1 1 0 0 3 1 1 0 0 3 1 0 0 3 1 0 1 0 3 1 0 0 3 1 0 3 1 0 3 1 0 3 1 0 3 3 4 4 4 0 3 3 4 4 4 0 3 3 4 4 4 4 4	25 25 31 27 3 28 1 25 27 3 22 25 3 8 6 3 13 18 4 4 14 26 12 14	100 93 110 108 9 120 4 99 113 19 90 105 13 32 22 13 49 67 16 39 111 45 65
4/14 4/23 4/29 5/1 5/3 5/7 5/14 5/20 5/28 6/3 6/6 6/13 •-Game 5 #49 DRT DATE 2/20 2/27 3/6 3/13 3/21 3/27 4/3 4/9 4/15 4/19 4/23 4/30 5/7 5/10 5/15 5/21 5/25 5/29	at #12 UCLA at San Diego State at Washington at Washington *UC Davis California *at Utah *USC *Arizona *Binghamton *#13 Texas State *Connecticut started *EEW DOWD OPPONENT *Cal State Fullerton *vs. Indiana *CSUN *Oregon *at #11 Arizona *Washington State *at #3 Oregon State *at #3 Oregon State *at #12 UCLA at Cal Poly *vs. Grand Canyon *at Washington *at San Francisco at Utah USC vs. Arizona State vs. #4 Oregon State	ND N	3.0 2.0 1.2 0.1 5.0 5.0 7.0 6.0 1.2 0.0 1.2 4.0 6.0 7.0 6.0 6.0 7.0 6.0 6.0 1.1 1.0 6.0 6.0 1.1 2.0 3.1 1.0 4.0 4.0 4.0 4.0 4.0 4.0 4.0 4.0 4.0 4	1 3 3 4 4 5 8 8 3 3 3 8 5 5 5 3 4 4 4 4 4 4 4 1 2	0 3 3 2 0 1 2 1 1 2 4 1 3 3 3 3 4 4 2 2 1 1 1 6 6 2 2 0 0 3 3 3 2 0	0 3 2 2 0 1 2 2 0 0 1 3 3 3 2 4 1 1 1 6 6 2 2 0 0 2 3 3 2 0 0	0 0 0 0 0 0 0 0 0 0 0 0 0 0 0 0 0 0 0	0 1 1 0 2 0 2 2 2 1 2 0 0 2 2 2 2 2 2 0 0 2 2 2 2	2 2 0 1 1 2 4 4 4 1 5 1 1 0 0 8 1 6 9 6 3 2 1 2 2 3 3 3 0 3 3 3 3 3 3 3 3 3 3 3 3 3 3	11 10 10 5 8 21 23 27 26 21 9 4 4 27 25 28 11 11 9 6 24 20 7 11 17 12 14 13	47 37 27 16 38 74 80 88 85 75 38 14 NP 80 79 47 98 109 98 49 55 34 26 74 73 28 48 62 45 43 56	2/27 3/5 3/12 3/20 3/26 4/11 4/3 4/9 4/10 4/16 4/23 4/24 5/1 5/6 5/7 5/10 5/13 5/15 5/21 5/25 6/5 6/12 6/12 6/13	*vs. #2 Arkansas *CSUN *Oregon *at #16 Arizona *Washington State at #3 Oregon State at #3 Oregon State Arizona State Arizona State *at #12 UCLA at San Diego State *at San Diego State *at San Diego State *at San Francisco at Utah at Utah USC vs. Arizona State vs. Arizona #20 UC Santa Barbara Connecticut connecticut vs. #25 Auburn	W W ND ND W S W S ND ND W S S S W S S S S	6.0 7.0 4.1 7.0 7.0 1.0 7.0 0.1 5.0 7.0 4.1 6.0 0.2 2.0 4.0 4.2 1.0 4.2 1.0 3.0 3.0 3.0 3.0	2 3 8 9 3 0 3 0 5 4 0 6 6 6 1 0 2 3 0 0 3 0 0 4 0 0 0 0 0 0 0 0 0 0 0 0 0	0 0 8 4 0 0 0 1 1 0 2 0 0 0 0 0 0 0 0 0 0 0 0 0	0 0 6 3 0 0 1 0 2 0 0 0 3 3 3 0 0 0 0 0 0 0 0 0 0 0 0	0 0 1 1 1 0 0 0 0 0 0 0 0 0 0 0 0 0 0 0	4 2 1 2 3 0 4 0 5 3 1 1 3 2 1 0 0 0 0 1 1 0 0 0 1 0 0 1 0 1 0 1 0	10 6 8 11 2 11 0 3 8 8 2 5 6 6 1 1 1 0 3 7 1 1 0 0 3 7 1 1 0 0 3 1 1 0 0 3 1 0 0 3 1 0 1 0 3 1 0 0 3 1 0 3 1 0 3 1 0 3 1 0 3 3 4 4 4 0 3 3 4 4 4 0 3 3 4 4 4 4 4	25 25 31 27 3 28 1 25 27 3 22 25 3 8 6 3 13 18 4 4 14 26 12 14	100 93 110 108 9 120 4 99 113 19 90 105 13 32 22 13 49 67 16 39 111 45 65
4/14 4/23 4/29 5/1 5/3 5/7 5/14 5/20 6/3 6/6 6/13 - Games #49 DATE 2/20 2/27 3/6 3/13 3/21 3/27 4/3 4/9 4/15 4/19 4/23 4/30 5/7 5/10 5/15 5/21 5/25 5/29 6/5 6/6 6/13	at #12 UCLA at San Diego State at Washington at Washington *UC Davis California *at Utah *USC *Arizona *Binghamton *#13 Texas State *Connecticut Started *CONNENT *Cal State Fullerton *vs. Indiana *CSUN *Oregon *at #11 Arizona *Washington State *at #3 Oregon State *Arizona State *Arizona State *Arizona State *Arizona State *Arisona State *Arisona State *Arisona State *Arisona State *Arisona State *Arisona State *Ari #12 UCLA at Cal Poly *vs. Grand Canyon *at Washington *California *at San Francisco at Utah USC vs. Arizona State vs. #4 Oregon State *#20 UC Santa Barbara #13 Texas State Connecticut	ND N	3.0 2.0 1.2 0.1 5.0 5.0 7.0 6.0 4.0 1.2 0.0 1.2 4.0 2.0 2.0 6.0 7.0 2.0 2.0 6.0 1.1 1.0 6.0 6.0 3.1 1.2 4.0 3.1 1.2 4.0 3.1 1.2 4.0 3.1 1.0 4.0 3.1 1.0 4.0 3.1 1.0 4.0 3.1 3.1 4.0 3.1 3.1 4.0 4.0 5.0 3.1 4.0 5.0 3.1 4.0 5.0 5.0 5.0 5.0 5.0 5.0 5.0 5.0 5.0 5	1 3 3 4 4 5 5 8 8 3 3 3 8 5 5 5 3 4 4 4 4 4 1 2 3	0 3 3 2 0 1 2 1 1 2 4 1 3 3 3 3 4 4 2 2 2 1 1 1 6 6 2 2 0 0 3 3 3 2 0 0 0	0 3 2 2 0 1 2 0 2 4 1 3 3 2 4 2 2 1 1 1 6 2 2 0 1 1 2 0 0 0 0 0 0 0 0 0 0 0 0 0 0	0 0 0 0 0 0 0 0 0 0 0 0 0 0 0 0 0 0 0	0 1 1 0 2 0 2 2 2 1 1 2 0 0 2 2 2 2 1 2 0 0 2 2 2 2	2 2 0 1 1 2 4 4 1 5 1 1 0 0 8 1 6 9 6 3 2 1 2 3 3 3 0 3 3 3 4 4 1 2 3 3 3 3 4 4 1 2 3 3 3 4 4 4 1 3 3 4 4 4 4 3 5 4 4 4 4 4 4 4 4 4 4 4 4	11 10 5 8 21 23 27 26 21 9 4 8 8 12 21 9 4 27 25 28 11 11 9 6 24 20 7 11 17 12 14 13 13 13 13 13 14 14 15 16 16 17 17 18 18 18 18 18 18 18 18 18 18 18 18 18	47 37 27 16 38 74 80 88 85 75 38 14 NP 80 79 47 98 49 95 55 34 26 74 73 28 48 62 45 43 56 51 44 61	2/27 3/5 3/12 3/20 3/26 4/11 4/3 4/9 4/10 4/16 4/23 4/24 5/1 5/6 5/7 5/10 5/13 5/15 5/21 5/25 6/5 6/12 6/12 6/13	*vs. #2 Arkansas *CSUN *Oregon *at #16 Arizona *Washington State at #3 Oregon State at #3 Oregon State Arizona State Arizona State *at #12 UCLA at San Diego State *at San Diego State *at San Diego State *at San Francisco at Utah at Utah USC vs. Arizona State vs. Arizona #20 UC Santa Barbara Connecticut connecticut vs. #25 Auburn	W W ND ND W S W S ND ND W S S S W S S S S	6.0 7.0 4.1 7.0 7.0 1.0 7.0 0.1 5.0 7.0 4.1 6.0 0.2 2.0 4.0 4.2 1.0 4.2 1.0 3.0 3.0 3.0 3.0	2 3 8 9 3 0 3 0 5 4 0 6 6 6 1 0 2 3 0 0 3 0 0 4 0 0 0 0 0 0 0 0 0 0 0 0 0	0 0 8 4 0 0 0 1 1 0 2 0 0 0 0 0 0 0 0 0 0 0 0 0	0 0 6 3 0 0 1 0 2 0 0 0 3 3 3 0 0 0 0 0 0 0 0 0 0 0 0	0 0 1 1 1 0 0 0 0 0 0 0 0 0 0 0 0 0 0 0	4 2 1 2 3 0 4 0 5 3 1 1 3 2 1 0 0 0 0 1 1 0 0 0 1 0 0 1 0 1 0 1 0	10 6 6 8 11 2 11 0 3 8 8 2 5 6 6 1 1 1 0 3 7 1 1 0 0 3 7 1 1 0 0 3 1 1 0 0 3 1 0 1 0 3 1 0 3 1 0 3 1 0 3 1 0 3 1 0 3 1 0 3 1 0 3 3 4 4 4 4 4 4 4 0 3 3 4 4 4 4 4 4 4	25 25 31 27 3 28 1 25 27 3 22 25 3 8 6 3 13 18 4 4 14 26 12 14	100 93 110 108 9 120 4 99 113 19 90 105 13 32 22 13 49 67 16 39 111 45 65
4/14 4/23 4/29 5/1 5/3 5/7 5/14 5/20 6/6 6/13Game s #49 DATE 2/20 2/27 3/6 3/13 3/21 3/27 4/3 4/15 4/19 4/23 4/30 5/7 5/10 5/15 5/21 5/25 5/29 6/5 6/6	at #12 UCLA at San Diego State at Washington at Washington *UC Davis California *at Utah *USC *Arizona *Binghamton *#13 Texas State *Connecticut started *EEW DOWD OPPONENT *Cal State Fullerton *vs. Indiana *CSUN *Oregon *at #11 Arizona *Washington State *at #3 Oregon State *at #3 Oregon State *at #12 UCLA at Cal Poly *vs. Grand Canyon *at Washington *California *at San Francisco at Utah USC vs. Arizona State vs. #4 Oregon State *#20 UC Santa Barbara #13 Texas State Connecticut *vs. #25 Auburn	ND N	3.0 2.0 1.2 0.1 5.0 5.0 7.0 6.0 1.2 0.0 1.2 4.0 6.0 7.0 6.0 6.0 7.0 6.0 6.0 1.1 1.0 6.0 6.0 1.1 2.0 3.1 1.0 4.0 4.0 4.0 4.0 4.0 4.0 4.0 4.0 4.0 4	1 3 3 4 4 5 8 8 3 3 3 8 5 5 5 3 4 4 4 4 4 4 4 1 2	0 3 3 2 0 1 2 1 1 2 4 1 3 3 3 3 4 4 2 2 1 1 1 6 6 2 2 0 0 3 3 3 2 0	0 3 2 2 0 1 2 2 0 0 1 3 3 3 2 4 1 1 1 6 6 2 2 0 0 2 3 3 2 0 0	0 0 0 0 0 0 0 0 0 0 0 0 0 0 0 0 0 0 0	0 1 1 0 2 0 2 2 2 1 2 0 0 2 2 2 2 2 2 0 0 2 2 2 2	2 2 0 1 2 4 4 4 1 5 1 1 0 8 8 1 6 9 6 3 2 2 1 2 3 3 3 3 3 4 4 2 3 3 3 3 3 3 4 4 2 3 3 3 3	11 10 10 5 8 21 23 27 26 21 9 4 BF 23 18 14 27 25 28 11 11 9 6 24 20 7 11 17 12 14 13 13 14 14 15 16 17 17 17 17 17 17 17 17 17 17 17 17 17	47 37 27 16 38 74 80 88 85 75 38 14 NP 80 79 47 98 49 55 34 26 74 73 28 48 62 45 43 56 51 44	2/27 3/5 3/12 3/20 3/26 4/11 4/3 4/9 4/10 4/16 4/23 4/24 5/1 5/6 5/7 5/10 5/13 5/15 5/21 5/25 6/5 6/12 6/12 6/13	*vs. #2 Arkansas *CSUN *Oregon *at #16 Arizona *Washington State at #3 Oregon State at #3 Oregon State Arizona State Arizona State *at #12 UCLA at San Diego State *at San Diego State *at San Diego State *at San Francisco at Utah at Utah USC vs. Arizona State vs. Arizona #20 UC Santa Barbara Connecticut connecticut vs. #25 Auburn	W W ND ND W S W S ND ND W S S S W S S S S	6.0 7.0 4.1 7.0 7.0 1.0 7.0 0.1 5.0 7.0 4.1 6.0 0.2 2.0 4.0 4.2 1.0 4.2 1.0 3.0 3.0 3.0	2 3 8 9 3 0 3 0 5 4 0 6 6 6 1 0 2 3 0 0 3 0 0 4 0 0 0 0 0 0 0 0 0 0 0 0 0	0 0 8 4 0 0 0 1 1 0 2 0 0 0 0 0 0 0 0 0 0 0 0 0	0 0 6 3 0 0 1 0 2 0 0 0 3 3 3 0 0 0 0 0 0 0 0 0 0 0 0	0 0 1 1 1 0 0 0 0 0 0 0 0 0 0 0 0 0 0 0	4 2 1 2 3 0 4 0 5 3 1 1 3 2 1 0 0 0 0 1 1 0 0 0 1 0 0 1 0 1 0 1 0	10 6 6 8 11 2 11 0 3 8 8 2 5 6 6 1 1 1 0 3 7 1 1 0 0 3 7 1 1 0 0 3 1 1 0 0 3 1 0 1 0 3 1 0 3 1 0 3 1 0 3 1 0 3 1 0 3 1 0 3 1 0 3 3 4 4 4 4 4 4 4 0 3 3 4 4 4 4 4 4 4	25 25 31 27 3 28 1 25 27 3 22 25 3 8 6 3 13 18 4 4 14 26 12 14	100 93 110 108 9 120 4 99 113 19 90 105 13 32 22 13 49 67 16 39 111 45 65

ATE	AX MEIER OPPONENT	DEC	IP	Н	R	ER	HR	ВВ	so	BF	NP
/19	Cal State Fullerton	ND	0.1	3	3	3	0	0	0	4	11
/28	at UTSA	ND	1.0	2	0	0	0	0	1	5	20
/5	Saint Mary's	ND	0.2	1	0	0	0	0	1	3	15
/10 /17	at San Francisco at Santa Clara	W ND	2.0	0 1	0	0	0	1	5 1	7 6	37 17
/20	USC	ND	1.0	1	1	1	0	1	0	5	21
/26	vs. Arizona	ND	0.2	2	2	2	0	1	0	4	13
/3	Binghamton	ND	1.0	1	0	0	0	0	2	4	13
/4	#13 Texas State	ND	1.0	0	0	0	0	0	1	3	11
/6	#13 Texas State	ND	2.1	4	0	0	0	0	0	10	33
/11	Connecticut	ND	2.1	7	4	4	1	0	3	14	39
18	vs. #23 Arkansas	ND	1.2	3	3	3	0	1	2	9	35
6 RD/	ADEN MONTGOMERY										
ATE	OPPONENT	DEC	IP	н	R	ER	HR	ВВ	so	BF	NP
18	Cal State Fullerton	S	1.0	0	0	0	0	0	2	3	15
22	Santa Clara	ND	1.0	0	0	0	0	0	2	3	15
/25	vs. Louisiana	ND	1.0	0	0	0	0	1	2	4	21
/27	vs. #2 Arkansas	ND	1.0	1	0	0	0	2	1	6	26
6	CSUN	S	1.0	1	1	1	0	3	0	7	28
12	Oregon	L	0.1	3	4	4	0	1	0	6	25
'21 '5	at #11 Arizona *Saint Mary's	ND L	0.2 1.0	1 2	1 1	1 1	0	4 0	0 3	7 6	38 21
/12	*San Francisco	ND	3.0	1	2	2	0	1	5 5	13	56
19	*at Cal Poly	ND	0.2	2	1	1	0	2	1	6	32
/3	UC Davis	ND	1.0	0	0	0	0	1	2	4	19
10	at San Francisco	ND	2.1	0	0	0	0	0	1	7	24
14	at Utah	ND	2.0	0	0	0	0	1	3	8	31
/17	at Santa Clara	ND	1.0	0	0	0	0	2	3	5	28
6	#13 Texas State Started	ND	1.2	1	2	2	0	3	3	9	34
Gaine	Starteu										
13 JL	JSTIN MOORE										
ATE	OPPONENT	DEC	IP	Н	R	ER	HR	BB	SO	BF	NP
19	Cal State Fullerton	ND	3.0	5	2	2	0	0	2	12	33
28	at UTSA	ND	1.0	2	1	1	0	0	1	6	17
4	CSUN	ND	0.1	1	1	1	0	0	0	2	11
26	Washington State Saint Mary's	ND ND	1.0 1.1	2 0	1	1 0	0	0	1	5 4	18 21
'5 '19	at Cal Poly	ND	1.0	2	2	2	0	1	1	6	26
/23	vs. Grand Canyon	ND	0.2	4	2	2	0	0	0	6	18
17	,										
	at Santa Clara	ND	2.0	0	0	0	0	0	2	6	18
		ND	2.0	0	0	0	0	0	2		
37 TC	OMMY O'ROURKE									6	18
37 TC	OMMY O'ROURKE OPPONENT	DEC	IP	Н	R	ER	HR	ВВ	so	6 BF	18 NP
37 TC ATE '18	OMMY O'ROURKE OPPONENT Cal State Fullerton	DEC ND	IP 0.1	H 1	R 0	ER 0	HR 0	BB 1	SO 1	6 BF 3	18 NP 12
37 TC ATE 18 20	OMMY O'ROURKE OPPONENT	DEC	IP	Н	R	ER	HR	ВВ	so	6 BF	18 NP
37 TC ATE 18 20 27	OMMY O'ROURKE OPPONENT Cal State Fullerton Cal State Fullerton	DEC ND ND	IP 0.1 1.0	H 1 0	R 0 0	ER 0 0	HR 0 0	BB 1 0	SO 1 0	6 BF 3 3	18 NP 12 8
37 TC ATE '18 '20 '27 '28	OPPONENT Cal State Fullerton Cal State Fullerton vs. #2 Arkansas	DEC ND ND ND	IP 0.1 1.0 2.0	H 1 0 0	R 0 0 0	ER 0 0 0	HR 0 0 0	BB 1 0 0	\$0 1 0 4	BF 3 3 5	18 NP 12 8 18
37 TC ATE (18 (20 (27 (28 (5	OMMY O'ROURKE OPPONENT Cal State Fullerton Cal State Fullerton vs. #2 Arkansas at UTSA	DEC ND ND ND L ND	IP 0.1 1.0 2.0 1.0	H 1 0 1 1	R 0 0 1	ER 0 0 0 0 0	HR 0 0 0 0	BB 1 0 0 0 0 0	\$0 1 0 4 2 2	BF 3 3 5 6 4 3	18 NP 12 8 18 22
37 TC ATE (18 (20 (27 (28 (5 (6 (11	OPPONENT Cal State Fullerton Cal State Fullerton vs. #2 Arkansas at UTSA CSUN CSUN Oregon	DEC ND ND ND L ND ND	IP 0.1 1.0 2.0 1.0 1.0 0.2	H 1 0 0 1 1 0	R 0 0 0 1 1 0 1	ER 0 0 0 0 0 0 1	HR 0 0 0 0 0 0 0 1	BB 1 0 0 0 0 0 0 2	\$0 1 0 4 2 2 0 2	6 BF 3 3 5 6 4 3 5	18 NP 12 8 18 22 15 12 28
37 TC ATE 18 20 27 28 5 6 11 12	OPPONENT Cal State Fullerton Cal State Fullerton vs. #2 Arkansas at UTSA CSUN CSUN Oregon Oregon	DEC ND ND ND L ND L	IP 0.1 1.0 2.0 1.0 1.0 0.2 0.1	H 1 0 0 1 1 0 1 0	R 0 0 0 1 1 1 0 1 1	ER 0 0 0 0 0 0 1 1	HR 0 0 0 0 0 0 0 1 0	BB 1 0 0 0 0 0 0 2 1	\$0 1 0 4 2 2 0 2	6 BF 3 5 6 4 3 5 2	18 NP 12 8 18 22 15 12 28 7
37 TC ATE (18 (20 (27 (28 (5 (6 (11 (12 (19	OMMY O'ROURKE OPPONENT Cal State Fullerton vs. #2 Arkansas at UTSA CSUN CSUN Oregon Oregon at #16 Arizona	DEC ND ND ND ND L ND ND ND L ND ND L	1P 0.1 1.0 2.0 1.0 1.0 0.2 0.1 0.2	H 1 0 0 1 1 0 2	R 0 0 0 1 1 0 1 1 1 1 1	ER 0 0 0 0 0 0 1 1 0	HR 0 0 0 0 0 0 1 0 0 0 0	BB 1 0 0 0 0 0 0 2 1 0	\$0 1 0 4 2 2 0 2 0 0	BF 3 3 5 6 4 3 5 2 5	18 NP 12 8 18 22 15 12 28 7 23
37 TC ATE 18 20 27 28 5 6 11 12 19	OMMY O'ROURKE OPPONENT Cal State Fullerton vs. #2 Arkansas at UTSA CSUN CSUN Oregon Oregon at #16 Arizona at #16 Arizona	DEC ND ND ND ND L ND ND ND L ND ND L ND ND L ND ND L ND	1P 0.1 1.0 2.0 1.0 1.0 0.2 0.1 0.2 0.1 0.2 0.0	H 1 0 0 1 1 0 1 0 2 0	R 0 0 0 1 1 0 1 1 1	ER 0 0 0 0 0 0 1 1 0 1	HR 0 0 0 0 0 0 0 1 0 0 0 0 0 0 0 0 0 0 0	BB 1 0 0 0 0 0 0 2 1 0	\$0 1 0 4 2 2 0 2 0 0	BF 3 3 5 6 4 3 5 2 5 1	18 NP 12 8 18 22 15 12 28 7 23 5
37 TC ATE 18 220 227 28 5 6 11 12 19 20 26	OMMY O'ROURKE OPPONENT Cal State Fullerton vs. #2 Arkansas at UTSA CSUN CSUN Oregon Oregon Oregon at #16 Arizona Washington State	DEC ND ND ND L ND ND ND ND ND	1P 0.1 1.0 2.0 1.0 1.0 0.2 0.1 0.2 0.1 0.2 0.0 1.0	H 1 0 0 1 1 0 2 0 1	R 0 0 0 1 1 1 0 1 1 1	ER 0 0 0 0 0 0 1 1 1 0 1 0	HR 0 0 0 0 0 0 0 0 0 0 0 0 0 0 0 0 0 0 0	BB 1 0 0 0 0 0 0 2 1 0 1 0	\$0 1 0 4 2 2 0 2 0 0 0	BF 3 3 5 6 4 3 5 2 5 1 4	18 NPP 12 8 18 22 15 12 28 7 23 5 14
7 TC 7 TC	OMMY O'ROURKE OPPONENT Cal State Fullerton Cal State Fullerton vs. #2 Arkansas at UTSA CSUN CSUN Oregon Oregon at #16 Arizona at #16 Arizona Washington State at #3 Oregon State	DEC ND ND ND L ND ND L ND ND L ND ND L ND ND ND ND ND ND ND ND	1P 0.1 1.0 2.0 1.0 1.0 0.2 0.1 0.2 0.1 0.2 0.0 1.0 1.0	H 1 0 0 1 1 0 1 0 2 0 1 2	R 0 0 0 1 1 0 1 1 1 1 0 0	ER 0 0 0 0 0 0 1 1 0 0 0 0 0 0 0 0 0 0 0	HR 0 0 0 0 0 0 0 0 0 0 0 0 0 0 0 0 0 0 0	BB 1 0 0 0 0 0 2 1 0 1 0	\$0 1 0 4 2 2 0 2 0 0 0 0 2 2	BF 3 3 5 6 4 3 5 1 4 6	18 NP 12 8 18 22 15 12 28 7 23 5 14 28
337 TC ATE 1/18 1/20 1/27 1/28 1/5 1/6 1/11 1/12 1/19 1/20 1/26 1/1 1/2	OPPONENT Cal State Fullerton Cal State Fullerton vs. #2 Arkansas at UTSA CSUN CSUN Oregon Oregon at #16 Arizona at #16 Arizona Washington State at #3 Oregon State at #3 Oregon State	DEC ND ND ND L ND L ND L ND L ND ND L ND ND ND ND ND ND ND ND	1P 0.1 1.0 2.0 1.0 1.0 0.2 0.1 0.2 0.1 0.2 0.0 1.0 1.0 3.1	H 1 0 0 1 1 0 1 0 2 0 1 2	R 0 0 0 1 1 0 1 1 1 0 0 0	ER 0 0 0 0 0 0 1 1 0 0 0 0 0 0 0 0 0 0 0	HR 0 0 0 0 0 0 0 0 0 0 0 0 0 0 0 0 0 0 0	BB 1 0 0 0 0 0 0 2 1 0 1 0 2	\$0 1 0 4 2 2 0 2 0 0 0 0 2 2 3	BF 3 3 5 6 4 3 5 2 5 1 4 6 13	18 NP 12 8 18 22 15 12 28 7 23 5 14 28 55
737 TC 748 (20 (27 (28 (5) (4) (1) (1) (1) (1) (1) (1) (1) (1) (1) (1	OPPONENT Cal State Fullerton vs. #2 Arkansas at UTSA CSUN CSUN Oregon Oregon at #16 Arizona at #16 Arizona Washington State at #3 Oregon State at #3 Oregon State Arizona State	DEC ND ND ND L ND ND L ND ND L ND	1P 0.1 1.0 2.0 1.0 1.0 0.2 0.1 0.2 0.1 0.2 0.0 1.0 1.0 1.0 1.0 1.0 1.0	H 1 0 0 1 1 0 1 0 2 0 1 2 1 2	R 0 0 0 1 1 0 1 1 1 0 0 0 0 0 0 0 0 0 0	ER 0 0 0 0 0 0 1 1 0 0 0 0 0 0 0 0 0 0 0	HR 0 0 0 0 0 0 0 0 0 0 0 0 0 0 0 0 0 0 0	BB 1 0 0 0 0 0 0 2 1 0 1 0 2 0	\$0 1 0 4 2 2 0 2 0 0 0 2 2 3 0	BF 3 3 5 6 4 3 5 2 5 1 4 6 13 5	18 NP 12 8 18 22 15 12 28 7 23 5 14 28 55 13
7 TC ATE 18 (20) 127 (28) 15 (6) 11 (12) 19 (20) 10 (21) 10 (21) 11 (21) 12 (21) 13 (21) 14 (21) 15 (21) 16 (21) 17 (21) 17 (21) 18	OMMY O'ROURKE OPPONENT Cal State Fullerton vs. #2 Arkansas at UTSA CSUN Oregon Oregon at #16 Arizona at #16 Arizona Washington State at #3 Oregon State at #3 Oregon State Arizona State Arizona State	DEC ND ND ND L ND ND L ND ND L ND ND U ND	1P 0.1 1.0 2.0 1.0 1.0 0.2 0.1 0.2 0.1 0.2 0.0 1.0 1.0 1.0 1.0 1.0 1.0 1.0	H 1 0 0 1 1 0 1 0 2 0 1 2 1 2 2	R 0 0 0 0 1 1 1 1 0 0 0 0 0 1 1	ER 0 0 0 0 0 0 1 1 0 0 0 0 0 1 1	HR 0 0 0 0 0 0 0 0 0 0 0 0 0 0 0 0 0 0 0	BB 1 0 0 0 0 0 0 2 1 0 1 0 2 0 0 0 0 0 0 0	\$0 1 0 4 2 2 0 2 0 0 0 2 2 3 0 2 2	BF 3 3 5 6 4 3 5 5 5 1 4 6 6 13 5 5 5	18 NP 12 8 18 22 15 12 28 7 23 5 14 28 55 13 23
7 TC ATE 18 (20) 127 (28) 15 (6) 11 (12) 19 (20) 10 (15)	OPPONENT Cal State Fullerton vs. #2 Arkansas at UTSA CSUN CSUN Oregon Oregon at #16 Arizona at #16 Arizona Washington State at #3 Oregon State at #3 Oregon State Arizona State	DEC ND ND ND L ND ND L ND ND L ND	1P 0.1 1.0 2.0 1.0 1.0 0.2 0.1 0.2 0.1 0.2 0.0 1.0 1.0 1.0 1.0 1.0 1.0	H 1 0 0 1 1 0 1 0 2 0 1 2 1 2	R 0 0 0 1 1 0 1 1 1 0 0 0 0 0 0 0 0 0 0	ER 0 0 0 0 0 0 1 1 0 0 0 0 0 0 0 0 0 0 0	HR 0 0 0 0 0 0 0 0 0 0 0 0 0 0 0 0 0 0 0	BB 1 0 0 0 0 0 0 2 1 0 1 0 2 0	\$0 1 0 4 2 2 0 2 0 0 0 2 2 3 0	BF 3 3 5 6 4 3 5 2 5 1 4 6 13 5	18 NP 12 8 18 22 15 12 28 7 23 5 14 28 55 13
7 TC ATE 18 (20) 127 (28) 15 (6) 11 (12) 120 (26) 11 (29) 10 (15) 11 (19)	OMMY O'ROURKE OPPONENT Cal State Fullerton vs. #2 Arkansas at UTSA CSUN CSUN Oregon Oregon at #16 Arizona at #16 Arizona Washington State at #3 Oregon State at #3 Oregon State Arizona State Arizona State at #12 UCLA	DEC ND ND ND L ND ND L ND ND U ND ND L ND	IP 0.1 1.0 2.0 1.0 1.0 0.2 0.1 0.2 0.1 0.2 0.0 1.0 1.0 1.0 2.0 1.0 2.0	H 1 0 0 1 1 1 0 2 0 1 1 2 2 2 2 2 2	R 0 0 0 1 1 1 0 0 0 0 0 1 1 1 1 1 1 1 1	ER 0 0 0 0 0 0 1 1 0 0 0 0 1 0 0 0 1 0 0 0 0 1 0	HR 0 0 0 0 0 0 0 0 0 0 0 0 0 0 0 0 0 0 0	BBB 1 0 0 0 0 0 0 0 1 1 0 0 0 0 0 0 0 0	\$0 1 0 4 2 2 0 2 0 0 0 0 2 2 3 0 2 3	BF 3 3 5 6 4 3 5 2 5 1 4 6 6 13 5 5 8	18 NPP 12 8 18 22 15 12 28 7 23 5 14 28 55 13 23 34
37 TC ATE 18 20 27 28 5 6 11 12 19 20 26 1 12 19 10 15 19 20 21 22 23 24 25 26 27 27 28 20 20 20 20 20 20 20 20 20 20	OMMY O'ROURKE OPPONENT Cal State Fullerton vs. #2 Arkansas at UTSA CSUN CSUN Oregon Oregon Oregon at #16 Arizona at #16 Arizona Washington State at #3 Oregon State at #3 Oregon State Arizona State at #12 UCLA at Cal Poly	DEC ND ND ND L ND ND L ND ND L ND ND L ND	IP 0.1 1.0 2.0 1.0 1.0 0.2 0.1 1.0 1.0 0.2 1.0 1.0 1.0 1.0 1.0 2.0 2.0 2.0 2.0 1.0 1.0 1.0 2.0 2.0	H 1 0 0 0 1 1 0 0 1 1 0 0 1 1 2 2 2 2 2 2	R 0 0 0 1 1 1 1 0 0 0 0 1 1 1 2	ER 0 0 0 0 0 0 1 1 0 0 0 0 1 0 0 2	HR 0 0 0 0 0 0 0 0 0 0 0 0 0 0 0 0 0 0 0	BB 1 0 0 0 0 0 0 1 1 0 0 0 0 0 1 1	\$0 1 0 4 2 2 0 0 0 0 0 0 2 2 3 0 0 2 3 3 0 0 0 0	BF 3 3 5 6 4 3 5 5 1 4 6 6 13 5 5 8 11	18 NPP 12 8 18 22 15 12 28 7 23 5 14 28 55 13 23 34 39
27 TC 28 (27 (28 (27 (28 (27 (28 (27 (28 (27 (28 (27 (28 (27 (28 (27 (28 (27 (28 (27 (28 (28 (28 (28 (28 (28 (28 (28 (28 (28	OMMY O'ROURKE OPPONENT Cal State Fullerton vs. #2 Arkansas at UTSA CSUN Oregon Oregon at #16 Arizona at #16 Arizona Washington State at #3 Oregon State at #3 Oregon State Arizona State Arizona State at #12 UCLA at Cal Poly vs. Grand Canyon at San Diego State at Washington	DEC ND ND ND L ND ND L ND ND L ND	IP 0.1 1.0 2.0 1.0 0.2 0.1 1.0 0.2 0.1 1.0 1.0 1.0 1.0 1.0 1.0 1.0 1.0 1.0	H 1 0 0 0 1 1 0 0 1 1 0 0 1 1 2 2 2 2 2 2	R 0 0 0 1 1 1 0 0 0 0 0 1 1 1 2 2 2	ER 0 0 0 0 0 0 1 1 0 0 0 0 0 1 1 0 2 2 2	HR 0 0 0 0 0 0 0 0 0 0 0 0 0 0 0 0 0 0 0	BB 1 0 0 0 0 0 0 1 0 0 0 0 0 1 0 0 0 0 0	\$0 1 0 4 2 2 0 0 2 0 0 0 2 2 3 0 0 2 3 1 0 1 1 1 1 1 1 1 1 1 1 1 1 1 1 1 1 1	BF 3 3 5 6 4 4 3 5 5 1 4 6 6 13 5 5 8 11 5	18 NPP 12 8 18 22 15 12 28 7 23 5 14 28 55 13 23 34 39 12
27 (28 (27 (28 (27 (28 (27 (28 (27 (28 (27 (28 (27 (28 (27 (28 (27 (28 (27 (28 (27 (28 (27 (28 (28 (28 (28 (28 (28 (28 (28 (28 (28	OMMY O'ROURKE OPPONENT Cal State Fullerton vs. #2 Arkansas at UTSA CSUN CSUN Oregon Oregon at #16 Arizona at #16 Arizona Washington State at #3 Oregon State at #3 Oregon State at #12 UCLA at Cal Poly vs. Grand Canyon at San Diego State at Washington at Washington at Washington	DEC ND ND ND L ND ND L ND	IP 0.1 1.0 2.0 1.0 0.2 0.1 1.0 1.0 2.0 1.0 1.0 1.0 1.0 1.0 1.0 1.0 1.0 1.0 1	H 1 0 0 1 1 1 0 0 1 1 2 2 2 2 2 2 2 2 0 0 0	R 0 0 0 0 1 1 1 1 0 0 0 0 0 1 1 1 2 2 1 0 0 0	ER 0 0 0 0 0 0 0 1 1 0 0 0 0 1 1 0 0 2 2 1 1 0 0 0 0	HR 0 0 0 0 0 0 0 0 0 0 0 0 0 0 0 0 0 0 0	BB 1 0 0 0 0 0 0 0 1 0 0 0 0 0 0 0 0 0 0	\$0 1 0 4 2 2 0 0 0 0 0 2 2 3 3 0 2 3 1 1 2 0 0 0 0 0 0 0 0 0 0 0 0 0 0 0 0 0	BF 3 3 5 6 4 4 3 5 5 5 1 4 4 6 6 13 5 5 8 11 5 9 1 1	18 NP 12 8 18 22 28 7 23 5 14 28 55 13 34 39 12 35 6 5
37 TC (18) (20) (27) (28) (5) (6) (11) (12) (20) (20) (15) (19) (15) (19) (23) (24) (29) (30) (11)	OPPONENT Cal State Fullerton vs. #2 Arkansas at UTSA CSUN CSUN Oregon Oregon at #16 Arizona at #16 Arizona Washington State at #3 Oregon State at #3 Oregon State at #12 UCLA at Cal Poly vs. Grand Canyon at Washington	DEC ND ND ND L ND ND L ND ND L ND	IP 0.1 1.0 2.0 1.0 0.2 0.0 1.0 1.0 2.0 2.0 1.0 1.0 2.0 2.0 0.1 1.0 1.0 2.0 2.0 1.0 1.0 1.0 2.0 2.0 0.1 0.1 0.1 0.1 0.1 0.1 0.1 0.1 0.1 0	H 1 0 0 0 1 1 1 0 0 2 0 1 1 2 2 2 2 2 2 2	R 0 0 0 0 1 1 1 0 0 0 0 0 1 1 1 2 2 1 0 0 0 0	ER 0 0 0 0 0 0 1 1 0 0 0 0 1 0 0 2 2 1 0 0 0 0	HR 0 0 0 0 0 0 0 0 0 0 0 0 0 0 0 0 0 0 0	BB 1 0 0 0 0 0 0 0 1 0 0 0 0 0 0 0 0 0 0	\$0 1 0 4 2 2 0 0 0 0 0 2 2 3 3 0 2 2 0 0 0 0 0 0	BF 3 3 5 6 4 3 5 2 5 1 4 6 6 13 5 5 8 11 5 9 1 1 2	18 NPP 12 8 18 22 15 12 28 7 23 5 14 28 55 13 23 34 39 12 35 6 5 6
737 TC 74TE 718 720 727 728 736 711 719 720 720 720 720 720 720 720 721 720 720 721 720 720 720 720 721 720 720 720 720 720 720 720 720	OPPONENT Cal State Fullerton Cal State Fullerton vs. #2 Arkansas at UTSA CSUN CSUN Oregon Oregon Oregon at #16 Arizona Washington State at #3 Oregon State at #3 Oregon State Arizona State Arizona State Arizona State at #12 UCLA at Cal Poly vs. Grand Canyon at San Diego State at Washington at Washington at Washington at Washington at Washington at San Francisco	DEC ND ND ND L ND ND L ND ND L ND	IP 0.1 1.0 2.0 1.0 0.2 0.0 1.0 2.0 1.0 2.0 1.0 1.0 0.2 0.0 1.0 1.0 0.1 1.0 0.0 0.1 0.0 0.1 0.1	H 1 0 0 1 1 0 1 2 0 1 2 2 2 2 2 0 0 1 0	R 0 0 0 0 1 1 1 0 0 0 0 1 1 1 2 2 1 1 0 0 0 0	ER 0 0 0 0 0 0 1 1 0 0 0 0 1 1 0 0 0 0 1 1 0 0 0 0 0 1 1 0 0 0 0 0 1 1 0 0 0 0 0 0 1 1 0	HR 0 0 0 0 0 0 0 0 0 0 0 0 0 0 0 0 0 0 0	BB 1 0 0 0 0 0 0 1 1 0 0 0 0 0 0 0 0 0 0	\$0 1 0 4 2 2 0 0 0 0 0 2 2 3 3 0 2 2 0 0 0 0 0 0	BF 3 3 5 6 4 3 5 5 5 1 4 6 6 13 5 5 5 8 11 1 5 9 1 1 2 4	18 NPP 12 8 18 22 15 12 28 7 23 5 14 28 55 13 23 34 39 12 35 6 6 6 6 6 6 6 6 6 6 6 6 6
37 TC (ATE) (18) (20) (27) (28) (36) (11) (20) (26) (1) (12) (20) (26) (1) (15) (23) (24) (29) (30) (31) (41)	OPPONENT Cal State Fullerton vs. #2 Arkansas at UTSA CSUN CSUN Oregon Oregon at #16 Arizona at #16 Arizona Washington State at #3 Oregon State at #3 Oregon State at #12 UCLA at Cal Poly vs. Grand Canyon at Washington at Washington at Washington at Washington at Washington at San Francisco *at Santa Clara	DEC ND ND ND L ND ND L ND	IP 0.1 1.0 1.0 1.0 1.0 1.0 1.0 1.0 1.0 1.0	H 1 0 0 0 1 1 1 0 1 2 0 1 1 2 2 2 2 2 2 2	R 0 0 0 0 1 1 1 0 0 0 0 0 1 1 2 2 1 1 0 0 0 0	ER 0 0 0 0 0 0 1 1 0 0 0 0 1 1 0 0 0 0 0	HR 0 0 0 0 0 0 0 0 0 0 0 0 0 0 0 0 0 0 0	BBB 1 0 0 0 0 0 0 1 0 0 0 0 0 0 0 0 0 0	\$0 1 0 4 2 2 0 0 2 0 0 0 2 2 3 3 0 2 2 0 0 0 0 0	BF 3 3 5 6 4 4 3 5 5 5 8 11 1 5 9 1 1 1 2 4 6 6	18 NPP 12 8 18 22 25 12 28 7 23 5 14 28 23 34 39 12 35 6 6 5 6 20 20 20 20 20 20 20 20 20 20
37 TC ATE /18 /18 /20 /27 /28 /5 /6 /11 /12 /20 /26 /1 /1 /2 /9 /10 /15 /19 /23 /24 /29 /10 /10 /17 /20 /17 /10 /17 /10 /17 /10	OPPONENT Cal State Fullerton vs. #2 Arkansas at UTSA CSUN CSUN Oregon Oregon at #16 Arizona at #16 Arizona Washington State at #3 Oregon State at #3 Oregon State at #3 Oregon State at #10 UCLA at Cal Poly vs. Grand Canyon at Washington at San Francisco *at Santa Clara USC	DEC ND ND ND L ND ND L ND	IP 0.1 1.0 2.0 1.0 1.0 0.2 0.1 1.0 2.0 1.0 1.0 1.0 1.0 1.0 1.0 1.0 1.0 1.0 1	H 1 0 0 0 1 1 1 0 0 1 2 2 0 1 1 2 2 2 2 2	R 0 0 0 0 1 1 1 0 0 0 0 1 1 1 2 2 1 0 0 0 0	ER 0 0 0 0 0 0 1 1 0 0 0 0 1 1 0 0 0 0 0	HR 0 0 0 0 0 0 0 0 0 0 0 0 0 0 0 0 0 0 0	BB 1 0 0 0 0 0 0 1 1 0 0 0 0 0 0 0 0 0 0	\$0 1 0 4 2 2 0 0 0 0 0 2 2 3 3 0 2 0 0 0 0 0 0 0	BF 3 3 5 6 4 4 3 5 5 2 5 1 4 6 6 13 5 5 8 11 1 5 9 1 1 1 2 4 4 6 6 5	18 NPP 12 8 18 22 25 12 28 7 23 5 14 28 55 13 33 43 39 12 35 6 5 6 6 20 20 10 10 10 10 10 10 10 10 10 1
37 TC ATE /18 /20 /27 /27 /28 /5 /6 /11 /12 /20 /20 /20 /10 /15 /10 /15 /20 /21 /20 /20 /21 /20 /20 /20 /20 /20 /20 /20 /20 /20 /20	OPPONENT Cal State Fullerton vs. #2 Arkansas at UTSA CSUN Oregon Oregon at #16 Arizona at #16 Arizona Washington State at #3 Oregon State at #3 Oregon State Arizona State Arizona State Arizona State at #12 UCLA at Cal Poly vs. Grand Canyon at San Diego State at Washington at Washington at Washington at San Francisco *at Santa Clara USC vs. Arizona	DEC ND ND ND L ND ND L ND	IP 0.1 1.0 2.0 1.0 0.2 0.0 1.0 1.0 1.0 1.0 1.0 1.0 1.0 1.0 1.0	H 1 0 0 1 1 1 0 2 0 1 1 2 2 2 2 2 1 0 0 1 1 0 1 1 0 1 1 1 0 1 1 1 1	R 0 0 0 0 1 1 1 1 0 0 0 0 1 1 1 2 2 1 0 0 0 0	ER 0 0 0 0 0 0 1 1 0 0 0 0 1 1 0 0 0 0 0	HR 0 0 0 0 0 0 0 0 0 0 0 0 0 0 0 0 0 0 0	BBB 1 0 0 0 0 0 0 1 1 0 0 0 0 0 0 0 0 0	\$0 1 0 4 2 2 0 0 0 0 0 2 2 3 3 0 0 2 2 0 0 0 0 0	BF 3 3 5 6 4 4 3 5 5 2 5 1 4 6 6 13 5 5 8 11 1 5 9 1 1 2 4 6 6 5 5 5	NP 12 8 18 22 15 12 28 7 23 5 14 28 555 13 23 35 6 5 6 20 20 20 15 22
737 TC ATE (18 (18) (227 (228 (25) (41) (220 (226 (11 (229 (23) (24 (29) (21) (21) (21) (22) (22) (22) (22) (22	OPPONENT Cal State Fullerton vs. #2 Arkansas at UTSA CSUN Oregon Oregon at #16 Arizona at #16 Arizona Washington State at #3 Oregon State at #3 Oregon State Arizona State Arizona State Arizona State Arizona State at #12 UCLA at Cal Poly vs. Grand Canyon at San Diego State at Washington at Washington at San Francisco *at Santa Clara USC vs. Arizona *vs. #4 Oregon State	DEC ND ND ND L ND ND L ND	IP 0.1 1.0 2.0 1.0 0.2 0.0 1.0 1.0 2.0 2.0 1.0 1.0 1.0 1.0 1.0 1.0 1.0 1.0 1.0 2.0 2.0 1.0 1.0 1.0 0.1 0.1 0.2 0.3 3.1 1.0 0.1 0.3 0.1 0.3 0.1 0.0 0.1 0.0 0.1 0.0 0.1 0.2 0.0 0.1 0.0 0.2 0.0 0.1 0.0 0.2 0.0 0.1 0.0 0.2 0.0 0.1 0.0 0.2 0.0 0.1 0.0 0.2 0.0 0.1 0.0 0.2 0.0 0.1 0.0 0.2 0.0 0.1 0.0 0.2 0.0 0.1 0.0 0.2 0.0 0.1 0.0 0.2 0.0 0.0	H 1 0 0 0 1 1 1 0 0 2 0 1 1 2 2 2 2 2 2 2	R 0 0 0 0 1 1 1 0 0 0 0 1 1 1 2 2 1 1 0 0 0 3 3 0 0 1 1 0 1 1	ER 0 0 0 0 0 0 1 1 0 0 0 0 1 1 0 0 0 0 0	HR 0 0 0 0 0 0 0 0 0 0 0 0 0 0 0 0 0 0 0	BBB 1 0 0 0 0 0 0 1 1 0 0 0 0 0 0 0 0 0	\$0 1 0 4 2 2 0 0 0 0 0 2 2 3 3 0 0 2 2 0 0 0 0 0	BF 3 3 5 6 4 3 5 2 5 1 4 6 6 13 5 5 8 11 1 2 2 4 6 6 5 5 11	18 12 8 18 22 15 12 28 7 23 5 5 14 28 55 13 34 39 9 12 35 6 6 20 20 20 20 20 20 20 20 20 20 20 20 20
37 TC ATE /18 /20 /27 /28 /5 /6 /11 /112 /19 /20 /26 /10 /15 /19 /20 /10 /15 /10 /10 /17 /20 /20 /20 /20 /20 /20 /20 /20 /20 /20	OPPONENT Cal State Fullerton vs. #2 Arkansas at UTSA CSUN CSUN Oregon Oregon at #16 Arizona at #16 Arizona Washington State at #3 Oregon State at #3 Oregon State Arizona State Arizona State Arizona State at #12 UCLA at Cal Poly vs. Grand Canyon at San Diego State at Washington at Washington at Washington at San Francisco *at Santa Clara USC vs. Arizona *vs. #4 Oregon State Binghamton	DEC ND ND ND L ND ND L ND	IP 0.1 1.0 2.0 1.0 0.2 0.0 1.0 1.0 2.0 2.0 1.0 1.0 1.0 2.0 1.0 1.0 1.0 2.0 2.0 1.0 1.0 1.0 2.0 2.0 1.0 1.0 1.0 2.0 2.0 1.0 1.0 1.0 1.0 1.0 1.0 1.0 1.0 1.0 1	H 1 0 0 0 1 1 1 0 0 2 0 1 1 2 2 2 2 2 2 2	R 0 0 0 0 1 1 1 0 0 0 0 1 1 1 2 2 2 1 0 0 0 0	ER 0 0 0 0 0 0 1 1 0 0 0 0 1 0 0 0 0 1 1 0 0 0 0 1 1 0 0 0 0 1 1 0 0 0 1 1 0 0 1 1 0 1 1 0 1 1 1 0 0 1	HR 0 0 0 0 0 0 0 0 0 0 0 0 0 0 0 0 0 0 0	BBB 1 0 0 0 0 0 0 0 1 0 0 0 0 0 0 0 0 0	\$0 1 0 4 2 2 0 0 0 0 0 2 2 3 3 3 1 2 0 0 0 0 0 0 0 0 0 0 0 0 0 0 0 0 0 0	BF 3 3 5 6 4 4 3 5 5 5 1 4 6 6 13 5 5 8 11 1 2 4 6 6 5 5 5 11 9	18 12 8 18 22 15 12 28 5 5 14 28 55 5 13 23 34 39 12 35 6 6 20 20 20 20 20 20 20 20 20 20
18 20 27 28 5 6 11 12 19 20 26 1 1 10 17 20 26 29	OPPONENT Cal State Fullerton vs. #2 Arkansas at UTSA CSUN Oregon Oregon at #16 Arizona at #16 Arizona Washington State at #3 Oregon State at #3 Oregon State Arizona State Arizona State Arizona State Arizona State at #12 UCLA at Cal Poly vs. Grand Canyon at San Diego State at Washington at Washington at San Francisco *at Santa Clara USC vs. Arizona *vs. #4 Oregon State	DEC ND ND ND L ND ND L ND	IP 0.1 1.0 2.0 1.0 0.2 0.0 1.0 1.0 2.0 2.0 1.0 1.0 1.0 1.0 1.0 1.0 1.0 1.0 1.0 2.0 2.0 1.0 1.0 1.0 0.1 0.1 0.2 0.3 3.1 1.0 0.1 0.3 0.1 0.3 0.1 0.0 0.1 0.0 0.1 0.0 0.1 0.2 0.0 0.1 0.0 0.2 0.0 0.1 0.0 0.2 0.0 0.1 0.0 0.2 0.0 0.1 0.0 0.2 0.0 0.1 0.0 0.2 0.0 0.1 0.0 0.2 0.0 0.1 0.0 0.2 0.0 0.1 0.0 0.2 0.0 0.1 0.0 0.2 0.0 0.1 0.0 0.2 0.0 0.0	H 1 0 0 0 1 1 1 0 0 2 0 1 1 2 2 2 2 2 2 2	R 0 0 0 0 1 1 1 0 0 0 0 1 1 1 2 2 1 1 0 0 0 3 3 0 0 1 1 0 1 1	ER 0 0 0 0 0 0 1 1 0 0 0 0 1 1 0 0 0 0 0	HR 0 0 0 0 0 0 0 0 0 0 0 0 0 0 0 0 0 0 0	BBB 1 0 0 0 0 0 0 1 1 0 0 0 0 0 0 0 0 0	\$0 1 0 4 2 2 0 0 0 0 0 2 2 3 3 0 0 2 2 0 0 0 0 0	BF 3 3 5 6 4 3 5 2 5 1 4 6 6 13 5 5 8 11 1 2 2 4 6 6 5 5 11	18 12 8 18 22 15 12 23 5 14 28 55 55 13 23 34 39 12 35 6 6 20 20 20 20 20 20 20 20 20 20

4/23 *at San Diego State W 5.0 3 1 1 0 2 2 21 5/1 at Washington ND 0.0 1 3 2 1 1 0 3 3 5/3 1 1 0 3 5 11 0 3 5 11 1 0 0 0 3 5 11 1 0 0 0 0 3 5 11 1 6 25 5/15 *4 1 0 0 4 2 2 0 1 6 25 5/15 *4 1 0 0 8 1 1 1 7 6 25 5/15 *4 1 0 0 1 1 1 7 0 1 1 1 7 7 1 1 1 7 1 1 1 1 1 1 1 1 1 1 1 1 1 1 1 1 1 1 1		NDT PANCER OPPONENT	DEC IP	н г	R ER	HR	ВВ	so	BF	NP
Solition Solition	ullerton	Cal State Fullerton	ND 0.2	3 3	3	2	0	1	5	15
Washington State		CSUN	ND 2.0	2	L 0	0	0	1	9	31
3/277 Washington State		Oregon	ND 1.0	1 (0 (0	0	0	4	17
A/2 at #3 Oregon State ND 1.2 1 0 0 0 0 2 6 6 4/5 Saint Mary's ND 3.0 1 1 1 1 1 1 1 1 1 1 1 1 1 1 1 1 1 1 1	n State	Washington State	ND 2.2	1 (0 (0	2	1	11	48
A/5 Saint Mary's ND 3.0 1 1 1 1 1 1 1 1 1 1 1 1 4 1 1 1 4 1	n State	Washington State	ND 1.0	0 (0 0	0	0	2	3	14
A/9 Arizona State ND 0.0 2 1 1 0 0 0 0 2 4/10 Arizona State ND 1.0 3 2 2 0 0 1 6 4/11 San Francisco ND 1.1 1 1 0 0 0 0 3 6 4/12 San Francisco ND 1.1 1 1 0 0 0 0 3 6 4/16 at #12 UCLA ND 2.0 1 0 0 0 1 1 1 8 4/19 at Cal Poly ND 1.0 2 2 2 2 1 0 0 5 4/23 at San Diego State ND 1.0 1 1 1 0 0 0 0 4 4/30 at Washington S 3.0 1 0 0 0 0 2 10 5/3 UC Davis ND 1.1 2 0 0 0 0 0 2 10 5/3 UC Davis ND 1.1 2 0 0 0 0 0 2 10 5/6 California ND 1.0 0 0 0 0 0 1 1 8 5/7 California ND 1.1 3 0 0 0 0 1 1 8 5/13 at Utah ND 0.0 2 0 0 0 0 0 0 3 5/26 vs. Arizona W 3.0 3 2 2 0 1 4 14 5/29 vs. #4 Oregon State S 2.0 1 0 0 0 0 0 1 7 6/3 Binghamton ND 3.0 2 1 1 1 0 0 3 11 6/5 #13 Texas State ND 2.0 1 1 0 0 0 0 1 1 7 6/6 #13 Texas State W 0.1 0 0 0 0 0 0 1 1 5 6/6 #13 Texas State W 0.1 0 0 0 0 0 1 5 14 6/20 vs. #25 Auburn ND 1.0 2 0 0 0 0 1 5 14 2/28 *at UTSA ND 3.0 5 4 2 0 0 4 17 3/12 Oregon ND 2.0 2 1 1 0 0 0 0 1 5 14 4/2 *at #3 Oregon State ND 2.0 1 1 0 0 0 0 1 5 14 4/2 *at #3 Oregon State ND 3.0 2 1 1 1 0 1 4 9 3/12 Oregon ND 2.0 2 1 1 0 0 0 0 1 5 14 4/2 *at #3 Oregon State ND 3.0 2 2 1 1 1 0 0 1 5 5/14 Cal State Fullerton ND 2.0 2 1 1 0 0 0 0 1 5 14 4/2 *at #3 Oregon State ND 3.0 2 2 1 1 1 0 0 1 5 5/18 *at UTSA ND 3.0 5 4 2 0 0 4 17 3/12 Oregon ND 2.0 2 1 1 0 0 0 0 1 5 14 4/2 *at #3 Oregon State ND 4.0 4 2 2 0 0 4 17 3/12 Oregon ND 2.0 2 1 1 0 0 0 0 0 1 5 5/14 At #11 Arizona L 0.1 1 3 3 0 0 0 0 1 5 5/14 At #11 Arizona L 0.1 1 3 3 0 0 0 0 1 1 5/3 UC Davis ND 0.1 0 0 0 0 0 0 0 1 1 5/4 *at #3 Oregon State ND 4.0 4 2 2 2 0 2 5 20 4/23 *at San Diego State ND 4.0 4 2 2 2 0 2 5 20 4/23 *at San Diego State ND 4.0 4 2 2 2 0 2 5 20 4/23 *at San Diego State ND 3.1 4 0 0 0 0 1 1 1 0 0 3 5/3 UC Davis ND 2.2 0 0 0 0 0 1 1 1 1 0 1 1 1 1 1 1 1 1 1	on State	at #3 Oregon State	ND 1.2	1 (0	0	0	2	6	29
A 10	ı's	Saint Mary's	ND 3.0	1 :	l 1	1	1	1	10	36
A/12 San Francisco ND 1.1 1 1 0 0 0 3 6 4/16 at #12 UCLA ND 2.0 1 0 0 0 1 1 8 4/19 at Cal Poly ND 1.0 2 2 2 1 0 0 0 1 1 8 4/193 at San Diego State ND 1.0 1 1 1 0 0 0 2 10 5/3 UC Davis ND 1.1 2 0 0 0 0 2 6 5/7 California ND 1.0 0 0 0 0 0 0 0 2 6 5/13 at Utah ND 1.0 0 0 0 0 0 0 0 0 2 6 6 3 1 1 1 0 0 0 0	ate	Arizona State	ND 0.0			0	0	0	2	5
#4/16 at #12 UCLA	ate	Arizona State	ND 1.0				0			33
A/19 at Cal Poly ND 1.0 2 2 2 1 0 0 5 4/23 at San Diego State ND 1.0 1 1 1 0 0 0 4 4/30 at Washington S 3.0 1 0 0 0 0 2 10 5/3 UC Davis ND 1.1 2 0 0 0 0 2 6 5/7 California ND 1.0 1 7 6 6 13 1 1 0 0 0 1 7 1	SCO	San Francisco	ND 1.1							25
4/23 at San Diego State ND 1.0 1 1 1 0 0 4 4/30 at Washington S 3.0 1 0 0 0 2 10 5/3 UC Davis ND 1.1 2 0 0 0 2 10 5/3 UC Davis ND 1.1 2 0 0 0 0 2 10 5/7 California ND 1.0 0 0 0 0 0 0 0 0 0 0 3 5/8 California ND 1.0 0 0 0 1 1 8 5/13 at Utah ND 1.0 0 0 0 0 0 2 5/26 vs. Arizona W 3.0 3 2 2 0 1 1 4 14 6/3 Binghamton ND 3.0 <td>.Α</td> <td>at #12 UCLA</td> <td>ND 2.0</td> <td>1 (</td> <td>0</td> <td>0</td> <td>1</td> <td>1</td> <td></td> <td>45</td>	.Α	at #12 UCLA	ND 2.0	1 (0	0	1	1		45
#30 at Washington S 3.0 1 0 0 0 0 2 10 5/3 UC Davis ND 1.1 2 0 0 0 0 0 2 6 5/7 California ND 1.0 0 0 0 0 0 2 6 5/8 California ND 1.1 3 0 0 0 1 1 1 8 5/13 at Utah ND 0.0 2 0 0 0 0 0 0 2 5/26 vs. Arizona W 3.0 3 2 2 0 1 4 14 5/29 vs. #4 Oregon State S 2.0 1 0 0 0 0 0 1 7 6/3 Binghamton ND 3.0 2 1 1 1 0 3 11 6/5 #13 Texas State ND 2.0 1 1 0 0 0 0 1 7 6/6 #13 Texas State W 0.1 0 0 0 0 0 1 1 6/6 #13 Texas State W 0.1 0 0 0 0 0 1 1 6/12 Connecticut W 3.1 1 1 1 0 2 3 13 6/20 vs. #25 Auburn ND 1.0 2 0 0 0 0 0 1 5 ##36 TY UBER DATE OPPONENT DEC IP H R ER HR BB SO BF 2/22 *Santa Clara W 4.0 2 0 0 0 1 5 14 2/28 *at UTSA ND 3.0 5 4 2 0 0 4 17 3/12 Oregon ND 2.0 1 1 0 0 0 0 0 1 5 14 3/21 at #11 Arizona L 0.1 1 3 3 0 0 0 0 1 1 3/21 at #11 Arizona L 0.1 1 3 3 0 0 0 0 0 1 4/15 at #12 UCLA ND 4.2 4 2 2 0 2 5 18 4/15 at #12 UCLA ND 4.2 4 2 2 0 2 5 18 4/15 at #12 UCLA ND 4.2 4 2 2 0 2 5 18 5/16 **California W 6.0 4 2 2 0 0 0 3 5 11 5/1 at Washington ND 0.0 1 3 3 1 1 5/3 UC Davis ND 2.0 2 1 1 0 0 0 0 3 5 11 5/1 at Washington ND 0.0 1 3 3 3 1 1 1 1 1 1 1 1 1 1 1 1 1 1 1										19
Solution Solution	0									16
Solution Solution										41
Solution Solution							-			21
5/13 at Utah										12
Solution Solution										26
Solution Solution							-		_	3
6/3 Binghamton				-	_		_			46
Mathematical Component Mathematical Compon										25
Mathematical Connecticut										36
6/12 Connecticut W 3.1 1 1 1 0 2 3 13 6/20 vs. #25 Auburn ND 1.0 2 0 0 0 0 0 1 5 5 #36 TY UBER DATE OPPONENT DEC IP H R ER HR BB SO BF 2/18 Cal State Fullerton ND 2.0 1 0 0 0 0 1 5 14 7 7 7 7 7 7 7 7 7 7 7 7 7 7 7 7 7 7										41
#36 TY UBER DATE OPPONENT DEC IP H R ER HR BB SO BF 2/18 Cal State Fullerton ND 2.0 1 0 0 0 1 5 #36 TY UBER DATE OPPONENT DEC IP H R ER HR BB SO BF 2/12 *Santa Clara W 4.0 2 0 0 0 1 5 14 2/28 *at UTSA ND 3.0 5 4 2 0 0 4 17 3/12 Oregon ND 2.0 2 1 1 0 1 4 9 3/12 Oregon ND 0.1 0 0 0 0 0 1 4 17 3/12 Oregon ND 0.1 0 0 0 0 0 0 1 4 9 3/20 at #16 Arizona ND 0.1 1 3 3 0 2 0 4 4 4/2 *at #3 Oregon State ND 4.0 4 2 2 0 0 2 5 18 4/9 Arizona State ND 3.2 2 1 1 0 0 6 6 14 4/15 at #12 UCLA ND 4.2 4 2 2 0 2 5 18 4/4/3 *at San Diego State W 5.0 3 1 1 0 2 2 2 1 5/1 at Washington ND 0.0 1 3 2 1 1 0 3 5/3 UC Davis ND 2.2 0 0 0 0 3 5 11 5/8 *California W 6.0 4 2 2 0 1 6 25 5/15 *at Utah ND 1.0 1 4 4 0 4 0 8 5/21 *USC ND 1.0 3 3 3 1 1 1 7 5/25 *vs. Arizona State ND 3.1 4 0 0 0 1 1 1 4 6/5 *#13 Texas State W 5.0 3 3 3 2 4 2 21 6/12 *Connecticut ND 0.2 2 1 1 0 0 1 2 5 *-Game Started #28 ALEX WILLIAMS DATE OPPONENT DEC IP H R ER HR BB SO BF				-			-			3
#36 TY UBER DATE OPPONENT DEC IP H R ER HR BB SO BF 2/18 Cal State Fullerton ND 2.0 1 0 0 0 0 1 7 2/22 *Santa Clara W 4.0 2 0 0 0 1 5 14 2/28 *at UTSA ND 3.0 5 4 2 0 0 4 17 3/12 Oregon ND 2.0 2 1 1 0 1 4 9 3/20 at #16 Arizona ND 0.1 0 0 0 0 0 0 1 1 3/21 at #11 Arizona L 0.1 1 3 3 0 2 0 4 4/2 *at #3 Oregon State ND 4.0 4 2 2 0 0 2 5 18 4/9 Arizona State ND 3.2 2 1 1 0 0 6 14 4/15 at #12 UCLA ND 4.2 4 2 2 0 2 5 5 20 4/23 *at San Diego State W 5.0 3 1 1 0 2 2 2 1 5/1 at Washington ND 0.0 1 3 2 1 1 0 3 5/3 UC Davis ND 2.2 0 0 0 0 3 5 11 5/58 *California W 6.0 4 2 2 0 1 6 25 5/15 *at Utah ND 1.0 1 4 4 0 4 0 8 5/21 *USC ND 1.0 3 3 3 1 1 7 5/25 *vs. Arizona State ND 3.1 4 0 0 0 1 1 1 4 6/5 *#13 Texas State ND 3.1 4 0 0 0 1 1 1 1 6/5/25 *vs. Arizona State ND 3.1 4 0 0 0 1 1 1 1 6/5/25 *vs. Arizona State ND 3.1 4 0 0 0 1 1 1 1 6/5/25 *vs. Arizona State ND 3.1 4 0 0 0 1 1 1 1 6/5/25 *vs. Arizona State ND 3.1 4 0 0 0 1 1 1 1 6/5/25 *vs. Arizona State ND 3.1 4 0 0 0 0 1 1 1 1 6/5/25 *vs. Arizona State ND 3.1 4 0 0 0 0 1 1 1 1 6/5/25 *vs. Arizona State ND 3.1 4 0 0 0 0 1 1 1 1 6/5/25 *vs. Arizona State ND 3.1 4 0 0 0 0 1 1 1 1 6/5/25 *vs. Arizona State ND 3.1 4 0 0 0 0 1 1 1 1 6/5/25 *vs. Arizona State ND 3.1 4 0 0 0 0 1 1 1 1 6/5/25 *vs. Arizona State ND 3.1 4 0 0 0 0 1 1 1 1 6/5/25 *vs. Arizona State ND 3.1 4 0 0 0 0 1 1 1 1 6/5/25 *connecticut ND 0.2 2 1 1 1 0 1 2 5 *-Game Started #28 ALEX WILLIAMS DATE OPPONENT DEC IP H R ER HR BB SO BF										47
DATE OPPONENT DEC IP H R ER HR BB SO BF 2/18 Cal State Fullerton ND 2.0 1 0 0 0 0 1 7 2/28 *at UTSA ND 3.0 5 4 2 0 0 1 5 14 2/28 *at UTSA ND 3.0 5 4 2 0 0 4 1 4 9 3/20 at #16 Arizona ND 0.1 0 1 1 <	Jurn	rs. #25 Audurn	ND 1.0	2 () 0	U	U	1	5	11
2/18 Cal State Fullerton ND 2.0 1 0 0 0 0 1 7 2/22 *Santa Clara W 4.0 2 0 0 0 1 5 14 2/28 *at UTSA ND 3.0 5 4 2 0 0 4 17 3/12 Oregon ND 2.0 2 1 1 0 1 4 19 3/20 at #16 Arizona ND 0.1 0 0 0 0 0 0 0 1 4 4/2 *at #3 Oregon State ND 4.0 4 2 2 0 2 5 18 4/9 Arizona State ND 4.0 4 2 2 0 2 5 18 4/9 Arizona State ND 3.2 2 1 1 0 0 6 14 4/15 at #12 UCLA ND 4.2 2 2 0 2 5 18 4/23 *at San Diego State W 5.0 3 1 1 0 2 2 2 1 5/1		BER								
2/22 *Santa Clara W 4.0 2 0 0 0 1 5 14 2/28 *at UTSA ND 3.0 5 4 2 0 0 4 17 3/12 Oregon ND 2.0 2 1 1 0 1 4 9 3/20 at #16 Arizona ND 0.1 0 1 4 9 4 4 2 2 0 2 5 1 4 4 2 2 0 2										NF
2/28 *at UTSA ND 3.0 5 4 2 0 0 4 17 3/12 Oregon ND 2.0 2 1 1 0 1 4 9 3/20 at #16 Arizona ND 0.1 0 0 0 0 0 0 1 3/21 at #11 Arizona L 0.1 1 3 3 0 2 0 4 4/2 *at #3 Oregon State ND 4.0 4 2 2 0 2 5 18 4/9 Arizona State ND 3.2 2 1 1 0 0 6 14 4/15 at #12 UCLA ND 4.2 4 2 2 0 2 5 20 4/23 *at San Diego State W 5.0 3 1 1 0 2 2 2 1 5/1 at Washington ND 0.0 1 3 2 1 1 0 3 5 11 5/8 *California W 6.0 4 2 2 0 1 6 25 5/15 <td></td> <td></td> <td>ND 2.0</td> <td>1 (</td> <td></td> <td></td> <td></td> <td></td> <td></td> <td>27</td>			ND 2.0	1 (27
3/12 Oregon ND 2.0 2 1 1 0 1 4 9 3/20 at #16 Arizona ND 0.1 0 0 0 0 0 0 0 1 3/21 at #11 Arizona L 0.1 1 3 3 0 2 0 4 4/2 *at #3 Oregon State ND 4.0 4 2 2 0 0 2 5 18 4/9 Arizona State ND 3.2 2 1 1 0 0 6 14 4/15 at #12 UCLA ND 4.2 4 2 2 0 2 5 20 4/23 *at San Diego State W 5.0 3 1 1 0 2 2 2 1 5/1 at Washington ND 0.0 1 3 2 1 1 0 3 5/3 UC Davis ND 2.2 0 0 0 0 3 5 11 5/8 *California W 6.0 4 2 2 0 1 6 25 5/15 *at Utah ND 1.0 1 4 4 0 4 0 8 5/21 *USC ND 1.0 3 3 3 1 1 7 5/5/25 *vs. Arizona State ND 3.1 4 0 0 0 1 1 1 7 5/25 *vs. Arizona State ND 3.1 4 0 0 0 1 1 1 14 6/5 *#13 Texas State ND 3.1 4 0 0 0 1 1 1 14 6/5 *#13 Texas State ND 0.2 2 1 1 0 1 2 5 *-Game Started #28 ALEX WILLIAMS DATE OPPONENT DEC IP H R ER HR BB SO BF							1	5	14	66
3/20 at #16 Arizona ND 0.1 0 0 0 0 0 0 0 1 3/21 at #11 Arizona L 0.1 1 3 3 0 2 0 4 4/2 *at #3 Oregon State ND 4.0 4 2 2 0 2 5 18 4/9 Arizona State ND 3.2 2 1 1 0 0 6 14 4/15 at #12 UCLA ND 4.2 4 2 2 0 2 5 20 4/23 *at San Diego State W 5.0 3 1 1 0 2 2 5 20 4/23 *at San Diego State W 5.0 3 1 1 0 2 2 2 21 5/1 at Washington ND 0.0 1 3 2 1 1 0 3 5/3 UC Davis ND 2.2 0 0 0 0 0 3 5 11 5/8 *California W 6.0 4 2 2 0 1 6 25 5/15 *at Utah ND 1.0 1 4 4 0 0 4 0 8 5/21 *USC ND 1.0 3 3 3 1 1 7 5/25 *vs. Arizona State ND 3.1 4 0 0 0 1 1 1 7 5/25 *vs. Arizona State ND 3.1 4 0 0 0 1 1 1 14 6/5 *#13 Texas State W 5.0 3 3 3 2 4 2 21 6/12 *Connecticut ND 0.2 2 1 1 0 1 2 5 *-Game Started #28 ALEX WILLIAMS DATE OPPONENT DEC IP H R ER HR BB SO BF										
3/21 at #11 Arizona L 0.1 1 3 3 0 2 0 4 4/2 *at #3 Oregon State ND 4.0 4 2 2 0 0 2 5 18 4/9 Arizona State ND 3.2 2 1 1 0 0 6 14 4/15 at #12 UCLA ND 4.2 4 2 2 0 2 5 5 2 5/13 *at San Diego State W 5.0 3 1 1 0 2 2 2 1 5/1 at Washington ND 0.0 1 3 2 1 1 0 3 5/3 UC Davis ND 2.2 0 0 0 0 3 5 11 5/8 *California W 6.0 4 2 2 0 1 6 25 5/15 *at Utah ND 1.0 1 4 4 0 4 0 8 5/21 *USC ND 1.0 3 3 3 1 1 1 7 5/25 *vs. Arizona State ND 3.1 4 0 0 0 1 1 1 1 6/5 *#13 Texas State W 5.0 3 3 3 2 4 2 21 6/12 *Connecticut ND 0.2 2 1 1 0 1 2 5 *-Game Started #28 ALEX WILLIAMS DATE OPPONENT DEC IP H R ER HR BB SO BF			ND 3.0	5 4	1 2	0	0	4	17	61
4/2 *at #3 Oregon State ND 4.0 4 2 2 0 2 5 18 4/9 Arizona State ND 3.2 2 1 1 0 0 6 14 4/15 at #12 UCLA ND 4.2 4 2 2 0 2 5 20 4/23 *at San Diego State W 5.0 3 1 1 0 2 1 1 0 3 3 5 1 1 1 4 0 0 0 3 3 3 1 1		Oregon	ND 3.0 ND 2.0	5 4	1 2 1 1	0	0 1	4 4	17 9	61 41
4/9 Arizona State ND 3.2 2 1 1 0 0 6 14 4/15 at #12 UCLA ND 4.2 4 2 2 0 2 5 20 4/23 *at San Diego State W 5.0 3 1 1 0 2 2 2 2 2 2 2 2 2 2 2 2 2 2 2 1 1 0 3 3 5 1 1 3 2 4 0 4 2 2 0 0 0 3 3 1 1 1 4 0 4 0 4 0 4 0	ona	Oregon at #16 Arizona	ND 3.0 ND 2.0 ND 0.1	5 4 2 2 0 0	1 2 L 1 O 0	0 0 0	0 1 0	4 4 0	17 9 1	61 41 7
4/15 at #12 UCLA ND 4.2 4 2 2 0 2 5 20 4/23 *at San Diego State W 5.0 3 1 1 0 2 1 1 0 3 3 5 11 5 5 7 5 8 8 7 1 4 4 0 4 0 0 0 3 5 11 1 7 7 8 7 1 4 4 0 4 0 8 8 8 8 8 8 8 8 8 8 8 8 8 8 8 8 1 1 1 1 4 4 <td< td=""><td>ona</td><td>Oregon at #16 Arizona at #11 Arizona</td><td>ND 3.0 ND 2.0 ND 0.1 L 0.1</td><td>5 2 2 3 0 0 1 3</td><td>1 2 1 1 0 0 3 3</td><td>0 0 0</td><td>0 1 0 2</td><td>4 4 0 0</td><td>17 9 1 4</td><td>61 41 7 11</td></td<>	ona	Oregon at #16 Arizona at #11 Arizona	ND 3.0 ND 2.0 ND 0.1 L 0.1	5 2 2 3 0 0 1 3	1 2 1 1 0 0 3 3	0 0 0	0 1 0 2	4 4 0 0	17 9 1 4	61 41 7 11
4/23 *at San Diego State W 5.0 3 1 1 0 2 2 21 5/1 at Washington ND 0.0 1 3 2 1 1 0 3 3 5/3 1 1 0 3 5 11 0 3 5 11 1 0 0 0 3 5 11 1 0 0 0 0 3 5 11 1 6 2 2 0 1 6 2 2 0 1 6 2 5 5/15 *4 1 0 0 0 1 6 2 5 5/5/15 *4 1 0 0 0 1 1 0 0 2 2 5 1 1 7 7 7 7 7 7 7 1	ona ona gon State	Dregon at #16 Arizona at #11 Arizona rat #3 Oregon State	ND 3.0 ND 2.0 ND 0.1 L 0.1 ND 4.0	5 2 3 0 0 1 3 4 2	1 2 1 1 0 0 3 3 2 2	0 0 0 0	0 1 0 2 2	4 4 0 0 5	17 9 1 4 18	61 41 7 11 67
The image	ona ona gon State ate	Oregon at #16 Arizona at #11 Arizona fat #3 Oregon State Arizona State	ND 3.0 ND 2.0 ND 0.1 L 0.1 ND 4.0 ND 3.2	5 4 2 0 0 1 3 4 2 2 3 3	1 2 1 1 0 0 3 3 2 2 1 1	0 0 0 0 0	0 1 0 2 2 0	4 4 0 0 5 6	17 9 1 4 18 14	61 41 7 11 67 44
5/3 UC Davis ND 2.2 0 0 0 0 3 5 11 5/8 *California W 6.0 4 2 2 0 1 6 25 5/15 *at Utah ND 1.0 1 4 4 0 4 0 8 5/21 *USC ND 1.0 3 3 3 1 1 1 7 5/25 *vs. Arizona State ND 3.1 4 0 0 0 1 1 1 14 6/5 *#13 Texas State W 5.0 3 3 3 2 4 2 21 6/12 *Connecticut ND 0.2 2 1 1 0 1 2 5 *-Game Started #28 ALEX WILLIAMS DATE OPPONENT DEC IP H R ER HR BB SO BF	ona ona gon State ate .A	Oregon at #16 Arizona at #11 Arizona fat #3 Oregon State Arizona State at #12 UCLA	ND 3.0 ND 2.0 ND 0.1 L 0.1 ND 4.0 ND 3.2 ND 4.2	5 4 2 3 0 0 1 3 4 2 2 3	1 2 1 1 0 0 3 3 2 2 L 1 1 2 2	0 0 0 0 0 0	0 1 0 2 2 0 2	4 4 0 0 5 6 5	17 9 1 4 18 14 20	61 41 7 11 67 44 81
V California W California W California W California W California V	ona ona gon State ate .A ego State	Oregon at #16 Arizona at #11 Arizona fat #3 Oregon State Arizona State at #12 UCLA fat San Diego State	ND 3.0 ND 2.0 ND 0.1 L 0.1 ND 4.0 ND 3.2 ND 4.2 W 5.0	5 4 2 1 1 1 3 1 4 2 4 3 3 1 3 1 3 1 3 1 3 1 3 1 3 1 3 1 3 1	1 2 1 0 0 0 3 3 2 2 L 1 1 2 2 L 1	0 0 0 0 0 0	0 1 0 2 2 0 2 2	4 4 0 0 5 6 5 2	17 9 1 4 18 14 20 21	61 41 7 11 67 44 81 69
5/15 *at Utah	ona ona gon State ate .A ego State gton	Oregon at #16 Arizona at #11 Arizona fat #3 Oregon State Arizona State at #12 UCLA fat San Diego State at Washington	ND 3.0 ND 2.0 ND 0.1 L 0.1 ND 4.0 ND 3.2 ND 4.2 W 5.0 ND 0.0	5 2 3 0 0 1 3 4 2 2 4 3 1 3 1	1 2 1 1 0 0 0 3 3 2 2 1 1 1 2 2 1 1 3 2	0 0 0 0 0 0 0 0	0 1 0 2 2 0 2 2 1	4 4 0 0 5 6 5 2	17 9 1 4 18 14 20 21 3	61 41 7 11 67 44 81 69
S/21 *USC	ona ona gon State ate A ego State gton	Oregon at #16 Arizona at #11 Arizona at #11 Arizona at #3 Oregon State Arizona State at #12 UCLA at San Diego State at Washington UC Davis	ND 3.0 ND 2.0 ND 0.1 L 0.1 ND 4.0 ND 3.2 ND 4.2 W 5.0 ND 0.0 ND 2.2	5 2 3 0 0 1 3 4 2 4 3 1 3 0 0 0 0	1 2 1 1 0 0 0 3 3 2 2 1 1 1 2 2 1 1 1 3 2 0 0	0 0 0 0 0 0 0 0 0	0 1 0 2 2 0 2 2 1 3	4 4 0 0 5 6 5 2 0 5	17 9 1 4 18 14 20 21 3 11	61 41 7 11 67 44 81 69 10
5/25 *vs. Arizona State ND 3.1 4 0 0 0 1 1 1 14 6/5 *#13 Texas State W 5.0 3 3 3 2 4 2 21 6/12 *Connecticut ND 0.2 2 1 1 0 1 2 5 *-Game Started #28 ALEX WILLIAMS DATE OPPONENT DEC IP H R ER HR BB SO BF	ona ona gon State ate A ego State gton	Oregon at #16 Arizona at #11 Arizona tat #11 Arizona fat #3 Oregon State Arizona State at #12 UCLA fat San Diego State at Washington UC Davis fCalifornia	ND 3.0 ND 2.0 ND 0.1 L 0.1 ND 4.0 ND 3.2 ND 4.2 W 5.0 ND 0.0 ND 2.2 W 6.0	5 4 2 3 4 4 2 4 3 1 3 0 4 2 4 4 2 4 4 4 4 4 4 4 4 4 4 4 4 4 4	1 2 1 1 0 0 0 3 3 2 2 1 1 1 2 2 1 1 1 3 2 0 0 2 2	0 0 0 0 0 0 0 0 0	0 1 0 2 2 0 2 2 1 3 1	4 4 0 0 5 6 5 2 0 5 6	17 9 1 4 18 14 20 21 3 11 25	61 41 7 11 67 44 81 69 10 52 84
6/5 *#13 Texas State W 5.0 3 3 3 2 4 2 21 6/12 *Connecticut ND 0.2 2 1 1 0 1 2 5 *-Game Started #28 ALEX WILLIAMS DATE OPPONENT DEC IP H R ER HR BB SO BF	ona ona gon State ate A ego State gton	Oregon at #16 Arizona at #11 Arizona at #11 Arizona fat #3 Oregon State Arizona State at #12 UCLA fat San Diego State at Washington JC Davis fat Utah	ND 3.0 ND 2.0 ND 0.1 L 0.1 ND 4.0 ND 3.2 ND 4.2 W 5.0 ND 0.0 ND 2.2 W 6.0 ND 1.0	5 4 2 3 0 0 1 3 4 2 2 3 4 3 1 3 0 0 4 3 1 4	14 2 1 1 0 0 0 3 3 2 2 1 1 1 2 2 1 1 1 3 2 0 0 0 2 2 1 4 4	0 0 0 0 0 0 0 0 0 0	0 1 0 2 2 0 2 2 1 3 1	4 4 0 0 5 6 5 2 0 5 6 0	17 9 1 4 18 14 20 21 3 11 25 8	61 41 7 11 67 44 81 69 10 52 84 32
6/12 *Connecticut ND 0.2 2 1 1 0 1 2 5 *-Game Started #28 ALEX WILLIAMS DATE OPPONENT DEC IP H R ER HR BB SO BF	ona ona gon State ate A ego State gton	Oregon at #16 Arizona at #11 Arizona fat #3 Oregon State Arizona State at #12 UCLA fat San Diego State at Washington JC Davis 'California at Utah	ND 3.0 ND 2.0 ND 0.1 L 0.1 ND 4.0 ND 3.2 ND 4.2 W 5.0 ND 0.0 ND 2.2 W 6.0 ND 1.0 ND 1.0	5 4 2 3 4 4 2 4 3 3 1 3 3 3 3 3 3 3 3 3 3 3 3 3 3 3 3	4 2 1 1 0 0 0 8 3 2 2 1 1 1 2 2 2 1 1 1 3 2 2 0 0 0 2 2 2 4 4 4 3 3	0 0 0 0 0 0 0 0 0 0 0	0 1 0 2 2 0 2 2 1 3 1 4	4 4 0 0 5 6 5 2 0 5 6 0 1	17 9 1 4 18 14 20 21 3 11 25 8 7	61 41 7 11 67 44 81 69 10 52 84 32
*-Game Started #28 ALEX WILLIAMS DATE OPPONENT DEC IP H R ER HR BB SO BF	ona ona gon State ate A ego State gton	Oregon at #16 Arizona at #11 Arizona fat #3 Oregon State Arizona State at #12 UCLA fat San Diego State at Washington JC Davis fCalifornia fat Utah USC fvs. Arizona State	ND 3.0 ND 2.0 ND 0.1 L 0.1 ND 4.0 ND 3.2 ND 4.2 W 5.0 ND 0.0 ND 2.2 W 6.0 ND 1.0 ND 1.0 ND 3.1	5	4 2 1 1 0 0 0 8 3 2 2 2 1 1 1 2 2 2 1 1 1 2 2 2 1 1 1 2 2 2 1 1 1 2 2 3 3 3 3	0 0 0 0 0 0 0 0 0 0 0 0	0 1 0 2 2 0 2 2 1 3 1 4 1	4 4 0 0 5 6 5 2 0 5 6 0 1 1	17 9 1 4 18 14 20 21 3 11 25 8 7	61 41 7 11 67 44 81 69 10 52 84 32 21 38
#28 ALEX WILLIAMS DATE OPPONENT DEC IP H R ER HR BB SO BF	ona ona ona gon State ate A ego State gton a as State s State	Oregon at #16 Arizona at #11 Arizona fat #3 Oregon State Arizona State at #12 UCLA fat San Diego State at Washington JC Davis California fat Utah USC vs. Arizona State f#13 Texas State	ND 3.0 ND 2.0 ND 0.1 L 0.1 ND 4.0 ND 3.2 ND 4.2 W 5.0 ND 0.0 ND 2.2 W 6.0 ND 1.0 ND 1.0 ND 3.1 W 5.0	5 4 2 0 0 1 3 4 2 4 3 1 0 0 4 4 3 4 0 3 3	4 2 1 1 0 0 0 8 3 2 2 1 1 1 2 2 1 1 1 2 2 1 1 1 2 2 1 1 1 2 2 1 1 1 2 3 3 3 3	0 0 0 0 0 0 0 0 0 0 0 0 0 0 0	0 1 0 2 2 0 2 2 1 3 1 4 1 1	4 4 0 0 5 6 5 2 0 5 6 0 1 1 2	17 9 1 4 18 14 20 21 3 11 25 8 7 14 21	61 41 7 11 67 44 81 69 10 52 84 32 21 38 81
DATE OPPONENT DEC IP H R ER HR BB SO BF	ona ona ona gon State ate A ego State gton a as State s State	Oregon at #16 Arizona at #11 Arizona fat #3 Oregon State Arizona State at #12 UCLA fat San Diego State at Washington JC Davis California fat Utah TUSC TVS. Arizona State full Texas State	ND 3.0 ND 2.0 ND 0.1 L 0.1 ND 4.0 ND 3.2 ND 4.2 W 5.0 ND 0.0 ND 2.2 W 6.0 ND 1.0 ND 1.0 ND 3.1 W 5.0	5 4 2 0 0 1 3 4 2 4 3 1 0 0 4 4 3 4 0 3 3	4 2 1 1 0 0 0 8 3 2 2 1 1 1 2 2 1 1 1 2 2 1 1 1 2 2 1 1 1 2 2 1 1 1 2 3 3 3 3	0 0 0 0 0 0 0 0 0 0 0 0 0 0 0	0 1 0 2 2 0 2 2 1 3 1 4 1 1	4 4 0 0 5 6 5 2 0 5 6 0 1 1 2	17 9 1 4 18 14 20 21 3 11 25 8 7 14 21	61 41 7
	ona ona ona gon State ate A ego State gton a as State s State	Oregon at #16 Arizona at #11 Arizona fat #3 Oregon State Arizona State at #12 UCLA fat San Diego State at Washington JC Davis California fat Utah TUSC TVS. Arizona State full Texas State	ND 3.0 ND 2.0 ND 0.1 L 0.1 ND 4.0 ND 3.2 ND 4.2 W 5.0 ND 0.0 ND 2.2 W 6.0 ND 1.0 ND 1.0 ND 3.1 W 5.0	5 4 2 0 0 1 3 4 2 4 3 1 0 0 4 4 3 4 0 3 3	4 2 1 1 0 0 0 8 3 2 2 1 1 1 2 2 1 1 1 2 2 1 1 1 2 2 1 1 1 2 2 1 1 1 2 3 3 3 3	0 0 0 0 0 0 0 0 0 0 0 0 0 0 0	0 1 0 2 2 0 2 2 1 3 1 4 1 1	4 4 0 0 5 6 5 2 0 5 6 0 1 1 2	17 9 1 4 18 14 20 21 3 11 25 8 7 14 21	61 41 7 11 67 44 81 69 10 52 84 32 21 38 81
2/18 *Cal State Fullerton W 3.0 2 0 0 0 1 11	ona ona ona gon State ate A ego State gton a as State s State cut	Oregon at #16 Arizona at #11 Arizona fat #3 Oregon State Arizona State at #12 UCLA fat San Diego State at Washington JC Davis 'California fat Utah fuSC fvs. Arizona State #13 Texas State Connecticut red (WILLIAMS	ND 3.0 ND 2.0 ND 0.1 L 0.1 ND 4.0 ND 3.2 ND 4.2 W 5.0 ND 0.0 ND 2.2 W 6.0 ND 1.0 ND 1.0 ND 3.1 W 5.0 ND 0.2	5	4 2 1 1 0 0 0 8 3 3 2 2 2 2 1 1 1 2 2 2 1 1 1 3 2 0 0 2 2 4 4 4 4 8 3 3 0 0 0 8 3 1 1	0 0 0 0 0 0 0 0 0 0 0 0 0 0 0 0 0 0 0	0 1 0 2 2 2 0 2 2 2 1 3 1 4 1 1 4 1	4 4 0 0 5 6 5 2 0 5 6 0 1 1 2 2	17 9 1 4 18 14 20 21 3 11 25 8 7 14 21 5	61 41 7 11 67 44 81 69 10 52 84 32 21 38 81 22
	ona ona ona gon State ate A ego State gton a as State s State cut	Oregon at #16 Arizona at #11 Arizona fat #3 Oregon State Arizona State at #12 UCLA fat San Diego State at Washington JC Davis fCalifornia fat Utah fusC fvs. Arizona State #13 Texas State Connecticut rted CULLIAMS DPPONENT	ND 3.0 ND 2.0 ND 0.1 L 0.1 ND 4.0 ND 3.2 ND 4.2 W 5.0 ND 0.0 ND 2.2 W 6.0 ND 1.0 ND 1.0 ND 3.1 W 5.0 ND 0.2	5 4 2 3 4 4 4 4 4 4 4 4 4 4 4 4 4 4 4 4 4	4 2 1 1 0 0 0 3 3 3 2 2 1 1 1 2 2 2 1 1 1 3 2 0 0 0 2 2 4 4 3 3 3 0 0 3 3 1 1	0 0 0 0 0 0 0 0 0 0 0 0 0 0 0 0 0 0 0	0 1 0 2 2 2 0 2 2 2 1 3 1 4 1 1 1	4 4 0 0 5 6 5 2 0 5 6 0 5 6 0 1 1 1 2 2	17 9 1 4 18 14 20 21 3 11 25 8 7 14 21 5	61 41 7 11 67 44 81 69 10 52 84 32 21 38 81 22
-,	ona ona ona gon State ate A ego State gton a a State s State cut IS Fullerton	Oregon at #16 Arizona at #11 Arizona fat #3 Oregon State Arizona State at #12 UCLA fat San Diego State at Washington JC Davis California fat Utah fUSC fvs. Arizona State (Connecticut rted CUILLIAMS DPPONENT fCal State Fullertor	ND 3.0 ND 2.0 ND 0.1 L 0.1 ND 4.0 ND 3.2 ND 4.2 W 5.0 ND 0.0 ND 2.2 W 6.0 ND 1.0 ND 3.1 W 5.0 ND 0.2	5 4 2 3 4 4 2 4 4 3 3 4 4 4 3 3 2 2 3 4 4 2 4 4 3 3 2 2 3 4 4 4 5 4 5 4 5 6 6 6 6 6 6 6 6 6 6 6 6	4 2 1 1 0 0 0 3 3 3 2 1 1 1 2 2 2 1 1 1 3 2 2 0 0 0 2 2 1 4 4 4 3 3 3 0 0 3 3 1 1 1 R ER ER 0 0 0	0 0 0 0 0 0 0 0 0 0 0 0 0 0 0 0 0 0 0	0 1 0 2 2 2 0 2 2 2 1 3 1 4 1 1 1 1	4 4 0 0 5 6 5 2 0 5 6 0 1 1 2 2	17 9 1 4 18 14 20 21 3 11 25 8 7 14 21 5	61 41 7 111 67 44 81 69 10 52 84 32 21 38 81 22
3/4 *CSUN L 4.0 7 5 4 1 1 4 20	ona ona ona gon State ate A ego State gton a a State s State cut IS Fullerton	Oregon at #16 Arizona at #11 Arizona fat #3 Oregon State Arizona State at #12 UCLA fat San Diego State at Washington JC Davis California fat Utah fUSC fVs. Arizona State fConnecticut rred CWILLIAMS DPPONENT fCal State Fullertor fvs. Louisiana	ND 3.0 ND 2.0 ND 0.1 L 0.1 ND 4.0 ND 3.2 ND 4.2 W 5.0 ND 0.0 ND 2.2 W 6.0 ND 1.0 ND 1.0 ND 3.1 W 5.0 ND 0.2 DEC IP W 3.0 W 5.0	5 4 2 3 1 4 2 4 3 1 1 3 3 4 4 3 3 2 2 1 1 H I I I I I I I I I I I I I I I I I	4 2 1 1 0 0 3 3 2 2 2 1 1 1 2 2 2 1 1 2 2 2 1 1 3 3 0 0 2 2 2 1 4 3 3 3 1 1 1 1 R ER O L 1 1	0 0 0 0 0 0 0 0 0 0 0 0 0 0 0 0 0 0 0	0 1 0 2 2 2 0 2 2 1 3 1 4 1 1 4 1	4 4 0 0 5 6 5 2 0 5 6 0 1 1 2 2	17 9 1 4 18 14 20 21 3 11 25 8 7 14 21 5	61 41 7 111 67 44 81 69 10 52 84 32 21 38 81 22
3/11 *Oregon ND 6.0 7 2 2 0 0 10 25	ona ona ona gon State ate A ego State gton a sa State s State cut IT Fullerton ana	Oregon at #16 Arizona at #11 Arizona fat #3 Oregon State Arizona State at #12 UCLA fat San Diego State at Washington JC Davis California fat Utah fUSC fVs. Arizona State fConnecticut rred CWILLIAMS DPPONENT fCal State Fullertor fvs. Louisiana	ND 3.0 ND 2.0 ND 0.1 L 0.1 ND 4.0 ND 3.2 ND 4.2 W 5.0 ND 0.0 ND 2.2 W 6.0 ND 1.0 ND 1.0 ND 3.1 W 5.0 ND 0.2 DEC IP W 3.0 W 5.0 L 4.0	5 4 2 3 1 4 2 4 3 3 1 3 3 4 4 3 3 2 2 3 3 7 5 5 7	4 2 1 1 0 0 3 3 3 3 1 1 1	0 0 0 0 0 0 0 0 0 0 0 0 0 0 0 0 0 0 0	0 1 0 2 2 2 0 2 2 2 1 3 3 1 4 1 1 4 1 1	4 4 0 0 5 6 5 2 0 5 6 0 1 1 1 2 2	17 9 1 4 18 14 20 21 3 11 25 8 7 14 21 5	61 41 7 111 67 44 81 69 10 52 84 32 21 38 81 22
3/19 *at #16 Arizona ND 7.0 3 1 0 0 2 10 26	ona ona ona gon State ate A ego State gton a as State s State cut Fullerton ana	Oregon at #16 Arizona at #11 Arizona at #11 Arizona at #3 Oregon State Arizona State at #12 UCLA at San Diego State at Washington JC Davis California at Utah CUSC at Arizona State at Utah at	ND 3.0 ND 2.0 ND 0.1 L 0.1 ND 4.0 ND 3.2 ND 4.2 W 5.0 ND 0.0 ND 2.2 W 6.0 ND 1.0 ND 1.0 ND 3.1 W 5.0 ND 0.2 DEC IP W 3.0 W 3.0 W 5.0 L 4.0 ND 6.0	5 4 2 3 1 4 2 4 3 3 3 3 4 4 3 3 3 2 3 3 7 7 7 2 2 3	4 2 1 1 0 0 0 3 3 3 2 2 2 2 1 1 1 2 2 2 1 1 1 3 3 2 0 0 2 2 1 4 4 4 3 3 3 0 0 3 3 1 1 1 1 1 1 1 1 1 1 1 1 1	0 0 0 0 0 0 0 0 0 0 0 0 0 0 0 0 0 0 0	0 1 0 2 2 2 0 2 2 2 1 3 1 4 1 1 1 1 1 1 0 0 0 0 0 0 0 0 0 0 0 0	4 4 0 0 5 6 5 2 0 5 6 0 1 1 1 2 2 2	17 9 1 4 18 14 20 21 3 11 25 8 7 14 21 5	611 411 67 444 811 69 10 522 211 38 81 22 81 22
3/25 *Washington State ND 1.2 3 6 6 0 2 3 11	ona ona ona gon State ate A ego State gton as State s State cut IF ullerton ana zona	Oregon at #16 Arizona at #11 Arizona fat #3 Oregon State Arizona State at #12 UCLA fat San Diego State at Washington JC Davis fCalifornia fat Utah fUSC fvs. Arizona State #13 Texas State fConnecticut red (WILLIAMS DPPONENT Cal State Fullertor fvs. Louisiana fCSUN foregon fat #16 Arizona	ND 3.0 ND 2.0 ND 0.1 L 0.1 ND 4.0 ND 3.2 ND 4.2 W 5.0 ND 0.0 ND 2.2 W 6.0 ND 1.0 ND 1.0 ND 3.1 W 5.0 ND 0.2 DEC IP W 3.0 W 5.0 L 4.0 ND 6.0 ND 7.0	5 4 2 3 1 4 2 4 3 3 1 3 3 4 4 3 3 2 3 3 7 7 3 3 3 3 3 3 3 3 3 3 3 3 3	4 2 1 1 0 0 0 3 3 3 2 2 1 1 1 2 2 2 1 1 1 3 3 3 0 0 0 3 3 1 1 1 1 1 1 1 1 1	0 0 0 0 0 0 0 0 0 0 0 0 0 0 0 0 0 0 0	0 1 0 2 2 0 2 2 2 1 3 1 4 1 1 4 1 1	4 4 0 0 5 6 5 2 0 5 6 6 0 1 1 1 2 2 2	17 9 1 4 18 14 20 21 3 11 25 8 7 14 21 5 5 BF 11 18 20 25 26	61 41 7 111 67 44 81 69 10 52 84 32 21 38 81 22

#28 AL	EX WILLIAMS										
DATE	OPPONENT	DEC	IP	Н	R	ER	HR	BB	SO	BF	NP
2/18	*Cal State Fullerton	W	3.0	2	0	0	0	0	1	11	39
2/25	*vs. Louisiana	W	5.0	3	1	1	0	0	6	18	63
3/4	*CSUN	L	4.0	7	5	4	1	1	4	20	79
3/11	*Oregon	ND	6.0	7	2	2	0	0	10	25	100
3/19	*at #16 Arizona	ND	7.0	3	1	0	0	2	10	26	117
3/25	*Washington State	ND	1.2	3	6	6	0	2	3	11	55
4/1	*at #3 Oregon State	ND	6.1	6	0	0	0	2	3	26	108
4/8	*Arizona State	W	9.0	3	0	0	0	1	6	30	101
4/14	*at #12 UCLA	W	5.0	2	1	0	0	4	8	22	101
4/22	*vs. Grand Canyon	W	8.0	7	1	1	0	2	5	32	108
4/29	*at Washington	ND	6.0	5	1	1	0	3	7	27	108
5/6	*California	W	8.1	4	2	0	0	0	7	29	123
5/13	*at Utah	W	8.0	3	0	0	0	1	6	27	88
5/19	*USC	W	9.0	4	1	1	0	1	4	31	98
5/26	*Arizona	ND	4.2	8	4	4	1	2	4	24	98
6/4	*#13 Texas State	L	4.2	5	5	5	3	2	5	23	116
6/11	*Connecticut	L	1.1	7	7	6	1	0	1	12	44
6/18	*vs. #23 Arkansas	L	4.1	8	5	5	1	2	6	24	85
* - Game	Started										



DAVID ESQUER

CLARKE AND ELIZABETH NELSON DIRECTOR OF BASEBALL FIFTH SEASON AT STANFORD / 23RD OVERALL

Alma Mater: Stanford '87 Stanford Overall Record: 182-72 Stanford Pac-12 Record: 82-34 Career Record: 707-539-2 Career Pac-12 Record: 300-292

David Esquer '87 was named Stanford's Clarke and Elizabeth Nelson Director of Baseball on June 16, 2017, becoming the 21st head coach in program history.

Esquer succeeded Mark Marquess, who retired after 41 years at the helm of the program. Esquer played under Marquess on Stanford's 1987 national championship team, and served as an assistant on The Farm from 1991-96. Prior to taking over the reins at Stanford, Esquer spent the previous 18 seasons as the head coach at Cal, where he was the 2011 National Coach of the Year and led the Bears to five NCAA Regionals and the 2011 College World Series.

The 2022 season was Esquer's fifth in charge of the program and he has guided the Cardinal to back-to-back appearances in the College World Series. In five seasons at the helm of the program, Esquer has amassed a 182-72 (.717) overall record - the highest winning percentage of any coach in Stanford baseball history. Esquer owns a career record of 707-539-2 through 23 seasons as a collegiate head coach. Included in the overall ledger is a 300-292 record in Pac-12 play, including a 82-34 mark while at Stanford.

Stanford finished the historic 2021 season ranked No. 5 nationally according to Collegiate Baseball and in the NCBWA poll, No. 7 according to Baseball America and the USA Today Coaches poll, and No. 8 according to D1Baseball after going 39-17 and 17-10 in Pac-12 play to claim third place in the conference standings. Esquer's Cardinal dropped back-to-back games just once in 2021 and finished the year 12-1 in weekend series. Stanford won the Stanford Regional and swept a Super Regional at Texas Tech to earn the berth in Omaha. Brendan Beck was a unanimous All-American and was named 2021 Pac-12 Pitcher of the Year, while Brock Jones and Zach Grech also earned All-America honors. Eight Cardinal players claimed All-Conference recognition, while Grech also earned Pac-12 Scholar Athlete of the Year. The Cardinal's 85 home runs, including an NCAA-high 22 in the postseason, were the eighth-most in Stanford history, while the .979 fielding percentage was the third-best in program history. Three Cardinal were drafted following the 2021 season, headlined by Beck being selected 55th overall in the second round by the New York Yankees.

Stanford posted a 45-14 record in 2019 before registering a 5-11 mark in a 2020 season cut short by the COVID-19 global pandemic. The Cardinal's .763 win percentage in 2019 tied for the fifth-best in program history, while its 14 losses matched the third-fewest. Stanford finished 22-7 in Pac-12 play, claiming second place before earning its 11th Super Regional berth overall, and the first since 2014. Nine Cardinal were drafted following the 2019 season, and Maverick Handley was named Co-Defensive Player of the Year.

In 2018, his first season in charge of the program, Esquer guided Stanford to its first Pac-12 Conference title since 2004, matching a program record for fewest losses with 12 (minimum 50 games played) while picking up Pac-12 Coach of the Year honors. Stanford's 46 wins equaled the 10th-most in program history, while the Cardinal's .793 winning percentage ranked second. Nine Cardinal were named All-Pac-12, and Stanford hosted an NCAA Regional for the 17th time.

Through 18 seasons at Cal, Esquer compiled a 525-467-2 (.529) overall record, was named the 2001 Pac-10 Coach of the Year, and mentored five MLB first-round selections. Conor Jackson was the first of the five first-round picks, selected by the Arizona Diamondbacks in 2003 before Brandon Morrow was selected fifth overall by the Seattle Mariners in 2006. David Cooper (Toronto Blue Jays, 2008) and Brett Jackson (Chicago Cubs, 2009) followed before right-hander Daulton Jefferies was drafted in 2016 by the Oakland A's.

During his time at the helm of the Cardinal program, Esquer has seen two more players selected in the first round of an MLB draft, running the total to seven in his career. Nico Hoerner was drafted 24th overall by the Chicago Cubs in 2018, while Kris Bubic was selected 40th overall by the Kansas City Royals in that same draft.

Through 22 seasons as a collegiate head coach in the Pac-12, Esquer has seen 11 of his players garner All-America honors, 11 named All-Region, two claim Conference Player of the Year, and one earn Conference Pitcher, Freshman and Defensive Player of the Year.

A shortstop at Stanford from 1984-87, Esquer was a starter on the Cardinal's 1987 College World Series championship team. He earned all-tournament honors after hitting .350 with six RBIs in Omaha. He also earned All-Pac-10 Southern Division honors as a senior, batting .318 with 41 RBIs and 16 stolen bases. Esquer went on to play professional baseball for four seasons with the Baltimore Orioles, California Angels and Milwaukee Brewers.

Following his playing career, Esquer spent six seasons as an assistant under Coach Marquess. His time as an assistant with the Cardinal included five NCAA Regional appearances and a fifth-place finish at the 1995 College World Series.

In three seasons as the top assistant at Pepperdine from 1997-99, Esquer was the program's chief recruiting coordinator as well as hitting instructor, infield coach and handler of the third base coaching duties.

Esquer was a three-sport star and class valedictorian at Palma High School in Salinas, Calif. He was tabbed the "Athlete of the Year" at Palma High School after being named team captain and MVP in baseball, football and basketball.

Esquer earned a bachelor's degree in economics and a master's degree in sociology from Stanford in 1987. He and his wife, Lynn, have a daughter, Gabrielle, and son, Xavier.

SIN	GLE-SEASON HOME RUNS	;		TEAM	SINGLE-SEASO	N HOME RUNS
#	PLAYER	YEAR	HR	#	YEAR	HR
l.	Rick Lundblade	1985	25	1.	2022	118
2.	David McCarty	1991	24	2.	1997	102
	Eric Hardgrave	1983	24	3.	2004	96
1.	Carter Graham	2022	22	4.	1990	93
	Sean Ratliff	2008	22	5.	2000	90
	Edmund Muth	2000	22	6.	1998	89
	Ed Sprague	1988	22	7.	2002	88
3.	Brock Jones	2022	21		2019	88
•	Tim Griffin	1990	21	9.	2021	85
10.	Jon Schaeffer	1997	20	10.	1981	82
	Jon Jendener	1001	20	20.	1501	02
SIN	GLE-SEASON RUNS SCOR	FD		TFAM	SINGLE-SEASO	N SHUTOUTS
#	PLAYER	YEAR	R	#	YEAR	SHO
l.	Sam Fuld	2003	83	1.	1968	14
	Jeffrey Hammonds	1990	83	2.	1973	11
3.	Joe Kilburg	1997	80	3.	1971	10
	Rick Lundblade	1985	80	٥.	1970	10
5.	Brock Jones	2022	78	5.	2022	9
ĵ. ô.	Ruben Amaro, Jr.	1987	77	٥.	1996	9
o. 7.	Cord Phelps	2008	76	7.	2001	8
7. 3.	Mark Davis	1985	75	1.	1977	8
o. 9.	Eric Bruntlett	2000	73		1965	8
٠.	Toi Cook	1987	73	10.	1966	o 7
	TOT COOK	1201	13	10.	1200	1
LIM	GLE-SEASON RBIS			TEAM	SINGLE-SEASO	N STDIKEOUTS
		VEAD	DD!			
 	PLAYER Duan Carles	YEAR	RBI	#	YEAR 1999	SO COE
1.	Ryan Garko	2003	92	1.		605
,	Rick Lundblade	1985	92	2.	2022	595
3.	Edmund Muth	2000	81	3.	2000	580
	Ed Sprague	1988	81	4.	1997	549
	Eric Hardgrave	1983	81	5.	2001	530
5.	Carter Graham	2022	79	6.	1990	529
7.	Josh Hochgesang	1997	77	7.	1998	517
	Steve Carver	1995	77	8.	1987	511
€.	Joe Borchard	2000	76	9.	2019	507
	Jon Schaeffer	1997	76	10.	2021	481
	GLE-SEASON WALKS					N FIELDING PERCENTAGE
ŧ	PLAYER	YEAR	BB	#	YEAR	FLD%
l.	Pepe Hinojosa	1978	76	1.	2016	.9827
2.	Pete Stanicek	1983	68	2.	2017	.9793
3.	Paul Carey	1990	67	3.	2021	.9789
4.	Mark Skeels	1992	65	4.	2018	.9782
5.	Pepe Hinojosa	1976	61	5.	2005	.9773
ŝ.	Pete Stanicek	1985	57	6.	2001	.9772
7.	Rick Lundblade	1985	56	7.	2009	.9771
3.	Brock Jones	2022	55	8.	2019	.9768
•	Ruben Amaro, Jr.	1987	55	9.	2022	.9761
	Mike Aldrete	1982	55	10.	2014	.9759
		1002	33	20.	2027	.5.55
SIN	GLE-SEASON SACRIFICE E	UNTS				
) 	PLAYER	YEAR	SAC			
" 1.	Brett Michael Doran	2014	23			
2.	Adam Crampton	2014 2022	23 13			
٠.	Zach Jones	2022 2008	13 13			
	Mike Toothman					
5.		1981	13			
٥. ŝ.	Jim Rapoport Maverick Handlev	2006 2017	12			
١.			11			
	Nico Hoerner	2016	11			
	Beau Branton	2015	11			
	Tobin Swope	2003	11			
10.	Jack Klein	2016	10			
	Cale Carter	1994	10			
	Randy Wong	1977	10			
	GLE-SEASON APPEARANC					
#	PLAYER	YEAR	APP			
1.	Tony Cogan	1997	36			
2.	Tony Cogan	1999	33			
	Scott Weiss	1991	33			
	Steve Chtiren	1987	33			
5.	Zach Grech	2019	32			
ŝ.	Zach Grech	2021	31			
	Drew Storen	2008	31			
	David Stringer	2007	31			
	Steve Chitren	1988	31			
10	Ryan Bruno	2022	30			
٠.	Tommy O'Rourke	2022	30			
	ronning o Rourke	2022	30			
SIM-	GLE-SEASON SAVES					
	PLAYER	YEAR	sv			
‡ L.	Colton Hock	2017	16			
١.						
	Jack Little	2018	16			
	Jeff Bruksch	2000	13			
3.						
3.	Steve Chitren	1987	13			

Zach Grech

Jack Little Steve Chitren

Quinn Mathews

Matt Manship

Aaron Dorlarque

Tom Reimers

2021

2019 1988

2022

1994

12 10

Multiple Hit Games	2	3	4	5+	Total	Multiple RBI Games	2	3	4	5+	Total
33 Barrera, Brett	19	10	-	-	29	31 Graham, Carter	12	5	3	2	22
31 Graham, Carter	16	6	2	-	24	6 Montgomery, Braden	9	5	1	1	16
7 Jones, Brock	15	8	-	-	23	25 Huff, Kody	12	2	1	1	16
2 Bowser, Drew	13	7	-	-	20	7 Jones, Brock	9	4	1	2	16
25 Huff, Kody	13	6	1	-	20	2 Bowser, Drew	3	5	2	2	12
10 Crampton, Adam	14	5	-	-	19	33 Barrera, Brett	6	1	3	2	12
6 Montgomery, Braden	13	5	-	-	18	10 Crampton, Adam	9	2	-	-	11
12 Troy, Tommy	11	5	2	-	18	12 Troy, Tommy	2	1	-	1	4
22 Park, Eddie	6	7	1	-	14	42 Lomuscio, Joe	3	-	-	-	3
16 Martinez, Vincent	3	1	-	-	4	22 Park, Eddie	1	1	-	-	2
42 Lomuscio, Joe	3	-	-	-	3	16 Martinez, Vincent	1	-	-	1	2
21 Saum, Charlie	1	-	-	-	1	1 Cobb, Owen	1	-	-	-	1
TEAM	127	60	6	0	193	24 Haskins, Trevor	-	1	-	-	1
						TEAM	68	27	11	12	118

Hitting Streaks	Longest	Current	Reached Base Streaks	Longest	Current
2 Bowser, Drew	17	-	33 Barrera, Brett	42	6
31 Graham, Carter	15	4	7 Jones, Brock	41	41
12 Troy, Tommy	13	1	6 Montgomery, Braden	26	26
22 Park, Eddie	13	13	25 Huff, Kody	24	-
7 Jones, Brock	11	8	2 Bowser, Drew	19	-
33 Barrera, Brett	11	6	22 Park, Eddie	17	13
6 Montgomery, Braden	11	-	31 Graham, Carter	15	5
25 Huff, Kody	7	-	12 Troy, Tommy	14	1
10 Crampton, Adam	5	5	10 Crampton, Adam	7	5
16 Martinez, Vincent	4	-	5 Kretzschmar, Austin	6	-
24 Haskins, Trevor	3	-	16 Martinez, Vincent	5	-
5 Kretzschmar, Austin	3	-	42 Lomuscio, Joe	3	-
42 Lomuscio, Joe	3	-	24 Haskins, Trevor	3	-
1 Cobb, Owen	2	-	1 Cobb, Owen	2	1
21 Saum, Charlie	1	-	15 Burton, Grant	2	2
15 Burton, Grant	1	1	11 Rios, Alberto	1	-
			21 Saum, Charlie	1	-

STARTERS SUMMARY

	- 1					Po	sition						1			Batti	ing Or	der			
Player	GS	р	c	1b	2b	3b	SS	lf	cf	rf	of	dh	1st	2nd	3rd	4th	5th	6th	7th	8th	9th
10 Crampton, Adam	65						65			-										2	63
7 Jones, Brock	65								65				49	1	13			2			
31 Graham, Carter	64			59						3		2		43	4	8	3	6			
25 Huff, Kody	64		64													11	47	6			
33 Barrera, Brett	62			6	40	2						14			48	5		1		8	
2 Bowser, Drew	62					62								5			11	26	15	5	
6 Montgomery, Brade	61	3								53		8	2			41		4	14		
22 Park, Eddie	61							60				1	14	1				3	14	29	
12 Troy, Tommy	46				19			1		4		22		9				4	19	14	
16 Martinez, Vincent	19									1		18					3	13	2	1	
28 Williams, Alex	18	18																			
49 Dowd, Drew	15	15																			
36 Uber, Ty	10	10																			
26 Mathews, Quinn	9	9																			
23 Dixon, Joey	7	7																			
42 Lomuscio, Joe	5							4		1				4			1				
5 Kretzschmar, Austin	5				4	1								2						2	1
1 Cobb, Owen	4				1					3									1	2	1
37 O'Rourke, Tommy	2	2																			
18 Jensen, Cody	1	1																			
24 Haskins, Trevor	1				1															1	
21 Saum, Charlie	1		1																	1	

37 O'Rourke, Tommy	2 2																
18 Jensen, Cody	1 1																
24 Haskins, Trevor	1 .		. 1													1	÷
21 Saum, Charlie	1 .	1 .														1	
Score by innings Stanford Opponents		1 57 33	2 66 38	3 32 28	4 68 31	5 65 33	6 64 20	7 69 44	8 41 41	9 25 30	EX 2 2		Tota 489 300	9			
Record when Overall	47-1	10		۸. ۴ د	C I .	ading		40-5		C	urrent	+ C+ro	sal.			L2	,
Conference	21					auing		3-10		Longe:						17	
Non-Conference	26			•		tied		4-3		ngest L						3	
Home games	26	-7		Afte		ading		39-3	LU		ist 5 /				2 2	/ 6-4	
Away games	13	-8			tr	ailing		2-13		La	151.5/	Last	10		2-3	/ 6-4	ŀ
Neutral site		-3				tied		5-2		,	When	ranl.	امما		-	39-15	_
Day games	29-1					ading		40-1			wnen en ur				3	8-3	
Night games	18 13					ailing		1-14 5-3		VVII							
vs Left starter vs Right starter	34-1				••••	tied		5-3				rank				9-8	
1-Run games		-9		Hit 0	home	e runs		9-8			vs. un	ıranı	ea		Ĵ	38-10)
2-Run games		-0				ne run		9-3									
5+Run games	23					e runs		29-7			lweek					6-2	
Extra innings		-2									eken					9-3	
Shutouts	9	-1	Oppoi					35-5		Sw	eeps ,	/ Swe	ept			5 / 1'	
								9-6									
Scoring 0-2 runs 3-5 runs		-8 -7			2	+ HRs		3-7				Monc	-			2-3	
3-3 runs	22			Ма	ا مام	errors		23-7				uesc				6-1	_
10+ runs	16			IVIC		error		19-5				nesc				1-0	
10 - 14115						errors		5-6			Th	nursc				3-0	-
Opponent 0-2 runs	21	-0										Fric				10-4	
3-5 runs	14		0	op. ma	ide 0	errors		7-10				aturo				10-8	
6-9 runs	11					error		17-5				Sunc	lay			15-2	2
10+ runs	1	-6			2+	errors		23-3									
Scored in 1st inning	24	c	,	Out-hi	tonn	onont		40-5			Fe	ebrua	ary			6-2	2
Opp. scored in 1st				t-hit by				6-11				Mai	rch			6-6	ò
Scores first			Out			e tied		1-2				Αp	oril			13-5	ć
Opp. scores first						c cica						M	lay			16-1	L
													ne			6-4	
Record when team	scores:						3-1 w	es not inclu eekend at Sa	de sweep n Diego:	of Louisiana State (1-1 vs.	a, Indiana i Grand Car	& #2 Arka nyon, 2-0	at SDSU)	4.0 at Par	- 12 Tor	urnamer	nt.
Runs 0	1	2	3	4		5	6		7	8		9		10+ °	r 6-4 pc	ostseaso	.n
W-L 0-1	2-2	0-5	1-4	1-:	1	5-2	6-	0	3-0	9-	0	4-0		16-3			
Record when oppo	nent sco	res.															
Runs 0	1	2	3	4		5	6		7	8	t	9		10+			
W-L 9-0		6-0	5-2	4-2		5-3	5-		4-0	2-		0-1		1-6			
Record when lead																	
Inn. 1 W-I 21-5	2	3	4	5		6	7		8								
VV-L 21-5	28-6 2	28-7	34-7	38-	-1	40-5	39	-5	40-1								
Record when traili	ing after:																
Inn. 1	2	3	4	5		6	7		8								
W-L 8-4	9-5	L0-7	8-9	6-9	9	3-10	2-:	13	1-14								
December 41-4	- f t v.																
Record when tied	arter:	3	4	5		6	7	,	8								
		9-4	5-2	3-3		4-3	5-		5-3								
				٠,													

NCAA Statistics

Stanford - 2021-22 Baseball Ranking Summary thru games 06/25/2022

Statistic	National	Conference	V-I	National Leader	Value	Conference	Value
Statistic	Rank	Rank	value	National Leader	value	Leader	value
Base on Balls (293 ranked)	96	4	257	Oregon St.	389	Oregon St.	389
Batting Average (293 ranked)	14	2	0.309	Georgia Tech	0.327	Oregon	0.310
Double Plays (293 ranked)	113	9	39	Baylor	64	Arizona	57
Double Plays Per Game (293 ranked)	195	10	0.60	Baylor	1.19	Arizona	0.89
Doubles (293 ranked)	16	2	137	UConn	165	Oregon St.	141
Doubles Per Game (293 ranked)	47	4	2.11	Davidson	2.57	Arizona St.	2.31
Earned Run Average (293 ranked)	26	3	4.23	Tennessee	2.51	UCLA	3.99
Fielding Percentage (293 ranked)	35	3	0.976	Texas	0.985	Oregon St.	0.982
Hit Batters (293 ranked)	127	4	66	ArkPine Bluff	124	Washington St	. 72
Hit by Pitch (293 ranked)	226	9	50	Southeastern La.	130	UCLA	106
Hits (293 ranked)	3	1	716	Texas	753	Stanford	716
Hits Allowed Per Nine Innings (293 ranked)	30	2	8.36	Tennessee	6.48	UCLA	8.28
Home Runs (293 ranked)	8	1	118	Tennessee	158	Stanford	118
Home Runs Per Game (293 ranked)	14	1	1.82	Tennessee	2.39	Stanford	1.82
On Base Percentage (293 ranked)	85	4	0.385	Texas Southern	0.436	Oregon St.	0.407
Runs (293 ranked)	23	2	489	Tennessee	613	Oregon St.	490
Sacrifice Bunts (293 ranked)	76	4	26	Jackson St.	69	Utah	41
Sacrifice Flies (293 ranked)	36	2	30	UConn	44	UCLA	33
Scoring (293 ranked)	51	1	7.5	Rutgers	9.6	Stanford	7.5
Shutouts (167 ranked)	2	1	9	Vanderbilt	10	Stanford	9
Slugging Percentage (293 ranked)	9	1	0.536	Tennessee	0.604	Stanford	0.536
Stolen Bases (293 ranked)	162	4	50	Texas Southern	220	Oregon St.	83
Stolen Bases Per Game (293 ranked)	198	4	0.77	Texas Southern	4.15	Oregon St.	1.26
Strikeout-to-Walk Ratio (293 ranked)	68	3	2.30	Tennessee	4.24	Oregon St.	3.34
Strikeouts Per Nine Innings (293 ranked)	76	3	9.2	Florida St.	11.8	Oregon St.	9.5
Triple Plays (1 ranked)				4 teams tied	1		
Triples (293 ranked)	34	3	18	Texas Southern	25	Arizona	26
Triples Per Game (293 ranked)	66	4	0.28	Dartmouth	0.56	Arizona	0.41
WHIP (293 ranked)	34	3	1.38	Tennessee	1.00	Oregon St.	1.25
WL Pct (293 ranked)	11	2	0.723	Tennessee	0.864	Oregon St.	0.727
Walks Allowed Per Nine Innings (293 ranked)	89	7	4.01	Tennessee	2.48	Oregon St.	2.85

Statistic	Player	National (Rank	Conference Rank		National Leader	Value	Conference Leader	Val
Base on Balls (147 ranked)	Brock Jones	10	2	55	Sonny DiChiara, Auburn Blake Robertson, Oklahoma	68 68	Garret Forrester, Oregon St.	Т
Base on Balls Per Game (149 ranked)	Brock Jones	36	3	0.85	Sonny DiChiara, Auburn	1.11	Garret Forrester, Oregon St.	1
Batting Average (250 ranked)	Brett Barrera	166	7	0.351	Chandler Simpson, Georgia Tech	0.433	Justin Boyd, Oregon St.	0.3
Complete Games (65 ranked)	Alex Williams	17	1	2	Noah Covington, UMES		Isaac Ayon, Oregon	T
Doubles (124 ranked)	Kody Huff	44	5	21	4 players tied		Alex Williams, Stanford Ethan Gourson, UCLA	+
Doubles Per Game (149 ranked)	Brett Barrera	82	9	19	Ethan O'Donnell, Northwestern	0.54	Wade Meckler, Oregon St. Joe Lampe, Arizona St.	
	Quinn Mathews	77	2		William Privette, Col. of Charleston			-
Earned Run Average (200 ranked)	Alex Williams	90	3			0.91	Cooper Hjerpe, Oregon St.	1
Games Started (66 ranked)	Alex Williams Drew Dowd	5 66	1 8		Campbell Ellis, VCU	21	Alex Williams, Stanford	Т
Hit Batters (119 ranked)	Joey Dixon Drew Dowd	119	3	12	Damon Elarton , ArkPine Bluff	30	Tyler Meyer, Arizona St. T.I Nichols, Arizona	+
	Drew Dowd	119	3	12				_
Hit By Pitch Per Game (150 ranked)					Rhett Rosevear, Southeastern La.		Sean McLain, Arizona St.	-
Hit by Pitch (134 ranked)					Rhett Rosevear, Southeastern La.	-	Sean McLain, Arizona St.	
Hits (139 ranked)	Brett Barrera	22	4		Josh Hatcher, Kennesaw St.		Daniel Susac, Arizona	
	Carter Graham Brock Jones	64 106	8	86 82	Sam Kulasingam, Air Force	109		
Hits Allowed Per Nine Innings (150 ranked)	Quinn Mathews	57	2	6.98	William Privette, Col. of Charleston	4 70	Cooper Hjerpe, Oregon St.	
,	Alex Williams	117	4	7.73				
Hits Per Game (149 ranked)	Brett Barrera	99	6	1.44	Chandler Simpson, Georgia Tech	1.87	Daniel Susac, Arizona	
Home Runs (133 ranked)	Carter Graham	20	1		Ivan Melendez, Texas	32	Carter Graham, Stanford	Т
	Brock Jones	26	2					
	Drew Bowser Braden Montgomery	58 58	3					
United British Process (450 molecular	Carter Graham	38	1		Luke Franzoni. Xavier	0.50	Carter Graham, Stanford	+
Home Runs Per Game (150 ranked)	Brock Jones	38 49	1 2		Luke Franzoni, Xavier	0.50	Carter Granam, Stanford	
	Drew Bowser	105	4	0.32				
	Braden Montgomery	105	4					
On Base Percentage (150 ranked)					Michael Carico, Davidson	0.559	Justin Boyd, Oregon St.	0
Pitching Appearances (144 ranked)	Rvan Bruno	44	9	30	Shawn Rapp, North Carolina		Luke Jewett, UCLA	+
	Tommy O'Rourke	44	9	30				
	Joey Dixon	112	21	27				
	Quinn Mathews	112	21	27				
Runs (144 ranked)	Brock Jones Carter Graham	6 71	2		Taylor Young, Louisiana Tech	89	Wade Meckler, Oregon St.	
Runs Batted In (150 ranked)	Carter Graham	8	2		Ivan Melendez, Texas	9.4	Jacob Melton, Oregon St.	+
nulls batted III (130 faliked)	Brock Jones	150	5	57	Ivan Melendez, Texas	54	Dacob Wellon, Oregon St.	
	Braden Montgomery	150	5					
Runs Batted In Per Game (149 ranked)	Carter Graham	31	2	1.23	Carlos Contreras, Sam Houston	1.59	Jacob Melton, Oregon St.	
Runs Per Game (148 ranked)	Brock Jones	29	2		Ryan Lasko, Rutgers		Wade Meckler, Oregon St.	+
Sacrifice Bunts (119 ranked)	Adam Crampton	8	1		Justin Simpson, Central Mich.		Adam Crampton, Stanford	+
Sacrifice Bunts Per Game (150 ranked)	Adam Crampton	24	1		Justin Simpson, Central Mich.		Adam Crampton, Stanford	+
					Tilo Skole, The Citadel Cameron Tissue, South Alabama	0.33		
Sacrifice Flies (108 ranked)	Adam Crampton	108	3	5	Casey Dana, UConn	0.00	Kyle Karros, UCLA	+
					Steven Moretto, Sacramento St.	12		
Saves (359 ranked)	Quinn Mathews	36	2	9	Tristan Stivors, Texas St.	18	Brock Peery, Arizona St.	
	Braden Montgomery Brandt Pancer	359 359	19 19	2				
Slugging Percentage (250 ranked)	Brock Jones	66	2		Ivan Melendez, Texas	0.863	Jacob Melton, Oregon St.	0
	Carter Graham	102	3	0.642				"
	Braden Montgomery	209	6	0.596				+
Stolen Bases (133 ranked)					Johnathon Thomas, Texas Southern		Justin Boyd, Oregon St.	_
Stolen Bases Per Game (144 ranked)					Johnathon Thomas, Texas Southern		Justin Boyd, Oregon St.	_
Strikeout-to-Walk Ratio (150 ranked)	Alex Williams	118	8		Nate Mitchell, Navy		Cooper Hjerpe, Oregon St.	\perp
Strikeouts (149 ranked)	Quinn Mathews Alex Williams	28 69	2		Cooper Hjerpe, Oregon St.	161	Cooper Hjerpe, Oregon St.	
Strikeouts Per Nine Innings (150 ranked)	Quinn Mathews	131	6		Pat Pridgen, FIU	14.07	Cooper Hjerpe, Oregon St.	1
Total Bases (149 ranked)	Brock Jones	21	2	168	Ivan Melendez, Texas	214	Jacob Melton, Oregon St.	+
	Carter Graham	22	3	167		1	,	
	Brett Barrera	78	7					
	Braden Montgomery	92	8					
	Drew Bowser	140	- 11	137		L.		+
Foughest to Strike Out (150 ranked)					Jacob Wilson, Grand Canyon		Josh Kasevich, Oregon	4
Triples (68 ranked)	Brock Jones	25	2		Zach Cole, Ball St.		Mac Bingham, Arizona	+
Triples Per Game (150 ranked)	Brock Jones	91	3		Zach Cole, Ball St.		Mac Bingham, Arizona	_
Victories (96 ranked)	Quinn Mathews Alex Williams	23 47	2	9	Thomas Harrington, Campbell	12	Cooper Hjerpe, Oregon St.	
NHIP (150 ranked)	Alex Williams	66	4	4.00	William Privette, Col. of Charleston	0 ==	Cooper Hjerpe, Oregon St.	+

TEAM GAME HIGHS

Batting

At bats: at Santa Clara (May 17, 2022) vs Arizona (May 26, 2022 at Scottsdale, Ariz.) 47 Runs scored:

22 22 21 vs USC (May 20, 2022) vs Arizona State (Apr 10, 2022) vs USC (May 20, 2022) RBIs: at Oregon State (Apr 03, 2022) at San Diego State (Apr 24, 2022) vs Connecticut (Jun 11, 2022) Doubles: Triples: Home runs: Total bases:

vs USC (May 20, 2022) vs Cal State Fullerton (Feb 20, 2022) vs Washington State (Mar 25, 2022) 41 11 11 Walks: at San Diego State (Apr 23, 2022) at Oregon State (Apr 01, 2022) (6 times) 11 Strikeouts: 21

vs Grand Canyon (Apr 22, 2022 at Tony Gwynn Stadium) Sac flies:

vs Cal State Fullerton (Feb 20, 2022) at Utah (May 15, 2022) vs Arkansas (Feb 27, 2022 at Round Rock, Texas) Stolen bases: Hit by pitch:

Caught stealing:

vs Washington State (Mar 25, 2022) vs Arkansas (Feb 27, 2022 at Round Rock, Texas) at Arizona (Mar 19, 2022) Runners LOB: Hit into DP: 14

vs Washington State (Mar 25, 2022) Putouts: Assists: Errors: vs USC (May 20, 2022) vs Oregon (Mar 12, 2022)

Passed balls: (10 times) (8 times)

Pitching

Innings pitched: vs Washington State (Mar 25, 2022) vs Arkansas (Jun 18, 2022 at Omaha, Neb.) Runs allowed: 17 vs Arkansas (Jun 18, 2022 at Omaha, Neb.) at Arizona (Mar 21, 2022) vs Oregon (Mar 12, 2022) Earned runs:

Walks allowed: Strikeouts: 16 16 21 vs San Francisco (Apr 12, 2022) vs Arkansas (Jun 18, 2022 at Omaha, Neb.)

Hits allowed: Doubles allowed: vs Connecticut (Jun 11, 2022) Triples allowed: at UTSA (Feb 28, 2022) vs Oregon (Mar 11, 2022) vs Texas State (Jun 04, 2022) Homers allowed: Wild pitches:

vs Saint Mary's (Apr 05, 2022) vs Arizona State (Apr 10, 2022) vs Arizona (May 28, 2022 at Scottsdale, Ariz.)

Hit batters: vs San Francisco (Apr 12, 2022)

INDIVIDUAL GAME HIGHS

Batting

At bats:

Huff, Kody vs Arizona (May 26, 2022 at Scottsdale, Ariz.) Runs scored: Hits (6 times)

Jones, Brock vs UC Davis (May 03, 2022) Troy, Tommy at Santa Clara (May 17, 2022) Doubles:

Triples

(18 times) Jones, Brock vs Connecticut (Jun 11, 2022) Jones, Brock vs Connecticut (Jun 11, 2022) Jones, Brock vs Washington State (Mar 25, 2022) Crampton, Adam vs California (May 07, 2022) Jones, Brock at Oregon State (Apr 01, 2022) Total bases: Walks: Strikeouts:

Crampton, Adam at Oregon State (Apr 02, 2022) Crampton, Adam vs Texas State (Jun 06, 2022) Park, Eddie vs Grand Canyon (Apr 22, 2022 at Tony Gwynn Stadium) Sac hits:

Sac flies: Stolen bases: (4 times)

Hit by pitch: Caught stealing:

(6 times)
Troy, Tommy vs Arkansas (Feb 27, 2022 at Round Rock, Texas)
Barrera, Brett vs California (May 07, 2022) Runners LOB:

Fielding

Huff, Kody vs San Francisco (Apr 12, 2022) (5 times) Crampton, Adam at UTSA (Feb 28, 2022) Putouts:

Errors:

Troy, Tommy vs CSUN (Mar 04, 2022) Bowser, Drew at Arizona (Mar 19, 2022) (10 times)

Passed balls:

Pitching

Innings pitched: Williams, Alex vs Arizona State (Apr 08, 2022) 9.0 Williams, Alex vs USC (May 19, 2022) Mathews, Quinn vs Oregon (Mar 12, 2022) Runs allowed:

Earned runs: (6 times)

Walks allowed: 11

(6 times)
Mathews, Quinn vs Arizona State (Apr 10, 2022)
Mathews, Quinn vs Washington State (Mar 26, 2022)
Mathews, Quinn at Oregon State (Apr 03, 2022)
Mathews, Quinn at Arizona (Mar 20, 2022)
Williams, Alex vs Connecticut (Jun 11, 2022)
Williams, Alex vs Connecticut (Jun 11, 2022) Hits allowed: Doubles allowed: Williams, Alex vs Oregon (Mar 11, 2022) Triples allowed Williams, Alex vs Texas State (Jun 04, 2022)
Bruno, Ryan at San Diego State (Apr 23, 2022)
Montgomery, Braden vs San Francisco (Apr 12, 2022) Homers allowed: Wild pitches: Hit batters: Dowd, Drew at San Francisco (May 10, 2022)

STANFORD HOME RUNS

#	PLAYER	DATE	OPPONENT / PITCHER	ON	INN	OUT	COUNT
1 2	Braden Montgomery (1)	2/20 2/20	Cal State Fullerton / Wambold (R)	1 1	6 8	0	1-0 0-2
3	Braden Montgomery (2) Kody Huff (1)	2/20	Cal State Fullerton / Weisberg (R) vs. Louisiana / Ray (R)	1	1	2	3-1
4	Brett Barrera (1)	2/25	vs. Louisiana / Theut (L)	0	8	0	3-1
5 6	Brett Barrera (2) Carter Graham (1)	2/27 2/28	vs. #2 Arkansas / Smith (L)	1	2	1	2-1 2-2
7	Carter Graham (2)	2/28	at UTSA / Smith (R) at UTSA / Easterling (R)	1	8	1	0-0
8	Kody Huff (2)	3/4	CSUN / Traxel (R)	0	4	1	1-2
9 10	Drew Bowser (1) Carter Graham (3)	3/4 3/4	CSUN / Traxel (R) CSUN / Traxel (R)	0	4	1	1-2 0-1
11	Drew Bowser (2)	3/5	CSUN / Sodersten (R)	0	4	1	0-0
12	Braden Montgomery (3)	3/6	CSUN / Martinez (R)	0	7	0	0-0
13 14	Carter Graham (4) Drew Bowser (3)	3/12 3/12	Oregon / Ayon (R) Oregon / Sabia (R)	2	1 9	0	0-2 0-0
15	Vincent Martinez (1)	3/12	Oregon / Sabia (R)	0	9	0	1-0
16 17	Brett Barrera (3)	3/13 3/13	Oregon / Brandenburg (R)	3	2	2	3-2 1-0
18	Carter Graham (5) Brock Jones (1)	3/13	Oregon / Churby (R) at #16 Arizona / Nichols (R)	0	6	0	1-0
19	Carter Graham (6)	3/20	at #16 Arizona / Long (R)	0	8	1	0-1
20 21	Braden Montgomery (4) Brett Barrera (4)	3/20 3/26	at #16 Arizona / Long (R) Washington State / McMillan (L)	0	8	2	0-2 0-1
22	Kody Huff (3)	3/26	Washington State / McMillan (L)	1	6	2	3-1
23	Brock Jones (2)	3/26	Washington State / McMillan (L)	1	7	1	0-2
24 25	Kody Huff (4) Vincent Martinez (2)	3/27 4/8	Washington State / Farland (R) Arizona State / Luckham (R)	2	5 2	2	0-2 3-2
26	Carter Graham (7)	4/8	Arizona State / Luckham (R)	2	2	2	3-1
27 28	Braden Montgomery (5)	4/8	Arizona State / Glenn (R)	1	2	2	1-1 0-2
28 29	Vincent Martinez (3) Braden Montgomery (6)	4/9 4/9	Arizona State / Tulloch (L) Arizona State / Bodlovich (R)	0	5 7	0	0-2 0-1
30	Brock Jones (3)	4/10	Arizona State / Walker (R)	0	1	0	1-2
31 32	Vincent Martinez (4)	4/10 4/10	Arizona State / Webster (R)	3 1	4 5	1 2	0-0 1-0
32	Braden Montgomery (7) Vincent Martinez (5)	4/10	Arizona State / Pivaroff (R) Arizona State / Peery (R)	1	7	1	3-2
34	Carter Graham (8)	4/12	San Francisco / Woltz (R)	1	1	0	2-2
35 36	Carter Graham (9) Braden Montgomery (8)	4/14 4/14	at #12 UCLA / Brooks (R) at #12 UCLA / Harrison (R)	2	3 7	0	2-2 3-1
37	Drew Bowser (4)	4/15	at #12 UCLA / Rajcic (R)	0	5	0	0-0
38	Braden Montgomery (9)	4/15	at #12 UCLA / Rajcic (R)	1	6	1	1-1
39 40	Brock Jones (4) Drew Bowser (5)	4/16 4/16	at #12 UCLA / Jump (L) at #12 UCLA / Austin (R)	1 1	5 6	2 1	1-2 0-0
41	Brock Jones (5)	4/16	at #12 UCLA / Austin (R)	1	6	2	3-2
42	Tommy Troy (1)	4/19	at Cal Poly / Warrecker (R)	0	5	1	0-0
43 44	Braden Montgomery (10) Braden Montgomery (11)	4/22 4/22	vs. Grand Canyon / Avitia (R) vs. Grand Canyon / Avitia (R)	0	3 5	0	0-1 3-1
45	Carter Graham (10)	4/22	vs. Grand Canyon / Elmore (R)	1	6	0	0-0
46	Carter Graham (11)	4/24	at San Diego State / Canada (L)	1	1	0	3-2
47 48	Brock Jones (6) Brock Jones (7)	4/29 5/1	at Washington / Raeth (R) at Washington / Emanuels (R)	0 1	9	2	2-2 1-1
49	Carter Graham (12)	5/1	at Washington / Emanuels (R)	0	3	0	1-1
50 51	Carter Graham (13)	5/3	UC Davis / Green (L)	0	3	1	0-0 2-0
52	Braden Montgomery (12) Brock Jones (8)	5/3 5/3	UC Davis / Green (L) UC Davis / Green (L)	1 1	3 4	1	2-0
53	Brock Jones (9)	5/3	UC Davis / Lacour (L)	2	5	2	0-2
54 55	Carter Graham (14)	5/3 5/6	UC Davis / Lacour (L)	0	5 1	2	0-0 1-0
56	Carter Graham (15) Kody Huff (5)	5/6	California / Zobac (R) California / Zobac (R)	2	3	2	0-0
57	Kody Huff (6)	5/7	California / King (R)	1	4	2	2-1
58 59	Brett Barrera (5) Tommy Troy (2)	5/8 5/8	California / Stoutenborough (R) California / Bougie (R)	0 2	1 7	2	1-2 1-2
60	Brett Barrera (6)	5/10	at San Francisco / Beck (R)	1	5	0	0-0
61	Drew Bowser (6)	5/10	at San Francisco / Beck (R)	1	5	1	2-1
62 63	Adam Crampton (1) Kody Huff (7)	5/10 5/13	at San Francisco / Washburn (R) at Utah / Sox (R)	1	5 2	2	0-0 1-0
64	Brock Jones (10)	5/13	at Utah / Sox (R)	0	3	0	2-2
65	Brock Jones (11)	5/13	at Utah / Sox (R)	0	7	0	0-1
66 67	Carter Graham (16) Brett Barrera (7)	5/14 5/14	at Utah / Harris (R) at Utah / Baker (R)	1 0	5 9	1 2	0-0 0-1
68	Brock Jones (12)*	5/15	at Utah / Day (R)	0	1	0	1-0
69 70	Carter Graham (17)	5/15	at Utah / Day (R)	0	3 1	0 2	0-1 1-2
71	Drew Bowser (7) Braden Montgomery (13)	5/17 5/17	at Santa Clara / Reelfs (R) at Santa Clara / Hammond (R)	0	4	0	1-2
72	Kody Huff (8)	5/17	at Santa Clara / Hammond (R)	0	4	0	1-0
73 74	Brock Jones (13) Brett Barrera (8)	5/17 5/17	at Santa Clara / Hammond (R) at Santa Clara / Heinrich (R)	1 2	4 7	2	3-2 0-2
75	Braden Montgomery (14)	5/19	USC / Agassi (R)	1	1	2	3-2
76	Brock Jones (14)	5/19	USC / Agassi (R)	1	6	1	0-1
77 78	Carter Graham (18) Brock Jones (15)	5/20 5/20	USC / Esqueda (L) USC / Esqueda (L)	1 2	1	0 2	2-0 0-0
79	Braden Montgomery (15)	5/20	USC / Esqueda (L)	0	5	1	1-1
80	Drew Bowser (8)	5/20	USC / Esqueda (L)	0	5 7	2	0-0
81 82	Brett Barrera (9) Trevor Haskins (1)	5/20 5/20	USC / Blum (R) USC / Hoopingarner (R)	2	7	2	0-1 3-2
83	Carter Graham (19)	5/21	USC / Lambert (R)	3	4	1	0-0
84 85	Brock Jones (16) Brock Jones (17)	5/21 5/25	USC / Lambert R) vs. Arizona State / Pivaroff (R)	0 1	6 7	1	0-2 0-0
86	Drew Bowser (9)	5/25	vs. Arizona State / Peery (R)	1	8	0	2-0
87	Kody Huff (9)	5/26	vs. Arizona / Irvin (L)	0	2	1	2-2
88 89	Drew Bowser (10) Brett Barrera (10)	5/26 5/26	vs. Arizona / Irvin (L) vs. Arizona / Irvin (L)	0	2	1 2	1-0 0-1
90	Kody Huff (10)	5/26	vs. Arizona / Irvin (L)	1	5	1	0-2
91 92	Drew Bowser (11)	5/26	vs. Arizona / Arias Jr. (R)	2 1	6 3	1	0-0
93	Carter Graham (20) Braden Montgomery (16)	5/28 5/29	vs. Arizona / Susac (R) vs. #4 Oregon State / Verberg (R)	1	1	1	1-2 1-0
94	Drew Bowser (12)	5/29	vs. #4 Oregon State / Sebby (R)	0	7	0	1-2
95 96	Kody Huff (11) Drew Bowser (13)	5/29 6/3	vs. #4 Oregon State / Sebby (R) Binghamton / Babalis (L)	1	8	1	0-1 0-0
97	Tommy Troy (3)	6/3	Binghamton / Lumpinski (R)	0	6	0	0-0
98	Tommy Troy (4)	6/3	Binghamton / Eskildsen (R)	2	7	1	2-0
99 100	Joe Lomuscio (1) Carter Graham (21)	6/3 6/5	Binghamton / Henderson (R) #13 Texas State / Robie (R)	1 1	8	0	1-0 0-0
101	Carter Graham (22)	6/5	#13 Texas State / Robie (R)	2	4	2	0-0
102	Drew Bowser (14) Kody Huff (12)	6/5	#13 Texas State / Smith (L)	1	7	1 1	2-2
103 104	Kody Huff (12) Drew Bowser (15)	6/6 6/6	#13 Texas State / Stivors (R) #13 Texas State / Wood (R)	0	9	0	0-2 1-0
105	Tommy Troy (5)	6/6	#13 Texas State / Wood (R)	0	9	0	0-1
106 107	Drew Bowser (16) Brock Jones (18)	6/11 6/11	Connecticut / Gallagher (R) Connecticut / Gallagher (R)	1 1	2	0	1-0 3-2
107	Brock Jones (18)	6/11	Connecticut / Gallagher (R) Connecticut / Gallagher (R)	0	7	1	0-0
109	Brett Barrera (11)	6/11	Connecticut / Coe (L)	0	7	2	1-1
110 111	Brock Jones (20) Braden Montgomery (17)	6/11 6/11	Connecticut / Kirby (R) Connecticut / Willis (R)	1 1	9	0	1-1 0-1
112	Drew Bowser (17)	6/11	Connecticut / Willis (R)	0	9	2	1-2
113	Tommy Troy (6)	6/11	Connecticut / Willis (R)	0 2	9	2	1-0
114 115	Braden Montgomery (18) Drew Bowser (18)	6/12 6/12	Connecticut / Peterson (R) Connecticut / Chudoba (R)	0	2	1 2	2-1 2-1
116	Kody Huff (13)	6/13	Connecticut / Stefanoni (R)	3	4	2	2-1
117 118	Tommy Troy (7) Brock Jones (21)*	6/13 6/18	Connecticut / Sullivan (R) #23 Arkansas / Noland (R)	0	5 1	0	1-1 1-1
	doff Home Run	0/10	"25 AIRGINGS / NOTATIO (N)	U	1	U	1-1

Solo: 52 vs. LHP: 24

2-Run: 42 vs. RHP: 94 3-Run: 16 Pac-12: 53 **Grand Slam: 8** Non-Conference: 65

2022 Stanford Baseball Team Game-by-Game for Stanford (as of Jun 29, 2022) Batting (All games)

Feb 18 CAL STATE FULLERTO 27 1 2 0 0 0 0 2 2 2 0 1 0 0 0 0 4 27 7 0 4 974 Feb 19 CAL STATE FULLERTO 31 0 4 0 0 0 0 4 2 2 0 1 0 0 0 0 0 0 7 7 27 10 1 0 6 103 Feb 20 CAL STATE FULLERTO 31 0 4 1 0 0 0 0 0 4 2 2 0 0 0 0 0 0 0 0 7 7 27 10 1 1 2 233 Feb 20 CAL STATE FULLERTO 35 1 15 15 10 1 1 1 2 21 1 0 0 0 0 0 0 0 7 7 27 16 1 0 2 233 Feb 20 CAL STATE FULLERTO 35 1 15 15 10 1 1 1 2 21 1 0 0 0 0 0 0 0 0 7 7 27 16 1 0 2 233 Feb 20 CAL STATE FULLERTO 35 1 15 15 10 1 1 1 2 21 1 1 0 0 0 0 0 0 0 1 1 2 27 18 1 1 1 2 233 Feb 20 CAL STATE FULLERTO 35 1 15 15 10 1 1 1 2 21 1 1 1 0 0 0 0 0 0 0 1 1 1 8 2 7 18 1 1 1 2 233 Feb 20 CAL STATE FULLERTO 35 1 1 15 15 10 1 1 1 1 2 21 1 1 1 1 1 8 2 27 1 1 1 1 1 2 233 Feb 20 CAL STATE FULLERTO 35 1 1 1 1 1 1 1 1 1 1 1 1 1 1 1 1 1 1	Date	Opponent	ab	ŗ	h	rbi	2b	3b	hr	tb	bb	ibb	sb	cs	hbp	sac	sf	gdp	ķ	po 27	a		lob	avg
Feb 22 SARTA FULLERTO 36 11 15 10 1 1 2 24 11 0 4 1 0 0 0 1 15 27 13 1 12 223 Feb 25 vs Louisiana 23 5 8 4 2 0 2 1 16 1 0 0 0 0 0 1 1 8 27 6 0 12 233 Feb 25 vs Louisiana 23 5 8 4 4 2 0 2 1 16 1 0 0 0 0 0 1 1 1 8 27 6 0 16 2 241 Feb 27 vs Indiana 31 31 3 14 12 233 Feb 28 vs Louisiana 29 5 8 4 4 2 0 2 1 16 1 0 0 0 0 0 0 0 1 1 1 8 27 6 0 16 2 241 Feb 28 vs Louisiana 29 5 8 8 4 2 2 0 2 1 16 1 0 0 0 0 0 0 0 1 1 1 8 27 6 0 16 2 241 Feb 28 vs Louisiana 31 3 13 14 12 23 1 0 1 1 1 1 1 1 1 1 1 1 1 1 1 1 1 1 1		CAL STATE FULLERTO		1	2								1							27	7			
Feb 22 SANTA CLARA 35 5 9 5 1 1 0 0 1 0 0 0 0 1 1 27 8 0 1 2 231 Feb 25 vs Louisiana 31 13 14 12 5 0 0 0 1 19 5 0 0 0 0 0 0 1 1 8 27 8 0 1 2 231 Feb 27 vs Indiana 31 13 14 12 5 0 0 0 1 19 5 0 0 0 0 0 0 1 1 8 27 7 6 0 1 2 234 Feb 27 vs Indiana 31 13 14 12 5 0 0 0 1 19 5 0 0 0 0 0 0 1 1 8 27 7 1 10 2 284 Feb 27 vs Indiana 31 13 14 12 5 0 0 0 1 19 5 0 0 0 0 0 0 1 1 8 27 7 1 10 2 284 Feb 28 vs Louisiana 32 6 10 0 3 2 0 0 1 19 5 0 0 0 0 0 0 1 1 7 27 13 1 10 2 284 Feb 28 vs Louisiana 33 13 14 12 1 1 1 1 1 1 1 1 1 1 1 1 1 1 1 1 1		CAL STATE FULLERIO							0					0										.103
Feb 27 vs Indiana	Feb 20		35					-1	2	40				1						27			12	.223
Feb 27 vs Indiana 31 13 14 12 5 0 0 0 19 5 0 0 0 0 0 1 0 5 21 8 0 6 275 Feb 27 vs Arkansas 36 5 13 4 1 0 2 1 17 4 0 2 2 2 0 0 3 8 2 1 8 0 6 275 Feb 27 vs Arkansas 36 5 1 10 2 2 1 0 2 1 0 0 2 1 4 27 7 1 10 289 Feb 28 at UTSA 34 5 6 5 5 1 0 0 2 1 0 2 1 0 0 1 0 0 1 7 7 27 13 4 6 2 274 Mar 12 0 1 1 1 1 1 1 1 1 1 1 1 1 1 1 1 1 1								,																
Feb 27 vs Arkansas 36 5 13 4 1 0 1 17 4 0 2 2 2 0 0 3 8 27 7 1 10 289 Mar 94 CSUN 37 3 11 3 1 1 3 2 3 1 0 0 1 1 0 0 0 0 1 7 27 13 4 8 277 Mar 94 CSUN 37 3 11 3 1 1 3 2 3 1 0 0 0 1 0 0 0 0 1 7 27 13 4 8 277 Mar 94 CSUN 37 3 11 3 1 1 3 2 3 1 0 0 0 1 0 0 0 0 1 7 7 27 13 4 8 277 Mar 94 CSUN 37 3 11 3 1 1 3 2 3 1 0 0 0 1 1 0 0 0 0 0 1 7 7 27 13 4 8 2 277 Mar 94 CSUN 38 3 7 2 0 0 1 1 1 0 2 0 0 0 0 0 0 0 0 1 7 7 27 13 1 4 8 2 277 Mar 94 CSUN 38 3 7 2 0 0 0 1 1 0 2 0 0 0 0 0 0 0 0 0 1 7 2 1 1 1 1 1 280 Mar 95 CSUN 31 1 1 3 17 13 4 0 0 1 10 2 0 0 0 0 0 0 0 0 0 0 1 7 2 1 1 1 1 1 280 Mar 95 CSUN 31 1 1 3 17 13 4 0 0 1 10 2 0 0 0 0 0 0 0 0 0 0 0 0 1 7 2 1 1 1 1 1 280 Mar 95 CSUN 31 1 1 3 17 13 4 0 0 1 10 2 0 0 0 0 0 0 0 0 0 0 0 0 0 0			21														-1			21				276
Feb 28 at UTSA							1										0							
Mar O							- 1																	
Mar OF CSUN 31 37 72 72 73 74 74 75 75 75 75 75 75																								
Mar 10 OREGON																								
Mar 11 OREGON							0		- 1			ò	ō	ó		ó						ó		
Mar 19 at Arizona** 32				3	9	3	2	0	0	11	5	2	0	Ō		1	0	2	8			1		
Mar 21 at Arizona 32	*Mar 12	OREGON	41	13	17	13	4	0	3	30	7	0	0	-1	2	- 1	0	- 1	6	27	7	5	11	.288
Mar 20 at Arizona** 34	*Mar 13	OREGON			9			0	2	18	10	0	0	1	3	0	1	0	6		12	0	12	
Mar 25 WASHINGTON STATE** 43** 8** 10** 7** 0** 1** 0** 1** 0** 1** 2** 1** 1** 0** 0** 1** 2** 0** 1** 13** 3** 14** 275** 276** 13** 276** 14** 27** 14** 14** 28** 28** 28** 28** 28** 28** 28** 2		at Arizona	32																					
Mar 25 WASHINGTON STATE** 43** 8** 10** 7** 0** 1** 0** 1** 0** 1** 2** 1** 1** 0** 0** 1** 2** 0** 1** 13** 3** 14** 275** 276** 13** 276** 14** 27** 14** 14** 28** 28** 28** 28** 28** 28** 28** 2			35	5	8	5							-1						9	24			6	.283
Mar 26 WASHINSTON STATE** 32 **, 7 **, 9 **, 5 **, 0 **, 0 **, 1 **,			34					1																
Mar 27								- 1																
"Apr 01 at Oregon State																								
Paper 02 all Oregon State** 37			35								3								/					.278
Apr 05 SAINT MARY** \$3																								
Apr 05 SAINT MARY'S 33 1 5 1 1 0 0 6 1 0 0 1 0 1 0 0 1 0 1 0 0 1 0 1 2 7 265 264 Apr 09 ARIZONA STATE 31 8 9 2 1 2 9 0 0 0 0 1 1 6 27 2 2 2 2 1 0 0 0 0 0 1 1 6 27 5 1 5 2.94 Apr 16 ARIZONA STATE 34 16 22 16 5 0 2 12 1 0 0 0 0 1 2 17 1 2 2 1 0 0 0 0 1 2 1 2 2 1 2 2 1 2 <th< td=""><td>*Apr U2</td><td></td><td></td><td></td><td></td><td></td><td></td><td></td><td></td><td></td><td></td><td></td><td></td><td></td><td></td><td></td><td></td><td></td><td></td><td></td><td></td><td></td><td></td><td></td></th<>	*Apr U2																							
Paper 94 APACONA STATE** 31 10 9 9 2 1 2 19 6 0 0 0 0 1 1 0 1 0 7 27 8 0 5 264** Apr 10 ARIZONA STATE** 44 16 22 16 5 0 4 39 5 0 1 1 0 0 0 1 1 1 6 27 5 1 5 264** Apr 10 ARIZONA STATE** 44 16 22 16 5 0 4 39 5 0 1 1 0 0 0 1 1 1 6 27 5 1 1 0 10 276** Apr 10 ARIZONA STATE** 44 16 22 16 5 0 4 39 5 0 1 1 0 0 0 0 1 1 1 6 27 11 1 0 10 276** Apr 10 ARIZONA STATE** 44 16 22 16 5 0 4 39 5 0 1 1 0 0 0 0 1 1 1 6 27 11 1 0 10 276** Apr 14 at UCLA** 38 9 16 1 1 1 1 1 1 1 1 1 1 1 1 1 1 1 1 1																								
Port Of ARIZONA STATE																	1							
**Apr 10 ARIZONA STATE																	1							264
April SAMFRANCISCO 33 6 8 5 5 5 0 1 16 5 0 3 1 0 1 0 10 27 4 1 8 275																	- 1							
Apr 14 at UCLA																								
Part 54 at UCLA									2					ó	1		ó					ż		
Apr 19 at Cal Poly Apr 29 at Cal Poly** Apr 30	*Apr 15		38						2	19						Ó		ō	13	24				.279
Apr 22 vs Grand Canyon 31 11 11 11 3 0 3 2 2 0 0 5 0 3 0 4 27 7 0 6 283 Apr 23 at San Diego State 35 9 9 7 1 0 0 1 1 0 <t< td=""><td></td><td>at UCLA</td><td></td><td>- 11</td><td></td><td></td><td></td><td>0</td><td>3</td><td></td><td></td><td></td><td>2</td><td>0</td><td>2</td><td>1</td><td>0</td><td>0</td><td></td><td></td><td></td><td>- 1</td><td></td><td></td></t<>		at UCLA		- 11				0	3				2	0	2	1	0	0				- 1		
Apr 23 vs Grand Camylon 33 1 7 1 2 0 0 9 3 0 0 1 0 1 2 1 2 0 0 9 3 0 0 0 1 0 0 1 0 0 1 0 0 1 0 0 0 1 0 0 0 1 0										21										27				
Apr 23 at San Diego State 35 9 9 7 1 0 0 0 1 0 8 27 8 0 11 282 Apr 24 at San Diego State 33 6 10 5 1 2 1 2 0 0 0 1 0 2 12 1 8 22 1 2 0 0 0 0 2 12 1 8 2 11 28 2 1 1 2 0 0 1 0	Apr 22																							
Apr 24 at San Diego State 33 6 10 5 1 2 1 8 5 2 0 1 2 0 6 27 12 1 8 28 2 0 1 2 0 6 27 12 1 8 28 22 1 0 0 1 0 2 2 4 8 2 1 2 2 1 0 0 1 0 2 2 4 8 2 1 2 2 1 0 <																								
** Apr 20 at Washington												1	2											
**Apr 30 at Washington	Apr 24											- 1	2											
May 01	*Apr 29	at Washington																						
May 01		at washington																						
May 06																								
May 07 CALIFORNIA 35 8 8 7 1 0 1 12 10 2 0 0 0 0 0 1 8 27 10 1 11 287			22						2										0					200
May 04 CALIFORNIA** 36 11 14 10 1 0 2 2 1 4 0 1 1 1 1 0 2 2 0 5 27 2 1 8 290 **May 10 at Santa Francisco** 40 9 15 9 1 1 3 27 3 0 1 1 1 2 0 0 5 27 2 1 0 1 0 292 **May 13 at Ulah** 36 5 11 4 2 0 3 2 2 1 0 1 0 1 0 1 1 1 1 1 4 2 7 1 0 1 8 229 **May 13 at Ulah** 36 5 11 8 2 1 2 2 1 2 1 0 1 0 1 0 1 1 1 1 1 4 2 7 1 0 1 8 229 **May 14 at Ulah** 37 5 9 1 8 2 1 2 2 1 2 1 0 1 0 1 0 1 1 1 1 1 4 2 7 1 1 0 1 8 229 **May 17 at Santa Clara** 47 19 18 19 4 0 5 3 7 9 0 1 1 0 0 0 0 2 1 1 13 27 8 0 1 12 291 **May 19 USC** 41 22 18 21 3 1 6 4 1 6 1 0 0 2 0 0 0 0 0 1 2 7 1 10 1 7 295 **May 20 USC** 41 22 18 21 3 1 6 4 1 6 1 0 0 2 0 2 0 2 0 3 2 7 1 4 1 5 2 298 **May 20 USC** 41 22 18 21 3 1 6 4 1 6 1 0 0 0 0 0 2 0 2 0 2 0 3 2 7 1 4 1 5 2 298 **May 20 USC** 41 22 18 21 1 3 1 6 4 1 6 1 0 0 0 0 0 0 0 0 0 0 0 0 0 0 0 0 0																								
May 10 at San Francisco	*May 08		36		14					21		Õ					2		5	27	2			290
May 13 at Ulah** 36 * 5 * 11 * 4 * 2 * 0 * 3 * 22 * 1 * 0 * 1 * 0 * 1 * 1 * 1 * 14 * 27 * 11 * 0 * 8 * 292 * 1 * 0 * 1 * 0 * 1 * 1 * 1 * 1 * 1 * 1				9	15		1	1			3	Ō	1	1	1	2		Ō	5			0		.292
May 14** Ulah** 34** 8 10** 8 2 1 2 20** 4 0 3 1 1 0 1 1 5 27 9 1 5 292 294 1 3 294 1 3 3 3 1 0 1 1 5 27 9 1 5 292 1 3 294 1 3 3 3 3 3 3 3 3 3	*May 13		36	5	11	4	2	0	3	22	- 1	0	-1	0	- 1	- 1	1	1	14	27	11	0	8	.292
May 17 at Santa Clara	*May 14	at Utah		8	10	8		- 1		20	4	0	3	1	- 1	0	1	- 1	5		9	-1		
May 2B USC 37 7 12 7 2 0 2 20 1 0 0 0 0 0 0 0 0		at Utah											0	0		- 1		0						
May 20	May 17												1											
**May 25																								
May 25 vs Arizona State 34 6 13 6 0 1 2 2 1 0 0 0 2 7 27 10 3 6 29 9 3 0 0 0 0 2 7 27 11 3 6 29 303 May 28 vs Arizona 29 5 6 5 2 0 1 1 0 0 1 0 8 27 12 0 7 303 Jun 38 vs Arizona 29 5 6 5 2 0 1 1 0 0 1 0 8 27 12 0 7 301 302 0																								
May 28 vs Arizona																								
May 28																								
Jun 03 BINGHAMTON	May 26		20																					
Jun 03 BINGHAMTON	May 28		29	5	12	5	4				9									27	12			301
Jun 04 TEXAS STATE 37 2 9 2 2 0 0 11 31 0 0 0 0 0 0 0 0 11 24 6 0 11 30 30 30 30 30 30			44		21															27				306
Jun 05 UC SANTA BARBARA 38 8 15 6 3 1 0 20 2 0 0 0 0 2 2			37								3													
Jun 05 TEXAS STATE 36 8 13 8 1 0 3 2 3 4 0 1 0 0 1 0 0 7 27 12 1 9 307																								
Jun 06 TEXAS STATE 34 4 13 4 2 0 3 24 2 1 0 0 0 2 0 1 11 27 6 1 9 3008 Jun 11 CONNECTICUT 37 8 13 8 1 0 2 20 5 0 1 0 1 0 1 2 6 27 4 0 9 310 Jun 12 CONNECTICUT 37 8 13 8 1 0 2 20 5 0 1 0 1 0 1 2 6 27 4 0 9 310 Jun 13 CONNECTICUT 36 10 15 10 3 0 2 24 6 0 1 0 1 0 2 0 2 2 27 4 0 9 310 Jun 14 SAFRIANSS 32 2 7 2 1 0 1 1 1 0 0 0 0 0																								
Jun 11																								
Jun 12 CONNECTICUT 37 8 13 8 1 0 2 0 1 0 1 0 1 0 1 0 2 6 2 1 0 0 0 0 0 0 0 0 0 0 1 0 1 0 0 0 0 0 1 0 1 0 1 0 1 0 1 0 1 0 1 1		CONNECTICUT																						
Jun 13 CONNECTICUT 36 10 15 10 3 0 2 4 6 0 1 0 2 0 8 27 6 0 11 311 Jun 18 vs Arkansass 32 2 7 2 1 0 1 0 0 0 0 2 2 7 4 0 4 .310 Jun 20 vs Auburn 34 2 8 2 4 0 0 1 0 0 0 0 0 2 2 7 4 0 0 1 0 2 0 2 7 4 0 4 3 0 0 0 0 0 0 0 0 2 2 7 4 0 4 0 1 1 0 0 0 0 2 2 2 7 4 0 4 0			37							20												Ó		
Jun 18 vs Arkansas 32 2 7 2 1 0 1 1 0 0 0 0 2 2 27 4 0 4 .310 Jun 20 vs Auburn 34 2 8 2 4 0 12 1 0 2 0 1 1 0 16 27 6 0 8 .309			36	10		10		0				0	1	Ō		0		0	8	27		0		.311
				2	7		1			11		0		0	0	0		2		27	4			.310
Totals 2317 489 716 455 137 18 118 1243 257 15 50 18 50 26 30 40 537 1743 546 56 504 .309	Jun 20	vs Auburn			8		4				1	0	2			1								
	Totals		2317	489	716	455	137	18	118	1243	257	15	50	18	50	26	30	40	537	1743	546	56	504	.309

Date Feb 18	Opponent CAL STATE FULLERTO	9.0	h	0	er	bb	80	2b	3b	hr 0	wp	bk 0	hbp	dp	ibb 0	score 1-0	w-l 1-0	8V	0.00
Feb 19	CAL STATE FULLERTO	9.0	16	11	11	4	10	3	0	2	Ó	0	0	2	0	0-11	1-1	- 1	5.50
Feb 20	CAL STATE FULLERTO	9.0	.3	- 1	- 1	ż	7	2	Õ	Õ	1	Õ	1	1	Õ	11-1	2-1	- 1	4.0
Feb 22	SANTA CLARA	9.0	3	Ó	Ó	1	11	Õ	0	0	Ó	0	- 1	- 1	0	5-0	3-1	- 1	3.0
Feb 25	vs Louisiana	9.0	5	1	1	- 1	10	1	1	Õ	2	0	ó	ó	Õ	5-1	4-1	- 1	2.6
Feb 27	vs Indiana	7.0	5	Ó	Ó	2	9	1	Ó	0	0	0	1	1	0	13-0	5-1	2	2.0
Feb 27	vs Arkansas	9.0	3	Ö	Ö	6	15	ó	Ö	0	0	0	ó	2	0	5-0	6-1	2	1.9
Feb 28	at UTSA	9.0	11	6	3	2	14	3	2	0	2	0	3	1	0	5-6	6-2	2	2.0
Mar 04	CSUN	9.0	12	9	6	2	7	2	1	1	2	0	0	0	0	3-9	6-3	2	2.5
Mar 05	CSUN	9.0	5	2	1	3	8	1	0	0	1	0	- 1	1	0	6-2	7-3	2	2.3
Mar 06	CSUN	9.0	4	2	2	6	5	0	0	0	0	0	- 1	- 1	0	3-2	8-3	3	2.3
Mar 11	OREGON	9.0	11	4	4	2	14	2	2	- 1	1	0	- 1	0	0	3-4	8-4	3	2.4
Mar 12	OREGON	9.0	16	16	12	4	16	2	- 1	- 1	2	0	2	0	0	13-16	8-5	3	3.2
Mar 13	OREGON	9.0	13	6	6	3	7	2	0	2	2	0	0	1	0	10-6	9-5	3	3.4
Mar 19	at Arizona	8.0	6	3	- 1	2	10	- 1	0	0	1	0	- 1	0	0	2-3	9-6	3	3.2
Mar 20	at Arizona	8.0	10	6	5	4	8	0	0	1	0	0	0	1	0	5-6	9-7	3	3.4
Mar 21	at Arizona	8.0	.8	10	10	10	10	1	1	ż	2	Õ	1	ó	1	3-10	9-8	3	3.8
Mar 25	WASHINGTON STATE	12.0	7	7	7	7	13	3	Ó	1	0	0	2	0	1	8-7	10-8	3	3.9
Mar 26	WASHINGTON STATE	9.0	6	1	1	3	14	0	Ö	ó	1	0	ő	0	ó	7-1	11-8	3	3.7
Mar 27		9.0	5	3	2	2	8	1	0	0		0	1	0	0	8-3	12-8	3	
	WASHINGTON STATE					5		3			1		0	0	0		13-8	4	3.6
Apr 01	at Oregon State	10.0	9	0	0		9		0	0		0				1-0			3.4
Apr 02	at Oregon State	10.2	9	3	3	4	13	2	1	0	1	0	2	0	0	2-3	13-9	4	3.4
Apr 03	at Oregon State	9.0	6	5	5	6	14	2	0	0	- 1	0	0	0	0	8-5	14-9	4	3.5
Apr 05	SAINT MARY'S	9.0	- 11	8	8	4	12	3	0	- 1	4	0	1	1	0	1-8	14-10	4	3.7
Apr 08	ARIZONA STATE	9.0	3	0	0	- 1	6	0	0	0	0	0	0	1	0	8-0	15-10	4	3.5
Apr 09	ARIZONA STATE	9.0	11	6	6	4	12	2	0	1	0	0	2	0	0	10-6	16-10	5	3.6
Apr 10	ARIZONA STATE	9.0	15	10	10	5	7	6	Ō	Ó	4	0	2	1	Õ	16-10	17-10	5	3.8
Apr 12	SAN FRANCISCO	9.0	6	5	4	4	16	2	1	Ŏ	2	1	6	Ó	Ŏ	6-5	18-10	5	3.8
Apr 14	at UCLA	9.0	4	1	0	4	11	2	ó	Õ	1	ó	1	0	Õ	9-1	19-10	5	3.7
			9	5		4	9	3		1	0	0	0		0	4-5	19-11		
Apr 15	at UCLA	8.0			4				0					0				5	3.7
Apr 16	at UCLA	9.0	5	0	0	4	9	- 1	0	0	0	0	0	1	0	11-0	20-11	5	3.6
Apr 19	at Cal Poly	9.0	12	8	8	6	13	1	1	1	2	- 1	3	0	0	10-8	21-11	6	3.7
Apr 22	vs Grand Canyon	9.0	7	- 1	1	3	5	0	0	0	0	0	0	0	0	11-1	22-11	6	3.7
Apr 23	vs Grand Canyon	8.0	- 11	5	5	1	4	0	0	2	0	0	0	0	0	1-5	22-12	6	3.7
Apr 23	at San Diego State	9.0	7	6	6	5	6	- 1	- 1	0	3	0	0	0	0	9-6	23-12	7	3.8
Apr 24	at San Diego State	9.0	8	4	4	6	11	2	0	0	1	- 1	1	1	0	6-4	24-12	7	3.8
Apr 29	at Washington	8.0	8	4	3	4	7	0	Ō	Õ	2	Ó	1	0	2	3-4	24-13	7	3.8
Apr 30	at Washington	9.0	6	2	2	2	5	0	0	1	ō	0	- 1	1	0	6-2	25-13	8	3.7
May 01	at Washington	8.1	13	11	10	5	ğ	3	0	2	2	ñ	- 1	'n	Õ	10-11	25-14	8	3.9
May 03	UC DAVIS	9.0	8	6	6	9	11	1	0	1	3	0	- 1	0	0	16-6	26-14	8	3.9
May 06	CALIFORNIA	9.0	5	2	0	0	8	ó	0	Ó	0	0	0	1	0	6-2	27-14	8	3.8
											1			1	1				
May 07	CALIFORNIA	9.0	11	7	7	4	7	4	0	0		0	2	2		8-7	28-14	8	3.9
May 08	CALIFORNIA	9.0	9	3	3	3	9	2	0	0	- 1	0	- 1	0	- 1	11-3	29-14	8	3.9
May 10	at San Francisco	9.0	6	7	7	7	11	1	0	0	1	0	5	0	0	9-7	30-14	9	4.0
May 13	at Utah	9.0	5	0	0	2	6	- 1	0	0	0	0	0	2	0	5-0	31-14	9	3.9
May 14	at Utah	9.0	9	2	2	5	8	2	0	0	1	0	1	0	0	8-2	32-14	9	3.8
May 15	at Utah	9.0	7	6	6	5	7	- 1	0	0	2	0	0	1	0	7-6	33-14	9	3.9
May 17	at Santa Clara	9.0	3	0	0	3	8	0	0	0	1	0	0	2	0	19-0	34-14	9	3.8
May 19	USC	9.0	4	1	1	1	4	Ō	Ō	ō	2	0	Õ	0	Õ	7-1	35-14	9	3.7
May 20	USC	9.0	7	3	2	3	2	2	0	0	2	0	0	1	0	22-3	36-14	9	3.7
May 21	USC	9.0	ģ	5	5	1	10	2	Ö	1	2	0	1	- 1	0	12-5	37-14	10	3.7
May 21		9.0		3					0		1	0	1	2	0	6-3	38-14	11	3.7
May 25	vs Arizona State		10		2	5	4	3		0									
May 26	vs Arizona	9.0	14	8	8	6	9	2	0	1	1	0	1	1	0	15-8	39-14	11	3.8
May 28	vs Arizona	9.0	8	4	4	4	5	1	- 1	0	4	1	2	0	1	5-4	40-14	12	3.8
May 29	vs Oregon State	9.0	7	5	4	7	13	0	- 1	0	2	0	0	0	0	9-5	41-14	13	3.8
Jun 03	BINGHAMTON	9.0	15	7	7	1	6	0	0	1	0	0	3	2	0	20-7	42-14	13	3.8
Jun 04	TEXAS STATE	8.0	6	5	5	3	11	2	0	3	2	0	3	0	0	2-5	42-15	13	3.9
Jun 05	UC SANTA BARBARA	9.0	5	4	4	5	8	1	0	2	0	0	2	0	0	8-4	43-15	13	3.9
Jun 05	TEXAS STATE	9.0	4	4	3	8	7	- 1	0	2	0	0	ő	0	0	8-4	44-15	13	3.8
Jun 06	TEXAS STATE	9.0	10	3	3	6	11	2	0	0	1	0	0	2	1	4-3	45-15	13	3.8
								7						2					
Jun 11	CONNECTICUT	9.0	17	13	12	2	9		1	2	- 1	0	2	1	0	12-13	45-16	13	4.0
Jun 12	CONNECTICUT	9.0	4	2	2	7	13	2	0	0	1	0	0	0	0	8-2	46-16	14	3.9
Jun 13	CONNECTICUT	9.0	- 11	5	5	5	8	4	0	- 1	0	0	2	1	0	10-5	47-16	15	4.0
Jun 18	vs Arkansas	9.0	21	17	17	7	11	4	1	2	2	0	1	0	0	2-17	47-17	15	4.2
Jun 20	vs Aubum	9.0	11	6	6	4	10	5	ó	Õ	ō	Õ	- 1	1	Õ	2-6	47-18	15	4.2
Totals		581.0	540	300	273	259	595	108	16	36	73	- 1	66	39	- 8	489-300	47-18	15	4.2

COMEBACKS IN THE 7TH INNING OR LATER TO WIN (4)

DATE/OPP.	INNING(S)	DEFICIT(S)	FINAL
3/25 vs. Washington State	9th	7-5	8-7 (12)
5/15 at Utah	8th	6-4	7-6
5/25 vs. Arizona State	7th	3-2	6-3
6/6 vs. #13 Texas State	9th	3-1	4-3

2022 Stanford Baseball Opponent Game-by-Game for Stanford (as of Jun 29, 2022) Batting (All games)

Date	Opponent	ab	ŗ	h	rbi	2b	3b	hr	tb	bb	lbb	sb	cs		sac :	sf	gdp	k	po 24	a		lob	avg
Feb 18	CAL STATE FULLERTO	31	0	5	0	0	0	0	5	3	0	0	0	0	0	0	0	5		14	- 1	7	.161
Feb 19	CAL STATE FULLERTO	40	- 11	16	11	3	0	2	25	4	0	0	0	0		1	1	10	27	11	2	7	.296
Feb 20	CAL STATE FULLERTO	29	1	3	0	2	0	0	5	2	0	0	0	- 1		0	1	.7	24	10	1	5	.240
Feb 22	SANTA CLARA	28	0	3	0	0	0	0	3	1	0	0	1	1		0	0	11	24	10	2	3	.211
Feb 25	vs Louisiana	30	1	5	1	1	1	0	8	1	0	1	0	0		0	0	10	24	10	0	4	.203
Feb 27	vs Indiana	25	0	5	0	1	0	0	6	2	0	0	0	1		0	1	9	18	5	2	7	.202
Feb 27	vs Arkansas	29	0	3	0	0	0	0	3	6	0	0	0	0		0	0	15	27	13	2	8	.189
Feb 28	at UTSA	39	6	11	6	3	2	0	18	2	0	0	0	3		1	1	14	30	8	0	13	.203
Mar 04	CSUN	35	9	12	7	2	- 1	1	19	2	0	4	0	0		2	0	7	27	. 7	- 1	6	.220
Mar 05	CSUN	31	2	5	1	1	0	0	6	3	0	0	0	- 1		0	1	8	24	14	3	6	.215
Mar 06	CSUN	29	2	4	- 1	0	0	0	4	6	0	0	- 1	1		0	0	5	24	8	1	.7	.208
*Mar 11	OREGON	38	4	- 11	4	2	2	- 1	20	2	0	- 1	0	- 1		0	0	14	27	13	2	10	.216
*Mar 12	OREGON	45	16	16	14	2	- 1	- 1	23	4	0	2	0	2		0	0	16	27	10	- 1	9	.231
*Mar 13	OREGON	38	6	13	6	2	0	2	21	3	0	- 1	- 1	0		0	1	7	24	4	- 1	8	.240
*Mar 19	at Arizona	30	3	6	1	- 1	0	0	7	2	0	- 1	- 1	1		0	0	10	27	- 11	0	6	.237
*Mar 20	at Arizona	31	6	10	6	0	0	- 1	13	4	0	0	0	0		2	1	. 8	27	. 8	2	7	.242
*Mar 21	at Arizona	30	10	8	10	1	1	2	17	10	1	0	0	1		0	0	10	27	10	0	8	.244
*Mar 25	WASHINGTON STATE	43	7	7	7	3	0	- 1	13	7	1	- 1	0	2		0	0	13	35	11	2	12	.238
*Mar 26	WASHINGTON STATE	33	- 1	6	1	0	0	0	6	3	0	0	0	0		0	0	14	24	12	1	8	.235
*Mar 27	WASHINGTON STATE	30	3	5	2	1	0	0	6	2	0	0	- 1	- 1		0	0	8	24	7	5	4	.232
*Apr 01	at Oregon State	36	0	9	0	3	0	0	12	5	0	0	- 1	0		0	0	9	30	1	0	12	.233
*Apr 02	at Oregon State	40	3	9	3	2	1	0	13	4	0	2	0	2		1	0	13	33	11	0	12	.232
*Apr 03	at Oregon State	32	5	6	4	2	0	0	8	6	0	1	0	0		0	0	14	27	13	2	7	.231
Apr 05	SAINT MARY'S	37	8	11	5	3	0	1	17	4	0	2	1	1		0	- 1	12	27	6	0	7	.234
*Apr 08	ARIZONA STATE	29	0	3	0	0	0	0	3	- 1	0	0	0	0		0	1	6	24	. 7	1	3	.229
*Apr 09	ARIZONA STATE	37	6	11	6	2	0	1	16	4	0	1	0	2		2	0	12	24	11	2	12	.232
*Apr 10	ARIZONA STATE	40	10	15	9	6	0	0	21	5	0	1	0	2		0	1	.7	24	7	1	10	.238
Apr 12	SAN FRANCISCO	33	5	6	3	2		0	10	4	0	2	1	6		0	0	16	26	3	2	11	.236
*Apr 14	at UCLA	31 33	1	9	1	3	0	1	6	4	0	-1	0	1		1	0	11	27 27	8	0	8	.233
*Apr 15	at UCLA at UCLA	31	5	5	5	1	0	0	15	4	0	0	0	0		0	1	9	27	5 10	3	8	.232
*Apr 16 Apr 19	at Cal Poly	38	8	12	7	1	1	1	18	6	0	0	1	3		0	Ó	13	27	10	2	12	.235
		33	1	7	1	0	0	0	7	3	0	0	1	0		0	0	5	24	6	0	8	.234
Apr 22 Apr 23	vs Grand Canyon vs Grand Canyon	33	5	11	5	0	0	2	17	1	0	0	0	0		0	0	4	27	9	0	7	.237
Apr 23	at San Diego State	31	6	7	4	1	1	0	10	5	0	0	1	0		2	0	6	27	11	3	6	.237
Apr 24	at San Diego State	31	4	8	3	2	0	0	10	6	0	1	Ó	1		0	0	11	27	15	2	10	.237
*Apr 29	at Washington	31	4	8	3	ő	0	0	8	4	2	- 1	0	1		0	0	7	27	11	0	10	.238
*Apr 30	at Washington	31	2	6	2	0	0	1	9	2	0	0	0	- 1		1	1	5	27	10	1	6	.237
*May 01	at Washington	39	11	13	10	3	0	2	22	5	Ö	1	0	1		'n	ó	9	27	10	- 1	q	.240
May 03	UC DAVIS	35	6	8	5	1	0	1	12	9	0	0	0	1		0	0	11	24	6	0	12	.239
*May 06	CALIFORNIA	32	2	5	2	ó	0	0	5	0	0	0	0	ó		n	1	8	24	7	2	3	.237
*May 07	CALIFORNIA	34	7	11	6	4	0	0	15	4	1	0	0	2		0	2	7	26	12	4	8	.240
*May 08	CALIFORNIA	37	3	9	3	2	ŏ	Ö	11	3	-1	Õ	0	1		ŏ	Õ	á	24	8	- 7	11	.240
May 10	at San Francisco	32	7	6	7	1	0	0	7	7	Ó	2	n	5		1	Ö	11	27	15	- 1	11	.239
*May 13	at Utah	30	Ö	5	0	- 1	0	0	6	2	0	ñ	0	ő		ò	2	6	27	7	- 1	5	.237
*May 14	at Utah	34	2	9	2	2	0	0	11	5	0	0	1	1		Ŏ	õ	8	27	15	Ó	11	.238
*May 15	at Utah	31	6	7	5	- ĩ	0	0		5	0	0	ó	ó		Õ	1	7	27	.8	1	5	.237
May 17	at Santa Clara	27	Ō	3	Ō	0	Ō	0	3	3	0	0	0	0	0	Ō	2	8	27	8	5	3	.235
*May 19	USC	30	1	4	1	0	0	0	4	1	0	0	0	Ō		Ô	0	4	24	10	2	3	.233
*May 20	USC	34	3	7	2	2	Ō	0	9	3	0	0	0	Ō	0	Ō	1	2	24	6	1	7	.233
*May 21	USC	35	5	9	5	2	Ō	- 1	14	1	0	0	- 1	1		Ô	- 1	10	24	11	2	5	.233
May 25	vs Arizona State	35	3	10	2	3	0	0	13	5	0	1	0	1		Ō	2	4	24	9	1	12	.234
May 26	vs Arizona	38	8	14	7	2	0	-1	19	6	0	0	0	- 1	0	2	- 1	9	27	7	2	12	.237
May 28	vs Arizona	32	4	8	3	1	1	0	11	4	1	0	0	2	1	1	0	5	24	8	- 1	9	.238
May 29	vs Oregon State	33	5	7	3	0	- 1	0	9	7	0	- 1	0	0	1	0	0	13	24	8	3	9	.237
Jun 03	BINGHAMTON	40	7	15	6	0	0	-1	18	1	0	0	0	3	0	1	2	6	24	12	2	11	.240
Jun 04	TEXAS STATE	31	5	6	5	2	0	3	17	3	0	0	0	3	0	0	0	11	27	9	- 1	8	.239
Jun 05	UC SANTA BARBARA	32	4	5	4	- 1	0	2	12	5	0	0	1	2	0	0	0	8	27	10	- 1	8	.238
Jun 05	TEXAS STATE	31	4	4	4	1	0	2	- 11	8	0	0	0	0	0	0	0	7	24	9	- 1	8	.236
Jun 06	TEXAS STATE	35	3	10	3	2	0	0	12	6	1	0	0	0	0	0	2	11	25	10	0	11	.237
Jun 11	CONNECTICUT	42	13	17	13	7	1	2	32	2	0	- 1	0	2	1	1	- 1	9	27	12	0	8	.240
Jun 12	CONNECTICUT	31	2	4	2	2	0	0	6	7	0	1	0	0	0	0	0	13	27	10	2	9	.239
Jun 13	CONNECTICUT	37	5	- 11	5	4	0	1	18	5	0	0	0	2	0	0	0	8	24	7	3	12	.240
Jun 18	vs Arkansas	47	17	21	16	4	1	2	33	7	0	1	0	1	0	1	0	11	27	15	0	12	.244
Jun 20	vs Auburn	35	6	- 11	6	5	0	0	16	4	0	- 1	- 1	1	0	1	0	10	27	3	0	8	.245
Totals	-	2200	300	540	266	108	16	36	788	259	8	33	15	66	30 2	1	30	595	1687	602	87	533	.245

2022 Stanford Baseball Opponent Game-by-Game for Stanford (as of Jun 29, 2022)

Date	Opponent	lp 8.0	h	ŗ	er	bb	80	2b	3b	hr	wp	bk	hbp	ф	ibb	score	w-l	87	era
Feb 18	Cal State Fullerton	8.0	2	1	0	2	4	0	0	0	0	0	0	0	0	0-1	0-1	0	0.00
Feb 19	Cal State Fullerton	9.0	4	0	0	2	7	0	0	0	0	0	0	1	0	11-0	1-1	0	0.00
Feb 20	Cal State Fullerton	8.0	15	11	- 11	11	5	- 1	- 1	2	3	0	0	2	0	1-11	1-2	0	3.96
Feb 22	Santa Clara	8.0	9	5	3	5	11	1	1	0	1	0	1	0	0	0-5	1-3	0	3.82
Feb 25	vs Louisiana	8.0	. 8	5	5	1	8	2	0	2	0	2	0	1	0	1-5	1-4	0	4.17
Feb 27	vs Indiana	6.0	14	13	13	5	5	5	0	0	2	0	0	0	0	0-13	1-5	0	6.13
Feb 27	vs Arkansas	9.0	13	5	4	4	. 8	- 1	0	1	1	0	1	4	0	0-5	1-6	0	5.79
Feb 28	at UTSA	10.0	6	5	4	5	14	- 1	0	2	3	0		2	0	6-5	2-6	0	5.45
Mar 04	CSUN	9.0	11	3	3	1	7	1	1	3	1	0	0	1	0	9-3	3-6	0	5.16
Mar 05	CSUN	8.0	10	6	4	6	4	2	0	1		0	2	0	1	2-6	3-7	0	5.10
Mar 06	CSUN	8.0	7	3	2	2		0	0	1	0	0		1	0	2-3	3-8	0	4.85
*Mar 11	Oregon	9.0	9 17	3	1	5	8	2	0	0	0	1	1	2	2	4-3	4-8	1	4.50
*Mar 12	Oregon	9.0	1/	13	13		6	4	0	2	1	0	2	1	0	16-13	5-8	1	5.20
*Mar 13	Oregon	8.0	9	10	9	10	8	2	0	1	2	0	1	0	0	6-10	5-9	2	5.54
*Mar 19	at Arizona	9.0		2	2	0								4		3-2	6-9		5.29
*Mar 20	at Arizona	9.0	8	5	4	2	9	3	0	2	1	0	0	0	0	6-5	7-9	2	5.20
*Mar 21	at Arizona	9.0	.7	3	3	. 1	9	3	- 1	0	0	0	- 1	0	- 1	10-3	8-9	2	5.06
*Mar 25	Washington State	11.2	10	8 7	5	11	13	0	1	0	6	1	1	1	1	7-8	8-10	2	4.97
*Mar 26	Washington State	8.0	9			2	7	0	0	3	0	0	0	0	0	1-7	8-11		5.11
*Mar 27	Washington State	8.0	11	8	8	3	7	3	0	1	3	0		1	0	3-8	8-12	2	5.30
*Apr 01	at Oregon State	10.0	5	1	1	2	21		0	0	0	0	0	0		0-1	8-13	2	5.05
*Apr 02	at Oregon State	11.0		2	2	4	14	2	0	0	0	0	0	- 1	1	3-2	9-13	2	4.86
*Apr 03	at Oregon State	9.0	10	8	7	3	7	6	0	0	1	0	0	1	0	5-8	9-14	2	4.95
Apr 05	Saint Mary's	9.0	5	1	1	1	10	1	0	0	3	0	1	0	0	8-1	10-14	2	4.78
*Apr 08	Arizona State	8.0	7	8	8	4	7	0	0	3	- 1	0	1	0	0	0-8	10-15	2	4.94
*Apr 09	Arizona State	8.0	9	10	9	6	6	2	1	2	1	0	0	1	0	6-10	10-16	2	5.12
*Apr 10	Arizona State	8.0	22	16	16	5	6	5	0	4	- 1	0	0	1	0	10-16	10-17	2	5.56
Apr 12	San Francisco	8.2	8	6	5	5	10	5	0	1	1	0	- 1	0	0	5-6	10-18	2	5.55
*Apr 14	at UCLA	9.0	15	9	9		12	1	0	2	1	0	1	2	0	1-9	10-19	2	5.67
*Apr 15	at UCLA	9.0	10	4	3	1	13	3	0	2	1	0	0	0	0	5-4	11-19	2	5.58
*Apr 16	at UCLA	9.0	11	- 11	8	4	- 11	3	0	3	3	0	2	0	0	0-11	11-20	2	5.66
Apr 19	at Cal Poly	9.0	15	10	8	1	8	3	0	1	0	0	1	0	0	8-10	11-21	2	5.74
Apr 22	vs Grand Canyon	8.0	11	- 11	- 11	2	4	3	0	3	1	0	5	- 1	0	1-11	11-22	2	5.92
Apr 23	vs Grand Canyon	9.0	7	1	1	3	14	2	0	0	0	0	1	1	0	5-1	12-22	2	5.77
Apr 23	at San Diego State	9.0	9	9	9	11	8	- 1	0	0	5	- 1	0	0	- 1	6-9	12-23	2	5.87
Apr 24	at San Diego State	9.0	10	6	6	5	6	1	2	1	4	0	1	1	- 1	4-6	12-24	2	5.87
*Apr 29	at Washington	9.0	12	3	3	2	9	4	0	1	0	1	0	0	1	4-3	13-24	2	5.79
*Apr 30	at Washington	9.0	11	6	6	4	7	2	1	0	0	0	0	1	0	2-6	13-25	2	5.80
*May 01	at Washington	9.0	13	10	9	3	7	3	1	2	- 1	0	0	1	1	11-10	14-25	2	5.88
May 03	UC Davis	8.0	17	16	16	2	8	3	0	5	1	0	0	0	0	6-16	14-26	2	6.16
*May 06	California	8.0	8	6	4	. 1	8	1	0	2	0	0	0	0	0	2-6	14-27	2	6.12
*May 07	California	8.2	8	8	6	10	8	1	0	1	4	0	0	- 1	2	7-8	14-28	2	6.12
*May 08	California	8.0	14	- 11	- 11	4	5	- 1	0	2	1	0	1	0	0	3-11	14-29	2	6.26
May 10	at San Francisco	9.0	15	9	.6	3	5	1	1	3	0	0	1	0	0	7-9	14-30	2	6.25
*May 13	at Utah	9.0	- 11	5	4	1	14	2	0	3	0	0	1	- 1	0	0-5	14-31	2	6.20
*May 14	at Utah	9.0	10	8	8	4	5	2	1	2	1	0	1	- 1	0	2-8	14-32	2	6.24
*May 15	at Utah	9.0	9	.7	6	4	. 8	0	0	2	1	0	6	1	0	6-7	14-33	2	6.23
May 17	at Santa Clara	9.0	18	19	11	9	13	4	0	5	2	0	0	1	0	0-19	14-34	2	6.34
*May 19	USC	8.0	12	7	6	1	1	2	0		2	0	0	0	0	1-7	14-35	2	6.34
*May 20	USC	8.0	18	22	19	6	3	3	1	6	1	0	2	0	- 1	3-22	14-36	2	6.62
*May 21	USC	8.0	9	12	- 11	4	6	2	0	2	1	0	4	1	1	5-12	14-37	2	6.72
May 25	vs Arizona State	8.0	13	6	6	2	7	0	1	2	0	0	0	2	0	3-6	14-38	2	6.73
May 26	vs Arizona	9.0	21	15	12	3	7	2	0	5	2	0	0	1	0	8-15	14-39	2	6.83
May 28	vs Arizona	8.0	6	5	4	6	8	2	0	1	1	0	0	0	0	4-5	14-40	2	6.79
May 29	vs Oregon State	8.0	12	9	. 8	5	- 11	4	1	3	1	0	1	0	0	5-9	14-41	2	6.83
Jun 03	Binghamton	8.0	21	20	20	9	4	5	1	4	2	0	0	2	0	7-20	14-42	2	7.08
Jun 04	Texas State	9.0	9	2	2	3	- 11	2	0	0	0	0	0	0	0	5-2	15-42	3	6.99
Jun 05	UC Santa Barbara	9.0	15	8	7	2	9	3	1	0	1	0	0	- 1	0	4-8	15-43	3	6.99
Jun 05	Texas State	8.0	13	8	8	4	7	1	0	3	0	0	0	0	0	4-8	15-44	3	7.02
Jun 06	Texas State	8.1	13	4	4	2	11	2	0	3	2	0	0	1	1	3-4	15-45	3	6.98
Jun 11	Connecticut	9.0	14	12	12		13		0	8	1	0	0	0	0	13-12	16-45	3	7.07
Jun 12	Connecticut	9.0	13	8	8	5	6	- 1	0	2	0	0	1	2	0	2-8	16-46	3	7.08
Jun 13	Connecticut	8.0	15	10	9	6	8	3	0	2	0	0	1	1	0	5-10	16-47	3	7.13
Jun 18	vs Arkansas	9.0	7	2	2	- 1	2	- 1	0	- 1	0	0	0	2	0	17-2	17-47	3	7.04
Jun 20	vs Auburn	9.0	8	2	2	- 1	16	4	0	0	0	0	- 1	0	0	6-2	18-47	4	6.96
Totals		562.1	716	489	435	257	537	137	18	118	74	6	50	50	15	300-489	18-47	4	6.96

I ACT AT RAT WINC	161	WALK-OFF WINS (4)

	LASI AI-DAI W	INS (0) WALK-OFF WINS (4)		
DATE/OPP.	BATTER	GO-AHEAD/GAME-WINNER	INN	SCORE
3/25 vs. Washington Sta	te Brock Jones	Walk Scores Grant Burton *	B-12th	8-7 (12)
4/1 at #3 Oregon State	Braden Montgomery	Double Scores Tommy Troy	T-10th	1-0 (10)
4/12 vs. San Francisco	Joe Lomuscio	Wild Pitch Scores Brock Jones *	B-9th	6-5
4/24 at San Diego State	Brett Barrera	Triple Scores Eddie Park & Carter Graham	T-9th	6-4
5/7 vs. California	Adam Crampton	Walk Scores Braden Montgomery *	B-9th	8-7
6/6 vs. #13 Texas State *- Walk-Off Win	Trevor Haskins	Single Scores Eddie Park *	B-9th	4-3
- Walk-Oll Will				



2022 Stanford Baseball Overall Statistics for Stanford (as of Jun 20, 2022) (All games Sorted by Batting avg)



Record: 47-18 Home: 26-7 Away: 13-8 Neutral: 8-3 Pac-12: 21-9

Player	avg	gp-gs	ab	r	h	2b	3b	hr	rbi	tb	slg%	bb	hp	so	gdp	ob%	sf	sh	sb-att	ро	а	е	fld%
33 Barrera, Brett	.351	63-62	259	50	91	19	3	11	53	149	.575	15	6	42	11	.394	4	2	0-0	119	79	3	.985
12 Troy, Tommy	.339	55-46	183	34	62	15	3	7	23	104	.568	9	1	38	2	.371	1	3	5-13	42	31	5	.936
31 Graham, Carter	.331	64-64	260	64	86	13	1	22	79	167	.642	27	5	55	2	.399	4	0	1-1	426	24	5	.989
7 Jones, Brock	.324	65-65	253	78	82	13	5	21	57	168	.664	55	6	78	1	.451	3	0	16-21	188	3	2	.990
22 Park, Eddie	.318	62-61	220	47	70	9	1	0	15	81	.368	36	2	33	6	.412	4	5	8-11	112	1	2	.983
10 Crampton, Adam	.316	65-65	212	34	67	9	2	1	40	83	.392	23	8	31	6	.395	5	13	11-11	71	174	5	.980
25 Huff, Kody	.315	65-64	238	52	75	21	0	13	51	135	.567	34	6	40	9	.411	2	2	2-2	523	60	3	.995
6 Montgomery, Braden	.294	61-61	245	50	72	16	2	18	57	146	.596	18	9	73	1	.361	2	0	6-8	98	7	4	.963
2 Bowser, Drew	.293	62-62	239	50	70	11	1	18	50	137	.573	20	2	77	1	.350	2	0	0-0	40	73	13	.897
24 Haskins, Trevor	.357	10-1	14	3	5	1	0	1	6	9	.643	0	0	7	0	.333	1	0	0-0	0	5	0	1.000
15 Burton, Grant	.286	9-0	7	1	2	1	0	0	1	3	.429	1	0	2	0	.375	0	0	0-0	1	0	0	1.000
42 Lomuscio, Joe	.237	32-5	38	6	9	2	0	1	7	14	.368	1	1	10	0	.268	1	0	1-1	26	0	0	1.000
16 Martinez, Vincent	.203	26-19	69	11	14	3	0	5	11	32	.464	8	3	24	0	.309	1	0	0-0	1	0	0	1.000
1 Cobb, Owen	.190	14-4	21	5	4	1	0	0	3	5	.238	1	0	3	0	.227	0	0	0-0	9	7	1	.941
5 Kretzschmar, Austin	.167	38-5	30	3	5	2	0	0	1	7	.233	8	1	8	0	.359	0	1	0-0	13	21	2	.944
21 Saum, Charlie	.143	20-1	14	1	2	1	0	0	1	3	.214	0	0	8	1	.143	0	0	0-0	49	3	0	1.000
19 Gargus, Henry	.000	9-0	7	0	0	0	0	0	0	0	.000	0	0	5	0	.000	0	0	0-0	0	0	0	.000
11 Rios, Alberto	.000	7-0	6	0	0	0	0	0	0	0	.000	1	0	2	0	.143	0	0	0-0	0	0	0	.000
29 Hinkelman, Cole	.000	2-0	2	0	0	0	0	0	0	0	.000	0	0	1	0	.000	0	0	0-0	0	0	0	.000
Totals	.309	65	2317	489	716	137	18	118	455	1243	.536	257	50	537	40	.385	30	26	50-68	1743	546	56	.976
Opponents	.245	65	2200	300	540	108	16	36	266	788	.358	259	66	595	30	.340	21	30	33-48	1687	602	87	.963

LOB - Team (504), Opp (533). DPs turned - Team (39), Opp (50). IBB - Team (15), Jones, B 5, Montgomery, B 4, Park, E 3, Graham, C 2, Martinez, V 1, Opp (8). Picked off - Jones, B 2, Barrera, B 1, Graham, C 1, Troy, T 1, Park, E 1, Montgomery, B 1.

(All games Sorted by Earned run avg)

Player	era	w-l	арр	gs	cg	sho	sv	ip	h	r	er	bb	so	2b	3b	hr	b/avg	wp	hp	bk	sfa	sha
26 Mathews, Quinn	3.08	9-2	27	9	0	0/5	9	99.1	77	37	34	49	111	19	1	4	.213	7	4	2	4	4
28 Williams, Alex	3.20	8-4	18	18	2	1/3	0	101.1	87	42	36	25	96	14	4	7	.229	9	6	0	3	4
49 Dowd, Drew	4.54	6-0	22	15	0	0/1	0	75.1	77	40	38	34	77	16	1	6	.266	7	12	0	0	6
34 Bruno, Ryan	2.72	6-1	30	0	0	0/1	1	39.2	20	16	12	35	71	3	1	2	.150	7	3	0	3	3
30 Pancer, Brandt	3.18	3-0	25	0	0	0/2	2	39.2	37	17	14	11	32	7	4	5	.240	3	1	0	3	1
23 Dixon, Joey	3.96	6-3	27	7	0	0/4	1	63.2	67	30	28	19	44	14	2	1	.275	5	12	1	1	4
37 O'Rourke, Tommy	4.41	3-5	30	2	0	0/4	0	32.2	34	20	16	16	35	6	0	3	.266	7	8	0	1	3
36 Uber, Ty	4.99	4-1	18	10	0	0/2	0	48.2	42	30	27	26	49	9	2	4	.226	8	2	0	3	2
6 Montgomery, Braden	5.79	0-2	15	3	0	0/4	2	18.2	12	12	12	21	28	3	0	0	.182	6	7	0	0	0
45 Meier, Max	7.31	1-0	12	0	0	0/1	0	16.0	25	13	13	4	16	4	1	1	.368	1	1	0	0	1
18 Jensen, Cody	7.77	1-0	21	1	0	0/2	0	22.0	26	19	19	9	15	6	0	3	.295	3	7	0	1	1
13 Moore, Justin	7.84	0-0	8	0	0	0/1	0	10.1	16	9	9	1	10	2	0	0	.356	4	1	1	0	0
20 Fleischli, Nathan	9.53	0-0	10	0	0	0/0	0	11.1	17	12	12	7	10	5	0	0	.354	5	2	0	1	0
40 Lopez, Nicolas	11.57	0-0	5	0	0	0/0	0	2.1	3	3	3	2	1	0	0	0	.333	1	0	0	1	1
Totals	4.23	47-18	65	65	2	9/8	15	581.0	540	300	273	259	595	108	16	36	.245	73	66	4	21	30
Opponents	6.96	18-47	65	65	0	1/1	4	562.1	716	489	435	257	537	137	18	118	.309	74	50	6	30	26

PB - Team (10), Huff,K 10, Opp (11). Pickoffs - Team (9), Dixon,J 3, Dowd,D 3, Williams,A 2, Bruno,R 1, Opp (6). SBA/ATT - Huff,K (29-40), Bruno,R (8-8), Williams,A (5-8), Dowd,D (3-7), Saum,C (4-5), O'Rourke,T (4-4), Uber,T (3-4), Mathews,Q (1-4), Jensen,C (2-3), Dixon,J (2-3), Montgomery,B (1-2), Meier,M (2-2), Pancer,B (2-2), Fleischli,N (0-1).



2022 Stanford Baseball Overall Statistics for Stanford (as of Jun 20, 2022) (2022 Postseason Sorted by Batting avg)



Record: 6-4 Home: 6-2 Away: 0-0 Neutral: 0-2 Pac-12: 0-0

Player	avg	gp-gs	ab	r	h	2b	3b	hr	rbi	tb	slg%	bb	hp	so	gdp	ob%	sf	sh	sb-att	ро	а	е	fld%
22 Park, Eddie	.538	10-10	39	9	21	3	0	0	2	24	.615	5	0	4	2	.591	0	1	1-1	21	0	1	.955
12 Troy, Tommy	.500	10-10	42	12	21	5	0	5	9	41	.976	2	0	5	1	.523	0	0	0-0	7	7	1	.933
10 Crampton, Adam	.424	10-10	33	4	14	3	1	0	7	19	.576	3	0	2	0	.459	1	5	2-2	11	23	1	.971
25 Huff, Kody	.333	10-10	36	9	12	2	0	2	10	20	.556	8	0	7	2	.455	0	0	0-0	87	7	0	1.000
7 Jones, Brock	.302	10-10	43	10	13	3	0	4	9	28	.651	5	1	19	0	.380	1	0	1-1	28	0	0	1.000
33 Barrera, Brett	.283	10-10	46	6	13	4	0	1	4	20	.435	0	0	10	2	.277	1	0	0-0	34	14	1	.980
2 Bowser, Drew	.268	10-10	41	9	11	1	0	6	12	30	.732	3	0	15	0	.318	0	0	0-0	9	8	1	.944
31 Graham, Carter	.257	9-9	35	8	9	2	0	2	9	17	.486	5	0	8	1	.350	0	0	0-0	39	2	0	1.000
6 Montgomery, Braden	.256	10-10	39	7	10	1	1	2	8	19	.487	5	2	12	0	.362	1	0	1-1	23	0	0	1.000
24 Haskins, Trevor	.375	5-1	8	1	3	0	0	0	2	3	.375	0	0	4	0	.333	1	0	0-0	0	4	0	1.000
42 Lomuscio, Joe	.333	3-0	3	1	1	0	0	1	2	4	1.333	0	0	0	0	.333	0	0	0-0	1	0	0	1.000
16 Martinez, Vincent	.000	2-0	1	0	0	0	0	0	0	0	.000	1	0	1	0	.500	0	0	0-0	0	0	0	.000
5 Kretzschmar, Austin	.000	5-0	1	0	0	0	0	0	0	0	.000	0	0	0	0	.000	0	0	0-0	1	0	0	1.000
21 Saum, Charlie	.000	3-0	1	0	0	0	0	0	0	0	.000	0	0	0	0	.000	0	0	0-0	3	1	0	1.000
15 Burton, Grant	.000	1-0	0	0	0	0	0	0	0	0	.000	1	0	0	0	1.000	0	0	0-0	0	0	0	.000
Totals	.348	10	368	76	128	24	2	23	74	225	.611	38	3	87	8	.408	5	6	5-5	267	68	5	.985
Opponents	.288	10	361	66	104	28	2	13	64	175	.485	48	14	94	5	.389	4	1	4-6	259	97	10	.973

LOB-Team~(85), Opp~(95).~DPs~turned~-Team~(7), Opp~(9).~IBB-Team~(1), Jones, B~1, Opp~(1).~Picked~off~-Montgomery, B~1.

(2022 Postseason Sorted by Earned run avg)

Player	era	w-l	арр	gs	cg	sho	sv	ip	h	r	er	bb	so	2b	3b	hr	b/avg	wp	hp	bk	sfa	sha
49 Dowd, Drew	1.46	0-0	4	2	0	0/0	0	12.1	9	2	2	7	16	5	0	1	.205	0	1	0	0	0
34 Bruno, Ryan	1.69	1-0	7	0	0	0/0	0	10.2	4	2	2	6	20	0	0	1	.108	3	2	0	0	0
26 Mathews, Quinn	5.40	1-1	4	0	0	0/0	2	15.0	14	9	9	9	12	5	0	1	.246	0	2	0	1	0
28 Williams, Alex	13.94	0-3	3	3	0	0/0	0	10.1	20	17	16	4	12	6	1	5	.392	1	3	0	1	0
30 Pancer, Brandt	1.86	2-0	5	0	0	0/0	0	9.2	6	3	2	5	9	1	0	1	.167	0	0	0	0	0
36 Uber, Ty	6.35	1-0	2	2	0	0/0	0	5.2	5	4	4	5	4	2	0	2	.238	1	0	0	0	0
37 O'Rourke, Tommy	6.75	1-0	3	0	0	0/0	0	2.2	6	2	2	2	0	1	0	0	.429	2	2	0	0	0
45 Meier, Max	7.56	0-0	5	0	0	0/0	0	8.1	15	7	7	1	8	2	1	1	.395	0	0	0	0	1
20 Fleischli, Nathan	9.00	0-0	3	0	0	0/0	0	4.0	5	4	4	1	4	3	0	0	.333	0	1	0	1	0
6 Montgomery, Braden	10.80	0-0	1	0	0	0/0	0	1.2	1	2	2	3	3	0	0	0	.167	0	0	0	0	0
23 Dixon, Joey	12.71	0-0	3	3	0	0/0	0	5.2	14	8	8	3	2	2	0	0	.500	0	2	0	1	0
18 Jensen, Cody	18.00	0-0	2	0	0	0/0	0	3.0	5	6	6	2	4	1	0	1	.357	0	1	0	0	0
Totals	6.47	6-4	10	10	0	0/0	2	89.0	104	66	64	48	94	28	2	13	.288	7	14	0	4	1
Opponents	7.71	4-6	10	10	0	0/0	2	86.1	128	76	74	38	87	24	2	23	.348	6	3	0	5	6

PB - Team (1), Huff,K 1, Opp (1). Pickoffs - Team (0), Opp (1). SBA/ATT - Huff,K (4-6), Bruno,R (3-3), Mathews,Q (0-2), Jensen,C (1-1).



2022 Stanford Baseball Conference statistics for Stanford (as of May 21, 2022) (Pac-12 games only Sorted by Batting avg)



Record: 21-9 Home: 13-2 Away: 8-7 Pac-12: 21-9

Player	avg	gp-gs	ab	r	h	2b	3b	hr	rbi	tb	slg%	bb	hp	so	gdp	ob%	sf	sh	sb-att	ро	а	е	fld%
33 Barrera, Brett	.372	30-30	121	29	45	11	1	5	28	73	.603	11	4	23	8	.435	2	2	0-0	50	42	2	.979
31 Graham, Carter	.365	30-30	126	34	46	7	0	11	42	86	.683	12	5	22	1	.434	2	0	0-0	206	15	2	.991
7 Jones, Brock	.350	30-30	117	42	41	7	3	13	30	93	.795	29	4	39	1	.490	1	0	5-6	89	0	2	.978
25 Huff, Kody	.311	30-30	122	20	38	13	0	5	28	66	.541	7	1	17	5	.348	2	1	2-2	253	22	3	.989
10 Crampton, Adam	.290	30-30	93	19	27	1	0	0	12	28	.301	12	6	17	2	.395	3	6	4-4	36	87	1	.992
6 Montgomery, Braden	.275	29-29	120	17	33	10	1	8	26	69	.575	5	5	31	1	.331	0	0	1-2	46	3	3	.942
2 Bowser, Drew	.266	28-28	109	23	29	5	1	4	17	48	.440	11	0	35	0	.331	1	0	0-0	16	32	9	.842
22 Park, Eddie	.255	28-28	98	24	25	4	1	0	6	31	.316	18	1	18	1	.376	0	2	6-8	54	0	0	1.000
12 Troy, Tommy	.254	22-15	59	7	15	3	1	1	10	23	.390	1	1	14	0	.279	0	2	0-4	10	8	2	.900
16 Martinez, Vincent	.250	16-12	48	9	12	3	0	5	10	30	.625	3	1	15	0	.302	1	0	0-0	0	0	0	.000
21 Saum, Charlie	.400	8-0	5	1	2	1	0	0	1	3	.600	0	0	2	0	.400	0	0	0-0	11	1	0	1.000
24 Haskins, Trevor	.333	3-0	3	1	1	0	0	1	3	4	1.333	0	0	1	0	.333	0	0	0-0	0	1	0	1.000
42 Lomuscio, Joe	.238	14-3	21	3	5	1	0	0	3	6	.286	1	1	6	0	.292	1	0	1-1	15	0	0	1.000
1 Cobb, Owen	.125	6-1	8	3	1	0	0	0	0	1	.125	1	0	2	0	.222	0	0	0-0	2	2	1	.800
5 Kretzschmar, Austin	.105	19-4	19	0	2	1	0	0	0	3	.158	5	0	5	0	.292	0	1	0-0	9	18	1	.964
15 Burton, Grant	.000	4-0	3	1	0	0	0	0	0	0	.000	0	0	1	0	.000	0	0	0-0	1	0	0	1.000
19 Gargus, Henry	.000	4-0	3	0	0	0	0	0	0	0	.000	0	0	2	0	.000	0	0	0-0	0	0	0	.000
11 Rios, Alberto	.000	4-0	3	0	0	0	0	0	0	0	.000	1	0	1	0	.250	0	0	0-0	0	0	0	.000
Totals	.299	30	1078	233	322	67	8	53	216	564	.523	117	29	251	19	.378	13	14	19-27	810	258	32	.971
Opponents	.240	30	1025	132	246	50	5	14	120	348	.340	109	23	272	14	.325	7	14	15-21	793	274	40	.964

LOB - Team (225), Opp (236). DPs turned - Team (14), Opp (22). IBB - Team (11), Jones, B 4, Graham, C 2, Montgomery, B 2, Park, E 2, Martinez, V 1, Opp (6). Picked off - Troy, T 1, Graham, C 1, Jones, B 1.

(Pac-12 games only Sorted by Earned run avg)

Player	era	w-l	арр	gs	cg	sho	sv	ip	h	r	er	bb	so	2b	3b	hr	b/avg	wp	hp	bk	sfa	sha
28 Williams, Alex	1.36	5-0	10	10	2	1/2	0	66.1	40	14	10	16	64	5	2	0	.172	5	3	0	1	1
26 Mathews, Quinn	2.68	6-0	14	5	0	0/3	3	57.0	44	20	17	23	67	11	0	3	.211	3	1	0	1	3
23 Dixon, Joey	3.86	3-3	15	2	0	0/1	0	32.2	38	16	14	9	22	11	1	1	.290	3	5	0	0	3
49 Dowd, Drew	6.08	4-0	10	8	0	0/0	0	37.0	43	26	25	13	36	7	1	5	.293	4	5	0	0	2
													·									
40 Lopez, Nicolas	0.00	0-0	1	0	0	0/0	0	0.0	1	0	0	0	0	0	0	0	1.000	0	0	0	0	1
30 Pancer, Brandt	1.84	0-0	11	0	0	0/2	1	14.2	15	3	3	4	10	4	0	0	.259	1	0	0	0	1
37 O'Rourke, Tommy	3.55	1-3	14	0	0	0/1	0	12.2	16	7	5	6	15	2	0	1	.308	4	3	0	1	1
34 Bruno, Ryan	6.00	1-1	12	0	0	0/0	0	12.0	10	10	8	15	22	1	0	1	.227	0	0	0	3	0
18 Jensen, Cody	6.43	0-0	8	1	0	0/0	0	7.0	6	5	5	1	3	2	0	1	.231	2	2	0	0	1
36 Uber, Ty	7.83	1-1	10	4	0	0/0	0	23.0	22	21	20	14	27	4	1	2	.239	5	1	0	1	1
45 Meier, Max	9.00	0-0	1	0	0	0/0	0	1.0	1	1	1	1	0	0	0	0	.250	0	0	0	0	0
13 Moore, Justin	9.00	0-0	1	0	0	0/0	0	1.0	2	1	1	0	1	0	0	0	.400	1	0	0	0	0
20 Fleischli, Nathan	10.12	0-0	2	0	0	0/0	0	2.2	4	3	3	1	2	1	0	0	.364	3	0	0	0	0
6 Montgomery, Braden	15.00	0-1	3	0	0	0/0	0	3.0	4	5	5	6	3	2	0	0	.333	1	3	0	0	0
Totals	3.90	21-9	30	30	2	4/3	4	270.0	246	132	117	109	272	50	5	14	.240	32	23	0	7	14
Opponents	7.08	9-21	30	30	0	0/0	2	264.1	322	233	208	117	251	67	8	53	.299	35	29	3	13	14

PB - Team (4), Huff,K 4, Opp (6). Pickoffs - Team (6), Dowd,D 3, Williams,A 2, Dixon,J 1, Opp (2). SBA/ATT - Huff,K (13-16), Williams,A (2-4), Dowd,D (1-4), Dixon,J (2-3), Uber,T (3-3), O'Rourke,T (3-3), Bruno,R (2-2), Saum,C (2-2), Mathews,Q (1-1), Pancer,B (1-1).



2022 Stanford Baseball Individual Season/Career Summary for Stanford (as of Jun 29, 2022) (All games Sorted by Batting avg)



Record: 47-18 Home: 26-7 Away: 13-8 Neutral: 8-3 Pac-12: 21-9

Sb-Att	0-0	2 - 2 - 4 -	3-45	2.1.5	5-18	3-3	8-9	1- 3		0-0	0-5	<u>-</u> -	000	0-0-0	- 0	0 0	7-7	0	<u>-</u>			S	318	211	114	9/	09	9	9 6	5 2 8 8	35	51	73	720	7	
s os		84 57							1		<u></u>											a	88	52	24	49	3	8 8	လ လ ပ	240	20	29	2	100	2	
율	ဖ ၀	א ע	9 6	<u>.</u> က	=	12	တ	M	c	> (o ,	- 1		4 c	၇ င	> 4	.— (0	-			0	1 6	92	29	19	32	4	77	12	30.	39	4	<u>~</u> ~	2	
88	24	2,6	110	21	41	22	9 9	89	c	> I		_ 5	30	7 5	7 0	> 7	= '	_	က			۵	100	88	20	23	35	46	3 6	3 5	34	47	14	73	2	
<u>RB</u>	63	20	123	22	29	88	22	91	C	٥٥	1 00	- 5	გ 4	4 c	0 ~	- c	ه د	0	7			=	169	183	125	22	82	9	25	12	. . 5	09	23	27	2	
至	15	22	4	0	က	18	18	25	7	(o ,	<u> </u>	7	> <	> <	> <	<u> </u>	0	0			0	87.0	237.2	12.2	43.2	82.0	99.1	0.70	18.7	38.0	0.09	15.2	29.0	7.0	
CAREER 2B 3B	m (- u		. —			2		•	o ·												CAREER Sv		0										00		
	21								·						7 0							ું કુ		2	0	0	0	0	>	> C	° 0	0	0	00	>	
	108										2											ט		4	0	0	0	0 0	>	>	0	0	0	00	5	
<u> </u>	42										9											ن	- 1	45	21	_	က	₩	7 5	2 €	2	· က	0	~ <	>	
AB		333 771			-	1		438			23								48			Ann	2 0 7	47	41	36	20	S :	ဗို	5 (2	<u>5</u> 2	48	4	22	<u>†</u>	
G-6S	94-83	104-85 72-66	137-137	96-81	130-126	130-125	61-61	114-112		10-1	46-2	32-5	80-29	37-13	82-71	1-07	35-15	0-8	22-12			M	15-6	23-8	8-1	6-2	8-2	8-4 4-7	1 -	- C-C	2-5	2-1	9-0	0-0	<u>-</u>	
Avg	.314	321	308	304	.296	.284	.294	.297	7	705.	.217	.23/	6/7	0/1.	2007	5 1	271.	00.	.167		(g)	V Q L	- 1	2.88		3.92	3.51	3.71	4.20	4.33 7.79	7.11	5.85	8.04	5.59	y.1.5	
Sb-Att	0-0	<u>ي</u>	- 2-	1 =	-1	7	ထု	ㅡ 우	-	— ۲) ·	- -	— ې د	ب م د	- - د	- -	— ې د	— ې	o o	50-68 33-48	(All games Sorted by Earned run avg)	0	3 =	98		71	32	4 5	က လ (5 C 2 C	9	15	9	9 7	595	537
ės os		ج ب ب																			Earned	a		25		35	-	<u>0</u> (<u>م</u> د	270	. 4	. თ	-	/ c		257
,		- LC) O ,									50 537 66 595	ed by E	0	1 25	38	88	12	4	8 5	9 6	12	i €	9	တ	75		435
BB Hbp	15	ر ا	52.	38	23	34	8 5	20	c	۰ د	- -	c	χo -	— c	0 0	> 0	۰ د	<u> </u>		257 5 259 6	s Sort	۵	37	45	40	16	17	ල ල	25	35	<u>i</u> €	9	တ	75		489 4
<u>8</u>	53	57 20 20	27	15	40	21	27	20	c	۰ م	- 1	- 4	=	ე ∠		- c)	0		455 266 2	l game	_	-	87	77	20	37	29	გ <u></u>	4 7 2	25	<u>26</u>	16	17		716 4
壬	11	- 60	12	0	_	13	8 9	<u>∞</u>	-	(o ,	L	ဂ ဇ	>	> <	> 0)	0		36 2	₹	0	= -	<u>-</u>	7.7	9.5	3.2	2.5	7.0	7.6	100	20.	1.	11.1		_
SEASON 2B 3B F	ကျ	n ←	- 10		7	0	7	-	c	> 0	0	> 0	> c	> <	> <	> 0	> (0		6 6		SEASON Sv		101.1		~ —									4	1 562.
SEA BB	19	<u>ა</u> ლ	<u> </u>	၁ တ	0	71	16	-	_	_ \	- c	N (ω 4	— c	7 +	- <	> (0	0	137	į					`										4
Ξ	9	8 6	8 8	12	29	75	72	2	L	ဂ (~ ~	ر ا	4 -	4 1	ဂ င	7 0	O (0	0	716 540		S			0									00		
~	20	8 4 4 7	80	47	34	52	20	20	c	η,	- c	٥ ۽	Ξ '	ဂ ဂ	ა ∠	- c	O	0	0	300		٥	- 1	18 2						2 6			0	00		65 0
AB	259	283	253	220	212	238	245	239	7	<u>+</u> 1	_ 0	8 8	200	7 6	S 5	<u>+</u> 1	_ (9	7	2317		Ann Co	1	18		30							œ	10		65 6
G-6S	63-62	55-46 64-64	65-65	62-61	35-65	65-64	61-61	2-62		10-1	0-6	32-5	6-19	14-4	200	1-07	ဂ -၈	2-0	- 1	65-65 65-65		V I W		8-4	o P	6-1	o,	ကု၊	ဂ္ -		1 Ó	으	o o	0-0	2 8	18-47
	.351								1	700				2 2	107	5 6	000	000		309 (245 (Υ ΔΟ Ε		3.20 8										9.53 0		6.96 18
_	دن د	.ن د.	. c.	i wi	ω.	نن				. ن	i. c	i c				°	<u> </u>	<u>ء</u> .	0.	دن د <i>ر</i> ا] (r.		4	2	സ <u>്</u>	د. ر	4. <	 1. rc	7	7		o, f	- 4	9
		ī	5		am		6 Montgomery, Braden		3	_			ent	;;;	Mediu)e				lu.				.		nmy	Araden	45 Meier, Max			an		
	, Brett	12 Iroy, Iommy 31 Graham Carter	rock.	ddie	on, Ad	25 Huff, Kody	nery, I	Drew	F	24 Haskins, Trevol	Grant -	42 Lomuscio, Joe	16 Martinez, vincent	wen	o Kreizschmar, Ausun	21 Saulli, Cilalle	Gargus, Henry	berto	29 Hinkelman, Cole				76 Mathews Quinn	3, Alex)rew	Zyan	30 Pancer, Brandt	23 Dixon, Joey	(e, lor	y nerv	ار اعد	Cody	Justin	20 Fleischli, Nathan	NICOIA	
ē	33 Barrera, Brett	12 Troy, Tommy 31 Graham Cad	nes B	22 Park, Eddie	rampt	uff, Ko	ontgor	Bowser, Drew		askins	15 Burton, Grant	omnsc	lartine	I Cobb, Owen	erzsci	anıı,	argus,	Rios, Alberto	inkelm	Totals Opponents		Š	athew	28 Williams, Alex	49 Dowd, Drew	Bruno, Ryan	ancer,		Kour	So Uper, 1y 6 Montgom	leier.	18 Jensen, Cody	13 Moore, Justin	leischl	Upez,	Opponents
Player	33 B	37.	7	22 P	10 C	25 H	ğ 9	2 B(24 H	15 B	42 L	2 0	ر ا ا	υ <u>ς</u> Σ ο	0 0		11 12	29 H	Totals Oppon		Dlayer	26 \	28 V	49 D	34 B	30 P	23 D	ر ا ا	ე ე 	45 M	18 J	13 N	20 F	Totals	Opp



2022 Stanford Baseball Game Results for Stanford (as of Jun 27, 2022) (All games)



Date	Opponent		Score	Inns	Overall	Pac-12	Pitcher of record	Attend	Time
Feb 18, 2022	CAL STATE FULLERTON	W	1-0	9	1-0-0	0-0-0	Williams,A (W 1-0)	1244	2:14
Feb 19, 2022	CAL STATE FULLERTON	L	0-11	9	1-1-0	0-0-0	Mathews,Q (L 0-1)	2304	2:55
Feb 20, 2022	CAL STATE FULLERTON	W	11-1	9	2-1-0	0-0-0	Dowd,D (W 1-0)	1488	3:33
Feb 22, 2022	SANTA CLARA	W	5-0	9	3-1-0	0-0-0	Uber,T (W 1-0)	1203	2:43
# Feb 25, 2022	vs Louisiana	W	5-1	9	4-1-0	0-0-0	Williams, A (W 2-0)	1125	2:42
# Feb 27, 2022	vs Indiana	W	13-0	7	5-1-0	0-0-0	Dowd,D (W 2-0)	1033	2:41
# Feb 27, 2022	vs #2 Arkansas	W	5-0	9	6-1-0	0-0-0	Mathews,Q (W 1-1)	3453	3:32
Feb 28, 2022	at UTSA	L	5-6	(10)	6-2-0	0-0-0	O'Rourke,T (L 0-1)	408	4:38
Mar 04, 2022	CSUN	L	3-9	9	6-3-0	0-0-0	Williams,A (L 2-1)	805	3:10
Mar 05, 2022	CSUN	w	6-2	9	7-3-0	0-0-0	Mathews,Q (W 2-1)	1149	2:52
Mar 06, 2022	CSUN	W	3-2	9	8-3-0	0-0-0	Dixon,J (W 1-0)	1161	2:38
* Mar 11, 2022	OREGON	L	3-4	9	8-4-0	0-1-0	O'Rourke,T (L 0-2)	1309	3:30
* Mar 12, 2022	OREGON	L	13-16	9	8-5-0	0-2-0	Montgomery,B (L 0-1)	1511	4:26
* Mar 13, 2022	OREGON	W	10-6	9	9-5-0	1-2-0	Dowd,D (W 3-0)	1603	3:34
* Mar 19, 2022	at #16 Arizona	L	2-3	9	9-6-0	1-3-0	O'Rourke,T (L 0-3)	4330	2:42
* Mar 20, 2022	at #16 Arizona	L	5-6	9	9-7-0	1-4-0	Dixon,J (L 1-1)	3305	3:08
* Mar 21, 2022	at #11 Arizona	L	3-10	9	9-8-0	1-5-0	Uber,T (L 1-1)	2618	3:21
* Mar 25, 2022	WASHINGTON STATE	W	8-7	(12)	10-8-0	2-5-0	Bruno,R (W 1-0)	1179	5:28
* Mar 26, 2022	WASHINGTON STATE WASHINGTON STATE	W	7-1	9	11-8-0	3-5-0	Mathews,Q (W 3-1)	1313	2:37
* Mar 27, 2022	WASHINGTON STATE	W	8-3	9	12-8-0	4-5-0	Dowd,D (W 4-0)	1274	3:08
* Apr 01, 2022	at #3 Oregon State	W	1-0	(10)	13-8-0	5-5-0	Dixon,J (W 2-1)	3756	3:20
* Apr 02, 2022	at #3 Oregon State	L	2-3	(11)	13-9-0	5-6-0	Dixon,J (L 2-2)	3918	4:05
* Apr 03, 2022	at #3 Oregon State	W	8-5	9	14-9-0	6-6-0	Mathews,Q (W 4-1)	3735	3:04
Apr 05, 2022 Apr 05, 2022	0		1-8			6-6-0		891	3:04
. ,	SAINT MARY'S	L	8-0	9	14-10-0		Montgomery,B (L 0-2)		2:11
* Apr 08, 2022 * Apr 09, 2022	ARIZONA STATE	W		9	15-10-0	7-6-0	Williams,A (W 3-1) O'Rourke,T (W 1-3)	1550	3:31
' '	ARIZONA STATE	W	10-6		16-10-0	8-6-0		1681	
* Apr 10, 2022	ARIZONA STATE	W	16-10	9	17-10-0	9-6-0	Mathews,Q (W 5-1)	1969	3:33
Apr 12, 2022	SAN FRANCISCO	W	6-5	9	18-10-0	9-6-0	Bruno,R (W 2-0)	969	3:26
* Apr 14, 2022	at #12 UCLA	W	9-1	9	19-10-0	10-6-0	Williams,A (W 4-1)	641	3:20
* Apr 15, 2022	at #12 UCLA	L	4-5	9	19-11-0	10-7-0	O'Rourke,T (L 1-4)	1494	3:06
* Apr 16, 2022	at #12 UCLA	W	11-0	9	20-11-0	11-7-0	Mathews,Q (W 6-1)	1334	3:37
Apr 19, 2022	at Cal Poly	W	10-8	9	21-11-0	11-7-0	Jensen,C (W 1-0)	2738	3:37
Apr 22, 2022	vs Grand Canyon	W	11-1	9	22-11-0	11-7-0	Williams,A (W 5-1)	219	2:28
Apr 23, 2022	vs Grand Canyon	L	1-5	9	22-12-0	11-7-0	O'Rourke,T (L 1-5)	311	2:32
Apr 23, 2022	at San Diego State	W	9-6	9	23-12-0	11-7-0	Uber,T (W 2-1)	712	3:55
Apr 24, 2022	at San Diego State	W	6-4	9	24-12-0	11-7-0	Bruno,R (W 3-0)	822	3:36
* Apr 29, 2022	at Washington	L	3-4	9	24-13-0	11-8-0	Dixon,J (L 2-3)	908	3:10
* Apr 30, 2022	at Washington	W	6-2	9	25-13-0	12-8-0	Dowd,D (W 5-0)	1332	3:15
* May 01, 2022	at Washington	L	10-11	9	25-14-0	12-9-0	Bruno,R (L 3-1)	1210	3:50
May 03, 2022	UC DAVIS	W	16-6	9	26-14-0	12-9-0	Dixon,J (W 3-3)	948	3:11
* May 06, 2022	CALIFORNIA	W	6-2	9	27-14-0	13-9-0	Williams,A (W 6-1)	2242	2:27
* May 07, 2022	CALIFORNIA	W	8-7	9	28-14-0	14-9-0	Mathews,Q (W 7-1)	2634	3:41
* May 08, 2022	CALIFORNIA	W	11-3	9	29-14-0	15-9-0	Uber,T (W 3-1)	1725	3:14
May 10, 2022	at San Francisco	W	9-7	9	30-14-0	15-9-0	Meier,M (W 1-0)	127	3:38
* May 13, 2022	at Utah	W	5-0	9	31-14-0	16-9-0	Williams,A (W 7-1)	1454	2:32
* May 14, 2022	at Utah	W	8-2	9	32-14-0	17-9-0	Dixon,J (W 4-3)	1517	2:49
* May 15, 2022	at Utah	W	7-6	9	33-14-0	18-9-0	Mathews,Q (W 8-1)	1312	3:15
May 17, 2022	at Santa Clara	W	19-0	9	34-14-0	18-9-0	O'Rourke,T (W 2-5)	476	3:08
* May 19, 2022	USC	W	7-1	9	35-14-0	19-9-0	Williams,A (W 8-1)	1598	2:23
* May 20, 2022	USC	W	22-3	9	36-14-0	20-9-0	Dixon,J (W 5-3)	1707	2:58
* May 21, 2022	USC	W	12-5	9	37-14-0	21-9-0	Dowd,D (W 6-0)	1989	2:45
^ May 25, 2022	vs Arizona State	W	6-3	9	38-14-0	21-9-0	Bruno,R (W 4-1)	2044	3:11
^ May 26, 2022	vs Arizona	W	15-8	9	39-14-0	21-9-0	Pancer,B (W 1-0)	3174	4:24
^ May 28, 2022	vs Arizona	W	5-4	9	40-14-0	21-9-0	Dixon,J (W 6-3)	3321	3:03
^ May 29, 2022	vs #4 Oregon State	W	9-5	9	41-14-0	21-9-0	Bruno,R (W 5-1)	4024	3:41
\$ Jun 03, 2022	BINGHAMTON	W	20-7	9	42-14-0	21-9-0	O'Rourke,T (W 3-5)	1744	3:17
\$ Jun 04, 2022	#13 TEXAS STATE	L	2-5	9	42-15-0	21-9-0	Williams,A (L 8-2)	2456	3:08
\$ Jun 05, 2022	#20 UC SANTA BARBARA	W	8-4	9	43-15-0	21-9-0	Mathews,Q (W 9-1)	1774	3:30
\$ Jun 05, 2022	#13 TEXAS STATE	W	8-4	9	44-15-0	21-9-0	Uber,T (W 4-1)	1615	3:11
\$ Jun 06, 2022	#13 TEXAS STATE	W	4-3	9	45-15-0	21-9-0	Pancer,B (W 2-0)	2647	3:23
& Jun 11, 2022	CONNECTICUT	L	12-13	9	45-16-0	21-9-0	Williams,A (L 8-3)	2673	3:31
& Jun 12, 2022	CONNECTICUT	w	8-2	9	46-16-0	21-9-0	Pancer,B (W 3-0)	2756	3:20
& Jun 13, 2022	CONNECTICUT	W	10-5	9	47-16-0	21-9-0	Bruno,R (W 6-1)	2689	3:46
% Jun 18, 2022	vs #23 Arkansas	L	2-17	9	47-17-0	21-9-0	Williams,A (L 8-4)	24337	3:30
% Jun 20, 2022	vs #25 Auburn	L	2-6	9	47-18-0	21-9-0	Mathews,Q (L 9-2)	23594	3:26
,,, , , , , , , , , , , , , , , , , ,			_ 0	,	20 0			2000 1	0.20

⁽⁾ extra inning game



2022 Stanford Baseball Cal State Fullerton at #6 Stanford Feb 18, 2022 at Stanford, Calif. (Sunken Diamond)



2022 Stanford Baseball Cal State Fullerton at #6 Stanford Feb 19, 2022 at Stanford, Calif. (Sunken Diamond)



Cal State Fullerton 0 (0-1)

Stanfo	 /a ^\

Player	ab	r	h	rbi	bb	so	ро	а	lob	Player	ab	r	h	rbi	bb	so	ро	а	lob
White, Carter cf	3	0	2	0	1	0	2	0	0	Park, Eddie If	3	0	1	0	1	0	1	1	0
Lew, Zach 3b	4	0	1	0	0	0	0	4	1	Troy, Tommy 2b	4	1	0	0	0	1	1	1	0
Connor, Caden 1b	3	0	0	0	1	0	12	0	0	Jones, Brock cf	3	0	1	0	0	1	9	0	0
Nankil, Nate rf	4	0	1	0	0	1	1	0	3	Huff, Kody c	2	0	0	0	1	0	5	0	0
Bobo, Brendan dh	3	0	1	0	1	2	0	0	0	Bowser, Drew 3b	3	0	0	0	0	1	0	2	2
Lyon, Jackson If	3	0	0	0	0	0	3	0	1	Graham, Carter 1b	3	0	0	0	0	0	5	1	2
Gentry, Jake ph	1	0	0	0	0	1	0	0	0	Martinez, Vincent dh	3	0	0	0	0	0	0	0	0
Cruz, JJ 2b	4	0	0	0	0	1	2	4	2	Cobb, Owen rf	3	0	0	0	0	0	4	0	0
Urman, Cole c	3	0	0	0	0	0	4	1	0	Lomuscio, Joe rf	0	0	0	0	0	0	1	0	0
Navyac, J.T. ss	3	0	0	0	0	0	0	5	0	Crampton, Adam ss	3	0	0	0	0	1	0	2	0
Repetti, Cameron p	0	0	0	0	0	0	0	0	0	Williams, Alex p	0	0	0	0	0	0	0	0	0
Wambold, James p	0	0	0	0	0	0	0	0	0	Uber, Ty p	0	0	0	0	0	0	0	0	0
Howitt, Josh p	0	0	0	0	0	0	0	0	0	Dixon, Joey p	0	0	0	0	0	0	1	0	0
Totals	31	0	5	0	3	5	24	14	7	O'Rourke, Tommy p	0	0	0	0	0	0	0	0	0
										Montgomery, Braden p	0	0	0	0	0	0	0	0	0
										Totals	27	- 1	2	0	2	- 4	27	7	

Score by Innings Cal State Fullerton Stanford

E - Navyac, J.T.(1). DP - STAN 1. LOB - CSF 7; STAN 4. SB - Troy,T(1).

Cal State Fullerton	ip	h	r	er	bb	so	ab	bf	np	p Stanford	ip	h	r	er	bb	so	ab	bf	np
Repetti, Cameron	6.0	2	1	0	2	3	21	23	67	Williams, Alex	3.0	2	0	0	0	1	11	11	39
Wambold, James	1.1	0	0	0	0	0	4	4	10	to Uber, Ty	2.0	1	0	0	0	1	7	7	27
Howitt, Josh	0.2	0	0	0	0	1	2	2	7	7 Dixon, Joey	2.2	1	0	0	2	0	8	10	33
										O'Rourke, Tommy	0.1	1	0	0	1	1	2	3	12
										Montgomery Braden	1.0	0	0	0	0	2	3	3	15

Win - Williams, A (1-0). Loss - Repetti, C. (0-1). Save - Montgomery, B (1).

WP - O'Rourke, T(1). Inherited runners/scored: O'Rourke, T 1/0. Pitches/strikes: Repetti, C. 67/44; Wambold, J. 10/6; Howitt, J. 7/5; Williams, A 39/27; Uber, T 27/13; Dixon, J 33/20; O'Rourke, T 12/6; Montgomery, B 15/12.

Umpires - HP: Greg Charles 1B: Mark Buchanan 2B: Stephen Barga 3B: Randy Sutton Start: 2:11 PM Time: 2:14 Attendance: 1244 Weather: 68 Degrees, Clear Sky

Cal State Fullerton 11 (1-1)

Stanford 0 (1-1)

Player	ab	r	h	rbi	bb	so	ро	а	lob	Player	ab	r	h	rbi	bb	so	ро	а	lot
Hale, Damone cf	5	2	4	1	0	1	1	0	0	Park, Eddie lf	3	0	1	0	0	1	1	0	- (
Lew, Zach 3b	4	2	3	1	1	1	0	3	0	Lomuscio, Joe ph/rf	1	0	0	0	0	1	0	0	0
Connor, Caden 1b	3	1	1	4	2	2	6	1	0	Troy, Tommy 2b	3	0	0	0	0	1	2	2	(
Cruz, JJ 1b	0	0	0	0	0	0	3	0	0	Kretzschmar, Austin ph/2b	0	0	0	0	1	0	0	0	(
Nankil, Nate rf	3	0	0	1	1	1	2	1	2	Jones, Brock cf	3	0	1	0	0	0	2	0	2
Schell, Austin dh	5	2	3	2	0	2	0	0	0	Burton, Grant ph/cf	1	0	0	0	0	0	0	0	0
White, Carter If	4	0	0	0	0	1	1	0	2	Huff, Kody c	2	0	0	0	1	0	3	4	0
Haley, Jack ph/2b	1	0	0	0	0	1	0	1	3	Saum, Charlie c	1	0	0	0	0	0	3	0	0
Urman, Cole c	5	1	1	0	0	0	7	0	0	Bowser, Drew 3b	3	0	0	0	0	2	0	2	(
Gentry, Jake c	0	0	0	0	0	0	0	0	0	Barrera, Brett 3b	1	0	0	0	0	0	1	0	0
Lyon, Jackson 2b/lf	5	1	2	2	0	1	4	0	0	Graham, Carter 1b	3	0	1	0	0	1	12	0	0
Pigford, Deylan If	0	0	0	0	0	0	0	0	0	Hinkelman, Cole ph	1	0	0	0	0	0	0	0	0
Navyac, J.T. ss	5	2	2	0	0	0	3	4	0	Martinez, Vincent dh	3	0	0	0	0	0	0	0	2
Stultz, Tyler p	0	0	0	0	0	0	0	1	0	Cobb, Owen rf/lf	3	0	1	0	0	0	1	0	0
Vargas, Jake p	0	0	0	0	0	0	0	0	0	Crampton, Adam ss	3	0	0	0	0	1	2	4	0
Meyer, Gavin p	0	0	0	0	0	0	0	0	0	Mathews, Quinn p	0	0	0	0	0	0	0	0	0
Gomez, Samuel p	0	0	0	0	0	0	0	0	0	Meier, Max p	0	0	0	0	0	0	0	0	(
Chester, Fynn p	0	0	0	0	0	0	0	0	0	Pancer, Brandt p	0	0	0	0	0	0	0	0	(
Totals	40	11	16	11	4	10	27	11	7	Moore, Justin p	0	0	0	0	0	0	0	0	(
										Bruno, Ryan p	0	0	0	0	0	0	0	0	(
										Lopez, Nicolas p	0	0	0	0	0	0	0	0	(
										Totals	31	0	4	0	2	7	27	12	6

1 2 3 4 5 6 7 8 9 R H E
0 0 3 6 0 0 2 0 0 11 16 2
0 0 0 0 0 0 0 0 0 0 0 0 0 4 0 Score by Innings

E - Lvon, J.(1): Navvac, J.T.(2), DP - CSF 1: STAN 2, LOB - CSF 7: STAN 6, 2B - Hale, D.: Lew, Z.(1): Lvon,

J.(1). HR - Connor, C.(1); Schell, A.. SF - Nankil, N.(1).

Cal State Fullerton	ip	h	r	er	bb	so	ab	bf	np	Stanford	ip	h	r	er	bb	so	ab	bf	np
Stultz, Tyler	5.0	4	0	0	1	3	20	21	62	Mathews, Quinn	3.0	4	3	3	2	4	12	15	68
Vargas, Jake	1.0	0	0	0	0	2	3	3	14	Meier, Max	0.1	3	3	3	0	0	4	4	11
Meyer, Gavin	1.0	0	0	0	0	1	3	3	8	Pancer, Brandt	0.2	3	3	3	0	1	5	5	15
Gomez, Samuel	1.0	0	0	0	1	1	2	3	13	Moore, Justin	3.0	5	2	2	0	2	12	12	33
Chester, Fynn	1.0	0	0	0	0	0	3	3	9	Bruno, Ryan	1.0	1	0	0	2	3	4	6	29
										Lopez, Nicolas	1.0	0	0	0	0	0	3	3	17

Win - Stultz, T. (1-0). Loss - Mathews,Q (0-1). Save - None.
PB - Huff,K(1). Inherited runners/scored: Pancer,B 3/3. Pitches/strikes: Stultz, T. 62/41; Vargas, J. 14/8; Meyer, G. 8/7; Gomez, S. 13/9; Chester, F. 9/7; Mathews,Q 68/42; Meier,M 11/7; Pancer,B 15/9; Moore,J 33/22; Bruno,R

Umpires - HP: Mark Buchanan 1B: Stephen Barga 2B: Randy Sutton 3B: Greg Charles Start: 2:08 PM Time: 2:55 Attendance: 2304 Weather: 73 Degrees, Clear Sky



2022 Stanford Baseball Cal State Fullerton at #6 Stanford Feb 20, 2022 at Stanford, Calif. (Sunken Diamond)



Santa Clara at #6 Stanford

Stanford 5 (3-1)



Cal State Fullerton 1 (1-2)

Stanford 11 (2-1)

Player	ab	r	h	rbi	bb	so	ро	а	lob	Player	ab	r	h	rbi	bb	so	ро	а	lob
Hale, Damone cf	4	1	1	0	0	1	5	0	0	Park, Eddie If	3	0	3	0	2	0	3	0	0
Lew, Zach 3b	3	0	0	0	1	1	0	3	0	Burton, Grant ph/cf	1	0	1	0	0	0	0	0	0
Connor, Caden 1b	3	0	0	0	1	0	5	0	2	Troy, Tommy 2b	3	0	1	0	2	1	1	4	1
Nankil, Nate rf	2	0	0	0	0	1	1	0	0	Cobb, Owen ph/2b	1	0	0	0	0	0	0	0	2
Pigford, Deylan rf	1	0	0	0	0	1	2	0	0	Jones, Brock cf	2	0	0	0	3	1	3	0	0
Schell, Austin dh	3	0	0	0	0	1	0	0	0	Lomuscio, Joe lf	0	0	0	0	0	0	0	0	0
Bobo, Brendan ph	1	0	0	0	0	1	0	0	0	Huff, Kody c	4	1	1	0	1	1	6	1	5
Lyon, Jackson 2b	3	0	1	0	0	0	3	2	2	Bowser, Drew 3b	3	2	1	0	1	0	0	0	4
Cruz, JJ 2b	1	0	0	0	0	1	0	0	0	Kretzschmar, Austin ph/3b	0	1	0	0	1	0	0	0	0
Urman, Cole c	3	0	0	0	0	0	3	2	1	Graham, Carter 1b	3	3	2	1	1	0	9	2	0
Gentry, Jake c	0	0	0	0	0	0	1	0	0	Hinkelman, Cole ph	1	0	0	0	0	1	0	0	0
White, Carter If	3	0	1	0	0	0	3	1	0	Gargus, Henry 1b	0	0	0	0	0	0	0	0	0
Navyac, J.T. ss	2	0	0	0	0	0	1	1	0	Montgomery, Braden rf	5	3	3	6	0	1	3	0	0
Haley, Jack ss	0	0	0	0	0	0	0	0	0	Barrera, Brett dh	5	0	1	1	0	0	0	0	0
Rodriguez, Christian p	0	0	0	0	0	0	0	1	0	Crampton, Adam ss	5	1	2	2	0	0	0	3	0
Josten, Timothy p	0	0	0	0	0	0	0	0	0	Dowd, Drew p	0	0	0	0	0	0	2	2	0
Wambold, James p	0	0	0	0	0	0	0	0	0	Jensen, Cody p	0	0	0	0	0	0	0	0	0
Howitt, Josh p	0	0	0	0	0	0	0	0	0	O'Rourke, Tommy p	0	0	0	0	0	0	0	1	0
Jones, Peyton p	0	0	0	0	0	0	0	0	0	Bruno, Ryan p	0	0	0	0	0	0	0	0	0
Vargas, Jake p	0	0	0	0	0	0	0	0	0	Totals	36	11	15	10	11	5	27	13	12
Gomez, Samuel p	0	0	0	0	0	0	0	0	0										
Weisberg, Michael p	0	0	0	0	0	0	0	0	0										
Yates, Evan p	0	0	0	0	0	0	0	0	0										
Totals	29	1	3	0	2	7	24	10	5										

Score by Innings 0 0 0 0 0 0 1 0 0 0 **1 3 1** 0 0 0 0 **2** 0 2 5 2 X **11 15 1** Stanford

E - Navyac, J.T.(3); Dowd, D. DP - CSF 2; STAN 1. LOB - CSF 5; STAN 12. 2B - Hale, D.(2); Lyon, J.(2); Graham,C(1). 3B - Barrera,B(1). HR - Montgomery,B 2(2). HBP - Nankil, N., SH - Navyac, J.T.(1). SB - Park,E(1); Troy,T(2); Montgomery,B(1); Crampton,A(1). CS - Park,E(1).

Cal State Fullerton	ip	h	r	er	bb	so	ab	bf	np
Rodriguez, Christian	4.0	3	2	2	5	2	13	18	67
Josten, Timothy	0.1	2	0	0	1	1	3	4	17
Wambold, James	1.1	2	2	2	0	0	5	5	13
Howitt, Josh	0.1	1	0	0	0	1	2	2	12
Jones, Peyton	0.1	2	2	2	0	0	3	3	10
Vargas, Jake	0.1	2	3	3	1	0	3	4	19
Gomez, Samuel	0.0	0	0	0	1	0	0	1	8
Weisberg, Michael	0.2	1	2	2	3	1	3	6	31
Yates, Evan	0.2	2	0	0	0	0	4	4	14

Stanford	ip	h	r	er	bb	so	ab	bf	np
Dowd, Drew	5.2	3	1	1	2	4	19	23	80
Jensen, Cody	1.1	0	0	0	0	0	4	4	10
O'Rourke, Tommy	1.0	0	0	0	0	0	3	3	8
Bruno, Ryan	1.0	0	0	0	0	3	3	3	15

Win - Dowd,D (1-0). Loss - Rodriguez, C (0-1). Save - None.

We Josten, T. J.; Gomez, S. (J.); Weisberg, M.; Dowd, D. HBP - by Dowd, D. (Nankil, N.). Inherited runners/scored:
Wambold, J. 3(9; Vargas, J. 12/2; Gomez, S. 1/1; Weisberg, M. 1/0; Jensen, C. 2(9. Pitches/strikes: Rodriguez, C. 17/3; Jesten, T. 17/9; Wambold, J. 13/8; Howitt, I. 12/8; Jensen, P. 10/5; Vargas, J. 19/9; Gomez, S. 8/4;
Weisberg, M. 31/19; Yates, E. 14/6; Dowd, D. 80/50; Jensen, C. 10/5; O'Rourker, T. 8/7; Brunn, R. 15/10.

Umpires - HP: Stephen Barga 1B: Randy Sutton 2B: Greg Charles 3B: Mark Buchanan Start: 1:06 FM Time: 3:33 Attendance: 1488 Weather: 59 Degrees, Cloudy Gomez, S. faced 1 batter in the 7th.



2022 Stanford Baseball Feb 22, 2022 at Stanford, Calif. (Sunken Diamond)

Santa Clara 0 (1-3)

Player	ab	r	h	rbi	bb	so	ро	а	lob	Player	ab	r	h	rbi	bb	so	ро	а	lob
BERRING, JonJon If	2	0	1	0	0	0	1	0	0	Park, Eddie lf	4	1	1	0	1	1	0	0	3
HENRIQUES,Connor If	1	0	0	0	0	1	0	0	0	Troy, Tommy 2b	5	0	1	0	0	3	2	0	0
O'HARA,Michael rf	4	0	0	0	0	1	2	0	0	Jones, Brock cf	3	0	2	3	2	1	3	1	0
BRIGMAN,Coleman cf	3	0	0	0	1	3	0	0	1	Huff, Kody c	5	0	1	0	0	3	10	4	1
JEW,Matt 3b	3	0	1	0	0	0	0	1	1	Bowser, Drew 3b	4	1	0	0	1	1	0	2	4
LANCE,Eamonn 1b	3	0	0	0	0	1	13	0	1	Graham, Carter 1b	4	0	1	0	0	1	8	0	3
MANZO,Efrain dh	3	0	1	0	0	0	0	0	0	Montgomery, Braden rf/p	3	1	1	1	0	0	1	0	0
BRIGMAN, Dawson 2b	3	0	0	0	0	2	0	3	0	Barrera, Brett dh	4	1	1	0	0	0	0	0	0
CHRISTOFORI,Cal c	3	0	0	0	0	2	6	3	0	Lomuscio, Joe rf	0	0	0	0	0	0	0	0	0
POSS,Nick c	0	0	0	0	0	0	2	0	0	Crampton, Adam ss	3	1	1	1	1	1	3	0	1
LAMBEAU,Alex ss	3	0	0	0	0	1	0	1	0	Uber, Ty p	0	0	0	0	0	0	0	0	0
REELFS,Alex p	0	0	0	0	0	0	0	1	0	Dixon, Joey p	0	0	0	0	0	0	0	1	0
SANDO,Nick p	0	0	0	0	0	0	0	1	0	Jensen, Cody p	0	0	0	0	0	0	0	0	0
SOUZA,August p	0	0	0	0	0	0	0	0	0	Mathews, Quinn p	0	0	0	0	0	0	0	0	0
DAVIS,Drake p	0	0	0	0	0	0	0	0	0	Totals	35	5	9	5	5	11	27	8	12
CONNOLLY,Cade p	0	0	0	0	0	0	0	0	0										
Totals	28	0	3	0	1	11	24	10	3										

Score by Innings

E - BRIGMAN C(1); BRIGMAN D(3). DP - STAN 1. LOB - SCU 3; STAN 12. 2B - Jones,B(1). 3B - Jones,B(1). HBP -BERRING; Montgomery,B. SB - Troy,T 2(4); Jones,B(1). CS - BERRING(1).

Santa Clara	ip	h	r	er	bb	so	ab	bf	np	Stanford	ip	h	r	er	bb	so	ab	bf	np
REELFS,Alex	3.1	3	2	2	4	1	14	18	63	Uber, Ty	4.0	2	0	0	1	5	13	14	66
SANDO,Nick	1.2	3	3	1	1	4	9	10	42	Dixon, Joey	2.0	1	0	0	0	1	6	7	19
SOUZA,August	1.0	1	0	0	0	3	4	4	16	Jensen, Cody	1.0	0	0	0	0	0	3	3	8
DAVIS,Drake	1.0	1	0	0	0	1	4	5	17	Mathews, Quinn	1.0	0	0	0	0	3	3	3	13
CONNOLLY, Cade	1.0	1	0	0	0	2	4	4	17	Montgomery, Braden	1.0	0	0	0	0	2	3	3	15

Win - Uber,T (1-0), Loss - REELFS (0-1), Save - None,

WP - SANDO(1), HBP - by Dixon, J (BERRING); by DAVIS (Montgomery,B), PB - Huff,K(2), Inherited runners/scored: SANDO 2/2. Pitches/strikes: REELFS 63/32; SANDO 42/26; SOUZA 16/11; DAVIS 17/9; CONNOLLY 17/12; Uber,T 66/42; Dixon,J 19/11; Jensen, C 8/6; Mathews, Q 13/9; Montgomery, B 15/11.

Umpires - HP: Gary DiFabio 1B: Scott Letendre 2B: Jason Venzon 3B: Sid Aguilar Start: 6:07 PM Time: 2:43 Attendance: 1203 Weather: 48 Degrees, Cloudy



2022 Stanford Baseball Louisiana vs #6 Stanford Feb 25, 2022 at Round Rock, Texas (Dell Diamond)



2022 Stanford Baseball Indiana vs #6 Stanford Feb 27, 2022 at Round Rock, Texas (Dell Diamond)



Stanford 5 (4-1) ouisiana 1 (3-2)

Player	ab	r	h	rbi	bb	so	ро	а	lob	Player	ab	r	h	rbi	bb	so	ро	a	lob
Marusak, Max cf	2	1	1	0	0	1	2	0	0	Park, Eddie lf	3	1	2	0	1	1	1	0	0
Hood, Heath ph/rf	2	0	1	0	0	1	1	0	1	Troy, Tommy 2b	4	0	0	0	0	2	3	1	0
Robertson, Tyler rf/cf	4	0	1	1	0	1	1	0	0	Jones, Brock cf	4	0	1	0	0	1	1	0	0
DeBarge, Kyle ss	3	0	0	0	0	0	1	3	0	Huff, Kody c	4	2	2	2	0	0	12	0	2
Roccaforte, Carson 1b	3	0	0	0	1	1	9	0	0	Bowser, Drew 3b	3	0	0	0	0	0	0	2	0
Kimple, Connor dh	4	0	0	0	0	1	0	0	2	Graham, Carter 1b	2	0	0	1	0	0	8	0	0
Willis, CJ If	3	0	0	0	0	2	1	0	0	Montgomery, Braden rf/p	3	0	0	0	0	3	1	0	0
Rincones, Warnner 3b	3	0	1	0	0	0	0	1	0	Barrera, Brett dh	3	1	2	1	0	0	0	0	0
Brock, Julian c	3	0	1	0	0	2	8	2	0	Lomuscio, Joe rf	0	0	0	0	0	0	0	0	0
Lada, Bobby 2b	3	0	0	0	0	1	1	3	1	Crampton, Adam ss	3	1	1	0	0	1	1	1	0
Ray, Tommy p	0	0	0	0	0	0	0	1	0	Williams, Alex p	0	0	0	0	0	0	0	1	0
Theut, Dylan p	0	0	0	0	0	0	0	0	0	Dixon, Joey p	0	0	0	0	0	0	0	1	0
Bonds, Bo p	0	0	0	0	0	0	0	0	0	Jensen, Cody p	0	0	0	0	0	0	0	0	0
Menard, Chipper p	0	0	0	0	0	0	0	0	0	Totals	29	5	8	4	1	8	27	6	2
Totals	30	1	5	1	1	10	74	10											

Score by Innings 1 0 0 0 0 0 0 0 0 0 1 5 0 2 0 1 1 0 0 0 1 X 5 8 0

DP - LA 1. LOB - LA 4; STAN 2. 2B - Rincones, Wa(1); Huff, K(1); Barrera, B(1). 3B - Marusak, Max(1). HR -

Huff,K(1); Barrera,B(1). SH - DeBarge, Kyl(1). SF - Graham,C(1). SB - Lada, Bobby(2).

Louisiana	ip	h	r	er	bb	so	ab	bf	np	Stanford	ip	h	r	er	bb	so	ab	bf	np
Ray, Tommy	4.0	5	4	4	0	4	15	16	72	Williams, Alex	5.0	3	1	1	0	6	17	18	63
Theut, Dylan	3.1	2	1	1	1	3	11	12	56	Dixon, Joey	2.0	1	0	0	0	1	6	6	20
Bonds, Bo	0.1	0	0	0	0	1	1	1	4	Jensen, Cody	1.0	1	0	0	0	1	4	4	19
Menard, Chipper	0.1	1	0	0	0	0	2	2	6	Montgomery, Braden	1.0	0	0	0	1	2	3	4	21

Win - Williams, A (2-0). Loss - Ray, Tommy (0-1). Save - None.

WP - Williams, A 2(2). BK--Ray, Tommy 2(2), Inherited runners/scored: Bonds, Bo 1/0; Menard, Chip 1/0. Pitches/strikes: Ray, Tommy 72/48; Theut, Dylan 56/31; Bonds, Bo 4/3; Menard, Chip 6/5; Williams, A 63/45; Dixon, J 20/14; Jensen, C 19/14; Montgomery, B 21/10.

Umpires - HP: Chris Coskey 1B: John Brammer 2B: Clayton Hamm 3B: Michael Banks

Start: 12:01 pm Time: 2:42 Attendance: 1125 Weather: Overcast, 32F, wind NE 15-20

Game notes:

Game 1 - 2022 Round Rock Classic
First three pitches of Hood's sixth-inning at bat were Marusak, who left

the game (injury) after swinging and missing at third pitch.





Stanford 13 (5-1) Indiana 0 (1-5)

Player	ab	r	h	rbi	bb	so	ро	а	lob	Player	ab	r	h	rbi	bb	so	ро	а	lob
Doanes, Tyler 2b	4	0	0	0	0	2	3	2	0	Park, Eddie lf	3	0	0	0	1	0	1	0	1
Glasser, Phillip ss	3	0	1	0	0	0	0	2	0	Burton, Grant ph/cf	1	0	0	0	0	1	0	0	1
Whalen, Bobby cf	2	0	0	0	1	1	1	0	0	Bowser, Drew 3b	3	0	0	0	0	3	0	0	0
Ellis, Matthew c	3	0	2	0	0	1	4	1	2	Kretzschmar, Austin ph/3b	1	1	1	0	0	0	0	0	0
Tibbitts, Brock 1b	3	0	0	0	0	1	4	0	0	Jones, Brock cf/lf	3	1	0	0	1	0	0	0	3
Colopy, Morgan rf	3	0	2	0	0	1	3	0	0	Huff, Kody c	2	2	1	0	2	1	7	1	0
Pyne, Josh 3b	2	0	0	0	1	1	0	0	1	Saum, Charlie c	0	0	0	0	0	0	1	0	0
Mathison, Carter If	2	0	0	0	0	1	3	0	2	Graham, Carter 1b	4	3	2	1	0	0	7	0	0
Fougerousse, Kip dh	2	0	0	0	0	1	0	0	2	Troy, Tommy 2b	3	2	2	1	0	0	3	3	0
Jessee, Hunter ph	1	0	0	0	0	0	0	0	0	Montgomery, Braden rf	2	2	1	1	1	0	1	0	0
Sharp, Reese p	0	0	0	0	0	0	0	0	0	Lomuscio, Joe ph/rf	1	0	0	0	0	0	1	0	0
Bothwell, Ty p	0	0	0	0	0	0	0	0	0	Barrera, Brett dh	3	0	3	4	0	0	0	0	0
Stahl, Nathan p	0	0	0	0	0	0	0	0	0	Cobb, Owen pr/dh	1	2	1	2	0	0	0	0	0
Totals	25	0	5	0	2	9	18	5	7	Crampton, Adam ss	4	0	3	3	0	0	0	4	1
										Dowd, Drew p	0	0	0	0	0	0	0	0	0
										Dixon, Joey p	0	0	0	0	0	0	0	0	0
										Totals	31	13	14	12	5	5	21	8	- 6

0 0 0 0 0 0 0 0 **0 5 2** 0 2 0 3 3 5 X **13 14 0** Stanford

- Colopy(1); Mathison(1). DP - STAN 1. LOB - IND 7; STAN 6. 2B - Colopy(1); Troy,T(1); Montgomery,B(1);

Cobb,O(1); Crampton,A 2(2). HBP - Mathison. SF - Troy,T(1).

Indiana	ip	h	r	er	bb	so	ab	bf	np	Stanford	ip	h	r	er	bb	so	ab	bf	np
Sharp, Reese	3.1	6	5	5	2	3	16	18	70	Dowd, Drew	4.0	3	0	0	2	8	15	18	79
Bothwell, Ty	1.2	3	3	3	2	1	8	10	42	Dixon, Joey	3.0	2	0	0	0	1	10	10	38
Stahl, Nathan	1.0	5	5	5	1	1	7	9	37										

Win - Dowd, D (2-0). Loss - Sharp (0-1). Save - Dixon, J (1).

WP - Sharp(3); Bothwell(2). HBP - by Dowd,D (Mathison). Inherited runners/scored: Bothwell 2/0. Pitches/strikes: Sharp 70/41; Bothwell 42/25; Stahl 37/23; Dowd,D 79/47; Dixon,J 38/25.

Umpires - HP: Mike Morris 1B: Doug Williams 2B: John Brammer 3B: Chris Coskey

Start: 11:02 am Time: 2:41 Attendance: 1033 Weather: Fair, 46F, wind N 15-20 (39WC)

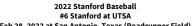
Game notes:

Game 5 - 2022 Karbach Round Rock Classic



2022 Stanford Baseball #6 Stanford vs #2 Arkansas Feb 27, 2022 at Round Rock, Texas (Dell Diamond)







Stanford 5 (6-1) Arkansas 0 (3-2)

Player	ab	r	h	rbi	bb	so	ро	а	lob	Player	ab	r	h	rbi	bb	so	ро	а	lob
Park, Eddie lf	5	1	1	0	0	1	0	0	1	Peyton Stovall 1b	4	0	0	0	0	3	6	0	4
Troy, Tommy 2b	4	0	3	0	1	0	1	1	0	Cayden Wallace 3b	4	0	0	0	0	1	1	2	0
Jones, Brock cf	4	2	1	0	1	1	2	0	0	Robert Moore 2b	3	0	0	0	1	1	3	5	0
Huff, Kody c	4	0	2	0	0	1	14	3	0	Chris Lanzilli dh	3	0	1	0	1	1	0	0	0
Graham, Carter 1b	4	1	1	1	1	3	6	0	0	Michael Turner c	3	0	1	0	1	1	8	2	1
Barrera, Brett dh	5	1	2	3	0	1	0	0	3	Drake Varnado pr	0	0	0	0	0	0	0	0	0
Lomuscio, Joe rf	0	0	0	0	0	0	0	0	0	Braydon Webb cf	2	0	0	0	2	1	0	0	0
Montgomery, Braden rf/p	3	0	0	0	1	1	2	1	5	Brady Slavens rf	4	0	0	0	0	4	1	0	0
Bowser, Drew 3b	2	0	2	0	0	0	0	0	0	Jalen Battles ss	4	0	0	0	0	2	5	4	3
Kretzschmar, Austin pr/3b	1	0	1	0	0	0	0	0	0	Zack Gregory If	2	0	1	0	1	1	3	0	0
Crampton, Adam ss	4	0	0	0	0	0	2	1	1	Hagen Smith p	0	0	0	0	0	0	0	0	0
Mathews, Quinn p	0	0	0	0	0	0	0	1	0	Issac Bracken p	0	0	0	0	0	0	0	0	0
O'Rourke, Tommy p	0	0	0	0	0	0	0	0	0	Heston Tole p	0	0	0	0	0	0	0	0	0
Totals	36	5	13	4	4	8	27	7	10	Elijah Trest p	0	0	0	0	0	0	0	0	0
										Miller Pleimann p	0	0	0	0	0	0	0	0	0
										Totals	20	n	-	0	-	15	27	12	-

 1
 2
 3
 4
 5
 6
 7
 8
 9
 R
 H
 E

 0
 2
 1
 0
 1
 0
 0
 1
 5
 13
 1

 0
 0
 0
 0
 0
 0
 0
 0
 3
 2
 Score by Innings Arkansas

E - Bowser,D(1); Wallace 2(3). DP - STAN 2; ARK 4. LOB - STAN 10; ARK 8. 2B - Kretzschmar(1). HR

Barrera,B(2). HBP - Huff,K; Bowser,D. SB - Jones,B 2(3). CS - Troy,T 2(2).

Stanford	ip	h	r	er	bb	so	ab	bf	np	Arkansas	ip	h	r	er	bb	so	ab	bf	np
Mathews, Quinn	6.0	2	0	0	4	10	20	24	105	Hagen Smith	2.1	6	3	3	2	3	11	14	58
O'Rourke, Tommy	2.0	0	0	0	0	4	5	5	18	Issac Bracken	1.2	0	0	0	1	1	4	6	28
Montgomery, Braden	1.0	1	0	0	2	1	4	6	26	Heston Tole	3.0	5	1	0	0	2	13	13	43
										Elijah Trest	1.1	1	1	1	1	1	5	6	34
										Miller Pleimann	0.2	1	0	0	0	1	3	3	12

Win - Mathews,Q (1-1). Loss - Smith (1-1). Save - None.

WP - Pleimann(1), HBP - by Smith (Huff, K); by Bracken (Bowser, D). Inherited runners/scored: O'Rourke, T 1/0; Bracken 3/0; Tole 1/0; Pleimann 1/1. Pitches/strikes: Mathews, Q 105/62; O'Rourke, T 18/13; Montgomery, B 26/11; Smith 58/33; Bracken 28/16; Tole 43/28; Trest 34/20; Pleimann 12/9.

Umpires - HP: Chris Griffith 1B: Chris Coskey 2B: Mike Morris 3B: Michael Banks Start: 3:00 pm Time: 3:32 Attendance: 3453

Weather: Fair, 56F/13C, wind 5 10-15

Game 4 - 2022 Karbach Round Rock Classic

Game delayed 5 minutes (B4) due to injury (Bowser HBP). Bracken faced 1 batter in the 5th.

Mathews,Q faced 1 batter in the 7th.

F		
E	T	
₹.	3	
U		

Feb 28, 2022 at San Antonio, Texas (Roadrunner Field)



Stanford 5 (6-2) UTSA 6 (7-1)

Player	ab	r	h	rbi	bb	so	ро	а	lob	Player	ab	r	h	rbi	bb	so	ро	а	lob
Park, Eddie lf	5	1	1	0	0	0	2	0	2	Leyton Barry 2b	6	1	1	1	0	1	2	2	4
Kretzschmar, Austin 3b	4	1	1	1	0	1	1	0	0	Jonathan Tapia 3b	3	2	2	0	1	1	0	2	0
Jones, Brock cf	4	0	0	0	1	3	2	0	1	Chase Keng rf	5	0	1	2	0	1	1	0	0
Graham, Carter 1b	5	2	2	3	0	0	3	0	1	Ian Bailey If	4	0	0	0	0	2	4	0	2
Lomuscio, Joe rf	4	1	1	0	0	2	2	0	0	Ryan Flores 1b	4	1	1	1	0	0	6	0	2
Martinez, Vincent dh	3	0	0	0	1	3	0	0	0	Josh Killeen c	5	0	1	0	0	3	14	0	1
Cobb, Owen 2b	3	0	1	1	0	1	1	3	0	Garrett Poston dh	3	1	2	0	1	1	0	0	0
Gargus, Henry ph	1	0	0	0	0	1	0	0	0	Shane Sirdashney cf	5	1	3	2	0	1	2	0	0
Troy, Tommy 2b	0	0	0	0	0	0	0	0	0	Kody Darcy ss	4	0	0	0	0	4	1	3	2
Saum, Charlie c	3	0	0	0	0	2	12	0	1	Ryan Beaird p	0	0	0	0	0	0	0	0	0
Huff, Kody ph/c	0	0	0	0	1	0	2	0	0	Grant Miller p	0	0	0	0	0	0	0	0	0
Crampton, Adam ss	2	0	0	0	2	1	2	1	0	Drake Smith p	0	0	0	0	0	0	0	0	0
Uber, Ty p	0	0	0	0	0	0	0	0	0	Allen Smith p	0	0	0	0	0	0	0	0	0
Moore, Justin p	0	0	0	0	0	0	0	1	0	Daniel Shafer p	0	0	0	0	0	0	0	1	0
Meier, Max p	0	0	0	0	0	0	0	0	0	Reece Easterling p	0	0	0	0	0	0	0	0	0
Bruno, Ryan p	0	0	0	0	0	0	0	0	0	John Chomko p	0	0	0	0	0	0	0	0	0
Jensen, Cody p	0	0	0	0	0	0	0	0	0	Totals	39	6	11	6	2	14	30	8	13
O'Rourke, Tommy p	0	0	0	0	0	0	0	0	0										
Totals	34	5	6	5	5	14	27	5	- 5										

Score by Innings

Note: None out, 2 runners LOB when the game ended.

E - Kretzschmar; Crampton,A 2; Uber,T. DP - STAN 1; UTSA 2. LOB - STAN 5; UTSA 13. 2B - Lomuscio,J; TAPIA; KENG; KILLEEN. 3B - FLORES; POSTON. HR - Graham, C 2. HBP - Kretzschmar; TAPIA; BAILEY; POSTON. SH - DARCY. SF -

Stanford	ip	h	r	er	bb	so	ab	bf	np	UTSA	ip	h	r	er	bb	so	ab	bf	np
Uber, Ty	3.0	5	4	2	0	4	15	17	61	Ryan Beaird	2.0	2	1	1	1	1	7	8	31
Moore, Justin	1.0	2	1	1	0	1	5	6	17	Grant Miller	1.0	0	0	0	1	1	2	4	17
Meier, Max	1.0	2	0	0	0	1	4	5	20	Drake Smith	1.0	1	1	1	1	2	4	5	31
Bruno, Ryan	2.0	1	0	0	1	4	7	8	43	Allen Smith	1.0	1	1	0	0	1	4	4	19
Jensen, Cody	1.0	0	0	0	1	2	3	4	16	Daniel Shafer	2.0	0	0	0	1	4	6	7	29
O'Rourke, Tommy	1.0	1	1	0	0	2	5	6	22	Reece Easterling	1.0	2	2	2	0	1	5	5	15
										John Chomko	2.0	٥	0	Ω	1	4	6	7	76

Win - CHOMKO (1-0). Loss - O'Rourke, T (0-1). Save - None.

WP - Moore, J.; Jensen, C; BEAIRD; SMITH, D.; SMITH, A., HBP - by MILLER, G. (Kretzschmar); by Uber, T (TAPIA); by
Moore, J. (BALEY); by Meier, M (POSTON), PB - KILLEEN. Inherited runners/scored: Moore, J. (1). Pitches/strikes: Uber, T
61/41; Moore, J. 179; Meier, M 20/12; Bruno, R 43/24; Jensen, C. 16/9; O'Rourke, T 22/16; BEAIRD 31/19; MILLER, G. 17/8; SMITH, D. 31/18; SMITH, A. 19/12; SHAFER 29/17; EASTERLING 15/9; CHOMKO 26/14.

Umpires - HP: Javier Cantu 1B: Eric Thompson 3B: Matt Hanson Start: 12:57 pm Time: 4:38 Attendance: 408 Weather: 65 degrees / 2 mph from cf Game notes:

UTSA 1b coach Ryan Aguayo ejected in the bottom of the fourth inning by 1B

umpire Eric Thompson for arguing a call at first.
Uber,T faced 2 batters in the 4th.



2022 Stanford Baseball CSUN at #6 Stanford Mar 04, 2022 at Stanford, Calif. (Sunken Diamond)



CSUN 2 (6-3)

2022 Stanford Baseball CSUN at #6 Stanford

Stanford 6 (7-3)



Stanford 3 (6-3)

Player	ab	r	h	rbi	bb	so	ро	а	lob	Player	ab	r	h	rbi	bb	so	ро	а	lob
Le, Mason 2b	5	1	2	0	0	1	5	3	0	Park, Eddie If	5	0	1	0	0	0	4	0	0
Camarillo, Ali ss	4	1	1	0	0	0	1	2	2	Troy, Tommy 2b	5	0	2	0	0	1	1	0	3
Moody, Kai cf	2	2	0	1	2	0	3	0	0	Jones, Brock cf	4	0	2	0	0	0	1	0	0
Sojka, Andrew rf	3	2	3	1	0	0	1	0	0	Huff, Kody c	4	1	1	1	0	0	8	0	2
Kramer, Joey 1b	5	0	1	0	0	1	6	1	1	Bowser, Drew 3b	4	1	3	1	0	1	1	3	0
Gonzalez, Gabe dh	4	1	2	5	0	2	0	0	1	Graham, Carter 1b	4	1	1	1	0	1	12	0	1
Sakaino, Shunsuke pr/dh	0	0	0	0	0	0	0	0	0	Montgomery, Braden rf	4	0	0	0	0	3	0	1	0
Barraza, Nathan ph	1	0	0	0	0	0	0	0	1	Barrera, Brett dh	4	0	1	0	0	1	0	0	1
Porter, Drew If	4	1	0	0	0	1	2	0	0	Crampton, Adam ss	3	0	0	0	1	0	0	6	1
West, Bart If	0	0	0	0	0	0	1	0	0	Williams, Alex p	0	0	0	0	0	0	0	2	0
Tarlow, Graysen c	4	0	2	0	0	0	7	1	0	Pancer, Brandt p	0	0	0	0	0	0	0	0	0
Bohning, Brandon 3b	3	1	1	0	0	2	0	0	0	Bruno, Ryan p	0	0	0	0	0	0	0	1	0
Traxel, Blaine p	0	0	0	0	0	0	0	0	0	Moore, Justin p	0	0	0	0	0	0	0	0	0
Martinez, Xavier p	0	0	0	0	0	0	0	0	0	Lopez, Nicolas p	0	0	0	0	0	0	0	0	0
Lizik, Gavin p	0	0	0	0	0	0	1	0	0	Totals	37	3	11	3	1	7	27	13	8
Schriever, Blake p	0	0	0	0	0	0	0	0	0										
Totals	35	9	12	7	2	7	27	7	6										

 1
 2
 3
 4
 5
 6
 7
 8
 9
 R
 H
 E

 1
 1
 3
 0
 0
 1
 2
 0
 1
 9
 12
 1

 0
 0
 0
 0
 0
 0
 0
 3
 11
 4
 Score by Innings Stanford

E - Camarillo(2); Troy,T 2(2); Graham,C(1); Bruno,R(1). DP - CSUN 1. LOB - CSUN 6; STAN 8. 2B - Le(2); Tarlow(1); Bowser,D(1). 3B - Bohning(1); Troy,T(1). HR - Gonzalez(3); Huff,K(2); Bowser,D(1); Graham,C(3). SH -Camarillo(2); Sojka(1); Bohning(1). SF - Moody(1); Sojka(1). SB - Sojka 2(3); Porter(1); Tarlow(3). CS -

CSUN	ip	h	r	er	bb	so	ab	bf	np	Stanford	ip	h	r	er	bb	so	ab	bf	np
Traxel, Blaine	7.1	9	3	3	0	7	30	30	111	Williams, Alex	4.0	7	5	4	1	4	16	20	79
Martinez, Xavier	0.2	1	0	0	0	0	3	3	10	Pancer, Brandt	2.0	2	1	0	0	1	9	9	31
Lizik, Gavin	0.1	1	0	0	0	0	2	2	6	Bruno, Ryan	2.0	1	2	1	1	2	6	8	30
Schriever, Blake	0.2	0	0	0	1	0	2	3	16	Moore, Justin	0.1	1	1	1	0	0	2	2	11
										Lopez, Nicolas	0.2	1	0	0	0	0	2	3	8

Win - Traxel (2-1). Loss - Williams A (2-1). Save - None.

WP - Traxe(L1); Williams,A(3); Moore,J(2). Inherited runners/scored: Schriever 1/0; Lopez,N 1/1. Pitches/strikes: Traxel 111/78; Martinez 10/8; Lizik 6/3; Schriever 16/8; Williams,A 79/53; Pancer,B 31/23; Bruno,R 30/20; Moore,J 11/6: Lopez.N 8/5.

Umpires - HP: Travis Reininger 1B: Frank Pflugradt 2B: Stephen Barga 3B: Mike Fichter Start: 2:05 PM Time: 3:10 Attendance: 805 Weather: 62 Degrees, Partly Cloudy



Mar 05, 2022 at Stanford, Calif. (Sunken Diamond)

Player	ab	r	h	rbi	bb	so	ро	а	lob	Player	ab	r	h	rbi	bb	so	ро	а	lob
Le, Mason 2b/3b	4	0	0	0	0	1	1	2	0	Park, Eddie If	4	1	0	0	1	0	3	0	3
Camarillo, Ali ss	3	0	0	0	0	1	3	4	0	Graham, Carter 1b	5	1	3	1	0	1	9	0	0
Moody, Kai cf/2b	4	0	1	1	0	0	1	3	0	Jones, Brock cf	3	1	1	0	2	1	5	1	0
Sojka, Andrew rf/cf	4	0	1	0	0	0	4	0	2	Huff, Kody c	3	0	1	0	1	0	6	2	0
Kramer, Joey 1b	3	1	1	0	1	1	9	0	0	Bowser, Drew 3b	5	1	3	2	0	1	1	2	3
Gonzalez, Gabe dh	3	0	0	0	1	1	0	0	0	Troy, Tommy 2b	3	0	0	0	0	1	2	2	2
West, Bart If	3	0	1	0	0	1	0	1	1	Cobb, Owen ph/2b	1	0	0	0	0	0	0	1	0
Sakaino, Shunsuke ph	1	0	0	0	0	1	0	0	0	Montgomery, Braden rf	2	1	1	0	2	0	1	0	0
Tarlow, Graysen c	4	0	1	0	0	1	4	1	0	Barrera, Brett dh	3	1	1	0	0	0	0	0	1
Bohning, Brandon 3b	2	0	0	0	0	1	2	1	3	Crampton, Adam ss	3	0	0	0	0	0	0	2	1
Barraza, Nathan rf	0	1	0	0	1	0	0	0	0	Mathews, Quinn p	0	0	0	0	0	0	0	1	0
Sodersten, Blake p	0	0	0	0	0	0	0	1	0	Jensen, Cody p	0	0	0	0	0	0	0	0	0
Jauregui, Elias p	0	0	0	0	0	0	0	1	0	O'Rourke, Tommy p	0	0	0	0	0	0	0	0	0
Wilson, Chad p	0	0	0	0	0	0	0	0	0	Totals	32	6	10	3	6	4	27	11	11
Hoskins, Kyle p	0	0	0	0	0	0	0	0	0										
Totals	31	2	5	1	3	8	24	14	6										

Score by Innings CSUN Stanford

E-Le(1); Camarillo(3); Moody(1); Crampton, A(3), DP-STAN 1. LOB-CSUN 6; STAN 11. 2B-Kramer(2); Huff, K(2); Bowser, D(2). HR-Bowser, D(2). HBP-Camarillo; Huff, K; Barrera, B. SH-Crampton, A(1). SB-Jones, B(4); Troy, T(5). CS-Jones, B(2).

CSUN	ip	h	r	er	bb	so	ab	bf	np	Stanford	ip	h	r	er	bb	SO	ab	bf	np
Sodersten, Blake	5.1	8	6	4	4	4	23	30	89	Mathews, Quinn	7.0	3	0	0	2	6	23	25	100
Jauregui, Elias	0.2	0	0	0	0	0	1	1	3	Jensen, Cody	1.0	1	1	1	1	0	4	6	16
Wilson, Chad	1.2	2	0	0	2	0	7	9	33	O'Rourke, Tommy	1.0	1	1	0	0	2	4	4	15
Hoskins, Kyle	0.1	0	0	0	0	0	1	1	8										

Win - Mathews,Q (2-1). Loss - Sodersten (2-1). Save - None.

WP - Sodersten(1); Mathews,Q(1). HBP - by Sodersten (Huff,K); by Sodersten (Barrera,B); by Jensen,C (Camarillo). PB - Huff,K(3). Inherited runners/scored: Jauregui 1/0; Hoskins 3/0. Pitches/strikes: Sodersten 89/55; Jauregui 3/2; Wilson 33/18; Hoskins 8/5; Mathews,Q 100/67; Jensen,C 16/10; O'Rourke,T 15/9.

Umpires - HP: Frank Pflugradt 1B: Stephen Barga 2B: Mike Fichter 3B: Travis Reininger Start: 2:07 PM Time: 2:52 Attendance: 1149 Weather: 58 Degrees, Cloudy



CSUN 2 (6-4)

Player Le, Mason 2b Camarillo, Ali ss

Moody, Kai cf

Wentz, Ryan p Martinez, Xavier p Braun, Lucas p Totals

Sojka, Andrew rf Kramer, Joey 1b Simons, Jakob pr Gonzalez, Gabe dh Sakaino, Shunsuke pr West, Bart If Thomas, Matt ph Porter, Drew If Garcia, Sebastian c Tarlow, Graysen ph Bohning, Brandon 3b Barraza, Nathan ph

2022 Stanford Baseball CSUN at #6 Stanford Mar 06, 2022 at Stanford, Calif. (Sunken Diamond)

Stanford 3 (8-3)



Player	ab	r	h	rbi	bb	so	ро	a	lob
Park, Eddie lf	4	0	0	0	0	0	2	0	0
Graham, Carter 1b	3	0	1	0	1	0	6	0	1
Jones, Brock cf	3	0	0	0	1	2	3	0	4
Huff, Kody c	4	0	0	0	0	2	6	1	1
Bowser, Drew 3b	4	0	0	0	0	1	3	3	0
Troy, Tommy 2b	4	1	1	0	0	0	1	0	0
Montgomery, Braden rf/p	3	2	2	1	0	1	3	0	0
Barrera, Brett dh	3	0	0	0	0	1	0	0	0
Lomuscio, Joe rf	0	0	0	0	0	0	1	0	0
Crampton, Adam ss	3	0	3	1	0	0	2	2	0
Dowd, Drew p	0	0	0	0	0	0	0	0	0
Dixon, Joey p	0	0	0	0	0	0	0	0	0
O'Rourke, Tommy p	0	0	0	0	0	0	0	0	0
Totals	31	3	7	2	2	7	27	6	6

Score by Innings	1	2	3	4	5	6	7	8	9	R	н	Е
CSUN	0	0	0	1	0	0	0	0	1	2	4	1
Stanford	0	0	0	0	2	0	1	0	х	3	7	0

E - Camarillo(4). DP - CSUN 1; STAN 1. LOB - CSUN 7; STAN 6. HR - Montgomery,B(3). HBP - Gonzalez. CS -Camarillo(1).

 ab
 r
 h
 rbi
 bb
 so
 po
 a

 4
 0
 0
 0
 0
 1
 1
 1

 3
 1
 1
 0
 1
 0
 2
 3

4 0 1 0 0 0 4 0

CSUN	ip	h	r	er	bb	so	ab	bf	np	Stanford	ip	h	r	er	bb	so	ab	bf	np
Wentz, Ryan	6.0	4	2	1	2	6	22	24	87	Dowd, Drew	3.1	3	1	1	3	1	11	14	47
Martinez, Xavier	0.2	3	1	1	0	0	5	5	13	Dixon, Joey	3.2	0	0	0	0	4	11	12	49
Braun, Lucas	1.1	0	0	0	0	1	4	4	13	O'Rourke, Tommy	1.0	0	0	0	0	0	3	3	12
										Montgomery, Braden	1.0	1	1	1	3	0	4	7	28

Win - Dixon, J (1-0). Loss - Wentz (1-1). Save - Montgomery, B (2).

HBP - by Dixon, J (Gonzalez), PB - Huff, K(4). Inherited runners/scored: Braun 2/0; Dixon, J 2/0. Pitches/strikes:

Wentz 87/51; Martinez 13/9; Braun 13/11; Dowd, D 47/27; Dixon, J 49/27; O'Rourke, T 12/7; Montgomery, B 28/13.

Umpires - HP: Stephen Barga 1B: Mike Fichter 2B: Travis Reininger 3B: Frank Pflugradt Start: 12:06 PM Time: 2:38 Attendance: 1161 Weather: 61 Degrees, Clear Sky



2022 Stanford Baseball Oregon at #5 Stanford Mar 11, 2022 at Stanford, Calif. (Sunken Diamond)



Oregon 4 (9-5,1-0 Pac-12) Stanford 3 (8-4,0-1 Pac-12)

Player	ab	r	h	rbi	bb	so	ро	a	lob	Player	ab	r	h	rbi	bb	so	ро	а	lob
Smith, Tanner If	5	1	2	1	0	1	0	0	0	Park, Eddie lf	3	1	1	0	2	0	3	0	1
Cowley, Drew 2b	4	0	0	0	0	4	4	5	2	Troy, Tommy 2b	4	1	1	0	0	2	0	1	2
Scanlon, Jack c	1	0	0	0	0	1	1	2	0	Jones, Brock cf	4	0	1	0	1	2	2	0	1
Milone, Brennan dh	4	0	1	0	1	1	0	0	1	Huff, Kody c	4	0	1	1	0	0	13	0	0
Walsh, Jacob 1b	5	1	2	0	0	1	8	0	0	Cobb, Owen pr	0	1	0	0	0	0	0	0	0
Kasevich, Josh ss	5	0	0	0	0	1	4	2	1	Saum, Charlie c	0	0	0	0	0	0	1	0	0
Cromwick, Josiah c	3	0	1	0	0	1	6	1	1	Rios, Alberto ph	1	0	0	0	0	1	0	0	0
Ganus, Tyler pr	0	0	0	0	0	0	0	0	0	Graham, Carter 1b	4	0	1	1	0	0	6	0	2
Grant, Gavin 2b	0	0	0	0	0	0	1	1	0	Bowser, Drew 3b	4	0	1	1	0	2	0	1	2
Hall, Anthony rf	4	1	2	0	0	1	1	0	2	Montgomery, Braden rf	3	0	1	0	1	0	1	0	0
Boettcher, Bryce rf	0	0	0	0	0	0	0	0	0	Barrera, Brett dh	4	0	2	0	0	1	0	0	1
Shade, Colby cf	3	1	2	2	1	0	2	0	0	Crampton, Adam ss	3	0	0	0	1	0	1	2	2
Novitske, Sam 3b	4	0	1	1	0	3	0	1	3	Williams, Alex p	0	0	0	0	0	0	0	0	0
Sloan, Caleb p	0	0	0	0	0	0	0	0	0	Dixon, Joey p	0	0	0	0	0	0	0	1	0
Gordon, RJ p	0	0	0	0	0	0	0	1	0	O'Rourke, Tommy p	0	0	0	0	0	0	0	0	0
Britton, Rio p	0	0	0	0	0	0	0	0	0	Jensen, Cody p	0	0	0	0	0	0	0	0	0
Churby, Stone p	0	0	0	0	0	0	0	0	0	Totals	34	3	9	3	5	8	27	5	11
Somers, Kolby p	0	0	0	0	0	0	0	0	0										
Totals	38	4	11	4	2	14	27	13	10										

core by innings	1	2	3	- 4	- 5	6		8	9	ĸ	н		
regon	0	0	0	0	2	0	0	1	1	4	11	2	
tanford	2	0	0	0	0	0	0	1	0	3	9	1	

E - Cowley, D(2); Walsh, J(3); Huff,K(1). DP - ORE 2. LOB - ORE 10; STAN 11. 2B - Walsh, J(7); Shade, C(5); Huff, K(3); Bowser, D(3). 3B - Hall, A(2); Shade, C(1). HR - Smith, T(3). HBP - Cromwick, J; Graham, C. SH Troy,T(1). SB - Milone, B(1).

Oregon	ip	h	r	er	bb	SO	ab	bf	np	Stanford	ip	h	r	er	bb	SO	ab	bf	np
Sloan, Caleb	2.0	3	2	0	1	1	10	11	47	Williams, Alex	6.0	7	2	2	0	10	25	25	100
Gordon, RJ	4.2	3	0	0	1	5	16	18	60	Dixon, Joey	1.2	3	1	1	0	2	8	9	20
Britton, Rio	0.1	0	0	0	0	1	1	1	5	O'Rourke, Tommy	0.2	1	1	1	2	2	3	5	28
Churby, Stone	1.0	3	1	1	1	0	5	6	15	Jensen, Cody	0.2	0	0	0	0	0	2	2	5
Comore Valley	1.0	0	٥	Λ	2	- 1	2	-	20										

Win - Churby, S (1-0). Loss - O'Rourke,T (0-2). Save - Somers, K (1).

WP - Williams, A(4), HBP - by Gordna, U (Graham, C); by Dixon, J (Cronwick, J), BK - Sloan, C(1), Inherited runners/scored: Britton, R 1/0; O'Rourke, T 3/1; Jensen, C 1/0. Pitches/strikes: Sloan, C 47/27; Gordon, RJ 60/40; Britton, R 5/3; Churby, S 15/11; Somers, K 20/8; Williams, A 100/69; Dixon, J 20/13; O'Rourke, T 28/13; Jensen, C 5/5.

Umpires - HP: Mike Lusky 1B: Jason Rogers 2B: Kellen Levy 3B: Jason Venzon Start: 6:05 PM Time: 3:30 Attendance: 1309 Weather: 67 Degrees, Clear Sky



2022 Stanford Baseball Oregon at #5 Stanford Mar 12, 2022 at Stanford, Calif. (Sunken Diamond)



2022 Stanford Baseball Oregon at #5 Stanford Mar 13, 2022 at Stanford, Calif. (Sunken Diamond)



Oregon 16 (10-5.2-0 Pac-12)

Stanford 13 (8-5.0-2 Pac-12)

Player	ab	r	h	rbi	bb	so	ро	а	lob	Player	ab	r	h	rbi	bb	so	ро	а	lob
Smith, Tanner If	6	1	1	0	0	2	4	0	2	Jones, Brock cf	5	3	2	0	1	1	2	0	0
Shade, Colby cf	5	1	1	0	0	1	2	0	1	Bowser, Drew 3b	4	4	3	3	2	1	0	0	0
Milone, Brennan dh	5	2	1	0	1	3	0	0	0	Barrera, Brett dh	4	2	2	1	0	0	0	0	0
Walsh, Jacob 1b	6	0	2	1	0	3	6	1	0	Martinez, Vincent ph	1	1	1	1	0	0	0	0	0
Kasevich, Josh ss	5	3	2	1	1	1	4	3	3	Graham, Carter 1b	5	2	2	5	1	1	5	1	0
Hall, Anthony rf	4	3	2	3	1	1	0	0	1	Huff, Kody c	5	0	2	2	1	0	14	2	0
Boettcher, Bryce pr/rf	0	0	0	0	0	0	0	0	0	Montgomery, Braden rf/p	5	0	1	1	0	1	1	1	5
Novitske, Sam 3b	5	3	2	1	1	2	0	1	1	Burton, Grant ph	1	0	0	0	0	0	0	0	0
Scanlon, Jack c	4	3	2	4	0	2	8	1	0	Park, Eddie lf	5	0	3	0	0	0	2	0	0
Grant, Gavin 2b	5	0	3	4	0	1	2	3	1	Troy, Tommy 2b	2	0	0	0	0	1	1	0	1
Ayon, Isaac p	0	0	0	0	0	0	0	0	0	Kretzschmar, Austin ph/2b	1	0	0	0	1	0	0	0	0
Dallas, Matt p	0	0	0	0	0	0	0	0	0	Crampton, Adam ss	2	0	0	0	1	1	1	3	3
Mercado, Logan p	0	0	0	0	0	0	1	1	0	Cobb, Owen ph	1	1	1	0	0	0	0	0	0
Ciuffetelli, C. p	0	0	0	0	0	0	0	0	0	Mathews, Quinn p	0	0	0	0	0	0	0	0	0
Britton, Rio p	0	0	0	0	0	0	0	0	0	Dixon, Joey p	0	0	0	0	0	0	0	0	0
Sabia, Dylan p	0	0	0	0	0	0	0	0	0	Uber, Ty p	0	0	0	0	0	0	0	0	0
Totals	45	16	16	14	4	16	27	10	9	O'Rourke, Tommy p	0	0	0	0	0	0	1	0	0
										Lomuscio, Joe rf	0	0	0	0	0	0	0	0	0
										Bruno, Ryan p	0	0	0	0	0	0	0	0	0
										Totals	41	13	17	13	7	6	27	7	11

Score by Innings	1	2	3	- 4	5	6	- 7	8	9	R	н	E
Oregon	0	3	0	1	4	0	0	6	2	16	16	1
Stanford	4	4	1	0	0	0	0	0	4	13	17	5

E - Ciuffetelli(1); Jones,B(1); Bowser,D(2); Huff,K(2); Montgomery,B(1); Troy,T(3). DP - ORE 1. LOB - ORE 9; STAN 11. 28 - Hall, A(3); Grant, G(3); Jones,B(2); Barrera,B (2(3); Graham,C(2); 38 - Grant, G(1). HR - Scanlon, J(2); Bowser,D(3); Martinez,V(1); Graham,C(4). HBP - Hall, A; Scanlon, J; Barrera,B; Troy,T. SH - Shade, C(1); Crampton,A(2). SB - Shade, C(4); Novitske, S(1). CS - Park,E(2).

Oregon	ip	h	r	er	bb	so	ab	bf	np	Stanford	ip	h	r	er	bb	so	ab	bf	np
Ayon, Isaac	1.1	7	8	8	3	0	11	14	41	Mathews, Quinn	4.1	8	8	6	1	6	23	25	93
Dallas, Matt	1.2	3	1	1	0	2	8	10	31	Dixon, Joey	0.2	1	0	0	0	1	3	3	13
Mercado, Logan	2.0	2	0	0	2	3	7	9	42	Uber, Ty	2.0	2	1	1	1	4	8	9	41
Ciuffetelli, C.	0.1	1	0	0	1	0	1	3	12	O'Rourke, Tommy	0.1	0	1	1	1	0	0	2	7
Britton, Rio	1.2	0	0	0	1	0	4	5	18	Montgomery, Braden	0.1	3	4	4	1	0	4	6	25
Sabia, Dylan	2.0	4	4	4	0	1	10	10	34	Bruno, Ryan	1.1	2	2	0	0	5	7	7	37

 $Win - Britton, R~(2-0).~Loss - Montgomery, B~(0-1).~Save - None.\\ WP - Britton, R~(1); Mathews, Q~(2); O'Rourke, T~(2).~HBP - by Mathews, Q~(Hall, A); by Dallas, M~(Troy, T); by Dallas, M~(Troy, T$ (Barrera,B); by Montgomery,B (Scanlon, J). PB - Huff,K(5). Inherited runners/scored: Dallas, M 2/1; Britton, R 2/0; Dixon, J 1/1; O'Rourke, T 1/0; Montgomery, B 2/2; Bruno, R 1/0. Pitches/strikes: Ayon, I 41/24; Dallas, M 31/18; Mercado, L 42/24; Ciuffetelli 12/7; Britton, R 18/10; Sabia, D 34/22; Mathews, Q 93/55; Dixon, J 13/7; Uber, T 41/28; O'Rourke,T 7/3; Montgomery,B 25/13; Bruno,R 37/25.

Umpires - HP: Jason Rogers 1B: Kellen Levy 2B: Jason Venzon 3B: Mike Lusky Start: 2:06 pm Time: 4:26 Attendance: 1511 Weather: 67 deg. blue skies, 4mph NNW Uber,T faced 1 batter in the 8th



Oregon 6 (10-6,2-1 Pac-12)

Stanford 10 (9-5.1-2 Pac-12)

Player	ab	r	h	rbi	bb	so	ро	а	lob	Player	ab	r	h	rbi	bb	so	ро	а	lob
Smith, Tanner If	5	1	2	0	0	0	3	0	1	Jones, Brock cf	3	2	0	0	2	3	1	0	2
Shade, Colby cf	5	1	2	0	0	1	6	0	0	Bowser, Drew 3b	3	2	0	0	2	0	1	1	2
Milone, Brennan dh	4	0	0	0	1	0	0	0	0	Barrera, Brett dh	3	2	2	4	2	1	0	0	0
Walsh, Jacob 1b	5	1	3	3	0	1	3	0	1	Graham, Carter 1b	5	2	2	2	0	1	10	3	0
Kasevich, Josh ss	5	0	1	0	0	0	2	1	3	Huff, Kody c	4	1	2	2	0	0	7	0	0
Cromwick, Josiah c	4	2	2	0	0	2	5	2	2	Troy, Tommy 2b	1	0	0	0	0	0	1	2	2
Hall, Anthony rf	3	0	0	0	1	1	2	0	0	Lomuscio, Joe ph	3	0	0	0	1	0	1	0	2
Novitske, Sam 3b	4	0	1	2	0	2	2	0	0	Park, Eddie If	4	0	2	1	1	0	1	0	0
Grant, Gavin 2b	3	1	2	1	1	0	1	1	1	Crampton, Adam ss	1	1	1	1	2	0	2	3	0
Brandenburg, Tommy p	0	0	0	0	0	0	0	0	0	Cobb, Owen rf	5	0	0	0	0	1	1	2	4
Hughes, Jacob p	0	0	0	0	0	0	0	0	0	Dowd, Drew p	0	0	0	0	0	0	2	1	0
Ellis, Scott p	0	0	0	0	0	0	0	0	0	Pancer, Brandt p	0	0	0	0	0	0	0	0	0
Churby, Stone p	0	0	0	0	0	0	0	0	0	Bruno, Ryan p	0	0	0	0	0	0	0	0	0
Dallas, Matt p	0	0	0	0	0	0	0	0	0	Jensen, Cody p	0	0	0	0	0	0	0	0	0
Totals	38	6	13	6	3	7	24	4	- 8	Totals	32	10	9	10	10	6	27	12	12

Score by Innings 0 1 1 0 0 0 1 1 2 **6 13** 1 4 0 1 0 2 0 2 X **10 9**

E - Grant, G(2). DP - STAN 1. LOB - ORE 8; STAN 12. 2B - Smith, T(3); Cromwick, J(4); Barrera, B(4); Graham, C(3); Huff, K(4). HR - Walsh, J(3); Grant, G(3); Barrera, B(3); Graham, C(5). HBP - Jones, B; Crampton, A 2. SF - Huff, K(1). SB - Smith, T(1). CS - Grant, G(1); Jones, B(3).

Oregon	ip	h	r	er	bb	so	ab	bf	np	Stanford	ip	h	r	er	bb	SO	ab	bf	np
Brandenburg, Tommy	1.2	1	5	4	4	0	6	12	56	Dowd, Drew	6.0	8	3	3	2	6	25	27	98
Hughes, Jacob	2.1	1	1	1	4	2	8	12	47	Pancer, Brandt	1.0	1	0	0	0	0	4	4	17
Ellis, Scott	2.0	4	2	2	1	2	10	12	42	Bruno, Ryan	0.1	1	1	1	1	0	2	3	15
Churby, Stone	1.1	3	2	2	1	1	6	8	30	Jensen, Cody	1.2	3	2	2	0	1	7	7	28
Dallas, Matt	0.2	0	0	0	0	1	2	2	8										

Win - Dowd,D (3-0). Loss - Brandenburg (1-1). Save - None.

WP - Brandenburg (1); Hughes, J(1); Dowd,D(2); Jensen,C(2). HBP - by Brandenburg (Jones,B); by Ellis, S

(Crampton,A); by Churby, S (Crampton,A). Inherited runners/scored: Dallas, M 2/0; Jensen,C 2/1. Pitches/strikes: Brandenburg 56/26; Hughes, J 47/22; Ellis, S 42/26; Churby, S 30/16; Dallas, M 8/6; Dowd,D 98/65; Pancer,B 17/10; Bruno,R 15/8; Jensen,C 28/16.

Umpires - HP: Kellen Levy 1B: Jason Venzon 2B: Mike Lusky 3B: Jason Rogers Start: 12:06 PM Time: 3:34 Attendance: 1603 Weather: 62 Degrees, Partly Cloudy



2022 Stanford Baseball #12 Stanford at #16 Arizona Mar 19, 2022 at Tucson, Ariz. (Hi Corbett Field)



2022 Stanford Baseball #12 Stanford at #16 Arizona



Stanford 2 (9-6,1-3 Pac-12)

Arizona 3 (14-4,3-1 Pac-12)

Player	ab	r	h	rbi	bb	so	ро	а	lob	Player	ab	r	h	rbi	bb	so	ро	а	lob
Jones, Brock cf	4	1	1	1	0	2	1	0	0	McClaughry, Nik ss	3	0	0	0	1	1	1	5	0
Bowser, Drew 3b	4	1	2	0	0	2	0	0	0	Susac, Daniel c	2	1	0	0	1	0	9	0	0
Barrera, Brett dh	3	0	1	0	0	1	0	0	0	O'Tremba, Tanner rf	4	0	1	1	0	2	0	0	2
Cobb, Owen pr	0	0	0	0	0	0	0	0	0	Davis, Chase If	4	0	0	0	0	3	2	0	1
Graham, Carter 1b	4	0	3	1	0	1	5	0	0	Splaine, Tommy 1b	4	0	1	0	0	1	7	0	0
Huff, Kody c	4	0	0	0	0	0	10	2	1	Bullard, Tony dh	4	0	1	0	0	1	0	0	2
Montgomery, Braden rf	3	0	0	0	0	0	1	0	0	Bingham, Mac cf	3	1	1	0	0	0	4	1	1
Kretzschmar, Austin ph	1	0	0	0	0	0	0	0	1	Casagrande, Tyler 2b	3	0	0	0	0	1	4	3	0
Park, Eddie lf	3	0	1	0	0	0	2	0	0	Caulfield, Garen 3b	3	1	2	0	0	1	0	1	0
Troy, Tommy 2b	3	0	1	0	0	0	4	2	1	Nichols, TJ p	0	0	0	0	0	0	0	1	0
Crampton, Adam ss	3	0	0	0	0	2	0	2	1	Long, Trevor p	0	0	0	0	0	0	0	0	0
Williams, Alex p	0	0	0	0	0	0	1	0	0	Totals	30	3	6	1	2	10	27	11	6
Dixon, Joey p	0	0	0	0	0	0	0	0	0										
O'Rourke, Tommy p	0	0	0	0	0	0	0	0	0										
Totals	32	2	9	2	0	8	24	6	4										

Score by Innings	1	2	3	4	5	6	7	8	9	R	н	E
Stanford	0	0	0	1	0	1	0	0	0	2	9	3
Arizona	0	0	0	0	0	0	- 1	2	v	3	-	

E - Bowser, D 2(4); Troy, T(4). DP - ARIZ 4. LOB - STAN 4; ARIZ 6. 2B - Bowser, D(4); Park, E(1); Caulfield, G(3). 3B - Troy, T(2). HR - Jones, B(1). HBP - Barrera, B; Susac, D.. SB - Bingham, M.(3). CS - Casagrande(1).

in h r er hh so ah hf nn

Stanioru	ıp	n	r	er	DD	50	ab	DI	np	Arizona	ıp	n	r	er	DD	50	ab	DI	np
Williams, Alex	7.0	3	1	0	2	10	23	26	117	Nichols, TJ	8.0	8	2	2	0	8	29	30	99
Dixon, Joey	0.1	1	1	1	0	0	2	2	6	Long, Trevor	1.0	1	0	0	0	0	3	3	9
O'Rourke, Tommy	0.2	2	1	0	0	0	5	5	23										

Win - Nichols, TJ (3-0). Loss - O'Rourke, T (0-3). Save - Long, T. (1). WP - Williams, A(S); Long, T.(2). HBP - by Williams, A (Susac, D.); by Nichols, T.J (Barrera,B). Inherited runners/scored: O'Rourke,T 1/1; Long, T. 1/0. Pitches/strikes: Williams, A 117/74; Dixon, J 6/2; O'Rourke,T 23/14; Nichols, TJ 99/72; Long, T. 9/7.

Umpires - HP: Darren Hyman 1B: Patrick Riley 2B: Darrel Mason 3B: Stephen Barga Start: 5:07 Time: 2:42 Attendance: 4330 Weather: 84, sunny Nichols, TJ faced 1 batter in the 9th

Stanford 5 (9-7,1-4 Pac-12)

Mar 20, 2022 at Tucson, Ariz. (Hi Corbett Field)

Arizona 6 (15-4,4-1 Pac-12)

Player	ab	r	h	rbi	bb	so	ро	а	lob	Player	ab	r	h	rbi	bb	so	ро	а	lob
Jones, Brock cf	4	1	1	0	1	1	4	0	1	McClaughry, Nik ss	5	1	1	0	0	1	1	1	1
Bowser, Drew 3b	5	0	1	0	0	2	0	2	1	Susac, Daniel c	3	1	2	0	1	0	9	0	0
Barrera, Brett dh	4	1	1	1	0	2	0	0	0	O'Tremba, Tanner rf	3	1	1	1	0	1	2	0	0
Graham, Carter 1b	4	1	2	2	0	0	6	0	0	Davis, Chase If	4	1	2	3	0	1	1	0	0
Huff, Kody c	4	0	1	0	0	0	7	1	0	Splaine, Tommy 1b	2	0	1	0	2	1	5	2	2
Montgomery, Braden rf	4	1	1	1	0	2	2	0	3	Casper, Kyle pr	0	1	0	0	0	0	0	0	0
Park, Eddie If	3	1	1	0	1	0	3	0	0	Turley, Noah 1b	0	0	0	0	0	0	0	0	0
Troy, Tommy 2b	4	0	0	0	0	2	1	1	1	Bullard, Tony dh	4	0	0	0	0	0	0	0	2
Crampton, Adam ss	2	0	0	1	0	0	1	2	0	Bingham, Mac cf	3	1	0	0	1	2	6	0	1
Rios, Alberto ph	1	0	0	0	0	0	0	0	0	Casagrande, Tyler 2b	4	0	3	1	0	1	1	2	0
Mathews, Quinn p	0	0	0	0	0	0	0	0	0	Caulfield, Garen 3b	3	0	0	1	0	1	1	2	1
O'Rourke, Tommy p	0	0	0	0	0	0	0	0	0	Irvin, Garrett p	0	0	0	0	0	0	1	0	0
Uber, Ty p	0	0	0	0	0	0	0	0	0	Barraza, Chris p	0	0	0	0	0	0	0	0	0
Dixon, Joey p	0	0	0	0	0	0	0	0	0	Orloff, Eric p	0	0	0	0	0	0	0	1	0
Bruno, Ryan p	0	0	0	0	0	0	0	0	0	Long, Trevor p	0	0	0	0	0	0	0	0	0
Totals	35	5	8	5	2	9	24	6	6	Christian, Holden p	0	0	0	0	0	0	0	0	0
										Totals	31	6	10	6	4	8	27	8	7

Score by innings	1	2	3	- 4	- 5	6	- 1	8	9	к	н	_ E	
Stanford	2	0	0	0	0	0	1	2	0	5	8	1	
Arizona	1	0	0	0	0	0	0	5	Х	6	10	2	

E - Mathews.O(1): McClaughry(2): Splaine, T.(2), DP - STAN 1, LOB - STAN 6; ARIZ 7, 2B - Jones.B(3): Graham, C(4); Park, E(2). H. Graham, C(6); Montgomery, B(4); Davis, C.(6). SF - Crampton, A(1); O'Tremba, T.(2); Caulfield, G(3). SB - Park, E(2). CS - Troy, T(3).

Stanford	ip	h	r	er	bb	so	ab	bf	np	Arizona	ip	h	r	er	bb	so	ab	bf	np	
Mathews, Quinn	7.0	9	4	3	2	8	28	31	110	Irvin, Garrett	6.0	5	3	2	1	6	24	25	84	
O'Rourke, Tommy	0.0	0	1	1	1	0	0	1	5	Barraza, Chris	0.1	0	0	0	0	0	1	2	6	
Uber, Ty	0.1	0	0	0	0	0	1	1	7	Orloff, Eric	0.1	0	0	0	1	0	0	1	6	
Dixon, Joey	0.0	1	1	1	1	0	1	2	9	Long, Trevor	1.0	3	2	2	0	1	6	6	20	
Bruno Ryan	0.2	0	0	0	0	0	- 1	2	7	Christian Holden	1.1	0	0	0	0	2	4	4	15	

Win - Christian, H (2-1). Loss - Dixon, J (1-1). Save - None.

WP - Irvin, G.(5). Inherited runners/scored: Uber, T J(0, Dixon, J 1/1; Bruno, R 2/1; Barraza, C. 1/1; Orloff, E. 1/0; Long, T. 1/0; Christian, H 1/0. Pitches/strikes: Mathews, Q 110/74; O'Rourke, T 5/1; Uber, T 7/4; Dixon, J 9/5; Bruno, R 7/3; Irvin, G. 84/57; Barraza, C. 6/4; Orloff, E. 6/2; Long, T. 20/16; Christian, H 15/12.

Umpires - HP: Patrick Riley 1B: Darrel Mason 2B: Stephen Barga 3B: Darren Hyman Start: 12:07 Time: 3:08 Attendance: 3305 Weather: 69, cloudy Irvin, G. faced 1 batter in the 7th. Mathews,Q faced 3 batters in the 8th O'Rourke,T faced 1 batter in the 8th. Dixon,J faced 2 batters in the 8th.



2022 Stanford Baseball Stanford at #11 Arizona Mar 21, 2022 at Tucson, Ariz. (Hi Corbett Field)



Stanford 3 (9-8.1-5 Pac-12)

Arizona 10 (16-4,5-1 Pac-12)

Player	ab	r	h	rbi	bb	so	ро	a	lob	Player	ab	r	h	rbi	bb	so	ро	
Park, Eddie lf	4	0	0	0	0	1	0	0	0	McClaughry, Nik ss	4	0	0	0	0	1	0	
Jones, Brock cf	3	1	1	1	0	1	2	0	0	Susac, Daniel c	3	1	0	0	2	1	9	
Barrera, Brett 1b	4	0	1	1	0	2	11	0	1	O'Tremba, Tanner rf	3	2	1	0	1	1	1	
Graham, Carter rf	3	0	1	0	1	1	0	0	1	Davis, Chase If	4	2	2	6	1	0	5	
Bowser, Drew 3b	4	0	0	0	0	1	1	1	2	Bullard, Tony dh	4	1	1	1	1	2	0	
Huff, Kody c	4	0	0	0	0	1	8	4	0	Turley, Noah 1b	3	2	0	0	2	1	10	
Montgomery, Braden dh/p	3	1	1	0	0	2	0	0	1	Bingham, Mac cf	4	0	3	2	0	1	1	
Jensen, Cody p	0	0	0	0	0	0	0	0	0	Casagrande, Tyler 2b	3	1	1	0	1	2	1	
Lomuscio, Joe ph	1	0	0	0	0	0	0	0	0	Caulfield, Garen 3b	2	1	0	1	2	1	0	
Crampton, Adam ss	3	1	2	1	0	0	1	4	0	Netz, Dawson p	0	0	0	0	0	0	0	
Burton, Grant ph	1	0	0	0	0	0	0	0	0	Flanagan, Quinn p	0	0	0	0	0	0	0	
Kretzschmar, Austin 2b	3	0	1	0	0	0	1	3	1	Totals	30	10	8	10	10	10	27	
Martinez, Vincent ph	1	0	0	0	0	0	0	0	0									
Dowd, Drew p	0	0	0	0	0	0	0	0	0									
Uber, Ty p	0	0	0	0	0	0	0	0	0									
Bruno, Ryan p	0	0	0	0	0	0	0	0	0									
Totals	34	3	7	3	1	9	24	12	6									

Score by Innings 0 1 0 0 2 0 0 0 **3 7 0** 0 0 0 1 0 2 6 1 X **10 8 0** Arizona

Bingham, M.(5). HR - Davis, C. 2(8). HBP - Jones, B; O'Tremba, T.. SH - McClaughry(1). SB - Jones, B(5).

Stanford	ip	h	r	er	bb	so	ab	bf	np
Dowd, Drew	6.0	5	3	3	2	9	23	25	109
Uber, Ty	0.1	1	3	3	2	0	1	4	11
Bruno, Ryan	0.1	1	3	3	2	1	2	4	22
Montgomery, Braden	0.2	1	1	1	4	0	2	7	38
Jensen Cody	0.2	0	0	0	0	0	2	2	5

 ip
 h
 r
 er
 bb
 so
 ab
 bf
 np

 5.0
 6
 3
 3
 1
 4
 21
 23
 97

 4.0
 1
 0
 0
 0
 5
 13
 13
 39
 Netz, Dawson Flanagan, Ouinn

Win - Flanagan, Q. (3-1). Loss - Uber, T (1-1). Save - None. WP - Jensen,C(3); Uber,T(1). HBP - by Netz, D. (Jones,B); by Montgomery,B (O'Tremba, T.). Inherited runners/scored: Bruno,R 3/3; Montgomery,B 2/2; Jensen,C 2/1. Pitches/strikes: Dowd,D 109/64; Uber,T 11/5; Bruno,R 22/12; Montgomery,B 38/17; Jensen,C 5/3; Netz, D. 97/60; Flanagan, Q. 39/29.

Umpires - HP: Darrel Mason 1B: Stephen Barga 2B: Darren Hyman 3B: Patrick Riley Start: 6:06 Time: 3:21 Attendance: 2618 Weather: 65, sunny



2022 Stanford Baseball **Washington State at Stanford** Mar 25, 2022 at Stanford, Calif. (Sunken Diamond)

Stanford 8 (10-8.2-5 Pac-12)



Washington State 7 (9-12.1-6 Pac-12)

Player	ab	r	h	rbi	bb	so	ро	а	lob	Player	ab	r	h	rbi	bb	so	ро	а	lob
Hainline, Elijah 3b	6	1	0	0	1	4	0	1	2	Park, Eddie lf	5	1	2	0	2	2	2	0	2
Smith, Jack 1b	5	1	2	2	0	1	13	0	0	Graham, Carter rf	4	2	1	0	1	1	0	0	0
Matthews, Bryce dh	4	1	1	3	0	0	0	0	0	Lomuscio, Joe pr/rf	1	1	0	0	0	1	0	0	2
McKeon, Jacob ph	0	0	0	0	1	0	0	0	0	Jones, Brock cf	3	3	1	2	4	2	4	0	0
Swarts, Nate rf	3	0	0	0	0	3	2	0	0	Barrera, Brett 1b	5	0	3	4	0	0	10	1	0
Montez, Collin rf	1	0	1	0	0	0	0	0	0	Bowser, Drew 3b	6	0	1	1	0	3	0	1	2
Meyer, Jake ph	1	0	0	0	0	1	0	0	0	Huff, Kody c	5	0	0	0	0	1	9	1	2
Hall, Hylan cf	0	0	0	0	0	0	0	0	0	Martinez, Vincent ph	1	0	0	0	0	0	0	0	1
Russell, Kyle 2b	2	1	1	0	3	0	3	3	0	Saum, Charlie c	0	0	0	0	0	0	3	0	0
Van De Brake, Justin If	6	0	1	0	0	0	2	0	6	Montgomery, Braden dh	5	0	1	0	1	0	0	0	0
Stancato, Kyler cf/rf	5	1	0	0	0	0	3	0	3	Burton, Grant pr	0	1	0	0	0	0	0	0	0
Cresswell, Will c	4	1	0	0	2	1	12	1	1	Kretzschmar, Austin 2b	2	0	0	0	3	1	4	5	1
Kolden, Kodie ss	6	1	1	2	0	3	0	3	0	Crampton, Adam ss	3	0	1	0	0	1	3	1	0
Taylor, Grant p	0	0	0	0	0	0	0	0	0	Gargus, Henry ph	1	0	0	0	0	0	0	0	1
Liss, Cam p	0	0	0	0	0	0	0	0	0	Cobb, Owen ss	2	0	0	0	0	1	1	0	0
Barison, Connor p	0	0	0	0	0	0	0	0	0	Williams, Alex p	0	0	0	0	0	0	0	0	0
Grillo, Chase p	0	0	0	0	0	0	0	0	0	Dixon, Joey p	0	0	0	0	0	0	0	1	0
Kmetko, Kolby p	0	0	0	0	0	0	0	1	0	Lopez, Nicolas p	0	0	0	0	0	0	0	0	0
Lee, Jack p	0	0	0	0	0	0	0	0	0	Pancer, Brandt p	0	0	0	0	0	0	0	0	0
Kaelber, Caden p	0	0	0	0	0	0	0	2	0	Jensen, Cody p	0	0	0	0	0	0	0	1	0
Sierra, Will p	0	0	0	0	0	0	0	0	0	Bruno, Ryan p	0	0	0	0	0	0	0	0	0
Totals	43	7	7	7	7	13	35	11	12	Totals	43	8	10	7	11	13	36	11	14

Note: 2 outs, 3 runners LOB when the game ended.

E - Swarts, N(1); Taylor, G(2); Bowser,D(5); Cobb,O(1); Lopez,N(1). DP - WSU 1. LOB - WSU 12; STAN 14. 2B -Le Sanata, Kr. J., Jaylor, Johnson, J.C.J., County, C.J., Copera, J.C., Law S. L. C. Sanata, L. C. Montez, C. (1); Yan De Brake (4); Kolden, K. (2), 38 - Barrera, B. (2); H. - Matthews, B. (3), HBP - Russell, K; Stancato, K; Lomuscio, J. SH - Smith, J. (1); Matthews, B. (2); Swarts, N. (1); Barrera, B. (1); Kretzschmar (1), SB - Stancato, K. (1).

Washington State	ıp	h	r	er	DD	so	ab	bt	np
Taylor, Grant	6.0	6	3	2	3	6	23	26	106
Liss, Cam	0.2	0	2	0	1	2	3	4	15
Barison, Connor	1.1	3	2	2	1	1	7	8	37
Grillo, Chase	1.0	1	0	0	0	2	4	4	18
Kmetko, Kolby	0.2	0	0	0	1	0	2	3	13
Lee, Jack	0.0	0	0	0	1	0	0	1	6
Kaelber, Caden	2.0	0	1	1	3	2	4	10	33
Sierra, Will	0.0	0	0	0	1	0	0	1	4

Stanford Williams, Alex Dixon, Joey Lopez, Nicolas Pancer, Brandt Jensen, Cody Bruno, Ryan

Win - Bruno, R (1-0), Loss - Kaelber, C (0-1), Save - None.

WP - Taylor, G 2(7); Grillo, C 2(7); Lee, J 2(2), H8P - by Williams, A (Stancato, K); by Dixon, J (Russell, K); by
Kaelber, C (Lomuscio, J), BK - Taylor, G(2), P8 - Cresswell, W(5); Huff, K(6), Inherited nunners/scored: Barison, C
1/1; Grillo, C 2(7); Ee, J 10; Kealber, C 2(7); Serray, W 3(7); Boxon, J 2/2, Pance 2(9), Censenc, Q 2(9), Bruno, R
1/0. Pitches/strikes: Taylor, G 106/70; Liss, C 15/7; Barison, C 37/21; Grillo, C 18/12; Kmetko, K 13/5; Lee, J 6/2; Kaelber, C 33/17; Sierra, W 4/0; Williams, A 55/36; Dixon, J 68/38; Lopez, N 4/4; Pancer, B 48/30; Jensen, C 14/11; Bruno,R 43/24.

Umpires - HP: Joe Burleson 18: David Buck 28: Bradley Hungerford 38: Greg Charles Start: 639 PM Time: 5:28 Attendance: 1179 Weather: 65 Degrees, Clear Sky Lopez, M'accel 2 batters in the 7th.



2022 Stanford Baseball **Washington State at Stanford** Mar 26, 2022 at Stanford, Calif. (Sunken Diamond)



2022 Stanford Baseball **Washington State at Stanford** Mar 27, 2022 at Stanford, Calif. (Sunken Diamond)



0 0

1 2 1 2

0 0

Washington State 3 (9-14,1-8 Pac-12)

Stanford 8	(12-8,4-5	Pac-12)

Player	ab	r	h	rbi	bb	so	ро	а	lob	Player	ab	r	h	r
Hainline, Elijah 3b	2	0	0	0	0	0	0	1	0	Jones, Brock cf	4	1	1	_
Russell, Kyle 2b	4	0	0	0	0	2	3	3	0	Park, Eddie lf	4	1	0	
Smith, Jack 1b	4	0	1	1	0	1	8	0	0	Barrera, Brett 2b	4	1	0	
McKeon, Jacob dh	2	1	0	0	2	0	0	0	0	Graham, Carter 1b	4	1	2	
Van De Brake, Justin lf	4	0	1	0	0	1	1	0	2	Martinez, Vincent dh	4	1	3	
Montez, Collin rf	4	1	1	1	0	0	1	0	0	Huff, Kody c	4	1	1	
Swarts, Nate cf	3	0	1	0	0	1	4	0	1	Montgomery, Braden rf	3	1	1	
Matthews, Bryce ph	1	0	0	0	0	0	0	0	0	Bowser, Drew 3b	4	1	2	
Cresswell, Will c	2	0	0	0	0	2	3	0	1	Crampton, Adam ss	4	0	1	
Meyer, Jake ph/c	1	0	0	0	0	1	4	0	0	Dowd, Drew p	0	0	0	
Kolden, Kodie ss	3	1	1	0	0	0	0	3	0	Pancer, Brandt p	0	0	0	
Cottrell, McKabe p	0	0	0	0	0	0	0	0	0	Jensen, Cody p	0	0	0	
Farland, Elias p	0	0	0	0	0	0	0	0	0	Totals	35	8	11	
Liss, Cam p	0	0	0	0	0	0	0	0	0					
Barison, Connor p	0	0	0	0	0	0	0	0	0					
Hoeft, Tyler p	0	0	0	0	0	0	0	0	0					
Grillo, Chase p	0	0	0	0	0	0	0	0	0					
Totals	30	3	5	2	2	8	24	7	4					

core by Innings	1	2	3	4	5	6	7	8	9	R	н	E	
ashington State	0	0	1	1	0	1	0	0	0	3	5	5	
tanford	Ω	Ω	Ω	n	8	Ω	0	Ω	Y		11	2	

E-Hainline, E(3); Cresswell, W(1); Kolden, K(6); Cottrell, M(1); Barison, C(1); Huff, K(3); Bowser, D(6). DP-WSU 1. LOB - WSU 4; STAN 7. 28 - Montex, C(2); Martinez, V(1); Montgomery, B(3); Crampton, A(3). HR - Huff, K(4). HBP - Hainline, E; Montgomery, B. SH - Hainline, E(5). SB - Park, E(3). CS - Smith, J(1).

Washington State	ip	h	r	er	bb	SO	ab	bf	np
Cottrell, McKabe	4.2	4	5	5	3	2	17	21	72
Farland, Elias	0.2	4	3	3	0	0	6	6	20
Liss, Cam	0.1	0	0	0	0	1	2	2	11
Barison, Connor	1.0	1	0	0	0	0	4	4	17
Hoeft, Tyler	0.1	0	0	0	0	1	1	1	7
Grillo Chaco	1.0	2	Λ	Λ	Λ	3	- 5	5	20

Stanford	ip	h	r	er	bb	SO	ab	bf	np
Dowd, Drew	7.0	5	3	2	2	6	24	28	98
Pancer, Brandt	1.0	0	0	0	0	2	3	3	14
Jensen, Cody	1.0	0	0	0	0	0	3	3	14

Win - Dowd,D (4-0). Loss - Cottrell, M (1-5). Save - None.

WP - Cottrell, M (24): Barison, C(2); Dowd,D(3); HBP - by Dowd,D (Hainline, E); by Cottrell, M (Montgomery,B). Inherited runners/scored: Farland, E 2/2; Barison, C 1/0; Hoeft, T 1/0. Pitches/strikes: Cottrell, M T2/32; Farland, E 20/13; Liss, C 11/7; Barison, C 17/10; Hoeft, T 7/4; Grillo, C 20/14; Dowd,D 98/63; Pancer,B 14/10;

Umpires - HP: Bradley Hungerford 1B: Greg Charles 2B: Joe Burleson 3B: David Buck Start: 1:07 PM Time: 3:08 Attendance: 1274 Weather: 62 Degrees, Overcast

Washington State 1 (9-13,1-7 Pac-12)

Stanford 7 (11-8,3-5 Pac-12)

Player	ab	r	h	rbi	bb	so	ро	а	lob	Player	ab	r	h	rbi	bb	so	ро	а	lob
Hainline, Elijah 3b	4	0	0	0	0	3	0	2	0	Jones, Brock cf	3	1	2	2	1	0	2	0	0
Smith, Jack 1b	3	0	0	0	1	1	9	1	2	Kretzschmar, Austin 2b	4	0	0	0	0	1	1	3	1
Matthews, Bryce If	4	0	1	0	0	2	1	0	1	Barrera, Brett 3b	4	1	1	1	0	1	0	1	1
Russell, Kyle 2b	4	0	0	0	0	2	1	2	1	Graham, Carter 1b	3	1	1	0	1	0	6	0	0
McKeon, Jacob dh	4	1	2	0	0	0	0	0	0	Martinez, Vincent dh	3	0	0	0	0	1	0	0	0
Meyer, Jake c	4	0	1	0	0	2	7	2	0	Troy, Tommy ph/dh	1	0	0	0	0	1	0	0	0
Montez, Collin rf	2	0	0	0	2	1	2	0	0	Huff, Kody c	3	1	1	2	0	0	14	0	0
Kolden, Kodie ss	4	0	2	1	0	1	0	2	2	Saum, Charlie ph/c	1	0	0	0	0	0	1	0	0
Hall, Hylan cf	4	0	0	0	0	2	4	0	2	Montgomery, Braden rf	3	1	1	0	0	0	1	0	0
McMillan, Cole p	0	0	0	0	0	0	0	1	0	Burton, Grant ph/rf	1	0	0	0	0	1	1	0	1
Hoeft, Tyler p	0	0	0	0	0	0	0	1	0	Park, Eddie If	3	0	1	0	0	1	1	0	0
Sierra, Will p	0	0	0	0	0	0	0	1	0	Crampton, Adam ss	3	2	2	0	0	1	0	1	0
Totals	33	1	6	1	3	14	24	12	8	Mathews, Quinn p	0	0	0	0	0	0	0	1	0
										O'Rourke, Tommy p	0	0	0	0	0	0	0	0	0
										Moore, Justin p	0	0	0	0	0	0	0	0	0
										Totals	32	7	9	5	2	7	27	6	3

Score by Innings	1	2	3	- 4	5	6	7	8	9	R	н	E
Washington State	0	0	0	0	0	0	0	0	1	1	6	1
Stanford	1	1	0	0	1	2	2	0	Х	7	9	0

E - Russell, K(6). LOB - WSU 8; STAN 3. HR - Jones,B(2); Barrera,B(4); Huff,K(3). SB - Jones,B(6);

Crampton,A(2). CS - Park,E(3).

Washington State	ip	h	r	er	bb	so	ab	bf	np	Stanford	ip	h	r	er	bb	so	ab	bf	np
McMillan, Cole	6.1	9	7	7	1	4	27	28	88	Mathews, Quinn	7.0	3	0	0	3	11	24	27	108
Hoeft, Tyler	0.2	0	0	0	0	1	2	2	6	O'Rourke, Tommy	1.0	1	0	0	0	2	4	4	14
Sierra, Will	1.0	0	0	0	1	2	3	4	19	Moore, Justin	1.0	2	1	1	0	1	5	5	18

Win - Mathews,Q (3-1). Loss - McMillan, C (1-2). Save - None

· тип- тамичета (д. 2-1). Luss - тестинать (д. 1-4). Баме - RODE.

WP - Moore, (3). Inherited runner/scored: None, 1 18/15.

Mathews, Q. 108/70; O'Rourke, T. 14/9; Moore, J. 18/12.

Umpires - HP: David Buck 1B: Bradley Hungerford 2B: Greg Charles 3B: Joe Burleson Start: 2:07 PM Time: 2:37 Attendance: 1313 Weather: 68 Degrees, Clear Sky



2022 Stanford Baseball Stanford at #3 Oregon State Apr 01, 2022 at Corvallis, Ore. (Goss Stadium)



2022 Stanford Baseball Stanford at #3 Oregon State Apr 02, 2022 at Corvallis, Ore. (Goss Stadium)



Stanford 1 (13-8,5-5 Pac-12)

Oregon State 0 (19-6,6-4 Pac-12)

Player	ab	r	h	rbi	bb	so	ро	а	lob	Player	ab	r	h	rbi	bb	so	ро	а	lob
Jones, Brock cf	5	0	0	0	0	5	1	0	1	Meckler, Wade dh	5	0	4	0	0	1	0	0	0
Lomuscio, Joe If	4	0	2	0	0	1	4	0	0	Boyd, Justin rf	3	0	0	0	2	1	3	0	2
Graham, Carter 1b	4	0	0	0	0	2	9	0	0	Bazzana, Travis 2b	5	0	0	0	0	1	0	1	4
Barrera, Brett dh	3	0	0	0	1	3	0	0	0	Melton, Jacob cf	4	0	2	0	1	1	2	0	0
Bowser, Drew 3b	4	0	0	0	0	3	2	2	3	Forrester, Garret 1b	3	0	0	0	2	0	3	0	0
Huff, Kody c	4	0	2	0	0	1	8	1	0	Smith, Tanner c	5	0	1	0	0	2	21	0	2
Troy, Tommy pr	0	1	0	0	0	0	0	0	0	Fuchs, Greg If	4	0	1	0	0	2	0	0	4
Saum, Charlie c	0	0	0	0	0	0	1	1	0	Gretler, Matthew 3b	3	0	0	0	0	1	0	0	0
Montgomery, Braden rf	4	0	1	1	0	2	3	1	1	Dernedde, Kyle ss	4	0	1	0	0	0	1	0	0
Kretzschmar, Austin 2b	3	0	0	0	1	2	1	3	0	Hjerpe, Cooper p	0	0	0	0	0	0	0	0	0
Crampton, Adam ss	4	0	0	0	0	2	1	0	1	Sebby, Reid p	0	0	0	0	0	0	0	0	0
Williams, Alex p	0	0	0	0	0	0	0	1	0	Totals	36	0	9	0	5	9	30	1	12
O'Rourke, Tommy p	0	0	0	0	0	0	0	0	0										
Dixon, Joey p	0	0	0	0	0	0	0	0	0										
Mathews, Quinn p	0	0	0	0	0	0	0	0	0										
Totals	35	1	5	1	2	21	30	9	6										

Score by Innings	1	2	3	4	5	6	7	8	9	10	R	н	Е
Stanford	0	0	0	0	0	0	0	0	0	1	1	5	0
Oregon State	0	0	0	0	0	0	0	0	0	0	0	9	0

LOB - STAN 6; OSU 12. 2B - Huff,K(5); Montgomery,B(4); Meckler(4); Melton(9); Smith(6). SH - Gretler(2). SB -

Stanford	ip	h	r	er	bb	so	ab	bf	np
Villiams, Alex	6.1	6	0	0	2	3	23	26	108
O'Rourke, Tommy	1.0	2	0	0	2	2	4	6	28
ixon, Joey	1.2	1	0	0	1	2	6	7	26
teste en contrar	1.0					2	-	-	_

Win - Dixon, J (2-1). Loss - Sebby (1-1). Save - Mathews, Q (1). Inherited runners/scored: O'Rourke, T 1/0, Dixon, J 2/0. Pitches/strikes: Williams, A 108/67; O'Rourke, T 28/12; Dixon, J 26/14; Mathews, Q 9/7; Hjerpe 118/84; Sebby 42/26.

Umpires - HP: William V. Raaphorst 1B: David Buck 2B: Jason Venzon 3B: Alex Ortiz Start: 6:05pm Time: 3:20 Attendance: 3756 Weather: 54 deg., drizzly, wind to LF



Stanford 2 (13-9.5-6 Pac-12) Oregon State 3 (20-6,7-4 Pac-12)

Player	ab	r	h	rbi	bb	so	ро	а	lob	Player	ab	r	h	rbi	bb	so	ро	а	lo
Jones, Brock cf	4	1	1	0	1	2	4	0	0	Meckler, Wade If	5	1	3	0	1	0	3	0	
Lomuscio, Joe If	4	0	1	1	0	2	5	0	1	Boyd, Justin rf	5	0	1	1	0	2	1	0	
Graham, Carter 1b	4	0	1	1	1	2	5	0	2	Melton, Jacob cf	5	1	2	0	0	2	3	0	
Barrera, Brett 2b/3b	5	0	1	0	0	1	0	1	1	Forrester, Garret 1b	5	1	1	1	0	2	9	1	
Huff, Kody c	5	0	2	0	0	0	12	1	0	Bazzana, Travis 2b	4	0	2	0	1	0	2	2	
Montgomery, Braden rf	5	0	1	0	0	2	2	0	0	Smith, Tanner c	4	0	0	0	1	1	13	2	
Park, Eddie dh	2	0	0	0	1	2	0	0	0	Fuchs, Greg dh	3	0	0	0	1	1	0	0	
Gargus, Henry ph	1	0	0	0	0	1	0	0	0	Trosky, Jabin ss	4	0	0	1	0	3	2	3	
Rios, Alberto ph	1	0	0	0	0	0	0	0	0	Dernedde, Kyle 3b	3	0	0	0	0	1	0	1	
Bowser, Drew 3b	3	0	1	0	0	2	2	1	3	Kasper, Brady ph	1	0	0	0	0	1	0	0	
Troy, Tommy ph	1	0	1	0	0	0	0	0	0	Gretler, Matthew 3b	1	0	0	0	0	0	0	0	
Kretzschmar, Austin 2b	1	0	0	0	0	0	1	0	2	Kmatz, Jacob p	0	0	0	0	0	0	0	1	
Crampton, Adam ss	1	1	0	0	1	0	1	1	0	Ferrer, Ben p	0	0	0	0	0	0	0	0	
Uber, Ty p	0	0	0	0	0	0	0	0	0	Brown, Ryan p	0	0	0	0	0	0	0	1	
Jensen, Cody p	0	0	0	0	0	0	0	0	0	Totals	40	3	9	3	4	13	33	11	1
Bruno, Ryan p	0	0	0	0	0	0	0	0	0										
Pancer, Brandt p	0	0	0	0	0	0	0	0	0										
O'Rourke, Tommy p	0	0	0	0	0	0	0	0	0										
Dixon, Joey p	0	0	0	0	0	0	0	0	0										
Totals	37	2	9	2	4	14	32	4	9										

Note: 2 outs, 1 runner LOB when the game ended.

Oregon State

DP - OSU 1, LOB - STAN 9: OSU 12, 2B - Jones,B(4): Lomuscio,J(2): Meckler(5): Melton(10), 3B - Meckler(2), HBP - Boyd; Fuchs. SH - Crampton, A 2(4). SF - Lomuscio, J(1); Trosky(1). SB - Bazzana 2(7).

 1
 2
 3
 4
 5
 6
 7
 8
 9
 10
 11
 R
 H
 E

 0
 0
 0
 0
 0
 0
 0
 0
 0
 2
 9
 0

 0
 0
 0
 0
 0
 0
 0
 1
 3
 9
 0

ip	h	r	er	bb	so	ab	bf	np
4.0	4	2	2	2	5	15	18	67
0.1	1	0	0	1	0	2	3	18
0.2	0	0	0	1	2	2	3	17
1.2	1	0	0	0	2	6	6	29
3.1	1	0	0	0	3	11	13	55
0.2	2	1	1	0	1	4	4	13
	4.0 0.1 0.2 1.2 3.1	4.0 4 0.1 1 0.2 0 1.2 1 3.1 1	4.0 4 2 0.1 1 0 0.2 0 0 1.2 1 0 3.1 1 0	4.0 4 2 2 0.1 1 0 0 0.2 0 0 0 1.2 1 0 0 3.1 1 0 0	4.0 4 2 2 2 2 0.1 1 0 0 1 1 0.2 0 0 0 1 1.2 1 0 0 0 3.1 1 0 0 0	4.0 4 2 2 2 5 0.1 1 0 0 1 0 0.2 0 0 0 1 2 1.2 1 0 0 0 2 3.1 1 0 0 0 3	4.0 4 2 2 2 5 15 0.1 1 0 0 1 0 2 0.2 0 0 0 1 2 2 1.2 1 0 0 0 2 6 3.1 1 0 0 0 3 11	4.0 4 2 2 2 5 15 18 0.1 1 0 0 1 0 2 3 0.2 0 0 0 1 2 2 3 1.2 1 0 0 0 2 6 6 3.1 1 0 0 0 3 11 13

Oregon State Kmatz, Jacob Ferrer, Ben Brown, Ryan

Win - Brown (3-0). Loss - Dixon, J (2-2). Save - None.

WP - Uber, T(2). HBP - by O'Rourke, T (Fuchs); by O'Rourke, T (Boyd). Inherited runners/scored: Bruno, R 2/0; O'Rourke,T 1/0; Ferrer 2/2; Brown 1/0. Pitches/strikes: Uber,T 67/44; Jensen,C 18/10; Bruno,R 17/10; Pancer,B 29/18; O'Rourke,T 55/33; Dixon,J 13/10; Kmatz 72/50; Ferrer 68/44; Brown 33/22.

Umpires - HP: David Buck 1B: Jason Venzon 2B: Alex Ortiz 3B: William V. Raaphorst Start: 3:35pm Time: 4:05 Attendance: 3918 Weather: 57 degrees, clear skies Kmatz faced 2 batters in the 5th.



2022 Stanford Baseball Stanford at #3 Oregon State Apr 03, 2022 at Corvallis, Ore. (Goss Stadium)



2022 Stanford Baseball Saint Mary's at Stanford



Stanford 8 (14-9,6-6 Pac-12)

Oregon State 5 (20-7,7-5 Pac-12)

Player	ab	r	h	rbi	bb	so	ро	а	lob	Player	ab	r	h	rbi	bb	so	ро	a	lob
Montgomery, Braden rf	5	0	1	0	0	1	0	0	1	Meckler, Wade If	4	1	1	0	1	2	4	0	0
Lomuscio, Joe If	5	0	0	0	0	2	2	0	1	Boyd, Justin rf	4	1	1	0	0	2	0	0	0
Graham, Carter 1b	4	2	2	0	1	1	12	0	0	Melton, Jacob cf	4	1	0	0	1	2	0	0	0
Barrera, Brett 2b	5	2	2	0	0	1	0	4	1	Forrester, Garret 1b	3	1	2	2	1	0	13	0	1
Kretzschmar, Austin 2b	0	0	0	0	0	0	0	0	0	Bazzana, Travis 2b	3	0	1	1	1	2	2	3	1
Huff, Kody c	3	2	1	1	1	1	12	3	0	Smith, Tanner c	3	0	0	1	1	2	8	0	1
Jones, Brock cf	4	1	2	1	0	1	1	0	0	Guerra, Mason dh	4	0	0	0	0	2	0	0	0
Bowser, Drew 3b	3	1	0	2	1	0	0	2	1	Trosky, Jabin ss	3	0	0	0	1	0	0	7	1
Troy, Tommy dh	4	0	1	2	0	0	0	0	0	Dernedde, Kyle 3b	4	1	1	0	0	2	0	3	3
Crampton, Adam ss	4	0	1	0	0	0	0	2	1	Lattery, AJ p	0	0	0	0	0	0	0	0	0
Dowd, Drew p	0	0	0	0	0	0	0	0	0	Verburg, Mitchell p	0	0	0	0	0	0	0	0	0
Mathews, Quinn p	0	0	0	0	0	0	0	1	0	Carpenter, DJ p	0	0	0	0	0	0	0	0	0
Totals	37	8	10	6	3	7	27	12	5	Townsend, Brock p	0	0	0	0	0	0	0	0	0
										Lawson, lan p	0	0	0	0	0	0	0	0	0
										Totals	32	5	6	4	6	14	27	13	7

Score by Innings	1	2	3	4	5	6	7	8	9	R	н	E
Stanford	0	0	0	3	0	3	0	2	0	8	10	1
Orogon State	1	0	4	0	0	0	0	0	0		-	2

E - Graham,C(2); Melton(1); Dernedde(3). DP - OSU 1. LOB - STAN 5; OSU 7. 2B - Montgomery,B(5); Graham,C(5); Barrera,B(6); Huff,K(6); Jones,B(5); Troy,T(2); Forrester(1); Dernedde(2). SH - Boyd(3). SB - Crampton,A(3); Melton(9).

Stanford	ip	h	r	er	bb	so	ab	bf	np	Oregon State	ip	h	r	er	bb	so	ab	bf	np
Dowd, Drew	2.0	3	4	4	2	3	9	11	49	Lattery, AJ	4.0	5	3	3	0	2	17	17	57
Mathews, Quinn	7.0	3	1	1	4	11	23	28	120	Verburg, Mitchell	1.0	2	3	2	1	0	5	6	21
										Carpenter, DJ	2.0	1	0	0	0	4	8	8	28
										Townsend, Brock	1.0	2	2	2	1	1	5	6	25
										Laurence Lea	1.0						-	-	

Win - Mathews,Q (4-1). Loss - Verburg (2-3). Save - None. WP - Dowd,D(4); Carpenter(2). PB - Huff,K(7). Inherited runners/scored: Mathews,Q 3/3; Carpenter 3/3. Pitches/strikes: Dowd, D 49/25; Mathews, Q 120/74; Lattery 57/37; Verburg 21/11; Carpenter 28/20; Townsend 25/14; Lawson 15/9.

Umpires - HP: Jason Venzon 1B: Alex Ortiz 2B: William V. Raaphorst 3B: David Buck Start: 12:05pm Time: 3:04 Attendance: 3735 Weather: 51 Degrees, Cloudy Dowd,D faced 3 batters in the 3rd. Verburg faced 3 batters in the 6th.



Apr 05, 2022 at Stanford, Calif. (Sunken Diamond)

Saint Mary's 8 (18-11) Stanford 1 (14-10)

Player	ab	r	h	rbi	bb	so	ро	a	lob	Player	ab	r	h	rbi	bb	so	ро	а	lob
NAPIER, Gavin If	4	3	2	1	1	0	3	0	0	Montgomery, Braden p/dh	4	1	0	0	0	3	0	0	1
CAMPOS, Christoper ss	4	2	1	0	1	1	1	1	0	Lomuscio, Joe If	3	0	0	0	0	0	2	0	1
ALMANZA, Christian 1b	5	1	2	1	0	3	12	0	0	Park, Eddie ph/lf	1	0	1	0	0	0	0	0	0
SANTIAGO, Chris 3b	4	1	2	2	0	1	1	2	0	Graham, Carter rf	4	0	1	0	0	0	0	0	0
VELAZQUEZ, Kyle rf	3	0	1	0	1	1	1	0	2	Barrera, Brett 1b	3	0	2	1	1	0	9	0	0
NAGER, Seth cf	1	0	1	1	0	0	0	0	0	Huff, Kody c	3	0	0	0	0	1	6	3	1
CHONG, Nathan dh	3	0	0	0	0	1	0	0	4	Saum, Charlie c	1	0	0	0	0	1	4	0	2
MISTONE, Nick ph	2	0	0	0	0	0	0	0	1	Jones, Brock cf	3	0	0	0	0	0	3	0	1
MASHORE, Dalton cf/rf	4	0	0	0	0	1	0	0	0	Gargus, Henry ph	1	0	0	0	0	1	0	0	0
ESPINOZA, Javy 2b	3	1	2	0	1	1	0	2	0	Bowser, Drew 3b	2	0	0	0	0	2	0	2	1
GOULART, Marc c	4	0	0	0	0	3	9	0	0	Martinez, Vincent ph	1	0	0	0	0	0	0	0	0
HULETT, Jackson p	0	0	0	0	0	0	0	1	0	Troy, Tommy 2b	3	0	0	0	0	0	2	2	0
LINCHEY, Connor p	0	0	0	0	0	0	0	0	0	Kretzschmar, Austin ph	1	0	0	0	0	0	0	0	0
SNOOK, Jack p	0	0	0	0	0	0	0	0	0	Crampton, Adam ss	3	0	1	0	0	2	1	3	0
Totals	37	8	11	5	4	12	27	6	7	Pancer, Brandt p	0	0	0	0	0	0	0	0	0
										Fleischli, Nathan p	0	0	0	0	0	0	0	0	0
										Jensen, Cody p	0	0	0	0	0	0	0	0	0
										Moore, Justin p	0	0	0	0	0	0	0	0	0
										Lopez, Nicolas p	0	0	0	0	0	0	0	0	0
										Meier, Max p	0	0	0	0	0	0	0	0	0
										Totals	33	1	5	1	1	10	27	10	7

core by minings	-	- 4	3		3	0		0	2	- r	- "		
aint Mary's	1	0	0	1	0	0	3	0	3	8	11	0	
tanford	0	0	0	0	0	0	0	1	0	1	5	2	

E - Bowser,D(7); Jensen,C(1). DP - STAN 1. LOB - SMC 7; STAN 7. 2B - NAPIER(7); SANTIAGO(6); NAGER(2); Graham,C(6). HR - SANTIAGO(7). HBP - SANTIAGO; Bowser,D. SB - CAMPOS(3); ALMANZA(3). CS - ESPINOZA(1).

Saint Mary's	ip	h	r	er	bb	SO	ab	bf	np	Stanford	ip	h	r	er	bb	so	ab	bf	
HULETT, Jackson	3.0	2	0	0	0	2	11	11	42	Montgomery, Braden	1.0	2	1	1	0	3	5	6	
LINCHEY, Connor	5.0	3	1	1	1	7	19	21	78	Pancer, Brandt	3.0	1	1	1	1	1	9	10	
SNOOK, Jack	1.0	0	0	0	0	1	3	3	12	Fleischli, Nathan	1.2	1	0	0	1	2	6	7	
										Jensen, Cody	1.0	5	3	3	0	1	8	8	
										Moore, Justin	1.1	0	0	0	0	3	4	4	
										Lopez, Nicolas	0.1	1	3	3	2	1	2	4	
										Meier Max	0.2	1	0	0	0	1	3	3	

Win - LINCHEY (2-0). Loss - Montgomery, B (0-2). Save - None

WP - LINCHET 2(J); Eds.; montgomery,B 2(Z); Eleschili, N; Lopez,M(I), HBP - by Montgomery,B (SANTIAGO); by LINCHEY (Bowser,D), PB - Huff,K(8). Inherited runners/scored: Jensen,C 2/0; Moore,J 2/0; Meier,M 2/2. Pitches/strikes: HULETT 42/32; LINCHEY 78/53; SNOOK 12/9; Montgomery,B 21/13; Pancer,B 36/24; Fleischli,N 20/14; Jensen,C 29/22; Moore, J 21/15; Lopez, N 21/8; Meier, M 15/9.

Umpires - HP: Dan Payne 1B: Christopher Gonzalez 2B: Jake Uhlenhopp 3B: Mike Fichter Start: 6:07 PM Time: 3:04 Attendance: 891 Weather: 69 Degrees, Clear Sky



2022 Stanford Baseball **Arizona State at Stanford** Apr 08, 2022 at Stanford, Calif. (Sunken Diamond)



2022 Stanford Baseball **Arizona State at Stanford** Apr 09, 2022 at Stanford, Calif. (Sunken Diamond)



Arizona State 0 (14-17.5-5 Pac-12)

Stanford 8 (15-10.7-6 Pac-12)

Player	ab	r	h	rbi	bb	so	ро	а	lob	Player	ab	r	h	rbi	bb	so	ро	a	lob
Lampe, Joe cf	4	0	0	0	0	0	3	0	0	Jones, Brock cf	4	1	0	0	1	0	5	0	0
McLain,Sean ss	3	0	1	0	1	1	0	4	0	Graham, Carter 1b	3	2	1	3	1	0	8	0	0
Long, Ethan 3b	4	0	0	0	0	1	0	1	1	Barrera, Brett 2b	1	2	0	0	2	0	1	5	0
Davis, Conor 1b	3	0	0	0	0	1	9	0	1	Montgomery, Braden rf	4	1	2	3	0	0	1	0	0
Tobias, Jacob dh	3	0	0	0	0	1	0	0	0	Huff, Kody c	3	0	0	1	0	1	6	0	2
Campos, Ryan c	3	0	0	0	0	0	6	1	0	Martinez, Vincent dh	4	1	2	1	0	2	0	0	0
Baez,Nate If	3	0	2	0	0	1	1	0	0	Bowser, Drew 3b	4	0	0	0	0	1	2	0	2
Murphy, Kai rf	3	0	0	0	0	1	2	0	1	Park, Eddie If	4	0	1	0	0	2	3	0	0
Champagne, Alex 2b	3	0	0	0	0	0	3	1	0	Crampton, Adam ss	4	1	1	0	0	1	1	3	1
Luckham, Kyle p	0	0	0	0	0	0	0	0	0	Williams, Alex p	0	0	0	0	0	0	0	0	0
Glenn, Jared p	0	0	0	0	0	0	0	0	0	Totals	31	8	7	8	4	7	27	8	5
La Flam, Luke p	0	0	0	0	0	0	0	0	0										
Osman, Graham p	0	0	0	0	0	0	0	0	0										
Totals	29	0	3	0	1	6	24	7	3										

0 0 0 0 0 0 0 0 0 0 0 **0 3 1** 0 6 0 0 0 0 0 **0 X 8 7 0** Stanford

E - Champagne, A(4). DP - STAN 1. LOB - ASU 3; STAN 5. HR - Graham, C(7); Montgomery, B(5); Martinez, V(2). HBP Barrera, B. SF - Huff, K(2). SB - Park, E(4); Crampton, A(4).

Arizona State	ip	h	r	er	bb	SO	ab	bf	np
Luckham, Kyle	1.2	3	5	5	2	1	9	12	40
Glenn, Jared	4.1	3	1	1	0	2	16	16	46
La Flam, Luke	1.0	1	2	2	2	2	3	6	26
Osman, Graham	1.0	0	0	0	0	2	3	3	9

ip h r er bb so ab bf np Williams, Alex 9.0 3 0 0 1 6 29 30 101

Win - Williams, A (3-1). Loss - Luckham, K (4-2). Save - None.

WP - La Flam, L(1). HBP - by Luckham, K (Barrera, B). Inherited runners/scored: Glenn, Jared 1/1. Pitches/strikes: Luckham, K 40/18; Glenn, Jared 46/31; La Flam, L. 26/12; Osman, G. 9/7; Williams, A 101/72.

Start: 6:06 PM Time: 2:11 Attendance: 1550 Weather: 80 Degrees, Clear Sky

Arizona State 6 (14-18.5-6 Pac-12) Stanford 10 (16-10.8-6 Pac-12)

Player	ab	r	h	rbi	bb	so	ро	а	lob	Player	ab	r	h	rbi	bb	so	ро	а	lob
Lampe, Joe cf	3	1	1	1	1	0	0	0	0	Jones, Brock cf	3	1	1	1	2	0	4	0	0
McLain,Sean ss	2	1	0	0	1	2	1	5	0	Graham, Carter 1b	4	1	1	2	1	1	7	0	1
Long, Ethan dh	5	1	1	1	0	3	0	0	0	Barrera, Brett 2b	5	1	1	0	0	1	1	1	3
Davis, Conor 1b	5	1	2	1	0	3	12	0	2	Kretzschmar, Austin 2b	0	0	0	0	0	0	0	0	0
Baez,Nate 2b	4	1	1	1	0	2	1	2	0	Montgomery, Braden rf	4	2	2	4	0	1	0	0	0
Campos, Ryan c	4	0	2	0	1	0	6	0	3	Huff, Kody c	4	1	2	0	0	0	10	2	0
Brethowr, Ivan If	3	0	0	0	0	1	0	0	0	Martinez, Vincent dh	3	1	1	2	0	1	0	0	0
Tobias, Jacob ph	1	0	0	0	0	0	0	0	2	Bowser, Drew 3b	3	0	0	0	1	1	2	1	1
Lucas, Andrew If	1	0	0	0	0	1	0	0	0	Park, Eddie lf	2	3	1	0	2	0	1	0	0
Murphy, Kai rf	4	1	3	2	1	0	4	0	0	Crampton, Adam ss	3	0	0	0	0	1	1	0	0
Magee, Cam 3b	4	0	1	0	0	0	0	2	3	Dowd, Drew p	0	0	0	0	0	0	0	0	0
Haas, Hunter ph	1	0	0	0	0	0	0	0	2	Uber, Ty p	0	0	0	0	0	0	0	0	0
Tulloch, Adam p	0	0	0	0	0	0	0	1	0	Dixon, Joey p	0	0	0	0	0	0	1	0	0
Levine,Will p	0	0	0	0	0	0	0	0	0	O'Rourke, Tommy p	0	0	0	0	0	0	0	0	0
Bodlovich, Christian p	0	0	0	0	0	0	0	0	0	Pancer, Brandt p	0	0	0	0	0	0	0	0	0
Peery, Brock p	0	0	0	0	0	0	0	0	0	Bruno, Ryan p	0	0	0	0	0	0	0	0	0
Osman, Graham p	0	0	0	0	0	0	0	1	0	Mathews, Quinn p	0	0	0	0	0	0	0	1	0
Totals	37	6	11	6	4	12	24	11	12	Totals	31	10	9	9	6	6	27	5	5

Score by Innings Stanford

E - Brethowr, I.(1); Magee, Cam(3); Bowser,D(8). DP - ASU 1. LOB - ASU 12; STAN 5. 2B - Baez,N(12); Murphy, Kai(7); Graham, C(7); Huff, K(7). 3B - Jones, B(3). HR - Long, Ethan(5); Montgomery, B(6); Martinez, V(3). HBP-McLain, S 2. SH - Crampton, A(5). SF - Lampe, Joe(1); Baez, N(2); Martinez, V(1). SB - Campos, Ryan(2).

Arizona State	ip	h	r	er	bb	SO	ab	bf	np	Stanford	ip	h	r	er	bb	SO	ab	
Tulloch, Adam	4.1	3	3	3	3	4	17	20	71	Dowd, Drew	2.0	4	2	2	0	2	10	
_evine,Will	2.0	2	4	3	2	0	6	9	29	Uber, Ty	3.2	2	1	1	0	6	14	
Bodlovich, Christian	0.0	3	2	2	0	0	3	3	14	Dixon, Joey	0.1	1	2	2	1	0	2	
Peery, Brock	0.2	0	0	0	0	2	2	2	12	O'Rourke, Tommy	1.0	2	0	0	0	0	4	
Osman, Graham	1.0	1	1	1	1	0	3	5	17	Pancer, Brandt	0.0	2	1	1	0	0	2	
										Bruno, Ryan	1.2	0	0	0	3	4	4	
										Mathews, Ouinn	0.1	0	0	0	0	0	1	

Win - O'Rourke, T (1-3). Loss - Levine, W (2-2). Save - Mathews, Q (2).

WP - Tulloch, A.(4), HBP - by Dowd, D (McLain, S); by Dixon, J (McLain, S), PB - Campos, Ryan(2), Inherited runners/scored: Levine,W 3/0; Bodlovich, C 2/2; Peery, Brock 1/0; Uber,T 2/0; Dixon, J 2/1; O'Rourke,T 2/2; Bruno,R 2/1; Mathews,Q 2/0. Pitches/strikes: Tulloch, A. 71/46; Levine,W 29/14; Bodlovich, C 14/9; Peery, Brock 12/8; Osman, G. 17/10; Dowd, D 55/33; Uber, T 44/33; Dixon, J 15/6; O'Rourke, T 13/7; Pancer, B 5/3; Bruno, R 39/20; Mathews, O

Umpires - HP: Kellen Levy 1B: Frank Pflugradt 2B: Carl Coles 3B: Ramon Armendariz Start: 2:05 PM Time: 3:31 Attendance: 1681 Weather: 72 Degrees, Clear Sky Dowd,D faced 2 batters in the 3rd. Dixon.J faced 2 batters in the 7th. Bodlovich, C faced 3 batters in the 7th. Pancer,B faced 2 batters in the 8th.



Totals

2022 Stanford Baseball **Arizona State at Stanford** Apr 10, 2022 at Stanford, Calif. (Sunken Diamond)

Stanford 16 (17-10,9-6 Pac-12)

O'Rourke, Tommy p



San Francisco at #22 Stanford



Arizona State 10 (14-19,5-7 Pac-12)

Player	ab	r	h	rbi	bb	so	ро	a	lob
Lampe, Joe cf	6	1	3	1	0	1	0	0	2
McLain,Sean ss	4	2	2	0	1	1	2	3	1
Long, Ethan 3b/p	4	2	1	1	0	1	0	1	2
Davis, Conor 1b	5	1	2	0	0	2	6	2	0
Tobias, Jacob dh	4	1	3	3	1	0	0	0	0
Champagne, Alex 2b	0	0	0	0	0	0	0	0	0
Murphy, Kai rf	5	0	0	1	0	1	2	0	0
Baez,Nate c	2	1	1	0	3	0	7	0	1
Campos, Ryan If	5	1	2	1	0	0	6	0	4
Magee, Cam 2b/3b	5	1	1	2	0	1	0	0	0
Walker, Jacob p	0	0	0	0	0	0	0	1	0
Webster, Chase p	0	0	0	0	0	0	0	0	0
Pivaroff, Blake p	0	0	0	0	0	0	0	0	0
Peery, Brock p	0	0	0	0	0	0	1	0	0

Player Jones, Brock cf
 ab
 r
 h
 rbi

 6
 3
 3
 1

 5
 3
 4
 2
 0 Graham, Carter 1b Barrera, Brett 2b 0 1 2 5 2 3 1 1 0 0 0 5 1 2 2 1 0 0 0 3 2 3 2 1 0 0 0 0 1 2 3 0 0 0 1 0 1 0 0 0 0 0 0 2 0 5 0 0 1 2 0 Kretzschmar, Austin ph/2b Montgomery, Braden rf Lomuscio, Joe ph/rf Huff, Kody c Saum, Charlie ph/c 4 2 2 6 5 1 2 0 3 2 1 0 5 0 2 2 1 0 0 0 0 1 0 1 2 1 4 0 0 1 3 5 Martinez, Vincent dh Bowser, Drew 3b Park, Eddie lf Crampton, Adam ss 0 0 0 0 0 0 0 0 0 0 0 0 Jensen, Cody p Pancer, Brandt p Dixon, Joey p Mathews, Quinn p 0 0 0 Fleischli, Nathan p

44 16 22 16

Score by Innings	1	2	3	4	5	6	7	8	9	R	н	Е
Arizona State	3	2	0	0	0	0	2	2	1	10	15	1
Stanford	2	2	Ω	5	2	1	4	Ω	x	16	22	0

E - McLain,S(8). DP - ASU 1; STAN 1. LOB - ASU 10; STAN 10. 2B - Lampe, Joe(12); McLain,S(7); Long, Ethan(9); Davis, Conor(6); Baez,N(13); Magee, Cam(1); Jones,B 2(7); Barrera,B(7); Montgomery,B(6); Huff,K(8). HR Jones,B(3); Montgomery,B(7); Martinez,V 2(5). HBP - McLain,S; Long, Ethan. SF - Graham,C(2). SB - Lampe, Joe(10); Park,E(5).

40 10 15 9 5 7 24 7 10

Arizona State	ip	h	r	er	bb	SO	ab	bf	np	Stanford	ip	h	r	er	bb	so	ab	bf	np
Walker, Jacob	1.2	7	4	4	0	0	11	12	25	Jensen, Cody	0.0	1	3	3	0	0	1	3	9
Webster, Chase	1.2	6	5	5	2	3	11	13	36	Pancer, Brandt	1.0	3	2	2	0	1	6	6	33
Pivaroff, Blake	2.2	3	3	3	2	2	11	13	49	Dixon, Joey	1.0	1	0	0	0	0	3	3	12
Peery, Brock	1.0	5	4	4	1	0	7	8	29	Mathews, Quinn	5.0	5	2	2	5	3	20	25	99
Long, Ethan	1.0	1	0	0	0	1	4	4	18	Fleischli, Nathan	1.0	3	2	2	0	1	5	5	23
										O'Rourke Tommy	1.0	2	1	1	Λ	2	5	5	23

WP - Long, Ethan), Pancer (IQI, Fischi, Nz / 2); O'Rourke, [13], HBP - by Jensen, C (McLain, S); by Jensen, C (Long, Ethan), Inherited runners/scored: Webster, C. 1/0; Pivaroff, B. 1/0; Pancer, B. 3/3; Dixon, J. 1/1. Pitches/strikes: Walker, J. 25/18; Webster, C. 36/24; Pivaroff, B. 49/28; Peery, Brock 29/18; Long, Ethan 18/10; Jensen, C. 9/5; Pancer, B 33/20; Dixon, J 12/6; Mathews, Q 99/54; Fleischli, N 23/16; O'Rourke, T 23/16.

Umpires - HP: Frank Pflugradt 1B: Carl Coles 2B: Ramon Armendariz 3B: Kellen Levy Start: 1:06 PM Time: 3:33 Attendance: 1969 Weather: 62 Degrees, Clear Sky Jensen.C faced 3 batters in the 1st. Pancer,B faced 2 batters in the 2nd.



2022 Stanford Baseball Apr 12, 2022 at Stanford, Calif. (Sunken Diamond)

San Francisco 5 (17-19)

Stanford 6 (18-10)

Player	ab	r	h	rbi	bb	so	ро	а	lob	Player	ab	r	h	rbi	bb	so	ро	а	lob
KEASCHALL, Luke ss	1	2	1	1	1	0	1	1	0	Jones, Brock cf	2	2	0	0	3	1	1	0	1
WILLIAMS III, Harris rf	5	0	1	1	0	2	4	0	3	Graham, Carter 1b	4	1	1	3	0	1	4	0	0
GIOSSO, Gabe 1b	3	2	2	1	0	0	2	0	2	Barrera, Brett 2b/3b	5	1	2	0	0	0	0	3	1
DEMERA, Mario 3b	5	0	0	0	0	3	1	1	3	Montgomery, Braden p/dh	5	1	3	1	0	2	0	0	0
VUJOVICH, Jordan dh	4	0	0	0	1	1	0	0	0	Martinez, Vincent rf	2	0	0	0	1	1	1	0	1
MARTINEZ, Tyler pr	0	0	0	0	0	0	0	0	0	Lomuscio, Joe rf	1	0	0	0	0	0	1	0	1
GREIM, Brandon 2b	3	0	0	0	0	3	1	0	0	Huff, Kody c	4	0	1	1	0	0	16	1	0
KNELL, Kyle 2b	2	0	0	0	0	2	0	0	0	Bowser, Drew 3b	2	0	0	0	0	2	1	0	0
YOVETICH, Nick cf	4	1	1	0	1	2	3	0	2	Kretzschmar, Austin 2b	2	0	0	0	0	1	1	0	0
OLIPHANT, Lane c	2	0	0	0	0	1	9	1	0	Park, Eddie lf	4	0	1	0	0	2	0	0	2
CAMPAGNA, Michael ph/c	0	0	0	0	1	0	2	0	0	Crampton, Adam ss	2	1	0	0	1	0	1	0	1
FOSTER, Darius If	4	0	1	0	0	2	3	0	1	Fleischli, Nathan p	0	0	0	0	0	0	0	0	0
WOLTZ, Kaleb p	0	0	0	0	0	0	0	0	0	Pancer, Brandt p	0	0	0	0	0	0	0	0	0
SANTERRE, Lance p	0	0	0	0	0	0	0	0	0	Dixon, Joey p	0	0	0	0	0	0	0	0	0
BECK, Sam p	0	0	0	0	0	0	0	0	0	Bruno, Ryan p	0	0	0	0	0	0	1	0	0
LOMBARD, Weston p	0	0	0	0	0	0	0	0	0	Totals	33	6	8	5	5	10	27	4	8
SHEW, Adam p	0	0	0	0	0	0	0	0	0										
Totals	33	5	6	3	4	16	26	3	11										

Stanford

Note: 2 outs, 1 runner LOB when the game ended.

E - KEASCHALL(11); WILLIAMS III(2); Park,E(1). LOB - USF 11; STAN 8. 2B - GIOSSO 2(8); Barrera,B 2(9); Montgomery, B 2(8); Park,E(3). 38 - WILLIAMS III(1). HR - Graham,C(8). HBP - KEASCHALL 3; GIOSSO 2; OLIPHANT; Crampton,A. SF - Graham,C(3). SB - MARTINEZ, T(1); YOVETICH(9); Jones,B(7); Crampton,A 2(6). CS - KEASCHALL(8); Jones,B(4).

San Francisco	ip	h	r	er	bb	so	ab	bf	np	Stanford	ip	h	r	er	bb	so	ab	bf	np
WOLTZ, Kaleb	1.0	3	4	3	3	2	6	10	45	Montgomery, Braden	3.0	1	2	2	1	5	9	13	56
SANTERRE, Lance	2.0	2	1	1	0	2	6	7	16	Fleischli, Nathan	0.2	2	1	1	1	2	4	6	20
BECK, Sam	2.2	0	0	0	1	2	9	10	43	Pancer, Brandt	1.1	1	1	0	0	3	6	6	25
LOMBARD, Weston	2.1	2	1	1	1	3	9	10	31	Dixon, Joey	2.0	2	1	1	0	4	8	9	41
SHEW, Adam	0.2	1	0	0	0	1	3	3	7	Bruno, Ryan	2.0	0	0	0	2	2	6	9	36

Win - Bruno,R (2-0). Loss - LOMBARD (2-3). Save - None.

WP - SHEWILJ, Montgomeny, Bi(3): Pancer, B(2). HBP - by Montgomeny, B (KEASCHALL); by WOLTZ (Crampton, A); by Montgomeny, B (KEASCHALL); by Montgomeny, B (KEASCHALL); by Montgomeny, B (GIOSSO); by Fleischli, N (OLIPHANT); by Dison, J (GIOSSO); by Bruno, R (KEASCHALL); by Montgomeny, B (GIOSSO); by Fleischli, N (OLIPHANT); by Dison, J (GIOSSO); by Bruno, R (KEASCHALL); by Montgomeny, B (GIOSSO); by Fleischli, N (DIPHANT); by Dison, J (GIOSSO); by Bruno, R (KEASCHALL); by Montgomeny, B (GIOSSO); by Fleischli, N (DIPHANT); by Dison, J (GIOSSO); by Bruno, R (KEASCHALL); by Montgomeny, B (GIOSSO); by Fleischli, N (Find States); by R (GIOSSO); by Fleischli, N (Find States); by R (GIOSSO); by Fleischli, N (Find States); by R (GIOSSO); by Fleischli, N (GIOSSO); by Fleis 20/11; Pancer, B 25/15; Dixon, J 41/23; Bruno, R 36/21.

res - HP: Gary DiFabio 1B: Randy Sutton 2B: Sean Allen 3B: Greg Charles Start: 6:06 PM Time: 3:26 Attendance: 969 Weather: 55 Degrees, Clear Sky, Windy WOLTZ faced 2 batters in the 2nd. LOMBARD faced 1 batter in the 9th.



2022 Stanford Baseball #22 Stanford at #12 UCLA Apr 14, 2022 at Los Angeles, Calif. (Jackie Robinson Std.)



2022 Stanford Baseball #22 Stanford at #12 UCLA Apr 15, 2022 at Los Angeles, Calif. (Jackie Robinson Std.)



Stanford 9 (19-10.10-6 Pac-12)

UCLA 1 (23-10,8-5 Pac-12)

Player	ab	r	h	rbi	bb	so	ро	а	lob	Player	ab	r	h	rbi	bb	so	ро	а	lob
Jones, Brock cf	3	1	2	0	2	0	1	0	0	Schrier, Cody ss	4	0	0	0	1	1	2	3	1
Graham, Carter 1b	4	2	2	4	1	1	7	0	1	Palmer, Jake 1b	2	1	0	0	1	1	7	0	1
Gargus, Henry ph	0	0	0	0	0	0	0	0	0	Gourson, Ethan 2b	3	0	1	0	1	1	2	1	0
Kretzschmar, Austin 2b	0	0	0	0	0	0	0	0	0	Karros, Kyle 3b	3	0	0	1	0	2	1	2	1
Barrera, Brett 2b/1b	4	2	2	0	0	2	3	2	0	Reyes, Daylen dh	4	0	0	0	0	1	0	0	4
Montgomery, Braden rf	5	1	2	3	0	2	2	0	1	Vaughns, JonJon rf	4	0	0	0	0	3	1	0	1
Huff, Kody c	5	0	1	0	0	2	10	0	2	Yates, Carson cf	4	0	0	0	0	1	1	0	0
Saum, Charlie c	0	0	0	0	0	0	1	0	0	Oyama, Kenny If	3	0	1	0	1	0	1	0	0
Martinez, Vincent dh	4	0	0	0	0	3	0	0	0	Beres, Tommy c	2	0	1	0	0	1	10	0	1
Troy, Tommy ph	1	0	1	1	0	0	0	0	0	Hahn, Josh ph	1	0	0	0	0	0	0	0	0
Haskins, Trevor pr	0	0	0	0	0	0	0	0	0	Perry, Darius c	1	0	1	0	0	0	2	0	0
Bowser, Drew 3b	5	1	2	0	0	1	0	1	2	Brooks, Jake p	0	0	0	0	0	0	0	2	0
Park, Eddie lf	4	0	1	1	0	1	3	0	0	Harrison, Charles p	0	0	0	0	0	0	0	0	0
Crampton, Adam ss	3	2	2	0	0	0	0	5	1	Aldrich, Chris p	0	0	0	0	0	0	0	0	0
Williams, Alex p	0	0	0	0	0	0	0	0	0	Jewett, Luke p	0	0	0	0	0	0	0	0	0
Dixon, Joey p	0	0	0	0	0	0	0	0	0	Totals	31	1	4	1	4	11	27	8	9
Jensen, Cody p	0	0	0	0	0	0	0	0	0										
Totals	38	9	15	9	3	12	27	8	7										

Score by Innings	1	2	3	4	5	6	7	8	9	R	н	E
Stanford	0	0	3	0	1	1	3	0	1	9	15	2
IICI A	1	Ω	Ω	0	0	Ω	0	Ω	Ω	1	4	0

E - Kretzschmar(2); Montgomery,B(2). DP - UCLA 2. LOB - STAN 7; UCLA 9. 2B - Park,E(4); Oyama(3); Perry(1). HR - Graham,C(9); Montgomery,B(8). HBP - Crampton,A; Palmer. SH - Barrera,B(2). SF - Karros, K.(2). SB -

Stanford	ip	h	r	er	bb	so	ab	bf	np	UCLA	ip	h	r	er	bb	so	ab	bf	np
Williams, Alex	5.0	2	1	0	4	8	16	22	101	Brooks, Jake	6.1	9	6	6	3	9	25	29	101
Dixon, Joey	3.0	1	0	0	0	2	11	11	47	Harrison, Charles	0.0	3	2	2	0	0	3	3	21
Jensen, Cody	1.0	1	0	0	0	1	4	4	17	Aldrich, Chris	1.2	2	1	1	0	2	7	8	24
										Jewett Luke	1.0	1	0	0	0	1	3	3	10

Win - Williams, A (4-1). Loss - Brooks (5-3). Save - None.

WP - Williams, A(6); Brooks(1). HBP - by Williams, A (Palmer); by Aldrich (Crampton,A). Inherited runners/scored: Harrison 1/1; Aldrich 1/0; Jewett 2/1. Pitches/strikes: Williams,A 101/59; Dixon,J 47/28; Jensen,C 17/11; Brooks 101/69; Harrison 21/14; Aldrich 24/16; Jewett 10/7.

Umpires - HP: Joe Burleson 1B: Eric Petersen 2B: David Buck 3B: Paul Graham Start: 7:05 PM Time: 3:20 Attendance: 641 Weather: low 60s, clear Harrison faced 3 batters in the 7th. Aldrich faced 2 batters in the 9th.





Stanford 4 (19-11,10-7 Pac-12) UCLA 5 (24-10.9-5 Pac-12)

Player	ab	r	h	rbi	bb	so	ро	а	lob	Player	ab	r	h	rbi	bb	so	ро	а	lot
Jones, Brock cf	4	0	0	0	1	4	6	0	1	Schrier, Cody ss	4	1	3	0	1	0	0	0	1
Graham, Carter 1b	5	1	0	0	0	3	4	0	0	Palmer, Jake 1b	4	0	1	2	0	1	5	1	1
Barrera, Brett 2b	5	1	3	0	0	0	2	1	2	Reyes, Daylen dh	4	0	0	0	0	0	0	0	4
Montgomery, Braden rf	4	1	1	2	0	1	1	0	1	Karros, Kyle 3b	4	0	0	0	0	3	1	1	1
Huff, Kody c	4	0	3	1	0	0	9	0	0	Yates, Carson cf	3	1	1	0	1	0	4	0	(
Martinez, Vincent dh	3	0	0	0	0	1	0	0	1	Curialle, Michael If	4	2	2	2	0	1	1	0	(
Troy, Tommy dh/ph	1	0	0	0	0	0	0	0	0	Gourson, Ethan 2b	4	0	0	0	0	3	1	2	1
Bowser, Drew 3b	4	1	1	1	0	2	0	0	2	Perry, Darius c	3	0	1	1	1	0	13	1	(
Park, Eddie lf	4	0	1	0	0	1	1	0	1	Vaughns, JonJon rf	3	1	1	0	1	1	1	0	(
Crampton, Adam ss	4	0	1	0	0	1	1	4	0	Rajcic, Max p	0	0	0	0	0	0	1	0	(
Dowd, Drew p	0	0	0	0	0	0	0	0	0	Flanagan, Ethan p	0	0	0	0	0	0	0	0	(
Uber, Ty p	0	0	0	0	0	0	0	0	0	Totals	33	5	9	5	4	9	27	5	8
O'Rourke, Tommy p	0	0	0	0	0	0	0	0	0										
Totals	38	4	10	4	1	13	24	5	8										

0 2 0 2 0 0 0 1 X **5 9 1** UCLA

E - O'Rourke,T(1); Karros, K.(2). LOB - STAN 8; UCLA 8. 2B - Barrera,B 2(11); Huff,K(9); Schrier 2(8); Vaughns(5). HR - Montgomery,B(9); Bowser,D(4); Curialle(2). SB - Yates(2).

Stanford	ip	h	r	er	bb	so	ab	bf	np	UCLA	ip	h	r	er	bb	so	ab	bf	np
Dowd, Drew	1.1	3	2	2	2	1	7	9	34	Rajcic, Max	7.0	7	4	3	0	10	29	29	102
Uber, Ty	4.2	4	2	2	2	5	18	20	81	Flanagan, Ethan	2.0	3	0	0	1	3	9	10	39
Olbarda Taman	2.0	2				2													

Win - Flanagan (3-0). Loss - O'Rourke,T (1-4). Save - None.

WP - Flanagan (2). Inherited runners/scored: Uber, T 2/0; Flanagan 1/1. Pitches/strikes: Dowd, D 34/18; Uber, T 81/50; O'Rourke, T 34/23; Rajcic 102/69; Flanagan 39/27.

Umpires - HP: Eric Petersen 1B: David Buck 2B: Paul Graham 3B: Joe Burleson Start: 7:03 PM Time: 3:06 Attendance: 1494 Weather: 60s, clear

Raicic faced 1 batter in the 8th.



2022 Stanford Baseball #22 Stanford at #12 UCLA Apr 16, 2022 at Los Angeles, Calif. (Jackie Robinson Std.)



2022 Stanford Baseball #7 Stanford at Cal Poly Apr 19, 2022 at San Luis Obispo, CA (Baggett Stadium)



Stanford 11 (20-11,11-7 Pac-12)

Player	ab	r	h	rbi	bb	so	ро	а	lob	Player	ab	r	h	rbi	bb	so	ро	а	lob
Jones, Brock cf	4	2	3	4	1	1	4	0	0	Schrier, Cody ss	3	0	1	0	1	1	0	5	0
Graham, Carter 1b	4	0	3	1	1	0	8	0	0	Palmer, Jake 1b	2	0	1	0	2	1	9	0	1
Barrera, Brett 2b	4	0	0	0	1	2	1	1	6	Reyes, Daylen dh	4	0	1	0	0	1	0	0	3
Kretzschmar, Austin 2b	0	0	0	0	0	0	0	0	0	Karros, Kyle 3b	3	0	0	0	1	0	1	2	1
Montgomery, Braden rf	5	0	0	0	0	2	3	0	0	Yates, Carson cf	4	0	0	0	0	3	0	0	2
Huff, Kody c	3	2	0	0	0	1	8	1	0	Curialle, Michael lf/rf	4	0	0	0	0	1	0	0	1
Saum, Charlie c/ph	1	0	0	0	0	1	1	0	0	Gourson, Ethan 2b	4	0	1	0	0	0	4	1	0
Martinez, Vincent dh	4	2	1	0	0	1	0	0	0	Perry, Darius c	2	0	1	0	0	0	8	1	0
Bowser, Drew 3b	5	3	3	4	0	1	0	3	0	Beres, Tommy c	2	0	0	0	0	0	3	1	0
Park, Eddie lf	2	2	0	0	1	0	1	0	0	Vaughns, JonJon rf	2	0	0	0	0	1	2	0	0
Haskins, Trevor ph	1	0	0	0	0	1	0	0	0	Moberg, Jake ph	1	0	0	0	0	1	0	0	0
Lomuscio, Joe lf	0	0	0	0	0	0	1	0	0	Oyama, Kenny If	0	0	0	0	0	0	0	0	0
Crampton, Adam ss	5	0	1	1	0	1	0	2	0	Jump, Gage p	0	0	0	0	0	0	0	0	0
Mathews, Quinn p	0	0	0	0	0	0	0	2	0	Saum, Jake p	0	0	0	0	0	0	0	0	0
Pancer, Brandt p	0	0	0	0	0	0	0	0	0	Austin, Kelly p	0	0	0	0	0	0	0	0	0
Totals	38	11	11	10	4	11	27	9	7	Harrison, Charles p	0	0	0	0	0	0	0	0	0
										Colwell, Daniel p	0	0	0	0	0	0	0	0	0
										Jewett, Luke p	0	0	0	0	0	0	0	0	0
										Totals	31	0	5	0	4	9	27	10	- 8

Score by Innings	1	2	3	4	5	6	7	8	9	R	н	E
Stanford	0	0	1	0	2	5	3	0	0	11	11	1
LICLA	0	0	0	0	0	0	0	0	0			,

E - Montgomery,B(3); Karros, K.(3); Gourson(8); Perry(1). DP - STAN 1. LOB - STAN 7; UCLA 8. 2B - Jones,B(8); Graham, C(8); Bowser, D(5); Perry(2). HR - Jones, B 2(5); Bowser, D(5). HBP - Huff, K; Martinez, V. SH - Park, E(1). SB - Huff,K(1); Park,E(6).

Stanford	ip	h	r	er	bb	so	ab	bf	np	UCLA	ip	h	r	er	bb	so	ab	bf	np
Mathews, Quinn	7.0	4	0	0	3	8	24	27	113	Jump, Gage	5.0	4	3	2	1	7	19	21	81
Pancer, Brandt	2.0	1	0	0	1	1	7	8	45	Saum, Jake	0.1	0	2	2	0	0	1	3	12
										Austin, Kelly	0.1	2	3	3	1	0	3	4	16
										Harrison, Charles	0.0	1	0	0	1	0	1	2	7
										Colwell, Daniel	1.0	4	3	1	1	0	7	8	23
										Jewett, Luke	2.1	0	0	0	0	4	7	7	26

Win - Mathews,Q (6-1). Loss - Jump (1-1). Save - None.

WP - Jump 2(4); Harrison(3), HBP - by Saum (Huff,K); by Saum (Martinez,V). PB - Perry(2). Inherited runners/scored:
Austin 2/2; Colwell 2/0; Jewett 3/0. Pitches/strikes: Mathews,Q 113/71; Pancer,B 45/29; Jump 81/57; Saum 12/6; Austin 16/7; Harrison 7/2; Colwell 23/12; Jewett 26/18.

Umpires - HP: David Buck 1B: Paul Graham 2B: Joe Burleson 3B: Eric Petersen Start: 4:05 PM Time: 3:37 Attendance: 1334 Weather: 60s, mostly clear Harrison faced 2 batters in the 6th.

表
Stanford 10 (21-11)

Cal Poly 8 (22-14)

Player	ab	r	h	rbi	bb	so	ро	а	lob	Player	ab	r	h	rbi	bb	so	ро	а	lob
Jones, Brock cf	5	1	1	0	0	2	1	0	0	Stafford, Ryan If/c	5	1	2	0	1	2	4	0	0
Graham, Carter 1b	5	0	1	1	0	1	3	0	0	Lee, Brooks ss	5	0	0	0	1	2	1	1	4
Barrera, Brett 2b	5	0	2	0	0	0	5	2	1	Yorke, Joe 1b	4	2	2	0	1	0	8	1	2
Montgomery, Braden p/dh	5	1	3	0	0	2	0	0	1	Villegas, Collin c	2	2	0	0	2	2	8	0	1
Huff, Kody c	4	2	2	0	0	0	13	1	2	Painter, Jack If	0	0	0	0	0	0	0	0	0
Bowser, Drew 3b	5	2	3	1	0	2	0	0	0	Marinconz, Nick 2b	2	1	1	0	1	0	1	6	0
Troy, Tommy rf	3	2	2	2	1	0	0	0	0	Haas, Matthias dh	5	0	2	1	0	1	0	0	0
Lomuscio, Joe rf	1	0	0	0	0	1	0	0	1	Walter, Chase pr	0	0	0	0	0	0	0	0	0
Park, Eddie If	2	1	0	2	0	0	3	0	0	Corio, Taison 3b	0	0	0	0	0	0	0	0	0
Crampton, Adam ss	4	1	1	3	0	0	2	4	1	Samuelson, Tate 3b	2	0	0	0	0	1	0	1	4
Jensen, Cody p	0	0	0	0	0	0	0	0	0	Borgogno, Brett 3b	2	1	1	2	0	1	1	0	0
Moore, Justin p	0	0	0	0	0	0	0	0	0	Armstrong, Mark ph/dh	1	0	0	1	0	0	0	0	0
Pancer, Brandt p	0	0	0	0	0	0	0	0	0	Lagattuta, John rf	5	1	1	2	0	3	3	0	1
Dowd, Drew p	0	0	0	0	0	0	0	0	0	Doss, Reagan cf	5	0	3	1	0	1	1	0	0
O'Rourke, Tommy p	0	0	0	0	0	0	0	0	0	Larkin, Noah p	0	0	0	0	0	0	0	0	0
Bruno, Ryan p	0	0	0	0	0	0	0	0	0	Button, Zach p	0	0	0	0	0	0	0	0	0
Totals	39	10	15	9	1	8	27	7	6	Warrecker, Bryce p	0	0	0	0	0	0	0	0	0
										Scott, Kyle p	0	0	0	0	0	0	0	1	0
										Franks, Jason p	0	0	0	0	0	0	0	0	0
										Totals	38	8	12	7	6	13	27	10	12

Score by Innings	1_	2	3	4	5	6	7	8	9	R	н	_ <u>E</u>	
Stanford	0	6	2	0	1	0	1	0	0	10	15	0	
Cal Poly	1	0	0	0	4	0	1	2	0	8	12	2	

E - Borgogno(4); Button(2). LOB - Stanford 6; Cal Poly 12. 2B - Bowser, D(6); Troy, T(3); Crampton, A(4); $Yorke(5). \ 3B-Borgogno(1). \ HR-Troy, T(1); Lagattuta(4). \ HBP-Park, E; Villegas; Marinconz\ 2. \ SH-Huff, K(1). SF-Park, E(1). CS-Villegas(1).$

Stanford	ip	h	r	er	bb	so	ab	bf	np	Cal Poly	ip	h	r	er	bb	so	a
Montgomery, Braden	0.2	2	1	1	2	1	4	6	32	Larkin, Noah	1.1	3	5	5	1	1	
Jensen, Cody	2.1	3	0	0	1	3	9	10	46	Button, Zach	1.2	4	3	2	0	1	
Moore, Justin	1.0	2	2	2	1	1	5	6	26	Warrecker, Bryce	2.0	3	1	1	0	2	
Pancer, Brandt	1.0	2	2	2	0	0	5	5	19	Scott, Kyle	3.0	4	1	0	0	2	1
Dowd, Drew	1.0	1	1	1	1	2	4	6	26	Franks, Jason	1.0	1	0	0	0	2	
O'Rourke, Tommy	2.0	2	2	2	1	3	8	11	39								
Bruno, Ryan	1.0	0	0	0	0	3	3	3	12								

Win - Jensen, C (1-0). Loss - Larkin (2-2). Save - Bruno, R (1).

WP - Montgomery, Bidly Moore, July HBP - by Larkin (Park, E); by Dowd, D (Marinconz); by O'Rourke, T (Villegas); by O'Rourke, T (Marinconz), Br. - Moore, J(I). Inherited runners/scored: Jensen, C 3/0, Pancer, B 2/2; O'Rourke, T 2/1; button 1/1. Pitches/strikes: Montgomery, B 32/16; Jensen, C 46/28; Moore, J 26/15; Pancer, B 19/15; Dowd, D 26/14; O'Rourke, T 39/21; Bruno, R 12/9; Larkin 39/16; Button 31/20; Warrecker 43/30; Scott 33/24; Franks 14/9.

res - HP: Ricardo Rodriguez 1B: Dan Payne 3B: Barney Navarro Start: 6:02 pm Time: 3:37 Attendance: 2738 Weather: Clear, mild, 65 deg., 15-25 NW Moore, J faced 2 batters in the 5th. Dowd,D faced 2 batters in the 7th.



Score by Innings

2022 Stanford Baseball **Grand Canyon vs #7 Stanford** Apr 22, 2022 at Tony Gwynn Stadium (San Diego, Calif.)



Stanford 1 (22-12)

2022 Stanford Baseball #7 Stanford vs Grand Canyon Apr 23, 2022 at San Diego, Calif. (Tony Gwynn Stadium)



Grand Canvon 1 (26-13)

Stanford 11 (22-11)

Player	ab	r	h	rbi	bb	so	ро	a	lob	Player	ab	r	h	rbi	bb	so	ро	a	lob
Bush Jr., Homer cf	3	0	0	0	0	0	2	0	1	Jones, Brock cf	4	2	1	1	0	0	5	0	1
Andeel, Maxwell ph/lf	1	0	0	0	0	1	0	0	0	Graham, Carter 1b	5	1	2	4	0	1	6	1	0
Colato, Juan 3b	4	0	1	0	0	0	0	1	0	Barrera, Brett 2b	3	0	0	0	0	0	3	1	1
Wilson, Jacob ss	4	0	1	0	0	0	3	1	0	Troy, Tommy ph/2b	1	0	1	0	0	0	0	0	0
Wilson, Tyler 1b	2	0	0	0	0	1	5	1	0	Montgomery, Braden rf	5	2	2	2	0	0	2	0	1
Hansen, Nick ph/1b	1	0	1	0	1	0	1	0	0	Huff, Kody c	3	3	2	0	0	1	6	1	0
Buries, Elijah 2b	4	1	2	0	0	0	3	1	2	,,					0	0	0	1	
Aguilar, Tayler rf	2	0	0	0	1	1	2	0	3	Saum, Charlie c	0	0	0	0	0	0	0	0	0
Webb, Bryan ph	0	0	0	0	1	0	0	0	0	Martinez, Vincent dh	1	2	1	0	1	0	0	0	0
Crenshaw, Dustin dh	2	0	1	0	0	1	0	0	0	Bowser, Drew 3b	3	0	1	0	1	2	1	0	0
Voitik, Ambren ph/dh	2	0	0	0	0	0	0	0	0	Park, Eddie lf	2	1	1	3	0	0	2	0	0
Verdusco, Cade If/cf	4	0	1	1	0	0	4	1	0	Crampton, Adam ss	3	0	0	1	0	0	1	1	2
Snedeker, Sy c	3	0	0	0	0	1	4	0	0	Williams, Alex p	0	0	0	0	0	0	0	2	0
Sloniger, Dalton ph	1	0	0	0	0	0	0	0	1	Fleischli, Nathan p	0	0	0	0	0	0	1	1	0
Avitia, Daniel p	0	0	0	0	0	0	0	1	0	Totals	31	11	11	11	2	4	27	7	6
Elmore, R.J. p	0	0	0	0	0	0	0	0	0										
Schiefer, Ryan p	0	0	0	0	0	0	0	0	0										
Ohl, Carson p	0	0	0	0	0	0	0	0	0										
Totals	33	- 1	7	- 1	3	5	74	6	- 8										

DP - GCU 1. LOB - GCU 8; STAN 6. 2B - Graham, C(9); Huff, K 2(11). HR - Graham, C(10); Montgomery, B 2(11). HBP -Jones, B; Barrera, B; Huff, K; Martinez, V 2. SF - Park, E 2(3); Crampton, A(2). CS - Aguilar, T.(1).

Grand Canyon	ip	h	r	er	bb	SO	ab	bf	np
Avitia, Daniel	4.0	8	8	8	0	3	19	23	71
Elmore, R.J.	2.0	1	2	2	2	1	5	9	28
Schiefer, Ryan	1.0	1	1	1	0	0	3	5	23
Ohl, Carson	1.0	1	0	0	0	0	4	4	12

Fleischli, Nathan

Win - Williams, A (5-1). Loss - Avitia, D. (4-4). Save - None.

WP - Schiefer, R.(1). HBP - by Avitia, D. (Barrera,B); by Avitia, D. (Huff,K); by Avitia, D. (Martinez,V); by Elmore, R. (Jones,B); by Schiefer, R. (Martinez,V). Inherited runners/scored: Elmore, R. 1/1. Pitches/strikes: Avitia, D. 71/50; Elmore, R. 28/16; Schiefer, R. 23/16; Ohl, C. 12/10; Williams,A 108/76; Fleischli,N 14/7.

Umpires - HP: John Wolf 1B: Eric Martinez 2B: Troy Hodack 3B: Brooks O'Hearn Start: 1:06 pm Time: 2:28 Attendance: 219 Weather: Mostly cloudy, 62 F, wind W 15 Avitia, D. faced 2 batters in the 5th



Grand Canvon 5 (27-14)

Player	ab	r	h	rbi	bb	so	ро	a	lob	Player	ab	r	h	rbi	bb	so	ро	а	lol
Jones, Brock cf	4	0	1	0	1	2	2	0	2	Bush Jr., Homer cf	4	0	0	0	0	1	3	0	- (
Graham, Carter 1b	4	0	0	0	0	3	12	0	3	Colato, Juan 3b	4	0	0	0	0	0	0	0	- 2
Barrera, Brett 2b	4	1	1	0	0	0	2	2	0	Wilson, Jacob ss	4	0	1	0	0	0	0	3	(
Montgomery, Braden rf	4	0	1	1	0	3	3	0	0	Buries, Elijah 1b	4	1	3	0	0	0	9	0	(
Huff, Kody c	3	0	0	0	0	3	4	1	1	Verdusco, Cade rf	3	1	1	0	0	1	2	0	(
Bowser, Drew 3b	3	0	1	0	1	1	0	1	0	Wilson, Tyler If	4	1	1	0	0	1	0	0	- 6
Troy, Tommy dh	4	0	0	0	0	1	0	0	2	Weaver, Jonny 2b	0	0	0	0	0	0	0	0	-
Park, Eddie If	3	0	1	0	1	1	1	0	0	Torres, Adrian dh	2	0	0	0	0	0	0	0	7
Crampton, Adam ss	4	0	2	0	0	0	0	5	1	Andeel, Maxwell ph	0	0	0	0	0	0	0	0	- 0
Dowd, Drew p	0	0	0	0	0	0	0	2	0	Aguilar, Tayler ph/dh	2	1	2	4	0	0	0	0	(
O'Rourke, Tommy p	0	0	0	0	0	0	0	0	0	Buckley, Josh c	3	1	3	1	1	0	12	3	-
Moore, Justin p	0	0	0	0	0	0	0	0	0	Voitik, Ambren 2b/lf	3	0	0	0	0	1	1	2	- 2
Lopez, Nicolas p	0	0	0	0	0	0	0	1	0	Markl, Connor p	0	0	0	0	0	0	0	1	
Totals	33	1	7	1	3	14	24	12	9	Reilly, Vince p	0	0	0	0	0	0	0	0	
										Totals	33	5	11	5	- 1	4	27	9	

Score by Innings

DP - GCU 1. LOB - STAN 9; GCU 7. 2B - Montgomery,B(9); Crampton,A(5). HR - Aguilar, T.(10); Buckley, J.(1). HBP - Huff,K. SH - Verdusco, C.(3); Voitik, A.(1).

Stanioru	ıp	n	r	er	DD	50	ab	DI	np
Dowd, Drew	6.0	5	1	1	1	3	21	24	74
O'Rourke, Tommy	1.0	2	2	2	0	1	5	5	12
Moore, Justin	0.2	4	2	2	0	0	6	6	18
Lopez, Nicolas	0.1	0	0	0	0	0	1	1	2

Grand Canyon	ıp	n	r	er	DD	so	ab	Df	np
Markl, Connor	6.0	5	1	1	1	10	23	25	96
Reilly, Vince	3.0	2	0	0	2	4	10	12	53

Win - Reilly, V. (5-1). Loss - O'Rourke, T (1-5). Save - None.

HBP - by Markl, C. (Huff,K). Inherited runners/scored: O'Rourke,T 1/1; Lopez,N 2/0. Pitches/strikes: Dowd,D 74/52; O'Rourke,T 12/10; Moore,J 18/12; Lopez,N 2/2; Markl, C. 96/60; Reilly, V. 53/31.

Umpires - HP: Michael Blinci 1B: Leonel Curiel 2B: Timothy Vessey 3B: Jared Ferrans

Start: 1:03 pm Time: 2:32 Attendance: 311 Weather: Clear, 70 F, wind WNW 11 mph Dowd,D faced 1 batter in the 7th.

Lopez, Nicolas



2022 Stanford Baseball #7 Stanford at San Diego State Apr 23, 2022 at San Diego, Calif. (Tony Gwynn Stadium)



2022 Stanford Baseball #7 Stanford at San Diego State



Stanford 9 (23-12)

San Diego State 6 (11-29)

Player	ab	r	h	rbi	bb	so	ро	а	lob	Player	ab	r	h	rbi	bb	so	ро	а	lob
Jones, Brock cf	5	1	2	1	0	0	4	0	0	WEEMS, Irvin cf	3	0	0	1	1	0	2	0	1
Graham, Carter 1b	5	2	1	0	1	2	6	1	4	MONTOYA, Shaun rf	2	0	0	0	2	1	3	0	0
Barrera, Brett 2b	4	1	1	0	1	1	0	2	0	GIANNOLA, Johnny ph	1	0	0	0	0	1	0	0	0
Kretzschmar, Austin 2b	0	0	0	0	0	0	1	0	0	RUIZ, Poncho c	4	1	1	0	0	0	8	2	1
Montgomery, Braden rf	3	3	1	2	2	0	4	0	0	SIPE, Evan c	1	0	0	0	0	1	1	0	0
Huff, Kody c	2	1	1	2	3	0	5	1	0	CARRIGG, Cole ss	3	2	2	0	1	0	0	2	0
Saum, Charlie c	0	0	0	0	0	0	2	1	0	LEONHARDT, Brian dh	3	1	0	0	1	0	0	0	0
Martinez, Vincent dh	4	0	1	1	1	2	0	0	1	BETHANCOURT, Tino 1b/3b	4	0	0	0	0	1	4	1	0
Bowser, Drew 3b	4	1	1	0	1	2	1	1	3	CARTER, Xavier If	4	1	2	2	0	0	2	0	3
Park, Eddie lf	4	0	1	0	1	1	2	0	0	MILLER, Caden 2b	3	1	2	1	0	0	3	3	1
Crampton, Adam ss	4	0	0	1	1	0	1	2	3	RODRIGUEZ, Alex 3b	1	0	0	0	0	1	1	0	0
Uber, Ty p	0	0	0	0	0	0	1	0	0	JOHNSON, Deron ph/1b	2	0	0	0	0	1	3	0	0
Dixon, Joey p	0	0	0	0	0	0	0	0	0	FONDTAIN, TJ p	0	0	0	0	0	0	0	3	0
Bruno, Ryan p	0	0	0	0	0	0	0	0	0	GUZMAN, Jonny p	0	0	0	0	0	0	0	0	0
Pancer, Brandt p	0	0	0	0	0	0	0	0	0	SERRANO, Omar p	0	0	0	0	0	0	0	0	0
Mathews, Quinn p	0	0	0	0	0	0	0	0	0	HARGETT, Hunter p	0	0	0	0	0	0	0	0	0
Totals	35	9	9	7	11	8	27	8	11	SAUER, Kelena p	0	0	0	0	0	0	0	0	0
										Totals	31	6	7	4	5	6	27	11	6

Score by Innings	1	2	3	4	5	6	7	8	9	R	н	Е
Stanford	0	0	0	0	0	6	1	2	0	9	9	0
Can Diogo Stato	0	0	0	0	1	1	0	4	0	-	7	2

E - RODRIGUEZ,A. 2(4); SAUER(6). LOB - STAN 11; SDSU 6. 2B - Montgomery,B(10); MILLER(2). 3B - CARTER, X.(1). SH - RODRIGUEZ,A.(3). SF - Jones,B(1); WEEMS, I.(1); MILLER(2). SB - Graham,C(1); Montgomery,B(2). CS - WEEMS, I.(3).

Stanford	ip	h	r	er	bb	so	ab	bf	np	San Diego State	ip	h	r	er	bb	so	ab	bf	np
Uber, Ty	5.0	3	1	1	2	2	17	21	69	FONDTAIN, TJ	5.0	5	5	5	2	3	21	23	85
Dixon, Joey	2.0	3	3	3	1	2	9	10	37	GUZMAN, Jonny	1.1	3	2	2	4	2	5	10	44
Bruno, Ryan	0.0	0	1	1	1	0	0	1	6	SERRANO, Omar	1.1	0	2	2	4	2	4	8	37
Pancer, Brandt	1.0	1	1	1	0	0	3	4	16	HARGETT, Hunter	0.2	1	0	0	1	1	3	4	26
Mathews, Ouinn	1.0	0	0	0	1	2	2	3	19	SAUER, Kelena	0.2	0	0	0	0	0	2	2	9

Win - Uber,T (2-1). Loss - FONDTAIN (1-5). Save - Mathews,Q (3).

WP - Bruno,R 3(3); FONDTAIN(3); GUZMAN, J.(7); SERRANO, O. 2(5); HARGETT, H.(4). BK - HARGETT, H.(1). Inherited

runners/scored: Bruno,R 2/2; Pancer,B 1/1; GUZMAN, J. 1/1; SERRANO, O. 2/0; HARGETT, H. 2/1; SAUER 1/0. Pitches/strikes: Uber,T 69/44; Dixon,J 37/24; Bruno,R 6/2; Pancer,B 16/10; Mathews,Q 19/10; FONDTAIN 85/54; GUZMAN,

J. 44/25; SERRANO, O. 37/20; HARGETT, H. 26/16; SAUER 9/6.

Umpires - HP: Eric Martinez 1B: Troy Hodack 2B: Brooks O'Hearn 3B: Jon Wolfe Start: 6:05 pm Time: 3:55 Attendance: 712 Weather: Sunny, 67 F, wind NW 11 mph FONDTAIN faced 5 batters in the 6th. Dixon,J faced 2 batters in the 8th. Bruno.R faced 1 batter in the 8th.



Apr 24, 2022 at San Diego, Calif. (Tony Gwynn Stadium)

Stanford 6 (24-12)

San Diego State 4 (11-30)

Player	ab	r	h	rbi	bb	so	ро	a	lob	Player	ab	r	h	rbi	bb	so	ро	a	lob
Jones, Brock cf	5	1	1	0	0	1	4	1	1	WEEMS, Irvin cf	5	1	1	0	0	3	4	0	0
Graham, Carter 1b	3	2	1	2	2	1	10	0	1	MONTOYA, Shaun rf	3	0	1	0	0	1	2	0	2
Barrera, Brett 2b	5	0	3	2	0	0	1	5	1	GIANNOLA, Johnny ph	1	0	0	0	0	1	0	0	1
Kretzschmar, Austin 2b	0	0	0	0	0	0	0	0	0	RHEE, Charlie rf	0	0	0	0	0	0	0	0	0
Montgomery, Braden rf	3	0	0	0	1	1	0	0	0	RUIZ, Poncho dh	3	2	2	1	2	1	0	0	0
Huff, Kody c	3	0	1	0	1	0	7	0	0	CARRIGG, Cole ss	5	0	2	2	0	0	0	5	3
Cobb, Owen pr	0	0	0	0	0	0	0	0	0	LEONHARDT, Brian 1b	4	0	1	0	1	2	12	0	0
Saum, Charlie c	1	0	0	0	0	1	4	0	2	CARTER, Xavier If	3	0	0	0	1	1	1	0	1
Bowser, Drew 3b	4	0	0	0	0	0	0	3	2	JOHNSON, Deron c	4	0	0	0	0	1	4	4	1
Troy, Tommy dh	3	2	1	0	1	1	0	0	1	BETHANCOURT, Tino 3b	2	0	1	0	1	0	0	4	0
Park, Eddie If	3	1	1	0	0	1	0	0	0	MILLER, Caden 2b	1	1	0	0	1	1	4	2	2
Crampton, Adam ss	3	0	2	1	0	0	1	0	0	CANADA, Chris p	0	0	0	0	0	0	0	0	0
Mathews, Quinn p	0	0	0	0	0	0	0	1	0	TIBBETT, Ricky p	0	0	0	0	0	0	0	0	0
O'Rourke, Tommy p	0	0	0	0	0	0	0	0	0	GUZMAN, Jonny p	0	0	0	0	0	0	0	0	0
Jensen, Cody p	0	0	0	0	0	0	0	0	0	SAUER, Kelena p	0	0	0	0	0	0	0	0	0
Bruno, Ryan p	0	0	0	0	0	0	0	2	0	Totals	31	4	8	3	6	11	27	15	10
Totals	33	6	10	5	5	6	27	12	8										

core by Innings	1	2	3	4	5	6	7	8	9	R	н	E
itanford	2	1	0	1	0	0	0	0	2	6	10	1
ian Diego State	0	0	1	0	2	0	1	0	0	4	8	2

E - Montgomery, B(4): LEONHARDT(3): JOHNSON, D.(1), DP - STAN 1: SDSU 1, LOB - STAN 8: SDSU 10, 2B - Huff, K(12): WEEMS, I.(2); CARRIGG(8), 3B - Barrera,B(3); Crampton,A(1), HR - Graham,C(11), HBP - Montgomery,B; BETHANCOURT.
SH - Park,E(2); Crampton,A(6); MONTOYA, S.(3); MILLER 2(3). SB - Jones,B(8); Montgomery,B(3); RUIZ, P.(3).

Stanford	ip	h	r	er	bb	so	ab	bf	np	San Diego State	ip	h	r	er	bb	so	ab	bf	nj
Mathews, Quinn	4.1	6	3	3	3	5	18	22	90	CANADA, Chris	5.0	7	4	4	2	2	19	23	88
O'Rourke, Tommy	2.0	2	1	1	0	2	7	9	35	TIBBETT, Ricky	2.0	0	0	0	1	1	6	7	27
Jensen, Cody	0.0	0	0	0	2	0	0	2	10	GUZMAN, Jonny	1.1	2	1	1	0	2	5	6	12
Bruno, Rvan	2.2	0	0	0	1	4	6	8	33	SAUER, Kelena	0.2	1	1	1	2	1	3	5	20

Win - Bruno.R (3-0), Loss - GUZMAN, J. (1-3), Save - None.

will - printing, 19-3). LOS-3 OLD ANNA, J. (1-5). 3 ANNE - NUMB.

WP - Mathews,Q(3); CANADA, C. 3(6); GUZMAN, J.(8). HBP - by CANADA, C. (Montgomery,B); by O'Rourke,T (BETHANCOURT).

BK - Mathews,Q(1). Inherited runners/scored: O'Rourke,T J(0; Bruno,R Z)(0; SAUER J/L. Pitches/strikes: Mathews,Q

90/57; O'Rourke,T 35/19; Jensen,C 10/2; Bruno,R 33/19; CANADA, C. 88/52; TIBBETT 27/15; GUZMAN, J. 12/11; SAUER

Umpires - HP: Troy Hodack 1B: Brooks O'Hearn 2B: Jon Wolfe 3B: Eric Martinez Start: 1:07 pm Time: 3:36 Attendance: 822 Weather: Sunny, 83 F, wind WNW 8 mph Jensen, C faced 2 batters in the 7th.



2022 Stanford Baseball #6 Stanford at Washington Apr 29, 2022 at Seattle, Wash. (Husky Ballpark)



2022 Stanford Baseball #6 Stanford at Washington Apr 30, 2022 at Seattle, Wash. (Husky Ballpark)

Washington 2 (17-23,7-16 Pac-12)



Stanford 3 (24-13.11-8)

Washington 4 (17-22,7-15)

Player	ab	r	h	rbi	bb	so	ро	a	lob	Player	ab	r	h	rbi	bb	so	ро	а	lob
Jones, Brock cf	5	1	2	1	0	2	3	0	1	Barney, McKay cf	5	1	2	2	0	2	4	0	0
Graham, Carter 1b	5	2	2	0	0	1	8	0	0	Clayton, Cam ss	3	0	0	0	1	1	0	3	3
Barrera, Brett 2b/3b	4	0	1	0	1	0	1	2	1	Tincher, Johnny c	4	0	0	0	0	0	9	1	0
Lomuscio, Joe pr	0	0	0	0	0	0	0	0	0	Simpson, Will 1b	2	0	0	0	2	0	10	0	1
Montgomery, Braden rf	5	0	2	1	0	2	1	0	1	Wallace, Colby dh	4	0	0	0	0	2	0	0	4
Huff, Kody c	5	0	1	1	0	0	7	0	3	Morales, Coby rf	3	1	2	0	0	0	0	0	0
Martinez, Vincent dh	3	0	2	0	1	0	0	0	0	Viltz, Preston If	1	1	1	0	0	0	0	0	0
Bowser, Drew 3b	2	0	1	0	0	1	1	0	0	Guerrero, A.J. If	2	0	0	0	1	1	0	0	0
Troy, Tommy ph/2b	2	0	0	0	0	2	0	0	3	Miller, Cole lf/rf	0	0	0	0	0	0	2	0	0
Kretzschmar, Austin 2b	0	0	0	0	0	0	0	1	0	Snyder, Michael 3b	4	0	2	1	0	0	1	4	0
Park, Eddie If	3	0	0	0	0	1	1	0	1	Urps, Josh 2b	3	1	1	0	0	1	1	3	2
Crampton, Adam ss	4	0	1	0	0	0	1	1	1	Engman, Jared p	0	0	0	0	0	0	0	0	0
Williams, Alex p	0	0	0	0	0	0	0	1	0	Raeth, Stefan p	0	0	0	0	0	0	0	0	0
Dixon, Joey p	0	0	0	0	0	0	1	3	0	Totals	31	4	8	3	4	7	27	11	10
O'Rourke, Tommy p	0	0	0	0	0	0	0	0	0										
Totals	20	-	12		2	0	24	0	11										

Score by Innings	1	2	3	4	5	6	7	8	9	R	Н	E
Stanford	0	0	0	0	0	0	0	1	2	3	12	2
Washington	0	1	0	0	0	0	0	3	Х	4	8	0

E - Jones,B; Graham,C. LOB - STAN 11; WASH 10. 2B - Montgomery,B; Huff,K; Martinez,V 2. HR - Jones,B. HBP -Urps. SH - Park,E; Clayton; Miller. SB - Crampton,A; Barney.

Stanford	ip	h	r	er	bb	so	ab	bf	np	Washington	ip	h	r	er	bb	so	ab	bf	np
Williams, Alex	6.0	5	1	1	3	7	24	27	108	Engman, Jared	6.0	6	0	0	0	7	23	24	81
Dixon, Joey	1.2	3	3	2	1	0	6	10	27	Raeth, Stefan	3.0	6	3	3	2	2	15	17	59
O'Rourke Tommy	0.1	Ω	Ω	Ω	Ω	Ω	- 1	1	6										

Win - Raeth (5-4). Loss - Dixon,J (2-3). Save - None.

WP - Dixon, J; O'Rourke, T. HBP - by Dixon, J (Urps). BK - Engman. Inherited runners/scored: O'Rourke, T 1/1; Raeth 1/0. Pitches/strikes: Williams, A 108/T4; Dixon, J 27/19; O'Rourke, T 6/3; Engman 81/56; Raeth 59/41.

Umpires - HP: Ramon Armendariz 1B: Doug Williams 2B: Derek Eaton 3B: Alex Ortiz Start: 6:05pm Time: 3:10 Attendance: 908 Weather: Partly Sunny Engman faced 1 batter in the 7th.



Stanford 6 (25-13.12-8 Pac-12)

Player	ab	r	h	rbi	bb	so	ро	а	lob	Player	ab	r	h	rbi	bb	so	ро	а	lob
Jones, Brock cf	3	1	2	2	1	1	2	0	2	Barney, McKay cf	4	0	0	0	0	0	3	0	4
Graham, Carter 1b	5	0	0	1	0	1	9	0	4	Clayton, Cam ss	4	1	2	1	0	0	2	4	0
Barrera, Brett 2b	5	0	2	1	0	0	3	2	0	Tincher, Johnny c	3	1	0	0	1	1	6	1	0
Lomuscio, Joe pr	0	1	0	0	0	0	0	0	0	Simpson, Will 1b	4	0	0	0	0	1	9	1	0
Kretzschmar, Austin 2b	0	0	0	0	0	0	0	0	0	Morales, Coby dh	3	0	1	0	0	1	0	0	0
Montgomery, Braden rf	5	0	1	0	0	1	2	0	2	Guerrero, A.J. If	3	0	0	1	0	0	1	0	0
Huff, Kody c	4	1	1	1	0	1	5	0	0	Snyder, Michael 3b	4	0	2	0	0	1	0	2	1
Martinez, Vincent dh	4	1	0	0	1	1	0	0	1	Miller, Cole rf	4	0	1	0	0	1	3	0	1
Bowser, Drew 3b	4	1	1	0	0	1	2	3	0	Urps, Josh 2b	1	0	0	0	0	0	2	1	0
Park, Eddie lf	3	1	3	1	1	0	4	0	0	Smith, Ben ph	0	0	0	0	1	0	0	0	0
Crampton, Adam ss	3	0	1	0	1	1	0	6	0	Mazzaferro, Jarred 2b	1	0	0	0	0	0	1	1	0
Dowd, Drew p	0	0	0	0	0	0	0	0	0	Kirchoff, Calvin p	0	0	0	0	0	0	0	0	0
Bruno, Ryan p	0	0	0	0	0	0	0	0	0	Matter, Case p	0	0	0	0	0	0	0	0	0
O'Rourke, Tommy p	0	0	0	0	0	0	0	0	0	Flesland iii, Stu p	0	0	0	0	0	0	0	0	0
Pancer, Brandt p	0	0	0	0	0	0	0	0	0	Totals	31	2	6	2	2	5	27	10	6
Totals	36	6	11	6	4	7	27	11	9										

Score by Innings	1	2	3	4	5	6	7	8	9	R	н	E	
Stanford	1	0	1	1	0	2	0	0	1	6	11	1	
Washington	0	0	0	0	0	2	0	0	0	2	6	1	

E - Barrera,B(1); Snyder(7). DP - STAN 1; WASH 1. LOB - STAN 9; WASH 6. 2B - Bowser,D(7); Park,E(5). 3B - Jones,B(4). HR - Clayton(3). HBP - Morales. SH - Huff,K(2). SF - Jones,B(2); Guerrero(2). SB - Park,E(7).

tanford	ip	h	r	er	bb	SO	ab	bf	np
Dowd, Drew	5.0	4	1	1	1	3	18	20	73
Bruno, Ryan	0.2	1	1	1	1	0	2	4	15
O'Rourke, Tommy	0.1	0	0	0	0	0	1	1	5
Donner Brandt	2.0	1	0	0	0	2	10	10	

Win - Dowd, D (5-0). Loss - Kirchoff (2-3). Save - Pancer, B (1).

HBP - by Dowd, D (Morales). Inherited runners/scored: O'Rourke, T 1/0; Matter 2/1. Pitches/strikes: Dowd, D 73/45; Bruno, R 15/9; O'Rourke, T 5/2; Pancer, B 41/27; Kirchoff 68/41; Matter 66/38; Flesland iii 27/17.

Umpires - HP: Doug Williams 1B: Derek Eaton 2B: Alex Ortiz 3B: Ramon Armendariz Start: 2:05pm Time: 3:15 Attendance: 1332 Weather: Partly Cloudy

Dowd.D faced 1 batter in the 6th.



2022 Stanford Baseball #6 Stanford at Washington May 01, 2022 at Seattle, Wash. (Husky Ballpark)



UC Davis 6 (4-24)

2022 Stanford Baseball UC Davis at #11 Stanford May 03, 2022 at Stanford, Calif. (Sunken Diamond)



Stanford 10 (25-14,12-9 Pac-12)

Washington 11 (18-23,8-16 Pac-12)

Player	ab	r	h	rbi	bb	so	ро	а	lob	Player	ab	r	h	rbi	bb	so	po	а	lob
Jones, Brock cf	3	2	2	3	2	0	2	0	0	Barney, McKay cf	4	1	1	0	1	0	5	0	0
Graham, Carter 1b	5	1	3	2	0	0	3	1	1	Clayton, Cam ss	4	1	1	0	1	0	2	4	0
Barrera, Brett 2b	5	1	2	1	0	1	4	1	1	Morales, Coby rf	5	0	0	0	0	4	1	0	1
Montgomery, Braden rf	5	0	0	0	0	2	3	0	2	Simpson, Will 1b	5	2	3	1	0	1	5	2	2
Huff, Kody c	5	0	1	1	0	2	10	0	0	Chandler, Dalton pr	0	1	0	0	0	0	0	0	0
Bowser, Drew 3b	4	1	1	0	1	2	0	1	0	Guerrero, A.J. dh	5	2	3	3	0	2	0	0	0
Park, Eddie lf	4	2	1	1	0	0	1	0	1	Tincher, Johnny c	4	0	2	2	1	0	7	1	0
Troy, Tommy dh	4	2	2	0	0	0	0	0	0	Mazzaferro, Jarred pr	0	1	0	0	0	0	0	0	0
Crampton, Adam ss	3	1	1	0	0	0	1	5	0	Snyder, Michael 3b	4	0	0	0	1	2	0	0	0
Mathews, Quinn p	0	0	0	0	0	0	1	0	0	Smith, Ben pr	0	1	0	0	0	0	0	0	0
Uber, Ty p	0	0	0	0	0	0	0	0	0	Miller, Cole If	3	1	1	0	0	0	2	0	0
Dixon, Joey p	0	0	0	0	0	0	0	0	0	Viltz, Preston ph/lf	1	0	0	0	0	0	0	0	2
Fleischli, Nathan p	0	0	0	0	0	0	0	0	0	Wallace, Colby ph	1	0	1	1	0	0	0	0	0
Bruno, Ryan p	0	0	0	0	0	0	0	0	0	Urps, Josh 2b	3	1	1	3	1	0	4	2	2
O'Rourke, Tommy p	0	0	0	0	0	0	0	0	0	Emanuels, Josh p	0	0	0	0	0	0	0	0	0
Totals	38	10	13	8	3	7	25	8	5	Bloebaum, Adam p	0	0	0	0	0	0	0	0	0
										Flesland iii, Stu p	0	0	0	0	0	0	0	0	0
										Raeth, Stefan p	0	0	0	0	0	0	0	1	0
										Velazquez, Ryan p	0	0	0	0	0	0	1	0	0
										Totals	39	11	13	10	5	9	27	10	9

Score by Innings	1	2	3	4	5	6	7	8	9	R	н	E
Stanford	0	1	4	2	0	0	0	3	0	10	13	1
Washington	0	1	0	2	0	0	5	0	3	11	13	1

Note: 1 out, 2 runners LOB when the game ended.

E - Crampton,A(4); Simpson. DP - WASH 1. LOB - STAN 5; WASH 9. 2B - Graham,C(10); Barrera,B(12); Huff,K(14); Simpson(12); Tincher(10); Miller(3). 3B - Park, E(1). HR - Jones, B(7); Graham, C(12); Guerrero(4); Urps(1). HBP - Urps. SH - Crampton, A(7). SB - Clayton(3). CS - Troy, T(4).

Stanford	ip	h	r	er	bb	so	ab	bf	np	Washington	ip	h	r	er	bb	so	ab	bf	np
Mathews, Quinn	6.0	6	3	3	1	6	24	25	105	Emanuels, Josh	2.0	6	5	5	1	2	11	12	48
Uber, Ty	0.0	1	3	2	1	0	2	3	10	Bloebaum, Adam	1.1	4	2	2	0	0	8	8	27
Dixon, Joey	0.1	4	2	2	0	1	5	5	16	Flesland iii, Stu	0.2	0	0	0	0	0	2	2	5
Fleischli, Nathan	1.2	1	1	1	1	1	6	7	33	Raeth, Stefan	4.0	3	3	2	2	3	14	17	45
Bruno, Ryan	0.1	0	2	2	2	1	1	3	18	Velazquez, Ryan	1.0	0	0	0	0	2	3	3	15
O'Rourke, Tommy	0.0	1	0	0	0	0	1	2	6										

Win - Velazquez (1-0). Loss - Bruno,R (3-1). Save - None.

WP - Fleischli, N(4); O'Rourke,T(5); Bloebaum(4). HBP - by O'Rourke,T (Urps). PB - Tincher(6). Inherited runners/scored: Dixon,J 1/1; Fleischli, N 2/0; Bruno,R 1/0; O'Rourke,T 3/3; Bloebaum 1/1; Fleisland iii 2/1. Pitches/strikes: Mathews, Q 105/67; Uber, T 10/4; Dixon, J 16/12; Fleischli, N 33/18; Bruno, R 18/7; O'Rourke, T 6/2; Emanuels 48/36; Bloebaum 27/18; Flesland iii 5/3; Raeth 45/30; Velazquez 15/10.

Umpires - HP: Derek Eaton 1B: Alex Ortiz 2B: Ramon Armendariz 3B: Doug Williams Start: 1:05pm Time: 3:50 Attendance: 1210 Weather: Partly Sunny Emanuels faced 4 batters in the 3rd. Uber,T faced 3 batters in the 7th. Fleischli,N faced 1 batter in the 9th. O'Rourke,T faced 2 batters in the 9th.



Stanford 16 (26-14)

Player	ab	r	h	rbi	bb	so	ро	a	lob	Player	ab	r	h	rbi	bb	so	ро	а	lob
Mico, J.D. 2b	2	1	1	1	2	0	0	3	0	Jones, Brock cf	4	4	3	7	1	0	3	0	0
Williams III, James c	3	1	1	4	2	0	8	0	0	Graham, Carter 1b	4	2	2	3	0	0	5	1	0
Wolbert, Mark cf	2	0	0	0	3	2	2	0	1	Kretzschmar, Austin ph/3b	1	0	0	0	0	1	0	1	0
Leehey, Nick ss	4	0	0	0	1	1	0	2	2	Barrera, Brett 2b	4	1	1	0	0	1	0	0	0
Henrickson, Jonah 1b/3b	5	0	1	0	0	2	8	0	6	Burton, Grant rf	1	0	1	1	0	0	0	0	0
Iverson, Nick lf	3	0	0	0	0	1	0	0	0	Montgomery, Braden dh/p	4	2	2	2	0	1	0	0	0
Acosta, Riley ph/lf	2	0	1	0	0	0	0	0	0	Rios, Alberto ph/dh	1	0	0	0	0	0	0	0	1
Brandel, Jake dh	4	1	1	0	0	1	0	0	1	Huff, Kody c	3	0	0	0	1	0	5	2	0
Piazza, Luke 1b	1	0	1	0	0	0	0	0	0	Saum, Charlie c	1	0	0	0	0	1	4	0	0
Arenado, Kyler 3b/p	4	1	0	0	1	1	2	0	0	Bowser, Drew 3b/1b	5	1	2	1	0	1	3	3	0
Sandoval, Raul rf	5	2	2	0	0	3	4	0	2	Park, Eddie If	4	1	1	0	0	0	0	0	0
Riccomini, Kaden p	0	0	0	0	0	0	0	1	0	Lomuscio, Joe ph/lf	1	0	0	0	0	0	1	0	0
Green, Bryan p	0	0	0	0	0	0	0	0	0	Troy, Tommy rf/2b	4	3	3	0	0	1	2	0	0
Seeman, Carson p	0	0	0	0	0	0	0	0	0	Crampton, Adam ss	3	2	2	2	0	1	1	1	2
LaCour, Andrew p	0	0	0	0	0	0	0	0	0	Haskins, Trevor ph/ss	1	0	0	0	0	1	0	0	0
Meredith, Nolan p	0	0	0	0	0	0	0	0	0	Dixon, Joey p	0	0	0	0	0	0	0	0	0
Carrion, Daniel p	0	0	0	0	0	0	0	0	0	Jensen, Cody p	0	0	0	0	0	0	0	0	0
Totals	35	6	8	5	9	11	24	6	12	Uber, Ty p	0	0	0	0	0	0	1	0	0
										Fleischli, Nathan p	0	0	0	0	0	0	2	0	0
										Pancer, Brandt p	0	0	0	0	0	0	0	0	0
										Totals	41	16	17	16	2	8	27	8	3

core by Innings	1	2	3	4	5	6	7	8	9	R	н	E	
C Davis	0	0	0	0	3	0	0	3	0	6	8	0	
tanford	1	0	2	2	6	0	2	0	v	16	17		

 $LOB-UCD\ 12; STAN\ 3.\ 2B-Sandoval, R.(1); Jones, B(9); Burton, G(1); Troy, T(4).\ HR-Williams, J.(2); Jones, B(9); Graham, C\ 2(14); Montgomery, B(12).\ HBP-Mico, J.D..\ SB-Jones, B(9); Crampton, A(8).$

UC Davis	ip	h	r	er	bb	so	ab	bf	np	Stanford	ip	h	r	er	bb	so	ab	b
Riccomini, Kaden	2.0	1	1	1	2	2	7	9	37	Dixon, Joey	2.0	0	0	0	2	2	6	8
Green, Bryan	2.0	6	6	6	0	2	12	12	39	Montgomery, Braden	1.0	0	0	0	1	2	3	4
Seeman, Carson	0.2	4	4	4	0	0	6	6	17	Jensen, Cody	1.1	3	3	3	1	0	7	9
LaCour, Andrew	0.1	2	2	2	0	0	3	3	7	Uber, Ty	2.2	0	0	0	3	5	8	1
Meredith, Nolan	1.0	0	0	0	0	1	3	3	9	Fleischli, Nathan	0.2	3	3	3	2	0	5	
Carrion, Daniel	1.0	4	3	3	0	2	7	7	26	Pancer, Brandt	1.1	2	0	0	0	2	6	6
Arenado, Kyler	1.0	0	0	0	0	1	3	3	13									

Win - Dixon, J (3-3). Loss - Riccomini, K (1-5). Save - None.

WP - Riccomin, K(5); Uber, T 24/F (leschil, M/S), HBP - by Jensen, C (Mico, J.D.), PB - Williams, J. 2(13). Inherited runners/scored: LaCour, A. 2/2; Uber, T 1/0; Pancer, B 2/0. Pitches/strikes: Riccomini, K 37/21; Green, B. 39/23; Seeman, C. 17/11; LaCour, A. 7/6; Meredith, N. 9/7; Carrion, D. 26/18; Arenado, K. 13/10; Dixon, J 38/22; Montgomery, B 19/11; Jensen, C 27/16; Uber, T 52/28; Fleischli, N 36/21; Pancer, B 21/16.

Umpires - HP: Gary DiFabio 1B: Jeffrey Henrichs 2B: Scott Letendre 3B: Christopher Gonzalez Start: 6:05 PM Time: 3:11 Attendance: 948 Weather: 72 Degrees, Clear Sky



2022 Stanford Baseball California at #11 Stanford May 06, 2022 at Stanford, Calif. (Sunken Diamond)



2022 Stanford Baseball California at #11 Stanford May 07, 2022 at Stanford, Calif. (Sunken Diamond)

Stanford 8 (28-14.14-9 Pac-12)



California 2 (22-23.11-14 Pac-12)

Stanford 6 (27-14.13-9 Pac-12)

Player	ab	r	h	rbi	bb	so	ро	a	lob	Player	ab	r	h	rbi	bb	so	ро	а	lob
Nathan Martorella 1b	4	1	2	0	0	1	7	0	0	Jones, Brock cf	4	1	1	0	0	0	2	0	0
Dylan Beavers rf	4	0	1	0	0	2	1	0	1	Graham, Carter 1b	4	1	1	1	0	1	10	1	0
Hance Smith 2b	4	0	0	0	0	1	1	1	0	Barrera, Brett 2b	3	2	1	0	1	1	1	1	0
Caleb Lomavita dh	4	0	1	2	0	0	0	0	0	Montgomery, Braden rf	4	0	1	1	0	0	3	0	0
Cole Elvis c	4	0	0	0	0	2	8	0	2	Huff, Kody c	4	1	2	3	0	1	7	1	1
Keshawn Ogans ss	3	0	0	0	0	0	0	2	0	Bowser, Drew 3b	4	0	0	0	0	2	1	2	1
Rodney Green Jr. cf	3	0	0	0	0	0	4	0	0	Park, Eddie lf	3	1	1	0	0	0	1	0	0
Jag Burden If	3	0	0	0	0	2	3	0	0	Troy, Tommy dh	3	0	1	1	0	1	0	0	0
Dom Souto 3b	3	1	1	0	0	0	0	3	0	Crampton, Adam ss	3	0	0	0	0	2	2	4	1
Steven Zobac p	0	0	0	0	0	0	0	1	0	Williams, Alex p	0	0	0	0	0	0	0	1	0
Mitchell Scott p	0	0	0	0	0	0	0	0	0	Mathews, Quinn p	0	0	0	0	0	0	0	0	0
Totals	32	2	5	2	0	8	24	7	3	Totals	32	6	8	6	1	8	27	10	3

Score by Innings 1 0 0 0 0 0 0 0 0 1 **2 5 2** 1 1 3 0 1 0 0 0 X **6 8 2**

E - R. Green Jr.(2); J. Burden(2); Barrera,B(2); Bowser,D(9). DP - STAN 1. LOB - CAL 3; STAN 3. 2B - Troy,T(5).

Catifornia	ıp	n	r	er	DD	so	ab	Df	np	Stanford	ıp	n	r	er	DD	so	ap	Df	np
Steven Zobac	6.0	7	6	4	1	6	25	26	95	Williams, Alex	8.1	4	2	0	0	7	29	29	123
Mitchell Scott	2.0	1	0	0	0	2	7	7	25	Mathews, Quinn	0.2	1	0	0	0	1	3	3	13

Win - Williams.A (6-1). Loss - S. Zobac (2-3). Save - None. wu - wiiiams, (-). Loss - S. Zobac (2-3). Save - None. Inherited runners/scored: Mathews, Q 2/1. Pitches/strikes: S. Zobac 95/59; M. Scott 25/15; Williams, A 123/80; Mathews, Q 13/10.

Umpires - HP: William VanRaaphorst 1B: Jason Rogers 2B: AJ Lostaglio 3B: Frank Pflugradt Start: 7:05 PM Time: 2:27 Attendance: 2242 Weather: 66 Degrees, Scattered Clouds



California 7 (22-24.11-15 Pac-12)

Player	ab	r	h	rbi	bb	so	ро	a	lob	Player	ab	r	h	rbi	bb	so	ро	a	lob
Nathan Martorella 1b	4	0	1	0	1	1	11	0	1	Jones, Brock cf	4	0	0	0	1	2	1	0	1
Dylan Beavers rf	5	1	3	0	0	0	3	0	1	Graham, Carter 1b	3	0	1	1	2	0	9	0	0
Hance Smith 2b	4	1	1	1	1	2	1	3	0	Barrera, Brett 3b	5	1	1	0	0	0	0	3	7
Caleb Lomavita dh	4	1	1	0	0	2	0	0	3	Montgomery, Braden rf	4	2	1	0	1	2	1	0	0
Keshawn Ogans ss	3	2	2	2	1	0	1	3	0	Huff, Kody c	5	2	2	2	0	0	7	0	0
Dom Souto 3b	4	0	1	0	1	0	0	4	1	Martinez, Vincent dh	4	0	0	0	0	3	0	0	0
Rodney Green Jr. cf	3	1	1	0	0	0	2	0	0	Rios, Alberto ph	0	0	0	0	1	0	0	0	0
Jag Burden If	3	1	0	1	0	1	1	0	1	Park, Eddie If	4	2	1	1	1	0	3	0	0
Cole Elvis c	4	0	1	2	0	1	7	2	1	Troy, Tommy 2b	4	1	1	1	0	0	3	2	0
Joseph King p	0	0	0	0	0	0	0	0	0	Kretzschmar, Austin 2b	1	0	0	0	0	1	1	1	0
Josh White p	0	0	0	0	0	0	0	0	0	Crampton, Adam ss	1	0	1	2	4	0	1	2	0
Totals	34	7	11	6	4	7	26	12	8	Dowd, Drew p	0	0	0	0	0	0	0	1	0
										Dixon, Joey p	0	0	0	0	0	0	1	0	0
										Bruno, Ryan p	0	0	0	0	0	0	0	0	0
										Pancer, Brandt p	0	0	0	0	0	0	0	0	0
										Mathews, Quinn p	0	0	0	0	0	0	0	1	0
										Totals	35	8	8	7	10	8	27	10	11

Stanford

E - K. Ogans(8): D. Souto 2(5): J. Burden(3): Dixon.J(1). DP - CAL 1: STAN 2. LOB - CAL 8: STAN 11. 2B - D. Beavers 2(13); K. Ogans(10); C. Elvis(11); Montgomery,B(12). HR - Huff,K(6). HBP - K. Ogans; R. Green Jr.. SH - C. Lomavita(1); J. Burden(5).

California	ip	h	r	er	bb	so	ab	bf	np	Stanford	ip	h	r	er	bb	so	ab	bf	np
Joseph King	5.0	2	4	3	5	3	17	22	92	Dowd, Drew	0.1	4	6	6	1	0	5	7	28
Josh White	3.2	6	4	3	5	5	18	23	95	Dixon, Joey	5.0	6	1	1	0	4	19	21	74
										Bruno, Ryan	0.2	1	0	0	0	2	3	3	11
										Pancer, Brandt	1.0	0	0	0	0	0	3	3	12
										Mathews, Quinn	2.0	0	0	0	3	1	4	8	32

Win - Mathews, Q (7-1). Loss - J. White (1-6). Save - None.

WP - J. King 3(13); J. White (11); Mathews, Q(4). HBP - by Dowd, D (R. Green Jr.); by Dixon, J (K. Ogans). PB - Huff, K(9). Inherited runners/scored: J. White 1/1; Dixon, J (3/3; Bruno, R 1/0. Pitches/strikes: J. King 92/53; J. White 95/56; Dowd,D 28/15; Dixon,J 74/45; Bruno,R 11/9; Pancer,B 12/7; Mathews,Q 32/14.

Umpires - HP: Jason Rogers 1B: AJ Lostaglio 2B: Frank Pflugradt 3B: William VanRaaphorst Start: 6:05 PM Time: 3:41 Attendance: 2634 Weather: 62 Degrees, Clear Sky J. King faced 1 batter in the 6th.



2022 Stanford Baseball California at #11 Stanford May 08, 2022 at Stanford, Calif. (Sunken Diamond)



2022 Stanford Baseball #8 Stanford at San Francisco



California 3 (22-25,11-16 Pac-12)

Stanford 11 (29-14,15-9 Pac-12)

Player	ab	r	h	rbi	bb	so	ро	a	lob	Player	ab	r	h	rbi	bb	so	ро	a	lob
Nathan Martorella 1b	3	0	1	0	1	1	7	0	0	Jones, Brock cf	4	1	1	0	1	1	4	0	
Dylan Beavers rf	4	0	1	2	1	1	2	0	1	Graham, Carter 1b	5	0	0	0	0	1	4	0	1
Hance Smith 2b	5	0	0	0	0	3	2	6	4	Barrera, Brett 2b	3	3	3	2	0	0	1	1	0
Caleb Lomavita dh	5	0	2	1	0	1	0	0	1	Kretzschmar, Austin ph/2b	1	0	1	0	0	0	0	0	0
Keshawn Ogans ss	5	0	0	0	0	0	1	0	2	Montgomery, Braden rf	3	2	1	0	1	1	1	0	0
Dom Souto 3b	4	1	3	0	0	0	2	1	0	Huff, Kody c	5	2	3	2	0	0	10	0	2
Rodney Green Jr. cf	4	1	1	0	0	1	4	0	1	Bowser, Drew 3b	3	0	1	3	1	1	0	0	0
Jag Burden If	4	0	0	0	0	2	2	0	2	Park, Eddie lf	3	1	0	0	1	0	4	0	0
Cole Elvis c	3	1	1	0	1	0	4	1	0	Gargus, Henry ph	1	0	0	0	0	1	0	0	3
Sam Stoutenborough p	0	0	0	0	0	0	0	0	0	Lomuscio, Joe lf	0	0	0	0	0	0	1	0	0
Nick Proctor p	0	0	0	0	0	0	0	0	0	Troy, Tommy dh	4	1	3	3	0	0	0	0	0
lan May p	0	0	0	0	0	0	0	0	0	Crampton, Adam ss	4	1	1	0	0	0	2	1	0
Christian Becerra p	0	0	0	0	0	0	0	0	0	Uber, Ty p	0	0	0	0	0	0	0	0	0
Tucker Bougie p	0	0	0	0	0	0	0	0	0	Pancer, Brandt p	0	0	0	0	0	0	0	0	0
Mitchell Scott p	0	0	0	0	0	0	0	0	0	Bruno, Ryan p	0	0	0	0	0	0	0	0	0
Totals	37	3	9	3	3	9	24	8	11	Totals	36	11	14	10	4	5	27	2	8

 1
 2
 3
 4
 5
 6
 7
 8
 9
 R
 H
 E

 0
 0
 0
 0
 0
 2
 0
 1
 3
 9
 1

 1
 0
 0
 3
 1
 0
 5
 1
 X
 11
 14
 1
 Score by Innings Stanford

E - S. Stoutenbo(2); Bowser,D(10). LOB - CAL 11; STAN 8. 2B - D. Beavers(14); C. Elvis(12); Huff,K(15). HR Barrera,B(5); Troy,T(2). HBP - N. Martorell; Montgomery,B. SF - Barrera,B(1); Bowser,D(1). SB - Jones,B(10). CS - Troy,T(5).

California	ip	h	r	er	bb	so	ab	bf	np	Stanford	ip	h	r	er	bb	so	ab	b
Sam Stoutenborough	4.0	6	4	4	0	2	16	17	70	Uber, Ty	6.0	4	2	2	1	6	23	25
Nick Proctor	1.0	1	1	1	1	0	3	6	16	Pancer, Brandt	1.1	3	0	0	1	1	7	8
lan May	0.1	1	0	0	1	0	2	3	15	Bruno, Ryan	1.2	2	1	1	1	2	7	8
Christian Becerra	1.0	2	3	3	1	0	5	6	30									
Tucker Bougie	0.2	2	2	2	0	0	4	4	18									
Mitchell Scott	1.0	2	1	1	1	3	6	7	28									

Win - Uber,T (3-1). Loss - S. Stoutenbo (2-3). Save - None.
WP - M. Scott(3); Uber,T(5). HBP - by Uber,T (N. Martorell); by N. Proctor (Montgomery,B). Inherited runners/scored: C. Becerra 2/0; T. Bougie 3/3; Pancer, B 2/2; Bruno, R 2/0. Pitches/strikes: S. Stoutenbo 70/46; N. Proctor 16/11; I. May 15/7; C. Becerra 30/16; T. Bougie 18/12; M. Scott 28/19; Uber,T 84/58; Pancer,B 26/14; Bruno,R 30/16.

Umpires - HP: AJ Lostaglio 1B: Frank Pflugradt 2B: William VanRaaphorst 3B: Jason Rogers Start: 207 PM Time: 3:14 Attendance: 1725 Weather: 62 Degrees, Partly Cloudy Uber, Tánced 2 batters in the 7th.



May 10, 2022 at San Francisco, CA (Benedetti Diamond)

Stanford 9 (30-14,15-9)

San Francisco 7 (24-28,11-13)

Player	ab	r	h	rbi	bb	so	ро	а	lob	Player	ab	r	h	rbi	bb	so	ро	а	lob
Jones, Brock cf	5	2	3	0	1	0	4	0	1	KEASCHALL, Luke ss	4	0	1	1	0	1	1	3	1
Graham, Carter 1b	5	1	1	1	0	0	6	0	1	WILLIAMS III, Harris rf	4	1	3	3	0	0	1	0	0
Barrera, Brett 2b	5	2	3	2	0	0	3	0	0	GIOSSO, Gabe dh	4	0	0	0	0	1	0	0	4
Montgomery, Braden dh/p	5	0	1	1	0	1	0	1	0	FREEMAN, Zach ph	1	0	0	0	0	1	0	0	0
Huff, Kody c	4	1	2	0	0	0	10	2	1	DEMERA, Mario 3b	3	1	1	1	2	2	0	7	0
Bowser, Drew 3b	5	1	3	3	0	1	1	1	2	KNELL, Kyle If	4	1	0	0	1	3	1	0	2
Park, Eddie If	4	1	1	0	0	1	2	0	1	YOVETICH, Nick cf	3	2	1	0	2	1	2	0	1
Troy, Tommy rf	3	0	0	0	1	1	0	0	0	STAPLETON, Christian 1b	3	2	0	1	0	0	15	1	0
Lomuscio, Joe rf	0	0	0	0	0	0	0	0	0	CAMPAGNA, Michael c	2	0	0	0	1	0	5	1	0
Crampton, Adam ss	4	1	1	2	1	1	1	2	4	GRIFFIN, Zach c	0	0	0	0	1	0	0	0	0
Dowd, Drew p	0	0	0	0	0	0	0	0	0	MARTINEZ, Tyler pr	0	0	0	0	0	0	0	0	0
O'Rourke, Tommy p	0	0	0	0	0	0	0	0	0	COSGROVE, Jake 2b	2	0	0	1	0	2	1	1	0
Jensen, Cody p	0	0	0	0	0	0	0	0	0	GREIM, Brandon ph/2b	2	0	0	0	0	0	0	0	3
Meier, Max p	0	0	0	0	0	0	0	0	0	LOMBARD, Weston p	0	0	0	0	0	0	1	0	0
Fleischli, Nathan p	0	0	0	0	0	0	0	0	0	BECK, Sam p	0	0	0	0	0	0	0	0	0
Mathews, Quinn p	0	0	0	0	0	0	0	0	0	WASHBURN, Julian p	0	0	0	0	0	0	0	1	0
Totals	40	9	15	9	3	5	27	6	10	STEVENSON, Owen p	0	0	0	0	0	0	0	0	0
										SHEW, Adam p	0	0	0	0	0	0	0	0	0
										MOLLERUS, Josh p	0	0	0	0	0	0	0	1	0
										Totals	32	7	6	7	7	11	27	15	11

Score by Innings

E - KEASCHALL(15). LOB - STAN 10; USF 11. 2B - Huff, K(16); WILLIAMS III(6). 3B - Jones, B(5). HR - Barrera, B(6); Bowser,D(6); Crampton,A(1). HBP - Huff, K; WILLIAMS III; STAPLETON 2; CAMPAGNA; COSGROVE. SH - Park,E(4); Troy,T(2). SF - KEASCHALL(3). SB - Jones,B(11); KEASCHALL(30); WILLIAMS III(19). CS - Jones,B(5).

Stanford	ord ip hrer bb so ab bf np San	San Francisco	ip	h	r	er	bb	so	ab	bf	np								
Dowd, Drew	1.2	2	2	2	1	3	7	11	48	LOMBARD, Weston	3.2	5	1	1	0	2	16	16	58
O'Rourke, Tommy	0.1	0	3	3	3	0	1	4	20	BECK, Sam	0.2	3	5	4	1	1	6	8	37
Jensen, Cody	1.0	1	1	1	0	1	3	6	19	WASHBURN, Julian	0.2	3	2	2	0	0	3	4	15
Meier, Max	2.0	0	0	0	1	5	6	7	37	STEVENSON, Owen	2.2	4	1	1	1	1	11	13	39
Fleischli, Nathan	0.2	2	1	1	0	0	4	4	9	SHEW, Adam	0.1	0	0	0	0	1	1	1	6
Montgomery, Braden	2.1	0	0	0	0	1	7	7	24	MOLLERUS, Josh	1.0	0	0	0	1	0	3	4	14
Mathews, Ouinn	1.0	1	0	0	2	1	4	6	22										

Win - Meier, M (1-0). Loss - WASHBURN (0-1). Save - Mathews, Q (4).

WP - Meler,MI, 1947. by Dowd,D (WILLIAMS III); by Dowd,D (STAPLETON); by Dowd,D (CAMPAGNA); by Jensen,C (STAPLETON); by Jensen,C (COSGROVE); by BECK (Huff,K). Inherited runners/scored: O'Rourke,T 2/0; Jensen,C 3/3; Montgomery,B 1/0; BECK 2/0; SHEW 2/0. Pitches/strikes: Dowd,D 48/31; O'Rourke,T 20/6; Jensen,C 19/12; Meler,M 37/25; Fleischli, N 9/8; Montgomery, B 24/16; Mathews, Q 22/12; LOMBARD 58/40; BECK 37/21; WASHBURN 15/9; STEVENSON 39/26; SHEW 6/6; MOLLERUS 14/7.

Umpires - HP: Gary DiFabio 1B: Garrett Wells 3B: Eric Martinez Start: 1:02 pm Time: 3:38 Attendance: 127
Weather: 55 degrees and Sunny
O'Rourke,T faced 3 batters in the 3rd.



2022 Stanford Baseball #8 Stanford at Utah May 13, 2022 at Salt Lake City, Utah (Smith's Ballpark)



2022 Stanford Baseball #8 Stanford at Utah May 14, 2022 at Salt Lake City, Utah (Smith's Ballpark)



Stanford 5 (31-14.16-9 Pac-12) Utah 0 (25-22-1.10-15 Pac-12)

Player	ab	r	h	rbi	bb	so	ро	а	lob	Player	ab	r	h	rbi	bb	so	ро	а	lob
Jones, Brock cf	5	2	2	2	0	3	4	0	0	Roberts, Kai rf	4	0	1	0	0	2	3	0	0
Graham, Carter 1b	5	0	3	0	0	0	10	0	0	Frei, Landon 2b	3	0	2	0	1	0	2	3	0
Barrera, Brett 2b	3	1	0	0	1	0	2	2	0	Anderson, Chase 3b	4	0	1	0	0	0	0	2	0
Montgomery, Braden rf	5	0	1	0	0	2	1	0	1	Clarkson, TJ lf	3	0	0	0	1	1	1	0	1
Huff, Kody c	4	1	3	1	0	0	8	1	0	Kiernan, Jayden dh	4	0	0	0	0	1	0	0	2
Bowser, Drew 3b	4	0	0	0	0	3	0	3	6	Baeza, Alex 1b	3	0	1	0	0	2	4	0	2
Park, Eddie If	4	1	2	0	0	2	2	0	0	Cop, Davis c	3	0	0	0	0	0	14	1	0
Troy, Tommy dh	3	0	0	0	0	2	0	0	0	Richardson, Matt ss	3	0	0	0	0	0	2	1	0
Crampton, Adam ss	3	0	0	1	0	2	0	4	1	Duffalo, Dakota cf	3	0	0	0	0	0	1	0	0
Williams, Alex p	0	0	0	0	0	0	0	0	0	Sox, Matthew p	0	0	0	0	0	0	0	0	0
Pancer, Brandt p	0	0	0	0	0	0	0	0	0	Van Sickle, Bryson p	0	0	0	0	0	0	0	0	0
Mathews, Quinn p	0	0	0	0	0	0	0	1	0	Kuehl, Bransen p	0	0	0	0	0	0	0	0	0
Tabala	26	-					27			Totals	20		-	_		-	27	-	

Score by Innings	1	2	3	4	5	6	7	8	9	R	н	- 1
Stanford	0	1	1	0	1	0	1	1	0	5	11	-
Utah	0	Ω	Ω	0	Ω	Ω	0	Ω	Ω	0	5	

 $E-Richardson(12).\ DP-Stanford\ 2;\ Utah\ 1.\ LOB-Stanford\ 8;\ Utah\ 5.\ 2B-Montgomery, B(13);\ Huff, K(17);\ Frei,\ L(9).\ HR-Jones, B\ 2(11);\ Huff, K(7).\ HBP-Barrera, B.\ SH-Troy, T(3).\ SF-Crampton, A(3).\ SB-Huff, K(2).$

Stanford	ip	h	r	er	bb	so	ab	bf	np	Utah	ip	h	r	er	bb	so	ab	bf	np
Williams, Alex	8.0	3	0	0	1	6	26	27	88	Sox, Matthew	6.0	8	4	3	1	11	27	29	104
Pancer, Brandt	0.0	2	0	0	0	0	2	2	3	Van Sickle, Bryson	2.0	2	1	1	0	3	6	8	30
Mathews, Ouinn	1.0	0	0	0	1	0	2	3	13	Kuehl, Bransen	1.0	1	0	0	0	0	3	3	9

Win - Williams, A (7-1). Loss - Sox, M. (4-4). Save - None.

HBP - by Sox. M. (Barrera.B). Inherited runners/scored: Mathews. O 2/0: Van Sickle 1/0. Pitches/strikes: Williams. A

88/66; Pancer,B 3/3; Mathews,Q 13/5; Sox, M. 104/64; Van Sickle 30/20; Kuehl, B. 9/5.

Umpires - HP: Steve Mattingly 1B: Travis Eggert 2B: Joe Maiden 3B: Darrel Mason Start: 6:05 pm Time: 2:32 Attendance: 1454 Weather: 66 Deg, Partly Cloudy Sox, M. faced 2 batters in the 7th. Pancer.B faced 2 batters in the 9th.



Stanford 8 (32-14.17-9 Pac-12) Utah 2 (25-23-1.10-16 Pac-12)

Player	ab	r	h	rbi	bb	so	ро	a	lob	b <u>Player</u>	ab	r	h	rbi	bb	so	ро	а	lob
Jones, Brock cf	2	1	0	0	2	0	6	0	0	Roberts, Kai rf	5	1	2	0	0	1	3	0	3
Graham, Carter 1b	5	2	2	2	0	1	5	0	3	Frei, Landon 2b	3	0	1	1	2	0	2	4	0
Barrera, Brett 2b	5	1	2	2	0	0	1	1	0	Anderson, Chase 3b	4	0	0	0	1	2	0	3	0
Kretzschmar, Austin 2b	0	0	0	0	0	0	0	0	0	Clarkson, TJ lf	5	0	0	0	0	2	1	0	1
Montgomery, Braden rf/p	5	0	2	1	0	1	2	1	0	Kiernan, Jayden dh	4	0	2	0	0	1	0	0	2
Huff, Kody c	3	1	1	0	1	1	9	1	0	Baeza, Alex 1b	2	1	0	0	2	0	12	1	2
Park, Eddie If	3	1	0	0	1	0	2	0	2	Cop, Davis c	3	0	2	0	0	0	6	1	0
Troy, Tommy dh	4	0	1	1	0	1	0	0	0	Richardson, Matt ss	4	0	0	0	0	1	1	5	0
Lomuscio, Joe rf	0	0	0	0	0	0	0	0	0	Duffalo, Dakota cf	4	0	2	1	0	1	1	0	3
Bowser, Drew 3b	4	1	1	0	0	1	1	2	0	Harris, Jaden p	0	0	0	0	0	0	1	1	0
Crampton, Adam ss	3	1	1	2	0	0	1	4	0	Maylett, Brady p	0	0	0	0	0	0	0	0	0
Dixon, Joey p	0	0	0	0	0	0	0	0	0	Hostert, Randon p	0	0	0	0	0	0	0	0	0
Bruno, Ryan p	0	0	0	0	0	0	0	0	0	Baker, Dane p	0	0	0	0	0	0	0	0	0
Totals	34	8	10	8	4	5	27	9	- 5	Totals	34	2	9	2	5	8	27	15	11

Utah 1 0 0 1 0 0 0 0 0 2 9 0

E - Dixon,J(2). DP - Utah 1. LOB - Stanford 5; Utah 11. 2B - Huff,K(18); Troy,T(6); Cop, D.(6); Duffalo, D.(4). 3B - Bowser,D(1). HR - Graham,C(16); Barrera,B(7). HBP - Jones,B; Cop, D.. SF - Crampton,A(4). SB - Jones,B $2 (13); Montgomery, B (4). \ CS-Montgomery, B (1); Anderson, C. (3).$

Stanford	ip	h	r	er	bb	so	ab	bf	np	Utah	ip	h	r	er	bb	so	ab	bf	np
Dixon, Joey	5.0	7	2	2	2	4	21	23	80	Harris, Jaden	5.0	7	5	5	2	3	20	22	96
Bruno, Ryan	2.0	2	0	0	2	1	7	9	28	Maylett, Brady	0.0	0	2	2	2	0	0	2	9
Montgomery, Braden	2.0	0	0	0	1	3	6	8	31	Hostert, Randon	3.0	2	0	0	0	1	10	12	31
										Baker Dane	1.0	1	1	1	0	1	4	4	12

Win - Dixon, J (4-3). Loss - Harris, J. (1-3). Save - None.

WP - Montgomery,B(5); Harris, J.(7). HBP - by Hostert, R. (Jones,B); by Montgomery,B (Cop, D.). Inherited runners/scored: Bruno,R 1/0; Hostert, R. 2/2. Pitches/strikes: Dixon,J 80/50; Bruno,R 28/16; Montgomery,B 31/18; Harris, J. 96/54; Maylett, B. 9/1; Hostert, R. 31/23; Baker, D. 12/10.

Umpires - HP: Travis Eggert 1B: Joe Maiden 2B: Darrel Mason 3B: Steve Mattingly

Start: 2:05 pm Time: 2:49 Attendance: 1517 Weather: 73 Degrees, Sunny Maylett, B. faced 2 batters in the 6th.

Dixon, J faced 1 batter in the 6th.



2022 Stanford Baseball #8 Stanford at Utah May 15, 2022 at Salt Lake City, Utah (Smith's Ballpark)

Utah 6 (25-24-1,10-17 Pac-12)



Stanford 19 (34-14)

Bruno, Ryan p

2022 Stanford Baseball #4 Stanford at Santa Clara May 17, 2022 at Santa Clara, Calif. (Schott Stadium)

Santa Clara 0 (24-26)



Stanford 7 (33-14,18-9 Pac-12)

Player	ab	r	h	rbi	bb	so	ро	а	lob	Player	ab	r	h	rbi	bb	so	ро	a	lob
Jones, Brock cf	5	2	1	1	1	2	4	0	2	Roberts, Kai rf	5	0	1	1	0	1	2	0	0
Graham, Carter 1b	3	1	1	2	0	0	9	0	2	Frei, Landon 2b	4	1	1	1	0	0	3	2	1
Barrera, Brett 2b	4	0	2	2	1	1	1	2	1	Anderson, Chase 3b	3	0	1	2	1	0	2	2	0
Montgomery, Braden rf	3	0	0	0	0	0	4	0	0	Clarkson, TJ lf	3	0	0	0	1	2	1	0	2
Huff, Kody c	4	0	0	0	1	2	6	1	0	Kiernan, Jayden dh	3	1	1	0	1	0	0	0	2
Martinez, Vincent dh	4	0	0	0	0	2	0	0	2	Baeza, Alex 1b	2	1	0	0	1	1	7	0	0
Troy, Tommy dh	1	0	0	0	0	0	0	0	2	Cop, Davis c	4	1	1	0	0	0	8	0	0
Park, Eddie lf	5	1	1	0	0	1	1	0	3	Richardson, Matt ss	3	1	0	1	1	2	2	1	0
Bowser, Drew 3b	4	1	2	0	1	0	0	1	0	Duffalo, Dakota cf	4	1	2	0	0	1	2	0	0
Crampton, Adam ss	2	2	2	1	0	0	2	4	0	Day, Cam p	0	0	0	0	0	0	0	1	0
Uber, Ty p	0	0	0	0	0	0	0	0	0	Van Sickle, Bryson p	0	0	0	0	0	0	0	0	0
Dowd, Drew p	0	0	0	0	0	0	0	1	0	McCleve, Zac p	0	0	0	0	0	0	0	0	0
Mathews, Quinn p	0	0	0	0	0	0	0	1	0	Whiting, B. p	0	0	0	0	0	0	0	2	0
Totals	35	7	9	6	4	8	27	10	12	Ashman, Micah p	0	0	0	0	0	0	0	0	0
										Totals	31	6	7	5	5	7	27	8	5

Score by Innings	1	2	3	4	5	6	7	8	9	R	н	Е
Stanford	1	0	1	1	0	1	0	3	0	7	9	0
Utab	0	6	0	1	0	0	0	0	0	-	7	1

E - Richardson(13). DP - Stanford 1; Utah 1. LOB - Stanford 12; Utah 5. 2B - Duffalo, D.(5). HR - Jones, B(12); Graham,C(17). HBP - Graham,C 2; Montgomery,B 2; Crampton,A 2. SH - Crampton,A(8); Frei, L.(4); Baeza, A.(2).

Stanford	ip	h	r	er	bb	so	ab	bf	np	Utah	ip	h	r	er	bb	so	ab	bf	np
Uber, Ty	1.0	1	4	4	4	0	4	8	32	Day, Cam	5.1	7	4	3	2	3	23	27	88
Dowd, Drew	4.0	4	2	2	1	4	15	17	62	Van Sickle, Bryson	0.1	0	0	0	0	0	1	1	2
Mathews, Quinn	4.0	2	0	0	0	3	12	13	49	McCleve, Zac	1.1	0	3	3	2	4	5	10	43
										Whiting, B.	1.2	2	0	0	0	0	5	7	23
										Automore Afficials	0.1	0				4			

 $\label{lem:windows} Win - Mathews, Q (8-1). \ Loss - McCleve, Z. (2-2). \ Save - None. \\ WP - Uber, T(6); Dowd, D(5); Van Sickle(1). \ HBP - by Day, C. (Graham, C); by Day, C. (Crampton, A); by McCleve, Z. (Crampto$ (Montgomery, B); by McCleve, Z. (Crampton, A); by McCleve, Z. (Graham, C); by Whiting, B. (Montgomery, B). Inherited runners/scored: Dowd, D 2/2; Van Sickle 1/0; McCleve, Z. 1/1; Whiting, B. 3/2; Ashman, M. 1/0. Pitches/strikes: Uber, T 32/13; Dowd, D 62/40; Mathews, Q 49/32; Day, C. 88/58; Van Sickle 2/1; McCleve, Z. 43/22; Whiting, B. 23/17; Ashman, M. 6/5.

Umpires - HP: Joe Maiden 1B: Darrel Mason 2B: Steve Mattingly 3B: Travis Eggert Start: 1:04 pm Time: 3:15 Attendance: 1312 Weather: 77 Degrees, Sunny Uber,T faced 4 batters in the 2nd. McCleve, Z. faced 4 batters in the 8th.



Player	ab	r	h	rbi	bb	so	ро	a	lob	Player	ab	r	h	rbi	bb	so	ро	a	lob
Jones, Brock cf	4	3	2	2	1	1	0	0	0	BRIGMAN,Dawson 2b	2	0	1	0	0	0	4	2	0
Lomuscio, Joe ph/cf	2	1	2	2	0	0	1	0	0	GOULD, Thomas 2b	2	0	1	0	0	1	1	0	0
Graham, Carter 1b	4	0	2	1	1	2	7	0	0	BRIGMAN,Coleman cf	3	0	1	0	0	0	1	0	0
Haskins, Trevor ph/2b	2	1	1	1	0	1	0	0	0	MALONEY,Gavin ph	1	0	0	0	0	0	0	0	0
Barrera, Brett 2b/1b	6	2	2	5	0	1	2	2	3	LANCE,Eamonn dh	3	0	0	0	1	0	0	0	0
Montgomery, Braden dh/p	6	2	2	1	0	4	0	0	0	JEW,Matt 3b	2	0	0	0	0	0	0	2	0
Rios, Alberto ph	1	0	0	0	0	0	0	0	2	HIPWELL,Robert 3b	1	0	0	0	0	1	0	1	1
Jensen, Cody p	0	0	0	0	0	0	0	0	0	DIAZ,Michael rf	2	0	0	0	0	0	0	0	0
Huff, Kody c	2	3	2	1	3	0	2	2	0	MUGAN, Michael rf	1	0	0	0	0	1	0	0	0
Saum, Charlie c	1	0	0	0	0	1	5	0	0	HANLEY, John 1b	2	0	0	0	1	1	7	0	0
Park, Eddie lf	3	2	0	0	3	1	2	0	0	MANZO,Efrain If	2	0	0	0	0	0	1	0	0
Bowser, Drew 3b	4	2	2	5	0	0	1	0	5	BERRING, Jon Jon If	1	0	0	0	0	1	1	0	0
Kretzschmar, Austin 3b	0	0	0	0	1	0	0	0	0	WILLIAMS, Malcolm ss	2	0	0	0	1	0	0	1	0
Troy, Tommy rf	5	2	3	0	0	0	4	0	0	POSS,Nick c	2	0	0	0	0	2	7	2	0
Gargus, Henry ph/rf	1	0	0	0	0	1	0	0	1	BACURA,Nick c	1	0	0	0	0	1	5	0	2
Crampton, Adam ss	5	1	0	1	0	1	2	1	1	REELFS,Alex p	0	0	0	0	0	0	0	0	0
Cobb, Owen ss	1	0	0	0	0	0	1	1	0	HAMMOND,Blake p	0	0	0	0	0	0	0	0	0
O'Rourke, Tommy p	0	0	0	0	0	0	0	1	0	SOUZA,August p	0	0	0	0	0	0	0	0	0
Meier, Max p	0	0	0	0	0	0	0	0	0	PUTNAM, Jake p	0	0	0	0	0	0	0	0	0
Moore, Justin p	0	0	0	0	0	0	0	1	0	HEINRICH, Jeffrey p	0	0	0	0	0	0	0	0	0

STANLEY, Nico p

0 0 0 0

Score by Innings	1	2	3	4	5	6	7	8	9	R	н	Е	
Stanford	5	1	1	5	0	0	7	0	0	19	18	0	
Santa Clara	0	0	0	0	Ω	n	Ω	0	Ω	0	3	5	

E - JEW 2(12); HIPWELL(2); MANZO 2(4). DP - STAN 2; SCU 1. LOB - STAN 12; SCU 3. 2B - Haskins,T(1); Troy,T $3(9).\ HR-Jones, B(13); Barrera, B(8); Montgomery, B(13); Huff, K(8); Bowser, D(7).\ SF-Barrera, B(2); Bowser, D(2).$

inford	ip	h	r	er	bb	so	ab	bf	np	Santa Clara	ip	h	r	er	bb	SO	ab	
, Tommy	2.0	1	0	0	0	0	6	6	20	REELFS,Alex	2.0	6	6	1	2	3	13	
	2.0	1	0	0	0	1	6	6	17	HAMMOND,Blake	2.0	6	6	3	0	4	13	
1	2.0	0	0	0	0	2	6	6	18	SOUZA,August	1.1	1	0	0	4	2	5	
	1.0	0	0	0	1	2	3	4	15	PUTNAM, Jake	0.2	1	3	3	2	0	2	
	1.0	0	0	0	2	3	3	5	28	HEINRICH, Jeffrey	0.2	3	4	4	0	0	5	
	1.0	1	0	0	0	0	3	3	15	TRISTAN, Julian	1.1	0	0	0	1	3	4	
										STANLEY.Nico	1.0	1	0	0	0	1	5	

Win - O'Rourke,T (2-5). Loss - REELFS (4-7). Save - None.

WP - Montgomery,B(6); REELFS(11); HAMMOND(10). PB - POSS(5). Inherited runners/scored: PUTNAM 3/0; HEINRICH J 3/3. Pitches/strikes: O'Rourke,T 20/13; Meier,M 17/13; Moore,J 18/13; Bruno,R 15/8; Montgomery,B 28/13; Jensen,C 15/10; REELFS 61/39; HAMMOND 47/29; SOUZA 37/16; PUTNAM 19/6; HEINRICH J 17/14; TRISTAN 22/13; STANLEY 19/11.

Umpires - HP: Barney Navarro 1B: Dan Payne 3B: Sean Allen Start: 6 pm Time: 3:08 Attendance: 476 Weather: 71 and clear PUTNAM faced 3 batters in the 7th.



2022 Stanford Baseball USC at #4 Stanford May 19, 2022 at Stanford, Calif. (Sunken Diamond)



2022 Stanford Baseball USC at #4 Stanford

Stanford 22 (36-14,20-9 Pac-12)



USC 1 (25-26.8-20 Pac-12)

Stanford 7 (35-14,19-9 Pac-12)

Player	ab	r	h	rbi	bb	so	ро	a	lob	Player	ab	r	h	rbi	bb	so	ро	а	lob
Thomas, Rhylan cf	4	0	1	1	0	0	2	0	1	Jones, Brock cf	5	1	3	2	0	0	5	0	1
Smith, D'Andre ss	4	0	1	0	0	1	2	4	0	Graham, Carter 1b	5	2	1	0	0	0	9	1	0
Turner, Tyresse 2b	3	0	0	0	1	2	1	3	0	Barrera, Brett 2b	4	1	3	2	0	0	1	2	0
Lopez, Nick 1b	4	0	0	0	0	0	10	0	1	Montgomery, Braden rf	4	1	2	3	0	0	3	0	3
Guillemette, Garret c	2	0	0	0	0	0	2	0	1	Huff, Kody c	4	0	1	0	0	0	4	0	0
Firestone, Ethan c	1	0	0	0	0	0	1	0	0	Park, Eddie lf	4	0	0	0	0	0	2	0	1
Colon-Rosado, Adrian rf	3	0	0	0	0	0	2	0	0	Bowser, Drew 3b	4	0	1	0	0	0	0	2	1
Gabrielson, Cole If	3	0	0	0	0	1	2	1	0	Troy, Tommy dh	4	0	0	0	0	1	0	0	1
Lozano, Tyler dh	3	0	1	0	0	0	0	0	0	Crampton, Adam ss	3	2	1	0	1	0	3	3	0
Olmstead, Johnny 3b	3	1	1	0	0	0	2	2	0	Williams, Alex p	0	0	0	0	0	0	0	2	0
Agassi, Jaden p	0	0	0	0	0	0	0	0	0	Totals	37	7	12	7	1	1	27	10	7
Clow, Nate p	0	0	0	0	0	0	0	0	0										
Totals	30	1	4	1	1	4	24	10	3										

Score by Innings
 1
 2
 3
 4
 5
 6
 7
 8
 9
 R
 H

 0
 0
 0
 0
 1
 0
 0
 0
 1
 4

 2
 0
 2
 1
 0
 2
 0
 0
 X
 7
 12
 Stanford

E - Smith, D.(12); Olmstead, J.(13); Williams, A(1). LOB - USC 3; STAN 7. 2B - Barrera, B(13); Montgomery, B(14). HR - Jones,B(14); Montgomery,B(14).

00 1 1 1 1 1							h	
9.0 4 1 1 1 4 30 31	98 Williams, Alex	98	28	27		_		11 7

Win - Williams, A (8-1). Loss - Agassi, J. (3-2). Save - None.
WP - Agassi, J. (8); Clow, N.(4); Williams, A 2(8). Inherited runners/scored: None. Pitches/strikes: Agassi, J. 98/58: Clow. N. 45/26: Williams.A 98/66.

Umpires - HP: Jeffrey Henrichs 1B: David Buck 2B: Christopher Gonzalez 3B: Scott Letendre

Start: 6:06 PM Time: 2:23 Attendance: 1598 Weather: 71 Degrees, Clear Sky



USC 3 (25-27,8-21 Pac-12)

May 20, 2022 at Stanford, Calif. (Sunken Diamond)

Player	ab	r	h	rbi	bb	so	ро	a	lob	Player	ab	r	h	rbi	bb	so	ро	a	lob
Thomas, Rhylan cf	5	0	1	0	0	0	3	0	1	Jones, Brock cf	4	4	3	3	1	0	6	0	0
Smith, D'Andre ss	3	1	0	0	1	0	0	2	0	Cobb, Owen ph/rf	0	1	0	0	1	0	0	0	0
Lopez, Nick 1b	3	0	0	0	1	0	8	0	0	Graham, Carter 1b	5	3	2	3	0	0	12	2	0
Colon-Rosado, Adrian rf	4	1	3	1	0	0	8	0	0	Barrera, Brett 2b	4	2	2	5	0	0	1	3	0
Halsema, Trevor dh	4	0	0	0	0	0	0	0	3	Kretzschmar, Austin 3b	1	0	0	0	0	0	0	0	0
Lozano, Tyler c	4	0	0	0	0	0	4	1	0	Montgomery, Braden rf	3	1	3	3	0	0	2	0	0
Gabrielson, Cole If	4	1	1	0	0	1	1	0	0	Lomuscio, Joe ph/rf	2	1	2	2	0	0	1	0	0
Olmstead, Johnny 2b	3	0	1	0	1	1	0	1	0	Huff, Kody c	4	0	0	0	0	1	1	0	2
Rosas, Emilio 3b	4	0	1	1	0	0	0	2	3	Saum, Charlie ph/c	2	1	2	1	0	0	1	0	0
Esqueda, Isaac p	0	0	0	0	0	0	0	0	0	Bowser, Drew 3b	3	2	1	1	1	1	0	1	0
Spach, Toby p	0	0	0	0	0	0	0	0	0	Haskins, Trevor ph/2b	2	1	1	3	0	0	0	1	2
Blum, Josh p	0	0	0	0	0	0	0	0	0	Troy, Tommy dh	4	1	0	0	1	0	0	0	1
Hoopingarner, Ethan p	0	0	0	0	0	0	0	0	0	Park, Eddie lf	3	2	0	0	1	1	1	0	0
Austin, Channing p	0	0	0	0	0	0	0	0	0	Crampton, Adam ss	4	3	2	0	1	0	0	5	0
Starrels, Jason p	0	0	0	0	0	0	0	0	0	Dixon, Joey p	0	0	0	0	0	0	2	1	0
Totals	34	3	7	2	3	2	24	6	7	Meier, Max p	0	0	0	0	0	0	0	0	0
										O'Rourke, Tommy p	0	0	0	0	0	0	0	1	0
										Totals	41	22	18	21	6	3	27	14	5

Score by Innings Stanford

E - Smith, D.(13); Bowser, D(11). DP - STAN 1. LOB - USC 7; STAN 5. 2B - Colon-Rosado(6); Gabrielson(1); Barrera,B(14); Montgomery,B(15); Saum,C(1). 3B - Montgomery,B(1). HR - Jones,B(15); Graham,C(18); Barrera,B(9); Montgomery,B(15); Bowser,D(8); Haskins,T(1). HBP - Montgomery,B; Park,E. SF - Graham,C(4); Barrera,B(3).

USC	ıp	n	r	er	DD	so	ab	DT	np
Esqueda, Isaac	5.0	8	8	8	0	2	23	25	78
Spach, Toby	1.0	3	3	3	1	1	4	7	23
Blum, Josh	0.2	2	5	5	3	0	4	7	30
Hoopingarner, Ethan	0.1	3	3	3	0	0	4	4	15
Austin, Channing	0.1	0	2	0	2	0	1	3	10
Starrels, Jason	0.2	2	1	0	0	0	5	5	19

Stanford	ip	h	r	er	bb	50	ab	bf	np
Dixon, Joey	7.0	4	1	0	2	1	25	27	88
Meier, Max	1.0	1	1	1	1	0	4	5	21
O'Rourke, Tommy	1.0	2	1	1	0	1	5	5	15

Win - Dixon, J (5-3). Loss - Esqueda, I. (1-6). Save - None.

WP - Austin, C.(1); Dixon, J 2(3). HBP - by Esqueda, I. (Montgomery,B); by Esqueda, I. (Park,E). PB - Lozano, T.(8).

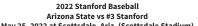
Inherited runners/scored: Starrels, J. 2/2. Pitches/strikes: Esqueda, I. 78/52; Spach, T. 23/16; Blum, J. 30/16; Hoopingarner 15/10; Austin, C. 10/2; Starrels, J. 19/11; Dixon, J 88/52; Meier, M 21/12; O'Rourke, T 15/11.

Umpires - HP: David Buck 1B: Christopher Gonzalez 2B: Scott Letendre 3B: Jeffrey Henrichs Start: 7:05 PM Time: 2:58 Attendance: 1707 Weather: 74 Degrees, Clear Sky



2022 Stanford Baseball USC at #4 Stanford May 21, 2022 at Stanford, Calif. (Sunken Diamond)







USC 5 (25-28,8-22 Pac-12)

Stanford 12 (37-14,21-9 Pac-12)

Player	ab	r	h	rbi	bb	so	ро	а	lob	Player	ab	r	h	rbi	bb	so	ро	а	lob
Thomas, Rhylan cf	5	1	3	1	0	0	0	0	2	Jones, Brock cf	3	3	2	3	1	1	1	0	0
Smith, D'Andre ss	4	0	1	0	0	1	3	3	0	Graham, Carter 1b	3	2	1	4	0	2	6	2	2
Lopez, Nick 1b	4	1	1	0	0	2	11	0	3	Barrera, Brett 2b	4	0	1	0	0	0	2	2	0
Colon-Rosado, Adrian rf	4	0	0	0	0	2	2	0	0	Martinez, Vincent ph	1	0	0	0	0	0	0	0	0
Halsema, Trevor dh	4	1	2	3	0	2	0	0	0	Kretzschmar, Austin 2b	0	0	0	0	0	0	0	1	0
Lozano, Tyler c	4	0	0	0	0	0	4	3	0	Montgomery, Braden rf	4	1	0	0	1	1	2	0	0
Wells, Carson If	3	1	0	0	1	2	2	0	0	Huff, Kody c	4	2	1	2	1	1	9	0	2
Olmstead, Johnny 2b	4	1	1	1	0	0	1	3	0	Bowser, Drew 3b	3	2	1	1	1	0	1	0	0
Rosas, Emilio 3b	3	0	1	0	0	1	1	1	0	Troy, Tommy dh	4	0	2	1	0	1	0	0	0
Hurley, Charlie p	0	0	0	0	0	0	0	1	0	Park, Eddie lf	4	1	0	1	0	0	4	0	1
Lambert, Carson p	0	0	0	0	0	0	0	0	0	Crampton, Adam ss	3	1	1	0	0	0	1	3	0
Keating, Matt p	0	0	0	0	0	0	0	0	0	Uber, Ty p	0	0	0	0	0	0	0	0	0
Totals	35	5	9	5	1	10	24	11	5	Dowd, Drew p	0	0	0	0	0	0	0	1	0
										Mathews, Quinn p	0	0	0	0	0	0	1	0	0
										Totals	33	12	9	12	4	6	27	9	5

Score by Innings	1	2	3	4	5	6	7	8	9	R	н	E
USC	3	0	0	0	0	0	2	0	0	5	9	2
Stanford	4	Λ	0	6	0	1	1	0	v	12	۰	

E - Rosas, E. 2(4). DP - USC 1; STAN 1. LOB - USC 5; STAN 5. 2B - Thomas, R.(10); Olmstead, J.(8); Huff,K(19); Bowser, D(8). HR - Halsema, T.(7); Jones, B(16); Graham, C(19). HBP - Rosas, E.; Jones, B; Graham, C2; Crampton, A. CS - Smith, D.(4); Troy,T(6).

USC	ip	h	r	er	bb	so	ab	bf	np	Stanford	ip	h	r	er	bb	so	ab	bf	np
Hurley, Charlie	3.1	3	8	8	4	3	12	18	57	Uber, Ty	1.0	3	3	3	1	1	6	7	21
Lambert, Carson	2.2	4	3	3	0	0	12	14	49	Dowd, Drew	3.1	3	0	0	0	2	11	12	45
Keating Matt	2.0	2	1	Ω	Ω	3	q	9	20	Mathews Ouinn	42	3	2	2	Ω	7	18	18	67

 $\label{eq:win-Dowd,D (6-0). Loss-Hurley, C. (6-2). Save - Mathews,Q (5). \\ WP-Hurley, C. (9); Uber,T(7); Mathews,Q(5). HBP-by Hurley, C. (Graham,C); by Hurley, C. (Crampton,A); by Lambert, C. (Jones,B); by Dowd,D (Rosas, E.); by Lambert, C. (Graham,C). PB-Lozano, T. (9). Inherited$ runners/scored: Lambert, C. 3/3; Dowd,D 1/0; Mathews,Q 2/0. Pitches/strikes: Hurley, C. 57/29; Lambert, C. 49/30; Keating, M. 29/20; Uber, T 21/14; Dowd, D 45/31; Mathews, Q 67/47.

Umpires - HP: Christopher Gonzalez 1B: Scott Letendre 2B: Jeffrey Henrichs 3B: David Buck Start: 12:06 PM Time: 2:45 Attendance: 1989 Weather: 76 Degrees, Clear Sky Uber,T faced 1 batter in the 2nd.

Arizona State 3 (25-31)

May 25, 2022 at Scottsdale, Ariz. (Scottsdale Stadium)

Stanford	6	(38-14)

Player	ab	r	h	rbi	bb	so	ро	a	lob	Player	ab	r	h	rbi	bb	so	ро	а	lob
Lampe, Joe cf	4	0	1	0	1	0	1	0	0	Jones, Brock cf	4	1	1	2	0	1	5	0	0
McLain,Sean ss	5	0	1	0	0	1	3	3	2	Graham, Carter 1b	3	0	0	0	1	2	8	0	1
Campos, Ryan c	4	0	3	0	1	0	8	1	0	Barrera, Brett 2b	4	0	1	0	0	1	2	2	3
Baez,Nate 2b	2	0	0	0	2	0	3	4	3	Montgomery, Braden rf	4	1	2	0	0	0	3	1	0
Davis, Conor 1b	5	0	0	0	0	0	6	0	0	Huff, Kody c	3	1	1	0	1	1	4	0	0
Tobias, Jacob dh	5	1	2	0	0	2	0	0	1	Bowser, Drew 3b	4	1	2	3	0	1	1	0	0
Murphy, Kai rf	3	0	0	0	1	1	1	0	2	Troy, Tommy dh	4	1	2	0	0	1	0	0	1
Rogers, Will If	4	2	2	1	0	0	1	1	4	Park, Eddie lf	4	0	1	1	0	0	4	0	1
Haas, Hunter 3b	3	0	1	1	0	0	0	0	0	Crampton, Adam ss	4	1	3	0	0	0	0	6	0
Luckham, Kyle p	0	0	0	0	0	0	1	0	0	Uber, Ty p	0	0	0	0	0	0	0	0	0
Pivaroff, Blake p	0	0	0	0	0	0	0	0	0	Dowd, Drew p	0	0	0	0	0	0	0	1	0
Peery, Brock p	0	0	0	0	0	0	0	0	0	Bruno, Ryan p	0	0	0	0	0	0	0	0	0
Totals	35	3	10	2	5	4	24	9	12	Mathews, Quinn p	0	0	0	0	0	0	0	0	0
										Totals	34	6	13	6	2	7	27	10	6

Score by Innings	1	2	3	4	5	6	- 7	8	9	R	н	_ <u>E</u>	
Arizona State	0	0	0	0	1	2	0	0	0	3	10	1	
Stanford	0	0	0	0	1	1	2	2	Х	6	13	3	

E - Baez N(7): Graham C(4): Bowser D(12): Uher T(2) DP - ASU 2: Stanford 2 LOB - ASU 12: Stanford 6 2B -Lampe, Jo(2): Tobias, J.(10); Rogers, Will(17), 38 - Troy, T(3). RF - Jones, B(17); Bowser, D(9). HBP - Baez, N. SH - Haas, Hunter(2). SB - Baez, N(1); Montgomery, B(5); Crampton, A(9). CS - Troy, T(7).

Arizona State	ip	h	r	er	bb	so	ab	bf	np	Stanford	ip	h	r	er	bb	so	ab	bf	np
Luckham, Kyle	6.0	7	2	2	2	7	24	26	98	Uber, Ty	3.1	4	0	0	1	1	13	14	38
Pivaroff, Blake	1.0	3	2	2	0	0	5	5	20	Dowd, Drew	2.1	4	3	2	1	1	12	14	43
Peery, Brock	1.0	3	2	2	0	0	5	5	22	Bruno, Ryan	2.1	2	0	0	2	1	8	10	41
										Mathews Ouinn	1.0	0	0	Ω	1	1	2	4	16

Win - Bruno, R (4-1). Loss - Pivaroff, B. (1-3). Save - Mathews, Q (6).

WP - Dowd, D(6). HBP - by Mathews, Q (Baez, N). Inherited runners/scored: Dowd, D 2/0; Bruno, R 2/0. Pitches/strikes: Luckham, K 98/65; Pivaroff, B. 20/11; Peery, Brock 22/15; Uber, T 38/24; Dowd, D 43/31; Bruno, R 41/21; Mathews, Q 16/7.

Umpires - HP: Mike Lusky 1B: Travis Reininger 2B: Scott Letendre 3B: Billy Van Raaphorst Start: 12:59 pm Time: 3:11 Attendance: 2044 Weather: 97 Degrees, Sunny



2022 Stanford Baseball #3 Stanford vs Arizona May 26, 2022 at Scottsdale, Ariz. (Scottsdale Stadium)



2022 Stanford Baseball Arizona vs #3 Stanford May 28, 2022 at Scottsdale, Ariz. (Scottsdale Stadium)



Arizona 8 (36-22) Stanford 15 (39-14)

Player	ab	r	h	rbi	bb	so	ро	а	lob	Player	ab	r	h	rbi	bb	so	ро	а	lob
Jones, Brock cf	5	1	2	2	1	0	3	0	0	McClaughry, Nik ss	5	2	2	0	0	2	2	1	0
Graham, Carter 1b	6	0	0	0	0	3	9	0	4	Susac, Daniel c	5	1	1	0	1	2	7	0	2
Barrera, Brett 2b	5	2	3	1	1	0	3	1	0	O'Tremba, Tanner rf	5	2	3	1	0	1	1	0	1
Kretzschmar, Austin 2b	0	0	0	0	0	0	0	1	0	Davis, Chase If	4	2	2	1	1	0	3	0	1
Montgomery, Braden rf	6	2	2	0	0	1	2	0	2	Bullard, Tony 3b	4	1	3	3	0	1	1	1	0
Huff, Kody c	5	5	3	4	1	0	8	1	0	Caulfield, Garen 2b	3	0	1	0	2	0	1	4	1
Bowser, Drew 3b	6	3	3	4	0	1	0	2	1	Turley, Noah dh	4	0	1	1	1	2	0	0	0
Troy, Tommy dh	5	0	2	0	0	2	0	0	0	Splaine, Tommy 1b	3	0	0	1	0	0	4	1	4
Park, Eddie If	4	2	3	1	0	0	2	0	0	Casagrande, Tyler ph	1	0	0	0	0	1	0	0	0
Crampton, Adam ss	5	0	3	2	0	0	0	6	2	Bingham, Mac cf	4	0	1	0	1	0	7	0	3
Williams, Alex p	0	0	0	0	0	0	0	0	0	Irvin, Garrett p	0	0	0	0	0	0	0	0	0
O'Rourke, Tommy p	0	0	0	0	0	0	0	0	0	Murphy, Chandler p	0	0	0	0	0	0	1	0	0
Meier, Max p	0	0	0	0	0	0	0	0	0	Arias Jr, George p	0	0	0	0	0	0	0	0	0
Pancer, Brandt p	0	0	0	0	0	0	0	0	0	Christian, Holden p	0	0	0	0	0	0	0	0	0
Totals	47	15	21	14	3	7	27	11	9	Guardado, Jonathan p	0	0	0	0	0	0	0	0	0
										Totals	38	8	14	7	6	9	27	7	12

Score by Innings Stanford Arizona

E - Bullard, T.(7); Bingham, M.(3). DP - STAN 1; ARIZ 1. LOB - STAN 9; ARIZ 12. 2B - Barrera,B(15); Troy,T(10); Davis, C.(12); Bingham, M.(9). HR - Barrera,B(10); Huff,K 2(10); Bowser,D 2(11); O'Tremba, T.(8). HBP -McClaughry. SF - Park,E(4); Bullard, T.(2); Splaine, T.(2).

Stanford	ip	h	r	er	bb	so	ab	bf	np	Arizona	ip	h	r	er	bb	so	ab	bf	np
Williams, Alex	4.2	8	4	4	2	4	22	24	98	Irvin, Garrett	4.1	10	7	7	1	2	22	23	83
O'Rourke, Tommy	0.2	1	0	0	2	1	3	5	22	Murphy, Chandler	1.0	4	4	3	1	0	6	8	29
Meier, Max	0.2	2	2	2	1	0	3	4	13	Arias Jr, George	2.1	5	4	2	1	4	13	14	57
Pancer, Brandt	3.0	3	2	2	1	4	10	14	46	Christian, Holden	0.1	1	0	0	0	1	2	2	7
										Guardado, Jonathan	1.0	1	0	0	0	0	4	4	15

Win - Pancer, B (1-0). Loss - Irvin, G. (4-4). Save - None. WP - Pancer,B(3); Murphy, C.(6); Arias Jr, G.(2). HBP - by Pancer,B (McClaughry). Inherited runners/scored: O'Rourke, T 1/0; Meier, M 2/0; Pancer, B 3/2; Arias Jr, G. 2/2; Christian, H 1/0. Pitches/strikes: Williams, A 98/63; O'Rourke,T 22/10; Meier,M 13/7; Pancer,B 46/30; Irvin, G. 83/56; Murphy, C. 29/18; Arias Jr, G. 57/36; Christian, H 7/6; Guardado, J. 15/10.

Umpires - HP: Travis Reininger 1B: Billy Van Raaphorst 2B: Mike Lusky 3B: Kelly Gonzales Start: 5:26 pm Time: 4:24 Attendance: 3174 Weather: Sunny, 104 Meier,M faced 3 batters in the 7th.



Stanford 5 (40-14) Arizona 4 (37-23)

Player	ab	r	h	rbi	bb	so	ро	a	lob	Player	ab	r	h	rbi	bb	so	ро	a	lob
McClaughry, Nik ss	4	1	1	0	1	0	2	2	0	Jones, Brock cf	2	3	1	0	2	0	4	0	0
Susac, Daniel c	5	0	2	1	0	2	7	2	3	Graham, Carter 1b	2	1	1	2	2	1	12	0	0
LaLiberte, Cameron pr	0	0	0	0	0	0	0	0	0	Barrera, Brett 2b	4	0	0	0	0	1	2	2	0
O'Tremba, Tanner rf	3	0	0	0	1	1	2	0	0	Kretzschmar, Austin 2b	0	0	0	0	0	0	0	0	0
Davis, Chase If	0	0	0	0	0	0	1	0	0	Montgomery, Braden rf	3	0	1	2	0	1	2	0	0
Casagrande, Tyler ph/lf	3	0	1	0	1	0	2	0	2	Huff, Kody c	4	0	0	0	0	1	5	0	2
Bullard, Tony 3b	4	0	0	0	0	1	1	1	2	Bowser, Drew 3b	3	1	1	0	1	1	1	3	0
Caulfield, Garen 2b	3	0	1	0	0	0	0	3	1	Troy, Tommy dh	4	0	1	1	0	1	0	0	3
Turley, Noah 1b	3	1	1	0	1	0	6	0	1	Park, Eddie lf	3	0	1	0	1	0	1	0	0
Splaine, Tommy dh	4	1	1	1	0	0	0	0	0	Crampton, Adam ss	4	0	0	0	0	2	0	4	2
Bingham, Mac cf	3	1	1	1	0	1	3	0	0	Dixon, Joey p	0	0	0	0	0	0	0	3	0
Susac, Anthony p	0	0	0	0	0	0	0	0	0	Mathews, Quinn p	0	0	0	0	0	0	0	0	0
Pimental, Javyn p	0	0	0	0	0	0	0	0	0	Totals	29	5	6	5	6	8	27	12	7
Christian, Holden p	0	0	0	0	0	0	0	0	0										
Barraza, Chris p	0	0	0	0	0	0	0	0	0										
Totale	22	-	_			-	24	_	_										

 1
 2
 3
 4
 5
 6
 7
 8
 9
 R
 H

 0
 0
 0
 0
 0
 0
 2
 4
 8

 1
 0
 2
 0
 1
 0
 0
 1
 X
 5
 6
 Score by Innings Arizona Stanford

E - Bullard, T.(9). LOB - Arizona 9; Stanford 7. 2B - McClaughry(14); Bowser,D(9); Park,E(6). 3B - Splaine T.(3). HR - Graham,C(20). HBP - O'Tremba, T.; Caulfield, G. SH - Casagrande(1). SF - Bingham, M.(3); Montgomery,B(1). SB - Jones,B(15). CS - Troy,T(8).

Arizona	ip	h	r	er	bb	so	ab	bf	np	Stanford	ip	h	r	er	bb	so	ab	bf	np
Susac, Anthony	2.0	1	3	3	4	2	6	11	49	Dixon, Joey	6.0	5	2	2	2	5	21	26	85
Pimental, Javyn	2.1	3	1	0	0	4	11	11	43	Mathews, Quinn	3.0	3	2	2	2	0	11	14	39
Christian, Holden	0.2	0	0	0	1	1	2	3	11										
Barraza, Chris	3.0	2	1	1	1	1	10	11	52										

Win - Dixon, J (6-3). Loss - Susac, A. (4-3). Save - Mathews, Q (7).

WP - Susac, A. (6); Dixon, J 2(5); Mathews, Q 2(7). HBP - by Dixon, J (0'Tremba, T.); by Dixon, J (Caulfield, G). BK - Mathews, Q(2). Inherited runners Christian, H 11/4: Barraza, C. 52/33: Dixon, J 85/56: Mathews, O 39/25.

Umpires - HP: Steve Mattingly 1B: Darren Hyman 2B: Angel Campos 3B: Scott Letendre Start: 9:05 am Time: 3:03 Attendance: 3321 Weather: 84 Degrees, Sunny Susac, A. faced 2 batters in the 3rd.



Player Boyd, Justin cf Meckler, Wade rf

Forrester, Garret 1b

Melton, Jacob dh

Bazzana, Travis 2b

Fuchs, Greg If

Smith, Tanner c Dukart, Jake 3b

Dernedde, Kyle ss

Verburg, Mitchell p Hunter, Jaren p

Carpenter, DJ p

Lattery, AJ p

Totals

Sebby, Reid p

Boisvert, Braden p

Oregon State 5 (44-15)

2022 Stanford Baseball #4 Oregon State vs #3 Stanford May 29, 2022 at Scottsdale, Ariz. (Scottsdale Stadium)

Stanford 9 (41-14)

Kretzschmar, Austin 2b

Montgomery, Braden ri

Player Jones, Brock cf

Graham, Carter 1b

Barrera, Brett 2b

Bowser, Drew 3b Troy, Tommy If

Rios, Alberto ph

Martinez, Vincent dh

Crampton, Adam ss

O'Rourke, Tommy p

Pancer, Brandt p

Dowd. Drew p

Bruno, Ryan p

Huff, Kody c



ab	r	h	rbi	bb	so	ро	а	lob
5	1	1	0	0	1	1	0	3
5	1	4	2	0	1	8	1	1
4	1	1	1	1	1	2	1	0
0	0	0	0	0	0	0	1	0
4	2	1	2	1	2	1	0	0
3	1	1	2	2	1	13	0	4
5	1	2	1	0	1	0	1	0
5	1	1	0	0	1	0	0	0
3	0	0	0	0	2	0	0	2
1	0	0	0	0	1	0	0	0
2	1	1	1	1	0	1	3	0
0	0	0	0	0	0	1	1	0
0	0	0	0	0	0	0	0	0
0	0	0	0	0	0	0	1	0
0	0	0	0	0	0	0	0	0
37	9	12	9	5	11	27	9	10

Score by Innings	1	2	3	4	5	6	7	8	9	R	н	Е
Oregon State	0	0	0	2	2	0	1	0	0	5	7	3
Stanford	2	0	0	2	0	0	2	2	v	۰	12	

E - Bazzana(2); Dukart, J.(7); Dernedde(10); Graham, C(5). LOB - Oregon State 9; Stanford 10. 2B - Jones, B(10); Graham, C(11); Bowser, D(10); Crampton, A(6). 3B - Melton(4); Graham, C(1). HR - Montgomery, B(16); Huff, K(11); Bowser, D(12). HBP - Crampton, A. SH - Dukart, J. (2). SB - Melton (20). CS - Montgomery, B(2).

 ab
 r
 h
 rbi
 bb
 so
 po
 a

 5
 0
 2
 0
 0
 2
 1
 0

 3
 3
 0
 0
 2
 1
 2
 0

4 0 0 0 0 1 3 7 5 1 4 2 0 1 0 3 0 0 0 0 2 2 2 2 3 0 0 1 1 1 1 0 3 0 0 0 1 2 11 3 0 1 0 0 0 0 0 4 1 0 0 0 0 1 1

0 0 0 0 0 0 0

0 0 0 0 0 0 0 0 0

0 0

0

0 0

4 0 0 0

0 0 0 0

0 0 0 0 0 0 0 0 0 0

0 0 0 0

Oregon State	ip	h	r	er	bb	so	ab	bf	np	Stanford	ip	h	r	er	bb	so	ab	bf	np
Verburg, Mitchell	1.0	4	3	3	1	1	7	8	26	O'Rourke, Tommy	3.0	1	1	1	1	4	10	11	42
Hunter, Jaren	3.0	3	2	2	1	4	12	14	54	Dowd, Drew	2.0	4	3	3	3	3	10	13	56
Carpenter, DJ	1.0	1	0	0	2	1	4	6	28	Bruno, Ryan	2.0	1	1	0	3	5	6	10	47
Lattery, AJ	1.0	1	0	0	0	1	4	4	16	Pancer, Brandt	2.0	1	0	0	0	1	7	7	25
Sebby, Reid	1.2	3	4	3	1	3	9	10	33										
Boisvert, Braden	0.1	0	0	0	0	1	1	1	6										

Win - Bruno,R (5-1). Loss - Sebby (1-2). Save - Pancer,B (2).

WP - Verburg(1); Dowd,D(7); Bruno,R(4). HBP - by Hunter (Crampton,A). Inherited runners/scored: Dowd,D 1/1.

Pitches/strikes: Verburg 26/17; Hunter 54/35; Carpenter 28/13; Lattery 16/11; Sebby 33/24; Boisvert 6/4; O'Rourke,T 42/24; Dowd,D 56/28; Bruno,R 47/23; Pancer,B 25/17.

Umpires - HP: Joe Burleson 1B: Travis Reininger 2B: Christopher Gonzalez 3B: Steve Mattingly Start: 7:07 pm Time: 3:41 Attendance: 4024 Weather: 91, Clear, SW wind 14mph Game notes: LF Umpire - Ramon Armendariz | RF Umpire - Kelly Gonzales Stanford wins 2022 Pac-12 Baseball Tournament Championship O'Rourke,T faced 1 batter in the 4th.



2022 Stanford Baseball Binghamton at #2 Stanford Jun 03, 2022 at Stanford, Calif. (Sunken Diamond)



Binghamton 7 (22-29) Stanford 20 (42-14)

Player	ab	r	h	rbi	bb	so	ро	a	lob	Player	ab	r	h	rbi	bb	so	ро	a	lob
Cavan Tully If	5	2	2	0	0	0	1	0	2	Jones, Brock cf	5	1	0	0	1	1	3	0	1
Logan Haskell cf	4	0	2	0	0	1	2	0	2	Graham, Carter 1b	5	2	2	2	1	0	8	1	0
Nick Roselli 2b	5	2	4	1	0	0	2	5	0	Barrera, Brett 2b	5	2	3	1	0	0	2	2	3
Evin Sullivan c	5	1	3	1	0	1	4	0	0	Lomuscio, Joe ph	1	1	1	2	0	0	0	0	0
Kevin Reilly dh	4	0	0	0	1	1	0	0	2	Saum, Charlie c	0	0	0	0	0	0	1	1	0
Devan Bade 3b	3	2	1	1	0	0	1	1	4	Montgomery, Braden rf	5	2	3	2	1	1	2	0	1
Garrett Matheny ph	1	0	1	0	0	0	0	0	0	Huff, Kody c	2	3	1	0	3	1	4	0	0
Andrew Tan 1b	3	0	1	0	0	0	8	1	0	Haskins, Trevor ph/2b	1	0	0	0	0	1	0	0	0
Nick Di Vietro ph	1	0	0	0	0	1	0	0	0	Bowser, Drew 3b	5	2	2	5	0	0	3	0	2
Jake Evans ss	4	0	1	1	0	1	4	4	0	Burton, Grant ph	0	0	0	0	1	0	0	0	0
Zachary Taylor ph	1	0	0	0	0	0	0	0	0	Kretzschmar, Austin 3b	0	0	0	0	0	0	0	0	0
Colin Mason rf	3	0	0	2	0	0	1	0	0	Troy, Tommy dh	5	4	4	5	0	0	0	0	0
Eric Madenberg ph	1	0	0	0	0	1	0	0	1	Martinez, Vincent dh	0	0	0	0	1	0	0	0	0
Thomas Babalis p	0	0	0	0	0	0	0	1	0	Park, Eddie lf	5	2	3	1	1	0	2	0	2
John Lumpinski p	0	0	0	0	0	0	0	0	0	Crampton, Adam ss	5	1	2	2	0	0	1	5	0
Kyle Eskildsen p	0	0	0	0	0	0	0	0	0	Dixon, Joey p	0	0	0	0	0	0	0	0	0
Alex Henderson p	0	0	0	0	0	0	1	0	0	O'Rourke, Tommy p	0	0	0	0	0	0	1	0	0
Totals	40	7	15	6	1	6	24	12	11	Pancer, Brandt p	0	0	0	0	0	0	0	0	0
										Meier, Max p	0	0	0	0	0	0	0	0	0
										Totals	44	20	21	20	9	4	27	9	9

core by innings	1	_ 2	3	- 4	5	- 6		8	9	ĸ	н		
Binghamton	1	0	1	1	3	0	0	1	0	7	15	2	
itanford	0	10	0	0	4	1	3	2	Х	20	21	1	

E - Bade(12); Mason(1); Barrera,B(3). DP - BING 2; STAN 2. LOB - BING 11; STAN 9. 2B - Graham,C(12); Montgomery, B(16); Huff, K(20); Bowser, D(11); Troy, T(11). 3B-Crampton, A(2). HR-Roselli(7); Lomuscio, J(1); Bowser, D(13); Troy, T(24). HBP-Haskell; Bade; Tan. SF-Mason(3).

Binghamton	ip	h	r	er	bb	so	ab	bf	np	Stanford	ip	h	r	er	bb	so	ab	bf	np
Thomas Babalis	1.1	10	10	10	1	1	14	15	48	Dixon, Joey	4.0	8	4	4	1	1	18	21	75
John Lumpinski	3.2	6	5	5	2	2	17	19	64	O'Rourke, Tommy	1.0	4	2	2	0	0	7	9	29
Kyle Eskildsen	2.0	3	3	3	3	0	9	12	41	Pancer, Brandt	3.0	2	1	1	0	3	11	11	36
Alex Henderson	1.0	2	2	2	3	- 1	4	7	22	Meier Max	1.0	1	0	0	0	2	4	4	13

Win - O'Rourke,T (3-5). Loss - Babalis (4-7). Save - None.

WP - Henderson 2(5). HBP - by Dixon, J (Bade); by O'Rourke, T (Tan); by O'Rourke, T (Haskell). PB - Sullivan(5). Inherited runners/scored: O'Rourke, T 1/1; Pancer, B 2/0. Pitches/strikes: Babalis 48/27; Lumpinski 64/42; Eskildsen 41/22; Henderson 22/7; Dixon, J 75/52; O'Rourke, T 29/19; Pancer, B 36/26; Meier, M 13/11.

Umpires - HP: Adam Dowdy 1B: Joe Gravina 2B: Patrick Riley 3B: Alex Ortiz Start: 1:06 PM Time: 3:17 Attendance: 1744 Weather: 73 Degrees, Few Clouds Dixon, J faced 1 batter in the 5th. O'Rourke, T faced 2 batters in the 6th. Lumpinski faced 1 batter in the 6th.



Score by Innings

2022 Stanford Baseball #2 Stanford at #13 Texas State Jun 04, 2022 at Stanford, Calif. (Sunken Diamond)



2022 Stanford Baseball #2 Stanford at #20 UC Santa Barbara Jun 05, 2022 at Stanford, Calif. (Sunken Diamond)



Texas State 5 (47-12) Stanford 2 (42-15)

Player	ab	r	h	rbi	bb	so	ро	а	lob	Player	ab	r	h	rbi	bb	so	ро	а	lob
Jones, Brock cf	4	0	0	0	1	3	1	0	0	McClain, Ben cf	5	1	2	0	0	1	1	0	0
Graham, Carter 1b	3	0	0	0	0	1	4	0	0	Ortega-Jones, Isaiah cf	0	0	0	0	0	0	1	0	0
Haskins, Trevor 2b	2	0	1	0	0	1	0	2	0	Shuffield, Dalton ss	3	0	0	0	1	1	1	1	1
Barrera, Brett 2b/1b	5	0	1	0	0	1	3	2	1	Gonzalez, Jose If	2	2	2	2	1	0	2	0	0
Montgomery, Braden rf	4	0	1	0	1	1	2	0	2	Thompson, Justin 3b	4	1	1	1	0	2	0	3	3
Huff, Kody c	3	0	0	0	1	1	10	0	2	Faison, Wesley dh	3	1	1	2	1	0	0	0	0
Bowser, Drew 3b	4	2	1	0	0	1	0	1	0	Wuthrich, John rf	3	0	0	0	0	1	1	0	0
Troy, Tommy dh	4	0	3	1	0	0	0	0	0	Pena, Daylan 1b	4	0	0	0	0	3	8	0	3
Park, Eddie If	4	0	1	1	0	2	2	0	3	Lewis, Peyton c	4	0	0	0	0	1	11	0	0
Crampton, Adam ss	4	0	1	0	0	0	2	1	3	Gibbons, Cameron 2b	3	0	0	0	0	2	2	3	1
Williams, Alex p	0	0	0	0	0	0	0	0	0	Wells, Levi p	0	0	0	0	0	0	0	2	0
Bruno, Ryan p	0	0	0	0	0	0	0	0	0	Stivors, Tristan p	0	0	0	0	0	0	0	0	0
Meier, Max p	0	0	0	0	0	0	0	0	0	Totals	31	5	6	5	3	11	27	9	8
Fleischli, Nathan p	0	0	0	0	0	0	0	0	0										
Totals	37	2	9	2	3	11	24	6	11										

E - Thompson, J.(13). LOB - STAN 11; TXST 8. 2B - Troy, T 2(13); McClain, B.(10); Thompson, J.(12). HR -Gonzalez, J. 2(12); Faison, W.(11). HBP - Gonzalez, J.; Wuthrich, J.; Gibbons, C..

0 1 0 0 0 1 0 0 0 2 9 0 1 0 0 3 1 0 0 0 X 5 6 1

1 2 3 4 5 6

Stanford	ip	h	r	er	bb	so	ab	bf	np	Texas State	ip	h	r	er	bb	so	ab	bf	
Williams, Alex	4.2	5	5	5	2	5	19	23	116	Wells, Levi	7.0	8	2	2	1	6	29	30	
Bruno, Ryan	1.1	1	0	0	1	4	6	8	28	Stivors, Tristan	2.0	1	0	0	2	5	8	10	
Meier, Max	1.0	0	0	0	0	1	3	3	11										
Fleischli, Nathan	1.0	0	0	0	0	1	3	3	11										

Win - Wells, L. (8-2). Loss - Williams, A (8-2). Save - Stivors, T. (18). WP - Williams, A(9); Bruno, R(5). HBP - by Williams, A (Gibbons, C.); by Williams, A (Wuthrich, J.); by Bruno, R (Gonzalez, J.). PB. Huff,K(10). Inherited runners/scored: Bruno,R 2/0. Pitches/strikes: Williams,A 116/72; Bruno,R 28/18; Meier,M 11/7; Fleischli,N 11/8; Wells, L. 107/71; Stivors, T. 39/25.

Umpires - HP: Patrick Rilev 1B: Linus Baker 2B: Adam Dowdy 3B: Mike Sadowski Start: 7:06 pm Time: 3:08 Attendance: 2456



Stanford 8 (43-15) UC Santa Barbara 4 (44-14)

Player	ab	r	h	rbi	bb	so	ро	a	lob	Player	ab	r	h	rbi	bb	so	ро	a	lob
Jones, Brock cf	5	2	3	2	0	1	5	0	2	Klassen, Blake dh	4	1	1	0	1	2	0	0	0
Troy, Tommy dh	5	1	2	0	0	1	0	0	0	Newman Jr, John c	4	0	0	0	1	2	8	1	0
Barrera, Brett 1b	5	0	0	0	0	3	9	0	0	Vogt, Nick cf	5	2	2	2	0	0	1	0	2
Montgomery, Braden rf	5	1	1	0	0	1	3	0	2	Johnson, Kyle 1b	3	1	1	2	0	1	10	0	0
Huff, Kody c	5	2	4	2	0	0	8	1	0	Kirtley, Christian If	4	0	0	0	0	1	2	0	2
Bowser, Drew 3b	4	0	1	0	1	2	1	2	1	Sprinkle, Jordan ss	4	0	1	0	0	0	0	0	0
Park, Eddie If	3	1	3	0	1	0	1	0	0	Willow, Jason 2b	2	0	0	0	2	0	1	2	1
Haskins, Trevor 2b	3	1	1	1	0	1	0	2	0	Mortensen, Broc rf	2	0	0	0	1	1	4	0	0
Kretzschmar, Austin 2b	1	0	0	0	0	0	0	0	1	Willits, Bryce 3b	4	0	0	0	0	1	1	4	3
Crampton, Adam ss	2	0	0	1	0	0	0	0	3	Gallagher, Ryan p	0	0	0	0	0	0	0	0	0
Dowd, Drew p	0	0	0	0	0	0	0	0	0	Welch, Nick p	0	0	0	0	0	0	0	0	0
Mathews, Quinn p	0	0	0	0	0	0	0	0	0	Hattenbach, Hayden p	0	0	0	0	0	0	0	0	0
Totals	38	8	15	6	2	9	27	5	9	Hall, Clayton p	0	0	0	0	0	0	0	3	0
										Tetale	22	- 4	-	- 4	-		27	10	

Score by Innings 0 0 2 0 2 0 0 0 0 4 5 1 UC Santa Barbara

E - Bowser,D(13); Sprinkle, J.(14). DP - UCSB 1. LOB - STAN 9; UCSB 8. 2B - Jones,B 2(12); Troy,T(14); Klassen B.(9). 3B - Montgomery, B(2). HR - Vogt, N.(7); Johnson, K.(7). HBP - Johnson, K.; Mortensen, B. SH - Park, E(5); Crampton,A(9). SF - Haskins,T(1); Crampton,A(5). CS - Willow, J.(3).

Stanford	ip	h	r	er	bb	so	ab	bf	np	UC Santa Barbara	ip	h	r	er	bb	so	ab	bf	np
Dowd, Drew	3.0	1	2	2	2	5	10	13	51	Gallagher, Ryan	5.0	10	4	4	0	7	24	25	103
Mathews, Quinn	6.0	4	2	2	3	3	22	26	111	Welch, Nick	0.2	2	2	1	0	0	4	5	22
										Hattenbach, Hayden	0.1	1	1	1	1	0	2	3	12
										Hall Clayton	3.0	2	1	1	1	2	8	11	37

Win - Mathews,Q (9-1). Loss - Welch, N. (4-4). Save - None.

WP - Hall, C.(2). HBP - by Dowd,D (Johnson, K.); by Mathews,Q (Mortensen, B). Inherited runners/scored: Welch, N. 1/1; Hattenbach,H 1/0; Hall, C. 2/1. Pitches/strikes: Dowd,D 51/27; Mathews,Q 111/70; Gallagher, R 103/70; Welch, N. 22/14; Hattenbach,H 12/5; Hall, C. 37/22.

Umpires - HP: Alex Ortiz 1B: Adam Dowdy 2B: Mike Sadowsky 3B: Joe Gravina

Start: 1:06 PM Time: 3:30 Attendance: 1774 Weather: 73 Degrees, Overcast, Humid Gallagher, R faced 1 batter in the 6th. Hattenbach,H faced 2 batters in the 7th.



Texas State 4 (47-13)

McClain, Ben cf Ortega-Jones, Isaiah cf

Shuffield, Dalton ss

Gonzalez, Jose If Thompson, Justin 3b

Faison, Wesley dh Wuthrich, John rf Pena, Daylan 1b Lewis, Peyton c

Gibbons, Cameron 2b Robie, Tony p

Nicholas, Matthew p Smith, Austin p

Martinez, Jonathan p Wofford, Otto p

2022 Stanford Baseball #13 Texas State at #2 Stanford Jun 05, 2022 at Stanford, Calif. (Sunken Diamond)

Stanford 8 (44-15)

Player Jones, Brock cf

Graham, Carter dh

Montgomery, Braden rf Huff, Kody c

Bowser, Drew 3b Troy, Tommy 2b Kretzschmar, Austin 2b

Barrera, Brett 1b

Park, Eddie lf

Crampton, Adam ss Uber, Ty p Pancer, Brandt p

Bruno, Ryan p



h	rbi	bb	so	ро	a	lob
1	0	0	3	2	0	0
3	5	0	0	0	0	4
0	0	0	0	9	0	1
1	0	0	2	3	0	0
1	0	2	0	7	1	0
1	2	0	2	1	1	2
1	0	2	0	3	3	0
0	0	0	0	1	0	0
3	0	0	0	1	0	2

0 0 0 0 0 0 0 0 1 0 0 0 0 0 0 0 0 0

 1
 2
 3
 4
 5
 6
 7
 8
 9
 R
 H
 E

 1
 0
 1
 1
 0
 0
 0
 4
 4
 1

 2
 0
 0
 3
 0
 0
 3
 0
 X
 8
 13
 1
 Score by Innings Stanford

0 0 0 0

E - Lewis, P.(5); Troy,T(5). LOB - TXST 8; STAN 9. 2B - Thompson, J.(13); Jones,B(13). HR - Shuffield, D(13); Gonzalez, J.(13); Graham, C 2(22); Bowser, D(14). SH - Crampton, A(10). SB - Montgomery, B(6)

 ab
 r
 h
 rbi
 bb
 so
 po
 a
 lob

 3
 0
 0
 0
 1
 1
 3
 0
 0

 0
 0
 0
 1
 0
 0
 0
 0

4 2 1 1 1 1 0 1 0

4 2 1 1 1 1 0 1 3 1 1 1 2 0 0 0 3 3 0 1 1 1 0 0 3 3 1 1 0 0 1 1 0 0 4 0 0 0 0 0 2 1 0 4 0 1 1 0 0 7 0 4 0 1 1 0 0 7 7 0

4 0 0 0 0 0 1 3 3 0 0 0 0 0 0 0 0 1 0 0 0 0 0 0 0 0

0 0 0 0 0 0 0 1 0 0 0 0 0 0 0 0 0

0 0

Texas State	ip	h	r	er	bb	so	ab	bf	np	Stanford	ip	h	r	er	bb	so	ab	bf	np
Robie, Tony	4.1	8	5	5	2	4	20	23	86	Uber, Ty	5.0	3	3	3	4	2	17	21	81
Nicholas, Matthew	0.1	0	0	0	1	1	1	2	9	Pancer, Brandt	2.0	1	1	0	3	1	8	11	41
Smith, Austin	1.2	3	2	2	0	1	8	8	33	Bruno, Ryan	2.0	0	0	0	1	4	6	7	31
Martinez, Jonathan	0.2	2	1	1	1	0	4	5	17										
Wofford, Otto	1.0	0	0	0	0	1	3	3	12										

Win - Uber,T (4-1). Loss - Robie, T. (4-1). Save - None Inherited runners/scored: Nicholas. M. 1/0: Smith. A. 2/0: Bruno.R 1/0. Pitches/strikes: Robie. T. 86/53: Nicholas. M. 9/5; Smith, A. 33/19; Martinez, J. 17/8; Wofford, O. 12/8; Uber, T 81/43; Pancer, B 41/22; Bruno, R 31/21.

Umpires - HP: Linus Baker 1B: Mike Sadowski 2B: Joe Gravina 3B: Patrick Riley Start: 7:06 pm Time: 3:11 Attendance: 1615 Weather: 71 Degrees, Overcast Pancer,B faced 1 batter in the 8th.



2022 Stanford Baseball #13 Texas State at #2 Stanford Jun 06, 2022 at Stanford, Calif. (Sunken Diamond)



Texas State 3 (47-14) Stanford 4 (45-15)

Player	ab	r	h	rbi	bb	so	ро	а	lob	Player	ab	r	h	rbi	bb	so	ро	a	lob
Shuffield, Dalton ss	5	0	1	0	0	0	1	2	3	Jones, Brock cf	3	0	2	0	2	1	2	0	1
Thompson, Justin 3b	5	0	2	0	0	3	0	0	0	Graham, Carter dh	3	0	0	0	0	3	0	0	1
Gonzalez, Jose If	3	0	0	0	2	1	2	0	0	Lomuscio, Joe rf	1	0	0	0	0	0	1	0	0
Faison, Wesley dh	5	0	2	2	0	1	0	0	2	Pancer, Brandt p	0	0	0	0	0	0	0	0	0
Pena, Daylan 1b	5	0	1	0	0	3	8	0	3	Haskins, Trevor ph	1	0	1	1	0	0	0	0	0
Wuthrich, John rf	4	1	1	0	0	1	0	1	2	Barrera, Brett 1b	4	0	1	0	0	1	6	0	0
Lewis, Peyton c	3	0	0	0	1	1	11	2	0	Montgomery, Braden rf/p	4	0	1	0	0	1	1	0	1
Gibbons, Cameron 2b	3	1	2	1	1	0	2	3	0	Huff, Kody c	4	1	1	1	0	2	11	0	1
Ortega-Jones, Isaiah cf	2	1	1	0	2	1	1	0	1	Bowser, Drew 3b	4	1	1	1	0	3	0	0	1
Stivors, Tristan p	0	0	0	0	0	0	0	1	0	Troy, Tommy 2b	4	1	2	1	0	0	4	4	0
Wood, Zeke p	0	0	0	0	0	0	0	0	0	Park, Eddie lf	4	1	4	0	0	0	1	0	0
Wells, Levi p	0	0	0	0	0	0	0	1	0	Crampton, Adam ss	2	0	0	0	0	0	1	2	2
Totals	35	3	10	3	6	11	25	10	11	Dixon, Joey p	0	0	0	0	0	0	0	0	0
										Meier, Max p	0	0	0	0	0	0	0	0	0
										Dowd, Drew p	0	0	0	0	0	0	0	0	0
										Bruno, Ryan p	0	0	0	0	0	0	0	0	0
										Totals	34	4	13	4	2	11	27	6	9

Score by innings	1	2	3	- 4	5	6		8	9	к	н	_ E	
Texas State	0	1	0	0	0	0	0	0	2	3	10	0	
Stanford	0	1	0	0	0	0	0	0	3	4	13	1	

Note: 1 out. 2 runners LOB when the game ended.

E - Crampton,A(5). DP - TXST 1; STAN 2. LOB - TXST 11; STAN 9. 2B - Thompson, J.(14); Wuthrich, J.(13); Barrera,B(16); Park,E(7). HR - Huff,K(12); Bowser,D(15); Troy,T(5). SH - Crampton,A 2(12).

Texas State	ip	h	r	er	bb	so	ab	bf	np	Stanford	ip	h	r	er	bb	50	ab	bf	np
Stivors, Tristan	7.0	8	1	1	1	9	26	28	101	Dixon, Joey	1.2	3	1	1	2	1	7	9	38
Wood, Zeke	1.0	3	2	2	0	2	6	6	18	Meier, Max	2.1	4	0	0	0	0	10	10	33
Wells, Levi	0.1	2	1	1	1	0	2	4	14	Dowd, Drew	2.1	2	0	0	1	4	9	10	44
										Bruno, Ryan	0.2	0	0	0	0	2	2	2	10
										Montgomery, Braden	1.2	1	2	2	3	3	6	9	34
										Pancor Brandt	0.1	Λ	Λ	Λ	Λ	1	1	- 1	2

Win - Pancer, B (2-0). Loss - Wells, L. (8-3). Save - None.

WP - Stivors, T.(9); Wells, L.(6); Bruno,R(6). Inherited runners/scored: Meier,M 2/0; Bruno,R 1/0; Pancer,B 2/0. Pitches/strikes: Stivors, T. 101/70; Wood, Z. 18/13; Wells, L. 14/8; Dixon,J 38/21; Meier,M 33/25; Dowd,D 44/28; Bruno,R 10/7; Montgomery, B 34/19; Pancer, B 3/3.

Umpires - HP: Adam Dowdy 1B: Patrick Riley 2B: Linus Baker 3B: Alex Ortiz Start: 7:06 PM Time: 3:23 Attendance: 2647 Weather: 74 Degrees, Clear Sky Wood, Z. faced 2 batters in the 9th.



2022 Stanford Baseball Connecticut at #2 Stanford Jun 11, 2022 at Stanford, Calif. (Sunken Diamond)



Stanford 8 (46-16)

2022 Stanford Baseball #2 Stanford at Connecticut Jun 12, 2022 at Stanford, Calif. (Sunken Diamond)

Connecticut 2 (50-15)



Connecticut 13 (50-14)

Stanf	ord	12	(45-1	LE

Player	ab	r	h	rbi	bb	so	ро	а	lob	Player	ab	r	h	rbi	bb	so	ро	a	lob
Smith, David 2b	5	2	2	1	0	2	1	3	0	Jones, Brock cf	5	3	3	5	0	2	4	0	0
Stock, Erik lf	5	1	2	0	1	0	1	0	0	Graham, Carter 1b	3	1	0	0	2	1	9	1	0
Dana, Casey rf	5	2	1	3	0	0	0	0	1	Barrera, Brett 2b	5	1	2	1	0	2	1	3	0
Huber, Ben 1b	5	1	2	1	0	0	9	1	1	Montgomery, Braden rf	5	1	1	2	0	2	3	0	2
Padilla, Bryan ss	4	1	1	1	1	2	1	5	2	Huff, Kody c	3	1	1	0	1	0	6	2	0
Morton, Korey dh	4	2	2	2	0	2	0	0	0	Saum, Charlie c	0	0	0	0	0	0	1	0	0
Simmons, T.C. cf	4	2	3	2	0	1	1	1	0	Haskins, Trevor ph	1	0	0	0	0	1	0	0	0
Donlan, Matt c	5	1	2	3	0	2	13	0	2	Bowser, Drew 3b	5	2	2	3	0	2	0	1	0
Bushling, Zach 3b	5	1	2	0	0	0	1	2	2	Troy, Tommy dh	5	1	2	1	0	2	0	0	0
Gallagher, Pat p	0	0	0	0	0	0	0	0	0	Park, Eddie lf	4	1	2	0	1	0	2	0	2
Coe, Garrett p	0	0	0	0	0	0	0	0	0	Crampton, Adam ss	4	1	1	0	1	1	1	3	2
Kirby, Devin p	0	0	0	0	0	0	0	0	0	Williams, Alex p	0	0	0	0	0	0	0	0	0
Willis, Justin p	0	0	0	0	0	0	0	0	0	Meier, Max p	0	0	0	0	0	0	0	0	0
Totals	42	13	17	13	2	9	27	12	8	O'Rourke, Tommy p	0	0	0	0	0	0	0	0	0
										Fleischli, Nathan p	0	0	0	0	0	0	0	0	0
										Jensen, Cody p	0	0	0	0	0	0	0	0	0
										Totals	40	12	14	12	5	13	27	10	6

Score by Innings	1	2	3	4	- 5	- 6	7	8	9	R	н	E
Connecticut	1	8	0	2	0	0	2	0	0	13	17	0
Stanford	0	4	0	0	0	0	2	0	6	12	14	1

E - Park,E(2). DP - STAN 1. LOB - UCONN 8; STAN 6. 2B - SMITH(10); DANA(21); HUBER(19); PADILLA(14); MORTON(11); SIMMONS(18); BUSHLING(17); Park,E(8); Crampton,A(7). 3B - SIMMONS(4). HR - MORTON(6); DONLAN(12); Jones, B 3(20); Barrera, B(11); Montgomery, B(17); Bowser, D 2(17); Troy, T(6). HBP - MORTON; SIMMONS. SH - SMITH(6). SF - DANA(12). SB - MORTON(9).

Connecticut	ip	h	r	er	bb	so	ab	bf	np	Stanford	ip	h	r	er	bb	so	ab	bf	np
Gallagher, Pat	6.1	9	5	5	1	8	27	28	108	Williams, Alex	1.1	7	7	6	0	1	12	12	44
Coe, Garrett	1.2	1	2	2	2	2	6	8	45	Meier, Max	2.1	7	4	4	0	3	13	14	39
Kirby, Devin	0.0	1	2	2	1	0	1	2	7	O'Rourke, Tommy	1.1	0	0	0	2	0	4	6	24
Willis, Justin	1.0	3	3	3	1	3	6	7	27	Fleischli, Nathan	2.0	3	2	2	0	2	7	9	29
										Jensen, Cody	2.0	0	0	0	0	3	6	7	19

Win - GALLAGHER (11-3). Loss - Williams, A (8-3). Save - None.

WP - GALLAGHER(7); O'Rourke, T(6). HBP - by Fleischli, N (SIMMONS); by Jensen, C (MORTON). Inherited runners/scored: KIRBY 1/1; WILLIS 1/1; Meier, M 1/1; O'Rourke, T 1/0; Fleischli, N 1/0. Pitches/strikes: GALLAGHER 108/67; COE 45/25; KIRBY 7/2; WILLIS 27/16; Williams, A 44/28; Meier, M 39/28; O'Rourke, T 24/13; Fleischli, N 29/18; Jensen, C 19/14.

Start: 7:36 PM Time: 3:31 Attendance: 2673 Weather: 83 Degrees, Clear Sky O'Rourke,T faced 1 batter in the 6th. COE faced 1 batter in the 9th. KIRBY faced 2 batters in the 9th.



Player	ab	r	h	rbi	bb	so	ро	а	lob	Player	ab	r	h	rbi	bb	so	ро	а	lob
Jones, Brock cf	3	0	1	1	1	2	1	0	0	Smith, David 2b	4	0	1	1	1	3	2	3	
Graham, Carter 1b	4	2	1	1	1	1	6	0	3	Stock, Erik If	5	1	1	0	0	1	2	0	3
Barrera, Brett 2b	5	2	2	0	0	0	0	1	0	Dana, Casey rf	3	0	0	0	1	1	3	0	1
Kretzschmar, Austin 2b	0	0	0	0	0	0	0	0	0	Huber, Ben 1b	4	0	1	1	0	1	7	1	0
Montgomery, Braden rf	4	1	1	3	0	1	3	0	2	Padilla, Bryan ss	3	0	0	0	1	2	1	2	0
Huff, Kody c	5	0	1	2	0	1	13	0	0	Morton, Korey dh	4	0	1	0	0	2	0	0	3
Bowser, Drew 3b	4	1	2	1	1	1	1	2	0	Simmons, T.C. cf	1	1	0	0	3	0	5	0	(
Troy, Tommy dh	5	0	2	0	0	0	0	0	2	Donlan, Matt c	4	0	0	0	0	3	6	0	2
Park, Eddie If	4	1	1	0	1	0	2	0	2	Bushling, Zach 3b	3	0	0	0	1	0	0	3	(
Crampton, Adam ss	3	1	2	0	1	0	1	1	0	Peterson, Austin p	0	0	0	0	0	0	0	0	0
Uber, Ty p	0	0	0	0	0	0	0	0	0	Chudoba, Cole p	0	0	0	0	0	0	0	1	(
Pancer, Brandt p	0	0	0	0	0	0	0	0	0	O'Donnell, Brendan p	0	0	0	0	0	0	0	0	(
Bruno, Ryan p	0	0	0	0	0	0	0	0	0	Sullivan, Jack p	0	0	0	0	0	0	1	0	(
Mathews, Quinn p	0	0	0	0	0	0	0	0	0	Quinn, Braden p	0	0	0	0	0	0	0	0	(
Totals	37	8	13	8	5	6	27	4	9	Totals	31	2	4	2	7	13	27	10	ç

Score by Innings 2 6 0 0 0 0 0 0 0 8 **13 0** 1 1 0 0 0 0 0 0 0 **2 4 2**

E - SIMMONS(3); DONLAN(2). DP - UCONN 2. LOB - STAN 9; UCONN 9. 2B - Barrera, B(17); SMITH(11); STOCK(24). HR -Montgomery,B(18); Bowser,D(18). HBP - Montgomery,B. SF - Jones,B(3). SB - Crampton,A(10); BUSHLING(9).

Stanford	ip	h	r	er	bb	so	ab	bf	np	Connecticut	ip	h	r	er	bb	so	ab	bf	np
Uber, Ty	0.2	2	1	1	1	2	4	5	22	Peterson, Austin	1.1	7	7	7	2	2	10	13	66
Pancer, Brandt	3.1	1	1	1	2	3	11	13	47	Chudoba, Cole	5.2	5	1	1	2	1	20	23	77
Bruno, Ryan	2.0	1	0	0	1	4	7	8	31	O'Donnell, Brendan	0.0	0	0	0	1	0	0	1	4
Mathews, Quinn	3.0	0	0	0	3	4	9	12	45	Sullivan, Jack	1.2	1	0	0	0	3	6	6	22
										Quinn, Braden	0.1	0	0	0	0	0	1	1	5

Win - Pancer, B (3-0). Loss - PETERSON (11-3). Save - Mathews, Q (8).

WP - Uber,T(B). HBP - by CHUDOBA (Montgomery,B). Inherited runners/scored: Pancer,B 2/0; Bruno,R 1/0; O'DONNELL 1/0; SULLIVAN 2/0; QUINN 1/0. Pitches/strikes: Uber,T 22/10; Pancer,B 47/26; Bruno,R 31/17; Mathews,Q 45/26; PETERSON 66/39; CHUDOBA 77/48; O'DONNELL 4/0; SULLIVAN 22/16; QUINN 5/2.

Umpires - HP: Casey Moser 1B: Jeff Macias 2B: Dave Condon 3B: Michael Banks Start: 4:06 pm Time: 3:20 Attendance: 2756

Weather: 74 Cloudy

Game notes: UCONN Peterson ejected T2, 1 out, 7-1 Stanford

Pancer,B faced 1 batter in the 5th.

CHUDOBA faced 1 batter in the 8th.
O'DONNELL faced 1 batter in the 8th.



2022 Stanford Baseball Connecticut at #2 Stanford Jun 13, 2022 at Stanford, Calif. (Sunken Diamond)



2022 Stanford Baseball #23 Arkansas vs #2 Stanford



Connecticut 5 (50-16)

Stanford 10 (47-16)

Player	ab	r	h	rbi	bb	so	ро	a	lob	Player	ab	r	h	rbi	bb	so	ро	a	lob
Smith, David 2b	5	1	2	0	0	1	1	3	0	Jones, Brock cf	5	1	1	0	0	3	2	0	1
Stock, Erik If	5	1	2	0	0	3	1	0	0	Graham, Carter 1b	4	1	1	0	1	0	5	0	0
Dana, Casey rf	4	1	0	0	0	1	4	0	3	Barrera, Brett 2b	4	1	2	1	0	0	3	2	2
Huber, Ben 1b	2	0	1	3	2	1	5	0	0	Kretzschmar, Austin 2b	0	0	0	0	0	0	0	0	0
Padilla, Bryan ss	5	0	1	0	0	1	2	3	0	Montgomery, Braden rf	1	2	0	1	2	1	2	0	0
Morton, Korey dh	4	1	2	0	1	1	0	0	0	Huff, Kody c	4	1	3	5	1	1	9	0	1
Simmons, T.C. cf	4	0	1	1	1	0	2	0	1	Bowser, Drew 3b	4	0	0	0	1	1	1	1	3
Donlan, Matt c	4	0	0	0	1	0	8	1	5	Troy, Tommy dh	5	2	4	1	0	0	0	0	0
Bushling, Zach 3b	4	1	2	1	0	0	1	0	3	Park, Eddie lf	5	1	2	0	0	1	4	0	0
Cooke, Ian p	0	0	0	0	0	0	0	0	0	Crampton, Adam ss	4	1	2	2	1	1	1	3	4
Coe, Garrett p	0	0	0	0	0	0	0	0	0	Dixon, Joey p	0	0	0	0	0	0	0	0	0
Stefanoni, Enzo p	0	0	0	0	0	0	0	0	0	Dowd, Drew p	0	0	0	0	0	0	0	0	0
Sullivan, Jack p	0	0	0	0	0	0	0	0	0	Bruno, Ryan p	0	0	0	0	0	0	0	0	0
Quinn, Braden p	0	0	0	0	0	0	0	0	0	Mathews, Quinn p	0	0	0	0	0	0	0	0	0
Kirby, Devin p	0	0	0	0	0	0	0	0	0	Totals	36	10	15	10	6	8	27	6	11
Afthim, Brady p	0	0	0	0	0	0	0	0	0										
Totals	37	5	11	5	5	8	24	7	12										

Score by innings	1	2	3	- 4	- 5	6	- /	8	9	ĸ	н	E
Connecticut	3	0	0	0	0	1	0	0	1	5	11	3
Stanford	2	0	0	6	1	0	1	0	Х	10	15	0

E - DANA(5): PADILLA(18): BUSHLING(10), DP - UCONN 1: STAN 1, LOB - UCONN 12: STAN 11, 2B - STOCK(25): HUBER(20); PADILLA(15); SIMMONS(19); Barrera,B(18); Huff,K(21); Park,E(9). HR - BUSHLING(7); Huff,K(12); Troy,T(7). HBP - DANA; HUBER; Montgomery,B. SF - Barrera,B(4); Montgomery,B(2). SB - Crampton,A(11).

Connecticut	ip	h	r	er	bb	so	ab	bf	np	Stanford	ip	h	r	er	bb	so	ab	bf	np
Cooke, Ian	1.0	2	2	2	1	0	4	6	31	Dixon, Joey	0.0	3	3	3	0	0	3	4	14
Coe, Garrett	2.1	5	3	3	2	3	11	13	55	Dowd, Drew	3.0	3	0	0	3	1	11	14	61
Stefanoni, Enzo	0.1	2	3	3	1	0	3	4	11	Bruno, Ryan	3.0	1	1	1	1	3	10	12	43
Sullivan, Jack	0.1	1	1	1	0	0	2	2	5	Mathews, Quinn	3.0	4	1	1	1	4	13	14	65
Quinn, Braden	0.2	1	0	0	0	1	3	3	11										
Kirby, Devin	2.0	3	1	0	2	1	8	12	43										
Afthim, Brady	1.1	1	0	0	0	3	5	5	14										

Win - Bruno,R (6-1). Loss - COE (2-2). Save - Mathews,Q (9).

HBP - by Dixon, J (DANA); by Pruno,R (HUBER); by KIRBY (Montgomery,B). Inherited runners/scored: STEFANONI 1/1; KIRBY 1/0; AFTHIM 1/0; Dowd,D 1/0. Pitches/strikes: COOKE 31/17; COE 55/32; STEFANONI 11/4; SULLIVAN 5/3; QUINN 11/6; KIRBY 43/25; AFTHIM 14/11; Dixon, J 14/9; Dowd, D 61/35; Bruno, R 43/24; Mathews, Q 65/45.

Umpires - HP: Jeff Macias 1B: Dave Condon 2B: Michael Banks 3B: Casey Moser Start: 1:06 PM Time: 3:46 Attendance: 2689 Weather: 73 Degrees, Clear Sky Dixon,J faced 4 batters in the 1st. SULLIVAN faced 1 batter in the 5th.



Arkansas 17 (44-19)

Jun 18, 2022 at Omaha, Neb. (Charles Schwab Field)



Player	ab	r	h	rbi	bb	so	ро	a	lob	Player	ab	r	h	rbi	bb	so	ро	a	lob
Braydon Webb cf	6	2	2	2	1	1	3	0	2	Jones, Brock cf	4	1	1	1	0	1	3	0	0
Brady Slavens dh	4	1	2	2	0	2	0	0	1	Graham, Carter 1b	4	0	1	1	0	0	4	0	0
Kendall Digs ph/dh	1	1	0	0	1	1	0	0	1	Barrera, Brett 2b	4	0	1	0	0	0	0	3	2
Cayden Wallace 3b	6	2	3	3	0	2	1	1	0	Montgomery, Braden rf	3	0	1	0	0	0	1	0	0
Michael Turner c	6	0	4	0	0	1	1	0	2	Lomuscio, Joe ph	1	0	0	0	0	0	0	0	0
Dylan Leach pr/c	0	1	0	0	0	0	1	0	0	Huff, Kody c	3	0	0	0	0	0	10	0	1
Chris Lanzilli rf	5	2	2	3	0	0	4	0	1	Saum, Charlie c	1	0	0	0	0	0	1	0	0
Robert Moore 2b	3	3	2	0	3	0	2	6	0	Bowser, Drew 3b	3	0	1	0	0	0	0	0	0
Jalen Battles ss	5	2	2	1	1	1	0	7	5	Martinez, Vincent ph	1	0	0	0	0	1	0	0	0
Peyton Stovall 1b	6	2	2	4	0	1	13	0	0	Troy, Tommy dh	3	0	0	0	0	0	0	0	0
Zack Gregory If	5	0	2	1	0	2	2	0	0	Park, Eddie lf	2	1	1	0	1	0	4	0	0
Jace Bohrofen ph/lf	0	1	0	0	1	0	0	0	0	Crampton, Adam ss	3	0	1	0	0	0	3	1	1
Connor Noland p	0	0	0	0	0	0	0	1	0	Williams, Alex p	0	0	0	0	0	0	1	0	0
Kole Ramage p	0	0	0	0	0	0	0	0	0	Bruno, Ryan p	0	0	0	0	0	0	0	0	0
Zebulon Vermillion p	0	0	0	0	0	0	0	0	0	Meier, Max p	0	0	0	0	0	0	0	0	0
Totals	47	17	21	16	7	11	27	15	12	O'Rourke, Tommy p	0	0	0	0	0	0	0	0	0
										Fleischli, Nathan p	0	0	0	0	0	0	0	0	0
										Jensen, Cody p	0	0	0	0	0	0	0	0	0
										Totals	32	2	7	2	1	2	27	4	4

core by minings	1	4	3	- 4	-		- 1	8	9	PC.	п		
rkansas	1	0	0	0	5	0	3	2	6	17	21	0	
tanford	1	0	0	0	0	0	0	1	0	2	7	0	

DP - Arkansas 2. LOB - Arkansas 12; Stanford 4. 2B - Webb(6); Wallace(18); Moore(17); Battles(14); Graham,C(13). 3B - Webb(1). HR - Wallace(16); Lanzilli(9); Jones,B(21). HBP - Lanzilli. SF - Slavens(7). SB -

Arkansas	ip	h	r	er	bb	so	ab	bf	np	Stanford	ip	h	r	er	bb	so	ab	bf	np
Connor Noland	7.2	6	2	2	1	1	27	28	79	Williams, Alex	4.1	8	5	5	2	6	20	24	85
Kole Ramage	0.1	1	0	0	0	0	2	2	7	Bruno, Ryan	0.2	1	1	1	1	1	3	4	30
Zebulon Vermillion	1.0	0	0	0	0	1	3	3	11	Meier, Max	1.2	3	3	3	1	2	8	9	35
										O'Rourke, Tommy	0.1	2	0	0	0	0	3	3	10
										Fleischli, Nathan	1.0	2	2	2	1	1	5	6	19
										Jensen, Cody	1.0	5	6	6	2	1	8	10	33

Win - Noland (8-5), Loss - Williams A (8-4), Save - None,

WP - Bruno,R(7); O'Rourke,T(7). HBP - by Williams,A (Lanzilli). Inherited runners/scored: Ramage 2/1; Bruno,R 1/1; O'Rourke,T 2/2. Pitches/strikes: Noland 79/55; Ramage 7/4; Vermillion 11/6; Williams,A 85/52; Bruno,R 30/18;

Meier,M 35/24; O'Rourke,T 10/6; Fleischli,N 19/11; Jensen,C 33/19.

Umpires - HP: Chris Coskey 1B: Jake Uhlenhopp 2B: Mark Wagers 3B: Adam Dowdy Start: 1:09 pm Time: 3:30 Attendance: 24337 Weather: 91, sunny, wind SSE 13



2022 Stanford Baseball #25 Auburn vs #2 Stanford Jun 20, 2022 at Omaha, Neb. (Charles Schwab Field)



Auburn 6 (43-21)

Stanford 2 (47-18)

Player	ab	r	h	rbi	bb	so	ро	а	lob	Player	ab	r	h	rbi	bb	so	ро	а	lob
Blake Rambusch 3b	5	2	2	0	0	2	2	0	2	Jones, Brock cf	4	1	1	0	0	2	5	0	2
Brody Moore ss	3	0	1	1	1	0	0	1	0	Graham, Carter 1b	4	0	1	0	0	2	3	0	1
Sonny DiChiara 1b	4	1	0	0	0	3	4	0	0	Barrera, Brett 2b	4	0	1	1	0	3	1	1	3
Bobby Peirce rf	4	1	1	2	1	2	3	0	0	Montgomery, Braden rf	3	0	0	0	1	2	3	0	0
Brooks Carlson dh	5	0	1	0	0	2	0	0	2	Huff, Kody c	4	0	0	0	0	1	9	3	1
Cole Foster 2b	3	0	2	3	1	1	0	2	0	Bowser, Drew 3b	4	0	0	0	0	3	2	0	1
Kason Howell cf	4	0	2	0	0	0	0	0	1	Troy, Tommy dh	4	1	1	0	0	2	0	0	0
Nate LaRue c	4	0	0	0	0	0	16	0	2	Park, Eddie lf	4	0	1	0	0	1	2	0	0
Mike Bello If	2	1	1	0	1	0	1	0	0	Crampton, Adam ss	3	0	3	1	0	0	1	1	0
Bryson Ware pr/lf	1	1	1	0	0	0	1	0	0	Dowd, Drew p	0	0	0	0	0	0	1	0	0
Trace Bright p	0	0	0	0	0	0	0	0	0	Mathews, Quinn p	0	0	0	0	0	0	0	1	0
Tommy Sheehan p	0	0	0	0	0	0	0	0	0	Pancer, Brandt p	0	0	0	0	0	0	0	0	0
Blake Burkhalter p	0	0	0	0	0	0	0	0	0	Bruno, Ryan p	0	0	0	0	0	0	0	0	0
Totals	35	6	11	6	4	10	27	3	8	Totals	34	2	8	2	1	16	27	6	- 8

Score by Innings
Auburn
Stanford

DP - Stanford 1. LOB - Auburn 8; Stanford 8. 2B - Rambusch(13); Peirce(7); B. Carlson(11); Foster 2(11);
Barrera,B(19); Troy,T(15); Crampton,A 2(9). HBP - DiChiara; Jones,B. SH - Crampton,A(13). SF - Moore(5). SB - Moore(6); Jones,B(16); Park,E(8). CS - Foster(2).

Auburn	ip	h	r	er	bb	so	ab	bf	np	Stanford	ip	h	r	er	bb	so	ab	bf	np
Trace Bright	5.0	5	2	2	0	8	19	20	77	Dowd, Drew	4.0	3	0	0	1	6	14	15	64
Tommy Sheehan	1.2	2	0	0	1	3	7	9	33	Mathews, Quinn	3.0	6	6	6	2	1	13	17	65
Blake Burkhalter	2.1	1	0	0	0	5	8	8	39	Pancer, Brandt	1.0	2	0	0	0	1	5	5	11
										Bruno Ryan	1.0	0	0	0	1	2	3	4	24

Win - Bright (5-4), Loss - Mathews, Q (9-2), Save - Burkhalter (16),
HBP - by Mathews, Q (DiChiara); by Shehan (Jones, B). Inherited runners/scored: Burkhalter 3/0; Mathews, Q 2/0.
Pitches/strikes: Bright 77/54; Sheehan 33/19; Burkhalter 39/25; Dowd, D 64/40; Mathews, Q 65/38; Pancer, B 11/9;
Bruno, R 24/13.

Umpires - HP: Kevin Sweeney 1B: Scott Cline 2B: Grady Smith 3B: Darren Hyman Start: 108 pm Time: 3:26 Attendance: 23594 Weather: 91 - Sunny - W: 17 MPH S Dowd, D faced 2 batters in the 5th.



#1 OWEN COBB

INF | 6-2 | 193 | R/R | JR | SEATTLE, WASH. / SEATTLE ACADEMY

Year	avg	gp-gs	ab	r	h	2b	3b	hr	rbi	bb	80	sb-att
2020	.250	8-4	12	3	3	2	0	0	1	1	2	0-0
2021	.100	15-5	20	4	2	0	0	0	0	0	6	0-0
2022	.190	14-4	21	5	4	1	0	0	3	1	3	0-0
TOTAL	.170	37-13	53	12	9	3	0	0	4	2	11	0-0

SINGLE-GAME HIGHS [all-time ranking]:

Doubles: 1, vs Indiana, Feb 27, 2022; GCU, Feb 28, 2020; GCU, Feb 29, 2020

Total bases: 2, vs Indiana, Feb 27, 2022; GCU, Feb 28, 2020; GCU, Feb 29, 2020

RBI: 2, vs Indiana, Feb 27, 2022

Runs scored: 2, vs Indiana, Feb 27, 2022

Walks: 1, vs Tennessee, Feb 23, 2020; USC, May 20, 2022

Hit by pitch: 1, 4 times

Struck out: 3, at Santa Clara, Feb 26, 2021

At bats: 5, Oregon, Mar 13, 2022

#2 DREW BOWSER

INF | 6-4 | 220 | R/R | SO | LOS ANGELES, CALIF. / HARVARD-WESTLAKE

Year a	vg g	ıp-gs ab	г	h	2b	3b	hr	rbi	bb	80	sb-att
2021 .3	02 5	2-50 199	30	60	16	0	7	41	18	38	1-3
2022 .29	93 6	2-62 239	50	70	11	1	18	50	20	77	0-0
TOTAL .29	97 11	4-112 438	80	130	27	1	25	91	38	115	1-3

SINGLE-GAME HIGHS [all-time ranking]:

Hits: 3, 14 times

Doubles: 1, 27 times

Triples: 1 [t-6th], at Utah, May 14, 2022

Home runs: 2 [t-4th], Connecticut, Jun 11, 2022; vs Arizona, May 26, 2022

Total bases: 9, vs Arizona, May 26, 2022

Runs scored: 4 [t-7th], Oregon, Mar 12, 2022

Hit by pitch: 1, Saint Mary's, Apr 05, 2022; at Pacific, Apr 28, 2021; vs Arkansas, Feb 27, 2022

Struck out: 3, 7 times

Sac flies: 1, California, May 08, 2022; at Santa Clara, May 17, 2022; at Oregon, May 23, 2021

At bats: 6, 4 times

Stolen bases: 1, at Pacific, Apr 28, 2021

#4 SABORN CAMPBELL

OF | 5-11 | 185 | R/R | FR | BLOOMFIELD HILLS, MICH. / DETROIT COUNTRY DAY

#5 AUSTIN KRETZSCHMAR

INF | 5-11 | 197 | R/R | SR | LA MESA, CALIF. / HELIX CHARTER

Year	avg	gp-gs	ab	г	h	2b	3b	hr	rbi	bb	80	sb-att
2019	.500	14-0	12	3	6	0	1	0	1	1	2	0-0
2020	.295	13-10	44	1	13	4	0	0	2	0	7	0-1
2021	.320	17-6	25	2	8	0	0	0	4	3	1	0-0
2022	.167	38-5	30	3	5	2	0	0	1	8	8	0-0
TOTAL	.288	82-21	111	9	32	6	1	0	8	12	18	0-1

SINGLE-GAME HIGHS [all-time ranking]:

Hits: 3, vs Tennessee, Feb 23, 2020; at California, Feb 25, 2020; California, May 17, 2021

Doubles: 2, Kansas State, Mar 08, 2020 Triples: 1 [t-6th], at California, May 11, 2019

Total bases: 4 4 times

RBI: 2, at Arizona State, Apr 17, 2021

Runs scored: 1, 9 times

Hit by pitch: 1, GCU, Feb 28, 2020; at UTSA, Feb 28, 2022; Fresno State, Mar 27, 2021

Struck out: 2, at Oregon State, Apr 01, 2022; Kansas State, Mar 06, 2020; Kansas State, Mar 08, 2020 Sac bunts: 1, 5 times

At bats: 7 [t-9th], GCU, Feb 28, 2020

#6 BRADEN MONTGOMERY

OF/RHP | 6-1 | 207 | S/R | FR | MADISON, MISS. / MADISON CENTRAL DAY

Year	avg	gp-gs		ab	r	h	2b	3b	hr	rbi	bb	80	sb-a	tt
2022	.294	61-61	2	45	50	72	16	2	18	57	18	73	6-8	
TOTAL	.294	61-61	2	45	50	72	16	2	18	57	18	73	6-8	
Year	era	w-l	арр	gs	cg	sho	sv		ip	h	r	er	bb	so
2022	5.79	0-2	15	3	0	0/4	2		18.2	12	12	12	21	28

SINGLE-GAME HIGHS [all-time ranking]:

Triples: 1 [t-6th], at UC Santa Barbara, Jun 05, 2022; USC, May 20, 2022

Home runs: 2 (t-4th), vs Grand Canyon, Apr 22, 2022; Cal State Fullerton, Feb 20, 2022 Total bases: 9, Cal State Fullerton, Feb 20, 2022; USC, May 20, 2022

RBI: 6. Cal State Fullerton, Feb 20, 2022

Runs scored: 3, at San Diego State, Apr 23, 2022; Cal State Fullerton, Feb 20, 2022 Walks: 2, at San Diego State, Apr 23, 2022; Connecticut, Jun 13, 2022; CSUN, Mar 05, 2022

Hit by pitch: 2 [t-4th], at Ulah, May 15, 2022 Struck out: 4 [t-2nd], at Santa Clara, May 17, 2022 Sac flies: 1, Connecticut, Jun 13, 2022; vs Arizona, May 28, 2022

At bats: 6, at Santa Clara, May 17, 2022; vs Arizona, May 26, 2022 Stolen bases: 1, 6 times Caught stealing: 1 [t-9th], at Utah, May 14, 2022; vs Oregon State, May 29, 2022

Innings pitched: 3.0. San Francisco, Apr 12, 2022

Walks allowed: 4, at Arizona, Mar 21, 2022 Strikeouts: 5, San Francisco, Apr 12, 2022

Batters faced: 13, San Francisco, Apr 12, 2022

#7 BROCK JONES

OF | 6-0 | 197 | L/L | JR | FRESNO, CALIF. / BUCHANAN

Year	avg	gp-gs	ab	r	h	2b	3b	hr	rbi	bb	80	sb-att
2020	.228	16-16	57	5	13	2	0	1	4	6	21	3-5
2021	.311	56-56	206	56	64	13	1	18	62	49	59	14-19
2022	.324	65-65	253	78	82	13	5	21	57	55	78	16-21
TOTAL	.308	137-137	516	139	159	28	6	40	123	110	158	33-45

SINGLE-GAME HIGHS [all-time ranking]: Hits: 4, at Washington State, Apr 01, 2021; at California, May 16, 2021

Doubles: 2, Arizona State, Apr 10, 2022; at UC Santa Barbara, Jun 05, 2022

Triples: 1 [t-6th], 6 times
Home runs: 3 [t-2nd], Connecticut, Jun 11, 2022; Texas Tech, Jun 12, 2021

Total bases: 12 [t-4th], Connecticut, Jun 11, 2022; Texas Tech, Jun 12, 2021 RBI: 7 [t-2nd], UC Davis, May 03, 2022

Runs scored: 4 [t-7th], Texas Tech, Jun 12, 2021; UC Davis, May 03, 2022; USC, May 20, 2022

Walks: 4 [t-3rd], at Washington State, Apr 03, 2021; Washington State, Mar 25, 2022; San Jose State, May 11, 2021 Hit by pitch: 1, 16 times

Struck out: 5 [1st], at Oregon State, Apr 01, 2022

Sac bunts: 1, at Pacific, Apr 28, 2021; GCU, Feb 28, 2020 At bats: 7 [t-9th], GCU, Feb 28, 2020; Arizona, May 07, 2021

Stolen bases: 2 [t-4th], at Santa Clara, Feb 26, 2021; vs Arkansas, Feb 27, 2022; at Utah, May 14, 2022

#10 ADAM CRAMPTON

INF | 6-1 | 183 | R/R | JR | OAKLAND, CALIF. / OAKLAND TECH

Year	avg	gp-gs	ab	r	h	2b	3b	hr	rbi	bb	80	sb-att
2020	.200	11-9	25	3	5	0	0	0	1	1	4	0-0
2021	.287	54-52	188	26	54	8	0	2	18	17	39	4-7
2022	.316	65-65	212	34	67	9	2	1	40	23	31	11-11
TOTAL	.296	130-126	425	63	126	17	2	3	59	41	74	15-18

SINGLE-GAME HIGHS [all-time ranking]

Doubles: 2, vs Indiana, Feb 27, 2022; vs Auburn, Jun 20, 2022

Triples: 1 [t-6th], at San Diego State, Apr 24, 2022; Binghamton, Jun 03, 2022

Home runs: 1, at Washington State, Apr 01, 2021; UCLA, Apr 09, 2021; at San Francisco, May 10, 2022 Total bases: 7, at Washington State, Apr 01, 2021

RBI: 4, at Washington State, Apr 01, 2021

Runs scored: 3, USC, May 20, 2022 Walks: 4 [t-3rd], California, May 07, 2022

Hit by pitch: 2 [t-4th], Oregon, Mar 13, 2022; at Utah, May 15, 2022 Struck out: 2, 15 times

Sac flies: 2 [t-2nd], at San Francisco, Mar 07, 2021

Sac bunts: 2 [t-1st], at Oregon State, Apr 02, 2022; vs Tennessee, Feb 23, 2020; Texas State, Jun 06, 2022

At bats: 6, at Washington State, Apr 01, 2021

Stolen bases: 2 [t-4th], San Francisco, Apr 12, 2022

#11 ALBERTO RIOS

C | 6-0 | 197 | R/R | SO | BELLFLOWER, CALIF. / ST. JOHN BOSCO

Year	avg	gp-gs	ab	г	h	2b	3b	hr	rbi	bb	80	sb-att
2021	.000	1-0	1	0	0	0	0	0	0	0	0	0-0
2022	.000	7-0	6	0	0	0	0	0	0	1	2	0-0
TOTAL	.000	8-0	7	0	0	0	0	0	0	1	2	0-0

SINGLE-GAME HIGHS [all-time ranking]:

Walks: 1, California, May 07, 2022

Struck out: 1, Oregon, Mar 11, 2022; vs Oregon State, May 29, 2022

At bats: 1, 7 times

#12 TOMMY TROY

INF/OF | 5-10 | 195 | R/R | SO | LOS GATOS, CALIF. / LOS GATOS

Year	avg	gp-gs	ab	r	h	2b	3b	hr	rbi	bb	80	sb-att
2021	.247	49-39	150	29	37	6	0	10	28	17	46	4-5
2022	.339	55-46	183	34	62	15	3	7	23	9	38	5-13
TOTAL	.297	104-85	333	63	99	21	3	17	51	26	84	9-18

SINGLE-GAME HIGHS [all-time ranking]

Hits: 4, Binghamton, Jun 03, 2022; Connecticut, Jun 13, 2022 Doubles: 3 [t-1st], at Santa Clara, May 17, 2022

Triples: 1 (I-6th], CSUN, Mar 04, 2022; at Arizona, Mar 19, 2022; vs Arizona State, May 25, 2022 Home runs: 2 (I-4th), Binghamton, Jun 03, 2022

Total bases: 11 [t-8th], Binghamton, Jun 03, 2022

RBI: 5, Binghamton, Jun 03, 2022 Runs scored: 4 [t-7th], Binghamton, Jun 03, 2022

Walks: 3, at Arizona State, Apr 18, 2021

Struck out: 3, Santa Clara, Feb 22, 2022; at California, May 14, 2021; California, May 17, 2021

Sac flies: 1, 4 times

At bats: 5, 16 times

Stolen bases: 2 [t-4th], Santa Clara, Feb 22, 2022

#13 JUSTIN MOORE

$RHP\,|\,6\text{-}5\,|\,235\,|\,R/R\,|\,RS\,JR\,|\,AUSTIN,\,TEXAS\,/\,VANDEGRIFT$

Year	era	w-l	арр	gs	cg	sho	sv	ip	h	r	er	bb	so
2020	9.00	0-0	2	0	0	0/0	0	1.0	3	1	1	0	0
2021	8.31	0-0	4	0	0	0/0	0	4.1	4	4	4	4	3
2022	7.84	0-0	8	0	0	0/1	0	10.1	16	9	9	1	10
TOTAL	8.04	0-0	1/	n	n	0/1	n	15.2	23	1/	1/	5	13

SINGLE-GAME HIGHS [all-time ranking]: Innings pitched: 3.0, Cal State Fullerton, Feb 19, 2022 Walks allowed: 3, at San Francisco, Mar 06, 2021

Strikeouts: 3, Saint Mary's, Apr 05, 2022 Batters faced: 12, Cal State Fullerton, Feb 19, 2022

#15 GRANT BURTON

OF | 6-2 | 215 | R/L | SR | DANA POINT, CALIF. / MATER DEI

Year	avg	gp-gs	ab	Г	h	2b	3b	hr	rbi	bb	80	sb-att
2019	.000	5-0	2	1	0	0	0	0	1	1	2	0-1
2020	.143	10-2	7	0	1	0	0	0	0	2	6	0-1
2021	.286	22-0	7	4	2	0	1	0	1	3	3	0-0
2022	.286	9-0	7	1	2	1	0	0	1	1	2	0-0
TOTAL	.217	46-2	23	6	5	1	1	0	3	7	13	0-2

SINGLE-GAME HIGHS [all-time ranking]: Hits: 2, California, May 17, 2021 Doubles: 1, UC Davis, May 03, 2022 Triples: 1 [t-6th], California, May 17, 2021 Total bases: 4. California, May 17, 2021

RBI: 1, at Washington State, Mar 31, 2019; UC Davis, May 03, 2022; California, May 17, 2021

Runs scored: 2, at San Francisco, Mar 06, 2021

Walks: 1, 7 times

Struck out: 3, Cal State Fullerton, Feb 16, 2020

Sac flies: 1, at Washington State, Mar 31, 2019 At bats: 3, Cal State Fullerton, Feb 16, 2020; vs Houston, Feb 21, 2020

#16 VINCENT MARTINEZ

C | 6-2 | 239 | R/R | SR | SAN MARCOS, CALIF. / SAN MARCOS

Year	avg	gp-gs	ab	г	h	2b	3b	hr	rbi	bb	80	sb-att
2019	.250	7-1	8	0	2	0	0	0	0	0	2	0-0
2020	.333	6-1	9	0	3	0	0	0	1	0	2	0-0
2021	.312	41-38	154	36	48	8	0	7	22	15	53	0-0
2022	.203	26-19	69	11	14	3	0	5	11	8	24	0-0
TOTAL	.279	80-59	240	47	67	11	0	12	34	23	81	0-0

SINGLE-GAME HIGHS [all-time ranking]: Hits: 4, at San Francisco, Mar 07, 2021

Doubles: 3 [t-1st], at Washington State, Apr 01, 2021

Home runs: 2 [t-4th], Arizona State, Apr 10, 2022 Total bases: 8, Arizona State, Apr 10, 2022

RBI: 6, Arizona State, Apr 10, 2022

Runs scored: 3, at Washington State, Apr 01, 2021; at San Francisco, Mar 07, 2021; Fresno State, Mar 27, 2021 Walks: 2, UCLA, Apr 10, 2021; UC Irvine, Mar 14, 2021

Hit by pitch: 2 [t-4th], vs Grand Canyon, Apr 22, 2022 Struck out: 4 [t-2nd], Arizona, May 07, 2021 Sac flies: 1. Arizona State. Apr 09, 2022 At bats: 7 [t-9th], at San Francisco, Mar 07, 2021

#18 CODY JENSEN

RHP | 6-2 | 191 | R/R | RS JR | ROSEVILLE, CALIF. / JESUIT

Year	era	w-l	арр	gs	cg	sho	SV	ip	h	г	er	bb	80
2019	3.55	1-0	20	2	0	0/2	1	33.0	28	14	13	11	32
2020	12.60	0-1	7	0	0	0/0	1	5.0	6	14	7	9	4
2022	7.77	1-0	21	1	0	0/2	0	22.0	26	19	19	9	15
TOTAL	5.85	2-1	48	3	0	0/4	2	60.0	60	47	39	29	51

SINGLE-GAME HIGHS [all-time ranking]

Innings pitched: 3.1, Texas, Mar 09, 2019
Walks allowed: 3, at GCU, Feb 18, 2019; at California, Feb 25, 2020

Strikeouts: 5. at Mississippi State, Jun 08, 2019; Texas, Mar 09, 2019

Batters faced: 13, at California, May 11, 2019

#19 HENRY GARGUS

INF/OF | 6-0 | 225 | L/L | JR | YAKIMA, WASH. / DAVIS

Year	avg	gp-gs	ab	г	h	2b	3b	hr	rbi	bb	80	sb-att
2020	.000	6-3	12	1	0	0	0	0	1	2	7	0-0
2021	.244	20-12	45	9	11	2	0	1	5	9	19	1-2
2022	.000	9-0	7	0	0	0	0	0	0	0	5	0-0
TOTAL	.172	35-15	64	10	11	2	0	1	6	11	31	1-2

SINGLE-GAME HIGHS [all-time ranking]:

Hits: 3, at San Francisco, Mar 07, 2021

Doubles: 1, at San Francisco, Mar 06, 2021; UC Irvine, Mar 13, 2021 Home runs: 1, at Washington State, Apr 01, 2021

Total bases: 5, at Washington State, Apr 01, 2021 RBI: 2, at Washington State, Apr 01, 2021

Runs scored: 3, at San Francisco, Mar 07, 2021

Walks: 2, at Washington State, Apr 03, 2021; at San Francisco, Mar 07, 2021 Hit by pitch: 1, at San Francisco, Mar 07, 2021

Struck out: 3, at Washington State, Apr 03, 2021; at San Francisco, Mar 06, 2021

Sac flies: 1, California, Apr 06, 2021 At bats: 4, 6 times

Stolen bases: 1, at San Francisco, Mar 07, 2021

#20 NATHAN FLEISCHLI

RHP | 6-4 | 225 | R/R | JR | ATHERTON, CALIF. / SACRED HEART PREP

Year	era	w-l	арр	gs	cg	sho	8V	ip	h	г	er	bb	80
2020	1.29	0-0	8	2	0	0/0	0	14.0	9	4	2	6	8
2021	9.82	0-0	4	0	0	0/0	0	3.2	1	4	4	3	2
2022	9.53	0-0	10	0	0	0/0	0	11.1	17	12	12	7	10
TOTAL	5.59	0-0	22	2	0	0/0	0	29.0	27	20	18	16	20

SINGLE-GAME HIGHS [all-time ranking]:

Innings pitched: 3.0, Cal State Fullerton, Feb 15, 2020; GCU, Feb 28, 2020 Walks allowed: 2, 5 times

Strikeouts: 2, 5 times

Batters faced: 13, Cal State Fullerton, Feb 15, 2020

#21 CHARLIE SAUM

C | 5-11 | 186 | R/R | FR | THOUSAND OAKS, CALIF. / THOUSAND OAKS

Year	avg	gp-gs	ab	r	h	2b	3b	hr	rbi	bb	80	sb-att
2022 TOTAL	.143 .143		14 14									

SINGLE-GAME HIGHS [all-time ranking]: Hits: 2, USC, May 20, 2022 Doubles: 1, USC, May 20, 2022 Total bases: 3, USC, May 20, 2022 RBI: 1, USC, May 20, 2022 Runs scored: 1, USC, May 20, 2022 Struck out: 2. at UTSA. Feb 28, 2022 At bats: 3, at UTSA, Feb 28, 2022

#22 EDDIE PARK

OF | 6-1 | 187 | L/L | SO | SAN JOSE, CALIF. / VALLEY CHRISTIAN

Year	avg	gp-gs	ab	r	h	2b	3b	hr	rbi	bb	80	sb-att
2021	.270	34-20	89	19	24	0	0	0	7	15	12	0-0
2022	.318	62-61	220	47	70	9	1	0	15	36	33	8-11
TOTAL	.304	96-81	309	66	94	9	1	0	22	51	45	8-11

SINGLE-GAME HIGHS [all-time ranking]

Hits: 4, Texas State, Jun 06, 2022 Doubles: 1, 9 times

Triples: 1 [t-6th], at Washington, May 01, 2022 Total bases: 5, Texas State, Jun 06, 2022

RBI: 3, vs Grand Canyon, Apr 22, 2022; at UC Irvine, Jun 07, 2021

Runs scored: 3, Arizona State, Apr 09, 2022; vs Arizona, Jun 21, 2021 Walks: 3, at Pacific, Apr 28, 2021; at Santa Clara, May 17, 2022

Hit by pitch: 1, Pacific, Apr 14, 2021; at Cal Poly, Apr 19, 2022; USC, May 20, 2022

Struck out: 2, 9 times

Sac flies: 2 [t-2nd], vs Grand Canyon, Apr 22, 2022

Sac hunts: 1.5 times

At bats: 6, at Texas Tech, Jun 11, 2021

Stolen bases: 1, 8 times

#23 JOEY DIXON

RHP/INF | 6-2 | 192 | R/R | SO | SOUTH JORDAN, UTAH / BINGHAM

Year	era	w-l	арр	gs	cg	sho	SV	ip	h	Г	er	bb	80
2021	3.28	2-1	23	4	0	0/2	2	35.2	24	16	13	19	16
2022	3.96	6-3	27	7	0	0/4	1	63.2	67	30	28	19	44
TOTAL	3.71	8-4	50	11	0	0/6	3	99.1	91	46	41	38	60

SINGI F-GAME HIGHS [all-time ranking] Walks allowed: 4, Santa Clara, Feb 27, 2021 Strikeouts: 5, vs Arizona, May 28, 2022

#24 TREVOR HASKINS

INF | 6-0 | 176 | R/R | FR | SAN JOSE, CALIF. / VALLEY CHRISTIAN

Year	avg	gp-gs	ab	r	h	2b	3b	hr	rbi	bb	80	sb-att
2022	.357	10-1	14	3	5	1	0	1	6	0	7	0-0
TOTAL	.357	10-1	14	3	5	1	0	1	6	0	7	0-0

SINGLE-GAME HIGHS [all-time ranking]

Doubles: 1, at Santa Clara, May 17, 2022 Home runs: 1, USC, May 20, 2022 Total bases: 4, USC, May 20, 2022

RBI: 3 LISC May 20 2022 Runs scored: 1, at UC Santa Barbara, Jun 05, 2022; at Santa Clara, May 17, 2022; USC, May 20, 2022

Struck out: 1, 7 times

Sac flies: 1, at UC Santa Barbara, Jun 05, 2022 At bats: 3, at UC Santa Barbara, Jun 05, 2022

#25 KODY HUFF

C | 5-10 | 198 | R/R | JR | SCOTTSDALE, ARIZ. / HORIZON

Year	avg	gp-gs	ab	г	h	2b	3b	hr	rbi	bb	80	sb-att
2020	.160	10-7	25	2	4	0	0	0	0	3	6	0-0
2021	.263	55-54	213	41	56	12	1	5	37	20	41	1-1
2022	.315	65-64	238	52	75	21	0	13	51	34	40	2-2
TOTAL	.284	130-125	476	95	135	33	1	18	88	57	87	3-3

SINGLE-GAME HIGHS [all-time ranking]: Hits: 4. at UC Santa Barbara, Jun 05, 2022

Doubles: 2, vs Grand Canyon, Apr 22, 2022; at Texas Tech, Jun 11, 2021

Triples: 1 [t-6th], Oregon State, May 28, 2021

Home runs: 2 [t-4th], UC Irvine, Jun 05, 2021; vs Arizona, May 26, 2022 Total bases: 9, UC Irvine, Jun 05, 2021; vs Arizona, May 26, 2022

RBI: 8 [1st], UC Irvine, Jun 05, 2021

Runs scored: 5 [t-3rd], vs Arizona, May 26, 2022

Walks: 3, at San Diego State, Apr 23, 2022; Binghamton, Jun 03, 2022; at Santa Clara, May 17, 2022

Hit by pitch: 1, 12 times Struck out: 3, 4 times

Sac flies: 2 [t-2nd], Utah, Mar 20, 2021

Sac bunts: 1, at Cal Poly, Apr 19, 2022; at Washington, Apr 30, 2022 At bats: 6, at Oregon, May 23, 2021

Stolen bases: 1, at UCLA, Apr 16, 2022; San Francisco, Mar 05, 2021; at Utah, May 13, 2022

#26 QUINN MATHEWS

LHP | 6-4 | 192 | L/L | JR | ALISO VIEJO, CALIF. / ALISO NIGUEL

Year	era	w-l	арр	gs	cg	sho	sv	ip	h	r	er	bb	80
2020	4.71	1-2	4	4	0	0/0	0	21.0	29	12	11	4	14
2021	6.08	5-2	18	14	0	0/1	0	66.2	63	51	45	33	60
2022	3.08	9-2	27	9	0	0/5	9	99.1	77	37	34	49	111
TOTAL	4.33	15-6	49	27	0	0/6	9	187.0	169	100	90	86	185

SINGLE-GAME HIGHS [all-time ranking]: Innings pitched: 8.0, UC Irvine, Mar 13, 2021 Walks allowed: 5, Arizona State, Apr 10, 2022

Strikeouts: 11, at Oregon State, Apr 03, 2022; Washington State, Mar 26, 2022

Batters faced: 31, at Arizona, Mar 20, 2022

#27 TEMO BECERRA

INF | 5-11 | 162 | R/R | FR | CLOVIS, CALIF. / BUCHANAN

#28 ALEX WILLIAMS

RHP | 6-3 | 220 | L/R | SR | CASTRO VALLEY, CALIF. / REDWOOD CHRISTIAN

Year	era	w-l	арр	gs	cg	sho	sv	ip	h	г	er	bb	80
2019	2.56	8-1	14	10	1	0/1	0	63.1	53	23	18	8	43
2020	0.51	2-1	3	3	0	0/0	0	17.2	11	5	1	4	18
2021	3.42	5-2	12	11	1	1/0	0	55.1	38	23	21	17	54
2022	3.20	8-4	18	18	2	1/3	0	101.1	87	42	36	25	96
TOTAL	2.88	23-8	47	42	4	2/4	0	237.2	189	93	76	54	211

SINGLE-GAME HIGHS [all-time ranking]: Innings pitched: 9.0 [t-5th], 4 times Walks allowed: 4, at UCLA, Apr 14, 2022 Strikeouts: 10, 4 times

Batters faced: 36, at Sacramento State, Jun 02, 2019

#29 COLE HINKELMAN

OF | 6-5 | 221 | L/R | JR | SAMMAMISH, WASH. / SKYLINE

Year	avg	gp-gs	ab	r	h	2b	3b	hr	rbi	bb	80	sb-att
2020	.269	10-8	26	4	7	4	0	0	2	2	7	1-1
2021	.050	10-4	20	2	1	0	0	0	0	1	8	0-0
2022	.000	2-0	2	0	0	0	0	0	0	0	1	0-0
TOTAL	.167	22-12	48	6	8	4	0	0	2	3	16	1-1

SINGLE-GAME HIGHS [all-time ranking]: Hits: 2, vs Tennessee, Feb 23, 2020 Doubles: 2, vs Tennessee, Feb 23, 2020 Total bases: 4, vs Tennessee, Feb 23, 2020 RBI: 2, at Santa Clara, Feb 18, 2020

Runs scored: 1, 6 times Walks: 1, vs Houston, Feb 21, 2020; Santa Clara, Feb 25, 2021; GCU, Mar 01, 2020

Hit by pitch: 1. Santa Clara, Feb 25, 2021 Struck out: 3, San Francisco, Mar 04, 2021 At bats: 4, 5 times

Stolen bases: 1, GCU, Feb 28, 2020

#30 BRANDT PANCER

RHP | 6-0 | 188 | R/R | SO | SUWANEE, GA. / NORTH GWINETT

Year	era	w-l	арр	gs	cg	sho	sv	ip	h	г	er	bb	80
2021	3.83	5-2	25	3	0	0/2	0	42.1	45	18	18	20	28
2022	3.18	3-0	25	0	0	0/2	2	39.2	37	17	14	11	32
TOTAL	3.51	8-2	50	3	0	0/4	2	82.0	82	35	32	31	60

SINGLE-GAME HIGHS [all-time rank Innings pitched: 6.0, UC Irvine, Mar 14, 2021 Walks allowed: 3, Texas State, Jun 05, 2022 Strikeouts: 4, Utah, Mar 21, 2021; vs Arizona, May 26, 2022 Batters faced: 21, UC Irvine, Mar 14, 2021

#31 CARTER GRAHAM

INF | 6-2 | 226 | R/R | SO | LOS ANGELES, CALIF. / CHAMINADE COLLEGE PREP

Year	avg	gp-gs	ab	г	h	2b	3b	hr	rbi	bb	80	sb-att
2021	.091	8-2	11	0	1	0	0	0	0	0	2	0-0
2022	.331	64-64	260	64	86	13	1	22	79	27	55	1-1
TOTAL	.321	72-66	271	64	87	13	1	22	79	27	57	1-1

SINGLE-GAME HIGHS [all-time ranking]:

Hits: 4, Arizona State, Apr 10, 2022; vs Oregon State, May 29, 2022

Doubles: 1, 13 times

Triples: 1 [t-6th], vs Oregon State, May 29, 2022

Home runs: 2 [t-4th], at UTSA, Feb 28, 2022; Texas State, Jun 05, 2022; UC Davis, May 03, 2022 Total bases: 9, Texas State, Jun 05, 2022

RBI: 5, Texas State, Jun 05, 2022; Oregon, Mar 12, 2022

Runs scored: 3, 4 times Walks: 2, 4 times

Hit by pitch: 2 [t-4th], at Utah, May 15, 2022; USC, May 21, 2022

Struck out: 3, 5 times Sac flies: 1, 4 times

At bats: 6, vs Arizona, May 26, 2022 Stolen bases: 1, at San Diego State, Apr 23, 2022

#33 BRETT BARRERA

INF | 6-1 | 217 | R/R | JR | RANCHO CUCAMONGA, CALIF. / HUNTINGTON BEACH

Year	avg	gp-gs	ab	г	h	2b	3b	hr	rbi	bb	80	sb-att
2020	.150	7-6	20	4	3	1	0	0	3	3	4	0-0
2021	.215	24-15	65	10	14	1	0	4	7	6	13	0-0
2022	.351	63-62	259	50	91	19	3	11	53	15	42	0-0
TOTAL	.314	94-83	344	64	108	21	3	15	63	24	59	0-0

SINGLE-GAME HIGHS [all-time ranking]:

Doubles: 2, San Francisco, Apr 12, 2022; at UCLA, Apr 15, 2022; Oregon, Mar 12, 2022

Triples: 1 [t-6th], at San Diego State, Apr 24, 2022; Cal State Fullerton, Feb 20, 2022; Washington State, Mar 25, 2022 Home runs: 1, 15 times

Total bases: 7, vs Arizona, May 26, 2022

RBI: 5, at Santa Clara, May 17, 2022; USC, May 20, 2022 Runs scored: 3, California, May 08, 2022

Walks: 2, Arizona State, Apr 08, 2022; Oregon, Mar 13, 2022

Struck out: 3, at Oregon State, Apr 01, 2022; at UC Santa Barbara, Jun 05, 2022; vs Auburn, Jun 20, 2022

Sac flies: 1, 4 times Sac bunts: 1, 5 times

At bats: 6. at Santa Clara, May 17, 2022

#34 RYAN BRUNO

LHP | 6-3 | 220 | L/L | SO | WELLINGTON, FLA. / AMERICAN HERITAGE SCHOOL

Year	era	w-l	арр	gs	cg	sho	sv	ip	h	r	er	bb	so
2021	15.75	0-1	6	1	0	0/1	0	4.0	2	7	7	14	5
2022	2.72	6-1	30	0	0	0/1	1	39.2	20	16	12	35	71
TOTAL	3.92	6-2	36	1	0	0/2	1	43.2	22	23	19	49	76

SINGLE-GAME HIGHS [all-time ranking]: Innings pitched: 3.0, Connecticut, Jun 13, 2022

Walks allowed: 6 [t-6th], Arizona, May 08, 2021
Strikeouts: 5, Oregon, Mar 12, 2022; vs Oregon State, May 29, 2022
Batters faced: 12, Connecticut, Jun 13, 2022

#36 TY UBER

RHP | 6-3 | 230 | R/R | FR | CAMERON PARK, CALIF. / PONDEROSA

Year	era	w-l	арр	gs	cg	sho	sv	ip	h	Г	er	bb	80
2022	4.99	4-1	18	10	0	0/2	0	48.2	42	30	27	26	49
TOTAL	4.99	4-1	18	10	0	0/2	0	48.2	42	30	27	26	49

SINGLE-GAME HIGHS [all-time ranking] Innings pitched: 6.0, California, May 08, 2022

Walks allowed: 4, Texas State, Jun 05, 2022; at Utah, May 15, 2022

Strikeouts: 6. Arizona State. Apr 09, 2022: California, May 08, 2022

Batters faced: 25, California, May 08, 2022

#37 TOMMY O'ROURKE

RHP | 6-3 | 202 | R/R | SO | MORRISTOWN, N.J. / SETON HALL PREP

Year	era	w-l	арр	gs	cg	sho	sv	ip	h	r	er	bb	80
2021	4.07	1-0	25	0	0	0/2	0	24.1	16	12	11	20	25
2022	4.41	3-5	30	2	0	0/4	0	32.2	34	20	16	16	35
TOTAL	4.26	4-5	55	2	0	0/6	0	57.0	50	32	27	36	60

SINGLE-GAME HIGHS [all-time ranking]

Innings pitched: 3.1, at Oregon State, Apr 02, 2022
Walks allowed: 3, Fresno State, Mar 27, 2021; at San Francisco, May 10, 2022; at Oregon, May 23, 2021

Strikeouts: 4, vs Arkansas, Feb 27, 2022; Arizona, May 07, 2021; vs Oregon State, May 29, 2022

Batters faced: 13, at Oregon State, Apr 02, 2022

#39 JAKE SAPIEN

RHP/INF | 6-2 | 204 | R/R | FR | ATWATER, CALIF. / BUHACH COLONY

#40 NICOLAS LOPEZ

LHP | 6-4 | 206 | R/L | RS JR | REDWOOD CITY, CALIF. / JUNIPERO SERRA

Year	era	w-l	арр	gs	cg	sho	sv	ip	h	r	er	bb	80
2019	15.00	1-0	3	0	0	0/0	0	3.0	4	5	5	3	4
2020	6.75	0-0	6	0	0	0/0	0	6.2	6	5	5	8	7
2022	11.57	0-0	5	0	0	0/0	0	2.1	3	3	3	2	1
TOTAL	9.75	1-0	14	0	0	0/0	0	12.0	13	13	13	13	12

SINGLE-GAME HIGHS [all-time ranking]:

Innings pitched: 2.0, Kansas State, Mar 07, 2020

Walks allowed: 3, Michigan, Mar 03, 2020; Kansas State, Mar 07, 2020 Strikeouts: 3, Kansas State, Mar 07, 2020

Batters faced: 13, Kansas State, Mar 07, 2020

#41 MATT SWARTZ

LHP | 6-4 | 222 | L/L | RS SO | HUNTINGTON BEACH, CALIF. / EDISON

#42 JOE LOMUSCIO

OF | 5-11 | 172 | R/L | GR | WEST ROXBURY, MASS. / ROXBURY LATIN SCHOOL

Year	avg	gp-gs	ab	r	h	2b	3b	hr	rbi	bb	so	sb-att
2022	.237	32-5	38	6	9	2	0	1	7	1	10	1-1
TOTAL	.237	32-5	38	6	9	2	0	1	7	1	10	1-1

SINGLE-GAME HIGHS [all-time ranking]:

Hits: 2, at Oregon State, Apr 01, 2022; at Santa Clara, May 17, 2022; USC, May 20, 2022 Doubles: 1, at Oregon State, Apr 02, 2022; at UTSA, Feb 28, 2022 Home runs: 1, Binghamton, Jun 03, 2022

Total bases: 4, Binghamton, Jun 03, 2022 RBI: 2, Binghamton, Jun 03, 2022; at Santa Clara, May 17, 2022; USC, May 20, 2022

Runs scored: 1, 6 times

Walks: 1, Oregon, Mar 13, 2022 Hit by pitch: 1, Washington State, Mar 25, 2022

Struck out: 2, at Oregon State, Apr 02, 2022; at Oregon State, Apr 03, 2022; at UTSA, Feb 28, 2022 Sac flies: 1, at Oregon State, Apr 02, 2022

At bats: 5, at Oregon State, Apr 03, 2022 Stolen bases: 1, at Oregon State, Apr 01, 2022

#44 BRETT BLAIR

INF/OF | 5-10 | 209 | R/R | FR | GAINESVILLE, FLA. / BUCHHOLZ

#45 MAX MEIER

RHP | 6-2 | 219 | L/R | JR | BELMONT, MASS. / LAWRENCE ACADEMY

Year	era	w-l	арр	gs	cg	sho	sv	ip	h	г	er	bb	80
2020	3.07	1-2	6	4	0	0/0	0	14.2	12	6	5	8	11
2021	14.73	0-0	7	1	0	0/0	0	7.1	18	12	12	8	8
2022	7.31	1-0	12	0	0	0/1	0	16.0	25	13	13	4	16
TOTAL	7.11	2-2	25	5	0	0/1	0	38.0	55	31	30	20	35

SINGLE-GAME HIGHS [all-time ranking]: Innings pitched: 5.0, Kansas State, Mar 07, 2020 Walks allowed: 3, at Santa Clara, Feb 18, 2020 Strikeouts: 5, at San Francisco, May 10, 2022 Batters faced: 20, Kansas State, Mar 07, 2020

#46 JADEN BRUNO

RHP | 6-3 | 218 | R/R | RS FR | WELLINGTON, FLA. / AMERICAN HERITAGE SCHOOL

#49 DREW DOWD


LHP | 6-2 | 203 | L/L | SO | BELMONT, CALIF. / JUNIPERO SERRA

Year	era	w-l	арр	gs	cg	sho	SV	ip	h	r	er	bb	80
2021	6.99	2-1	19	6	0	0/0	0	37.1	48	30	29	20	37
2022	4.54	6-0	22	15	0	0/1	0	75.1	77	40	38	34	77
TOTAL	5.35	8-1	41	21	0	0/1	0	112.2	125	70	67	54	114

SINGLE-GAME HIGHS [all-time ranking]: Innings pitched: 7.0, Washington State, Mar 27, 2022 Walks allowed: 4, at San Francisco, Mar 07, 2021 Strikeouts: 9, at Arizona, Mar 21, 2022 Batters faced: 28, Washington State, Mar 27, 2022

#50 GAVIN NALU

LHP \mid 5-11 \mid 197 \mid L/L \mid FR \mid LA MESA, CALIF. \mid CATHEDRAL CATHOLIC



Extent	THE LAST TIME A CARDINAL HITTER HAD	≥9 Innings Pitched	THE LAST TIME THE CARDINAL
1. Comparison of Comparison Comparison of Comparison	4+ Hits 4, Tommy Troy vs. Connecticut (6/13/22)		Won 1-0 at #3 Oregon State (10) (4/1/22)
Commonwealth Comm		11, Greg Reynolds vs. Baylor (6/6/05)	Lost 1-0 at #8 Cal State Fullerton (2/16/17)
1.5 1.5			
1.	5+ RBIs 5, Kody Huff vs. Connecticut (6/13/22)		Had a Walk-Off Loss 3-2 (11) at #3 Oregon State (4/2/22)
### A. France Cross Control of Line Service (1972) ### A. France Cros	5+ RBIs 7, Brock Jones vs. UC Davis (5/3/22)	13, Jeremy Guthrie vs. Cal State Fullerton (5/31/02)	Turned 3+ Double Plays 3 at San Francisco (3/6/21)
19.200. Nove Successor 4. Brown	+ RBIs 7, Brock Jones vs. UC Davis (5/3/22)	THE LAST TIME THE CARRINAL AFFENCE HAD	
20.5 1.5	9+ RBIs None Since 2001		
1. Section	.0+ RBIs None Since 2001		Turned a Triple Play 4-6-3, 1st Inning at Oregon State (5/11/13)
Seriam	4 T		DI 140.1
State			
15-00.06166			Played 14+ Innings 18 vs. GCU (2/28/20)
## Products March Sept 2014 1.5 Across			
2. Formation 2. And one benchmark or Surger afficial (1972) 2. And one seed a process of the control of t			Played 16+ Innings 18 vs. GCU (2/28/20) Played 17+ Innings 18 vs. GCU (2/28/20)
22- Trailes	Home Since 2001		Played 18+ Innings 18 vs. GCU (2/28/20)
2- Service Mark		18+ Runs 20 vs. Binghamton (6/3/22)	
22-1000.00 1	+ Triples 3, Jed Lowrie at California (2/27/04)		
2. Special parts 1. Special principles (1917) 2. Special parts 1. Special power (1917) 2. Special p	2+ Home Runs		
An incompanies A. Andrew Describects (a. Call PD) (2) (2) (2) (2) (2) (2) (2) (2) (2) (2		26+ Runs 26 vs. USC (4/26/08)	9-7 & 11-10 vs. Oregon State (4/9/05)
March Decided 1.0 Deci		27+ Runs 27 at Arizona (3/27/94)	Won in Eytra Innings 1.0 (10) at #3 Oregon State (4/1/22)
9- Total Bases	4, Andrew Daschbach Vs. Catholy (5) 14/15)	10+ Runs in Inning 10, 2nd Inning vs. Binghamton (6/3/22)	Lost in Extra Innings 3-2 (11) at #3 Oregon State (4/2/22)
11-Total Basser			
12- Double Bases		6+ Doubles 6 at #3 Oregon State (4/3/22)	
15		8+ Doubles 8 at 11tah (5/5/18)	Lose a Orie-Nuri Gairie 15-12 VS. Connecticut (6/11/22)
1. Friends			
Action Section Proceedings Action Control Co	7- At Rate 7- Prock January 40 Avisage (5/7/24)		Shut Out Opponent on the Road/Neutral 19-0 at Santa Clara (5/17/22)
A Lacadoff Home Rum Brook Jones va. E23 Arbannas (6/80/22) A Lacadoff Home Rum Brook Jones va. E12 Arbannas (6/80/22) A Lacadoff Home Rum Brook Jones va. E12 Arbannas (6/80/22) A Lacadoff Home Rum Soft yell yell, Connection (6/11/22) A Walk Dell Home Rum Connection			<u>Had Back-to-Back Snutouts</u> 13-0 (7) vs. Indiana (2/27/22) & 5-0 vs. #2 Arkansas (2/27/22)
A Lased of Thome Paum on Road		Tiples Trong Since 2002	
2 Home Runs in a froming	Leadoff Home Run Brock Jones vs. #23 Arkansas (6/18/22)		Was Shut Out at Home 11-0 vs. Cal State Fullerton (2/19/22)
Account Sciam 2. Roody Jurilly s. Connecticut (Sci 12) 22 25 Crist of Simms in a Game 2. Roody Jurilly s. Connecticut (Sci 12) 22 26 Connecticut Room Runs in Intrinsic 4. Seed John Jacke Runs (Sci 12) 24 27 Connecticut (Sci 12) 25 28 Connecticut (Sci 12) 25 28 Connecticut (Sci 12) 25 29 Connecticut (Sci 12) 25 20 Connecticut (Sci 12) 25 21 Connecticut (Sci 12) 25 22 Connecticut (Sci 12) 25 23 Connecticut (Sci 12) 25 24 Connecticut (Sci 12) 25 25 Connecticut (Sci 12) 25 26 Connecticut (Sci 12) 25 27 Connecticut (Sci 12) 25 28 Connecticut (Sci 12) 25 28 Connecticut (Sci 12) 25 29 Connecticut (Sci 12) 25 20 Con			
## Annother the Park Crand Stams	A Grand Slam Kody Huff vs. Connecticut (6/13/22)		1-0 (10) vs. Santa Clara (5/5/15) & 1-0 at USC (5/8/15)
A Princh-14th Home Rum			D . D . L . O
An Inside the Park Home Rum Quinn Brodey ss. San Jose State (57/217)			
A Walls Off Home Runs in Consecutive Same 2. Brock Jones ya. Connecticut (6/11/22) 45. Connectic			Beat a Ranked Opponent at Neutral Site 9-5 vs. #4 Oregon State (5/29/22)
Home Runs in Consecutive AB 2. Brock Jones vs. Connecticut (6/11/22) 5. Home Runs in 3+ Consecutive AB 4. Anderw Daschbachvs. Cal Poly (5/14/13) 5. Home Runs in a Game 8. vs. Connecticut (6/11/22) 5. Home Runs in a Game 8. vs. Connecticut			D . T . 400
## Home Runs in 3 a Consecutive AB — 4. Andrew Daschbachws, Cal Poly (5/14/19) Home Runs in 4 - Consecutive AB — 4. Andrew Daschbachws, Cal Poly (5/14/19) Home Runs in 4 - Consecutive AB — 5. Andrew Daschbachws, Cal Poly (5/14/19) Home Runs in Consecutive AB — 1. Andrew Daschbachws, Cal Poly (5/14/19) Home Runs in Consecutive AB — 1. Andrew Daschbachws, Cal Poly (5/14/19) Home Runs in Consecutive AB — 1. Andrew Daschbachws, Cal Poly (5/14/19) Home Runs in Consecutive Can be a few of the Consec		Kody Huff, Drew Bowser & Carter Graham (B4) vs. CSUN (3/4/22)	
Home Runsin in 4: Consecutive AB		4+ Home Runs in a Game 8 vs. Connecticut (6/11/22)	Beat a Top-10 Opponent at Neutral Site 9-5 vs. #4 Oregon State (5/29/22)
Home Runs in 4- Consecutive AB			
Beat at 1792 Auditor Disposition Auditor Auditor Disposition Auditor			
Home Runs in Consecutive Games			Beat at Top-5 Opponent at Neutral Site 9-5 vs. #4 Oregon State (5/29/22)
Was Section			
Home Runs in 3+ Consecutive Games			
3-3 3-4 3-4 3-5			
Home Runis in 4-f Consecutive Games		13+ Walks 15 at Washington State (4/3/21)	2-1 at #12 UCLA (4/14 - 4/16/22)
ws. #13 Texas State (6/5/22) vs. Us. Connecticut (6/122) ws. General connecticut (6/122) ws. General connecticut (6/122) ws. General connecticut (6/122) ws. General connecticut (6/122) ws. Us. Conne		14+ Walks 15 at Washington State (4/3/21)	
## Batters		15 at Washington State (4/5/21)	
## Stolen Bases S. V. S. San Francisco (5):1718 ## Strikeouts S. V. S. San Francisco (4):1722) ## Strikeouts S. V. S. San Francisco (4):1722) ## Hitbs-Pitch S. Carlos Quentin at Florida State (2):2021 ## Stolen Bases S. V. S. San Francisco (4):1722) ## Strikeouts S. V. S. San Francisco (4):1722) ## Strikeouts S. V. S. San Francisco (4):1722) ## Walks S. A. Adam Crampton vs. California (5):1722 ## Walks S. Carlos Greene vs. GCU (12):88:100 ## Hitbs-Pitch S. Carlos Greene vs. GCU (12):88:100 ## Hitbs-Pitch S. Carlos Quentin at Florida State (2):902 ## Strikeouts S. V. S. San Francisco (4):1722			2-1 at #3 Oregon State (4/1 - 4/3/22)
Won a Series Over a Top-5 Opponent on the Road Home Plums in F-Consecutive Sames		6+ Hit Batters 6 at Utah (5/15/22)	
Home Runs in 6+ Consecutive Games		5+ Stolen Bases 5 vs. San Francisco (5/1/18)	
vs. USC (5/20/22), vs. USC (5/21/22) & vs. Arizona State (May 25) 3+ Walks		6+ Stolen Bases 6 at Arizona State (3/23/03)	2-1 at #3 Oregon State (4/1 - 4/3/22)
## Walks		7+ Stolen Bases 7 vs. California (3/7/03)	Sweet a Sovies (2) Campas) 2 0 vs 1155 /5 /10
3- Walks 3. Kody Huff vs. Binghamton (6/3/22) HV Walks 4. Adam Crampton vs. California (5/1/22) 5- Walks 6. Carson Greene vs. GCU (1/28/20) 6- Walks 6. Carson Greene vs. GCU (1/28/20) 17- Strikeouts 16 vs. San Francisco (4/12/22) 18 vs. By Arizona (5/1/21) 3-0 at Utah (5/13-22) 18 vs. By Arizona (5/1/21) 3-0 at Utah (5/13-22) 18 vs. By Arizona (5/1/21) 3-0 at Utah (5/13-22) 18 vs. By Arizona (5/1/21) 3-0 at Utah (5/13-22) 18 vs. By Arizona (5/1/21) 3-0 at Utah (5/13-22) 18 vs. By Arizona (5/1/21) 3-0 at Utah (5/13-22) 18 vs. By Arizona (5/18/21) 3-0 at Utah (5/13-22) 19 vs. Binghamton (6/3/22) 14 vs. Binghamton (6/3/22) AWalk-Off Hit Trevor Haskins (Single) 4-3 vs. Binghamton (6/3/22) AWalk-Off Hit Trevor Haskins (Single) 4-3 vs. Binghamton (6/3/22) AWalk-Off Hit Trevor Haskins (Single) 4-3 vs. Binghamton (6/3/22) AWalk-Off Hit Trevor Haskins (Single) 4-3 vs. Binghamton (6/3/22) ACycle Brian Ragira (5x5) vs. San Arizona (6/12) AR Complete Game (9+1P) Alex Williams (91P) vs. USC (5/19/22) AS Abrutout (9+1P) 8-0, Alex Williams (91P) vs. USC (5/19/22) AS Abrutout (9+1P) 8-0, Alex Williams (91P) vs. Arizona State (4/8/22) A Shutout (7+1P) 8-0, Alex Williams (91P) vs. Arizona State (4/8/22) A Shutout (7+1P) 8-0, Alex Williams (91P) vs. Arizona State (4/8/22) A Shutout (7+1P) 8-0, Alex Williams (91P) vs. Arizona State (4/8/22) A Shutout (7+1P) 8-0, Alex Williams (91P) vs. Arizona State (4/8/22) A Shutout (7+1P) 8-0, Alex Williams (91P) vs. Arizona State (4/8/22) A Shutout (7+1P) 8-0, Alex Williams (91P) vs. Arizona State (4/8/22) A Shutout (7+1P) 8-0, Alex Williams (91P) vs. Arizona State (4/8/22) A Shutout (7+1P) 8-0, Alex Williams (91P) vs. Arizona State (4/8/22) A Shutout (7+1P) 8-0, Alex Williams (91P) vs. Arizona State (4/8/22) A Shutout (7+1P) 8-0, Alex Williams (91P) vs. Arizona State (4/8/22) A Shutout (7+1P) 8-0, Alex Williams (91P) vs. Arizona State (4/8/22) A Shutout (7+1P) 8-0, Alex Williams (91P) vs. Arizona State (4/8/22) A Shutout (7+1P) 8-0, Alex Williams (91P) vs. Arizona State (4/8/22) A Shutout (7+	VS. USC (3/20/22), VS. USC (3/21/22) & VS. ATIZOTIA STATE (May 23)	THE LAST TIME THE CARRINAL DITCHING STATE HAD	
##Walks			3-0 at Utah (5/13 - 5/15/22)
6+ Walks 6, Carson Greene vs. GCU (2/28/20) 2+ Hit-by-Pitch 2, Carter Graham vs. USC (5/21/22) 3+ Hit-by-Pitch 3, Toby Gerhart vs. UC Davis (5/22/07) 4+ Hit-by-Pitch 5, Carlos Quentin at Florida State (2/9/02) 3+ Stolen Bases 3, Kyle Stowers at Santa Clara (4/30/19) 4+ Stolen Bases None Since 2001 2+ Hits an Inning 2, Drew Bowser (2nd) 2+ Hits in an Inning 2, Drew Bowser (2nd) 2+ Hits in an Inning 2, Drew Bowser (2nd) 3-0 vs. USC (5/19-22) 4- Walks 15 vs. #9 Arizona (5/8/21) 13+ Walks 15			3-0 vs. USC (5/19 - 5/21/22)
2+ Hit-by-Pitch			Swept 3+ Consecutive Series (3+ Games) 3-0 vs. California (5/6 - 5/8/22) 3-0 at Utah (5/13 - 5/15/22)
2+ Hit-by-Pitch	, , , , ,		3-0 vs. USC (5/19 - 5/21/22)
3+ Hit-by-Pitch			
3+ Stolen Bases 3, Kyle Stowers at Santa Clara (4/30/19) 4+ Stolen Bases None Since 2001 2+ Hits in an Inning 2, Drew Bowser (2nd) 2+ Hits in an Inning 3, Drew Bowser (2nd) 3-0 vs. Binghamton (6/3/22) AWalk-Off Hit Trevor Haskins (Single) 4-3 vs. #13 Texas State (6/6/22) ACycle Brian Ragira (5x5) vs. Santa Clara (3/22/11) AComplete Game (9+ IP) Alex Williams (9 IP) vs. USC (5/19/22) A Complete Game (9+ IP) Alex Williams (9 IP) vs. USC (5/19/22) A Shutout (9+ IP) B-0. Alex Williams (9 IP) vs. Arizona State (4/8/22) A Shutout (7+ IP) B-0. Alex Williams (9 IP) vs. Arizona State (4/8/22) A No-Hitter (5+ IP) Chad Hutchinson (5 IP - Rain) at Fresno State (2/1/98) A No-Hitter (5+ IP) Chad Hutchinson (5 IP - Rain) at Fresno State (2/1/98) A No-Hitter (5+ IP) 3-0 at Utah (5/13-3-0 vs. USC (5/19-22) 3-0 vs. USC (5/19-22) 3-0 vs. USC (5/19-22) 4 Shutout (9+ IP) Tommy O'Rourke (2/IP), Max Meier (2/IP), Justin Moore (2/IP) 4 Shutout (7+ IP) Tommy O'Rourke (2/IP), Max Meier (2/IP), Justin Moore (2/IP) 4 Shutout (7+ IP) Tommy O'Rourke (2/IP), Max Meier (2/IP), Justin Moore (2/IP) 4 Shutout (7+ IP) Tommy O'Rourke (2/IP), Max Meier (2/IP), Justin Moore (2/IP) 4 Shutout (7+ IP) Tommy O'Rourke (2/IP), Max Meier (2/IP), Justin Moore (2/IP) 4 Shutout (7+ IP) Tommy O'Rourke (2/IP), Max Meier (2/IP), Justin Moore (2/IP) 4 Shutout (7+ IP) Tommy O'Rourke (2/IP), Max Meier (2/IP), Justin Moore (2/IP) 4 Swept in 3+ Consecutive Series (3+ Games) 4 Shutout (7+ IP) Tommy O'Rourke (2/IP), Max Meier (2/IP), Justin Moore (2/IP) 5 Swept 3-0 at #16 Arizona State (3/27-3-4) and the first of the f			Swept Back-to-Back Pac-12 Series (3+ Games) 3-0 vs. California (5/6 - 5/8/22
3+ Stolen Bases 3, Kyle Stowers at Santa Clara (4/30/19) 4+ Stolen Bases None Since 2001 4+ Stolen Bases None Since 2001 2+ Hits in an Inning 2, Drew Bowser (2nd) 3-0 vs. Binghamton (6/3/22) AWalk-Off Hit Trevor Haskins (Single) 4-3 vs. #13 Texas State (6/6/22) ACycle Brian Ragira (5x5) vs. Santa Clara (3/22/11) 4 Complete Game (9+ IP) Alex Williams (9 IP) vs. USC (5/19/22) A Complete Game (9+ IP) Alex Williams (9 IP) vs. USC (5/19/22) A Shutout (9+ IP) B-0, Alex Williams (9 IP) vs. Arizona State (4/8/22) A Shutout (7+ IP) B-0, Alex Williams (9 IP) vs. Arizona State (4/8/22) A No-Hitter (5+ IP) Chad Hutchinson (5 IP - Rain) at Fresno State (2/1/98) 3-0 vs. USC (5/19-21) 3-0 vs. USC (5/19-22) 5+ Hit Batters 5 at San Francisco (5/10/22) 6+ Hit Batters 6 vs. San Francisco (5/10/22) 7- A Shutout (9+ IP) Tommy O'Rourke (2 IP), Max Meier (2 IP), Justin Moore (2 IP) 7- A Shutout (9+ IP) Tommy O'Rourke (2 IP), Max Meier (2 IP), Justin Moore (2 IP) 7- A Shutout (9+ IP) Tommy O'Rourke (2 IP), Max Meier (2 IP), Justin Moore (2 IP) 7- A Shutout (9+ IP) Tommy O'Rourke (2 IP), Max Meier (2 IP), Justin Moore (2 IP) 7- A Shutout (9+ IP) Tommy O'Rourke (2 IP), Max Meier (2 IP), Justin Moore (2 IP) 7- A Shutout (9+ IP) Tommy O'Rourke (2 IP), Max Meier (2 IP), Justin Moore (2 IP) 7- A Shutout (9+ IP) Tommy O'Rourke (2 IP), Max Meier (2 IP), Justin Moore (2 IP) 7- A Shutout (9+ IP) Tommy O'Rourke (2 IP), Max Meier (2 IP), Justin Moore (2 IP) 7- A Shutout (9+ IP) Tommy O'Rourke (2 IP), Max Meier (2 IP), Justin Moore (2 IP) 7- A Shutout (9+ IP) Tommy O'Rourke (2 IP), Max Meier (2 IP), Justin Moore (2 IP) 7- A Shutout (9+ IP) Tommy O'Rourke (2 IP), Max Meier (2 IP), Justin Moore (2 IP) 7- A Shutout (9+ IP) Tommy O'Rourke (2 IP), Max Meier (2 IP), Justin Moore (2 IP) 7- A Shutout (9+ IP) Tommy O'Rourke (2 IP), Max Meier (2 IP), Justin Moore (2 IP) 7- A Shutout (9+ IP) Tommy O'Rourke (2 IP), Max Meier (2 IP), Justin Moore (2 IP) 7- A Shutout (9+ IP) Tommy O'Rourke (2 IP), Max Meier (2 IP), Justin Moore (2 IP) 7- A Shutout (9+ IP) Tomm		9 vs. UC Davis (5/3/22) 10+ Walks 10 at #11 Arizona (3/21/22)	3-0 at Utah (5/13 - 5/15/22
## Stolen Bases		11+ Walks 15 vs. #9 Arizona (5/8/21)	3-0 vs. USC (5/19 - 5/21/22
2+ Hits in an Inning	↑ Stolen Bases None Since 2001	12+ Walks 15 vs. #9 Arizona (5/8/21)	Swept 3+ Consecutive Pac-12 Series (3+ Games) 3-0 vs. California (5/6 - 5/8/22)
vs. Binghamton (6/3/22) A Walk-Off Hit Trevor Haskins (Single) 4-3 vs. #13 Texas State (6/6/22) A Cycle Brian Ragira (5x5) vs. Santa Clara (3/22/11) THE LAST TIME A CARDINAL PITCHER HAD A Complete Game (9+1P) Alex Williams (9 IP) vs. USC (5/19/22) A Complete Game (7+1P) Alex Williams (9 IP) vs. USC (5/19/22) A Shutout (9+P) B-0, Alex Williams (9 IP) vs. Arizona State (4/8/22) A Shutout (7+1P) 8-0, Alex Williams (9 IP) vs. Arizona State (4/8/22) A Shutout (7+1P) 8-0, Alex Williams (9 IP) vs. Arizona State (4/8/22) A No-Hitter (5+1P) Chad Hutchinson (5 IP - Rain) at Fresno State (2/1/98) A No-Hitter (5+1P) Chad Hutchinson (5 IP - Rain) at Fresno State (2/1/98) A No-Hitter (5+1P) Shaden Montgomery (1 IP) & Cody Jensen (1 IP) & Cody	!+ Hits in an Inning 2, Drew Bowser (2nd)		3-0 at Utah (5/13 - 5/15/22)
A Walk-Off Hit Trevor Haskins (Single) 4-3 vs. #13 Texas State (6/6/22) A Cycle Brian Ragira (5x5) vs. Santa Clara (3/22/11) THE LAST TIME A CARDINAL PITCHER HAD A Complete Game (9+ IP) Alex Williams (9 IP) vs. USC (5/19/22) A Shutout (9+ IP) B-0, Alex Williams (9 IP) vs. Arizona State (4/8/22) A Shutout (7+ IP) B-0, Alex Williams (9 IP) vs. Arizona State (4/8/22) A No-Hitter (5+ IP) Chad Hutchinson (5 IP - Rain) at Fresno State (2/1/98) A Po-Hitter (5+ IP) Trevor Haskins (Single) 5+ Hit Batters 5 at San Francisco (5/10/22) 6+ Hit Batters 6 vs. San Francisco (4/12/22) 5+ Hit Batters 6 vs. San Francisco (4/12/22) A Shutout (9+ IP) Jommy O'Rourke (2 IP), Max Meier (2 IP), Justin Moore (2 IP) Ryan Bruno (1 IP), Braden Montgomery (1 IP) & Cody Jensen (1 IP) 19-0 at Santa Clara (5/17/22) A No-Hitter (5+ IP) Was Swept in a Series (3+ Games) Was Swept in a Series (3+ Games) 4-3 vs. Washington (4/2 Was Swept in 3+ Consecutive Series (3+ Games) Was Swept in 3+ Consecutive Series (3+ Games) 4-3 vs. Washington (4/2 Was Swept in 3+ Consecutive Series (3+ Games) Was Swept in	vs. Binghamton (6/3/22)		3-0 vs. USC (5/19 - 5/21/22)
A Cycle Brian Ragira (5x5) vs. Santa Clara (3/22/11) THE LAST TIME A CARDINAL PITCHER HAD A Complete Game (9+ IP) Alex Williams (9 IP) vs. USC (5/19/22) A Complete Game (7+ IP) Alex Williams (9 IP) vs. USC (5/19/22) A Shutout (9+ IP) 8-0, Alex Williams (9 IP) vs. Arizona State (4/8/22) A Shutout (7+ IP) 8-0, Alex Williams (9 IP) vs. Arizona State (4/8/22) A Shutout (7+ IP) 8-0, Alex Williams (9 IP) vs. Arizona State (4/8/22) A Shutout (7+ IP) 8-0, Alex Williams (9 IP) vs. Arizona State (4/8/22) A Shutout (7+ IP) 8-0, Alex Williams (9 IP) vs. Arizona State (4/8/22) A Shutout (7+ IP) 8-0, Alex Williams (9 IP) vs. Arizona State (4/8/22) A Shutout (7+ IP) 8-0, Alex Williams (9 IP) vs. Arizona State (4/8/22) A Shutout (7+ IP) 19-0 at Santa Clara (5/17/22) A Shutout (7+ IP) 19-0 at Santa Clara (5/17/22) A No-Hitter (5+ IP) Chad Hutchinson (5 IP - Rain) at Fresno State (2/1/98) A No-Hitter (5+ IP) 3-0 at #16/#11 Arizona (3/19- Was Swept in Back-to-Back Series (3+ Games) 3-0 at #6 Arizona State (3/27- 3-0 vs. Washington (4/2 Was Swept in 3+ Consecutive Series (3+ Games) 3-0 at #6 Arizona State (3/27- 3-0 vs. Washington (4/2 Was Swept in a Pac-12 Series (3+ Games) 3-0 at #6 Arizona State (3/27- 3-0 vs. Washington (4/2 Was Swept in a Pac-12 Series (3+ Games) 3-0 at #6 Arizona State (3/27- 3-0 vs. Washington (4/2 Was Swept in a Pac-12 Series (3+ Games) 3-0 at #6 Arizona State (3/27- 3-0 vs. Washington (4/2 Was Swept in a Pac-12 Series (3+ Games) 3-0 at #6 Arizona State (3/27- 3-0 vs. Washington (4/2 Was Swept in a Pac-12 Series (3+ Games) 3-0 at #6 Arizona State (3/27- 3-0 vs. Washington (4/2 Was Swept in a Pac-12 Series (3+ Games) 3-0 vs. Washington (4/2 Was Swept in a Pac-12 Series (3+ Games) 3-0 vs. Washington (4/2 Was Swept in Back-to-Back Series (3+ Games) 3-0 vs. Washington (4/2 Was Swept in Back-to-Back Series (3+ Games) 3-0 vs. Washington (4/2 Was Swept in Back-to-Back Series (3+ Games) 3-0 vs. Washington (4/2 Was Swept in Back-to-Back Series (3+ Games) 3-0 vs. Washington (4/2 Was Swept in Back-to-Back Ser			Was Swent in a Series (3+ Games)
THE LAST TIME A CARDINAL PITCHER HAD A Complete Game (9+ IP) Alex Williams (9 IP) vs. USC (5/19/22) A Shutout (9+ IP) 8-0, Alex Williams (9 IP) vs. Arizona State (4/8/22) A Shutout (7+ IP) 8-0, Alex Williams (9 IP) vs. Arizona State (4/8/22) A Shutout (7+ IP) 8-0, Alex Williams (9 IP) vs. Arizona State (4/8/22) A No-Hitter (5+ IP) Chad Hutchinson (5 IP - Rain) at Fresno State (2/198) A No-Hitter (5+ IP) Was Swept in Back-to-Back Series (3+ Games) 3-0 at #6 Arizona State (3/27-3-0 vs. Arizo			3-0 at #16/#11 Arizona (3/19 - 3/21/22)
A Complete Game (9+ IP) Alex Williams (9 IP) vs. USC (5/19/22) A Complete Game (9+ IP) Alex Williams (9 IP) vs. USC (5/19/22) A Complete Game (9+ IP) Alex Williams (9 IP) vs. USC (5/19/22) A Shutout (9+ IP) 8-0, Alex Williams (9 IP) vs. Arizona State (4/8/22) A Shutout (7+ IP) 8-0, Alex Williams (9 IP) vs. Arizona State (4/8/22) A Shutout (7+ IP) 8-0, Alex Williams (9 IP) vs. Arizona State (4/8/22) A Shutout (7+ IP) Tommy O'Rourke (2 IP), Max Meier (2 IP), Justin Moore (2 IP) Ryan Bruno (1 IP), Braden Montgomery (1 IP) & Cody Jensen (1 IP) Ryan Bruno (1 IP), Braden Montgomery (1 IP) & Cody Jensen (1 IP) 3-0 us Swept in 3+ Consecutive Series (3+ Games) 3-0 us Was Swept in 3+ Consecutive Series (3+ Games) 19-0 at Santa Clara (5/17/22) 4 No-Hitter (5+ IP) Chad Hutchinson (5 IP - Rain) at Fresno State (2/1/98) A No-Hitter (5+ IP) 3-0 vs. Washington (4/2 Was Swept in a Pac-12 Series (3+ Games) 3-0 us the Arizona State (3/19-18-18-18-18-18-18-18-18-18-18-18-18-18-		5	Was Swept in Back-to-Back Series (3+ Games)
A Complete Game (7+ IP) Alex Williams (9 IP) vs. USC (5/19/22) A Shutout (9+ IP) 8-0, Alex Williams (9 IP) vs. Arizona State (4/8/22) A Shutout (7+ IP) 5-0 at Santa Clara (5/17/22) A Shutout (7+ IP) 8-0, Alex Williams (9 IP) vs. Arizona State (4/8/22) A Shutout (7+ IP) 5-0 at Santa Clara (5/17/22) A Shutou			3-0 at #6 Arizona State (3/27 - 3/29/15) 3-0 vs. Washington (4/2 - 4/4/15)
A Shutout (9+ IP) 8-0, Alex Williams (9 IP) vs. Arizona State (4/8/22) A Shutout (7+ IP) 8-0, Alex Williams (9 IP) vs. Arizona State (4/8/22) A Shutout (7+ IP) 8-0, Alex Williams (9 IP) vs. Arizona State (4/8/22) A Shutout (7+ IP) 8-0, Alex Williams (9 IP) vs. Arizona State (4/8/22) A Shutout (7+ IP) 8-0, Alex Williams (9 IP) vs. Arizona State (4/8/22) A Shutout (7+ IP) 10mmy 0'Rourke (2 IP), Max Meier (2 IP), Justin Moore (2 IP) 3-0 at #6 Arizona State (3/27-3-19-0) 3-0 vs. Arizona (3/20-3-19-0) 3-0 vs. Arizona (3/20-3-19-0) 3-0 vs. Arizona (3/20-3-19-0) 3-0 at #6 Arizona State (2/17-22) 4 Shutout (7+ IP) 10mmy 0'Rourke (2 IP), Max Meier (2 IP), Justin Moore (2 IP) 3-0 at #6 Arizona State (3/27-3-19-0) 3-0 at #6 Arizona State (3/27-3-19-0) 3-0 at #6 Arizona (3/20-3-19-0) 3-0 at #6 Arizona State (3/27-3-19-0) 3-0 at #6			
A Shutout (7+ IP) 8-0, Alex Williams (9 IP) vs. Arizona State (4/8/22) A No-Hitter (5+ IP) Chad Hutchinson (5 IP - Rain) at Fresno State (2/1/98) A No-Hitter (5+ IP)	A Shutout (9+ IP) 8-0, Alex Williams (9 IP) vs. Arizona State (4/8/22)		3-0 vs. Arizona (3/20 - 3/22/15
A No-Hitter (5+ IP) Chad Hutchinson (5 IP - Rain) at Fresno State (2/1/98) A No-Hitter (5+ IP) Was Swept in a Pac-12 Series (3+ Games) 3-0 at #16/#11 Arizona (3/19-	Shutout (7+ IP) 8-0, Alex Williams (9 IP) vs. Arizona State (4/8/22)	Ryan Bruno (1 IP), Braden Montgomery (1 IP) & Cody Jensen (1 IP)	3-0 at #6 Arizona State (3/27 - 3/29/15) 3-0 vs. Washington (4/2 - 4/4/15)
Chad Hutchinson (5 IP - Rain) at Fresno State (2/1/98) A No-Hitter (5+ IP) 3-0 at #16/#11 Arizona (3/19 -	A No-Hitter (5+ IP)	19-0 at Santa Clara (5/17/22)	Was Swept in a Pac-12 Series (3+ Games)
		A No-Hitter (5+ IP)	3-0 at #16/#11 Arizona (3/19 - 3/21/22)
A No-Hitter (9 IP) Jason Middlebrook vs. UCLA (5/8/94; GM 2) Chad Hutchinson (5 IP - Rain) at Fresno State (2/1/98) Was Swept in Back-to-Back Pac-12 Series (3+ Games)		Chad Hutchinson (5 IP - Rain) at Fresno State (2/1/98)	
A NO-TRICLET (5.11) Sasori Middle Brook V3. OCEA (5/0/54, GM 2)	IO+ Strikeoute 11 Ouine Matheus at #2 Overes State (4/2/20)		3-0 at #6 Arizona State (3/27 - 3/29/15) 3-0 vs. Washington (4/2 - 4/4/15)
11+ Strikeouts 11, Ouinn Mathews at #3 Oregon State (4/3/22) A Tum-Hitter Alex Williams at #8 Texas Tech (6/12/21) Was Swept in 3+ Consecutive Pac-12 Series (3+ Games)			Was Swept in 3+ Consecutive Pac-12 Series (3+ Games)
<u>12+ Strikeouts</u> 13, Brendan Beck at #8 Texas Tech (6/11/21) 3-0 vs. Arizona (3/20 -	12+ Strikeouts 13, Brendan Beck at #8 Texas Tech (6/11/21)	Λιελ ΤΤΙΙΙΔΙΙΙ 3 ΔΕ πΟ ΤΕΛΟ3 ΤΕΕΙΙ (0/12/21)	3-0 vs. Arizona (3/20 - 3/22/15)
20 Stimestic 20, 5 ferradin 5 cm (5/12/21)			3-0 at #6 Arizona State (3/27 - 3/29/15) 3-0 vs. Washington (4/2 - 4/4/15)
14+ Strikeouts 15, Mark Appel vs. UNLV (3/8/13) 15+ Strikeouts 15, Mark Appel vs. UNLV (3/8/13)			- 10. 100 mg/mg/ 1/1/ 1/1/
16+ Strikeouts 16, Jason Young vs. Arizona State (3/5/99)			

# #	PHABETICAL ROSTER NAME	POSITION	В/Т	CLASS	#	2 STANFORD NUMER NAME	POSITION		WEIGHT	B/T	CLASS		HOM	IETOWN / LA	AST SCHOOL
3	Brett Barrera	INF	R/R	JR	1	Owen Cobb	INF	6-2	193	Jr.	R/R	5			ttle Academy
27	Temo Becerra	INF	R/R	FR	2	Drew Bowser	INF	6-4	220	So.	R/R	Los A	ngeles,	Calif. / Harva	ard-Westlake
14	Brett Blair	INF/OF	R/R	FR	4	Saborn Campbell	OF	5-11	185	Fr.	R/R	Bloomfield I	Hills, Mi	ch. / Detroit	Country Day
2	Drew Bowser	INF	R/R	SO SO	5	Austin Kretzschmar	INF	5-11	197	Sr.	R/R			, ,	Helix Charter
34	Ryan Bruno	LHP	L/L	SO DC ED	6	Braden Montgomery		6-1	207	Fr.	S/R	1			dison Central
46 15	Jaden Bruno Grant Burton	RHP OF	R/R R/L	RS FR SR	7	Brock Jones	OF	6-0	197	Jr.	L/L				f. / Buchanan
1	Saborn Campbell	OF	R/R	FR	10	Adam Crampton	INF	6-1	183	Jr.	R/R				Dakland Tech
1	Owen Cobb	INF	R/R	JR	11	Alberto Rios	C	6-0	197	So.	R/R	E			. John Bosco
10	Adam Crampton	INF	R/R	JR	12	Tommy Troy Justin Moore	INF/OF RHP	5-10 6-5	195 235	So. R-Jr.	R/R			,	f. / Los Gatos
23	Joey Dixon	RHP	R/R	SO	15	Grant Burton	OF	6-2	235	Sr.	R/R R/L				s / Vandegrift if. / Mater Dei
49	Drew Dowd	LHP	L/L	SO	16	Vincent Martinez	C	6-2	239	Sr.	R/R				/ San Marcos
20	Nathan Fleischli	RHP	R/R	JR	18	Cody Jensen	RHP	6-2	191	R-Jr.	R/R		Jan M	,	Calif. / Jesuit
19	Henry Gargus	INF/OF	L/L	JR	19	Henry Gargus	INF/OF	6-0	225	Jr.	L/L				Wash. / Davis
31	Carter Graham	INF	R/R	SO	20	Nathan Fleischli	RHP	6-4	225	Jr.	R/R	Ath	erton.		d Heart Prep
24	Trevor Haskins	INF	R/R	FR	21	Charlie Saum	С	5-11	186	Fr.	R/R			,	ousand Oaks
29	Cole Hinkelman	OF	L/R	JR	22	Eddie Park	OF	6-1	187	So.	L/L	:	San Jos	e, Calif. / Va	lley Christian
25 18	Kody Huff Cody Jensen	C RHP	R/R R/R	JR RS JR	23	Joey Dixon	RHP	6-2	192	So.	R/R		South	Jordan, Uta	ah / Bingham
7	Brock Jones	OF	L/L	JR	24	Trevor Haskins	INF	6-0	176	Fr.	R/R	:	San Jos	e, Calif. / Va	lley Christian
5	Austin Kretzschmar	INF	R/R	SR	25	Kody Huff	C	5-10	198	Jr.	R/R		S	cottsdale, A	riz. / Horizon
42	Joe Lomuscio	OF	R/L	GR	26	Quinn Mathews	LHP	6-4	192	Jr.	L/L		Aliso	Viejo, Calif.	/ Aliso Niguel
40	Nicolas Lopez	LHP	R/L	RS JR	27	Temo Becerra	INF	5-11	162	Fr.	R/R			,	f. / Buchanan
16	Vincent Martinez	C	R/R	SR	28	Alex Williams	RHP	6-3	220	Sr.	L/R	Castro V	,,	,	ood Christian
26	Quinn Mathews	LHP	L/L	JR	29	Cole Hinkelman	OF	6-5	221	Jr.	L/R				ash. / Skyline
45	Max Meier	RHP	L/R	JR	30	Brandt Pancer	RHP	6-0	188	So.	R/R				orth Gwinett
6	Braden Montgomery	OF/RHP	S/R	FR	31	Carter Graham	INF	6-2	226	So.	R/R	Los Angeles,			
13	Justin Moore	RHP	R/R	RS JR	33	Brett Barrera	INF	6-1	217	Jr.	R/R	Rancho Cuca	_		-
50	Gavin Nalu	LHP	L/L	FR	34	Ryan Bruno	LHP	6-3	220	So.	L/L				ritage School
37	Tommy O'Rourke	RHP	R/R	SO	36	Ty Uber	RHP	6-3	230	Fr.	R/R			,	/ Ponderosa
30	Brandt Pancer	RHP	R/R	SO	37	Tommy O'Rourke	RHP	6-3	202	So.	R/R	М			ton Hall Prep
22	Eddie Park	OF	L/L	SO	39	Jake Sapien	RHP/INF	6-2	204	Fr.	R/R				ıhach Colony
11	Alberto Rios	C	R/R	SO	40	Nicolas Lopez	LHP	6-4	206	R-Jr.	R/L				inipero Serra
39	Jake Sapien	RHP/INF	R/R	FR	41	Matt Swartz	LHP	6-4	222	R-So.	L/L		_		Calif. / Edison
21	Charlie Saum	С	R/R	FR	42	Joe Lomuscio	OF	5-11	172	Gr.	R/L	West Roxbu			Latin School
41	Matt Swartz	LHP	L/L	RS SO	44	Brett Blair	INF/OF	5-10	209	Fr.	R/R	Dala			a. / Buchholz
12 36	Tommy Troy Ty Uber	INF/OF RHP	R/R	SO FR	45	Max Meier	RHP	6-2	219	Jr.	L/R				nce Academy
36 28	Alex Williams	RHP	R/R L/R	SR	46	Jaden Bruno	RHP	6-3	218	R-Fr.	R/R	wellington,			ritage School
20	Alex Williams	KHE	L/ K	3K	49 50	Drew Dowd Gavin Nalu	LHP LHP	6-2 5-11	203 197	So. Fr.	L/L L/L	La			inipero Serra dral Catholic
co	ACHING STAFF				30	Gaviii Natu	LIII	J-11	131	11.	L/L	La	mesa, c	Jain. / Catrie	diai Catrionic
8	David Esquer	Clark & Elizabeth N	lelson Direct	or of Baseball	PRO	NUNCIATIONS									
		Stanford '87		5th Year		no Becerra	TFF-N	10 BUH-SA	RF-IIH	loe I	omuscio			_O-MOO-SH	F-OH
17	Thomas Eager	Kathy Wolff Ass	istant Bas	eball Coach		w Bowser		BOWZER			Meier			MYER	2 011
		Pitching Coa	ch	5th Year		orn Campbell		SAY-BORN			n Nalu			NAY-LOC)
3	Steve Rodriguez	Assistant Coa	ach	3rd Year		id Esquer		ESS-KERR			dt Pance	r		PAN-SEF	
		Third Base Co				han Fleischli		FLY-SHLEE		Jake	Sapien			SAPE-E-E	N
14	Andre Mercurio	Assistant Coa		1st Year	Cole	e Hinkelman	Н	IN-KULL-M	IEN	Char	lie Saum			SOM	
		First Base Co	ach		Aus	tin Kretzschmar	ŀ	KRETCH-MA	ΑR	Ty Ul	ber			YOU-BE	₹
em	PPORT STAFF				l										
	ector of Operations	Jeanette Mor	raanti		1										
	, Technology & Analytics Coordinato		gariti			CHERS					LDERS				
	orts Performance	Gunnar Cede	rberg		11	Alberto Rios	SO	R/R			Owen Co		JR	R/R	
	orts Medicine	John Ursone	_		16	Vincent Martinez	SR	R/R			Drew Bo		SO	R/R	
	demic Services	Nick Combo			21	Charlie Saum	FR	R/R				etzschmar	SR	R/R	
Spc	orts Equipment	Frankie Mand	ca		25	Kody Huff	JR	R/R			Adam Cr		JR	R/R	
•					1						Tommy 1	•	SO.	R/R	
						T-HANDED PITCHERS					Henry Ga	0	JR	L/L	
RO:	STER BY CLASS				26	Quinn Mathews	JR	L/L			Trevor H		FR	R/R	
Fre	shmen	<u>Juniors</u>			34	Ryan Bruno	SO DC ID	L/L			Temo Be		FR	R/R	
4	Saborn Campbell		n Cobb		40	Nicolas Lopez	RS JR	R/L			Carter G		SO ID	R/R	
6	Braden Montgomery		k Jones		41	Matt Swartz	RS SO	L/L			Brett Bar		JR	R/R	
21	Charlie Saum		n Crampt	ton	49	Drew Dowd	SO ED	L/L			Jake Sap		FR	R/R	
24	Trevor Haskins		n Moore		50	Gavin Nalu	FR	L/L		44	Brett Bla	11	FR	R/R	
27	Temo Becerra		Jensen		PIC	HT-HANDED PITCHER	06			OUT	IELDERS	:			
36	Ty Uber		y Gargus		6 RIG	Braden Montgomery		S/R				ampbell	FR	R/R	
39 44	Jake Sapien Brett Blair		an Fleisc Huff	.iiU	13	Justin Moore	RS JR	R/R				.ampbeแ lontgomery *	FR	S/R	
44 46	Jaden Bruno		r ⊓uп n Mathe\	NS	18	Cody Jensen	RS JR	R/R			Brock Jo		JR	L/L	
50	Gavin Nalu		Hinkelm		20	Nathan Fleischli	JR	R/R			Tommy 1		SO	R/R	
			Barrera		23	Joey Dixon	SO	R/R			Grant Bu	•	SR	R/L	
<u>So</u> r	homores		las Lopez	7	28	Alex Williams	SR	L/R			Henry Ga		JR	L/L	
2	Drew Bowser		Meier		30	Brandt Pancer	SO	R/R			Eddie Pa	0	SO	L/L	
11	Alberto Rios				36	Ty Uber	FR	R/R			Cole Hin		JR	L/R	
12	Tommy Troy	<u>Seniors</u>			37	Tommy O'Rourke	SO	R/R			Joe Lom		GR	R/L	
22	Eddie Park	5 Austi	n Kretzso	chmar	39	Jake Sapien *	FR	R/R			Brett Bla		FR	R/R	
23	Joey Dixon	15 Gran	t Burton		45	Max Meier	JR	L/R						,	
30	Brandt Pancer		ent Marti	nez	46	Jaden Bruno	RS FR	R/R							
31	Carter Graham	28 Alex	Williams		1										
34	Ryan Bruno				* - L	isted at Multiple Posit	ions								
37	Tommy O'Rourke	Graduate			1	•									
41	Matt Swartz	42 Joe l	omuscio)	1										

49 Drew Dowd



OWEN COBB JR | INF | 6-2 | 193 | R/R SEATTLE. WASH.



DREW BOWSERSO | INF | 6-4 | 220 | R/R
LOS ANGELES. CALIF.



SABORN CAMPBELL FR | OF | 5-11 | 185 | R/R BLOOMFIELD HILLS, MICH.



AUSTIN KRETZSCHMAR SR | INF | 5-11 | 197 | R/R LA MESA. CALIF.



BRADEN MONTGOMERY FR | OF/RHP | 6-1 | 207 | S/R MADISON. MISS.



BROCK JONES
JR | OF | 6-0 | 197 | L/L
FRESNO. CALIF.



ADAM CRAMPTON
JR | INF | 6-1 | 183 | R/R
OAKLAND. CALIF.



ALBERTO RIOS SO | C | 6-0 | 197 | R/R BELLFLOWER, CALIF.



TOMMY TROY
SO | INF/OF | 5-10 | 195 | R/R
LOS GATOS. CALIF.



JUSTIN MOORE RS JR | RHP | 6-5 | 235 | R/R AUSTIN. TEXAS



GRANT BURTON SR | OF | 6-2 | 215 | R/L DANA POINT, CALIF.



VINCENT MARTINEZ SR | C | 6-2 | 239 | R/R SAN MARCOS, CALIF.



CODY JENSEN
RS JR | RHP | 6-2 | 191 | R/R
ROSEVILLE. CALIF.



HENRY GARGUS
JR | INF/OF | 6-0 | 225 | L/L
YAKIMA. WASH.



NATHAN FLEISCHLI JR | RHP | 6-4 | 225 | R/R ATHERTON, CALIF.



CHARLIE SAUM FR | C | 5-11 | 186 | R/R THOUSAND OAKS, CALIF.



EDDIE PARKSO | OF | 6-1 | 187 | L/L
SAN JOSE, CALIF.



JOEY DIXONSO | RHP | 6-2 | 192 | R/R
SOUTH JORDAN, UTAH



TREVOR HASKINS FR | INF | 6-0 | 176 | R/R SAN JOSE, CALIF.



KODY HUFF JR | C | 5-10 | 198 | R/R SCOTTSDALE, ARIZ.



QUINN MATHEWSJR | LHP | 6-4 | 192 | L/L
ALISO VIEJO, CALIF.



TEMO BECERRA FR | INF | 5-11 | 162 | R/R CLOVIS. CALIF.



ALEX WILLIAMS
SR | RHP | 6-3 | 220 | L/R
CASTRO VALLEY. CALIF.



COLE HINKELMAN JR | OF | 6-5 | 221 | L/R SAMMAMISH. WASH.



BRANDT PANCER SO | RHP | 6-0 | 188 | R/R SUWANEE. GA.



CARTER GRAHAM SO | INF | 6-2 | 226 | R/R LOS ANGELES. CALIF.



BRETT BARRERA

JR | INF | 6-1 | 217 | R/R
RANCHO CUCAMONGA. CALIF.



RYAN BRUNO SO | LHP | 6-3 | 220 | L/L WELLINGTON. FLA.



TY UBER
FR | RHP | 6-3 | 230 | R/R
CAMERON PARK. CALIF.



TOMMY O'ROURKE SO | RHP | 6-3 | 202 | R/R MORRISTOWN. N.J.



JAKE SAPIEN
FR | RHP/INF | 6-2 | 204 | R/R
ATWATER. CALIF.



NICOLAS LOPEZ
RS JR | LHP | 6-4 | 206 | R/L
REDWOOD CITY. CALIF.



MATT SWARTZ
RS SO | LHP | 6-4 | 222 | L/L
HUNTINGTON BEACH. CALIF.



JOE LOMUSCIO
GR | OF | 5-11 | 172 | R/L
WEST ROXBURY. MASS.



BRETT BLAIR FR | INF/OF | 5-10 | 209 | R/R GAINESVILLE. FLA.



MAX MEIER

JR | RHP | 6-2 | 219 | L/R

BELMONT, MASS.



JADEN BRUNO RS FR | RHP | 6-3 | 218 | R/R WELLINGTON, FLA.



DREW DOWD SO | LHP | 6-2 | 203 | L/L BELMONT, CALIF.



GAVIN NALUFR | LHP | 5-11 | 197 | L/L
LA MESA, CALIF.



DAVID ESQUERCLARKE & ELIZABETH NELSON
DIRECTOR OF BASEBALL



THOMAS EAGER KATHY WOLFF ASSISTANT BASEBALL COACH



STEVE RODRIGUEZ ASSISTANT COACH



ANDRE MERCURIO ASSISTANT COACH



JEANETTE MORGANTI DIRECTOR OF BASEBALL OPERATIONS



CJ BAKER VIDEO, TECHNOLOGY & ANALYTICS COORDINATOR



2022 NCAA Division I Baseball Championship

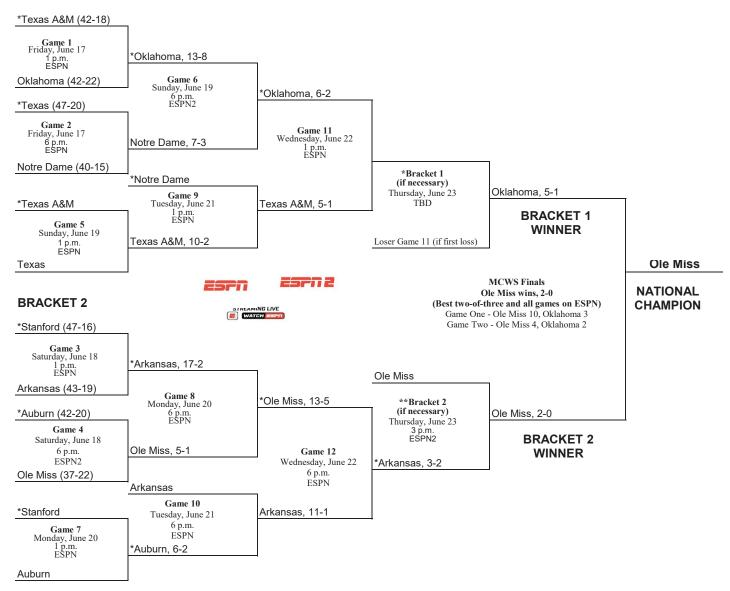
Regionals June 3-6 *Campus or Neutral Sites Double Elimination First-Round Pairings #3 UC Santa Barbara (43 - 12) #4 Southeastern La. (30 - 29) #2 Wake Forest (40 - 17 - 1) #1 *Southern Miss. (43 - 16) #4 Army West Point (31 - 23) #1 *North Carolina (38 - 19) #4 New Mexico St. (24 - 32) #1 *Oklahoma St. (39 - 20) #3 Grand Canyon (41 - 19) #3 Kennesaw St. (35 - 26) #4 Binghamton (22 - 28) #4 Missouri St. (30 - 27) #1 *Miami (FL) (39 - 18) #1 *Oregon St. (44 - 15) #1 *Stanford (41 - 14) #3 San Diego (36 - 18) #1 *Maryland (45 - 12) #2 Texas St. (45 - 12) #3 Florida St. (33 - 23) #2 Vanderbilt (36 - 21) #2 Arkansas (38 - 18) #1 *Auburn (37 - 19) #4 Canisius (29 - 23) #3 Ole Miss (32 - 22) #4 Hofstra (30 - 21) #2 Georgia (35 - 21) #2 Arizona (37 - 23) #3 UConn (46 - 13) #2 UCLA (38 - 22) #3 VCU (40 - 18) #4 LIU (37 - 19) #2 LSU (38 - 20) Super Regionals June 10-12 or June 11-13 *Campus or Neutral Sites Best-of-Three Games Ole Miss 10, Southern Miss. 0 Ole Miss 5, Southern Miss. 0 Auburn 7, Oregon St. 5 Oregon St. 4, Auburn 3 June 13 - 7:30 p.m. (ESPN2) UConn 13, Stanford 12 Stanford 8, UConn 2 June 13 - 4 p.m. (ESPN2) 'Southern Miss. (47-17) North Carolina (42-20) Arkansas 4, North Carolina 1 Arkansas 4, North Carolina 3 All times are Eastern All times are Eastern All times are Eastern All times are Eastern Arkansas won 2-0 Ole Miss leads 1-0 Oregon St. (47-16) Auburn leads 1-0 Series tied 1-1 'Stanford (45-15) 4rkansas (41-19) Ole Miss (35-22) JConn (49-14) Auburn (40-19) Arkansas (43-19) Stanford (47-16) Ole Miss (37-22) Men's College World Series (MCWS)
June 17-26/17
Omaha, Nebraska
Double Elimination
First-Round Pairings
Best-of-Three McWS Finals Auburn (42-20) STREAMING LIVE CHAMPIONSHIP BASEBAI 2022 DIVISION I National Top 16 Seeds **14.** Auburn (37-19) **15.** Maryland (45-12) **16.** Ga. Southern (40-18) Nem. Don't Bet On It. North Carolina (38-19)
 Southern Miss. (43-16) 7. Oklahoma St. (39-20) 8. East Carolina (42-18) 9. Texas (42-19) 4. Virginia Tech (41-12) 12. Louisville (38-18-1) 5. Texas A&M (37-18) SQUEEZE PLAY 3. Oregon St. (44-15) Miami (FL) (39-18) 1. Tennessee (53-7) 2. Stanford (41-14) 13. Florida (39-22) NCAA ***** Men's College World Series (MCWS)
June 17-26/27
Omaha, Nebraska
Double Elimination
First-Round Pairings
Best-of-Three McWS Finals lotre Dame (40-15) exas A&M (42-18) Oklahoma (42-22) exas (47-20) Super Regional Chan Super Regionals June 10-12 or June 11-13 *Campus or Neutral Sites Best-of-Three Games Oklahoma 5, Virginia Tech 4 Virginia Tech 14, Oklahoma 8 Oklahoma 11, Virginia Tech 2 nercial use without the Notre Dame, 8, Temessee 6 Tennessee 12, Notre Dame 4 Notre Dame 7, Tennessee 3 East Carolina 13, Texas 7 Texas 9, East Carolina 8 Texas 11, East Carolina 1 Texas A&M 5, Louisville 4 Texas A&M 4, Louisville 3 East Carolina (45-19) /irginia Tech (44-12) Notre Dame won 2-1 All times are Eastern All times are Eastern All times are Eastern Notre Dame (38-14) Fexas A&M (40-18) Texas A&M won 2-0 All times are Eastern ouisville (42-19-1) Oklahoma won 2-1 ennessee (56-7) Texas won 2-1 Oklahoma (40-21) exas (45-19) © 2022 National Collegiate Athletic Association. No c NCAA's written permission. #3 Coastal Carolina (36 - 18 - 1) Regionals June 3-6 *Campus or Neutral Sites Double Elimination #4 Southeast Mo. St. (37 - 20) #4 UNC Greensboro (34 - 28) #1 *Ga. Southern (40 - 18) #2 Louisiana Tech (42 - 19) #1 *East Carolina (42 - 18) #1 *Virginia Tech (41 - 12) #1 *Louisville (38 - 18 - 1) #2 Georgia Tech (34 - 22) #4 Central Mich. (42 - 17) #1 *Texas A&M (37 - 18) #4 Oral Roberts (38 - 18) #4 Alabama St. (34 - 23) #2 Notre Dame (35 - 14) First-Round Pairings #3 Texas Tech (37 - 20) #1 *Tennessee (53 - 7) #4 Coppin St. (24 - 28) #2 Oklahoma (37 - 20) #4 Wright St. (30 - 25) #3 Campbell (40 - 17) #3 Columbia (30 - 16) #3 Louisiana (36 - 21) #4 Air Force (30 - 27) #2 Gonzaga (36 - 17) #2 Virginia (38 - 17) #3 Michigan (32 - 26) #3 DBU (34 - 22 - 1) #2 Oregon (35 - 23) #1 *Florida (39 - 22) #3 Liberty (37 - 21) #1 *Texas (42 - 19) #2 TCU (36 - 20)

* Host Institution



2022 NCAA Men's College World Series Charles Schwab Field Omaha - Omaha, Nebraska June 17-26/27

BRACKET 1



All times Central and subject to change. *Home Team

*Bracket 1 will be necessary if the winner of Game 9 also wins Game 11. If it is the only game scheduled for that day, the game will tentatively start at 6 p.m. If there are two games for that day, the game will tentatively start at 1 p.m.

**Bracket 2 will be necessary if the winner of Game 10 also wins Game 12. If it is the only game scheduled for that day, the game will tentatively start at 6 p.m. If there are two games for that day, the game will tentatively start at 6 p.m.

#MCWS Finals Game 3 will be necessary if the winner of MCWS Finals Game 1 loses MCWS Finals Game 2.

