C UNRIVALED PSECU	1/12/22 - 3:30 P.N	п.
GAME #10	vs.	PENNISTATE
916 WINS (7th in Nation)		
51 BOWL GAMES (10th in Nation)	University Park, Pa. Beaver Stadium (106,572)	
30 BOWL WINS (6th in Nation)	Series: Penn State Leads, 41-3-1	BIG
101 FIRST-TEAM ALL-AMERICANS	Last Meeting: Penn State, 31-14 November 6, 2021	
#14/15/14 PENN STATE NITTANY LIONS 7-2, 4-2 Big Ten H: 4-1, A: 3-1, N: 0-0 Head Coach: James Franklin (East Stroudsburg '95) Record at Penn State (9th season): 74-36 (.673) Career Record (12th season): 98-51 (.658) vs. Maryland	FOX       PxP: Tim Brando         Analyst: Spencer Tillman       PxP: Steve Jones         Analyst: Jack Ham       Sideline: Brian Tripp         Local: 99.5 & 103.7 FM/1450 AM       Web: GoPSUports.com         Sirius/XM/Internet: 156/195/957       Strius/XM/Internet: 156/195/957	<b>#-/RV/- MARYLAND</b> 6-3, 3-3 Big Ten H: 4-1, A: 2-2, N: 0-0 Head Coach:
SCHEDULE/RESULTS           Image: Section 2016         Image: Section 2016	BY THE NUMBERS 1,101 Sean Clifford has 1,101 career passing yards in three previous games against Maryland. 16	SCHEDULE/RESULTS           Image: Schedule of the state         Image: Schedule of the sta
10.15         10/10         at Michigan* (5/4)         L, 17-41         FOX           10.22         16/16         Minnesota* (RV/-)         W, 45-17         ABC           10.29         13/13         Ohio State* (2/2)         L, 31-44         FOX           11.5         16/16/15         at Indiana*         W, 45-14         ABC           11.12         14/15/14         Maryland* (-/RV/-)         3:30 p.m.         FOX           11.19         at Rutgers*         noon/3:30 p.m.         BTN           11.26         Michigan State*	The Nittany Lions recorded a program-record-tying 16 tackles for loss at Indiana. Penn State had 11 different players record at least one tackle for loss against the Hoosiers.	10.8         RV/RV         Purdue* (RV/RV)         L, 29-31         BTN           10.15         RV/RV         at Indiana*         W, 38-33         ESPN2           10.22         RV/RV         Northwestern*         W, 31-24         BTN           11.5         RV/RV-         at Wisconsin*         L, 10-23         BTN           11.12         -/RV/-         at Penn State* (14/15/14)         3:30 p.m.         FOX           11.19         Ohio State* (2/2/2)         noon/3:30 p.m.         ABC           11.26         Rutgers*
* - B1G game Rankings: AP/Coaches/CFP	<b>8 x 2</b> Kaytron Allen and Nicholas Singleton each have eight rushing	* - B1G game Rankings: AP/Coaches/CFP

touchdowns this season, tied for the PSU freshman record.

BREAKDOWN Penn State:

Marvland:

Penn State

Maryland:

Penn State

Maryland:

Penn State

Maryland:

FBS

93

30

50

72

38

101

97

16

47

52

26

32

37

52

50

34

59

80

**RANKINGS** COMPARISON

Conf

RUSHING

PASSING

RECEIVING

DEFENSE

PSU

36.7 32.8

63.4

235.0

265.

18.1

6.

73.5

127.

171.0

34.4

2.6

362.1

436.7

+5

13.71

13.31

Nicholas Singleton

Roman Hemby

Taulia Tagovailoa

Parker Washington

Stat

3rd Down Offense Pct

3rd Down Defense Pct.

Completion Pct.

Passing Defense

Passing Offense

Kick Return Avg.

Punt Return Avg.

Red Zone Defense Red Zone Offense

Rushing Defense

Rushing Offense

Scoring Defense

Scoring Offense

Team Sacks

Time of Possession Total Defense

**Total Offense** 

Turnover Margin

**Explosive Play Offense Pct** 

Explosive Play Defense Pct.

Sean Clifford

**Rakim Jarrett** 

Ji'Ayir Brown

Beau Brade

# **INSIDE** THE GAME

#### PENN STATE HOST MARYLAND FOR BIG CONTEST

- OPENING KICK: No. 14/15/15 Penn State welcomes -/RV/- Maryland for a Big Ten matchup on Saturday at Beaver Stadium. Kickoff is set for 3:30 p.m. on FOX. The 2022 Penn State football season is presented by PSECU.
- SERIES HISTORY: Penn State meets Maryland for the 46th time in program history. The Nittany Lions own a 41-3-1 advantage in the all-time series. Penn State earned a 31-14 win over the Terrapins last year in College Park. Sean Clifford threw for 363 yards and three touchdowns. Jahan Dotson hauled in 11 catches for 242 yards and three scores. Ji'Ayir Brown helped seal the game with an 87-yard pick-six.
- STOPS BEHIND THE LINE: Penn State tied a program record with 16 tackles for loss against Indiana. The Nittany Lions matched the mark set in 2018 against Kent State. Penn State also recorded six sacks. The Nittany Lions recorded eight tackles for loss and three sacks in the first quarter and finished the first half with 13 tackles for loss. Eleven different Nittany Lions recorded a tackle for loss, the most in a game for Penn State since the tackle for loss became an official stat. On the season, 21 different Nittany Lions have at least a full tackle for loss and 12 have at least one sack.
- FORCING TAKEAWAYS: The Nittany Lions forced three takeaways against the Hoosiers, all interceptions. Dani Dennis-Sutton, Daequan Hardy and Kalen King each had a pick. The three interceptions preceded three Penn State touchdown drives. Penn State has forced 17 takeaways this season, including 10 interceptions and seven fumble recoveries.
- FRESHMAN RBS FIND THE END ZONE: Kaytron Allen scored on runs of 11, 6 and 6 yards against Indiana, while Nicholas Singleton scored on a 1-yard run. Both freshmen raised their season total to eight rushing touchdowns, tying the Penn State freshman record, set by Noah Cain in 2019. Allen's three rushing scores against Indiana are the most by a PSU freshman since Austin Scott's three against Kent State in 2003.
- THE OPPOSITION: Maryland is 6-3 overall and 3-3 in Big Ten action. The Terrapins fell 23-10 at Wisconsin last Saturday. Maryland was held to 189 total yards. Taulia Tagovailoa threw for 77 yards and connected on a 5-yard touchdown with Tai Felton. Roman Hemby rushed for 66 yards. Beau Brade led Maryland with seven tackles, while Greg China-Rose had two sacks and Tommy Akingbesote added a sack.

# TABLE OF CONTENTS

Page 2	Quick Facts/National Polls/This Day in History
Page 3	Opponent Tracker/B1G/Media Info
Page 4-6	Head Coach James Franklin
Page 7	Maryland Scouting Report/Series History
	Team Notes
	Penn State vs. the Big Ten/PSU vs. B1G West
	Milestone Watch
9	At the Start/Record Breakdown
10	Historic Series/2022 Captains
11	National Nits
Page 12-23	Position Notes
12	Offensive Notes/Season Honors

13. Quarterbacks/Academic Success/Welcome To The Game Kaytron Allen/Tight Ends Winningest Programs/Pronunciations Wide Receivers/Coaching Staff POTW 18.....Parker Washington/Offensive Line 20.....Defensive Line/Coaching Staff Notes Assistant Coaches 21.....Cornerbacks/Joey Porter, Jr.

22       Linebackers/Safeties/Ji'Ayir Brown         23       2022 HOF Ballot/Special Teams/Barney Amor         Page 24-27       Numerical Roster/Alphabetical Roster         Page 28-31       Records Watch         Page 32-40       Game Recaps         Page 41-55       Player Bios         Page 60-68       Game-By-Game Statistics         Page 60-68       Long Plays         Page 71       Start Chart         Page 72       Participation		
23       2022 HOF Ballot/Special Teams/Barney Amor         Page 24-27       Numerical Roster/Alphabetical Roster         Page 28-31       Records Watch         Page 32-40       Game Recaps         Page 41-55       Player Bios         Page 56-59       Season Statistics         Page 60-68       Game-By-Game Statistics         Page 69-70       Long Plays         Page 72       Participation		
	23         2022 H           Page 24-27         Page 28-31           Page 28-31         Page 32-40           Page 32-40         Page 41-55           Page 65-59         Page 60-68           Page 60-68         Page 69-70           Page 71         Page 72	OF Ballot/Special Teams/Barney Amor Numerical Roster/Alphabetical Roster Game Recaps Player Bios Season Statistics Game-By-Game Statistics Start Chart Participation

112 for 679 yds (75.5 ypg; 6.1 ypc), 8 TD

121 for 747 yds (83.0 ypg; 6.2 ypc), 7 TD

45 for 597 yds (66.3 ypg; 13.3 ypr), 2 TD

34 for 376 yds (41.8 ypg; 11.1 ypr), 3 TD

60 TT, 3.0 TFL, 2 INT, 2 FF, 4 PBU

FBS

42

105

10

84

44

65

43

28

8

48

48

52 49

68

43

42

59

MD

43.5 42.3 68.6

239.7

260.7

20.3

9.1 77.5 93.8

137.8

164.8

24.0 31.4

2.3 30:33 377.4

425.4

+3 13.71

9.92

162-of-257, 2,045 yds (227.2 ypg), 16 TD/7 INT

181-of-259, 2,078 yds (259.8 ypg), 14 TD/6 INT

52 TT, 4.5 TFL, 2.0 SK, 3 INT, 1 FF, 2 PBU, 4 QBH

Conf

10

10

# **PROGRAM** NOTES

## **RECENT SUCCESS**

Since 2016, Penn State holds a .714 winning percentage, with a record of 60-24, tied for the seventh-best winning percentage among Power Five programs. Penn State has won at least nine games in four of the last six seasons.

# ACADEMIC EXCELLENCE

A total of 552 of Penn State football student-athletes have earned Academic All-Big Ten honors since 1993 for owning at least a 3.0 grade point average and being a letterwinner.

#### **ONE OF NATION'S TOUGHEST HOME** VENUES

Penn State owns a superlative 308-80 (.794) record inside Beaver Stadium, the nation's second-largest facility, which opened in 1960 and has a capacity of 106,572. The Nittany Lions are 37-8 in Beaver Stadium since 2016, an .822 winning percentage, the ninth-best home record among Power Five teams.

# **QUICK FACTS**

# UNIVERSITY

NAME	The Pennsylvania State University
LOCATION	University Park, Pa.
FOUNDED	
ENROLLMENT	
NICKNAME	Nittany Lions
COLORS	Blue & White
CONFERENCE	Big Ten
	NCAA Division I
STADIUM	Beaver Stadium (106,572)
STADIUM SURFACE	Natural Grass
PRESIDENT	Dr. Neeli Bendapudi
V.P. FOR INTERCOLLEGIATE	ATHLETICSDr. Patrick Kraft
HEAD COACH	James Franklin (9th Season)
FOOTBALL OFFICE	
TICKET OFFICE	1-800-NITTANY

# **FOOTBALL HISTORY**

FIRST YEAR	
ALL-TIME RECORD (135th Season)	
	7th in victories
ALL-TIME BOWL RECORD	
	6th in bowl victories
YEARS IN POSTSEASON PLAY	
	10th in bowl appearances
BEAVER STADIUM RECORD	

# ASSISTANT COACHES

ASSISTANT	COACHES
MANNY DIAZ	Florida State; 1995
Defensive Coord	inator/Linebackers (1st Season)
MIKE YURCICH	California (Pa.); 1999
Offensive Coordina	
STACY COLLINS	
Special Teams Coordinator/Outsid	
TY HOWLE	
ANTHONY POINDEXTER	
Co-Defensive Cod	
JOHN SCOTT JR.	
Run-Game Coordina	
JA'JUAN SEIDER	West Virginia: 2000
Co-Offensive Coordina	
TERRY M. SMITH	<b>y</b>
IERRT M. SMITH	
Defensive Recruiting Coordin	
TAYLOR STUBBLEFIELD	
Offensive Recruiting Coordinat	
PHIL TRAUTWEIN	Florida; 2007
CHUCK LOSEY	Vanderbilt; 2002
Assistant AD of Football Performa	nce Enhancement (9th Season)

# **NATIONAL** POLLS

# PENN STATE IN THE POLLS

Date	CFP	AP	COACHES
Preseason	-	RV	RV
Week 2 (9/6)	-	RV	RV
Week 3 (9/11)	-	22	23
Week 4 (9/18)	-	14	15
Week 5 (9/25)	-	11	12
Week 6 (10/2)	-	10	10
Week 7 (10/9)	-	10	10
Week 8 (10/16)	-	16	16
Week 9 (10/23)	-	13	13
Week 10 (10/30, 11/1)	15	16	16
Week 11 (11/6, 8)	-	14	15
Week 12 (11/13, 15)	-	-	-
Week 13 (11/20, 22)	-	-	-
Week 14 (11/27, 29)	-	-	-
Week 15 (12/4)	-	-	-
Final	-	-	-

# **COLLEGE FOOTBALL PLAYOFF**

Rankings will be issued six times in 2022, including Selection Day, Sunday, December 4. The dates were as follows:

- Tuesday, November 1 (7 p.m.)
- Tuesday, November 8 (7 p.m.) •
- Tuesday, November 15 (9 p.m.) .
- Tuesday, November 22 (7 p.m.)
- Tuesday, November 29 (7 p.m.) •
- Sunday, December 4 Selection Day (Noon)

For more information on rankings, the selection committee protocol and voting process, visit collegefootballplayoff.com.

# **COLLEGE FOOTBALL PLAYOFF (11/8)**

Georgia	9-0
Ohio State	9-0
Michigan	9-0
TCU	9-0
Tennessee	8-1
Oregon	8-1
LSU	7-2
USC	8-1
Alabama	7-2
Clemson	8-1
Ole Miss	8-1
UCLA	8-1
Utah	7-2
PENN STATE	7-2
North Carolina	8-1
NC State	7-2
Tulane	8-1
Texas	6-3
Kansas State	6-3
Notre Dame	6-3
Illinois	7-2
UCF	7-2
Florida State	6-3
Kentucky	6-3
Washington	7-2
	Ohio Štate Michigan TCU Tennessee Oregon LSU USC Alabama Clemson Ole Miss UCLA Utah PENN STATE North Carolina NC State Tulane Texas Kansas State Notre Dame Illinois UCF Florida State Kentucky

#### ASSOCIATED PRESS (11/6) 1574 Georgia (62) Ohio State (1) 9-0 9-0 1500 2. 1455 3. Michigan 9-0 4. 9-0 1361 TCII 5. Tennessee 8-1 1339 6. Oregon 8-1 1258 1132 7. LSU 7-2 8. lisc 8-1 1061 9. UCLA 8-1 1040 10. Alabama 7-2 1009 11. Ole Miss 8-1 962 12. Clemson 8-1 938 13. Utah 7-2 881 PENN STATE 14. 7-2 735 15. North Carolina 8-1 676 16. Tulane 8-1 607 17. NC State 7-2 547 18. Texas 399 6-3 19. 8-1 358 Liberty 20. Notre Dame 316 6-3 21. Illinois 7-2 262 22. UCF 7-2 257 23. Kansas State 247 6-3 24. Washington 7-2 187 Florida State 25. 6-3 78

Others receiving votes: Cincinnati 74, Kentucky 61, Coastal Carolina 46, Wake Forest 34, Oklahoma State 21, Baylor 19, Kansas 10, Mississippi State 8, South Carolina 6, Troy 5, UTSA 5, Louisville 3, Oregon State 3, San Jose State 1.

# USA TODAY/AFCA COACHES (11/6)

1.	Georgia (61)	9-0	1572
2.	Ohio State	9-0	1505
3.	Michigan (2)	9-0	1447
4.	TCU	9-0	1355
5.	Tennessee	8-1	1284
6.	Oregon	8-1	1272
7.	USC	8-1	1140
8.	LSU	7-2	1082
9.	Ole Miss	8-1	1056
10.	UCLA	8-1	988
11.	Alabama	7-2	973
12.	Clemson	8-1	896
13.	Utah	7-2	888
14.	North Carolina	8-1	737
15.	PENN STATE	7-2	717
16.	NC State	7-2	568
17.	Tulane	8-1	555
18.	Texas	6-3	368
19.	Liberty	8-1	366
20.	Illinois	7-2	302
21.	UCF	7-2	273
22.	Kansas State	6-3	243
23.	Washington	7-2	175
24.	Kentucky	6-3	173
25.	Notre Dame	6-3	133
Other	's receiving votes:	Coastal Carolina 77, Cincinnati 7	70, Wake Fores

53, Oklahoma State 53, Baylor 46, Florida State 22, Syracuse 20, Kansas 12, Mississippi State 11, Troy 10, Louisville 9, UTSA 6, Pitt 4, Minnesota 4, South Carolina 3, Oregon State 3, Maryland 3, Boise State 1.

# 2022 Opponents in bold

# THIS DAY IN HISTORY

N	017	<b>12 RECORD:</b> 12-4-2 <b>STREAK:</b> W, 1	Year	Site	Result
	UV.	STREAK: W, 1	1949	А	Penn State 28, Temple 7
Year	Site	Result	1955	А	Penn State 34, Rutgers 13
1892	Н	Penn State 18, Bucknell 0	1960	А	Penn State 33, Holy Cross 8
1904	Ν	Penn State 11, Dickinson 0	1966	А	No. 5 Georgia Tech 21, Penn State 0
1906	Н	Penn State 12, Bellefonte Academy 0	1977	Н	No. 9 Penn State 44, Temple 7
1910	Н	Penn State 45, Bucknell 3	1983	Н	Penn State 34, Notre Dame 30
1921	Ν	Penn State 13, Navy 7	1988	Н	Pittsburgh 14, Penn State 7
1927	Н	Penn State 13, NYU 13	1994	А	No. 2 Penn State 35, Illinois 31
1932	А	Temple 13, Penn State 12	2011	Н	No. 19 Nebraska 17, No. 12 Penn State 14
1938	А	Penn State 7, Pennsylvania 7	2016	А	No. 12 Penn State 45, Indiana 31



# **OPPONENT** TRACKER

Purdue (SEPT. 1)	OHIO (SEPT. 10)	AUBURN (SEPT. 17)
Overall: 5-4	Overall: 6-3	Overall: 3-6
Big Ten: 3-3	MAC: 4-1	SEC: 1-5
This Week: at Illinois	This Week: at Miami Ohio (11/8)	This Week: host Texas A&M
Last Week: L, 3-24, vs. Iowa	Last Week: W, 45-24, vs. Buffalo	Last Week: L, 33-39, at Mississippi State
PurdueSports.com	OhioBobcats.com	AuburnTigers.com
CENTRAL MICH. (SEPT. 24)	NORTHWESTERN (OCT. 1)	Michigan (OCT. 15)
Overall: 3-6	Overall: 1-8	Overall: 9-0
MAC: 2-3	Big Ten: 1-5	Big Ten: 6-0
This Week: host Buffalo (11/9)	This Week: at Minnesota	This Week: host Nebraska
Last Week: W, 35-22, at Northern Illinois	Last Week: L, 7-21, vs. Ohio State	Last Week: W, 52-17, at Rutgers
CMUChippewas.com	NUSports.com	MGoBlue.com
MINNESOTA (OCT. 22)	OHIO STATE (OCT. 29)	Indiana (NOV. 5)
Overall: 6-3	Overall: 9-0	Overall: 3-6
Big Ten: 3-3	Big Ten: 6-0	Big Ten: 1-5
This Week: host Northwestern	This Week: host Indiana	This Week: at Ohio State
Last Week: W, 20-13, at Nebraska	Last Week: W, 21-7, at Northwestern	Last Week: L, 14-45, vs. Penn State
GopherSports.com	OhioStateBuckeyes.com	IUHoosiers.com
MARYLAND (NOV. 12)	RUTGERS (NOV. 19)	Michigan State (Nov. 26)
Overall: 6-3	Overall: 4-5	Overall: 4-5
Big Ten: 3-3	Big Ten: 1-5	Big Ten: 2-4
This Week: at Penn State	This Week: at Michigan State	This Week: host Rutgers
Last Week: L, 10-23, at Wisconsin	Last Week: L, 17-52, vs. Michigan	Last Week: W, 23-15, at Illinois
UMTerps.com	ScarletKnights.com	MSUSpartans.com

# **PENN STATE** MEDIA SERVICES

FOOTBALL CONTACTS Greg Kincaid (Primary) Cell: 814-753-2910

Kris Petersen (James Franklin) Cell: 814-883-4581

Paul Marboe Cell: 814-777-7604

Matt Rudisill Cell: 610-844-7310 E-mail: grk5016@psu.edu Twitter: @GoPSUGreg

E-mail: kap18@psu.edu Twitter: @GoPSUKris

E-mail: prm5118@psu.edu Twitter: @pmarboe33

E-mail: mpr5529@psu.edu Twitter: @mrudy26

WEEKLY SCHEDULE

## SUNDAY:

9 a.m. - Updated stats available at GoPSUsports.com.

#### MONDAY:

1:30 p.m. - Game Notes available at GoPSUsports.com.

#### TUESDAY:

12:30 p.m. - Penn State Weekly Press Conference James Franklin available for questions In-Person w/zoom.

#### TUESDAY-WEDNESDAY:

9 a.m. - 2 p.m. - Player Interviews

Selected players available interviews via Zoom. For information, please contact Greg Kincaid in PSU Strategic Communications.

# WEDNESDAY:

Assoc. AD for Strategic Communications:

**Strategic Communications Office:** 

Associate Director:

Assistant Directors:

Admin. Assistant:

Website:

Address:

Times TBA - Practice Availability Media can watch select periods of practice. James Franklin and one player will be available post-practice.

THURSDAY:

6:05 p.m. - "The Penn State Coaches Show Featuring James Franklin Presented by Pepsi" at The Field and broadcast live on the Penn State Sports Network and LionVision on GoPSUsports.com.

SATURDAY:

Postgame: James Franklin and selected players will be available immediately following the game.

Video/audio of Franklin's press conference, following home games, will be available via Penn State Football Media Central.

# 2022 PENN STATE FOOTBALL 3

# **B1G** STANDINGS

BIG TEN			OVERALL			
EAST	W-L	%	W-L	%	AP	USA
Michigan	6-0	1.000	9-0	1.000	2-0	2-0
Ohio State	6-0	1.000	9-0	1.000	2-0	2-0
PENN STATE	4-2	.667	7-2	.778	0-2	0-2
Maryland	3-3	.500	6-3	.667	0-1	0-1
Michigan State	2-4	.333	4-5	.444	1-2	1-2
Rutgers	1-5	.167	4-5	.444	0-2	0-2
Indiana	1-5	.167	3-6	.333	0-2	0-2
WEST	W-L	%	W-L	%	AP	USA
Illinois	4-2	.667	7-2	.778	0-0	0-0
Minnesota	3-3	.500	6-3	.667	0-2	1-1
Purdue	3-3	.500	5-4	.545	1-0	1-0
Wisconsin	3-3	.500	5-4	.545	0-1	0-1
lowa	3-3	.500	5-4	.545	0-2	0-2
Nebraska	2-4	.333	3-6	.333	0-2	0-2
Northwestern	1-5	.167	1-8	.111	0-2	0-2

# BIG TEN SCHEDULE (All Times Eastern)

## Saturday, November 12

Kris Petersen

Cristin Guiher

814-865-1757

GoPSUsports.com

101D Bryce Jordan Center,

University Park, Pa., 16802

Julia Beretta, Korey Blucas

Greg Kincaid, John Hanna, Chelsea Vielhauer

Pat Donghia, Aaron Gaberman, Matt Jackson,

Paul Marboe, Krista Pylant, Matt Rudisill

Indiana at Ohio State, noon (FOX) Rutgers at Michigan State, noon (BTN) Purdue at Illinois, noon (ESPN2) Wisconsin at Iowa, 3:30 p.m. (FS1) Nebraska at Michigan, 3:30 p.m. (ABC) *Maryland at Penn State, 3:30 p.m. (FOX)* Northwestern at Minnesota, 3:30 p.m. (BTN)

# **BIG TEN MEDIA SERVICES**

**BIG TEN CONFERENCE RELEASE/STATISTICS:** The Big Ten Conference football release, with standings and statistics, is available at www.bigten.org.

BIG TEN PLAYERS OF THE WEEK: The Big Ten Conference will be announcing Players of the Week every Monday during the season.

# COLLEGEPRESSBOX.COM

**collegepressbox** is the official media website for Division I football. Access and download game notes, quotes, statistics, media guides, headshots, logos and more for all FBS schools, conferences, postseason games, awards and the College Football Playoff. For access, please register for an account at **collegepressbox.com/register**.

# PENN STATE MEDIA CENTRAL

Notes, Flip Cards, Press Conference Video/Audio, etc. can be found by going to **gopsusports.com/fbmedia.** 

MONDAY	TUESDAY	WEDNESDAY	THURSDAY	FRIDAY	SATURDAY	SUNDAY
Game Notes Available by 1:30 p.m. on GoPSUsports.com	James Franklin Press Conference 12:30 p.m. (ET) Player Zoom Conferences	Practice Availability & James Franklin & Player Post Practice Player Zoom Conferences	Assistant Coach Zoom Conference The Penn State Coaches Show Presented by Pepsi 6:05 p.m. GoPSUsports.com Penn State Sports Network	No Coach/Player Availability	Maryland 3:30 p.m. FOX/ Penn State Sports Network Beaver Stadium	Updated Statistics Available 9 a.m. GoPSUsports.com

2022



# FRANKLIN FILE

Born: February 2, 1972 Hometown: Langhorne, Pa. Wife: Fumi Daughters: Shola & Addison

#### **Education:**

Neshaminy High School, 1990 East Stroudsburg, 1995; B.S. in Psychology Washington State, 1999; M.A. in Educational Leadership

#### **Playing Career:**

East Stroudsburg; Quarterback, 1991-94

## **Coaching Experience**

2014-pres.	Head Coach	Penn State
2011-13	Head Coach	Vanderbilt
2008-10	Asst HC/Off. Coord./QBs	Maryland
2006-07	Off. Coord./QBs	Kansas State
2005	Wide Receivers	Green Bay Packers
2000-04	Recruiting Coord./WRs	Maryland
1999	Wide Receivers	Idaho State
1998	Grad. Asst./Tight Ends	Washington State
1997	Wide Receivers	James Madison
1996	Grad. Asst./Secondary	East Stroudsburg
1995	Wide Receivers	Kutztown

# **CAREER** RECORD

# VANDERBILT

3 yrs	24-15	11-13	
2013	9-4	5-3	No. 20; BBVA Compass Bowl (W)
2012	9-4	4-4	No. 23; Music City Bowl (W)
2011	6-7	2-6	Liberty Bowl (L)
Year	Overall	Conf.	Final AP; Notes

#### PENN STATE

Year	Overall	Conf.	Final AP; Notes
2014	7-6	2-6	Pinstripe Bowl (W, OT)
2015	7-6	4-4	TaxSlayer Bowl (L)
2016	11-3	8-1	No. 7; Big Ten Champs, Rose Bowl (L)
2017	11-2	7-2	No. 8; Fiesta Bowl (W)
2018	9-4	6-3	No. 17; Citrus Bowl (L)
2019	11-2	7-2	No. 9; Cotton Bowl (W)
2020	4-5	4-5	
2021	7-6	4-5	Outback Bowl (L)
2022	7-2	4-2	
9 yrs	74-36	46-30	

### CAREER

	Overall	Conf.	Bowls
12 yrs	98-51	57-43	Won 5, Lost 5

# HEAD COACH JAMES FRANKLIN

# CAREER AT A GLANCE

- Franklin was named the 16th head football coach in the storied history of the Nittany Lion program on January 11, 2014.
- Franklin is one of six current FBS head coaches to lead his teams to a bowl game in each of his first nine seasons as a head coach and one of
  nine to do so in 10 of their first 11 seasons.
- Franklin is one of four current Big Ten coaches (Ryan Day, Kirk Ferentz, Jim Harbaugh) to have won a Big Ten Championship and became the first African American head coach to win a Big Ten title after Penn State's 2016 victory.
- He owns a 98-51 career record with a winning record in nine of 11 seasons at the helm.
- Franklin has led his teams to three Top 10 finishes (3 at Penn State) and six Top 25 finishes (2 at Vanderbilt; 4 at Penn State).
- In the last six seasons under Franklin, Penn State is one of six teams to rank in the top 12 of the CFP final rankings at least four times, joining Ohio State, Alabama, Georgia, Clemson and Oklahoma.
- From 2016-19, Franklin led the Nittany Lions to three New Year's Six bowls 2016 (Rose), 2017 (Fiesta) and 2019 (Cotton), making Penn State one of eight teams to accomplish the feat during the four-year span. Penn State last went to three New Year's Six bowls in four years in 1980-83 (1980 Fiesta, 1982 Fiesta, 1983 Sugar).
- Franklin guided Penn State to back-to-back New Year's Six bowls in 2016 (Rose) and 2017 (Fiesta) for the first time since 1985 (Orange) and 1986 (Fiesta).
- From 2016-19, Franklin led Penn State to 42 wins, the most in program history for the Big Ten era, and 28 league wins, a program record.
- Franklin has 27 years of coaching experience at the collegiate and NFL level.
- In his first 11 years as a head coach, Franklin mentored 90 players who have gone on to the NFL ranks.
- Franklin is second all-time in winning percentage by an FBS African American head coach (minimum 80 wins) and is third in total wins.

# NITTANY LIONS ON THE FIELD

- The Nittany Lions earned a New Year's Day bowl berth against Arkansas in the Outback Bowl in 2021. With wins over No. 12/15 Wisconsin
  and No. 22/20 Auburn, Penn State tallied two wins over ranked teams within the first three games of the season for the first time in program
  history. The Nittany Lion defense allowed just 17.3 points per game in 2021, good for sixth in the country.
- In 2020, with the emergence of young skill players on offense, true freshmen accounted for 1,486 of Penn State's 3,873 total yards (38 percent), marking a school record for most combined scrimmage yards by true freshmen in a single season.
- Penn State earned its third 11-win season in four years with an 11-2 record in 2019, including a win over No. 17 Memphis in the Goodyear Cotton Bowl Classic. The Nittany Lions posted their fourth-straight top 12 finish in the final CFP rankings, coming in 10th, and were ranked ninth in the final Associated Press and Amway Coaches polls to earn their 25th AP Top 10 finish. Franklin was a finalist for the Paul "Bear" Bryant National Coach of the Year award for the second time at Penn State (2016) and third time in his head coaching career.
- In 2018, the Nittany Lions posted their third-straight season with at least nine wins with a 9-4 overall record, earning a berth in the VRBO Citrus Bowl. Penn State finished No. 12 in the final CFP rankings and No. 17 in the Associated Press and Amway Coaches polls.
- Penn State climbed as high as No. 2 in the rankings in 2017 and appeared in a second-straight New Year's Six bowl, earning a 35-28 win
  over No. 11 Washington in the PlayStation Fiesta Bowl. At 11-2, the Nittany Lions earned back-to-back 11-win seasons for the fifth time in
  program history and first time since 2008 and 2009. Penn State finished the season No. 8 in the Associated Press and Amway Coaches polls
  and No. 9 in the final CFP rankings.
- Penn State surged in 2016, winning nine consecutive games en route to the Big Ten Championship, a Rose Bowl berth and an 11-3 overall record. Penn State finished the season ranked No. 5 in the College Football Playoff rankings and No. 7 in the Associated Press and Amway Coaches polls. It was Penn State's highest finish in the polls since 2005. The Lions claimed their fourth overall Big Ten Championship and first outright title since 1994 with a thrilling, 38-31 comeback win over Wisconsin in the Big Ten Championship Game. Franklin was honored as Sporting News National Coach of the Year and the Woody Hayes National Coach of the Year, as well as the Dave McLain Big Ten Coach of the Year.
- Franklin guided the Nittany Lions to a 7-6 record in 2015 and a berth in the TaxSlayer Bowl.
- Franklin's first season in 2014 was bookended with a pair of thrilling victories for the Nittany Lions. It began with a final-play 26-24 victory
  over UCF in Dublin, Ireland, in Penn State's first-ever international game and ended with a comeback, a 31-30 overtime win over Boston
  College in the New Era Pinstripe Bowl in Yankee Stadium. Franklin became just the third Penn State coach to lead the team to at least seven
  wins in his first season, joining Dick Harlow (1915) and Bill O'Brien (2012), and he guided the Nittany Lions to a 4-0 start, joining Harlow as
  the only first-year Penn State coaches to win their initial four games.

# NITTANY LIONS IN THE CLASSROOM

- The Nittany Lions posted their first 1,000 single-year APR in program history in 2018-19, topping the previous high of 993 in 2014-15.
- Sean Clifford (2021) and Trace McSorley (2018) were selected as a National Football Foundation (NFF) Scholar-Athletes and finalists for the Campbell Trophy, known as the "Academic Heisman." They are the 18th and 19th Nittany Lions to be selected as an NFF Scholar-Athlete.
- In 2019, punter Blake Gillikin took home CoSIDA Academic All-America® first-team honors for the second-straight year to become the 12th two-time first-team selection in Penn State history. He graduated with a perfect 4.0 grade-point average in May.
- Gillikin's two first-team CoSIDA Academic All-America honors increase Penn State football's total to 67 honorees, which ranks second in Division I football history (FBS and FCS).
- Tyler Yazujian collected a berth on the CoSIDA Academic All-America® first team in 2016 after an appearance on the second team in 2015.
- A program-record 10 Nittany Lions were named 2020-21 Big Ten Distinguished Scholars, besting the previous mark of nine set a year earlier.

#### NITTANY LIONS IN THE COMMUNITY

- The Nittany Lions are active in the community, participating in activities such as Uplifting Athletes, THON, Pennsylvania Special Olympics Summer Games, State College Area Food Bank and Penn State Hershey Children's Hospital visits.
  - On June 15, 2020, Franklin was named to the Big Ten Anti-Hate and Anti-Racism Coalition.
- As part of the Cotton Bowl festivities in 2019, Franklin and his family made a \$10,000 financial commitment to the Dallas Children's Hospital.
- In August 2019, Franklin was named a Penn State University Renaissance Fund honoree, which awards outstanding community members for helping students in need.



# **BOWL GAMES AS A COACH**

As an Assistant Coach:

 2010 Military Bowl
 UMD
 W
 .51-20

 2008 Humanitarian Bowl
 UMD
 W
 .42-35

 2006 Texas Bowl
 KSU
 L
 .37-10

 2002 Orange Bowl
 UMD
 L
 .56-23

 2004 Gator Bowl
 UMD
 W
 .41-7

 2002 Peach Bowl
 UMD
 W
 .30-3

# As a Head Coach:

2022 Outback Bowl PSU L 24-	10
2019 Cotton Bowl PSU W 53-	39
2019 Citrus Bowl PSU L 27-	24
2017 Fiesta Bowl PSU W 35-	28
2017 Rose Bowl PSU L 52-4	49
2016 TaxSlayer Bowl PSU L 24-	17
2014 Pinstripe Bowl PSU W . 31-30 (	OT)
2014 BBVA Compass Bowl VUW41-	24
2012 Music City Bowl VU W 38-2	24
2011 Liberty Bowl VU L 31-	24

# **COACHING HONORS**

2019 Paul "Bear" Bryant Coach of the Year Finalist Sporting News National Coach of the Year 2016 Woody Hayes National Coach of the Year Maxwell Club Tri-State Coach of the Year College Sports Madness National Coach of the Year Eddie Robinson Coach of the Year Finalist Paul "Bear" Bryant Coach of the Year Finalist Associated Press Coach of the Year Finalist George Munger College Coach of the Year Semifinalist Big Ten Dave McClain Coach of the Year (media vote) Associated Press Big Ten Coach of the Year Athlon Sports Big Ten Coach of the Year ECAC Division I FBS Coach of the Year The Dodd Trophy Coach of the Week. (Oct. 24) 2012 Paul "Bear" Bryant Coach of the Year Finalist

# **ALL-AMERICANS AS A HEAD COACH**

2021	Jaquan Brisker 2nd Team	2017
	Arnold Ebiketie 2nd Team	
	Jordan Stout 2nd Team	2016
	Jahan Dotson 3rd Team	2015
2019	Micah Parsons . 1st Team (Consensus)	2014
	Pat Freiermuth 2nd Team	2013
		2012

2017	Saquon Barkley1st Team (Consensus)
	Mike Gesicki 2nd Team
2016	Saquon Barkley3rd Team
2015	Carl Nassib1st Team (Consensus)
2014	Mike Hull 2nd Team
2013	Jordan Matthews1st Team
2012	Jordan Matthews3rd Team
2011	Casey Hayward 2nd Team

# 2022 PENN STATE FOOTBALL 5

**AWARD WINNERS AS A HEAD COACH** 

2021 2020 2019 2017	Pat Freiermuth	Eddleman-Fields Big Ten Punter of the Year 
2016		Graham-George Big Ten Offensive Player of the Year Ameche-Dayne Big Ten Running Back of the Year Chicago Tribune Silver Football Award Vlade Award
2015		Rotary Lombardi Award Ted Hendricks Award Lott IMPACT Award CBS Sports National Defensive Player of the Year Nagurski-Woodson Big Ten Defensive Player of the Year Allstate AFCA Good Works Teams
2014	Mike Hull	Butkus-Fitzgerald Big Ten Linebacker of the Year

# NFL DRAFT PICKS

As a H	lead Coach:				
2022	Jahan Dotson 1	16 .Commanders	2017	Zach Cunningham (V)2	57 Texans
	Arnold Ebiketie2	38 Falcons		Chris Godwin 3	84 Buccaneers
	Jaquan Brisker 2	48 Bears		Will Holden (V)5	157 Cardinals
	Brandon Smith4	120Panthers	2016	Austin Johnson2	43 Titans
	Jordan Stout4	130Ravens		Christian Hackenberg 2	51 Jets
	Tariq Castro-Fields6	22149ers		Carl Nassib 2	65Browns
	Rasheed Walker7	249Packers		Anthony Zettel6	202Lions
	Jesse Luketa7	256 Cardinals		Jordan Lucas6	204Dolphins
2021	Micah Parsons 1	12Cowboys		Stephen Weatherly (V)7	227 Vikings
	Odafe "Jayson" Oweh 1	31 Ravens	2015	Donovan Smith 2	34 Buccaneers
	Pat Freiermuth2	55 Steelers		Adrian Amos5	142 Bears
	Shaka Toney 7	246 WFT		Jesse James5	160 Steelers
	Michal Menet 7	247 Cardinals	2014	Jordan Matthews2	42 Eagles
	Will Fries7	248 Colts		Wesley Johnson 5	173 Steelers
2020	Yetur Gross-Matos 2	38 Panthers		Andre Hal 7	216 Texans
	KJ Hamler2	46 Broncos	2013	Zac Stacy5	160 Rams
	John Reid 4	141 Texans		Ryan Seymour 7	220. Seahawks
	Cam Brown6	183Giants	2012	Casey Hayward2	62 Packers
	Robert Windsor 6	193 Colts		Tim Fugger7	214 Colts
2019		53Eagles	(V) - I	ndicates Franklin coached NFL	Draft pick while
	Connor McGovern 3	90Cowboys	at Var	nderbilt.	,
	Shareef Miller4	138Eagles			
	Amani Oruwariye5	146Lions	Acan	Assistant Coach:	
	Trace McSorley6	197Ravens	2011	Torrey Smith	58 Ravens
	Nick Scott	243 Rams	2011	Da'Rel Scott	211Giants
2018	Saquon Barkley1	2Giants	2010	Bruce Campbell 4	106Raiders
	Mike Gesicki 2	42 Dolphins	2009	Darrius Heyward-Bey 1	7Raiders
	Oren Burks (V) 3	88 Packers	2007	Josh Freeman1	17 Buccaneers
	Troy Apke 4	109Redskins		Jaimie Thomas	236 Colts
	DaeSean Hamilton4	113 Broncos		Dan Gronkowski	255Lions
	Marcus Allen5	148 Steelers	2008	Jordy Nelson2	36Packers
	Christian Campbell 6	182 Cardinals	2000	Yamon Figurs	74 Ravens
			200/	Thomas Clayton	18649ers
					100

# **ALL-CONFERENCE SELECTIONS AS A HEAD COACH**

2021	Jaquan Brisker 1st Jahan Dotson 1st (WR) HM (RS)	Mike Miranda Jaquan Brisker Jahan Dotson 3n	3rd	Sean CliffordHM Will FriesHM Blake GillikinHM		Garrett TaylorHM Robert WindsorHM		Garrett Sickels 2nd Mike Gesicki 2nd Evan Schwan 3rd		Sam Ficken2nd DaeSean Hamilton 2nd Adrian AmosHM
	Arnold Ebiketie 1st		(RS)	Michal MenetHM	2017	Marcus Allen 1st		Jason Cabinda3rd		Deion BarnesHM
	Jordan Stout 1st (P)	Michal Menet	3rd	Jan JohnsonHM		Saquon Barkley 1st		Marcus Allen3rd		Jesse JamesHM
	HM (K)	Joey Porter Jr	3rd	Jake PinegarHM		(RB & RS)		Chris Godwin3rd		Austin JohnsonHM
	Ellis Brooks2nd	Rasheed Walker.	3rd	John ReidHM		Mike Gesicki 1st		Brandon BellHM		Jordan LucasHM
	PJ Mustipher2nd	Lamont Wade	3rd	Garrett TaylorHM		Jason Cabinda2nd		Parker CothrenHM		Angelo MangiroHM
	Ji'Ayir Brown3rd	Tariq Castro-Field	sHM	Lamont WadeHM		Blake Gillikin 2nd		Brian GaiaHM		Trevor WilliamsHM
	Jesse Luketa3rd	PJ Mustipher	HM			DaeSean Hamilton 2nd		Blake GillikinHM	2013	Kenny Ladler 1st
	Joey Porter Jr3rd	Antonio Shelton	HM 201	8 Amani Oruwariye 1st		Trace McSorley 2nd		John ReidHM	2015	Jordan Matthews 1st
	Brandon Smith 3rd	Brandon Smith	HM	Yetur Gross-Matos 1st		Amani Oruwariye 2nd	2015	Carl Nassib 1st		Andre Hal2nd
	Rasheed Walker3rd			Trace McSorley 2nd		DeAndre Thompkins 2nd	2015	Saguon Barkley 2nd		Wesley Johnson2nd
	Tariq Castro-FieldsHM	2019 Yetur Gross-Mate		Miles Sanders 2nd		Ryan Bates3rd		Chris Godwin		,
	Sean CliffordHM	Micah Parsons		Ryan Bates3rd		Shareef Miller3rd		Austin Johnson2nd	2012	Jordan Matthews 1st
	Curtis JacobsHM	Pat Freiermuth		Connor McGovern3rd		Troy ApkeHM		Anthony Zettel 3rd		Richard Kent2nd
	Mike MirandaHM	Steven Gonzalez		Shareef Miller3rd		Christian CampbellHM		Marcus AllenHM		Zac Stacy 2nd
	Juice ScruggsHM	KJ Hamler2n		Pat FreiermuthHM		Curtis CothranHM		Jason CabindaHM		
	Brenton Strange HM		A (RS)	Steven Gonzalez HM		Parker CothrenHM		Grant HaleyHM	2011	Tim Fugger2nd
		Shaka Toney		KJ HamlerHM		Grant HaleyHM		DaeSean Hamilton HM	2011	Casey Hayward 2nd
2020	Pat Freiermuth 1st	Cam Brown		(WR & RS)		Juwan JohnsonHM		Trevor WilliamsHM		Zac Stacy2nd
	Jayson Oweh 1st	Tariq Castro-Field		Micah ParsonsHM	2016	Saquon Barkley 1st				,
	Shaka Toney 1st	Robert Windsor .		John ReidHM	2010	Tyler Davis 1st	2014	Mike Hull 1st		HM - honorable mention
	Will Fries2nd	Journey Brown	HM	Nick ScottHM		Trace McSorley2nd		Anthony Zettel 1st		



# **STATISTICAL HIGHS & LOWS** UNDER JAMES FRANKLIN

#### Total Offonco Highe

IULAI VII	ense nigns
673	Idaho, 2019
643	Kent State, 2018
619	at Maryland, 2019
609	Nebraska, 2017
599	lowa, 2016
591	at Illinois, 2018
580	Illinois, 2020
579	at lowa, 2017
572	Ohio, 2022
569	Akron, 2017

#### **Total Offense Lows**

i o cui o ii	
180	at Temple, 2015
186	at Michigan, 2018
191	at Michigan, 2016
207	Michigan, 2015
214	at Michigan, 2014
219	Maryland, 2014
227	at Ohio State, 2019
227	Illinois, 2021
233	Michigan State, 2014
240	Ohio State, 2014

#### **First Down Highs**

35	Idaho, 2019
32	Nebraska, 2017
32	Ball State, 2021
31	at Illinois, 2018
30	at Maryland, 2019
30	Maryland, 2020
30	at Nebraska, 2020
29	at lowa, 2017
28	Maryland, 2016
28	at Maryland, 2017
28	Maryland, 2018
28	Illinois 2020

# First Down Lows

9	at Temple, 2015
10	at Michigan, 2022
11	at Michigan, 2018
11	at Wisconsin, 2021
12	Army, 2015
12	at Michigan, 2016
13	Ohio State, 2016
14	Northwestern, 2014
14	at Ohio State, 2015
14	Michigan, 2015
14	Pittsburgh, 2017
14	. Michigan State, 2018
14	Buffalo, 2019
14	Michigan, 2019
14	Illinois, 2021

#### **Rushing Yardage Highs**

396	vs. Memphis, 2019
387	at Illinois, 2018
372	Maryland, 2016
359	lowa, 2016
340	at Rutgers, 2016
331	Idaho, 2019
330	Rutgers, 2015
310	Maryland, 2018
297	Kent State, 2018
295	at lowa, 2017

#### **Rushing Yardage Lows**

16	Ohio State, 2014
33	at Ohio State, 2021
38	Michigan State, 2014
39	Indiana, 2017
42	Maryland, 2014
	Ohio State, 2020
48	at Maryland, 2015
	Northwestern, 2014
	at Wisconsin, 2021
	vs. Wisconsin, 2016

# **PENN STATE**

Rushing Attempts Highs
62 Maryland, 2016
58 Northwestern, 2022
57 at Rutgers, 2020
53lowa, 2019
53vs. Memphis, 2019
53 Illinois, 2020
52lowa, 2016
52at Indiana, 2020
52at Nebraska, 2020
51at lowa, 2017
51 at Illinois, 2018

#### **Rushing Attempts Lows**

18	at Wisconsin, 2021
22	Michigan State, 2014
22	Michigan, 2015
22	at Michigan, 2022
24	Pittsburgh, 2017
24	Georgia State, 2017
	Buffalo, 2019
25	Northwestern, 2014
26	Michigan State, 2021
27	at Temple, 2015
27	Ohio State, 2020

#### **Passing Yardage Highs**

454	vs. UCF, 2014
429	Villanova, 2021
	at Maryland, 2019
401	at Michigan State, 2017
394	at Ohio State, 2021
386	Michigan State, 2016
384	vs. Wisconsin, 2016
371	vs. Boston College, 2014
371	Ohio State, 2022
363	at Maryland, 2021
	,

#### **Passing Yardage Lows**

	<b>.</b>
81	vs. Rutgers, 2019
93	at Illinois, 2014
103	at Temple, 2015
112	Temple, 2014
	at Michigan, 2018
120	at Ohio State, 2015
121	at Michigan, 2016
128	Buffalo, 2015
128	at Ohio State, 2019
133	at Rutgers, 2020
133	vs. Memphis, 2019

#### **Passing Attempt Highs**

57 Maryland, 2020
52 at Ohio State, 2021
50 Ohio State, 2014
50vs. Boston College, 2014
48at lowa, 2017
48at Michigan State, 2017
47vs. UCF, 2014
47at Michigan State, 2015
47 at Maryland, 2021
47 Ohio State, 2022

#### **Passing Attempt Lows**

13	at Ohio State, 2015
15	vs. Rutgers, 2019
16	at Illinois, 2014
17	at Michigan, 2018
18	lowa, 2016
19	Rutgers, 2015
19	Army, 2015
19	Maryland, 2016
20	at Illinois, 2018
20	vs. Memphis, 2019
20	Northwestern, 2022

#### lation High

Passing Completion Highs
35 at Ohio State, 2021
34 vs. Boston College, 2014
32vs. UCF, 2014
32vs. Washington, 2014
32 Ohio State, 2022
31 Ohio State, 2014
31at lowa, 2017
31 Ohio, 2022
31 Ohio, 2022
<b>31 Ohio, 2022</b> 29at Northwestern, 2017

# Passing Completion Lows

7	at Ohio State, 2015
	at Illinois, 2014
8	Ohio State, 2016
8	at Michigan, 2018
8	vs. Rutgers, 2019
10	Rutgers, 2015
10	Army, 2015
10	ATTILY, 2013
	Maryland, 2016
10	
10 <b>10</b>	Maryland, 2016
10 <b>10</b> 11	Maryland, 2016 Northwestern, 2022
10 <b>10</b> 11 11	Maryland, 2016 Northwestern, 2022 
10 <b>10</b> 11 11 11	Maryland, 2016 Northwestern, 2022 

# Scorina Hiahs

Joining	IIIgiib
79	Idaho, 2019
66	at Maryland, 2017
63	Kent State, 2018
63	at Illinois, 2018
62	Purdue, 2016
59	at Maryland, 2019
56	Georgia State, 2017
56	Nebraska, 2017
56	Illinois, 2020
53	vs. Memphis, 2019

# Scoring Lows

Scoring Lows		
Northwestern, 2014		
at Michigan, 2018		
. Michigan State, 2014		
at Temple, 2015		
at Ohio State, 2015		
at Michigan, 2016		
vs. Arkansas, 2021		
at Rutgers, 2014		
at Michigan, 2014		
at Indiana, 2014		

etion Highs	Total Offense Highs
Ohio State, 2021	575vs. USC, 2016
on College, 2014	563 at Michigan, 2022
vs. UCF, 2014	554at Indiana, 2018
ashington, 2014	542vs. Memphis, 2019
io State, 2022	529 at Ohio State, 2017
Dhio State, 2014	526 Ohio State, 2020
at lowa, 2017	515at Michigan, 2016
Ohio, 2022	474at Michigan State, 2017
hwestern, 2017	469Minnesota, 2016
Maryland, 2019	466 at Ohio State, 2021
Auburn, 2021	466 vs. Maryland, 2015
	466Nebraska, 2017

LOWS	
ate, 2015	Total Offense Lows
ois, 2014	87 at Rutgers, 2016
ate, 2016	104 Purdue, 2019
an, 2018	128 at Maryland, 2019
ers, 2019	145İdaho, 2019
ers, 2015	159 Akron, 2017
my, 2015	160 Rutgers, 2021
nd, 2016	167 Illinois, 2015
m, 2022	194 Maryland, 2014
ole, 2015	196at Indiana, 2022
wa, 2016	200 Rutgers, 2017

#### **First Down Highs**

33	vs. USC, 2016
32	at Indiana, 2018
31	Minnesota, 2016
29	at Wisconsin, 2021
29	at Maryland, 2021
28	at Michigan, 2022
27	at Ohio State, 2017
27	at Ohio State, 2019
27	vs. Memphis, 2019
26	Michigan State, 2016
26	at Illinois, 2018
26	
26	Illinois, 2021
26	at Purdue, 2022

#### **First Down Lows**

2022

5	at Rutgers, 2016
5	Idaho, 2019
8	Temple, 2014
8	Purdue, 2019
10	Rutgers, 2017
10	at Maryland, 2019
	Rutgers, 2021
11	vs. UCF, 2014
11	Maryland, 2016
11	at lowa, 2017
11	at Maryland, 2017
11	at Indiana, 2022

#### **Rushing Yardage Highs** 418 ...... at Michigan, 2022 Illinois 202

357	Illinois, 2021	
353	vs. Arkansas, 2021	
341	at Pitt, 2016	
326	at Michigan, 2016	
315	at Ohio State, 2015	
285 v	s. Boston College, 2014	
261	Army, 2015	
259	at Michigan, 2018	
245	at Pittsburgh, 2018	
245	at Illinois, 2018	

#### **Rushing Yardage Lows**

nusin	ing ruruuge Lows
-19	Purdue, 2019
3	UMass, 2014
4	Idaho, 2019
24	vs. UCF, 2014
24	Pittsburgh, 2019
30	lowa, 2016
31	Northwestern, 2022
33	Maryland, 2014
37	Illinois, 2015
38	vs. Temple, 2016

# **OPPONENTS Rushing Attempts Highs**

..Nebraska, 2017

nasining	recempts mgns
67	Illinois, 2021
61	at Ohio State, 2019
58	Buffalo, 2019
58	at Wisconsin, 2021
58	vs. Arkansas, 2021
57	Ohio State, 2014
56	at Pitt, 2016
55	Army, 2015
55	at Rutgers, 2018
55	at Michigan, 2022
1	

#### **Rushing Attempts Lows**

20 Tem	ple, 2014
22 at Purd	ue, 2022
23at lo	owa, 2017
23Central Michig	an, 2022
24 Indi	ana, 2021
25 Ak	ron, 2014
25 at Maryl	and, 2017
25Pittsbu	rgh, 2019
26 Pur	due, 2016
26lo	owa, 2016
26Nebra	iska, 2017
26vs. Washing	ton, 2017
26at Indi	ana, 2020
26Ball S	tate, 2021
26Villan	ova, 2021
260l	nio, 2022
26 Ohio Sta	ate, 2022

# **Passing Yardage Highs**

479	vs. Memphis, 2019
453	vs. USC, 2016
400	at Michigan State, 2017
399	Nebraska, 2017
372	Pittsburgh, 2019
371	Indiana, 2019
371	at Maryland, 2021
365	at Purdue, 2022
354	Ohio State, 2022
344	at Indiana, 2016

# Passing Yardage Lows

32	Army, 2015
38	Illinois, 2021
43	Rutgers, 2017
46	at Rutgers, 2018
48	at Rutgers, 2016
55	at Pittsburgh, 2018
60	Wisconsin, 2018
68	at Indiana, 2014
68	at Maryland, 2019
	Ohio State, 2014

#### **Passing Attempt Highs**

60 at Purdue, 2022
58 at Maryland, 2021
56at Michigan State, 2017
55 Purdue, 2016
55at Indiana, 2018
54 vs. USC, 2016
53 Michigan State, 2018
53vs. Memphis, 2019
52Central Michigan, 2022
51Pittsburgh, 2019
<b>3</b> ·

#### Passing Attempt Lows

1 Army, 2015
15at Pitt, 2016
15 vs. Kentucky, 2018
16 Maryland, 2016
16 at Rutgers, 2018
17 at Rutgers, 2016
17at Michigan, 2018
18at Pittsburgh, 2018
19 Ohio State, 2014
19 at Ohio State, 2015

#### Passing Completion Highs .. at Maryland, 2021 ...... Purdue, 2016 41.... 36.. ..at Indiana, 2018 35. .....Pittsburgh, 2019 ......vs. USC, 2016 . at Ohio State, 2017 35 33. 33. 33. 33 31.

#### **Passing Completion Lows**

30..... at Purdue, 2022

1	Army, 2015
5	at Rutgers, 2018
7	at Rutgers, 2016
7	Rutgers, 2017
8	Illinois, 2020
8	Illinois, 2021
9a	t Pittsburgh, 2018
9	Wisconsin, 2018
9	s. Kentucky, 2018
9N	Ainnesota, 2022

#### **Scoring Highs**

55	at Michigan State, 2015
52	vs. USC, 2016
49	at Michigan, 2016
44	Nebraska, 2017
44	Ohio State, 2022
42	at Pitt, 2016
42	at Michigan, 2018
41	lowa, 2020
41	at Michigan, 2022
39	at Ohio State, 2017
39	vs. Memphis, 2019

## Scoring Lows

0	Illinois, 2015
	at Rutgers, 2016
0	Akron, 2017
0	Georgia State, 2017
0	at Maryland, 2019
0	Indiana, 2021
0	Rutgers, 2021
3	Rutgers, 2015
3	Akron, 2014
3	at Maryland, 2017
3	Maryland, 2018

# SERIES NOTES

# HEAD COACH MICHAEL LOCKSLEY

- · Michael Locksley is in his fourth full season as Maryland's head coach
- · Locksley arrived at Maryland following a three-year stint at Alabama. He served as the Crimson Tide's offensive coordinator in 2018 after being co-offensive coordinator during Alabama's 2017 National Championship season.
- This is Lockley's third stint at Maryland. He most recently served as offensive coordinator and guarterbacks coach from 2012-15, and was the Terrapins' running backs coach and recruiting coordinator from 1997-2002. Locksley was Maryland's interim head coach for the final six games of the 2015 season.
- · His other Big Ten coaching experience came at Illinois where he served as offensive coordinator while coaching the tight ends in 2005 and guarterbacks from 2006-08.
- · Locksley is a head coach for the second time in his career. He was the head coach at New Mexico from 2009-11.

#### SCOUTING THE TERRAPINS

- Maryland is 6-3 overall and 3-3 in Big Ten play this season. Maryland fell 23-10 at Wisconsin last Saturday.
- The Terrapins own conference wins over Michigan State (27-13), Indiana (38-33) and Northwestern (31-24).
- On offense, Maryland ranks fourth in the Big Ten in scoring (31.4 ppg), fourth in total offense (425.4 ypg), fourth in passing offense (260.7) and seventh in rushing offense (164.8).
- Maryland is third in the conference in completion percentage (68.6) and red zone offense (93.8), ranking among the Top 10 in the nation in both categories.
- QB Taulia Tagovailoa sits fourth in the Big Ten in passing yards per game (259.8) and fifth in passing touchdowns (14).
- RB Roman Hemby holds second in the league in yards per carry (6.17) and sixth in rushing yards per game (83.0).
- On defense, the Terrapins rank eighth in scoring defense (24.0), 10th in total defense (377.4), 11th in passing defense (239.7) and 10th in rushing defense (137.8).
- Beau Brade paces Maryland with 60 tackles, while Durell Nchami leads the Terrapins with six tackles for loss and Greg China-Rose leads the squad with four sacks.
- Tarheeb Still leads the Big Ten with an 8.7 punt return average.

# LAST MEETING BROWN'S TWO TAKEAWAYS, DOTSON'S RECORD DAY LEADS NITTANY LIONS OVER MARYLAND Led by a career day for wide receiver Jahan Dotson, the Penn State football team

defeated Big Ten foe Maryland, 31-14.

Dotson set the Penn State single-game receiving record with 242 yards, breaking Deon Butler's record of 216 set in 2006 vs. Northwestern. Dotson also tied career highs with 11 receptions and three touchdowns.

Quarterback Sean Clifford tallied his third 300-yard game of the 2021 season, completing 27-of-47 passes for 363 yards and three touchdowns. Clifford and Dotson connected for a season-long 86-yard touchdown.

The Penn State defense also recorded a score when Ji'Ayir Brown intercepted a Taulia Tagovailoa pass and returned it 87 yards for a touchdown. It marked Brown's first career touchdown and fourth career interception. He also recovered a fumble in the game and tied for the team lead with nine tackles.

The Nittany Lions struck first midway through the first quarter when Clifford found Dotson deep for a 38-yard score to put Penn State up 7-0.

Maryland would get on the board in the closing minutes of the half on a 2-yard run by Challen Faamatau. Penn State remained in front at the half as Maryland missed the extra point.

> 2 0

Dotson and Clifford would connect for another score on PSU's open	ng drive
---	----------

of the second half, capping off a 95-yard scoring drive with a 21-yard touchdown. With Maryland threatening in the red zone on the ensuing drive, the Penn State defense would collect the game's first turnover when Ji'Ayir Brown recovered a mishandled snap at the Penn State 15-yard line.

The Terrapins would strike back on the first play of the fourth quarter when Taulia Tagovailoa hit Corey Dyches for a 13-yard touchdown. Tagovailoa then connected with Chigoziem Okonkwo on a successful two-point conversion attempt to tie the game 14-14.

Penn State regained the lead less than a minute later when Clifford and Dotson connected again, this time on an 86-yard touchdown pass to give Penn State a 21-14 lead

Dotson broke free for another long gain to set up another scoring drive for Penn State, as his 42-yard catch in the fourth quarter set up a 24-yard field goal by Jordan Stout

The Penn State defense extended the lead late in the fourth when Brown jumped in front of a Tagovailoa pass and returned it 87 yards for the touchdown to extend Penn State's lead to 31-14.



TEAM S	TATISI	ICS	GAN
	PSU	MD	PENN S
First Downs	23	29	
Rushing Yards	93	48	Passing Sean Clifford
Passing Yards	363	371	Sean Chinoru
Passing (C-A-Int)	27-47-0	41-58-1	
Total Offense	456	419	Rushing
Plays	80	85	Keyvone Lee Noah Cain
Fumbles (#-Lost)	0-0	2-1	
Penalties (#-Yards)	7-54	4-25	Receiving
Possession Time	31:33	28:27	Jahan Dotson
3rd-Down Conv.	10-18	4-15	Noah Cain
Red Zone	1-1	2-5	Tackles (
Touchdowns	4	2	Ji'Ayir Brown

Field goals

GAME LEADE	RS * Top performers from	each school based on yardage.	
PENN STATE		MARYLAND	
Passing		Passing	
Sean Clifford	27-of-47 for 363 yds,	Taulia Tagovailoa	41-of-57 for 371 yds
	3 TD/0 INT		1 TD/1 INT
Rushing		Rushing	
Keyvone Lee	8 for 50 yds	Challen Faamatau	11 for 38 yds, 1 TD
Noah Cain	10 for 35 yds	Tayon Fleet-Davis	8 for 37 yds
Receiving		Receiving	
Jahan Dotson	11 for 242 yds, 3 TD	Chigoziem Okonkwo	12 for 85 yds
Noah Cain	4 for 28 yds	Rakim Jarrett	6 for 70 yds
Tackles (U-A-Total)		Tackles (U-A-Total)	
Ji'Ayir Brown	8-1-9	Jordan Mosley	9-4-13
Brandon Smith	6-3-9	Mosiah Nasili-Kite	6-0-6

**TOP PERFORMANCES - PENN STATE** 

**TOP PERFORMANCES - MARYLAND** 

12 for 113 yds, 3 TD ('17)

31 for 202 yds, 1 TD ('16) 13 for 159 yds, 3 TD ('93)

20 for 138 yds, 3 TD ('92)

27 for 47, 363 yds, 3 TD

27 for 57, 340 yds, 3 TD

26 for 31, 398 yds, 3 TD 22 for 33, 237 yds, 2 TD 13 for 29, 315 yards, 3 TD

19 for 30, 262 yds, 4 TD

41 for 57, 371 yds, 1 TD

18 for 26, 282 yds, 3 TD

18 for 24, 219 yds, 1 TD 23 for 40, 302 yds, 2 TD

Rushing Tommy Stevens

Saguon Barkley

Ki-Jana Carter

**Richie Anderson** 

Leroy Thompson

John Cappelletti

Blair Thomas

Passing Sean Clifford

Sean Clifford

Sean Clifford

Trace McSorley

Todd Blackledge

**Chuck Fusina** 

Receiving

KJ Hamler

Jahan Dotson

Jahan Dotson Parker Washington

Bobby Engram

Tom Donovan

Jimmy Cefalo

Rushing

Passing

Charlie Wysocki

Taulia Tagovailoa Taulia Tagovailoa

Neil O'Donnell

Dan Henning

Bob Avellini

Receiving

DJ Moore

Rakim Jarrett

Marcus Badgett

James Milling

Russell Davis

Stan Gelbaugh

Boomer Esiason

**DeAndre Thompkins** 

John Hufnagel

Christian Hackenberg

DJ Dozier

# 2022 PENN STATE FOOTBALL 7

# SERIES RECORD

Penn State holds a 41-3-1 record overall and a 23-2 advantage in home matchups. The series between regional foes dates back to 1917. The Terrapins and Nittany Lions faced each other in all but three seasons from 1960 to 1993, but did not meet again after until Maryland joined the Big Ten in 2014. Maryland's lone wins came in 1961, 2014 and 2020.

Maryland's lone wins came in 1961, 2014 and 2020.		
Year	Site	Result
1917	Home	Penn State, 57-0
1937	Home	Penn State, 21-14
		Penn State, 33-0
		Penn State, 12-0
		Penn State, 45-0
		Penn State, 34-19
		Penn State, 28-9
		Maryland, 21-17
		Penn State, 23-7
		Penn State, 17-15
		Penn State, 17-19
		Penn State, 19-7
		Penn State, 15-7
		Penn State, 38-3
		Penn State, 57-13
		Penn State, 48-0
		Penn State, 34-0
		Penn State, 63-27
		Penn State, 46-16
		Penn State, 42-22
		Penn State, 24-17
		Penn State, 15-13
		Penn State, 27-9
		Penn State, 27-3
		Penn State, 27-3
		Penn State, 24-10
		Penn State, 39-31
		Penn State, 25-24
		Penn State, 20-18
		Penn State, 17-15
		Penn State, 21-16
		Penn State, 17-10
		Tie, 13-13
		Penn State, 24-10
		Penn State, 47-7
		Penn State, 49-13
		Penn State, 70-7
		Maryland, 20-19
		Penn State, 31-30
		Penn State, 38-14
		Penn State, 66-3
		Penn State, 38-3
		Penn State, 59-0
		Maryland, 35-19
		Penn State, 31-14
2021	Avvdy	renn sidle, 51-14
	Year	Year         Site           1917         Home           1937         Home           1938         Home           1939         Home           1939         Home           1939         Home           1944         Home           1960         Home           1961         Away           1962         Home           1963         Away           1964         Home           1965         Away           1966         Home           1967         Away           1968         Away           1969         Home           1970         Away           1971         Home           1972         Home           1973         Away           1974         Home           1975         Away           1977         Home           1978         Home           1979         Away           1980         Away           1984         Home           1985         Away           1986         Home           1987         Neutral           1988

# 5055

OTHER

Date	November 6, 2021
Location	College Park, Md.
Stadium	Maryland Stadium
Attendance	46,924
Time of Game	4:10
Penn State	6-3, 3-3 Big Ten
Maryland	5-4, 2-4 Big Ten

# PENN STATE VS. BIG TEN

# PENN STATE VS. BIG TEN

- Penn State is 40-20 in the Big Ten since 2016.
- PSU won 13 consecutive games against Big Ten opponents from 2016-17, breaking its record of 12 from 1993-94.
- Penn State owns a 234-117-3 mark against Big Ten Conference teams since the Nittany Lions first opposed Ohio State in 1912.
- The Nittany Lions began play as a member of the Big Ten Conference in 1993 and have a 150-93 mark.
- Penn State played 109 games vs. the current Big Ten alignment when either or both Penn State itself (prior to 1993) or the opponent (Nebraska prior to 2011; Maryland and Rutgers prior to 2014) was not yet a member of the Big Ten. The Nittany Lions went 80-26-3 in those games.

Opponent	Record	1st	Last
		Meeting	Meeting
Illinois	20-6	1954	2021
Indiana	24-2	1993	2022
lowa	17-14	1930	2021
Maryland	41-3-1	1917	2021
Michigan	10-16	1993	2022
Michigan State	17-18-1	1914	2020
Minnesota	10-6	1993	2022
Nebraska	8-10	1920	2020
Northwestern	15-5	1993	2022
Ohio State	14-24	1912	2022
Purdue	16-3-1	1951	2022
Rutgers	30-2	1918	2020
Wisconsin	11-9	1953	2021
1.1.1			

## Bold indicates 2022 opponent

## WINNING THE WEST

- Penn State is 18-8 against the Big Ten West Division since it was formed in 2014.
- Penn State had a 12-game winning streak against the Big Ten West snapped at Minnesota in 2019.

Penn State vs. the Big Ten West Division (Est. 2014)			
Date	Opponent	Result	
Sept. 27, 2014	Northwestern	L, 6-29	
Nov. 22, 2014	at Illinois	L, 14-16	
Oct. 31, 2015	Illinois	W, 39-0	
Nov. 7, 2015	at Northwestern	L, 21-23	
Oct. 1, 2016	Minnesota V	V, 29-26 (OT)	
Oct. 29, 2016	at Purdue	W, 62-24	
Nov. 5, 2016	lowa	W, 41-14	
Dec. 3, 2016	vs. No. 6 Wisconsin (B1G Championshi	p) W, 38-31	
Sept. 23, 2017	at lowa	W, 21-19	
Oct. 7, 2017	at Northwestern	W, 31-7	
Nov. 18, 2017	Nebraska	W, 56-44	
Sept. 21, 2018	at Illinois	W, 63-24	
Oct. 27, 2018	No. 18 Iowa	W, 30-24	
Nov. 10, 2018	Wisconsin	W, 22-10	
Oct. 5, 2019	Purdue	W, 35-7	
Oct. 12, 2019	at No. 17 Iowa	W, 17-12	
Nov. 9, 2019	at No. 13 Minnesota	L, 26-31	
Nov. 14, 2020	at Nebraska	L, 23-30	
Nov. 21, 2020	lowa	L, 21-41	
Dec. 19, 2020	Illinois	W, 56-21	
Sept. 4, 2021	at No. 12 Wisconsin	W, 16-10	
Oct. 9, 2021	at No. 3 Iowa	L, 20-23	
Oct. 23, 2021	Illinois L,	18-20 (9 OT)	
Sept. 1, 2022	at Purdue	W, 35-31	
Oct. 1, 2022	Northwestern	W, 17-7	
Oct. 22, 2022	Minnesota	W, 45-17	
Oct. 22, 2022	Minnesota	W, 45-17	

# **MILESTONE** WATCH

- Ji'Ayir Brown is 19 tackles shy of 150 career tackles.
- Sean Clifford is 116 yards shy of 10,000 career passing yards.
- Clifford is 90 yards shy of 11,000 career total yards.
- Theo Johnson is 37 yards shy of 500 career receiving yards.
- KeAndre Lambert-Smith is 170 yards shy of 1,000 career receiving yards.
   PJ Mustipher is 16 tackles shy of 150 career tackles.
- Nicholas Singleton is 66 yards shy of 1,000 career all-purpose yards.

# TEAM NOTES

# MARYLAND CONNECTIONS

- Penn State redshirt sophomore Golden Israel-Achumba, sophomore DT Coziah Izzard and freshman S Kevin Winston Jr. and Maryland redshirt senior DL Greg China-Rose, redshirt junior QB Eric Najarian, senior LB Kobi Thomas, redshirt freshman LS Ethan Gough and redshirt senior DL Austin Fontaine all played at DeMatha Catholic in Maryland.
- Israel-Achumba (2016-18), Izzard (2016-18) and Winston Jr. (2018) were coached at DeMatha Catholic by current Maryland running backs coach Elijah Brooks.
- Penn State senior S Ji'Ayir Brown, freshman LB Tyrece Mills and junior OL JB Nelson and Maryland redshirt senior DL Greg China-Rose and redshirt senior OL Amelio Moran all played at Lackawanna College in Pennsylvania.
- Penn State senior WR Mitchell Tinsley and Maryland senior DB Jakorian Bennett, senior LB Gereme Spraggins and junior OL Aric Harris all played at Hutchinson CC in Kansas.
- Penn State freshman CB Cam Miller and Maryland sophomore DB Corey Coley Jr. both played at Trinity Christian Academy in Florida.
- Penn State freshman OL Jim Fitzgerald and redshirt freshman
   S Zakee Wheatley and Maryland sophomore DB Jayon
   Venerable, freshman DB Lavain Scruggs, freshman RB Aeneas
   Smith and freshman LB Kellan Wyatt all played at Archbishop
   Spalding High School in Maryland.
- Penn State redshirt junior DT Hakeem Beamon and Maryland freshman RB Ramon Brown and freshman LB Raymon Brown Jr. all played at Manchester High School in Virginia.
- Penn State redshirt freshman OL Landon Tengwall and Maryland redshirt senior DL Tyler Baylor, redshirt junior OL Mason Lunsford, freshman TE Joshua Jennings and freshman WR Shane Carroll all played at Our Lady of Good Counsel High School in Maryland.
- Penn State redshirt junior OL Sal Wormley and Maryland freshman QB Cameron Edge both played at Smyrna High School in Delaware.
- Penn State freshman DE Dani Dennis-Sutton, redshirt junior DT Dvon Ellies, junior LB Curtis Jacobs and senior DT PJ Mustipher and Maryland sophomore DB Dante Trader Jr., redshirt sophomore K Harrison Beattie and freshman TE Preston Howard all played at McDonogh High School in Maryland.
- Penn State sophomore WR Jake Spencer and Maryland redshirt sophomore DB Shane Mosley both played at the Haverford School in Pennsylvania.
- Penn State redshirt junior S Sebastian Costantini and Maryland freshman OL Coltin Deery both played at Malvern Prep in Pennsylvania.
- Penn State sophomore OL Olu Fashanu and Maryland junior LB Josh Morris and redshirt sophomore OL Conor Fagan all played at Gonzaga College High School in Maryland.
- Penn State freshman RB Kaytron Allen and Maryland redshirt freshman OL Tommy Varhall both played at IMG Academy in Florida.
- Penn State sophomore DE Chop Robinson and Maryland redshirt freshman WR Khalid Jones both played at Quince Orchard High School in Maryland.
- Robinson played at Maryland as a freshman in 2021.
- Penn State head coach James Franklin spent eight seasons on staff at Maryland. He was the Terrapins' asst. head coach/ offensive coordinator (2008-10) and recruiting coordinator/ wide receivers coach (2000-04).
- Franklin and Maryland head coach Michael Locksley coached together on Maryland's staff from 2000-02. Franklin was the wide receivers coach and Locksley was the running backs coach.
- Penn State defensive line coach John Scott Jr. and Maryland offensive coordinator Dan Enos were on the Arkansas staff together during the 2017 season. Scott was the defensive line coach and Enos was the offensive coordinator and quarterbacks coach.
- Penn State wide receivers coach Taylor Stubblefield and Enos coached on the Miami staff together in 2019. Stubblefield was the wide receivers coach and Enos was the offensive coordinator and quarterbacks coach.

- Maryland cornerbacks coach Henry Baker was a recruiting intern at Maryland in 2001 when Franklin was the wide receivers coach.
- Penn State assistant AD, chief of staff Kevin Threlkel served at Maryland as a football operations intern in 2009 and program management specialist in 2010.

# AWARD SEMIFINALISTS

- Multiple Nittany Lions are semifinalists for national awards this season.
- LB **Abdul Carter** is a semifinalist for the Shaun Alexander Freshman of the Year Award.
- QB Sean Clifford is a semifinalist for the Wuerffel Trophy.
- CB **Joey Porter Jr.** is a semifinalist for the Bednarik Award and Jim Thorpe Award.
- LB Jonathan Sutherland was a semifinalist for the William V. Campbell Trophy.

## NITTANY LIONS FROM MARYLAND

- DT **Dvon Ellies** Burtonsville/McDonogh School
- OL Olu Fashanu Waldorf/Gonzaga College HS
- OL Jim Fitzgerald Severna Park/Archbishop Spalding
- OL Golden Israel-Achumba Bowie/DeMatha Catholic
- DT Coziah Izzard Columbia/DeMatha Catholic
- LB Curtis Jacobs Glen Burnie/McDonogh School
- DT PJ Mustipher Owings Mills/McDonogh School
- K/P Gabriel Nwosu Derwood/The Bullis School
- TE Kolt Pearce Baltimore/Gilman School
- DE Chop Robinson Gaithersburg/Quince Orchard
- OL Landon Tengwall Annapolis/Our Lady of Good Counsel
- S Zakee Wheatley Crofton/Archbishop Spalding
- S Kevin Winston Jr. Columbia/DeMatha Catholic

## **INDIANA NOTES**

- Penn State is now 24-2 all-time against Indiana, including 10-2 in Bloomington.
- With eight rushing touchdowns on the season, both RB Kaytron Allen and RB Nicholas Singleton are tied for the Penn State freshman record held by Noah Cain (8; 2019).
- Allen's three rushing touchdowns are the most by a Nittany Lion since Journey Brown's three scores against Rutgers in 2019.
- Allen is the first Penn State freshman with three rushing touchdowns in a game since Austin Scott against Kent State in 2003.
- Penn State finished the game with 16 tackles for loss and six sacks.
- The 16 tackles for loss are tied for the most in program history. Penn State had 16 tackles for loss against Kent State in 2018.
- The Nittany Lions had 11 players record at least one tackle for loss. The 11 players with a full tackle for loss are the most in a game for Penn State since the tackle for loss became an official stat.
- Penn State finished the first half with 13 tackles for loss and six sacks.
- With three pass breakups on the day, Penn State now has 63 for the season. The 63 pass breakups are Penn State's most since 74 in 1998.

# OHIO STATE NOTES

- The Nittany Lions are 6-15 against the Buckeyes when both teams are ranked in the AP Top 25.
- Penn State's 371 passing yards are tied for the eighth-most in a game since 2014.
- Penn State's 32 completions are tied for the third-most in a game since 2014
- QB Sean Clifford threw three touchdown passes on the day, setting the school record for career touchdown passes with 78.
- WR Parker Washington had a career-high 11 receptions for a career-best 179 receiving yards.



# TEAM NOTES

- Penn State earned one stop in the red zone today, giving them seven redzone stops on the season. The stop was the first time this year that Ohio State failed to score when in the red zone.
- Penn State held Ohio State to 98 yards rushing.

### **MINNESOTA NOTES**

- The Nittany Lions hold an 8-6 record in full-stadium Penn State White Outs. PSU's 45 points were its most in a White Out game.
- Penn State is 3-2 when wearing its Generations of Greatness uniforms.
- Penn State is 73-24-5 in homecoming games, including wins in 14 of the last 17 homecoming contests.
- Penn State held Minnesota to 2-of-13 (15.3 percent) on third down. The Gophers began the game 0-of-6 after entering the game with an FBS-leading 66.2 conversion percentage.
- The Nittany Lions allowed completions on 9-of-22 attempts. Penn State has held three teams under a 50 completion percentage this season (Ohio, 42.5; Northwestern, 40.5; Minnesota 40.9).

## **MICHIGAN NOTES**

- Penn State is 13-18 all-time in regular season games between Top-10 teams.
- QB Sean Clifford went over the 10,000-career total yard mark. He now has 10,027 career total yards (8,989 passing, 1,038 rushing)
- On a career-long 62-yard run, Clifford surpassed the 1,000-career rushing yard mark.
- LB Curtis Jacobs recorded a 47-yard pick-six in the second quarter.
- With DT Coziah Izzard's sack in the fourth quarter, 11 different Penn State players have recorded at least one sack this season.

# NORTHWESTERN NOTES

- The Nittany Lions have won eight of the last 10 matchups against the Wildcats.
- Penn State had 37:28 of possession, the most for the Nittany Lions since having 40:22 in the 2020 season opener at Indiana.
- Penn State held Northwestern to just 31 yards rushing, the fewest rushing yards allowed since giving up (minus-19) yards to Purdue in 2019.
- Penn State forced a three-and-out on Northwestern's first five drives. The five three-and-outs to start the game are the most against a Big Ten foe since holding Illinois to six consecutive three-and-outs in 2011.
- The Nittany Lions forced three takeaways (one interception in the first quarter, two fumbles in the second quarter).
- Penn State held Northwestern to zero or negative yards on 14 of the Wildcats' 28 rushes.

## **CENTRAL MICHIGAN NOTES**

- The Nittany Lions are 32-2 all-time against MAC opponents.
- Penn State scored 30+ points in four straight games to start the season for the first time since 2018 (45 vs. Appalachian State, 51 at Pittsburgh, 63 vs. Kent State, 63 at Illinois).

- With RB Kaytron Allen's 111-yard rushing performance, Penn State has had two true freshmen running backs post 100-yard games in a single season for the first time since 2019, when Devyn Ford (once) and Noah Cain (twice) each eclipsed the 100yard plateau.
- Penn State forced four opponent turnovers for the second consecutive game, the first time that the Nittany Lions have forced at least four turnovers in two straight games since forcing four by both Virginia and Navy early in the 2012 season.
- The Nittany Lions recorded two interceptions, including one each by S Zakee Wheatley and CB Johnny Dixon and two fumble recoveries, by LB Curtis Jacobs and CB Kalen King, marking the second-straight game where Penn State has forced four turnovers.
- Penn State registered 9 pass breakups in the first half and 13 in the game.
- The Nittany Lions recorded double-digit pass breakups in a game for the second time this season. Penn State had 16 pass breakups at Purdue.
- P Barney Amor landed three punts inside the 10.

#### **AUBURN NOTES**

- The Nittany Lions are 25-24 all-time against current members of the SEC. Penn State is 12-16 in regular season matchups against SEC opponents.
- Penn State became the first Big Ten school to sweep a homeand-home series against an SEC opponent since 2012, when Northwestern swept Vanderbilt in 2010 and 2012.
- The Nittany Lions' 29-point win is the Big Ten's second-largest margin of victory in a road game against an SEC opponent.
- The 29-point win marks the sixth time (third time in regular season) a Big Ten team has beaten an SEC team by 29 or more points and just the second time in a road game.
- Penn State owns two of those six wins, and both wins were against Auburn, the other coming in the 1996 Outback Bowl, a 43-14 win.
- Auburn's 29-point loss was its first home loss by 29-plus points since 2012 (38-0 loss to Georgia).
- It marked Auburn's largest margin of defeat in a non-conference home game since 1982 (41-7 loss to Nebraska).
- The 41 points allowed by Auburn are its most to a nonconference opponent at home since 2001 (41 vs. Louisiana Tech in a 48-41 overtime win).
- The Nittany Lions scored on five rushing touchdowns, the first time with five rushing touchdowns since the 2019 Cotton Bowl vs. Memphis.
- Prior to the Penn State game, Auburn had allowed just one rushing touchdown in its last seven contests.
- The Nittany Lions had two freshmen running backs (Kaytron Allen and Nicholas Singleton) each score two touchdowns.
   Since at least 2000, they are the only Penn State freshmen to both score two rushing touchdowns in a game.
- The Nittany Lions forced two fumbles and two interceptions. Penn State had four takeaways in a game for the first time since the Michigan State game in 2019.
- Penn State recorded 11 tackles for loss and six sacks. Penn State tallied 11 tackles for loss in a game for the first time since the lowa game in 2021.

# 

Overall Record
Day Games         5-2           Night Games (6 p.m. or later)         2-0
TV Games
ABC
BTN1-0
CBS1-0
ESPN1-0
FOX1-2
Scoring First
Opponent Scoring First
Leading at the Half
Trailing at the Half0-1
Tied at the Half0-0
Leading after Third Qtr6-0
Trailing after Third Qtr
Tied after Third Qtr
Overtime Games0-0
Scoring less than 20 pts1-1
Scoring 20-29 points0-0
Scoring 30-39 Points
Scoring 40+ Points
Allowing 10 points or less2-0
Allowing 11-20 points
Allowing 21-30 points
Allowing 31+ points1-2
Rushing for less than 100 yds1-0
Rushing for 100-199 yds
Rushing for 200-299 yds         3-0           Rushing for 300+ yds         0-0
5 ,
Passing for less than 200 yds         1-1           Passing for 200-299 yds         2-0
Passing for 300-399 yds
Passing for 400+ yds0-0
Totaling less than 300 yds total offense0-1
300-399 yds of total offense
400-499 yds of total offense
500+ yds of total offense
Allowing less than 100 yds rushing
Allowing more than 100 yds rushing
Allowing less than 300 yds total offense
Allowing 300+ yds total offense
Having a 100-yd rusher
Having two 100-yd rushers0-0
Not having a 100-yd rusher
Opp. having a 100-yd rusher0-1
No turnovers
1-3 turnovers
4+ turnovers
No takeaways
1 or 2 takeaways
3 or more takeaways
More than 30:00 of possession
Less than 30:00 of possession1-1
Less than 50.00 of possession

# **AT THE** START

Opponent	Coin Toss	Choice	PSU 1st Drive	Opponent 1st Drive	Game Captains
at Purdue*	Purdue	Defer	Punt	Punt	Ji'Ayir Brown, PJ Mustipher, Chris Stoll, Jonathan Sutherland
OHIO	Penn State	Defer	TD	Punt	Dominic DeLuca, Keaton Ellis, Olumuyiwa Fashanu, Chris Stoll
at Auburn	Auburn	Defer	Turnover on Downs	Field Goal	Devyn Ford, Joey Porter Jr., Chris Stoll, Tyler Warren
CENTRAL MICHIGAN	Penn State	Defer	TD	Punt	Tyler Elsdon, Curtis Jacobs, Chris Stoll, Brenton Strange
NORTHWESTERN*	Northwestern	Receive	Punt	Punt	Barney Amor, Kalen King, Chris Stoll, Sal Wormley
at Michigan*	Penn State	Defer	Punt	Field Goal	Robbie Dwyer, Chris Stoll, Nick Tarburton, Parker Washington
MINNESOTA*	Minnesota	Defer	Punt	Punt	Keaton Ellis, Jake Pinegar, Chris Stoll, Mitchell Tinsley
OHIO STATE*	Penn State	Defer	Field Goal	Interception	Dominic DeLuca, Curtis Jacobs, Chris Stoll, Brenton Strange
at Indiana*	Indiana	Defer	Punt	Punt	Adisa Isaac, Malick Meiga, Chris Stoll, Parker Washington
MARYLAND*	-	-	-	-	-
at Rutgers*	-	-	-	-	-
MICHIGAN STATE*	-	-		-	-

\* Big Ten Conference Game



# HISTORIC SERIES

- The Nittany Lions have played 23 teams 20 or more times in the 136-year history of the program.
- Penn State owns a winning record against 18 of the 23 teams that it has met 20 or more times.
- Eight of the 23 teams are on the 2022 schedule, including Purdue (20), Northwestern (20), Michigan (26), Ohio State (38), Indiana (26), Maryland (45), Rutgers (32) and Michigan State (36).
- Penn State and Purdue played their 20th meeting to open the 2022 season. The Nittany Lions and Northwestern played the 20th time between the programs on October 1.
- Sixteen of the 21 programs are currently members of NCAA Division I FBS. Bucknell, Lehigh and Penn are in NCAA Division I FCS, while Gettysburg and Lebanon Valley are in Division III.

Team	Meetings	Record
Pittsburgh	100	53-43-4
Syracuse	71	43-23-5
West Virginia	59	48-9-2
Penn ^	47	18-25-4
Maryland *	45	41-3-1
Temple	45	40-4-1
Bucknell ^	38	28-10
Navy	38	19-17-2
Ohio State *	38	14-24
Michigan State *	36	17-18-1
Rutgers *	32	30-2
lowa*	31	17-14
Gettysburg ^	28	27-0-1
Army	26	14-10-2
Illinois *	26	20-6
Indiana *	26	24-2
Michigan *	26	10-16
Boston College	24	20-4
Lehigh ^	23	16-6-1
Wisconsin*	20	11-9
Lebanon Valley ^	20	20-0
Northwestern*	20	15-5
Purdue*	20	16-3-1

\* - Current Big Ten team | ^ - Current Non-FBS university

# Bold indicates 2022 opponent

# HOME SWEET HOME

- With a 308-80 all-time record in Beaver Stadium, Penn State owns the seventh-best winning percentage (.794) in its current home venue amongst current FBS schools and leads the Big Ten.
- Penn State averaged 106,799 fans in seven home games in 2021, the seventh-highest average in program history and best season average since 2009.
- Only Alabama (.839) and Oklahoma (.814) have higher winning percentages in facilities older than Beaver Stadium.

School	Stadium Name (Opened)	Rec	<u>Win %</u>
1. Alabama	Bryant-Denny Stadium (1929)	289-54-3	.839
2. Boise State	Albertsons Stadium (1970)	281-60	.824
<ol><li>Oklahoma</li></ol>	Gaylord Family-Oklahoma Memorial Stad.	(1923) 416-89-15	.814
4. Ga. Southern	Paulson Stadium (1984)	207-48	.812
5. Marshall	Joan C. Edwards Stadium (1991)	176-41	.807
6. Penn State	Beaver Stadium (1960)	308-80	.794
Ohio State	Ohio Stadium (1922)	465-113-20	.794
8. Auburn	Jordan-Hare Stadium (1939)	341-91-7	.785
9. Georgia	Sanford Stadium (1929)	372-107-9	.772
10. Tennessee	Neyland Stadium (1921)	484-141-17	.767

# TEAM NOTES

- The Nitterny Liens are new 131-12-1
- The Nittany Lions are now 121-13-1 all-time in home openers.
  Penn State has won 19 of its last 21 home openers.
- Penn State welcomed 107,306 fans to Beaver Stadium. It was
- Penn State's highest attendance for a home opener since 2007.
  Nittany Lion freshmen (true and redshirt) combined for 423 of PSU's 572 yards (74 percent).
- In the first half, Sean Clifford completed passes to 10 different receivers.
- The Nittany Lions finished the game with a program-record 17 receivers catching a pass.
- Penn State had touchdown runs of 44 and 70 yards, both by Nicholas Singleton. The Nittany Lions had multiple 40+ yard touchdown runs in a game for the first time since 2018 at Illinois (Miles Sanders, 48 yards; Ricky Slade, 61 yards).
- Singleton's the first Nittany Lion with multiple 40+ yard touchdown runs in a game since Larry Johnson at Indiana on Nov. 16, 2002 (touchdown runs of 41, 43 and 69 yards).
- Singleton is the first Nittany Lion with three 40+ yard runs in a game since Johnson's performance against Indiana (runs of 41, 41, 43 and 69).
- The 179 rushing yards by Singleton is a Penn State record for a Beaver Stadium debut.
- Penn State caused a safety in the second quarter. A botched handoff by Ohio was recovered by the Bobcats in their own end zone.

#### **PURDUE NOTES**

- The Nittany Lions are now 112-22-2 all-time in season openers and 16-14 all-time in Big Ten openers.
- Penn State tallied 406 yards, including 308 through the air.
- QB Sean Clifford tied a career high with four passing touchdowns and added a rushing score.
- On the night, Clifford surpassed the 8,000-career passing yard mark and the 9,000-career total yards mark.
- Penn State broke up 16 passes.
- CB Joey Porter Jr. recorded a team-high eight tackles, a careerhigh six pass breakups and recovered a fumble.

#### ON TV

- Penn State has had 343 of its last 345 games televised, including 239 consecutive games.
- Over the last 15 seasons, every Penn State game has aired on either ABC, BTN, NBC or an ESPN or FOX channel.
- Penn State has made 322 regular season TV appearances since 1995, which is tied for the national lead.
- The Penn State-Ohio State matchup drew 8.27 million viewers, the most-watched game of the week. It is the most-watched game between two Big Ten schools this season and the fourthhighest viewed game of 2022.

- The Penn State-Michigan game drew 6.45 million viewers.
- The Penn State-Auburn game drew 4.054 million viewers, the most-watched FBS game of the week.
- The Penn State-Purdue matchup drew 3.512 million viewers.

# OVERTIME OVER TIME

- College football introduced overtime during the bowl season in 1995 and adopted it for regular season games in 1996. Since then, Penn State has played 15 overtime games, including six over the 2012-14 seasons.
- Ten of the 15 overtime tilts have come at home, three in true road games, one in the 2006 Orange Bowl and one in the 2014 Pinstripe Bowl.
- Penn State is 8-7 all-time in overtime games, with a 5-5 record at Beaver Stadium, 1-2 mark in true road games and 2-0 in contests at a neutral site.
- Penn State's first two overtime contests came vs. Iowa in 2000 and 2002 at home. The Nittany Lions dropped their first three contests that went to the extra period, but won five straight overtime contests before falling to Nebraska on Nov. 23, 2013.

Penn State's all-time overtime games:			
Date	Opponent	Score	
11/4/00	IOWA (20T)	L, 23-26	
9/28/02	IOWA	L, 35-42	
10/12/02	at Michigan	L, 24-27	
1/3/06	vs. Florida State (30T) <sup>1</sup>	W, 26-23	
10/7/06	at Minnesota	W, 28-27	
11/24/12	WISCONSIN	W, 24-21	
10/12/13	MICHIGAN (40T)	W, 43-40	
11/2/13	ILLINOIS	W, 24-17	
11/23/13	NEBRASKA	L, 20-23	
10/25/14	OHIO STATE (20T)	L, 24-31	
12/27/14	vs. Boston College <sup>2</sup>	W, 31-30	
10/2/16	MINNESOTA	W, 29-26	
9/1/18	APPALACHIAN STATE	W, 45-38	
10/24/20	at Indiana	L, 35-36	
10/23/21	Illinois (90T)	L, 18-20	
1 - Orange Bowl, 2 - Pinstripe Bowl			



2022 Captains (L-R): Jonathan Sutherland, PJ Mustipher, Ji'Ayir Brown, Sean Clifford, Juice Scruggs, Chris Stoll

# **2022** CAPTAINS

- Penn State football head coach James Franklin announced redshirt seniors QB Sean Clifford, S Jonathan Sutherland and LS Chris Stoll, seniors S Ji'Ayir Brown and DT PJ Mustipher and redshirt junior OL Juice Scruggs have been named team captains for the 2022 season.
- Clifford and Sutherland are captains for the fourth-straight season, the only four-time captains in program history.
- Mustipher is a captain for the second-consecutive season.

# **TEAM NOTES**

# LIONS UNDER THE LIGHTS

- · The 2022 season marks the 22nd-straight with at least one regular-season night game on the schedule.
- · Penn State opened the season with a 35-31 win at Purdue and earned a 45-17 win over Minnesota.
- Penn State is 59-32 at night all-time. The figure breaks down to 19-11 at home, 28-14 on the road and 12-7 in neutral site games. Penn State is 1-1 at regular season neutral sites, 11-6 in bowl games and 1-0 in conference championship games.
- In 2019, Penn State played its most regular season night games in program history with four primetime tilts.
- On Oct. 12, 2013, the Lions claimed the longest game in Big Ten history when they edged Michigan under the lights, 43-40, in four overtimes in front of a sellout Beaver Stadium crowd of 107,844 on Homecoming.

# STREAKING

- · Penn State has won 16 consecutive games against teams that are not members of a Power Five conference.
- · Penn State has won 16 consecutive games over non-conference opponents during the regular season, dating back to a win over Temple in 2016.
- · Penn State has won 21-straight non-conference home games, dating back to a win over Kent State in 2013.

#### A GLOBAL GAME

- · The Nittany Lions' roster includes six players with hometowns outside of the U.S.
- Redshirt freshman WR Jan Mahlert is from Fürstenfeldbruck, Germany
- Redshirt freshman DT Jordan van den Berg is from • Johannesburg, South Africa.
- Sophomore TE Theo Johnson (Windsor, Ont.), sophomore WR Malick Meiga (Saint Jerome, QC), redshirt senior S Jonathan Sutherland (Ottawa) and redshirt freshman QB Christian Veilleux (Ottawa) are all Canada natives.

## FAMILY AFFAIR

Penn Staters know that it is very common for generations of families to all attend Penn State. For a fortunate few, immediate family members are also able to follow in a brother, father or grandfather's footsteps on the Penn State football team.

Two sons of Penn S	Two sons of Penn State lettermen are on the 2022 team.		
Father (Letters)	Son (Class)		
Brian Chizmar (198	Ben Chizmar (R-Fr.)		
Bruce Ellis (1973-7	6) Keaton Ellis (Jr.)		

Two pairs of brothers are currently represented. Older (Years/Class) Younger (Class) Sean Clifford (2018-pres.; R-Sr.) Liam Clifford (R-Fr.) Khalil Dinkins (2020-pres.; R-Fr.) Kolin Dinkins (Fr.) Kalen King (2021-pres; So.) (Twins) Kobe King (R-Fr.)



5055



**Parker Washington** 

# ARRINGTON A HALL OF FAMER

- Penn State national award winner and first-team All-America linebacker LaVar Arrington has been elected to the College Football Hall of Fame as part of the 2022 class.
- Arrington was honored on the field during the Ohio State game.
- Arrington will be inducted to the Hall of Fame December 6, 2022 at the 64th National Football Foundation (NFF) Annual Awards Dinner
- · Arrington and the 21 inductees (18 players, 3 coaches) will also be recognized at their respective collegiate institutions with NFF Hall of Fame On-Campus Salutes, presented by Fidelity Investments, during the fall. Their accomplishments will be forever immortalized at the Chick-fil-A College Football Hall of Fame in Atlanta.
- · Arrington is the 26th member (20 players, 6 coaches) of the Penn State football family to be elected to the College Hall of Fame. Quarterback Kerry Collins was the most recent player inductee in 2018.

# **NATIONAL NITS**

Below is a list of Penn State players that rank among the top-100 individuals and top-50 teams in the most recent season statistical rankings

- Rankings listed NCAA/Big Ten; Statistics as of November 6, 2022 **RB** Kaytron Allen
  - Total Touchdowns 9 (36/6)

  - Rushing Touchdowns 8 (40/5) Yards Per Carry 5.17 (62/11) Rushing Yards 558 (79/11) Rushing Yards Per Game 62.0 (90/13)
- P Barney Amor
  Punt Average 44.6 (19/6)
- S Ji'Ayir Brown
- Total Interceptions 3 (18/4)
   Interceptions Per Game 0.3 (25/5)
   OB Sean Clifford
   Points Responsible For 120 (37/2)

- Passing TDs 16 (38/3)
- Vards Per Completion 12.62 (42/5) Points Responsible For Per Game 13.3 (46/2) Passing Yards 2,045 (46/5)
- Yards Per Pass Attempt 7.96 (46/7) Passing Efficiency - 145.0 (49/8)

- Completion Percentage 63.0 (58/8) Passing Yards Per Game 227.2 (59/6) Total Offense Per Game 241.6 (62/6)
- Completions Per Game 18.00 (62/8)
- LB Curtis Jacobs
- Fumbles Recovered 2 (9/1)
- **CB** Kalen King
  - Passes Defended Per Game 1.3 (11/1) Fumbles Recovered 1 (85/7)
- K Jake Pinegar Field Goal Percentage 80.0 (45/4)
  - Total Points 62 (74/8) Scoring 6.9 (81/8)

  - Field Goals Made Per Game 0.89 (88/10)
- **CB** Joey Porter Jr.
- Passes Defended Per Game 1.2 (21/5) Fumbles Recovered 1 (85/7)
- **DE Chop Robinson** Fumbles Recovered - 1 (85/7)
   **RB Nicholas Singleton**

- Vards Per Carry 6.06 (22/3) Rushing Touchdowns 8 (40/5) Rushing Yards 679 (51/8) Rushing Yards Per Game 75.4 (56/11)

  - Kushing failus Pel Gaine 73.4 (5071) Kick Return Average 19.1 (5776) All-Purpose Yards Per Game 103.78 (60/11) Total Touchdowns 8 (61/9) Combined Kick Return Yards 210 (87/9)
- **LB** Jonathan Sutherland Fumbles Recovered - 1 (85/7)
- **DE Nick Tarburton**  Fumbles Recovered - 1 (85/7)
  WR Parker Washington
  - - Punt Return Average 6.4 (45/6) Receiving Yards 597 (76/5) Receptions Per Game 5.0 (76/10) Receiving Yards Per Game 66.3 (79/6)
  - S Zakee Wheatley
    - Total Interceptions 2 (64/13) Interceptions Per Game - 0.2 (97/14)
- TEAM
  - Passing Efficiency Defense 108.67 (6/4) Red Zone Defense 73.5 (13/2) Team Tackles For Loss 7.1 (15/1)

  - Tackles For Loss Allowed 4.00 (16/3)

  - Red Zone Offense 91.4 (16/5) Interceptions 10 (20/3) Turnovers Gained 17 (21/2)

  - Blocked Punts 1 (22/4)
  - Fourth Down Conversion Pct 65.2 (23/4)
  - Net Punting 41.13 (24/7) Scoring Defense 21.1 (26/7) Kick Return Defense 17.64 (28/6)

  - Third Down Conversion Pct. Defense 32.8 (30/8)

Team Passing Efficiency - 145.26 (46/5) Punt Return Defense - 6.0 (47/7) First Downs Defense - 173 (47/9)

- Scoring Offense 34.4 (32/3) Team Sacks 2.56 (32/4) Fumbles Recovered 7 (33/2)
- Furnoies Recovered 7 (33/2) Sacks Allowed 1.44 (33/4) Total Offense 436.7 (34/3) Turnover Margin Plus-4 (34/5) Passing Offense 265.7 (38/3) Rushing Defense 127.1 (42/8)

Defensive TDs - 1 (49/7) Completion Percentage - 63.4 (50/7) Total Defense - 362.1 (50/9)

# **SEASON** HONORS

**KAYTRON ALLEN, RUNNING BACK** Big Ten Freshman of the Week (9/26)

BARNEY AMOR, PUNTER Big Ten Special Teams Player of the Week (10/3) Ray Guy Award Ray's 8 (9/12) Ray Guy Award Watch List

#### JI'AYIR BROWN, SAFETY

Bronko Nagurski National Defensive Player of the Week (9/20) Big Ten Defensive Player of the Week (9/19) Bednarik Award Watch List Jim Thorpe Award Watch List PFF Preseason All-Big Ten First Team Reese's Senior Bowl Watch List

ABDUL CARTER, LINEBACKER Shaun Alexander Freshman of the Year Award Semifinalist On3 Midseason Freshman All-America

Search CliFFORD, QUARTERBACK Wuerffel Trophy Semifinalist Manning Award Star of the Week (10/24) CFPA Performer of the Week (10/24) Big Ten Offensive Player of the Week (9/5, 10/24) Rose Bowl Game Big Ten Player of the Week (9/5, 10/24) Davey O'Brien Award Watch List Manning Award Watch List Manning Award Watch List Maxwell Award Watch List Walter Camp Player of the Year Watch List Reese's Senior Bowl Watch List

JAMES FRANKLIN, HEAD COACH Bobby Dodd Coach of the Year Award Watch List

# ADISA ISAAC, DEFENSIVE END Comeback Player of the Year Award Watch Lis

CURTIS JACOBS, LINEBACKER Bednarik Award Weekly Honor Roll PFF Preseason All-Big Ten Second Team

# THEO JOHNSON, TIGHT END Mackey Award Watch List

**KEYVONE LEE, RUNNING BACK** Doak Walker Award Watch List

PJ MUSTIPHER, DEFENSIVE TACKLE Comeback Player of the Year Award Watch List Rotary Lombardi Award Watch List Bronko Nagurski Trophy Watch List Outland Trophy Watch List PFF Preseason All-Big Ten Third Team Reese's Senior Bowl Watch List

JOEY PORTER JR., CORNERBACK Bednarik Award Semifinalist Jim Thorpe Award Watch List AP Midseason All-America Pro Football Focus National Team of the Week (9/7) Bednarik Award National Player of the Week (9/6) Bronko Nagurski Trophy Watch List Lott IMPACT Trophy Watch List Dett IMPACT Trophy Watch List PFF Preseason All-Big Ten Second Team Sports Illustrated Preseason All-America Second Team

# JUICE SCRUGGS, OFFENSIVE LINE Rimington Trophy Watch List

# NICHOLAS SINGLETON, RUNNING BACK 247Sports Midseason Freshman All-America 0n3 Midseason Freshman All-America Big Ten Freshman of the Week (9/19) Big Ten Freshman of the Week (9/12)

CHRIS STOLL, LONG SNAPPER Allstate AFCA Good Works Team Watch List Mannelly Award Watch List

BRENTON STRANGE, TIGHT END Mackey Award Watch List

# JONATHAN SUTHERLAND, LINEBACKER William V. Campbell Trophy Semifinalist Paul Hornung Award Watch List

# MITCHELL TINSLEY, WIDE RECEIVER

Biletnikoff Award Watch List PFN Preseason All-America Second Team PFF Preseason All-Big Ten Second Team Reese's Senior Bowl Watch List

PARKER WASHINGTON, WIDE RECEIVER Biletnikoff Award Watch List Earl Campbell Tyler Rose Award Watch List PFF Preseason All-Big Ten First Team

OFFENSIVE LINE Joe Moore Award Watch List

# **OFFENSIVE** NOTES

- Since the start of the 2016 season, Penn State's offense is second in the Big Ten in yards per play (6.03; 32nd) and total offense (425.2; 37th), and is third in touchdown percentage (31.6; 20th), points per possession (2.16; 23rd), scoring percentage (40.22; 25th), yards per pass attempt (7.90; 30th) and scoring offense (33.4: 23rd)
- Penn State's offense has been explosive since the 2016 campaign, as it leads the Big Ten in 80-plus yard play percentage (0.19; 2nd nationally) and 70-plus (0.37; 9th), ranks second in 40-plus (2.03; 13th) and 20-plus (7.81; 17th) and holds third in 30-plus (3.59; 22nd), 50-plus (0.98; 34th) and 60-plus (0.54; 26th).
- The Nittany Lions have tallied at least 55 plays of 20 or more yards in seven of the last eight seasons (61 in 2022; 57 in 2021; 63 in 2019; 73 in 2018; 85 in 2017; 91 in 2016; 67 in 2015). PSU had 52 plays of 20 or more yards in 2020 (nine-game schedule).
- Additionally, the Nittany Lions are third in the Big Ten and 15th nationally in 15-plus yard passing play percentage since 2016 (19.49 percent).
- · Penn State posted 406 total yards, including 308 through the air, against Purdue
- · Against Ohio, Penn State tallied 572 yards of total offense, the ninth-most in a game in the James Franklin era. Nittany Lion freshmen (true and redshirt) combined for 423 of the 572 yards (74 percent).
- The Nittany Lions gained 234 yards rushing vs. Ohio, 245 yards at Auburn and 220 yards vs. Northwestern.
- · Penn State has surpassed 200 yards rushing 36 times in the James Franklin era. PSU is 31-5 in those games.
- In 2022, Penn State has had 20 different receivers catch a pass this season.
- The Nittany Lions finished the Ohio game with a programrecord 17 receivers catching a pass.
- Since 1960, Penn State has had 11 seasons with 17 players catching at least one pass. The Nittany Lions had 17 pass catchers in the Ohio game.
- Penn State had touchdown runs of 44 and 70 yards, both by Nicholas Singleton, and a 48-yard run by Singleton vs. Ohio. The Nittany Lions had multiple 40+ yard touchdown runs in a game for the first time since 2018 at Illinois (Miles Sanders, 48 yards; Ricky Slade, 61 yards).
- Penn State scored 41 points at Auburn, the most by a nonconference opponent in a game at Auburn since 2001 (41 by Louisiana Tech).
- Penn State had five rushing touchdowns in a game for the first time since the 2019 Cotton Bowl vs. Memphis.
- · Prior to the game against Penn State, Auburn had allowed just one rushing touchdown in its last seven games
- Penn State did not allow a sack against Auburn for the secondconsecutive season.
- The Nittany Lions had two freshmen running backs (Kaytron Allen and Singleton) each score two touchdowns.

- Since at least 2000, Allen and Singleton are the only Penn State freshmen to both score two rushing touchdowns in a game.
- Allen and Singleton became the first PSU freshmen duo to score a rushing touchdown in the same game for the first time since Noah Cain (13 yards) and Devyn Ford (1 yard) against Pitt in 2019
- WR KeAndre Lambert-Smith completed a 25-yard pass to QB Sean Clifford in the second quarter.
- · The Lambert-Smith to Clifford connection was the first reception by a quarterback from a non-quarterback since Christian Hackenberg's 14-yard touchdown reception from Nick Scott against Illinois in 2015.
- With Allen's 111-yard rushing performance vs. Central Michigan, Penn State has had two true freshmen running backs post 100yard games in a single season for the first time since 2019.
- Against Minnesota, PSU scored 45 points, its most in a Penn State Whiteout game, and outscored the Gophers, 28-7, in the second half and 21-0 in the third quarter.
- Penn State converted 5-of-11 third downs (45.4 percent). Minnesota entered the game holding teams to an FBS-best 21.9 percent on third downs.
- PSU's 32 completions vs. Ohio State are tied for the third-most in a game since 2014. PSU's 371 passing yards are tied for the eighth-most in a game in the Franklin era.
- At Indiana, Allen rushed for three touchdowns and Singleton added a 1-yard score.
- · With eight rushing touchdowns on the season, both Allen and Singleton are tied for the Penn State freshman record held by Noah Cain (8: 2019).
- Mike Yurcich enters his second season as Penn State's offensive coordinator/quarterbacks coach.
- Yurcich (California University (Pa.)) and Franklin (East Stroudsburg) both played in the Pennsylvania State Athletic Conference (PSAC).
- As an FBS offensive coordinator, offenses under Yurcich have averaged 6.34 yards per play, ranking first among OC's since 2013 and 13.68 yards per completion, which is also first in that time frame.
- Since 2013, Yurcich's offenses have scored 50 or more points 26 times and 40 or more points 56 times (45.2 percent of games coached), both of which are tops among FBS offensive coordinators since 2013.
- His teams have averaged 56.8 touchdowns per year.
- Penn State has scored 40 points 25 times since 2016. By comparison, from 2008 until 2015, the Nittany Lions had 18 40-point outings.

# Scoring Benchmarks Since 2016 (83 games)

Last
9, 2020; Illinois (W, 56-21)
022; at Indiana (W, 45-14)
022; at Indiana (W, 45-14)
022; at Indiana (W, 45-14)



Nicholas Singleton & Kaytron Allen



# **OUARTERBACK** NOTES

- Offensive coordinator Mike Yurcich also heads the Penn State quarterback room
- Three quarterbacks Yurcich coached in college are currently on NFL rosters (Sam Ehlinger - Texas, Justin Fields - Ohio State, Mason Rudolph – Oklahoma State).
- Yurcich served as the passing game coordinator and guarterbacks coach at Ohio State in 2019, where guarterback Justin Fields was a finalist for the Heisman Trophy, Walter Camp Player of the Year Award and Davey O'Brien Award.
- · Redshirt senior Sean Clifford is in his fourth season as Penn State's starting signal caller, having played in 47 career games, making 42 starts. He joins Jonathan Sutherland as the only four-time team captains in program history.
- Against Purdue, Clifford joined Zack Mills (2001-04) and Tony Sacca (1988-92) as the only guarterbacks to start a game in four different seasons at Penn State.
- The Cincinnati native began the season on the Davey O'Brien Award, Manning Award, Maxwell Award, Johnny Unitas Golden Arm Award, Walter Camp Player of the Year Award and Wuerffel Trophy watch lists. Clifford is also on the Reese's Senior Bowl watch list.
- He is a semifinalist for the Wuerffel Trophy.
- · Clifford earned Big Ten Co-Offensive Player of the Week following his performance at Purdue, tallying 282 passing yards and tied a career high with four touchdown passes against Purdue. He also rushed for a 2-yard touchdown.
- Clifford threw for 213 yards and a touchdown against Ohio, while adding a 1-yard rushing touchdown.
- · Clifford passed for 216 yards and three touchdowns, and rushed for a 1-yard score, against Central Michigan.
- · At Michigan, Clifford had a career-long 62-yard run in the second quarter.
- On the 62-yard run, Clifford surpassed the 1,000-career rushing yard mark, becoming the third PSU quarterback and 47th Nittany Lion to accomplish the feat.
- Clifford completed 23 passes against Minnesota, tallying 295 yards and four touchdowns. He connected on two touchdown passes in both the second and third quarters. The four touchdown passes tied a career high.
- The senior was named Big Ten Offensive Player of the Week following the Minnesota game. He was also named one of the Davey O'Brien Award's Great 8 quarterbacks of the week.
- · Clifford completed 32 passes for 371 yards and three touchdowns against Ohio State.
- Against the Buckeves, became Penn State's all-time leader in passing touchdowns. He currently has 78.
- · He also became the program's leader in pass attempts. He currently has 1,262.
- At Indiana, Clifford threw for 229 vards.
- Clifford ranks ninth in Big Ten history with 9,884 career passing yards and eighth with 10,910 career total yards.
- · Clifford owns 30 career games with multiple touchdown passes, 16 games with three or more TDs and five games with four TD passes.

- · Clifford has recorded 10 career games with both a passing and rushing touchdown. Penn State is 9-1 in those games.
- · He owns 11 career games with at least 250 passing yards and three passing touchdowns. He has tossed six career touchdowns of 70-plus yards.
- · Clifford has completed 138 career passes of 20 or more yards, including 33 this season.
- Clifford has 25 games with 200+ passing yards. He sits second all-time at Penn State, behind only Trace McSorley (28; 2015-18). He owns eight career 300-yard passing games.
- · Clifford has tossed multiple touchdowns in a half on 22 occasions and 15 different times has thrown multiple touchdowns in a quarter.
- · Against Minnesota, Clifford became the all-time career completions leader at Penn State with 754, breaking Trace McSorley's record (720; 2015-18).
- · Clifford also reached the 9,000 career passing yards mark. He joins McSorley (9,899; 2015-18) as the only PSU QBs to top 9,000 yards. Clifford currently has 9,884 passing yards.
- Clifford also owns over 10,000 career total yards, joining Trace McSorley (11,596; 2015-18) as the only Nittany Lions to go over 10,000 career total yards. He currently has 10,910 total yards.
- · Clifford is one of four current FBS quarterbacks and one of two Power Five conference quarterbacks with 9,800 passing yards and 1,000 rushing yards in his career.
- · He ranks seventh among current FBS guarterbacks and third among Power Five conference guarterbacks with 9,884 career passing vards.
- The captain is one of six current FBS guarterbacks with at least 9,800 passing yards and 75 passing touchdowns in his career.
- Clifford is one of 11 current FBS quarterbacks with at least 760 career completions and ranks sixth among current FBS quarterbacks with a 60.9 completion percentage (min. 1,250 attempts).
- The redshirt senior currently sits as the all-time leader at Penn State in passing touchdowns (78), completions (769), attempts (1,262) and completion percentage (.609), while ranking second at PSU in passing yards (9,884), third in passing efficiency (142.2) and rushing yards by a guarterback (1,026), fourth in rushing touchdowns by a guarterback (14) and wins as starting quarterback (28), eighth in lowest interception % (2.46), tied seventh in yards per pass attempt (7.8) and 10th in touchdown pass % (6.18).
- · Freshman Drew Allar made his collegiate debut at Purdue, completing two-of-four passes for 26 yards.
- · Allar completed six-of-eight passes for 88 yards and two touchdowns against Ohio. Allar connected with Omari Evans on a 32-yard touchdown for his first career touchdown pass. Allar hit Khalil Dinkins for a 28-yard score in the fourth quarter.
- Allar completed five passes for 37 vards at Michigan.
- · Allar threw for 75 yards and two touchdowns at Indiana, throwing a 1-yard score to Harrison Wallace III and a 4-yard score to Theo Johnson.
- Redshirt freshman Christian Veilleux completed six-of-seven passes against Ohio, tallying 37 yards.



Sean Clifford

# **2022 PENN STATE FOOTBALL 13**

# **ACADEMIC** SUCCESS

- The Nittany Lions had 38 players selected as Academic All-Big Ten in Fall 2021.
- · Sean Clifford was a 2021 National Football Foundation (NFF) Scholar-Athlete and finalist for the Campbell Trophy, known as the "Academic Heisman". He is the 19th Nittany Lion to be selected as an NFF Scholar-Athlete.
- Penn State posted its first 1,000 single-year APR in program history in 2018-19, topping the previous high of 993 in 2014-15.
- In 2019, punter Blake Gillikin took home CoSIDA Academic All-America® first-team honors for the second-straight year to become the 12th two-time first-team selection in Penn State history. He graduated with a perfect 4.0 grade-point average in May 2020.
- Gillikin's two first-team CoSIDA Academic All-America honors increase Penn State football's total to 67 honorees, which ranks second in Division I football history (FBS and FCS).

# DEGREES ON THE WALL

- Entering the 2022 season, 10 players have earned a combined 12 degrees.
- The Nittany Lion's nine Penn State graduates on the roster are: Barney Amor (master's in management & organizational leadership), Sean Clifford (advertising/public relations), Charlie Katshir (hospitality management), Grayson Kline (criminology), PJ Mustipher (journalism), Jake Pinegar (health policy & administration), Chris Stoll (kinesiology), Jonathan Sutherland (labor and employment relations) and Nick Tarburton (labor and human resources).
- Hunter Nourzad earned his bachelor's degree in engineering from Cornell, while Amor earned bachelor's degrees in sociology and education at Colgate.
- Clifford (journalism), Mustipher (telecommunications), Pinegar (media studies) and Stoll (health policy & administration) are pursuing second undergraduate degrees.
- Amor (supply chain management; second master's), Nourzad (management & organizational leadership), Sutherland (educational leadership) and Tarburton (organizational development) are pursuing master's degrees.

# WELCOME TO THE GAME

- Several Nittany Lions have made their collegiate or  $\ensuremath{\mathsf{Penn}}$  State debuts this season.
- Collegiate Debut (27 players):
- OB Drew Allar, RB Kaytron Allen, LB Abdul Carter, WR Liam Clifford, DE Dani Dennis-Sutton, DT Zane Durant, WR Omari Evans, K/P Gabe Nwosu, K Sander Sahaydak and RB Nicholas Singleton made their collegiate debuts at Purdue.
- Singleton made their collegiate debuts af Yurdue. CB Jeffrey Davis Jr., TE Khalil Dinkins, LS Tyler Duzansky, RB Tyler Holzworth, OL Vega Ioane, TE Grayson Kline, DT Rodney McGraw, CB Cam Miller, WR Kaden Saunders, OL Drew Shelton, DE Davon Townley Jr. and S Kevin Winston Jr. made their collegiate debuts vs. Ohio. S Cristian Driver, S Mehki Flowers and LB Keon Wylie made their collegiate debuts vs. Central Michigan.
- OL Dominic Rulli made his collegiate debut vs. Minnesota. OL lan Harvie made his collegiate debut at Indiana.

#### Penn State Debut (5 players):

- P Barney Amor, OL Hunter Nourzad, DE Chop Robinson and WR Mitchell Tinsley made their Penn State debuts at Purdue.
- OL JB Nelson made his Penn State debut vs. Ohio.

#### True Freshmen (17 players):

Allar, Allen, Carter, Dennis-Sutton, Driver, Durant, Evans, Flowers, Harvie, Ioane, Miller, Rulli, Saunders, Shelton, Singleton, Winston Jr. and Wylie.

# First Collegiate Start (11 players):

- DT Hakeem Beamon, LB Tyler Elsdon, DE Adisa Isaac, OL Landon Tengwall, TE Tyler Warren and OL Sal Wormley made their first career start at Purdue.
- WR Jaden Dottin made his first career start vs. Ohio.
- RB Nicholas Singleton made his first career start at Auburn.
- LB Abdul Carter made his first career start vs. Minnesota.
- RB Kaytron Allen made his first career start vs. Ohio State.
- OL Drew Shelton made his first career start at Indiana.

#### First Start at Penn State (3 players):

- CB Johnny Dixon and WR Mitchell Tinsley made their first PSU
  - OL Hunter Nourzad made his first PSU start at Michigan.



# **SEAN CLIFFORD**



# **PENN STATE RECORDS/STATS**

# CAREER PASSING YARDS

# 9,884

Clifford currently ranks second all-time at Penn State with 9,884 career passing yards. Clifford sits 15 yards behind Trace McSorley (2015-18) for the all-time record. He ranks ninth in Big Ten history.

# CAREER COMPLETION PCT.

60.9

Clifford has completed 754-of-1,239 pass attempts in his career for a 60.9 completion percentage. He holds the all-time lead at Penn State.

# CAREER PASSING EFFICIENCY



Clifford has a 142.2 passing efficiency rating in his Nittany Lion career, sitting third all-time at Penn State.

# CAREER RUSHING YARDS



Clifford ranks third all-time among quarterbacks at Penn State with 1,026 career rushing yards. He sits behind Trace McSorley (1,697 yards; 2015-18) and Michael Robinson (1,637 yards; 2002-05).

# CAREER PASSING TDS

Clifford sits second all-time at Penn State with 78 career passing touchdowns, sitting first all-time in program history.

# CAREER YARDS PER

He ranks fourth in Big Ten history.

# PASS ATTEMPT

7.8

Clifford is tied seventh all-time at Penn State averaging 7.8 yards per attempt (9,884 yards on 1,262 attempts).

# CAREER 200-YARD PASSING GAMES



Clifford is second all-time at Penn State with 25 career 200-yard passing games. He is three behind Trace McSorley (2015-18) for the all-time record at Penn State.

CAREER RUSHING TDS



Clifford has rushed for 14 career touchdowns. Among Penn State quarterbacks, he is fourth all-time, seven behind Michael Robinson (2002-05).

# career passing completions 769

Clifford has completed 769 passes in his Nittany Lion career, sitting first all-time at Penn State. He is one of two Nittany Lions with 700 career completions.

# CAREER YARDS PER PASS COMPLETION

12.85

Clifford averages 12.85 yards per completion, ranking 20th all-time at Penn State.

# CAREER 300-YARD PASSING GAMES

# Clifford is third in program history with eight 300-yard passing games. He is one away from tying Christian Hackenberg (2013-15) for second all-lime.



Clifford has accumulated 10,910 total yards (9,884 passing, 1,026 rushing) in his Nittany Lion career. He ranks second alltime at Penn State. He ranks eighth in Big Ten history.

# CAREER PASSING ATTEMPTS

1,262

Clifford has attempted 1,262 passes in his Penn State career, good for first in program history.

# CAREER TOUCHDOWN PCT.



Clifford holds a 6.18 touchdown percentage in his career (78 touchdowns on 1,262 attempts), ranking 10th in Penn State history.

# CAREER 20+ YARD COMPLETIONS



Clifford has completed 138 passes of 20 or more yards in his Penn State career, including 33 in 2022.

# CAREER TDS RESPONSIBLE FOR



Clifford is responsible for 92 touchdowns at Penn State (78 passing, 14 rushing). He sits second all-time.



# RUNNING BACKS NOTES

- Co-offensive coordinator/running backs coach Ja'Juan Seider has 14 years of college coaching experience, including 11 at the Power Five level.
- Seider helped a young running backs group to rank fifth in the Big Ten in rushing in 2020.
- In 2019, Seider mentored Journey Brown, who had 11 rushes of 20 or more yards and posted a Cotton Bowl and Penn State bowl-record 202 rushing yards.
- In 2018, Penn State posted its highest rushing average (204.9) since 2008 (205.8), led by second-team All-Big Ten selection Miles Sanders.
- As a player at Florida A&M, Seider won the Doug Williams Award for National Offensive Player of the Year, Jake Gaither Award (considered the Heisman Trophy of Historically Black Colleges) and earned All-America honors after throwing for 2,622 yards and 27 touchdowns and rushing for 740 yards and 14 touchdowns in 1999.
- Seider, who was the 1999 MEAC Offensive Player of the Year, was selected in the sixth round of the 2000 NFL Draft by the San Diego Chargers.
- Freshmen Kaytron Allen and Nicholas Singleton both made their collegiate debuts against Purdue.
- Allen and Singleton each have eight rushing touchdowns, tying Noah Cain (8; 2019) for the Penn State freshman record.
- Singleton rushed for 179 yards and two touchdowns on 10 carries against Ohio. He scored on runs of 44 and 70 yards and added a 48-yard rush. Singleton earned Big Ten Freshman of the Week honors for his efforts against the Bobcats.
- Singleton became the first Nittany Lion with multiple 40+ yard touchdown runs in a game since Larry Johnson at Indiana on Nov. 16, 2002 (touchdown runs of 41, 43 and 69 yards).
- Singleton is the first Nittany Lion with three 40+ yard runs in a game since Johnson's performance against Indiana (runs of 41, 41, 43 and 69).
- The freshman's 70-yard run is Penn State's longest run since an 85-yard run by Journey Brown against Pittsburgh in 2019.
- Singleton repeated as Big Ten Freshman of the Week after rushing for 124 yards and two touchdowns on 10 carries at Auburn. Singleton scored on two touchdown runs, a 1-yard rush and a 54-yard rush. He added a 53-yard carry.
- He became the first Penn State true freshman with back-toback 100-yard games since Noah Cain in 2019 (vs. Purdue and lowa).
- Singleton rushed for 42 yards against Central Michigan, including a 21-yard carry.
- Singleton tallied 87 yards and a touchdown on a career-high 21 carries against Northwestern. He scored on a 2-yard run in the second quarter. It was Singleton's fifth rushing touchdown of the season.
- The freshman scored on two rushing touchdowns, of 16 and 30 yards, against Minnesota. It was his third game with multiple rushing touchdowns this season. He added a career-long 22yard reception.
- Singleton has four rushing touchdowns of 30 or more yards.
- Through nine games, Singleton has 679 yards, averaging 75.4 per game and 6.06 per carry.
- Singleton ranks 22nd in the country and second among FBS freshmen in yards per carry.
- The freshman is tied for second in the FBS with six 30+ yard runs and five 40+ yard runs and is tied third with three 50+ yard runs. Three of his five 40+ yard runs have gone for touchdowns.
- Singleton ranks fifth among FBS freshmen and ranks 56th in the FBS with 75.4 rushing yards per game.
- Singleton is averaging 103.8 all-purpose yards per game, ranking 60th in the nation and third among FBS freshmen.
- Since 2000, Singleton has the second-most rushing yards by a Penn State freshman in a season, trailing only Saquon Barkley (1,076; 2015).
- Singleton rushed for 73 yards and scored on a 1-yard run at Indiana.

- Allen had a 22-yard reception against Ohio. He rushed for 31 yards at Purdue and 23 yards vs. the Bobcats.
- Allen rushed for 52 yards and two touchdowns on nine carries at Auburn. His touchdowns came on runs of 3 and 6 yards.
- Against Central Michigan, Allen rushed for 111 yards, on 13 carries, marking the first 100-yard rushing game of his career.
- Allen scored on a 14-yard run in the second quarter. It was his third career touchdown.
- Allen had a career-long 37-yard run in the fourth quarter.
- For his efforts, Allen was named Big Ten Freshman of the Week.
- Allen collected 86 yards on a career-best 21 carries against Northwestern.
- Allen scored on a 1-yard run at Michigan, his fourth touchdown of the season.
- He rushed for 77 yards on 15 carries against Minnesota.
- Allen totaled 158 scrimmage yards at Indiana. He rushed for 86 yards and three touchdowns on 18 carries, while adding catches of 27 and 45 yards.
- Allen scored on runs of 11, 6 and 6 yards against the Hoosiers.
- Allen's three rushing touchdowns are the most by a Nittany Lion since Journey Brown's three scores against Rutgers in 2019.
- Allen is the first Penn State freshman with three rushing touchdowns in a game since Austin Scott against Kent State in 2003.
- Allen ranks seventh among FBS freshmen in total rushing yards (558), eighth averaging 5.17 yards per carry and ninth in rushing yards per game (62.0).
- With Allen's 111-yard rushing performance vs. CMU, Penn State has had two true freshmen running backs post 100-yard games in a single season for the first time since 2019, when Ford (once) and Noah Cain (twice) each eclipsed the 100-yard plateau.
- Penn State is the only FBS school with two true freshman who have rushed for 100 yards in a game this season.
- Penn State is also the only school with two players with 500+ rushing yards and 8+ rushing touchdowns this season.
- Since 2000, Allen and Singleton are two of 12 Penn State players (13 occasions) with 500+ rushing yards and 8+ rushing touchdowns in a season.
- Allen and Singleton are combining to average 137.4 rushing yards per game. They rank 31st among FBS running back duos, 19th among Power Five running back duos and first among freshmen duos.
- The Allen-Singleton duo are averaging more rushing yards per game than 48 FBS teams (six Big Ten teams).
- Allen and Singleton are tied third among FBS freshmen with eight rushing touchdowns.
- The Nittany Lions had two freshmen running backs (Allen and Singleton) each score two touchdowns against Auburn. Since at least 2000, they are the only Penn State freshmen to both score two rushing touchdowns in a game.
- Allen and Singleton became the first PSU freshmen duo to score a rushing touchdown in the same game for the first time since Noah Cain (13 yards) and Devyn Ford (1 yard) against Pitt in 2019.
- Sophomore Keyvone Lee has collected 1,062 career rushing yards (4.8 yards per carry) and six touchdowns. He also has 30 catches for 219 yards and a touchdown.
- Lee surpassed the 1,000 career rushing yard mark against Auburn. He became the 46th Nittany Lion to reach 1,000 career rushing yards.
- The sophomore is a member of the Doak Walker Award watch list.
- Against Purdue, Lee caught the game-winning 10-yard touchdown reception with 57 seconds remaining. It was his first career touchdown reception.
- Lee rushed for 40 yards on 10 carries against Northwestern.

5055

# NICHOLAS SINGLETON



SINGLETON STATS

**RUSHING YARDS PER GAME** 

75.4

Singleton ranks fifth among FBS freshmen and 56th in the country with 75.4 rushing yards per game.

# **RUSHING TOUCHDOWNS**

8

Singleton has rushed for eight touchdowns this season, tied third among FBS freshmen.

# yards per carry 6.06

Singleton ranks 22nd in the FBS averaging 6.06 yards per carry

# 100+ RUSHING YARD GAMES



Singleton has two games with 100+ rushing yards, including 179 vs. Ohio and 124 at Auburn.

40+ YARD RUNS

Singleton is tied for second in the nation with six 30+ yard runs and five 40+ yard runs and is tied third with three 50+ yard runs.

# **KAYTRON ALLEN**



# SINGLETON STATS

# **RUSHING YARDS PER GAME** 62.0

Allen ranks ninth among FBS freshmen with 62.0 rushing yards per game.

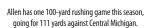
# **RUSHING TOUCHDOWNS**

Allen has rushed for eight touchdowns this season, tied third among FBS freshmen.

# YARDS PER CARRY 5.17

Singleton ranks eighth among FBS freshmen, averaging 5.17 yards per carry

# **100+ RUSHING YARD** GAMES



# **MULTI-TD GAMES**



Allen has two multi-rushing touchdown games this season, including two TDs at Auburn and three TDs at Indiana.

# TIGHT ENDS NOTES

- Tight ends coach Ty Howle enters his second season coaching the Penn State tight ends and his third season overall on the staff
- Howle served as an offensive analyst in 2020, working closely with the offensive line and tight ends.
- Howle was a four-year letterwinner on the Penn State offensive line from 2009-13. He started at center and left guard and was a four-time Academic All-Big Ten selection. He was a team captain in 2013.
- Howle played in 47 career games for the NIttany Lions, making 13 starts. He graduated in 2013 with a bachelor's degree in kinesioloay.
- Since James Franklin took over the program in 2014, three PSU tight ends have been taken in the NFL Draft, tied for eighth in the nation during that span (Pat Freiermuth – 2021, 2nd round; Mike Gesicki - 2018, 2nd round; Jesse James -2015, 5th round).
- An experienced tight end group, which has combined for 85 career games and 39 starts, looks to continue a strong tight end tradition.
- Redshirt junior Brenton Strange leads the group and has appeared in 33 career games for the Nittany Lions, making 27 starts.
- Strange paces PSU tight ends with 287 receiving yards. He is tied for the team lead with four touchdown receptions.
- Late in the second guarter at Purdue, Strange caught a pass along the sideline and fought off multiple Boilermakers for a 67-yard touchdown. It was Strange's longest career reception.
- Strange led the Nittany Lions with six catches for 80 yards at Auburn, including 59 yards after the catch.
- Strange caught five passes for 42 yards against Central Michigan, including touchdown receptions of 4 and 3 yards for his first career multi-touchdown catch game.
- Strange had a 20-yard touchdown grab vs. Northwestern and a 25-yard catch at Indiana.
- With his four receiving TDs this year, Strange has already set a career high for a season.
- Strange (8), sophomore Theo Johnson (7) and sophomore Tyler Warren (3) have combined for 18 20-plus yard receptions in their careers.
- Johnson and Strange are both on the Mackey Award watch list.
- Johnson had a career-high 75 yards on five receptions against Minnesota. The 75 yards included an 18-yard touchdown
- reception and a 25-yard grab. Johnson had a career-long 42-yard catch vs. Ohio State.
- Johnson hauled in a 4-yard score at Indiana. He added a 29yard grab.
- In his first career start, Warren had three catches for 23 yards at Purdue. The sophomore made a key 15-yard catch to setup the game-winning touchdown in the fourth guarter.
- Warren made a 38-yard touchdown grab against the Gophers. It was his second career touchdown reception and the longest catch of his career.
- Redshirt freshman Khalil Dinkins caught a 28-yard touchdown pass in the fourth quarter vs. Ohio, his first career reception and touchdown reception.
- Dinkins had a 17-yard catch at Indiana



Brenton Strange

# WINNINGEST PROGRAMS

In its 136th season of varsity football, Penn State has posted 916 victories to rank No. 7 in the nation. The Lions' success is not solely due to longevity though, as Penn State also ranks in the top 10 in all-time winning percentage.

# As of November 6, 2022

TOTAL VICTORIES				
	Michigan (142)	Big Ten	985	
	Ohio State (132)	Big Ten	951	
	Alabama (128)	SEC	949	
	Notre Dame (133)	Independent	935	
	Texas (129)	Big 12	934	
i.	Oklahoma (125)	Big 12	933	
	PENN STATE (135)	Big Ten	916	
	Nebraska (132)	Big Ten	911	
	Tennessee (123)	SEC	864	
	USC (132)	Pac-12	864	

# WINNING PERCENTAGE (YEARS - MIN. 25 IN D1)

1.	Ohio State (132)	Big Ten	.733
2.	Alabama (128)	SEC	.731
	Michigan (142)	Big Ten	.731
4.	Notre Dame (133)	Independent	.729
5.	Boise State (54)	Mountain West	.727
6.	Oklahoma (125)	Big 12	.726
7.	Texas (129)	Big 12	.701
8.	USC (132)	Pac-12	.697
9.	PENN STATE (135)	Big Ten	.687
10	Nebraska (132)	Big Ten	687

# ALL-TIME AP POLL RANKINGS (Weeks Ranked)

1.	Ohio State	Big Ten	960
2.	Michigan	Big Ten	897
3.	Oklahoma	Big 12	881
4.	Notre Dame	Independent	852
5.	Alabama	SEC	851
6.	USC	Pac-12	797
7.	Texas	Big 12	753
8.	Nebraska	Big Ten	730
9.	PENN STATE	Big Ten	674
10.	LSU	SEC	644

### WINNING WAYS

- Penn State is 60-24 over the past seven seasons (2016-22), which is the 11th-best record in FBS and the third-best in the Big Ten (Ohio State, 76-9; Michigan 60-21).
- Dating back to 2015, Penn State has won 43 of its last 52 home games.
- Penn State's 156-68 record over the last 18 years (2005-22) ranks 13th in FBS and third in the Big Ten (Ohio State, 198-31; Wisconsin, 168-62).
- Head coach James Franklin guided his teams to a winning record each of his first eight seasons (2 at Vanderbilt, 6 at Penn State).
- · Since 2016, Franklin's 71.4 percent (60-24) winning percentage ranks sixth among current FBS coaches.

# PRONUNCIATIONS

Drew Allar	Drew AI -ler
Barney Amor	
Kaleb Artis.	Kaleb ar-tiss
Alex Bacchetta	Alex hub-KET-ab
Ji'Ayir Brown.	ieve-AIR Brown
Jamari Buddin.	Jamari BUD-inn
Jimmy Christ	limmy crisst
Jimmy Christ	Sebatian cos-tan-TEEN-e
Dani Dennis-Sutton	
Dvon Ellies	
Olumuyiwa Fashanu	O-LOU fash-UH-new
Mehki Élowers	muh-kye Flowers
Alex Furmanek	Alex fir-muh-NECK
Vega loane	VENG-uh YO-wahn-ay
Vega loane Golden Israel-Achumba	Golden Israel a-CHUME-buh
Coziah Izzard	Coziah iz-ZARD
Charlie Katshir	Charlie cat-sure
Keyvone Lee	KEY-von Lee
Jan Mahlert	yahn mal-lert
Malick Meiga	Malick mega
Fatorma Mulbah	
Hunter Nourzad	nor-ZAD
Gabe Nwosu	Gabe wo-SUE
Jake Pinegar	Jake pin-un-grrr
Beau Pribula	Beau prib-U-lun
Sander Sahaydak	Sander sun-HAY-dak
Jaden Seider Ibrahim Traore	Jaden cider
Coodon Wallaco	EE-Druit-fieefii trey-OR-dy
Caedan Wallace	
Zakee Wheatley Christian Vellieux	Christian VAV-yur
Keon Wylie	
Neon wyne	

2022

# WIDE RECEIVER NOTES

- Offensive recruiting coordinator/wide receivers coach Taylor Stubblefield is in his third season on the Penn State staff.
- As a player, Stubblefield caught 325 passes, which was an NCAA record at the completion of his career at Purdue.
- He still owns the Big Ten record for career receptions and ranks second in conference history with 3,629 yards.
- Stubblefield was a consensus All-American and a finalist for the Biletnikoff Award in 2004.
- Leading the wideout room is Parker Washington, who has caught a pass in all 31 games of his career.
- He led PSU with six receptions and 64 receiving yards vs. CMU.
- Washington tallied seven catches for 70 yards and a 35-yard touchdown against Minnesota.
- The sophomore earned career highs with 11 receptions for 179 yards. He had a 58-yard touchdown reception to go with catches of 27 and 26 yards.
- He joined Jahan Dotson as the only PSU players to have multiple 100-yard receiving games against Ohio State.
- He has 30 career receptions of 20+ yards, including 10 in 2022.
- The sophomore owns 145 career receptions, ranking ninth alltime at Penn State.
- Washington's 100 receptions in his first two seasons of his career are second-most ever at Penn State for a player in their first two years, trailing only DaeSean Hamilton (127 combined in 2014 and 2015).
- Washington and transfer Mitchell Tinsley (168) both have over 100 career receptions.
- Washington has recorded 1,906 career receiving yards, good for 12th in program history.
- With Tinsley (2,206) and Washington, Penn State has two players over 1,500 career receiving yards.
- Tinsley (22) and Washington (12) both have double-digit career receiving touchdowns.
- Tinsley and Washington were two of 30 FBS receivers entering the 2022 season with at least 100 receptions, 1,300 receiving yards and 10 receiving touchdowns in their career.
- Tinsley and Washington are both on the Biletnikoff Award watch list, while Washington is also on the Earl Campbell Tyler Rose Award watch list.
- KeAndre Lambert-Smith (521), Tinsley and Washington each recorded over 500 receiving yards last season. Penn State entered the season as one of nine FBS teams, and one of six Power Five teams, with three receivers on the roster who tallied 500+ receiving yards in 2021.
- Lambert-Smith has started 24 career games and had a reception in 20-straight games, before his streak was snapped against Northwestern.
- The sophomore had four catches for 58 yards at Purdue, including a 29-yard touchdown reception in the fourth guarter.
- Lambert-Smith completed a 25-yard pass to Sean Clifford against Auburn.
- It was Penn State's first pass completed by a receiver since Jahan Dotson's 21-yard completion to Washington against Indiana in 2021.

- Lambert-Smith scored on a 23-yard reception against Ohio State. He added a 35-yard grab.
- Penn State welcomed Tinsley as a transfer this past offseason. Tinsley spent the previous two seasons at Western Kentucky.
- Tinsley had a team-high seven catches for 84 yards at Purdue.
- He had a 27-yard reception on PSU's game-winning drive in the fourth quarter at Purdue.
- · The senior hauled in a 12-yard touchdown reception in the second quarter against Ohio, his first reception and first touchdown as a Nittany Lion.
- Tinsley made a 34-yard grab against Auburn.
- The senior made a 5-vard touchdown catch in the first guarter against Central Michigan. He added a 29-yard catch in the game.
- Tinsley had five catches for 57 yards at Michigan.
- The senior collected four catches for 58 yards and a 20-yard score against Minnesota. He added a 30-yard catch.
- · Tinsley had five catches vs. Ohio State.
- Tinsley recorded a team-high five receptions for 63 yards at Indiana, including a 27-yard grab.
- Tinsley, a senior, has a reception in 35-straight games, tied for the sixth-longest reception streak in the nation.
- Among current FBS receivers, Tinsley ranks ninth in career receiving touchdowns (22), 20th in career receiving yards (2,206) and 25th in career receptions (168).
- Tinsley is one of eight FBS receivers with 160 receptions, 2,200 receiving yards and 22 receiving touchdowns in his career.
- Tinsley has 31 career receptions of 20 or more yards and six receptions of 40 or more yards. Five of those 31 receptions have come at Penn State.
- A second-team All-Conference USA selection in 2021, Tinsley finished second in the league in receiving yards (1,402, 8th nationally), receptions (87, 16th) and touchdown receptions (14, 5th).
- · The Nittany Lions had a program-record 17 different passcatchers against Ohio.
- Since 1960, Penn State has had 11 seasons with 17 players catching at least one pass. The Nittany Lions had 17 pass catchers in the Ohio game.
- Against Ohio, redshirt freshman Liam Clifford, redshirt freshman Jaden Dottin, freshman Omari Evans, freshman Kaden Saunders and redshirt freshman Harrison Wallace III all made their first career receptions.
- Clifford had a 20-yard reception against Central Michigan.
- Clifford had three catches for 31 yards at Indiana.
- Evans hauled in a 32-yard touchdown pass in the third guarter, his first career reception and first career touchdown reception, against Ohio.
- · Dottin made his first career start vs. Ohio.
- Wallace had four receptions for 35 vards against the Bobcats and a 26-yard reception vs. Central Michigan.
- Wallace hauled in a career-long 48-yard reception at Michigan. It's Penn State's longest reception by a wide receiver this season.

5055

- Wallace had a 17-yard catch against Minnesota.
- Wallace scored on a 1-yard catch at Indiana.



**Mitchell Tinsley** 

# **COACHING STAFF** POTW

The Penn State coaching staff chooses players of the week in all three phases. Here are their selections:

**2022 PENN STATE FOOTBALL 17** 

#### SEPT. 1 - PURDUE

Offensive:	Olumuyiwa Fashanu/Keyvone Lee
Defensive:	Joey Porter Jr.
Special Teams:	Barney Amor
	Vega Ioane/Masón Stahl
D-Squad Defensive:	Cody Romano/Andrew Sharga
D-Squad Special Teams:	Cody Romano

#### SEPT. 10 - OHIO

Offensive:	Nicholas Singleton
Defensive:	Chop Robinson
Special Teams:	Devyn Ford
	Grayson Kline/Robert Rossi
D-Squad Defensive:	Stephen Ripka/Jake Wilson
D-Squad Special Teams:	
	Defensive: Special Teams: D-Squad Offensive: D-Squad Defensive:

•	Offensive:	Offensive Line
•	Defensive:	Ji'Ayir Brown/Adisa Isaac
		Jake Pinegar
		Jan Mahlert/Sam Siafa
•	D-Squad Defensive:	Rodney McGraw/Jeffrey Davis Jr.
•	D-Squad Special Teams:	Jaden Seider

#### SEPT. 24 - CENTRAL MICHIGAN

•	Offensive:	Kaytron Allen
•	Defensive:	
•	Special Teams:	Barney Amor
•		Beau Pribula/Matt Detisch
•		Mehki Flowers/Smith Vilbert
		Cody Romano

Offensive:	Brenton Strange/Sal Wormley
Defensive:	Ji'Ayir Brown/PJ Mustipher
	Barney Amor
D-Squad Offensive:	Jim Fitzgerald/Tyler Holzworth
	Cody Romano/Smith Vilbert
	s: Jan Mahlert

#### OCT. 15 - MICHIGAN

D-Squad Offensive:	Anthony Ivey/Ian Harvie
D-Squad Defensive:	Jake Wilson
D-Squad Special Teams:	

#### OCT. 22 - MINNESOTA

•	Offensive:	Sean Clifford
•	Defensive:	Curtis Jacobs
•	Special Teams:	Dominic DeLuca
		Davon Townley Jr./Cristian Driver
		Jason Estrella
	b squaa special realist minim	

#### OCT. 29 - OHIO STATE

- D-Squad Offensive: ... Sam Siafa/Amiel Davis . Davon Townley Jr./Stephen Ripka D-Squad Defensive:. D-Squad Special Teams: laden Seider

# NOV. 5 - INDIANA

•	Ullelisive:	Raytron Allen/ Nicholas Singleton
•	Defensive:	Defensive Line
•	Special Teams:	Jake Pinegar
		Kaden Saunders/Jim Fitzgerald
•	D-Squad Defensive:	Davon Townley Jr/Keon Wylie
		Jace Tutty

# SEPT. 17 - AUBURN

**OCT. 1 - NORTHWESTERN** 

# PARKER WASHINGTON



# **WASHINGTON STATS**

# CAREER RECEPTIONS

Washington has 145 receptions as a Nittany Lion, ranking ninth all-time at PSU.

# career receiving yards 1,906

Washington has 1,906 career receiving yards, sitting 12th in program history.

# CAREER RECEIVING TDS

Washington has hauled in 12 receiving touchdowns, ranking 16th at Penn State.

# CONSECUTIVE GAMES WITH A RECEPTION



Washington has a reception in all 31 games in his Penn State career, the nation's 17th-longest active reception streak.

# **20+ YARD RECEPTIONS**



Washington has made 30 receptions of 20 or more yards as a Nittany Lion, including 10 in 2022.

# **OFFENSIVE LINE** NOTES

- Offensive line coach **Phil Trautwein** enters his third season at Penn State.
- He was named to the American Football Coaches Association (AFCA) Class of 2021"35 Under 35"list, recognizing the top-35 football coaches under the age of 35. He was the only Big Ten coach and the only offensive line coach on the 2021 list.
- In his two seasons at Penn State, Trautwein has helped seven Penn State offensive linemen to earn All-Big Ten honors.
- He's coached 17 All-Conference selections over the last four seasons, which includes a stint at Boston College as the offensive line coach.
- Trautwein was a two-time All-SEC selection and two-time team captain as a left tackle at Florida, earning first-team honors in 2008 and second-team accolades in 2006.
- He was part of the Gators winning the BCS National Championship and SEC titles in the 2006 and 2008 seasons.
- Redshirt senior center Juice Scruggs leads the offensive line
   unit and began the season on the Rimington Trophy watch list.
- Scruggs has made 22 career starts on the offensive line, including starting at center in all eight games this season.
- Redshirt junior tackle **Caedan Wallace** has 27 starts at right tackle and owns 33 career appearances.
- Sophomore **Olumuyiwa Fashanu** has appeared in 17 games and made 10 starts at left tackle.
- In 49 pass protections against Purdue, Fashanu allowed zero pressures.
- Fashanu also allowed zero pressures against Ohio.
- According to Coaches By The Numbers, Fashanu (285 pass plays) and Scruggs (283) have not allowed a sack this season.
- Sophomore Nick Dawkins, redshirt senior Bryce Effner and redshirt freshman Landon Tengwall also saw playing time on the line in 2021.
- Redshirt junior Sal Wormley has started nine games and returns after missing the 2021 season due to injury.
- Tengwall and Wormley made their first career starts at Purdue.
- Redshirt senior **Hunter Nourzad** made his first Penn State start at Michigan.
- Freshman **Drew Shelton** made his first career start at Indiana.
- The Nittany Lions allowed no sacks against Auburn, Northwestern or Minnesota.
- Penn State didn't allow a sack against Auburn in 2021 or 2022.
- The Nittany Lions rank 33rd in the nation allowing 1.44 sacks per game.
- Against the Tigers, the Penn State offensive line paved the way for the Nittany Lions to rush for 245 yards and five touchdowns.
- The PSU offensive line helped the Nittany Lions to rush for 220 yards against Northwestern, including three players over 40 yards.
- Penn State rushed for 175 yards and two scores against Minnesota.
- PSU gained 179 yards and scored four times on the ground at Indiana.
- Allen scored three rushing touchdowns, becoming first Penn State freshman with three rushing touchdowns in a game since Austin Scott against Kent State in 2003.
- The Nittany Lion offensive line has aided **Nicholas Singleton** to rank second in the nation in 30+ yard runs (6) and 40+ yard runs (5) and third in 50+ yard runs (3).
- The Penn State offensive line has helped Singleton and **Kaytron Allen** to earn 100-yard rushing games this season.
- Allen and Singleton both have two multi-rushing touchdown games this season.

# NITTANY LIONS IN THE NFL

- A total of 43 Penn State football alumni are populating the rosters of 24 National Football League teams.
- The Nittany Lions annually are among the top 20 programs nationally in producing players in the NFL. In addition, three former Nittany Lions are members of NFL coaching staffs.
- Nine players from PSU's 2021 squad are on NFL teams.

# NITTANY LIONS ON NFL ROSTERS

(Pro Experience in Parantheses)

Atlanta Falcons (2): Arnold Ebiketie (R), Derrick Tangelo (R)

Arizona Cardinals (2): Jesse Luketa (R), Trace McSorley (4)

Baltimore Ravens (2): Odafe Oweh (2), Jordan Stout (R)

Buffalo Bills (2): Ryan Bates (4), DaQuan Jones (9)

Carolina Panthers (2): Yetur Gross-Matos (3), Brandon Smith (R)

Chicago Bears (1): Jaquan Brisker (R)

Cleveland Browns (1): Jesse James <sup>IR</sup> (7)

Cincinnati Bengals (1): Nick Bowers (2)

**Dallas Cowboys (2):** Connor McGovern (4), Micah Parsons (2)

Denver Broncos (1): KJ Hamler (3)

**Detroit Lions (3):** Jason Cabinda  $^{\text{PUP}}$  (5), Sam Ficken (6), Amani Oruwariye (4)

Green Bay Packers (2): Adrian Amos<sup>c</sup> (8), Rasheed Walker (R) Indianapolis Colts (1): Will Fries (2)

Los Angeles Chargers (1): Austin Johnson (7)

Los Angeles Rams (3): Grant Haley R (3), Allen Robinson II (9), Nick Scott (4)

Miami Dolphins (1): Mike Gesicki (5)

Minnesota Vikings (1): Dan Chisena (3)

New Orleans Saints (1): Blake Gillikin (3)

New York Giants (2): Saquon Barkley (5) <sup>c</sup>, Cam Brown (3) <sup>c</sup>

Philadelphia Eagles (1): Miles Sanders (4)

Pittsburgh Steelers (2): Marcus Allen (4), Pat Freiermuth (2)

San Francisco 49ers (2): Kevin Givens (3), Robbie Gould (18)

Tampa Bay Buccaneers (3): Chris Godwin (6), Carl Nassib (7), Donovan Smith (8)

**Washington Commanders (4):** *Troy Apke (5)*, Tariq Castro-Fields <sup>IR</sup> (R), Jahan Dotson (R), Shaka Toney (2)

Italics indicates practice squad | <sup>c</sup> Team Captain | <sup>IR</sup> Injured Reserve PUP Physically Unable To Perform List \*As of November 6, 2022

**THREE FORMER LIONS ON NFL COACHING STAFFS** Three former Nittany Lions are patrolling the sidelines as part of NFL coaching staffs in 2022.

D'Anton Lynn (Baltimore, defensive backs)

Jeff Nixon (Carolina, assistant head coach, offense)

DeOn'tae Pannell (Detroit, WCF minority coaching assistant)



Olumuyiwa Fashanu

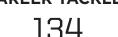
# **DEFENSIVE** NOTES

- Manny Diaz was hired as Penn State's defensive coordinator and linebackers coach on Dec. 11, 2021.
- Diaz, who has 24 years of collegiate coaching experience, including three as a head coach and 13 as a defensive coordinator, joined the Nittany Lions after spending six seasons (2016-21) at the University of Miami, including three seasons as head coach (2019-21), where he coached the Hurricanes to three bowl appearances.
- Defenses under Diaz have been a force behind the line of scrimmage. From 2018-20, Miami's defense featured at least one player with 15 tackles for loss: Jaelan Phillips (15.5) in 2020, Gregory Rousseau (19.5) in 2019 and Jonathan Garvin (18.0) in 2018.
- During Diaz's tenure in Miami, the Hurricanes ranked in the top 10 nationally in tackles for loss each year. Miami was No. 9 in 2021 (7.75 per game), No. 4 in 2020 (8.6), No. 4 in 2019 (8.3), No. 1 in 2018 (10.5), No. 4 in 2017 (8.5) and No. 5 in 2016 (8.3).
- Penn State tallied a school-record 16 pass breakups at Purdue, including six by CB Joey Porter Jr. and four by S Keaton Ellis.
- Penn State's school-record 16 pass breakups at Purdue are the most by an FBS team in a game since Tulane had 20 vs. East Carolina in 2018.
- Porter's six pass breakups are a school record and tied a Big Ten single-game record.
- His six pass breakups are the most by an FBS player since Houston's William Jackson III had seven against Temple in 2015.
- PSU limited Ohio to 264 total yards.
- Penn State caused a safety in the second quarter vs. Ohio, its first safety since 2018 at Pitt (holding in the end zone).
- Against Ohio, the Nittany Lions snapped a streak of 20-straight games forcing a turnover. In those 20 games, Penn State forced 29 total turnovers (19 interceptions, 10 fumbles).
- At Auburn, Penn State recorded 11 tackles for loss and six sacks.
- Penn State forced four takeaways (two fumbles, two interceptions). It was the Nittany Lions' first time with four takeaways since the Michigan State game in 2019.
- Against the Tigers, 28 Penn State players played double-digit snaps on defense.
- The Nittany Lions recorded four takeaways against Central Michigan, marking their second-straight game with four takeaways, the first time that the Nittany Lions have forced at least four turnovers in two straight games since forcing four by both Virginia and Navy early in the 2012 season.
- Penn State registered 9 pass breakups in the first half and 13 in the CMU game. The Nittany Lions recorded double-digit pass breakups in a game for the second time this season.
- The Nittany Lions held Northwestern to just 31 yards rushing on 28 carries. The Nittany Lions held Northwestern to zero or negative yards on 14 of the Wildcats' 28 rushes.
- Penn State held Northwestern without a first down in the first quarter and forced five three-and-outs to start the game, the most to start a game since seven against Idaho in 2019 and the most against a Big Ten foe since 2011 vs. Illinois (six).
- The Nittany Lions forced three turnovers against the Wildcats (two fumbles, one interception).
- Penn State forced 11 turnovers in a three-game span (Auburn, Central Michigan, Northwestern), the most in any three-game stretch since forcing 13 in 1996 (5 vs. Northwestern, 5 vs. Michigan, 3 vs. Michigan State).
- At Michigan, LB Curtis Jacobs recorded a 47-yard pick-six in the second quarter. It was PSU's first pick-six since Daequan Hardy's 17-yard interception return at Michigan State in 2021.
- The Nittany Lions held Michigan to 145 passing yards and limited Minnesota to 175 passing yards.
- Penn State held Minnesota to 2-of-13 (15.3 percent) on third down. The Gophers began the game 0-of-6 after entering the game with an FBS-leading 66.2 conversion percentage.
- The Nittany Lions held Ohio State to 98 rushing yards.
- PSU also forced a red-zone stop against the Buckeyes, after OSU entered the game with a perfect red-zone conversion rate.
- Penn State finished the Indiana game with 16 tackles for loss and six sacks.

- The 16 tackles for loss are tied for the most in program history. Penn State had 16 tackles for loss against Kent State in 2018.
- The Nittany Lions recorded eight tackles for loss and three sacks in the first quarter. Penn State finished the first half with 13 tackles for loss and six sacks.
- The Nittany Lions had 11 players record at least one tackle for loss. The 11 players with a full tackle for loss are the most in a game for Penn State since the tackle for loss became an official stat.
- Penn State has limited six opponents to less than 100 rushing yards this season (Purdue, 61; Ohio, 99; Central Michigan, 88; Northwestern, 31; Ohio State, 98; Indiana, 65).
- Penn State leads the country with 63 pass breakups, 13 more than any other FBS team.
- The 63 PBUs are Penn State's most since 74 in 1998.
- The Nittany Lions have three players who rank among the Top 50 in the pass breakups per game.
- CB Kalen King and Porter Jr. are tied fourth in the nation with 11 pass breakups. King also has one interception.
- CB Johnny Dixon has seven breakups, tied 49th in the nation, and an interception.
- The Nittany Lions have 12 players who have recorded at least one sack this season, tied seventh-most in the nation and thirdmost among Power Five teams.
- The Nittany Lions hold 21st in the country with 17 takeaways this season (seven fumble recoveries, 10 interceptions).
- Penn State has held opponents to a 53.7 completion percentage (180-of-335), good for eighth in the country and third among Power Five teams.
- PSU has held three teams under a 50 completion percentage this season (Ohio, 42.5; Northwestern, 40.5; Minnesota 40.9).
- Penn State leads the Big Ten with 64 tackles for loss.
- Twenty-one different Nittany Lions have at least a full tackle for loss.
- The Nittany Lions hold sixth in the nation in passing efficiency defense (108.67).
- Penn State sits 13th in the country in red zone defense, allowing a 73.5 conversion rate. The Nittany Lions have made nine red zone stops this season.
- Over the last eight seasons, PSU sits second nationally in sacks per game (2.96; trailing only Clemson), third in QB hurries (939), fourth in total pressures generated (1,408), fifth in fewest passing TDs allowed per game (1.08), seventh in fewest passing yards per attempt (6.30), seventh in tackles for loss percentage (10.57) and 13th in fewest rushing yards per attempt (3.63).
- Penn State's 287 sacks over the last eight years (2015-22) are fourth behind Clemson (354), Alabama (342) and Pitt (314).
- Over the last eight years, Penn State has accumulated a 8.30 percent sack percentage (287 sacks on 4,034 plays), which ranks ninth in the FBS.
- Since 2014, Penn State has held opponents to seven or less points 24 times, seventh-most among FBS teams. Eighteen of those 24 games have been against Big Ten opponents.
- In the James Franklin era, Penn State has recorded seven shutouts, tied fifth-most among FBS teams.
- Penn State also has the fifth-most shutouts (12) in the FBS since 2007.
- Since 2014, PSU has held an opponent under 300 total yards 48 times, eighth-most among FBS teams.
- Since 2014, the Nittany Lions have allowed less than 200
  passing yards in 62 games, tied for the seventh-most among
  FBS teams, and have held opponents under 100 passing yards
  in 16 games in that span, tied 12th-most among FBS teams.
- Since 2014, Penn State has held opponents under 100 rushing yards on 45 occasions, 12th-most among FBS teams, and have held opponents under 50 rushing yards in 16 games, also 12thmost among FBS teams.
- Penn State has registered 10 or more tackles for loss 27 times since 2014, third-most among FBS teams.
- The Nittany Lions have forced multiple takeaways in a game on 46 occasions since 2014 and four times in 2022.

# **PJ MUSTIPHER**





Mustipher has made 134 career stops at Penn State, including 37 tackles in 2019 and 35 tackles in 2020.

# CAREER SOLO TACKLES

Sixty-four of Mustipher's 134 career tackles are solo tackles.

career tfl 11.0

Mustipher has tallied 11.0 career tackles for loss as a Nittany Lion.

career sacks 3.0

Mustipher has collected three sacks in his time in Happy Valley.



Mustipher has forced two fumbles as a Nittany Lion.



# **DEFENSIVE LINE** NOTES

- · John Scott Jr. is in his third season heading the Nittany Lion defensive line corps. Scott brings 18 years of collegiate coaching experience to the Penn State defensive line room with two additional years of coaching experience in the NFL.
- In Scott's first two seasons at Penn State, the Nittany Lions had three first-team All-Big Ten selections in Odafe (Jayson) Oweh and Shaka Toney in 2020 and Arnold Ebiketie in 2021.
- Six Nittany Lions earned All-Big Ten accolades in the last two seasons.
- · The Nittany Lions defensive line room features 2021 All-Big Ten honoree DT PJ Mustipher.
- Mustipher, a senior and second-year team captain, anchors the Nittany Lion defensive line room, having appeared in 49 career games and making 25 starts. In his Penn State career, Mustipher owns 134 tackles, 11.0 tackles for loss and three sacks.
- Mustipher began the season on watch lists for the Comeback Player of the Year Award, Rotary Lombardi Award, Bronko Nagurski Trophy and Outland Trophy.
- · The senior led Penn State with six tackles (three solo) against Central Michigan and eight tackles (four solo) vs. Northwestern. He added a half-tackle for loss against the Wildcats.
- Redshirt senior DE Nick Tarburton has appeared in 31 career games, making 17 starts.
- Tarburton recorded a solo tackle for loss against Central • Michigan
- Tarburton had a strip-sack late in the second quarter vs. . Northwestern, earning his first career forced fumble.
- Tarburton also recovered a fumble vs. Northwestern, his second career fumble recovery.
- The senior registered a career-high two tackles for loss at Indiana, both in the first quarter, including a solo sack.
- Sophomore DE Adisa Isaac earned his first career start against Purdue.
- · Isaac is on the Comeback Player of the Year Award watch list.
- · Isaac tallied two stops and a tackle for loss vs. Ohio.
- Isaac recorded a career-high three tackles for loss, including a . solo sack, at Auburn. He added two QB hurries.

- · Isaac posted a career-high five tackles vs. Minnesota, adding a half-tackle for loss and a QB hurry.
- The sophomore collected two tackles for loss, on back-to-back plays in the first quarter, at Indiana. Tallied a solo sack.
- Penn State welcomed sophomore DE Chop Robinson to the program this summer.
- Robinson was a 2021 ESPN Midseason True Freshman All-American at Maryland.
- Robinson collected two tackles, a tackle for loss and a pass breakup against Ohio.
- At Auburn, Robinson recorded his first sack as a Nittany Lion with a strip-sack in the second quarter. Robinson also recovered a fumble in the third quarter.
- Against Michigan, Robinson notched a career-best five tackles (four solo) and had a key pass breakup, which resulted in Curtis Jacobs' 47-yard pick-six.
- Robinson had two tackles for loss, including a solo sack, at Indiana.
- Freshman DE Dani Dennis-Sutton collected his first career tackle for loss and sack in the fourth quarter at Auburn.
- Dennis-Sutton notched two sacks, both in the fourth quarter, against Central Michigan.
- The freshman recorded his first career interception at Indiana, returning it 20 yards to setup a PSU touchdown.
- Redshirt junior DT Hakeem Beamon had two pass breakups, on consecutive plays, vs. Northwestern.
- Beamon had a solo tackle for loss at Michigan and at Indiana.
- Redshirt junior DT Dvon Ellies has also seen valuable time at defensive tackle, making two career starts.
- Ellies forced a fumble in the second quarter at Michigan.
- He notched a solo tackle for loss vs. Ohio State.
- Sophomore DT Coziah Izzard posted two tackles for loss, including a solo sack, at Michigan.
- Ellies and Izzard both recorded a solo sack at Indiana.
- Freshman DT Zane Durant made his collegiate debut against Purdue, registering a tackle.



Adisa Isaac

# **COACHING STAFF** NOTES

COACHING STAFF CHANGES

- Penn State added defensive coordinator/linebackers coach Manny Diaz, special teams coordinator/outside linebacker/nickels coach Stacy Collins and assistant athletic director for football performance enhancement Chuck Losey.
- Diaz, who has 24 years of collegiate coaching experience, including three as a head coach and 13 as a defensive coordinator, joins the Nittany Lions after spending six seasons (2016-21) at the University of Miami, including three seasons as head coach (2019-21).
- Collins, who has 24 years of collegiate coaching experience, joins the Nittany Lions after spending the 2021 season as Boise State's special teams coordinator and edge coach.
- During the 2021 campaign, Collins' special teams unit blocked three punts (T-7th nationally) and four kicks overall to rank ninth in FBS. Of the three blocked punts, two were returned for touchdowns.
- · Losey, who was previously associate director of performance enhancement for football, will lead the performance enhancement staff for football. He replaces Dwight Galt III, who retired.

#### LETTERMEN MAKING THEIR RETURN

- Nine members of the coaching and support staff played at PSU.
- · Associate head coach/cornerbacks coach Terry M. Smith was a three-year starter at wide receiver from 1989-91. He ranks tied for 10th in career receiving touchdowns (15), 13th in career receiving yardage (1,825) and 14th in career receptions (108).
- Tight ends coach **Ty Howle** was a four-year letterwinner on the Penn State offensive line from 2009-13. He played in 47 career games, making 13 starts. The 2013 team captain made starts at center and left guard and was a four-time Academic All-Big Ten selection.
- Defensive graduate assistant Deion Barnes made 31 starts as a Nittany Lion from 2012-14. In 2014, Barnes tallied 12.5 tackles for loss and six sacks. He led PSU with 10 tackles for loss and six sacks in 2012 to earn consensus freshman All-American honors.
- Analyst and analytics coordinator Dan Connor was a two-time first team All-America linebacker for Penn State in 2006 and 2007, the 14th Nittany Lion to be named a two-time first-team All-American. He finished his career as Penn State's all-time leader with 419 tackles.
- · Analyst and analytics coordinator Danny Rocco lettered as a linebacker for the Nittany Lions in 1979 and 1980, playing for the Liberty and Fiesta Bowl teams.
- · Assistant director of performance enhancement Tyrone Smith was a defensive tackle for PSU and lettered during the 2014 season.
- · Assistant recruiting coordinator Alan Zemaitis was a four-year letterman and three-time All-Big Ten selection for the blue and white from 2002-05. Zemaitis sits tied fifth all-time at Penn State with 12 career interceptions. He also holds fifth all-time at Penn State with 46 passes defended. Zemaitis helped the Nittany Lions to a Big Ten Championship in 2005.
- Director of football academic services Todd Kulka lettered as a linebacker and graduated in 1995. He helped Penn State to a 9-3 record and an Outback Bowl victory in 1995.
- Director of the football letterman's club Wally Richardson was a four-year letterman as a quarterback in 1992 and 1994-96. Richardson ranks 12th all-time at Penn State with 4,419 career passing yards. He also sits eighth all-time with 378 completions and 12th all-time with 27 touchdown passes.

# ASSISTANT COACHES



**Manny Diaz** Defensive Coord./ Linebackers Field



**Mike Yurcich** 

Offensive Coord./

Ouarterbacks

Field

Mike YUR-sitch

**Stacy Collins** Special Teams Coord./Outside LB/ Nickels Field



Ty Howle Anthony Poindexter Tight Ends Co-Defensive Booth





Ja'Juan Seider Co-Offensive Coord./ Running Backs Field





**Taylor Stubblefield Phil Trautwein** Wide Receivers Offensive Line



Phil trout-wine

JAY-juan cider

2022

Ty Howl



Run Game Coord./ Defensive Line



Field

Field

# CORNERBACKS NOTES

- **Terry M. Smith** is in his ninth season as Penn State's cornerbacks coach. He is also the program's associate head coach and defensive recruiting coordinator.
- Over the last seven seasons, Smith has tutored a secondary which has seen eight defensive backs taken in the NFL Draft, including two in 2022, tied for the ninth-most nationally.
- Smith was a four-year letterwinner (1988-91) and three-year starter at wide receiver at Penn State. He ranks tied for 10th in career receiving touchdowns (15), 13th in career receiving yardage (1,825) and 14th in career receptions (108).
- Penn State's cornerbacks room is led by All-Big Ten returnee Joey Porter Jr., who has played in 33 career games with the Nittany Lions and has made 29 starts.
- He is a semifinalist for the Bednarik Award.
- Penn State has held opponents to a 53.7 completion percentage (180-of-335), good for eighth in the country and third among Power Five teams.
- PSU has held three teams under a 50 completion percentage this season (Ohio, 42.5; Northwestern, 40.5; Minnesota 40.9).
- Penn State leads the country with 63 pass breakups, 13 more than any other FBS team.
- The Nittany Lions have three players who rank among the Top 50 in the pass breakups per game.
- CB Kalen King and Porter Jr. are tied fourth in the nation with 11 pass breakups. King also has one interception.
- Porter tallied a career-high six pass breakups against Purdue, earning Bednarik Award National Player of the Week honors.
- The junior added a team-high eight tackles and made his first career fumble recovery.
- Porter's six pass breakups vs. the Boilermakers set a school record and tied a Big Ten single-game record. He matched Michigan's Jourdan Lewis (vs. Michigan State, 2015) and Minnesota's Michael Carter (vs. Purdue, 2012).
- Porter's six pass breakups are tied for the most in a single game for an FBS player since Houston's William Jackson III had seven against Temple in 2015.
- According to Pro Football Focus, Porter's six forced incompletions tied for the most in a game by a Power Five cornerback since 2014.
- Porter began the 2022 campaign on watch lists for the Bednarik Award, Bronko Nagurski Trophy, Jim Thorpe Award and Lott IMPACT Trophy. Porter was also named Preseason All-America

- second team by Sports Illustrated.
- He recorded five tackles and three pass breakups vs. Central Michigan.
- Porter had a pass breakup and a QB hurry vs. Minnesota.
- Redshirt junior **Daequan Hardy** accounted for two tackles and two pass breakups, including a key breakup to force a Purdue punt late in the fourth quarter.
- Hardy forced a fumble in the third quarter at Michigan.
- Hardy picked off a pass and returned it 18 yards at Indiana.
- King recorded one pass breakup at Purdue, had another pass breakup at Auburn and one vs. Northwestern.
- King forced and recovered a fumble against Central Michigan, his second career forced fumble and first recovery. He also broke up a career-best four passes.
- King registered a solo tackle for loss in the third quarter at Michigan.
- King had three tackles and a pass breakup against the Gophers.
- King notched a solo tackle for loss and a pass breakup vs. OSU.
- King recorded his first career interception at Indiana.
- Junior Johnny Dixon registered his first career sack and broke up two passes against the Boilermakers.
- Dixon recorded a career-high 1.5 tackles for loss and a solo sack against Ohio.
- Dixon intercepted a pass in the second quarter and tallied three pass breakups against Central Michigan.
- Dixon has seven pass breakups and an interception this season. He is tied 49th in the nation in pass breakups.
- Dion registered a solo sack and forced a fumble against Ohio State. He added a solo tackle for loss at Indiana.
- According to Coaches By The Numbers, Dixon (40 percent), King (46.7) and Porter (42.3) are allowing under a 47.0 completion percentage when targeted.
- Junior Marquis Wilson made the switch back to cornerback after being listed as an athlete for the 2021 season. He's played in 34 games, including two starts, with 50 tackles, five pass breakups and two interceptions.
- Wilson had two pass breakups vs. Ohio.
- Wilson tied for a team high with six tackles (four solo) and a halftackle for loss at Auburn.

2022



Kalen King



Johnny Dixon

# 2022 PENN STATE FOOTBALL 21

# **JOEY PORTER JR.**



# CAREER TACKLES

113

Porter has recorded 113 tackles as a Nittany Lion.

# career solo tackles 87

Eighty-seven of Porter's 113 tackles are solo stops.

career tfl 2.0

Porter has two tackles for loss in his Penn State career, including a solo sack.

# 

Porter has 20 pass breakups as a Nittany Lion, including 11 breakups, tied third in the FBS, this season.

# CAREER FUMBLE RECOVERIES



Porter registered his first career fumble recovery at Purdue.

# LINEBACKERS NOTES

- In addition to leading the defense, Manny Diaz also coaches the linebacker unit.
- Penn State's linebacker corps is led by 2021 All-Big Ten honoree Curtis Jacobs, who has played in 29 career games and made 20 starts.
- The sophomore made five stops, a half-tackle for loss and a pass breakup against Ohio.
- Jacobs collected three tackles, including a solo sack, at Auburn.
- Jacobs earned his first career fumble recovery on a muffed punt by Central Michigan. He added three solo tackles in the game. Jacobs also recovered a fumble against Northwestern.
- The Maryland native recorded a 47-yard pick-six in the second quarter at Michigan. It was his second career interception and first career pick-six.
- Jacobs registered a career-high 14 tackles (7 solo) and two tackles for loss vs. Minnesota. He had six tackles in the first quarter.
- Redshirt senior Jonathan Sutherland brings a wealth of experience to the linebackers room, having played in 54 career games. Sutherland made the switch to a full-time linebacker (from safety) for the 2022 season.
- He joins Sean Clifford as the only four-time team captains in program history.
- Sutherland is a semifinalist for the National Football Foundation's William V. Campbell Trophy and was on the preseason Paul Hornung Award watch list.
- Sutherland notched three tackles, including his first career full sack, and his 100th career tackle at Purdue.
- The senior tallied his first career fumble recovery at Auburn.
- Sophomore Tyler Elsdon led the Nittany Lions with six tackles (three solo) against Ohio. He recorded four tackles and a tackle for loss at Auburn.
- Freshman Abdul Carter and redshirt freshman Dominic DeLuca each notched five tackles against Ohio.
- Carter was named a semifinalist for the Shaun Alexander Freshman of the Year Award.
- Carter made a six stops (all solo) at Auburn, tying for the team lead. Carter added his first career sack, and tackle for loss, and forced a fumble in the second quarter, his first career forced fumble.
- Carter registered a tackle for loss vs. Northwestern and a solo tackle for loss at Michigan, while recording five tackles (four solo) against the Wolverines.
- Making his first career start, Carter collected a career-best eight tackles against Minnesota.
- Carter had four tackles and a solo sack vs. Ohio State.
- Redshirt freshman Kobe King collected a career-best eight tackles, including 2.5 for loss, at Indiana.
- King had five tackles (four solo) at Auburn.
- Redshirt senior Charlie Katshir registered a solo tackle for loss at Indiana.
- Linebacker Micah Parsons was selected 12th overall by the Dallas Cowboys in the 2021 NFL Draft.
- Parsons was the highest drafted Penn State defensive player since Aaron Maybin went 11th overall to the Buffalo Bills in 2009.
- Penn State has 71 linebackers drafted all-time, the most for any school.



**Curtis Jacobs** 

# SAFETIES NOTES

- Co-Defensive coordinator/safeties coach **Anthony Poindexter** is in his second season on the Nittany Lion coaching staff.
- Poindexter has 18 years of collegiate coaching experience, including seven as a defensive or co-defensive coordinator.
- As a player, Poindexter was a two-time consensus All-American at Virginia and was chosen as the 1998 ACC Defensive Player of the Year.
- Poindexter was inducted into the College Football Hall of Fame in 2020
- Senior **Ji'Ayir Brown** leads the Penn State safeties.
- Brown earned Big Ten Defensive Player of the Week honors after collecting five tackles (four solo), a solo sack, a forced fumble and an interception at Auburn. The strip-sack, in the third quarter, was his first career sack and second career forced fumble. The captain added an interception, returning it 27 yards.
- Brown was also named Bronko Nagurski National Defensive Player of the Week following his performance at Auburn.
- Brown intercepted a pass and returned it 30 yards against Northwestern for his eighth career interception.
- He also had a solo tackle for loss against the Wildcats to go with six tackles (five solo).
- Brown notched a team-high nine tackles (seven solo) at Michigan, including a solo tackle for loss. He had seven tackles in the first quarter.
- Brown had seven tackles and an interception against Minnesota. He returned the interception 35 yards.
- He had a team-high eight tackles vs. Ohio State. He added a solo sack at Indiana.
- Since 2000, Brown has the third most career interception return yards (204) at Penn State, trailing only Alan Zemaitis (269; 2003-05) and Anthony Scirrotto (234; 2005-08).
- Brown has had a hand in 12 takeaways as a Nittany Lion (nine interceptions, two forced fumbles, one fumble recovery).
- Brown is on the watch lists for the Bednarik Award and Jim Thorpe Award.
- Junior Keaton Ellis brings a wealth of experience to the Penn State secondary, having appeared in 39 career games, making 16 starts.
- In his career, Ellis owns three forced fumbles, one fumble recovery, an interception and 10 pass breakups. He has six pass breakups this year.
- He tallied a career-best four pass breakups at Purdue.
- Ellis had five tackles and a solo tackle for loss vs. Ohio State.
- Redshirt freshman Zakee Wheatley forced a fumble at Purdue, which led to a touchdown drive at the end of the second quarter.
- Wheatley recorded his first career interception in the first quarter at Auburn.
- Wheatley also had an interception against Central Michigan, returning it 34 yards. He also had a career-high five tackles.
- Sophomore Jaylen Reed made three tackles in each game against Purdue, Auburn, Central Michigan and Northwestern.
- Reed recorded four tackles at Michigan and a career-high five tackles, including a tackle for loss, at Indiana.
- Freshman Kevin Winston Jr. made his debut against Ohio, recording three tackles.



Zakee Wheatley

# **JI'AYIR BROWN**



# **BROWN STATS**

# career tackles

Brown has made 131 tackles through his three seasons in Happy Valley.

# career solo tackles

106 of Brown's 131 tackles have been solo stops.

# CAREER INTERCEPTIONS

Brown has recorded nine interceptions as a Nittany Lion, including three in 2022.

# CAREER PASS BREAKUPS

The senior has broken up eight passes as a Nittany Lion.

career int return yards 204

Brown has notched 204 career interception return yards, including an 87-yard pick-six at Maryland in 2021.

# 2023 HALL OF FAME BALLOT

- Penn State lettermen Ki-Jana Carter, D.J. Dozier and Paul Posluszny have been selected as a part of the national ballot for the National Football Foundation's College Hall of Fame's Class of 2023. A total of 80 players and nine coaches from FBS are on the 2023 ballot.
- The trio of standouts have an opportunity to join 20 former Nittany Lion players and five Penn State coaches who have been inducted into the Hall.
- Also on the Hall of Fame ballot is former Nittany Lion studentathlete Glenn Killinger, who is among the candidates for the divisional coach Class of 2023. Killinger was inducted into the Hall of Fame as a player in 1966.
- Carter, a running back for the Nittany Lions, was a first-team All-American during the 1994 campaign. Carter staked a claim to being one of the most decorated Penn State running backs of all-time with a junior season in which he was fourth nationally in rushing (139.9), second in scoring (10.8 ppg) and fifth in allpurpose yardage (158.4). The Westerville, Ohio native led the Big Ten in all three categories. His 7.8 yards per carry was easily the best among the nation's Top 25 rushers. His 1994 statistics included 1,539 yards rushing, the then-No. 2 season total in Penn State history, and 23 touchdowns. Carter was runner-up for the Heisman Trophy and a finalist for the Maxwell Award. He was named co-MVP of the Rose Bowl with 156 rushing yards on 21 carries, including an 83-yard touchdown run on the Nittany Lions' first offensive play. When the Cincinnati Bengals selected Carter as the first overall player picked in the 1995 NFL Draft, he became the first Nittany Lion to be chosen No. 1.
- Dozier, a tailback for the Nittany Lions, matriculated to Happy Valley from Virginia Beach, Va. He earned first team All-America honors from the Walter Camp Football Foundation in 1986. Dozier is the only Nittany Lion to the lead the team in rushing four consecutive seasons, doing so from 1983-86. He ranks No. 5 on the school career rushing yardage list with 3,2227 yards, scoring 25 touchdowns and averaging 5.2 yards per attempt. Dozier gained 1,002 yards as a freshman and tallied 811 yards and 10 touchdowns as a senior and one of the instrumental players on the Nittany Lions' 12-0 squad. Dozier was the Most Valuable Offensive Player of the Game after rushing for 99 yards and scoring the game-winning touchdown in the fourth quarter against Miami in the 1987 Fiesta Bowl to secure Penn State's second national championship.
- Posluszny, an outside linebacker for the Nittany Lions, was a first-team All-American in 2005 and 2006. Posluszny became just the second two-time winner of the Chuck Bednarik Award, presented to the nation's top defensive player, in 2006. In 2005, he also won the Butkus Award, presented to the nation's top linebacker and was a finalist for the 2006 honor. The 13th Nittany Lion to be named a two-time first-team All-American, Posluszny also was a two-time finalist for the Rotary Lombardi Award. The Nittany Lions' first two-time team captain since 1968-69, he became Penn State's career tackle leader with 372. A starter in the last 37 games of his career, Posluszny became the first Nittany Lion to lead the team in tackles three times and to post three 100-tackle seasons, recording 116 in 2006. Posluszny also was a two-time first-team ESPN the Magazine Academic All-American and was selected the 2006 Academic All-American of the Year among Division I football players.
- From Harrisburg, Killinger was a Walter Camp All-American at quarterback for the Nittany Lions in 1921. He coached at Dickinson (1922), Rensselaer (1927-32), Moravian (1933) and West Chester (1934-41, 45-59). Killinger is the winningest coach in West Chester history and is a member of the Pennsylvania Sports Hall of Fame. He died in 1988.
- Penn State has 26 players and coaches who are members of the College Football Hall of Fame. Six coaches and 20 players have earned their way into the hall of fame.
- LaVar Arrington will be inducted into the College Football Hall of Fame on December 6, 2022 at the 64th National Football Foundation (NFF) Annual Awards Dinner.

# SPECIAL TEAMS NOTES

- Stacy Collins is in his first season as Penn State's special teams coordinator/outside linebacker/nickels coach.
- Collins, who has 24 years of collegiate coaching experience, joined the Nittany Lions after spending the 2021 season as Boise State's special teams coordinator and edge coach.
- Since 2019, Penn State's kick return defense ranks fourth in the nation in percentage of kickoffs returned (16.2; 1st in B1G), tied-fourth in average kick return yards allowed (17.2; 2nd), fifth in touchback percentage (75.0; 1st), seventh in percentage of kickoffs returned inside the 25 (73.8; 2nd) and tied 11th in average opponent field position (25.2; 4th).
- Also since 2019, Penn State's punt return defense is second in the country in punts inside the 10 (20.3 percent; 2nd B1G), ranked third in punts inside the 20 (45.5 percent; 2nd) and fifth in net punting (41.5; 2nd).
- Senior K Jake Pinegar ranks second all-time at Penn State with 176 career extra points and sits tied ninth in career extra point percentage (96.2).
- Pinegar is tied fifth all-time at Penn State with a 73.8 field goal percentage. He's also tied sixth in field goal attempts (61) and tied fifth in field goals made (45). The lowa native is also third on the all-time scoring list with 311 career points.
- Pinegar converted all five extra points at Purdue and hit five extra points, and a 25-yard field goal, vs. Ohio.
- Pinegar hit field goals of 48 and 22 yards against Auburn as well as all five extra point attempts. He hit a 38-yard field goal and both extra point attempts vs. Northwestern.
- He had four extra points and a 44-yard field goal against Ohio State.
- Pinegar hit a career-long 50-yard field goal and made six extra points at Indiana.
- Senior SN Chris Stoll is in his fourth season as Penn State's primary long snapper. He's appeared in 43 career games.
- The captain is a member of the Patrick Mannelly Award watch list. He is on the Allstate AFCA Good Works Team watch list.
- Redshirt senior P Barney Amor has placed 17 of his 37 punts inside the 20 (45.9 percent), ranking ninth in the country, and is second in the nation in percentage of punts inside the 10 (32.4 percent).
- He's tied second in the nation in total punts inside the 10 (12) and is tied 24th with 17 punts inside the 20. Amor has 10 punts of 50+ yards.
- Amor ranks 19th in the FBS and sixth in the Big Ten with a 44.6 punt average. The 44.6 average is the second-best in a season at PSU.
- The redshirt senior is a member of the Ray Guy Award watch list.
- Amor was awarded a scholarship during preseason camp.
- Amor set a career high with eight punt attempts at Purdue, including a 52-yard punt and landed three punts inside the 20, including two inside the 10.
- Against Ohio, Amor landed two punts inside the 20 and hit two punts of 50+ yards to earn Ray Guy Great 8 honors.
- At Auburn, Amor placed two punts inside the 20.
- Against Central Michigan, Amor landed three punts inside the 10, placing them at the CMU 6, 10 and 3. He added a 51-yard punt.
- Amor placed four of his five punts inside the 20 against Northwestern, including three punts inside the 10. He landed punts at the 7-, 4- and 8-yard lines. Amor was named Big Ten Special Teams Player of the Week.
- At Michigan, Amor had a 50-yard punt which landed at the Michigan 17. He had a 59-yard punt vs. Ohio State.
- Amor landed two punts inside the 20 and drilled a 51-yard punt at Indiana.
- KR Nicholas Singleton ranks sixth in the Big Ten with a 19.1 kick return average.
- LB **Dominic DeLuca** blocked a punt against Minnesota, PSU's first since Journey Brown against Buffalo in 2019.
- S Jonathan Sutherland is wearing No. 0 for the thirdstraight season as the team's special teams leader as part of a new tradition that began in 2020.

5055

# **BARNEY AMOR**



# AMOR STATS

# punt average 44.6

Amor is averaging 44.6 yards per punt this season, the second-best average in a season at Penn State. Amor ranks 19th in the FBS and sixth in the Big Ten.

NET PUNTING 41.13

Penn State ranks 24th in the FBS in net punting.

# INSIDE THE 20 17

Amor has placed 17 punts inside the 20 this season, tied 24th in the FBS in total punts inside the 20 and sits ninth in the country in percentage of punts inside the 20 (45.9 percent).

# INSIDE THE 10

Amor has landed 12 punts inside the 10, tied second in the country. He also ranks second in the country in percentage of punts inside the 10 (32.4 percent).



Amor has blasted 10 punts of 50+ yards this season.

NU	NUMERICAL ROSTER (0-45)							
NO.	NAME	POS.	EL.	HT.	WT.	HIGH SCHOOL/COACH	HOMETOWN	
0	Sutherland, Jonathan ****	LB	R-Sr.+	5-11	214	Episcopal (Va.)/Panos Voulgaris	Ottawa, Ont.	
1	Lambert-Smith, KeAndre **	WR	So.	6-1	176	Maury/Dyrri McCain	Norfolk, Va.	
2	Ellis, Keaton ***	S	Jr.	5-11	189	State College Area/Matt Lintal	State College, Pa.	
3	Dixon, Johnny *	CB	Jr.	6-0	190	Chamberlain/Jason Lane/South Carolina	Tampa, Fla.	
3	Washington, Parker **	WR	So.	5-10	212	William B. Travis/Trey Sissom	Sugar Land, Texas	
4	King, Kalen * Miller, Cam	CB	So. Fr.	5-11	189 178	Cass Tech/Thomas Wilcher	Detroit, Mich. Fernandina Beach, Fla.	
5	Tinsley, Mitchell	WR	Sr.+	6-0 6-1	205	Trinity Christian Academy/Verlon Dorminey Lee's Summit/Eric Thomas/WKU/Hutchinson C.C.	Lee's Summit, Mo.	
6	Wallace III, Harrison	WR	R-Fr.	6-1	190	Pike Road/Patrick Browning	Montgomery, Ala.	
6	Wheatley, Zakee	S	R-Fr.	6-2	193	Archbishop Spalding/Kyle Schmitt	Crofton, Md.	
7	Reed, Jaylen *	S	So.	6-0	208	Martin Luther King Jr./Tyrone Spencer	Detroit, Mich.	
7	Saunders, Kaden	WR	Fr.	5-10	177	Westerville South/Matthew Christ	Columbus, Ohio	
8	Johnson, Tyler	WR	Fr.	6-0	189	Magna Vista/Joe Favero	Martinsville, Va.	
8	Wilson, Marquis **	СВ	Jr.	5-11	180	Windsor/Rob Fleeting	Windsor, Conn.	
9	Porter Jr., Joey **	СВ	R-Jr.	6-2	194	North Allegheny (Pa.)/Art Walker	Bakersfield, Calif.	
9	Pribula, Beau	QB	Fr.	6-2	198	Central York/Gerry Yonchiuk	York, Pa.	
10	Flowers, Mehki	S	Fr.	6-0	192	Central Dauphin East/Lance Dean	Harrisburg, Pa.	
10	Singleton, Nicholas	RB	Fr.	6-0	219	Governor Mifflin/Jeff Lang	Shillington, Pa.	
11	Carter, Abdul Veilleux, Christian	LB QB	Fr. R-Fr.	6-3 6-4	233 194	La Salle College High School/John Steinmetz Bullis School (Md.)/Patrick Cilento	Philadelphia, Pa. Ottawa, Ont.	
<u>11</u> 12	lvey, Anthony	WR	Fr.	5-11	194	Manheim Township/Mark Evans	Lancaster, Pa.	
12	Allen, Kaytron	RB	Fr.	5-11	201	IMG Academy/Pepper Johnson	Norfolk, Va.	
13	Driver, Cristian	S	Fr.	5-11	192	Liberty Christian/Jason Witten	Flower Mound, Texas	
14	Clifford, Sean ***	QB	R-Sr.+	6-2	212	St. Xavier/Steve Specht	Cincinnati, Ohio	
14	Mills, Tyrece	LB	So.	6-1	205	Northeast/Troy Gore/Lackawanna College	Philadelphia, Pa.	
15	Allar, Drew	QB	Fr.	6-5	238	Medina/Larry Laird	Medina, Ohio	
16	Brown, Ji'Ayir **	S	Sr.+	5-11	202	Trenton Central/Greg Hyslop/Lackawanna College	Trenton, N.J.	
16	Dinkins, Khalil	TE	R-Fr.	6-4	238	North Allegheny/Art Walker	Wexford, Pa.	
17	Stahl, Mason	WR	R-So.	6-0	198	Baldwin/Loran Cooley	Pittsburgh, Pa.	
18	Evans, Omari	WR	Fr.	6-0	182	Shoemaker/Toby Foreman	Killeen, Texas	
18	Townley Jr., Davon	DE	R-Fr.	6-6	267	North Community/Charles Adams	Minneapolis, Minn.	
19	Copening, Xavier	СВ	Fr.	6-1	187	Avon Old Farms/Pierce Brennan	Enfield, Conn.	
19	Dottin, Jaden	WR	R-So.	6-2	198	Suffield Academy (Conn.)/Drew Gamere	Cambridge, Mass.	
20	Isaac, Adisa ** Winston Jr., Kevin	DE S	R-Jr. Fr.	6-4 6-2	243	Canarsie/Brian Ellis DeMatha Catholic/Bill McGregor	Brooklyn, N.Y. Columbia, Md.	
23	Jacobs, Curtis **	LB	S0.	6-1	200	McDonogh School/Hakeem Sule	Glen Burnie, Md.	
23	Davis Jr., Jeffrey	CB	R-Fr.	6-0	177	Kingswood Oxford School/Jason Martinez	Bristol, Conn.	
24	Lee, Keyvone **	RB	So.	6-0	225	American Collegiate Academy/Ken Johnson	St. Petersburg, Fla.	
25	Hardy, Daequan **	CB	R-Jr.	5-9	179	Penn Hills/Jon LeDonne	Pittsburgh, Pa.	
26	Seider, Jaden	S	R-Jr.	5-10	179	State College Area/Matt Lintal	Morgantown, W.Va.	
27	Walchak, Bobby	LB	R-Fr.	5-11	214	Pottsville Area/Tom McGeoy	Pottsville, Pa.	
28	Durant, Zane	DT	Fr.	6-1	276	Lake Nona/Anthony Paradiso	Lake Nona, Fla.	
29	Costantini, Sebastian *	S	R-Jr.	5-11	188	Malvern Prep/Dave Gueriera	Collegeville, Pa.	
30	Davis, Amiel	RB	Fr.	6-0	204	Eastern Regional/John Doherty	Voorhees, N.J.	
31	Dinkins, Kolin	CB	Fr.	6-2	182	North Allegheny/Art Walker	Wexford, Pa.	
32	Wylie, Keon	LB	Fr.	6-2	206	Imhotep Charter/Devon Johnson	Philadelphia, Pa.	
33	Dennis-Sutton, Dani	DE	Fr.	6-5	253	McDonogh School/Hakeem Sule	Millsboro, Del.	
<u>34</u> 34	DeLuca, Dominic Holzworth, Tyler	LB RB	R-Fr. R-Fr.	6-1 6-0	209	Wyoming Area/Randy Spencer Delaware Valley Regional/Keith Olsommer/Delaware Valley University	West Pittston, Pa. Milford, N.J.	
35	Sokach-Minnick, Blaise	SN	Fr.	6-3	205	Wyoming Area/Randy Spencer West	Pittston, Pa.	
35	Tutty, Jace	CB	R-Fr.	5-11	188	Stroudsburg/Jim Miller	Stroudsburg, Pa.	
36	Fisher, Zuriah *	DE	So.	6-3	250	Aliquippa/ Mike Warfield	Aliquippa, Pa.	
36	Ripka, Stephen	CB	R-Fr.	6-2	181	Penns Valley/Martin Tobias	Centre Hall, Pa.	
37	Brown, Trace	S	Fr.	6-0	157	Reading/Troy Godinet	Reading, Pa.	
38	Smith, Tank	RB	R-Jr.	5-7	234	Penn Hills/Jon LeDonne/Saint Francis (Pa.)	Pittsburgh, Pa.	
39	Dwyer, Robbie	LB	R-Jr.	6-1	259	Wyoming Valley West/Pat Keating	Pringle, Pa.	
39	Green, Jashaun	S	Fr.	6-1	165	State College Area/Matt Lintal	State College, Pa.	
40	Williams, Patrick	WR	Fr.	6-0	183	Eagle Academy 2/Kyron Jones	Brooklyn, N.Y.	
41	King, Kobe	LB	R-Fr.	6-1	247	Cass Tech/Thomas Wilcher	Detroit, Mich.	
42	Buddin, Jamari	LB	R-Fr.	6-2	216	Belleville/Jermain Crowell	Ypsilanti, Mich.	
42	Pryts, Jackson	LB	Fr.	6-3	208	Hickory/William Dungee	Hermitage, Pa.	
43	Elsdon, Tyler *	LB	So.	6-2	236	North Schuylkill/Wally Hall	Frackville, Pa.	
44	Robinson, Chop Warren, Tyler *	DE TE	So. So.	6-3	239 256	Quince Orchard/John Kelley/Maryland	Gaithersburg, Md.	
44	Katshir, Charlie ***	LB	50. R-Sr.	6-6 6-3	236	Atlee/Matt Gray Cumberland Valley/Michael Whitehead	Mechanicsville, Va. Camp Hill, Pa.	
40	Rathin, Charlie	LD	וכ-זו.	C-0	234	כעוווטכוומווע אמוכץ/אווכוולפו אאוווכוופמע	callip fill, rd.	



NO.	MERICAL ROSTER	1 (40-99)					
NO.	NAME	POS.	EL.	HT.	WT.	HIGH SCHOOL/COACH	HOMETOWN
46	Tarburton, Nick **	DE	R-Sr.	6-3	258	Pennridge/Jeff Hollenbach	Green Lane, Pa
47	Furmanek, Alex	DT	R-Jr.	6-2	297	North East/Shawn Humes	North East, Pa
47	Patton, Will	SN/DE	Fr.	6-4	227	Shenango/James Graham	New Castle, Pa
48	Duzansky, Tyler	SN	R-Fr.	6-4	209	St. Francis Prep/Bob McMillen	Glen Ellyn, Ill
48	Romano, Cody	LB	R-Sr.	6-2	223	Blair Academy/Jim Saylor	Newton, N.J
49	Chizmar, Ben	LB	R-Fr.	6-0	218	Mars Area/Scott Heinauer	Gibsonia, Pa
49	Wright, Michael	SN	R-So.	6-1	215	Blessed Trinity Catholic/Tim McFarlin	Roswell, Ga
51	Beamon, Hakeem *	DT	R-Jr.	6-3	264	Manchester/Tom Hall	Midlothian, Va
51	Christ, Jimmy	OL	R-So.	6-7	316	Dominion/Drake Woodard	Sterling, Va
52	Rulli, Dominic	OL	Fr.	6-3	265	The Taft School (Conn.)/Tyler Whitley	Burlington, Ky
52	van den Berg, Jordan	DT	R-Fr.	6-3	295	Providence Christian Academy/Parker Conley/Iowa Western	Johannesburg, South Africa
53	Dawkins, Nick *	OL	So.	6-4	315	Parkland/Tim Moncman	Allentown, Pa
54	Harvie, Ian	0L	Fr.	6-2	260	Spring-Ford/Chad Brubaker	Royersford, Pa
55	Mulbah, Fatorma	DT	So.	6-3	296	Susquehanna Township/Joe Headen	Harrisburg, Pa
56	Nelson, JB	0L	Jr.	6-5	300	Mount Lebanon/Bob Palko/Lackawanna College	Pittsburgh, Pa
56	Vanover, Amin	DE	So.	6-4	264	St. Joseph's/Augie Hoffman	Newark, N.J
57	Traore, Ibrahim	OL	R-So.	6-5	312	Frederick Douglas Academy 1/Andrew Kell	Bronx, N.Y
58	Artis, Kaleb	DT	Fr.	6-4	315	St. Francis Prep/Rich Carroll	Westbury, N.1
58		OL	R-Fr.	6-6	307	Good Counsel/Andy Stefanelli	
	Tengwall, Landon *		R-Fr.			,	Annapolis, Md
64	Nourzad, Hunter	0L		6-3	312	The Walker School/Matt Casper/Cornell	Marietta, Ga
65	Fitzgerald, Jim	OL	Fr.	6-7	313	Archbishop Spalding/Kyle Schmitt	Severna Park, Mo
66	Shelton, Drew	OL	Fr.	6-5	296	Downingtown West/Mike Milano	Downingtown, Pa
69	Hartman, Ben	0L	Fr.	6-4	262	Milton/Adam Clack	Alpharetta, Ga
70	Scruggs, Juice **	OL	R-Sr.	6-3	310	Cathedral Prep (Pa.)/Michael Mischler	Ashtabula, Ohi
71	Ioane, Vega	OL	Fr.	6-4	336	Graham-Kapowsin/Eric Kurle	Graham, Wash
72	Effner, Bryce **	OL	R-Sr.	6-5	294	Metea Valley/Ben Kleinhans	Aurora, II
73	McNeil, Maleek	OL	Fr.	6-7	336	Walter Panas/Bill Castro	New York, N.Y
74	Fashanu, Olumuyiwa *	OL	So.	6-6	308	Gonzaga College/Randy Trivers	Waldorf, Md
75	Detisch, Matt	OL	Fr.	6-6	297	Mars Area/Scott Heinauer	Mars, Pa
76	Siafa, Sam	OL	Fr.	6-4	269	Downingtown West/Mike Milano	Downingtown, Pa
77	Wormley, Sal	OL	R-Jr.	6-3	302	Smyrna (Del.)/Mike Judy	Newark, N.J
78	Israel-Achumba, Golden	OL	R-So.	6-4	315	DeMatha Catholic/Bill McGregor	Bowie, Md
79	Wallace, Caedan **	OL	R-Jr.	6-5	301	The Hun School/Todd Smith	Robbinsville, N.J
80	Meiga, Malick	WR	So.	6-4	200	Cegep du Vieux/Renaldo Sagesse	Saint Jerome, Q
81	Rossi, Robert	WR	Fr.	6-4	189	Scranton Prep/Terry Gallagher	Archbald, Pa
82	Clifford, Liam	WR	R-Fr.	6-1	199	St. Xavier/Steve Specht	Maineville, Ohio
83	Spencer, Jake	WR	So.	5-10	211	Haverford School/Michael Murphy/Colgate	Gladwyne, Pa
84	Johnson, Theo **	TE	So.	6-6	260	Holy Names Catholic/Rob McIntyre	Windsor, Ont
84	Mahlert, Jan	WR	R-Fr.	5-11	169	Christoph-Probst Gymnasium/Lukas Schmid	Deutschland, German
86	Estrella, Jason	WR	R-Fr.	6-2	188	Liberty/ John Truby	Bethlehem, Pa
86	Strange, Brenton **	TE	R-Jr.	6-3	247	Parkersburg/Mike Byus	Parkersburg, W.Va
87	Pearce, Kolt	TE	Fr.	6-6	210	Gilman School/Nick Bach	Baltimore, Mo
88	Cross, Jerry	TE	Fr.	6-5	254	Rufus King/Thomas Wozniak	Milwaukee, Wis
89	Kline, Grayson	TE	R-Sr.	6-5	251	Warwick/Bob Locker	Sinking Spring, Pa
90	McGraw, Rodney	DT	R-Fr.	6-5	263	Elkhart (Ind.)/Josh Shattuck	Chicago, Il
91	Ellies, Dvon *	DT	R-Jr.	6-1	205	McDonogh School/Hakeem Sule	Burtonsville, Mo
91	Stoll, Chris ***	SN	R-Sr.+	6-2	255	St. Francis DeSales/Ryan Wiggins	Westerville, Ohi
92	Pinegar, Jake ***	K	R-Sr.		199	, , ,	
	5.			6-2		Ankeny Centennial/Jerry Pezzetti	Ankeny, low
92	Vilbert, Smith *	DE	R-Jr.	6-6	256	St Joseph's Regional (N.J.)/Augie Hoffman	Monsey, N.
93	Sahaydak, Sander	K	R-Fr.	6-0	176	Liberty/John Truby	Bethlehem, Pa
94	Wilson, Jake	DE	R-So.	6-3	249	Nazareth Area/Tom Falzone	Nazareth, Pa
96	Amor, Barney	Р	R-Sr.+	6-1	192	Central Bucks/Chas Cathers/Colgate	Doylestown, P
96	Groh, Mitchell	Р	R-Fr.	6-1	185	Dallastown Area/Ron Miller	Dallastown, P
97	Bacchetta, Alex	Р	Fr.	6-2	209	The Westminster Schools/Gerry Romberg	Atlanta, Ga
97	Mustipher, PJ ****	DT	Sr.+	6-4	318	McDonogh School/Dom Damico	Owings Mills, Mo
98	Sharga, Andrew	DE	Fr.	6-4	230	Northampton Area/John Toman	Northampton, Pa
99	Izzard, Coziah *	DT	So.	6-3	292	DeMatha Catholic/Bill McGregor	Columbia, Mo
99	Nwosu, Gabriel	K/P	R-Fr.	6-6	268	The Bullis School/Patrick Cilento	Derwood, Mo

\* - Letters won

Note: As a result of eligibility not counting for the 2020 season, extra years of eligibility are marked on the back end of student-athletes' career (a "+" symbol will be added on the end of "Sr." to indicate the extra year of eligibility being used).



ALI	PHABETICAL ROSTE	R (A-M0	C)				
NO.	NAME	POS.	EL.	HT.	WT.	HIGH SCHOOL/COACH	HOMETOWN
15	Allar, Drew	QB	Fr.	6-5	238	Medina/Larry Laird	Medina, Ohio
13	Allen, Kaytron	RB	Fr.	5-11	201	IMG Academy/Pepper Johnson	Norfolk, Va.
96	Amor, Barney	Р	R-Sr.+	6-1	192	Central Bucks/Chas Cathers/Colgate	Doylestown, Pa.
58	Artis, Kaleb	DT	Fr.	6-4	315	St. Francis Prep/Rich Carroll	Westbury, N.Y.
97	Bacchetta, Alex	P	Fr.	6-2	209	The Westminster Schools/Gerry Romberg	Atlanta, Ga.
51	Beamon, Hakeem *	DT	R-Jr.	6-3	264	Manchester/Tom Hall	Midlothian, Va.
<u>16</u> 37	Brown, Ji'Ayir **	S S	Sr.+ Fr.	5-11 6-0	202 157	Trenton Central/Greg Hyslop/Lackawanna College	Trenton, N.J.
42	Brown, Trace Buddin, Jamari	LB	R-Fr.	6-2	216	Reading/Troy Godinet Belleville/Jermain Crowell	Reading, Pa. Ypsilanti, Mich.
11	Carter, Abdul	LB	Fr.	6-3	233	La Salle College High School/John Steinmetz	Philadelphia, Pa.
49	Chizmar, Ben	LB	R-Fr.	6-0	218	Mars Area/Scott Heinauer	Gibsonia, Pa.
51	Christ, Jimmy	OL	R-So.	6-7	316	Dominion/Drake Woodard	Sterling, Va.
82	Clifford, Liam	WR	R-Fr.	6-1	199	St. Xavier/Steve Specht	Maineville, Ohio
14	Clifford, Sean ***	QB	R-Sr.+	6-2	212	St. Xavier/Steve Specht	Cincinnati, Ohio
19	Copening, Xavier	СВ	Fr.	6-1	187	Avon Old Farms/Pierce Brennan	Enfield, Conn.
29	Costantini, Sebastian *	S	R-Jr.	5-11	188	Malvern Prep/Dave Gueriera	Collegeville, Pa.
88	Cross, Jerry	TE	Fr.	6-5	254	Rufus King/Thomas Wozniak	Milwaukee, Wis.
30	Davis, Amiel	RB	Fr.	6-0	204	Eastern Regional/John Doherty	Voorhees, N.J.
<u>24</u> 53	Davis Jr., Jeffrey Dawkins, Nick *	CB	R-Fr. So.	6-0 6-4	177 315	Kingswood Oxford School/Jason Martinez Parkland/Tim Moncman	Bristol, Conn. Allentown, Pa.
34	Dawkins, Nick " DeLuca, Dominic	LB	30. R-Fr.	6-1	209	Wyoming Area/Randy Spencer	West Pittston, Pa.
33	Dennis-Sutton, Dani	DE	Fr.	6-5	209	McDonogh School/Hakeem Sule	Millsboro, Del.
75	Detisch, Matt	OL	Fr.	6-6	297	Mars Area/Scott Heinauer	Mars, Pa.
16	Dinkins, Khalil	TE	R-Fr.	6-4	238	North Allegheny/Art Walker	Wexford, Pa.
31	Dinkins, Kolin	СВ	Fr.	6-2	182	North Allegheny/Art Walker	Wexford, Pa.
3	Dixon, Johnny *	СВ	Jr.	6-0	190	Chamberlain/Jason Lane/South Carolina	Tampa, Fla.
19	Dottin, Jaden	WR	R-So.	6-2	198	Suffield Academy (Conn.)/Drew Gamere	Cambridge, Mass.
13	Driver, Cristian	S	Fr.	5-11	192	Liberty Christian/Jason Witten	Flower Mound, Texas
28	Durant, Zane	DT	Fr.	6-1	276	Lake Nona/Anthony Paradiso	Lake Nona, Fla.
48	Duzansky, Tyler	SN	R-Fr.	6-4	209	St. Francis Prep/Bob McMillen	Glen Ellyn, III.
39	Dwyer, Robbie	LB	R-Jr.	6-1	259	Wyoming Valley West/Pat Keating	Pringle, Pa.
<u>72</u> 91	Effner, Bryce ** Ellies, Dvon *	OL DT	R-Sr. R-Jr.	6-5	294 295	Metea Valley/Ben Kleinhans McDonogh School/Hakeem Sule	Aurora, III.
2	Ellis, Keaton ***	S	Jr.	6-1 5-11	189	State College Area/Matt Lintal	Burtonsville, Md. State College, Pa.
43	Elsdon, Tyler *	LB	So.	6-2	236	North Schuylkill/Wally Hall	Frackville, Pa.
86	Estrella, Jason	WR	R-Fr.	6-2	188	Liberty/ John Truby	Bethlehem, Pa.
18	Evans, Omari	WR	Fr.	6-0	182	Shoemaker/Toby Foreman	Killeen, Texas
74	Fashanu, Olumuyiwa *	0L	So.	6-6	308	Gonzaga College/Randy Trivers	Waldorf, Md.
36	Fisher, Zuriah *	DE	So.	6-3	250	Aliquippa/ Mike Warfield	Aliquippa, Pa.
65	Fitzgerald, Jim	OL	Fr.	6-7	313	Archbishop Spalding/Kyle Schmitt	Severna Park, Md.
10	Flowers, Mehki	S	Fr.	6-0	192	Central Dauphin East/Lance Dean	Harrisburg, Pa.
47	Furmanek, Alex	DT	R-Jr.	6-2	297	North East/Shawn Humes	North East, Pa.
39	Green, Jashaun	S	Fr.	6-1	165	State College Area/Matt Lintal	State College, Pa.
96	Groh, Mitchell	P	R-Fr.	6-1	185	Dallastown Area/Ron Miller	Dallastown, Pa.
<u>25</u> 69	Hardy, Daequan ** Hartman, Ben	CB OL	R-Jr. Fr.	5-9 6-4	179 262	Penn Hills/Jon LeDonne Milton/Adam Clack	Pittsburgh, Pa. Alpharetta, Ga.
54	Harvie, lan	OL OL	Fr.	6-2	260	Spring-Ford/Chad Brubaker	Royersford, Pa.
34	Holzworth, Tyler	RB	R-Fr.	6-0	200	Delaware Valley Regional/Keith Olsommer/Delaware Valley University	Milford, N.J.
71	Ioane, Vega	OL	Fr.	6-4	336	Graham-Kapowsin/Eric Kurle	Graham, Wash.
20	Isaac, Adisa **	DE	R-Jr.	6-4	243	Canarsie/Brian Ellis	Brooklyn, N.Y.
78	Israel-Achumba, Golden	0L	R-So.	6-4	315	DeMatha Catholic/Bill McGregor	Bowie, Md.
12	lvey, Anthony	WR	Fr.	5-11	191	Manheim Township/Mark Evans	Lancaster, Pa.
99	Izzard, Coziah *	DT	So.	6-3	292	DeMatha Catholic/Bill McGregor	Columbia, Md.
23	Jacobs, Curtis **	LB	So.	6-1	227	McDonogh School/Hakeem Sule	Glen Burnie, Md.
84	Johnson, Theo **	TE	So.	6-6	260	Holy Names Catholic/Rob McIntyre	Windsor, Ont.
8	Johnson, Tyler	WR	Fr.	6-0	189	Magna Vista/Joe Favero	Martinsville, Va.
45	Katshir, Charlie ***	LB	R-Sr.	6-3	234	Cumberland Valley/Michael Whitehead	Camp Hill, Pa.
4	King, Kalen *	CB LB	So. R-Fr.	5-11	189 247	Cass Tech/Thomas Wilcher	Detroit, Mich. Detroit, Mich.
<u>41</u> 89	King, Kobe Kline, Grayson	TE	R-Fr. R-Sr.	6-1 6-5	247	Cass Tech/Thomas Wilcher Warwick/Bob Locker	Sinking Spring, Pa.
1	Lambert-Smith, KeAndre **	WR	So.	6-1	176	Maury/Dyrri McCain	Norfolk, Va.
24	Lee, Keyvone **	RB	So.	6-0	225	American Collegiate Academy/Ken Johnson	St. Petersburg, Fla.
84	Mahlert, Jan	WR	R-Fr.	5-11	169	Christoph-Probst Gymnasium/Lukas Schmid	Deutschland, Germany
90	McGraw, Rodney	DT	R-Fr.	6-5	263	Elkhart (Ind.)/Josh Shattuck	Chicago, III.
73	McNeil, Maleek	0L	Fr.	6-7	336	Walter Panas/Bill Castro	New York, N.Y.



# **ALPHABETICAL** ROSTER (ME-W)

NO.	NAME	POS.	EL.	HT.	WT.	HIGH SCHOOL/COACH	HOMETOWN
80	Meiga, Malick	WR	So.	6-4	200	Cegep du Vieux/Renaldo Sagesse	Saint Jerome, QC
5	Miller, Cam	CB	Fr.	6-0	178	Trinity Christian Academy/Verlon Dorminey	Fernandina Beach, Fla.
14	Mills, Tyrece	LB	So.	6-1	205	Northeast/Troy Gore/Lackawanna College	Philadelphia, Pa.
55	Mulbah, Fatorma	DT	So.	6-3	296	Susquehanna Township/Joe Headen	Harrisburg, Pa.
97	Mustipher, PJ ****	DT	Sr.+	6-4	318	McDonogh School/Dom Damico	Owings Mills, Md.
56	Nelson, JB	0L	Jr.	6-5	300	Mount Lebanon/Bob Palko/Lackawanna College	Pittsburgh, Pa.
64	Nourzad, Hunter	0L	R-Sr.	6-3	312	The Walker School/Matt Casper/Cornell	Marietta, Ga.
99	Nwosu, Gabriel	K/P	R-Fr.	6-6	268	The Bullis School/Patrick Cilento	Derwood, Md.
47	Patton, Will	SN/DE	Fr.	6-4	227	Shenango/James Graham	New Castle, Pa.
87	Pearce, Kolt	TE	Fr.	6-6	210	Gilman School/Nick Bach	Baltimore, Md.
92	Pinegar, Jake ***	К	R-Sr.	6-2	199	Ankeny Centennial/Jerry Pezzetti	Ankeny, Iowa
9	Porter Jr., Joey **	CB	R-Jr.	6-2	194	North Allegheny (Pa.)/Art Walker	Bakersfield, Calif.
9	Pribula, Beau	QB	Fr.	6-2	198	Central York/Gerry Yonchiuk	York, Pa.
42	Pryts, Jackson	LB	Fr.	6-3	208	Hickory/William Dungee	Hermitage, Pa.
7	Reed, Jaylen *	S	So.	6-0	208	Martin Luther King Jr./Tyrone Spencer	Detroit, Mich.
36	Ripka, Stephen	СВ	R-Fr.	6-2	181	Penns Valley/Martin Tobias	Centre Hall, Pa.
44	Robinson, Chop	DE	So.	6-3	239	Quince Orchard/John Kelley/Maryland	Gaithersburg, Md.
48	Romano, Cody	LB	R-Sr.	6-2	223	Blair Academy/Jim Saylor	Newton, N.J.
81	Rossi, Robert	WR	Fr.	6-4	189	Scranton Prep/Terry Gallagher	Archbald, Pa.
52	Rulli, Dominic	0L	Fr.	6-3	265	The Taft School (Conn.)/Tyler Whitley	Burlington, Ky.
93	Sahaydak, Sander	К	R-Fr.	6-0	176	Liberty/John Truby	Bethlehem, Pa.
7	Saunders, Kaden	WR	Fr.	5-10	177	Westerville South/Matthew Christ	Columbus, Ohio
70	Scruggs, Juice **	0L	R-Sr.	6-3	310	Cathedral Prep (Pa.)/Michael Mischler	Ashtabula, Ohio
26	Seider, Jaden	S	R-Jr.	5-10	179	State College Area/Matt Lintal	Morgantown, W.Va.
98	Sharga, Andrew	DE	Fr.	6-4	230	Northampton Area/John Toman	Northampton, Pa.
66	Shelton, Drew	0L	Fr.	6-5	296	Downingtown West/Mike Milano	Downingtown, Pa.
76	Siafa, Sam	0L	Fr.	6-4	269	Downingtown West/Mike Milano	Downingtown, Pa.
10	Singleton, Nicholas	RB	Fr.	6-0	219	Governor Mifflin/Jeff Lang	Shillington, Pa.
38	Smith, Tank	RB	R-Jr.	5-7	234	Penn Hills/Jon LeDonne/Saint Francis (Pa.)	Pittsburgh, Pa.
35	Sokach-Minnick, Blaise	SN	Fr.	6-3	205	Wyoming Area/Randy Spencer West	Pittston, Pa.
83	Spencer, Jake	WR	So.	5-10	211	Haverford School/Michael Murphy/Colgate	Gladwyne, Pa.
17	Stahl, Mason	WR	R-So.	6-0	198	Baldwin/Loran Cooley	Pittsburgh, Pa.
91	Stoll, Chris ***	SN	R-Sr.+	6-2	255	St. Francis DeSales/Ryan Wiggins	Westerville, Ohio
86	Strange, Brenton **	TE	R-Jr.	6-3	247	Parkersburg/Mike Byus	Parkersburg, W.Va.
0	Sutherland, Jonathan ****	LB	R-Sr.+	5-11	214	Episcopal (Va.)/Panos Voulgaris	Ottawa, Ont.
46	Tarburton, Nick **	DE	R-Sr.	6-3	258	Pennridge/Jeff Hollenbach	Green Lane, Pa.
58	Tengwall, Landon *	0L	R-Fr.	6-6	307	Good Counsel/Andy Stefanelli	Annapolis, Md.
5	Tinsley, Mitchell	WR	Sr.+	6-1	205	Lee's Summit/Eric Thomas/WKU/Hutchinson C.C.	Lee's Summit, Mo.
18	Townley Jr., Davon	DE	R-Fr.	6-6	267	North Community/Charles Adams	Minneapolis, Minn.
57	Traore, Ibrahim	0L	R-So.	6-5	312	Frederick Douglas Academy 1/Andrew Kell	Bronx, N.Y.
35	Tutty, Jace	CB	R-Fr.	5-11	188	Stroudsburg/Jim Miller	Stroudsburg, Pa.
52	van den Berg, Jordan	DT	R-Fr.	6-3	295	Providence Christian Academy/Parker Conley/Iowa Western	Johannesburg, South Africa
56	Vanover, Amin	DE	So.	6-4	264	St. Joseph's/Augie Hoffman	Newark, N.J.
11	Veilleux, Christian	QB	R-Fr.	6-4	194	Bullis School (Md.)/Patrick Cilento	Ottawa, Ont.
92	Vilbert, Smith *	DE	R-Jr.	6-6	256	St Joseph's Regional (N.J.)/Augie Hoffman	Monsey, N.Y.
27	Walchak, Bobby	LB	R-Fr.	5-11	214	Pottsville Area/Tom McGeoy	Pottsville, Pa.
6	Wallace III, Harrison	WR	R-Fr.	6-1	190	Pike Road/Patrick Browning	Montgomery, Ala.
79	Wallace, Caedan **	0L	R-Jr.	6-5	301	The Hun School/Todd Smith	Robbinsville, N.J.
44	Warren, Tyler *	TE	So.	6-6	256	Atlee/Matt Gray	Mechanicsville, Va.
3	Washington, Parker **	WR	So.	5-10	212	William B. Travis/Trey Sissom	Sugar Land, Texas
6	Wheatley, Zakee	S	R-Fr.	6-2	193	Archbishop Spalding/Kyle Schmitt	Crofton, Md.
40	Williams, Patrick	WR	Fr.	6-0	183	Eagle Academy 2/Kyron Jones	Brooklyn, N.Y.
94	Wilson, Jake	DE	R-So.	6-3	249	Nazareth Area/Tom Falzone	Nazareth, Pa.
8	Wilson, Marquis **	CB	Jr.	5-11	180	Windsor/Rob Fleeting	Windsor, Conn.
21	Winston Jr., Kevin	S	Fr.	6-2	200	DeMatha Catholic/Bill McGregor	Columbia, Md.
77	Wormley, Sal	OL	R-Jr.	6-3	302	Smyrna (Del.)/Mike Judy	Newark, N.J.
49	Wright, Michael	SN	R-So.	6-1	215	Blessed Trinity Catholic/Tim McFarlin	Roswell, Ga.
32	Wylie, Keon	LB	Fr.	6-2	206	Imhotep Charter/Devon Johnson	Philadelphia, Pa.
	· · ·					· ·	

\* - Letters won

Note: As a result of eligibility not counting for the 2020 season, extra years of eligibility are marked on the back end of student-athletes' career (a "+" symbol will be added on the end of "Sr." to indicate the extra year of eligibility being used).



# **RECORD** WATCH

RE	LU	<b>n</b> i	U VVAI	υп			
RI	JS	H]	ING				SEA
			DNGEST I	RUN	S		
1.	*9		Blair Thoma			1986	1.
	92		Bill Belton a	t India	ina	2014	2.
4.	92 90		Saquon Barkle Bill Suter at		lashingtoi	1 2017 1894	4.
5.	87		Bob Campbe	ell vs. 9		1968	5.
6.	86 85		Bob Riggle a Journey Bro			2019	7.
8.	84		Chafie Field			1996	
10.	84 83		Larry Johnso Ki-Jana Cart			2002 1994	
10.			Saquon Barl				11.
	81 **	on c	Devyn Ford	vs. Ida	ho	2019	
			coring play				
			E RUSHIN A QUARTI				
1	250					1012	
1. 2.	175		ne "Shorty" Mil e McSorley		negle leci nio State,		
3.	156	Chu	ck Peters	-	Syracuse,	1938	5
4. 5.	138 125		: Mills nael Robinsor		nio State, Isconsin,		
6.	122	Stev	e Rollins	9	Syracuse,	1938	1. 2.
<b>7.</b> 8.	<b>119</b> 113		<b>n Clifford</b> / Sacca		<b>ndiana,</b> ttsburgh,		2. 3.
0.	113		my Stevens		laryland,		4.
10.	112	Mich	nael Robinsor	n Mi	nnesota,	2005	5. 6.
	SEA	s٥	N RUSHI	NG Y	ARDS	;	7.
			QUARTI				9.
1.	80	6	Michael Rob	oinson		2005	10.
2.			Trace McSor			2018	
3. <b>4.</b>			Trace McSor Sean Cliffo			2017 2019	PA
5.			Michael Rob			2003	<u> </u>
6. 7.	36 34		Trace McSor John Hufnad			2016 1971	
8.	33	5	Sean Cliffo	rd		2020	1. <b>2.</b>
9. 10.	32 31		Richie Lucas Rashard Cas			1959 2000	3.
11.			Rashard Cas			1999	4. 5.
12. 13.			Dick Hoak Daryll Clark			1960 2008	6.
14.			Michael Rob	oinson		2008	7. 8.
15.			Will Levis			2020	9.
16. 17.			Pete Liske Richie Lucas			1962 1958	10.
18.	21		Will Levis			2019	
19. 20.			Daryll Clark Zack Mills			2009 2002	1.
	12		Sean Cliffo	rd		2022	2.
	CΛI		R RUSHI		סחסאז		3. <b>4.</b>
			QUARTE				5.
1.		97	Trace McSor			15-18	6. 7.
2.	16	37	Michael Rob	oinson	20	02-05	8.
<b>3.</b> 4.		26 0	Sean Cliffo Rashard Cas		2018- 1997	<b>pres.</b> -2000	<b>9.</b> 10.
5.	66	7	John Hufnag	gél	19	70-72	10.
6. 7.			Richie Lucas Daryll Clark			57-59 06-09	
8.			Zack Mills			01-04	1.
9. 10.			Tommy Stev Will Levis	ens		16-18	<b>2.</b> 3.
10.	4/	С	WIII LEVIS		20	19-20	4.
0 7 1	ויזיזרו	ת ר		POTTO	זסמוזי		5. 6.
υAJ			USHING 1 A QUARTE			112	o. 7.
1.			Trace McSor			15-18	8.
2.			Daryll Clark	,		07-09	9. 10.
3. <b>4.</b>			Michael Rob Sean Cliffo		20 -2018	02-05	47
<b>4.</b> 5.			John Hufnag			70-72	12. <b>13.</b>
6.			Zack Mills	dae		01-04	14.
7.	10 10		Todd Blackle Rashard Cas			80-82 -2000	15. 16.
9.	8		Doug Strang	j	19	81-84	17.
	8		Tommy Stev	ens	20	16-18	18.

8

Tommy Stevens

2016-18

SEA		USHING TOUCHE OUARTERBACK	
1.	12	Trace McSorley	2018
2.	11	Michael Robinson	2005
4.	11 10	Trace McSorley	2017
4. 5.	7	Daryll Clark Daryll Clark	2008 2009
	7	Trace McSorley	2016
7.	6	Richie Lucas	1958
	6 6	Richie Lucas John Hufnagel	1959 1972
	6	Michael Robinson	2002
11.	5	Tom Sherman	1966
	5 5 5 5 5 <b>5</b>	Todd Blackledge Doug Strang	1981 1983
	5	Rashard Casey	1999
	5	Rashard Casey	2000
	5	Matt McGloin Sean Clifford	2012 2019
	4	Sean Clifford	2022
S	EASON	RUSHING AVER	AGE
		(Min. 100 attempts)	
1.	8.40	Blair Thomas	1986
2. 3.	7.96 7.77	Lenny Moore Ki-Jana Carter	1954 1994
3. 4.	7.70	Larry Johnson	2002
5.	6.90	Journey Brown	2019
6. 7.	6.62 6.47	Ki-Jana Carter Eric McCoo	1994
7.	6.47	Evan Royster	1998 2008
9.	6.17	Lydell Mitchell	1971
10.	6.11 <b>6.06</b>	Curt Warner Nicholas Singleton	1981 <b>2022</b>
		-	LULL
PA	ISSI	NG	
0	AREEF	R PASSING YARD	AGE
1.	9899	Trace McSorley	2015-18
2.	9884	Sean Clifford 20	18-pres.
3. 4.	8457 7212	Christian Hackenberg Zack Mills	2013-15 2001-04
4. 5.	6390	Matt McGloin	2001-04
6.	5869	Tony Sacca	1988-91
7. 8.	5742 5382	Daryll Clark Chuck Fusina	2006-09 1975-78
9.	5304	Kerry Collins	1991-94
10.	5275	Anthony Morelli	2004-07
S	EASON	I PASSING YARD	AGE
1.	3614	Trace McSorley	2016
2.	3570	Trace McSorley	2017
3. <b>4.</b>	3271 <b>3107</b>	Matt McGloin Sean Clifford	2012 2021
5.	3003	Daryll Clark	2009
6.	2977	Christian Hackenberg	2014
7. 8.	2955 2679	Christian Hackenberg Kerry Collins	2013 1994
9.	2654	Sean Clifford	2019
10.	2651	Anthony Morelli	2007
	GAME	PASSING YARDA	GE
1.		stian Hackenberg vs. UC	
<b>2.</b> 3.		n Clifford vs. Villanov Mills vs. Iowa	a 2021 2002
<b>4.</b>	398 Sea	n Clifford at Maryland	
5.		t McGloin vs. Indiana	2012
6. 7.		e McSorley vs. Wisconsir e McSorley at Michigan	
8.	379 Mic	hael Robinson vs. Wiscor	nsin 2003
9. 10		e McSorley vs. Michigan	
10.		ackenberg vs. Boston Co n Clifford vs. Ohio Sta	
12.	366 Mik	e McQueary vs. Pittsburg	gh 1997
13.		n Clifford at Maryland	
<b>14.</b> 15.		<b>n Clifford at Ohio Sta</b> t d Blackledge at Miami (F	
16.	353 Dary	yll Clark vs. Akron	2009
17.		y Collins at Michigan Sta	
18. 19.		e McSorley vs. Washingt yll Clark vs. Michigan Sta	
20.	340 Chri	stian Hackenberg at Ind	iana 2013
		n Clifford at Minneso n Clifford at Maryland	
	JHU JEd	n Clifford at Maryland	

	LONGEST PASS PLAYS	(
1.	95 Sean Clifford to Daniel George vs. Kent St., 2018	
	93 Trace McSorley to KJ Hamler vs. Ohio State, 2018	
3.	92 Bill Hess to Bob Higgins at Pittsburgh, 1919	
4.	86 Steve Joachim to Jim Scott at Navy, 1971	
,	86 Sean Clifford to Jahan Dotson at Maryland, 2021	
6.	85 Trace McSorley to S. Barkley vs. Georgia State, 2017	
	83 Sean Clifford to KeAndre Lambert-Smith vs. Villanova, 2021	
o. 9.	<ol> <li>Matt Knizner at Eric Hamilton vs. Pittsburgh, 1986</li> <li>Kerry Collins to Freddie Scott vs. Rutgers, 1994</li> </ol>	
10.		
10.	80 Tom Sherman to Paul Johnson at Maryland, 1967 80 Doug Strang to Dean DiMidio vs. Alabama, 1983	
	80 Pat Devlin to Stephfon Green vs. Michigan, 2008	
	80 Rob Bolden to Derek Moye vs. Illinois, 2010	
	80 Trace McSorley to Irvin Charles vs. Minnesota, 2016	
15.	79 Lance Longeran to John Greene vs. Maryland, 1988	
	79 Kevin Thompson to Chafie Fields at Miami (Fla.), 199	
	79 Daryll Clark to Chaz Powell vs. Iowa, 2009	
10	79 Christian Hackenberg to Geno Lewis vs. UCF, 2014	
19. 20.	78 Kevin Thompson to Chafie Fields at Purdue, 1999 76 Chuck Burkhart to Tom Cherry at UCLA, 1968	
20.	76 John Hufnagel to Jimmy Scott at Boston Coll., 1972	
	76 Tom Shuman to Chuck Herd vs. West Virginia, 1973	
23.	*75 John Andress to Dick Barvinchak at Iowa, 1975	1
	75 Tom Bill to David Daniels vs. Temple, 1989	1
	75 Sean Clifford to Jahan Dotson vs. Illinois, 2020	1
26.	74 Matt McGloin to Derek Moye at Indiana, 2011	1.
	*74 Will Levis to Pat Freiermuth at Nebraska, 2020	1
28.	73 M. Robinson to Matt Kranchick vs. Wisconsin, 2003	1
29.	72 Six times, Last:	
	Sean Clifford to Jahan Dotson vs. Purdue, 2019 *non-scoring play	
	5. 7	- '
	GAME TD PASSES	_
1.	5 Tony Sacca vs. Georgia Tech 1991	-
	5 Rashard Casey vs. La. Tech 2000	
3.	4 Tom Sherman vs. Pittsburgh 1967	
	4 Chuck Fusina vs. Syracuse 1978	
	4 Todd Blackledge vs. Temple 1982	
	4 Todd Blackledge vs. Maryland 1982	
	4 Todd Blackledge vs. Rutgers 1982	
	4 John Sacca vs. Minnesota 1993	
	4 Kerry Collins vs. Rutgers 1993 4 Wally Richardson vs. Auburn 1995	
	4 Wally Richardson vs. Auburn 1995 4 Zack Mills vs. Iowa 2002	
	4 Michael Robinson at Illinois 2005	
	4 Anthony Morelli vs. Buffalo 2007	
	4 Daryll Clark vs. Michigan State 2008	
	4 Matt McGloin vs. Northwestern 2010	
	4 Matt McGloin vs. Navy 2012	
	4 Matt McGloin vs. Indiana 2012	
	4 C. Hackenberg at Wisconsin 2013	
	4 C. Hackenberg vs. Boston Coll. 2014	
	4 Trace McSorley vs. Michigan St. 2016	I
	4 Trace McSorley vs. Wisconsin 2016 4 Trace McSorley vs. USC 2016	
	4 Trace McSorley vs. Georgia St. 2017	
	4 Sean Clifford vs. Buffalo 2019	1
	4 Sean Clifford at Michigan St. 2019	
	4 Sean Clifford vs. Villanova 2021	1
	4 Sean Clifford at Purdue 2022	1
	4 Sean Clifford vs. Minnesota 2022	
SE	ASON TOUCHDOWN PASSES	2
1. 2.	29 Trace McSorley 2016 28 Trace McSorley 2017	
2. 3.	28 Trace McSorley 2017 24 Daryll Clark 2009	
5.	24 Matt McGloin 2003	
5.	23 Sean Clifford 2012	
6.	22 Todd Blackledge 1982	
7.	21 Tony Sacca 1991	
	21 Kerry Collins 1994	
	21 Sean Clifford 2021	
10.	20 Christian Hackenberg 2013	
11.	19 Doug Strang 1983	
	19 Anthony Morelli 2007	
14.	19 Daryll Clark 2008 18 Wally Richardson 1995	
14.	18 Trace McSorley 2018	
16.	17 Michael Robinson 2005	
. 0.	17 Mike McQueary 1997	
	17 Zack Mills 2002	
19.	16 Christian Hackenberg 2015	
	16 Sean Clifford 2020	
	16 Sean Clifford 2022	

1.		TOUCHDOWN PA	199F9
	78	Sean Clifford 20	)18-pres.
2.	77	Trace McSorley	2015-18
3.	48	Christian Hackenberg	2013-15
4.	46	Matt McGloin	2009-12
5.	43	Daryll Clark	2006-09
6.	41	Todd Blackledge	1980-82
	41	Tony Sacca	1988-91
	41	Zack Mills	2001-04
0			
9.	39	Kerry Collins	1991-94
10.	37	Chuck Fusina	1975-78
	SEAS	ON COMPLETION	IS
1.	284	Trace McSorley	2017
2.	270	Matt McGloin	2012
	270	Christian Hackenberg	2014
4.	261	Sean Clifford	2021
5.	234	Anthony Morelli	2007
6.	232	Daryll Clark	2009
7.	231	Christian Hackenberg	2013
8.	224	Trace McSorley	2016
9.	208	Anthony Morelli	2010
9. 10.			
	193	Wally Richardson	1995
11.	192	Daryll Clark	2008
	192	Christian Hackenberg	2015
	192	Trace McSorley	2018
14.	189	Sean Clifford	2010
15.	188	Zack Mills	2002
		ER COMPLETION	
1.	769		)18-pres.
2.	720	Trace McSorley	2015-18
3.	693	Christian Hackenberg	2013-15
4.	606	Zack Mills	2001-04
5.	513	Matt McGloin	2009-12
6.	460	Anthony Morelli	2004-07
7.	444	Daryll Clark	2006-09
8.	401	Tony Sacca	1988-91
o. 9.		Wally Dichardson 10	
	378		92,94-96
10.	371	Chuck Fusina	1975-78
		PASSING ATTEN	/IPTS 2014
	484		2014
1.		Christian Hackenberg	
2.	446	Matt McGloin	2012
2. <b>3.</b>	446 <b>429</b>	Matt McGloin Sean Clifford	2012 <b>2021</b>
2. <b>3.</b> 4.	446 <b>429</b> 427	Matt McGloin Sean Clifford Trace McSorley	2012 <b>2021</b> 2017
2. <b>3.</b> 4. 5.	446 <b>429</b> 427 402	Matt McGloin Sean Clifford Trace McSorley Anthony Morelli	2012 <b>2021</b> 2017 2007
2. <b>3.</b> 4. 5. 6.	446 <b>429</b> 427 402 392	Matt McGloin Sean Clifford Trace McSorley Anthony Morelli Christian Hackenberg	2012 <b>2021</b> 2017 2007 2013
2. <b>3.</b> 4. 5.	446 <b>429</b> 427 402	Matt McGloin Sean Clifford Trace McSorley Anthony Morelli	2012 <b>2021</b> 2017 2007
2. <b>3.</b> 4. 5. 6.	446 <b>429</b> 427 402 392	Matt McGloin Sean Clifford Trace McSorley Anthony Morelli Christian Hackenberg Trace McSorley	2012 2021 2017 2007 2013 2016
2. <b>3.</b> 4. 5. 6. 7. 8.	446 <b>429</b> 427 402 392 387 386	Matt McGloin Sean Clifford Trace McSorley Anthony Morelli Christian Hackenberg Trace McSorley Anthony Morelli	2012 2021 2017 2007 2013 2016 2006
2. <b>3.</b> 4. 5. 6. 7. 8. 9.	446 <b>429</b> 427 402 392 387 386 381	Matt McGloin Sean Clifford Trace McSorley Anthony Morelli Christian Hackenberg Trace McSorley Anthony Morelli Daryll Clark	2012 2021 2017 2007 2013 2016 2006 2009
2. <b>3.</b> 4. 5. 6. 7. 8. 9. 10.	446 <b>429</b> 427 402 392 387 386 381 361	Matt McGloin Sean Clifford Trace McSorley Anthony Morelli Christian Hackenberg Trace McSorley Anthony Morelli Daryll Clark Trace McSorley	2012 2021 2017 2007 2013 2016 2006 2009 2018
2. <b>3.</b> 4. 5. 6. 7. 8. 9.	446 <b>429</b> 427 402 392 387 386 381	Matt McGloin Sean Clifford Trace McSorley Anthony Morelli Christian Hackenberg Trace McSorley Anthony Morelli Daryll Clark Trace McSorley Christian Hackenberg	2012 2021 2017 2007 2013 2016 2006 2009
2. <b>3.</b> 4. 5. 6. 7. 8. 9. 10. 11.	446 <b>429</b> 427 402 392 387 386 381 361 359	Matt McGloin Sean Clifford Trace McSorley Anthony Morelli Christian Hackenberg Trace McSorley Anthony Morelli Daryll Clark Trace McSorley Christian Hackenberg	2012 2021 2017 2007 2013 2016 2006 2009 2018 2015
2. <b>3.</b> 4. 5. 6. 7. 8. 9. 10. 11. 12.	446 <b>429</b> 427 402 392 387 386 381 361 359 335	Matt McGloin Sean Clifford Trace McSorley Anthony Morelli Christian Hackenberg Trace McSorley Anthony Morelli Daryll Clark Trace McSorley Christian Hackenberg Wally Richardson	2012 2021 2017 2007 2013 2016 2006 2009 2018 2015 1995
2. <b>3.</b> 4. 5. 6. 7. 8. 9. 10. 11. 12. 13.	446 <b>429</b> 427 402 392 387 386 381 361 359 335 333	Matt McGloin Sean Clifford Trace McSorley Anthony Morelli Christian Hackenberg Trace McSorley Anthony Morelli Daryll Clark Trace McSorley Christian Hackenberg Wally Richardson Zack Mills	2012 2021 2017 2007 2013 2016 2006 2009 2018 2015 1995 2002
2. <b>3.</b> 4. 5. 6. 7. 8. 9. 10. 11. 12. 13. 14.	446 429 427 402 392 387 386 381 361 359 335 333 321	Matt McGloin Sean Clifford Trace McSorley Anthony Morelli Christian Hackenberg Trace McSorley Anthony Morelli Daryll Clark Trace McSorley Christian Hackenberg Wally Richardson Zack Mills Daryll Clark	2012 2021 2017 2017 2013 2016 2006 2009 2018 2015 1995 2002 2008
2. <b>3.</b> 4. 5. 6. 7. 8. 9. 10. 11. 12. 13. 14. <b>15.</b>	446 429 427 402 392 387 386 381 361 359 335 333 321 <b>319</b>	Matt McGloin Sean Clifford Trace McSorley Anthony Morelli Christian Hackenberg Trace McSorley Anthony Morelli Daryll Clark Trace McSorley Christian Hackenberg Wally Richardson Zack Mills Daryll Clark Sean Clifford	2012 2021 2017 2007 2013 2016 2006 2008 2018 2015 1995 2002 2008 2008 2019
2. <b>3.</b> 4. 5. 6. 7. 8. 9. 10. 11. 12. 13. 14.	446 429 427 402 392 387 386 381 361 359 335 333 321	Matt McGloin Sean Clifford Trace McSorley Anthony Morelli Christian Hackenberg Trace McSorley Anthony Morelli Daryll Clark Trace McSorley Christian Hackenberg Wally Richardson Zack Mills Daryll Clark	2012 2021 2017 2017 2013 2016 2006 2009 2018 2015 1995 2002 2008
2. <b>3.</b> 4. 5. 6. 7. 8. 9. 10. 11. 12. 13. 14. <b>15.</b> 16.	446 429 427 402 392 387 386 381 361 359 335 333 321 <b>319</b> 311	Matt McGloin Sean Clifford Trace McSorley Anthony Morelli Christian Hackenberg Trace McSorley Anthony Morelli Daryll Clark Trace McSorley Christian Hackenberg Wally Richardson Zack Mills Daryll Clark Sean Clifford Michael Robinson	2012 2021 2017 2013 2016 2009 2018 2015 1995 2002 2008 2019 2008 2019 2005
2. <b>3.</b> 4. 5. 6. 7. 8. 9. 10. 11. 12. 13. 14. <b>15.</b> 16. 17.	446 429 427 402 392 387 386 381 361 359 335 333 321 <b>319</b> 311 309	Matt McGloin Sean Clifford Trace McSorley Anthony Morelli Christian Hackenberg Trace McSorley Anthony Morelli Daryll Clark Trace McSorley Christian Hackenberg Wally Richardson Zack Mills Daryll Clark Sean Clifford Michael Robinson Rashard Casey	2012 2021 2017 2007 2013 2016 2006 2009 2018 2015 1995 2002 2008 2019 2005 2000
2. <b>3.</b> 4. 5. 6. 7. 8. 9. 10. 11. 12. 13. 14. <b>15.</b> 16.	446 429 427 402 392 387 386 381 361 359 335 333 321 319 311 309 292	Matt McGloin Sean Clifford Trace McSorley Anthony Morelli Christian Hackenberg Trace McSorley Anthony Morelli Daryll Clark Trace McSorley Christian Hackenberg Wally Richardson Zack Mills Daryll Clark Sean Clifford Michael Robinson Rashard Casey Todd Blackledge	2012 2021 2017 2007 2013 2016 2009 2018 2019 2008 2019 2008 2019 2005 2000 1982
2. <b>3.</b> 4. 5. 6. 7. 8. 9. 10. 11. 12. 13. 14. <b>15.</b> 16. 17. 18.	446 429 427 402 392 387 386 381 361 359 335 333 321 <b>319</b> 311 309 292 292	Matt McGloin Sean Clifford Trace McSorley Anthony Morelli Christian Hackenberg Trace McSorley Anthony Morelli Daryll Clark Trace McSorley Christian Hackenberg Wally Richardson Zack Mills Daryll Clark Sean Clifford Michael Robinson Rashard Casey Todd Blackledge Tony Sacca	2012 2021 2017 2013 2016 2006 2009 2018 2015 2002 2008 2019 2005 2000 2005 2000 2005 2000 2010 2012 2005 2000 2005 2000 2005 2000
2. <b>3.</b> 4. 5. 6. 7. 8. 9. 10. 11. 12. 13. 14. 15. 16. 17. 18. 20.	446 <b>429</b> 427 402 392 387 386 381 361 359 335 333 321 <b>319</b> 311 309 292 292 279	Matt McGloin Sean Clifford Trace McSorley Anthony Morelli Christian Hackenberg Trace McSorley Anthony Morelli Daryll Clark Trace McSorley Christian Hackenberg Wally Richardson Zack Mills Daryll Clark Sean Clifford Michael Robinson Rashard Casey Todd Blackledge Tony Sacca Wally Richardson	2012 2021 2017 2007 2013 2016 2009 2018 2015 1995 2002 2008 2019 2008 2019 2008 2009 2008 2009 2008 2009 2008 2019 2005 2000 1982 1991 1996
2. <b>3.</b> 4. 5. 6. 7. 8. 9. 10. 11. 12. 13. 14. 15. 16. 17. 18. 20.	446 <b>429</b> 427 402 392 387 386 381 361 359 335 333 321 <b>319</b> 311 309 292 292 279	Matt McGloin Sean Clifford Trace McSorley Anthony Morelli Christian Hackenberg Trace McSorley Anthony Morelli Daryll Clark Trace McSorley Christian Hackenberg Wally Richardson Zack Mills Daryll Clark Sean Clifford Michael Robinson Rashard Casey Todd Blackledge Tony Sacca	2012 2021 2017 2007 2013 2016 2009 2018 2015 1995 2002 2008 2019 2008 2019 2008 2009 2008 2009 2008 2009 2008 2019 2005 2000 1982 1991 1996
2. <b>3.</b> 4. 5. 6. 7. 8. 9. 10. 11. 12. 13. 14. 15. 16. 17. 18. 20.	446 <b>429</b> 427 402 392 387 386 381 361 359 335 333 321 <b>319</b> 311 309 292 292 279	Matt McGloin Sean Clifford Trace McSorley Anthony Morelli Christian Hackenberg Trace McSorley Anthony Morelli Daryll Clark Trace McSorley Christian Hackenberg Wally Richardson Zack Mills Daryll Clark Sean Clifford Michael Robinson Rashard Casey Todd Blackledge Tony Sacca Wally Richardson	2012 2021 2017 2007 2013 2016 2006 2009 2018 2015 1995 2002 2008 2019 2005 2000 1982 1991 1996 APTS
2. 3. 4. 5. 6. 7. 8. 9. 10. 11. 12. 13. 14. 15. 16. 17. 18. 20. <b>CA</b>	446 429 427 402 392 387 386 381 359 335 333 221 <b>319</b> 311 309 292 292 279 279	Matt McGloin Sean Clifford Trace McSorley Anthony Morelli Christian Hackenberg Trace McSorley Anthony Morelli Daryll Clark Trace McSorley Christian Hackenberg Wally Richardson Zack Mills Daryll Clark Sean Clifford Michael Robinson Rashard Casey Todd Blackledge Tony Sacca Wally Richardson PASSING ATTEN Sean Clifford 20	2012 2021 2017 2007 2013 2016 2009 2018 2015 1995 2002 2008 2019 2005 2000 1982 1991 1996 //PTS 18-pres.
2. 3. 4. 5. 6. 7. 8. 9. 10. 11. 12. 13. 14. 15. 16. 17. 18. 20. <b>CA</b>	446 429 427 402 392 387 386 381 359 335 333 321 <b>319</b> 311 309 292 292 279 279 <b>TREER</b> <b>1262</b> 1235	Matt McGloin Sean Clifford Trace McSorley Anthony Morelli Christian Hackenberg Trace McSorley Anthony Morelli Daryll Clark Trace McSorley Christian Hackenberg Wally Richardson Zack Mills Daryll Clark Sean Clifford Michael Robinson Rashard Casey Todd Blackledge Tony Sacca Wally Richardson PASSING ATTEN Sean Clifford 20 Christian Hackenberg	2012 2021 2017 2007 2013 2016 2009 2018 2015 1995 2002 2008 2019 2008 2019 2005 2000 1982 1991 1996 4PTS 18-pres. 2013-15
2. <b>3.</b> 4. 5. 6. 7. 8. 9. 10. 11. 13. 14. <b>15.</b> 16. 17. 18. 20. <b>CA</b> <b>1.</b> 2. 3.	446 <b>429</b> 427 392 387 386 381 359 335 333 321 <b>319</b> 311 309 292 292 279 <b>i</b> REER <b>1262</b> 1215	Matt McGloin Sean Clifford Trace McSorley Anthony Morelli Christian Hackenberg Trace McSorley Anthony Morelli Daryll Clark Trace McSorley Christian Hackenberg Wally Richardson Zack Mills Daryll Clark Sean Clifford Michael Robinson Rashard Casey Todd Blackledge Tony Sacca Wally Richardson PASSING ATTEN Sean Clifford 20 Christian Hackenberg Trace McSorley	2012 2021 2017 2007 2013 2016 2009 2018 2015 1995 2002 2008 2019 2005 2000 1982 1991 1996 /////////////////////////////
2. <b>3.</b> 4. 5. 6. 7. 8. 9. 10. 11. 13. 14. <b>15.</b> 16. 17. 18. 20. <b>CA</b>	446 429 427 402 392 387 386 381 361 359 335 333 321 <b>319</b> 311 309 292 292 292 279 <b>IREER</b> <b>1262</b> 1235 1215 1082	Matt McGloin Sean Clifford Trace McSorley Anthony Morelli Christian Hackenberg Trace McSorley Anthony Morelli Daryll Clark Trace McSorley Christian Hackenberg Wally Richardson Zack Mills Daryll Clark Sean Clifford Michael Robinson Rashard Casey Todd Blackledge Tony Sacca Wally Richardson PASSING ATTEN Sean Clifford 20 Christian Hackenberg Trace McSorley Zack Mills	2012 2021 2017 2007 2013 2016 2009 2018 2015 1995 2002 2008 2019 2008 2019 2005 2000 1982 1991 1996 4PTS 18-pres. 2013-15
2. <b>3.</b> 4. 5. 6. 7. 8. 9. 10. 11. 13. 14. <b>15.</b> 16. 17. 18. 20. <b>CA</b>	446 429 427 402 392 387 386 381 361 359 335 333 321 <b>319</b> 311 309 292 292 292 279 <b>IREER</b> <b>1262</b> 1235 1215 1082	Matt McGloin Sean Clifford Trace McSorley Anthony Morelli Christian Hackenberg Trace McSorley Anthony Morelli Daryll Clark Trace McSorley Christian Hackenberg Wally Richardson Zack Mills Daryll Clark Sean Clifford Michael Robinson Rashard Casey Todd Blackledge Tony Sacca Wally Richardson PASSING ATTEN Sean Clifford 20 Christian Hackenberg Trace McSorley	2012 2021 2017 2007 2013 2016 2009 2018 2015 1995 2002 2008 2019 2005 2000 1982 2000 1982 2005 2000 1982 2005 2000 1991 1996 <b>//PTS</b>
2. <b>3.</b> 4. 5. 6. 7. 8. 9. 10. 11. 12. 13. 14. <b>15.</b> 16. 17. 18. 20. <b>CA</b> <b>1.</b> 2. 3. 4. 5. 5. <b>1.</b> <b>1.</b> <b>1.</b> <b>1.</b> <b>1.</b> <b>1.</b> <b>1.</b> <b>1.</b> <b>1.</b> <b>1.</b> <b>1.</b> <b>1.</b> <b>1.</b> <b>1.</b> <b>1.</b> <b>1.</b> <b>1.</b> <b>1.</b> <b>1.</b> <b>1.</b> <b>1.</b> <b>1.</b> <b>1.</b> <b>1.</b> <b>1.</b> <b>1.</b> <b>1.</b> <b>1.</b> <b>1.</b> <b>1.</b> <b>1.</b> <b>1.</b> <b>1.</b> <b>1.</b> <b>1.</b> <b>1.</b> <b>1.</b> <b>1.</b> <b>1.</b> <b>1.</b> <b>1.</b> <b>1.</b> <b>1.</b> <b>1.</b> <b>1.</b> <b>1.</b> <b>1.</b> <b>1.</b> <b>1.</b> <b>1.</b> <b>1.</b> <b>1.</b> <b>1.</b> <b>1.</b> <b>1.</b> <b>1.</b> <b>1.</b> <b>1.</b> <b>1.</b> <b>1.</b> <b>1.</b> <b>1.</b> <b>1.</b> <b>1.</b> <b>1.</b> <b>2.</b> <b>1.</b> <b>2.</b> <b>3.</b> <b>4.</b> <b>5.</b> <b>5.</b> <b>5.</b> <b>5.</b> <b>5.</b> <b>5.</b> <b>5.</b> <b>5.</b> <b>5.</b> <b>5.</b> <b>5.</b> <b>5.</b> <b>5.</b> <b>5.</b> <b>5.</b> <b>5.</b> <b>5.</b> <b>5.</b> <b>5.</b> <b>5.</b> <b>5.</b> <b>5.</b> <b>5.</b> <b>5.</b> <b>5.</b> <b>5.</b> <b>5.</b> <b>5.</b> <b>5.</b> <b>5.</b> <b>5.</b> <b>5.</b> <b>5.</b> <b>5.</b> <b>5.</b> <b>5.</b> <b>5.</b> <b>5.</b> <b>5.</b> <b>5.</b> <b>5.</b> <b>5.</b> <b>5.</b> <b>5.</b> <b>5.</b> <b>5.</b> <b>5.</b> <b>5.</b> <b>5.</b> <b>5.</b> <b>5.</b> <b>5.</b> <b>5.</b> <b>5.</b> <b>5.</b> <b>5.</b> <b>5.</b> <b>5.</b> <b>5.</b> <b>5.</b> <b>5.</b> <b>5.</b> <b>5.</b> <b>5.</b> <b>5.</b> <b>5.</b> <b>5.</b> <b>5.</b> <b>5.</b> <b>5.</b> <b>5.</b> <b>5.</b> <b>5.</b> <b>5.</b> <b>5.</b> <b>5.</b> <b>5.</b> <b>5.</b> <b>5.</b> <b>5.</b> <b>5.</b> <b>5.</b> <b>5.</b> <b>5.</b> <b>5.</b> <b>5.</b> <b>5.</b> <b>5.</b> <b>5.</b> <b>5.</b> <b>5.</b> <b>5.</b> <b>5.</b> <b>5.</b> <b>5.</b> <b>5.</b> <b>5.</b> <b>5.</b> <b>5.</b> <b>5.</b> <b>5.</b> <b>5.</b> <b>5.</b> <b>5.</b> <b>5.</b> <b>5.</b> <b>5.</b> <b>5.</b> <b>5.</b> <b>5.</b> <b>5.</b> <b>5.</b> <b>5.</b> <b>5.</b> <b>5.</b> <b>5.</b> <b>5.</b> <b>5.</b> <b>5.</b> <b>5.</b> <b>5.</b> <b>5.</b> <b>5.</b> <b>5.</b> <b>5.</b> <b>5.</b> <b>5.</b> <b>5.</b> <b>5.</b> <b>5.</b> <b>5.</b> <b>5.</b> <b>5.</b> <b>5.</b> <b>5.</b> <b>5.</b> <b>5.</b> <b>5.</b> <b>5.</b> <b>5.</b> <b>5.</b> <b>5.</b> <b>5.</b> <b>5.</b> <b>5.</b> <b>5.</b> <b>5.</b> <b>5.</b> <b>5.</b> <b>5.</b> <b>5.</b> <b>5.</b> <b>5.</b> <b>5.</b> <b>5.</b> <b>5.</b> <b>5.</b> <b>5.</b> <b>5.</b> <b>5.</b> <b>5.</b> <b>5.</b> <b>5.</b> <b>5.</b> <b>5.</b> <b>5.</b> <b>5.</b> <b>5.</b> <b>5.</b> <b>5.</b> <b>5.</b> <b>5.</b> <b>5.</b> <b>5.</b> <b>5.</b> <b>5.</b> <b>5.</b> <b>5.</b> <b>5.</b> <b>5.</b> <b>5.</b> <b>5.</b> <b>5.</b> <b>5.</b> <b>5.</b> <b>5.</b> <b>5.</b> <b>5.</b> <b>5.</b> <b>5.</b> <b>5.</b> <b>5.</b> <b>5.</b> <b>5.</b> <b>5.</b> <b>5.</b> <b>5.</b> <b>5.</b> <b>5.</b> <b>5.</b> <b>5.</b> <b>5.</b> <b>5.</b> <b>5.</b> <b>5.</b> <b>5.</b> <b>5.</b> <b>5.</b> <b>5.</b> <b>5.</b> <b>5.</b> <b>5.</b> <b>5.</b> <b>5.</b> <b>5.</b> <b>5.</b> <b>5.</b> <b>5.</b> <b>5.</b> <b>5.</b> <b>5.</b> <b>5.</b> <b>5.</b> <b>5.</b> <b>5.</b> <b>5.</b> <b>5.</b> <b>5.</b> <b>5.</b> <b>5.</b> <b>5.</b> <b>5.</b> <b>5.</b> <b>5.</b> <b>5.</b> <b>5.</b> <b>5.</b> <b>5.</b> <b>5.</b> <b>5.</b> <b>5.</b> <b>5.</b> <b>5.</b> <b>5.</b> <b>5.</b> <b>5.</b> <b>5.</b> <b>5.</b> <b>5.</b> <b>5.</b> <b>5.</b> <b>5</b>	446 429 427 402 392 387 386 381 359 335 333 321 <b>319</b> 311 309 292 292 279 <b>IREER</b> 1235 1215 1082 894	Matt McGloin Sean Clifford Trace McSorley Anthony Morelli Christian Hackenberg Trace McSorley Anthony Morelli Daryll Clark Trace McSorley Christian Hackenberg Wally Richardson Zack Mills Daryll Clark Sean Clifford Michael Robinson Rashard Casey Todd Blackledge Tony Sacca Wally Richardson PASSING ATTEN Sean Clifford 20 Christian Hackenberg Trace McSorley Zack Mills Matt McGloin	2012 2021 2017 2007 2013 2016 2006 2009 2018 2015 1995 2002 2008 2019 2005 2000 1982 1991 1996 MPTS 2013-15 2015-18 2001-04 2009-12
2. <b>3.</b> 4. 5. 6. 7. 8. 9. 10. 11. 12. 13. 14. <b>15.</b> 16. 17. 18. 20. <b>CA</b> <b>1.</b> <b>2.</b> <b>3.</b> <b>4.</b> <b>5.</b> <b>6.</b> <b>7.</b> <b>8.</b> <b>9.</b> <b>1.</b> <b>1.</b> <b>1.</b> <b>1.</b> <b>1.</b> <b>1.</b> <b>1.</b> <b>1.</b> <b>1.</b> <b>1.</b> <b>1.</b> <b>1.</b> <b>1.</b> <b>1.</b> <b>1.</b> <b>1.</b> <b>1.</b> <b>1.</b> <b>1.</b> <b>1.</b> <b>1.</b> <b>1.</b> <b>1.</b> <b>1.</b> <b>1.</b> <b>1.</b> <b>1.</b> <b>1.</b> <b>1.</b> <b>1.</b> <b>1.</b> <b>1.</b> <b>1.</b> <b>1.</b> <b>1.</b> <b>1.</b> <b>1.</b> <b>1.</b> <b>1.</b> <b>1.</b> <b>1.</b> <b>1.</b> <b>1.</b> <b>1.</b> <b>1.</b> <b>1.</b> <b>1.</b> <b>1.</b> <b>1.</b> <b>1.</b> <b>1.</b> <b>1.</b> <b>1.</b> <b>1.</b> <b>1.</b> <b>1.</b> <b>1.</b> <b>1.</b> <b>1.</b> <b>1.</b> <b>1.</b> <b>1.</b> <b>1.</b> <b>1.</b> <b>1.</b> <b>1.</b> <b>1.</b> <b>1.</b> <b>1.</b> <b>1.</b> <b>1.</b> <b>1.</b> <b>1.</b> <b>1.</b> <b>1.</b> <b>1.</b> <b>1.</b> <b>1.</b> <b>1.</b> <b>1.</b> <b>1.</b> <b>1.</b> <b>1.</b> <b>1.</b> <b>1.</b> <b>1.</b> <b>1.</b> <b>1.</b> <b>1.</b> <b>1.</b> <b>1.</b> <b>1.</b> <b>1.</b> <b>1.</b> <b>1.</b> <b>1.</b> <b>1.</b> <b>1.</b> <b>1.</b> <b>1.</b> <b>1.</b> <b>1.</b> <b>1.</b> <b>1.</b> <b>1.</b> <b>1.</b> <b>1.</b> <b>1.</b> <b>1.</b> <b>1.</b> <b>1.</b> <b>1.</b> <b>1.</b> <b>1.</b> <b>1.</b> <b>1.</b> <b>1.</b> <b>1.</b> <b>1.</b> <b>1.</b> <b>1.</b> <b>1.</b> <b>1.</b> <b>1.</b> <b>1.</b> <b>1.</b> <b>1.</b> <b>1.</b> <b>1.</b> <b>1.</b> <b>1.</b> <b>1.</b> <b>1.</b> <b>1.</b> <b>1.</b> <b>1.</b> <b>1.</b> <b>1.</b> <b>1.</b> <b>1.</b> <b>1.</b> <b>1.</b> <b>1.</b> <b>1.</b> <b>1.</b> <b>1.</b> <b>1.</b> <b>1.</b> <b>1.</b> <b>1.</b> <b>1.</b> <b>1.</b> <b>1.</b> <b>1.</b> <b>1.</b> <b>1.</b> <b>1.</b> <b>1.</b> <b>1.</b> <b>1.</b> <b>1.</b> <b>1.</b> <b>1.</b> <b>1.</b> <b>1.</b> <b>1.</b> <b>1.</b> <b>1.</b> <b>1.</b> <b>1.</b> <b>1.</b> <b>1.</b> <b>1.</b> <b>1.</b> <b>1.</b> <b>1.</b> <b>1.</b> <b>1.</b> <b>1.</b> <b>1.</b> <b>1.</b> <b>1.</b> <b>1.</b> <b>1.</b> <b>1.</b> <b>1.</b> <b>1.</b> <b>1.</b> <b>1.</b> <b>1.</b> <b>1.</b> <b>1.</b> <b>1.</b> <b>1.</b> <b>1.</b> <b>1.</b> <b>1.</b> <b>1.</b> <b>1.</b> <b>1.</b> <b>1.</b> <b>1.</b> <b>1.</b> <b>1.</b> <b>1.</b> <b>1.</b> <b>1.</b> <b>1.</b> <b>1.</b> <b>1.</b> <b>1.</b> <b>1.</b> <b>1.</b> <b>1.</b> <b>1.</b> <b>1.</b> <b>1.</b> <b>1.</b> <b>1.</b> <b>1.</b> <b>1.</b> <b>1.</b> <b>1.</b> <b>1.</b> <b>1.</b> <b>1.</b> <b>1.</b> <b>1.</b> <b>1.</b> <b>1.</b> <b>1.</b> <b>1.</b> <b>1.</b> <b>1.</b> <b>1.</b> <b>1.</b> <b>1.</b> <b>1.</b> <b>1.</b> <b>1.</b> <b>1.</b> <b>1.</b> <b>1.</b> <b>1.</b> <b>1.</b> <b>1.</b> <b>1.</b> <b>1.</b> <b>1.</b> <b>1.</b> <b>1.</b> <b>1.</b> <b>1.</b> <b>1.</b> <b>1.</b> <b>1.</b> <b>1.</b> <b>1.</b> <b>1.</b> <b>1.</b> <b>1.</b> <b>1.</b> <b>1.</b> <b>1.</b> <b>1.</b> <b>1.</b> <b>1.</b> <b>1.</b> <b>1.</b> <b>1.</b> <b>1.</b> <b>1.</b> <b>1.</b> <b>1.</b> <b>1.</b> <b>1.</b> <b>1.</b> <b>1.</b> <b>1.</b> <b>1.</b> <b>1.</b> <b>1.</b> <b>1.</b> <b>1.</b> <b>1.</b> <b>1.</b> <b>1.</b> <b>1.</b> <b>1.</b> <b>1.</b> <b>1.</b> <b>1.</b> <b>1.</b> <b>1.</b> <b>1.</b> <b>1.</b> <b>1.</b> <b>1.</b> <b>1.</b> <b>1.</b> <b>1.</b> <b>1.</b> <b>1.</b> <b>1.</b> <b>1.</b> <b>1.</b> <b>1.</b> <b>1.</b> <b>1.</b> <b>1.</b> <b>1.</b> <b>1.</b> <b>1.</b> <b>1.</b> <b>1.</b> <b>1.</b> <b>1.</b>	446 <b>429</b> 427 402 392 387 386 381 359 335 333 321 <b>319</b> 311 309 292 292 279 <b>1262</b> 1235 1215 1082 894 824	Matt McGloin Sean Clifford Trace McSorley Anthony Morelli Christian Hackenberg Trace McSorley Anthony Morelli Daryll Clark Trace McSorley Christian Hackenberg Wally Richardson Zack Mills Daryll Clark Sean Clifford Michael Robinson Rashard Casey Todd Blackledge Tony Sacca Wally Richardson PASSING ATTEN Sean Clifford 20 Christian Hackenberg Trace McSorley Zack Mills Matt McGloin Tony Sacca	2012 2021 2017 2007 2013 2016 2009 2018 2015 1995 2002 2008 2019 2005 2000 1982 1991 1996 //PTS //B-pres. 2013-15 2015-18 2001-04 2009-12 2009-12 2009-12 2018-pres.
2. <b>3.</b> 4. 5. 6. 7. 8. 9. 10. 11. 12. 13. 14. 15. 16. 17. 18. 20. <b>CA</b> <b>1.</b> 2. 3. 4. 5. 6. 7. 8. 9. 9. 10. 11. 12. 13. 14. 5. 6. 7. 8. 9. 9. 10. 11. 12. 13. 14. 5. 6. 7. 8. 9. 9. 10. 11. 12. 13. 14. 5. 6. 7. 14. 15. 16. 7. 18. 20. 7. 18. 20. 7. 18. 20. 7. 18. 20. 7. 18. 20. 7. 18. 20. 7. 18. 20. 7. 19. 7. 10. 11. 15. 16. 7. 16. 7. 18. 20. 7. 16. 7. 16. 7. 16. 7. 16. 7. 16. 7. 16. 7. 16. 7. 16. 7. 16. 7. 7. 16. 7. 7. 16. 7. 7. 7. 7. 7. 7. 7. 7. 7. 7	446 <b>429</b> 427 402 392 387 386 381 359 335 333 321 <b>319</b> 311 309 292 279 279 <b>IREER</b> <b>1262</b> 1235 1215 1082 894 821	Matt McGloin Sean Clifford Trace McSorley Anthony Morelli Christian Hackenberg Trace McSorley Anthony Morelli Daryll Clark Trace McSorley Christian Hackenberg Wally Richardson Zack Mills Daryll Clark Sean Clifford Michael Robinson Rashard Casey Todd Blackledge Tony Sacca Wally Richardson PASSING ATTEN Sean Clifford 20 Christian Hackenberg Trace McSorley Zack Mills Matt McGloin Tony Sacca Anthony Morelli	2012 2021 2017 2007 2013 2016 2009 2018 2015 1995 2002 2008 2019 2005 2000 1982 1991 1996 //PTS 18-pres. 2013-15 2015-18 2001-04 2009-12 1988-91 2004-07
2. <b>3.</b> 4. 5. 6. 7. 8. 9. 10. 11. 12. 13. 14. <b>15.</b> 16. 17. 18. 20. <b>CA</b> <b>1.</b> <b>2.</b> <b>3.</b> <b>4.</b> <b>5.</b> <b>6.</b> <b>7.</b> <b>8.</b> <b>9.</b> <b>1.</b> <b>1.</b> <b>1.</b> <b>1.</b> <b>1.</b> <b>1.</b> <b>1.</b> <b>1.</b> <b>1.</b> <b>1.</b> <b>1.</b> <b>1.</b> <b>1.</b> <b>1.</b> <b>1.</b> <b>1.</b> <b>1.</b> <b>1.</b> <b>1.</b> <b>1.</b> <b>1.</b> <b>1.</b> <b>1.</b> <b>1.</b> <b>1.</b> <b>1.</b> <b>1.</b> <b>1.</b> <b>1.</b> <b>1.</b> <b>1.</b> <b>1.</b> <b>1.</b> <b>1.</b> <b>1.</b> <b>1.</b> <b>1.</b> <b>1.</b> <b>1.</b> <b>1.</b> <b>1.</b> <b>1.</b> <b>1.</b> <b>1.</b> <b>1.</b> <b>1.</b> <b>1.</b> <b>1.</b> <b>1.</b> <b>1.</b> <b>1.</b> <b>1.</b> <b>1.</b> <b>1.</b> <b>1.</b> <b>1.</b> <b>1.</b> <b>1.</b> <b>1.</b> <b>1.</b> <b>1.</b> <b>1.</b> <b>1.</b> <b>1.</b> <b>1.</b> <b>1.</b> <b>1.</b> <b>1.</b> <b>1.</b> <b>1.</b> <b>1.</b> <b>1.</b> <b>1.</b> <b>1.</b> <b>1.</b> <b>1.</b> <b>1.</b> <b>1.</b> <b>1.</b> <b>1.</b> <b>1.</b> <b>1.</b> <b>1.</b> <b>1.</b> <b>1.</b> <b>1.</b> <b>1.</b> <b>1.</b> <b>1.</b> <b>1.</b> <b>1.</b> <b>1.</b> <b>1.</b> <b>1.</b> <b>1.</b> <b>1.</b> <b>1.</b> <b>1.</b> <b>1.</b> <b>1.</b> <b>1.</b> <b>1.</b> <b>1.</b> <b>1.</b> <b>1.</b> <b>1.</b> <b>1.</b> <b>1.</b> <b>1.</b> <b>1.</b> <b>1.</b> <b>1.</b> <b>1.</b> <b>1.</b> <b>1.</b> <b>1.</b> <b>1.</b> <b>1.</b> <b>1.</b> <b>1.</b> <b>1.</b> <b>1.</b> <b>1.</b> <b>1.</b> <b>1.</b> <b>1.</b> <b>1.</b> <b>1.</b> <b>1.</b> <b>1.</b> <b>1.</b> <b>1.</b> <b>1.</b> <b>1.</b> <b>1.</b> <b>1.</b> <b>1.</b> <b>1.</b> <b>1.</b> <b>1.</b> <b>1.</b> <b>1.</b> <b>1.</b> <b>1.</b> <b>1.</b> <b>1.</b> <b>1.</b> <b>1.</b> <b>1.</b> <b>1.</b> <b>1.</b> <b>1.</b> <b>1.</b> <b>1.</b> <b>1.</b> <b>1.</b> <b>1.</b> <b>1.</b> <b>1.</b> <b>1.</b> <b>1.</b> <b>1.</b> <b>1.</b> <b>1.</b> <b>1.</b> <b>1.</b> <b>1.</b> <b>1.</b> <b>1.</b> <b>1.</b> <b>1.</b> <b>1.</b> <b>1.</b> <b>1.</b> <b>1.</b> <b>1.</b> <b>1.</b> <b>1.</b> <b>1.</b> <b>1.</b> <b>1.</b> <b>1.</b> <b>1.</b> <b>1.</b> <b>1.</b> <b>1.</b> <b>1.</b> <b>1.</b> <b>1.</b> <b>1.</b> <b>1.</b> <b>1.</b> <b>1.</b> <b>1.</b> <b>1.</b> <b>1.</b> <b>1.</b> <b>1.</b> <b>1.</b> <b>1.</b> <b>1.</b> <b>1.</b> <b>1.</b> <b>1.</b> <b>1.</b> <b>1.</b> <b>1.</b> <b>1.</b> <b>1.</b> <b>1.</b> <b>1.</b> <b>1.</b> <b>1.</b> <b>1.</b> <b>1.</b> <b>1.</b> <b>1.</b> <b>1.</b> <b>1.</b> <b>1.</b> <b>1.</b> <b>1.</b> <b>1.</b> <b>1.</b> <b>1.</b> <b>1.</b> <b>1.</b> <b>1.</b> <b>1.</b> <b>1.</b> <b>1.</b> <b>1.</b> <b>1.</b> <b>1.</b> <b>1.</b> <b>1.</b> <b>1.</b> <b>1.</b> <b>1.</b> <b>1.</b> <b>1.</b> <b>1.</b> <b>1.</b> <b>1.</b> <b>1.</b> <b>1.</b> <b>1.</b> <b>1.</b> <b>1.</b> <b>1.</b> <b>1.</b> <b>1.</b> <b>1.</b> <b>1.</b> <b>1.</b> <b>1.</b> <b>1.</b> <b>1.</b> <b>1.</b> <b>1.</b> <b>1.</b> <b>1.</b> <b>1.</b> <b>1.</b> <b>1.</b> <b>1.</b> <b>1.</b> <b>1.</b> <b>1.</b> <b>1.</b> <b>1.</b> <b>1.</b> <b>1.</b> <b>1.</b> <b>1.</b> <b>1.</b> <b>1.</b> <b>1.</b> <b>1.</b> <b>1.</b> <b>1.</b> <b>1.</b> <b>1.</b> <b>1.</b> <b>1.</b> <b>1.</b> <b>1.</b> <b>1.</b> <b>1.</b> <b>1.</b> <b>1.</b> <b>1.</b> <b>1.</b> <b>1.</b> <b>1.</b> <b>1.</b> <b>1.</b> <b>1.</b> <b>1.</b> <b>1.</b> <b>1.</b> <b>1.</b> <b>1.</b> <b>1.</b> <b>1.</b> <b>1.</b> <b>1.</b> <b>1.</b> <b>1.</b> <b>1.</b> <b>1.</b> <b>1.</b> <b>1.</b> <b>1.</b> <b>1.</b> <b>1.</b> <b>1.</b>	446 <b>429</b> 427 402 392 387 386 381 359 335 333 321 <b>319</b> 311 309 292 292 279 <b>1262</b> 1235 1215 1082 894 824	Matt McGloin Sean Clifford Trace McSorley Anthony Morelli Christian Hackenberg Trace McSorley Anthony Morelli Daryll Clark Trace McSorley Christian Hackenberg Wally Richardson Zack Mills Daryll Clark Sean Clifford Michael Robinson Rashard Casey Todd Blackledge Tony Sacca Wally Richardson PASSING ATTEN Sean Clifford 20 Christian Hackenberg Trace McSorley Zack Mills Matt McGloin Tony Sacca	2012 2021 2017 2007 2013 2016 2009 2018 2015 1995 2002 2008 2019 2005 2000 1982 1991 1996 //PTS //B-pres. 2013-15 2015-18 2001-04 2009-12 2009-12 2009-12 2018-pres.
2. <b>3.</b> 4. 5. 6. 7. 8. 9. 10. 11. 12. 13. 14. 15. 16. 17. 18. 20. <b>CA</b> <b>1.</b> 20. <b>CA</b>	446 429 427 402 392 387 386 381 359 335 321 <b>319</b> 311 309 292 292 279 <b>iREER</b> <b>1262</b> 1235 1082 894 824 821 738	Matt McGloin Sean Clifford Trace McSorley Anthony Morelli Christian Hackenberg Trace McSorley Anthony Morelli Daryll Clark Trace McSorley Christian Hackenberg Wally Richardson Zack Mills Daryll Clark Sean Clifford Michael Robinson Rashard Casey Todd Blackledge Tony Sacca Wally Richardson PASSING ATTEN Sean Clifford 20 Christian Hackenberg Trace McSorley Zack Mills Matt McGloin Tony Sacca Anthony Morelli Daryll Clark	2012 2021 2017 2007 2013 2016 2009 2018 2015 1995 2002 2008 2019 2005 2000 1982 2005 2000 1982 2005 2000 1982 2019 2005 2000 1982 2019 2005 2000 1982 2091 2015 1991 1996
2. <b>3.</b> 4. 5. 6. 7. 8. 9. 10. 11. 12. 13. 14. 15. 16. 17. 18. 20. <b>CA</b> <b>1.</b> 2. 3. 4. 5. 6. 7. 8. 9. 9. 9. 9. 9. 9. 9. 9. 9. 9	446 429 427 402 392 387 386 381 359 335 321 <b>319</b> 311 309 292 279 IREER <b>1262</b> 1235 1215 1082 894 824 824 824 824 825	Matt McGloin Sean Clifford Trace McSorley Anthony Morelli Christian Hackenberg Trace McSorley Anthony Morelli Daryll Clark Trace McSorley Christian Hackenberg Wally Richardson Zack Mills Daryll Clark Sean Clifford Michael Robinson Rashard Casey Todd Blackledge Tony Sacca Wally Richardson PASSING ATTEM Sean Clifford Christian Hackenberg Trace McSorley Zack Mills Matt McGloin Tony Sacca Anthony Morelli Daryll Clark Wally Richardson 19	2012 2021 2017 2007 2013 2016 2006 2009 2018 2015 1995 2002 2008 2019 2005 2000 1982 1991 1996 18-pres. 2013-15 2015-18 2001-04 2009-12 1988-91 2004-07 2006-09 92, 94-96
2. <b>3.</b> 4. 5. 6. 7. 8. 9. 10. 11. 12. 13. 14. 15. 16. 17. 18. 20. <b>CA</b> <b>1.</b> <b>2.</b> <b>3.</b> <b>4.</b> <b>5.</b> <b>6.</b> <b>7.</b> <b>8.</b> <b>9.</b> <b>10.</b> <b>11.</b> <b>12.</b> <b>13.</b> <b>14.</b> <b>15.</b> <b>6.</b> <b>7.</b> <b>8.</b> <b>9.</b> <b>10.</b> <b>11.</b> <b>11.</b> <b>12.</b> <b>13.</b> <b>14.</b> <b>15.</b> <b>6.</b> <b>7.</b> <b>8.</b> <b>9.</b> <b>9.</b> <b>10.</b> <b>11.</b> <b>12.</b> <b>13.</b> <b>14.</b> <b>15.</b> <b>16.</b> <b>17.</b> <b>18.</b> <b>20.</b> <b>CA</b> <b>1.</b> <b>1.</b> <b>2.</b> <b>3.</b> <b>4.</b> <b>5.</b> <b>6.</b> <b>7.</b> <b>8.</b> <b>9.</b> <b>9.</b> <b>10.</b> <b>11.</b> <b>15.</b> <b>1.</b> <b>15.</b> <b>1.</b> <b>1.</b> <b>2.</b> <b>3.</b> <b>4.</b> <b>5.</b> <b>6.</b> <b>7.</b> <b>8.</b> <b>9.</b> <b>11.</b> <b>15.</b> <b>1.</b> <b>1.</b> <b>2.</b> <b>3.</b> <b>4.</b> <b>5.</b> <b>6.</b> <b>7.</b> <b>8.</b> <b>9.</b> <b>10.</b> <b>11.</b> <b>11.</b> <b>15.</b> <b>11.</b> <b>15.</b> <b>11.</b> <b>15.</b> <b>17.</b> <b>17.</b> <b>17.</b> <b>18.</b> <b>17.</b> <b>1.</b> <b>17.</b> <b>17.</b> <b>17.</b> <b>17.</b> <b>17.</b> <b>17.</b> <b>17.</b> <b>17.</b> <b>17.</b> <b>17.</b> <b>17.</b> <b>17.</b> <b>17.</b> <b>17.</b> <b>17.</b> <b>17.</b> <b>17.</b> <b>17.</b> <b>17.</b> <b>17.</b> <b>17.</b> <b>17.</b> <b>17.</b> <b>17.</b> <b>17.</b> <b>17.</b> <b>17.</b> <b>17.</b> <b>17.</b> <b>17.</b> <b>17.</b> <b>17.</b> <b>17.</b> <b>17.</b> <b>17.</b> <b>17.</b> <b>17.</b> <b>17.</b> <b>17.</b> <b>17.</b> <b>17.</b> <b>17.</b> <b>17.</b> <b>17.</b> <b>17.</b> <b>17.</b> <b>17.</b> <b>17.</b> <b>17.</b> <b>17.</b> <b>17.</b> <b>17.</b> <b>17.</b> <b>17.</b> <b>17.</b> <b>17.</b> <b>17.</b> <b>17.</b> <b>17.</b> <b>17.</b> <b>17.</b> <b>17.</b> <b>17.</b> <b>17.</b> <b>17.</b> <b>17.</b> <b>17.</b> <b>17.</b> <b>17.</b> <b>17.</b> <b>17.</b> <b>17.</b> <b>17.</b> <b>17.</b> <b>17.</b> <b>17.</b> <b>17.</b> <b>17.</b> <b>17.</b> <b>17.</b> <b>17.</b> <b>17.</b> <b>17.</b> <b>17.</b> <b>17.</b> <b>17.</b> <b>17.</b> <b>17.</b> <b>17.</b> <b>17.</b> <b>17.</b> <b>17.</b> <b>17.</b> <b>17.</b> <b>17.</b> <b>17.</b> <b>17.</b> <b>17.</b> <b>17.</b> <b>17.</b> <b>17.</b> <b>17.</b> <b>17.</b> <b>17.</b> <b>17.</b> <b>17.</b> <b>17.</b> <b>17.</b> <b>17.</b> <b>17.</b> <b>17.</b> <b>17.</b> <b>17.</b> <b>17.</b> <b>17.</b> <b>17.</b> <b>17.</b> <b>17.</b> <b>17.</b> <b>17.</b> <b>17.</b> <b>17.</b> <b>17.</b> <b>17.</b> <b>17.</b> <b>17.</b> <b>17.</b> <b>17.</b> <b>17.</b> <b>17.</b> <b>17.</b> <b>17.</b> <b>17.</b> <b>17.</b> <b>17.</b> <b>17.</b> <b>17.</b> <b>17.</b> <b>17.</b> <b>17.</b> <b>17.</b> <b>17.</b> <b>17.</b> <b>17.</b> <b>17.</b> <b>17.</b> <b>17.</b> <b>17.</b> <b>17.</b> <b>17.</b> <b>17.</b> <b>17.</b> <b>17.</b> <b>17.</b> <b>17.</b> <b>17.</b> <b>17.</b> <b>17.</b> <b>17.</b> <b>17.</b> <b>17.</b> <b>17.</b> <b>17.</b> <b>17.</b> <b>17.</b> <b>17.</b> <b>17.</b> <b>17.</b> <b>17.</b> <b>17.</b> <b>17.</b> <b>17.</b> <b>17.</b> <b>17.</b> <b>17.</b> <b>17.</b> <b>17.</b> <b>17.</b> <b>17.</b> <b>17.</b> <b>17.</b> <b>17.</b> <b>17.</b> <b>17.</b> <b>17.</b> <b>17.</b> <b>17.</b> <b>17.</b> <b>17.</b> <b>17.</b> <b>17.</b> <b>17.</b> <b>17.</b>	446 429 427 402 392 387 386 381 359 335 333 321 <b>319</b> 311 309 292 292 279 <b>1262</b> 1235 1215 1082 894 824 824 824 824 824 824 824 82	Matt McGloin Sean Clifford Trace McSorley Anthony Morelli Christian Hackenberg Trace McSorley Anthony Morelli Daryll Clark Trace McSorley Christian Hackenberg Wally Richardson Zack Mills Daryll Clark Sean Clifford Michael Robinson Rashard Casey Todd Blackledge Tony Sacca Wally Richardson PASSING ATTEN Sean Clifford Christian Hackenberg Trace McSorley Zack Mills Matt McGloin Tony Sacca Anthony Morelli Daryll Clark Wally Richardson 19 Chuck Fusina 19 Chuck Fusina	2012 2021 2017 2007 2013 2016 2009 2018 2015 1995 2002 2008 2019 2005 2000 1982 1991 1996 7018-pres. 2013-15 2015-18 2001-04 2009-12 1988-91 2004-07 2006-09 92, 94-96 1975-78
2. 3. 4. 5. 6. 7. 8. 9. 10. 11. 12. 13. 14. 15. 16. 17. 18. 20. CA 1. 2. 3. 4. 5. 6. 7. 8. 9. 10. 11. 12. 13. 14. 15. 16. 7. 8. 9. 10. 11. 12. 13. 14. 15. 16. 17. 18. 20. 10. 11. 15. 16. 17. 18. 20. 10. 11. 15. 16. 17. 18. 20. 10. 11. 15. 16. 17. 18. 20. 10. 11. 15. 16. 17. 18. 20. 10. 11. 15. 16. 17. 18. 20. 10. 11. 11. 15. 16. 17. 18. 20. 10. 11. 11. 15. 16. 17. 18. 20. 10. 11. 11. 15. 16. 17. 18. 20. 10. 11. 11. 11. 11. 15. 16. 17. 18. 20. 10. 11. 11. 11. 11. 15. 10. 11. 11. 11. 11. 11. 11. 15. 10. 11. 11. 11. 11. 15. 10. 11. 11. 11. 12. 13. 14. 15. 10. 11. 11. 11. 11. 11. 11. 11	446 429 427 402 392 387 386 381 359 335 333 321 <b>319</b> 311 309 292 292 279 <b>1262</b> 1235 1215 1082 894 824 824 824 824 824 824 824 82	Matt McGloin Sean Clifford Trace McSorley Anthony Morelli Christian Hackenberg Trace McSorley Anthony Morelli Daryll Clark Trace McSorley Christian Hackenberg Wally Richardson Zack Mills Daryll Clark Sean Clifford Michael Robinson Rashard Casey Todd Blackledge Tony Sacca Wally Richardson PASSING ATTEN Sean Clifford 2C Christian Hackenberg Trace McSorley Zack Mills Matt McGloin Tony Sacca Anthony Morelli Daryll Clark Wally Richardson 19 Chuck Fusina Todd Blackledge	2012 2021 2017 2007 2013 2016 2006 2009 2018 2015 1995 2002 2008 2019 2005 2000 1982 1991 1996 18-pres. 2013-15 2015-18 2001-04 2009-12 1988-91 2004-07 2006-09 92, 94-96
2. <b>3.</b> 4. 5. 6. 7. 8. 9. 10. 11. 12. 13. 14. 15. 16. 17. 18. 20. <b>CA</b> <b>1.</b> <b>2.</b> <b>3.</b> <b>4.</b> <b>5.</b> <b>6.</b> <b>7.</b> <b>8.</b> <b>9.</b> <b>10.</b> <b>11.</b> <b>12.</b> <b>13.</b> <b>14.</b> <b>15.</b> <b>6.</b> <b>7.</b> <b>8.</b> <b>9.</b> <b>10.</b> <b>11.</b> <b>11.</b> <b>12.</b> <b>13.</b> <b>14.</b> <b>15.</b> <b>6.</b> <b>7.</b> <b>8.</b> <b>9.</b> <b>9.</b> <b>10.</b> <b>11.</b> <b>12.</b> <b>13.</b> <b>14.</b> <b>15.</b> <b>16.</b> <b>17.</b> <b>18.</b> <b>20.</b> <b>CA</b> <b>1.</b> <b>1.</b> <b>2.</b> <b>3.</b> <b>4.</b> <b>5.</b> <b>6.</b> <b>7.</b> <b>8.</b> <b>9.</b> <b>9.</b> <b>10.</b> <b>11.</b> <b>15.</b> <b>1.</b> <b>15.</b> <b>1.</b> <b>1.</b> <b>2.</b> <b>3.</b> <b>4.</b> <b>5.</b> <b>6.</b> <b>7.</b> <b>8.</b> <b>9.</b> <b>11.</b> <b>15.</b> <b>1.</b> <b>1.</b> <b>2.</b> <b>3.</b> <b>4.</b> <b>5.</b> <b>6.</b> <b>7.</b> <b>8.</b> <b>9.</b> <b>10.</b> <b>11.</b> <b>11.</b> <b>15.</b> <b>11.</b> <b>15.</b> <b>11.</b> <b>15.</b> <b>17.</b> <b>17.</b> <b>17.</b> <b>18.</b> <b>17.</b> <b>1.</b> <b>17.</b> <b>17.</b> <b>17.</b> <b>17.</b> <b>17.</b> <b>17.</b> <b>17.</b> <b>17.</b> <b>17.</b> <b>17.</b> <b>17.</b> <b>17.</b> <b>17.</b> <b>17.</b> <b>17.</b> <b>17.</b> <b>17.</b> <b>17.</b> <b>17.</b> <b>17.</b> <b>17.</b> <b>17.</b> <b>17.</b> <b>17.</b> <b>17.</b> <b>17.</b> <b>17.</b> <b>17.</b> <b>17.</b> <b>17.</b> <b>17.</b> <b>17.</b> <b>17.</b> <b>17.</b> <b>17.</b> <b>17.</b> <b>17.</b> <b>17.</b> <b>17.</b> <b>17.</b> <b>17.</b> <b>17.</b> <b>17.</b> <b>17.</b> <b>17.</b> <b>17.</b> <b>17.</b> <b>17.</b> <b>17.</b> <b>17.</b> <b>17.</b> <b>17.</b> <b>17.</b> <b>17.</b> <b>17.</b> <b>17.</b> <b>17.</b> <b>17.</b> <b>17.</b> <b>17.</b> <b>17.</b> <b>17.</b> <b>17.</b> <b>17.</b> <b>17.</b> <b>17.</b> <b>17.</b> <b>17.</b> <b>17.</b> <b>17.</b> <b>17.</b> <b>17.</b> <b>17.</b> <b>17.</b> <b>17.</b> <b>17.</b> <b>17.</b> <b>17.</b> <b>17.</b> <b>17.</b> <b>17.</b> <b>17.</b> <b>17.</b> <b>17.</b> <b>17.</b> <b>17.</b> <b>17.</b> <b>17.</b> <b>17.</b> <b>17.</b> <b>17.</b> <b>17.</b> <b>17.</b> <b>17.</b> <b>17.</b> <b>17.</b> <b>17.</b> <b>17.</b> <b>17.</b> <b>17.</b> <b>17.</b> <b>17.</b> <b>17.</b> <b>17.</b> <b>17.</b> <b>17.</b> <b>17.</b> <b>17.</b> <b>17.</b> <b>17.</b> <b>17.</b> <b>17.</b> <b>17.</b> <b>17.</b> <b>17.</b> <b>17.</b> <b>17.</b> <b>17.</b> <b>17.</b> <b>17.</b> <b>17.</b> <b>17.</b> <b>17.</b> <b>17.</b> <b>17.</b> <b>17.</b> <b>17.</b> <b>17.</b> <b>17.</b> <b>17.</b> <b>17.</b> <b>17.</b> <b>17.</b> <b>17.</b> <b>17.</b> <b>17.</b> <b>17.</b> <b>17.</b> <b>17.</b> <b>17.</b> <b>17.</b> <b>17.</b> <b>17.</b> <b>17.</b> <b>17.</b> <b>17.</b> <b>17.</b> <b>17.</b> <b>17.</b> <b>17.</b> <b>17.</b> <b>17.</b> <b>17.</b> <b>17.</b> <b>17.</b> <b>17.</b> <b>17.</b> <b>17.</b> <b>17.</b> <b>17.</b> <b>17.</b> <b>17.</b> <b>17.</b> <b>17.</b> <b>17.</b> <b>17.</b> <b>17.</b> <b>17.</b> <b>17.</b> <b>17.</b> <b>17.</b> <b>17.</b> <b>17.</b> <b>17.</b> <b>17.</b> <b>17.</b> <b>17.</b> <b>17.</b> <b>17.</b> <b>17.</b> <b>17.</b> <b>17.</b> <b>17.</b> <b>17.</b> <b>17.</b> <b>17.</b> <b>17.</b> <b>17.</b> <b>17.</b> <b>17.</b> <b>17.</b> <b>17.</b> <b>17.</b>	446 429 427 402 392 387 386 381 359 335 333 321 <b>319</b> 311 309 292 292 279 <b>1262</b> 1235 1215 1082 894 824 824 824 824 824 824 824 82	Matt McGloin Sean Clifford Trace McSorley Anthony Morelli Christian Hackenberg Trace McSorley Anthony Morelli Daryll Clark Trace McSorley Christian Hackenberg Wally Richardson Zack Mills Daryll Clark Sean Clifford Michael Robinson Rashard Casey Todd Blackledge Tony Sacca Wally Richardson PASSING ATTEN Sean Clifford Christian Hackenberg Trace McSorley Zack Mills Matt McGloin Tony Sacca Anthony Morelli Daryll Clark Wally Richardson 19 Chuck Fusina 19 Chuck Fusina	2012 2021 2017 2007 2013 2016 2009 2018 2015 1995 2002 2008 2019 2005 2000 1982 1991 1996 7018-pres. 2013-15 2015-18 2001-04 2009-12 1988-91 2004-07 2006-09 92, 94-96 1975-78
2. <b>3.</b> 4. 5. 6. 7. 8. 9. 10. 11. 12. 13. 14. <b>15.</b> 16. 17. 18. 20. <b>C</b> A <b>1.</b> 20. <b>C</b> A <b>1.</b> 5. 6. 7. 8. 9. 10. 11. 12. 13. 14. 15. 6. 7. 8. 9. 10. 11. 12. 13. 14. 14. 15. 6. 7. 14. 15. 16. 17. 18. 20. <b>C</b> A 1. 1. 1. 1. 1. 1. 1. 1. 1. 1.	446 429 427 402 392 387 386 381 359 335 321 <b>319</b> 311 309 292 292 279 <b>i</b> REER <b>i</b> 225 1215 1082 894 824 821 738 692 664 658 657	Matt McGloin Sean Clifford Trace McSorley Anthony Morelli Christian Hackenberg Trace McSorley Anthony Morelli Daryll Clark Trace McSorley Christian Hackenberg Wally Richardson Zack Mills Daryll Clark Sean Clifford Michael Robinson Rashard Casey Todd Blackledge Tony Sacca Wally Richardson PASSING ATTEN Sean Clifford 20 Christian Hackenberg Trace McSorley Zack Mills Matt McGloin Tony Sacca Anthony Morelli Daryll Clark Wally Richardson 19 Chuck Fusina Todd Blackledge Kerry Collins	2012 2021 2017 2007 2013 2016 2009 2018 2015 1995 2002 2008 2019 2005 2000 1982 2009 2008 2019 2005 2000 1982 2019 2005 2000 1982 2019 2015 1991 1996 2015 1988-91 2004-07 2006-09 92, 94-96 1975-78 1980-82 1991-94
2. <b>3.</b> 4. 5. 6. 7. 8. 9. 10. 11. 12. 13. 14. <b>15.</b> 16. 17. 18. 20. <b>CA</b> <b>1.</b> 20. <b>CA</b> <b>1.</b> 5. 6. 7. 8. 9. 10. 11. 12. 13. 14. 15. 6. 7. 8. 9. 10. 11. 12. 13. 14. 15. 16. 17. 18. 20. <b>CA</b> 1. 1. 1. 1. 1. 1. 1. 1. 1. 1.	446 <b>429</b> 427 402 392 387 386 381 359 335 321 <b>319</b> 311 309 292 279 <b>IREER</b> <b>1262</b> 1235 1215 1082 894 824 821 738 692 664 657 547	Matt McGloin Sean Clifford Trace McSorley Anthony Morelli Christian Hackenberg Trace McSorley Anthony Morelli Daryll Clark Trace McSorley Christian Hackenberg Wally Richardson Zack Mills Daryll Clark Sean Clifford Michael Robinson Rashard Casey Todd Blackledge Tony Sacca Wally Richardson PASSING ATTEN Sean Clifford 20 Christian Hackenberg Trace McSorley Zack Mills Matt McGloin Tony Sacca Anthony Morelli Daryll Clark Wally Richardson 19 Chuck Fusina Todd Blackledge Kerry Collins John Shaffer	2012 2021 2017 2007 2013 2016 2009 2018 2015 1995 2002 2008 2019 2005 2000 1982 2009 1991 1996 70175 7015-15 2015-15 2015-15 2015-15 2001-04 2009-12 1988-91 2004-07 2006-09 92, 94-96 1975-78 1980-82 1991-94 1991-94 1991-94 1991-94
2. <b>3.</b> 4. 5. 6. 7. 8. 9. 10. 11. 12. 13. 14. <b>15.</b> 16. 17. 18. 20. <b>C</b> A <b>1.</b> 20. <b>C</b> A <b>1.</b> 5. 6. 7. 8. 9. 10. 11. 12. 13. 14. 15. 6. 7. 8. 9. 10. 11. 12. 13. 14. 14. 15. 6. 7. 14. 15. 16. 17. 18. 20. <b>C</b> A 1. 1. 1. 1. 1. 1. 1. 1. 1. 1.	446 429 427 402 392 387 386 381 359 335 321 <b>319</b> 311 309 292 292 279 <b>i</b> REER <b>i</b> 225 1215 1082 894 824 821 738 692 664 658 657	Matt McGloin Sean Clifford Trace McSorley Anthony Morelli Christian Hackenberg Trace McSorley Anthony Morelli Daryll Clark Trace McSorley Christian Hackenberg Wally Richardson Zack Mills Daryll Clark Sean Clifford Michael Robinson Rashard Casey Todd Blackledge Tony Sacca Wally Richardson PASSING ATTEN Sean Clifford 20 Christian Hackenberg Trace McSorley Zack Mills Matt McGloin Tony Sacca Anthony Morelli Daryll Clark Wally Richardson 19 Chuck Fusina Todd Blackledge Kerry Collins	2012 2021 2017 2007 2013 2016 2009 2018 2015 1995 2002 2008 2019 2005 2000 1982 2009 2008 2019 2005 2000 1982 2019 2005 2000 1982 2019 2015 1991 1996 2015 1988-91 2004-07 2006-09 92, 94-96 1975-78 1980-82 1991-94

16

Sean Clifford

2022

SEASON 300-YD. PASSING GAMES

REC	CORD	WI	ATCH	
S	EASON	сом	PLETION PC	г
			attempts)	
1.	.667 (176	-264)	Kerry Collins	1994
2.	.665 (224		Trace McSorley	2017
3.	.632 (86-		John Hufnagel	1971
4.	.630 (162			2022
5.	.609 (192		Daryll Clark	2009
6.	.608 (261		Sean Clifford	2021
7.			Sean Clifford	2020
8.	.605 (270		Matt McGloin	2012
9. 10.	.598 (192 .593 (192		Daryll Clark Trace McSorley	2008 2018
10. 11.			Sean Clifford	2018
12.	.589 (231		C. Hackenberg	2013
12.	.582 (234		Anthony Morelli	2013
14.	.580 (112		Rob Bolden	2010
15.	.579 (224		Trace McSorley	2016
16.	.579 (169		Tony Sacca	1991
17.	.578 (155		Zack Mills	2004
18.	.577 (142		Chuck Fusina	1977
19.	.576 (193		Wally Richardson	1995
20.	.573 (146		Mike McQueary	1997
C	AREER	сом	PLETION PC	Т.
			attempts)	
1.	.609 (754	-1239)	Sean Clifford 2018	8-pres.
2.	.602 (444	-738)		06-09
3.			Trace McSorley 20	15-18
4.				09-12
5.				91-94
6.				)13-14
7.				01-04
8.			Anthony Morelli 20	
9.				75-78
10.			Mike McQueary 19	
SEA			S PER ATTEM	IPT_
		111. 100	attempts)	
1.		erry Co		1994
2.			Ifnagel	1972
3.			cSorley	2016
4.		huck F	usina Inggol	1977

э.	9.5	flace micourley	2010
4.	9.0	Chuck Fusina	1977
5.	8.7	John Hufnagel	1971
	8.7	Mike McQueary	1997
7.	8.5	Tom Shuman	1973
	8.5	Tony Sacca	1991
9.	8.4	Trace McSorley	2017
10.	8.3	Sean Clifford	2019
CA	REER	YARDS PER A	TTEMPT
		(Min. 200 attempts)	
1.	8.9	Mike McQueary	1995-97
2.	8.7	John Hufnagel	1970-72
3.	8.1	Chuck Fusina	1975-78
	8.1	Kerry Collins	1991-94
	8.1	Trace McSorley	2015-18
6.	7.9	Tom Shuman	1972-74
7.	7.8	Daryll Clark	2005-09
	7.8	Sean Clifford	2018-pres.
9.	7.5	Tom Sherman	1965-67
	7.5	Kevin Thompson	1996-98

SEAS		ARDS PER CON	/IPLETION
		(Min. 100 attempts)	4070
1. 2.	17.7 16.6	John Hufnagel Tom Shuman	1972 1973
3.	16.1	Trace McSorley	2016
4.	15.6	Chuck Fusina	1977
5.	15.5	Tom Sherman	1967
6. 7.	15.3 15.2	Tony Sacca Kerry Collins	1990 1994
	15.2	Tony Sacca	1988
9.	15.1	Mike McQueary	1997
10. 11.	15.0	Todd Blackledge	1981
11.	14.7 14.7	Doug Strang Tony Sacca	1984 1991
13.	14.5	Doug Strang	1983
	14.5	Michael Robinson	2005
16.	14.5 14.4	Kerry Collins Kevin Thompson	1992 1999
10.	14.4	Michael Robinson	2003
18.	14.3	Chuck Fusina	1976
19.	14.0	Matt Senneca	2001
	14.0	Kevin Thompson	1998
	14.0 14.0	Tom Shuman John Andress	1974 1975
	14.0	Sean Clifford	2019
CAR		ARDS PER CON (Min. 200 attempts)	<b>IPLETION</b>
1.	16.0	Mike McQueary	1995-97
2.	15.9	Tom Sherman	1965-67
3.	15.8	John Hufnagel	1970-72
4.	15.4	Tom Shuman	1972-74
5. 6.	14.7 14.6	Doug Strang Tony Sacca	1981-84 1988-91
7.	14.0	Chuck Fusina	1975-78
8.	14.3	Kerry Collins	1991-94
9.	14.2	Michael Robinson	2002-05
10. 11.	14.2 14.1	Tom Bill Todd Blackledge	1987-90 1980-82
12.	14.1	Kevin Thompson	1980-82
13.	13.9	John Sacca	1991-93
14.	13.7	Chuck Burkhart	1967-69
16.	13.7 13.6	Trace McSorley John Andress	2015-18 1974-76
10.	13.2	John Shaffer	1983-86
18.	13.1	Matt Knizner	1984-87
19.	12.9	Daryll Clark	2005-09
20.	12.8	Sean Clifford	2018-pres.
SEA	SON T	OUCHDOWN F (Min. 100 attempts)	ASS PCT.
1.	8.08	Tom Shuman	1973
2.	7.95	Kerry Collins	1994
3.	7.85	Kevin Thompson	1999
4.	7.53	Todd Blackledge	1982
5. 6.	7.49 7.41	Trace McSorley Pete Liske	2016 1962
7.	7.35	John Hufnagel	1902
8.	7.34	Doug Strang	1983
9.	7.21	Sean Clifford	2019
10.	7.19	Tony Sacca	1991
CAR	EER T	OUCHDOWN F	PASS PCT.
1.	9.14	Elwood Petchel	1946-48
2. 3.	7.67 7.17	Tom Shuman Mike McQueary	1972-74 1994-97
3. 4.	6.76	Galen Hall	1994-97
	6.76	Pete Liske	1961-63
6.	6.48	John Sacca	1992-93
7. 8.	6.37 6.33	John Hufnagel Trace McSorley	1970-72 2015-18
9.	6.23	Todd Blackledge	1980-82
10.	6.18	Sean Clifford	2018-pres.

SE.			SING EFFI( 10 attempts)	CIENCY
1.	172.9		Collins	1994
2.	156.9		McSorley	2016
3.	153.7		McSorley	2017
4.	151.8		lufnagel	1971
5. <b>6.</b>	149.8 148.5	Tony S	acca Clifford	1991 <b>2019</b>
7.	148.0		lufnagel	1972
8.	146.4		Fusina	1977
9.	145.0		Clifford	2022
11	145.0		McQueary	1997
11. 12.	143.7 143.4	Daryll	human Clark	1973 2008
13.	142.6	Daryll		2008
14.	137.7		AcGloin	2012
15.	137.4		Clifford	2020
16.	134.2		Blackledge	1982
17. <b>18.</b>	134.0 133.6		ian Hackenber <b>Clifford</b>	g 2013 <b>2021</b>
10.	133.6		Strang	1983
20.	131.8		Thompson	1999
CA	BEEB	PASS	ING EFFI	TENCY
			0 attempts)	
1.	145.6		AcQueary	1994-97
2.	144.5		McSorley	2015-18
3.	142.2		Clifford	2018-pres.
4. 5.	140.8 140.4		lufnagel Clark	1970-72 2006-09
5. 6.	137.3		Collins	1991-94
7.	132.7		Fusina	1975-78
8.	128.3		AcGloin	2009-12
9.	128.0		human	1972-74
10.	127.7	Pete L		1961-63
			ERCEPTIO	
1. 2.	1.12 1.46		AcGloin	2012 1992
2. 3.	1.40		Collins ian Hackenber	
4.	1.71	Tony S		1991
5.	1.79		Richardson	1995
6.	1.86	Daryll		2008
7.	1.94	John S		1992
9.	1.94 1.96		McSorley Shaffer	2018 1986
10.	2.07		McSorley	2016
11.	2.07	Antho	ny Morélli	2006
12.	2.09		Clifford	2021
<b>13.</b> 14.	<b>2.19</b> 2.47	Sean Pete L	Clifford	<b>2019</b> 1962
14. 	2.4/ <b>2.72</b>		Clifford	<b>2022</b>
	REEF	) TNTTT	ERCEPTIO	
1. 2.	2.02 2.06		Richardson McSorley	1992, 94-96 2015-18
3.	2.10		AcGloin	2009-12
4.	2.14	Antho	ny Morelli	2004-07
5.	2.17	Daryll		2006-09
6.	2.31 2.31	John S	acca ny Morelli	1992-93
8.	2.31 <b>2.46</b>		Clifford	2004-07 2018-pres.
9.	2.51		ian Hackenber	
10.	2.82	Pete L	iske	1961-63
CAF	EEB 1	MINN	ING PERC	ENTAGE
5.11			ARTING Q	
		(minimu	m 10 starts)	
1.	1.000	22-0-0	Chuck Burkha	rt 1968-69
2.		25-1-0	John Shaffer	1984-86
3.		22-2-0	Tom Shuman	1972-74
4. 5.		26-3-0	John Hufnage Todd Blackled	
5. 6.		29-4-0 27-4-0	Chuck Fusina	ge 1980-82 1976-78
7.		22-4-0	Daryll Clark	2006-09
8.	.808	21-5-0	Kerry Collins	1994-97
40		21-5-0	Wally Richardso	
10. 11.		31-9-0 8-7-1	Trace McSorley Tom Sherman	
11.	.775	8-2-1 19-6-0	Kevin Thomps	1965-67 on 1996-99
13.		9-3-0	Mike McQuear	
14.		29-10-1	Tony Sacca	1988-91
15.	.692	18-8-0	Anthony More	
	.667	28-14	Sean Clifford	2018-pres.

1.	5	Trace McSorley	2016
2.	4	Matt McGloin	2010
2.	4	Christian Hackenberg	2012
	4	Christian Hackenberg	2013
	4	Trace McSorley	2014
	4	Sean Clifford	2017
7.	2	Kerry Collins	1994
7.	2	Daryll Clark	2009
	2 2	Sean Clifford	2009
	2	Sean Chiloru	2019
CAR	EER 3	300-YD. PASSING	GAMES
1.	10	Trace McSorley	2015-18
2.	9	Christian Hackenberg	2013-15
3.	8		018-pres.
4.	6	Matt McGloin	2009-12
ч. 5.	4	Kerry Collins	1991-94
5.	7	Kerry comins	1771 74
SEAS	SON a	200-YD. PASSING	GAMES
1.	11	Matt McGloin	2012
	11	Trace McSorley	2016
	11	Trace McSorlev	2016
4.	10	Kerry Collins	1994
5.	9	Christian Hackenberg	2013
6.	8	Daryll Clark	2009
0.	8	Sean Clifford	2021
8.	7	Todd Blackledge	1982
0.	7	Michael Robinson	2005
	7	Anthony Morelli	2005
11.	6	Tony Sacca	1991
	6	Wally Richardson	1995
	6	Mike McQueary	1997
	6	Daryll Clark	2008
	6	Christian Hackenberg	2000
	6	Christian Hackenberg	2014
	6	Trace McSorley	2013
	6	Sean Clifford	2010
	6	Sean Clifford	2019
רקס	CED	200-YD. PASSING	
1.	28	Trace McSorley	2015-18
2.	25		018-pres.
3.	21	Christian Hackenberg	2013-15
	18	Matt McGloin	2009-12
4.		Kerry Collins	1991-94
4. 5.	16		
5.	16	Zack Mills	
5. 7.	16 14	Zack Mills Daryll Clark	2001-04 2006-09
5.	16 14 11	Zack Mills Daryll Clark Chuck Fusina	2006-09 1975-78
5. 7.	16 14	Zack Mills Daryll Clark	2006-09



# RECORD WATCH

RECEIVING	SEASON RECEIVING TDs CAREER 100-YD. RECEIVING GAMES	GAME TOTAL OFFENSE
CAREER RECEIVING YARDAGE	1. 13 Bobby Engram 1993 1. 16 Bobby Engram 1991, 93-95	
	2. 12 Jahań Dotson 2021 2. 11 Jahań Dotson 2018-21	1. 461 175 286 T. McSorley vs. Ohio State 2018
1. 3026 Bobby Engram 1991, 93-95	3. 11 Bobby Engram 1995 3. 10 Allen Robinson 2011-13	
2. 2842 DaeSean Hamilton 2014-17 3. 2771 Deon Butler 2005-08	11 Allen Robinson 2012 4. 9 Chris Godwin 2014-16	
4. 2757 Jahan Dotson 2018-21	11 Chris Godwin 2016 9 DaeSean Hamilton 2014-17	
5. 2479 Allen Robinson 2011-13	6. 10 Joe Jurevicius 1997 9 Joe Jurevicius 1994-97 7. 9 O.J. McDuffie 1992 7. 8 Bryant Johnson 1999-2002	
6. 2421 Chris Godwin 2014-16	7. 9 O.J. McDuffie 1992 7. 8 Bryant Johnson 1999-2002 9 Freddie Scott 1994 8. 7 O.J. McDuffie 1988-92	
7. 2395 Derek Moye 2008-11	9 Deon Butler 2005 9. 6 Deon Butler 2005-08	
8. 2015 Jordan Norwood 2005-08	9 Mike Gesicki 2017 6 Kenny Jackson 1980-83	
9. 2008 Bryant Johnson 1999-2002	9 DaeSean Hamilton 2017 6 Derek Moye 2008-11	389 13 376 T. McSorley vs. Michigan St. 2016
10. 2006 Kenny Jackson 1980-83	12. 8 Terry Smith 1991 6 Freddie Scott 1993-95	
11. 1988 O.J. McDuffie 1988-92	8 Derék Moye 2010	12. 379 39 340 S. Clifford at Minnesota 2019
12. 1906 Parker Washington 2020-pres.	8 Pat Freiermuth 2018 SEASON 100-YD. RECEIVING GAMES	13. 371 0 371 C. Hackenberg vs. Boston Coll. 2014
12. 1894 Joe Jurevicius 1994-97	8 KJ Hamler 2019 1 8 Allen Pohinson 2013	371 46 325 T. McSorley vs. Nebraska 2017
14. 1837 Jack Curry 1965-67 15. 1825 Terry Smith 1988-91	8 Jahan Dotson 2020 1. 8 Allen Robinson 2013 17 7 Kappy Jackson 1983 2. 6 Bobby Engram 1993	15. 570 4 500 M. McQucary 5. Theshardin 1777
16. 1743 Derrick Williams 2005-08	17. 7 ICHIIY Jackson 1902 ( Dahlar Farman 1005	10. 507 07 502 11. casey vs. 10wa 2000
17. 1702 Tony Johnson 2000-03	7 Kenny Jackson 1983 6 Bobby Engram 1995 7 Bobby Engram 1994 4. 5 O.J. McDuffie 1992	
18. 1658 KJ Hamler 2018-19	7 Deon Butler 2008 5 Freddie Scott 1994	
19. 1520 Freddie Scott 1993-95	7 Graham Zug 2009 5 Joe Jurevicius 1996	363 125 238 M. Robinson vs. Wisconsin 2005
20. 1481 Mike Gesicki, TE 2014-17	7 Pat Freiermuth 2019 5 Bryant Johnson 2001	363 -32 395 M. McGloin vs. Indiana 2012
21. 1437 Chafie Fields 1996-99	5 Chris Godwin 2015	
22. 1343 Ted Kwalick, TE 1966-68	CAREER RECEPTIONS 5 Jahan Dotson 2020	CAREER TDs RESPONSIBLE FOR
23. 1263 Scott Fitzkee 1975-78	5 Janan Dotson 2021	1. 107 Trace McSorley 2015-18
24. 1245 DeAndre Thompkins 2015-18	1.         214         DaeSean Hamilton         2014-17         11.         4         Bobby Engram         1994         2.         183         Jahan Dotson         2018-21         4         Joe Jurevicius         1997	2. 92 Sean Clifford 2018-pres.
25. 1222 David Daniels 1988-90	2.         105         Janan Dotson         2018-21         4         Joe Jarevicus         1977           3.         179         Deon Butler         2005-08         4         DaeSean Hamilton         2014	
	4. 177 Allen Robinson 2011-13 4 DaeSean Hamilton 2017	
SEASON RECEIVING YARDAGE	5. 167 Bobby Engram 1991, 93-95 4 KJ Hamler 2019	
1. 1432 Allen Robinson 2013	6. 161 Derrick Williams 2005-08	6. 53 Matt McGloin 2009-12
2. 1182 Jahan Dotson 2021	7. 158 Jordan Norwood 2005-08 TOTAL OFFENGE	53 Zack Mills 2001-04
3. 1101 Chris Godwin 2015	8.         154         CHIIIS GOUWIII         2014-10	8. 51 Todd Blackledge 1980-82
4. 1084 Bobby Engram 1995	9. 145 Parker Washington 2020-pres. CAREER TOTAL OFFENSE	9. 47 Tony Sacca 1988-91
5. 1029 Bobby Engram 1994 6. 1018 Allen Robinson 2012	10. 144 Derek Moye 2008-11 11. 120 Mile Casicle IT 2014-17 Yards Rush Pass	- 10. 46 Michael Robinson 2002-05
7. 982 Chris Godwin 2012	11. 129 MIKE GESICKI, IE 2014-17 1 11 E04 1407 0000 Trace McCorley 2015 19	
8. 977 O.J. McDuffie 1992	12.         125         0.J. McDuffie         1988-92         1.         11,330         1037         9397         Madem Control         2013-16           13.         117         Jack Curry         1965-67         2.         10,910         1026         9884         Sean (Lifford 2018-pres.	SEASON TDs RESPONSIBLE FOR
9. 973 Freddie Scott 1994	15. 117 Jack Curry 1905-07 3. 8215 -242 8457 Christian Hackenberg 2013-15	1. 39 Trace McSorley 2017
10. 917 Bryant Johnson 2002	15 109 Kenny Jackson 1980-83 4. 796 584 7212 Zack Mills 2001-04	2. 36 Trace McSorlev 2016
11. 904 KJ Hamler 2019	16 108 Terry Smith 1988-91 5. 6361 619 5/42 Daryll Clark 2006-09	3. 31 Darvll Clark 2009
12. 899 DaeSean Hamilton 2014	17 107 Topy Johnson 2000-03 0. 6325 -65 6390 Matt McGillin 2009-12	T. 50 Hace Medolicy 2010
13. 885 Derek Moye 2010	18 102 Saguon Barkley PR 2015_17 /. 6000 131 5869 1009 Sacca 1988-91	J. 29 Dalyli Clark 2008
14. 884 Jahan Dotson 2020	10. 102 SAUGUN DATRIEV, KD 2013-17 8. 5300 -4 5304 Kerry Collins 1991-94 19. 98 KJ Hamler 2018-19 9. 5168 1637 3531 Michael Robinson 2002-05	
15. 873 Bobby Engram 1993	20. 94 Joe Jurevicius 1994-97 9. 5106 1057 5551 Michael Roumson 2002-05 10. 5162 -220 5382 Chuck Fusina 1975-78	27 Eydeli Mitchell 1771
16. 869 Joe Jurevicius 1996	10. 5102 -220 5502 Chick rushia 1979-70	0. 20 WICHdel NUDIIISUI 2003
17. 866 Bryant Johnson 2001 18. 857 DaeSean Hamilton 2017	SEASON RECEPTIONS 12. 4911 99 4812 Todd Blackledge 1980-82	28 Sean Clifford 2019
18.         857         DaeSean Hamilton         2017           19.         846         Terry Smith         1991	1. 97 Allen Robinson 2013 13. 4212 667 3545 John Hufnagel 1970-72	
20. 820 Parker Washington 2021	2. 91 Jahan Dotson 2021 14. 4182 -237 4419 Wally Richardson 1992, 94-96	
20. 020 Functi Mushington 2021	3. 82 DaeSean Hamilton 2014 15. 3932 3932 0 Evan Royster 2007-10	24 Doug Strang 1983
CAREER RECEIVING TDs	4. 77 Allen Robinson 2012 SEASON TOTAL OFFENSE	24 Saguon Barkley 2017
1. 31 Bobby Engram 1991, 93-95	5. 69 Chris Godwin 2015	- 15. 23 Ki-Jana Carter 1994
2. 25 Kenny Jackson 1980-83	6. 64 Parker Washington 2021 Yards Rush Pass	23 Larry Johnson 2002
25 Jahan Dotson 2018-21	7. 63 O.J. McDuffie 1992 1. 4061 491 5370 Trace McSorley 2017	
4. 22 Deon Butler 2005-08	63 Bobby Engram 1995 2. 3979 212 3614 Trace McSorley 2016	
5. 18 Derek Moye 2008-11	9. 59 Chris Godwin 2016 3. 3328 798 2530 Trace McSorley 2018 10. 57 Mike Gesicki, TE 2017 4. 3270 163 3107 Sean Clifford 2021	
18 Chris Godwin 2014-16	10.         57         Mike Gesicki, TE         2017         4.         3270         163         3107         Sean Clifford         2021           11.         56         KJ Hamler         2019         5.         3220         -51         3271         Matt McGloin         2012	
18 DaeSean Hamilton 2014-17	11.         56         K) Harmer         2019         5.         5220         -51         52/1         Matting (Globin)         2012           12.         55         Terry Smith         1991         6.         3214         211         3003         Daryll Clark         2009	
8. 17 Allen Robinson 2011-13	55 Derrick Williams 2007 7. 3156 806 2350 Michael Robinson 2005	2. 8.19 Tom Shuman 1973
9. 16 O.J. McDuffie 1988-92	55 Geno Lewis 2014 8. 3056 402 2654 Sean Clifford 2019	3. 7.88 Chuck Fusina 1977
16 Pat Freiermuth, TE 2018-20	15. 54 Juwan Johnson 2017 9. 2887 -68 2955 Christian Hackenberg 2013	4. 7.77 Ki-Jana Carter 1994
11. 15 Terry Smith 1988-91	54 Saquon Barkley, RB 2017 10. 2883 -94 2977 Christian Hackenberg 2014	5. 7.70 Larry Johnson 2002
15 Joe Jurevicius 1994-97 15 Mike Gesicki, TE 2014-17	17. 53 Derek Moye 2010 11. 2874 282 2592 Daryll Clark 2008	
15 Mike Gesicki, TE 2014-17 14. 13 Jordan Norwood 2005-08	53 DaeSean Hamilton 2017 12. 2660 -19 2679 Kerry Collins 1994	
13 KJ Hamler 2018-19	19. 52 Bobby Engram 1994 13. 2638 -13 2651 Anthony Morelli 2007	0 7 12 Jahn Illufnanal 1071
16. 12 Parker Washington 2020-pres.	52 Jahan Dotson 2020 14. 2618 201 2417 Zack Mills 2002	10 7.11 Tax M.C. J. 2017
17. 11 Tony Johnson 2000-03	CAREER YARDS PER RECEPTION         15.         2445         -80         2525         Christian Hackenberg         2015           16.         2427         -61         2488         Tony Sacca         1991	
11 Scott Fitzkee 1975-78	17 2326 -88 2424 Anthony Moralli 2006	
11 Freddie Scott 1993-95	1. 20.54 Kay Roundtree 1984-87 18 2316 315 2001 Rashard Casey 2000	
11 Jesse James 2012-14	2. 20.15 JOE JULEVICIUS 1994-97 10 2218 335 1883 Soan (lifford 2020	
	3. 19.58 Saeed Blackfiall 2014-17 20 2201 162 2020 John Hufnagel 1072	1. 7.42 Kerry Collins 1991-94
	4. 19.45 SCOLL FILZKEE 1975-78 21. 2191 -27 2218 Todd Blackledge 1982	2. 7.34 Mike McQueary 1995-97
	5. 18.89 JIMMY Celato 1974-77 22. 2184 -27 2211 Mike McQueary 1997	3. 7.16 Ki-Jana Carter 1992-94
	7 18 25 Bryant Johnson 1999-2002 23. 21/4 129 2045 Sean Clifford 2022	
	8 18 12 Bohby Engram 1001 02 05 24. 2108 -53 2221 UNUCK HUSINA 19//	
	18 12 Dean Di Midio 1982-85 23. 2087 2087 0 Latry Johnson 2002	
	10 17 71 David Daniels 1988-90 20. 20/7 -121 2198 Wally Kichardson 1995	
	10. 17.7 David Dalliels 1900 90 27. 2003 137 1866 Tony Sacca 1990	9. 6.59 Chuck Fusina 1975-78
		10. 6.42 Larry Johnson 1998-2002
		-

# **RECORD** WATCH

KI	CK	ING	
	CA	REER FIELD GO.	ALS
1.	78	Kevin Kelly	2005-08
2.	54	Sam Ficken	2011-14
3. 4.	50 47	Craig Fayak Travis Forney	1990-93 1996-99
4. 5.	45	Brett Conway	1993-96
	45	Jake Pinegar	2018-pres.
7.	40	Massimo Manca	1982, 84-86
8.	39 39	Matt Bahr Robbie Gould	1976-78 2001-04
	39	Tyler Davis	2015-17
	REER	FIELD GOAL AT	TEMPTS
1.	107	Kevin Kelly	2005-08
2.	80	Craig Fayak	1990-93
3.	75	Sam Ficken	2011-14
4.	63	Chris Bahr	1973-75
~	63	Travis Forney	1996-99
6.	61 61	Matt Bahr Brett Conway	1976-78 1993-96
	61	Robbie Gould	2002-04
	61	Jake Pinegar	2018-pres.
10.	59	Massimo Manca	1982, 84-86
	SEAS	SON FIELD GOAI	L PCT.
1.	91.7	Tyler Davis	2016
_	91.7	Jake Pinegar	2019
3.	83.3	Kevin Kelly	2008
4. 5.	82.8 82.6	Sam Ficken Ray Tarasi	2014 1989
5. 6.	82.0 82.4	Anthony Fera	2011
7.	81.5	Matt Bahr	1978
8.	81	Nick Gancitano	1983
9.	80.8	Travis Forney	1999
	80.8	Massimo Manca	1985
		EER FIELD GOAI	
1. 2.	79.6 77.6	Tyler Davis Nick Gancitano	2015-17 1981-84
2. 3.	75.0	Collin Wagner	2006-10
4.	74.6	Travis Forne.	1996-99
5.	73.8	Brett Conway	1993-96
7	73.8		2018-pres.
7. 8.	72.9 72.0	Kevin Kelly Sam Ficken	2005-08 2011-14
9.	69.0	Herb Menhardt	1976, 78-80
10.	67.8	Massimo Manca	1982, 84-86
	LON	IGEST FIELD GO	IALS
1.	57	Jordan Stout vs. Pitt	2019
2.	55	Chris Bahr at Temple	1975
	55 55	Chris Bahr at Ohio Sta Chris Bahr at Syracus	
5.	55 54	Herb Menhardt at NC	
	54	Sam Ficken vs. Kent S	
7.	53	Massimo Manca vs. Not	re Dame 1985
	53	Kevin Kelly vs. Iowa	2007
10.	53 52	Jordan Stout vs. Idah Chris Bahr vs. West Vi	
10.	52	Eric Etze at Notre Dan	
	52	Brett Conway vs. Tem	
	52	Kevin Kelly at Syracus	ie 2008
14	52 51	Jordan Stout vs. Michig	
14.	51 51	Pete Mauthe at Pittsk Brett Conway vs. Mich	5
	51	Ryan Primanti vs. Illir	
	51	Robbie Gould at Wisc	
18.	50	Chris Bahr at Syracus	
	50	Chris Bahr at Pittsbur	
	50 50	Matt Bahr vs. Syracus Massimo Manca vs. A	
	50	Massimo Manca vs. Not	
	50	Craig Fayak at Alaban	
	50	Travis Forney at Minn	esota 1998
	50	Robbie Gould vs. Virg	
	50 50	Kevin Kelly at Wiscon Sam Ficken vs. Templ	
	50	Jordan Stout vs. Ohio St	
	50	Jordan Stout vs. Indian	a 2021
	50	Jake Pinegar at India	ana 2022

SE	ASON	I EXTRA POIN	LS MADE
1. 2.	71 62	Tyler Davis Brett Conway	2017 1994
Ζ.	62	Tyler Davis	2016
4.	60	Kevin Kelly	2010
5.	59	Al Vitiello	1971
6.	56	Jake Pinegar	2019
7.	53	Jake Pinegar	2018
8.	49	Kevin Kelly	2005
9.	46	Collin Wagner	2009
10.	44	Kevin Kelly	2007
	44	Travis Forney	1999
CA	REEF	R EXTRA POIN	LS MADE
1.	183	Kevin Kelly	2005-08
2.	176	Jake Pinegar	2018-pres.
3.	144	Tyler Davis	2015-17
4.	141	Brett Conway	1993-96
5.	132	Craig Fayak	1990-93
6.	117	Travis Forney	1996-99
7.	115	Robbie Gould	2002-04
8.	109	Sam Ficken	2011-14
9.	98	Al Vitiello	1971-72
10.	86	Massimo Manca	1982, 84-86
			,
	С	AREER PAT PO	J'f
		(Min. 50 Attempts)	1 4074 F
1.			ardt 1976, 78-80
		(85-85) Collin Wa	,
		(144-144) Tyler Davi	
4.	99.3 (	141-142) Brett Conv	/
5.	98.9 (	183-185) Kevin Kell	
6.	98.9 (	86-87) Massimo M	anca 1982, 84-86
7.	97.3 (	109-112) Sam Ficke	n 2011-14
8.	96.7 (	117-121) Travis For	ney 1996-99
9.	96.2 (	76-79) Nick Ganc	itano 1981-84
	96.2 (	176-183) Jake Pine	gar 2018-pres.
PL	JNT	'ING	
Ρl		ING	BEEB
Ρl		IT AVERAGE, CA	REER
	PUN	IT AVERAGE, CA (Min. 50 punts)	
1.	PUN 44.81	IT AVERAGE, CA (Min. 50 punts) Jordan Stout	2019-21
	PUN	IT AVERAGE, CA (Min. 50 punts)	
1. 2.	PUN 44.81 43.13	IT AVERAGE, CA (Min. 50 punts) Jordan Stout Jeremy Boone	2019-21 2007-09
1. 2. 3. 4. 5.	PUN 44.81 43.13 43.03	IT AVERAGE, CA (Min. 50 punts) Jordan Stout Jeremy Boone Blake Gillikin George Reynolds Pat Pidgeon	2019-21 2007-09 2016-19 1980-83 1996-99
1. 2. 3. 4. 5. 6.	PUN 44.81 43.13 43.03 43.00 41.84 41.79	IT AVERAGE, CA (Min. 50 punts) Jordan Stout Jeremy Boone Blake Gillikin George Reynolds Pat Pidgeon Ralph Giacomarro	2019-21 2007-09 2016-19 1980-83 1996-99 1979-82
1. 2. 3. 4. 5. 6. 7.	PUN 44.81 43.13 43.03 43.00 41.84 41.79 41.74	IT AVERAGE, CA (Min. 50 punts) Jordan Stout Jeremy Boone Blake Gillikin George Reynolds Pat Pidgeon Ralph Giacomarro Jeremy Kapinos	2019-21 2007-09 2016-19 1980-83 1996-99 1979-82 2003-06
1. 2. 3. 4. 5. 6. 7. 8.	PUN 44.81 43.13 43.03 43.00 41.84 41.79 41.74 41.73	IT AVERAGE, CA (Min. 50 punts) Jordan Stout Jeremy Boone Blake Gillikin George Reynolds Pat Pidgeon Ralph Giacomarro Jeremy Kapinos Anthony Fera	2019-21 2007-09 2016-19 1980-83 1996-99 1979-82 2003-06 2008-11
1. 2. 3. 4. 5. 6. 7. 8. 9.	PUN 44.81 43.13 43.03 43.00 41.84 41.79 41.74 41.73 40.50	IT AVERAGE, CA (Min. 50 punts) Jordan Stout Jeremy Boone Blake Gillikin George Reynolds Pat Pidgeon Ralph Giacomarro Jeremy Kapinos Anthony Fera Chris Clauss	2019-21 2007-09 2016-19 1980-83 1996-99 1979-82 2003-06 2008-11 1987
1. 2. 3. 4. 5. 6. 7. 8.	PUN 44.81 43.13 43.03 43.00 41.84 41.79 41.74 41.73	IT AVERAGE, CA (Min. 50 punts) Jordan Stout Jeremy Boone Blake Gillikin George Reynolds Pat Pidgeon Ralph Giacomarro Jeremy Kapinos Anthony Fera	2019-21 2007-09 2016-19 1980-83 1996-99 1979-82 2003-06 2008-11
1. 2. 3. 4. 5. 6. 7. 8. 9.	PUN 44.81 43.13 43.03 43.00 41.84 41.79 41.74 41.73 40.50 39.95	IT AVERAGE, CA (Min. 50 punts) Jordan Stout Jeremy Boone Blake Gillikin George Reynolds Pat Pidgeon Ralph Giacomarro Jeremy Kapinos Anthony Fera Chris Clauss David Royer	2019-21 2007-09 2016-19 1980-83 1996-99 1979-82 2003-06 2008-11 1987 1999-02
1. 2. 3. 4. 5. 6. 7. 8. 9.	PUN 44.81 43.13 43.03 43.00 41.84 41.79 41.74 41.73 40.50 39.95	IT AVERAGE, CA (Min. 50 punts) Jordan Stout Jeremy Boone Blake Gillikin George Reynolds Pat Pidgeon Ralph Giacomarro Jeremy Kapinos Anthony Fera Chris Clauss David Royer	2019-21 2007-09 2016-19 1980-83 1996-99 1979-82 2003-06 2008-11 1987 1999-02
1. 2. 3. 4. 5. 6. 7. 8. 9. 10.	PUN 44.81 43.13 43.00 41.84 41.79 41.74 41.73 40.50 39.95 PUN	IT AVERAGE, CA (Min. 50 punts) Jordan Stout Jeremy Boone Blake Gillikin George Reynolds Pat Pidgeon Ralph Giacomarro Jeremy Kapinos Anthony Fera Chris Clauss David Royer IT AVERAGE, SEJ (Min. 30 punts)	2019-21 2007-09 2016-19 1980-83 1996-99 1979-82 2003-06 2008-11 1987 1999-02 ASON
1. 2. 3. 4. 5. 6. 7. 8. 9. 10.	PUN 44.81 43.13 43.03 43.00 41.84 41.79 41.74 41.73 40.50 39.95 PUN 46.55	IT AVERAGE, CA (Min. 50 punts) Jordan Stout Jeremy Boone Blake Gillikin George Reynolds Pat Pidgeon Ralph Giacomarro Jeremy Kapinos Anthony Fera Chris Clauss David Royer IT AVERAGE, SEJ (Min. 30 punts) Jordan Stout	2019-21 2007-09 2016-19 1980-83 1996-99 1979-82 2003-06 2008-11 1987 1999-02 ASON 2021
1. 2. 3. 4. 5. 6. 7. 8. 9. 10.	PUN 44.81 43.13 43.03 43.00 41.84 41.79 41.74 41.73 40.50 39.95 PUN 46.55 <b>44.59</b>	IT AVERAGE, CA (Min. 50 punts) Jordan Stout Jeremy Boone Blake Gillikin George Reynolds Pat Pidgeon Ralph Giacomarro Jeremy Kapinos Anthony Fera Chris Clauss David Royer IT AVERAGE, SEL (Min. 30 punts) Jordan Stout Barney Amor	2019-21 2007-09 2016-19 1980-83 1996-99 1979-82 2003-06 2008-11 1987 1999-02 ASON 2021 2021 2021
1. 2. 3. 4. 5. 6. 7. 8. 9. 10.	PUN 44.81 43.13 43.03 41.84 41.79 41.74 41.73 40.50 39.95 PUN 46.55 <b>44.59</b> 43.95	IT AVERAGE, CA (Min. 50 punts) Jordan Stout Jeremy Boone Blake Gillikin George Reynolds Pat Pidgeon Ralph Giacomarro Jeremy Kapinos Anthony Fera Chris Clauss David Royer IT AVERAGE, SEJ (Min. 30 punts) Jordan Stout	2019-21 2007-09 2016-19 1980-83 1996-99 1979-82 2003-06 2008-11 1987 1999-02 ASON 2021
1. 2. 3. 4. 5. 6. 7. 8. 9. 10. 1. <b>2.</b> 3.	PUN 44.81 43.13 43.03 43.00 41.84 41.79 41.74 41.73 40.50 39.95 PUN 46.55 <b>44.59</b>	IT AVERAGE, CA (Min. 50 punts) Jordan Stout Jeremy Boone Blake Gillikin George Reynolds Pat Pidgeon Ralph Giacomarro Jeremy Kapinos Anthony Fera Chris Clauss David Royer IT AVERAGE, SEJ (Min. 30 punts) Jordan Stout Barney Amor Blake Gillikin Ralph Giacomarro	2019-21 2007-09 2016-19 1980-83 1996-99 1979-82 2003-06 2008-11 1987 1999-02 ASON 2021 2021 2022 2018
1. 2. 3. 4. 5. 6. 7. 8. 9. 10. 10. 1. <b>2.</b> 3. 4.	PUN 44.81 43.13 43.03 43.00 41.84 41.79 41.74 41.73 40.50 39.95 PUN 46.55 <b>44.59</b> 43.95 43.55	IT AVERAGE, CA (Min. 50 punts) Jordan Stout Jeremy Boone Blake Gillikin George Reynolds Pat Pidgeon Ralph Giacomarro Jeremy Kapinos Anthony Fera Chris Clauss David Royer IT AVERAGE, SEJ (Min. 30 punts) Jordan Stout Barney Amor Blake Gillikin	2019-21 2007-09 2016-19 1980-83 1996-99 1979-82 2003-06 2008-11 1987 1999-02 ASON 2021 2022 2018 1981
1. 2. 3. 4. 5. 6. 7. 8. 9. 10. 1. <b>2.</b> 3. 4. 5. 6. 7.	PUN 44.81 43.13 43.00 41.84 41.79 41.74 41.73 40.50 39.95 PUN 46.55 43.95 43.95 43.95 43.32 43.31	IT AVERAGE, CA (Min. 50 punts) Jordan Stout Jeremy Boone Blake Gillikin George Reynolds Pat Pidgeon Ralph Giacomarro Jeremy Kapinos Anthony Fera Chris Clauss David Royer IT AVERAGE, SEJ (Min. 30 punts) Jordan Stout Barney Amor Blake Gillikin Ralph Giacomarro Blake Gillikin	2019-21 2007-09 2016-19 1980-83 1996-99 1979-82 2003-06 2008-11 1987 1999-02 ASDN 2021 2022 2018 1981 2009 1980 2017
1. 2. 3. 4. 5. 6. 7. 8. 9. 10. 1. <b>2.</b> 3. 4. 5. 6. 7. 8.	PUN 44.81 43.03 43.00 41.84 41.79 41.74 41.73 40.50 39.95 PUN 46.55 <b>44.59</b> 43.95 43.95 43.25 43.31 43.15 43.03	IT AVERAGE, CA (Min. 50 punts) Jordan Stout Jeremy Boone Blake Gillikin George Reynolds Pat Pidgeon Ralph Giacomarro Jeremy Kapinos Anthony Fera Chris Clauss David Royer IT AVERAGE, SE. (Min. 30 punts) Jordan Stout Barney Amor Blake Gillikin Ralph Giacomarro Jeremy Boone	2019-21 2007-09 2016-19 1980-83 1996-99 1979-82 2003-06 2008-11 1987 1999-02 ASON 2021 2022 2018 1981 2009 1980 2017 2008
1. 2. 3. 4. 5. 6. 7. 8. 9. 10. 10. 1. <b>2.</b> 3. 4. 5. 6. 7. 8. 9. 10.	PUN 44.81 43.03 43.00 41.84 41.79 41.74 41.73 41.74 41.73 99.95 PUN 46.55 43.99 43.95 43.95 43.55 43.32 43.31 43.15 43.02	IT AVERAGE, CA (Min. 50 punts) Jordan Stout Jeremy Boone Blake Gillikin George Reynolds Pat Pidgeon Ralph Giacomarro Jeremy Kapinos Anthony Fera Othris Clauss David Royer IT AVERAGE, SEJ (Min. 30 punts) Jordan Stout Barney Amor Blake Gillikin Ralph Giacomarro Jeremy Boone Ralph Giacomaro Jeremy Boone Jeremy Boone	2019-21 2007-09 2016-19 1980-83 1996-99 1979-82 2003-06 2008-11 1987 1999-02 ASON 2021 2018 2022 2018 1981 2009 1980 2017 2008 2017 2008
1. 2. 3. 4. 5. 6. 7. 8. 9. 10. 1. <b>2.</b> 3. 4. 5. 6. 7. 8.	PUN 44.81 43.03 43.00 41.84 41.79 41.74 41.73 40.50 39.95 PUN 46.55 <b>44.59</b> 43.95 43.95 43.25 43.31 43.15 43.03	IT AVERAGE, CA (Min. 50 punts) Jordan Stout Jeremy Boone Blake Gillikin George Reynolds Pat Pidgeon Ralph Giacomarro Jeremy Kapinos Anthony Fera Chris Clauss David Royer IT AVERAGE, SE. (Min. 30 punts) Jordan Stout Barney Amor Blake Gillikin Ralph Giacomarro Jeremy Boone	2019-21 2007-09 2016-19 1980-83 1996-99 1979-82 2003-06 2008-11 1987 1999-02 ASON 2021 2022 2018 1981 2009 1980 2017 2008
1. 2. 3. 4. 5. 6. 7. 8. 9. 10. 1. <b>2.</b> 3. 4. 5. 6. 7. 8. 9. 10.	PUN 44.81 43.03 43.00 41.84 41.79 41.74 41.73 40.50 39.95 PUN 46.55 <b>44.59</b> 43.95 43.95 43.55 43.31 43.03 43.02 42.92	IT AVERAGE, CA (Min. 50 punts) Jordan Stout Jeremy Boone Blake Gillikin George Reynolds Pat Pidgeon Ralph Giacomarro Jeremy Kapinos Anthony Fera Chris Clauss David Royer IT AVERAGE, SEJ (Min. 30 punts) Jordan Stout Barney Amor Blake Gillikin Ralph Giacomarro Jeremy Boone Jeremy Boone Jeremy Boone Jeremy Boone John Bruno Jr.	2019-21 2007-09 2016-19 1980-83 1996-99 1979-82 2003-06 2008-11 1987 1999-02 ASON 2021 2022 2018 1981 2009 1980 2007 1985
1. 2. 3. 4. 5. 6. 7. 8. 9. 10. 1. 2. 3. 4. 5. 6. 7. 8. 9. 10. <b>P</b>	PUN 44.81 43.03 43.00 41.84 41.79 41.74 40.50 39.95 PUN 46.55 44.59 43.95 43.95 43.32 43.31 43.15 43.02 42.92 UNT	IT AVERAGE, CA (Min. 50 punts) Jordan Stout Jeremy Boone Blake Gillikin George Reynolds Pat Pidgeon Ralph Giacomarro Jeremy Kapinos Anthony Fera Chris Clauss David Royer IT AVERAGE, SEL (Min. 30 punts) Jordan Stout Barney Amor Blake Gillikin Ralph Giacomarro Jeremy Boone Jeremy Boone Jeremy Boone Jeremy Boone Jeremy Boone Jeremy Boone Jeremy Boone Jeremy Boone John Bruno Jr.	2019-21 2007-09 2016-19 1980-83 1996-99 1979-82 2003-06 2008-11 1987 1999-02 ASON 2021 2022 2018 1981 2009 1980 2017 2008 2017 2008 2017 2008 2017 2008 2017 2008 2017
1. 2. 3. 4. 5. 6. 7. 8. 9. 10. 1. 2. 3. 4. 5. 6. 7. 8. 9. 10. <b>P</b>	PUN 44.81 43.03 43.00 41.84 41.79 41.74 40.50 39.95 PUN 46.55 44.59 43.95 43.95 43.32 43.31 43.15 43.02 42.92 UNT	IT AVERAGE, CA (Min. 50 punts) Jordan Stout Jeremy Boone Blake Gillikin George Reynolds Pat Pidgeon Ralph Giacomarro Jeremy Kapinos Anthony Fera Chris Clauss David Royer IT AVERAGE, SEL (Min. 30 punts) Jordan Stout Barney Amor Blake Gillikin Ralph Giacomarro Blake Gillikin Jeremy Boone Ralph Giacomarro Blake Gillikin Jeremy Boone Jeremy Boone John Bruno Jr.	2019-21 2007-09 2016-19 1980-83 1996-99 1979-82 2003-06 2008-11 1987 1999-02 ASON 2021 2022 2018 1981 2009 1980 2017 2008 2017 2008 2017 2008 2017 2008 2017 2008 2017
1. 2. 3. 4. 5. 6. 7. 8. 9. 10. 1. 2. 3. 4. 5. 6. 7. 8. 9. 10. 10. 11. 2. 3. 4. 5. 10. 12. 12. 10. 10. 10. 10. 10. 10. 10. 10. 10. 10	PUN 44.81 43.03 43.00 41.84 41.79 41.74 41.73 40.50 39.95 PUN 40.55 43.95 43.95 43.95 43.32 43.31 43.15 43.03 43.02 42.92 JNTI RE	IT AVERAGE, CA (Min. 50 punts) Jordan Stout Jeremy Boone Blake Gillikin George Reynolds Pat Pidgeon Ralph Giacomarro Jeremy Kapinos Anthony Fera Chris Clauss David Royer IT AVERAGE, SEJ (Min. 30 punts) Jordan Stout Barney Amor Blake Gillikin Ralph Giacomarro Blake Gillikin Jeremy Boone Jeremy Boone Jeremy Boone John Bruno Jr. CRETUR CTURN AVERAGE (Min. 6 returns)	2019-21 2007-09 2016-19 1980-83 1996-99 1979-82 2003-06 2008-11 1987 1999-02 ASON 2008-11 1987 1999-02 ASON 2003-06 2008-11 1980 2017 2008 2017 2008 2017 2008 2017 2008 2017 2008 2017 2008 2017 2008 2017 2008 2017 2008 2017 2008 2017 2008 2017 2008 2017 2008 2017 2008 2017 2008 2017 2008 2007 2007 2007 2007 2007 2007 200
1. 2. 3. 4. 5. 6. 7. 8. 9. 10. 1. 2. 3. 4. 5. 6. 7. 8. 9. 10. 10. <b>PIC</b> <b>PIC</b> 1.	PUN 44.81 43.03 43.00 41.84 41.79 41.74 41.73 40.50 39.95 PUN 46.55 43.95 43.95 43.95 43.95 43.31 43.02 43.13 43.02 43.11 43.15 43.03 43.02 42.92 JNT RE 24.6	IT AVERAGE, CA (Min. 50 punts) Jordan Stout Jeremy Boone Blake Gillikin George Reynolds Pat Pidgeon Ralph Giacomarro Jeremy Kapinos Anthony Fera (Min. 30 punts) Jordan Stout Barney Amor Blake Gillikin Ralph Giacomarro Jeremy Boone Jalah Gilkin Jeremy Boone Jeremy Boone John Bruno Jr.	2019-21 2007-09 2016-19 1980-83 1996-99 1979-82 2003-06 2008-11 1987 1999-02 ASON 2021 2028 2018 1981 2009 1980 2017 2008 2017 2008 2007 1985 NS SEASON 2020
1. 2. 3. 4. 5. 6. 7. 8. 9. 10. 1. 2. 3. 4. 5. 6. 7. 8. 9. 10. 10. <b>PT</b> <b>PT</b> 1. 2.	PUN 44.81 43.03 43.00 41.84 41.79 41.74 41.73 40.50 39.95 PUN 46.55 43.95 43.95 43.95 43.95 43.55 43.32 43.31 43.02 42.92 JNT RE 24.6 21.4	IT AVERAGE, CA (Min. 50 punts) Jordan Stout Jeremy Boone Blake Gillikin George Reynolds Pat Pidgeon Ralph Giacomarro Jeremy Kapinos Anthony Fera Chris Clauss David Royer IT AVERAGE, SEJ (Min. 30 punts) Jordan Stout Barney Amor Blake Gillikin Ralph Giacomarro Jaremy Boone Jeremy Boone John Bruno Jr.	2019-21 2007-09 2016-19 1980-83 1996-99 1979-82 2003-06 2008-11 1987 1999-02 ASON 2021 2012 2018 1981 2009 1980 2007 1985 NS 5, SEASON 2020 1960
1. 2. 3. 4. 5. 6. 7. 8. 9. 10. 1. 2. 3. 4. 5. 6. 7. 8. 9. 10. 10. <b>PIC</b> <b>PIC</b> 1.	PUN 44.81 43.03 43.00 41.84 41.79 41.74 41.73 40.50 39.95 PUN 46.55 <b>44.59</b> 43.95 43.95 43.31 43.15 43.22 43.31 43.22 <b>1NTT</b> RE 24.6 21.4 19.2	IT AVERAGE, CA (Min. 50 punts) Jordan Stout Jeremy Boone Blake Gillikin George Reynolds Pat Pidgeon Ralph Giacomarro Jeremy Kapinos Anthony Fera Chris Clauss David Royer IT AVERAGE, SEJ (Min. 30 punts) Jordan Stout <b>Barney Amor</b> Blake Gillikin Ralph Giacomarro Jaremy Boone Ralph Giacomarro Jaremy Boone Jeremy Boone Jeremy Boone Jeremy Boone Jeremy Boone Jeremy Boone Jeremy Boone Jeremy Boone Jeremy Boone John Bruno Jr.	2019-21 2007-09 2016-19 1980-83 1996-99 1979-82 2003-06 2008-11 1987 1999-02 ASON 2008-11 1987 1999-02 ASON 2017 2008 2009 1980 2017 2008 2007 1985 <b>NS</b> 5, SEASON 2020 1960 1973
1. 2. 3. 4. 5. 6. 7. 8. 9. 10. 1. 2. 3. 4. 5. 6. 7. 8. 9. 10. <b>PU</b> 11. 2. 3.	PUN 44.81 43.03 43.00 41.84 41.79 41.74 41.73 40.50 39.95 PUN 46.55 43.95 43.95 43.95 43.95 43.55 43.32 43.31 43.02 42.92 JNT RE 24.6 21.4	IT AVERAGE, CA (Min. 50 punts) Jordan Stout Jeremy Boone Blake Gillikin George Reynolds Pat Pidgeon Ralph Giacomarro Jeremy Kapinos Anthony Fera Chris Clauss David Royer IT AVERAGE, SEJ (Min. 30 punts) Jordan Stout Barney Amor Blake Gillikin Ralph Giacomarro Jaremy Boone Jeremy Boone John Bruno Jr.	2019-21 2007-09 2016-19 1980-83 1996-99 1979-82 2003-06 2008-11 1987 1999-02 ASON 2021 2012 2018 1981 2009 1980 2007 1985 NS 5, SEASON 2020 1960
1. 2. 3. 4. 5. 6. 7. 8. 9. 10. 1. 2. 3. 4. 5. 6. 7. 8. 9. 10. 10. 11. 2. 3. 4. 5. 6. 7. 8. 9. 10. 10. 10. 10. 10. 10. 10. 10. 10. 10	PUN 44.81 43.03 43.00 41.84 41.79 41.74 40.50 39.95 PUN 46.55 44.59 43.95 43.95 43.95 43.32 43.31 43.02 43.32 43.02 42.92 JNT JNT RE 24.6 21.4 19.2 17.5	IT AVERAGE, CA (Min. 50 punts) Jordan Stout Jeremy Boone Blake Gillikin George Reynolds Pat Pidgeon Ralph Giacomarro Jeremy Kapinos Anthony Fera Chris Clauss David Royer IT AVERAGE, SE. (Min. 30 punts) Jordan Stout Barney Amor Blake Gillikin Ralph Giacomarro Jeremy Boone Jahan Diake Gillikin Jeremy Boone Jeremy Boone John Bruno Jr. CRETURN CMIN. 6 returns) Jahan Dotson Don Jonas Gary Hayman Lenny Moore Shorty Miller Ron Younker	2019-21 2007-09 2016-19 1980-83 1996-99 1979-82 2003-06 2008-11 1987 1999-02 ASON 2008 2008-11 2009-02 ASON 2021 2018 1981 2009 1980 2017 2008 2017 2008 2017 2008 2017 2008 2017 2008 2017 2008 2017 2008 2017 2008 2017 2008 2017 2008 2017 2008 2017 2019 2019-21 2020 2020 2020 2020 2020 2020 2020 2
1. 2. 3. 4. 5. 6. 7. 8. 9. 10. 1. <b>2.</b> 3. 4. 5. 6. 7. 8. 9. 10. <b>PL</b> <b>PL</b> <b>PL</b> <b>PL</b> <b>I</b> . 2. 3. 4. 5. 6. 7. 8. 9. 10.	PUN 44.81 43.03 43.00 41.84 41.79 41.74 41.73 40.50 39.95 PUN 46.55 <b>44.59</b> 43.95 <b>43.55</b> <b>43.55</b> <b>43.55</b> <b>43.31</b> 43.15 43.22 <b>43.31</b> 43.22 <b>43.31</b> 43.22 <b>43.25</b> <b>43.22</b> <b>43.25</b> <b>43.22</b> <b>43.25</b> <b>43.22</b> <b>43.25</b> <b>43.22</b> <b>43.25</b> <b>43.22</b> <b>43.25</b> <b>43.22</b> <b>43.25</b> <b>43.22</b> <b>43.25</b> <b>43.22</b> <b>43.25</b> <b>43.22</b> <b>43.25</b> <b>43.25</b> <b>43.25</b> <b>43.22</b> <b>43.25</b> <b>43.25</b> <b>43.22</b> <b>43.25</b> <b>43.22</b> <b>43.25</b> <b>43.22</b> <b>43.25</b> <b>43.22</b> <b>43.25</b> <b>43.22</b> <b>43.25</b> <b>43.22</b> <b>43.25</b> <b>43.22</b> <b>43.25</b> <b>43.22</b> <b>43.25</b> <b>43.22</b> <b>43.25</b> <b>43.22</b> <b>43.21</b> <b>43.22</b> <b>43.22</b> <b>43.22</b> <b>43.25</b> <b>43.22</b> <b>43.25</b> <b>43.22</b> <b>43.25</b> <b>43.22</b> <b>43.25</b> <b>43.22</b> <b>43.25</b> <b>43.22</b> <b>43.25</b> <b>43.22</b> <b>43.25</b> <b>43.22</b> <b>43.25</b> <b>43.22</b> <b>43.25</b> <b>43.22</b> <b>43.25</b> <b>54.22</b> <b>57.17</b> <b>10.1</b> <b>11.6.1</b> <b>11.6.0</b>	IT AVERAGE, CA (Min. 50 punts) Jordan Stout Jeremy Boone Blake Gillikin George Reynolds Pat Pidgeon Ralph Giacomarro Jeremy Kapinos Anthony Fera Chris Clauss David Royer IT AVERAGE, SEJ (Min. 30 punts) Jordan Stout <b>Barney Amor</b> Blake Gillikin Ralph Giacomarro Blake Gillikin Jeremy Boone Ralph Giacomarro Blake Gillikin Jeremy Boone John Bruno Jr. CRETUR TURN AVERAGE (Min. 6 returns) Jahan Dotson Don Jonas Gary Hayman Lenny Moore Shorty Miller Ron Younker Bob Pollard	2019-21 2007-09 2016-19 1980-83 1996-99 1979-82 2003-06 2003-06 2003-01 1987 1999-02 ASON 2021 2028 2018 1981 2009 2017 2008 2017 2008 2017 2008 2007 1985 SSS SSS SSS 2020 1960 1973 1973 1953 1912
1. 2. 3. 4. 5. 6. 7. 8. 9. 10. 1. 2. 3. 4. 5. 6. 7. 8. 9. 10. 10. 11. 2. 3. 4. 5. 6. 7. 8. 9. 10. 10. 11. 2. 3. 4. 5. 6. 7. 8. 9. 10. 10. 10. 10. 10. 10. 10. 10. 10. 10	PUN 44.81 43.03 43.00 41.84 41.79 41.74 41.73 40.50 39.95 PUN 46.55 43.95 43.95 43.95 43.95 43.31 43.02 43.31 43.02 43.11 43.15 43.03 43.02 43.11 TIT RE 24.6 21.4 19.2 INT RE	IT AVERAGE, CA (Min. 50 punts) Jordan Stout Jeremy Boone Blake Gillikin George Reynolds Pat Pidgeon Ralph Giacomarro Jeremy Kapinos Anthony Fera Chris Clauss David Royer IT AVERAGE, SE. (Min. 30 punts) Jordan Stout Barney Amor Blake Gillikin Ralph Giacomarro Jeremy Boone Jahan Diake Gillikin Jeremy Boone Jeremy Boone John Bruno Jr. CRETURN CMIN. 6 returns) Jahan Dotson Don Jonas Gary Hayman Lenny Moore Shorty Miller Ron Younker	2019-21 2007-09 2016-19 1980-83 1996-99 1979-82 2003-06 2008-11 1987 1999-02 ASON 2021 2028 2018 1981 2009 1980 2017 2008 2007 1985 <b>NS</b> 2020 1960 1973 1953 1912 1954

14.6

10.

Matt Suhey O.J. McDuffie

1.	1. 100 Jim Boring vs. Johns Hopkins 1933							
2.					n vs. Rutgers	1982		
3.	3. 90 Bruce Branch vs. Indiana 4. 85 Wally Triplett vs. West Virginia							
4.	85 W	/ally	Triplet	tt vs.	West Virginia	1948		
	85 Mike Guman at West Virginia 1978							
6.								
7.	7. 83 Gary Hayman vs. NC State							
8.	81 B	ryán	t Jóhr	ison	vs. Michigan Sta	te 2002		
	81 Ja	iĥar	Dots	on	vs. Michigan Sta	ate 2020		
~	דחי	דר	νтс	<b>`</b>				
ວເ	COF							
	(	CAI	REE	RS	SCORING			
	Points	TD	PAT	FG				
1.	425	1	*183	78	Kevin Kelly	2005-08		
2.	318	53	0	0	Saquon Barkley	2015-17		
3.	311	0	176	45	Jake Pinegar 20			
4.	282	0	132	50	Craig Fayak	1990-93		
5.	276	0	141	45	Brett Conway	1993-96		
б.	271	0	109	54	Sam Ficken	2011-14		
7.	261	0	144	39	Tyler Davis	2015-17		
8.	258	0	117	47	Travis Forney	1996-99		
9.	246	41	0	0	Lydell Mitchell	1969-71		
10.	232	0	115	39	Robbie Gould	2001-04		
*2-pt	conversi	on r	un; **	2-pt	conversion recep	tion		
	ç	SE/	ISO	N S	SCORING			
	Points	TD	PAT	FG				
1.	174	29	0	0	Lydell Mitchell	1971		
2.	140	23	**0	0	Larry Johnson	2002		
3.	138	23	0	0	Ki-Jana Carter	1994		
	138	23	0	0	Saquon Barkley	2017		
5.	132	22	0	0	Saquon Barkley	2016		
6.	128	0	62	22	Tyler Davis	2016		
7.	122	20	**0	0	Curtis Enis	1997		
8.	120	0	60	20	Kevin Kelly	2008		
9.	119	11	—	—	Pete Mauthe	1909		
10.	116	19	*0	0	Richie Anderson	1992		
11.	110	1	44	20	Kevin Kelly	2007		
12.	107	0	44	21	Travis Forney	1999		
13.	102	17	0	0	John Cappelletti	1973		
14.	101	0	53	16	Jake Pinegar	2018		
15.	100	0	28	24	Sam Ficken	2014		

LONGEST PUNT RETURNS

# DEFENSE

SEASON TACKLES FOR LOSS							
	(Since 1975)						
1.	29.0	Courtney Brown	1999				
2.	24.0	Terry Killens	1995				
3.	23.0	Larry Rubin	1979				
	23.0	Courtney Brown	1998				
	23.0	Michael Haynes	2002				
6.	21.5	Maurice Evans	2007				
7.	21.0	Tyoka Jackson	1993				
8.	20.0	Bruce Clark	1978				
	20.0	Todd Atkins	1994				
	20.0	LaVar Arrington	1999				
	20.0	Aaron Maybin	2008				
	20.0	Yetur Gross-Matos	2018				
13.	19.5	Carl Nassib	2015				
14.	18.0	Willie Smith	1994				
	18.0	Todd Atkins	1995				
	18.0	Brandon Noble	1996				
	18.0	Brad Scioli	1998				
	18.0	Justin Kurpekis	2000				

	SEASON SACKS							
	(Since 1975)							
1.	15.5	Carl Nassib	2015					
2.	15.0	Larry Rubin	1978					
	15.0	Michael Haynes	2002					
4.	13.5	Courtney Brown	1999					
5.	12.5	Maurice Evans	2007					
6.	12.0	Larry Rubin	1978					
	12.0	Aaron Maybin	2008					
8.	11.5	Shane Conlan	1983					
	11.5	Courtney Brown	1998					
10.	11.0	Mark D'Ónofrio	1989					
	11.0	Terry Killens	1995					
	11.0	Tamba Hali	2005					

1.	19	Neal Smith	1967-69	
2.	15	Pete Harris	1976-78, 80	
	15	Darren Perry	1988-91	
4.	13	Kim Herring	1993-96	
5.	12	Junior Powell	1961-63	
	12	Derek Bochna	1990-93	
	12	Brian Miller	1993-96	
	12	Alan Zemaitis	2002-05	
	12	Anthony Scirrotto	2005-08	
10.	11	Don Eyer	1951-53	
	11	Dennis Onkotz	1967-69	
	9	Ji'Ayir Brown	2020-22	
	0.7.7			
	SEA	SON INTERCEP	TIUNS	
1.	10	Neal Smith	1969	
	10	Pete Harris	1978	
3.	8	Don Eyer	1952	
	8	Jack Sherry	1952	
	8	Neal Smith	1968	
6.	7	Milt Plum	1956	
	7	Dick Gingrich	1965	
	7	Darren Perry	1990	
	7	Kim Herring	1996	
10.	6	11 Times, Last:		
		Ji'Ayir Brown	2021	
LONGEST INTERCEPTION RETURNS				
LON	IGES	T INTERCEPTION	RETURNS	

CAREER INTERCEPTIONS

2. 3. 4. 5. 6. 8.	99* 98 91 90* 87 85 85 85 83 82 82*	Michael Mauti at Illinois Wayne Berfield at Boston Mark Robinson at Pittsburgh Alan Zemaitis at Purdue Ji'Ayir Brown at Maryland Tom Silvano vs. Gettysburg Scott Radecic at West Virginia Yaacov Yisrael at Iowa Coop French at Penn Pete Curkendall vs. Maryland	2012 1958 1981 2003 2021 1934 1982 2003 1929 1986
	~	Pete Curkendall vs. Maryland n-Scoring Play	1986



# GAME 1 PENN STATE VS. PURDUE

ROSS-ADE STADIUM | FOX | 9/1/22 | 57,307

SCO	SCORING SUMMARY								
	1	2	з	4	ОТ	F			
DOIL			0						
PSU	0	21	U	14	-	35			
PUR	0	0	7	З	-	10			
1st	3:38	PUR			10-73/	4:30/0-3			
	Fineran, N	1itchell 36 y	d field go	al					
2nd	13:09	PSU				5:23/7-3			
	Tinsley, Mitchell 12 yd pass from Clifford, Sean (Pinegar kick)								
	9:43 PUR 9-75/3:26/7-10								
		ing 3 yd rus	h (Fineran	ı kick)					
	1:44 PSU 8-43/4:30/14-10								
		ean 2 yd rus	sh (Pinega	r kick)					
	0:02	PSU				28/21-10			
		renton 67 y	/d pass fro	m Clifford, S					
3rd	11:16	PUR			9-75/3:4	14/21-17			
		ing 2 yd rus	h (Fineran	ı kick)					
	1:11	PUR			10-81/4:4				
		arlie 7 yd pa	ss from O'	Connell, Aid					
4th	10:44	PSU		c	4-55/1:2				
		mith, KeAndr	e 29 yd pas	s from Clifford					
	8:29	PUR				/-/28-31			
		Chris 72 yd	Intercepti	on return (I					
	0:57	PSU		1. K. I. C.		25/35-31			
	Lee, Keyvo	one 10 yd pa	ass from C	lifford, Sear	n (Pinegar	kick)			

# **TEAM** STATS

	PSU	PUR
First Downs	24	26
Rushing Yards	98	61
Passing Yards	308	365
Passing (C-A-Int)	22-41-1	30-60-0
Total Offense	406	426
Plays	73	82
Fumbles (#-Lost)	0-0	1-1
Penalties (#-Yards)	5-56	9-92
Possession Time	30:44	29:16
3rd-Down Conv.	5-14	5-16
Red Zone	3-3	4-4
Touchdowns	5	4
Field goals	0	1
OTHER		
Time of Game		3:59
Purdue		0-1, 0-1 Big Ten

	J.J
Purdue	0-1, 0-1 Big Te
Penn State	1-0, 1-0 Big Te

# **GAME** RECAP

WEST LAFAYETTE, Ind. - Sean Clifford connected with Keyvone Lee for a 10-yard touchdown to give the Penn State football team the lead with 57 seconds remaining as the Nittany Lions earned a 35-31 win over Purdue at Ross-Ade Stadium to begin the 2022 season.

Clifford completed 20-of-37 passes for 282 yards and a career-high-tying four passing touchdowns, while adding a 2-yard rushing score. Mitchell Tinsley caught seven passes for 84 yards and a touchdown in his Penn State debut, while KeAndre Lambert-Smith had four receptions for 58 yards and a touchdown. Brenton Strange added a 67-yard touchdown reception.

Joey Porter Jr. led the Nittany Lions with eight tackles to go with six pass breakups and a fumble recovery. Johnny Dixon and Jonathan Sutherland each had a sack, while Dixon broke up two passes. Keaton Ellis broke up four passes and Zakee Wheatley forced a fumble.

#### **HOW IT HAPPENED**

The Boilermakers got on the board first, finishing a 73-yard drive with a 36-yard field goal by Mitchell Fineran with 3:38 left in the first quarter.

Penn State answered with a 12-yard touchdown pass from Clifford to Tinsley with 13:09 left in the second quarter. The Nittany Lions finished a 12play, 79-yard drive as Clifford found a wide-open Tinsley on a crossing route. The drive was sparked by a 20-yard reception by Parker Washington and a 12yard catch by Devyn Ford. Penn State took a 7-3 lead.

Purdue responded with a touchdown drive, concluding with a 3-yard run by King Doerue. The Boilermakers' 75-yard drive was aided by a pair of penalties. Purdue led 10-7 with 9:43 left in the second quarter.

Penn State re-took the lead on a 2-yard touchdown rush by Clifford with 1:44 left in the first half. The eight-play, 43-yard drive including four runs by Nicholas Singleton and a 10-yard catch by Strange.

The Nittany Lions forced a turnover in Purdue territory with 30 seconds left in the half. On a reverse play, Wheatley knocked the ball loose and Porter Jr. recovered the ball at the Penn State 18.

Penn State took advantage of the turnover with a 67-yard touchdown reception by Strange. The redshirt junior caught the ball along the sideline and fought off multiple Boilermakers to break loose for the score and his longest career reception. Penn State held a 21-10 lead at the break. Purdue scored on a 2-yard run by Doerue on the opening drive of the

Purdue scored on a 2-yard run by Doerue on the opening drive of the second half. A 75-yard drive included a 22-yard pass from Aidan O'Connell to Charlie Jones.

The Boilermakers took the lead on a 7-yard touchdown pass from O'Connell to Jones late in the third quarter. Purdue engineered a 10-play, 81-yard drive, which included a 26-yard reception by Mershawn Rice and a 23-yard catch by Payne Durham. Purdue led 24-21 with 1:11 left in the third quarter.

The Nittany Lions answered with a 29-yard touchdown reception by Lambert-Smith in the fourth quarter. After forcing a three-and-out, Penn State started the drive at their own 45 yard-line. Clifford hit Mitchell Tinsley for a 17-yard reception and Kaytron Allen for a nine-yard pass. Clifford connected with Lambert-Smith on a slant and the sophomore spun out of a tackle and took it to the end zone. Penn State held a 28-24 lead with 10:44 remaining.

took it to the end zone. Penn State held a 28-24 lead with 10:44 remaining. Purdue re-took the lead on a 72-yard pick-six by Chris Jefferson to hold a 31-28 advantage with 8:29 to go.

After a key third-down pass breakup by Hardy to force a Purdue punt, the Nittany Lions took over on their own 20 yard-line with 2:22 remaining. The drive began with an 8-yard completion to Tinsley and a 7-yard

The drive began with an 8-yard completion to Tinsley and a 7-yard reception by Lambert-Smith. Two plays later, Clifford connected with Tinsley towards the sideline for a 27-yard catch-and-run to the Purdue 30. On secondand-five at the Purdue 25, Clifford hit Tyler Warren for a 15-yard gain to the Purdue 10. On the next play, Clifford rolled out to his right and lofted a pass to Lee, who took it into the end-zone for the go-ahead score. Penn State took a 35-31 lead with 57 seconds remaining.

# **INDIVIDUAL** STATISTICS

#### RUSHING (ATT-YDS-TD)

Penn State-Singleton, Nicholas 10-31; Allen, Kaytron 9-31; Lee, Keyvone 9-30; Washington, Parker 1-4; Clifford, Sean 4-2-1. Purdue-Doerue, King 15-57-2; Downing, Dylan 4-14; Sheffield, TJ 1-7; O'Connell, Aidan 2-(-17).

#### PASSING (CMP-ATT-TD-INT-YDS)

Penn State-Clifford, Sean 20-37-4-1-282; Allar, Drew 2-4-0-0-26. Purdue-O'Connell, Aidan 30-60-1-0-365.

5055

# Notes

- Penn State is now 16-3-1 all-time against Purdue, including a 8-2 record in road matchups.
- The Nittany Lions are now 112-22-2 all-time in season openers.
- The Blue and White has won 18 of its last 21 season openers and six of its last seven.
- Penn State is now 16-14 all-time in Big Ten openers and 18-12 in Big Ten road openers.
- QB Sean Clifford completed 20-of-37 passes for 282 yards and a career-high-tying four touchdowns. He added a 2-yard rushing touchdown.
- With 282 passing yards, Clifford became the third Penn State quarterback to surpass the 8,000-career passing yard mark, joining Trace McSorley (9,899; 2015-18) and Christian Hackenberg (8,457; 2013-15). Clifford now has 8,121 career passing yards.
- With 284 total yards (282 passing; 2 rushing), Clifford surpassed the 9,000-career total yard mark. He now has 9,020 total yards (8,121 passing; 899 rushing).
- Clifford became the third Penn State quarterback to start a game in four different seasons, joining Tony Sacca (1988-92) and Zack Mills (2001-04).
- TE Brenton Strange hauled in a 67-yard touchdown reception late in the second quarter. It was his longest career reception and his seventh career touchdown reception.
- WR Mitchell Tinsley caught a team-high seven passes for 84 yards and a touchdown.
- Tinsley hauled in a 12-yard touchdown reception early in the second quarter. It was his first reception and first touchdown as a Nittany Lion.
- With seven catches on Thursday, Tinsley has made at least seven receptions in each of his last six career games.
- Penn State broke up 16 passes, including six by Joey Porter Jr. and four by Keaton Ellis.
- Penn State's school-record 16 pass breakups at Purdue are the most in the FBS for a single game since 2018, when Tulane had 20 against East Carolina.
- Porter's six pass breakups vs. the Boilermakers set a school record and tied a Big Ten record for a single game.
- LB Jonathan Sutherland notched his first career full sack in the fourth quarter.
- S Zakee Wheatley forced a fumble in the second quarter, his first career forced fumble.
- K Jake Pinegar has now made 143 career extra points, moving into third all-time at Penn State.
- P Barney Amor landed two punts inside the 10.

# TOP RECEIVERS (REC-YDS-TD)

Penn State-Tinsley, Mitchell 7-84-1; Lambert-Smith, KeAndre 4-58-1; Warren, Tyler 3-23; Strange, Brenton 2-77-1; Washington, Parker 2-30; Lee, Keyvone 2-15-1; Ford, Devyn 1-12; Allen, Kaytron 1-9. Purdue-Jones, Charlie 12-153-1; Sheffield, TJ 4-49; Rice, Mershawn 3-59; Durham, Payne 3-43; Thompson, Broc 3-28; Tracy Jr., Tyrone 2-17; Doerue, King 2-10; Downing, Dylan 1-6.

# TOP TACKLERS (UA-A-T)

Penn State-Porter, Jr., Joey 8-0-8; Jacobs, Curtis 3-3-6; Brown, Ji'Ayir 5-0-5; Sutherland, Jonathan 3-0-3; Reed, Jaylen 3-0-3; Dixon, Johnny 3-0-3; Elsdon, Tyler 3-0-3; Wheatley, Zakee 2-0-2; Hardy, Daequan 2-0-2; Vanover, Amin 1-1-2.

Purdue-Jefferson, Chris 5-2-7; Graham, Jalen 4-2-6; Allen, Cam 4-2-6; Douglas, Kieren 4-1-5; Washington, Clyde 4-1-5; Brothers, O.C. 4-1-5; Humpich, Scotty 3-2-5; Boyd Jr., Prince 2-3-5; Sullivan, Jack 3-0-3; Sydnor, Khrodae 2-1-3; Kane, Sanoussi 1-2-3.

# GAME 2 PENN STATE VS. OHIO



			'MM <i>I</i>	4R X		
	1	2	3	4	ОТ	F
OHIO	0	7	0	З	-	10
PSU	14	12	14	6	-	46
	45 ifford. Se	PSU an 1 vd rus	sh (Pinegar	kick)	12-77/	5:51/7-0
2:	28	PSU	'0 yd rush (l			:30/14-0
2nd 9:	43 nfety	PSU				:04/16-0
	14 negar la	PSU ke 25 yd fi	eld goal		10-49/4	:00/19-0
1:	34	OHÍO	ish (Vakos I	(ick)	8-75/3	:40/19-7
Ti	15 nsley, Mi	PSÚ tchell 7 yd	pass from	Clifford, Se		:14/26-7 ar kick)
5.0 2.	25 vans, Omi	PSU ari 32 yd pi	ass from Al	lar, Drew (		:08/33-7 :k)
	33 ngleton,	PSÚ Nicholas 4	4 yd rush (l	Pinegar kid		:15/40-7
4th 13	3:44	PSU	ass from Alla		9-55/4	:00/46-7 missed)
6:	50	OHÍO	/d field goa		15-76/6:4	

# TEAM STATS

	OHIO	PSU
First Downs	16	27
Rushing Yards	99	234
Passing Yards	164	338
Passing (C-A-Int)	17-40-0	31-42-0
Total Offense	263	572
Plays	66	76
Fumbles (#-Lost)	1-0	0-0
Penalties (#-Yards)	3-35	4-35
Possession Time	28:02	31:58
3rd-Down Conv.	4-15	3-12
Red Zone	2-2	3-3
Touchdowns	1	6
Field goals	1	1
OTHER		

Time of Game	3:35
Penn State	1-0, 1-0 Big Ter
Ohio	1-1, 0-0 MAG

# **GAME** RECAP

**UNIVERSITY PARK, Pa.** – The Penn State Football team defeated Ohio, 46-10, in its 2022 home opener at Beaver Stadium.

BEAVER STADIUM | ABC | 9/10/22 | 107,306

Freshman Nicholas Singleton had a breakout-performance with 10 carries for 179 yards, including 70 and 44-yard touchdowns and a 48-yard run. Singleton's first career touchdown was Penn State's longest run since Journey Brown's 85-yard run versus Pitt in 2019. His 179 yards are a school record for a Beaver Stadium debut.

Singleton became the first Nittany Lion with multiple 40+ yard touchdown runs in a game since Larry Johnson at Indiana on Nov. 16, 2002 (touchdown runs of 41, 43 and 69 yards). He is the first Nittany Lion with three 40+ yard runs in a game since Johnson's performance against Indiana (runs of 41, 41, 43 and 69).

Penn State produced 572 total yards, with 234 on the ground and 338 in the air. Sean Clifford was 19-for-27 passing for 213 yards and a touchdown along with a 1-yard touchdown run. Seventeen Nittany Lions registered at least one catch, led by Parker Washington with four for 60 yards.

The Nittany Lions limited the Bobcats to just 264 yards, 16 first downs and just two plays over 20 yards. Tyler Elsdon had a team-high six tackles and Dominic DeLuca collected a team-high five solo tackles.

#### **HOW IT HAPPENED**

The Nittany Lions got on the board first as a 12-play, 77-yard drive finished with a 1-yard touchdown rush by Clifford. The redshirt senior completed all six passes attempted on the drive, tallying 62 yards. The drive included a 38-yard reception by Washington and a 15-yard grab by Tyler Warren. Clifford had a 15yard run to setup his touchdown rush. Penn State led 7-0 with 6:45 remaining in the first quarter.

Penn State needed just one play to score on its next drive as Singleton ran 70 yards for his first career touchdown, which doubled the Nittany Lions' lead with 2:28 left in the opening quarter.

Unable to score on a third-straight possession, Penn State responded with a safety on Ohio's first play of its drive. Pinned at the 1-yard line after a 45-yard punt by Barney Amor, the Bobcats botched a handoff in the endzone and were able to jump on the ball before a Nittany Lion defender could. Penn State added a field goal with 5:14 remaining in the second quarter

Penn State added a field goal with 5:14 remaining in the second quarter on Jake Pinegar's 25-yard kick.

Ohio got on the board in its final possession of the first half. The Bobcats turned in an eight-play, 75-yard drive capitalized by a one-yard rushing touchdown by Sieh Bangura.

Starting at its own 22-yard line with 1:29 left in the first half, Penn State effectively ran its two-minute offense for a 7-yard touchdown throw from Clifford to Mitchell Tinsley with 15 seconds left. Clifford made eight competitions for all 78 yards gained on the drive, including a 34-yard catch by Washington that preceded Tinsley's touchdown.

The Nittany Lions recorded the first score of the second half with a 32yard pass from Drew Allar to Omari Evans for both of their first collegiate touchdowns with 9:25 left in the third quarter. Starting from their 30-yard line, the five-play drive took only two minutes and eight seconds, which was aided by a 7-yard catch by Washington and 15-yard roughing the passer penalty added to it.

Singleton's second touchdown, of 44 yards, made it 40-7 with 4:33 left in the third quarter. All three plays in the 52-yard drive were Singleton rushes. Penn State's final touchdown was Allar's second touchdown, a 28-yard

pasts to Khall Dinkins for his first career touchdown, a minute and 16 seconds into the fourth quarter. The Nittany Lions orchestrated a 55-yard drive on nine plays, and the freshman quarterback accounted for all but one yard with four rushes for 17 yards and three completions for 37 yards.

Ohio notched a 21-yard field goal to complete a 15-play, 76-yard drive with 6:50 left in the game.

# **INDIVIDUAL STATISTICS**

#### RUSHING (ATT-YDS-TD)

Penn State-Singleton, Nicholas 10-179-2; Allen, Kaytron 6-23; Clifford, Sean 8-14-1; Smith, Tank 2-14; Allar, Drew 5-11; Lee, Keyvone 1-0; Holzworth, Tyler 1-0; Veilleux, Christian 1-(-7).

Ohio-Rourke, Kurtis 5-29; Navarro, Parker 7-26; Bangura, Sieh 7-25-1; McCormick, Nolan 4-17; Toledo, Tyler 1-5; Harris CJ 1-1; Kacmarek, Will 0-(-1); TEAM 1-(-3).

#### PASSING (CMP-ATT-TD-INT-YDS)

Penn State-Clifford, Sean 19-27-1-0-213; Allar, Drew 6-8-2-0-88; Veilleux, Christian 6-7-0-37.

Ohio-Rourke, Kurtis 14-30-0-0-119; Navarro, Parker 2-7-0-0-28; Harris CJ 0-2-0-0; Jones, Jacoby 1-1-0-0-17.

5055

#### Notes

- Penn State is now 6-1 all-time against Ohio, with all six meetings at home.
- The Nittany Lions are now 121-13-1 all-time in home openers.
- Penn State has won 19 of its last 21 home openers.
- Nittany Lion freshmen (true and redshirt) combined for 423 of the team's 572 yards (74 percent).
- In the first half, Sean Clifford completed passes to 10 different receivers. Penn State last had 10 receivers catch a pass in a half at Maryland in 2019 (first half).
- The Nittany Lions finished the game with a program-record 17 receivers catching a pass. Only 15 Nittany Lions caught a pass during the entire 2021 season.
- Since 1960, Penn State has had 11 seasons with 17 players catching at least one pass. The Nittany Lions had 17 pass catchers in the Ohio game.
- Penn State had touchdown runs of 44 and 70 yards, both by RB Nicholas Singleton. The Nittany Lions had multiple 40+ yard touchdown runs in a game for the first time since 2018 at Illinois (Miles Sanders, 48 yards; Ricky Slade, 61 yards).
- Clifford earned his 21st career 200-yard passing game, finishing with 213 yards. Clifford is tied with Christian Hackenberg (2013-15) for the second-most 200-yard games in program history.
- With his 1-yard touchdown rush in the first quarter, Clifford moved into sole possession of fifth all-time at Penn State for rushing touchdowns by a quarterback with 12, passing Zack Mills (2001-04).
- Allar found Omari Evans on a 32-yard touchdown strike in the third quarter, his first career touchdown pass.
- Singleton's the first Nittany Lion with multiple 40+ yard touchdown runs in a game since Larry Johnson at Indiana on Nov. 16, 2002 (touchdown runs of 41, 43 and 69 yards).
- Singleton is the first Nittany Lion with three 40+ yard runs in a game since Johnson's performance against Indiana (runs of 41, 41, 43 and 69).
- The 179 rushing yards by Singleton is a Penn State record for a Beaver Stadium debut.
- The Nittany Lions limited Ohio to 164 passing yards, the 59th time the Nittany Lions have held an opponent under 200 passing yards since 2014.
- CB Johnny Dixon recorded a career-high 1.5 tackles for loss. Dixon notched a solo sack in the third quarter.
- P Barney Amor landed two punts inside the 20 and hit two punts of 50 or more yards.

#### TOP RECEIVERS (REC-YDS-TD)

Penn State-Washington, Parker 4-60; Wallace III, Harrison 4-35; Tinsley, Mitchell 3-27-1; Evans, Omari 2-30-1; Lambert-Smith, KeAndre 2-26; Saunders, Kalen 2-21; Dottin, Jaden 2-14; Ford, Devyn 2-13; Meiga, Malick 2-12; Dinkins, Khalil 1-28-1; Allen, Kaytron 1-22. Ohio-Wiglusz, Sam 4-23; Bostic, James 3-31; Walton, Ty 3-22; Bangura, Sieh 2-35; Rourke, Kurtis 1-17; McCormick, Nolan 1-14; Jones, Jacoby 1-12; Foster, Tyler 1-5; Burton, Alec 1-5.

#### TOP TACKLERS (UA-A-T)

Penn State-Elsdon, Tyler 3-3-6; DeLuca, Dominic 5-0-5; Brown, Ji'Ayir 4-1-5; Carter, Abdul 2-3-5; Jacobs, Curtis 1-4-6; Winston Jr., Kevin 2-1-3; Miller, Cam 1-2-3; Dennis-Sutton, Dani 2-0-2; Dwyer, Robbie 2-0-2; Dixon, Johnny 1-1-2; Jaylen Reed 1-1-2.

Ohio-Gregory, John 3-3-6; Houston, Bryce 3-3-6; Drake, Tariq 5-0-5; Williams Jr., Adonis 4-1-5; Thompson, Keye 4-1-5; Cox, Torrie 3-1-4; Sanders, Zack 3-1-4; McCrory, Jack 3-1-4; Johnson, Ben 2-1-3; Caesar, Kai 1-2-3; Kelly, Kyle 1-2-3.



SCORING SUMMARY								
	1	2	3	4	OT	F		
PSU	7	7	17	10	-	41		
AUB	З	З	0	6	-	12		
1st	8:20 Carlson, Ai	AUB nders 31 y	d field goal		9-33/4	4:48/0-3		
	4:21 Clifford, Se	PSU ean 7 yd ru	sh (Pinega	r kick)		3:59/7-3		
2nd			d field goal			5:14/7-6		
	1:46 Allen, Kay	PSU tron 3 yd r	ush (Pinega	ar kick)	11-68/5			
3rd	12:16 Singleton,	PSU Nicholas 1	l yd rush (P	'inegar kick	:)	:07/21-6		
	9:27 Pinegar, Ja	PSU 1ke 48 yd f	ield goal		4-(-1)/1:	:09/24-6		
	1:07 Allen, Kay	PSU tron 6 yd r	ush (Pinega	ar kick)	6-48/3	:07/31-6		
4th	14:27 Hunter, Ja	AUB rquez 22 y	d pass from	n Ashford, F		0/31-12 h failed)		
	12:03 Singleton,	PSU Nicholas S	54 yd rush (	Pinegar kio	4-75/2:0 :k)	4/38-12		
	5:21 Pinegar, Ja	PSU 1ke 22 yd f	ield goal		9-65/5:4	7/41-12		

# **TEAM STATS**

	PSU	AUB
First Downs	19	23
Rushing Yards	245	119
Passing Yards	232	296
Passing (C-A-Int)	17-23-0	21-38-2
Total Offense	477	415
Plays	62	74
Fumbles (#-Lost)	2-0	3-2
Penalties (#-Yards)	9-80	7-61
Possession Time	30:22	29:38
3rd-Down Conv.	5-11	5-14
Red Zone	5-5	2-4
Touchdowns	5	1
Field goals	2	2
OTHER		2.20

Time of Game	3:28
Auburn	2-1, 0-0 SEC
Penn State	3-0, 1-0 Big Ter

# **GAME** RECAP

AUBURN, Ala. - The No. 22/23 Penn State football team exploded in the second half to earn a 41-12 win over Auburn on Saturday in Jordan-Hare Stadium. The Nittany Lions scored 17 unanswered points in the third quarter and outscored the Tigers, 27-6, in the second half.

GAME 3 **PENN STATE VS. AUBURN** 

A balanced Penn State offense earned 477 total yards, including 245 on the ground and 232 through the air. Freshman Nicholas Singleton went over the 100-yard rushing mark for the second-straight game, tallying 124 yards and two touchdowns on 10 carries. Singleton had a 54-yard touchdown run and another 53-yard run. Fellow freshman Kaytron Allen added 52 yards and two touchdowns on the ground. Sean Clifford completed 14-of-19 passes for 178 yards and had a 7-yard touchdown run to go with a 25-yard reception.

The Penn State defense forced four takeaways, including two fumbles and two interceptions. The Nittany Lions recorded 11 tackles for loss and six sacks. Abdul Carter led Penn State with six tackles, including a sack, and a forced fumble. Ji'Ayir Brown added five tackles, a sack, a forced fumble and an interception. Adisa Isaac tallied three tackles for loss and a sack, while Chop Robinson registered a sack, a forced fumble and a fumble recovery. Zakee Wheatley made his first career interception.

Auburn threw for 296 yards. TJ Finley passed for 152 yards, while Robby Ashford had 144 yards and a touchdown. Jarguez Hunter had a 22-yard touchdown reception. Owen Pappoe led the Tigers with six tackles and a forced fumble.

#### HOW IT HAPPENED

Auburn got on the board with a 31-yard field goal by Anders Carlson. The Tigers led 3-0 with 8:20 to go in the opening quarter.

The Nittany Lions responded with a 9-play, 75-yard drive that ended with a 7-yard touchdown rush by Clifford. Allen had a 16-yard carry, while Mitchell Tinsley came up with two key catches on the drive, including a 34yard reception, to setup the Nittany Lions at the 7-yard line. Penn State led 7-3 with 4:21 remaining in the first quarter.

Wheatley came up with a key interception to end a potential Auburn scoring drive in the first quarter. On 3rd-and-6 at the Penn State 28-yard line, Finley was flushed out of the pocket and fired a throw that was caught by a diving Wheatley

Auburn cut its deficit to one with a field goal in the second quarter. A 12play, 67-yard drive ended with a 22-yard kick by Carlson. The Nittany Lions held a 7-6 advantage with 6:59 left in the second quarter.

The Nittany Lions extended their lead on a 3-yard touchdown rush by Allen in the second quarter. The drive was highlighted by a 25-yard pass from KeAndre Lambert-Smith to Clifford to setup Penn State inside the Auburn 10. Penn State led 14-6 with 1:46 remaining in the first half.

Another key takeaway led to a Penn State field goal in the third quarter. After a strip-sack by Brown, and a fumble recovery by Robinson, Penn State took over at the Auburn 30-yard line. Jake Pinegar converted a 48-yard kick.

Penn State took advantage of an interception by Brown to add another score late in the third quarter. A 27-yard return by Brown, and an Auburn penalty, set up Penn State at the Auburn 48-yard line. Parker Washington hauled in 26- and 17-yard passes from Clifford to setup a 6-yard touchdown run by Allen.

Auburn responded with a 22-yard touchdown reception by Hunter, from Ashford, to finish a 6-play, 65-yard drive. Auburn's two-point conversion attempt was no good.

Penn State answered with a 54-vard touchdown run by Singleton. The Nittany Lions tallied the final score of the day, a 22-yard field goal by Pinegar.

# **INDIVIDUAL STATISTICS**

#### RUSHING (ATT-YDS-TD)

Penn State-Singleton, Nicholas 10-124-2; Allen, Kaytron 9-52-2; Ford, Devyn 7-37; Lee, Keyvone 4-18; Clifford, Sean 6-15-1; Veilleux, Christian 1-3; TEAM 2-(-4).

Auburn-Bigsby, Tank 9-39; Ashford, Robby 11-29; Finley, TJ 9-21; Hunter, Jarguez 5-16; Jackson, Shedrick 1-12; Alston, Damari 1-2.

#### PASSING (CMP-ATT-TD-INT-YDS)

Penn State-Clifford, Sean 14-19-0-0-178; Allar, Drew 2-2-0-0-29; Lambert-Smith, KeAndre 1-1-0-0-25; Veilleux, Christian 0-1-0-0-0. Auburn-Finley, TJ 11-19-0-1-152; Ashford, Robby 10-19-1-1-144.

# Notes

87,451

- The Nittany Lions are 25-24 all-time against current members of the SFC
- Penn State earned the Big Ten's first sweep of a home-andhome series against an SEC opponent since Northwestern in 2010 and 2012 against Vanderbilt.
- The Nittany Lions earned the Big Ten's first road win against an SEC opponent since Purdue's 35-3 win at Missouri in 2017.
- The Nittany Lions' 29-point win is the second-largest margin of victory for a Big Ten team in a road game against an SEC opponent, behind only Purdue's win over Missouri.
- Penn State's 29-point margin was the Big Ten's sixth win over an SEC team by 29 or more points and the third in a regular season game. Penn State also had a 29-point win (43-14) over Auburn in the 1996 Outback Bowl.
- It marked Auburn's largest margin of defeat in a non-conference home game since 1982 (41-7 loss to Nebraska).
- Penn State finished with 245 yards rushing. Since 2014, the Nittany Lions have gone over 200 rushing yards 35 times (30-5 in those games).
- Penn State had five rushing touchdowns in a game for the first time since the 2019 Cotton Bowl vs. Memphis.
- The Nittany Lions had two freshmen running backs (Kaytron Allen and Nicholas Singleton) each score two touchdowns. Since at least 2000, they are the only Penn State freshmen to both score two rushing touchdowns in a game.
- WR KeAndre Lambert-Smith completed a 25-yard pass to QB Sean Clifford in the second quarter.
- With runs of 54 and 53 yards, RB Nicholas Singleton now has five runs of 40+ yards this season and three over 50 yards. He leads the country in 40+ yard runs this season.
- Through three games this season, Singleton has 334 rushing yards. Since 2000, only Larry Johnson (362, 2002) has more rushing yards through the first three games of a season.
- Since 2000, Singleton has the most rushing yards by a Penn State freshman through the first three games of a season.
- The Nittany Lions forced two fumbles and two interceptions. Penn State had four takeaways in a game for the first time since the Michigan State game in 2019.
- Penn State recorded 11 tackles for loss and six sacks. The Nittany Lions registered 10 or more tackles for loss for the 26th time since 2014
- S Ji'Ayir Brown tallied five tackles (four solo), a sack, a forced fumble and an interception.
- DE Adisa Isaac recorded a career-high three tackles for loss, including a sack early in the third quarter.
- S Zakee Wheatley recorded his first career interception in the first quarter.
- Pinegar accounted for 11 points on the day. He now has 273 career points, moving into fifth all-time at Penn State. He moved past Sam Ficken (271; 2011-14).

#### TOP RECEIVERS (REC-YDS-TD)

Penn State-Strange, Brenton 6-80; Washington, Parker 4-58; Tinsley, Mitchell 3-47: Lambert-Smith 2-16: Clifford, Sean 1-25: Ford, Devvn 1-6.

Auburn-Johnson, Ja'Varrius 6-73; Jackson, Shedrick 4-76; Hunter, Jarquez 3-37-1; Bigsby, Tank 2-38; Johnson Jr., Malcolm 2-28; King, Landen 1-24; Moore, Koy 1-13; Fromm, Tyler 1-5; Shenker, John Samuel 1-2.

#### TOP TACKLERS (UA-A-T)

Penn State-Carter, Abdul 6-0-6; Wilson, Marquis 4-2-6; Brown, Ji'Ayir 4-1-5; King, Kobe 4-1-5; Elsdon, Tyler 4-0-4; Reed, Jaylen 3-0-3; Hardy, Daequan 3-0-3; Isaac, Adisa 3-0-3; Jacobs, Curtis 2-1-3; Porter Jr., Joey 2-0-2; Tarburton, Nick 2-0-2; Sutherland, Jonathan 2-0-2.

Auburn-Pappoe, Owen 4-2-6; Riley, Cam 4-2-6; Leota, Eku 5-0-5; James, DJ 4-1-5; Wooden, Colby 4-1-5; Hall, Derick 2-3-5; Scott, Keionte 2-2-4; Jones, Jayson 2-1-3; Puckett, Zion 2-1-3; Steiner, Wesley 2-1-3; Bridges, Cavden 2-1-3.



# GAME 4 <u>penn state vs. central michigan</u>

# BEAVER STADIUM | BTN | 9/24/22 | 106,624



SCORING SUMMARY						
	1	2	3	4	OT	F
СМИ	0	14	0	0	-	14
PSU	14	7	6	6	-	33
1st	8:42 Tinsley, Mi	PSU tchell 5 vd	pass from	Clifford, So		4:56/7-0 ar kick)
	6:38	PSU				:11/14-0
	Strange, B	renton 4 yo	l pass from	n Clifford, S	ean (Pineg	ar kick)
2nd	12:39	CMU			11-45/4	:31/14-7
	Hogan, Fin	in 2 yd pass	s from Rich	ardson, Da	aniel (Rolst	on kick)
	6:25	CMU			9-67/3:2	1/14-14
	Wilson, Joe	el 14 yd pa	ss from Ric	hardson, [	aniel (Rols)	ton kick)
	1:58	PSU			5-34/1:3	8/21-14
	Allen, Kayt	tron 14 yd i	ush (Pineg	gar kick)		
3rd	11:55	PSU			2-7/0:4	5/27-14
	Strange, Brenton 3 yd pass from Clifford, Sean (Pinegar kick blocked)					
4th	14:43	PSU			4-52/1:2	2/33-14
	Clifford, Se	an 1 yd rus	ih (Pass fai	iled)		

# TEAM STATS

	CMU	PSU
First Downs	20	21
Rushing Yards	88	166
Passing Yards	275	237
Passing (C-A-Int)	29-52-2	24-39-0
Total Offense	363	403
Plays	75	71
Fumbles (#-Lost)	2-2	0-0
Penalties (#-Yards)	8-80	5-45
Possession Time	29:33	30:27
3rd-Down Conv.	5-15	5-13
Red Zone	2-4	5-6
Touchdowns	2	5
Field goals	0	0
OTHER		
Time of Game		3:24
Penn State		4-0, 1-0 Bia Ten

Penn State	4-0, 1-0 Big Ten
Central Michigan	1-3, 0-0 MAC

### **GAME** RECAP

UNIVERSITY PARK, Pa. – The No. 14/15 Penn State football team used 19 unanswered points to defeat Central Michigan, 33-14, Saturday afternoon at Beaver Stadium. Freshman running back Kaytron Allen recorded his first career 100-yard rushing game, racking up 111 and a touchdown on just 13 carries.

The Nittany Lions notched 166 rushing yards, averaging 5.2 yards per carry on the ground. Nicholas Singleton collected 46 yards on 12 attempts, and Sean Clifford had 23 yards and a touchdown on five carries.

Clifford went 22-of-34 passing for 217 yards and three touchdowns. Parker Washington caught a team-high six catches for 64 yards and Brenton Strange had five receptions for 42 yards and two touchdowns.

The Nittany Lions had a 4-0 turnover advantage, producing two interceptions and two fumbles. Pl Mustipher had a team-high six tackles, and Dani Dennis-Sutton picked up a game-high two sacks. Kalen King broke up a game-high four passes along with a forced fumble and fumble recovery. Johnny Dixon and Zakee Wheatley each recorded an interception.

The Chippewas' quarterback Daniel Richardson went 26-45 for 235 yards, two touchdowns and two interceptions. Carlos Carriere collected a game-high 111 receiving yards on 11 catches. Lew Nichols III rushed for 68 yards on 13 carries.

#### **HOW IT HAPPENED**

The Nittany Lions produced the game's first score on a Mitchell Tinsley 5-yard touchdown reception with 8-42 left in the first quarter. Forcing a threeand-out after the kickoff, Penn State went 59 yards on nine plays in 4:56 in their first possession. Clifford went three-for-three for 47 yards on the drive, including a 27-yard throw to Washington on the first play.

Penn State needed just three plays on its next drive for a second touchdown, a 4-yard reception from Strange with 6:38 remaining in the opening quarter. Zakee Wheatley put the ball on Central Michigan's 15-yard line after returning an interception 34 yards, which was aided by Ji'Ayir Brown hitting the quarterback on his throw.

Central Michigan got on the board with a 2-yard touchdown catch from Finn Hogan on fourth-and-goal with 12:39 left in the second quarter. The Chippewas converted three third downs for first downs on the 11-play, 45yard drive.

The game was tied up with 6:25 remaining in the first half, as Richardson hit Joel Wilson for a 14-yard touchdown pass. After getting an incompletion on a Penn State fourth down at the Central Michigan 33-yard line, the Chippewas went all the way down the field on nine plays in 3:23. Richardson threw four completions for 56 yards, including a 20-yarder to Carriere to put Central Michigan in the redzone.

The Nittany Lions took back the lead with 1:58 remaining before halftime on a 14-yard rushing touchdown from Allen. He had three rushes for 33 yards in the five-play, 98-second drive. Washington gave Penn State excellent field position with a 14-yard punt return to Central Michigan's 34-yard line.

Penn State scored three minutes and five seconds into the second half on another short yardage touchdown catch from Strange, this time for 3 yards. The Chippewas gifted the Nittany Lions the ball in excellent field position, muffing a punt that Curtis Jacobs recovered at Central Michigan's seven-yard line.

Clifford ran in for a 1-yard touchdown, 17 seconds into the fourth quarter to make it 33-14. On the drive, Allen had a career-best 37-yard run to get the Nittany Lions into the red zone.

The Nittany Lions tallied the final score of the day, a 22-yard field goal by Pinegar.

# **INDIVIDUAL** STATISTICS

#### RUSHING (ATT-YDS-TD)

Penn State-Allen, Kaytron 13-111-1; Singleton, Nicholas 12-42; Clifford, Sean 5-23-1; Allar, Drew 1-(-6); TEAM 1-(-4). CMU-Nichols, Lew 13-67; Bailey, Myles 1-10; Lukes, Marion 2-9; Bauer, Jase 3-8; Wilson, Joel 1-2; Richardson, Daniel 3-(-8).

#### PASSING (CMP-ATT-TD-INT-YDS)

Penn State-Clifford, Sean 22-34-3-0-217; Allar, Drew 2-5-0-0-20. CMU-Richardson, Daniel 26-45-2-2-235; Bauer, Jase 3-7-0-0-40.

5055

## Notes

- Penn State is now 2-0 all-time against Central Michigan.
- The Nittany Lions are 32-2 all-time against MAC opponents.
- This is the 39th 4-0 start in program history.
- Penn State has scored 30+ points in four straight games to start the season for the first time since 2018 (45 vs. Appalachian State, 51 at Pittsburgh, 63 vs. Kent State, 63 at Illinois).
- Penn State forced four opponent turnovers for the second consecutive game, the first time that the Nittany Lions have forced at least four turnovers in two straight games since forcing four by both Virginia and Navy early in the 2012 season.
- With RB Kaytron Allen's 111-yard rushing performance, Penn State has had two true freshmen running backs post 100-yard games in a single season for the first time since 2019, when Devyn Ford (once) and Noah Cain (twice) each eclipsed the 100-yard plateau.
- With 217 passing yards, QB Sean Clifford earned his 22nd career game with 200 passing yards. He broke a tie with Christian Hackenberg (2013-15) to move into sole possession for second all-time at Penn State.
- WR Mitchell Tinsley hauled in a 5-yard touchdown reception in the first quarter. It was his 21st career touchdown reception and third as a Nittany Lion.
- TE Brenton Strange recorded his first career game with multiple receiving touchdowns, grabbing a 4-yard touchdown pass in the first quarter and a 3-yard TD pass in the third stanza.
- The Nittany Lions recorded two interceptions, including one each by S Zakee Wheatley and CB Johnny Dixon and two fumble recoveries, by LB Curtis Jacobs and CB Kalen King, marking the second-straight game where Penn State has forced four turnovers.
- The Nittany Lions have forced multiple takeaways in a game on 44 occasions since 2014 and twice in 2022 (four takeaways at Auburn).
- Penn State registered 9 pass breakups in the first half and 13 in the game.
- The Nittany Lions recorded double-digit pass breakups in a game for the second time this season. Penn State had 16 pass breakups at Purdue.
- Penn State forced a Central Michigan turnover on downs at the PSU 5 in the third quarter. Kalen King's forced fumble in the fourth quarter resulted in a second red zone stop. Penn State has four red zone stops this season.
- CB Kalen King forced and recovered a fumble in the fourth quarter. It
  was his second career forced fumble and first career fumble recovery.
- S Zakee Wheatley intercepted a pass in the first quarter and returned it 34 yards. It was Wheatley's second career interception and third takeaway this season.
- CB Johnny Dixon intercepted a pass late in the second quarter. It was his second career interception and first as a Nittany Lion.
- DE Dani Dennis-Sutton notched a career-high two sacks in the fourth quarter.
- P Barney Amor landed three punts on or inside the 10, giving him 10 punts inside the 20 this season.
- LB Curtis Jacobs recovered a fumble on a muffed punt in the third quarter. It was his first career fumble recovery.

#### TOP RECEIVERS (REC-YDS-TD)

Penn State-Washington, Parker 6-64; Strange, Brenton 5-42-2; Tinsley, Mitchell 4-51-1; Wallace III, Harrison 2-39; Clifford, Liam 2-19; Johnson, Theo 1-11; Allen, Kaytron 1-7; Lambert-Smith, KeAndre 1-4; Singleton, Nicholas 1-0; Ford, Devyn 1-0. CMU-Carriere, Carlos 11-111; Wilson, Joel 5-59-1; Nichols, Lew 4-16; Koenigsknecht, Noah 3-41; Hogan, Finn 2-8-1; Bailey, Myles 1-20; Brewer, Kenny 1-10; Lukes, Marion 1-10; McGaughy, Jalen 1-0.

#### TOP TACKLERS (UA-A-T)

Penn State-Mustipher, PJ 3-3-6; Carter, Abdul 4-1-5; Wheatley, Zakee 4-1-5; Porter, Jr., Joey 2-3-5; King, Kalen 3-1-4; Brown, Ji'Ayir 3-1-4; Jacobs, Curtis 3-0-3; DeLuca, Dominic 3-0-3; Reed, Jaylen 2-1-3; King, Kobe 1-2-3; Elsdon, Tyler 2-0-2; Dennis-Sutton, Dani 2-0-2; Buddin, Jamari 2-0-2. CMU-Moretti, Kyle 6-2-8; Kent Jr., Ronald 5-2-7; Whiteside, Justin 3-4-7; Incoom, Thomas 4-1-5; Jones, Trey 3-2-5; Cochran, Dakota 4-0-4; Kent, Donte 3-1-4; Davis, Jayden 2-2-4; Whiteside, John Wesley 3-0-3; Apsey, Nick 1-2-3; Brown Lawai'a 1-1-2; Jackson, Irone 0-2-2.



# BEAVER STADIUM | BTN | 10/1/22 | 105,524

		1000				10
SCORING SUMMARY						
	1	2	3	4	OT	F
NU	0	0	7	0	-	7
PSU	7	7	0	З	-	17
1st	0:15	PSU			5-60/1	1:44/7-0
Strange, Brenton 20 yd pass from Clifford, Sean (Pinegar kick)						
2nd	5:02	PSU			7-45/3:	47/14-0
Singleton, Nicholas 2 yd rush (Pinegar kick)						
3rd	2:10	NU			9-82/3:	13/14-7
Gill, Jacob 47 yd pass from Hilinski, Ryan (Stage kick)						
4th	14:29	PSU			7-54/2:	41/17-7
	Pinegar, J	ake 38 yd fi	eld goal			

# **TEAM STATS**

	NU	PSU
First Downs	12	21
Rushing Yards	31	220
Passing Yards	210	140
Passing (C-A-Int)	15-37-1	10-20-1
Total Offense	241	360
Plays	65	78
Fumbles (#-Lost)	3-2	4-4
Penalties (#-Yards)	2-10	7-55
Possession Time	22:32	37:28
3rd-Down Conv.	4-16	4-15
Red Zone	0-1	3-3
Touchdowns	1	2
Field goals	0	1
OTHER		
Time of Game		3:20
Penn State		5-0, 2-0 Big Ten
NL AL A		4 4 4 4 D' T

	. 4
Penn State 5-0, 2-0 Big	Te
Northwestern 1-4, 1-1 Big	Te

# **GAME** RECAP

UNIVERSITY PARK, Pa. - No. 11/12 Penn State defeated Northwestern, 17-7, in its Big Ten home-opener on a soggy day in Beaver Stadium Saturday.

**GAME 5 PENN STATE VS. NORTHWESTERN** 

The Nittany Lions' defense set the tone in the victory with five three-and-outs on Northwestern's first five possessions, a feat which has not occurred against a Big Ten opponent since 2011. The unit recovered two fumbles, grabbed an interception and forced three fourth quarter turnover-on-downs, including a fourth-and goal stand at the 1-yard line with 11:51 left in regulation. Penn State was extremely successful in stopping the run, limiting the Wildcats to 31 yards on 28 carries. Penn State held Northwestern to zero or negative yards on 14 of 28 carries.

Penn State has forced 11 turnovers in the last three games, the most in any three-game stretch since forcing 13 in 1996 (five vs. Northwestern, five vs. Michigan, three vs. Michigan State).

PJ Mustipher had a team-high eight tackles, with four solo, including the one on Northwestern quarterback Ryan Hilinski on fourth down for the goal-line stand. Ji'Ayir Brown notched the interception and a team-high five solo tackles, including one for loss.

Nicholas Singleton rushed for 87 yards and a touchdown on 21 carries, while Kaytron Allen had 86 yards on 21 attempts. Sean Clifford was 10-of-20 for 140 passing yards and a touchdown. Wide receiver Parker Washington recorded team highs of four catches and 73 receiving yards. Tight end Brenton Strange had a 20-yard touchdown reception.

Hilinski went 15-of-37 for 210 passing yards and a touchdown to pace the Wildcats. Jacob Gill had a 47-yard touchdown grab.

#### **HOW IT HAPPENED**

The Nittany Lions got on the board first with a 20-yard Brenton Strange touchdown reception with 15 seconds left in the first guarter. Penn State needed just four plays to cover 60 yards for the score. Keyvone Lee had two carries for 15 yards, and Washington notched a 13-yard reception. The drive began at the Penn State 40yard line after Brown's interception.

Penn State doubled its lead on a 2-yard rushing touchdown from Singleton with 5:02 remaining in the first half. Singleton led a grinding seven-play, 45-yard drive in 3:47. He had five carries for 22 yards and an 11-yard reception. Lee converted a fourth-and-one with a 7-yard carry.

Northwestern got on the board with 2:10 left in the third guarter, as Gill caught a 47-yard touchdown reception. Starting from its own 18-yard line, the Wildcats used nine plays to score in 3:13.

Penn State responded with a 38-yard field goal from Jake Pinegar 31 seconds into the fourth guarter on a seven-play, 54yard drive in 2:41. Clifford hit Washington on a 43-yard pass on the second play, the longest play of the game for the Nittany Lions. Allen followed with a 13-yard rush to put the team in field goal position.

# **INDIVIDUAL STATISTICS**

#### RUSHING (ATT-YDS-TD)

Penn State-Singleton, Nicholas 21-87-1; Allen, Kaytron 21-86; Lee, Keyvone 10-40; Clifford, Sean 3-13; TEAM 3-(-6).

Northwestern-Hull, Evan 11-45; Tyus III, Anthony 2-6; Washington, Malik 1-0; Porter, Cam 7-(-5); Hilinski, Ryan 4-(-10); TEAM 1-(-5).

5055

# PASSING (CMP-ATT-TD-INT-YDS)

Penn State-Clifford, Sean 10-20-1-1-140. Northwestern-Hilinski, Ryan 15-37-1-1-210.

#### TOP RECEIVERS (REC-YDS-TD)

Penn State-Washington, Parker 4-73; Tinsley, Mitchell 2-16; Strange, Brenton 1-20-1; Wallace III, Harrison 1-12; Singleton, Nicholas 1-11; Johnson, Theo 1-8.

Northwestern-Navarro, Donny 4-55; Washington, Malik 4-42; Lang, Marshall 3-34; Hull 3-32; Gill, Jacob 1-47-1.

#### TOP TACKLERS (UA-A-T)

Penn State-Mustipher, PJ 4-4-8; Brown, Ji'Ayir 5-1-6; Ellis, Keaton 4-0-4; Robinson, Chop 2-2-4; Wheatley, Zakee 3-0-3; Reed, Jaylen 2-1-3; Sutherland, Jonathan 2-1-3; Wilson, Marguis 2-0-2; King, Kalen 2-0-2; King, Kobe 2-0-2; Carter, Abdul 1-1-2; Beamon, Hakeem 0-2-2.

Northwestern-Mueller, Xander 8-6-14; Gallagher, Bryce 6-6-12; Mitchell, Cameron 9-2-11; Heard II, Rod 5-2-7; Lewis, Jeremiah 4-3-7; O'Rourke, Devin 2-2-4; Holmes, Taishan 2-2-4; Pate, Jaylen 3-0-3; Metz, Greyson 1-2-3.

#### Notes

- Penn State is now 15-5 all-time against Northwestern
- The Nittany Lions have won eight of the last 10 matchups against the Wildcats
- The Nittany Lions are 5-0 to start the season for the 32nd time in program history.
- Penn State had 37:28 of possession, the most for the Nittany Lions since having 40:22 in the 2020 season opener at Indiana.
- QB Sean Clifford connected with Brenton Strange for a 20-yard score in the first quarter
- RB Nicholas Singleton scored on a 2-yard run in the second quarter. It was Singleton's fifth rushing touchdown this season.
- Since 2000, only Noah Cain (8; 2019), Saquon Barkley (7; 2015) and Ricky Slade (6; 2018) have more rushing touchdowns in their freshman season than Singleton's five scores.
- TE Brenton Strange had a 20-yard touchdown catch in the first quarter for this third receiving touchdown in the last two games.
- · Penn State held Northwestern to just 31 yards rushing, the fewest rushing yards allowed since giving up (minus-19) yards to Purdue in 2019.
- Penn State held Northwestern without a first down in the first quarter. It was the first time Penn State held an opponent without a first down in a guarter since Michigan in 2021 (first quarter).
- Penn State forced a three-and-out on Northwestern's first five drives. This marks the most consecutive three-and-outs to start a game since forcing seven against Idaho (8/31/19).
- The five three-and-outs to start the game are also the most against a Big Ten foe since holding Illinois to six consecutive three-and-outs in 2011.
- · Penn State held Northwestern to zero or negative yards on 14 of the Wildcats' 28 rushes.
- DE Nick Tarburton recorded a sack, giving the Nittany Lions 10 players who have recorded at least one sack this season.
- S Ji'Ayir Brown intercepted a pass in the first quarter and returned it 30 yards. It was Brown's eighth career interception and second this season.
- P Barney Amor landed four punts inside the 20, giving him a total of 14 punts inside the 20 this season.
- Of the four punts inside the 20, three (7-, 4-, 8-yard lines) were inside the 10

# GAME 6

PENN STATE VS. MICHIGAN

#### MICHIGAN STADIUM | FOX | 10/15/22 | 110,812



SCO	DRIN	G SU	MM	ARY		
	1	2	3	4	OT	F
PSU	0	14	З	0	-	17
	6	10	15	10	-	41
1st	9:43 Moody, Ja	MICH ke 29 yd fie	ld goal			5:17/0-3
	1:25	MICH ke 24 yd fie				5:10/0-6
2nd	8:29 Corum, Bla	MICH ake 1 yd rus	sh (Moody	kick)	13-70/6:	
	6:11 Allen, Kay	PSU tron 1 yd ru	ısh (Pinega	ar kick)		18/7-13
	4:27 Jacobs, Cu	PSÚ rtis 47 yd ir	nterceptior	n return (Pi		-/14-13
	0:02 Moody, Ja	MICH ke 23 yd fie	eld goal		11-60/1:3	-,
3rd	13:15 Pinegar, Ja	PSÚ ake 27 yd fi	eld goal		9-70/1:3	
	11:12 Edwards, I	MIĆH Donovan 67	7 yd rush (E	Bell pass fro	4-81/1:5 om McCart	
	7:20 Corum, Bla	MICH ake 61 yd ru	ush (Mood	y kick)	1-61/0:1	
4th		MICH ke 37 yd fie	ld goal		15-48/9:2	
	5:03 Edwards, I	MICH Donovan 3 y	yd rush (M	oody kick)	6-47/4:0	3/17-41

#### TEAM STATS

	PSU	MICH
First Downs	10	28
Rushing Yards	111	418
Passing Yards	157	145
Passing (C-A-Int)	12-29-0	17-24-1
Total Offense	268	563
Plays	51	79
Fumbles (#-Lost)	0-0	2-0
Penalties (#-Yards)	5-55	9-61
Possession Time	18:04	41:56
3rd-Down Conv.	4-12	11-17
Red Zone	2-2	6-6
Touchdowns	2	4
Field goals	1	4
OTHER		
Time of Game		3:24

Time of Game	3:24
Penn State	5-1, 2-1 Big Tei
Michigan	7-0, 4-0 Big Tei

## **GAME** RECAP

ANN ARBOR, Mich. — The No. 10/10 Penn State football team dropped its first contest of the 2022 campaign by a score of 41-17 to No. 5/4 Michigan in Michigan Stadium on Saturday afternoon.

The Nittany Lions' defense held the Michigan offense to field goals on three of its four trips inside the red zone in the first half. It also recorded one of two Penn State touchdowns on the day, when Curtis Jacobs picked off a tipped pass and took it all the way to the end zone for a score. However, the Wolverine rushing attack gained significant momentum in the second half, with two 60-plus-yard touchdown runs by Donovan Edwards and Blake Corum, respectively, inflating the Michigan lead.

Penn State did its best to keep pace with the Wolverines, however only one offensive touchdown and one field goal on 268 yards of offense proved not enough.

On the defensive side of the ball, the Nittany Lions were led by Ji'Ayir Brown's nine total tackles, all of which came in the first half. His performance was highlighted by an impressive one-arm tackle-for-loss inside the fiveyard line to keep Michigan out of the end zone in the first half. Coziah Izzard pitched in with Penn State's only sack of the day, as the Wolverine rushing attack diverted attention away from the quarterback.

Offensively, a few big plays resulted in scoring drives for the Nittany Lions, including a 62-yard run from Sean Clifford and a 48-yard reception for Harrison Wallace III, but Penn State struggled to push the ball downfield for the majority of the game.

#### **HOW IT HAPPENED**

On the first possession of the game, Michigan took the ball deep into Penn State territory before the Nittany Lion defense stymied the drive and forced the Wolverines to a 29-yard field goal.

After a Penn State three-and-out, the Wolverines took over at their own 17 and strung together a 13-play, 77-yard drive that the Nittany Lions stopped in the red zone once again to force another field goal that put Michigan up 6-0 with 1:25 left in the first quarter.

In the Wolverines' first drive of the second quarter, Corum punched in a 1-yard touchdown to put his team up 13-0. The Nittany Lions broke through with 6:11 left in the second quarter as

The Nittany Lions broke through with 6:11 left in the second quarter as Kaytron Allen burst through the line for a touchdown run on a fourth-andgoal play from inside the 1yard line. The drive was highlighted by a 62-yard scamper by Clifford.

With 4:27 left in the second quarter and the Wolverines driving down the field, Chop Robinson tipped a pass at the line of scrimmage that was picked off by Curtis Jacobs and returned 47 yards to the house for a Penn State score. The pick-six was Jacobs' first as a Nittany Lion and gave Penn State a 14-13 advantage, its first of the game. Penn State's red zone defense kept the Wolverines out of the end zone for

Penn State's red zone defense kept the Wolverines out of the end zone for the third time in the game, as Michigan settled for a 23-yard field goal. The Nittany Lions entered the break down, 16-14. Clifford came out firing in the second half and led a nine-play scoring drive

Clifford came out firing in the second half and led a nine-play scoring drive that was highlighted by a 16-yard dot to Mitchell Tinsley and a 48-yard pass to Harrison Wallace III. Jake Pinegar converted a 27-yard field goal with 13:15 left in the third quarter to give the Nittany Lions a 17-16 lead.

The Wolverines answered right back, as Donovan Edwards exploded for a 67-yard rushing touchdown. Michigan converted its two-point conversion attempt as well, resulting in a 24-17 lead.

After a Sean Clifford pass fell incomplete on fourth down, Blake Corum sped through the middle for a 61-yard score to extend the Wolverines' lead to 31-17 with 7:20 remaining in the third quarter.

Michigan tacked on three more points on a 37-yard field goal with 11:00 to go in the fourth and added another touchdown with 5:03 to play on Donovan Edwards' second touchdown run of the day to go ahead, 41-17.

## **INDIVIDUAL** STATISTICS

#### RUSHING (ATT-YDS-TD)

Penn State-Clifford, Sean 6-74; Singleton, Nicholas 6-19; Allen, Kaytron 6-18-1; Lee, Keyvone 1-6; Allar, Drew 2-(-3); TEAM 1-(-1). Michigan-Edwards, Donovan 16-173-2; Corum, Blake 28-166-2; McCarthy, J.J. 7-57; Stokes, C.J. 4-22.

#### PASSING (CMP-ATT-TD-INT-YDS)

Penn State-Clifford, Sean 7-19-0-0-120; Allar, Drew 5-10-0-0-37. Michigan-McCarthy, J.J. 17-24-0-1-145.

5055

#### Notes

- Penn State is now 10-16 all-time against Michigan.
- Penn State is 13-18 all-time in regular season games between Top-10 teams.
- QB Sean Clifford went over the 10,000-career total yard mark. He now has 10,027 career total yards (8,989 passing, 1,038 rushing)
- Clifford had a 62-yard run in the second quarter, a career-long run. His previous longest rush was 58 yards vs. Buffalo in 2019.
- On the 62-yard run, Clifford surpassed the 1,000-career rushing yard mark. He became the third PSU quarterback to reach the 1,000 rushing yard mark, joining Trace McSorley (1,697; 2015-18) and Michael Robinson (1,637; 2002-05). Clifford now has 1,038 career rushing yards (came into game with 964).
- Clifford is the 47th Nittany Lion to reach 1,000 career rushing yards.
- On a 9-yard completion to Brenton Strange, Clifford recorded his 694th career completion, moving past Christian Hackenberg (693; 2013-15) for second all-time at Penn State. He now has 699 career completions.
- RB Kaytron Allen scored on a 1-yard run in the second quarter. It was his fourth career rushing touchdown.
- Penn State has now forced 13 takeaways this season (seven fumble recoveries, six interceptions).
- LB Curtis Jacobs recorded a 47-yard pick-six in the second quarter. Jacobs' pick-six was Penn State's first since Daequan Hardy's 17-yard pick-six at Michigan State in 2021.
- With DT Coziah Izzard's sack in the fourth quarter, 11 different Penn State players have recorded at least one sack this season.
- S Ji'Ayir Brown finished the game with nine tackles (four solo) with a tackle for loss.
- · Brown made seven tackles in the first quarter.
- DE Chop Robinson notched a career-high five tackles (four solo).
- S Jaylen Reed recorded a career-best four tackles.
- Izzard posted two tackles for loss, including a solo sack in the fourth quarter. It was his third career sack.
- K Jake Pinegar now has 286 career points. With five on the day, he moved past Craig Fayak (282; 1990-93) for third all-time at Penn State.
- P Barney Amor landed a 50-yard punt at the Michigan 17 in the first quarter.

#### TOP RECEIVERS (REC-YDS-TD)

Penn State-Tinsley, Mitchell 5-57; Washington, Parker 3-33; Wallace III, Harrison 2-57; Strange, Brenton 1-9; Allen, Kayron 1-1. Michigan-Bell, Ronnie 5-39; Wilson, Roman 4-29; Johnson, Cornelius 3-43; Corum, Blake 3-15; Edwards, Donovan 1-21; Anthony, Andrel 1-(-2).

#### TOP TACKLERS (UA-A-T)

Penn State-Brown, Ji'Ayir 4-5-9; Sutherland, Jonathan 2-5-7; Elsdon, Tyler 1-5-6; Mustipher, PJ 4-2-6; Ellis, Keaton 2-3-5; Carter, Abdul 4-1-5; Jacobs, Curtis 3-2-5; Robinson, Chop 4-1-5; Wheatley, Zakee 3-1-4; Reed, Jaylen 1-3-4; Porter Jr, Joey 3-1-4; King, Kalen 3-0-3; Dennis-Sutton, Dani 2-1-3. Michigan-Moore, Rod 3-2-5; Colson, Junior 0-5-5; Turner, DJ 2-2-4; Smith, Mazi 0-4-4; Morris, Mike 2-2-4; Jenkins, Kris 1-3-4; Johnson, Will 2-0-2; Green, Gemon 1-1-2; Paige, Makari 1-1-2; Benny, Rayshaun 0-2-2.



SCC	DRIN	G SU	MMA	ARY		
	1	2	3	4	OT	F
MINN	r 3	7	0	7	-	17
PSU	0	17	21	7	-	45
1st	1:57 Trickett, M	MINN atthew 35	yd field go	al	4-(-3)/2	2:35/0-3
2nd	13:55 Pinegar, Ja	PSU ake 41 yd fie	eld goal		9-51/3	3:02/3-3
	9:05	PSU				55/10-3
		rler 38 yd pa	ass from Cl	ifford, Sea		
	4:01	PSU				05/17-3
		heo 18 yd p	bass from C	lifford, Se		
	0:32	MINN Aohamed 3	vd ruch (Tr	ickott kiel	9-90/1:2	5/1/-10
3rd	11·59	PSU	yu tusii (ii	ICKEU KIC	4-64/1:0	6/24-10
Jiu		n, Parker 35	vd nass fro	m Clifford		
	6:33	PSU	ya passiroi	in cintora,	7-55/2:3	
		Nicholas 1	6 vd rush (I	Pinegar ki		//51 10
	0:27	PSU			11-67/4:3	9/38-10
	Tinsley, M	itchell 20 yo	d pass from	Clifford,	Sean (Pineg	jar kick)
4th	8:03	MINN			14-68/7:1	
	Spann-Ford	l, Brevyn 2 yo	d pass from I	Kaliakmani		
	6:35	PSU			3-40/1:2	7/45-17
	Singleton,	Nicholas 3	0 yd rush (l	Pinegar ki	ck)	

## **TEAM** STATS

	MINN	PSU
First Downs	16	24
Rushing Yards	165	175
Passing Yards	175	304
Passing (C-A-Int)	9-22-1	24-33-1
Total Offense	340	479
Plays	68	67
Fumbles (#-Lost)	0-0	0-0
Penalties (#-Yards)	8-52	4-35
Possession Time	31:30	28:30
3rd-Down Conv.	2-13	5-11
Red Zone	3-4	3-3
Touchdowns	2	6
Field goals	1	1
OTHER		
Time of Game		3:19
Penn State		6-1, 3-1 Big Ten

Penn State	6-1, 3-1 Big Te
Minnesota	4-3, 1-3 Big Te

## **GAME** RECAP

UNIVERSITY PARK, Pa. - The No. 16/16 Penn State football team (6-1, 3-1 Big Ten) defeated Minnesota (4-3, 1-3 Big Ten), 45-17, Saturday night in front of a raucous Penn State White Out crowd of 109,813 fans.

GAME 7 PENN STATE VS. MINNESOTA

Sean Clifford threw for 295 yards and four touchdowns, while Nicholas Singleton led the rushing attack with 79 yards and two touchdowns on 13 carries, and Kaytron Allen notched 77 yards. Wide receiver Parker Washington recorded seven catches for 70 yards and a touchdown, and tight end Theo Johnson collected 75 yards and a touchdown on five catches.

The Nittany Lion defense stifled the Golden Gophers in the first half, forcing Minnesota to an 0-for-6 start on third downs and 2-for-13 overall on the game. The Gophers entered the game leading FBS in third down conversion percentage (66.2%). The Penn State White Out crowd made its mark on the game, as the Golden Gophers were called for five false start penalties before the break.

Curtis Jacobs recorded a career-high 14 tackles (7 solo), including two for a loss. Ji'Ayir Brown had an interception and seven tackles.

Both sides of the ball excelled after halftime, as Penn State outscored Minnesota, 28-7, in the last two quarters. The Nittany Lions racked up touchdowns on each of their first four drives of the half and finished the game with 479 vards.

#### **HOW IT HAPPENED**

The Golden Gophers got on the board first with a field goal on a drive started by a 37-yard interception return to the Nittany Lions' 14-yard line. Penn State's defense, helped by another false start penalty, pushed Minnesota back 3 yards, forcing the 35-yard field goal.

Jake Pinegar knocked a 41-yard field goal through the uprights to tie the game up just over a minute into the second guarter.

A 22-yard catch-and-run by Singleton set up a 38-yard touchdown pass from Clifford to Tyler Warren with 9:05 left in the second quarter to give the Lions a 10-3 lead.

Penn State scored on its third consecutive drive, once again on a touchdown grab by a tight end. Johnson hauled in the 18-yard pass from Clifford to put the Nittany Lions up 17-3 with 4:01 to play in the first half. The score was keyed by a 30-yard catch by Mitchell Tinsley that put the Nittany Lions just outside the red zone.

Minnesota scored its first touchdown of the contest on a 3-yard run by Mohammed Ibrahim to cut the Penn State lead to 17-10 heading into halftime

Washington hauled in a huge 35-yard touchdown ball with 11:59 left in the third guarter to cap a four-play 64-yard scoring drive to put the Nittany Lions up 24-10.

Penn State's defense capitalized on the momentum and intercepted Minnesota on the ensuing drive. Brown picked off Athan Kaliakmanis at the Penn State 10 and returned the ball 35 yards to set the offense up with a short field. The Nittany Lions offense capitalized on the turnover and excellent field position, as scoring another touchdown via a 16-yard scamper by Singleton for a 31-10 lead.

Mitchell Tinsley became the fourth Nittany Lion to haul in a touchdown catch in the game with his 20-yard score late in the third quarter.

The Gophers manufactured their second touchdown, a 4-yard Brevyn Spann-Ford catch, with 8:03 left.

After Penn State recovered an onside kick, Singleton picked up his second touchdown, a 30-yard rush, to put the Nittany Lions up 45-17.

#### Notes

Penn State is now 10-6 all-time against Minnesota.

- The Nittany Lions hold an 8-6 record in full-stadium Penn State White Outs
- Penn State is 3-2 when wearing its Generations of Greatness uniforms
- Penn State is 73-24-5 in homecoming games, including wins in 14 of the last 17 homecoming contests.
- Penn State's 45 points are its most in a Penn State White Out Game.
- QB Sean Clifford became the career completions leader at Penn State, passing Trace McSorley (720; 2015-18) for the all-time record. Clifford has 722 career completions.
- · Clifford tied a career high with four touchdown passes.
- RB Nicholas Singleton scored on runs of 16 and 30 yards. It was his third game with multiple rushing touchdowns this season.
- WR Parker Washington hauled in a 35-yard touchdown in the third quarter. It was his 11th career touchdown reception and first this season.
- TE Theo Johnson tallied five catches for a career-high 75 vards and a touchdown.
- Penn State held Minnesota to 2-of-13 (15.3 percent) on third down. The Gophers began the game 0-of-6 after entering the game with an FBS-leading 66.2 conversion percentage.
- The Nittany Lions allowed completions on 9-of-22 attempts. Penn State has held three teams under a 50 completion percentage this season (Ohio, 42.5; Northwestern, 40.5; Minnesota 40.9).
- LB Curtis Jacobs registered a career-high 14 tackles, besting his previous mark of 10 vs. Arkansas in the 2022 Outback Bowl.
- S Ji'Ayir Brown recorded an interception in the third guarter and returned it 35 yards. It marked Brown's ninth career interception.
- Since 2000, Brown has the third most career interception return yards (204) at Penn State, trailing only Alan Zemaitis (269; 2003-05) and Anthony Scirrotto (234; 2005-08).
- LB Abdul Carter registered a career-high eight tackles.
- Carter recorded six tackles in the first half.
- DE Adisa Isaac posted a career-high five tackles.
- LB Dominic DeLuca blocked a punt in the third quarter. It was Penn State's first blocked punt since Journey Brown against Buffalo in 2019.

## **INDIVIDUAL STATISTICS**

#### RUSHING (ATT-YDS-TD)

Penn State-Singleton, Nicholas 13-79-2; Allen, Kaytron 15-77; Smith, Tank 4-13; Evans, Omari 1-7; TEAM 1-(-1).

Minnesota-Ibrahim, Mohamed 30-102-1; Kaliakmanis, Athan 7-45; Williams, Bryce 4-11; Potts, Trey 5-7.

#### PASSING (CMP-ATT-TD-INT-YDS)

Penn State-Clifford, Sean 23-31-4-1-295; Allar, Drew 1-2-0-0-9. Minnesota-Kaliakmanis, Athan 9-22-1-1-175.

#### TOP RECEIVERS (REC-YDS-TD)

Penn State-Washington, Parker 7-70-1; Johnson, Theo 5-75-1; Tinsley, Mitchell 4-58-1; Allen, Kaytron 3-13; Singleton, Nicholas 2-28; Warren, Tyler 1-38-1; Wallace III, Harrison 1-17; Strange, Brenton 1-5

Minnesota-Spann-Ford, Brevyn 5-68-1; Brown-Stephens, Michael 2-55; Brockington, Lemeke 1-33; Williams, Bryce 1-19.

#### TOP TACKLERS (UA-A-T)

Penn State-Jacobs, Curtis 7-7-14; Carter, Abdul 3-5-8; Brown, Ji'Ayir 6-1-7; Isaac, Adisa 0-5-5; Elsdon, Tyler 3-0-3; King, Kalen 1-2-3; King, Kobe 1-2-3; Sutherland, Jonathan 1-2-3; Hardy, Daequan 0-3-3; Reed, Jaylen 2-0-2; Katshir, Charlie 2-0-2; Dennis-Sutton, Dani 2-0-2; Vanover, Amin 2-0-2. Minnesota-Sori-Marin, Mariano 7-8-15; Howden, Jordan 4-3-7; Lindenberg, Cody 3-4-7; Bishop, Beanie 4-1-5; Smith, Terell 3-1-4; Rush, Thomas 3-1-4; Nubin, Tyler 3-1-4; Logan-Redding, Jalen 2-2-4; Baugh, Kyler 2-1-3; Dixon, Michael 1-1-2; Carter, Trill 1-1-2.



# GAME 8

PENN STATE VS. OHIO STATE

#### BEAVER STADIUM | FOX | 10/29/22 | 108,433

SCORING SUMMARY								
	1	2	3	4	OT	F		
osu	10	3	З	28	-	44		
PSU	0	14	0	17	-	31		
1st	9:47 Ruggles, N	OSU oah 38 yd f	ield goal		,	5:13/0-3		
	2:48 Williams, N	OSU <sup>'</sup> Aiyan 4 yd i		gles kick)		:54/0-10		
2nd				om Clifford, S	Sean (Pine			
	Lambert-Sn 3:14	<u>nith, KeAndr</u> OSU oah 37 yd f	<u>e 23 yd pas</u>	<u>s from Cliffor</u>	d, Sean (Pin 7-46/3:3	egar kick) 66/14-13		
3rd	0:10	OSU Dah 40 vd fie			6-45/3:0	01/14-16		
4th	9:26 Allen, Kayt	PSU ron 1 yd ru		ar kick)	13-75/5:4			
			- 41 yd rus	h (Ruggles I	(ick)	35/21-23		
	8:17 <u>Stover, Cad</u> 5:49	OSU le 24 yd pa: PSU	ss from St	<u>roud, C.J. (F</u>	luggles kid	)9/21-30 (k) (8/24-30		
		PSU <u>ke 44 yd fie</u> OSU	eld goal			7/24-30		
			<u>7 yd rush</u>	<u>(Ruggles ki</u>	ck)	/-/24-37		
			intercepti	<u>on return (F</u>	Ruggles ki			
			iss from C	lifford, Sear				

#### **TEAM** STATS

	OSU	PSU
First Downs	21	24
Rushing Yards	98	111
Passing Yards	354	371
Passing (C-A-Int)	26-34-0	32-47-3
Total Offense	452	482
Plays	60	80
Fumbles (#-Lost)	1-0	3-1
Penalties (#-Yards)	8-50	6-50
Possession Time	29:34	30:26
3rd-Down Conv.	4-12	6-16
Red Zone	4-5	2-3
Touchdowns	5	4
Field goals	3	1
OTHER		
Time of Game		3:39
Penn State		6-2, 3-2 Big Ten
Ohio State		8-0, 5-0 Big Ten

## **GAME** RECAP

UNIVERSITY PARK, Pa. – The No. 13 Penn State football team (6-2, 3-2 Big Ten) dropped a back-and-forth decision to No. 2 Ohio State (8-0, 5-0 Big Ten), 44-31, in front of a lively crowd of 108,433 fans for the annual Penn State Stripe Out game.

Wide receiver Parker Washington had a career-high 179 receiving yards to become just the second Nittany Lion in program history with two 100-yard receiving games against Ohio State, joining Jahan Dotson.

Quarterback Sean Clifford claimed a pair of Penn State career passing records against the Buckeyes, tossing his 78th career touchdown passes to break Trace McSorley's career mark of 77. Clifford also claimed the Penn State record for career pass attempts, finishing the game with 1,239 to bypass McSorley (1,215; 2015-18) for second place and Christian Hackenberg (1,235; 2013-15) for the top spot.

Clifford threw for 371 yards and three touchdowns, finding Washington for 11 catches, a career best, and a score. KeAndre Lambert-Smith and Kaytron Allen were also on the receiving end of Clifford touchdown passes.

On the defensive side, Ji'Ayir Brown led the Nittany Lions with eight total tackles (6 solo). Johnny Dixon and Abdul Carter both picked up sacks, contributing to Penn State's total of seven tackles for loss.

#### **HOW IT HAPPENED**

The Buckeyes got on the board first with a 38-yard field goal on the game's opening drive. On the ensuing Penn State possession, the Buckeyes tipped a pass at the line of scrimmage and intercepted the ball at the Penn State 47-yard line, but the Nittany Lion defense held firm and the Buckeyes' 53-yard field goal attempt went wide right.

Following another Penn State interception, Ohio State scored on a 4-yard touchdown run by Miyan Williams to put the Buckeyes up 10-0 with 2:48 to go in the first quarter.

Penn State got on the board early in the second quarter on a 58-yard catch-and-run from Sean Clifford to Parker Washington with 11:13 left in the half to cut the Buckeye lead to 10-7. On their next possession, the Nittany Lions found the end zone once again with a 23-yard pass to KeAndre Lambert-Smith to put Penn State up, 14-10.

The Buckeyes answered with a 37-yard field goal to close within one point at 14-13 with 3:14 left in the first half.

The squads exchanged possessions for most the third quarter until the Buckeyes connected on a 40-yard field goal with 0:10 remaining in the third quarter to retake the lead at 16-14.

The Nittany Lions converted a 4th-and-1 play inside their own 10-yard line and Kaytron Allen followed with another fourth-down conversion, this time for a touchdown, to increase the Penn State lead to 21-16 with 9:26 left in the fourth quarter.

A 41-yard touchdown run by TreVeyon Henderson put Ohio State in front again, 23-21, with 8:51 to play in the game. A 24-yard pass from C.J. Stroud to Cade Stover added another touchdown for the Buckeyes, bringing the score to 30-21 with 8:17 to play.

Despite a 27-yard run from Allen on first down, Ohio State's defense held the Nittany Lions to a 44-yard field goal from Jake Pinegar to cut the score to 30-24 with 5:49 remaining.

Another set of back-to-back touchdowns for Ohio State in the final three minutes of the game gave them a 20-point lead. After a 7-yard rushing touchdown for the Buckeye offense, Sean Clifford's first down pass was intercepted by Ohio State's defense and returned for a touchdown. Ohio State's lead increased to 44-24 with 2:42 left in the game.

The Nittany Lions scored the game's final touchdown as Clifford connected with Allen for a 5-yard score to make it 44-31 with 1:12 left.

## **INDIVIDUAL** STATISTICS

#### RUSHING (ATT-YDS-TD)

Penn State-Allen, Kaytron 12-76-1; Singleton, Nicholas 14-45; Clifford, Sean 7-(-10).

Ohio State-Henderson, TreVeyon 16-78-2; Williams, Miyan 2-9-1; Rossie, Mitch 1-8; Stroud, C.J. 6-5; TEAM 1-(-2).

#### PASSING (CMP-ATT-TD-INT-YDS)

Penn State-Clifford, Sean 32-47-3-3-371. Ohio State-Stroud, C.J. 26-33-1-0-354.

## Notes

- Penn State is now 14-24 all-time against Ohio State.
- The Nittany Lions are 6-15 against the Buckeyes when both teams are ranked in the Top 25.
- Penn State's 371 passing yards are tied for the eighth-most in a game in the James Franklin era.
- Penn State's 32 completions are tied for the third-most in a game under Franklin.
- The Nittany Lions' 47 pass attempts are tied for the seventhmost in a game under Franklin.
- QB Sean Clifford threw three touchdown passes on the day, setting the school record for career touchdown passes with 78.
- Clifford's 47 passing attempts on the day give him 1,239 career passing attempts, setting a new school record for career passing attempts.
- Clifford recorded his eighth career 300-yard passing game, finishing the game with 371 passing yards.
- Clifford's 371 passing yards are tied with Christian Hackenberg (2014 vs. Boston College) for the 10th highest single-game total for the Nittany Lions.
- Clifford's 32 pass completions are tied for fifth in a single game with Christian Hackenberg (2014 vs. UCF) and Trace McSorley (2017 vs. Washington).
- RB Kaytron Allen scored on a 1-yard rushing touchdown in the fourth quarter. It was his fifth rushing touchdown of the season.
- WR Parker Washington had a career-high 11 receptions for a career-best 179 receiving yards, including a 58-yard touchdown.
- The 179 receiving yards by Washington are the ninth-highest single-game total at Penn State.
- WR KeAndre Lambert-Smith hauled in a 23-yard touchdown pass in the second quarter. It was his fifth career touchdown reception. He also had a 35-yard grab.
- The Nittany Lions' red-zone stop of the Buckeyes marked the first time this year that Ohio State failed to score when in the red zone.
- Penn State held Ohio State to 98 yards rushing.
- CB Johnny Dixon registered a solo sack late in the second quarter. Dixon forced a fumble on the sack.
- K Jake Pinegar notched seven points on the day (4 PAT, 1 FG), putting him over the 300-career point mark. He now has 302 career points.

#### TOP RECEIVERS (REC-YDS-TD)

Penn State-Washington, Parker 11-179-1; Tinsley, Mltchell 5-24; Brenton Strange 4-13; Lambert-Smith, KeAndre 2-58-1; Johnson, Theo 2-57; Evans, Omari 2-14; Allen, Kaytron 2-13-1; Singleton, Nicholas 1-6; Wallace III, Harrison 1-4; Warren, Tyler 1-4; Clifford, Sean 1-(-1).

Ohio State-Harrison Jr., Marvin 10-185; Stover, Cade 6-78-1; Egbuka, Emeka 6-53; Fleming, Julian 2-27; Rossi, Mitch 1-16; Henderson, TreVeyon 1-(-5).

#### TOP TACKLERS (UA-A-T)

Penn State-Brown, Ji'Ayir 6-2-8; Ellis, Keaton 3-2-5; Porter Jr., Joey 4-0-4; Dixon, Johnny 4-0-4; Carter, Abdul 3-1-4; King, Kalen 2-2-4; Jacobs, Curtis 1-2-3; Mustipher, PJ 1-2-3; King, Kobe 1-2-3; Reed, Jaylen 2-0-2.

Ohio State-Eichenberg, Tommy 10-5-15; Chambers, Steele 5-4-9; Ranson, Lathan 7-0-7; Tuimoloau, J.T. 3-3-6; Hickman, Ronnie 2-4-6; Burke, Denzel 4-1-5; Williams, Tyleik 2-3-5; Harrison, Zach 2-2-4.





SCO	SCORING SUMMARY								
	1	2	3	4	OT	F			
PSU	7	17	7	15	-	45			
IU	7	0	0	7	-	14			
1st	6:50 Singleton	PSU , Nicholas 1	yd rush (F	'inegar kick		3:46/7-0			
	4:09 Barner, AJ	IU 11 yd pass	from Tuttl	e, Jack (Cai		2:41/7-7 <)			
2nd	9:25 Allen, Kay	PSU tron 11 yd i	rush (Pine	gar kick)	2-38/0	:28/14-7			
	5:04 Allen, Kay	PSU tron 6 yd ru	ısh (Pineq	ar kick)	8-85/2	:37/21-7			
	0:50	PSU ake 50 yd fi			8-13/2	:26/24-7			
3rd	8:21	PSU tron 6 yd ru		ar kick)	7-96/2	:54/31-7			
4th	14:09	PSU I, Harrison 1				:43/38-7 gar kick)			
	13:51	PSU			1-4/0	:04/45-7			
	6:16	<u>lU</u>			8-40/2:3				
	Lucas, Jay	lin 1 yd rusl	<u>n (Campbe</u>	II KICK)					

## **TEAM** STATS

	PSU	IU
First Downs	27	11
Rushing Yards	179	65
Passing Yards	304	131
Passing (C-A-Int)	24-35-1	16-29-3
Total Offense	483	196
Plays	84	63
Fumbles (#-Lost)	1-0	1-0
Penalties (#-Yards)	5-33	5-50
Possession Time	35:53	24:07
3rd-Down Conv.	7-16	4-15
Red Zone	6-7	2-4
Touchdowns	6	2
Field goals	1	0
OTHER		
Time of Game		3:29
Penn State		7-2, 4-2 Big Ten
Indiana		3-6, 1-5 Big Ten

# PENN STATE VS. INDIANA MEMORIAL STADIUM | ABC | 11/5/22 |

## **GAME** RECAP

UNIVERSITY PARK, Pa. — The No. 15/16/16 Penn State football team defeated the Indiana Hoosiers, 45-14, Saturday afternoon at Memorial Stadium.

GAME 9

The game featured a complementary effort on both sides of the ball with the offense racking up 483 total yards and the defense registering 16 tackles for loss. Freshman running back Kaytron Allen highlighted the offense's performance with 158 scrimmage yards and three rushing touchdowns.

Of the defense's 16 TFLs, six of them were sacks, while the unit also pulled in three interceptions in a dominant performance. Twelve different players picked up at least a 0.5 tackle for loss in the contest. The 16 TFLs ties the program record for TFLs since it became an NCAA statistics in 2000. The Lions also had 16 TFLs against Kent State in 2018.

With their rushing scores, freshmen running backs Allen and Nicholas Singleton have both accumulated eight rushing touchdowns on the season to tie Noah Cain for the freshman season program record.

Sean Clifford completed 15-of-23 passes for 229 yards and one interception. Drew Allar pitched in 75 passing yards and two scores, going 9-for-12. Ten different receivers caught passes from the two signal callers, led by Mitchell Tinsley with five catches for 63 yards.

Kobe King paced the defense with eight total tackles, including 2.5 tackles for loss. Kalen King and Dani Dennis-Sutton both recorded their first career interceptions in the contest.

#### **HOW IT HAPPENED**

The Nittany Lions scored first on a 1-yard touchdown carry by Singleton with 6:50 remaining in the first quarter. The score was set up by a 27-yard catch by Tinsley to put Nittany Lions inside the 5-yard line. Indiana tied the game on the next possession, constructing an eight-play, 75-yard scoring drive, capped off by an 11-yard touchdown reception by A.J. Barner.

Penn State was intercepted on its own 31-yard line on the next drive, but the Nittany Lion defense stood tall and pushed the Hoosiers back 13 yards to force a punt.

Allen broke the tie with an 11-yard touchdown run with 9:25 left in the second quarter. Allen also hauled in a 27-yard pass that led to his own score. Penn State's drive was kickstarted by a 19-yard punt return by Parker Washington that set up the offense inside Indiana territory. The Nittany Lions opened up a two-score lead on another Allen rushing

The Nittany Lions opened up a two-score lead on another Allen rushing touchdown. This time, it was a 6-yard score with 5:04 left in the first half. With less than a minute left in the second quarter, Jake Pinegar connected on a career-long 50-yard field goal to put the Nittany Lions up 24-7. Kalen King recorded his first career interception with 11:15 left in the third

Kalen King recorded his first career interception with 11:15 left in the third quarter. The pick came as the Hoosiers were trying for a long strike into the red zone, and it gave Penn State the ball at their own 4-yard line. The Nittany Lions promptly marched 96 yards down the field on seven plays to score and take a 31-7 advantage. The touchdown was Allen's third rushing score of the day, and his eighth this season.

Penn State scored once again off an interception late in the third quarter as Drew Allar hit Harrison Wallace III. The score was Wallace's first of his career. This time it was Dani Dennis-Sutton that recorded the pick that led to the Nitrany Lion touchdown.

On the ensuing possession, Daequan Hardy recorded the Nittany Lions' third interception of the game and returned the ball 18 yards to the Indiana 4-yard line. Allar then found Theo Johnson in the end zone to put Penn State up 45-7.

Indiana rounded out the scoring for the game with a 1-yard score by Jaylin Lucas with 6:16 left in the fourth quarter.

## Notes

45,142

- Penn State is now 24-2 all-time against Indiana, including 10-2 in Bloomington.
- With eight rushing touchdowns on the season, both Kaytron Allen and Nicholas Singleton are tied for the Penn State freshman record.
- QB Sean Clifford moved into ninth all-time in Big Ten history in passing yardage, passing Michigan's Chad Henne (9,715; 2004-07).
- Clifford now has 10,910 career total yards to move into eighth all-time in Big Ten history.
- QB Drew Allar completed 9-of-12 passes for 75 yards and two touchdowns.
- RB Kaytron Allen's three rushing touchdowns are the most by a Nittany Lion since Journey Brown's three scores against Rutgers in 2019.
- Allen is the first Penn State freshman with three rushing touchdowns in a game since Austin Scott against Kent State in 2003.
- With four receptions, Washington moved into ninth all-time at Penn State with 145 career receptions.
- Penn State finished the game with 16 tackles for loss and six sacks.
- The 16 tackles for loss are tied for the most in program history. Penn State had 16 tackles for loss against Kent State in 2018.
- The Nittany Lions had 11 players record at least one tackle for loss. The 11 players with a full tackle for loss are the most in a game for Penn State since the tackle for loss became an official stat.
- Penn State finished the first half with 13 tackles for loss and six sacks.
- CB Kalen King intercepted a pass in the third quarter. It was his first career interception.
- LB Kobe King had a career-high eight tackles (5 solo). King tallied a career-best 2.5 tackles for loss.
- DE Dani Dennis-Sutton recorded his first career interception in the third quarter. He returned the interception 20 yards.
- CB Daequan Hardy picked off a pass in the fourth quarter and returned it 18 yards.
- DE Adisa Isaac collected two tackles for loss, including a solo sack, on back-to-back plays in the first quarter.
- K Jake Pinegar booted a career-long 50-yard field goal in the second quarter.

## **INDIVIDUAL** STATISTICS

#### RUSHING (ATT-YDS-TD)

Penn State-Allen, Kaytron 18-86-3; Singleton, Nicholas 16-73-1; Allar, Drew 3-11; Smith, Tank 6-6; Holzworth, Tyler 2-5; Clifford, Sean 4-(-2).

Indiana-Henderson, Josh 7-44; Williams II, Dexter 4-24; Tuttle, Jack 10-8; Lucas, Jaylin 7-7-1; Matthews Jr., D.J. 1-(-4); Shivers, Shaun 3-(-6), Sorsby, Brendan 2-(-8).

#### PASSING (CMP-ATT-TD-INT-YDS)

Penn State-Clifford, Sean 15-23-0-1-229; Allar, Drwe 9-12-2-0-75. Indiana-Tuttle, Jack 9-12-1-0-82; Williams II, Dexter 4-11-0-2-41; Sorsby, Brendan 3-6-0-1-8.

#### TOP RECEIVERS (REC-YDS-TD)

Penn State-Tinsley, Mitchell 5-63; Johnson, Theo 4-43-1; Washington, Parker 4-30; Clifford, Liam 3-31; Allen, Kaytron 2-72-0; Strange, Brenton 2-29; Dinkins, Khalil 1-17; Lambert-Smith, KeAndre 1-9; Holzworth, Tyler 1-9; Wallace III, Harrison 1-1-1.

Indiana-Simmons, Emery 3-26; Matthews Jr., D.J. 3-5; Barner, AJ 2-24-1; McCulley, Donaven 2-15; Swinton, Javon 2-12; Coby, Andison 1-35; Henderson, Josh 1-9; Shivers, Shaun 1-4; Lucas, Jaylin 1-1.

#### TOP TACKLERS (UA-A-T)

Penn State-King, Kobe 5-3-8; Reed, Jaylen 4-1-5; Tarburton, Nick 3-0-3; Winston, Kevin 3-0-3; Brown, Ji'Ayir 2-1-3; Dennis-Sutton, Dani 1-2-3; Robinson, Chop 2-0-2; Dixon, Johnny 2-0-2; Isaac, Adisa 2-0-2; Sutherland, Jonathan 2-0-2; Wheatley, Zakee 2-0-2.

Indiana-Mullen, Tiawan 4-4-8; Haynes, Jonathan 6-1-7; Bryant, Alfred 4-2-6; Head Jr., James 3-2-5; Jennings Jr., Bradley 3-2-5; Grier, Jordan 3-1-4; Hohlt, Matt 2-2-4; Casey, Aaron 1-3-4; Mathews, Devon 0-4-4.



#### DREW ALLAR



Quarterback | 6-5 | 238 Freshman Medina, Ohio/Medina

Major: Division of Undergraduate Studies

#### » 2022

Season: Has appeared in seven games...Completed 27-of-43 passes for 284 yards and four touchdowns.

at Purdue (9/1): Came off the bench to open the second half, completing 2-of-4 passes for 26 yards. Ohio (9/10): Completed 6-of-8 passes for 88 yards and two touchdowns in relief...Found Omari Evans on a 32-yard scoring strike in the third quarter and Khalil Dinkins on a 28-yard score in the fourth quarter...Added 11 rushing yards. at Auburn (9/17): Completed both of his passing attempts for 29 yards in fourth quarter relief action. Central Michigan (9/24): Entered the game in the fourth quarter and completed two passes, including a 20-yard strike to Liam Clifford. at Michigan (10/15): Came into the game in the fourth quarter and completed five passes for 37 yards. Minnesota (10/22): Saw action in the fourth quarter...Completed one pass for 9 yards. at Indiana (11/5): Entered the game in the second half and completed 9-of-12 passes for 75 yards and two touchdowns...Scoring passes came on 1-yard and 4-yard throws to Harrison Wallace III and Theo Johnson, respectively...Added three carries for 11 yards.

#### » 2022 GAME-BY-GAME

#### Passing (Comp-Att-Yds-TD-INT)

at Purdue 2-4-26-0-0; Ohio 6-8-88-2-0; at Auburn 2-2-29-0-0; Central Michigan 2-5-20-0-0; Northwestern DNP; at Michigan 5-10-37-0-0; Minnesota 1-2-9-0-0; Ohio State DNP; at Indiana 9-12-75-2-0.

#### Rushing (Carries-Yards-TD)

at Purdue 0-0-0; Ohio 5-11-0; at Auburn 0-0-0; Central Michigan 1-(-6)-0; Northwestern DNP; at Michigan 2-(-3)-0; Minnesota 0-0-0; Ohio State DNP; at Indiana 3-11-0.

» ALLAR'S CAREER PASSING STATISTICS & GAME HIGHS								
	C-A	Yds.	%	TD-INT	YPG	LG		
2022	27-43	284	62.8	4-0	40.6	32		
CAREER	27-43	284	62.8	4-0	40.6	32		
Pass Completions9; at Indiana, 11/5/22								
Pass Attempts								
Passing Ya	rds				88; Ohio,	9/10/22		
Passing To	uchdowns			2; Twice; La	ist at Indiana,	11/5/22		
Long Pass					32; Ohio,	9/10/22		
20-yard or	Longer Co	mpletion	s In A Gam	e	2; Ohio,	9/10/22		
2 or more	Passing Tou	uchdowns		2; La	ist at Indiana,	11/5/22		
Multi-Pass	ing Touchd	lown Halv	es	2; Last at I	ndiana (2nd),	11/5/22		
				3; Last: Central	,			
				,	,			

"ALLAR'S CAREER RUSAING STATISTICS & GAME AIGHS								
	AttYds.	Avg.	TD	LG	RecYds.	Avg.	TD	LG
2022	11-13	1.2	-	8	-	-	-	-
CAREER	11-13	1.2	-	8	-	-	-	-
-	Rushing Attempts							
Rushing Y	ards				. 11; Twice; Las	st at Indi	ana, 1'	1/5/22
Longest R	ush					8; (	)hio, 9/	10/22
Total Offe	nse						)hio, 9/	/10/22



Running Back | 5-11 | 201 Freshman Norfolk, Va./IMG Academy (Fla.)

KAYTRON ALLEN

Major: Division of Undergraduate Studies

#### » CAREER NOTES & RECORDS

Season: Records Set: With eight rushing touchdowns this season, Allen, along with teammate Nick Singleton, are tied with Noah Cain (2019) for the most rushing touchdowns by a freshman in program history.

**Game:** At Indiana (11/5), became the first Penn State freshman with three rushing touchdowns in a game since Austin Scott against Kent State in 2003...His three rushing scores against the Hoosiers were the most by a Nittany Lion since Journey Brown's three scores against Rutgers in 2019.

## » 2022

Awards: Weekly: Named Big Ten Freshman of the Week (9/26).

**Season:** Has appeared in nine games, starting two...Owns 558 yards on 108 carries (5.2) with eight touchdowns and a long rush of 37 yards...Has 11 receptions for 137 yards and a touchdown...Named the Coaching Staff's Offensive Player of the Week following Central Michigan (9/24).

at Purdue (9/1): Tallied 31 yards on eight carries...Added a reception for nine yards. Ohio (9/10): Rushed for 23 yards on six attempts with a long rush of 11 yards...Made a career-long 22-yard reception in the second quarter. Auburn (9/17): Ran nine times for 52 vards...Added two touchdown runs of three yards in the second quarter and six yards in the third guarter...The two scores were the firsts of his career....Had a long run of 18 yards. Central Michigan (9/24): Posted his first career 100-yard game, running for 111 yards on 13 carries, with a long rush of 37...Scored on a 14-yard run in the second quarter. Northwestern (10/1): Recorded 86 yards on career-high 21 carries and had a long run of 13 yards. at Michigan (10/15): Scored on a 1-yard run in the second quarter... Finished with 16 yards on six carries...Added a reception. Minnesota (10/22): Finished with 77 yards on a team-high 15 carries...Also picked up 13 receiving yards on three catches. Ohio State (10/29): Led the team with 76 rushing yards and a touchdown on 12 carries...Added two grabs for 13 yards and a 5-yard receiving score in the fourth quarter. at Indiana (11/5): Recorded a career-high three rushing touchdowns and 158 scrimmage yards...Had 86 rushing yards on 18 carries and 72 receiving yards on two catches...Hauled in a career long 45-yard reception...Scored on runs of 11, 6 and 6 yards.

#### » 2022 GAME-BY-GAME

Rushing (Carries-Yards-TD)

at Purdue 8-31-0; Ohio 6-23-0; at Auburn 9-52-2; Central Michigan 13-111-1; Northwestern 21-86-0; at Michigan 6-16-1; Minnesota 15-77-0; Ohio State 12-76-1; at Indiana 18-86-3.

#### Receiving (Receptions-Yards-TD)

at Purdue 1-9-0; Ohio 1-22-0; at Auburn 0-0-0; Central Michigan 1-7-0; Northwestern 0-0-0; at Michigan 1-1-0; Minnesota 3-13-0; Ohio State 2-13-1: at Indiana 2-72-0.

ALLEN'S	CAREER	STATISTICS	8	GAME HIGHS	ì
---------	--------	------------	---	------------	---

					0111-120 1110			
	AttYds.	Avg.	TD	LG	RecYds.	Avg.	TD	LG
2022	108-558	5.2	8	37	11-137	12.5	1	45
CAREER	108-558	5.2	8	37	11-137	12.5	1	45
Rushing /	Attempts				21; No	orthwes	tern, 10	0/1/22
Rushing Yards								
Longest F	lush				37; Centi	al Michi	_ gan, 9/	/24/22
Rushing 1	ouchdowns					3; at Indi	ana, 1'	1/5/22
Reception	15					Minneso	ota, 10/	/22/22
Receiving	Yards					2; at Indi	ana, 1	1/5/22
Receiving	Touchdown	s			1;	Ohio Sta	ate, 10/	/29/22
Innerst Recention 45: at Indiana 11/5/								1/5/22

# 2022 PENN STATE FOOTBALL 41

BARNEY AMOR



#### Punter | 6-1 | 192 Redshirt Senior+ Doylestown, Pa./Central Bucks/Colgate Major: Supply Chain Management

» 2022

Awards: *Midseason*: Named to the Ray Guy Award Watch List. *Weekly*: Earned Big Ten Special Teams Player of the Week (10/3)...Named to the Ray Guy Award's Ray's 8 twice (9/3; 9/12).

**Season:** Has been Penn State's primary punter through the first nine games...17 of his 37 punts have landed inside the 20 and 12 have landed inside the 10...Has 10 punts of 50-plus yards...Named the Coaching Staff's Special Teams Player of the Week three times (Purdue, 9/1; Central Michigan, 9/24; Northwestern, 10/1).

at Purdue (9/1): Averaged 46.9 yards on eight punts...Landed two punts inside the 10, including one on the 3-yard line in the second guarter and the 9-yard line in first quarter...Totaled three punts landing inside the 20. **Ohio (9/10):** Punted three times and averaged 49.0 yards per kick...Had two punts go for 50-plus yards and landed a pair of punts inside the 10yard line...In the second quarter, knocked a punt in down to the 1-yard line, setting up a safety. at Auburn (9/17): Averaged 43.0 vards on three punts...Landed two punts inside the 20 including one inside the 10. Central Michigan (9/24): Landed all three of his punts inside the 10... Knocked a 48-yard punt to the CMU 3, a 51-yard punt to the CMU 10 in the third quarter, which was muffed and recovered Curtis Jacobs, and a punt to the CMU 6. Northwestern (10/1): Placed four punts inside the 20...Of the four inside the 20, three landed inside the 10 at 7-, 4- and 8-yard lines. at Michigan (10/15): Booted three punts averaging 43 yards, with a long of 50 vards... Knocked one inside the 20-vard line. Minnesota (10/22): Punted four times and averaged 42.2 yards per punt with a long punt of 48 yards. Ohio State (10/29): Had three punts for 134 yards, averaging 44.7 yards per punt...Set his Penn State career long with a 59-yard boot. at Indiana (11/5): Averaged 47.2 yards on four punts...Had a long punt of 51 yards...Landed two punts inside the 20.

» AMOR	'S CARE	ER PUN	TING S	TATIS	TICS 8	GAME	HIGH	s
	Punts	Yards	Avg.	I-20	FC	50+	LG	BLK
2018*	-	-	-	-	-	-	-	-
2019*	63	2,651	42.1	17	21	11	60	-
2020*			No Sea	ason (CO\	/ID-19)			
2021	-	-	-	-	-	-	-	-
2022	37	1,650	44.6	17	11	10	59	-
PSU	37	1,650	44.6	17	11	10	59	-
CAREER	100	4,301	43.0	34	32	21	60	-
Punt Atte Punt Yaro Punt Ave	ls					375; at	Purdue,	9/1/22
Longest F	-							
50-Yard P	unts				3; Twi	ce: Last at	Purdue,	9/1/22
Punts Ins *At Colgat	<b>ide the 20</b> e (2017-20					4; Northw	estern,	10/1/22



» 2022

HAKEEM B341MON Defensive Tackle | 6-3 | 264 Redshirt Junior Midlothian, Va./Manchester Major: Rehabilitation and Human Services

51

Season: Has played in nine games, making eight starts at defensive tackle...Owns eight tackles, 3.5 tackles for loss and three pass breakups.

at Purdue (9/1): Recorded a half tackle for loss...Added a pass breakup. Ohio (9/10): Had a quarterback hurry. Central Michigan (9/24): Assisted on a tackle. Northwestern (10/1): Made a career-high two pass breakups...Assisted on a tackle for loss...Recorded two assisted tackles. at Michigan (10/15): Tallied a tackle for loss. Minnesota (10/22): Picked up a half tackle for loss. Ohio State (10/29): Made a solo stop. at Indiana (11/5): Recorded a tackle for loss.

#### » 2022 GAME-BY-GAME

Tackles (Solo-Assisted-Total) at Purdue 0-1-1; Ohio 0-0-0; at Auburn 0-0-0; Central Michigan 0-1-1; Northwestern 0-2-2; at Michigan 1-0-1; Minnesota 0-1-1; Ohio State 1-0-1; at Indiana 1-0-1.

	UA-A	TK	FF	FR	1	PBU	SACK	TFL
2019	1-1	2	-	-	-	-	-	-
2020	4-3	7	-	-	-	-	-	1.5-2
2021	-	-	-	-	-	-	-	-
2022	3-5	8	-	-	-	3	-	3.5-8
CAREER	8-9	17	-	-	-	3	-	5.0-10

16



## JI'AYIR **BROWN**

Safety | 5-11 | 202 Senior+ Trenton, N.J./Trenton Central/Lackawanna College Maior: Telecommunications

#### » CABEER NOTES & BECOBDS

Career: Has a hand in 12 career takeaways as a Nittany Lion (9 interceptions, 2 fumble recoveries, 1 forced fumble).

#### » 2022

Awards: Weekly: Tabbed Bronko Nagurski National Defensive Player of the Week and Big Ten Defensive Player of the Week following Auburn (9/17)...Was named honorable mention Jim Thorpe Award Player of the Week after Auburn. Preseason: Named to the Bednarik Award, Jim Thorpe Award and Reese's Senior Bowl watch lists...Tabbed preseason All-Big Ten First Team by Pro Football Focus.

**Season:** Has started nine games at safety...Owns 52 tackles (39 solo) with 4.5 tackles for loss, two sacks, three interceptions, a forced fumble, two pass breakups and four quarterback hurries...Named the Coaching Staff's Defensive Player of the Week twice (Auburn, 9/17; Northwestern, 10/1)... Voted a team captain.

at Purdue (9/1): Made five solo stops. Ohio (9/10): Made five tackles (4 solo)...Added a half tackle for loss and a pass breakup. Auburn (9/17): Tallied five tackles (four solo), a sack, a forced fumble and an interception... Recorded a strip-sack in the third quarter, his first career sack and second career forced fumble...Picked off a pass deep in Penn State territory and returned it 27 yards in the third quarter. Central Michigan (9/24): Made four tackles (3 solo) with a pair of quarterback hurries...Hurry in the first quarter forced a Zakee Wheatley interception. Northwestern (10/1): Recorded an interception in the first guarter and returned it 30 yards...Made six tackles (5 solo) to go along with a tackle for loss...Added a quarterback hurry. at Michigan (10/15): Led the squad with nine tackles (4 solo), including one tackle for loss. Minnesota (10/22): Registered seven total tackles (6 solo)...Snagged his third interception of the season and ran it back 35 yards to spark a Nittany Lion scoring drive...Added a pass breakup. Ohio State (10/29): Led the squad with eight tackles (6 solo). at Indiana (11/5): Recorded three tackles (2 solo)...Picked up his second sack of the season.

#### » 2022 GAME-BY-GAME

#### Tackles (Solo-Assisted-Total)

at Purdue 5-0-5; Ohio 4-1-5; at Auburn 4-1-5; Central Michigan 3-1-4; Northwestern 5-1-6; at Michigan 4-5-9; Minnesota 6-1-7; Ohio State 6-2-8: at Indiana 2-1-3.

» BROWN'S CAREER STATISTICS & GAME HIGHS								
	UA-A	TK	FF	FR	Т	PBU	SACK	TFL
2020	5-1	6	-	-	-	1	-	1.0-4
2021	61-12	73	1	2	6	5	-	1.0-2
2022	39-13	52	1	-	3	2	2.0-12	4.5-21
CAREER	105-26	131	2	2	9	8	2.0-12	6.5-27
Tackles       .13; Illinois, 10/2         Tackles For Loss       .1.0; Five Times: Last: at Indiana, 11/         Sacks       .1.0; Tivice; Last at Indiana, 11/         Interceptions       .2, vs. Arkanasa, 1/         Interception Return       .87 yards; at Maryland, 11/         Pass Breakups       .1; Eight times: Last: Minnesota, 10/2         Forced Fumbles       .1; Two Times: Last: at Auburn, 9/1								

## JAMARI **BUDDIN**

Linebacker | 6-2 | 216 Redshirt Freshman Ypsilanti, Mich./Belleville

Major: Division of Undergraduate Studies

#### » 2022

Season: Has appeared in six games...Owns seven tackles (4 solo) and 1.5 tackles for loss.

at Purdue (9/1): Assisted on a tackle. Ohio (9/10): Tallied one stop. Central Michigan (9/24): Recorded two solo tackles. Minnesota (10/22): Picked up his first career tackle for loss. at Indiana (11/5): Recorded two tackles (1 solo), including a half tackle for loss.

## » 2022 GAME-BY-GAME

## Tackles (Solo-Assisted-Total)

at Purdue 0-1-1; Ohio 0-1-1; at Auburn 0-0-0; at Central Michigan 2-0-2; Northwestern DNP; at Michigan DNP; Minnesota 1-0-1; Ohio State DNP; at Indiana 1-1-2

#### » BUDDIN'S CABEER STATISTICS & GAME HIGHS

	UA-A	TK	FF	FR	1	PBU	SACK	TFL
2021	3-1	4	-	-	-	-	-	-
2022	4-3	7	-	-	-	-	-	1.5/2
CAREER	7-4	11	-	-	-	-	-	1.5/2
Tackles						3	; Ball Stat	te, 9/11/21
Tackles for	r Loss					1.0; N	linnesota	, 10/22/22

#### ABDUL CARTER Linebacker | 6-3 | 233 Freshman Philadelphia, Pa./La Salle College H.S.

Major: Division of Undergraduate Studies

» 2022

Season: Has appeared in nine games, including two starts...Owns 37 tackles (24 solo) with 2.5 sacks, 4.5 tackles for loss, a forced fumble and three pass breakups.

Ohio (9/10): Made five tackles (2 solo). at Auburn (9/17): Tied for the team lead with six tackles (all solo)...Forced his first career fumble in the second guarter, which was recovered by Jonathan Sutherland...Recorded his first career sack in the third quarter. Central Michigan (9/24): Finished second on the team with five tackles (4 solo) to go along with a pass breakup. Northwestern (10/1): Made two tackles, including a tackle for loss. at Michigan (10/15): Recorded five tackles (4 solo) and added a tackle for loss. Minnesota (10/22): Made the first start of his career at linebacker...Totaled eight tackles (3 solo)...Picked up a half of a sack. Ohio State (10/29): Picked up four tackles (3 solo)...Added a sack. at Indiana (11/5): Recorded two tackles...Added a quarterback hurry and a pass breakup.

#### » 2022 GAME-BY-GAME

Tackles (Solo-Assisted-Total)

at Purdue 0-0-0; Ohio 2-3-5; at Auburn 6-0-6; Central Michigan 4-1-5; Northwestern 1-1-2; at Michigan 4-1-5; Minnesota 3-5-8; Ohio State 3-1-4; at Indiana 1-1-2.

» CARTER'S CAREER STATISTICS & GAME HIGHS								
	UA-A	TK	FF	FR	I	PBU	SACK	TFL
2022	24-13	37	1	-	-	3	2.5-21	4.5-21
CAREER	24-13	37	1	-	-	3	2.5-21	4.5-21
Tackles Tackles Fo								
Sacks								,
Forced Fumbles								



JIMMY <b>CHRIST</b>	51
Offensive Line   6-7   319	
Redshirt Sophomore	
Sterling, Va./Dominion	
Major: Supply Chain & Information Systems	
	Offensive Line   6-7   319 Redshirt Sophomore Sterling, Va./Dominion

» 2022

42

Season: Has appeared in four games.



## LIAM CLIFFORD Wide Receiver | 6-1 | 199 Redshirt Freshman Maineville, Ohio/St. Xavier Major: Division of Undergraduate Studies

#### » 2022

Season: Has appeared in eight games...Owns six grabs for 62 yards, including a long catch of 20 yards.

Ohio (9/10): Recorded his first career reception, a 12-yarder in the fourth quarter. Central Michigan (9/24): Made two grabs for 19 yards, including a 20-vard reception from Drew Allar in the fourth quarter. at Indiana (11/5): Set career highs in receptions (3) and yards (31).

## » 2022 GAME-BY-GAME

Receiving (Receptions-Yards-TD)

at Purdue 0-0-0; Ohio 1-12-0; at Auburn 0-0-0; Central Michigan 2-19-0; Northwestern 0-0-0; at Michigan DNP; Minnesota 0-0-0; Ohio State 0-0-0; at Indiana 3-31-0.

» CLIFFORD'S CAREER STATISTICS & GAME HIGHS								
	AttYds.	Avg.	TD	LG	RecYds.	Avg.	TD	LG
2022	-	-	-	-	6-62	10.3	-	20
CAREER	-	-	-	-	6-62	10.3	-	20
Reception	ıs					; at Indi	ana, 1'	1/5/22
Receiving Yards								1/5/22
Long Rece	ption				20: Centi	al Michi	αan, 9/	24/22



SEAN CLIFFORD Quarterback | 6-2 | 212 Redshirt Senior+ Cincinnati, Ohio/Saint Xavier Major: Journalism

14

#### » CABEER NOTES & BECORDS

Career: One of two Penn State players to reach 10,000 yards of total offense and one of three quarterbacks to eclipse 8,000 career passing yards...Current all-time leader at Penn State in completion percentage (.609) completions (769), passing touchdowns (78), and pass attempts (1,262)...Ranks second at PSU in career passing yardage (9,884), is third in passing efficiency (142.2), fourth in wins as a starting guarterback (28), eighth in interception percentage (2.5), and tied for seventh in yards per passing attempt (7.83)...Stands second in school history in 200-yard passing games (25) and third in 300-yard games (8)...Among Penn State quarterbacks, is third all-time in rushing yardage (1,026) and fourth in rushing touchdowns (14)...Is second all-time in program history in career total yards (10,910) and touchdowns responsible for (92)...Owns 31 career games with multi-touchdown passes, including 16 with three or more TDs and five with four or more...Has thrown for at least 250 passing yards and three passing touchdowns in 11 career games...Has six career touchdown passes of 70 or more yards...Has completed 133 career passes of 20 or more yards...Has 10 games with both a passing and rushing touchdown and Penn State is 9-1 in those games.

#### » 2022

**Awards:** *Weekly:* Named Big Ten Co-Offensive Player of the Week following Purdue (9/1)...Was also Tabbed Rose Bowl Game Big Ten Player of the Week and was selected for the Davey O'Brien Award Great 8 after Purdue...Recognized as the Big Ten Offensive Player of the Week following Minnesota (10/22)...Also was selected to the Davey O'Brien Award Great 8 list after Minnesota. *Preseason:* Named to the Davey O'Brien Award, Manning Award, Maxwell Award, Walter Camp Player of the Year, Wuerffel Trophy and Senior Bowl watch lists.

Season: Has started nine games at quarterback...Completed 162-of-257 passes for 2,045 yards, 16 touchdowns...Voted a team captain...Joins Jonathan Sutherland as the only four-time captains in team history.

at Purdue (9/1): Completed 20-of-37 passes for 282 yards and a careerhigh-tying four touchdowns....Added a 2-yard rushing touchdown to give him five total scores...Connected with Keyvone Lee for a 10-yard touchdown pass with 57 seconds remaining to give PSU the lead...Other touchdown passes came on a 67-yarder to Brenton Strange, a 29-yarder to KeAndre Lambert-Smith and a 12-yarder to Mitchell Tinsley. Ohio (9/10): Was 19-for-27 for 213 yards and a touchdown...Tallied a 1-yard rushing touchdown in the first guarter and a 7-yard touchdown pass to Tinsley late in the second quarter. at Auburn (9/17): Went 14-of-19 for 178 yards...Had a 7-yard rushing touchdown in the first quarter...Made a 25-yard reception in the second quarter, the first of his career. Central Michigan (9/24): Completed 22-of-34 passes for 217 yards and four total touchdowns (3 passing, 1 rushing)...Connected with Tinsley for a 5-yard touchdown pass on Penn State's opening drive...Added a 4-yard touchdown pass to Strange in the first quarter and a 3-yard touchdown toss to Strange in the third guarter...Scored on a 1-yard run in the fourth quarter. Northwestern (10/1): Went 10-for-20 for 140 yards and a touchdown in the win...Ran for 13 yards on three rushing attempts...Found Strange on a 20-yard scoring strike in the first quarter...Connected with Parker Washington on a 43-yard toss in the third quarter. at Michigan (10/15): Completed seven passes for 120 yards... Ripped off a career-long 62-yard run and led the team in rushing yards with 78...Tossed a 48-yard pass to Harrison Wallace III, leading to a field goal. Minnesota (10/22): Went 23-of-31 for 295 yards and four touchdowns...Threw for six 20+ yard plays in the contest, three of which went for touchdowns... Passed Trace McSorley for most career completions in program history. Ohio State (10/29): Completed 32-of-47 passes for 371 yards, three touchdowns, and three interceptions...Tossed six passes that went for 20 or more yards, including a 58-yard score to Parker Washington and a 23-yard touchdown to KeAndre Lambert-Smith. at Indiana (11/5): Went 15-for-23 for 229 yards...Completed five passes of 20-plus yards.

#### » 2022 GAME-BY-GAME

#### Passing (Comp-Att-Yds-TD-INT)

at Purdue 20-37-282-4-1; Ohio 19-27-213-1-0; at Auburn 14-19-178-0-0; Central Michigan 22-34-217-3-0; Northwestern 10-20-140-1-0; at Michigan 7-19-120; Minnesota 23-31-295-4-1; Ohio State 32-47-371-3-3; at Indiana 15-23-229-0-1.

#### Rushing (Carries-Yards-TD)

at Purdue 4-2-1; Ohio 8-14-1; at Auburn 6-15-1; Central Michigan 5-23-1; Northwestern 3-13-0; at Michigan 6-78-0; Minnesota 0-0-0; Ohio State 7-(-10)-0; at Indiana 4-(-2)-0

» CLIFFORD'S CAREER PASSING STATISTICS & GAME HIGHS								
	C-A	Yds.	%	TD-INT	YPG	LG		
2018	5-7	195	71.4	2-0	48.8	95		
2019	189-319	2,654	59.2	23-7	221.2	72		
2020	152-251	1,883	60.6	16-9	209.2	75		
2021	261-428	3,107	60.9	21-8	239.0	86		
2022	162-257	2,045	63.0	16-7	227.2	67		
CAREER	769-1,262	9,884	60.9	78-31	210.3	95		
Pass Completions								
Pass Attempts								
Passing Yards								
-				times: Last vs				
-								
20-yard o	r Longer Con	pletions	In A Game	e7; Twice: L	ast Villanova,	9/25/21		
				25; Last: at I				
300-yard	Passing Gam	es	8	; Last: vs. Ohio	State (371), 1	0/29/22		
400-yard	Passing Gam	es		1; Vil	lanova (401),	9/25/21		
2 or more	Passing Tou	chdowns		; Last: vs. Ohio	State (371), 1	0/29/22		
3 or more	Passing Tou	chdowns	16	5;Last: vs. Ohio	State (371), 1	0/29/22		
4 or more	Passing Tou	chdowns		. 5; Last: vs. Mi	nnesota (4), 1	0/22/22		
	-			4; Last: Ohio St				
Multi-Pas	sing Touchd	own Halv	es	22;Last: Ohio S	tate (2, 1st), 1	0/29/22		
Multi-Passing Touchdown Halves         22;Last: Ohio State (2, 1st), 10/29/22           20-yard or Longer Completions         137; Last: at Indiana (4x), 11/5/22								

#### » CLIFFORD'S CAREER RUSHING STATISTICS & GAME HIGHS

	AttYds.	Avg.	TD	LG	RecYds.	Avg.	TD	LG
2018	5-(-3)	-0.6	-	6	-	-	-	-
2019	116-402	3.5	5	58	-	-	-	-
2020	99-335	3.4	3	35	-	-	-	-
2021	99-163	1.6	2	43	-	-	-	-
2022	43-129	3.0	4	64	1-25	25.0	-	25
CAREER	362-1,026	2.9	14	64	1-25	25.0	-	25

Rushing Attempts	18; Ohio State, 10/31/20
Rushing Yards	
Rushing Touchdowns	2; Indiana, 11/16/19
Longest Rush	62 yards; at Michigan, 10/15/22
100-yard Rushing Games	1: at Indiana (119), 10/24/20
2 or more Rushing Touchdowns	1: Indiana, 11/16/19
20-yard or Longer Rushes	11; Last: at Michigan (1), 10/15/22
Total Offense.	
300 yards Total Offense	10; Last vs. Ohio State (361), 10/29/22

	SEBASTIAN COSTANTINI 29
	Safety   5-11   188
2	Redshirt Junior
2	Collegeville, Pa./Malvern Prep
	Major: Computer Science

» 2022

Season: Has appeared in nine games, primarily on special teams.

at Purdue (9/1): Made a solo stop. at Auburn (9/17): Recorded a solo tackle. at Michigan (10/15): Picked up a solo tackle. at Indiana (11/5): Broke up a pass.

#### » 2022 GAME-BY-GAME

#### Tackles (Solo-Assisted-Total)

at Purdue 1-0-1; Ohio 0-0-0; at Auburn 1-0-1; Central Michigan 0-0-0; Northwestern 0-0-0; at Michigan 1-0-1; Minnesota 0-0-0; Ohio State 0-0-0: at Indiana 0-0-0.

» COSTA	NTINI'S	G CAR	EER S'	TATIS	TICS	<del>6</del> GAM	E HIGH	S
	UA-A	TK	FF	FR	I	PBU	SACK	TFL
2020	1-0	1	-	-	-	-	-	-
2021	-	-	-	-	-	1	-	-
2022	3-0	3	-	-	-	1	-	-
CAREER	4-0	4	-	-	-	2	-	-
Tackles				1; Fou	r Times	: Last: at	Michigan,	10/15/22
Pass Brea	kups				. 1; Tw	vice: Last:	at Indian	a, 11/5/22

# 2022 PENN STATE FOOTBALL **43**



## Cornerback | 6-0 | 180 Redshirt Freshman Bristol, Conn./Kingswood Oxford School

JEFFREY **DAVIS JR**.

Bristol, Conn./Kingswood Oxford School Major: Division of Undergraduate Studies

#### » 2022

**Season:** Has appeared in one game...Selected Coaching Staff's Developmental Squad Defensive Player of the Week following Auburn (9/17).

## » 2022 GAME-BY-GAME

Tackles (Solo-Assisted-Total)

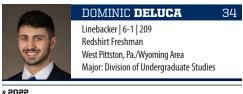
at Purdue DNP; Ohio 0-0-0; at Auburn DNP; Central Michigan DNP; Northwestern DNP; at Michigan DNP; Minnesota DNP; Ohio State DNP; at Indiana DNP.

» DAVIS	s' career statistics & game highs								
	UA-A	TK	FF	FR	I	PBU	SACK	TFL	
2022	-	-	-	-	-	-	-	-	
CAREER	-	-	-	-	-	-	-	-	
Tacklos								N/A	

1000	NICK <b>DAWKINS</b>	53
	Offensive Line   6-4   315 Sophomore	
2	Allentown, Pa./Parkland	
	Major: Recreation, Parks & Tourism	Management

» 2022

Season: Has appeared in two games.



#### :022

Season: Has appeared in nine games on defense and special teams... Owns 19 tackles (15 solo) and a half tackle for loss...Joined the team as a run-on in the spring of 2021.

at Purdue (9/1): Tallied two solo stops. Ohio (9/10): Recorded a careerhigh five tackles (all solo)...Three of the five tackles came on special teams. at Auburn (9/17): Assisted on a tackle for loss. Central Michigan (9/24): Made three solo stops...Added a quarterback hurry. at Michigan (10/15): Picked up two tackles. Minnesota (10/22): Totaled two tackles (1 solo)...Blocked a punt in the third quarter that led to a Nittany Lion touchdown drive. Ohio State (10/29): Collected two solo stops. at Indiana (11/5): Made two tackles...Added a quarterback hurry.

#### » 2022 GAME-BY-GAME

Tackles (Solo-Assisted-Total)

at Purdue 2-0-2; Ohio 5-0-5; at Auburn 0-1-1; Central Michigan 3-0-3; Northwestern 0-0-0; at Michigan 1-1-2; Minnesota 1-1-2; Ohio State 2-0-2; at Indiana 1-1-2.

» DELUC	A'S CAF	REER	STATI	STICS	8 GA	ME HI	GHS	
	UA-A	TK	FF	FR	I	PBU	SACK	TFL
2021	-	-	-	-	-	-	-	-
2022	15-4	19	-	-	-	-	-	0.5-2
CAREER	15-4	19	-	-	-	-	-	0.5-2
Tackles Tackles fo							,	.,



## DANI **DENNIS-SUTTON** 33 Defensive End | 6-5 | 253

Freshman Millsboro, Del./McDonogh School (Md.) Major: Division of Undergraduate Studies

#### » 2022

Season: Has appeared in nine games...Made three sacks, 14 total tackles, one interception, and a pass breakup.

Ohio (9/10): Made two solo tackles...Added a quarterback hurry. at Auburn (9/17): Recorded a sack for a loss of for yards in the fourth quarter, the first of his career. Central Michigan (9/24): Registered a career-high two sacks...Added a pass breakup. at Michigan (10/15): Picked up three tackles (2 solo) and a quarterback hurry. Minnesota (10/22): Totaled two solo stops. Ohio State (10/29): Assisted on one tackle for loss. at Indiana (11/5): Recorded his first career interception and returned it 20 yards...Added three total tackles.

### » 2022 GAME-BY-GAME

#### Tackles (Solo-Assisted-Total)

at Purdue 0-0-0; Ohio 2-0-2; at Auburn 1-0-1; Central Michigan 2-0-2; Northwestern 0-0-0; at Michigan 2-1-3; Minnesota 2-0-2; Ohio State 0-1-1; at Indiana 1-2-3.

» DENNI	S-SUTT	ON'S (	CAREE	ER STA	TIST	ICS &	GAME I	IIGHS
	UA-A	TK	FF	FR	I	PBU	SACK	TFL
2022	10-4	14	-	-	1	1	3.0-21	3.5-22
CAREER	10-4	14	-	-	1	1	3.0-21	3.5-22
Tackles					3; Tv	vice: Last	t at Indian	a, 11/5/22
Tackles Fo	r Loss				2.	.0; Centra	al Michiga	n, 9/24/22
Sacks					2.	0; Centra	al Michiga	n, 9/24/22
Pass Brea	kups					1; Centra	al Michiga	n, 9/24/22
Intercepti	ons					1	: at Indian	a, 11/5/22



#### KHALIL DINKINS Tight End | 6-4 | 234 Redshirt Freshman Wexford, Pa./North Allegheny Major: Division of Undergraduate Studies

» 2022

Season: Has appeared in four games.

**Ohio (9/10):** Made his first career reception, a 28-yard touchdown grab from Drew Allar in the fourth quarter. **at Indiana (11/5):** Recorded a 17-yard reception in the fourth quarter.

#### » 2022 GAME-BY-GAME

Receiving (Receptions-Yards-TD)

at Purdue DNP; Ohio 1-28-1; Auburn 0-0-0; Central Michigan 0-0-0; Northwestern DNP; at Michigan DNP; Minnesota DNP; Ohio State DNP; at Indiana 1-17-0.

» DINKI	NS' CAREE	R STA	TIST	TICS 8	GAME HI	GHS		
	AttYds.	Avg.	TD	LG	RecYds.	Avg.	TD	LG
2022	-	-	-	-	2-45	22.5	1	28
CAREER	-	-	-	-	2-45	22.5	1	28
Reception	1s				1; Twice; Las	st at Indi	ana, 1'	1/5/22
Receiving	Yards						)hio, 9/	10/22
Receiving	Touchdown	s				1; (	)hio, 9/	10/22
Longest R	eception						)hio, 9/	/10/22



## JOHNNY **DIXON**

Cornerback | 6-0 | 190

Junior Tampa, Fla./Chamberlain/South Carolina Major: Recreation, Park, and Tourism Management

#### » 2022

Season: Has appeared in nine games at cornerback, making three starts... Tallied 14 tackles (11 solo), 4.5 tackles for loss, three sacks, seven pass breakups, an interception, a forced fumble and a quarterback hurry.

at Purdue (9/1): Made three solo stops, including a sack for a loss of 10 yards...Added two pass breakups. Ohio (9/10): Recorded a sack in the third quarter and a career-high 1.5 tackles for loss...Tallied two total tackles. at Auburn (9/17): Registered two tackles and a quarterback hurry. Central Michigan (9/24): Recorded first career interception as a Nittany Lion... Broke up a career-high three passes. Northwestern (10/1): Broke up a pass. at Michigan (10/15): Assisted on one tackle. Ohio State (10/29): Totaled four solo tackles...Added one sack and recrorded his first career forced fumble. at Indiana (11/5): Made two solo stops, including a tackle for loss...Added a pass breakup.

## » 2022 GAME-BY-GAME

#### Tackles (Solo-Assisted-Total)

at Purdue 3-0-3; Ohio 1-1-2; at Auburn 1-1-2; Central Michigan 0-0-0 Northwestern 0-0-0; at Michigan 0-1-1; Minnesota 0-0-0; Ohio State 4-0-4; at Indiana 2-0-2.

	UA-A	TK	FF	FR		PBU	SACK	TFL
2019*	2-1	3	-	-	1	0	-	1-2
2020*	28-6	34	-	1	-	5	-	-
2021	8-2	10	-	-	-	2	-	0.5-0
2022	11-3	14	1	-	1	7	3.0-20	4.5-24
PSU	19-5	24	1	-	1	9	3.0-20	5.0-24
CAREER	49-12	61	1	1	2	13	3.0-20	6.0-26
Tackles							5: Georgia	. 2/28/20
Tackles fo								
Sacks					1	.0: Twice	: Last: Ohi	o, 9/10/2
Intercepti						,		,
Pass Brea	kups					3; Centra	al Michiga	n, 9/24/2
Forced Fu							5	
NOTE: Play	ad for Court	Carolin	a 2010 7	020. *1+	Courth C	aralina		



JADEN DOTITIN Wide Receiver | 6-2 | 199 Redshirt Sophomore Cambridge, Mass./Suffield Academy Major Psychology

» 2022

16

Season: Has started one game.

**Ohio (9/10):** Made first career start...Recorded first career reception... Finished with two receptions for 14 yards.

#### » 2022 GAME-BY-GAME

#### Receiving (Receptions-Yards-TD)

at Purdue DNP; Ohio 2-14-0; at Auburn DNP; Central Michigan DNP; Northwestern DNP; at Michigan DNP; Minnesota DNP; Ohio State DNP; at Indiana DNP.

» DOTTI	N'S CARE	N'S CAREER STATISTICS & GAME HIGHS						
	AttYds.	Avg.	TD	LG	RecYds.	Avg.	TD	LG
2022	-	-	-	-	2-14	7.0	-	9
CAREER	-	-	-	-	2-14	7.0	-	9
Reception	1s					2; (	) Dhio, 9/	10/22
Receiving	Yards					14; (	)hio, 9/	10/22
longest R	ecention					9.(	hin 9	10/22

## CRISTIAN DRIVER

Safety | 5-11 | 191

Freshman Flower Mound, Texas/Liberty Christian Major: Division of Undergraduate Studies

#### » 2022

Season: Has appeared in one game.

## » 2022 GAME-BY-GAME

Tackles (Solo-Assisted-Total) at Purdue DNP; Ohio DNP; at Auburn DNP; Central Michigan 0-0-0; Northwestern DNP; at Michigan DNP; Minnesota DNP; Ohio State DNP; at Indiana DNP

» DRIVER'S CAREER STATISTICS & GAME HIGHS										
	UA-A	TK	FF	FR	I	PBU	SACK	TFL		
2022	-	-	-	-	-	-	-	-		
CAREER	-	-	-	-	-	-	-	-		

ZANE DURANT



Defensive Tackle | 6-1 | 276 Freshman Lake Nona, Fla./Lake Nona 28

39

Major: Division of Undergraduate Studies

#### » 2022

Season: Has appeared in eight games.

at Purdue (9/1): Assisted on a tackle.

#### » 2022 GAME-BY-GAME

#### Tackles (Solo-Assisted-Total)

at Purdue 0-1-1; Ohio 0-0-0; at Auburn 0-0-0; Central Michigan 0-0-0; Northwestern 0-0-0; at Michigan DNP; Minnesota 0-0-0; Ohio State 0-0-0; at Indiana 0-0-0.

» DURAN	NT'S CA	REER	STAT	ISTICS	6 6 G <i>I</i>	ME HI	GHS	
	UA-A	TK	FF	FR	I	PBU	SACK	TFL
2022	0-1	1	-	-	-	-	-	-
CAREER	0-1	1	-	-	-	-	-	-



# TYLER DUZANSKY 48 Long Snapper | 6-4 | 212 8 Redshirt Freshman 6 Glen Ellyn, Ill./St. Francis Prep Major: Division of Undergraduate Studies

» 2022 «

19

Season: Has appeared in five games as a reserve long snapper.



#### ROBBIE DWYER Linebacker | 6-1 | 259 Redshirt Junior Pringle, Pa./Wyoming Valley West Major: Health Policy and Administration

» 2022

Season: Has appeared in seven games, primarily on special teams.

**Ohio (9/10):** Recorded two solo stops, the first two tackles of his career. **Central Michigan (9/24):** Assisted on a tackle.

#### » 2022 GAME-BY-GAME

Tackles (Solo-Assisted-Total)

at Purdue 0-0-0; Ohio 2-0-2; Auburn 0-0-0; Central Michigan 0-1-1; Northwestern 0-0-0; at Michigan 0-0-0; Minnesota DNP; Ohio State DNP; at Indiana 0-0-0.

	UA-A	TK	FF	FR	1	PBU	SACK	TFL
2022	2-1	3		-		-	-	
CAREER	2-1	3	-	-	-	-	-	-

#### BRYCE **EFFNER**



Offensive Line | 6-5 | 294 Redshirt Senior Aurora, III./Metea Valley Major: Psychology

#### » 2022

Season: Has appeared in nine games on the offensive line, making two starts...Named the Coaching Staff's Offensive Player of the Week following Auburn (9/17).

at Purdue (9/1): Helped Penn State gain 406 yards, including 308 through the air. **Ohio (9/10):** Aided the Penn State offense gain 572 yards...Nittany Lion freshmen (true and redshirt) combined for 423 of the 572 yards (74 percent)...Blocked for Sean Clifford, Drew Allar and Christian Veilleux, who combined for 338 passing yards...Paved way for the Nittany Lions to gain 234 yards rushing, including touchdown runs of 44 and 70 vards, both by Nicholas Singleton. at Auburn (9/17): Assisted the Nittany Lion offense in netting 477 yards of offense in the road victory...Helped Penn State finish with 245 yards rushing...Paved the way for five Nittany Lion rushing touchdowns...Prior to the five rushing touchdowns, Auburn had allowed just one rushing score in its last seven games dating back to 2021...Blocked for the freshmen tandem of Singleton and Kaytron Allen, who each had two rushing scores...Singleton had runs of 54 and 53 yards. Central Michigan (9/24): Penn State totaled 403 yards of offense in the win...Helped Clifford account for four touchdowns (3 passing, 1 rushing)...Paved way for Allen's 111 yards on the ground and one touchdown. Northwestern (10/1): Penn State totaled 360 yards of offense including 220 yards on the ground. at Michigan (10/15): Sean Clifford recorded 74 yards on the ground, including a career-best 62-yard run. Minnesota (10/22): Helped pave the way for Nicholas Singleton (79 vards) and Kaytron Allen (77 yards) who both topped 75 rushing yards in the game... Also pass blocked for Sean Clifford, who set his season high in passing yards in the game. Ohio State (10/29): Collected his first start of the season...Helped the offense put up 482 total yards, including 371 passing yards from Sean Clifford...Helped Kaytron Allen average 6.3 yards per carry on 12 carries while totaling two touchdowns. at Indiana (11/5): Helped the Nittany Lion running backs record four rushing touchdowns on the day...Paved the way for the offense to put up 483 total yards while only allowing one sack.

#### DVON ELLIES

Defensive Tackle | 6-1 | 295 Redshirt Junior Burtonsville, Md./McDonogh School Maior: Telecommunications

#### » 2022

Season: Has appeared in nine games, making one start... Has collected ten total tackles, including two tackles for loss, a sack, and one forced fumble.

at Purdue (9/1): Made a solo tackle. at Auburn (9/17): Made a solo tackle and added a quarterback hurry. Central Michigan (9/24): Assisted on a tackle. Northwestern (10/1): Started and assisted on a tackle. at Michigan (10/15): Made three tackles...Recorded his first career forced fumble. Ohio State (10/29): Collected one tackle for loss. at Indiana (11/5): Recorded his first sack of the season...Totaled two tackles.

#### » 2022 GAME-BY-GAME

*Tackles (Solo-Assisted-Total)* at Purdue 1-0-1; Ohio 0-0-0; at Auburn 1-0-1; Central Michigan 0-1-1; Northwestern 0-1-1; at Michigan 1-2-3; Minnesota 0-0-0; Ohio State 1-0-1; at Indiana 1-1-2.

» ELLIES' CAREER STATISTICS & GAME HIGHS												
	UA-A	TK	FF	FR	1	PBU	SACK	TFL				
2019	-	-	-	-	-	-	-	-				
2020	3-0	3	-	-	-	-	1.0-10	1.0-10				
2021	7-8	15	-	1	-	-	-	1.5-1				
2022	5-5	10	1	-	-	-	1.0-9	2.0-12				
CAREER	15-13	28	1	1	-	-	2.0-29	4.5-23				
Tackles					4	at Mich	igan State	, 11/27/2				
<b>Tackles for Loss</b>												

 Sacks
 1.0; Twice; Last at Indian, 11/5/22

 Fumble Recoveries
 1; vs. Illinois, 10/23/21

 Forced Fumbles
 1; at Michigan, 10/15/22

KEATON ELLIS



k	Safety   5-11   189
1	Junior
	State College, Pa./S

State College, Pa./State College Area Major: Recreation, Park & Tourism Management

#### » 2022

72

Season: Started all nine games at safety...Has 19 tackles (12 solo) and six pass breakups.

at Purdue (9/1): Tallied a career-high for pass breakups. Ohio (9/10): Made two tackles and added a pass breakup. Central Michigan (9/24): Assisted on a tackle. Northwestern (10/1): Made four solo tackles... Added a pass breakup. at Michigan (10/15): Picked up five tackles (2 solo). Minnesota (10/22): Recorded a solo tackle. Ohio State (10/29): Picked up five total tackles (3 solo), including a tackle for loss.

#### » 2022 GAME-BY-GAME

#### Tackles (Solo-Assisted-Total)

at Purdue 1-0-1; Ohio 1-1-2; at Auburn 0-0-0; Central Michigan 0-1-1; Northwestern 4-0-4; at Michigan 2-3-5; Minnesota 1-0-1; Ohio State 3-2-5; at Indiana 0-0-0.

#### » ELLIS' CAREER STATISTICS & GAME HIGHS

	UA-A	TK	FF	FR	I	PBU	SACK	TFL
2019	9-9	18	3	1	-	2	-	-
2020	7-5	12	-	-	1	2	-	1.0-4
2021	14-4	18	-	-	-	1	-	-
2022	12-7	19	-	-	-	6	-	1.0-5
CAREER	42-25	67	3	1	1	11	-	2.0-9
Tacklos					6	· Twico· I	act: lowa	11/12/20

Idukies	
Forced Fumbles	1; Three times: Last: Minnesota, 11/19/19
Interceptions	1; Illinois, 12/19/20
Tackles for Loss	1.0; Twice; Last vs. Ohio State 10/29/22
Pass Breakups	



#### » 2022

91

Season: Has made nine starts at middle linebacker...Recorded 28 tackles (17 solo), two tackles for loss, a quarterback hurry, and a pass breakup.

at Purdue (9/1): Made three solo tackles in first career start. Ohio (9/10): Paced the team with six tackles (3 solo), matching his career high...Added a half tackle for loss. at Auburn (9/17): Made four solo tackles...Added a tackle for loss. Central Michigan (9/24): Posted two solo stops. Northwestern (10/1): Recorded a pass breakup and assisted on a tackle. at Michigan (10/15): Picked up six total tackles.Minnesota (10/22): Recorded three solo tackles, including a tackle for loss, and a quarterback hurry. Ohio State (10/29): Collected one solo stop. at Indiana (11/5): Picked up two total tackles.

#### » 2022 GAME-BY-GAME

Tackles (Solo-Assisted-Total)

at Purdue 3-0-3; Ohio 3-3-6; at Auburn 4-0-4; Central Michigan 2-0-2; Northwestern 0-1-1; at Michigan 1-5-6; Minnesota 3-0-3; Ohio State 1-0-1; at Indiana 1-1-2.

## 2022 PENN STATE FOOTBALL 45

» ELSDON'S CAREER STATISTICS & GAME HIGHS											
	UA-A	TK	FF	FR	1	PBU	SACK	TFL			
2020	1-0	1	-	-	-	-	-	-			
2021	9-2	11	-	-	-	-	-	-			
2022	17-11	28	-	-	-	1	-	2.0-4			
CAREER	27-13	40	-	-	-	1	-	2.0-4			
Tackles				6; Thre	ee time	s: Last: at	Michigan	n 10/15/22			
Tackles for Loss							, 10/22/22				
Pass Breakup							n, 10/1/22				

OMARI EVANS

ATT A
1. 1. 1. 1. 1. 1. 1. 1. 1. 1. 1. 1. 1. 1

1	Wide Receiver   6-0   182	
1	Freshman	
1º	Killeen, Texas/Shoemaker	
	Major: Division of Undergraduate Studies	

#### » 2022

2

43

Season: Has appeared in eight games as a reciever and kick returner.

**Ohio (9/10):** Tallied two receptions for 30 yards and a touchdown, the first of his career...Score came on a 32-yard pass from Drew Allar in the third quarter...The touchdown grab was his first career catch. **Minnesota (10/22):** Recorded seven rushing yards on one carry. **Ohio State (10/29):** Made two grabs for 14 yards...Returned a kickoff for 17 yards.

#### » 2022 GAME-BY-GAME

Receiving (Receptions-Yards-TD)

at Purdue 0-0-0; Ohio 2-30-1; at Auburn 0-0-0; Central Michigan 0-0-0; Northwestern 0-0-0; at Michigan 0-0-0; Minnesota 0-0-0; Ohio State 2-14-0; at Indiana 0-0-0.

» EVANS' CAREER STATISTICS & GAME HIGHS											
	AttYds.	Avg.	TD	LG	RecYds.	Avg.	TD	LG			
2022	1-7	7.0	-	7	4-44	11.0	1	32			
CAREER	1-7	7.0	-	7	4-44	11.0	1	32			
Reception	s			2;	Twice; Last vs.	Ohio Sta	nte, 10/	/29/22			
Receiving	Yards						)hio, 9/	/10/22			
Receiving	Touchdown	s				1; (	)hio, 9/	/10/22			
Longest R	eception						)hio, 9/	/10/22			
<b>Rushing Y</b>	Rushing Yards										
Longest R	un				7;	Minnesc	ota, 10/	/22/22			





OLUMUYIWA **FASHANU** 74 Offensive Lineman | 6-6 | 308

Sophomore Waldorf, Md./Gonzaga College Major: Supply Chain & Information Systems

#### » 2022

Season: Has started eight games at left tackle...Named the coaching staff's Offensive Player of the Game twice (Purdue 9/1; Auburn 9/17).

at Purdue (9/1): Helped Penn State gain 406 yards, including 308 through the air. Ohio (9/10): Aided the Penn State offense gain 572 vards...Nittanv Lion freshmen (true and redshirt) combined for 423 of the 572 yards (74 percent)...Blocked for Sean Clifford, Drew Allar and Christian Veilleux, who combined for 338 passing yards...Paved way for the Nittany Lions to gain 234 yards rushing, including touchdown runs of 44 and 70 yards, both by Nicholas Singleton. at Auburn (9/17): Assisted the Nittany Lion offense in netting 477 yards of offense in the road victory...Helped Penn State finish with 245 yards rushing...Paved the way for five Nittany Lion rushing touchdowns...Prior to the five rushing touchdowns, Auburn had allowed just one rushing score in its last seven games dating back to 2021...Blocked for the freshmen tandem of Singleton and Kaytron Allen, who each had two rushing scores...Singleton had runs of 54 and 53 yards. Central Michigan (9/24): Penn State totaled 403 yards of offense in the win...Helped Clifford account for four touchdowns (3 passing, 1 rushing)...Paved way for Allen's 111 yards on the ground and one touchdown. Northwestern (10/1): Penn State totaled 360 yards of offense including 220 yards on the ground. at Michigan (10/15): Sean Clifford recorded 74 yards on the ground, including a career-best 62-yard run. Minnesota (10/22): Helped pave the way for Nicholas Singleton (79 yards) and Kaytron Allen (77 yards) who both topped 75 rushing yards in the game... Also pass blocked for Sean Clifford, who set his season high in passing yards in the game. Ohio State (10/29): Helped the offense put up 482 total yards, including 371 passing yards from Sean Clifford...Helped Kaytron Allen average 6.3 yards per carry on 12 carries while totaling two touchdowns.



## MEHKI FLOWERS

Safety | 6-0 | 179

Freshman Harrisburg, Pa./Central Dauphin East Major: Division of Undergraduate Studies

» 2022

Season: Has appeared in one game.

#### » 2022 GAME-BY-GAME

Tackles (Solo-Assisted-Total)

at Purdue DNP; Ohio DNP; at Auburn DNP; Central Michigan 0-0-0; Northwestern DNP; at Michigan DNP; Minnesota DNP; Ohio State DNP; at Indiana DNP.

» FLOWERS' CAREER STATISTICS & GAME HIGHS													
	UA-A	TK	FF	FR	1	PBU	SACK	TFL					
2022	-	-	-	-	-	-	-	-					
CAREER	-	-	-	-	-	-	-	-					



## DAEQUAN HARDY

Cornerback | 5-9 | 179 **Redshirt Junior** Pittsburgh, Pa./Penn Hills Major: Psychology

#### » 2022

Season: Has appeared in nine games at nickel corner...Registered 13 tackles (9 solo), a half sack, a forced fumble, an interception, and three pass breakups.

at Purdue (9/1): Made two solo tackles and two pass breakups...Had a key pass breakup late in the fourth quarter to force a punt and set up Penn State's eventual game-winning drive on offense. Ohio (9/10): Tallied a solo tackle. at Auburn (9/17): Made three solo stops. Central Michigan (9/24): Assisted on a tackle. Northwestern (10/1): Broke up a pass. at Michigan (10/15): Picked up two solo tackles...Forced the first fumble of his career. Minnesota (10/22): Assisted on three tackles...Recorded the a half sack. Ohio State (10/29): Picked up one solo stop...Returned one kick for 22 yards. at Indiana (11/5): Recorded his first interception of the season.

## » 2022 GAME-BY-GAME

#### Tackles (Solo-Assisted-Total)

at Purdue 2-0-2; Ohio 1-0-1; Auburn 3-0-3; Central Michigan 0-1-1; Northwestern 0-0-0; at Michigan 2-0-2; Minnesota 0-3-3; Ohio State 1-0-1; at Indiana 0-0-0.

	UA-A	TK	FF	FR	1	PBU	SACK	TFL	
2019	-	-	-	-	-	-	-	-	
2020	8-2	10	-	-	-	2	1.0-7	1.0-7	
2021	11-4	15	-	-	2	7	1.0-8	3.0-13	
2022	9-4	13	1	-	1	3	0.5-1	0.5-1	
CAREER	28-10	38	1	-	3	12	2.5-16	4.5-21	
Tackles fo Intercepti Sacks Pass Brea	r Loss ions kups			1;Twi	ce: Last: 1.0;	at Michi Twice: La	2 1.0-7 1.0-7 7 1.0-8 3.0-13 3 0.5-1 0.5-1 12 2.5-16 4.5-21 vs. Minnesota, 10/22/2 vichigan State, 11/27/2 ce: Last: at Iowa, 10/9/2 2; Last: at Purdue, 9/1/2 1; at Michigan, 10/15/2		
TYLER HOLZWORTH									



» 2022

10

#### Season: Has appeared in two games.

Ohio (9/10): Tallied one carry. at Indiana (11/5): Carried the ball twice for five yards...Added a 9-yard reception.

#### » 2022 GAME-BY-GAME

Rushing (Carries-Yards-TD) at Purdue DNP; Ohio 1-0-0; at Auburn DNP; Central Michigan DNP; Northwestern DNP; at Michigan DNP; Minnesota DNP; Ohio State DNP; at Indiana 2-5-0

Receiving (Receptions-Yards-TD)

at Purdue DNP; Ohio 0-0-0; at Auburn DNP; Central Michigan DNP; Northwestern DNP; at Michigan DNP; Minnesota DNP; Ohio State DNP; at Indiana 1-9-0.

» HOLZWORTH'S CAREER STATISTICS & GAME HIGHS	
--	--

	AttYds.	Avg.	TD	LG	RecYds.	Avg.	TD	LG
2022	3-5	1.7	-	3	1-9	9.0	-	9
CAREER	3-5	1.7	-	3	1-9	9.0	-	9
Rushing A	ttempts					2; at Indi	ana, 1'	1/5/22
Rushing <b>Y</b>	ards					5; at Indi	ana, 1	1/5/22
Long Rus	h					B; at Indi	ana, 1	1/5/22
Reception	15					I; at Indi	ana, 1	1/5/22
Receiving	Yards					; at Indi	ana, 1	1/5/22
Longest R	eception					9 at Indi	ana, 1	1/5/22



Offensive Line | 6-4 | 330 Freshman Graham, Wash./Graham-Kapowsin Major: Division of Undergraduate Studies

VEGA **IOANE** 

#### » 2022

Season: Has appeared in two games.



ADISA ISAAC Defensive End | 6-4 | 243 **Redshirt Junior** Brooklyn, N.Y./Canarsie Major: Rehabilitation and Human Services

20

» 2022

Season: Has started nine games at defensive end...Recorded 17 tackles (7 solo), seven tackles for loss, two sacks and four quarterback hurries... Named the coaching staff's Defensive Player of the Game following Auburn (9/17).

at Purdue (9/1): Made a solo tackle. Ohio (9/10): Assisted on two tackles for loss...Added a guarterback hurry. at Auburn (9/17): Recorded a career-high three tackles for loss...Added a sack early in the fourth quarter. Northwestern (10/1): Assisted on a tackle for loss and added a guarterback hurry. at Michigan (10/15): Picked up two tackles. Minnesota (10/22): Assisted on a career-high five tackles, including a half tackle for loss. Ohio State (10/29): Assisted on one tackle. at Indiana (11/5): Recorded two tackles for loss, including one sack.

## » 2022 GAME-BY-GAME

Tackles (Solo-Assisted-Total)

at Purdue 1-0-1; Ohio 0-2-2; at Auburn 3-0-3; Central Michigan 0-0-0; Northwestern 0-1-1; at Michigan 1-1-2; Minnesota 0-5-5; Ohio State 0-1-1: at Indiana 2-0-2.

» ISAAC'S CAREER STATISTICS & GAME HIGHS								
	UA-A	TK	FF	FR	1	PBU	SACK	TFL
2019	4-10	14	1	-	-	-	1.5-8	3.0-13
2020	5-8	13	-	-	-	-	1.5-15	1.5-15
2021	-	-	-	-	-	-	-	-
2022	7-10	17	-	-	-	-	2.0-16	7.0-29
CAREER	16-28	44	1	-	-	-	5.0-39	11.5-57
Tackles								
Tackles fo	r Loss					2.5; a	t Marylan	d, 9/27/19
Sacks								d, 9/27/19
Forced Fu	mbles			1; a	t Marylan	d, 9/27/19		



#### GOLDEN ISRAEL-ACHUMBA Offensive Line | 6-4 | 315 **Redshirt Sophomore** Bowie, Md./DeMatha Catholic Major: Division of Undergraduate Studies

» 2022

Season: Has appeared in two games on special teams.



#### COZIAH IZZARD Defensive Tackle | 6-3 | 287

78

Sophomore Columbia, Md./DeMatha Catholic Maior: Telecommunications

» 2022

Season: Has appeared in five games...Owns six tackles, including three tackles for loss and two sacks.

at Michigan (10/15): Recorded two tackles for loss, including a sack. Minnesota (10/22): Assisted on two tackles. Ohio State (10/29): Made a key tackle for loss on third down to halt the OSU drive in the second quarter. at Indiana (11/5): Picked up one sack.



#### » 2022 GAME-BY-GAME

Tackles (Solo-Assisted-Total)

at Purdue DNP; Ohio DNP; at Auburn DNP; Central Michigan DNP; Northwestern 0-0-0; Michigan 2-0-2; Minnesota 0-2-2; Ohio State 1-0-1; at Indiana 1-0-1.

» IZZARD'S CAREER STATISTICS & GAME HIGHS										
	UA-A	TK	FF	FR	1	PBU	SACK	TFL		
2021	11-10	21	1	-	-	-	2.0-14	3.0-15		
2022	4-2	6	-	-	-	-	2.0-12	3.0-16		
CAREER	15-12	27	1	-	-	-	4.0-26	6.0-31		
Tackles							.5; Illinois	, 10/23/21		
Tackles fo	r Loss									
Sacks				1.0;	1.0; Four times: Last: at Indiana, 11/5/22					
Forced Fu	mbles				1; Rutgers, 11/20/21					



CURTIS JACOBS Linebacker | 6-1 | 227 Sophomore Glen Burnie, Md./McDonoah School

Major: Telecommunications

» 2022 Awards: Named preseason All-Big Ten second team by Pro Football Focus.

Season: Has started nine games at linebacker...Made 39 tackles (20 solo) with 3.5 tackles for loss, one sack, two fumble recoveries, a pass breakup, and an interception returned for a touchdown.

at Purdue (9/1): Made six tackles (3 solo). Ohio (9/10): Made five tackles (1 solo)...Added a half tackle for loss and a pass breakup. at Auburn (9/17): Made three tackles (2 solo)...Added a sack for a loss of five yards. Central Michigan (9/24): Made three solo tackles...Recovered a fumble on a muffed punt, his first career fumble recovery. Northwestern (10/1): Recovered a fumble late in the second quarter. at Michigan (10/15): Recorded the first pick-six of his career on a 47-yard return in the second quarter... Also chalked up five total tackles (3 solo). Minnesota (10/22): Set a career high with 14 total tackles (7 solo), including two tackles for loss. Ohio State (10/29): Made three tackles.

#### » 2022 GAME-BY-GAME

Tackles (Solo-Assisted-Total)

at Purdue 3-3-6; Ohio 1-4-5; at Auburn 2-1-3; Central Michigan 3-0-3; Northwestern 0-0-0; at Michigan 3-2-5; Minnesota 7-7-14; Ohio State 1-2-3; at Indiana 0-0-0.

	» JACOBS' CAREER STATISTICS & GAME HIGHS								
» JACUB	SCARE	ERSI	AIIS	1169.9	GAIN	E HIG	15		
	UA-A	TK	FF	FR	1	PBU	SACK	TFL	
2020	6-3	9	-	-	-	1	-	0.5-1	
2021	39-22	61	-	-	1	-	3.0-11	7.0-20	
2022	20-19	39	-	2	1	1	1.0-5	3.5-12	
CAREER	65-44	109	-	2	2	2	4.0-16	11.0-33	
Tackles						14; vs. N	Ainnesota	, 10/22/22	
Tackles Fo	or Loss			. 2.0; Thr	ree time	s: Last: N	Ainnesota	, 10/22/22	
Sacks				1.0;	Four Tin	nes: Last	at Aubur	n, 9/17/22	
Intercepti	ions			1; Twice; Last at Michigan, 10/15/22					
Long Interception Return									
Fumble R	1; Twice: Last: Northwestern, 10/1/22								
Pass Brea		1; Twice: Last: Ohio, 9/10/22							

10+ Tackle Games......2; Last: vs. Minnesota (14), 10/22/22



# THEO **JOHNSON**

Tight End | 6-6 | 256 Sophomore

. Windsor, Ont./Holy Names Catholic Major: Division of Undergraduate Studies

#### » 2022

23

Season: Has appeared in seven games, including five starts at tight end... Has hauled in 13 passes for 194 yards and two touchdowns.

Central Michigan (9/24): Made an 11-yard reception. Northwestern (10/1): Tallied an 8-yard reception. Minnesota (10/22): Caught five passes for a career-high 75 yards and a score in a career game...Hauled in a 25-yard ball and an 18-yard touchdown grab. Ohio State (10/29): Hauled in two passes for 57 yards...Set his career long with a 42-yard reception. at Indiana (11/5): Caught four passes for 43 yards and a score...Had a long reception of 29 yards...Scored on a 4-yard reception in the fourth quarter on a pass from Drew Allar.

#### » 2022 GAME-BY-GAME

#### Receiving (Receptions-Yards-TD)

at Purdue DNP; Ohio DNP; at Auburn 0-0-0; Central Michigan 1-11-0; Northwestern 1-8-0; at Michigan 0-0-0; Minnesota 5-75-1; Ohio State 2-52-0; at Indiana 4-43-1.

» JOHNS					S S GAME			16
	AttYds.	Avg.	Iν	LG	RecYds.	Avg.	TD	LG
2020	-	-	-	-	4-56	14.0	-	23
2021	-	-	-	-	19-213	12.0	1	37
2022	-	-	-	-	13-194	14.9	2	42
CAREER	-	-	-	-	36-463	12.9	3	42
Reception	ns				5;	Minneso	ota, 10/	22/22
Receiving	Yards			Minneso	, ta, 10/	22/22		
Receiving	Touchdown	. 1; Three times: Last: at Indiana, 10/22/22						



Season: Has appeared in three games.

Minnesota (10/22): Totaled two solo tackles, including the first tackle for loss of his career. at Indiana (11/5): Picked up a tackle for loss.

#### » 2022 GAME-BY-GAME

» 2022

Tackles (Solo-Assisted-Total)

at Purdue DNP; Ohio DNP; at Auburn DNP; Central Michigan DNP; Northwestern 0-0-0; at Michigan DNP; Minnesota 2-0-2; Ohio State DNP; at Indiana 1-0-1.

» KATSHIR'S CAREER STATISTICS & GAME HIGHS								
	UA-A	TK	FF	FR	I	PBU	SACK	TFL
2019	3-2	5	1	-	-	-	-	-
2020	3-2	5	-	-	-	-	-	-
2021	7-4	11	-	-	-		-	-
2022	3-0	3	-	-	-	-	-	2.0-7
CAREER	16-8	24	1	-	-	-	-	2.0-7

 Tackles
 4; Ball State, 9/11/21

 Forced Fumbles
 1; Purdue, 10/5/19

 Tackles for Loss
 1.0; Twice; Last at Indiana, 11/5/22

# 2022 PENN STATE FOOTBALL 47

KALEN KING



Cornerback | 5-11 | 189 Sophomore Detroit, Mich./Cass Tech Major: Division of Undergraduate Studies

#### » 2022

84

Season: Has appeared in nine games, starting five at cornerback...Owns 20 tackles (14 solo), 11 pass breakups, an interception, a forced fumble and a fumble recovery...Named the coaching staff's Defensive Player of the Game following Central Michigan (9/24).

at Purdue (9/1): Made a solo tackle...Added a pass breakup. Ohio (9/10): Assisted on a tackle. at Auburn (9/17): Made two solo stops and broke up a pass. Central Michigan (9/24): Forced and recovered a fumble in the fourth quarter...The fumble was his first career recovery...Registered a career-high four pass breakups. Northwestern (10/1): Tallied three pass breakups...Added two solo tackles and a quarterback hurry. at Michigan (10/15): Picked up three solo tackles, including a tackle for loss.. Minnesota (10/22): Recorded three total tackles (1 solo)... Added one pass break up. Ohio State (10/29): Totaled four tackles (2 solo), including a tackle for loss...Added a pass breakup. at Indiana (11/5): Snagged his first career interception in the third quarter.

## » 2022 GAME-BY-GAME

Tackles (Solo-Assisted-Total)

at Purdue 1-0-1; Ohio 0-1-1; at Auburn 2-0-2; Central Michigan 3-1-4; Northwestern 2-0-2; at Michigan 3-0-3; Minnesota 1-2-3; Ohio State 2-2-4; at Indiana 0-0-0.

» KING'S CAREER STATISTICS & GAME HIGHS								
	UA-A	TK	FF	FR	I	PBU	SACK	TFL
2021	15-8	23	1	-	-	5	-	1.0-2
2022	14-6	20	1	1	1	11	-	1.0-2
CAREER	29-14	43	2	1	1	16	-	2.0-4
Tackles								

# KOBE KING 41 Linebacker | 6-1 | 247 Redshirt Freshman Detroit, Mich./Cass Tech Major: Division of Undergraduate Studies

Season: Has appeared in nine games...Made 29 tackles (14 solo), 3 tackles for loss and broke up two passes.

at Purdue (9/1): Assisted on one tackle. Ohio (9/10): Broke up a pass and had an assisted tackle. at Auburn (9/17): Made a career-high five tackles (4 solo). Central Michigan (9/24): Made three tackles. Northwestern (10/1): Made two solo stops. at Michigan (10/15): Assisted on three tackles. Minnesota (10/22): Recorded three total tackles (1 solo)... Added one pass break up. Ohio State (10/29): Picked up three tackles, including his first tackle for loss. at Indiana (11/5): Led the team with eight total tackles (5 solo)..Led the team with a career-high 2.5 tackles for loss.

#### » 2022 GAME-BY-GAME

» 2022

Tackles (Solo-Assisted-Total)

at Purdue 0-1-1; Ohio 0-1-1; at Auburn 4-1-5; Central Michigan 1-2-3; Northwestern 2-0-2; at Michigan 0-3-3; Minnesota 1-2-3; Ohio State 1-2-3; at Indiana 5-3-8.

» KING'S CAREER STATISTICS & GAME HIGHS								
	UA-A	TK	FF	FR	1	PBU	SACK	TFL
2021	1-2	3	-	-	-	-	-	-
2022	14-15	29	-	-	-	2	-	3.0-7
CAREER	15-17	32	-	-	-	2	-	3.0-7
Tackles						8;	at Indian	a, 11/5/2
Pass Brea		1; Twic	e: Last: N	linnesota	, 10/22/2			
Tackles for Loss.						2.5:	at Indian	a, 11/5/2





GRAYSON KLINE

Tight End | 6-5 | 234 Redshirt Senior Sinking Spring, Pa./Warwick Major: Criminology

#### 2022

Season: Has appeared in one game...Graduated in August 2022 with bachelor's degree in criminology.

ALCONT.	
193	

KEANDRE LAMBERT-SMITH Wide Receiver | 6-1 | 176 Sophomore Norfolk, Va./Maury Major: Recreation, Parks & Tourism Management

» 2022

Season: Has played in eight games at wide receiver, making five starts... Made 12 receptions for 171 yards and two touchdowns.

at Purdue (9/1): Made four receptions for 58 yards...Caught a 29-yard touchdown in the fourth quarter. Ohio (9/10): Tallied two grabs for 26 yards. at Auburn (9/17): Made two receptions for 16 yards...Completed a 25-yard pass to quarterback Sean Clifford in the second quarter, his first career pass attempt and completion. Central Michigan (9/24): Made a 4-yard reception. Ohio State (10/29): Caught two passes for 58 yards and a touchdown...Touchdown came on a 23-yard reception in the second quarter...Added a 35-yard catch. at Indiana (11/5): Hauled in one pass for nine yards.

#### » 2022 GAME-BY-GAME

Receiving (Receptions-Yards-TD)

at Purdue 4-58-1; Ohio 2-26-0; at Auburn 2-16-0; Central Michigan 1-4-0; Northwestern 0-0-0; at Michigan 0-0-0; Minnesota DNP; Ohio State 2-58-1: at Indiana 1-9-0.

» LAMB	ERT-SMIT	'H'S CA	REE	r st <i>i</i>	ATISTICS 8	GAM	E HIO	SHS
	AttYds.	Avg.	TD	LG	RecYds.	Avg.	TD	LG
2020	-	-	-	-	15-138	9.2	-	20
2021	-	-	-	-	34-521	15.3	3	83
2022	-	-	-	-	12-171	14.3	2	35
CAREER	-	-	-	-	61-830	13.7	5	83
•					8			
					imes: Last: vs.			
Longest Reception							iova. 9/	25/2



#### KEYVONE LEE Running Back | 6-0 | 225

Sophomore St. Petersburg, Fla./American Collegiate Academy Major: Recreation, Parks & Tourism Management

#### » 2022

Awards: Named to the Doak Walker Award watch list.

Season: Has appeared in five games, starting two games at running back...Named the coaching staff's offensive player of the game following Purdue (9/1).

at Purdue (9/1): Carried the ball nine times for 30 yards...Added two receptions for 15 yards and a score...Caught the game-winning 10-yard touchdown from Sean Clifford with 57 seconds remaining. Ohio (9/10): Tallied an 8-yard reception. at Auburn (9/17): Registered four carries for 18 yards, including a long rush of nine yards. Northwestern (10/1): Carried the ball 10 times for 40 yards with a long rush of 10 yards. at Michigan (10/15): Rushed once for six yards.

## » 2022 GAME-BY-GAME

Rushing (Carries-Yards-TD)

at Purdue 9-30-0; Ohio 1-0-0; at Auburn 4-18-0; Central Michigan DNP; Northwestern 10-40-0 at Michigan 1-6-0; Minnesota DNP; Ohio State DNP; at Indiana DNP.

#### Receiving (Receptions-Yards-TD)

at Purdue 2-15-1; Ohio 1-8-0; at Auburn 0-0-0; Central Michigan DNP; Northwestern 0-0-0; at Michigan 0-0-0; Minnesota DNP; Ohio State DNP; at Indiana DNP.

» LEE'S CAREER STATISTICS & GAME HIGHS								
	AttYds.	Avg.	TD	LG	RecYds.	Avg.	TD	LG
2020	89-438	4.9	4	31	12-66	5.5	-	14
2021	108-530	4.9	2	44	15-130	8.7	-	24
2022	25-94	3.8	-	12	3-23	7.7	1	10
CAREER	222-1,062	4.8	6	44	30-219	7.3	1	24

1; Six Times, Last: Rutgers, 11/20/21

Receptions	6; Iowa, 11/21/20
Receiving Yards	41; Iowa, 11/21/20
Receiving Touchdowns	1; Purdue 9/11/22
Longest Reception	24; Ball State 9/11/21

## » LEE'S CAREER RETURN STATISTICS & GAME HIGHS

	KR-Yds.	Avg.	TD	LG	PR-Yds.	Avg.	TD	LG
2020	1-6	6.0	-	6	-	-	-	-
CAREER	1-6	6.0	-	6	-	-	-	-
Kick Return	Yards				1; a 6; a 6 yards; a	it Nebras	ka, 11/	14/20



Defensive Tackle | 6-5 | 267 **Redshirt Freshman** Chicago, III./Elkhart (Ind.) Major: Division of Undergraduate Studies

#### » 2022

Season: Appeared in three games.

Minnesota (10/22): Recorded his first career tackle.

#### » 2022 GAME-BY-GAME

#### Tackles (Solo-Assisted-Total)

at Purdue DNP; Ohio 0-0-0; at Auburn DNP; Central Michigan 0-0-0; Northwestern DNP; at Michigan DNP; Minnesota 0-1-1; Ohio State DNP; at Indiana DNP.

» MCGRA	W'S CA	REER	STAT	<b>ISTIC</b>	5 <del>6</del> G	AME H	IGHS	
	UA-A	TK	FF	FR	Ι	PBU	SACK	TFL

Tacklor						1 · M	innocoto	10/22/22
CAREER	0-1	1	-	-	-	-	-	-
2022	0-1	1	-	-	-	-	-	-



MALICK MEIGA Wide Receiver | 6-4 | 200 Sophomore Saint Jerome, QC/Cegep du Vieux

Major: Division of Undergraduate Studies

#### » 2022

Season: Has appeared in all nine games on offense and special teams.

Ohio (9/10): Tallied a career-high two receptions for 12 yards.

#### » 2022 GAME-BY-GAME

Receiving (Receptions-Yards-TD) at Purdue 0-0-0; Ohio 2-12-0; at Auburn 0-0-0; Central Michigan 0-0-0; Northwestern 0-0-0; at Michigan 0-0-0; Minnesota 0-0-0; Ohio State 0-0-0; at Indiana 0-0-0.

» MEIGA'S CAREER STATISTICS & GAME HIGHS											
	AttYds.	Avg.	TD	LG	RecYds.	Avg.	TD	LG			
2021	-	-	-	-	3-78	26.0	1	67			
2022	-	-	-	-	2-12	6.0	-	6			
CAREER	-	-	-	-	5-90	18.0	1	67			
Reception	15					2; (	)hio, 9/	/10/22			
Receiving	Yards					67; Rutg	ers, 11/	20/21			
Receiving	Touchdown	s				1; Rutg	ers, 11/	20/21			
Longest R	eception					67; Rutg	ers, 11/	20/21			

## CAM MILLER

Sec.	Corr	nerback	6-0	17
3	Fres	hman		

Fernandina Beach, Fla./Trinity Christian Academy Major: Division of Undergraduate Studies

5

#### 2022

Season: Has appeared in six games.

Ohio (9/10): Tallied three tackles.

#### » 2022 GAME-BY-GAME

Tackles (Solo-Assisted-Total)

at Purdue DNP; Ohio 1-2-3; at Auburn 0-0-0; Central Michigan 0-0-0; Northwestern DNP; at Michigan 0-0-0; Minnesota 0-0-0; Ohio State 0-0-0; at Indiana 0-0-0.

» MILLER'S CAREER STATISTICS & GAME HIGHS											
	UA-A	TK	FF	FR	I	PBU	SACK	TFL			
2022	1-2	3	-	-	-	-	-	-			
CAREER	1-2	3	-	-	-	-	-	-			
Tackles							3; Ohi	o, 9/10/22			



#### FATORMA **MULBAH** 55

Defensive Tackle | 6-3 | 296 Sophomore Harrisburg, Pa./Susquehanna Township Major: Supply Chain & Information Systems

» 2022

90

RU

Season: Has appeared in nine games primarily on special teams.

#### » 2022 GAME-BY-GAME

Tackles (Solo-Assisted-Total)

at Purdue 0-0-0; Ohio 0-0-0; at Auburn 0-0-0; Central Michigan 0-0-0; Northwestern 0-0-0; at Michigan 0-0-0; Minnesota 0-0-0; Ohio State 0-0-0; at Indiana 0-0-0.

» MULB	» MULBAH'S CAREER STATISTICS & GAME HIGHS											
	UA-A	TK	FF	FR	1	PBU	SACK	TFL				
2021	2-2	4	-	-	-	-	-	-				
2022	-	-	-	-	-	-	-	-				
CAREER	2-2	4	-	-	-	-	-	-				
Tackles							2; Rutgers	, 11/20/21				

# 2022

#### PJ **MUSTIPHER**



Defensive Tackle | 6-4 | 318 Senior+ Owings Mills, Md./McDonogh School

Major: Telecommunications

» 2022

Awards: Named to the Rotary Lombardi Award, Bronko Nagurski Trophy, Outland Trophy and Reese's Senior Bowl watch lists...Named to preseason All-Big Ten third team by Pro Football Focus.

Season: Started nine games at defensive tackle...Made 27 tackles (15 solo) with a tackle for loss and guarterback hurry...Named the coaching staff's Defensive Player of the Game following Northwestern (10/1)... Voted a team captain...Is a team captain for the second-straight season.

at Purdue (9/1): Recorded a solo tackle. at Auburn (9/17): Made a solo tackle and added a quarterback hurry. Central Michigan (9/24): Registered a team-best six tackles (3 solo). Northwestern (10/1): Matched a career high in tackles with eight (4 solo), which included an assisted tackle for loss. at Michigan (10/15): Racked up six tackles (4 solo). Ohio State (10/29): Totaled three tackles (1 solo). at Indiana (11/5): Made one solo stop.

#### » 2022 GAME-BY-GAME

#### Tackles (Solo-Assisted-Total)

at Purdue 1-0-1; Ohio 0-0-0; at Auburn 1-1-2; Central Michigan 3-3-6; Northwestern 4-4-8; at Michigan 4-2-6; Minnesota 0-0-0; Ohio State 1-2-3; at Indiana 1-0-1.

	UA-A	TK	FF	FR	1	PBU	SACK	TFL	
2018	7-7	14	1	-	-	-	-	1.0-3	
2019	14-23	37	1	-	-	-	1.0-9	4.5-25	
2020	12-23	35	-	-	-	1	1.0-6	1.5-6	
2021	16-5	21	-	-	-	-	1.0-9	3.0-16	
2022	15-12	27	-	-	-	-	-	1.0-0	
CAREER	64-70	134	2	-	-	1	3.0-24	11-50	
Tackles				8	; Twice:	Last: No	rthwester	n, 10/1/22	2
Tackles fo	r Loss			2.0	); Four T	imes: La	st: at lowa	,10/12/19	)
Sacks				1.0; 1	Three Ti	mes: Las	t: Villanov	a, 9/25/2 <sup>-</sup>	
Forced Fu	mbles				1; T	wice: Las	st: at lowa	, 10/12/19	)
Pass Brea	kups					1	; Marylan	d, 11/7/20	)



## JB NELSON Offensive Line | 6-5 | 294

Pittsburgh, Pa./Mount Lebanon/Lackawanna CC Major: Division of Undergraduate Studies

» 2022

Season: Appeared in three games.

lunior

at Indiana (11/5): Saw significant action, helping the Nittany Lion running backs record four rushing touchdowns on the day...Paved the way for the offense to put up 483 total yards while only allowing one sack.



## HUNTER NOURZAD

Offensive Line | 6-3 | 312 **Redshirt Senior** 

Marietta, Ga./The Walker School/Cornell Major: Management & Organizational Leadership (Master's)

#### » 2022

97

Season: Appeared in seven games at guard and center, with four starts... Named the coaching staff's Offensive Player of the Game following Auburn 9/17).

at Purdue (9/1): Helped Penn State gain 406 yards, including 308 through the air. Ohio (9/10): Aided the Penn State offense gain 572 yards...Nittany Lion freshmen (true and redshirt) combined for 423 of the 572 yards (74 percent)...Blocked for Sean Clifford, Drew Allar and Christian Veilleux, who combined for 338 passing yards...Paved way for the Nittany Lions to gain 234 yards rushing, including touchdown runs of 44 and 70 yards, both by Nicholas Singleton. at Auburn (9/17): Assisted the Nittany Lion offense in netting 477 yards of offense in the road victory...Helped Penn State finish with 245 yards rushing...Paved the way for five Nittany Lion rushing touchdowns...Prior to the five rushing touchdowns, Auburn had allowed just one rushing score in its last seven games dating back to 2021...Blocked for the freshmen tandem of Singleton and Kaytron Allen. who each had two rushing scores...Singleton had runs of 54 and 53 yards. at Michigan (10/15): Sean Clifford recorded 74 yards on the ground, including a career-best 62-yard run. Minnesota (10/22): Helped pave the way for Nicholas Singleton (79 yards) and Kaytron Allen (77 yards) who both topped 75 rushing yards in the game...Also pass blocked for Sean Clifford, who set his season high in passing yards in the game. Ohio State (10/29): Helped the offense put up 482 total yards, including 371 passing yards from Sean Clifford...Helped Kaytron Allen average 6.3 yards per carry on 12 carries while totaling two touchdowns. at Indiana (11/5): Helped the Nittany Lion running backs record four rushing touchdowns on the day...Paved the way for the offense to put up 483 total yards while only allowing one sack.



99 GABRIEL **NWOSU** Kicker/Punter | 6-6 | 268

**Redshirt Freshman** Derwood, Md./The Bullis School Major: Division of Undergraduate Studies

#### » 2022

55

Season: Has appeared in eight games, sharing time as a kickoff specialist and punter.

at Purdue (9/1): Had three kickoffs, averaging 63.7 yards, and two touchbacks. Ohio (9/10): Kicked off four times, knocking two for touchbacks. at Auburn (9/17): Totalled five kickoffs for 320 yards, averaging 64.0 yards per each kick and registered two touchbacks. Central Michigan (9/24): Had a 61-yard kickoff. Northwestern (10/1): Averaged 63 yards on a pair of kickoffs and had one touchback. at Michigan (10/15): Kicked off once for 48 yards. Minnesota (10/22): Kicked off twice for a total of 132 yards. at Indiana (11/5): Saw the first punting action of his career...Had two punts for 68 yards.

	Punts	Yards	Avg.	I-20	FC	50+	LG	BLK
2022	2	68	34	-	-	-	36	-
CAREER	2	68	34	-	-	-	36	-
Punts						2; at l	ndiana,	11/5/22
Punt Yard	ls					68; at l	ndiana,	11/5/22
Punt Ave	rage					34.0; at l	ndiana,	11/5/22
	Punt							
	U'S CAF					5 8 GA	ME HI	
	U'S CAF	REER KI	CKOFF	STATI	STIC	5 8 GA	ME HI	
» NWOS 2022	U'S CAF	REER KI	CKOFF Yds.	STATI Avg.	STIC:	5 <del>6</del> ga 01	ME HI	
» NWOS 2022 CAREER	U'S CAF	<b>KO</b> 18 18	<b>Yds.</b> 1,138 <b>1,138</b>	<b>STATI</b> <b>Avg.</b> 63.2 <b>63.2</b>	<b>STIC:</b> TB 7 <b>7</b>	<b>5 5 GA</b> 01 1 1	ME HI	GHS
» NWOS 2022 CAREER Kickoffs.		REER KI KO 18 18	Yds. 1,138 <b>1,138</b>	<b>STATI</b> <b>Avg.</b> 63.2 <b>63.2</b>	<b>STIC</b> <b>TB</b> 7 <b>7</b>	<b>6 &amp; GA</b> 0E 1 <b>1</b> 5; at /	ME HI	<b>GHS</b> 9/17/22
» NWOS 2022 CAREER Kickoffs . Kickoff Ya		<b>KO</b> 18 <b>18</b>	Yds. 1,138 1,138	<b>STATI</b> <b>Avg.</b> 63.2 <b>63.2</b>	5 <b>511C:</b> 7 7 7	<b>5 &amp; GA</b> 0 1 1 5; at / .320; at /	ME HI Auburn,	<b>GHS</b> 9/17/22 9/17/22

2022

# 2022 PENN STATE FOOTBALL 49 JAKE **PINEGAR**



64

Kicker | 6-2 | 199 **Redshirt Senior** Ankeny, Iowa/Ankeny Centennial Major: Health Policy & Administration

#### » CAREER NOTES & RECORDS

Career: Ranks second on the career extra points list (176), fifth in field goals (45), fifth in field goal percentage (73.3) and sixth in field goal attempts (61)...Is third on the all-time scoring list with 311 points...Is just the third Nittany Lion in program history to reach 300 career points.

#### » 2022

Season: Started nine games as Penn State's placekicker and has also shared duties on kickoffs...Has connected on 8-of-10 field goal attempts, with a long kick of 50 yards.

at Purdue (9/1): Connected on all five extra points. Ohio (9/10): Made a 25-yard field goal and converted on 5-of-6 extra points. at Auburn (9/17): Converted on two field goals, making kicks of 48 and 22 yards... Also connected on all five extra points. Central Michigan (9/24): Made three extra points...Kicked off four times, tallying three touchbacks. Northwestern (10/1): Converted on a 38-yard field goal in the fourth quarter...Made both extra point attempts. at Michigan (10/15): Was perfect on the day, knocking through two extra points and one field goal... Also kicked off three times and averaged 61 yards per kick. Minnesota (10/22): Knocked through all six extra point attempts... Added a 41-yard field goal...Kicked off six times and averaged 65 yards per kick with four touchbacks. Ohio State (10/29): Drilled all four extra point attempts... Also connected on a 44-yard field goal. at Indiana (11/5): Connected on a career-long 50-yard field goal...Knocked in all six of his extra point attempts...Six of his seven kickoffs went for touchbacks while dealing with windy conditions.

» PINI	» PINEGAR'S CAREER SCORING STATISTICS & GAME HIGHS											
	FGM-A	%	0-19	20-29	30-39	40-49	50+	LG	XP	PTS		
2018	16-24	66.6	1-1	5-5	5-7	5-11	-	49	53-55	101		
2019	11-12	91.7	-	4-4	4-5	3-3	-	47	56-58	89		
2020	9-13	69.2	-	4-5	4-5	1-3	-	40	27-28	54		
2021	1-2	50.0	-	-	-	1-1	0-1	43	2-2	5		
2022	8-10	80.0	-	3-3	1-2	2-3	1-1	50	38-40	62		
Career	45-61	73.8	1-1	15-16	14-19	12-21	1-2	50	170-177	311		
PATs M	ade							.10; lo	daho, 8/3	1/19		
PATs At	ttempted	<b>1</b>						10; lo	daho, 8/3	1/19		
Field G	oals Mad	e		3	; Three 1	'imes: La	ist: at N	lebra	ska, 11/1	4/20		
Field G	oals Atte	mpted					5;W	liscon	isin, 11/1	0/18		
Longes	t Field G	oal					50; a	at Ind	liana, 11/	5/22		
Points	Scored .							.16; lo	daho, 8/3	1/19		
10+ Po	int Gam	es				. 7; Las	t: at Au	burn	(11), 9/1	7/22		

» PINEGAR'	5 CAREER	KICKOF	F STAT	ISTICS	8 GAM	e highs
	KO	Yds.	Avg.	TB	OB	
2018	3	184	61.3	0	0	
2019	-	-	-	-	-	
2020	-	-	-	-	-	
2021	-	-	-	-	-	
2022	27	1,736	64.3	19	1	
CAREER	30	1,920	64.0	19	1	

Kickoffs	7; at Indiana, 11/5/22
Kickoff Yards	
Kickoff Average	65.0; Twice: Last: Minnesota, 10/22/22
Touchbacks	



JOEY PORTER JR.

Cornerback | 6-2 | 194 Redshirt lunior Bakersfield, Calif./North Allegheny (Pa.) Major: Rehabilitation and Human Services

#### » CAREER NOTES & RECORDS

Game: Records Set: Six pass breakups at Purdue set a school record... The six breakups tied a Big Ten record for a single game with Michigan's Jourdan Lewis (vs. Michigan State, 2015) and Minnesota's Michael Carter (vs. Purdue, 2012). Notable: The six breakups are tied for the most in a single game for an FBS player since Houston's William Jackson III had seven against Temple in 2015.

#### » 2022

Awards: Midseason: Is a Jim Thorpe Award and Chuck Bednarik Award semifinalist. Weekly: Earned the Bednarik Award National Player of the Week (9/6). Preseason: Named to the Bronko Nagurski Trophy and Lott IMPACT Trophy watch lists...Named preseason All-Big Ten second team by Pro Football Focus.

Season: Has started nine games at cornerback...Has 26 tackles (21 solo), 11 pass breakups and a fumble recovery...Named the coaching staff's Defensive Player of the Game following Purdue (9/1).

at Purdue (9/1): Tallied a career-high six pass breakups...Recovered a fumble in the second quarter, his first career fumble recovery...Recorded a team-high eight tackles, all solo. Ohio (9/10): Made a solo stop. at Auburn (9/17): Made two solo tackles. Central Michigan (9/24): Broke up three passes...Tallied five tackles (2 solo). Northwestern (10/1): Assisted on a tackle and added a pass breakup. at Michigan (10/15): Picked up four tackles (3 solo). Minnesota (10/22): Collected one pass breakup and one quarterback hurry. Ohio State (10/29): Picked up four solo stops. at Indiana (11/5): Made a solo stop.

## » 2022 GAME-BY-GAME

Tackles (Solo-Assisted-Total)

at Purdue 8-0-8; Ohio 1-0-1; at Auburn 2-0-2; Central Michigan 2-3-5; Northwestern 0-1-1; at Michigan 3-1-4; Minnesota 0-0-0; Ohio State 4-0-4: at Indiana 1-0-1.

» PORTE	» PORTER'S CAREER STATISTICS & GAME HIGHS									
	UA-A	TK	FF	FR	1	PBU	SACK	TFL		
2019	2-1	3	-	-	-	1	-	-		
2020	24-9	33	-	-	-	4	1.0-8	2.0-9		
2021	40-11	51	1	-	1	4	-	-		
2022	21-5	26	-	1	-	11	-	-		
CAREER	87-26	113	1	1	1	20	1.0-8	2.0-9		
Tackles							9; Illinois	, 10/23/21		
Tackles Fo	r Loss				. 1.0; Tw	ice: Last:	at Rutger	rs, 12/5/20		
Sacks						1.0; a	it Indiana	, 10/24/20		
Forced Fu	mbles						1; Aubur	n, 9/18/21		
Fumble R	ecoveries						1; at Purd	ue, 9/1/22		
Intercepti	ions						1; Indian	a, 10/2/21		
Pass Brea	kups						6; at Purd	ue, 9/1/22		

#### JAYLEN **REED** Safety | 6-0 | 208

Sophomore Detroit, Mich./Martin Luther King Major: Division of Undergraduate Studies

#### » 2022

Season: Appeared in nine games...Has 27 tackles (20 solo), two tackles for loss, two pass breakups and a quarterback hurry.

at Purdue (9/1): Posted three solo tackles. Ohio (9/10): Made two tackles...Added a pass breakup. Auburn (9/17): Registered three solo stops...Added a quarterback hurry, which resulted in a Zakee Wheatley interception in the first quarter. Central Michigan (9/24): Logged three tackles (2 solo). Northwestern (10/1): Made three tackles (2 solo). at Michigan (10/15): Picked up four tackles. Minnesota (10/22): Assisted on two tackles...Added a pass breakup. Ohio State (10/29): Made two solo stops, including a tackle for loss. at Indiana (11/5): Picked up a career-high five tackles (4 solo), including a tackle for loss.

## » 2022 GAME-BY-GAME

#### Tackles (Solo-Assisted-Total)

at Purdue 3-0-3; Ohio 1-1-2; Auburn 3-0-3; Central Michigan 2-1-3; Northwestern 2-1-3; at Michigan 1-3-4; Minnesota 2-0-2; Ohio State 2-0-2: at Indiana 4-1-5.

#### » REED'S CAREER STATISTICS & GAME HIGHS

	UA-A	TK	FF	FR	1	PBU	SACK	TFL
2021	4-2	6		-		-		-
2022	20-7	27	-	-	-	2	-	2.0-6
CAREER	24-9	33	-	-	-	2	-	2.0-6
Tackles						5;	at Indian	a, 11/5/22
Tackles fo	r Loss				1.0; Tv	vice; Last	at Indian	a, 11/5/22
Pass Breakups1; Twice: Last: Minnesota, 10/22								. 10/22/22



» 2022

Season: Has appeared in eight games...Has 17 tackles (11 solo), 5.5 tackles for loss, two sacks, two pass breakups, two quarterback hurries, a fumble recovery and a forced fumble...Named the coaching staff's Defensive Player of the Week following Ohio (9/10).

at Purdue (9/1): Recorded a key QB hurry on the final play of the game, forcing an incompletion...Added a solo stop. Ohio (9/10): Assisted on two tackles, equaling a full tackle for loss...Added a pass breakup. at Auburn (9/17): Recorded his first sack in a Nittany Lion uniform...Forced a fumble on the sack, the first of his career...Recovered a fumble in the third guarter on Ji'Ayir Brown's sack...Added a guarterback hurry. Central Michigan (9/24): Assisted on a tackle and added a guarterback hurry. Northwestern (10/1): Made four tackles (2 solo) and assisted on a tackle for loss. at Michigan (10/15): Tipped a pass at the line of scrimmage which was picked off and returned for a 47-yard touchdown by Curtis Jacobs... Added a tackle for loss among his career-high five tackles. Ohio State (10/29): Collected a solo stop. at Indiana (11/5): Picked up two tackles for loss, including one sack.

#### » 2022 GAME-BY-GAME

Tackles (Solo-Assisted-Total)

at Purdue 1-0-1; Ohio 0-2-2; at Auburn 1-0-1; Central Michigan 0-1-1; Northwestern 2-2-4; at Michigan 4-1-5; Minnesota DNP; Ohio State 1-0-1; at Indiana 2-0-2.

» ROBINSON'S CAREER STATISTI	CS & GAME HIGHS
------------------------------	-----------------

	UA-A	TK	FF	FR	1	PBU	SACK	TFL
2021*	12-7	19	-	-	-	-	2.0-16	2.5-18
2022	11-6	17	1	1	-	2	2.0-10	5.5-19
PSU	11-6	17	1	1	-	2	2.0-10	5.5-19
CAREER	23-13	36	1	1	-	2	4.0-26	8.0-37
Tackles						5; at	Michigan	, 10/15/22
Tackles Fo	r Loss					2.0;	at Indian	a, 11/5/22
Sacks				1.0;	Four Tim	nes: Last:	at Indian	a, 11/5/22
Forced Fu	mbles					1	; at Aubur	n, 9/17/22
Fumble R	ecoveries					1	; at Aubur	n, 9/17/22
Pass Brea	kups				1; Twice	e, Last at	Michigan	, 10/15/22
*At Maryla	nd (2021).							

CHA.	CODY <b>ROMANO</b>	48
26	Linebacker   6-2   223 Redshirt Senior	
	Newton, N.J./Blair Academy Major: Recreation, Parks & Tourism Manager	nent

» 2022

Season: Has appeared in three games.

at Auburn (9/17): Made a solo tackle.

## » 2022 GAME-BY-GAME

Tackles (Solo-Assisted-Total) at Purdue DNP; Ohio 0-0-0; at Auburn 1-0-1; Central Michigan 0-0-0; Northwestern DNP; at Michigan DNP; Minnesota DNP; Ohio State DNP; at Indiana DNP

» ROMANO'S CAREER STATISTICS & GAME HIGHS										
	UA-A	TK	FF	FR	I	PBU	SACK	TFL		
2021	1-0	1	-	-	-	-	-	-		
2022	1-0	1	-	-	-	-	-	-		
CAREER	2-0	2	-	-	-	-	-	-		
Tackles					1;Tw	vice: Last:	at Auburi	n, 9/17/22		



Season: Has appeared in one game.



## SANDER SAHAYDAK Kicker | 6-0 | 176 Redshirt Freshman Bethlehem, Pa./Liberty Major: Division of Undergraduate Studies

» 2022

44

Season: Has appeared in six games, primarily sharing kickoff duties.

at Purdue (9/1): Recorded three kickoffs, averaging 64.0 yards, and one touchback. Ohio (9/10): Had four kickoffs and averaged 60.0 yards per kick. at Auburn (9/17): Kicked off three times, averaging 64.7 yards per kick with one touchback. at Indiana (11/5): Kicked off once for 59 yards.

» SAHAYDAK'S	CAREE	R KICK	DFF STA	TISTIC	cs & gai	VE HIGH
	KO	Yds.	Avg.	TB	OB	
2022	12	739	61.6	2	1	
CAREER	12	739	61.6	2	1	
Kickoffs					4; Oh	iio, 9/10/22
Kickoff Yards					240; Oh	io, 9/10/22
Kickoff Average				64	.7; at Aubu	rn, 9/17/22
Touchbacks			1;`	Twice: La	st: at Aubu	rn, 9/17/22

» SAH	AYDAK	'S CAI	REER	SCORI	NG ST	ATIST	'ICS 8	GAI	ME H	ighs
	FGM-A	%	0-19	20-29	30-39	40-49	50+	LG	ХР	PTS
2022	0-1	0.0	-	-	-	-	0-1	-	-	-
Career	0-1	0.0	-	-	-	-	0-1	-	-	-



KADEN SAUNDERS

Wide Receiver | 5-10 | 178 Freshman Columbus, Ohio/Westerville South Major: Division of Undergraduate Studies

» 2022

Season: Has appeared in two games.

Ohio (9/10): Made two grabs for 21 yards.

#### » 2022 GAME-BY-GAME

Receiving (Receptions-Yards-TD)

at Purdue DNP; Ohio 2-21-0; at Auburn 0-0-0; Central Michigan DNP; Northwestern DNP; at Michigan DNP; Minnesota DNP; Ohio State DNP; at Indiana DNP.

» SAUNDERS' CAREER STATISTICS & GAME HIGHS										
	AttYds.	Avg.	TD	LG	RecYds.	Avg.	TD	LG		
2022	-	-	-	-	2-21	10.5	-	13		
CAREER	-	-	-	-	2-21	10.5	-	13		
Reception	IS					2; (	)hio, 9/	/10/22		
Receiving	Yards						)hio, 9/	/10/22		
Longest R	eception					13; (	)hio, 9/	/10/22		



#### JUICE SCRUGGS



Offensive Line | 6-3 | 310 Redshirt Senior Ashtabula, Ohio/Cathedral Prep (Pa.) Major: Hospitality Management

#### » 2022

Awards: Named to the Rimington Trophy watch list.

Season: Has started nine games at center...Named the coaching staff's Offensive Player of the Game following Auburn (9/17)...Voted a team captain.

at Purdue (9/1): Helped Penn State gain 406 yards, including 308 through the air. Ohio (9/10): Aided the Penn State offense gain 572 yards...Nittany Lion freshmen (true and redshirt) combined for 423 of the 572 yards (74 percent)...Blocked for Sean Clifford, Drew Allar and Christian Veilleux, who combined for 338 passing yards...Paved way for the Nittany Lions to gain 234 yards rushing, including touchdown runs of 44 and 70 yards, both by Nicholas Singleton. at Auburn (9/17): Assisted the Nittany Lion offense in netting 477 yards of offense in the road victory...Helped Penn State finish with 245 yards rushing ... Paved the way for five Nittany Lion rushing touchdowns...Prior to the five rushing touchdowns, Auburn had allowed just one rushing score in its last seven games dating back to 2021...Blocked for the freshmen tandem of Singleton and Kaytron Allen, who each had two rushing scores...Singleton had runs of 54 and 53 yards. Central Michigan (9/24): Penn State totaled 403 yards of offense in the win...Helped Clifford account for four touchdowns (3 passing, 1 rushing)... Paved way for Allen's 111 yards on the ground and one touchdown. Northwestern (10/1): Penn State totaled 360 yards of offense including 220 yards on the ground. at Michigan (10/15): Sean Clifford recorded 74 vards on the ground, including a career-best 62-vard run. Minnesota (10/22): Helped pave the way for Nicholas Singleton (79 yards) and Kaytron Allen (77 yards) who both topped 75 rushing yards in the game... Also pass blocked for Sean Clifford, who set his season high in passing yards. Ohio State (10/29): Helped the offense put up 482 total yards, including 371 passing yards from Sean Clifford...Helped Kaytron Allen average 6.3 yards per carry on 12 carries while totaling two touchdowns. at Indiana (11/5): Helped the Nittany Lion running backs record four rushing touchdowns on the day...Paved the way for the offense to put up 483 total yards while only allowing one sack.



## JADEN **SEIDER**

Safety | 5-10 | 179 Redshirt Junior Morgantown, W.Va./State College Area Major: Labor and Human Resources

» 2022

Season: Has appeared in one game.



## DREW **SHELTON**

Offensive Line | 6-5 | 279 Freshman Downingtown, Pa./Downingtown West Major: Division of Undergraduate Studies

» 2022

Season: Has appeared in three games, making one start.

at Indiana (11/5): Made his first career start at left tackle...Helped the Nittany Lion running backs record four rushing touchdowns on the day... Paved the way for the offense to put up 483 total yards while only allowing one sack.



70

Running Back | 6-0 | 219 Freshman Shillington, Pa./Governor Mifflin

NICHOLAS SINGLETON

Major: Division of Undergraduate Studies

#### » CAREER NOTES & RECORDS

**Game:** *Records Set:* Ran for 179 yards in the home opener win over Ohio (9/10), a Penn State record for a Beaver Stadium debut. *Notable:* Against Ohio (9/10), became the first Nittany Lion with multiple 40+ yard touchdown runs in a game since Larry Johnson at Indiana on Nov. 16, 2002...Was the first Penn Stater with three 40+ yard runs in a game since Johnson's performance against Indiana...The 70-yard touchdown run in the first quarter was Penn State's longest run since an 85-yard run by Journey Brown against Pittsburgh in 2019...The run was the longest by a Nittany Lion freshman since Devyn Ford's 81-yard run against Idaho in 2019.

Season: Records Set: With eight rushing touchdowns this season, Singleton, along with teammate Kaytron Allen, tied Noah Cain (2019) for the most rushing touchdowns by a freshman in program history.

## » 2022

26

66

Awards: Weekly: Named Big Ten Freshman of the Week twice (9/12 - Ohio; 9/19 - Auburn). Preseason: Named Preseason Freshman All-American by On3 and 247Sports.

Season: Has appeared in nine games, making five starts at running back... Has also handled returning kickoffs...Leads team with 679 yards rushing on 112 carries (6.1 average) with eight touchdowns...Has seven rushes for 20+ yards this season.

at Purdue (9/1): Recorded 10 carries for 31 yards...Returned three kicks for 65 yards, including a long return of 25 yards. Ohio (9/10): Ran for a career-high 179 yards on 10 carries with two touchdowns...Scored on a 70yard run in the first quarter, his first career touchdown...Added a 44-yard touchdown in the third quarter...Had three runs of 40-plus yards...Finished with 219 all-purpose yards (179 rushing, 40 kick return). at Auburn (9/17): Finished with 10 rushes for 124 yards and two touchdowns... Scored on a 54-yard run in the fourth quarter and a 1-yard run in the third quarter...Had a 53-yard run in the third quarter, setting up his 1-yard score. Central Michigan (9/24): Ran for 42 yards on 12 carries... Tallied a 21-yard rush in the third guarter. **Northwestern (10/1):** Paced the team with 87 yards on 21 carries and a touchdown with a long run of 19 yards...Scored on a 2-yard run in the second quarter...Added an 11-yard reception. at Michigan (10/15): Gained 19 yards on six carries. Minnesota (10/22): Ran 13 times for 79 vards and two touchdowns... Added two catches for 28 yards...Recorded a 30-yard rushing touchdown, a 16-yard rushing touchdown and a 22-yard reception to add to his resume of explosive plays. Ohio State (10/29): Gained 45 yards on 14 carries... Caught one pass for six yards. at Indiana (11/5): Rushed 16 times for 73 yards and a 1-yard touchdown.

#### » 2022 GAME-BY-GAME

#### Rushing (Carries-Yards-TD)

at Purdue 10-31-0; Ohio 10-179-2; at Auburn 10-124-2; Central Michigan 12-42-0; Northwestern 21-87-1; at Michigan 6-19-0; Minnesota 13-79-2; Ohio State 14-45-0; at Indiana 16-73-1.

#### Receiving (Receptions-Yards-TD)

at Purdue 0-0-0; Ohio 1-0-0; at Auburn 0-0-0; Central Michigan 1-0-0; Northwestern 1-11-0; at Michigan 0-0-0; Minnesota 2-28-0; Ohio State 1-6-0; at Indiana 0-0-0.

» SINGL	» SINGLETON'S CAREER STATISTICS & GAME HIGHS										
	AttYds.	Avg.	TD	LG	RecYds.	Avg.	TD	LG			
2022	112-679	6.1	8	70	6-45	7.5	-	22			
CAREER	112-679	6.1	8	70	6-45	7.5	-	22			
Rushing A	ttempts				16	5; at Indi	ana, 1	1/5/22			
<b>Rushing</b> Y	ards					. 179;0	) Dhio, 9/	/10/22			
Longest R	ush					70; 0	) Dhio, 9/	/10/22			
Touchdow	/ns		2;	Three t	imes: Last: vs.	Minneso	ota, 10/	22/22			
Reception	ns				2;	Minneso	ota, 10/	22/22			
Receiving	Yards					Minneso	ota, 10/	22/22			
Longest R	eception				22;	Minneso	ota, 10/	22/22			

# 2022 PENN STATE FOOTBALL **51**



TANK SMITH Running Back | 5-7 | 226 Redshirt Junior Pittsburgh, Pa./ Penn Hills/Saint Francis Major: Telecommunications

» 2022 «

Season: Has appeared in four games.

Ohio (9/10): Tallied two carries for a career-best 14 yards...Added a reception. Minnesota (10/22): Toted the ball four times for 13 yards. at Indiana (11/5): Recorded six rushing yards.

#### » 2022 GAME-BY-GAME

Rushing (Carries-Yards-TD)

at Purdue DNP; Ohio 2-14-0; at Auburn DNP; Central Michigan DNP; Northwestern 0-0-0; at Michigan DNP; Minnesota 4-13-0; Ohio State DNP; at Indiana 6-6-0.

#### Receiving (Receptions-Yards-TD)

at Purdue DNP; Ohio 1-2-0; at Auburn DNP; Central Michigan DNP; Northwestern 0-0-0; at Michigan DNP; Minnesota 0-0-0; Ohio State DNP; at Indiana 0-0-0.

» SMITH'S CAREER STATISTICS & GAME HIGHS	HIGHS
--	-------

	AttYds.	Avg.	TD	LG	RecYds.	Avg.	TD	LG
2020	1-7	7.0	-	7	-	-	-	-
2021	4-5	1.3	-	7	-	-	-	-
2022	12-33	2.8	-	10	1-2	2.0	-	2
CAREER	17-45	2.6	-	10	1-2	2.0	-	2
Rushing Ya Longest R Reception Receiving	ards ush s			· · · · · · · · · · · · · · · · · · ·			)hio, 9/ )hio, 9/ )hio, 9/ )hio, 9/ )hio, 9/	/10/22 /10/22 /10/22 /10/22



CHRIS STOLL Long Snapper | 6-2 | 255 Redshirt Senior Westerville, Ohio/St. Francis DeSales Major: Health Policy & Administration

91

122

Awards: Selected to the Patrick Mannelly Award watch list...Named to the Allstate AFCA Good Works Team watch list.

Season: Has started nine games as Penn State's primary long snapper... Voted a team captain.

at Purdue (9/1): Helped Barney Amor land two punts inside the 10, including a 52-yard punt at the Purdue 9 yard-line and a 41-yard punt at the 3 yard-line. Ohio (9/10): Snapped for Amor, who landed a pair of punts inside the 10-yard line...In the second quarter, Amor knocked a punt in down to the 1-yard line, setting up a safety. at Auburn (9/17): Amor landed two punts inside the 20 including one inside the 10...Jake Pinegar made two field goals, including a long kick of 48 yards. Central Michigan (9/24): Snapped for Amor, who landed all three of his punts inside the 10. Northwestern (10/1): Assisted Pinegar in successfully converting a 38yard field goal...Amor landed three punts inside the 10 at 7-, 4- and 8-yard lines. at Michigan (10/15): Snapped for Pinegar, who made a 27-yard field goal in the third guarter and converted all three extra-point attempts. Minnesota (10/22): Helped Pinegar convert all six of his extra point attempts as well as his 41-yard field goal make...Snapped for Amor, who averaged 42.2 yards per punt. Ohio State (10/29): Snapped for Pinegar as he connected on all five of his kicks, including a 44-yard field goal and four extra points...Snapped for Amor who set his Penn State career-long with a 59-vard punt. at Indiana (11/5): Snapped for Pinegar as he set his career high with a 50-yard field goal...Helped Amor average 47.2 yards on four punts.





BRENTON STRANGE

86

Tight End/H-Back | 6-3 | 247 Redshirt Sophomore Parkersburg, W.Va./Parkersburg Major: Recreation, Parks and Tourism Management

#### » 2022

Awards: Named to the Mackey Award watch list.

Season: Has started nine games at tight end...Posted 23 receptions for 287 yards and four touchdowns...Named the coaching staff's Offensive Player of the Game following Northwestern (10/1).

at Purdue (9/1): Recorded two receptions for 77 yards and a touchdown... Hauled in a 67-yard touchdown reception from Sean Clifford late in the second quarter...The 67-yard reception was a career long. Ohio (9/10): Made a 12-yard reception. at Auburn (9/17): Recorded a team- and career-high six catches for 80 yards, including 59 yards after the catch...The 80 yards also marked a career best. Central Michigan (9/24): Hauled in five receptions for 42 yards and a career-best two touchdowns...Grabbed a 4-yard touchdown pass in the first quarter and a 3-yard TD pass in the third stanza. Northwestern (10/1): Caught a 20-yard touchdown in the first quarter. at Michigan (10/15): Hauled in one 9-yard pass. Minnesota (10/22): Caught one pass for five yards. Ohio State (10/29): Caught four passes for 13 yards. at Indiana (11/5): Posted two catches for 29 yards, including a long reception of 25 yards..

#### » 2022 GAME-BY-GAME

#### Receiving (Receptions-Yards-TD)

at Purdue 2-77-1; Ohio 1-12-0; at Auburn 6-80-0; Central Michigan 5-42-2; Northwestern 1-20-1; at Michigan 1-9-0; Minnesota 1-5-0; Ohio State 4-13-0; at Indiana 2-29-0.

» STRANGE'S CAREER STATISTICS & GAME HIGHS									
	AttYds.	Avg.	TD	LG	RecYds.	Avg.	TD	LG	
2019	-	-	-	-	1-4	4.0	1	4	
2020	-	-	-	-	17-164	9.6	2	28	
2021	-	-	-	-	20-225	11.3	3	40	
2022	-	-	-	-	23-287	12.5	4	67	
CAREER	-	-	-	-	61-680 11.1 10 67				
Reception	1s					6; at Aub	urn, 9/	/17/22	
Receiving	Yards				8	); at Aub	urn, 9/	17/22	
Receiving	Touchdown	s			2: Centi	al Michi	gan, 9/	24/22	
Long Rece	ption					67; at Pu	irdue, 9	9/1/22	
20-yard R	eceptions				8; Last: at	t Indiana	(1), 10	)/1/22	
	-								

Linebacker | 5-11 | 214

Ottawa, Ont./Episcopal (Va.)

Redshirt Senior+

JONATHAN **SUTHERLAND** 

Major: Educational Leadership (Master's)

#### » 2022

Awards: Named to the Paul Hornung Award watch list.

Season: Has played nine games at linebacker, including seven starts... Owns 24 tackles (13 solo), a sack, a fumble recovery and a pass breakup... Voted a team captain...Joins Sean Clifford as the only four-time captains in team history.

at Purdue (9/1): Recorded a sack for a loss of seven yards...Added three solo tackles. Ohio (9/10): Assisted on a tackle and added a quarterback hurry. at Auburn (9/17): Made two solo tackles...Added his first career fumble recovery. Central Michigan (9/24): Assisted on a tackle. Northwestern (10/1): Made three tackles (2 solo). at Michigan (10/15): Picked up seven tackles (2 solo). Minnesota (10/22): Totaled three tackles (1 solo)... Added his first pass break up of the season. Ohio State (10/29): Picked up two tackles. at Indiana (11/5): Collected two solo tackles.

#### » 2022 GAME-BY-GAME

#### Tackles (Solo-Assisted-Total)

at Purdue 3-0-3; Ohio 0-1-1; at Auburn 2-0-2; Central Michigan 0-1-1; Northwestern 2-1-3; at Michigan 2-5-7; Minnesota 1-2-3; Ohio State 1-1-2; at Indiana 2-0-2.

» SUTHE	ERLAND	'S CAI	REER	STATI	STICS	6 8 GA	ME HIG	hs
	UA-A	TK	FF	FR	Т	PBU	SACK	TFL
2018	24-14	38	1	-	-	1	-	2.0-4
2019	11-12	23	-	-	-	-	-	0.5-0
2020	6-8	14	-	-	-	2	0.5-5	2.0-7
2021	13-11	24	-	-	1	1	-	2.0-2
2022	13-11	24	-	1	-	1	1.0-7	1.0-7
CAREER	67-56	123	1	1	1	5	1.5-12	7.5-20
Tackles						8	3; at Illino	s, 9/21/18
Tackles fo								
Sacks								
Forced Fu	mbles					1;;	at Indiana	, 10/20/18
Fumble R	ecoveries					1	; at Aubur	n, 9/17/22
Intercepti	ions						1; Rutgers	, 11/20/21
Pass Brea	kups			1; Fi	ve Time	s: Last: N	/ innesota	, 10/22/21
Blocked K	icks						2; Idah	o, 8/31/19

	NICK <b>TARBURTON</b>	4
	Defensive End   6-3   258	
2	Redshirt Senior	
	Green Lane, Pa./Pennridge	
	Major: Organizational Development (Mas	ster's)

#### » 2022

Season: Has started nine games at defensive end...Has 12 tackles (9 solo), four tackles for loss, two sacks, a forced fumble and a recovery.

at Auburn (9/17): Recorded two solo stops. Central Michigan (9/24): Made two tackles, including one tackle for loss. Northwestern (10/1): Had a hand in two takeaways...Posted a strip sack in the second quarter, his first career forced fumble, which was recovered by Curtis Jacobs...Also recovered a fumble in the second quarter. at Michigan (10/15): Collected two tackles. Minnesota (10/22): Assisted on one tackle...Added a quarterback hurry. Ohio State (10/29): Picked up a solo stop. at Indiana (11/5): Made three solo tackles, including two for loss, and a sack.

#### » 2022 GAME-BY-GAME

#### Tackles (Solo-Assisted-Total)

at Purdue 0-0-0; Ohio 0-0-0; at Auburn 2-0-2; Central Michigan 1-1-2; Northwestern 1-0-1; at Michigan 1-1-2; Minnesota 0-1-1; Ohio State 1-0-1; at Indiana 3-0-3.

#### » TARBURTON'S CAREER STATISTICS & GAME HIGHS

	UA-A	TK	FF	FR	1	PBU	SACK	TFL
2018	-	-	-	-	-	-	-	-
2019	-	-	-	-	-	-	-	-
2020	2-0	2	-	-	-	-	-	-
2021	13-17	30	-	1	-	2	1.0-7	4.0-22
2022	9-3	12	1	1	-	-	2.0-6	4.0-13
CAREER	24-20	44	1	2	-	2	3.0-13	8.0-35
Tackles						8;	vs. Arkans	sas, 1/1/22
Tackles Fo	or Loss				2.0; Tw	ice; Last	vs. Indian	a, 11/5/22
Sacks				1.0; T	hree tin	nes: Last	at Indian	a, 11/5/22
Forced Fu	mbles					1; No	rthwester	n, 10/1/22
Fumble R	ecoveries			1	; Twice:	Last: No	rthwester	n, 10/1/22
Pass Brea								



## LANDON **TENGWALL** 58

Offensive Line | 6-6 | 307 Redshirt Freshman Annapolis, Md./Our Lady of Good Counsel Major: Division of Undergraduate Studies

#### » 2022

**Season:** Started five games at left guard...Named the coaching staff's Offensive Player of the Game following Auburn (9/17).

at Purdue (9/1): Helped Penn State gain 406 yards, including 308 through the air. Ohio (9/10): Aided the Penn State offense gain 572 yards...Nittany Lion freshmen (true and redshirt) combined for 423 of the 572 yards (74 percent)...Blocked for Sean Clifford, Drew Allar and Christian Veilleux, who combined for 338 passing yards...Paved way for the Nittany Lions to gain 234 yards rushing, including touchdown runs of 44 and 70 yards, both by Nicholas Singleton. at Auburn (9/17): Assisted the Nittany Lion offense in netting 477 yards of offense in the road victory...Helped Penn State finish with 245 yards rushing...Paved the way for five Nittany Lion rushing touchdowns...Prior to the five rushing touchdowns, Auburn had allowed just one rushing score in its last seven games dating back to 2021...Blocked for the freshmen tandem of Singleton and Kaytron Allen, who each had two rushing scores...Singleton had runs of 54 and 53 yards. Central Michigan (9/24): Penn State totaled 403 yards of offense in the win...Helped Clifford account for four touchdowns (3 passing, 1 rushing)... Paved way for Allen's 111 yards on the ground and one touchdown. Northwestern (10/1): Penn State totaled 360 yards of offense including 220 yards on the ground.



# MITCHELL **TINSLEY**Wide Receiver | 6-1 | 205

Senior+ Lee's Summit, Mo./Lee's Summit/WKU Major: Media Services

Awards: Named to the Biletnikoff Award and Reese's Senior Bowl watch lists...Selected Preseason All-America second team by Pro Football Network...Named Preseason All-Big Ten second team by Pro Football Focus.

**Season:** Has appeared in nine games, making six starts...Has a reception in 35-straight games...Owns 38 receptions for 427 yards and four touchdowns.

at Purdue (9/1): Caught a team-high seven passes for 84 yards and a touchdown...Hauled in a 12-yard touchdown reception early in the second quarter from Sean Clifford. Ohio (9/10): Made three grabs for 27 yards and a touchdown...Scored on a 7-yard reception late in the first half. at Auburn (9/17): Made three grabs for 47 yards...Hauled in a 34-yard grab in the first quarter to set up an eventual Penn State touchdown. Central Michigan (9/24): Hauled in four catches for 51 yards and a touchdown... Grabbed a 5-yard touchdown in the first quarter. Northwestern (10/1): Made two receptions for 16 yards. at Michigan (10/15): Led the squad with five grabs for 57 yards. Minnesota (10/22): Picked up four catches for 58 yards and a score...Hauled in a 20-yard touchdown and an additional 30-yard grab to highlight his day. Ohio State (10/29): Made five receptions for 24 yards. at Indiana (11/5): Racked up 63 yards on five catches, with a long reception of 27 yards.

#### » 2022 GAME-BY-GAME

Receiving (Receptions-Yards-TD)

at Purdue 7-84-1; Ohio 3-27-1; at Auburn 3-47-0; Central Michigan 4-51-1; Northwestern 2-16-0; at Michigan 5-57-0; Minnesota 4-58-1; Ohio State 5-24-0; at Indiana 5-63-0.



#### » TINSLEV'S CAREER STATISTICS & GAME HIGHS

» TINSLEY'S CAREER STATISTICS & GAME HIGHS								
	AttYds.	Avg.	TD	LG	RecYds.	Avg.	TD	LG
2020*	1-5	5.0	-	5	43-377	8.8	4	38
2021*	-	-	-	-	87-1,402	16.1	14	75
2022	-	-	-	-	38-427	11.2	4	34
PSU	-	-	-	-	38-427	11.2	4	34
CAREER	-	-	-	-	168-2,206	13.1	22	75
Receiving	Touchdown	<b>s</b> 2; F	our Tir	nes: La	st: vs. Appalach	nian Stat	e, 12/1	8/21
Long Rece	ption			75 yard	ls; vs. Appalach	nian Stat	e, 12/1	8/21
100-yard l	Receiving Ga	mes	6; Li	ast: vs.	Appalachian St	ate (103	3), 12/1	8/21
20-yard re	ceptions				32; Last: at	Indiana	n (1), 11	/5/22

» TINSLEY'S CAREER RETURN STATISTICS & GAME HIGHS								
	KR-Yds.	Avg.	TD	LG	PR-Yds.	Avg.	TD	LG
2020*	-	-	-	-	5-6	1.2	-	5
CAREER	-	-	-	-	5-6	1.2	-	5
Punt Retu	ırns				.2; Florida Inte	ernation	al, 11/2	1/20*
Punt Retu	ırn Yards				5; a	nt Charlo	tte, 12/	6/20*
Long Punt	t Return				5 yards; a	nt Charlo	tte, 12/	6/20*
*At Western	n Kentucky (2	020-21).						

DAVON TOWNLEY JR.

Defensive End | 6-6 | 269 **Redshirt Freshman** Minneapolis, Minn./North Community Major: Division of Undergraduate Studies

» 2022

Season: Has appeared in five games...Owns two total tackles.

Minnesota (10/22): Recorded the first tackle of his career. at Indiana (11/5): Assisted on one tackle.

## » 2022 GAME-BY-GAME

#### Tackles (Solo-Assisted-Total)

at Purdue DNP; Ohio 0-0-0; at Auburn 0-0-0; Central Michigan 0-0-0; Northwestern DNP; at Michigan DNP; Minnesota 0-1-1; Ohio State DNP; at Indiana 0-1-1.

» TOWNLEY'S CAREER STATISTICS & GAME HIGHS								
	UA-A	TK	FF	FR	I	PBU	SACK	TFL
2022	0-2	2	-	-	-	-	-	-
CAREER	0-2	2	-	-	-	-	-	-
Tacklos						1.1	linnocota	10/22/2

JORDAN <b>VAN DEN BERG</b> 58
Defensive Tackle   6-3   295
Redshirt Freshman
Johannesburg, South Africa/Providence Christian
Major: Telecommunications

» onoo

Season: Has appeared in nine games.

Ohio (9/10): Assisted on two tackles. at Auburn (9/17): Recorded a solo sack in the fourth quarter. Central Michigan (9/24): Assisted on a tackle. Northwestern (10/1): Made one stop. at Michigan (10/15): Picked up one solo tackle. Minnesota (10/22): Recorded one quarterback hurry.

#### » 2022 GAME-BY-GAME

Tackles (Solo-Assisted-Total)

at Purdue 0-0-0; Ohio 0-2-2; at Auburn 1-0-1; Central Michigan 0-1-1; Northwestern 0-1-1; at Michigan 1-0-1; Minnesota 0-0-0; Ohio State 0-0-0: at Indiana 0-0-0

» VAN DEN BERG'S CAREER STATISTICS & GAME HIGHS								
	UA-A	TK	FF	FR	I	PBU	SACK	TFL
2021	4-2	6	1	-	-	-	1.0-9	2.0-12
2022	2-4	6	-	-	-	-	1.0-3	1.0-3
CAREER	6-6	12	1	-	-	-	2.0-12	3.0-15
Tackles						5;	vs. Arkans	as, 1/1/22
Tackles Fo	r Loss			1.0;	Four Tin	nes: Last	at Aubur	n, 9/17/22
Sacks					1.0; Tw	vice: Last	at Aubur	n, 9/24/22
Forced Fumbles								



Defensive End | 6-4 | 264 Sophomore Newark, N.J./St. Joseph's Major: Division of Undergraduate Studies

AMIN **VANOVER** 

#### » 2022

Season: Has appeared in nine games...Owns 11 tackles, a half tackle for loss and three pass breakups.

at Purdue (9/1): Made two tackles (1 solo) and added a half tackle for loss. Ohio (9/10): Tallied two tackles (1 solo)...Added his first career pass breakup, at Auburn (9/17): Broke up a pass. Central Michigan (9/24): Broke up a pass. Northwestern (10/1): Assisted on a tackle. at Michigan (10/15): Assisted on two tackles. Minnesota (10/22): Picked up two solo tackles. at Indiana (11/5): Made two tackles.

## » 2022 GAME-BY-GAME

Tackles (Solo-Assisted-Total) at Purdue 1-1-2; Ohio 1-1-2; Auburn 0-0-0; Central Michigan 0-0-0; Northwestern 0-1-1; at Michigan 0-2-2; Minnesota 2-0-2; Ohio State 0-0-0; at Indiana 1-1-2.

	UA-A	TK	FF	FR	1	PBU	SACK	TFL
2020	3-0	3	-	-	-	-	-	-
2021	2-2	4	-	-	-	-	-	1.0-7
2022	5-6	11	-	-	-	3	-	0.5-2
CARFER	10-8	18	-	-	-	3	-	1.5-9

550b	CHRISTIAN <b>VEILLEUX</b>
	Quarterback   6-4   200
PP	Redshirt Freshman
÷.	Orange, N.J./DePaul Catholic
	Major: Division of Undergraduate Studies

» 2022

Season: Has appeared in two games.

Ohio (9/10): Completed 6-of-7 passes for 37 yards. at Auburn (9/17): Recorded a 3-yard rush.

#### » 2022 GAME-BY-GAME

#### Passina (C

-37-0-0; at Auburn 0-1-0; Central Michigan DNP; at Purdue DNP; Ohio 6-7 Northwestern DNP; at Michigan DNP; Minnesota DNP; Ohio State DNP; at Indiana DNP.

#### Rushing (Carries-Yards-TD)

at Purdue DNP; Ohio 1-(-7)-0; at Auburn 1-3-0; Central Michigan DNP; Northwestern DNP; at Michigan DNP; Minnesota DNP; Ohio State DNP; at Indiana DNP.

» VEILLEUX'S CAREER PASSING STATISTICS & GAME HIGHS							
	C-A	Yds.	%	TD-INT	YPG	LG	
2021	16-26	238	61.5	3-0	119.0	67	
2022	6-8	37	85.7	0-0	18.5	13	
CAREER	22-34	275	64.7	3-0	68.8	67	
Pass Completions							

Pass Attempts	
Passing Yards	
Touchdown Passes	
Long Pass	
200-yard passing games	1; Rutgers (235), 11/20/21

#### » VEILLEUX'S CAREER STATISTICS & GAME HIGHS

	AttYds.	Avg.	TD	LG	RecYds.	Avg.	TD	LG
2021	12-39	3.3	-	14	-	-	-	-
2022	2-(-4)	-2.0	-	-	-	-	-	-
CAREER	14-35	2.5	-	14	-	-	-	-
Rushing Attempts         10; Rutgers, 11/20/           Rushing Yards         36; Rutgers, 11/20/           Longest Rush         14 yards; Rutgers, 11/20/								20/21

# 2022 PENN STATE FOOTBALL 53



CAEDAN WALLACE Offensive Line | 6-5 | 301 **Redshirt Junior** Robbinsville, N.J./The Hun School Major: Communication Arts & Sciences

#### » 2022

56

Season: Started seven games at right tackle...Named the coaching staff's Offensive Player of the Game following Auburn (9/17).

at Purdue (9/1): Helped Penn State gain 406 yards, including 308 through the air. Ohio (9/10): Aided the Penn State offense gain 572 vards...Nittany Lion freshmen (true and redshirt) combined for 423 of the 572 yards (74 percent)...Blocked for Sean Clifford, Drew Allar and Christian Veilleux, who combined for 338 passing yards...Paved way for the Nittany Lions to gain 234 yards rushing, including touchdown runs of 44 and 70 yards, both by Nicholas Singleton. at Auburn (9/17): Assisted the Nittany Lion offense in netting 477 yards of offense in the road victory... Helped Penn State finish with 245 yards rushing...Paved the way for five Nittany Lion rushing touchdowns...Prior to the five rushing touchdowns, Auburn had allowed just one rushing score in its last seven games dating back to 2021...Blocked for the freshmen tandem of Singleton and Kaytron Allen, who each had two rushing scores...Singleton had runs of 54 and 53 yards. Central Michigan (9/24): Penn State totaled 403 yards of offense in the win...Helped Clifford account for four touchdowns (3 passing, 1 rushing)...Paved way for Allen's 111 yards on the ground and one touchdown. Northwestern (10/1): Penn State totaled 360 yards of offense including 220 yards on the ground. at Michigan (10/15): Sean Clifford recorded 74 yards on the ground, including a career-best 62-yard run. Minnesota (10/22): Helped pave the way for Nicholas Singleton (79 yards) and Kaytron Allen (77 yards) who both topped 75 rushing yards in the game... Also pass blocked for Sean Clifford, who set his season high in passing yards.

## HARRISON WALLACE III



## Wide Receiver | 6-1 | 190 Redshirt Freshman Parkersburg, W.V./Pike Road Major: Division of Undergraduate Studies

» 2022

11

Season: Has appeared in nine games at wide receiver.

Ohio (9/10): Made four receptions for 35 yards...The four catches were the firsts of his career. Central Michigan (9/24): Tallied two grabs for a career-high 39 yards, including a long catch of 26 yards. Northwestern (10/1): Made a 12-yard reception. at Michigan (10/15): Hauled in a 48yard pass in the third guarter...Finished with a career-best 57 yards on two catches. Minnesota (10/22): Caught one pass for 17 yards. Ohio State (10/29): Hauled in one ball for four yards. at Indiana (11/5): Caught a 1-yard touchdown from Drew Allar, his first career score.

#### » 2022 GAME-BY-GAME

Receiving (Receptions-Yards-TD)

at Purdue 0-0-0; Ohio 4-35-0; at Auburn 0-0-0; Central Michigan 2-39-0; Northwestern 1-12-0; at Michigan 2-57-0; Minnesota 1-17-0; Ohio State 1-4-0: at Indiana 1-1-1.

» WALLACE'S CAREER STATISTICS & GAME HIGHS								
	AttYds.	Avg.	TD	LG	RecYds.	Avg.	TD	LG
2021	-	-	-	-	-	-	-	-
2022	-	-	-	-	12-165	13.8	1	48
CAREER	-	-	-	-	12-165	13.8	1	48
<b>Receptions</b>								
Receiving Yards								
Long Reception								
<b>Touchdowns</b>								

Comp Att Vdc TD INT)
Comp-Att-Yds-TD-INT)
DNP: Ohio 6-7-37-0-0



TYLER WARREN

Tight End | 6-6 | 256

Sophomore Mechanicsville, Va./Atlee Major: Advertising and Public Relations

#### » 2022

Season: Appeared in eight games, with three starts, at tight end... Has six receptions for 81 yards and a touchdown this season.

at Purdue (9/1): Made three receptions for 23 yards with a long reception of 15 yards...Had a key 15-yard reception to set up a gamewinning touchdown late in the fourth guarter. Ohio (9/10): Tallied a 16yard reception. Minnesota (10/22): Hauled in one 38-yard touchdown that became the longest reception of his career and set his career high in receiving yards in a game. Ohio State (10/29): Caught one pass for four yards.

#### » 2022 GAME-BY-GAME

Receiving (Receptions-Yards-TD)

at Purdue 3-23-0; Ohio 1-16-0; at Auburn 0-0-0; Central Michigan 0-0-0; Northwestern DNP; at Michigan 0-0-0; Minnesota 1-38-1; Ohio State 1-4-0; at Indiana 0-0-0.

» WARREN'S CAREER STATISTICS & GAME HIGHS									
	AttYds.	Avg.	TD	LG	RecYds.	Avg.	TD	LG	
2021	6-6	1.0	2	4	5-61	12.2	1	29	
2022	-	-	-	- 6-81 13.5 1					
CAREER	CAREER 6-6 1.0 2 4 11-142							38	
Reception	1s					3; at Pı	urdue, 9	9/1/22	
Receiving	Yards				38;	Minnes	ots, 10/	22/22	
Receiving	, Touchdown	s		1; Twice: Last: Minnesota, 10/22/22					
Longest F	leception				38 yards;	Minneso	ota, 10/	22/22	
Rushing Attempts									
Rushing Yards									
Rushing Touchdowns							25/21		
Longest Rush							25/21		



44

## PARKER WASHINGTON

Wide Receiver | 5-10 | 212 Sophomore

Sugar Land, Texas/William B. Travis

Major: Recreation, Parks & Tourism Management

#### » CAREER NOTES & RECORDS

Career: Has caught a pass in all 31 games of his career...Owns 145 career receptions, ranking 10th all time at Penn State...Has recorded 1,906 career receiving yards, good for 13th in program history...His 12 recieving touchdowns rank 16th in program history.

#### » 2022

Awards: Named to the Biletnikoff Award and Earl Campbell Tyler Rose Award watch lists...Tabbed preseason All-Big Ten first team by Pro Football Focus.

Season: Has appeared in nine games, making seven starts at wide receiver...Has been Penn State's primary punt returner...Owns 45 grabs for 597 yards and two touchdowns...Has returned 16 punts for 103 yards, with a long return of 30 yards.

at Purdue (9/1): Tallied two receptions for 30 yards, including a long catch of 20 yards...Added a 4-yard rush...Handled punt return duties and had a long return of 10 yards. Ohio (9/10): Made four receptions for 60 yards...Had a long reception of 34 yards...Had four punt returns for 46 yards...Recorded a career long return of 30 yards. at Auburn (9/17): Made four catches for 58 yards with a long reception of 26 yards. Central Michigan (9/24): Led the team with six receptions for 64 yards, including a long catch of 27 yards in the first guarter...Also added a 20-yard grab in the third quarter...Returned two punts for 19 yards. Northwestern (10/1): Recorded 73 yards on four receptions...Made a 43-yard grab in the third quarter...Had a 12-yard punt return. at Michigan (10/15): Hauled in three passes for 33 yards. Minnesota (10/22): Caught seven passes for 70 yards and a touchdown... His first score of the season came on a 35-yard jump ball from Sean Clifford. Ohio State (10/29): Exploded for a career-high 179 receiving yards on 11 catches...Added a key 58-yard score and catches of 26 and 27 yards...Became the second Nittany Lion in program history (Jahan Dotson) to record two 100-yard receiving games against Ohio State. at Indiana (11/5): Snagged 4 passes for 30 yards... Returned three punts for a total of 25 yards, with a long return of 19 yards.

## » 2022 GAME-BY-GAME

#### Rushing (Carries-Yards-TD)

at Purdue 1-4-0; Ohio 0-0-0; at Auburn 0-0-0; Central Michigan 0-0-0; Northwestern 0-0-0; at Michigan 0-0-0; Minnesota 0-0-0; Ohio State 0-0-0: at Indiana 0-0-0.

#### Receiving (Receptions-Yards-TD)

at Purdue 2-30-0; Ohio 4-60-0; at Auburn 4-58-0; Central Michigan 6-64-0; Northwestern 4-73-0; at Michigan 3-33-0; Minnesota 7-70-1; Ohio State 11-179-1; at Indiana 4-30-0.

» WASHINGTON'S CAREER STATISTICS & GAME HIGHS								
	AttYds.	Avg.	TD	LG	RecYds.	Avg.	TD	LG
2020	-	-	-	-	36-489	13.6	6	49
2021	2-12	6.0	-	6	64-820	12.8	4	67
2022	1-4	4.0	-	4	45-597	13.3	2	58
CAREER	3-16	5.3	-	6	145-1,906	13.1	12	67
Reception	ıs				11; vs.	Ohio Sta	ate, 10/	/29/22
Receiving	Yards				179; vs.	Ohio Sta	ate, 10/	29/22
Receiving	Touchdown	s		2;1	Three Times: La	st: Villan	iova, 9/	25/21
Longest <b>R</b>	eception					ls; Villan	iova, 9/	25/21
20-yard Receptions							29/22	
100-yard Games								29/22
Rushing Attempts2; vs. Arkansas, 1/1/22								

Rushing Attempts	
Rushing Yards	
Longest Rush	6 vards: vs Arkansas 1/1/22

11.5 3 7.4 2 <b>6 7.9</b> 2; Mar 41; Mar	- - ryland, ryland,	11/7/2						
13 7.4 2 <b>6 7.9</b> 2; Mai	- - ryland, ryland,	30 <b>30</b> 11/7/2 11/7/2						
2 <b>6 7.9</b> 2; Mai	- ryland, ryland,	<b>30</b> 11/7/2 11/7/2						
2; Mai	ryland, " ryland, "	11/7/2 11/7/2						
,	yland,	11/7/2						
5 yards; Ill	inois, 1	2/19/2						
5 yards; III	inois, 1.	2/19/2						
Punt Return Yards46; Ohio, 9/10/22								
	; Ohio, 9	9/10/2						
Punt Returns								



Safety | 6-2 | 193 Redshirt Freshman Crofton, Md./Archbishop Spalding Major: Division of Undergraduate Studies

ZAKEE WHEATLEY

» 2022

Season: Appeared in nine games...Has a hand in three takeaways (2 interceptions, 1 forced fumble)...Owns 21 tackles (17 solo), one pass breakup and one forced fumble.

at Purdue (9/1): Forced his first career fumble, late in the first half that halted a Purdue scoring drive...Added two solo tackles. Ohio (9/10): Assisted on a tackle. at Auburn (9/17): Recorded his first career interception in the first quarter...Added two tackles. Central Michigan (9/24): Intercepted a pass for the second-straight game, this one in the first quarter and returned it 34 yards...Had a career-high five tackles (4 solo). Northwestern (10/1): Made three solo stops. at Michigan (10/15): Racked up four tackles (3 solo). Minnesota (10/22): Picked up one solo tackle. Ohio State (10/29): Made a solo tackle...Collected the first pass breakup of his career. at Indiana (11/5): Recorded two solo tackles.

#### » 2022 GAME-BY-GAME

Tackles (Solo-Assisted-Total)

at Purdue 2-0-2; Ohio 0-1-1; at Auburn 1-1-2; Central Michigan 4-1-5; Northwestern 3-0-3; at Michigan 3-1-4; Minnesota 1-0-1; Ohio State 1-0-1; at Indiana 2-0-2.

»	WHEATLEY'S	CAREER	STATISTICS	6 GAME	HIGHS

	UA-A	TK	FF	FR	I	PBU	SACK	TFL
2021	1-1	2	-	-	-	-	-	-
2022	17-4	21	1	-	2	1	-	-
CAREER	18-5	23	1	-	2	1	-	-
Tackles								
Forced Fur	nbles						1; at Purdi	ue, 9/1/22
Intercepti	ons			1; Tv	wice: La	ist Centra	l Michigaı	n, 9/24/22

CIERS.	JAKE <b>WILSON</b>	9
(ac)	Defensive End   6-3   249 Redshirt Sophomore	
N € I	Nazareth, Pa./Nazareth	
	Major: Electrical Engineering	
» 2022		

4

Season: Has appeared in nine games, primarily on special teams

Ohio (9/10): Recorded a quarterback hurry.

#### » 2022 GAME-BY-GAME

#### Tackles (Solo-Assisted-Total)

at Purdue 0-0-0; Ohio 0-0-0; at Auburn 0-0-0; Central Michigan 0-0-0; Northwestern 0-0-0; at Michigan 0-0-0; Minnesota 0-0-0; Ohio State 0-0-0: at Indiana 0-0-0.

» WILSON'S CAREER STATISTICS & GAME HIGHS									
	UA-A	TK	FF	FR	Т	PBU	SACK	TFL	
2022	-	-	-	-	-	-	-	-	
CAREER	-	-	-	-	-	-	-	-	



## 2022 PENN STATE FOOTBALL 55

#### MARQUIS WILSON



Windsor, Conn./Windsor

Major: Criminology

#### » 2022

Season: Has appeared in seven games...Recorded 14 tackles (8 solo), a half tackle for loss and two pass breakups.

at Purdue (9/1): Tallied a solo tackle. Ohio (9/10): Made two tackles (1 solo)...Made a career-high two pass breakups. at Auburn (9/17): Tied for the team lead with six tackles (4 solo)...The six stops were a career high. Added a half tackle for loss. Central Michigan (9/24): Assisted on a tackle. Northwestern (10/1): Made two solo stops. Minnesota (10/22): Assisted on two tackles.

## » 2022 GAME-BY-GAME

Tackles (Solo-Assisted-Total)

at Purdue 1-0-1; Ohio 1-1-2; at Auburn 4-2-6; Central Michigan 0-1-1; Northwestern 2-0-2; at Michigan 0-0-0; Minnesota 0-2-2; Ohio State DNP; at Indiana DNP.

	UA-A	TK	FF	FR	1	PBU	SACK	T	FL
2019	11-7	18	3	1	2	-	-		-
2020	8-5	13	-	-	-	2	-	0.	5-0
2021	3-3	6	-	-	-	1	-	1.	0-2
2022	8-6	14	-	-	-	2	-	0.	5-2
CAREER	30-20	50	3	1	2	5	-	2.	0-4
Tackles fo	r Loss mbles					1.(	); Villand	ova, 9/	25/2
Fumble R Intercepti Longest II Pass Brea	ecoveries ions nterceptio kups	on Retu	n	1	; Twice: 13 y	Last: vs. ards; vs.	1; Indiar Memph Memph 2; 0	na, 11/ is, 12/ is, 12/ hio, 9/	'16/19 '28/19 '28/19 '10/2
Fumble R Intercepti Longest II Pass Brea	ecoveries ions nterceptic kups <b>N'S CAR</b>	on Retur	n FFENS	1	; Twice: 13 ya <b>TATIS</b>	Last: vs. ards; vs. <b>STICS</b>	1; Indiar Memph Memph 2; 0 <b>&amp; GAI</b>	na, 11/ is, 12/ is, 12/ hio, 9/ <b>/IE H</b>	'16/19 '28/19 '28/19 '10/2
Fumble R Intercepti Longest II Pass Brea	ecoveries ions nterceptio kups	on Retur	n FFENS  . TD	1	; Twice: 13 y; <b>STATIS</b> Rec.	Last: vs. ards; vs.	1; Indiar Memph Memph 2; 0	na, 11/ is, 12/ is, 12/ hio, 9/	16/19 28/19 28/19 28/19 10/22
Fumble R Intercepti Longest II Pass Brea » WILSO	ecoveries ions nterceptio kups <b>N'S CAR</b> AttYde	on Retur EER O s. Avg	n FFEN9  . TD -	1 SIVE S	; Twice: 13 y. <b>:TATIS</b> <b>Rec.</b> 3	Last: vs. ards; vs. <b>STICS</b> -Yds.	1; Indiar Memph Memph 2; 0 & GAT Avg.	na, 11/ is, 12/ is, 12/ hio, 9/ <b>/IE H</b>	16/19 28/19 28/19 10/22 <b>IGH</b>

#### KEVIN WINSTON JR. Safety | 6-2 | 199

Freshman Columbia, Md./DeMatha Catholic Major: Division of Undergraduate Studies

#### 2022

Season: Has appeared in eight games.

Ohio (9/10): Made three tackles (2 solo). Central Michigan (9/24): Tallied two stops. at Michigan (10/15): Recorded two tackles. at Indiana (11/5): Picked up three solo tackles.

# » 2022 GAME-BY-GAME

Tackles (Solo-Assisted-Total)

at Purdue DNP; Ohio 2-1-3; at Auburn 0-0-0; Central Michigan 1-1-2; Northwestern 0-0-0; at Michigan 1-1-2; Minnesota 0-0-0; Ohio State 0-0-0; at Indiana 3-0-3.

» WINSTON'S CAREER STATISTICS & GAME HIGHS										
	UA-A	TK	FF	FR	I	PBU	SACK	TFL		
2022	7-3	10	-	-	-	-	-	-		
CAREER	7-3	10	-	-	-	-	-	-		
								/= /=		



Offensive Line | 6-3 | 302 **Redshirt Junior** Newark, N.J./Smyrna (Del.) Major: Journalism

SAL WORMLEY

#### » 2022

Season: Has started nine games at right guard...Named the coaching staff's Offensive Player of the Game twice (Auburn -9/17; Northwestern - 10/1).

at Purdue (9/1): Helped Penn State gain 406 yards, including 308 through the air. Ohio (9/10): Aided the Penn State offense gain 572 yards...Nittany Lion freshmen (true and redshirt) combined for 423 of the 572 yards (74 percent)...Blocked for Sean Clifford, Drew Allar and Christian Veilleux, who combined for 338 passing yards...Paved way for the Nittany Lions to gain 234 yards rushing, including touchdown runs of 44 and 70 yards, both by Nicholas Singleton. at Auburn (9/17): Assisted the Nittany Lion offense in netting 477 yards of offense in the road victory... Helped Penn State finish with 245 yards rushing...Paved the way for five Nittany Lion rushing touchdowns...Prior to the five rushing touchdowns, Auburn had allowed just one rushing score in its last seven games dating back to 2021...Blocked for the freshmen tandem of Singleton and Kaytron Allen, who each had two rushing scores...Singleton had runs of 54 and 53 yards. Central Michigan (9/24): Penn State totaled 403 yards of offense in the win...Helped Clifford account for four touchdowns (3 passing, 1 rushing)...Paved way for Allen's 111 yards on the ground and one touchdown. Northwestern (10/1): Penn State totaled 360 yards of offense including 220 yards on the ground. at Michigan (10/15): Sean Clifford recorded 74 yards on the ground, including a career-best 62-yard run. Minnesota (10/22): Helped pave the way for Nicholas Singleton (79 yards) and Kaytron Allen (77 yards) who both topped 75 rushing yards in the game...Also pass blocked for Sean Clifford, who set his season high in passing yards in the game. Ohio State (10/29): Helped the offense put up 482 total yards, including 371 passing yards from Sean Clifford... Helped Kaytron Allen average 6.3 yards per carry on 12 carries while totaling two touchdowns. at Indiana (11/5): Helped the Nittany Lion running backs record four rushing touchdowns on the day...Paved the way for the offense to put up 483 total yards while only allowing one sack.

#### KEON **WYLIE** Linebacker | 6-2 | 218

32



## » 2022

21

Season: Has appeared in two games.

#### » 2022 GAME-BY-GAME

Tackles (Solo-Assisted-Total)

at Purdue DNP; Ohio DNP; at Auburn DNP; Central Michigan 0-0-0; Northwestern DNP; at Michigan DNP; Minnesota DNP; Ohio State DNP; at Indiana 0-0-0.

» WYLIE'S CAREER	STATISTICS	8 GAME HIGHS
------------------	------------	--------------

	UA-A	TK	FF	FR	1	PBU	SACK	TFL
2022	-	-	-	-	-	-	-	-
CAREER	-	-	-	-	-	-	-	-

# **2022 RESULTS** & STATISTICS

## **Team Results**

_							
	Date	Opponent		Score	Att.		
*	09/01/2022	at Purdue	W	35-31	57307		
	09/10/2022	Ohio	W	46-10	107306		
	09/17/2022	at Auburn	W	41-12	87451		
	09/24/2022	Central Mich.	W	33-14	106624		
*	10/01/2022	Northwestern	W	17-7	105524		
*	10/15/2022	at Michigan	L	17-41	110812		
*	10/22/2022	Minnesota	W	45-17	109813		
*	10/29/2022	Ohio St.	L	31-44	108433		
*	11/05/2022	at Indiana	W	45-14	45142		

## Rushing

Player	gp	att	gain	loss	net	avg	td	lg	avg/g
Nicholas Singleton	9	112	699	20	679	6.1	8	70	75.4
Kaytron Allen	9	108	563	5	558	5.2	8	37	62.0
Sean Clifford	9	43	190	61	129	3.0	4	62	14.3
Keyvone Lee	5	25	96	2	94	3.8	0	12	18.8
Devyn Ford	4	7	40	3	37	5.3	0	30	9.3
Tank Smith	4	12	38	5	33	2.8	0	10	8.3
Drew Allar	7	11	32	19	13	1.2	0	10	1.9
Omari Evans	9	1	7	0	7	7.0	0	7	0.8
Tyler Holzworth	2	3	5	0	5	1.7	0	3	2.5
Parker Washington	9	1	4	0	4	4.0	0	4	0.4
Christian Veilleux	2	2	3	7	-4	-2.0	0	3	-2.0
Team	9	8	0	16	-16	-2.0	0	0	-1.8
Total	9	333	1677	138	1539	4.6	20	70	171.0
Opponents	9	296	1403	259	1144	3.9	12	67	127.1

## Passing

Player	gp	effic	comp-att-int	pct	yds	td	lg	avg/g
Sean Clifford	9	145.0	162-257-7	63.0	2045	16	67	227.2
Drew Allar	7	149.0	27-43-0	62.8	284	4	32	40.6
Christian Veilleux	2	113.9	6-8-0	75.0	37	0	13	18.5
KeAndre Lambert-Smith	8	310.0	1-1-0	100.0	25	0	25	3.1
Total	9	145.3	196-309-7	63.4	2391	20	67	265.7
Opponents	9	108.7	180-335-10	53.7	2115	8	49	235.0

## Receiving

Player	gp	no.	yds	avg	td	lg	avg/g
Parker Washington	9	45	597	13.3	2	58	66.3
Mitchell Tinsley	9	38	427	11.2	4	34	47.4
Brenton Strange	9	23	287	12.5	4	67	31.9
Theo Johnson	7	13	194	14.9	2	42	27.7
Harrison Wallace III	9	12	165	13.8	1	48	18.3
KeAndre Lambert-Smith	8	12	171	14.3	2	35	21.4
Kaytron Allen	9	11	137	12.5	1	45	15.2
Tyler Warren	8	6	81	13.5	1	38	10.1
Nicholas Singleton	9	6	45	7.5	0	22	5.0
Liam Clifford	8	6	62	10.3	0	20	7.8
Devyn Ford	4	5	31	6.2	0	12	7.8
Omari Evans	9	4	44	11.0	1	32	4.9
Keyvone Lee	5	3	23	7.7	1	10	4.6
Kaden Saunders	2	2	21	10.5	0	13	10.5
Sean Clifford	9	2	24	12.0	0	25	2.7
Khalil Dinkins	4	2	45	22.5	1	28	11.3
Malick Meiga	9	2	12	6.0	0	6	1.3
Jaden Dottin	1	2	14	7.0	0	9	14.0
Tyler Holzworth	2	1	9	9.0	0	9	4.5
Tank Smith	4	1	2	2.0	0	2	0.5
Total	9	196	2391	12.2	20	67	265.7
Opponents	9	180	2115	11.8	8	49	235.0

#### Game Records

Record	Overall	Home	Away	Neutral
ALL GAMES	7-2	4-1	3-1	0-0
CONFERENCE	4-2	2-1	2-1	0-0
NON-CONFERENCE	3-0	2-0	1-0	0-0
	ALL GAMES CONFERENCE	ALL GAMES 7-2 CONFERENCE 4-2	ALL GAMES         7-2         4-1           CONFERENCE         4-2         2-1	ALL GAMES         7-2         4-1         3-1           CONFERENCE         4-2         2-1         2-1

## **Team Statistics**

	PSU	OPP
First Downs	197	173
Rushing	70	66
Passing	112	93
Penalty	15	14
Rushing Yardage	1539	1144
Rushing attempts	333	296
Average per rush	4.6	3.9
Average per game	171.0	127.1
TDs Rushing	20	12
Passing Yardage	2391	2115
Comp-Att-Int	196-309-7	180-335-10
Average per pass	7.7	6.3
Average per catch	12.2	11.8
Average per game	265.7	235.0
TDs Passing	20	8
Total offense	3930	3259
Average per play	6.1	5.2
Average per game	436.7	362.1
Kick returns: #-Yards	15-271	22-388
Punt returns: #-Yards	17-104	9-54
Int returns: #-Yards	10-211	7-127
Fumbles-Lost	10-6	14-7
Penalties-Yards	50-444	59-491
Punts-Avg	39-44.1	48-42.5
Time of possession / game	30:26	29:34
3rd-down conversion	44/120	44/134
4rd-down conversion	15/23	12/21
PAT-attempts	(38-40) 95%	(20-20) 100%
2-point conversion-attempts	(0-1) 0%	(1-2) 50%

## Interceptions

Player	no.	yds	avg	td	lg
Ji'Ayir Brown	3	92	30.7	0	35
Zakee Wheatley	2	34	17.0	0	34
Johnny Dixon	1	0	0.0	0	0
Daequan Hardy	1	18	18.0	0	18
Curtis Jacobs	1	47	47.0	1	47
Kalen King	1	0	0.0	0	0
Dani Dennis-Sutton	1	20	20.0	0	20
Total	10	211	21.1	1	47
Opponents	7	127	18.1	2	72

# 2022 PENN STATE FOOTBALL 57

# **2022 RESULTS** & STATISTICS

Field Goals									
Player	fg	pct.	01-19	20-29	30-39	40-49	50-99	lg	blk
Jake Pinegar	8-10	80.0	0-0	3-3	1-2	3-4	1-1	50	0
Sander Sahaydak	0-1	0.0	0-0	0-0	0-0	0-0	0-1	0	0
Opponents	12-13	92.3	0-0	5-5	6-6	1-1	0-1	40	0

				PAT					
Player	td	fg	kick	rush	rcv	pass	dxp	saf	pts
Jake Pinegar	-	8-10	38-40	-	-	-	-	-	62
Kaytron Allen	9	-	-	-	-	-	-	-	54
Nicholas Singleton	8	-	-	-	-	-	-	-	48
Sean Clifford	4	-	-	-	-	-	-	-	24
Brenton Strange	4	-	-	-	-	-	-	-	24
Mitchell Tinsley	4	-	-	-	-	-	-	-	24
KeAndre Lambert-Smith	2	-	-	-	-	-	-	-	12
Parker Washington	2	-	-	-	-	-	-	-	12
Theo Johnson	2	-	-	-	-	-	-	-	12
Curtis Jacobs	1	-	-	-	-	-	-	-	6
Keyvone Lee	1	-	-	-	-	-	-	-	6
Tyler Warren	1	-	-	-	-	-	-	-	6
Khalil Dinkins	1	-	-	-	-	-	-	-	6
Harrison Wallace III	1	-	-	-	-	-	-	-	6
Omari Evans	1	-	-	-	-	-	-	-	6
Total	41	8-11	38-40	0	0	0	0	1	310
Opponents	22	12-13	20-20	0	1	1	0	0	190

#### Score by Periods

Team	1st	2nd	3rd	4th	ОТ	тот
Penn St.	49	116	68	77	0	310
Opponents	32	51	39	68	0	190

#### FG Sequence

Team Name	Penn St.	Opponents
Ohio	(25),42	(21)
Auburn	(48),(22)	(31),(22)
Central Mich.	56,38	
Northwestern	(38)	
Michigan	(27)	(29),(24),(23),(37)
Minnesota	(41)	(35)
Ohio St.	,(44)	(38),53,(37),(40)
Indiana	(50)	
Purdue		(36)

#### Kickoffs

Player	no.	yds	avg	tb	ob	retn	net	ydln
Jake Pinegar	27	1736	64.3	19	1			
Gabe Nwosu	18	1138	63.2	7	1			
Sander Sahaydak	12	739	61.6	2	1			
Total	57	3613	63.4	28	3	21	41.2	23
Opponents	42	2579	61.4	16	1	15	40.9	24

Punting Player	no.		łc		21/0		lg	tb	fc	i2	^	50+	blł
Barney Amor	37	1650	15	1/	avg 1.6		<b>ig</b> 59	3	11	17	1		0
Gabe Nwosu	2	68		-	+.0 1.0		36	0	0	0	0	0	0
Total	39	1718			4.1		50 59	3	11	17	1	0	0
Opponents	48	2042		1	2.5	-	69	1	12	13	1		1
		1						. –				-	. –
Punt Returns								,					
Player					no.		yds		av	g	td		lg
Parker Washington				16		10	3		6.4		0	30	
Marquis Wilson				1		1			1.0		0	1	
Total				17		10			6.1		0	30	
Opponents				9		54	ļ.		6.0		0	14	ļ
Kick Returns													
Player				no	<b>)</b> .		yds		avg	1	td		lg
Nicholas Singleton			1	1		210	,	19	).1		0	30	-
Daequan Hardy			2			28			1.0		0	22	
Omari Evans			2			33			5.5		0	17	
Total			1	L5		271		18	3.1		0	30	)
Opponents			2	22		388		17	7.6		0	26	;
All Purpose					-					_		_	
Player		g		sh	ro	:v	pr	k		ir	total	_	vg/g
Nicholas Singleton		9	679		45		0	210			34	10	
Parker Washington		9	4		597		103	0	0		04	78.	
Kaytron Allen	ytron Allen Ichell Tinsley		558		137		0	0	0		95	77.	
		9	0		427		0				27	47.	
Brenton Strange	-		0		287		0	0	0	-	87	31.	
	eo Johnson Andre Lambert-Smith		0		194 171		0	0	0		94 71	27.	
	Andre Lambert-Smith rrison Wallace III		8 0 9 0		1/1		0		0				
Sean Clifford			9 0				0		0	-	65 53	18. 17.	
Keyvone Lee			5 94				0		0		53 17	23.	
Ji'Ayir Brown					+ 23 0		0		92			10.	
Omari Evans		9 0 9 7					0	0 33	92		92 84		
Tyler Warren		8	0	44 81			0		0		4	9.3 10.	
Devyn Ford		4	37		31		0	0	0		8	17.	
Liam Clifford		4 37 8 0			62		0	0	0		2	7.8	
Curtis Jacobs		9	0		0		0	0	47	-	7	5.2	
Daequan Hardy		9	0		0		0	28	18		6	5.1	
Khalil Dinkins		4	0		45		0	0	0	-	5	11.	
Tank Smith		4	33		2		0	0	0		5	8.8	
Zakee Wheatley		9	0		0		0	0	34		4	3.8	
Kaden Saunders		2	0		21		0	0	0	2	1	10.	5
Dani Dennis-Sutton		9	0		0		0	0	20	-	0	2.2	
Tyler Holzworth		2	5		9		0	0	0	1	4	7.0	
Jaden Dottin		1	0		14		0	0	0	1	4	14.	0
Drew Allar		7	13		0		0	0	0	1	3	1.9	
Malick Meiga		9	0		12		0	0	0		2	1.3	
Marquis Wilson		7	0		0		1	0	0	1		0.1	
Christian Veilleux		2	-4		0		0	0	0			-2.0	
Total		9	153		239	-	104	27			516	50	
Opponents		9	114	4	211	5	54	388	3 12	/ 3	828	42	5.3
Total Offense													
Player			g	F	olays		rush		pass	to	tal	a١	/g/g
Sean Clifford			9	30	0	12	9	20	45	2174		241.6	5
Nicholas Singleton			9	11		67	'9	0		679		75.4	
Kaytron Allen			9	10	8	55	8	0		558		62.0	
Drew Allar			7	54		13	3	28	4	297		42.4	
Keyvone Lee			5	25		94		0		94		18.8	
Devyn Ford			4	7		37		0		37		9.3	
			4	12		33		0		33		8.3	
			2	10		-4		37		33		16.5	
Tank Smith Christian Veilleux				1 1		0				25			
Christian Veilleux KeAndre Lambert-Smith			8	1		0		25		25		3.1	
Christian Veilleux KeAndre Lambert-Smith Omari Evans			9	1		7		0		7		0.8	
Christian Veilleux KeAndre Lambert-Smith Omari Evans Tyler Holzworth			9 2	1 3		7 5		0 0		7 5		0.8 2.5	
Christian Veilleux KeAndre Lambert-Smith Omari Evans			9	1		7 5 4	539	0 0 0	91	7		0.8	_

# **2022 RESULTS** & STATISTICS

# Team Defense

				Та	ckles		Sacks	Pass d	lefens	e	Fumbles	blkd
##	Player	gp	ua	а	tot	tfl/yds	no-yds	int-yds	brup	qbh	fr-yds ff	kick saf
16	Ji'Ayir Brown	9	39	13	52	4.5-21	2-12	3-92	2	4	. 1	
23	Curtis Jacobs	9	20	19	39	3.5-12	1-5	1-47	1		2-0.	
11	Abdul Carter	9	24	13	37	4.5-21	2.5-19		3	2	. 1	
41	Kobe King	9	14	15	29	3-7			2	1		
43	Tyler Elsdon	9	17	11	28	2-4			1	1		
97	PJ Mustipher	9	15	12	27	1-0				1		
7	Jaylen Reed	9	20	7	27	2-6			2	1		
9	Joey Porter Jr.	9	21	5	26				11	1	1-0 .	
0	Jonathan Sutherland	9	13	11	24	1-7	1-7		1	1	1-0 .	
6	Zakee Wheatley	9	17	4	21			2-34	1		. 1	
4	Kalen King	9	14	6	20	2-4		1-0	11	1	1-1 1	
34	Dominic DeLuca	9	15	4	19	0.5-2				2		1.
2	Keaton Ellis	9	12	7	19	1-5			6			
44	Demeioun Robinson	8	11	6	17	5.5-19	2-10		2	3	1-0 1	
20	Adisa Isaac	9	7	10	17	7-29	2-16			5		
3	Johnny Dixon	9	11	3	14	4.5-24	3-20	1-0	7	1	. 1	
8	Marquis Wilson	7	8	6	14	0.5-2			2			
33	Dani Dennis-Sutton	9	10	4	14	3.5-22	3-21	1-20	1	2		
25	Daequan Hardy	9	9	4	13	0.5-1	0.5-1	1-18	3		. 1	
46	Nick Tarburton	9	9	3	12	4-13	2-6			1	1-0 1	
56	Amin Vanover	9	5	6	11	0.5-2			3	2		
91	Dvon Ellies	9	5	5	10	2-12	1-9			1	. 1	
21	Kevin Winston	8	7	3	10							
51	Hakeem Beamon	9	3	5	8	3.5-8			3	1		
42	Jamari Buddin	6	4	3	7	1.5-2						
99	Coziah Izzard	5	4	2	6	3-16	2-12			1		
52	Jordan van den Berg	9	2	4	6	1-3	1-3			2		
5	Cam Miller	6	1	2	3							
39	Robbie Dwyer	7	2	1	3							
29	Sebastian Costantini	9	3		3				1			
45	Charlie Katshir	3	3		3	2-7						
86	Brenton Strange	9	2		2							
18	Davon Townley	5		2	2				•			
13	Kaytron Allen	9	1		1							
99	Gabe Nwosu	8	1		1							
84	Theo Johnson	7	1		1							
28	Zane Durant	8	•	1	1			•				
28	Devyn Ford	4	1		1							
6	Harrison Wallace III	9	1		1							
48	Cody Romano	3	1		1							
80	Malick Meiga	9	1		1							
90	Rodney McGraw	3		1	1							
14	Sean Clifford	9	1		1							
93	Sander Sahaydak	6	1		1							
94	Jake Wilson	9								1		·
	Totals	9	356	198	554	64-249	23-141	10-211	63	35	7-1 9	1 1
	Opponents	9	373	256		36-127	13-83	7-127	30		6-0 9	

-

# 2022 PENN STATE FOOTBALL 59

Play	s Yds	Time	Result	Qtr.	Scoring Play	Play	rs Yds	Time	Result	Qtr.	Scoring Play
PUR	DUE (5)					MIN	NESOT/	\(7)			
12	79	5:23	TD	2	Tinsley 12 yd pass from Clifford (Pinegar kick)	9	51	3:02	FG	1	Pinegar 41-yd field goa
8	43	4:30	TD	2	Clifford 2 yd rush (Pinegar kick)	7	76	2:55	TD	2	Warren 38 yd pass from Clifford (Pinegar kick
2	82	0:28	TD	2	Strange 67 yd pass from Clifford (Pinegar kick)	8	86	3:05	TD	2	Johnson 18 yd pass from Clifford (Pinegar kick
4	55	1:20	TD	4	Lambert-Smith 29 yd pass from Clifford (Pinegar kick)	4	64	1:06	TD	3	Washington 35 yd pass from Clifford (Pinegar kick
8	80	1:25	TD	4	Lee 10 yd pass from Clifford (Pinegar kick)	7	55	2:37	TD	3	Singleton 16 yd run (Pinegar kick
						11	67	4:39	TD	3	Tinsley 20 yd pass from Clifford (Pinegar kick
OHI	) (8)					3	40	1:27	TD	4	Singleton 30 yd run (Pinegar kick
12	77	5:51	TD	1	Clifford 1 yd rush (Pinegar kick)						
1	85	0:30	TD	1	Singleton 70 yd rush (Pinegar kick)	OHI	O STATE	(5)			
-	-	-	SAF	2	Safety (Fumble recovered in end zone)	6	73	2:49	TD	2	Washington 58 yd pass from Clifford (Pinegar kick
10	49	4:00	FG	2	Pinegar 25 yd field goal	6	79	1:49	TD	2	Lambert-Smith 23 yd pass from Clifford (Pinegar kick
8	78	1:14	TD	2	Tinsley 12 yd pass from Clifford (Pinegar kick)	13	75	5:44	TD	4	Allen 1 yd rush (Pinegar kick
5	70	2:08	TD	3	Evans 32 yd pass from Allar (Pinegar kick)	7	48	2:28	FG	4	Pinegar 44-yd field goa
3	52	1:15	TD	3	Singleton 44 yd rush (Pinegar kick)	8	75	1:30	TD	4	Allen 5 yd pass from Clifford (Pinegar kick
9	55	4:00	TD	4	Dinkins, Kh. 28 yd pass from Allar (Pinegar kick missed)						
						IND	IANA (7	')			
AUB	URN (7)					10	54	3:46	TD	1	Singleton 1 yd rush (Pinegar kick
9	75	3:59	TD	1	Clifford 7 yd rush (Pinegar kick)	2	38	0:28	TD	2	Allen 11 yd rush (Pinegar kick
11	68	5:06	TD	2	Allen 3 yd rush (Pinegar kick)	8	85	2:37	TD	2	Allen 6 yd rush (Pinegar kick
3	58	1:07	TD	3	Singleton 1 yd rush (Pinegar kick)	8	13	2:26	FG	2	Pinegar 50-yd field goa
4	-1	1:09	FG	3	Pinegar 48 yd field goal	7	96	2:54	TD	3	Allen 6 yd rush (Pinegar kick
б	48	3:07	TD	3	Allen 6 yd rush (Pinegar kick)	10	64	3:43	TD	4	Wallace III 1 yd pass from Allar (Pinegar kick
4	75	2:24	TD	4	Singleton 54 yd rush (Pinegar kick)	1	4	0:04	TD	4	Johnson 4 yd pass from Allar (Pinegar kick
9	65	5:47	FG	4	Pinegar 22 yd field goal						
CEN.	FRAL MI	CHIGAN	l (5)								
9	59	4:56	TD	1	Tinsley 5 yd pass from Clifford (Pinegar kick)						
3	15	1:11	TD	1	Strange 4 yd pass from Clifford (Pinegar kick)						
5	34	1:38	TD	2	Allen 14 yd rush (Pinegar kick)						
2	7	0:45	TD	3	Strange 3 yd pass from Clifford (Pinegar kick blocked)						
4	52	1:22	TD	4	Clifford 1 yd rush (Pass failed)						
NOR	THWEST	ERN (3	)								
5	60	1:44	TD	1	Strange 20 yd pass from Clifford (Pinegar kick)						
7	45	3:47	TD	2	Singleton 2 yd rush (Pinegar kick)						
7	54	2:41	FG	4	Pinegar 38 yd field goal						
місі	HIGAN (3	)									
7	75	2:18	TD	2	Allen 1 yd rush (Pinegar kick)						
-	47	-	TD	2	Jacobs 47 yd interception return (Pinegar kick)						
~	70	1 20	50	2	D'	1					

# **RED ZONE** RECAP

1:38

FG

3

70

9

		PENN STATE				OPPONENT	
Opponent	Scores/Chance	es Result	Pct.	Opponent	Scores/Chances	Result	Pct.
at Purdue	3/3	3 TD	100%	at Purdue	4/4	3 TD, 1 FG	100%
Ohio	3/3	2 TD, 1 FG	100%	Ohio	2/2	1 TD, 1 FG	100%
at Auburn	5/5	4 TD, 1 FG	100%	at Auburn	2/4	2 FG, 1 INT, 1 TO on Downs	50%
Central Michigan	5/6	5 TD, 1 Missed FG	83%	Central Michigan	2/4	2 TD, 1 Fumble, 1 TO on Downs	50%
Northwestern	3/3	2 TD, 1 FG	100%	Northwestern	0/1	1 TO on Downs	0%
at Michigan	2/2	1 TD, 1 FG	100%	at Michigan	6/6	2 TD, 4 FGs	100%
Minnesota	3/3	3 TD	100%	Minnesota	3/4	2 TD, 1 FG	75%
Ohio State	2/3	2 TD, 1 TO on Downs	67%	Ohio State	4/5	2 TD, 2 FG, 1 End of Half	80%
Indiana	6/7	6 TD, 1 End of Game	86%	Indiana	2/4	2 TD, 1 Punt, 1 INT	50%
TOTAL	32/35	28 TD, 4 FG, 1 Missed FG, 1 TO on Downs, 1 End of Game	91%	TOTAL	25/34 14TD,	11 FG, 2 INT, 1 Fumble, 3 TO on Downs, 1 Punt, 1 End of Half	74%

2022

Pinegar 27 yd field goal

# PENN STATE GAME-BY-GAME

			Rushi	ng		I	Receivi	ing		Pas	sing			Kic	k Re	tur	ns	Pu	nt Re	tu	ns	tot
Date	Opponent	no.	yds	td	lg	no.	yds	td	lg	cmp-att-int	yds	td	lg	no.	yds	td	lg	no.	yds	td	lg	off
09/01/2022	at Purdue	32	98	1	12	22	308	4	67	22-41-1	308	4	67	4	70	0	25	2	1	0	10	406
09/10/2022	Ohio	34	234	3	70	31	338	3	34	31-42-0	338	3	34	3	56	0	20	5	47	0	30	572
09/17/2022	at Auburn	39	245	5	54	17	232	0	34	17-23-0	232	0	34	1	30	0	30	0	0	0	0	477
09/24/2022	Central Mich.	32	166	2	37	24	237	3	29	24-39-0	237	3	29	1	19	0	19	2	19	0	14	403
10/01/2022	Northwestern	58	220	1	19	10	140	1	43	10-20-1	140	1	43	0	0	0	0	1	12	0	12	360
10/15/2022	at Michigan	22	111	1	62	12	157	0	48	12-29-0	157	0	48	4	57	0	19	0	0	0	0	268
10/22/2022	Minnesota	34	175	2	30	24	304	4	38	24-33-1	304	4	38	0	0	0	0	2	-4	0	0	479
10/29/2022	Ohio St.	33	111	1	27	32	371	3	58	32-47-3	371	3	58	2	39	0	22	2	4	0	7	482
11/05/2022	at Indiana	49	179	4	15	24	304	2	45	24-35-1	304	2	45	0	0	0	0	3	25	0	19	483
Penn St.		333	1539	20	70	196	2391	20	67	196-309-7	2391	20	67	15	271	0	30	17	104	0	30	3930
Opponents		296	1144	12	67	180	2115	8	49	180-335-10	2115	8	49	22	388	0	26	9	54	0	14	3259

## Penn St. Averages

Games	Avg/ rush	Avg/ catch	Pass effic	KR avg	PR avg	All purpose avg/game	Total offense avg/game
9	4.6	12.2	145.3	18.1	6.1	501.8	436.7

			Т	ackle	S	Sacks	Fu	mble	Pass D	)efei	ıse	blkd	PAT a	ttemp	ots		off	
Date	Opponent	ua	a	total	tfl-yds	no-yds	ff	fr-yds	int-yds	qbh	brup	kick	kick	rush	rcv	saf	t/o	pts
09/01/2022	at Purdue	43	8	51	3.0-21	2-17	1	1-0	0-0	1	16	0	5-5	0	0	0	7	35
09/10/2022	Ohio	29	30	59	5.0-16	1-5	0	0-0	0-0	5	9	0	5-6	0	0	1	0	46
09/17/2022	at Auburn	51	10	61	11.0-52	7-44	3	2-0	2-27	9	3	0	5-5	0	0	0	7	41
09/24/2022	Central Mich.	38	24	62	3.0-18	2-17	1	2-1	2-34	5	13	0	3-4	0	0	0	13	33
10/01/2022	Northwestern	30	18	48	5.0-16	1-5	1	2-0	1-30	3	10	0	2-2	0	0	0	14	17
10/15/2022	at Michigan	49	42	91	7.0-18	1-5	2	0-0	1-47	1	1	0	2-2	0	0	0	7	17
10/22/2022	Minnesota	34	36	70	7.0-17	1-1	0	0-0	1-35	6	6	1	6-6	0	0	0	7	45
10/29/2022	Ohio St.	40	16	56	7.0-27	2-13	1	0-0	0-0	1	2	0	4-4	0	0	0	0	31
11/05/2022	at Indiana	42	14	56	16.0-64	6-34	0	0-0	3-38	4	3	0	6-6	0	0	0	21	45
Penn St.		356	198	554	64.0-249	23-141	9	7-1	10-211	35	63	1	38-40	0	0	1	76	310
Opponents	i	373	256	629	36.0-127	13-83	9	6-0	7-127	26	30	1	20-20	0	1	0	24	190

					Punt	ing					Field	d Goa	ls		Kic	koffs		
Date	Opponent	no.	yds	avg	long	blkd	tb	fc	50+	i20	md-att	long	blkd	no.	yds	avg	tb	ob
09/01/2022	at Purdue	8	375	46.9	52	0	1	5	4	3	0-0	0	0	6	383	63.8	3	0
09/10/2022	Ohio	3	147	49.0	52	0	0	0	2	2	1-2	25	0	8	500	62.5	2	0
09/17/2022	at Auburn	3	129	43.0	47	0	0	1	0	2	2-2	48	0	8	514	64.3	3	1
09/24/2022	Central Mich.	4	178	44.5	51	0	0	0	1	3	0-2	0	0	6	373	62.2	3	0
10/01/2022	Northwestern	5	200	40.0	48	0	0	3	0	4	1-1	38	0	4	256	64.0	3	0
10/15/2022	at Michigan	3	129	43.0	50	0	0	0	1	1	1-1	27	0	4	231	57.8	1	1
10/22/2022	Minnesota	4	169	42.3	48	0	0	2	0	0	1-1	41	0	8	522	65.3	4	0
10/29/2022	Ohio St.	3	134	44.7	59	0	1	0	1	0	1-1	44	0	5	324	64.8	3	1
11/05/2022	at Indiana	6	257	42.8	51	0	1	0	1	2	1-1	50	0	8	510	63.8	6	0
Penn St.		39	1718	44.1	59	0	3	11	10	17	8-11	50	0	57	3613	63.4	28	3
Opponents		48	2042	42.5	69	1	1	12	10	13	12-13	40	0	42	2579	61.4	16	1

# **OPPONENT** GAME-BY-GAME

			Rushi	ng		I	Receivi	ing		Pas	sing			Kio	k Re	tur	'ns	Pu	nt Re	tur	'ns	tot
Date	Opponent	no.	yds	td	lg	no.	yds	td	lg	cmp-att-int	yds	td	lg	no.	yds	td	lg	no.	yds	td	lg	off
09/01/2022	at Purdue	22	61	2	9	30	365	1	30	30-59-0	365	1	30	3	43	0	15	1	0	0	0	426
09/10/2022	Ohio	26	99	1	25	17	164	0	22	17-40-0	164	0	17	5	83	0	18	0	0	0	0	263
09/17/2022	at Auburn	36	119	0	28	21	296	1	43	21-38-2	296	1	43	4	78	0	24	2	20	0	14	415
09/24/2022	Central Mich.	23	88	0	18	29	275	2	25	29-52-2	275	2	25	2	35	0	20	2	9	0	12	363
10/01/2022	Northwestern	28	31	0	29	15	210	1	47	15-37-1	210	1	47	1	19	0	19	0	0	0	0	241
10/15/2022	at Michigan	55	418	4	67	17	145	0	35	17-24-1	145	0	35	2	33	0	17	2	5	0	5	563
10/22/2022	Minnesota	46	165	1	16	9	175	1	49	9-22-1	175	1	49	2	39	0	23	0	0	0	0	340
10/29/2022	Ohio St.	26	98	3	41	26	354	1	42	26-34-0	354	1	42	1	26	0	26	1	8	0	8	452
11/05/2022	at Indiana	34	65	1	23	16	131	1	35	16-29-3	131	1	35	2	32	0	22	1	12	0	12	196
Opponents		296	1144	12	67	180	2115	8	49	180-335-10	2115	8	49	22	388	0	26	9	54	0	14	3259
Penn St.		333	1539	20	70	196	2391	20	67	196-309-7	2391	20	67	15	271	0	30	17	104	0	30	3930

## **Opponents Averages**

Games	Avg/ rush	Avg/ catch	Pass effic	KR avg	PR avg	All purpose avg/game	Total offense avg/game
9	3.9	11.8	108.7	17.6	6.0	425.3	362.1

			Т	ackle	S	Sacks	Fu	mble	Pass D	Defen	se	blkd	PAT a	ttemp	ots		off	
Date	Opponent	ua	a	total	tfl-yds	no-yds	ff	fr-yds	int-yds	qbh	brup	kick	kick	rush	rcv	saf	t/o	pts
09/01/2022	at Purdue	44	18	62	3.0-9	1-6	0	0-0	1-72	8	6	0	4-4	0	0	0	7	31
09/10/2022	Ohio	50	28	78	8.0-44	5-35	0	0-0	0-0	1	2	0	1-1	0	0	0	0	10
09/17/2022	at Auburn	40	20	60	3.0-6	0-0	2	0-0	0-0	0	3	0	0-0	0	0	0	0	12
09/24/2022	Central Mich.	41	26	67	4.0-11	1-6	0	0-0	0-0	3	4	1	2-2	0	0	0	0	14
10/01/2022	Northwestern	47	34	81	5.0-10	0-0	4	4-0	1-0	3	2	0	1-1	0	0	0	0	7
10/15/2022	at Michigan	20	28	48	4.0-12	2-9	0	0-0	0-0	5	3	0	3-3	0	1	0	0	41
10/22/2022	Minnesota	35	32	67	2.0-4	0-0	0	0-0	1-37	2	2	0	2-2	0	0	0	3	17
10/29/2022	Ohio St.	45	30	75	4.0-19	3-18	3	1-0	3-18	4	6	0	5-5	0	0	0	14	44
11/05/2022	at Indiana	51	40	91	3.0-12	1-9	0	1-0	1-0	0	2	0	2-2	0	0	0	0	14
Opponents		373	256	629	36.0-127	13-83	9	6-0	7-127	26	30	1	20-20	0	1	0	24	190
Penn St.		356	198	554	64.0-249	23-141	9	7-1	10-211	35	63	1	38-40	0	0	1	76	310

					Punt	ing					Field	d Goa	ls		Kic	koffs		
Date	Opponent	no.	yds	avg	long	blkd	tb	fc	50+	i20	md-att	long	blkd	no.	yds	avg	tb	ob
09/01/2022	at Purdue	7	304	43.4	55	0	1	3	1	1	1-1	36	0	6	307	51.2	0	1
09/10/2022	Ohio	8	283	35.4	45	0	0	1	0	1	1-1	21	0	4	257	64.3	0	0
09/17/2022	at Auburn	3	126	42.0	46	0	0	2	0	0	2-2	31	0	4	249	62.3	2	0
09/24/2022	Central Mich.	4	178	44.5	47	0	0	1	0	1	0-0	0	0	3	192	64.0	1	0
10/01/2022	Northwestern	7	279	39.9	49	0	0	2	0	2	0-0	0	0	2	114	57.0	0	0
10/15/2022	at Michigan	0	0	0.0	0	0	0	0	0	0	4-4	37	0	9	556	61.8	5	0
10/22/2022	Minnesota	7	299	42.7	53	1	0	1	3	2	1-1	35	0	3	195	65.0	3	0
10/29/2022	Ohio St.	3	156	52.0	53	0	0	1	3	1	3-4	40	0	9	579	64.3	3	0
11/05/2022	at Indiana	9	417	46.3	69	0	0	1	3	5	0-0	0	0	2	130	65.0	2	0
Opponents	;	48	2042	42.5	69	1	1	12	10	13	12-13	40	0	42	2579	61.4	16	1
Penn St.		39	1718	44.1	59	0	3	11	10	17	8-11	50	0	57	3613	63.4	28	3

## **RUSHING** & RECEIVING Rushing

Rushing										
Player	No-Yds/TD	Purdue	Ohio	AUB	СМИ	NU	Mich	MINN	OSU	IND
Nicholas Singleton	112-679/8	10-31/0	10-179/2	10-124/2	12-42/0	21-87/1	6-19/0	13-79/2	14-45/0	16-73/1
Kaytron Allen	108-558/8	8-31/0	6-23/0	9-52/2	13-111/1	21-86/0	6-16/1	15-77/0	12-76/1	18-86/3
Sean Clifford	43-129/4	4-2/1	8-14/1	6-15/1	5-23/1	3-13/0	6-74/0	-	710/0	42/0
Keyvone Lee	25-94/0	9-30/0	1-0/0	4-18/0	DNP	10-40/0	1-6/0	DNP	DNP	DNP
Tank Smith	12-33/0	DNP	2-14/0	DNP	DNP	-	DNP	4-13/0	DNP	6-6/0
Drew Allar	11-13/0	-	5-11/0	-	16/0	DNP	23/0	-	DNP	3-11/0
Devyn Ford	7-37/0	-	-	7-37/0	-	DNP	DNP	DNP	DNP	DNP
Tyler Holzworth	3-5/0	DNP	1-0/0	DNP	DNP	DNP	DNP	DNP	DNP	2-5/0
Christian Veilleux	24/0	DNP	17/0	1-3/0	DNP	DNP	DNP	DNP	DNP	DNP
Omari Evans	1-7/0	-	-	-	-	-	-	1-7/0	-	-
Parker Washington	1-4/0	1-4/0	-	-	-	-	-	-	-	-

#### Receiving

Player	No-Yds/TD	Purdue	Ohio	AUB	СМИ	NU	Mich	MINN	OSU	IND
Parker Washington	45-597/2	2-30/0	4-60/0	4-58/0	6-64/0	4-73/0	3-33/0	7-70/1	11-179/1	4-30/0
Mitchell Tinsley	38-427/4	7-84/1	3-27/1	3-47/0	4-51/1	2-16/0	5-57/0	4-58/1	5-24/0	5-63/0
Brenton Strange	23-287/4	2-77/1	1-12/0	6-80/0	5-42/2	1-20/1	1-9/0	1-5/0	4-13/0	2-29/0
Theo Johnson	13-194/2	DNP	DNP	-	1-11/0	1-8/0	-	5-75/1	2-57/0	4-43/1
KeAndre Lambert-Smith	12-171/2	4-58/1	2-26/0	2-16/0	1-4/0	-	-	DNP	2-58/1	1-9/0
Harrison Wallace III	12-165/1	-	4-35/0	-	2-39/0	1-12/0	2-57/0	1-17/0	1-4/0	1-1/1
Kaytron Allen	11-137/1	1-9/0	1-22/0	-	1-7/0	-	1-1/0	3-13/0	2-13/1	2-72/0
Tyler Warren	6-81/1	3-23/0	1-16/0	-	-	DNP	-	1-38/1	1-4/0	-
Liam Clifford	6-62/0	-	1-12/0	-	2-19/0	-	DNP	-	-	3-31/0
Nicholas Singleton	6-45/0	-	1-0/0	-	1-0/0	1-11/0	-	2-28/0	1-6/0	-
Devyn Ford	5-31/0	1-12/0	2-13/0	1-6/0	1-0/0	DNP	DNP	DNP	DNP	DNP
Omari Evans	4-44/1	-	2-30/1	-	-	-	-	-	2-14/0	-
Keyvone Lee	3-23/1	2-15/1	1-8/0	-	DNP	-	-	DNP	DNP	DNP
Khalil Dinkins	2-45/1	DNP	1-28/1	-	-	DNP	DNP	DNP	DNP	1-17/0
Sean Clifford	2-24/0	-	-	1-25/0	-	-	-	-	11/0	-
Kaden Saunders	2-21/0	DNP	2-21/0	-	DNP	DNP	DNP	DNP	DNP	DNP
Jaden Dottin	2-14/0	DNP	2-14/0	DNP	DNP	DNP	DNP	DNP	DNP	DNP
Malick Meiga	2-12/0	-	2-12/0	-	-	-	-	-	-	-
Tyler Holzworth	1-9/0	DNP	-	DNP	DNP	DNP	DNP	DNP	DNP	1-9/0
Tank Smith	1-2/0	DNP	1-2/0	DNP	DNP	-	DNP	-	DNP	-

# **KICKING & PUNTING**

KICKOFFS								
		Total			Kick		Rtn.	Yds./
Season	KO	Yards	TB	OB	Avg.	Returns	Yds.	Rtn.
Pinegar, Jake	27	1736	19	1	64.3	5	85	17.0
Nwosu, Gabriel	18	1138	7	1	63.2	8	147	18.4
Sahaydak, Sander	12	739	2	1	61.6	9	155	17.2

## **Gabriel Nwosu**

		Total			Kick		Rtn.	Yds./
Game	KO	Yards	TB	OB	Avg.	Returns	Yds.	Rtn.
at Purdue	3	191	2	0	63.7	1	15	15.0
Ohio	4	260	2	0	65.0	1	17	17.0
at Auburn	5	320	5	0	64.0	3	53	17.6
Central Michigan	1	61	0	0	61.0	1	20	20.0
Northwestern	2	126	1	0	63.0	1	19	19.0
at Michigan	1	48	0	1	48	-	-	-
Minnesota	2	132	0	0	66	1	23	23

## Sander Sayahdak

		Total			Kick		Rtn.	Yds./
Game	KO	Yards	TB	OB	Avg.	Returns	Yds.	Rtn.
at Purdue	3	192	1	0	64.0	2	28	14.0
Ohio	4	240	0	0	60.0	4	66	16.5
at Auburn	3	194	1	1	64.7	1	24	24.0
Central Michigan	1	54	0	0	54.0	1	15	15.0
at Indiana	1	59	0	0	59.0	1	22	22.0

Jake Pinegar								
Game	ко	Total Yards	ТВ	OB	Kick Avg.	Returns	Rtn. Yds.	Yds./ Rtn.
Central MIchigan	4	258	3	0	64.5	-	-	-
Northwestern	2	130	2	0	65.0	-	-	-
at Michigan	3	183	1	0	61.0	2	33	16.5
Minnesota	6	390	4	0	65	1	16	16
Ohio State	5	324	3	1	64.8	1	26	26
at Indiana	7	451	6	0	64.4	1	10	10

## PUNTING

PUNTING									
		Total							
Season	No.	Yds	Avg.	Long	120	50+	TB	FC	Blk
Amor, Barney	37	1650	44.6	59	17	10	3	11	-
Nwosu, Gabe	2	68	34	36	0	0	0	0	0

## **Barney Amor**

Darney Amor									
•		Total							
Game	No.	Yds	Avg.	Long	120	50+	TB	FC	Blk
at Purdue	8	375	46.9	52	3	4	1	5	-
Ohio	3	147	49.0	52	2	2	0	0	-
at Auburn	3	129	43.0	47	2	0	0	1	-
Central Michigan	4	178	44.5	51	3	1	0	0	-
Northwestern	5	200	40.0	48	4	0	0	3	-
at Michigan	3	129	43.0	50	1	1	0	0	-
Minnesota	4	169	42.2	48	0	0	0	2	-
Ohio State	3	134	44.7	59	0	1	1	0	-
at Indiana	4	189	47.2	51	2	1	1	0	-

## **Gabriel Nwosu**

dabriel inwosu									
		Total							
Game	No.	Yds	Avg.	Long	120	50+	TB	FC	Blk
at Indiana	2	68	34	36	0	0	0	0	-



PASSING	
#1 KeAndre Lambert-Smith	Comp Att Int Pct Yards TD Long Sacked Effi
Auburn	1 1 0 100.0 25 0 25 0-0 310
Totals	1 1 0 100.0 25 0 25 0-0 310.
#11 Christian Veilleux	Comp Att Int Pct Yards TD Long Sacked Effi

#11 Christian Veilleux	Comp Att Int	ΡCT	Tards ID	Long	Баскеа	еттс.
Ohio	6 7 0	85.7	37 0	13	1-7	130.1
Auburn	0 1 0	0.0	0 0	0	0-0	0.0
Totals	6 8 0	75.0	37 0	13	1-7	113.9

#14 Sean Clifford	Comp	Att	Int	Pct	Yards	TD	Long	Sacked	Effic.
Purdue	20	37	1	54.1	282	4	67	1-6	148.3
Ohio	19	27	0	70.4	213	1	34	3-22	148.9
Auburn	14	19	0	73.7	178	0	34	0-0	152.4
Central Mich.	22	34	0	64.7	217	3	29	0-0	147.4
Northwestern	10	20	1	50.0	140	1	43	0-0	115.3
Michigan	7	19	0	36.8	120	0	48	1-2	89.9
Minnesota	23	31	1	74.2	295	4	38	0-0	190.3
Ohio St.	32	47	3	68.1	371	3	58	3-18	142.7
Indiana	15	23	1	65.2	229	0	45	1-9	140.2
Totals	162	257	7	63.0	2045	16	67	9-57	145.0

#15 Drew Allar	Comp	Att	Int	Pct	Yards	TD	Long	Sacked	Effic.
Purdue	2	4	0	50.0	26	0	15	0-0	104.6
Ohio	6	8	0	75.0	88	2	32	1-6	249.9
Auburn	2	2	0	100.0	29	0	16	0-0	221.8
Central Mich.	2	5	0	40.0	20	0	20	1-6	73.6
Michigan	5	10	0	50.0	37	0	10	1-7	81.1
Minnesota	1	2	0	50.0	9	0	9	0-0	87.8
Indiana	9	12	0	75.0	75	2	17	0-0	182.5
Totals	27	43	0	62.8	284	4	32	3-19	149.0

# TACKLE BREAKDOWN

RUSHING TACKLES	
Jacobs, Curtis	30
Brown, Ji'Ayir	29
Carter, Abdul	25
King, Kobe	25
Mustipher, PJ	25
Elsdon, Tyler	16
Isaac, Adisa	16
Robinson, Chop	16
Dennis-Sutton, Dani	14
Sutherland, Jonathan	14
Reed, Jaylen	12
Tarburton, Nick	11
Porter Jr., Joey	10
Ellies, Dvon	9
King, Kalen	8
Vanover, Amin	8
Wheatley, Zakee	7
Winston Jr., Kevin	7
Beamon, Hakeem	7
Dixon, Johnny	6
Ellis, Keaton	6
DeLuca, Dominic	6
Izzard, Coziah	6
van den Berg, Jordan	6
Hardy, Daequan	4
Buddin, Jamari	3
Dwyer, Robbie	3
Wilson, Marquis	3
Katshir, Charile	2
Miller, Cam	2
Townley, Davon	2
Durant, Zane	1
McGraw, Rodney	1
Romano, Cody	1
TOTAL	341

PASSING TACKLES	
Brown, Ji'Ayir	23
Porter, Jr., Joey	16
Reed, Jaylen	16
King, Kalen	12
Elsdon, Tyler	12
Wilson, Marquis	11
Wheatley, Zakee	11
Carter, Abdul	10
Ellis, Keaton	10
Jacobs, Curtis	9
DeLuca, Dominic	8
Dixon, Johnny	8
Sutherland, Jonathan	7
Hardy, Daequan	6
Buddin, Jamari	3 3 3 2
King, Kobe	3
Winston Jr., Kevin	3
Isaac, Adisa	2
Vanover, Amin	2
Constantini, Sebastian	1
Katshir, Charlie	1
Miller, Cam	1
Mustipher, PJ	1
Tarburton, Nick	1
TOTAL	177

SPECIAL TEAMS TACKLES	Total	KO	Punt
DeLuca, Dominic	5	5	-
Hardy, Daeguan	3	-	3
Carter, Abdul	2	2	-
Costantini, Sebastian	2	2	-
Ellis, Keaton	2	2	-
Sutherland, Jonathan	3	2	1
Wheatley, Zakee	3	3	-
Buddin, Jamari	1	1	-
Elsdon, Tyler	1	-	1
Ford, Devyn	1	1	-
Johnson, Theo	1	-	1
King, Kobe	1	1	-
Meiga, Malick	1	1	-
Nwosu, Gabe	1	1	-
Sahaydak, Sander	1	1	-
Strange, Brenton	1	-	1
TOTALS	29	22	7

# ALL-PURPOSE

Player	g	rush	rcv	pr	kr	ir	total	avg/g
Nicholas Singleton	9	679	45	0	210	0	934	103.8
Parker Washington	9	4	597	103	0	0	704	78.2
Kaytron Allen	9	558	137	0	0	0	695	77.2
Mitchell Tinsley	9	0	427	0	0	0	427	47.4
Brenton Strange	9	0	287	0	0	0	287	31.9
Theo Johnson	7	0	194	0	0	0	194	27.7
KeAndre Lambert-Smith	8	0	171	0	0	0	171	21.4
Harrison Wallace III	9	0	165	0	0	0	165	18.3
Sean Clifford	9	129	24	0	0	0	153	17.0
Keyvone Lee	5	94	23	0	0	0	117	23.4
Ji'Ayir Brown	9	0	0	0	0	92	92	10.2
Omari Evans	9	7	44	0	33	0	84	9.3
Tyler Warren	8	0	81	0	0	0	81	10.1
Devyn Ford	4	37	31	0	0	0	68	17.0
Liam Clifford	8	0	62	0	0	0	62	7.8
Curtis Jacobs	9	0	0	0	0	47	47	5.2
Daequan Hardy	9	0	0	0	28	18	46	5.1
Khalil Dinkins	4	0	45	0	0	0	45	11.3
Tank Smith	4	33	2	0	0	0	35	8.8
Zakee Wheatley	9	0	0	0	0	34	34	3.8
Kaden Saunders	2	0	21	0	0	0	21	10.5
Dani Dennis-Sutton	9	0	0	0	0	20	20	2.2
Tyler Holzworth	2	5	9	0	0	0	14	7.0
Jaden Dottin	1	0	14	0	0	0	14	14.0
Drew Allar	7	13	0	0	0	0	13	1.9
Malick Meiga	9	0	12	0	0	0	12	1.3
Marquis Wilson	7	0	0	1	0	0	1	0.1
Christian Veilleux	2	-4	0	0	0	0	-4	-2.0
Team	9	-16	0	0	0	0	-16	-1.8
Total	9	1539	2391	104	271	211	4516	501.8
Opponents	9	1144	2115	54	388	127	3828	425.3

# **GAME** LEADERS

Opponent	Rushing Attempts	Rushing Yards	Receptions	Receiving Yards	All-Purpose Yards	Tackles
at Purdue	Singleton - 10	Allen/Singleton - 31	Tinsley - 7	Tinsley - 84	Singleton - 95	Porter Jr 8
Ohio	Singleton - 10	Singleton - 179	Wallace III/Washington - 4	Washington - 60	Singleton - 219	Elsdon - 6
at Auburn	Singleton - 10	Singleton - 124	Strange – 6	Strange - 80	Singleton - 154	Carter/Wilson, M 6
Central Michigan	Allen - 13	Allen - 111	Washington - 6	Washington - 64	Allen - 118	Mustipher - 6
Northwestern	Allen/Singleton - 21	Singleton - 87	Washington - 4	Washington - 72	Singleton - 98	Mustipher - 8
at Michigan	Clifford - 5	Clifford - 78	Tinsley - 3	Wallace III - 48	Singleton - 76	Brown - 9
Minnesota	Allen - 15	Singleton - 79	Washington - 7	Johnson - 75	Singleton - 107	Jacobs - 14
Ohio State	Singleton - 14	Allen - 75	Washington - 11	Washington - 179	Washington - 183	Brown - 8
at Indiana	Allen - 18	Allen - 86	Tinsley - 5	Allen - 72	Allen - 158	King, Ko 8

TACKLES											
Player	S-A	Total	Purdue	Ohio	AUB	СМИ	NU	Mich	MINN	OSU	IND
Ji'Ayir Brown	39-13	52	5-0	4-1	4-1	3-1	5-1	4-5	6-1	6-2	2-1
Curtis Jacobs	20-19	39	3-3	1-4	2-1	3-0	-	3-2	7-7	1-2	-
Abdul Carter	24-13	37	-	2-3	6-0	4-1	1-1	4-1	3-5	3-1	1-1
Kobe King	14-15	29	0-1	0-1	4-1	1-2	2-0	0-3	1-2	1-2	5-3
Tyler Elsdon	17-11	28	3-0	3-3	3-1	2-0	0-1	1-5	3-0	1-0	1-1
Jaylen Reed	20-7	27	3-0	1-1	3-0	2-1	2-1	1-3	2-0	2-0	4-1
PJ Mustipher	15-12	27	1-0	-	1-1	3-3	4-4	4-2	-	1-2	1-0
Joey Porter Jr.	21-5	26	8-0	1-0	2-0	2-3	0-1	3-1	-	4-0	1-0
Jonathan Sutherland	13-11	24	3-0	0-1	2-0	0-1	2-1	2-5	1-2	1-1	2-0
Zakee Wheatley	17-4	21	2-0	0-1	1-1	4-1	3-0	3-1	1-0	1-0	2-0
Kalen King	14-6	20	1-0	0-1	2-0	3-1	2-0	3-0	1-2	2-2	-
Dominic DeLuca	15-4	19	2-0	5-0	0-1	3-0	-	1-1	1-1	2-0	1-1
Keaton Ellis	12-7	19	1-0	1-1	-	0-1	4-0	2-3	1-0	3-2	-
Demeioun Robinson	11-6	17	1-0	0-2	1-0	0-1	2-2	4-1	DNP	1-0	2-0
Adisa Isaac	7-10	17	1-0	0-2	3-0	-	0-1	1-1	0-5	0-1	2-0
Johnny Dixon	11-3	14	3-0	1-1	1-1	-	-	0-1	-	4-0	2-0
Dani Dennis-Sutton	10-4	14	-	2-0	1-0	2-0	-	2-1	2-0	0-1	1-2
Marquis Wilson	8-6	14	1-0	1-1	4-2	0-1	2-0	-	0-2	DNP	DNP
Daequan Hardy	9-4	13	2-0	1-0	3-0	0-1	-	2-0	0-3	1-0	-
Nick Tarburton	9-3	12	-	-	2-0	1-1	1-0	1-1	0-1	1-0	3-0
Amin Vanover	5-6	11	1-1	1-1	-	-	0-1	0-2	2-0	-	1-1
Kevin Winston	7-3	10	DNP	2-1	-	1-1	-	1-1	-	-	3-0
Dvon Ellies	5-5	10	1-0	-	1-0	0-1	0-1	1-2	-	1-0	1-1
Hakeem Beamon	3-5	8	0-1	-	-	0-1	0-2	1-0	0-1	1-0	1-0
Jamari Buddin	4-3	7	0-1	0-1	-	2-0	DNP	DNP	1-0	DNP	1-1
Coziah Izzard	4-2	6	DNP	DNP	DNP	DNP	-	2-0	0-2	1-0	1-0
Jordan van den Berg	2-4	6	-	0-2	1-0	0-1	0-1	1-0	-	-	-
Sebastian Costantini	3-0	3	1-0	-	1-0	-	-	1-0	-	-	-
Charlie Katshir	3-0	3	DNP	DNP	DNP	DNP	-	DNP	2-0	DNP	1-0
Robbie Dwyer	2-1	3	-	2-0	-	0-1	-	-	DNP	DNP	-
Cam Miller	1-2	3	DNP	1-2	-	-	DNP	DNP	-	-	-
Brenton Strange	2-0	2	-	-	1-0	-	-	-	-	-	1-0
Davon Townley	0-2	2	DNP	-	-	-	DNP	DNP	0-1	DNP	0-1
Sean Clifford	1-0	1	-	-	-	-	-	-	-	1-0	-
Devyn Ford	1-0	1	-	-	1-0	-	DNP	DNP	DNP	DNP	DNP
Malick Meiga	1-0	1	-	-	-	1-0	-	-	-	-	-
Theo Johnson	1-0	1	DNP	DNP	-	-	-	1-0	-	-	-
Cody Romano	1-0	1	DNP	-	1-0	-	DNP	DNP	DNP	DNP	DNP
Sander Sahaydak	1-0	1	-	-	-	-	DNP		DNP	-	1-0
Harrison Wallace III	1-0	1	-	-	-	-	-	-	-	-	1-0
Kaytron Allen	1-0	1	-	-	-	-	-	-	-	1-0	-
Gabe Nwosu	1-0	1	-	-	-	1-0	-	-	-	DNP	-
Rodney McGraw	0-1	1	DNP	-	DNP	-	DNP	DNP	0-1		DNP
Zane Durant	0-1	1	0-1	-	-	-	-	DNP	-	-	-

# TACKLES FOR LOSS

Player	UA-A	Total	Purdue	Ohio	AUB	СМИ	NU	Mich	MINN	OSU	IND
Adisa Isaac	5-4	7.0	-	1.0-2	3.0-10	-	0.5-2	-	0.5-2	-	2.0-13
Demeioun Robinson	4-3	5.5	-	1.0-3	1.0-9	-	0.5-1	1.0-1	DNP	-	2.0-5
Johnny Dixon	4-1	4.5	1.0-10	1.5-7	-	-	-	-	-	1.0-5	1.0-2
Abdul Carter	4-1	4.5	-	-	1.0-11	-	1.0-1	1.0-1	0.5-0	1.0-8	-
Ji'Ayir Brown	4-1	4.5	-	0.5-1	1.0-5	-	1.0-5	1.0-3	-	-	1.0-7
Nick Tarburton	4-0	4.0	-	-	-	1.0-1	1.0-5	-	-	-	2.0-7
Curtis Jacobs	3-1	3.5	-	0.5-2	1.0-5	-	-	-	2.0-5	-	-
Dani Dennis-Sutton	3-1	3.5	-	-	1.0-4	2.0-17	-	-	-	0.5-1	-
Hakeem Beamon	2-3	3.5	0.5-2	-	-	-	0.5-2	1.0-2	0.5-1	-	1.0-1
Coziah Izzard	3-0	3.0	DNP	DNP	DNP	DNP	-	2.0-9	-	-	1.0-7
Kobe King	2-2	3.0	-	-	-	-	-	-	-	0.5-1	2.5-6
Dvon Ellies	2-0	2.0	-	-	-	-	-	-	-	1.0-3	1.0-9
Jaylen Reed	2-0	2.0	-	-	-	-	-	-	-	1.0-2	1.0-4
Kalen King	2-0	2.0	-	-	-	-	-	1.0-2	-	1.0-2	-
Charlie Katshir	2-0	2.0	DNP	DNP	DNP	DNP	-	DNP	1.0-5	DNP	1.0-2
Tyler Elsdon	1-2	2.0	-	0.5-1	0.5-1	-	-	-	1.0-2	-	-
Jamari Buddin	1-1	1.5	-	-	-	-	DNP	DNP	1.0-1	DNP	0.5-1
Jordan van den Berg	1-0	1.0	-	-	1.0-3	-	-	-	-	-	-
Jonathan Sutherland	1-0	1.0	1.0-7	-	-	-	-	-	-	-	-
Keaton Ellis	1-0	1.0	-	-	-	-	-	-	-	1.0-5	-
PJ Mustipher	0-2	1.0	-	-	0.5-0	-	0.5-0	-	-	-	-
Daequan Hardy	0-1	0.5	-	-	-	-	-	-	0.5-1	-	-
Amin Vanover	0-1	0.5	0.5-2	-	-	-	-	-	-	-	-
Marquis Wilson	0-1	0.5	-	-	0.5-2	-	-	-	-	DNP	DNP
Dominic DeLuca	0-1	0.5	-	-	0.5-2	-	-	-	-	-	-

# SACKS

Player	UA-A	Total	Purdue	Ohio	AUB	CMU	NU	Mich	MINN	osu	IND
Johnny Dixon	3-0	3	1-10	1-5	-	-	-	-	-	1-5	-
Dani Dennis-Sutton	3-0	3	-	-	1-4	2-17	-	-	-	-	-
Abdul Carter	2-1	2.5	-	-	1-11	-	-	-	0.5-0	1-8	-
Ji'Ayir Brown	2-0	2	-	-	1-5	-	-	-	-	-	1-7
Adisa Isaac	2-0	2	-	-	1-7	-	-	-	-	-	1-9
Demeioun Robinson	2-0	2	-	-	1-9	-	-	-	DNP	-	1-1
Nick Tarburton	2-0	2	-	-	-	-	1-5	-	-	-	1-1
Coziah Izzard	2-0	2	DNP	DNP	DNP	DNP	-	1-5	-	-	1-7
Jonathan Sutherland	1-0	1	1-7	-	-	-	-	-	-	-	-
Curtis Jacobs	1-0	1	-	-	1-5	-	-	-	-	-	-
Jordan van den Berg	1-0	1	-	-	1-3	-	-	-	-	-	-
Dvon Ellies	1-0	1	-	-	-	-	-	-	-	-	1-9
Daequan Hardy	0-1	0.5	-	-	-	-	-	-	0.5-1	-	-

# 2022 PENN STATE FOOTBALL 67

# TURNOVERS BY GAME

ТҮРЕ	QTR	PLAYER	PLAYS/ YDS	1st DOWNS	RESULT
Purdue (1)					
Fumble	2	Porter Jr by Sheffield (Forced - Wheatley)	) 2/82	2	TD
Ohio (0)					
-	-	-	-	-	-
Auburn (4)					
Interception	1	Wheatley of Finley	4/16	1	Punt
Fumble	2	Sutherland by Jackson (Forced - Carter)	3/1	-	Punt
Fumble	3	Robinson by Finley (Forced - Brown)	4/(-1)	-	Field Goal
Interception	3	Brown of Ashford	6/48	3	TD
Central Michiga	an (4)				
Interception	1	Wheatley of Richardson	3/15	2	TD
Interception	2	Dixon of Richardson	10/41	2	Missed FG
Fumble	3	Jacobs by Williams (Muffed Punt)	2/7	1	TD
Fumble	4	King by Carriere (Forced - King)	13/56	4	Missed FG
Northwestern (	3)				
Interception	1	Brown of Hilinski	5/60	4	TD
Fumble	2	Tarburton by TEAM (No Force)	7/45	3	TD
Fumble	2	Jacobs by Hilinski (Forced - Tarburton)	2/1	-	End of Half

## **OPPONENT: 12 GAINED**

			PLAYS/	1st	
TYPE	QTR	PLAYER	YDS	DOWNS	RESULT
Purdue (1)					
Interception	4	Jefferson of Clifford	-/72	-	TD
Ohio (0)					
-	-	-	-	-	-
Auburn (0)					
-	-	-	-	-	

## Central Michigan (0)

-	-	-	-	-	-
					-

## Northwestern (5)

Fumble	1	Mueller by Singleton (Forced - McLaughlin)	3/5	-	Punt
Interception	1	Gallagher of Clifford	3/(-1)	-	Interception
Fumble	2	Mitchell by Singleton (Forced - Heard II)	2/(-7)	-	Fumble
Fumble	3	Gallagher by Lee (Forced - Hollis)	3/3	-	Punt
Fumble	4	Lewis by Allen (Forced - Gallagher)	4/8	-	TO on Down

#### Michigan (0)

----

-	-	-	-	-	-
Minnesota (1)					

Interception	1	Walley of Clifford	4/-3 -	FG

## Ohio State (4)

Interception	1	Harrison of Clifford	4/4	-	Missed FG
Interception	1	Tuimoloau of Clifford	3/41		TD
Fumble	4	Tuimoloau by Clifford (Forced -	Tuimoloau) 1/24		TD
Interception	4	Tuimoloau of Clifford	-/14		TD

#### Indiana (1)

Interception 1 Mullen of Clifford 6/-13 1	Punt
---	------

# Michigan (1)

Interception	2	Jacobs of McCarthy	-/4/	-	ID
Minnesota (1)					
Interception	3	Brown of Kaliakmanis	7/55	4	TD

(11.6

#### Ohio State (0)

-

Indiana (3)					
Interception	3	King, Ka. of Sorsby	7/96	4	TD
Interception	3	Dennis-Sutton of Williams II	10/64	5	TD
Interception	4	Hardy of Williams II	1/4	1	TD

# TURNOVERS BY PLAYER

# FUMBLES

Player	No-Lost	Purdue	Ohio	AUB	СМИ	NU	Mich	MINN	osu	IND
Sean Clifford	3-0	-	-	1-0	-	-	-	-	2-0	-
Nicholas Singleton	2-2	-	-	-	-	2-2	-	-	-	-
Keyvone Lee	2-1	-	-	1-0	DNP	1-1	-	DNP	DNP	DNP
Parker Washington	1-0	-	-	-	-	-	-	-	-	1-0
Kaytron Allen	1-1	-	-	-	-	1-1	-	-	-	-
Daequan Hardy	1-0	-	-	-	-	-	-	-	1-0	-

# FORCED FUMBLES

Player	Number	Purdue	Ohio	AUB	СМИ	NU	Mich	MINN	osu	IND
Johnny Dixon	1	-	-	-	-	-	-	-	1	-
Kalen King	1	-	-	-	1	-	-	-	-	-
Zakee Wheatley	1	1	-	-	-	-	-	-	-	-
Abdul Carter	1	-	-	1	-	-	-	-	-	-
Ji'Ayir Brown	1	-	-	1	-	-	-	-	-	-
Daequan Hardy	1	-	-	-	-	-	1	-	-	-
Demeioun Robinson	1	-	-	1	-	-	-	DNP	-	-
Nick Tarburton	1	-	-	-	-	1	-	-	-	-
Dvon Ellies	1	-	-	-	-	-	1	-	-	-

# **FUMBLES** RECOVERED

Player	Number	Purdue	Ohio	AUB	СМИ	NU	Mich	MINN	osu	IND
Curtis Jacobs	2	-	-	-	1	1	-	-	-	-
Jonathan Sutherland	1	-	-	1	-	-	-	-	-	-
Kalen King	1	-	-	-	1	-	-	-	-	-
Joey Porter Jr.	1	1	-	-	-	-	-	-	-	-
Demeioun Robinson	1	-	-	1	-	-	-	DNP	-	-
Nick Tarburton	1	-	-	-	-	1	-	-	-	-

# INTERCEPTIONS

(#-Yards)	Total	at PUR	OHIO	at AU	CMU	NU	at MICH	MINN	at OSU	at IND	UMD	at RU	MSU
Brown, Ji'Ayir	3	-	-	1	-	1	-	1	-	-	-	-	-
Wheatley, Zakee	2	-	-	1	1	-	-	-	-	-	-	-	-
Dixon, Johnny	1	-	-	-	1	-	-	-	-	-	-	-	-
Jacobs, Curtis	1	-	-	-	-	-	1	-	-	-	-	-	-
King, Kalen	1	-	-	-	-	-	-	-	-	1	-	-	-
Dennis-Sutton, Dani	1	-	-	-	-	-	-	-	-	1	-	-	-
Hardy, Daequan	1	-	-	-	-	-	-	-	-	1	-	-	-

# **INTERCEPTIONS** THROWN

	Total	at PUR	OHIO	at AU	CMU	NU	at MICH	MINN	at OSU	at IND	UMD	at RU	MSU
Clifford, Sean	7	1	-	-	-	1	-	1	3	1	-	-	-

# SCORING BREAKDOWN

PER	nn sti	ATTE DRIVES	OPPO	NENT	DRIVES	
Totals: 4	8 scoring driv	es (40 TD, 8 FG)	Totals: 29	scoring driv	res (19 TD, 10 FG)	
Special T	eams/Defen	sive Touchdown:	Special Te	eams/Defer	nsive Touchdown:	
1 Safety (	Ohio - fumble	recovered in end zone)	2 INT (Purdue - Jefferson 72 yds), (Ohio State - Tuimoloau 14 yds)			
1 INT (Mic	chigan - retur	ned for a touchdown)	LONGEST			
LONGEST	DRIVES BY:		Plays:	15	at Michigan (10/15)	
Plays:	13	vs. Ohio State (10/29)		15	Ohio (9/10)	
	12 (2x)	last vs. Ohio (9/10)				
Yards:	96	at Indiana (11/5)	Yards:	82	Northwestern (10/1)	
idius:				81	at Purdue (9/1)	
	86	Minnesota (10/22)				
Time:	5:51	Ohio (9/10)	Time:	9:26	at Michigan (10/15)	
	5:47	at Auburn (9/17)		7:18	Minnesota (10/22)	

# LONG PLAY BREAKDOWN

# **BY** YARDAGE

# **OFFENSE (49)**

Opponent	Player(s)	Туре	Yards
Ohio	Singleton, Nicholas	Run	70*
Purdue	Strange, Brenton from Clifford, Sean	Pass	67*
Michigan	Clifford, Sean	Run	62
Ohio State	Washington, Parker from Clifford, Sean	Pass	58*
Auburn	Singleton, Nicholas	Run	54*
Auburn	Singleton, Nicholas	Run	53
Michigan	Wallace III, Harrison from Clifford, Sean	Pass	48
Ohio	Singleton, Nicholas	Run	48
Indiana	Allen, Kaytron from Clifford, Sean	Pass	45
Ohio	Singleton, Nicholas	Run	44*
Northwestern	Washington, Parker from Clifford, Sean	Pass	43
Ohio State	Johnson, Theo from Clifford, Sean	Pass	42
Minnesota	Warren, Tyler from Clifford, Sean	Pass	38*
Central Michigan	Allen, Kaytron	Run	37
Ohio State	Lambert-Smith, KeAndre from Clifford, Sean	Pass	35
Minnesota	Washington, Parker from Clifford, Sean	Pass	35*
Ohio	Washington, Parker from Clifford, Sean	Pass	34
Auburn	Tinsley, Mitchell from Clifford, Sean	Pass	34
Ohio	Evans, Omari from Allar, Drew	Pass	32*
Minnesota	Tinsley, Mitchell from Clifford, Sean	Pass	30
Minnesota	Singleton, Nicholas	Run	30*
Auburn	Ford, Devyn	Run	30
Purdue	Lambert-Smith, KeAndre from Clifford, Sean	Pass	29*
Central Michigan	Tinsley, Mitchell from Clifford, Sean	Pass	29
Indiana	Johnson, Theo from Clifford, Sean	Pass	29
Ohio	Dinkins, Khalil from Allar, Drew	Pass	28*
Purdue	Tinsley, Mitchell from Clifford, Sean	Pass	27
Ohio State	Washington, Parker from Clifford, Sean	Pass	27
Central Michigan	Washington, Parker from Clifford, Sean	Pass	27
Indiana	Tinsley, Mitchell from Clifford, Sean	Pass	27
Indiana	Allen, Kaytron from Clifford, Sean	Pass	27
Ohio State	Allen, Kaytron	Run	27
Ohio State	Washington, Parker from Clifford, Sean	Pass	26
Auburn	Washington, Parker from Clifford, Sean	Pass	26
Central Michigan	Wallace III, Harrison from Clifford, Sean	Pass	26
Indiana	Strange, Brenton from Clifford, Sean	Pass	25
Minnesota	Johnson, Theo from Clifford, Sean	Pass	25
Auburn	Clifford, Sean from Lambert-Smith, KeAndre	Pass	25
Auburn	Strange, Brenton from Clifford, Sean	Pass	24
Ohio State	Lambert-Smith, KeAndre from Clifford, Sean	Pass	23*
Minnesota	Singleton, Nicholas from Clifford, Sean	Pass	22
Ohio	Allen, Kaytron from Clifford, Sean	Pass	22
Central Michigan	Singleton, Nicholas	Run	21
Minnesota	Tinsley, Mitchell from Clifford, Sean	Pass	20*
Purdue	Washington, Parker from Clifford, Sean	Pass	20
Ohio	Clifford, Sean	Run	20
Central Michigan	Washington, Parker from Clifford, Sean	Pass	20
Central Michigan	Clifford, Liam from Allar, Drew	Pass	20
Northwestern	Strange, Brenton from Clifford, Sean	Pass	20*

# **DEFENSE (6)**

Yards	Туре	Player(s)	Opponent
47*	INT	Jacobs, Curtis	Michigan
35	INT	Brown, Ji'Ayir	Minnesota
34	INT	Wheatley, Zakee	Central Michigan
30	INT	Brown, Ji'Ayir	Northwestern
27	INT	Brown, Ji'Ayir	Auburn
20	INT	Dennis-Sutton, Dani	Indiana

# **SPECIAL TEAMS (7)**

Yards	Туре	Player(s)	Opponent
30	KR	Singleton, Nicholas	Auburn
30	PR	Washington, Parker	Ohio
25	KR	Singleton, Nicholas	Purdue
22	KR	Hardy, Daequan	Ohio State
20	KR	Singleton, Nicholas	Purdue
20	KR	Singleton, Nicholas	Ohio
20	KR	Singleton, Nicholas	Ohio

\* - touchdown scored on play



# LONG PLAY BREAKDOWN

# LONG PLAYS BY THE NUMBERS

<b>BY YARDAC</b>	<b>GE</b>		ВҮТҮРЕ					
Yards	No.	TD	Туре	No.	TD			
100+	0	0	Rushing	12	4			
90-99	0	0	Passing	36	9			
80-89	0	0	Punt returns	1	0			
70-79	1	1	Kick returns	6	0			
60-69	2	1	Interceptions	6	1			
50-59	3	2	Fumble returns	0	0			
40-49	7	2	Other	0	0			
30-39	15	4	TOTAL	61	15			
20-29	34	5						

Play	#	Long	Play	Opponent
Passing	37	67*	Strange, Brenton from Clifford, Sean	at Purdue
Rushing	12	70*	Singleton, Nicholas	Ohio
KR	6	30	Singleton, Nicholas	at Auburr
PR	1	30	Washington, Parker	Ohio
INT	6	47*	Jacobs, Curtis	Michigar

OPPO	<b>OPPONENTS</b> (50 PLAYS)										
Play	#	Long	Play	Opponent							
Passing	32	49	Brown-Stephens, Michael from Kaliakmanis, Athan	Minnesota							
Rushing	10	67*	Edwards, Donovan	Michigan							
KR	6	26	Johnson, Xavier	Ohio State							
INT	2	72*	Jefferson, Chris	at Purdue							

# 20+ YARD PLAYS BY PLAYER

Player	No.	TD	R	P	KR	PR	IR	FR
Allen, Kaytron	5	-	2	3	-	-	-	-
Brown, Ji'Ayir	3	-	-	-	-	-	3	-
Clifford, Liam	1	-	-	1	-	-	-	-
Clifford, Sean	3	-	2	1	-	-	-	-
Dinkins, Khalil	1	1	-	1	-	-	-	-
Dennis-Sutton, Dani	1	-	-	-	-	-	1	-
Evans, Omari	1	1	-	1	-	-	-	-
Ford, Devyn	1	-	1	-	-	-	-	-
Hardy, Daequan	1	-	-	-	1	-	-	-
Jacobs, Curtis	1	1	-	-	-	-	1	-
Johnson, Theo	3	-	-	3	-	-	-	-
Lambert-Smith, KeAnd	dre 3	2	-	3	-	-	-	-
Singleton, Nicholas	13	4	7	1	5	-	-	-
Strange, Brenton	4	2	-	4	-	-	-	-
Tinsley, Mitchell	6	1	-	6	-	-	-	-
Wallace III, Harrison	2	-	-	2	-	-	-	-
Warren, Tyler	1	1	-	1	-	-	-	-
Washington, Parker	11	2	-	10	-	1	-	-
Wheatley, Zakee	1	-	-	-	-	-	1	-
TOTAL	62	15	12	37	6	1	6	-

# LONGEST PLAYS OF THE YEAR

Rushing		
70*	Singleton, Nicholas	Ohio (9/10)
Rushing Touchdov 70*	<b>vn</b> Singleton, Nicholas	Ohio (9/10)
<b>Passing</b> 67*	Strange, Brenton from Clifford, Sean	at Purdue (9/1)
Passing Touchdov 67*	<b>/n</b> Strange, Brenton from Clifford, Sean	at Purdue (9/1)
<b>Kick Return</b> 30	Singleton, Nicholas	at Auburn (9/17)
<b>Punt Return</b> 30	Washington, Parker	Ohio (9/10)
Interception Retu 47*	r <b>n</b> Jacobs, Curtis	Michigan (10/15)
<b>Punt</b> 59	Amor, Barney	Ohio State (10/29)
Field Goal 50	Pinegar, Jake	at Indiana (11/5)

\* - touchdown scored on play

\* - touchdown scored on play

# 2022 PENN STATE FOOTBALL 71

OPPONENT	LT	LG	C	RG	RT	TE	QB	RB	WR	WR	WR
at Purdue	Fashanu	Tengwall	Scruggs	Wormley	C. Wallace	Strange	Clifford	Lee	Washington	Lambert-Smith	Warren (TE
Ohio	Fashanu	Tengwall	Scruggs	Wormley	C. Wallace	Strange	Clifford	Lee	Dottin	Lambert-Smith	Tinsley
at Auburn	Fashanu	Tengwall	Scruggs	Wormley	C. Wallace	Strange	Clifford	Singleton	Washington	Lambert-Smith	Warren (TE
Central Michigan	Fashanu	Tengwall	Scruggs	Wormley	C. Wallace	Strange	Clifford	Singleton	Washington	Lambert-Smith	Warren (TE
Northwestern	Fashanu	Tengwall	Scruggs	Wormley	C. Wallace	Strange	Clifford	Singleton	Johnson (TE)	Lambert-Smith	Tinsley
at Michigan	Fashanu	Nourzad	Scruggs	Wormley	C. Wallace	Strange	Clifford	Singleton	Washington	Tinsley	Johnson (Tl
Minnesota	Fashanu	Nourzad	Scruggs	Wormley	C. Wallace	Strange	Clifford	Singleton	Washington	Tinsley	Johnson (T
Ohio State	Fashanu	Nourzad	Scruggs	Wormley	Effner	Strange	Clifford	Allen	Washington	Tinsley	Johnson (TE
at Indiana	Shelton	Nourzad	Scruggs	Wormley	Effner	Strange	Clifford	Allen	Washington	Tinsley	Johnson (TE

# **DEFENSIVE** STARTERS

OPPONENT	DE	DT	DT	DE	LB	LB	LB	CB	S	S	CB
at Purdue	Tarburton	Mustipher	Beamon	lsaac	Jacobs	Elsdon	Sutherland	Porter Jr.	Brown	Ellis	King
Ohio	Tarburton	Mustipher	Beamon	lsaac	Jacobs	Elsdon	Sutherland	Porter Jr.	Brown	Ellis	Dixon
at Auburn	Tarburton	Mustipher	Beamon	lsaac	Jacobs	Elsdon	Sutherland	Porter Jr.	Brown	Ellis	King
Central Michigan	Tarburton	Mustipher	Beamon	lsaac	Jacobs	Elsdon	Sutherland	Porter Jr.	Brown	Ellis	Dixon
Northwestern	Tarburton	Mustipher	Ellies	lsaac	Jacobs	Elsdon	Sutherland	Porter Jr.	Brown	Ellis	King
at Michigan	Tarburton	Mustipher	Beamon	lsaac	Jacobs	Elsdon	Sutherland	Porter Jr.	Brown	Ellis	Dixon
Minnesota	Tarburton	Mustipher	Beamon	lsaac	Jacobs	Elsdon	Carter	Porter Jr.	Brown	Ellis	King
Ohio State	Tarburton	Mustipher	Beamon	lsaac	Jacobs	Elsdon	Carter	Porter Jr.	Brown	Ellis	King
at Indiana	Tarburton	Mustipher	Beamon	lsaac	Jacobs	Elsdon	Carter	Porter Jr.	Brown	Ellis	King

# **CAREER** STARTS

Player	<b>′19</b>	<b>'20</b>	'21	'22	Total
Clifford, Sean (QB)	12	8	13	9	42
Porter Jr., Joey (CB)	-	8	13	9	30
Tinsley, Mitchell (WR)	-	9^	14^	6	29
Wallace, Caedan (OL)	-	7	13	7	27
Strange, Brenton (TE)	-	5	13	9	27
Mustipher, PJ (DT)	1	9	6	9	25
Nourzad, Hunter (OL)	-	10+	10+	4	24
Lambert-Smith, KeAndre (WR)	-	5	13	5	23
Washington, Parker (WR)	-	9	7	7	23
Brown, Ji'Aiyr (S)	-	-	13	9	22
Scruggs, Juice (OL)	-	-	13	9	22
Jacobs, Curtis (LB)	-	-	11	9	20
Tarburton, Nick (DE)	-	-	8	9	17
Ellis, Keaton (S)	1	5	1	9	16
Dixon, Johnny (CB)	1*	8*	-	3	12
Johnson, Theo (TE)	-	1	6	5	12
Lee, Keyvone (RB)	-	3	4	2	9
Sutherland, Jonathan (S)**	-	-	2	6	9
Fashanu, Olumuyiwa (OL)	-	-	1	8	9
Elsdon, Tyler (LB)	-	-	-	9	9

Player	<b>′19</b>	'20	'21	'22	Total
lsaac, Adisa (DE)	-	-	-	9	9
Wormley, Sal (OL)	-	-	-	9	9
Beamon, Hakeem (DT)	-	-	-	8	8
Izzard,Coziah (DT)	-	-	7	-	7
King, Kalen (CB)	-	-	1	6	7
Singleton, Nicholas (RB)	-	-	-	5	5
Tengwall, Landon (OL)	-	-	-	5	5
Effner, Bryce (OL)	-	-	2	2	4
Carter, Abdul (LB)	-	-	-	3	3
Warren, Tyler (TE)	-	-	-	3	3
Wilson, Marquis (CB)	-	2	-	-	2
Dottin, Jaden (WR)	-	-	-	1	1
Ellies, Dvon (DT)	-	-	1	-	1
Hardy, Daequan (CB)	-	-	1	-	1
Shelton, Drew (OL)	-	-	-	1	1
Vilbert,Smith (DE)	-	-	1	-	1

\* Starts at South Carolina

^ Starts at WKU

+ Starts at Cornell



# **PARTICIPATION** CHART

	GP/GS	at PUR	OHIO	at AU	сми	NU	at MICH	MINN	at OSU	at IND	UMD	at RU	MSU
0 Jonathan Sutherland	9/7	START	START	START	START	START	START	XXX	XXX	START	-	-	-
1 KeAndre Lambert-Smith	9/5	START	START	START	START	START	XXX	-	XXX	XXX	-	-	-
2 Keaton Ellis	9/9	START	START	START	START	START	START	START	START	START	-	-	-
3 Johnny Dixon	9/3	XXX	START	XXX	START	XXX	START	XXX	XXX	XXX	-	-	-
3 Parker Washington	9/7	START	XXX	START	START	XXX	START	START	START	START	-	-	-
4 Kalen King	9/6	START	XXX	START	XXX	START	XXX	START	START	START	-	-	-
5 Cam Miller	6/0	-	XXX	XXX	XXX	-	-	XXX	XXX	XXX	-	-	-
5 Mitchell Tinsley	8/6	XXX	START	XXX	XXX	START	START	START	START	START	-	-	-
6 Zakee Wheatley	9/0	XXX	XXX	XXX	XXX	XXX	XXX	XXX	XXX	XXX	-	-	-
6 Harrison Wallace III	9/0 9/0	XXX	XXX	XXX XXX	XXX	XXX	XXX	XXX	XXX	XXX XXX	-	-	-
7 Jaylen Reed 7 Kaden Saunders	2/0	- XXX	XXX XXX	XXX	- XXX	- XXX	- XXX	- XXX	- XXX	-	-		-
8 Marguis Wilson	7/0	XXX	XXX	XXX	XXX	XXX	XXX	XXX		-			
9 Joey Porter Jr.	9/9	START	START	START	START	START	START	START	START	START	-		-
10 Mehki Flowers	1/0	-	-	-	XXX	-	-	-	-	-	-	-	-
10 Nicholas Singleton	9/5	XXX	XXX	START	START	START	START	START	XXX	XXX	-	-	-
11 Abdul Carter	9/2	XXX	XXX	XXX	XXX	XXX	XXX	START	START	XXX	-	-	-
11 Christian Veilleux	2/0	-	XXX	XXX	-	-	-	-	-	-	-	-	-
13 Kaytron Allen	9/2	XXX	XXX	XXX	XXX	XXX	XXX	XXX	START	START	-	-	-
13 Cristian Driver	1/0	-	-	-	XXX	-	-	-	-	-	-	-	-
14 Sean Clifford	9/9	START	START	START	START	START	START	START	START	START	-	-	-
15 Drew Allar	7/0	XXX	XXX	XXX	XXX	-	XXX	XXX	-	XXX	-	-	-
16 Ji'Ayir Brown	9/9	START	START	START	START	START	START	START	START	START	-	-	-
16 Khalil Dinkins	4/0	-	XXX	XXX	XXX	-	-	-	-	XXX	-	-	-
17 Stahl, Mason	1/0		-	-	-	-	-	XXX	-	-	-	-	-
18 Omari Evans	9/0	XXX	XXX	XXX	XXX	XXX	XXX	XXX	XXX	XXX	-	-	-
18 Davon Townley Jr.	5/0	-	XXX	XXX	XXX	-	-	XXX	-	XXX	-	-	-
19 Jaden Dottin	1/1	-	START	-	-	-	-	-	-	-	-	-	-
20 Adisa Isaac	9/9	START	START	START	START	START	START	START	START	START	-	-	-
21 Kevin Winston Jr.	8/0	-	XXX	XXX	XXX	XXX	XXX	XXX	XXX	XXX	-	-	-
23 Curtis Jacobs	9/9	START	START	START	START	START	START	START	START	START	-	-	-
24 Jeffrey Davis Jr.	1/0	-	XXX	-	-	-	-	-	-	-	-	-	-
24 Keyvone Lee	5/2	START	START	XXX	-	XXX	XXX	-	-	-	-	-	-
25 Daequan Hardy	9/0	XXX	XXX	XXX	XXX	XXX	XXX	XXX	XXX	XXX	-	-	-
26 Jaden Seider	1/0	-	XXX	-	-	-	-	-	-	-	-	-	-
28 Zane Durant	8/0	XXX	XXX	XXX	XXX	XXX	-	XXX	XXX	XXX	-	-	-
29 Sebastian Costantini	9/0	XXX	XXX	XXX	XXX	XXX	XXX	XXX	XXX	XXX	-	-	-
32 Keon Wylie	2/0	-	-	-	XXX	-	-	-	-	XXX	-	-	-
33 Dani Dennis-Sutton	9/0	XXX	XXX	XXX	XXX	XXX	XXX	XXX	XXX	XXX	-	-	-
34 Dominic DeLuca	9/0	XXX	XXX	XXX	XXX	XXX	XXX	XXX	XXX	XXX	-	-	-
34 Tyler Holzworth	2/0	-	XXX	-	-	-	-	-	-	XXX	-	-	-
38 Tank Smith	4/0	-	XXX	-	-	XXX	-	XXX	-	XXX	-	-	-
39 Robbie Dwyer	7/0	XXX	XXX	XXX	XXX	XXX	XXX	-	-	XXX	-	-	-
41 Kobe King	9/0	XXX	XXX	XXX	XXX	XXX	XXX	XXX	XXX	XXX	-	-	-
42 Jamari Buddin	6/0	XXX	XXX	XXX	XXX	-	- CTADT	XXX	-	XXX	-	-	-
43 Tyler Elsdon	9/9	START	START	START	START	START	START	START	START	START	-	-	-
44 Tyler Warren	8/3	START	XXX	START	START	-	XXX	XXX	XXX	XXX	-		-
44 Chop Robinson	8/0	XXX	- XXX	XXX _	XXX	XXX XXX	- XXX	-	- XXX	XXX XXX	-	-	-
45 Charlie Katshir 46 Nick Tarburton	3/0 9/9	START	START	START	START	START	START	XXX START	START	START	-	-	-
48 Cody Romano	3/0	JIANI -	XXX	XXX	XXX	-	-	-	-	-	-	-	-
48 Tyler Duzansky	5/0		XXX	XXX	XXX	-		XXX	-	XXX			-
51 Hakeem Beamon	9/9	START	START	START	START	XXX	START	START	START	START			
51 Jimmy Christ	4/0	-	XXX	XXX	-	-	-	XXX	XXX	XXX	-		-
52 Dominic Rulli	1/0	-	-	-	-	-	-	XXX	-	-	-	-	-
52 Jordan van den Berg	9/0	XXX	XXX	XXX	XXX	XXX	XXX	XXX	XXX	XXX	-	-	-
53 Nick Dawkins	2/0	XXX	XXX	-	-	-	-	-	-	-			-
54 Ian Harvie	1/0	-	-	-	-	-	-	-	-	XXX			
55 Fatorma Mulbah	9/0	XXX	XXX	XXX	XXX	XXX	XXX	XXX	XXX	XXX	-	-	-
55 JB Nelson	3/0	-	XXX	-	XXX	-	-	-	-	XXX	-	-	-
56 Amin Vanover	9/0	XXX	XXX	XXX	XXX	XXX	XXX	XXX	XXX	XXX	-	-	-
58 Landon Tengwall	5/5	START	START	START	START	START	-	-	-	-	-	-	-
64 Hunter Nourzad	7/4	XXX	XXX	XXX	-	-	START	START	START	START	-	-	-
66 Drew Shelton	3/1	-	XXX	-	-	-	-	XXX	-	START	-	-	-
70 Juice Scruggs	9/9	START	START	START	START	START	START	START	START	START	-	-	-
71 Vega loane	1/0	-	XXX	-	-	-	-	-	-	-	-	-	-
72 Bryce Effner	9/2	XXX	XXX	XXX	XXX	XXX	XXX	XXX	START	START	-	-	-
74 Olumuyiwa Fashanu	8/8	START	START	START	START	START	START	START	START	-	-	-	-
77 Sal Wormley	9/9	START	START	START	START	START	START	START	START	START	-	-	-
78 Golden Israel-Achumba	2/0	-	XXX	XXX	-	-	-	-	-	-	-	-	-
79 Caedan Wallace	7/7	START	START	START	START	START	START	START	-	-	-	-	-
80 Malick Meiga	9/0	XXX	XXX	XXX	XXX	XXX	XXX	XXX	XXX	XXX	-	-	-
82 Liam Clifford	8/0	XXX	XXX	XXX	XXX	XXX	-	XXX	XXX	XXX	-	-	-
84 Johnson, Theo	7/5	-	-	XXX	XXX	START	START	START	START	START	-	-	-
86 Brenton Strange	9/9	START	START	START	START	START	START	START	START	START	-	-	-
89 Grayson Kline	1/0	-	XXX	-	-	-	-	-	-	-	-	-	-
90 Rodney McGraw	3/0	-	XXX	-	XXX	-	-	XXX	-	-	-	-	-
91 Chris Stoll	9/0	XXX	XXX	XXX	XXX	XXX	XXX	XXX	XXX	XXX	-	-	-
91 Dvon Ellies	9/1	XXX	XXX	XXX	XXX	START	XXX	XXX	XXX	XXX	-	-	-
92 Jake Pinegar	9/0	XXX	XXX	XXX	XXX	XXX	XXX	XXX	XXX	XXX	-	-	-
93 Sander Sahaydak	6/0	XXX	XXX	XXX	XXX	-	-	-	XXX	XXX	-	-	-
94 Jake Wilson	9/0	XXX	XXX	XXX	XXX	XXX	XXX	XXX	XXX	XXX	-	-	-
96 Barney Amor	9/0	XXX	XXX	XXX	XXX	XXX	XXX	XXX	XXX	XXX	-	-	-
97 PJ Mustipher	9/9	START	START	START	START	START	START	START	START	START	-	-	-
99 Gabe Nwosu	8/0	XXX	XXX	XXX	XXX	XXX	XXX	XXX	-	XXX	-	-	-
99 Izzard, Coziah	5/0	-	-	-	-	XXX	XXX	XXX	XXX	XXX	-	-	-



# 2022 PENN STATE FOOTBALL 73

102, Mohamed Ibrahim, Minnesota, 2022

## THE LAST TIME...

## **PENN STATE**

100+ Yards Rushing: 150+ Yards Rushing: 200+ Yards Rushing: 300+ Yards Rushing: 30-34 Rushing Attempts: 35+ Rushing Attempts: Three Touchdowns Rushing: Four Touchdowns Rushing: Five Touchdowns Rushing 60+ Yard Run: 70+ Yard Run: 80+ Yard Run: 90+ Yard Run Two Players Rush For 100 Yards: QB/RB Rush For 100 Yards: Four Rushing TD in One Quarter: 300+ Yards Passing: 350+ Yards Passing: 400+ Yards Passing: 20-24 Pass Completions: 25-29 Pass Completions: 30-34 Pass Completions: 35+ Pass Completions: 30-39 Pass Attempts: 40-49 Pass Attempts: 50+ Pass Attempts: Four Touchdown Passes: Five Touchdown Passes: Four Interceptions Thrown: 300+ Yards Total Offense: 350+ Yards Total Offense: 400+ Yards Total Offense: 450+ Yards Total Offense: 100+ Yards Receiving: 150+ Yards Receiving: 200+ Yards Receiving: Two Players w/ 100 Yards Receiving: Two Players w/ 150 Yards Receiving: Back-to-Back 100 Yards Receiving Games: Three Straight 100-Yard Receiving Games: 10+ Receptions: 50+ Yard Reception: 60+ Yard Reception: 70+ Yard Reception: 80+ Yard Reception: Three Touchdowns Receiving: Four Touchdowns Receiving: 150+ All-Purpose Yards: 200+ All-Purpose Yards: 250+ All-Purpose Yards: 300+ All-Purpose Yards: Five Touchdowns Scored: Kickoff Return For Touchdown: Rushing, Receiving & Kickoff Return TD in a game: 100-Yard Kickoff Return Punt Return For Touchdown: 80-Yard Punt Return: Zero Punts in a Game: Multiple Interceptions: 90-Yard Interception Return: Interception Return For Touchdown: Five Interceptions in a Game (Team): Multiple Forced Fumbles: Fumble Return For Touchdown (Defense): Fumble Return For Touchdown (Special Teams): Blocked Field Goal: Blocked Field Goal For Touchdown: Blocked Extra Point: Blocked Punt: Two Blocked Punts: Blocked Punt For Touchdown: Safety: Two-Point Conversion Attempt: Two-Point Conversion: 50-Yard Field Goal Four Field Goals: Five Field Goals:

#### 100+ Yards Rushing: 111, Kaytron Allen vs. Central Michigan, 2022 202, Journey Brown vs. Memphis, 2019 ~ 202, Journey Brown vs. Memphis, 2019 ~ 327, Larry Johnson at Indiana, 2002 33, Saquon Barkley at Indiana, 2016 35, Zach Zwinak vs. Nebraska, 2013 Kaytron Allen at Indiana, 2022 Saguon Barkley at Pittsburgh, 2016 Ki-Jana Carter vs. Michigan State, 1994 62, Sean Clifford at Michigan, 2022 70, Nicholas Singleton vs. Ohio, 2022 85. Journey Brown vs. Pittsburgh, 2019 92, Saguon Barkley vs. Washington, 2017 @ Will Levis (108) & Journey Brown (103) vs. Rutgers, 2019 Will Levis (108) & Journey Brown (103) vs. Rutgers, 2019 vs. UMass, 2014 (2nd; Belton [2], Zwinak [2]) 371, Sean Clifford vs. Ohio State, 2022 371, Sean Clifford vs. Ohio State, 2022 401, Sean Clifford vs. Villanova, 2021 23. Sean Clifford vs. Minnesota, 2022 27, Sean Clifford at Maryland, 2021 32, Sean Clifford vs. Ohio State, 2022 37, Sean Clifford at Purdue, 2022 31, Sean Clifford vs. Minnesota, 2022 47. Sean Clifford vs. Ohio State, 2022 52, Sean Clifford at Ohio State, 2021 Sean Clifford vs. Minnesota, 2022 Rashard Casev vs. Louisiana Tech, 2000 Zack Mills at Boston College, 2004 361 (371 P, -10 R), Sean Clifford vs. Ohio State, 2022 361 (371 P, -10 R), Sean Clifford vs. Ohio State, 2022 452 (398 P, 54 R), Sean Clifford at Maryland, 2019 452 (398 P, 54 R), Sean Clifford at Maryland, 2019 179, Parker Washington vs. Ohio State, 2022 179. Parker Washington vs. Ohio State, 2022 242, Jahan Dotson at Maryland, 2021 Jahan Dotson (127) & Parker Washington (108) at Ohio State, 2021 Geno Lewis (173) & DaeSean Hamilton (165) vs. UCF, 2014 # Jahan Dotson, 21 (126 at Ohio State; 242 at Maryland) Jahan Dotson, 2020-21 (108 vs. MSU; 189 at Illinois; 102 at Wisconsin) 11, Parker Washington vs. Ohio State, 2022 58, Parker Washington vs. Ohio State, 2022 67. Brenton Strange at Purdue, 2022 86, Jahan Dotson at Maryland, 2021 86, Jahan Dotson at Maryland, 2021 Jahan Dotson at Maryland, 2021 Bobby Engram vs. Minnesota, 1993 158 (86 Rush, 72 Rec), Kaytron Allen at Indiana, 2022 219 (179 Rush, 40 KR), Nicholas Singleton vs. Ohio, 2022 254 (242 Rec, 12 PR), Jahan Dotson at Maryland, 2021 358 (211 Rush, 94 Rec, 53 KR), Saquon Barkley at Iowa, 2017 (SR) 5 (4 rushing, 1 receiving), Saquon Barkley at Pittsburgh, 2016 100, Lamont Wade at Michigan State , 2020 Derrick Williams vs. Illinois, 2008 100, Lamont Wade at Michigan State, 2020 81, Jahan Dotson vs. Michigan State, 2020 81, Jahan Dotson vs. Michigan State, 2020 Purdue, 2013 2, Ji'Ayir Brown vs. Arkansas, 2022 \$ 99, Michael Mauti at Illinois, 2012 47, Curtis Jacobs at Michigan, 2022 at Rutgers, 2014 3, Lamont Wade, at Ohio State, 2019 9 yards, Torrence Brown at Indiana, 2016 (forced by Brandon Bell) 14 yds, Nick Scott vs. Indiana, 2017 (forced by Irvin Charles) Arnold Ebiketie vs. Indiana, 2021 60 yards, Grant Haley vs. Ohio State, 2016 (Marcus Allen block) Parker Cothren at Northwestern, 2015 Dominic DeLuca vs. Minnesota, 2022 Jonathan Sutherland vs. Idaho, 2019 0 yards, Michael Yancich vs. Ohio State, 2012 (Mike Hull block) Team (Fumble recovered in end zone), vs. Ohio, 2022 Sean Clifford to Parker Washington (pass failed) vs. Central Michigan, 2022

Sean Clifford to Jahan Dotson vs. Michigan, 2021

50. Jake Pinegar at Indiana, 2022

Tyler Davis at Rutgers, 2016

Collin Wagner vs. Temple, 2010

# OPPONENT

150+ Yards Rushing: 200+ Yards Rushing: 30-34 Rushing Attempts: 35+ Rushing Attempts: Three Touchdowns Rushing: Four Touchdowns Rushing: 50+ Yard Run: 60+ Yard Run: 70+ Yard Run: Two Players Rush For 100 Yards: 300+ Yards Passing: 400+ Yards Passing: 500+ Yards Passing: 25-29 Pass Completions: 30-44 Pass Completions 45+ Pass Completions: 30-39 Pass Attempts: 40-49 Pass Attempts: 50+ Pass Attempts: 60+ Pass Attempts: Four Touchdown Passes: Five Touchdown Passes: Four Interceptions Thrown: Five Interceptions Thrown: 300+ Yards Total Offense: 400+ Yards Total Offense: 500+ Yards Total Offense 100+ Yards Receiving: 150+ Yards Receiving: 200+ Yards Receiving: 10+ Receptions: 50+ Yard Reception: 70+ Yard Reception: 80+ Yard Reception: 90+ Yard Reception: Three Touchdown Receptions: Kickoff Return For Touchdown: 90-Yard Kickoff Return: 100-Yard Kickoff Return: Punt Return For Touchdown: 70-Yard Punt Return: 80-Yard Punt Return: Multiple Interceptions: Interception Return For Touchdown: Fumble Return For Touchdown Blocked Punt: Blocked Punt For Touchdown: Blocked Field Goal: Blocked Extra Point: Safety: Two Safeties: Defensive Extra Point: 50-Yard Field Goal: Four Field Goals

(177) Donovan Edwards/(172) Blake Corum, Michigan, 2022 223, Chase Brown, Illinois, 2021 30, Mohammed Ibrahim, Minnesota, 2022 44, Mike Hart, Michigan, 2007 (OR) Trevor Siemian, Northwestern, 2014 Montee Ball, Wisconsin, 2011 (67) Donovan Edwards/(61) Blake Corum, Michigan, 2022 (67) Donovan Edwards/(61) Blake Corum, Michigan, 2022 71, Jonathan Taylor, Wisconsin, 2018 (177) Donovan Edwards/(172) Blake Corum, Michigan, 2022 354, C.J. Stroud, Ohio State, 2022 400, Brian Lewerke, Michigan State, 2017 532, Case Keenum, Houston, 2011 (OR) \* 26, C.J. Stroud, Ohio State, 2022 30. Aidan O'Connell, at Purdue, 2022 45, Case Keenum, Houston, 2011 (OR) \* 33, C.J. Stroud, Ohio State, 2022 45, Daniel Richardson, vs. Central Michigan, 2022 57. Taulia Tagovailoa, at Maryland, 2021 60, Aidan O'Connell, at Purdue, 2022 4, Justin Fields, Ohio State, 2020 Sam Darnold, USC, 2016 ^ P.J. Walker, Temple, 2014 Gary Nova, Rutgers, 2014 359 (354 P, 5 R), C.J. Stroud, Ohio State, 2022 425 (400 P, 25 R), Brian Lewerke, Michigan State, 2017 542 (532 P, 10 R), Case Keenum, Houston, 2011 (OR) \* 185, Marvin Harrison Jr., Ohio State, 2022 185, Marvin Harrison Jr., Ohio State, 2022 228, Patrick Edwards, Houston, 2011 \* 10, Marvin Harrison Jr., Ohio State, 2022 58, Jaxon Smith-Njigba from C.J. Stroud, Ohio State 2021 70, Akrum Wadley from Nate Stanley, Iowa, 2017 80, Dominique Barnes from Kurt Hess, Youngstown State, 2010 99. Thomas Lewis from John Paci, Indiana, 1993 Deonta Burnett, USC, 2016 ^ 100, Darrynton Evans, Appalachian State, 2018 100. Darrynton Evans, Appalachian State, 2018 100. Darrynton Evans, Appalachian State, 2018 58, Lynn Bowden Jr., Kentucky, 2018 + 75, Venric Mark, Northwestern, 2012 87, Willie Reid, Florida State, 2005 ! 2, J.T. Tuimoloau, Ohio State, 2022 14, J.T. Tuimoloau, Ohio State, 2022 57, Jerron Cage, Ohio State, 2021 Dominique Dafney, Iowa, 2018 27, Lerentee McCray, Florida, 2011 \$ Isaiahh Loudermilk, Wisconsin, 2018 Nick Aspey, vs. Central Michigan, 2022 2, Team (blocked punt, snap out of the end zone on punt), lowa, 2018 Team (blocked punt, snap out of the end zone on punt), lowa, 2018 99, D.J. Johnson, Iowa, 2002 50, Derek Dimke, Illinois, 2010

# - Croke Park Classic (Dublin, Ireland) | ! - Orange Bowl | \$ - Outback Bowl | ^ - Rose Bowl | \* - TicketCity Bowl @ - PlayStation Fiesta Bowl | + - VRBO Citrus Bowl | ~ Goodyear Cotton Bowl

(SR) - School Record | (OR) - Opponent Record



Noah Ruggles, Ohio State, 2021