GAME #8	10/29/22 - NOON	PENN STATE
915 WINS (7th in Nation)	V s.	
51 BOWL GAMES (10th in Nation)	University Park, Pa. Beaver Stadium (106,572)	
30 BOWL WINS (6th in Nation)	<u>Series:</u> Ohio State Leads, 23-14	BIC
101 FIRST-TEAM ALL-AMERICANS	Last Meeting: Ohio State, 33-24 October 30, 2021	
#13/13 PENN STATE NITTANY LIONS 6-1, 3-1 Big Ten H: 4-0, A: 2-1, N: 0-0 Head Coach: James Franklin (East Stroudsburg '95) Record at Penn State (9th season): 73-35 (.676) Career Record (12th season): 97-50 (.660) vs. Ohio State . 1-7	PxP: Gus Johnson Analyst: Joel Klatt Sideline: Jenny Taft PxP: Steve Jones Analyst: Jack Ham Sideline: Brian Tripp Local: 99.5 & 103.7 FM/1450 AM Web: GoPSUsports.com Sirius/XM/Internet: 83/195/957	#2/2 OHIO STATE BUCKEYES 7-0, 4-0 Big Ten H: 6-0, A: 1-0, N: 0-0 Head Coach:
SCHEDULE/RESULTS 9.1 RV/RV at Purdue* (RV/RV) W, 35-31 FOX 9.10 RV/RV Ohio W, 46-10 ABC 9.17 22/23 at Auburn (RV/RV) W, 41-12 CBS 9.24 14/15 Central Michigan W, 33-14 BTN 10.1 11/12 Northwestern* W, 17-7 ESPN 10.15 10/10 at Michigan*(5/4) L, 17-41 FOX 10.22 16/16 Minnesota* (RV/-) W, 45-17 ABC 10.29 13/13 Ohio State* (2/2) noon FOX 11.12 Maryland* (RV/RV) 11.12 Maryland* (RV/RV) 11.26 Michigan State*	BY THE NUMBERS 722 Against Minnesota, Sean Clifford became the all-time completions leader at Penn State and currently has 722 completions. 2044 Career interception return yards by Ji'Ayir Brown after a 30-yard return vs. Minnesota. 9-06-228 The Nittany Lions held Minnesota to a 40.9 completion percentage, their third opponent held under a 50 completion percentage this season.	SCHEDULE/RESULTS 9.3 2/2 Notre Dame (5/5) W, 21-10 ABC 9.10 3/3 Arkansas State W, 45-12 BTN 9.17 3/3 Toledo W, 77-21 FOX 9.24 3/3 Wisconsin* (RV/RV) W, 22-21 ABC 10.1 3/3 Rutgers* W, 49-10 BTN 10.8 3/3 at Michigan State* W, 49-20 ABC 10.22 2/2 lowa* W, 54-10 FOX 10.29 2/2 at Penn State* (13/13) noon FOX 11.12 Indiana* 11.12 Indiana* 11.26 Michigan* (4/4) noon FOX
* - B1G game Rankings: AP/Coaches/CFP	Penn State allowed zero sacks against Minnesota, the third time	* - B1G game Rankings: AP/Coaches/CFP

this season the Nittany Lions have not allowed a sack.

INSIDE THE GAME

PENN STATE HOSTS OHIO STATE FOR TOP-15 MATCHUP

- OPENING KICK: No. 13/13 Penn State hosts No. 2/2 Ohio State for the Penn State Stripe Out game on Saturday. Kickoff is set for noon in Beaver Stadium with a broadcast on FOX. The 2022 Penn State football season is presented by PSECU.
- SERIES HISTORY: Penn State meets Ohio State for the 38th time in program history and the 21st time where both teams are ranked in the AP Top 25. In 2021, Penn State fell 33-24 at Ohio State. Sean Clifford threw for 361 yards and a touchdown on 35 completions. Jahan Dotson recorded 11 receptions for 127 yards, while Parker Washington tallied nine receptions for 108 yards. Ji'Ayir Brown forced and recovered a fumble and Curtis Jacobs had two tackles for loss.
- BIG NOON KICKOFF MAKES HAPPY VALLEY DEBUT: Penn State will host Big Noon Kickoff, FOX's college football pregame show, live from University Park for the first time ever on Saturday. The broadcast will begin at 10 a.m. and lead up to kickoff between the Nittany Lions and Buckeyes at noon.
- SPREAD THE WEALTH: Big Ten Offensive Player of the Week Sean Clifford threw for 295 yards and four touchdowns against Minnesota. The four touchdowns were to four different receivers: Tyler Warren (38 yards), Theo Johnson (18), Parker Washington (35) and Mitchell Tinsley (20). Johnson, Warren and Washington all caught their first touchdown receptions of the season, while Johnson finished the game with a career-high 75 yards.
- TIG'S TAKEAWAYS: Ji'Ayir "Tig" Brown continues to make big plays for the Nittany Lions. On Saturday against Minnesota, Brown picked off a pass in the third quarter and returned it 35 yards to setup a Penn State touchdown drive. The senior has had a hand in 12 takeaways in his PSU career (nine interceptions, two forced fumbles, one fumble recovery) and has helped force four takeaways in 2022 with three interceptions and a forced fumble.
- THE OPPOSITION: Ohio State is 7-0 this season and 4-0 in Big Ten play after a 54-10 win over lowa last Saturday. The Buckeyes tallied 360 yards. C.J. Stroud threw for 286 yards and four touchdowns. Emeka Egbuka, Julian Fleming and Marvin Harrison Jr. each caught one touchdown. Ohio State held Iowa to 158 total yards. The Buckeyes forced six turnovers, including three fumbles and three interceptions.

TABLE OF CONTENTS

Page 2.....Quick Facts/National Polls/This Day in History Page 3..... Opponent Tracker/B1G/Media InfoMilestone Watch At the Start/Record Breakdown 9 10 Historic Series/2022 Captains

. Sean Clifford 14..... Running Backs/Nicholas Singleton 15.....Tight Ends/National Nits Winningest Programs/Pronunciations 16.....Wide Receivers/Coaching Staff POTW 17Parker Washington/Offensive Line Nittany Lions in the NFL 18.....Defensive Notes/PJ Mustipher 19.....Defensive Line/Coaching Staff NotesAssistant Coaches 20.....Cornerbacks/Joey Porter, Jr. 21.....Linebackers/Safeties/Ji'Ayir Brown

BREA	BREAKDOWN				
RUSHING	Penn State:	Nicholas Singleton	82 for 561 yds (80.1 ypg; 6.8 ypc), 7 TD		
	Ohio State:	Miyan Williams	74 for 516 (86.0 ypg; 7.0 ypc), 9 TD		
PASSING	Penn State:	Sean Clifford	115-of-187 (62%), 1,445 yds (206.4 ypg), 13 TD/3 INT		
1 ASSING	Ohio State:	C.J. Stroud	133-of-190 (70%), 2,023 yds (289.0 ypg), 28 TD/4 INT		
RECEIVING	Penn State:	Parker Washington	30 for 388 yds (55.4 ypg; 12.9 ypr), 1 TD		
RECEIVING	Ohio State:	Emeka Egbuka	41 for 735 yds (105.0 ypg; 17.9 ypr), 7 TD		
DEFENSE	Penn State:	Ji'Ayir Brown	41 TT, 3.5 TFL, 1.0 SK, 3 INT, 1 FF, 2 PBU, 4 QBH		
DEFENSE	Ohio State:	Tommy Eichenberg	57 TT, 7.0 TFL, 2.5 SK, 1 INT, 2 PBU, 3 QBH		

BANKINGS COMPARISON

			111110011			
PSU	FBS	Conf	Stat	Conf	FBS	OSU
35.2	99	12	3rd Down Offense Pct.	2	8	52.4
33.6	34	9	3rd Down Defense Pct.	1	2	24.5
61.7	67	9	Completion Pct.	3	5	70.7
232.9	79	9	Passing Defense	2	3	149.0
245.1	63	7	Passing Offense	2	15	312.6
17.9	105	11	Kick Return Avg.	14	130	10.8
6.3	86	9	Punt Return Avg.	5	70	7.2
76.0	20	3	Red Zone Defense	12	119	91.9
96.0	6	2	Red Zone Offense	1	1	100.0
140.1	62	10	Rushing Defense	4	8	90.9
178.4	46	5	Rushing Offense	3	21	204.9
18.9	20	6	Scoring Defense	3	5	14.9
33.4	30	4	Scoring Offense	1	2	49.6
2.1	58	7	Team Sacks	1	13	2.7
29:39	76	9	Time of Possession	6	38	31:14
373.0	63	9	Total Defense	2	2	239.9
423.6	49	7	Total Offense	1	4	517.4
+7	9	1	Turnover Margin	2	24	+5
14.44	49	4	Explosive Play Offense Pct.	1	10	17.17
13.39	72	13	Explosive Play Defense Pct.	2	3	9.27

22 2022 HOF Ballot/Special Teams/Barney Ar	
Page 23-26 Numerical Roster/Alphabetical Rost	ster
Page 27-30 Records Wa	tch
Page 31-37 Game Rec	aps
Page 38-51Player &	sios
Page 52-55Season Statis	tics
Page 56-64Game-By-Game Statis	tics
Page 65-66Long P	
Page 67Start Cl	
Page 68Participat	
Page 69 The Last T	

PROGRAM NOTES

RECENT SUCCESS

Since 2016, Penn State holds a .720 winning percentage, with a record of 59-23, the eighth-best winning percentage among Power Five programs. Penn State has won at least nine games in four of the last six seasons.

ACADEMIC EXCELLENCE

A total of 552 of Penn State football student-athletes have earned Academic All-Big Ten honors since 1993 for owning at least a 3.0 grade point average and being a letterwinner.

ONE OF NATION'S TOUGHEST HOME VENUES

Penn State owns a superlative 307-79 (.796) record inside Beaver Stadium, the nation's second-largest facility, which opened in 1960 and has a capacity of 106,572. The Nittany Lions are 37-7 in Beaver Stadium since 2016, an .841 winning percentage, the eighth-best home record among Power Five teams.

QUICK FACTS

UNIVERSITY

NAME	The Pennsylvania State University
LOCATION	University Park, Pa.
FOUNDED	
ENROLLMENT	
NICKNAME	Nittany Lions
COLORS	Blue & White
CONFERENCE	Big Ten
DIVISION	NCAA Division I
STADIUM	Beaver Stadium (106,572)
	Natural Grass
PRESIDENT	Dr. Neeli Bendapudi
V.P. FOR INTERCOLLEGIATE	ATHLETICSDr. Patrick Kraft
HEAD COACH	James Franklin (9th Season)
FOOTBALL OFFICE	
TICKET OFFICE	1-800-NITTANY

FOOTBALL HISTORY

FIRST YEAR	
ALL-TIME RECORD (135th Season)	
	7th in victories
ALL-TIME BIG TEN RECORD (29th Season)	150-91 (.622)
ALL-TIME BOWL RECORD	
	6th in bowl victories
YEARS IN POSTSEASON PLAY	51
BEAVER STADIUM RECORD	

ASSISTANT COACHES

MANNY DIAZ Florid	da State; 1995
Defensive Coordinator/Linebacker	rs (1st Season)
MIKE YURCICHCaliforn	nia (Pa.); 1999
Offensive Coordinator/Quarterbacks	
STACY COLLINSWestern	Oregon; 1995
Special Teams Coordinator/Outside Linebacker/Nicke	
TY HOWLE Per	
Tight Ends	
ANTHONY POINDEXTER	
Co-Defensive Coordinator/Safeties	
JOHN SCOTT JR. Western	
Run-Game Coordinator/Defensive Line	
JA'JUAN SEIDERWest	
Co-Offensive Coordinator/Running Back	-
TERRY M. SMITH Per	
Associate	
Defensive Recruiting Coordinator/Cornerback	
TAYLOR STUBBLEFIELD	
Offensive Recruiting Coordinator/Wide Receiver	
PHIL TRAUTWEIN	Florida: 2007
CHUCK LOSEYVa	
Assistant AD of Football Performance Enhancemen	
	. (

NATIONAL POLLS

PENN STATE IN THE POLLS

		. OLLO	
Date	CFP	AP	COACHES
Preseason	-	RV	RV
Week 2 (9/6)	-	RV	RV
Week 3 (9/11)	-	22	23
Week 4 (9/18)	-	14	15
Week 5 (9/25)	-	11	12
Week 6 (10/2)	-	10	10
Week 7 (10/9)	-	10	10
Week 8 (10/16)	-	16	16
Week 9 (10/23)	-	13	13
Week 10 (10/30, 11/1)	-	-	-
Week 11 (11/6, 8)	-	-	-
Week 12 (11/13, 15)	-	-	-
Week 13 (11/20, 22)	-	-	-
Week 14 (11/27, 29)	-	-	-
Week 15 (12/4)	-	-	-
Final	-	-	-

COLLEGE FOOTBALL PLAYOFF

Rankings will be issued six times in 2022, including Selection Day, Sunday, December 4. The dates were as follows:

- Tuesday, November 1 (7 p.m.)
- Tuesday, November 8 (7 p.m.)
- Tuesday, November 15 (9 p.m.)
- Tuesday, November 22 (7 p.m.)
- Tuesday, November 29 (7 p.m.)
- Sunday, December 4 Selection Day (Noon)

For more information on rankings, the selection committee protocol and voting process, visit collegefootballplayoff.com.

ASSOCIATED PRESS (10/23)

1.	Georgia (31)	7-0	1530	
2.	Ohio State (18)	7-0	1513	
3.	Tennessee (13)	7-0	1476	
4.	Michigan	7-0	1382	
5.	Clemson (1)	8-0	1318	
6.	Alabama	7-1	1266	
7.	TCU	7-0	1213	
8.	Oregon	6-1	1114	
9.	Oklahoma State	6-1	1064	
T-10.	USC	6-1	927	
T-10.	Wake Forest	6-1	927	
12.	UCLA	6-1	803	
13.	PENN STATE	6-1	783	
14.	Utah	5-2	766	
15.	Ole Miss	7-1	744	
16.	Syracuse	6-1	626	
17.	Illinois	6-1	508	
18.	LSU	6-2	502	
19.	Kentucky	5-2	429	
20.	Cincinnati	6-1	386	
21.	North Carolina	6-1	278	
22.	Kansas State	5-2	272	
23.	Tulane	7-1	243	
24.	NC State	5-2	169	
25.	South Carolina	5-2	113	
		s 38, Liberty 35, Oreg		
Mississippi State 10. Marvland 8. Troy 3. UTSA 1. Arkansas 1.				

Mississippi State 10, **Maryland 8**, Troy 3, UTSA 1, Arkansas 1, Washington 1, Florida State 1.

2022

THIS DAY IN HISTORY

		29 RECORD: 13-4-1 STREAK: W 4	Year	Site	Result
	┛┻╸	STREAK: W, 4	1960	Н	Penn State 34, West Virginia 13
Year	Site	Result	1966	Н	Penn State 33, California 15
1898	А	Duquesne Athletic Club 18, Penn State 5	1977	Н	No. 9 Penn State 49, Miami 7
1904	Н	Penn State 30, Jersey Shore 0	1983	А	No. 19 Boston College 27, Penn State 17
1910	Н	Penn State 0, Villanova 0	1988	А	No. 7 West Virginia 51, Penn State 30
1921	Ν	Penn State 28, Georgia Tech 7	1994	Н	No. 1 Penn State 63, No. 21 Ohio State 14
1927	Н	Penn State 40, Lafayette 6	2005	Н	No. 11 Penn State 33, Purdue 15
1932	А	Colgate 31, Penn State 0	2011	Н	No. 21 Penn State 10, Illinois 7
1938	Н	Penn State 33, Syracuse 6	2016	А	No. 24 Penn State 62, Purdue 24
1949	Н	Penn State 33, Syracuse 21			
1955	А	Penn State 20, Pennsylvania 0			

US	A TODAY/AF	CA COACHES	6 (10/23)
1.	Georgia (43)	7-0	1550
2.	Ohio State (17)	7-0	1516
3.	Tennessee (2)	7-0	1424
4.	Michigan (1)	7-0	1407
5.	Clemson	8-0	1325
6.	Alabama	7-1	1264
7.	TCU	7-0	1184
8.	Oregon	6-1	1125
9.	Oklahoma State	6-1	1031
10.	Wake Forest	6-1	949
11.	USC	6-1	941
12.	Ole Miss	7-1	816
13.	PENN STATE	6-1	789
14.	Utah	5-2	782
15.	UCLA	6-1	744
16.	Syracuse	6-1	554
17.	Kentucky	5-2	473
18.	Illinois	6-1	469
19.	Cincinnati	6-1	441
20.	LSU	6-2	350
21.	North Carolina	6-1	347
22.	Kansas State	5-2	261
23.	NC State	5-2	259
24.	Tulane	7-1	206
25	South Carolina	5 3	67

25. South Carolina 5-2 67 *Others receiving votes:* Texas 48, Liberty 42, **Maryland 24**, Washington

22, Oregon State 21, Baylor 6, UTSA 4, Mississippi State 4, Troy 3, Arkansas 3, Coastal Carolina 2, UCF 1, Boise State 1.

2022 Opponents in bold

OPPONENT TRACKER

Purdue (SEPT. 1)	OHIO (SEPT. 10)	AUBURN (SEPT. 17)
Overall: 5-3	Overall: 5-3	Overall: 3-4
Big Ten: 3-2	MAC: 3-1	SEC: 1-3
This Week: Idle	This Week: Idle	This Week: host Arkansas
Last Week: L, 24-35, at Wisconsin	Last Week: W, 24-17, vs. Northern Illinois	Last Week: Idle
PurdueSports.com	OhioBobcats.com	AuburnTigers.com
CENTRAL MICH. (SEPT. 24)	NORTHWESTERN (OCT. 1)	Michigan (OCT. 15)
Overall: 2-6	Overall: 1-6	Overall: 7-0
MAC: 1-3	Big Ten: 1-3	Big Ten: 4-0
This Week: Idle	This Week: at Iowa	This Week: host Michigan State
Last Week: L, 18-34, vs. Bowling Green	Last Week: L, 24-31, at Maryland	Last Week: Idle
CMUChippewas.com	NUSports.com	MGoBlue.com
MINNESOTA (OCT. 22)	OHIO STATE (OCT. 29)	Indiana (Nov. 5)
Overall: 4-3	Overall: 7-0	Overall: 3-5
Big Ten: 1-3	Big Ten: 4-0	Big Ten: 1-4
This Week: host Rutgers	This Week: at Penn State	This Week: Idle
Last Week: L, 17-45, at Penn State	Last Week: W, 54-10, vs. Iowa	Last Week: L, 17-24, at Rutgers
GopherSports.com	OhioStateBuckeyes.com	IUHoosiers.com
MARYLAND (NOV. 12)	RUTGERS (NOV. 19)	Michigan State (NOV. 26)
Overall: 6-2	Overall: 4-3	Overall: 3-4
Big Ten: 3-2	Big Ten: 1-3	Big Ten: 1-3
This Week: Idle	This Week: at Minnesota	This Week: at Michigan
Last Week: W, 31-24, vs. Northwestern	Last Week: W, 24-17, vs. Indiana	Last Week: Idle
UMTerps.com	ScarletKnights.com	MSUSpartans.com

PENN STATE MEDIA SERVICES

FOOTBALL CONTACTS Greg Kincaid (Primary) Cell: 814-753-2910

Kris Petersen (James Franklin) Cell: 814-883-4581

Paul Marboe Cell: 814-777-7604

Matt Rudisill Cell: 610-844-7310 E-mail: grk5016@psu.edu Twitter: @GoPSUGreg

E-mail: kap18@psu.edu Twitter: @GoPSUKris

E-mail: prm5118@psu.edu Twitter: @pmarboe33

E-mail: mpr5529@psu.edu Twitter: @mrudy26

WEEKLY SCHEDULE

SUNDAY:

9 a.m. - Updated stats available at GoPSUsports.com.

MONDAY:

1:30 p.m. - Game Notes available at GoPSUsports.com.

TUESDAY:

12:30 p.m. - Penn State Weekly Press Conference James Franklin available for questions In-Person w/zoom.

TUESDAY-WEDNESDAY:

9 a.m. - 2 p.m. - Player Interviews

Selected players available interviews via Zoom. For information, please contact Greg Kincaid in PSU Strategic Communications.

WEDNESDAY:

Assoc. AD for Strategic Communications:

Strategic Communications Office:

Associate Director:

Assistant Directors:

Admin. Assistant:

Website:

Address:

Times TBA - Practice Availability Media can watch select periods of practice. James Franklin and one player will be available post-practice.

THURSDAY:

6:05 p.m. - "The Penn State Coaches Show Featuring James Franklin Presented by Pepsi" at The Field and broadcast live on the Penn State Sports Network and LionVision on GoPSUsports.com.

SATURDAY:

Postgame: James Franklin and selected players will be available immediately following the game.

Video/audio of Franklin's press conference, following home games, will be available via Penn State Football Media Central.

2022 PENN STATE FOOTBALL 3

BIG STANDINGS

	BIG	TEN	OVERALL						
EAST	W-L	%	W-L	%	AP	USA			
Michigan	4-0	1.000	7-0	1.000	1-0	1-0			
Ohio State	4-0	1.000	7-0	1.000	1-0	1-0			
PENN STATE	3-1	.750	6-1	.857	0-1	0-1			
Maryland	3-2	.600	6-2	.750	0-1	0-1			
Rutgers	1-3	.250	4-3	.571	0-1	0-1			
Michigan State	e 1-3	.250	3-4	.429	0-1	0-1			
Indiana	1-4	.200	3-5	.375	0-1	0-1			
WEST	W-L	%	W-L	%	AP	USA			
Illinois	3-1	.750	6-1	.857	0-0	0-0			
Purdue	3-2	.600	5-3	.625	1-0	1-0			
Nebraska	2-2	.500	3-4	.429	0-1	0-1			
Wisconsin	2-3	.400	4-4	.500	0-1	0-1			
Minnesota	1-3	.250	4-3	.571	0-2	1-1			
lowa	1-3	.250	3-4	.429	0-2	0-2			
Northwestern	1-3	.250	1-6	.143	0-1	0-1			

BIG TEN SCHEDULE (All Times Eastern)

Saturday, October 29 Obio State at Penn State*

Kris Petersen

Cristin Guiher

814-865-1757

GoPSUsports.com

101D Bryce Jordan Center,

University Park, Pa., 16802

Julia Beretta, Korey Blucas

Greg Kincaid, John Hanna, Chelsea Vielhauer

Pat Donghia, Aaron Gaberman, Matt Jackson,

Paul Marboe, Krista Pylant, Matt Rudisill

Ohio State at Penn State*, noon (FOX) Rutgers at Minnesota*, 2:30 p.m. (BTN) Illinois at Nebraska*, 3:30 p.m. (ABC) Northwestern at Iowa*, 3:30 p.m. (BTN) Michigan State at Michigan*, 7:30 p.m. (ABC)

Bye: Indiana, Maryland, Purdue, Wisconsin

BIG TEN MEDIA SERVICES

BIG TEN CONFERENCE RELEASE/STATISTICS: The Big Ten Conference football release, with standings and statistics, is available at www.bigten.org.

BIG TEN PLAYERS OF THE WEEK: The Big Ten Conference will be announcing Players of the Week every Monday during the season.

COLLEGEPRESSBOX.COM

collegepressbox is the official media website for Division I football. Access and download game notes, quotes, statistics, media guides, headshots, logos and more for all FBS schools, conferences, postseason games, awards and the College Football Playoff. For access, please register for an account at **collegepressbox.com/register**.

PENN STATE MEDIA CENTRAL

Notes, Flip Cards, Press Conference Video/Audio, etc. can be found by going to **gopsusports.com/fbmedia.**

MONDAY	TUESDAY	WEDNESDAY	THURSDAY	FRIDAY	SATURDAY	SUNDAY
Game Notes Available by 1:30 p.m. on GoPSUsports.com	James Franklin Press Conference 12:30 p.m. (ET) Player Zoom Conferences	Practice Availability & James Franklin & Player Post Practice Player Zoom Conferences	Assistant Coach Zoom Conference The Penn State Coaches Show Presented by Pepsi 6:05 p.m. GoPSUsports.com Penn State Sports Network	No Coach/Player Availability	Ohio State noon FOX/ Penn State Sports Network Beaver Stadium	Updated Statistics Available 9 a.m. GoPSUsports.com
			2022			

immediatel n, please Video/audio be available



FRANKLIN FILE

Born: February 2, 1972 Hometown: Langhorne, Pa. Wife: Fumi Daughters: Shola & Addison

Education:

Neshaminy High School, 1990 East Stroudsburg, 1995; B.S. in Psychology Washington State, 1999; M.A. in Educational Leadership

Playing Career:

East Stroudsburg; Quarterback, 1991-94

Coaching Experience

2014-pres.	Head Coach	Penn State
2011-13	Head Coach	Vanderbilt
2008-10	Asst HC/Off. Coord./QBs	Maryland
2006-07	Off. Coord./QBs	Kansas State
2005	Wide Receivers	Green Bay Packers
2000-04	Recruiting Coord./WRs	Maryland
1999	Wide Receivers	Idaho State
1998	Grad. Asst./Tight Ends	Washington State
1997	Wide Receivers	James Madison
1996	Grad. Asst./Secondary	East Stroudsburg
1995	Wide Receivers	Kutztown

CAREER RECORD

VANDERBILT

3 yrs	24-15	11-13	
2013	9-4	5-3	No. 20; BBVA Compass Bowl (W)
2012	9-4	4-4	No. 23; Music City Bowl (W)
2011	6-7	2-6	Liberty Bowl (L)
Year	Overall	Conf.	Final AP; Notes

PENN STATE

Year	Overall	Conf.	Final AP; Notes
2014	7-6	2-6	Pinstripe Bowl (W, OT)
2015	7-6	4-4	TaxSlayer Bowl (L)
2016	11-3	8-1	No. 7; Big Ten Champs, Rose Bowl (L)
2017	11-2	7-2	No. 8; Fiesta Bowl (W)
2018	9-4	6-3	No. 17; Citrus Bowl (L)
2019	11-2	7-2	No. 9; Cotton Bowl (W)
2020	4-5	4-5	
2021	7-6	4-5	Outback Bowl (L)
2022	6-1	3-1	
9 yrs	73-35	45-29	

CAREER

	Overall	Conf.	Bowls
12 yr:	s 97-50	56-42	Won 5, Lost 5

HEAD COACH JAMES FRANKLIN

CAREER AT A GLANCE

- Franklin was named the 16th head football coach in the storied history of the Nittany Lion program on January 11, 2014.
- Franklin is one of six current FBS head coaches to lead his teams to a bowl game in each of his first nine seasons as a head coach and one of
 nine to do so in 10 of their first 11 seasons.
- Franklin is one of four current Big Ten coaches (Ryan Day, Kirk Ferentz, Jim Harbaugh) to have won a Big Ten Championship and became the first African American head coach to win a Big Ten title after Penn State's 2016 victory.
- He owns a 97-50 career record with a winning record in nine of 11 seasons at the helm.
- Franklin has led his teams to three Top 10 finishes (3 at Penn State) and six Top 25 finishes (2 at Vanderbilt; 4 at Penn State).
- In the last six seasons under Franklin, Penn State is one of six teams to rank in the top 12 of the CFP final rankings at least four times, joining Ohio State, Alabama, Georgia, Clemson and Oklahoma.
- From 2016-19, Franklin led the Nittany Lions to three New Year's Six bowls 2016 (Rose), 2017 (Fiesta) and 2019 (Cotton), making Penn State one of eight teams to accomplish the feat during the four-year span. Penn State last went to three New Year's Six bowls in four years in 1980-83 (1980 Fiesta, 1982 Fiesta, 1983 Sugar).
- Franklin guided Penn State to back-to-back New Year's Six bowls in 2016 (Rose) and 2017 (Fiesta) for the first time since 1985 (Orange) and 1986 (Fiesta).
- From 2016-19, Franklin led Penn State to 42 wins, the most in program history for the Big Ten era, and 28 league wins, a program record.
- Franklin has 27 years of coaching experience at the collegiate and NFL level.
- In his first 11 years as a head coach, Franklin mentored 90 players who have gone on to the NFL ranks.
- Franklin is second all-time in winning percentage by an FBS African American head coach (minimum 80 wins) and is third in total wins.

NITTANY LIONS ON THE FIELD

- The Nittany Lions earned a New Year's Day bowl berth against Arkansas in the Outback Bowl in 2021. With wins over No. 12/15 Wisconsin
 and No. 22/20 Auburn, Penn State tallied two wins over ranked teams within the first three games of the season for the first time in program
 history. The Nittany Lion defense allowed just 17.3 points per game in 2021, good for sixth in the country.
- In 2020, with the emergence of young skill players on offense, true freshmen accounted for 1,486 of Penn State's 3,873 total yards (38 percent), marking a school record for most combined scrimmage yards by true freshmen in a single season.
- Penn State earned its third 11-win season in four years with an 11-2 record in 2019, including a win over No. 17 Memphis in the Goodyear Cotton Bowl Classic. The Nittany Lions posted their fourth-straight top 12 finish in the final CFP rankings, coming in 10th, and were ranked ninth in the final Associated Press and Amway Coaches polls to earn their 25th AP Top 10 finish. Franklin was a finalist for the Paul "Bear" Bryant National Coach of the Year award for the second time at Penn State (2016) and third time in his head coaching career.
- In 2018, the Nittany Lions posted their third-straight season with at least nine wins with a 9-4 overall record, earning a berth in the VRBO Citrus Bowl. Penn State finished No. 12 in the final CFP rankings and No. 17 in the Associated Press and Amway Coaches polls.
- Penn State climbed as high as No. 2 in the rankings in 2017 and appeared in a second-straight New Year's Six bowl, earning a 35-28 win
 over No. 11 Washington in the PlayStation Fiesta Bowl. At 11-2, the Nittany Lions earned back-to-back 11-win seasons for the fifth time in
 program history and first time since 2008 and 2009. Penn State finished the season No. 8 in the Associated Press and Amway Coaches polls
 and No. 9 in the final CFP rankings.
- Penn State surged in 2016, winning nine consecutive games en route to the Big Ten Championship, a Rose Bowl berth and an 11-3 overall record. Penn State finished the season ranked No. 5 in the College Football Playoff rankings and No. 7 in the Associated Press and Amway Coaches polls. It was Penn State's highest finish in the polls since 2005. The Lions claimed their fourth overall Big Ten Championship and first outright title since 1994 with a thrilling, 38-31 comeback win over Wisconsin in the Big Ten Championship Game. Franklin was honored as Sporting News National Coach of the Year and the Woody Hayes National Coach of the Year, as well as the Dave McLain Big Ten Coach of the Year.
- Franklin guided the Nittany Lions to a 7-6 record in 2015 and a berth in the TaxSlayer Bowl.
- Franklin's first season in 2014 was bookended with a pair of thrilling victories for the Nittany Lions. It began with a final-play 26-24 victory
 over UCF in Dublin, Ireland, in Penn State's first-ever international game and ended with a comeback, a 31-30 overtime win over Boston
 College in the New Era Pinstripe Bowl in Yankee Stadium. Franklin became just the third Penn State coach to lead the team to at least seven
 wins in his first season, joining Dick Harlow (1915) and Bill O'Brien (2012), and he guided the Nittany Lions to a 4-0 start, joining Harlow as
 the only first-year Penn State coaches to win their initial four games.

NITTANY LIONS IN THE CLASSROOM

- The Nittany Lions posted their first 1,000 single-year APR in program history in 2018-19, topping the previous high of 993 in 2014-15.
- Sean Clifford (2021) and Trace McSorley (2018) were selected as a National Football Foundation (NFF) Scholar-Athletes and finalists for the Campbell Trophy, known as the "Academic Heisman." They are the 18th and 19th Nittany Lions to be selected as an NFF Scholar-Athlete.
- In 2019, punter Blake Gillikin took home CoSIDA Academic All-America® first-team honors for the second-straight year to become the 12th two-time first-team selection in Penn State history. He graduated with a perfect 4.0 grade-point average in May.
- Gillikin's two first-team CoSIDA Academic All-America honors increase Penn State football's total to 67 honorees, which ranks second in Division I football history (FBS and FCS).
- Tyler Yazujian collected a berth on the CoSIDA Academic All-America® first team in 2016 after an appearance on the second team in 2015.
- A program-record 10 Nittany Lions were named 2020-21 Big Ten Distinguished Scholars, besting the previous mark of nine set a year earlier.

NITTANY LIONS IN THE COMMUNITY

- The Nittany Lions are active in the community, participating in activities such as Uplifting Athletes, THON, Pennsylvania Special Olympics Summer Games, State College Area Food Bank and Penn State Hershey Children's Hospital visits.
 - On June 15, 2020, Franklin was named to the Big Ten Anti-Hate and Anti-Racism Coalition.
- As part of the Cotton Bowl festivities in 2019, Franklin and his family made a \$10,000 financial commitment to the Dallas Children's Hospital.
- In August 2019, Franklin was named a Penn State University Renaissance Fund honoree, which awards outstanding community members for helping students in need.



BOWL GAMES AS A COACH

As an Assistant Coach:

 2010 Military Bowl
 UMD
 W
 .51-20

 2008 Humanitarian Bowl
 UMD
 W
 .42-35

 2006 Texas Bowl
 KSU
 L
 .37-10

 2002 Orange Bowl
 UMD
 L
 .56-23

 2004 Gator Bowl
 UMD
 W
 .41-7

 2002 Peach Bowl
 UMD
 W
 .30-3

As a Head Coach:

2022 Outback Bowl PSU L 24-	10
2019 Cotton Bowl PSU W 53-	39
2019 Citrus Bowl PSU L 27-	24
2017 Fiesta Bowl PSU W 35-	28
2017 Rose Bowl PSU L 52-4	49
2016 TaxSlayer Bowl PSU L 24-	17
2014 Pinstripe Bowl PSU W . 31-30 (OT)
2014 BBVA Compass Bowl VUW41-	24
2012 Music City Bowl VU W 38-2	24
2011 Liberty Bowl VU L 31-	24

COACHING HONORS

2019 Paul "Bear" Bryant Coach of the Year Finalist Sporting News National Coach of the Year 2016 Woody Hayes National Coach of the Year Maxwell Club Tri-State Coach of the Year College Sports Madness National Coach of the Year Eddie Robinson Coach of the Year Finalist Paul "Bear" Bryant Coach of the Year Finalist Associated Press Coach of the Year Finalist George Munger College Coach of the Year Semifinalist Big Ten Dave McClain Coach of the Year (media vote) Associated Press Big Ten Coach of the Year Athlon Sports Big Ten Coach of the Year ECAC Division I FBS Coach of the Year The Dodd Trophy Coach of the Week. (Oct. 24) 2012 Paul "Bear" Bryant Coach of the Year Finalist

ALL-AMERICANS AS A HEAD COACH

2021	Jaquan Brisker 2nd Team	2017
	Arnold Ebiketie 2nd Team	
	Jordan Stout 2nd Team	2016
	Jahan Dotson 3rd Team	2015
2019	Micah Parsons . 1st Team (Consensus)	2014
	Pat Freiermuth 2nd Team	2013
		2012

2017	Saquon Barkley1st Team (Consensus)
	Mike Gesicki 2nd Team
2016	Saquon Barkley3rd Team
2015	Carl Nassib1st Team (Consensus)
2014	Mike Hull 2nd Team
2013	Jordan Matthews1st Team
2012	Jordan Matthews3rd Team
2011	Casey Hayward 2nd Team

2022 PENN STATE FOOTBALL 5

AWARD WINNERS AS A HEAD COACH

2021 2020 2019 2017	Pat Freiermuth	Eddleman-Fields Big Ten Punter of the Year
2016		Graham-George Big Ten Offensive Player of the Year Ameche-Dayne Big Ten Running Back of the Year Chicago Tribune Silver Football Award Vlade Award
2015		Rotary Lombardi Award Ted Hendricks Award Lott IMPACT Award CBS Sports National Defensive Player of the Year Nagurski-Woodson Big Ten Defensive Player of the Year Allstate AFCA Good Works Teams
2014	Mike Hull	Butkus-Fitzgerald Big Ten Linebacker of the Year

NFL DRAFT PICKS

As a H	lead Coach:				
2022	Jahan Dotson 1	16 .Commanders	2017	Zach Cunningham (V)2	57 Texans
	Arnold Ebiketie2	38 Falcons		Chris Godwin 3	84 Buccaneers
	Jaquan Brisker 2	48 Bears		Will Holden (V)5	157 Cardinals
	Brandon Smith4	120Panthers	2016	Austin Johnson2	43 Titans
	Jordan Stout4	130Ravens		Christian Hackenberg 2	51 Jets
	Tariq Castro-Fields6	22149ers		Carl Nassib 2	65Browns
	Rasheed Walker7	249Packers		Anthony Zettel6	202Lions
	Jesse Luketa7	256 Cardinals		Jordan Lucas6	204Dolphins
2021	Micah Parsons 1	12Cowboys		Stephen Weatherly (V)7	227 Vikings
	Odafe "Jayson" Oweh 1	31 Ravens	2015	Donovan Smith 2	34 Buccaneers
	Pat Freiermuth2	55 Steelers		Adrian Amos5	142 Bears
	Shaka Toney 7	246 WFT		Jesse James5	160 Steelers
	Michal Menet 7	247 Cardinals	2014	Jordan Matthews2	42 Eagles
	Will Fries7	248 Colts		Wesley Johnson 5	173 Steelers
2020	Yetur Gross-Matos 2	38 Panthers		Andre Hal 7	216 Texans
	KJ Hamler2	46 Broncos	2013	Zac Stacy5	160 Rams
	John Reid 4	141 Texans		Ryan Seymour 7	220. Seahawks
	Cam Brown6	183Giants	2012	Casey Hayward2	62 Packers
	Robert Windsor 6	193 Colts		Tim Fugger7	214 Colts
2019		53Eagles	(V) - I	ndicates Franklin coached NFL	Draft pick while
	Connor McGovern 3	90Cowboys	at Var	nderbilt.	,
	Shareef Miller4	138Eagles			
	Amani Oruwariye5	146Lions	Acan	Assistant Coach:	
	Trace McSorley6	197Ravens	2011	Torrey Smith	58 Ravens
	Nick Scott	243 Rams	2011	Da'Rel Scott	211Giants
2018	Saquon Barkley1	2Giants	2010	Bruce Campbell 4	106Raiders
	Mike Gesicki 2	42 Dolphins	2009	Darrius Heyward-Bey 1	7Raiders
	Oren Burks (V) 3	88 Packers	2007	Josh Freeman1	17 Buccaneers
	Troy Apke 4	109Redskins		Jaimie Thomas	236 Colts
	DaeSean Hamilton4	113 Broncos		Dan Gronkowski	255Lions
	Marcus Allen5	148 Steelers	2008	Jordy Nelson2	36Packers
	Christian Campbell 6	182 Cardinals	2000	Yamon Figurs	74 Ravens
			200/	Thomas Clayton	18649ers
					100

ALL-CONFERENCE SELECTIONS AS A HEAD COACH

2021	Jaquan Brisker 1st Jahan Dotson 1st (WR) HM (RS)	Mike Miranda Jaquan Brisker Jahan Dotson 3n	3rd	Sean CliffordHM Will FriesHM Blake GillikinHM		Garrett TaylorHM Robert WindsorHM		Garrett Sickels 2nd Mike Gesicki 2nd Evan Schwan 3rd		Sam Ficken2nd DaeSean Hamilton 2nd Adrian AmosHM
	Arnold Ebiketie 1st		(RS)	Michal MenetHM	2017	Marcus Allen 1st		Jason Cabinda3rd		Deion BarnesHM
	Jordan Stout 1st (P)	Michal Menet	3rd	Jan JohnsonHM		Saquon Barkley 1st		Marcus Allen3rd		Jesse JamesHM
	HM (K)	Joey Porter Jr	3rd	Jake PinegarHM		(RB & RS)		Chris Godwin3rd		Austin JohnsonHM
	Ellis Brooks2nd	Rasheed Walker.	3rd	John ReidHM		Mike Gesicki 1st		Brandon BellHM		Jordan LucasHM
	PJ Mustipher2nd	Lamont Wade	3rd	Garrett TaylorHM		Jason Cabinda2nd		Parker CothrenHM		Angelo MangiroHM
	Ji'Ayir Brown3rd	Tariq Castro-Field	sHM	Lamont WadeHM		Blake Gillikin 2nd		Brian GaiaHM		Trevor WilliamsHM
	Jesse Luketa3rd	PJ Mustipher	HM			DaeSean Hamilton 2nd		Blake GillikinHM	2013	Kenny Ladler 1st
	Joey Porter Jr3rd	Antonio Shelton	HM 201	8 Amani Oruwariye 1st		Trace McSorley 2nd		John ReidHM	2015	Jordan Matthews 1st
	Brandon Smith 3rd	Brandon Smith	HM	Yetur Gross-Matos 1st		Amani Oruwariye 2nd	2015	Carl Nassib 1st		Andre Hal2nd
	Rasheed Walker3rd			Trace McSorley 2nd		DeAndre Thompkins 2nd	2015	Saguon Barkley 2nd		Wesley Johnson2nd
	Tariq Castro-FieldsHM	2019 Yetur Gross-Mate		Miles Sanders 2nd		Ryan Bates3rd		Chris Godwin		,
	Sean CliffordHM	Micah Parsons		Ryan Bates3rd		Shareef Miller3rd		Austin Johnson2nd	2012	Jordan Matthews 1st
	Curtis JacobsHM	Pat Freiermuth		Connor McGovern3rd		Troy ApkeHM		Anthony Zettel 3rd		Richard Kent2nd
	Mike MirandaHM	Steven Gonzalez		Shareef Miller3rd		Christian CampbellHM		Marcus AllenHM		Zac Stacy 2nd
	Juice ScruggsHM	KJ Hamler2n		Pat FreiermuthHM		Curtis CothranHM		Jason CabindaHM		
	Brenton Strange HM		A (RS)	Steven Gonzalez HM		Parker CothrenHM		Grant HaleyHM	2011	Tim Fugger2nd
		Shaka Toney		KJ HamlerHM		Grant HaleyHM		DaeSean Hamilton HM	2011	Casey Hayward 2nd
2020	Pat Freiermuth 1st	Cam Brown		(WR & RS)		Juwan JohnsonHM		Trevor WilliamsHM		Zac Stacy2nd
	Jayson Oweh 1st	Tariq Castro-Field		Micah ParsonsHM	2016	Saquon Barkley 1st				,
	Shaka Toney 1st	Robert Windsor .		John ReidHM	2010	Tyler Davis 1st	2014	Mike Hull 1st		HM - honorable mention
	Will Fries2nd	Journey Brown	HM	Nick ScottHM		Trace McSorley2nd		Anthony Zettel 1st		



STATISTICAL HIGHS & LOWS UNDER JAMES FRANKLIN

Total Offonco Highs

IULAI UII	ense nigns
673	Idaho, 2019
643	Kent State, 2018
619	at Maryland, 2019
609	Nebraska, 2017
599	lowa, 2016
591	at Illinois, 2018
580	Illinois, 2020
579	at lowa, 2017
572	Ohio, 2022
569	Akron, 2017

Total Offense Lows

180	at Temple, 2015
186	at Michigan, 2018
191	at Michigan, 2016
207	Michigan, 2015
214	at Michigan, 2014
219	Maryland, 2014
227	at Ohio State, 2019
227	Illinois, 2021
233	Michigan State, 2014
240	Ohio State, 2014
	,

First Down Highs

Idaho, 2019
Nebraska, 2017
Ball State, 2021
at Illinois, 2018
Maryland, 2019
Maryland, 2020
Nebraska, 2020
at lowa, 2017
Maryland, 2016
Maryland, 2017
Maryland, 2018
Illinois, 2020

First Down Lows

	· · · ·
9	at Temple, 2015
10	. at Michigan, 2022
11	at Michigan, 2018
11	at Wisconsin, 2021
12	Army, 2015
12	at Michigan, 2016
13	Ohio State, 2016
14	Northwestern, 2014
14	at Ohio State, 2015
14	Michigan, 2015
14	Pittsburgh, 2017
14	Michigan State, 2018
14	Buffalo, 2019
14	Michigan, 2019
	Illinois, 2021

Rushing Yardage Highs

396	vs. Memphis, 2019
387	at Illinois, 2018
372	Maryland, 2016
359	lowa, 2016
340	at Rutgers, 2016
331	Idaho, 2019
	Rutgers, 2015
310	Maryland, 2018
297	Kent State, 2018
295	at lowa, 2017

Rushing Yardage Lows

16	Ohio State, 2014
33	at Ohio State, 2021
38	Michigan State, 2014
39	Indiana, 2017
42	Maryland, 2014
	Ohio State, 2020
48	at Maryland, 2015
50	Northwestern, 2014
50	at Wisconsin, 2021
51	vs. Wisconsin, 2016

PENN STATE

Rushing Attempts Highs	
62 Maryland, 2016	
58 Northwestern, 2022	
57 at Rutgers, 2020	
53lowa, 2019	
53vs. Memphis, 2019	
53 Illinois, 2020	
52lowa, 2016	
52at Indiana, 2020	
52at Nebraska, 2020	
51at lowa, 2017	
51at Illinois, 2018	

Rushing Attempts Lows

	needing to homo
18	at Wisconsin, 2021
22	Michigan State, 2014
22	
22	at Michigan, 2022
24	Pittsburgh, 2017
24	Georgia State, 2017
24	Buffalo, 2019
25	Northwestern, 2014
26	Michigan State, 2021
27	at Temple, 2015
27	Ohio State, 2020

Passing Yardage Highs

454	vs. UCF, 2014
	Villanova, 2021
421	at Maryland, 2019
401	at Michigan State, 2017
394	at Ohio State, 2021
386	Michigan State, 2016
384	vs. Wisconsin, 2016
371	vs. Boston College, 2014
363	at Maryland, 2021
	Georgia State, 2017
	<i>J</i> , ,

Passing Yardage Lows

russing	luluuge Lows
81	vs. Rutgers, 2019
93	at Illinois, 2014
103	at Temple, 2015
112	Temple, 2014
118	at Michigan, 2018
120	at Ohio State, 2015
121	at Michigan, 2016
128	Buffalo, 2015
128	at Ohio State, 2019
133	at Rutgers, 2020
133	vs. Memphis, 2019

Passing Attempt Highs

57	Maryland, 2020
52	at Ohio State, 2021
50	Ohio State, 2014
50	vs. Boston College, 2014
48	at Iowa, 2017
48	at Michigan State, 2017
47	vs. UCF, 2014
47	at Michigan State, 2015
47	at Maryland, 2021
46	Northwestern, 2014
46	at lowa, 2021

Passing Attempt Lows

13	at Ohio State, 2015
15	vs. Rutgers, 2019
16	at Illinois, 2014
17	at Michigan, 2018
18	lowa, 2016
19	Rutgers, 2015
19	Army, 2015
19	Maryland, 2016
20	at Ilĺinois, 2018
20	vs. Memphis, 2019
	Northwestern, 2022

Passin	g Completion Highs
35	at Ohio State, 2021
34	. vs. Boston College, 2014
32	vs. UCF, 2014
32	vs. Washington, 2014
31	Ohio Štate, 2014
31	at lowa, 2017
31	Ohio, 2022
29	at Northwestern, 2017
29	at Maryland, 2019
29	Auburn, 2021

Passing Completion Lows

7	at Ohio State, 2015
8	at Illinois, 2014
8	Ohio State, 2016
8	at Michigan, 2018
8	vs. Rutgers, 2019
10	Rutgers, 2015
10	Army, 2015
10	
10	
10 10	Maryland, 2016
10 10 11	Maryland, 2016 . Northwestern, 2022
10 10 11 11	Maryland, 2016 Northwestern, 2022 at Temple, 2015
10 10 11 11 11	Maryland, 2016 . Northwestern, 2022

Scoring Hi

79	Idaho, 2019
66	at Maryland, 2017
63	Kent State, 2018
63	at Illinois, 2018
62	Purdue, 2016
59	at Maryland, 2019
56	Georgia State, 2017
56	Nebraska, 2017
56	Illinois, 2020
53	vs. Memphis, 2019

Scoring Lows

6	Northwestern, 2014
7	at Michigan, 2018
10	Michigan State, 2014
10	at Temple, 2015
10	at Ohio State, 2015
10	at Michigan, 2016
10	vs. Arkansas, 2021
13	at Rutgers, 2014
13	at Michigan, 2014
13	at Indiana, 2014

2

	FIRST L
ighs	33
Idaho, 2019	32
at Maryland, 2017	31
Kent State, 2018	29
at Illinois, 2018	29
Purdue, 2016	28
at Maryland, 2019	27
. Georgia State, 2017	27
Nebraska, 2017	27
Illinois, 2020	26
vs. Memphis, 2019	26
	26
	26

6	Northwestern, 2014
7	at Michigan, 2018
10	Michigan State, 2014
10	at Temple, 2015
10	at Ohio State, 2015
10	at Michigan, 2016
10	vs. Arkansas, 2021
13	at Rutgers, 2014
13	at Michigan, 2014
13	at Indiana, 2014

ffense Highs
vs. USC, 2016
at Michigan, 2022
at Indiana, 2018
vs. Memphis, 2019
at Ohio State, 2017
Ohio State, 2020
at Michigan, 2016
at Michigan State, 2017
Minnesota, 2016
at Ohio State, 2021
vs. Maryland, 2015
Nebraska, 2017

Total Offense Lows

iotal offe	IISC LOWS
37	at Rutgers, 2016
104	Purdue, 2019
28	at Maryland, 2019
145	İdaho, 2019
159	Akron, 2017
160	Rutgers, 2021
67	Illinois, 2015
94	Maryland, 2014
200	Rutgers, 2017
205	at Rutgers, 2020
	-

First Down Highs

33	vs. USC, 2016
32	at Indiana, 2018
31	Minnesota, 2016
29	at Wisconsin, 2021
29	at Maryland, 2021
28	at Michigan, 2022
27	at Ohio State, 2017
27	at Ohio State, 2019
27	vs. Memphis, 2019
26	Michigan State, 2016
26	at Illinois, 2018
26	Michigan, 2019
26	Illinois, 2021
26	at Purdue, 2022

First Down Lows

2022

THEOWIN	LOWS
5	at Rutgers, 2016
5	Idaho, 2019
8	Temple, 2014
8	Purdue, 2019
10	Rutgers, 2017
10	. at Maryland, 2019
10	Rutgers, 2021
11	vs. UCF, 2014
11	Maryland, 2016
11	at lowa, 2017
11	. at Maryland, 2017

Rushing Yardage Highs

418	. at Michigan, 2022
357	Illinois, 2021
353	vs. Arkansas, 2021
341	at Pitt, 2016
326	at Michigan, 2016
315	at Ohio State, 2015
285 v	s. Boston College, 2014
261	Army, 2015
259	at Michigan, 2018
245	at Pittsburgh, 2018
245	at Illinois, 2018

Puching Vardage Lowe

-19	Purdue, 2019
3	UMass, 2014
4	Idaho, 2019
24	vs. UCF, 2014
24	Pittsburgh, 2019
30	lowa, 2016
JU	IOwa, 2010
	Northwestern, 2022
31	
31 . 33	Northwestern, 2022
31 33 37	Northwestern, 2022

OPPONENTS Rushing Attempts Highs

Rushi	ng Attempts Highs
67	Illinois, 2021
61	at Ohio State, 2019
58	Buffalo, 2019
58	at Wisconsin, 2021
58	vs. Arkansas, 2021
57	Ohio State, 2014
56	at Pitt, 2016
	Army, 2015
	at Rutgers, 2018
55	at Michigan, 2022

Rushing Attempts Lows

20	Temple, 2014
22	at Purdue, 2022
23	at lowa, 2017
23Cei	ntral Michigan, 2022
24	Indiana, 2021
25	Akron, 2014
25	at Maryland, 2017
	Pittsburgh, 2019
26	Purdue, 2016
26	lowa, 2016
26	Nebraska, 2017
26	vs. Washington, 2017
26	at Indiana, 2020
26	Ball State, 2021
26	Villanova, 2021
26	Ohio, 2022

Passing Yardage Highs

	,
479	vs. Memphis, 2019
453	vs. USC, 2016
400	at Michigan State, 2017
399	Nebraska, 2017
372	Pittsburgh, 2019
	Indiana, 2019
371	at Maryland, 2021
	at Purdue, 2022
	at Indiana, 2016
	at Minnesota, 2019

Passing Yardage Lows

rassing	ialaage sons
32	Army, 2015
38	Illinois, 2021
43	Rutgers, 2017
46	at Rutgers, 2018
48	at Rutgers, 2016
55	at Pittsburgh, 2018
60	Wisconsin, 2018
68	at Indiana, 2014
68	at Maryland, 2019
74	Ohio State, 2014

Passing Attempt Highs

60	at Purdue, 2022
58	at Maryland, 2021
56	at Michigan State, 2017
55	Purdue, 2016
55	at Indiana, 2018
54	vs. USC, 2016
53	Michigan State, 2018
53	vs. Memphis, 2019
52Ce	ntral Michigan, 2022
51	Pittsburgh, 2019
	-

Passing Attempt Lows

1 Army, 2015
15at Pitt, 2016
15vs. Kentucky, 2018
16 Maryland, 2016
16 at Rutgers, 2018
17 at Rutgers, 2016
17at Michigan, 2018
18at Pittsburgh, 2018
19 Ohio State, 2014
19 at Ohio State, 2015

Passing Completion Highs

41	at Maryland, 2021
36	Purdue, 2016
35	at Indiana, 2018
35	Pittsburgh, 2019
	vs. UŠC, 2016
33	
33	at Michigan State, 2017
	vs. Memphis, 2019
31	Indiana, 2019
30	at Purdue, 2022

Passing Completion Lows

1	Army, 2015
	at Rutgers, 2018
7	at Rutgers, 2016
7	Rutgers, 2017
8	Illinois, 2020
8	Illinois, 2021
9	at Pittsburgh, 2018
9	Wisconsin, 2018
9	vs. Kentucky, 2018
9	Minnesota, 2022
1	

Scoring Highs

55at Michigan State, 2015
52 vs. USC, 2016
49at Michigan, 2016
44Nebraska, 2017
42at Pitt, 2016
42at Michigan, 2018
41lowa, 2020
41 at Michigan, 2022
39 at Ohio State, 2017
39vs. Memphis, 2019

Scoring Lows

0	Illinois, 2015
0	at Rutgers, 2016
0	Akron, 2017
0	Georgia State, 2017
0	at Maryland, 2019
0	Indiana, 2021
0	Rutgers, 2021
	Rutgers, 2015
3	Akron, 2014
3	at Maryland, 2017
3	Maryland, 2018

SERIES NOTES

HEAD COACH RYAN DAY

- Ryan Day became the 25th head football coach at Ohio State on Jan. 2, 2019.
- Day is in his fourth full season with a career record of 41-4, a 27-1 mark in Big Ten Conference games, and two Big Ten Championships and two College Football Playoff appearances.
- A QB coach for the San Francisco 49ers in 2016 under Chip Kelly and in 2015 for the Philadelphia Eagles under Kelly, Day is in his fourth season overall at Ohio State and his 19th season as a coach in the NFL or collegiate ranks. He was Ohio State's offensive coordinator and quarterbacks coach from 2017-18.
- Day was a three-year starting quarterback at New Hampshire when Chip Kelly was offensive coordinator and quarterbacks coach, graduating in 2002.

SCOUTING THE BUCKEYES

- Ohio State is 7-0 overall and 4-0 in Big Ten play this season.
- Six of Ohio State's first seven games have been played at home.
- The Buckeyes are coming off a 54-10 win over lowa.
- On offense, Ohio State ranks second in the nation in scoring (49.6 ppg), fourth in total offense (517.4 ypg), 15th in passing offense (312.6) and 21st in rushing offense (204.9). The Buckeyes are eighth in the country in third down conversion percentage (52.4).
- QB C.J. Stroud paces the FBS in passing efficiency (203.9) and passing touchdowns (28). He sits 13th in completion percentage (70.0), 17th in passing yards per game (289.0) and 19th in total passing yards (2,023), while holding third in yards per completion (15.21).
- RB Miyan Williams ranks third in the country averaging 6.97 yards per carry and 14th in rushing touchdowns (9).
- WR Emeka Egbuka ranks ninth in the FBS in receiving yards per game (105.0), while WR Marvin Harrison Jr. ranks 25th (85.4). Harrison Jr. is second in the country in receiving TDs (10), while Egbuka is eighth (7).
- On defense, Ohio State is fifth in the FBS in scoring defense (14.9), second in total defense (239.9), third in passing defense (149.0) and eighth in rushing defense (90.9). OSU is also second in the nation in third down conversion percentage defense (24.5).
- LB Tommy Eichenberg is sixth in the Big Ten averaging 8.1 tackles per game.

TOP PERFORMANCES - PENN STATE

Rushing	
Trace McSorley	25 for 125 yds ('18
Saquon Barkley	26 for 194 yds ('15
Eric McCoo	22 for 211 yds ('99
Curtis Enis	23 for 211 yds, 1 TD ('97
Passing	
Sean Clifford	35-of-52, 361 yds, 1 TD ('21
Sean Clifford	18-of-30, 281 yds, 3 TD ('20
Trace McSorley	16-of-32, 286 yds, 2 TD ('18
Christian Hackenberg	31-of-49, 224 yds, 1 TD ('14
Matt McGloin	27-of-45, 327 yds, 2 TD ('12
Zack Mills	17-of-32, 280 yds, 2 TD ('01
Kerry Collins	19-of-23, 265 yds ('94
Receiving	
Jahan Dotson	11 for 127 yds ('21
Parker Washington	9 for 108 yds ('21
Jahan Dotson	8 for 144 yds, 3 TD ('20
KJ Hamler	4 for 138 yds, 1 TD ('19
DaeSean Hamilton	14 for 126 yds ('14
Allen Robinson	12 for 173 yds, 1 TD ('13
Graham Zug	7 for 96 yds ('09
Bobby Engram	6 for 102 yds, 1 TD ('94

TOP PERFORMANCES - OHIO STATE

Rushina		2002
TreVeyon Henderson	28 for 152 yds, 1 TD ('21)	2003
Master Teague III	23 for 110 yds, 1 TD ('20)	2004
J.K. Dobbins	36 for 157 yds, 2 TD ('19)	2005
Ezekiel Elliott	27 for 153 yds, 1 TD ('15)	2006
J.T. Barrett	11 for 106 yds, 2 TD ('15)	2007
Ezekiel Elliott	26 for 119 yds, 1 TD ('14)	2008
Braxton Miller	25 for 134 yds, 2 TD ('12)	2009
Dan Herron	21 for 190 yds, 1 TD ('10)	2010*
Jeff Logan	25 for 160 yds ('76)	2010
		2012
Passing		
C.J. Stroud	22-of-34, 305 yds, 1 TD ('21)	2013
Justin Fields	28-of-34, 318 yds, 4 TD ('20)	2014
Dwayne Haskins	22-of-39, 270 yds, 3 TD ('18)	2015
J.T. Barrett	33-of-39, 328 yds, 4 TD ('17)	2016
Joe Germaine	29-of-43, 378 yds, 2 TD ('97)	2017
		2018
Receiving		
Garrett Wilson	11 for 111 yds ('20)	2019
Chris Olave	7 for 120 yds, 2 TD ('20)	2020
David Boston	14 for 153 yds, 1 TD ('97)	2021
Terry Glenn	9 for 175 yds, 2 TD ('95)	*Win for Ohio St

2022 PENN STATE FOOTBALL 7

SERIES RECORD

Penn State and Ohio State first met in 1912 and met a total of eight times before Penn State joined the Big Ten for the 1993 season. The two teams have met annually since. The Buckeyes hold a 23-14 lead in the series, and a 9-6 lead in Happy Valley.

Three of the last six games have been decided by three or less points with two matchups coming down to one point.

Year	Site	Result
1912	Away	Penn State, 37-0
1956	Away	Penn State, 7-6
1963	Away	Penn State, 10-7
1964	Away	Penn State, 27-0
1975	Away	Ohio State, 17-9
1976	Home	Ohio State, 12-7
1978	Away	Penn State, 19-0
1980	Away	Penn State, 31-19
1993	Away	Ohio State, 24-6
1994	Home	Penn State, 63-14
1995	Home	Ohio State, 28-25
1996	Away	Ohio State, 38-7
1997	Home	Penn State 31-27
1998	Away	Ohio State, 28-9
1999	Home	Penn State, 23-10
2000	Away	Ohio State, 45-6
2001	Home	Penn State, 29-27
2002	Away	Ohio State, 13-7
2003	Home	Ohio State, 21-20
2004	Away	Ohio State, 21-10
2005	Home	Penn State, 17-10
2006	Away	Ohio State, 28-6
2007	Home	Ohio State, 37-17
2008	Away	Penn State, 13-6
2009	Home	Ohio State, 24-7
2010*	Away	Ohio State, 34-14
2011	Away	Penn State, 20-14
2012	Home	Ohio State, 35-23
2013	Away	Ohio State, 63-14
2014	Home	Ohio State, 31-24 (20T)
2015	Away	Ohio State, 38-10
2016	Home	Penn State, 24-21
2017	Away	Ohio State, 39-38
2018	Home	Ohio State, 27-26
2019	Away	Ohio State, 28-17
2020	Home	Ohio State, 38-25
2021	Away	Ohio State, 33-24
*Win for Ohi	o State vacated	

LAST MEETING NO. 20/17 PENN STATE SUFFERS ROAD LOSS TO NO. 5 OHIO STATE

The No. 20/17 Penn State football team fell to No. 5/5 Ohio State, 33-24, in a road contest at Ohio Stadium. In a primetime slugfest, the Nittany Lions and Buckeyes combined for 860 yards of total offense.

Penn State quarterback Sean Clifford completed 35 passes on the night for 361 yards and a touchdown. The Nittany Lions had a pair of 100-yard receivers as Jahan Dotson tallied 11 catches for 127 yards and Parker Washington had nine catches for 108 yards. Dotson also recorded his first career rushing touchdown, scoring on a 2-yard run in the second quarter.

[^] Penn State's defense showed their grit, holding Ohio State to just one red zone touchdown on six opportunities.

Ohio State quarterback C.J. Stroud completed 22-of-34 passes for 305 yards and a touchdown. The Buckeyes leaned on freshman running back TreVeyon Henderson to put the game away in the second half. He totaled 152 yards on 28 carries with a rushing touchdown.

The Nittany Lions got on the board first, going 89 yards on 13 plays en route to the game's first touchdown. Sean Clifford capped it off with a 5-yard touchdown pass to Brenton Strange. The drive was highlighted by a 32-yard catch-and-run from Clifford to Washington.

Penn State's red zone defense would hold Ohio State to a field goal on the ensuing drive, as the Buckeyes got on the board with a 35-yard field goal by Noah Ruggles.

Ohio State took its first lead in the closing minutes of the second when Stroud found Chris Olave for a 37-yard score to put OSU ahead, 10-7.

The Buckeye defense forced a turnover to extend the lead on the ensuing drive on a 53-yard scoop-and-score by Jerron Cage.

Penn State cut the deficit back to one possession going into the half with a 47yard field goal by Jordan Stout.

The Nittany Lions evened the score on their first drive of the second half, finishing off a 75-yard scoring drive with Jahan Dotson's first career touchdown rush.

Penn State's defense recorded another trademark goal line stop, forcing Ohio State into a Ruggles' 23-yard field goal. Ohio State extended the lead as TreVeyon Henderson scored on a 1-yard rush.

The Nittany Lions pulled within three, 27-24, on a 1-yard touchdown run by Kevvone Lee.

The Buckeyes hit two field goals on red-zone possessions to close out the game.



TEAM	STATIS:	ГICS
	PSU	OSU
First Downs	27	22
Rushing Yards	33	161
Passing Yards	361	305
Passing (C-A-Int)	35-52-1	22-34-0
Total Offense	394	466
Plays	81	68
Fumbles (#-Lost)	2-2	1-1
Penalties (#-Yards)	7-56	10-74
Possession Time	29:50	30:10
3rd-Down Conv.	11-18	5-14
Red Zone	3-3	5-6
Touchdowns	3	3
Field goals	1	4

GAME LEADE	RS * Top performers from	each school based on yardage.	
PENN STATE		OHIO STATE	
Passing		Passing	
Sean Clifford	35-of-52 for 361 yds, 1 TD/1 INT	C.J. Stroud	22-of-34 for 305 yds 1 TD/0 INT
Rushing		Rushing	
John Lovett	13 for 20 yds	TreVeyon Henderson	28 for 152 yds, 1 TD
Noah Cain	5 for 13 yds	Miyan Williams	3 for 5 yds
Receiving		Receiving	
Jahan Dotson	11 for 127 yds	Garrett Wilson	7 for 82 yds
Parker Washington	9 for 108 yds	Jaxon Smith-Njigba	6 for 97 yds
Tackles (U-A-Total)		Tackles (U-A-Total)	
Brandon Smith	4-4-8	Ronnie Hickman	6-8-14
Ji'Ayir Brown	6-1-7	Marcus Williamson	5-1-6

2022



PENN STATE VS. BIG TEN

PENN STATE VS. BIG TEN

- Penn State is 39-19 in the Big Ten since 2016.
- PSU won 13 consecutive games against Big Ten opponents from 2016-17, breaking its record of 12 from 1993-94.
- Penn State owns a 233-116-3 mark against Big Ten Conference teams since the Nittany Lions first opposed Ohio State in 1912.
- The Nittany Lions began play as a member of the Big Ten Conference in 1993 and have a 149-92 mark.
- Penn State played 109 games vs. the current Big Ten alignment when either or both Penn State itself (prior to 1993) or the opponent (Nebraska prior to 2011; Maryland and Rutgers prior to 2014) was not yet a member of the Big Ten. The Nittany Lions went 80-26-3 in those games.

Opponent	Record	1st	Last
		Meeting	Meeting
Illinois	20-6	1954	2021
Indiana	23-2	1993	2021
lowa	17-14	1930	2021
Maryland	41-3-1	1917	2021
Michigan	10-16	1993	2022
Michigan State	17-18-1	1914	2020
Minnesota	10-6	1993	2022
Nebraska	8-10	1920	2020
Northwestern	15-5	1993	2022
Ohio State	14-23	1912	2021
Purdue	16-3-1	1951	2022
Rutgers	30-2	1918	2020
Wisconsin	11-9	1953	2021
Id indicator 2022 of	nonont		

Bold indicates 2022 opponent

WINNING THE WEST

- Penn State is 18-8 against the Big Ten West Division since it was formed in 2014.
- Penn State had a 12-game winning streak against the Big Ten West snapped at Minnesota in 2019.

Penn State vs. the Big Ten West Division (Est. 2014)			
Date	Opponent	Result	
Sept. 27, 2014	Northwestern	L, 6-29	
Nov. 22, 2014	at Illinois	L, 14-16	
Oct. 31, 2015	Illinois	W, 39-0	
Nov. 7, 2015	at Northwestern	L, 21-23	
0ct. 1, 2016	Minnesota	W, 29-26 (OT)	
Oct. 29, 2016	at Purdue	W, 62-24	
Nov. 5, 2016	lowa	W, 41-14	
Dec. 3, 2016	vs. No. 6 Wisconsin (B1G Championsh	ip) W, 38-31	
Sept. 23, 2017	at lowa	W, 21-19	
0ct. 7, 2017	at Northwestern	W, 31-7	
Nov. 18, 2017	Nebraska	W, 56-44	
Sept. 21, 2018	at Illinois	W, 63-24	
Oct. 27, 2018	No. 18 Iowa	W, 30-24	
Nov. 10, 2018	Wisconsin	W, 22-10	
0ct. 5, 2019	Purdue	W, 35-7	
Oct. 12, 2019	at No. 17 Iowa	W, 17-12	
Nov. 9, 2019	at No. 13 Minnesota	L, 26-31	
Nov. 14, 2020	at Nebraska	L, 23-30	
Nov. 21, 2020	lowa	L, 21-41	
Dec. 19, 2020	Illinois	W, 56-21	
Sept. 4, 2021	at No. 12 Wisconsin	W, 16-10	
Oct. 9, 2021	at No. 3 Iowa	L, 20-23	
0ct. 23, 2021	Illinois L	, 18-20 (9 OT)	
Sept. 1, 2022	at Purdue	W, 35-31	
Oct. 1, 2022	Northwestern	W, 17-7	
Oct. 22, 2022	Minnesota	W, 45-17	

MILESTONE WATCH

- Kaytron Allen is 104 yards shy of 500 career rushing yards.
- Barney Amor is 22 yards shy of 4,000 career punting yards.
- **Theo Johnson** is 137 yards shy of 500 career receiving yards.
- KeAndre Lambert-Smith is 237 yards shy of 1,000 career receiving yards.
- Jake Pinegar is 5 points shy of 300 career points.
- Parker Washington is 303 yards shy of 2,000 career receiving yards.

TEAM NOTES

BIG NOON KICKOFF

- Penn State will host Big Noon Kickoff, FOX's college football pregame show, live from University Park for the first time ever on Saturday.
- The broadcast will begin at 10 a.m. and lead up to kickoff between the Nittany Lions and Buckeyes at noon.
- The crew of Rob Stone, Reggie Bush, Matt Leinart, Brady Quinn and Urban Meyer will be live ahead of the meeting, while the in-game crew of Gus Johnson, Joel Klatt and Jenny Taft will call the action.

STORIED PROGRAMS MEET

- Penn State and Ohio State both rank among the top-10 programs in winning percentage and total victories in NCAA history.
- Four of the top-10 winningest programs, by total wins and winning percentage, in NCAA history are from the Big Ten.
- Penn State sits No. 7 in all-time victories (915) and No. 9 in winning percentage (.687).
- Ohio State sits tied-second with 949 all-time victories and No. 1 with an all-time winning percentage of .733.
- The Nittany Lions and Buckeyes are also among the most ranked teams in NCAA history according to the AP poll.
- Ohio State has spent 105 weeks ranked No. 1 in the AP Poll (2nd all-time) and Penn State has earned the No. 1 ranking by the AP on 21 occasions (T-17th all-time). (Not including preseason rankings).
- Penn State's 672 weeks ranked among the AP Top 25 ranks ninth all-time, while Ohio State's 959 weeks are the most in NCAA history.

TOP 25 GAMES WITH OHIO STATE

- Penn State and Ohio State are meeting as AP Top 25 opponents for the 21st time in series history. The Nittany Lions are 6-14 in the 20 ranked match-ups.
- Penn State and Ohio State are meeting as ranked opponents for the fifth time in the last six seasons.

Year	PSU	OSU	Site	Result
1975	7	3	Away	Ohio State, 17-9
1976	7	2	Home	Ohio State, 12-7
1980	10	11	N (Fiesta)	Penn State, 31-19
1993	12	3	Away	Ohio State, 24-6
1994	1	21	Home	Penn State, 63-14
1995	12	5	Home	Ohio State, 28-25
1996	4	3	Away	Ohio State, 38-7
1997	2	7	Home	Penn State, 31-27
1998	7	1	Away	Ohio State, 28-9
1999	2	18	Home	Penn State, 23-10
2002	18	4	Away	Ohio State, 13-7
2005	16	6	Home	Penn State, 17-10
2006	24	1	Away	Ohio State, 28-6
2007	24	1	Home	Ohio State, 37-17
2008	3	10	Away	Penn State, 13-6
2009	11	15	Home	Ohio State, 24-7
2017	2	6	Away	Ohio State, 39-38
2018	9	4	Home	Ohio State, 27-26
2019	9	2	Away	Ohio State, 28-17
2020	18	3	Home	Ohio State, 38-25
2022	13	2	Home	

OHIO STATE CONNECTIONS

- Penn State freshman RB Kaytron Allen and Ohio State graduate DT Taron Vincent, first-year K Jayden Fielding and fourth-year TE Elias Myers all played at IMG Academy in Florida.
- Penn State redshirt freshman OL Landon Tengwall and Ohio State third-year LB Mitchell Melton both played at Our Lady of Good Counsel High School in Maryland.
- Penn State redshirt sophomore LS Michael Wright and Ohio State fourth-year LB Steele Chambers both played at Blessed Trinity Catholic in Georgia.
- Penn State offensive coordinator/quarterbacks coach Mike Yurcich served as Ohio State's passing game coordinator/ quarterbacks coach in 2019.
- Yurcich and Ohio State defensive coordinator/linebackers coach Jim Knowles coached together at Oklahoma State in 2018. Both held their current titles on the Cowboys' staff.

- Penn State offensive line coach **Phil Trautwein** and Ohio State head coach Ryan Day coached together at Boston College in 2013-14. Trautwein was a graduate assistant, while Day was the offensive coordinator/quarterbacks coach.
- Day was a graduate assistant at Florida in 2005 while Trautwein was a sophomore on the team.
- Trautwein and Ohio State associate head coach for offense/ offensive line coach Justin Frye also coached together at Boston College from 2013-15. Frye was the run game coordinator/ offensive line coach.
- Trautwein and Ohio State offensive analyst Todd Fitch coached together at Boston College from 2013-14. Fitch was the wide receivers coach/passing game coordinator.
- Ohio State assistant head coach/defensive line coach Larry Johnson Sr. coached at Penn State from 1996-2013, serving as defensive ends coach/special teams coordinator from 1996-99 and defensive line coach from 2000-13.

MINNESOTA NOTES

- The Nittany Lions hold an 8-6 record in full-stadium Penn State White Outs. PSU's 45 points were its most in a White Out game.
- Penn State is 3-2 when wearing its Generations of Greatness uniforms.
- Penn State is 73-24-5 in homecoming games, including wins in 14 of the last 17 homecoming contests.
- Penn State held Minnesota to 2-of-13 (15.3 percent) on third down. The Gophers began the game 0-of-6 after entering the game with an FBS-leading 66.2 conversion percentage.
- The Nittany Lions allowed completions on 9-of-22 attempts. Penn State has held three teams under a 50 completion percentage this season (Ohio, 42.5; Northwestern, 40.5; Minnesota 40.9).

MICHIGAN NOTES

- Penn State is 13-18 all-time in regular season games between Top-10 teams.
- QB Sean Clifford went over the 10,000-career total yard mark. He now has 10,027 career total yards (8,989 passing, 1,038 rushing)
- On a career-long 62-yard run, Clifford surpassed the 1,000-career rushing yard mark.
- LB Curtis Jacobs recorded a 47-yard pick-six in the second quarter.
- With DT **Coziah Izzard**'s sack in the fourth quarter, 11 different Penn State players have recorded at least one sack this season.

NORTHWESTERN NOTES

- The Nittany Lions have won eight of the last 10 matchups against the Wildcats.
- Penn State had 37:28 of possession, the most for the Nittany Lions since having 40:22 in the 2020 season opener at Indiana.
- Penn State held Northwestern to just 31 yards rushing, the fewest rushing yards allowed since giving up (minus-19) yards to Purdue in 2019.
- Penn State forced a three-and-out on Northwestern's first five drives. The five three-and-outs to start the game are the most against a Big Ten foe since holding Illinois to six consecutive three-and-outs in 2011.
- The Nittany Lions forced three takeaways (one interception in the first quarter, two fumbles in the second quarter).
- Penn State held Northwestern to zero or negative yards on 14 of the Wildcats' 28 rushes.

CENTRAL MICHIGAN NOTES

- The Nittany Lions are 32-2 all-time against MAC opponents.
- Penn State scored 30+ points in four straight games to start the season for the first time since 2018 (45 vs. Appalachian State, 51 at Pittsburgh, 63 vs. Kent State, 63 at Illinois).
- With RB Kaytron Allen's 111-yard rushing performance, Penn State has had two true freshmen running backs post 100-yard games in a single season for the first time since 2019, when Devyn Ford (once) and Noah Cain (twice) each eclipsed the 100yard plateau.



TEAM NOTES

- Penn State forced four opponent turnovers for the second consecutive game, the first time that the Nittany Lions have forced at least four turnovers in two straight games since forcing four by both Virginia and Navy early in the 2012 season.
- The Nittany Lions recorded two interceptions, including one each by S Zakee Wheatley and CB Johnny Dixon and two fumble recoveries, by LB Curtis Jacobs and CB Kalen King, marking the second-straight game where Penn State has forced four turnovers.
- Penn State registered 9 pass breakups in the first half and 13 in the game.
- The Nittany Lions recorded double-digit pass breakups in a game for the second time this season. Penn State had 16 pass breakups at Purdue.
- P Barney Amor landed three punts inside the 10.

AUBURN NOTES

- The Nittany Lions are 25-24 all-time against current members of the SEC. Penn State is 12-16 in regular season matchups against SEC opponents.
- Penn State became the first Big Ten school to sweep a homeand-home series against an SEC opponent since 2012, when Northwestern swept Vanderbilt in 2010 and 2012.
- The Nittany Lions' 29-point win is the Big Ten's second-largest margin of victory in a road game against an SEC opponent.
- The 29-point win marks the sixth time (third time in regular season) a Big Ten team has beaten an SEC team by 29 or more points and just the second time in a road game.
- Penn State owns two of those six wins, and both wins were against Auburn, the other coming in the 1996 Outback Bowl, a 43-14 win.
- Auburn's 29-point loss was its first home loss by 29-plus points since 2012 (38-0 loss to Georgia).
- It marked Auburn's largest margin of defeat in a non-conference home game since 1982 (41-7 loss to Nebraska).
- The 41 points allowed by Auburn are its most to a nonconference opponent at home since 2001 (41 vs. Louisiana Tech in a 48-41 overtime win).
- The Nittany Lions scored on five rushing touchdowns, the first time with five rushing touchdowns since the 2019 Cotton Bowl vs. Memphis.
- Prior to the Penn State game, Auburn had allowed just one rushing touchdown in its last seven contests.
- The Nittany Lions had two freshmen running backs (Kaytron Allen and Nicholas Singleton) each score two touchdowns.
 Since at least 2000, they are the only Penn State freshmen to both score two rushing touchdowns in a game.
- The Nittany Lions forced two fumbles and two interceptions. Penn State had four takeaways in a game for the first time since the Michigan State game in 2019.
- Penn State recorded 11 tackles for loss and six sacks. Penn State tallied 11 tackles for loss in a game for the first time since the lowa game in 2021.
- The Nittany Lions had six sacks in a game for the first time since the 2019 Cotton Bowl vs. Memphis.

OHIO NOTES

• The Nittany Lions are now 121-13-1 all-time in home openers.

- Penn State has won 19 of its last 21 home openers.
- Penn State welcomed 107,306 fans to Beaver Stadium. It was Penn State's highest attendance for a home opener since 2007.
- Nittany Lion freshmen (true and redshirt) combined for 423 of PSU's 572 yards (74 percent).
- In the first half, Sean Clifford completed passes to 10 different receivers.
- The Nittany Lions finished the game with a program-record 17 receivers catching a pass.
- Penn State had touchdown runs of 44 and 70 yards, both by Nicholas Singleton. The Nittany Lions had multiple 40+ yard touchdown runs in a game for the first time since 2018 at Illinois (Miles Sanders, 48 yards; Ricky Slade, 61 yards).
- Singleton's the first Nittany Lion with multiple 40+ yard touchdown runs in a game since Larry Johnson at Indiana on Nov. 16, 2002 (touchdown runs of 41, 43 and 69 yards).
- Singleton is the first Nittany Lion with three 40+ yard runs in a game since Johnson's performance against Indiana (runs of 41, 41, 43 and 69).
- The 179 rushing yards by Singleton is a Penn State record for a Beaver Stadium debut.
- Penn State caused a safety in the second quarter. A botched handoff by Ohio was recovered by the Bobcats in their own end zone.

PURDUE NOTES

- The Nittany Lions are now 112-22-2 all-time in season openers and 16-14 all-time in Big Ten openers.
- Penn State tallied 406 yards, including 308 through the air.
 QB Sean Clifford tied a career high with four passing touchdowns and added a rushing score.
- On the night, Clifford surpassed the 8,000-career passing yard mark and the 9,000-career total yards mark.
- Penn State broke up 16 passes.
- CB Joey Porter Jr. recorded a team-high eight tackles, a careerhigh six pass breakups and recovered a fumble.

ON TV

- Penn State has had 341 of its last 343 games televised, including 237 consecutive games.
- Over the last 15 seasons, every Penn State game has aired on either ABC, BTN, NBC or an ESPN or FOX channel.
- Penn State has made 320 regular season TV appearances since 1995, which is tied for the national lead.
- The Penn State-Michigan game drew 6.45 million viewers, the most-watched game between two Big Ten schools this season.
- The Penn State-Auburn game drew 4.054 million viewers, the most-watched FBS game of the week.
- The Penn State-Purdue matchup drew 3.512 million viewers.

NITTANY LIONS FROM OHIO

- QB Drew Allar Medina/Medina
- WR Liam Clifford Maineville/St. Xavier
- QB Sean Clifford Cincinnati/St. Xavier
- WR Kaden Saunders Columbus/Westerville South
- OL Juice Scruggs Ashtabula/Cathedral Prep (Pa.)
- LS Chris Stoll Westerville/St. Francis DeSales

2022 PENN STATE FOOTBALL 9

RECORD BREAKDOWN

Overall Record
Day Games 4-1 Night Games (6 p.m. or later) 2-0
TV Games
ABC2-0
BTN1-0
CBS1-0
ESPN
FOX
Scoring First
Leading at the Half
Trailing at the Half0-1
Tied at the Half0-0
Leading after Third Qtr5-0
Trailing after Third Qtr
Tied after Third Qtr0-0
Overtime Games0-0
Scoring less than 20 pts1-1
Scoring 20-29 points0-0
Scoring 30-39 Points
Scoring 40+ Points
Allowing 10 points or less 2-0 Allowing 11-20 points 3-0
Allowing 21-30 points
Allowing 31+ points
Rushing for less than 100 yds1-0
Rushing for 100-199 yds
Rushing for 200-299 yds
Rushing for 300+ yds0-0
Passing for less than 200 yds
Passing for 200-299 yds 2-0 Passing for 300-399 yds 3-0
Passing for 400+ yds
Totaling less than 300 yds total offense0-1
300-399 yds of total offense
400-499 yds of total offense4-0
500+ yds of total offense
Allowing less than 100 yds rushing4-0
Allowing more than 100 yds rushing2-1
Allowing less than 300 yds total offense2-0
Allowing 300+ yds total offense4-1
Having a 100-yd rusher
Having two 100-yd rushers0-0
Not having a 100-yd rusher
Opp. having a 100-yd rusher0-1
No turnovers
1-3 turnovers2-0
4+ turnovers
No takeaways1-0
1 or 2 takeaways
3 or more takeaways
More than 30:00 of possession
Less than 30:00 of possession1-1

AT THE START					
Opponent	Coin Toss	Choice	PSU 1st Drive	Opponent 1st Drive	Game Captains
at Purdue*	Purdue	Defer	Punt	Punt	Ji'Ayir Brown, PJ Mustipher, Chris Stoll, Jonathan Sutherland
OHIO	Penn State	Defer	TD	Punt	Dominic DeLuca, Keaton Ellis, Olumuyiwa Fashanu, Chris Stoll
at Auburn	Auburn	Defer	Turnover on Downs	Field Goal	Devyn Ford, Joey Porter Jr., Chris Stoll, Tyler Warren
CENTRAL MICHIGAN	Penn State	Defer	TD	Punt	Tyler Elsdon, Curtis Jacobs, Chris Stoll, Brenton Strange
NORTHWESTERN*	Northwestern	Receive	Punt	Punt	Barney Amor, Kalen King, Chris Stoll, Sal Wormley
at Michigan*	Penn State	Defer	Punt	Field Goal	Robbie Dwyer, Chris Stoll, Nick Tarburton, Parker Washington
MINNESOTA*	Minnesota	Defer	Punt	Punt	Keaton Ellis, Jake Pinegar, Chris Stoll, Mitchell Tinsley
OHIO STATE*	-	-	-	-	
at Indiana*	-	-	-	-	-
MARYLAND*	-	-	-	-	-
at Rutgers*	-	-	-	-	-
MICHIGAN STATE*	-	-	-	-	-
* Big Ten Conference Game					



HISTORIC SERIES

- The Nittany Lions have played 23 teams 20 or more times in the 136-year history of the program.
- Penn State owns a winning record against 18 of the 23 teams that it has met 20 or more times.
- Eight of the 23 teams are on the 2022 schedule, including Purdue (20), Northwestern (20), Michigan (26), Ohio State (37), Indiana (25), Maryland (45), Rutgers (32) and Michigan State (36).
- Penn State and Purdue played their 20th meeting to open the 2022 season. The Nittany Lions and Northwestern played the 20th time between the programs on October 1.
- Sixteen of the 21 programs are currently members of NCAA Division I FBS. Bucknell, Lehigh and Penn are in NCAA Division I FCS, while Gettysburg and Lebanon Valley are in Division III.

Team	Meetings	Record
Pittsburgh	100	53-43-4
Syracuse	71	43-23-5
West Virginia	59	48-9-2
Penn ^	47	18-25-4
Maryland *	45	41-3-1
Temple	45	40-4-1
Bucknell ^	38	28-10
Navy	38	19-17-2
Ohio State *	37	14-23
Michigan State *	36	17-18-1
Rutgers *	32	30-2
lowa*	31	17-14
Gettysburg ^	28	27-0-1
Army	26	14-10-2
Illinois *	26	20-6
Indiana *	25	23-2
Michigan *	26	10-16
Boston College	24	20-4
Lehigh ^	23	16-6-1
Wisconsin*	20	11-9
Lebanon Valley ^	20	20-0
Northwestern*	20	15-5
Purdue*	20	16-3-1

* - Current Big Ten team | ^ - Current Non-FBS university

Bold indicates 2022 opponent

HOME SWEET HOME

- With a 308-79 all-time record in Beaver Stadium, Penn State owns the sixth-best winning percentage (.795) in its current home venue amongst current FBS schools and leads the Big Ten.
- Penn State averaged 106,799 fans in seven home games in 2021, the seventh-highest average in program history and best season average since 2009.
- Only Alabama (.839) and Oklahoma (.816) have higher winning percentages in facilities older than Beaver Stadium.

School	Stadium Name (Opened)	Rec	<u>Win %</u>
1. Alabama	Bryant-Denny Stadium (1929)	289-54-3	.839
2. Boise State	Albertsons Stadium (1970)	280-59	.826
3. Oklahoma	Gaylord Family-Oklahoma Memorial Stad. (1923) 416-88-15	.816
4. Ga. Southern	Paulson Stadium (1984)	207-47	.815
5. Marshall	Joan C. Edwards Stadium (1991)	176-41	.811
6. Penn State	Beaver Stadium (1960)	308-79	.796
7. Ohio State	Ohio Stadium (1922)	465-113-20	.794
8. Auburn	Jordan-Hare Stadium (1939)	341-90-7	.787
9. Georgia	Sanford Stadium (1929)	371-107-9	.771
10. Tennessee	Neyland Stadium (1921)	483-141-17	.767

2022 CAPTAINS

- Penn State football head coach James Franklin announced redshirt seniors QB Sean Clifford, S Jonathan Sutherland and LS Chris Stoll, seniors S Ji'Ayir Brown and DT PJ Mustipher and redshirt junior OL Juice Scruggs have been named team captains for the 2022 season.
- Clifford and Sutherland are captains for the fourth-straight season, the only four-time captains in program history.
- Mustipher is a captain for the second-consecutive season.

TEAM NOTES

LIONS UNDER THE LIGHTS

- The 2022 season marks the 22nd-straight with at least one regular-season night game on the schedule.
- Penn State opened the season with a 35-31 win at Purdue and earned a 45-17 win over Minnesota.
- Penn State is 59-32 at night all-time. The figure breaks down to 19-11 at home, 28-14 on the road and 12-7 in neutral site games. Penn State is 1-1 at regular season neutral sites, 11-6 in bowl games and 1-0 in conference championship games.
- In 2019, Penn State played its most regular season night games in program history with four primetime tilts.
- On Oct. 12, 2013, the Lions claimed the longest game in Big Ten history when they edged Michigan under the lights, 43-40, in four overtimes in front of a sellout Beaver Stadium crowd of 107,844 on Homecoming.

OVERTIME OVER TIME

- College football introduced overtime during the bowl season in 1995 and adopted it for regular season games in 1996. Since then, Penn State has played 15 overtime games, including six over the 2012-14 seasons.
- Ten of the 15 overtime tilts have come at home, three in true road games, one in the 2006 Orange Bowl and one in the 2014 Pinstripe Bowl.
- Penn State is 8-7 all-time in overtime games, with a 5-5 record at Beaver Stadium, 1-2 mark in true road games and 2-0 in contests at a neutral site.
- Penn State's first two overtime contests came vs. Iowa in 2000 and 2002 at home. The Nittany Lions dropped their first three contests that went to the extra period, but won five straight overtime contests before falling to Nebraska on Nov. 23, 2013.
- Penn State's all-time overtime games:

Date	Opponent	Score	
11/4/00	IOWA (20T)	L, 23-26	
9/28/02	IOWA	L, 35-42	
10/12/02	at Michigan	L, 24-27	
1/3/06	vs. Florida State (30T) ¹	W, 26-23	
10/7/06	at Minnesota	W, 28-27	
11/24/12	WISCONSIN	W, 24-21	
10/12/13	MICHIGAN (40T)	W, 43-40	
11/2/13	ILLINOIS	W, 24-17	
11/23/13	NEBRASKA	L, 20-23	
10/25/14	OHIO STATE (20T)	L, 24-31	
12/27/14	vs. Boston College ²	W, 31-30	
10/2/16	MINNESOTA	W, 29-26	
9/1/18	APPALACHIAN STATE	W, 45-38	
10/24/20	at Indiana	L, 35-36	
10/23/21	Illinois (90T)	L, 18-20	
1 - Orange Bowl, 2 - Pinstripe Bowl			

STREAKING

- Penn State has won 16 consecutive games against teams that are not members of a Power Five conference.
- Penn State has won 16 consecutive games over non-conference opponents during the regular season, dating back to a win over Temple in 2016.
- Penn State has won 21-straight non-conference home games, dating back to a win over Kent State in 2013.

A GLOBAL GAME

- The Nittany Lions' roster includes six players with hometowns outside of the U.S.
- Redshirt freshman WR Jan Mahlert is from Fürstenfeldbruck, Germany.
- Redshirt freshman DT Jordan van den Berg is from Johannesburg, South Africa.
- Sophomore TE Theo Johnson (Windsor, Ont.), sophomore WR Malick Meiga (Saint Jerome, QC), redshirt senior S Jonathan Sutherland (Ottawa) and redshirt freshman QB Christian Veilleux (Ottawa) are all Canada natives.

FAMILY AFFAIR

 Penn Staters know that it is very common for generations of families to all attend Penn State. For a fortunate few, immediate family members are also able to follow in a brother, father or grandfather's footsteps on the Penn State football team.

•	Two sons of Penn State lettermen are on the 2022 team.			
	Father (Letters)	Son (Class)		
	Brian Chizmar (1986-89)	Ben Chizmar (R-Fr.)		
	Bruce Ellis (1973-76)	Keaton Ellis (Jr.)		

Two pairs of brothers are currently represented.
 Older (Years/Class)
 Sean Clifford (2018-pres.; R-Sr.)
 Khalil Dinkins (2020-pres.; R-Fr.)
 Kolin Dinkins (Fr.)
 Kalen King (2021-pres; So.) (Twins)
 Kobe King (R-Fr.)

ARRINGTON A HALL OF FAMER

- Penn State national award winner and first-team All-America linebacker LaVar Arrington has been elected to the College Football Hall of Fame as part of the 2022 class.
- Arrington will be honored on the field during the Ohio State game on Saturday.
- Arrington will be inducted to the Hall of Fame December 6, 2022 at the 64th National Football Foundation (NFF) Annual Awards Dinner.
- Arrington and the 21 inductees (18 players, 3 coaches) will also be recognized at their respective collegiate institutions with NFF Hall of Fame On-Campus Salutes, presented by Fidelity Investments, during the fall. Their accomplishments will be forever immortalized at the Chick-fil-A College Football Hall of Fame in Atlanta.
- Arrington is the 26th member (20 players, 6 coaches) of the Penn State football family to be elected to the College Hall of Fame. Quarterback Kerry Collins was the most recent player inductee in 2018.



022 Captains (L-R): Jonathan Sutherland, PJ Mustipher, Jl'Ayir Brown, Sean Clifford, Juice Scruggs, Chris Stoll



2022 PENN STATE FOOTBALL 11

OFFENSIVE NOTES

- Since the start of the 2016 season, Penn State's offense is second in the Big Ten in yards per play (6.04; 30th) and total offense (423.6; 39th), and is third in touchdown percentage (31.5; 19th), points per possession (2.15; 23rd), scoring percentage (40.15; 27th), yards per pass attempt (7.89; 29th) and scoring offense (33.3; 26th).
- Penn State's offense has been explosive since the 2016 campaign, as it leads the Big Ten in 80-plus yard play percentage (0.19; 2nd nationally) and 70-plus (0.38; 7th), ranks second in 40-plus (2.04; 13th) and 20-plus (7.83; 15th) and holds third in 30-plus (3.63; 19th), 50-plus (0.99; 32nd) and 60-plus (0.56; 21st).
- The Nittany Lions have tallied at least 55 plays of 20 or more yards in six of the last seven seasons (57 in 2021; 63 in 2019; 73 in 2018; 85 in 2017; 91 in 2016; 67 in 2015). PSU had 52 plays of 20 or more yards in 2020 (nine-game schedule).
- · Additionally, the Nittany Lions are third in the Big Ten and 14th nationally in 15-plus yard passing play percentage since 2016 (19.56 percent).
- · Penn State posted 406 total yards, including 308 through the air, against Purdue.
- · Against Ohio, Penn State tallied 572 yards of total offense, the ninth-most in a game in the James Franklin era. Nittany Lion freshmen (true and redshirt) combined for 423 of the 572 yards (74 percent).
- · Sean Clifford, Drew Allar and Christian Veilleux combined for 31 completions and 338 passing yards. Penn State's 31 completions on the day were tied for the fifth-most in a game since 2014.
- The Nittany Lions gained 234 yards rushing vs. Ohio, 245 yards at Auburn and 220 yards vs. Northwestern.
- · Penn State has surpassed 200 yards rushing 36 times in the James Franklin era. PSU is 31-5 in those games.
- In the first half against Ohio, Clifford completed passes to 10 different receivers. Penn State last had 10 receivers catch a pass in a half at Maryland in 2019 (first half).
- The Nittany Lions finished the game with a program-record 17 receivers catching a pass. Only 15 Nittany Lions caught a pass during the entire 2021 season.
- · Since 1960, Penn State has had 11 seasons with 17 players catching at least one pass. The Nittany Lions had 17 pass catchers in the Ohio game.
- · Penn State had touchdown runs of 44 and 70 yards, both by Nicholas Singleton, and a 48-yard run by Singleton. The Nittany Lions had multiple 40+ vard touchdown runs in a game for the first time since 2018 at Illinois (Miles Sanders, 48 yards; Ricky Slade, 61 yards).
- Penn State scored 41 points at Auburn, the most by a nonconference opponent in a game at Auburn since 2001 (41 by Louisiana Tech).
- Penn State had five rushing touchdowns in a game for the first time since the 2019 Cotton Bowl vs. Memphis.

- Prior to the game against Penn State, Auburn had allowed just one rushing touchdown in its last seven games.
- The Nittany Lions had two freshmen running backs (Kaytron Allen and Singleton) each score two touchdowns. Since at least 2000, they are the only Penn State freshmen to both score two rushing touchdowns in a game.
- Allen and Singleton became the first PSU freshmen duo to score a rushing touchdown in the same game for the first time since Noah Cain (13 yards) and Devyn Ford (1 yard) against Pitt in 2019
- WR KeAndre Lambert-Smith completed a 25-yard pass to QB Sean Clifford in the second quarter.
- The Lambert-Smith to Clifford connection was the first reception by a quarterback from a non-quarterback since Christian Hackenberg's 14-yard touchdown reception from Nick Scott against Illinois in 2015.
- Penn State did not allow a sack against Auburn for the secondconsecutive season.
- With Allen's 111-yard rushing performance vs. Central Michigan, Penn State has had two true freshmen running backs post 100yard games in a single season for the first time since 2019, when Devyn Ford (once) and Noah Cain (twice) each eclipsed the 100yard plateau.
- Against Minnesota, PSU scored 45 points, its most in a Penn State Whiteout game, and outscored the Gophers, 28-7, in the second half and 21-0 in the third quarter.
- Penn State converted 5-of-11 third downs (45.4 percent). Minnesota entered the game holding teams to an FBS-best 21.9 percent on third downs.
- Mike Yurcich enters his second season as Penn State's offensive coordinator/guarterbacks coach.
- Yurcich (California University (Pa.)) and Franklin (East Stroudsburg) both played in the Pennsylvania State Athletic Conference (PSAC)
- As an FBS offensive coordinator, offenses under Yurcich have averaged 6.35 yards per play, ranking first among OC's since 2013 and 13.71 yards per completion, which is also first in that time frame
- Since 2013, Yurcich's offenses have scored 50 or more points 26 times and 40 or more points 55 times (45.1 percent of games coached), both of which are tops among FBS offensive coordinators since 2013
- His teams have averaged 55.8 touchdowns per year.
- Penn State has scored 40 points 24 times since 2016. By comparison, from 2008 until 2015, the Nittany Lions had 18 40-point outings.

Scoring Benchmarks Since 2016 (81 games)

Pts.	#	Last
50+	12	Dec. 19, 2020; Illinois (W, 56-21)
40+	24	Oct. 22, 2022; Minnesota (W, 45-17)
30+	46	Oct. 22, 2022; Minnesota (W, 45-17)
20+	69	Oct. 22, 2022; Minnesota (W, 45-17)



Parker Washington

SEASON HONORS

KAYTRON ALLEN, RUNNING BACK Big Ten Freshman of the Week (9/26)

BARNEY AMOR, PUNTER Big Ten Special Teams Player of the Week (10/3) Ray Guy Award Ray's 8 (9/12) Ray Guy Award Watch List

JI'AYIR BROWN, SAFETY Bronko Nagurski National Defensive Player of the Week (9/20) Big Ten Defensive Player of the Week (9/19) Bednarik Award Watch List Jim Thorpe Award Watch List PFF Preseason All-Big Ten First Team Reese's Senior Bowl Watch List

ABDUL CARTER, LINEBACKER On 3 Midseason Freshman All-Americ

SEAN CLIFFORD, QUARTERBACK CFPA Performer of the Week (10/24) Big Ten Offensive Player of the Week (9/5, 10/24) Rose Bowl Game Big Ten Player of the Week (9/6) Davey 0'Brien Great 8 (9/6, 10/24) Davey 0'Brien Award Watch List Manning Award Watch List Maxwell Award Watch List Johnny Unitas Golden Arm Award Watch List Walter Camp Player of the Year Watch List Wertffel Trophy Watch List Reese's Senior Bowl Watch List

JAMES FRANKLIN, HEAD COACH Bobby Dodd Coach of the Year Award Watch List

ADISA ISAAC, DEFENSIVE END Comeback Player of the Year Award Watch List

CURTIS JACOBS, LINEBACKER PFF Preseason All-Big Ten Second Team

THEO JOHNSON, TIGHT END Mackey Award Watch List

KEYVONE LEE, RUNNING BACK Doak Walker Award Watch List

PJ MUSTIPHER, DEFENSIVE TACKLE Comeback Player of the Year Award Watch List Rotary Lombardi Award Watch List Bronko Nagurski Trophy Watch List Outland frophy Watch List PFF Preseason All-Big Ten Third Team Reese's Senior Bowl Watch List

JOEY PORTER JR., CORNERBACK Jim Thorpe Award Watch List AP Midseason All-America Pro Football Focus National Team of the Week (9/7) Bednarik Award National Player of the Week (9/6) Bednarik Award Watch List Bronko Nagurski Trophy Watch List Lott IMPACT Trophy Watch List PFF Preseason All-Big Ten Second Team Sports Illustrated Preseason All-America Second Team

JUICE SCRUGGS, OFFENSIVE LINE Rimington Trophy Watch List

NICHOLAS SINGLETON, RUNNING BACK 247Sports Midseason Freshman All-America 0n3 Midseason Freshman All-America Big Ten Freshman of the Week (9/19) Big Ten Freshman of the Week (9/12)

CHRIS STOLL, LONG SNAPPER Allstate AFCA Good Works Team Watch List Mannelly Award Watch List

BRENTON STRANGE, TIGHT END Mackey Award Watch List

JONATHAN SUTHERLAND, LINEBACKER William V. Campbell Trophy Semifinalist Paul Hornung Award Watch List

MITCHELL TINSLEY, WIDE RECEIVER Biletnikoff Award Watch List PFN Preseason All-America Second Team PFF Preseason All-Big Ten Second Team Reese's Senior Bowl Watch List

PARKER WASHINGTON, WIDE RECEIVER Biletnikoff Award Watch List Earl Campbell Tyler Rose Award Watch List PFF Preseason All-Big Ten First Team

OFFENSIVE LINE Joe Moore Award Watch List



ACADEMIC SUCCESS

- The Nittany Lions had 38 players selected as Academic All-Big Ten in Fall 2021.
- Sean Clifford was a 2021 National Football Foundation (NFF) Scholar-Athlete and finalist for the Campbell Trophy, known as the "Academic Heisman". He is the 19th Nittany Lion to be selected as an NFF Scholar-Athlete.
- Penn State posted its first 1,000 single-year APR in program history in 2018-19, topping the previous high of 993 in 2014-15.
- In 2019, punter Blake Gillikin took home CoSIDA Academic All-America® first-team honors for the second-straight year to become the 12th two-time first-team selection in Penn State history. He graduated with a perfect 4.0 grade-point average in May 2020.
- Gillikin's two first-team CoSIDA Academic All-America honors increase Penn State football's total to 67 honorees, which ranks second in Division I football history (FBS and FCS).

DEGREES ON THE WALL

- Entering the 2022 season, 10 players have earned a combined 12 degrees.
- The Nittany Lion's nine Penn State graduates on the roster are: Barney Amor (master's in management & organizational leadership), Sean Clifford (advertising/public relations), Charlie Katshir (hospitality management), Grayson Kline (criminology), PJ Mustipher (journalism), Jake Pinegar (health policy & administration), Chris Stoll (kinesiology), Jonathan Sutherland (labor and employment relations) and Nick Tarburton (labor and human resources).
- Hunter Nourzad earned his bachelor's degree in engineering from Cornell, while Amor earned bachelor's degrees in sociology and education at Colgate.
- Clifford (journalism), Mustipher (telecommunications), Pinegar (media studies) and Stoll (health policy & administration) are pursuing second undergraduate degrees.
- Amor (supply chain management; second master's), Nourzad (management & organizational leadership), Sutherland (educational leadership) and Tarburton (organizational development) are pursuing master's degrees.

WELCOME TO THE GAME

- Several Nittany Lions have made their collegiate or Penn State debuts this season.

Collegiate Debut (26 players):

- QB Drew Allar, RB Kaytron Allen, LB Abdul Carter, WR Liam Clifford, DE Dani Dennis-Sutton, DT Zane Durant, WR Omari Evans, K/P Gabe Nwosu, K Sander Sahaydak and RB Nicholas Singleton made their collegiate debuts at Purdue.
- Singleton made tich organe Godate and Tartar. CB Jeffrey Davis Jr., TE Khalil Dinkins, LS Tyler Duzansky, RB Tyler Holzworth, OL Vega Ioane, TE Grayson Kline, DT Rodney McGraw, CB Cam Miller, WR Kaden Saunders, OL Drew Shelton, DE Davon Townley Jr. and S Kevin Winston Jr. made their collegiate debuts vs. Ohio.
- S Cristian Driver, S Mehki Flowers and LB Keon Wylie made their collegiate debuts vs. Central Michigan.
- OL Dominic Rulli made his collegiate debut vs. Minnesota.

Penn State Debut (5 players):

- P Barney Amor, OL Hunter Nourzad, DE Chop Robinson and WR Mitchell Tinsley made their Penn State debuts at Purdue.
- OL JB Nelson made his Penn State debut vs. Ohio.

True Freshmen (16 players):

 Allar, Allen, Carter, Dennis-Sutton, Driver, Durant, Evans, Flowers, Ioane, Miller, Rulli, Saunders, Shelton, Singleton, Winston Jr. and Wylie.

First Collegiate Start (9 players):

- DT Hakeem Beamon, LB Tyler Elsdon, DE Adisa Isaac, OL Landon Tengwall, TE Tyler Warren and OL Sal Wormley made their first career start at Purdue.
- WR Jaden Dottin made his first career start vs. Ohio.
- RB Nicholas Singleton made his first career start at Auburn.
- LB Abdul Carter made his first career start vs. Minnesota.

First Start at Penn State (3 players):

- CB Johnny Dixon and WR Mitchell Tinsley made their first PSU start vs. Ohio.
- OL Hunter Nourzad made his first PSU start at Michigan.

QUARTERBACK NOTES

- Offensive coordinator Mike Yurcich also heads the Penn State quarterback room.
- Three quarterbacks Yurcich coached in college are currently on NFL rosters (Sam Ehlinger – Texas, Justin Fields – Ohio State, Mason Rudolph – Oklahoma State).
- Yurcich served as the passing game coordinator and quarterbacks coach at Ohio State in 2019, where quarterback Justin Fields was a finalist for the Heisman Trophy, Walter Camp Player of the Year Award and Davey O'Brien Award.
- Redshirt senior Sean Clifford is in his fourth season as Penn State's starting signal caller, having played in 45 career games, making 40 starts.
- Clifford joins Jonathan Sutherland as the only four-time team captains in program history.
- Against Purdue, Clifford joined Zack Mills (2001-04) and Tony Sacca (1988-92) as the only quarterbacks to start a game in four different seasons at Penn State.
- The Cincinnati native began the season on the Davey O'Brien Award, Manning Award, Maxwell Award, Johnny Unitas Golden Arm Award, Walter Camp Player of the Year Award and Wuerffel Trophy watch lists. Clifford is also on the Reese's Senior Bowl watch list.
- Clifford earned Big Ten Co-Offensive Player of the Week following his performance at Purdue, tallying 282 passing yards and tied a career high with four touchdown passes against Purdue. He also rushed for a 2-yard touchdown.
- Clifford threw for 213 yards and a touchdown against Ohio, while adding a 1-yard rushing touchdown.
- Clifford passed for 216 yards and three touchdowns, and rushed for a 1-yard score, against Central Michigan.
- At Michigan, Clifford had a career-long 62-yard run in the second quarter.
- On the 62-yard run, Clifford surpassed the 1,000-career rushing yard mark, becoming the third PSU quarterback and 47th Nittany Lion to accomplish the feat.
- Clifford completed 23 passes against Minnesota, tallying 295 yards and four touchdowns. He connected on two touchdown passes in both the second and third quarters. The four touchdown passes tied a career high.
- The senior was named Big Ten Offensive Player of the Week following the Minnesota game. He was also named one of the Davey O'Brien Award's Great 8 quarterbacks of the week.
- Clifford owns 29 career games with multiple touchdown passes, 15 games with three or more TDs and five games with four TD passes.
- Clifford has recorded 10 career games with both a passing and rushing touchdown. Penn State is 9-1 in those games.
- He owns 10 career games with at least 250 passing yards and three passing touchdowns. He has tossed six career touchdowns of 70-plus yards.
- Clifford has completed 127 career passes of 20 or more yards, including 22 this season.

5055

- Clifford has 23 games with 200+ passing yards. He sits second all-time at Penn State, behind only Trace McSorley (28; 2015-18). He owns seven career 300-yard passing games.
- Clifford has tossed multiple touchdowns in a half on 21 occasions and 14 different times has thrown multiple touchdowns in a quarter.
- Against Minnesota, Clifford became the all-time career completions leader at Penn State with 722, breaking Trace McSorley's record (720; 2015-18).
- Clifford also reached the 9,000 career passing yards mark. He joins McSorley (9,899; 2015-18) as the only PSU QBs to top 9,000 yards. Clifford currently has 9,284 passing yards.
- Clifford also owns over 10,000 career total yards, joining Trace McSorley (11,596; 2015-18) as the only Nittany Lions to go over 10,000 career total yards. He currently has 10,322 total yards.
- Clifford is one of seven current FBS quarterbacks and one of four Power Five conference quarterbacks with 9,000 passing yards and 1,000 rushing yards in his career.
- He ranks 10th among current FBS quarterbacks and sixth among Power Five conference quarterbacks with 9,284 career passing yards.
- The captain is one of 10 current FBS quarterbacks with at least 9,200 passing yards and 70 passing touchdowns in his career.
- Clifford is one of 11 current FBS quarterbacks with at least 720 career completions and ranks eighth among current FBS quarterbacks with a 60.6 completion percentage (min. 1,150 attempts).
- The redshirt senior currently sits as the all-time leader at Penn State in completions (722) and completion percentage (.606), while ranking second at PSU in passing touchdowns (75) and passing yards (9,284), third in passing efficiency (142.2), attempts (1,192) and rushing yards by a quarterback (1,038), fourth in rushing touchdowns by a quarterback (14), tied fourth in wins as starting quarterback (27), sixth in lowest interception % (2,26), tied seventh in yards per pass attempt (7.8) and ninth in touchdown pass % (6.29).
- Freshman Drew Allar made his collegiate debut at Purdue, completing two-of-four passes for 26 yards.
- Allar completed six-of-eight passes for 88 yards and two touchdowns against Ohio.
- Allar connected with Omari Evans on a 32-yard touchdown for his first career touchdown pass. Allar hit Khalil Dinkins for a 28-yard score in the fourth quarter.
- Allar completed five passes for 37 yards at Michigan.
- Allar completed a 9-yard pass against Minnesota.
- Redshirt freshman **Christian Veilleux** completed six-of-seven passes against Ohio, tallying 37 yards.



2022 PENN STATE FOOTBALL 13

SEAN CLIFFORD



PENN STATE RECORDS/STATS

CAREER PASSING YARDS

9,284

Clifford currently ranks second all-time at Penn State with 9,284 career passing yards. Clifford sits 615 yards behind Trace McSorley (2015-18) for the all-time record.

CAREER COMPLETION PCT.

60.6

Clifford has completed 722-of-1,192 pass attempts in his career for a 60.6 completion percentage. He holds the all-time lead at Penn State.

CAREER PASSING EFFICIENCY



Clifford has a 142.2 passing efficiency rating in his Nittany Lion career, sitting third all-time at Penn State.

CAREER RUSHING YARDS

1,038

Clifford ranks third all-time among quarterbacks at Penn State with 1,038 career rushing yards. He sits behind Trace McSorley (1,697 yards; 2015-18) and Michael Robinson (1,637 yards; 2002-05).

CAREER PASSING TDS

75

Clifford sits second all-time at Penn State with 75 career passing touchdowns. He is two touchdowns away from the record held by Trace McSorley (2015-18).

CAREER YARDS PER PASS ATTEMPT

7.8

Clifford is tied seventh all-time at Penn State averaging 7.8 yards per attempt (9,284 yards on 1,192 attempts).

CAREER 200-YARD PASSING GAMES



Clifford is second all-time at Penn State with 23 career 200yard passing games. He is five behind Trace McSorley (2015-18) for the all-time record at Penn State.

CAREER RUSHING TDS



Clifford has rushed for 14 career touchdowns. Among Penn State quarterbacks, he is fourth all-time, seven behind Michael Robinson (2002-05).

CAREER PASSING COMPLETIONS

722

Clifford has completed 722 passes in his Nittany Lion career, sitting first all-time at Penn State. He is one of two Nittany Lions with 700 career completions.

CAREER YARDS PER PASS COMPLETION

12.86

Clifford averages 12.86 yards per completion, ranking 20th all-time at Penn State.

CAREER 300-YARD PASSING GAMES

Clifford is third in program history with seven 300-yard passing games. He is two away from tying Christian Hackenberg (2013-15) for second all-time.

CAREER TOTAL OFFENSE

10,322

Clifford has accumulated 10,322 total yards (9,284 passing, 1,038 rushing) in his Nittany Lion career. He ranks second all-time at Penn State.

career passing attempts 1,192

Clifford has attempted 1,192 passes in his Penn State career, good for third in program history. Clifford is 23 attempts behind Trace McSorley (2015-18) for second all-time.

CAREER TOUCHDOWN PCT.



Clifford holds a 6.29 touchdown percentage in his career (75 touchdowns on 1,192 attempts), ranking ninth in Penn State history.

CAREER 20+ YARD COMPLETIONS

LI27 Clifford has completed 127 passes of 20 or more yards in his Penn State career, including 22 in 2022.

CAREER TDS RESPONSIBLE FOR



Clifford is responsible for 89 touchdowns at Penn State (75 passing, 14 rushing). He sits second all-time.



RUNNING BACKS NOTES

- Co-offensive coordinator/running backs coach Ja'Juan Seider has 14 years of college coaching experience, including 11 at the Power Five level.
- Seider helped a young running backs group to rank fifth in the Big Ten in rushing in 2020.
- In 2019, Seider mentored Journey Brown, who had 11 rushes of 20 or more yards and posted a Cotton Bowl and Penn State bowl-record 202 rushing yards.
- In 2018, Penn State posted its highest rushing average (204.9) since 2008 (205.8), led by second-team All-Big Ten selection Miles Sanders.
- As a player at Florida A&M, Seider won the Doug Williams Award for National Offensive Player of the Year, Jake Gaither Award (considered the Heisman Trophy of Historically Black Colleges) and earned All-America honors after throwing for 2,622 yards and 27 touchdowns and rushing for 740 yards and 14 touchdowns in 1999.
- Seider, who was the 1999 MEAC Offensive Player of the Year, was selected in the sixth round of the 2000 NFL Draft by the San Diego Chargers.
- Freshmen Kaytron Allen and Nicholas Singleton both made their collegiate debuts against Purdue.
- Singleton rushed for 179 yards and two touchdowns on 10 carries against Ohio. He scored on runs of 44 and 70 yards and added a 48-yard rush. Singleton earned Big Ten Freshman of the Week honors for his efforts against the Bobcats.
- Singleton became the first Nittany Lion with multiple 40+ yard touchdown runs in a game since Larry Johnson at Indiana on Nov. 16, 2002 (touchdown runs of 41, 43 and 69 yards).
- Singleton is the first Nittany Lion with three 40+ yard runs in a game since Johnson's performance against Indiana (runs of 41, 41, 43 and 69).
- The freshman's 70-yard run is Penn State's longest run since an 85-yard run by Journey Brown against Pittsburgh in 2019.
- Singleton repeated as Big Ten Freshman of the Week after rushing for 124 yards and two touchdowns on 10 carries at Auburn. Singleton scored on two touchdown runs, a 1-yard rush and a 54-yard rush. He added a 53-yard carry.
- He became the first Penn State true freshman with back-toback 100-yard games since Noah Cain in 2019 (vs. Purdue and lowa).
- Singleton rushed for 42 yards against Central Michigan, including a 21-yard carry.
- Singleton tallied 87 yards and a touchdown on a career-high 21 carries against Northwestern. He scored on a 2-yard run in the second quarter. It was Singleton's fifth rushing touchdown of the season.
- The freshman scored on two rushing touchdowns, of 16 and 30 yards, against Minnesota. It was his third game with multiple rushing touchdowns this season. He added a career-long 22yard reception.
- Singleton has four rushing touchdowns of 30 or more yards.
- Singleton now has seven rushing touchdowns, tying Saquon Barkley (7; 2015) for the second-most by a Penn State freshman. Only Noah Cain (8; 2019) has more rushing touchdowns as a PSU freshman.
- Through seven games, Singleton has 561 yards, averaging 80.1 per game and 6.84 per carry.
- Singleton ranks seventh in the country in yards per carry.
- The freshman leads the country with five 40+ yard runs and is tied for the FBS-lead with six 30+ yard runs this season. He is tied second with three 50+ yard runs. Three of his five 40+ yard runs have gone for touchdowns.
- Singleton ranks fourth among FBS freshmen and ranks 49th in the FBS with 80.1 rushing yards per game.
- Singleton is averaging 115.71 all-purpose yards per game, ranking 38th in the nation and first among FBS freshmen.
- Since 2000, Singleton has the second-most rushing yards by a Penn State freshman through the first seven games of a season, trailing only Saquon Barkley (567; 2015).

- Allen had a 22-yard reception against Ohio. He rushed for 31 yards at Purdue and 23 yards vs. the Bobcats.
- Allen rushed for 52 yards and two touchdowns on nine carries at Auburn. His touchdowns came on runs of 3 and 6 yards.
- Against Central Michigan, Allen rushed for 111 yards, on 13 carries, marking the first 100-yard rushing game of his career.
- Allen scored on a 14-yard run in the second quarter. It was his third career touchdown.
- Allen had a career-long 37-yard run in the fourth quarter.
- For his efforts, Allen was named Big Ten Freshman of the Week.
- Allen collected 86 yards on a career-best 21 carries against Northwestern.
- Allen scored on a 1-yard run at Michigan, his fourth touchdown of the season.
- He rushed for 77 yards on 15 carries against Minnesota.
- Allen ranks sixth among FBS freshmen averaging 5.08 yards per carry, eighth in rushing yards per game (56.6) and total rushing yards (396) and 10th in rushing touchdowns (4).
- With Allen's 111-yard rushing performance vs. CMU, Penn State has had two true freshmen running backs post 100-yard games in a single season for the first time since 2019, when Ford (once) and Noah Cain (twice) each eclipsed the 100-yard plateau.
- Penn State is the only FBS school with two true freshman who have rushed for 100 yards in a game this season.
- Allen and Singleton are combining to average 136.7 rushing yards per game. They rank 30th among FBS running back duos, 15th among Power Five running back duos and first among freshmen duos.
- The Allen-Singleton duo are averaging more rushing yards per game than 46 FBS teams (five Big Ten teams).
- The Nittany Lions had two freshmen running backs (Allen and Singleton) each score two touchdowns against Auburn. Since at least 2000, they are the only Penn State freshmen to both score two rushing touchdowns in a game.
- Allen and Singleton became the first PSU freshmen duo to score a rushing touchdown in the same game for the first time since Noah Cain (13 yards) and Devyn Ford (1 yard) against Pitt in 2019.
- Sophomore Keyvone Lee has collected 1,062 career rushing yards (4.8 yards per carry) and six touchdowns. He also has 30 catches for 219 yards and a touchdown.
- Lee surpassed the 1,000 career rushing yard mark against Auburn. He became the 46th Nittany Lion to reach 1,000 career rushing yards.
- The sophomore is a member of the Doak Walker Award watch list.
- Against Purdue, Lee caught the game-winning 10-yard touchdown reception with 57 seconds remaining. It was his first career touchdown reception.
- Lee rushed for 40 yards on 10 carries against Northwestern.



Kaytron Allen

NICHOLAS SINGLETON



SINGLETON STATS

RUSHING YARDS PER GAME

80.1

Singleton ranks fourth among FBS freshmen and 49th in the country with 80.1 rushing yards per game.

RUSHING TOUCHDOWNS

Singleton has rushed for seven touchdowns this season, tied third among FBS freshmen.

yards per carry 6.84

Singleton ranks seventh in the FBS averaging 6.99 yards per carry

100+ RUSHING YARD GAMES



Singleton has two games with 100+ rushing yards, including 179 vs. Ohio and 124 at Auburn.



Singleton leads the nation with five 40+ yard runs and is tied for the lead with six 30+ yard runs and sits second with three 50+ yard runs.



NATIONAL NITS

Below is a list of Penn State players that rank among the top-100 individuals and top-50 teams in the most recent season statistical rankings.

- Rankings listed NCAA/Big Ten; Statistics as of October 23, 2022 **RB** Kaytron Allen
- Yards Per Carry 5.08 (62/10)
- P Barney Amor Punt Average - 44.2 (23/5)
- S Ji'Ayir Brown
- Total Interceptions 3 (14/3) Interceptions Per Game - 0.4 (16/4)
- OB Sean Clifford
 - Points Responsible For 102 (37/3)
 - Points Responsible For Per Game 14.6 (38/2) Passing TDs 13 (42/4)

 - Yards Per Completion 12.57 (46/5) Passing Efficiency 146.1 (50/7)

 - Vards Per Pass Attempt 7.73 (54/7) Completion Percentage 61.5 (75/10) Total Offense Per Game 226.6 (78/7) Passing Yards Per Game 206.4 (79/8)

 - Passing Yards 1,445 (80/9)
 - Completions Per Game 16.43 (81/9)
- LB Curtis Jacobs
- Fumbles Recovered 2 (5/1)
- **CB** Kalen King
 - Passes Defended Per Game 1.4 (10/3) Fumbles Recovered - 1 (63/6)
- **K Jake Pinegar**
- Field Goal Percentage 75.0 (56/6)
- Field Goals Made Per Game 0.86 (82/8) CB Joey Porter Jr. Passes Defended Per Game - 1.6 (5/2)
- Fumbles Recovered 1 (63/6)
- DE Chop Robinson
- Fumbles Recovered 1 (63/6)
- RB Nicholas Singleton
 - ٠
 - .
 - Notas Singleton Yards Per Carry 6.84 (7/2) Rushing Touchdowns 7 (36/5) All-Purpose Yards Per Game 115.71 (38/9) Rushing Yards 561 (47/7)
 - .
 - Rushing Yards Per Game 80.1 (49/8)
 - Kick Return Average 19.1 (50/6) Total Touchdowns 7 (54/9)
 - Combined Kick Return Yards 210 (69/8)
- TE Brenton Strange
 Receiving Touchdowns 4 (73/8)
 LB Jonathan Sutherland
- Fumbles Recovered 1 (63/6) DE Nick Tarburton
- Fumbles Recovered 1 (63/6)
- WR Mitchell Tinsley Receiving Touchdowns - 4 (73/8)
 WR Parker Washington
- Punt Return Average 6.7 (40/2)
- S Zakee Wheatley
 - Total Interceptions 2 (42/8)
 - Interceptions Per Game 0.3 (56/8) •
- TEAM
 - Passing Efficiency Defense 103.21 (5/3)
 - Red Zone Offense 96.0 (6/2) Turnover Margin Plus-7 (9/1)

 - Net Punting 42.43 (9/4)
 - Turnovers Lost 7 (16/2)
 - Fumbles Recovered 7 (17/2) Red Zone Defense 76.0 (20/3) Blocked Punts 1 (20/4)

 - Scoring Defense 18.9 (20/6) Tackles For Loss Allowed 4.14 (21/3) Turnovers Gained 14 (21/3)

 - Kick Return Defense 17.37 (26/5)
 - Sacks Allowed 1.29 (28/4)
 - Punt Return Defense 4.86 (32/6) Third Down Conversion Pct. Defense 33.6 (34/9) Scoring Offense 33.4 (39/4)

 - Fourth Down Conversion Pct 58.8 (39/7)

 - Fourtin Down Conversion Pct 58.8 (397) Defensive TDs 1 (41/5) Interceptions 7 (41/5) Rushing Offense 178.4 (46/5) Team Passing Efficiency 144.34 (49/5) Total Offense 423.6 (49/7) First Downs Defense 141 (49/8)

TIGHT ENDS NOTES

- Tight ends coach Ty Howle enters his second season coaching the Penn State tight ends and his third season overall on the staff
- Howle served as an offensive analyst in 2020, working closely with the offensive line and tight ends.
- Prior to returning to Happy Valley, Howle spent four seasons on the coaching staff at Western Illinois, serving as assistant head coach/co-offensive coordinator/offensive line coach in 2018-19.
- Howle was a four-year letterwinner on the Penn State offensive line from 2009-13. He started at center and left guard and was a four-time Academic All-Big Ten selection. He was a team captain in 2013.
- Howle played in 47 career games for the NIttany Lions, making 13 starts. He graduated in 2013 with a bachelor's degree in kinesioloav.
- Since James Franklin took over the program in 2014, three PSU tight ends have been taken in the NFL Draft, tied for eighth in the nation during that span (Pat Freiermuth – 2021, 2nd round; Mike Gesicki - 2018, 2nd round; Jesse James -2015, 5th round).
- An experienced tight end group, which has combined for 78 career games and 35 starts, looks to continue a strong tight end tradition
- Redshirt junior Brenton Strange leads the group and has appeared in 31 career games for the Nittany Lions, making 25 starts.
- Strange paces PSU tight ends with 245 receiving yards and a 14.4 yards per reception average. He is tied for the team lead with four touchdown receptions.
- Late in the second quarter at Purdue, Strange caught a pass along the sideline and fought off multiple Boilermakers for a 67-yard touchdown. It was Strange's longest career reception.
- Strange led the Nittany Lions with six catches for 80 yards at Auburn, including 59 yards after the catch.
- Strange caught five passes for 42 yards against Central Michigan, including touchdown receptions of 4 and 3 yards for his first career multi-touchdown catch game.
- Strange had a 20-yard touchdown grab vs. Northwestern.
- With his four receiving TDs this year, Strange has already set a . career high for a season.
- Strange (7), sophomore Theo Johnson (5) and sophomore Tyler Warren (3) have combined for 15 20-plus yard receptions in their careers.
- Johnson and Strange are both on the Mackey Award watch list.
- Johnson had a career-high 75 yards on five receptions against Minnesota. The 75 yards included an 18-yard touchdown reception and a 25-yard grab.
- In his first career start, Warren had three catches for 23 yards at Purdue. The sophomore made a key 15-yard catch to setup the game-winning touchdown in the fourth quarter.
- Warren made a 38-yard touchdown grab against the Gophers. It was his second career touchdown reception and the longest catch of his career.
- Redshirt freshman Khalil Dinkins caught a 28-yard touchdown pass in the fourth quarter vs. Ohio, his first career reception and touchdown reception.



Brenton Strange

2022

WINNINGEST PROGRAMS

In its 136th season of varsity football, Penn State has posted 915 victories to rank No. 7 in the nation. The Lions' success is not solely due to longevity though, as Penn State also ranks in the top 10 in all-time winning percentage.

2022 PENN STATE FOOTBALL 15

As of October 23, 2022

то	TOTAL VICTORIES				
1.	Michigan (142)	Big Ten	983		
2.	Alabama (128)	SEC	949		
	Ohio State (132)	Big Ten	949		
4.	Texas (129)	Big 12	933		
5.	Notre Dame (133)	Independent	933		
	Oklahoma (125)	Big 12	932		
7.	PENN STATE (135)	Big Ten	915		
3.	Nebraska (132)	Big Ten	911		
Э.	Tennessee (123)	SEC	863		
10.	USC (132)	Pac-12	862		
A/11	INING DEDCENTA	GE (VEADS - MIN	25 IN D1)		

WINNING PERCENTAGE (YEARS - MIN. 25 IN D1)

1.	Ohio State (132)	Big Ten	.733
2.	Alabama (128)	SEC	.732
3.	Michigan (142)	Big Ten	.730
4.	Notre Dame (133)	Independent	.729
5.	Boise State (54)	Mountain West	.728
6.	Oklahoma (125)	Big 12	.727
7.	Texas (129)	Big 12	.701
8.	USC (132)	Pac-12	.696
9.	PENN STATE (135)	Big Ten	.687
10	Nebraska (132)	Rig Ten	683

ALL-TIME AP POLL RANKINGS (Weeks Ranked)

1.	Ohio State	Big Ten	958
2.	Michigan	Big Ten	895
3.	Oklahoma	Big 12	881
4.	Notre Dame	Independent	851
5.	Alabama	SEC	849
6.	USC	Pac-12	795
7.	Texas	Big 12	752
8.	Nebraska	Big Ten	730
9.	PENN STATE	Big Ten	672
10.	LSU	SEC	642

Penn State is 59-23 over the past seven seasons (2016-22), which is

Dating back to 2015, Penn State has won 43 of its last 51 home

Penn State's 155-67 record over the last 18 years (2005-22) ranks

15th in FBS and third in the Big Ten (Ohio State, 196-31; Wisconsin,

Head coach James Franklin guided his teams to a winning record

Since 2016, Franklin's 72.0 percent (59-23) winning percentage

each of his first eight seasons (2 at Vanderbilt, 6 at Penn State).

 Drew Allar
 Drew AL-ler

 Barney Amor.
 Barney uh-more

 Kaleb Artis.
 Kaleb artiss

 Alex Bacchetta
 Alex buh-KET-ah

 Ji'Ayir Brown.
 jeye- AlR Brown

 Jamari Buddin.
 Jamari BUD-inn

 Jimmy Christ
 Jimmy crist

 Sebastian Costantini
 Sebatian cos-tan-TEEN-e

 Dovo Elles.
 Duh-von el-LEES

 Olumuyiwa Fashanu
 O-LOU fash-UH-new

 Mehki Flowers.
 Muh-vge Plowers

 Alex Furmanek
 Alex firmuh-NECK

 Vega Ioane
 VENG-uh YO-wahn-ay

 Golden Israel-Achumba
 Golden Israel a-CHUME-buh

 Coziah Izzard
 Coziah iz-ZARD

 Charlie Katshir.
 Charlie cat-sure

 Keyvone Lee
 Malick mega

 Jan Mahlert
 yahn mal-lert

 Malick Meiga
 Gabe wos U

 Gabe Nwosu
 Gabe wos U

 Jake Pinegar
 Jake pin-uh-grr

 Bau Pribula
 Beau Prib-uh

 Sander Sahaydak
 Sander suh-HAY-den Wallace

 Zakee Wheatley
 Zack-KEY Wheatley

 Charlie Katshir.
 Charlie Cacharwe

 Charlie Katshir

ranks seventh among current FBS coaches.

PRONUNCIATIONS

the 12th-best record in FBS and the third-best in the Big Ten (Ohio

WINNING WAYS

games.

167-62).

State, 74-9; Michigan 58-21).

COACHING STAFF POTW

The Penn State coaching staff chooses players of the week in all three phases. Here are their selections:

SEPT. 1 - PURDUE

Offensive:	Olumuyiwa Fashanu/Keyvone Lee
Defensive:	Joey Porter Jr.
Special Teams:	Barney Amor
	Vega loane/Mason Stahl
D-Squad Defensive:	Cody Romano/Andrew Sharga

SEPT. 10 - OHIO

 Offensiv 	e:	Nicholas Singleton
		Chop Robinson
 Special T 	eams:	
		Grayson Kline/Robert Rossi
 D-Squad 	Defensive:	Stephen Ripka/Jake Wilson
 D-Squad 	Special Teams:	Tyler Holzworth

SEPT. 17 - AUBURN

•	Offensive:	Offensive Line
•	Defensive:	Ji'Ayir Brown/Adisa Isaac
•	Special Teams:	Jake Pinegar
		Jan Mahlert/Sam Siafa
		Rodney McGraw/Jeffrey Davis Jr.
•	D-Squad Special Teams:	Jaden Seider

SEPT. 24 - CENTRAL MICHIGAN

Offensive:	Kaytron Allen
Defensive:	
Special Teams:	Barney Amor
D-Squad Offensive:	
D-Squad Defensive:	Mehki Flowers/Smith Vilbert
	Cody Romano

OCT. 1 - NORTHWESTERN

•	Offensive:	Brenton Strange/Sal Wormley
•	Defensive:	Ji'Ayir Brown/PJ Mustipher
•	Special Teams:	Barney Amor
•	D-Squad Offensive:	Jim Fitzgerald/Tyler Holzworth
		Cody Romano/Smith Vilbert
•	D-Squad Special Teams:	Jan Mahlert

OCT. 15 - MICHIGAN

•	D-Squad Uttensive:	Anthony ivey/ian Harvie
•	D-Squad Defensive:	Jake Wilson
•	D-Squad Special Teams:	Keon Wylie

OCT. 22 - MINNESOTA

Offensive:	Sean Clifford
Defensive:	Curtis Jacobs
Special Teams:	Dominic DeLuca
	Ben Hartman
 D-Squad Defensive: 	Davon Townley Ir /Cristian Driver

D-Squad Special Teams:Jason Estrella

WIDE RECEIVER NOTES

- Offensive recruiting coordinator/wide receivers coach **Taylor Stubblefield** is in his third season on the Penn State staff.
- As a player, Stubblefield caught 325 passes, which was an NCAA record at the completion of his career at Purdue.
- He still owns the Big Ten record for career receptions and ranks second in conference history with 3,629 yards.
- Stubblefield was a consensus All-American and a finalist for the Biletnikoff Award in 2004.
- Leading the wideout room is Parker Washington, who has caught a pass in all 29 games of his career.
- Washington had a 20-yard reception against Purdue, a 34-yard grab against Ohio, a 26-yard catch at Auburn, catches of 20 and 27 yards against Central Michigan and a 43-yard catch against Northwestern.
- He led PSU with six receptions and 64 receiving yards vs. CMU.
- Washington tallied seven catches for 70 yards and a 35-yard touchdown against Minnesota.
- The 35-yard grab gave him 27 career receptions of 20+ yards.
 - The sophomore owns 130 career receptions, ranking 10th alltime at Penn State.
 - Washington's 100 receptions in his first two seasons of his career are second-most ever at Penn State for a player in their first two years, trailing only DaeSean Hamilton (127 combined in 2014 and 2015).
 - Washington and transfer Mitchell Tinsley (158) both have over 100 career receptions.
 - Washington has recorded 1,697 career receiving yards, good for 17th in program history.
 - With Tinsley (2,119) and Washington, Penn State has two players over 1,500 career receiving yards.
 - Tinsley (22) and Washington (11) both have double-digit career receiving touchdowns.
 - Tinsley and Washington were two of 30 FBS receivers entering the 2022 season with at least 100 receptions, 1,300 receiving yards and 10 receiving touchdowns in their career.
 - Tinsley and Washington are both on the Biletnikoff Award watch list, while Washington is also on the Earl Campbell Tyler Rose Award watch list.
 - KeAndre Lambert-Smith (521), Tinsley and Washington each recorded over 500 receiving yards last season. Penn State entered the season as one of nine FBS teams, and one of six Power Five teams, with three receivers on the roster who tallied 500+ receiving yards in 2021.
 - Lambert-Smith has started 23 career games and had a reception in 20-straight games, before his streak was snapped against Northwestern.
 - The sophomore had four catches for 58 yards at Purdue, including a 29-yard touchdown reception in the fourth quarter.
 - Lambert-Smith completed a 25-yard pass to Sean Clifford against Auburn.
 - It was Penn State's first pass completed by a receiver since Jahan Dotson's 21-yard completion to Washington against Indiana in 2021.

- Penn State welcomed Tinsley as a transfer this past offseason. Tinsley spent the previous two seasons at Western Kentucky.
- Tinsley had a team-high seven catches for 84 yards at Purdue.
- He had a 27-yard reception on PSU's game-winning drive in the fourth quarter at Purdue.
- The senior hauled in a 12-yard touchdown reception in the second quarter against Ohio, his first reception and first touchdown as a Nittany Lion.
- Tinsley made a 34-yard grab against Auburn.
- The senior made a 5-yard touchdown catch in the first quarter against Central Michigan. He added a 29-yard catch in the game.
- Tinsley had five catches for 57 yards at Michigan.
- The senior collected four catches for 58 yards and a 20-yard score against Minnesota. He added a 30-yard catch.
- Tinsley, a senior, has a reception in 33-straight games, tied for the eighth-longest reception streak in the nation.
- Among current FBS receivers, Tinsley ranks sixth in career receiving touchdowns (22), 22nd in career receiving yards (2,119) and 26th in career receptions (158).
- Tinsley is one of eight FBS receivers with 150 receptions, 2,100 receiving yards and 22 receiving touchdowns in his career.
- Tinsley has 31 career receptions of 20 or more yards and six receptions of 40 or more yards. Five of those 31 receptions have come at Penn State.
- A second-team All-Conference USA selection in 2021, Tinsley finished second in the league in receiving yards (1,402, 8th nationally), receptions (87, 16th) and touchdown receptions (14, 5th).
- The Nittany Lions had a program-record 17 different passcatchers against Ohio.
- Since 1960, Penn State has had 11 seasons with 17 players catching at least one pass. The Nittany Lions had 17 pass catchers in the Ohio game.
- Against Ohio, redshirt freshman Liam Clifford, redshirt freshman Jaden Dottin, freshman Omari Evans, freshman Kaden Saunders and redshirt freshman Harrison Wallace III all made their first career receptions.
- Clifford had a 20-yard reception against Central Michigan.
- Evans hauled in a 32-yard touchdown pass in the third quarter, his first career reception and first career touchdown reception, against Ohio.
- Dottin made his first career start vs. Ohio.
- Wallace had four receptions for 35 yards against the Bobcats and a 26-yard reception vs. Central Michigan.
- Wallace hauled in a career-long 48-yard reception at Michigan. It's Penn State's longest reception by a wide receiver this season.
- Wallace had a 17-yard catch against Minnesota.



Mitchell Tinsley

2022 PENN STATE FOOTBALL 17

PARKER WASHINGTON



WASHINGTON STATS

CAREER RECEPTIONS

Washington has 130 receptions as a Nittany Lion, ranking 10th all-time at PSU.

career receiving yards 1,697

Washington has 1,697 career receiving yards, sitting 17th in program history.

CAREER RECEIVING TDS

Washington has hauled in 11 receiving touchdowns, tied 16th at Penn State.

CONSECUTIVE GAMES WITH A RECEPTION



Washington has a reception in all 29 games in his Penn State career, the nation's 18th-longest active reception streak.

20+ YARD RECEPTIONS



Washington has made 27 receptions of 20 or more yards as a Nittany Lion, including seven in 2022.

OFFENSIVE LINE NOTES

- Offensive line coach **Phil Trautwein** enters his third season at Penn State.
- He was named to the American Football Coaches Association (AFCA) Class of 2021"35 Under 35" list, recognizing the top-35 football coaches under the age of 35. He was the only Big Ten coach and the only offensive line coach on the 2021 list.
- In his two seasons at Penn State, Trautwein has helped seven Penn State offensive linemen to earn All-Big Ten honors.
- He's coached 17 All-Conference selections over the last four seasons, which includes a stint at Boston College as the offensive line coach.
- Trautwein was a two-time All-SEC selection and two-time team captain as a left tackle at Florida, earning first-team honors in 2008 and second-team accolades in 2006.
- He was part of the Gators winning the BCS National Championship and SEC titles in the 2006 and 2008 seasons.
- Trautwein played four years in the NFL.
- Redshirt senior center **Juice Scruggs** leads the offensive line unit and began the season on the Rimington Trophy watch list.
- Scruggs has made 20 career starts on the offensive line, including starting at center in all seven games this season.
- Redshirt junior tackle **Caedan Wallace** has 27 starts at right tackle and owns 33 career appearances.
- Sophomore **Olumuyiwa Fashanu** has appeared in 16 games and made nine starts at left tackle.
- In 49 pass protections against Purdue, Fashanu allowed zero pressures.
- Fashanu also allowed zero pressures against Ohio.
- According to Coaches By The Numbers, Fashanu (201 pass plays) and Scruggs (199) have not allowed a sack this season.
- Sophomore Nick Dawkins, redshirt senior Bryce Effner and redshirt freshman Landon Tengwall also saw playing time on the line in 2021.
- Redshirt junior **Sal Wormley** has started seven games and returns after missing the 2021 season due to injury.
- Tengwall and Wormley made their first career starts at Purdue.
- Redshirt senior Hunter Nourzad made his first Penn State start at Michigan.
- The Nittany Lions allowed no sacks against Auburn, Northwestern or Minnesota.
- Penn State didn't allow a sack against Auburn in 2021 or 2022.
- PSU ranks 28th in the country allowing 1.29 sacks per game.
- Against the Tigers, the Penn State offensive line paved the way for the Nittany Lions to rush for 245 yards and five touchdowns.
- The PSU offensive line helped the Nittany Lions to rush for 220 yards against Northwestern, including three players over 40 yards.
- Penn State rushed for 175 yards and two scores against Minnesota.
- The Nittany Lion offensive line has aided **Nicholas Singleton** to lead the nation in 30+ yard runs (6), 40+ yard runs (5) and rank second in 50+ yard runs (3).
- The Penn State offensive line has helped Singleton and Kaytron Allen to earn 100-yard rushing games this season.



Olumuyiwa Fashanu

NITTANY LIONS IN THE NFL

- A total of 43 Penn State football alumni are populating the rosters of 24 National Football League teams.
- The Nittany Lions annually are among the top 20 programs nationally in producing players in the NFL. In addition, four former Nittany Lions are members of NFL coaching staffs.
- Nine players from PSU's 2021 squad are on NFL teams.

NITTANY LIONS ON NFL ROSTERS

(Pro Experience in Parantheses)

Atlanta Falcons (2): Arnold Ebiketie (R), Derrick Tangelo (R)

Arizona Cardinals (2): Jesse Luketa (R), Trace McSorley (4) Baltimore Ravens (2): Odafe Oweh (2), Jordan Stout (R)

Buffalo Bills (2): Ryan Bates (4), DaQuan Jones (9)

Carolina Panthers (2): Yetur Gross-Matos (3), Brandon Smith (R)

Chicago Bears (1): Jaquan Brisker (R)

Cleveland Browns (1): Jesse James ^{IR} (7)

Cincinnati Bengals (1): Nick Bowers (2)

Dallas Cowboys (2): Connor McGovern (4), Micah Parsons (2)

Denver Broncos (1): KJ Hamler (3)

Detroit Lions (3): Jason Cabinda ^{PUP} (5), *Sam Ficken (6)*, Amani Oruwariye (4)

Green Bay Packers (2): Adrian Amos^c (8), Rasheed Walker (R) **Indianapolis Colts (1):** Will Fries (2)

Los Angeles Chargers (1): Austin Johnson (7)

Los Angeles Rams (3): Grant Haley R (3), Allen Robinson II (9), Nick Scott (4)

Miami Dolphins (1): Mike Gesicki (5)

Minnesota Vikings (1): Dan Chisena (3)

New Orleans Saints (1): Blake Gillikin (3)

New York Giants (2): Saquon Barkley (5) ^c, Cam Brown (3) ^c

Philadelphia Eagles (1): Miles Sanders (4)

Pittsburgh Steelers (2): Marcus Allen (4), Pat Freiermuth (2)

San Francisco 49ers (2): Kevin Givens (3), Robbie Gould (18)

Tampa Bay Buccaneers (3): Chris Godwin (6), Carl Nassib (7), Donovan Smith (8)

Washington Commanders (4): *Troy Apke (5)*, Tariq Castro-Fields ^{IR} (R), Jahan Dotson (R), Shaka Toney (2)

Italics indicates practice squad | ^c Team Captain | ^{IR} Injured Reserve ^{PUP} Physically Unable To Perform List *As of October 16, 2022

FOUR FORMER LIONS ON NFL COACHING STAFFS Four former Nittany Lions are patrolling the sidelines as part of NFL coaching staffs in 2022.

D'Anton Lynn (Baltimore, defensive backs)

Jeff Nixon (Carolina, assistant head coach, offense)

DeOn'tae Pannell (Detroit, WCF minority coaching assistant) Paul Pasqualoni (Carolina, defensive line)

Paul Pasquaioni (Carolina, defensive line)



DEFENSIVE NOTES

- Manny Diaz was hired as Penn State's defensive coordinator and linebackers coach on Dec. 11, 2021.
- Diaz, who has 24 years of collegiate coaching experience, including three as a head coach and 13 as a defensive coordinator, joined the Nittany Lions after spending six seasons (2016-21) at the University of Miami, including three seasons as head coach (2019-21), where he coached the Hurricanes to three bowl appearances.
- Defenses under Diaz have been a force behind the line of scrimmage. From 2018-20, Miami's defense featured at least one player with 15 tackles for loss: Jaelan Phillips (15.5) in 2020, Gregory Rousseau (19.5) in 2019 and Jonathan Garvin (18.0) in 2018.
- During Diaz's tenure in Miami, the Hurricanes ranked in the top 10 nationally in tackles for loss each year. Miami was No. 9 in 2021 (7.75 per game), No. 4 in 2020 (8.6), No. 4 in 2019 (8.3), No. 1 in 2018 (10.5), No. 4 in 2017 (8.5) and No. 5 in 2016 (8.3).
- Penn State tallied a school-record 16 pass breakups at Purdue, including six by CB Joey Porter Jr. and four by S Keaton Ellis.
- Penn State's school-record 16 pass breakups at Purdue are the most by an FBS team in a game since Tulane had 20 vs. East Carolina in 2018.
- Porter's six pass breakups are a school record and tied a Big Ten single-game record, matching Michigan's Jourdan Lewis (vs. Michigan State, 2015) and Minnesota's Michael Carter (vs. Purdue, 2012).
- His six pass breakups are the most by an FBS player since Houston's William Jackson III had seven against Temple in 2015.
- The Nittany Lions held Purdue's Aidan O'Connell to 30-of-60 passing (50 percent) after he completed 71 percent of his passes in 2021.
- PSU limited Ohio to 264 total yards and Central Michigan to 88 rushing yards.
- Penn State caused a safety in the second quarter vs. Ohio, its first safety since 2018 at Pitt (holding in the end zone).
- Against Ohio, the Nittany Lions snapped a streak of 20-straight games forcing a turnover. In those 20 games, Penn State forced 29 total turnovers (19 interceptions, 10 fumbles).
- At Auburn, Penn State recorded 11 tackles for loss and six sacks.
- Penn State forced four takeaways (two fumbles, two interceptions). It was the Nittany Lions' first time with four takeaways since the Michigan State game in 2019.
- Against the Tigers, 28 Penn State players played double-digit snaps on defense.
- The Nittany Lions recorded four takeaways against Central Michigan, marking their second-straight game with four takeaways, the first time that the Nittany Lions have forced at least four turnovers in two straight games since forcing four by both Virginia and Navy early in the 2012 season.
- Penn State registered 9 pass breakups in the first half and 13 in the CMU game. The Nittany Lions recorded double-digit pass breakups in a game for the second time this season.
- The Nittany Lions held Northwestern to just 31 yards rushing on 28 carries. Twenty-nine of Northwestern's 31 yards came on one carry. Penn State held NU to two yards on the other 27 rushes.
- The Nittany Lions held Northwestern to zero or negative yards on 14 of the Wildcats' 28 rushes.
- Penn State held Northwestern without a first down in the first quarter and forced five three-and-outs to start the game, the most to start a game since seven against ldaho in 2019 and the most against a Big Ten foe since 2011 vs. Illinois (six).
- The Nittany Lions forced three turnovers against the Wildcats (two fumbles, one interception).
- Penn State forced 11 turnovers in a three-game span (Auburn, Central Michigan, Northwestern), the most in any three-game stretch since forcing 13 in 1996 (5 vs. Northwestern, 5 vs. Michigan, 3 vs. Michigan State).
- At Michigan, LB Curtis Jacobs recorded a 47-yard pick-six in the second quarter. It was PSU's first pick-six since Daequan Hardy's 17-yard interception return at Michigan State in 2021.
- The Nittany Lions held Michigan to 145 passing yards.

- Penn State held Minnesota to 2-of-13 (15.3 percent) on third down. The Gophers began the game 0-of-6 after entering the game with an FBS-leading 66.2 conversion percentage.
- PSU limited Minnesota to 175 passing yards.
- Penn State leads the country with 58 pass breakups, 14 more than any other FBS team.
- The Nittany Lions have four players who rank among the Top 50 in the pass breakups per game.
- Porter Jr. holds second in the nation with 11 pass breakups and fifth in the country averaging 1.57 per game.
- CB Kalen King has 10 pass breakups, while CB Johnny Dixon has six breakups and an interception. King is tied fifth in the country in pass breakups.
- Dixon and Ellis, both with six breakups, are tied 46th in the nation.
- The Nittany Lions have 11 players who have recorded at least one sack this season, tied sixth-most in the nation and tied second-most among Power Five teams.
- The Nittany Lions hold 21st in the country with 14 takeaways this season (seven fumble recoveries, seven interceptions).
- Penn State has held opponents to a 50.7 completion percentage (138-of-272), good for third in the country and second among Power Five teams.
- PSU has held three teams under a 50 completion percentage this season (Ohio, 42.5; Northwestern, 40.5; Minnesota 40.9).
- The Nittany Lions have forced a turnover on 24.1 percent of opponent possessions, ranking 12th in the nation and fifth among Power Five teams.
- Penn State ranks 17th in the country with seven fumble recoveries.
- The Nittany Lions hold fifth in the nation in passing efficiency defense (103.21) and 20th in scoring defense (18.9).
- Penn State sits 20th in the country in red zone defense, allowing a 76.0 conversion rate. The Nittany Lions have made six red zone stops this season.
- According to Pro Football Focus, Penn State leads the country with 140 quarterback pressures this season.
- Over the last eight seasons, PSU sits second nationally in sacks per game (2.94; trailing only Clemson), third in QB hurries (934), fourth in total pressures generated (1,395), fourth in fewest passing TDs allowed per game (1.07), eighth in fewest passing yards per attempt (6.27), eighth in tackles for loss percentage (10.43) and 12th in fewest rushing yards per attempt (3.64).
- Penn State's 279 sacks over the last eight years (2015-22) are fifth behind Clemson (353), Alabama (336), Pitt (306) and Ohio State (282).
- Over the last eight years, Penn State has accumulated a 8.24 percent sack percentage (279 sacks on 3,911 plays), which ranks 10th in the FBS.
- Since 2014, Penn State has held opponents to seven or less points 24 times, tied sixth-most among FBS teams. Eighteen of those 24 games have been against Big Ten opponents.
- In the James Franklin era, Penn State has recorded seven shutouts, fifth-most among FBS teams.
- Penn State also has the fifth-most shutouts (12) in the FBS since 2007.
- Since 2014, PSU has held an opponent under 300 total yards 47 times, eighth-most among FBS teams.
- Since 2014, the Nittany Lions have allowed less than 200
 passing yards in 61 games, tied for the sixth-most among FBS
 teams, and have held opponents under 100 passing yards in 16
 games in that span, tied 10th-most among FBS teams.
- Since 2014, Penn State has held opponents under 100 rushing yards on 43 occasions, tied 12th-most among FBS teams, and have held opponents under 50 rushing yards in 16 games, also 12th-most among FBS teams.
- Penn State has registered 10 or more tackles for loss 26 times since 2014, tied second-most among FBS teams.
- The Nittany Lions have forced multiple takeaways in a game on 45 occasions since 2014 and three times in 2022.

PJ MUSTIPHER





Mustipher has made 130 career stops at Penn State, including 37 tackles in 2019 and 35 tackles in 2020.

CAREER SOLO TACKLES

62

Sixty-two of Mustipher's 130 career tackles are solo tackles.

career tfl 11.0

Mustipher has tallied 11.0 career tackles for loss as a Nittany Lion.

career sacks 3.0

Mustipher has collected three sacks in his time in Happy Valley.



Mustipher has forced two fumbles as a Nittany Lion.



DEFENSIVE LINE NOTES

- John Scott Jr. is in his third season heading the Nittany Lion defensive line corps. Scott brings 18 years of collegiate coaching experience to the Penn State defensive line room with two additional years of coaching experience in the NFL.
- In Scott's first two seasons at Penn State, the Nittany Lions had three first-team All-Big Ten selections in Odafe (Jayson) Oweh and Shaka Toney in 2020 and Arnold Ebiketie in 2021.
- Six Nittany Lions earned All-Big Ten accolades in the last two seasons.
- The Nittany Lions defensive line room features 2021 All-Big Ten honoree DT PJ Mustipher.
- Mustipher, a senior and team captain, anchors the Nittany Lion defensive line room, having appeared in 47 career games and making 23 starts. In his Penn State career, Mustipher owns 130 tackles, 11.0 tackles for loss and three sacks.
- Mustipher is a team captain for the second-straight season.
- Despite suffering a season-ending injury at lowa on Oct.
 9, Mustipher was named a 2021 All-Big Ten second team selection by the coaches.
- Mustipher began the season on watch lists for the Comeback Player of the Year Award, Rotary Lombardi Award, Bronko Nagurski Trophy and Outland Trophy.
- The senior led Penn State with six tackles (three solo) against Central Michigan and eight tackles (four solo) vs. Northwestern. He added a half-tackle for loss against the Wildcats.
- Redshirt senior DE Nick Tarburton has appeared in 29 career games, making 15 starts.
- Tarburton recorded a solo tackle for loss against Central Michigan.
- Tarburton had a strip-sack late in the second quarter vs. Northwestern, earning his first career forced fumble.
- Tarburton also recovered a fumble vs. Northwestern, his second career fumble recovery.
- Sophomore DE **Adisa Isaac** earned his first career start against Purdue.
- Isaac is on the Comeback Player of the Year Award watch list.
- · Isaac tallied two stops and a tackle for loss vs. Ohio.
- Isaac recorded a career-high three tackles for loss, including a solo sack, at Auburn. He added two QB hurries.

- Isaac posted a career-high five tackles vs. Minnesota, adding a half-tackle for loss and a QB hurry.
- Penn State welcomed sophomore DE Chop Robinson to the program this summer. Robinson transfered from the University of Maryland.
- Robinson was a 2021 ESPN Midseason True Freshman All-American.
- In his Penn State debut, Robinson had a key QB hurry to force an incompletion on Purdue's final play of the game.
- Robinson collected two tackles, a tackle for loss and a pass breakup against Ohio.
- At Auburn, Robinson recorded his first sack as a Nittany Lion with a strip-sack in the second quarter. Robinson also recovered a fumble in the third quarter.
- Robinson tallied four tackles against Northwestern.
- Against Michigan, Robinson notched a career-best five tackles (four solo) and had a key pass breakup, which resulted in Curtis Jacobs' 47-yard pick-six.
- Freshman DE Dani Dennis-Sutton collected his first career tackle for loss and sack in the fourth quarter at Auburn.
- Dennis-Sutton notched two sacks, both in the fourth quarter, against Central Michigan. He added a pass breakup against the Chippewas.
- The freshman had three tackles at Michigan.
- Sophomore DE Amin Vanover registered two tackles vs. the Boilermakers. He recorded one pass breakup in each game vs. Ohio, Auburn and Central Michigan.
- Redshirt junior DT **Hakeem Beamon** had two pass breakups, on consecutive plays, vs. Northwestern.
- Beamon had a solo tackle for loss at Michigan.
- Redshirt junior DT **Dvon Ellies** has also seen valuable time at defensive tackle, making two career starts.
- Ellies forced a fumble in the second quarter at Michigan.
- Freshman DT **Zane Durant** made his collegiate debut against Purdue, registering a tackle.
- Sophomore DT Coziah Izzard posted two tackles for loss, including a solo sack, at Michigan.
- He became the 11th different Nittany Lion with at least one sack this year.



Adisa Isaac

2022 PENN STATE FOOTBALL 19

COACHING STAFF NOTES

COACHING STAFF CHANGES

- Penn State added defensive coordinator/linebackers coach Manny Diaz, special teams coordinator/outside linebacker/nickels coach Stacy Collins and assistant athletic director for football performance enhancement Chuck Losey.
- Diaz, who has 24 years of collegiate coaching experience, including three as a head coach and 13 as a defensive coordinator, joins the Nittany Lions after spending six seasons (2016-21) at the University of Miami, including three seasons as head coach (2019-21).
- Collins, who has 24 years of collegiate coaching experience, joins the Nittany Lions after spending the 2021 season as Boise State's special teams coordinator and edge coach.
- During the 2021 campaign, Collins' special teams unit blocked three punts (T-7th nationally) and four kicks overall to rank ninth in FBS. Of the three blocked punts, two were returned for touchdowns.
- Losey, who was previously associate director of performance enhancement for football, will lead the performance enhancement staff for football. He replaces Dwight Galt III, who retired.

LETTERMEN MAKING THEIR RETURN

- Nine members of the coaching and support staff played at PSU.
- Associate head coach/cornerbacks coach Terry M. Smith was a three-year starter at wide receiver from 1989-91. He ranks tied for 10th in career receiving touchdowns (15), 13th in career receiving yardage (1,825) and 14th in career receptions (108).
- Tight ends coach **Ty Howle** was a four-year letterwinner on the Penn State offensive line from 2009-13. He played in 47 career games, making 13 starts. The 2013 team captain made starts at center and left guard and was a four-time Academic All-Big Ten selection.
- Defensive graduate assistant **Deion Barnes** made 31 starts as a Nittany Lion from 2012-14. In 2014, Barnes tallied 12.5 tackles for loss and six sacks. He led PSU with 10 tackles for loss and six sacks in 2012 to earn consensus freshman All-American honors.
- Analyst and analytics coordinator Dan Connor was a two-time first team All-America linebacker for Penn State in 2006 and 2007, the 14th Nittany Lion to be named a two-time first-team All-American. He finished his career as Penn State's all-time leader with 419 tackles.
- Analyst and analytics coordinator **Danny Rocco** lettered as a linebacker for the Nittany Lions in 1979 and 1980, playing for the Liberty and Fiesta Bowl teams.
- Assistant director of performance enhancement Tyrone Smith was a defensive tackle for PSU and lettered during the 2014 season.
- Assistant recruiting coordinator Alan Zemaitis was a four-year letterman and three-time All-Big Ten selection for the blue and white from 2002-05. Zemaitis sits tied fifth all-time at Penn State with 12 career interceptions. He also holds fifth all-time at Penn State with 46 passes defended. Zemaitis helped the Nittany Lions to a Big Ten Championship in 2005.
- Director of football academic services Todd Kulka lettered as a linebacker and graduated in 1995. He helped Penn State to a 9-3 record and an Outback Bowl victory in 1995.
- Director of the football letterman's club **Wally Richardson** was a four-year letterman as a quarterback in 1992 and 1994-96. Richardson ranks 12th all-time at Penn State with 4,419 career passing yards. He also sits eighth all-time with 378 completions and 12th all-time with 27 touchdown passes.

ASSISTANT COACHES



Manny Diaz Defensive Coord./ Linebackers Field



Stacy Collins Special Teams Coord./Outside LB/ Nickels Field



Mike Yurcich

Offensive Coord./

Ouarterbacks

Field



Ty Howl

y Howle ght Ends Rooth Booth Anthony Poindexter Co-Defensive Coordinator/Safeties





Ja'Juan Seider !./ Co-Offensive Coord./ Running Backs Field



Assoc. Head Coach/

Cornerbacks

Field





 Taylor Stubblefield Wide Receivers
 Phil Trautwein Offensive Line

Field

Field

Phil trout-wine

Field

JAY-juan cider

2022

CORNERBACKS NOTES

- Terry M. Smith is in his ninth season as Penn State's cornerbacks coach. He is also the program's associate head coach and defensive recruiting coordinator.
- Over the last seven seasons, Smith has tutored a secondary which has seen eight defensive backs taken in the NFL Draft, including two in 2022, tied for the ninth-most nationally.
- Smith was a four-year letterwinner (1988-91) and three-year starter at wide receiver at Penn State. He ranks tied for 10th in career receiving touchdowns (15), 13th in career receiving yardage (1,825) and 14th in career receptions (108).
- Penn State's cornerbacks room is led by All-Big Ten returnee Joey Porter Jr., who has played in 32 career games with the Nittany Lions and has made 28 starts.
- Penn State has held opponents to a 50.7 completion percentage (138-of-272), good for third in the country and second among Power Five teams.
- PSU has held three teams under a 50 completion percentage this season (Ohio, 42.5; Northwestern, 40.5; Minnesota 40.9).
- Penn State leads the country with 58 pass breakups, 14 more than any other FBS team.
- The Nittany Lions have four players who rank among the Top 50 in the pass breakups per game.
- Porter Jr. holds second in the nation with 11 pass breakups and fifth in the country averaging 1.57 per game.
- Porter tallied a career-high six pass breakups against Purdue, earning Bednarik Award National Player of the Week honors.
- The junior added a team-high eight tackles and made his first career fumble recovery.
- Porter's six pass breakups vs. the Boilermakers set a school record and tied a Big Ten single-game record. He matched Michigan's Jourdan Lewis (vs. Michigan State, 2015) and Minnesota's Michael Carter (vs. Purdue, 2012).
- Porter's six pass breakups are tied for the most in a single game for an FBS player since Houston's William Jackson III had seven against Temple in 2015.
- According to Pro Football Focus, Porter's six forced incompletions tied for the most in a game by a Power Five cornerback since 2014.
- Porter began the 2022 campaign on watch lists for the Bednarik Award, Bronko Nagurski Trophy, Jim Thorpe Award and Lott IMPACT Trophy. Porter was also named Preseason All-America second team by Sports Illustrated.

- He recorded five tackles and three pass breakups vs. Central Michigan.
- Porter had a pass breakup and a QB hurry vs. Minnesota.
- Redshirt junior Daequan Hardy accounted for two tackles and two pass breakups, including a key breakup to force a Purdue punt late in the fourth quarter.
- Hardy broke up one pass against Northwestern.
- Hardy forced a fumble in the third quarter at Michigan.
- Sophomore Kalen King recorded one pass breakup at Purdue, had another pass breakup at Auburn and one vs. Northwestern.
- King forced and recovered a fumble against Central Michigan, his second career forced fumble and first recovery. He also broke up a career-best four passes.
- King registered a solo tackle for loss in the third quarter at Michigan.
- King had three tackles and a pass breakup against the Gophers.
- King has 10 pass breakups this season, tied fifth in the nation.
- Junior Johnny Dixon registered his first career sack and broke up two passes against the Boilermakers.
- Dixon recorded a career-high 1.5 tackles for loss and a solo sack against Ohio.
- Dixon intercepted a pass in the second quarter and tallied three pass breakups against Central Michigan.
- He had a key pass breakup late in the fourth quarter vs. Northwestern.
- Dixon has six pass breakups and an interception this season. He is tied 46th in the nation in pass breakups.
- According to Coaches By The Numbers, Dixon (27 percent), King (43) and Porter (41) are allowing under a 44.0 completion percentage when targeted.
- Junior Marquis Wilson made the switch back to cornerback after being listed as an athlete for the 2021 season. He's played in 34 games, including two starts, with 50 tackles, five pass breakups and two interceptions.
- Wilson had two pass breakups vs. Ohio.
- Wilson tied for a team high with six tackles (four solo) and a halftackle for loss at Auburn.

2022



Kalen King



Johnny Dixon

JOEY PORTER JR.



CAREER TACKLES

108

Porter has recorded 108 tackles as a Nittany Lion.

CAREER SOLO TACKLES



Eighty-two of Porter's 108 tackles are solo stops.

career tfl 2.0

Porter has two tackles for loss in his Penn State career, including a solo sack.

Porter has 20 pass breakups as a Nittany Lion, including 11 breakups, good for second in the FBS, this season.



Porter registered his first career fumble recovery at Purdue.

2022 PENN STATE FOOTBALL 21

LINEBACKERS NOTES

- In addition to leading the defense, Manny Diaz also coaches the linebacker unit.
- Penn State's linebacker corps is led by 2021 All-Big Ten honoree Curtis Jacobs, who has played in 27 career games and made 18 starts.
- Jacobs tallied six tackles, including three solo, at Purdue.
- The sophomore made five stops, a half-tackle for loss and a pass breakup against Ohio.
- Jacobs collected three tackles, including a solo sack, at Auburn.
- Jacobs earned his first career fumble recovery on a muffed punt by Central Michigan. He added three solo tackles in the game. Jacobs also recovered a fumble against Northwestern.
- The Maryland native recorded a 47-yard pick-six in the second quarter at Michigan. It was his second career interception and first career pick-six.
- Jacobs registered a career-high 14 tackles (7 solo) and two tackles for loss vs. Minnesota. He had six tackles in the first quarter.
- Redshirt senior Jonathan Sutherland brings a wealth of experience to the linebackers room, having played in 52 career games. Sutherland made the switch to a full-time linebacker (from safety) for the 2022 season.
- Sutherland notched three tackles, including his first career full sack, and his 100th career tackle at Purdue.
- The senior tallied his first career fumble recovery at Auburn.
- He joins Sean Clifford as the only four-time team captains in program history.
- Sutherland is a semifinalist for the National Football Foundation's William V. Campbell Trophy and was on the preseason Paul Hornung Award watch list.
- Sophomore Tyler Elsdon led the Nittany Lions with six tackles (three solo) against Ohio.
- Elsdon recorded four tackles and a tackle for loss at Auburn.
- Freshman Abdul Carter and redshirt freshman Dominic
 DeLuca each notched five tackles against Ohio.
- Carter made a six stops (all solo) at Auburn, tying for the team lead. Carter added his first career sack, and tackle for loss, and forced a fumble in the second quarter, his first career forced fumble.
- Carter registered a tackle for loss vs. Northwestern and a solo tackle for loss at Michigan, while recording five tackles (four solo) against the Wolverines.
- Making his first career start, Carter collected a career-best eight tackles against Minnesota.
- Redshirt freshman Kobe King collected a career-best five tackles, including four solo, against the Tigers.
- Linebacker Micah Parsons was selected 12th overall by the Dallas Cowboys in the 2021 NFL Draft.
- Parsons was the highest drafted Penn State defensive player since Aaron Maybin went 11th overall to the Buffalo Bills in 2009.
- He was the first Nittany Lion defensive player drafted in the first round since Jared Odrick (2010; 28th overall to the Miami Dolphins) and the first PSU linebacker selected in the first round since LaVar Arrington (2000; second overall to the Washington Redskins).
- Penn State has 71 linebackers drafted all-time, the most for any school.



Curtis Jacobs

SAFETIES NOTES

- Co-Defensive coordinator/safeties coach **Anthony Poindexter** is in his second season on the Nittany Lion coaching staff.
- Poindexter has 18 years of collegiate coaching experience, including seven as a defensive or co-defensive coordinator.
- As a player, Poindexter was a two-time consensus All-American at Virginia and was chosen as the 1998 ACC Defensive Player of the Year.
- Poindexter was inducted into the College Football Hall of Fame in 2020
- Senior Ji'Ayir Brown leads the Penn State safeties.
- Brown accounted for five solo tackles at Purdue and tallied five tackles (four solo), a half-tackle for loss and a pass breakup vs. Ohio.
- Brown earned Big Ten Defensive Player of the Week honors after collecting five tackles (four solo), a solo sack, a forced fumble and an interception at Auburn. The strip-sack, in the third quarter, was his first career sack and second career forced fumble. The captain added an interception, returning it 27 yards.
- Brown was also named Bronko Nagurski National Defensive
 Player of the Week following his performance at Auburn.
- Brown intercepted a pass and returned it 30 yards against Northwestern for his eighth career interception.
- He also had a solo tackle for loss against the Wildcats to go with six tackles (five solo).
- Brown notched a team-high nine tackles (seven solo) at Michigan, including a solo tackle for loss. He had seven tackles in the first quarter.
- Brown had seven tackles and an interception against Minnesota. He returned the interception 35 yards.
- Since 2000, Brown has the third most career interception return yards (204) at Penn State, trailing only Alan Zemaitis (269; 2003-05) and Anthony Scirrotto (234; 2005-08).
- Brown has had a hand in 12 takeaways as a Nittany Lion (nine interceptions, two forced fumbles, one fumble recovery).
- Brown is on the watch lists for the Bednarik Award and Jim Thorpe Award.
- Junior Keaton Ellis brings a wealth of experience to the Penn State secondary, having appeared in 37 career games, making 14 starts.
- In his career, Ellis owns three forced fumbles, one fumble recovery, an interception and 10 pass breakups.
- Ellis is tied 46th in the nation with six pass breakups this year.
- He tallied a career-best four pass breakups at Purdue.
- Redshirt freshman Zakee Wheatley forced a fumble at Purdue, which led to a touchdown drive at the end of the second quarter.
- Wheatley recorded his first career interception in the first quarter at Auburn.
- Wheatley also had an interception against Central Michigan, returning it 34 yards. He also had a career-high five tackles.
- Sophomore Jaylen Reed made three tackles in each game
- against Purdue, Auburn, Central Michigan and Northwestern. • Reed recorded a career-best four tackles at Michigan.
- Freshman Kevin Winston Jr. made his debut against Ohio, recording three tackles.



Zakee Wheatley

JI'AYIR BROWN



BROWN STATS

career tackles

Brown has made 120 tackles through his three seasons in Happy Valley.

career solo tackles

Ninety-eight of Brown's 120 tackles have been solo stops.

CAREER INTERCEPTIONS

Brown has recorded nine interceptions as a Nittany Lion, including three in 2022.

CAREER PASS BREAKUPS

The senior has broken up eight passes as a Nittany Lion.

career int return yards 204

Brown has notched 204 career interception return yards, including an 87-yard pick-six at Maryland in 2021.



2023 HALL OF FAME BALLOT

- Penn State lettermen Ki-Jana Carter, D.J. Dozier and Paul Posluszny have been selected as a part of the national ballot for the National Football Foundation's College Hall of Fame's Class of 2023. A total of 80 players and nine coaches from FBS are on the 2023 ballot.
- The trio of standouts have an opportunity to join 20 former Nittany Lion players and five Penn State coaches who have been inducted into the Hall.
- Also on the Hall of Fame ballot is former Nittany Lion studentathlete Glenn Killinger, who is among the candidates for the divisional coach Class of 2023. Killinger was inducted into the Hall of Fame as a player in 1966.
- Carter, a running back for the Nittany Lions, was a first-team All-American during the 1994 campaign. Carter staked a claim to being one of the most decorated Penn State running backs of all-time with a junior season in which he was fourth nationally in rushing (139.9), second in scoring (10.8 ppg) and fifth in allpurpose yardage (158.4). The Westerville, Ohio native led the Big Ten in all three categories. His 7.8 yards per carry was easily the best among the nation's Top 25 rushers. His 1994 statistics included 1,539 yards rushing, the then-No. 2 season total in Penn State history, and 23 touchdowns. Carter was runner-up for the Heisman Trophy and a finalist for the Maxwell Award. He was named co-MVP of the Rose Bowl with 156 rushing yards on 21 carries, including an 83-yard touchdown run on the Nittany Lions' first offensive play. When the Cincinnati Bengals selected Carter as the first overall player picked in the 1995 NFL Draft, he became the first Nittany Lion to be chosen No. 1.
- Dozier, a tailback for the Nittany Lions, matriculated to Happy Valley from Virginia Beach, Va. He earned first team All-America honors from the Walter Camp Football Foundation in 1986. Dozier is the only Nittany Lion to the lead the team in rushing four consecutive seasons, doing so from 1983-86. He ranks No. 5 on the school career rushing yardage list with 3,2227 yards, scoring 25 touchdowns and averaging 5.2 yards per attempt. Dozier gained 1,002 yards as a freshman and tallied 811 yards and 10 touchdowns as a senior and one of the instrumental players on the Nittany Lions' 12-0 squad. Dozier was the Most Valuable Offensive Player of the Game after rushing for 99 yards and scoring the game-winning touchdown in the fourth quarter against Miami in the 1987 Fiesta Bowl to secure Penn State's second national championship.
- Posluszny, an outside linebacker for the Nittany Lions, was a first-team All-American in 2005 and 2006. Posluszny became just the second two-time winner of the Chuck Bednarik Award, presented to the nation's top defensive player, in 2006. In 2005, he also won the Butkus Award, presented to the nation's top linebacker and was a finalist for the 2006 honor. The 13th Nittany Lion to be named a two-time first-team All-American, Posluszny also was a two-time finalist for the Rotary Lombardi Award. The Nittany Lions' first two-time team captain since 1968-69, he became Penn State's career tackle leader with 372. A starter in the last 37 games of his career, Posluszny became the first Nittany Lion to lead the team in tackles three times and to post three 100-tackle seasons, recording 116 in 2006. Posluszny also was a two-time first-team ESPN the Magazine Academic All-American and was selected the 2006 Academic All-American of the Year among Division I football players.
- From Harrisburg, Killinger was a Walter Camp All-American at quarterback for the Nittany Lions in 1921. He coached at Dickinson (1922), Rensselaer (1927-32), Moravian (1933) and West Chester (1934-41, 45-59). Killinger is the winningest coach in West Chester history and is a member of the Pennsylvania Sports Hall of Fame. He died in 1988.
- Penn State has 26 players and coaches who are members of the College Football Hall of Fame. Six coaches and 20 players have earned their way into the hall of fame.
- LaVar Arrington will be inducted into the College Football Hall of Fame on December 6, 2022 at the 64th National Football Foundation (NFF) Annual Awards Dinner.

SPECIAL TEAMS NOTES

- Stacy Collins is in his first season as Penn State's special teams coordinator/outside linebacker/nickels coach.
- Collins, who has 24 years of collegiate coaching experience, joined the Nittany Lions after spending the 2021 season as Boise State's special teams coordinator and edge coach.
- During the 2021 campaign, Collins' special teams unit blocked three punts, which tied for seventh in the nation, and four kicks overall to rank ninth in FBS.
- Since 2019, Penn State's kick return defense ranks third in touchback percentage (76.5; 1st in B1G), fourth in the nation in percentage of kickoffs returned (15.9; 1st) and average kick return yards allowed (17.1; 2nd) and fifth in percentage of kickoffs returned inside the 25 (76.9; 2nd) and tied 10th in average opponent field position (25.1; 4th).
- Also since 2019, Penn State's punt return defense is ranked second in punts inside the 20 (46.6 percent) and inside the 10 (21.2) and fifth in net punting (41.7; 2nd in B1G).
- Senior K Jake Pinegar ranks second all-time at Penn State with 166 career extra points and sits 10th in career extra point percentage (95.9).
- Pinegar is tied sixth all-time at Penn State with a 72.9 field goal percentage. He's also tied ninth in field goal attempts (59) and holds sixth in field goals made (43). The lowa native is also third on the all-time scoring list with 295 career points.
- Pinegar converted all five extra points at Purdue and hit five extra points, and a 25-yard field goal, vs. Ohio.
- Pinegar hit field goals of 48 and 22 yards against Auburn as well as all five extra point attempts. He hit a 38-yard field goal and both extra point attempts vs. Northwestern.
- Pinegar converted a 27-yard field goal and two extra points at Michigan.
- Senior SN Chris Stoll is in his fourth season as Penn State's primary long snapper. He's appeared in 41 career games.
- The captain is a member of the Patrick Mannelly Award watch list. He is on the Allstate AFCA Good Works Team watch list.
- Redshirt senior P Barney Amor has placed 15 of his 30 punts inside the 20 (50 percent), ranking eighth in the country, and is second in the nation in percentage of punts inside the 10 (40 percent).
- He's tied first in the nation in total punts inside the 10 (12) and is tied 13th with 15 punts inside the 20. Amor has eight punts of 50+ yards.
- Amor ranks 23rd in the FBS and fifth in the Big Ten with a 44.2 punt average. The 44.2 average is the second-best in a season at PSU.
- The redshirt senior is a member of the Ray Guy Award watch list.
- Amor was awarded a scholarship during preseason camp.
- Amor set a career high with eight punt attempts at Purdue, including a 52-yard punt and landed three punts inside the 20, including two inside the 10.
- Against Ohio, Amor landed two punts inside the 20 and hit two punts of 50+ yards to earn Ray Guy Great 8 honors.
- At Auburn, Amor placed two punts inside the 20.
- Against Central Michigan, Amor landed three punts inside the 10, placing them at the CMU 6, 10 and 3. He added a 51-yard punt.
- Amor placed four of his five punts inside the 20 against Northwestern, including three punts inside the 10. He landed punts at the 7-, 4- and 8-yard lines. Amor was named Big Ten Special Teams Player of the Week.
- At Michigan, Amor had a 50-yard punt which landed at the Michigan 17.
- KR Nicholas Singleton had a 25-yard return at Purdue, two 20-yard kick returns vs. Ohio and a 30-yard return at Auburn.
- Singleton ranks sixth in the Big Ten with a 19.1 kick return average.
- LB Dominic DeLuca blocked a punt against Minnesota, PSU's first since Journey Brown against Buffalo in 2019.
- S Jonathan Sutherland is wearing No. 0 for the thirdstraight season as the team's special teams leader as part of a new tradition that began in 2020.

5055

BARNEY AMOR



AMOR STATS

PUNT AVERAGE

44.2

Amor is averaging 44.2 yards per punt this season, the second-best average in a season at Penn State. Amor ranks 23rd in the FBS and fifth in the Big Ten.

NET PUNTING 42.43

Penn State ranks ninth in the FBS and fourth in the Big Ten in net punting.

INSIDE THE 20

Amor has placed 15 punts inside the 20 this season, tied 13th in the FBS in total punts inside the 20 and sits eighth in the country in percentage of punts inside the 20 (50 percent).

INSIDE THE 10



Amor has landed 12 punts inside the 10, tied first in the country. He also ranks second in the country in percentage of punts inside the 10 (40 percent).



Amor has blasted eight punts of 50+ yards this season.

2022 PENN STATE FOOTBALL 23

	MERICAL ROSTER	(0 10)					
0.	NAME	POS.	EL.	HT.	WT.	HIGH SCHOOL/COACH	HOMETOW
0	Sutherland, Jonathan ****	LB	R-Sr.+	5-11	214	Episcopal (Va.)/Panos Voulgaris	Ottawa, O
1	Lambert-Smith, KeAndre **	WR	So.	6-1	176	Maury/Dyrri McCain	Norfolk, V
2	Ellis, Keaton ***	S	Jr.	5-11	189	State College Area/Matt Lintal	State College, F
3	Dixon, Johnny *	СВ	Jr.	6-0	190	Chamberlain/Jason Lane/South Carolina	Tampa, F
3	Washington, Parker **	WR	So.	5-10	212	William B. Travis/Trey Sissom	Sugar Land, Tex
4	King, Kalen *	CB	So.	5-11	189	Cass Tech/Thomas Wilcher	Detroit, Mi
5	Miller, Cam	CB	Fr.	6-0	178	Trinity Christian Academy/Verlon Dorminey	Fernandina Beach, F
5	Tinsley, Mitchell	WR	Sr.+	6-1	205	Lee's Summit/Eric Thomas/WKU/Hutchinson C.C.	Lee's Summit, I
	<i>.</i>						,
6	Wallace III, Harrison	WR	R-Fr.	6-1	190	Pike Road/Patrick Browning	Montgomery, A
6	Wheatley, Zakee	S	R-Fr.	6-2	193	Archbishop Spalding/Kyle Schmitt	Crofton, I
7	Reed, Jaylen *	S	So.	6-0	208	Martin Luther King Jr./Tyrone Spencer	Detroit, Mi
7	Saunders, Kaden	WR	Fr.	5-10	177	Westerville South/Matthew Christ	Columbus, O
8	Johnson, Tyler	WR	Fr.	6-0	189	Magna Vista/Joe Favero	Martinsville,
8	Wilson, Marquis **	CB	Jr.	5-11	180	Windsor/Rob Fleeting	Windsor, Co
9	Porter Jr., Joey **	CB	R-Jr.	6-2	194	North Allegheny (Pa.)/Art Walker	Bakersfield, Ca
9	Pribula, Beau	QB	Fr.	6-2	198	Central York/Gerry Yonchiuk	York,
10	Flowers, Mehki	S	Fr.	6-0	192	Central Dauphin East/Lance Dean	Harrisburg,
10	Singleton, Nicholas	RB	Fr.	6-0	219	Governor Mifflin/Jeff Lang	Shillington,
1	Carter, Abdul	LB	Fr.	6-3	233	La Salle College High School/John Steinmetz	Philadelphia,
1	Veilleux, Christian	QB	R-Fr.	6-4	194	Bullis School (Md.)/Patrick Cilento	Ottawa, C
12	Ivey, Anthony	WR	Fr.	5-11	191	Manheim Township/Mark Evans	Lancaster,
13	Allen, Kaytron	RB	Fr.	5-11	201	IMG Academy/Pepper Johnson	Norfolk,
13	Driver, Cristian	S	Fr.	5-11	192	Liberty Christian/Jason Witten	Flower Mound, Te
14	Clifford, Sean ***	QB	R-Sr.+	6-2	212	St. Xavier/Steve Specht	Cincinnati, 0
14	Mills, Tyrece	LB	So.	6-1	205	Northeast/Troy Gore/Lackawanna College	Philadelphia,
14	Allar, Drew	QB	Fr.	6-5	238	Medina/Larry Laird	Medina, 0
	Brown, Ji'Ayir **	S	Sr.+	5-11	202	Trenton Central/Greg Hyslop/Lackawanna College	
16							Trenton, I
6	Dinkins, Khalil	TE	R-Fr.	6-4	238	North Allegheny/Art Walker	Wexford,
7	Stahl, Mason	WR	R-So.	6-0	198	Baldwin/Loran Cooley	Pittsburgh,
8	Evans, Omari	WR	Fr.	6-0	182	Shoemaker/Toby Foreman	Killeen, Te
8	Townley Jr., Davon	DE	R-Fr.	6-6	267	North Community/Charles Adams	Minneapolis, Mi
19	Copening, Xavier	CB	Fr.	6-1	187	Avon Old Farms/Pierce Brennan	Enfield, Co
19	Dottin, Jaden	WR	R-So.	6-2	198	Suffield Academy (Conn.)/Drew Gamere	Cambridge, Ma
20	Isaac, Adisa **	DE	R-Jr.	6-4	243	Canarsie/Brian Ellis	Brooklyn, I
21	Winston Jr., Kevin	S	Fr.	6-2	200	DeMatha Catholic/Bill McGregor	Columbia, I
23	Jacobs, Curtis **	LB	So.	6-1	227	McDonogh School/Hakeem Sule	Glen Burnie, I
24	Davis Jr., Jeffrey	CB	R-Fr.	6-0	177	Kingswood Oxford School/Jason Martinez	Bristol, Co
24	Lee, Keyvone **	RB	So.	6-0	225	American Collegiate Academy/Ken Johnson	St. Petersburg, I
25	Hardy, Daeguan **	СВ	R-Jr.	5-9	179	Penn Hills/Jon LeDonne	Pittsburgh,
26	Seider, Jaden	S	R-Jr.	5-10	179	State College Area/Matt Lintal	Morgantown, W.
27	Walchak, Bobby	LB	R-Fr.	5-11	214	Pottsville Area/Tom McGeoy	Pottsville,
28	Durant, Zane	DT	Fr.	6-1	276	Lake Nona/Anthony Paradiso	Lake Nona,
29	Costantini, Sebastian *	S	R-Jr.	5-11	188	Malvern Prep/Dave Gueriera	Collegeville,
30	Davis, Amiel	RB	Fr.	6-0	204	Eastern Regional/John Doherty	Voorhees, l
30 31	Dinkins, Kolin	CB	Fr.	6-2	182	North Allegheny/Art Walker	Wexford,
		LB					
32	Wylie, Keon		Fr.	6-2	206	Imhotep Charter/Devon Johnson	Philadelphia,
33	Dennis-Sutton, Dani	DE	Fr.	6-5	253	McDonogh School/Hakeem Sule	Millsboro, [
34	DeLuca, Dominic	LB	R-Fr.	6-1	209	Wyoming Area/Randy Spencer	West Pittston,
34	Holzworth, Tyler	RB	R-Fr.	6-0	203	Delaware Valley Regional/Keith Olsommer/Delaware Valley University	Milford, I
35	Sokach-Minnick, Blaise	SN	Fr.	6-3	205	Wyoming Area/Randy Spencer West	Pittston,
35	Tutty, Jace	CB	R-Fr.	5-11	188	Stroudsburg/Jim Miller	Stroudsburg,
6	Fisher, Zuriah *	DE	So.	6-3	250	Aliquippa/ Mike Warfield	Aliquippa,
6	Ripka, Stephen	СВ	R-Fr.	6-2	181	Penns Valley/Martin Tobias	Centre Hall,
7	Brown, Trace	S	Fr.	6-0	157	Reading/Troy Godinet	Reading,
8	Smith, Tank	RB	R-Jr.	5-7	234	Penn Hills/Jon LeDonne/Saint Francis (Pa.)	Pittsburgh,
9	Dwyer, Robbie	LB	R-Jr.	6-1	259	Wyoming Valley West/Pat Keating	Pringle,
9	Green, Jashaun	S	Fr.	6-1	165	State College Area/Matt Lintal	State College,
10	Williams, Patrick	WR	Fr.	6-0	183	Eagle Academy 2/Kyron Jones	Brooklyn, I
10 11	King, Kobe	LB	R-Fr.	6-1	247	Cass Tech/Thomas Wilcher	Detroit, M
+1 12	Buddin, Jamari	LB	R-Fr.	6-2	247	Belleville/Jermain Crowell	Ypsilanti, Mi
	Pryts, Jackson	LB	Fr.	6-3	208	Hickory/William Dungee	Hermitage,
12	<i>,</i> .						
13	Elsdon, Tyler *	LB	So.	6-2	236	North Schuylkill/Wally Hall	Frackville,
44	Robinson, Chop	DE	So.	6-3	239	Quince Orchard/John Kelley/Maryland	Gaithersburg, N
44	Warren, Tyler *	TE	So.	6-6	256	Atlee/Matt Gray	Mechanicsville,
15	Katshir, Charlie ***	LB	R-Sr.	6-3	234	Cumberland Valley/Michael Whitehead	Camp Hill,



NU	MERICAL ROSTER (4	46-99)					
NO.	NAME	POS.	EL.	HT.	WT.	HIGH SCHOOL/COACH	HOMETOWN
46	Tarburton, Nick **	DE	R-Sr.	6-3	258	Pennridge/Jeff Hollenbach	Green Lane, Pa.
47	Furmanek, Alex	DT	R-Jr.	6-2	297	North East/Shawn Humes	North East, Pa.
47	Patton, Will	SN/DE	Fr.	6-4	227	Shenango/James Graham	New Castle, Pa.
48	Duzansky, Tyler	SN	R-Fr.	6-4	209	St. Francis Prep/Bob McMillen	Glen Ellyn, III.
48	Romano, Cody	LB	R-Sr.	6-2	223	Blair Academy/Jim Saylor	Newton, N.J.
49	Chizmar, Ben	LB	R-Fr.	6-0	218	Mars Area/Scott Heinauer	Gibsonia, Pa.
49	Wright, Michael	SN	R-So.	6-1	215	Blessed Trinity Catholic/Tim McFarlin	Roswell, Ga.
51	Beamon, Hakeem *	DT	R-Jr.	6-3	264	Manchester/Tom Hall	Midlothian, Va.
51	Christ, Jimmy	OL	R-So.	6-7	316	Dominion/Drake Woodard	Sterling, Va.
52	Rulli, Dominic	OL	Fr.	6-3	265	The Taft School (Conn.)/Tyler Whitley	Burlington, Ky.
52	van den Berg, Jordan	DT	R-Fr.	6-3	295	Providence Christian Academy/Parker Conley/Iowa Western	Johannesburg, South Africa
53	Dawkins, Nick *	OL	So.	6-4	315	Parkland/Tim Moncman	Allentown, Pa.
54	Harvie, Ian	OL	Fr.	6-2	260	Spring-Ford/Chad Brubaker	Royersford, Pa.
55	Mulbah, Fatorma	DT	So.	6-3	296	Susquehanna Township/Joe Headen	Harrisburg, Pa.
55	Nelson, JB	OL	Jr.	6-5	300	Mount Lebanon/Bob Palko/Lackawanna College	Pittsburgh, Pa.
56	Vanover, Amin	DE	So.	6-4	264	St. Joseph's/Augie Hoffman	Newark, N.J.
57	Traore, Ibrahim	OL	R-So.	6-5	312	Frederick Douglas Academy 1/Andrew Kell	Bronx, N.Y.
58	Artis, Kaleb	DT	Fr.	6-4	315	St. Francis Prep/Rich Carroll	Westbury, N.Y.
58	Tengwall, Landon *	OL	R-Fr.	6-6	307	Good Counsel/Andy Stefanelli	Annapolis, Md.
64	Nourzad, Hunter	OL	R-Sr.	6-3	312	The Walker School/Matt Casper/Cornell	Marietta, Ga.
65	Fitzgerald, Jim	OL	Fr.	6-7	313	Archbishop Spalding/Kyle Schmitt	Severna Park, Md.
66	Shelton, Drew	OL	Fr.	6-5	296	Downingtown West/Mike Milano	Downingtown, Pa.
69	Hartman, Ben	OL	Fr.	6-4	262	Milton/Adam Clack	Alpharetta, Ga.
70	Scruggs, Juice **	OL	R-Sr.	6-3	310	Cathedral Prep (Pa.)/Michael Mischler	Ashtabula, Ohio
71	loane, Vega	OL	Fr.	6-4	336	Graham-Kapowsin/Eric Kurle	Graham, Wash.
72	Effner, Bryce **	OL	R-Sr.	6-5	294	Metea Valley/Ben Kleinhans	Aurora, III.
73	McNeil, Maleek	OL	Fr.	6-7	336	Walter Panas/Bill Castro	New York, N.Y.
74	Fashanu, Olumuyiwa *	OL	So.	6-6	308	Gonzaga College/Randy Trivers	Waldorf, Md.
75	Detisch, Matt	OL	Fr.	6-6	297	Mars Area/Scott Heinauer	Mars, Pa.
76	Siafa, Sam	OL	Fr.	6-4	269	Downingtown West/Mike Milano	Downingtown, Pa.
77	Wormley, Sal	OL	R-Jr.	6-3	302	Smyrna (Del.)/Mike Judy	Newark, N.J.
78	Israel-Achumba, Golden	OL	R-So.	6-4	315	DeMatha Catholic/Bill McGregor	Bowie, Md.
79	Wallace, Caedan **	OL	R-Jr.	6-5	301	The Hun School/Todd Smith	Robbinsville, N.J.
80	Meiga, Malick	WR	So.	6-4	200	Cegep du Vieux/Renaldo Sagesse	Saint Jerome, QC
81	Rossi, Robert	WR	Fr.	6-4	189	Scranton Prep/Terry Gallagher	Archbald, Pa.
82	Clifford, Liam	WR	R-Fr.	6-1	199	St. Xavier/Steve Specht	Maineville, Ohio
83	Spencer, Jake	WR	So.	5-10	211	Haverford School/Michael Murphy/Colgate	Gladwyne, Pa.
84	Johnson, Theo **	TE	So.	6-6	260	Holy Names Catholic/Rob McIntyre	Windsor, Ont.
84	Mahlert, Jan	WR	R-Fr.	5-11	169	Christoph-Probst Gymnasium/Lukas Schmid	Deutschland, Germany
86	Estrella, Jason	WR	R-Fr.	6-2	188	Liberty/ John Truby	Bethlehem, Pa.
86	Strange, Brenton **	TE	R-Jr.	6-3	247	Parkersburg/Mike Byus	Parkersburg, W.Va.
87	Pearce, Kolt	TE	Fr.	6-6	210	Gilman School/Nick Bach	Baltimore, Md.
88	Cross, Jerry	TE	Fr.	6-5	254	Rufus King/Thomas Wozniak	Milwaukee, Wis.
89	Kline, Grayson	TE	R-Sr.	6-5	251	Warwick/Bob Locker	Sinking Spring, Pa.
90	McGraw, Rodney	DT	R-Fr.	6-5	263	Elkhart (Ind.)/Josh Shattuck	Chicago, III.
91	Ellies, Dvon *	DT	R-Jr.	6-1	295	McDonogh School/Hakeem Sule	Burtonsville, Md.
91	Stoll, Chris ***	SN	R-Sr.+	6-2	255	St. Francis DeSales/Ryan Wiggins	Westerville, Ohio
92	Pinegar, Jake ***	К	R-Sr.	6-2	199	Ankeny Centennial/Jerry Pezzetti	Ankeny, Iowa
92	Vilbert, Smith *	DE	R-Jr.	6-6	256	St Joseph's Regional (N.J.)/Augie Hoffman	Monsey, N.Y.
93	Sahaydak, Sander	K	R-Fr.	6-0	176	Liberty/John Truby	Bethlehem, Pa.
94	Wilson, Jake	DE	R-So.	6-3	249	Nazareth Area/Tom Falzone	Nazareth, Pa.
96	Amor, Barney	Р	R-Sr.+	6-1	192	Central Bucks/Chas Cathers/Colgate	Doylestown, Pa.
96	Groh, Mitchell	Р	R-Fr.	6-1	185	Dallastown Area/Ron Miller	Dallastown, Pa.
97	Bacchetta, Alex	Р	Fr.	6-2	209	The Westminster Schools/Gerry Romberg	Atlanta, Ga.
97	Mustipher, PJ ****	DT	Sr.+	6-4	318	McDonogh School/Dom Damico	Owings Mills, Md.
98	Sharga, Andrew	DE	Fr.	6-4	230	Northampton Area/John Toman	Northampton, Pa.
99	Izzard, Coziah *	DT	So.	6-3	292	DeMatha Catholic/Bill McGregor	Columbia, Md.
99	Nwosu, Gabriel	K/P	R-Fr.	6-6	268	The Bullis School/Patrick Cilento	Derwood, Md.

* - Letters won

Note: As a result of eligibility not counting for the 2020 season, extra years of eligibility are marked on the back end of student-athletes' career (a "+" symbol will be added on the end of "Sr." to indicate the extra year of eligibility being used).



2022 PENN STATE FOOTBALL 25

ALPHABETIC	CAL ROSTER (A-MC)
------------	-------------------

NO.		POS.	EL.	HT.	WT.	HIGH SCHOOL/COACH	HOMETOWN
15	Allar, Drew	QB	Fr.	6-5	238	Medina/Larry Laird	Medina, Ohio
13	Allen, Kaytron	RB	Fr.	5-11	201	IMG Academy/Pepper Johnson	Norfolk, Va.
96	Amor, Barney	Р	R-Sr.+	6-1	192	Central Bucks/Chas Cathers/Colgate	Doylestown, Pa.
58	Artis, Kaleb	DT	Fr.	6-4	315	St. Francis Prep/Rich Carroll	Westbury, N.Y.
97	Bacchetta, Alex	Р	Fr.	6-2	209	The Westminster Schools/Gerry Romberg	Atlanta, Ga.
51	Beamon, Hakeem *	DT	R-Jr.	6-3	264	Manchester/Tom Hall	Midlothian, Va.
16	Brown, Ji'Ayir **	S	Sr.+	5-11	202	Trenton Central/Greg Hyslop/Lackawanna College	Trenton, N.J.
37	Brown, Trace	S	Fr.	6-0	157	Reading/Troy Godinet	Reading, Pa.
42	Buddin, Jamari	LB	R-Fr.	6-2	216	Belleville/Jermain Crowell	Ypsilanti, Mich.
11	Carter, Abdul	LB	Fr.	6-3	233	La Salle College High School/John Steinmetz	Philadelphia, Pa.
49	Chizmar, Ben	LB	R-Fr.	6-0	218	Mars Area/Scott Heinauer	Gibsonia, Pa.
51	Christ, Jimmy	0L	R-So.	6-7	316	Dominion/Drake Woodard	Sterling, Va.
82	Clifford, Liam	WR	R-Fr.	6-1	199	St. Xavier/Steve Specht	Maineville, Ohio
14	Clifford, Sean ***	QB	R-Sr.+	6-2	212	St. Xavier/Steve Specht	Cincinnati, Ohio
19	Copening, Xavier	CB	Fr.	6-1	187	Avon Old Farms/Pierce Brennan	Enfield, Conn.
29	Costantini, Sebastian *	S	R-Jr.	5-11	188	Malvern Prep/Dave Gueriera	Collegeville, Pa.
88	Cross, Jerry	TE	Fr.	6-5	254	Rufus King/Thomas Wozniak	Milwaukee, Wis.
30	Davis, Amiel	RB	Fr.	6-0	204	Eastern Regional/John Doherty	Voorhees, N.J.
24	Davis Jr., Jeffrey	CB	R-Fr.	6-0	177	Kingswood Oxford School/Jason Martinez	Bristol, Conn.
53	Dawkins, Nick *	0L	So.	6-4	315	Parkland/Tim Moncman	Allentown, Pa.
34	DeLuca, Dominic	LB	R-Fr.	6-1	209	Wyoming Area/Randy Spencer	West Pittston, Pa.
33	Dennis-Sutton, Dani	DE	Fr.	6-5	253	McDonogh School/Hakeem Sule	Millsboro, Del.
75	Detisch, Matt	0L	Fr.	6-6	297	Mars Area/Scott Heinauer	Mars, Pa.
16	Dinkins, Khalil	TE	R-Fr.	6-4	238	North Allegheny/Art Walker	Wexford, Pa.
31	Dinkins, Kolin	СВ	Fr.	6-2	182	North Allegheny/Art Walker	Wexford, Pa.
3	Dixon, Johnny *	СВ	Jr.	6-0	190	Chamberlain/Jason Lane/South Carolina	Tampa, Fla.
19	Dottin, Jaden	WR	R-So.	6-2	198	Suffield Academy (Conn.)/Drew Gamere	Cambridge, Mass.
13	Driver, Cristian	S	Fr.	5-11	192	Liberty Christian/Jason Witten	Flower Mound, Texas
28	Durant, Zane	DT	Fr.	6-1	276	Lake Nona/Anthony Paradiso	Lake Nona, Fla.
48	Duzansky, Tyler	SN	R-Fr.	6-4	209	St. Francis Prep/Bob McMillen	Glen Ellyn, III.
39	Dwyer, Robbie	LB	R-Jr.	6-1	259	Wyoming Valley West/Pat Keating	Pringle, Pa.
72	Effner, Bryce **	0L	R-Sr.	6-5	294	Metea Valley/Ben Kleinhans	Aurora, III.
91	Ellies, Dvon *	DT	R-Jr.	6-1	295	McDonogh School/Hakeem Sule	Burtonsville, Md.
2	Ellis, Keaton ***	S	Jr.	5-11	189	State College Area/Matt Lintal	State College, Pa.
43	Elsdon, Tyler *	LB	So.	6-2	236	North Schuylkill/Wally Hall	Frackville, Pa.
86	Estrella, Jason	WR	R-Fr.	6-2	188	Liberty/ John Truby	Bethlehem, Pa.
18	Evans, Omari	WR	Fr.	6-0	182	Shoemaker/Toby Foreman	Killeen, Texas
74	Fashanu, Olumuyiwa *	0L	So.	6-6	308	Gonzaga College/Randy Trivers	Waldorf, Md.
36	Fisher, Zuriah *	DE	So.	6-3	250	Aliquippa/ Mike Warfield	Aliquippa, Pa.
65	Fitzgerald, Jim	0L	Fr.	6-7	313	Archbishop Spalding/Kyle Schmitt	Severna Park, Md.
10	Flowers, Mehki	S	Fr.	6-0	192	Central Dauphin East/Lance Dean	Harrisburg, Pa.
47	Furmanek, Alex	DT	R-Jr.	6-2	297	North East/Shawn Humes	North East, Pa.
39	Green, Jashaun	S	Fr.	6-1	165	State College Area/Matt Lintal	State College, Pa.
96	Groh, Mitchell	Р	R-Fr.	6-1	185	Dallastown Area/Ron Miller	Dallastown, Pa.
25	Hardy, Daequan **	CB	R-Jr.	5-9	179	Penn Hills/Jon LeDonne	Pittsburgh, Pa.
69	Hartman, Ben	0L	Fr.	6-4	262	Milton/Adam Clack	Alpharetta, Ga.
54	Harvie, lan	0L	Fr.	6-2	260	Spring-Ford/Chad Brubaker	Royersford, Pa.
34	Holzworth, Tyler	RB	R-Fr.	6-0	203	Delaware Valley Regional/Keith Olsommer/Delaware Valley University	Milford, N.J.
71	Ioane, Vega	0L	Fr.	6-4	336	Graham-Kapowsin/Eric Kurle	Graham, Wash.
20	Isaac, Adisa **	DE	R-Jr.	6-4	243	Canarsie/Brian Ellis	Brooklyn, N.Y.
78	Israel-Achumba, Golden	0L	R-So.	6-4	315	DeMatha Catholic/Bill McGregor	Bowie, Md.
12	Ivey, Anthony	WR	Fr.	5-11	191	Manheim Township/Mark Evans	Lancaster, Pa.
99	Izzard, Coziah *	DT	So.	6-3	292	DeMatha Catholic/Bill McGregor	Columbia, Md.
23	Jacobs, Curtis **	LB	So.	6-1	227	McDonogh School/Hakeem Sule	Glen Burnie, Md.
84	Johnson, Theo **	TE	So.	6-6	260	Holy Names Catholic/Rob McIntyre	Windsor, Ont.
8	Johnson, Tyler	WR	Fr.	6-0	189	Magna Vista/Joe Favero	Martinsville, Va.
45	Katshir, Charlie ***	LB	R-Sr.	6-3	234	Cumberland Valley/Michael Whitehead	Camp Hill, Pa.
4	King, Kalen *	СВ	So.	5-11	189	Cass Tech/Thomas Wilcher	Detroit, Mich.
41	King, Kobe	LB	R-Fr.	6-1	247	Cass Tech/Thomas Wilcher	Detroit, Mich.
89	Kline, Grayson	TE	R-Sr.	6-5	251	Warwick/Bob Locker	Sinking Spring, Pa.
1	Lambert-Smith, KeAndre **	WR	So.	6-1	176	Maury/Dyrri McCain	Norfolk, Va.
24	Lee, Keyvone **	RB	So.	6-0	225	American Collegiate Academy/Ken Johnson	St. Petersburg, Fla.
84	Mahlert, Jan	WR	R-Fr.	5-11	169	Christoph-Probst Gymnasium/Lukas Schmid	Deutschland, Germany
90	McGraw, Rodney	DT	R-Fr.	6-5	263	Elkhart (Ind.)/Josh Shattuck	Chicago, III.
73	McNeil, Maleek	0L	Fr.	6-7	336	Walter Panas/Bill Castro	New York, N.Y.



ALI	ALPHABETICAL ROSTER (ME-W)						
NO.	NAME	POS.	EL.	HT.	WT.	HIGH SCHOOL/COACH	HOMETOWN
80	Meiga, Malick	WR	So.	6-4	200	Cegep du Vieux/Renaldo Sagesse	Saint Jerome, QC
5	Miller, Cam	CB	Fr.	6-0	178	Trinity Christian Academy/Verlon Dorminey	Fernandina Beach, Fla.
14	Mills, Tyrece	LB	So.	6-1	205	Northeast/Troy Gore/Lackawanna College	Philadelphia, Pa.
55	Mulbah, Fatorma	DT	So.	6-3	296	Susquehanna Township/Joe Headen	Harrisburg, Pa.
97	Mustipher, PJ ****	DT	Sr.+	6-4	318	McDonogh School/Dom Damico	Owings Mills, Md.
55	Nelson, JB	OL	Jr.	6-5	300	Mount Lebanon/Bob Palko/Lackawanna College	Pittsburgh, Pa.
64	Nourzad, Hunter	OL	R-Sr.	6-3	312	The Walker School/Matt Casper/Cornell	Marietta, Ga.
99	Nwosu, Gabriel	K/P	R-Fr.	6-6	268	The Bullis School/Patrick Cilento	Derwood, Md.
47	Patton, Will	SN/DE	Fr.	6-4	227	Shenango/James Graham	New Castle, Pa.
87	Pearce, Kolt	TE	Fr.	6-6	210	Gilman School/Nick Bach	Baltimore, Md.
92	Pinegar, Jake ***	К	R-Sr.	6-2	199	Ankeny Centennial/Jerry Pezzetti	Ankeny, Iowa
9	Porter Jr., Joey **	CB	R-Jr.	6-2	194	North Allegheny (Pa.)/Art Walker	Bakersfield, Calif.
9	Pribula, Beau	QB	Fr.	6-2	198	Central York/Gerry Yonchiuk	York, Pa.
42	Pryts, Jackson	LB	Fr.	6-3	208	Hickory/William Dungee	Hermitage, Pa.
7	Reed, Jaylen *	S	So.	6-0	208	Martin Luther King Jr./Tyrone Spencer	Detroit, Mich.
36		CB	R-Fr.	6-2	181	Penns Valley/Martin Tobias	Centre Hall, Pa.
	Ripka, Stephen					,	· · · · · · · · · · · · · · · · · · ·
	Robinson, Chop	DE	So.	6-3	239	Quince Orchard/John Kelley/Maryland	Gaithersburg, Md.
48	Romano, Cody	LB	R-Sr.	6-2	223	Blair Academy/Jim Saylor	Newton, N.J.
81	Rossi, Robert	WR	Fr.	6-4	189	Scranton Prep/Terry Gallagher	Archbald, Pa.
52	Rulli, Dominic	OL	Fr.	6-3	265	The Taft School (Conn.)/Tyler Whitley	Burlington, Ky.
93	Sahaydak, Sander	K	R-Fr.	6-0	176	Liberty/John Truby	Bethlehem, Pa.
7	Saunders, Kaden	WR	Fr.	5-10	177	Westerville South/Matthew Christ	Columbus, Ohio
70	Scruggs, Juice **	OL	R-Sr.	6-3	310	Cathedral Prep (Pa.)/Michael Mischler	Ashtabula, Ohio
26	Seider, Jaden	S	R-Jr.	5-10	179	State College Area/Matt Lintal	Morgantown, W.Va.
98	Sharga, Andrew	DE	Fr.	6-4	230	Northampton Area/John Toman	Northampton, Pa.
66	Shelton, Drew	0L	Fr.	6-5	296	Downingtown West/Mike Milano	Downingtown, Pa.
76	Siafa, Sam	0L	Fr.	6-4	269	Downingtown West/Mike Milano	Downingtown, Pa.
10	Singleton, Nicholas	RB	Fr.	6-0	219	Governor Mifflin/Jeff Lang	Shillington, Pa.
38	Smith, Tank	RB	R-Jr.	5-7	234	Penn Hills/Jon LeDonne/Saint Francis (Pa.)	Pittsburgh, Pa.
35	Sokach-Minnick, Blaise	SN	Fr.	6-3	205	Wyoming Area/Randy Spencer West	Pittston, Pa.
83	Spencer, Jake	WR	So.	5-10	211	Haverford School/Michael Murphy/Colgate	Gladwyne, Pa.
17	Stahl, Mason	WR	R-So.	6-0	198	Baldwin/Loran Cooley	Pittsburgh, Pa.
91	Stoll, Chris ***	SN	R-Sr.+	6-2	255	St. Francis DeSales/Ryan Wiggins	Westerville, Ohio
86	Strange, Brenton **	TE	R-Jr.	6-3	235	Parkersburg/Mike Byus	Parkersburg, W.Va.
0	Sutherland, Jonathan ****	LB	R-Sr.+	5-11	247	Episcopal (Va.)/Panos Voulgaris	Ottawa, Ont.
					214		
46	Tarburton, Nick **	DE	R-Sr.	6-3		Pennridge/Jeff Hollenbach	Green Lane, Pa.
58	Tengwall, Landon *	OL	R-Fr.	6-6	307	Good Counsel/Andy Stefanelli	Annapolis, Md.
5	Tinsley, Mitchell	WR	Sr.+	6-1	205	Lee's Summit/Eric Thomas/WKU/Hutchinson C.C.	Lee's Summit, Mo.
18	Townley Jr., Davon	DE	R-Fr.	6-6	267	North Community/Charles Adams	Minneapolis, Minn.
57	Traore, Ibrahim	OL	R-So.	6-5	312	Frederick Douglas Academy 1/Andrew Kell	Bronx, N.Y.
35	Tutty, Jace	CB	R-Fr.	5-11	188	Stroudsburg/Jim Miller	Stroudsburg, Pa.
52	van den Berg, Jordan	DT	R-Fr.	6-3	295	Providence Christian Academy/Parker Conley/Iowa Western	Johannesburg, South Africa
56	Vanover, Amin	DE	So.	6-4	264	St. Joseph's/Augie Hoffman	Newark, N.J.
11	Veilleux, Christian	QB	R-Fr.	6-4	194	Bullis School (Md.)/Patrick Cilento	Ottawa, Ont.
92	Vilbert, Smith *	DE	R-Jr.	6-6	256	St Joseph's Regional (N.J.)/Augie Hoffman	Monsey, N.Y.
27	Walchak, Bobby	LB	R-Fr.	5-11	214	Pottsville Area/Tom McGeoy	Pottsville, Pa.
6	Wallace III, Harrison	WR	R-Fr.	6-1	190	Pike Road/Patrick Browning	Montgomery, Ala.
79	Wallace, Caedan **	OL	R-Jr.	6-5	301	The Hun School/Todd Smith	Robbinsville, N.J.
44	Warren, Tyler *	TE	So.	6-6	256	Atlee/Matt Gray	Mechanicsville, Va.
3	Washington, Parker **	WR	So.	5-10	212	William B. Travis/Trey Sissom	Sugar Land, Texas
6	Wheatley, Zakee	S	R-Fr.	6-2	193	Archbishop Spalding/Kyle Schmitt	Crofton, Md.
40	Williams, Patrick	WR	Fr.	6-0	183	Eagle Academy 2/Kyron Jones	Brooklyn, N.Y.
94	Wilson, Jake	DE	R-So.	6-3	249	Nazareth Area/Tom Falzone	Nazareth, Pa.
	Wilson, Marquis **	CB			180		
- 8			Jr.	5-11		Windsor/Rob Fleeting	Windsor, Conn.
21	Winston Jr., Kevin	S	Fr.	6-2	200	DeMatha Catholic/Bill McGregor	Columbia, Md.
	Wormley, Sal	OL	R-Jr.	6-3	302	Smyrna (Del.)/Mike Judy	Newark, N.J.
49	Wright, Michael	SN	R-So.	6-1	215	Blessed Trinity Catholic/Tim McFarlin	Roswell, Ga.
32	Wylie, Keon	LB	Fr.	6-2	206	Imhotep Charter/Devon Johnson	Philadelphia, Pa.

* - Letters won

Note: As a result of eligibility not counting for the 2020 season, extra years of eligibility are marked on the back end of student-athletes' career (a "+" symbol will be added on the end of "Sr." to indicate the extra year of eligibility being used).

2022

RECORD WATCH

RUSHING								
	LONGEST RUNS							
1.	*92 92 92 90	Bill Suter at N	ndiána 2014 vs. Washington 2017 avy 1894					
5. 6.	87 86 85		vs. Syracuse 1968 West Virginia 1964 n vs. Pitt 2019					
8.	84 84	Chafie Fields v Larry Johnson	rs. Texas 1996 vs. Illinois 2002					
10. 11.	83 81 81 <i>*non-s</i>	Ki-Jana Carter Saquon Barkle Devyn Ford vs <i>coring play</i>	ey at Purdue 2016					
		E RUSHING A QUARTER						
1. 2. 3. 4. 5. 6. 7. 8.	250 Euge 175 Trac 156 Chu 138 Zack 125 Micl 122 Stev 119 Sea 113 Tony 113 Tom		r Camegie Tech, 1913 Ohio State, 2018 Syracuse, 1938 Ohio State, 2001 Wisconsin, 2005 Syracuse, 1938 Indiana, 2020 Pittsburgh, 1990 Maryland, 2017 Minnesota, 2005					
		IN RUSHIN A OUARTER						
1. 2.	806 798	Michael Robin Trace McSorle						
3.	491	Trace McSorle	y 2017					
4. 5.	402 396	Sean Clifford Michael Robin						
5. 6.	365	Trace McSorle						
7.	346	John Hufnage	Í 1971					
8.	335	Sean Clifford						
9. 10.	325 315	Richie Lucas Rashard Casey	1959 2000					
11.	290	Rashard Casey						
12.	284	Dick Hoak 🧳	1960					
13.	282	Daryll Clark	2008					
14. 15.	263 260	Michael Robin Will Levis	ison 2002 2020					
15.	255	Pete Liske	1962					
17.	234	Richie Lucas	1958					
18.	213	Will Levis	2019					
19. 20.	211 201	Daryll Clark Zack Mills	2009 2002					
	141	Sean Clifford						
		A QUARTER						
1. 2.	1697 1637	Trace McSorle Michael Robin						
2. 3.	1037 1038	Sean Clifford						
4.	670	Rashard Casey	1997-2000					
5.	667	John Hufnage	l 1970-72					
6.	625	Richie Lucas	1957-59					
7. 8.	619 584	Daryll Clark Zack Mills	2006-09 2001-04					
ð. Q	506	Zack Willis						

CAREER RUSHING TOUCHDOWNS BY A OLIARTERBACK

Tommy Stevens

Will Levis

2016-18

2019-20

9. 506

10. 473

	DINQUINIDIDION						
1.	30	Trace McSorley	2015-18				
2.	22	Daryll Clark	2007-09				
3.	20	Michael Robinson	2002-05				
4.	14	Sean Clifford	2018-pres.				
5.	13	John Hufnagel	1970-72				
6.	11	Zack Mills	2001-04				
7.	10	Todd Blackledge	1980-82				
	10	Rashard Casey	1997-2000				
9.	8	Doug Strang	1981-84				
	8	Tommy Stevens	2016-18				

BY A OUARTERBACK 1 12 Trace McSorley 2018 2. 11 Michael Robinson 2005 11 Trace McSorley 2017 4. 10 Daryll Clark 2008 5. 7 Daryll Clark 2009 Trace McSorley 2016 **Richie Lucas** 7. 6 1958 **Richie Lucas** 1959 6 6 John Hufnagel 1972 Michael Robinson 2002 6 Tom Sherman 11. 1966 5 Todd Blackledge 1981 5 Doug Strang 1983 5 5 Rashard Casey 1999 5 Rashard Casey 2000 5 Matt McGloin 2012 Sean Clifford 2019 5 4 Sean Clifford 2022 SEASON RUSHING AVERAGE (Min. 100 attempts) 1986 1. 8.40 **Blair Thomas** 1954 2. 7.96 Lenny Moore 3. 7.77 Ki-Jana Carter 1994 4. 7.70 Larry Johnson 2002 5. 6.90 Journey Brown 2019 6. 6.62 Ki-Jana Carter 1994 7. 6.47 Eric McCoo 1998 6.47 Evan Royster 2008 9 6.17 Lydell Mitchell 1971 10. Curt Warner 1981 6.11 6.84 Nicholas Singleton (82 att.) 2022 PASSING CAREER PASSING YARDAGE 1. 9899 Trace McSorlev 2015-18 2. 9284 Sean Clifford 2018-pres. 3 8457 Christian Hackenberg 2013-15 4. 7212 Zack Mills 2001-04 5. 6390 Matt McGloin 2009-12 6. 5869 Tony Sacca 1988-91 7 5742 Daryll Clark 2006-09 8. 5382 Chuck Fusina 1975-78 9 5304 Kerry Collins 1991-94 10. 5275 Anthony Morelli 2004-07 SEASON PASSING YARDAGE Trace McSorley 2016 1. 3614 Trace McSorley 2. 3570 2017 Matt McGloin 3. 3271 2012 4. 3107 Sean Clifford 2021 3003 Daryll Clark 2009 5. 2977 Christian Hackenberg 2014 6. 2955 Christian Hackenberg 2013 7. 2679 1994 8 Kerry Collins Sean Clifford 2019 9. 2654 10. Anthony Morelli 2651 2007 GAME PASSING YARDAGE 2014 1. 454 Christian Hackenberg vs. UCF 2. 401 Sean Clifford vs. Villanova 2021 3. 399 Zack Mills vs. Iowa 2002 4. 398 Sean Clifford at Maryland 2019 5. 395 Matt McGloin vs. Indiana 2012 6. 384 Trace McSorley vs. Wisconsin 2016 7. 381 Trace McSorley at Michigan St. 2017 8. 379 Michael Robinson vs. Wisconsin 2003 9. 376 Trace McSorley vs. Michigan St. 2016 10. 371 C. Hackenberg vs. Boston Coll. 2014 11. 366 Mike McQueary vs. Pittsburgh 1997 12. 363 Sean Clifford at Maryland 2021 13. 361 Sean Clifford at Ohio State 2021 14. 358 Todd Blackledge at Miami (Fla.) 1981 15. 353 Daryll Clark vs. Akron 2009 16. 352 Kerry Collins at Michigan State 1993 17. 342 Trace McSorley vs. Washington 2017 341 Daryll Clark vs. Michigan State 2008 18. 340 Christian Hackenberg at Indiana 2013 19. 340 Sean Clifford at Minnesota 2019 340 Sean Clifford at Maryland 2020

SEASON RUSHING TOUCHDOWNS

2022 PENN STATE FOOTBALL 27

	L	ONGEST PASS PLAYS	CA	REE
1.	95 9	ean Clifford to Daniel George vs. Kent St., 2018	1.	77
2.		race McSorley to KJ Hamler 🕺 vs. Ohio State, 2018	2.	75
3.	92 E	lill Hess to Bob Higgins at Pittsburgh, 1919	3.	48
4.		teve Joachim to Jim Scott at Navy, 1971	4.	46
		ean Clifford to Jahan Dotson at Maryland, 2021	5.	43
6.		race McSorley to S. Barkley vs. Georgia State, 2017	6.	41
7.		ean Clifford to KeAndre Lambert-Smith vs. Villanova, 2021		41 41
8. 9.		Aatt Knizner at Eric Hamilton vs. Pittsburgh, 1986 ferry Collins to Freddie Scott vs. Rutgers, 1994	9.	39
10.		om Sherman to Paul Johnson at Maryland, 1967	10.	37
		oug Strang to Dean DiMidio vs. Alabama, 1983		
	80 F	at Devlin to Stephfon Green vs. Michigan, 2008		SEA
		tob Bolden to Derek Moye vs. Illinois, 2010	1	284
45		race McSorley to Irvin Charles vs. Minnesota, 2016	1. 2.	204
15.		ance Longeran to John Greene vs. Maryland, 1988	2.	270
		evin Thompson to Chafie Fields at Miami (Fla.), 1999 Daryll Clark to Chaz Powell vs. Iowa, 2009	4.	261
		hristian Hackenberg to Geno Lewis vs. UCF, 2014	5.	234
19.		evin Thompson to Chafie Fields at Purdue, 1999	6.	232
20.	76 (huck Burkhart to Tom Cherry at UCLA, 1968	7.	231
		ohn Hufnagel to Jimmy Scott at Boston Coll., 1972	8.	224
22		om Shuman to Chuck Herd vs. West Virginia, 1973	9. 10.	208 193
23.		ohn Andress to Dick Barvinchak at Iowa, 1975	11.	192
		om Bill to David Daniels vs. Temple, 1989 Jean Clifford to Jahan Dotson vs. Illinois, 2020		192
26.		Aatt McGloin to Derek Moye at Indiana, 2011		192
20.		Vill Levis to Pat Freiermuth at Nebraska, 2020	14.	189
28.		A. Robinson to Matt Kranchick vs. Wisconsin, 2003	15.	188
29.		ix times, Last:		
		ean Clifford to Jahan Dotson vs. Purdue, 2019		CAI
	*no	n-scoring play	1.	722
		GAME TD PASSES	2.	720
1	c 1		3.	693
1.		Tony Sacca vs. Georgia Tech 1991	4.	606
3.		Rashard Casey vs. La. Tech 2000 Form Sherman vs. Pittsburgh 1967	5.	513
у.		Chuck Fusina vs. Syracuse 1907	6. 7	460 444
		fodd Blackledge vs. Temple 1982	7. 8.	444
		odd Blackledge vs. Maryland 1982	9.	378
		odd Blackledge vs. Rutgers 1982	10.	371
		ohn Sacca vs. Minnesota 1993		
		Kerry Collins vs. Rutgers 1993	SE	EASO
		Vally Richardson vs. Auburn 1995 Zack Mills vs. Iowa 2002	1.	484
		Zack Mills vs. Iowa 2002 Aichael Robinson at Illinois 2005	2.	446
		Anthony Morelli vs. Buffalo 2007	3.	429
		Daryll Clark vs. Michigan State 2008	4. 5.	427 402
	4 1	Matt McGloin vs. Northwestern 2010	5. 6.	392
		Matt McGloin vs. Navy 2012	7.	387
		Matt McGloin vs. Indiana 2012	8.	386
		. Hackenberg at Wisconsin 2013	9.	381
		. Hackenberg vs. Boston Coll. 2014	10.	361
		Trace McSorley vs. Michigan St. 2016 Trace McSorley vs. Wisconsin 2016	11.	359
		race McSorley vs. USC 2016	12.	335
		race McSorley vs. Georgia St. 2017	13.	333
	4 9	Sean Clifford vs. Buffalo 2019	14. 15.	321 319
		ean Clifford at Michigan St. 2019	16.	311
		ean Clifford vs. Villanova 2021	17.	309
		Sean Clifford at Purdue 2022 Sean Clifford vs. Minnesota 2022	18.	292
	4 :	Sean Clifford vs. Minnesota 2022		292
SE	EAS	ON TOUCHDOWN PASSES	20.	279
1.	29	Trace McSorley 2016		
2.	28		U/	REE
3.	24		1.	123
	24		2.	121.
5.	2		3.	119
6.	22	, , , , , , , , , , , , , , , , , , ,	4. 5.	108. 894
7.	2 ⁷ 2 ⁷		5. 6.	894
	2		0. 7.	821
10.	20		8.	738
11.	19		9.	692
.,	19		10.	664
	19	Daryll Clark 2008	11.	658
14.	18		12.	657
11	18		13. 14	547
16.	17 17		14. 15.	505 495
	17		IJ.	77)
19.	16			
	10			

CA	REER	TOUCHDOWN PA	SSES
1.	77	Trace McSorley	2015-18
2.	75)18-pres.
3.	48	Christian Hackenberg	2013-15
4. 5.	46 43	Matt McGloin Daryll Clark	2009-12 2006-09
5. 6.	43 41	Todd Blackledge	1980-82
0.	41	Tony Sacca	1988-91
	41	Zack Mills	2001-04
9.	39	Kerry Collins	1991-94
0.	37	Chuck Fusina	1975-78
	SEAS	ON COMPLETION	IS
1.	284	Trace McSorley	2017
2.	204	Matt McGloin	2017
2.	270	Christian Hackenberg	2012
4.	261	Sean Clifford	2021
5.	234	Anthony Morelli	2007
6.	232	Daryll Clark	2009
7.	231	Christian Hackenberg	2013
8. 9.	224 208	Trace McSorley	2016 2006
9. 0.	193	Anthony Morelli Wally Richardson	1995
1.	192	Daryll Clark	2008
	192	Christian Hackenberg	2015
	192	Trace McSorley	2018
4.	189	Sean Clifford	2019
5.	188	Zack Mills	2002
	CARE	ER COMPLETION	IS
1.	722	Sean Clifford 20)18-pres.
2.	720	Trace McSorley	2015-18
3.	693	Christian Hackenberg	2013-15
4.	606	Zack Mills	2001-04
5.	513	Matt McGloin	2009-12
6. 7.	460	Anthony Morelli Daryll Clark	2004-07 2006-09
7. 8.	444 401	Tony Sacca	2006-09 1988-91
9.	378		192, 94-96
0.	371	Chuck Fusina	1975-78
SE	EASON	PASSING ATTEN	/IPTS
1.	484	Christian Hackenberg	2014
2.	446	Matt McGloin	2012
3.	429	Sean Clifford	2021
4.	427	Trace McSorley	2017
5.	402	Anthony Morelli	2007
6. 7.	392 387	Christian Hackenberg Trace McSorley	2013 2016
7. 8.	386	Anthony Morelli	2010
9.	381	Daryll Clark	2000
0.	361	Trace McSorley	2018
1.	359	Christian Hackenberg	2015
2.	335	Wally Richardson	1995
3.	333	Zack Mills	2002
4. 5.	321 319	Daryll Clark Sean Clifford	2008
5 .	311	Michael Robinson	2019 2005
7.	309	Rashard Casey	2000
8.	292	Todd Blackledge	1982
	292	Tony Sacca	1991
0.	279	Wally Richardson	1996
CA	AREER	PASSING ATTEN	/IPTS
1.	1235	Christian Hackenberg	2013-15
2.	1215	Trace McSorley	2015-18
3.	1192)18-pres.
4. 5.	1082 894	Zack Mills Matt McGloin	2001-04
э. 6.	894 824	Tony Sacca	2009-12 1988-91
o. 7.	824	Anthony Morelli	2004-07
8.	738	Daryll Clark	2006-09
9.	692		92, 94-96
0.	664	Chuck Fusina	1975-78
1.	658	Todd Blackledge	1980-82
2.	657	Kerry Collins	1991-94
3. 4.	547 505	John Shaffer Michael Robinson	1983-86 2002-05
	505 495	Kevin Thompson	2002-05 1996-99
5.			



16

13

Sean Clifford

Sean Clifford

2020

2022

RECORD WATCH

SEASON COMPLETION PCT. (Min. 100 attempts)						
1.	.667 (176-264) Kerry Collins	1994				
2.	.665 (224-387) Trace McSorley	2017				
3.	.632 (86-136) John Hufnagel	1971				
4.	.615 (115-187) Sean Clifford	2022				
5.	.609 (192-321) Daryll Clark	2009				
6.	.608 (261-429) Sean Clifford	2021				
7.	.606 (152-251) Sean Clifford	2020				
8.	.605 (270-446) Matt McGloin	2012				
9.	.598 (192-321) Daryll Clark	2008				
10.	.593 (192-361) Trace McSorley	2018				
11.	.592 (189-319) Sean Clifford	2019				
12.	.589 (231-392) C. Hackenberg	2013				
13.	.582 (234-402) Anthony Morelli	2007				
14.	.580 (112-193) Rob Bolden	2010				
15.	.579 (224-387) Trace McSorley	2016				
16.	.579 (169-292) Tony Sacca	1991				
17.	.578 (155-268) Zack Mills	2004				
18.	.577 (142-246) Chuck Fusina	1977				
19.	.576 (193-335) Wally Richardson	1995				
20.	.573 (146-255) Mike McQueary	1997				
С	AREER COMPLETION PC	Г.				
	(Min. 200 attempts)					
1.	.606 (722-1192) Sean Clifford 2018	3-pres.				
2.	.602 (444-738) Daryll Clark 20	06-09				
3.	.593 (720-1215) Trace McSorley 20	15-18				
4.	.574 (513-894) Matt McGloin 20	09-12				
5.	.563 (370-657) Kerry Collins 19	91-94				
6.)13-14				
7.		01-04				
8.	.560 (460-821) Anthony Morelli 20					
9.		75-78				
10.	.557 (171-307) Mike McQueary 19	95-97				

SEASON YARDS PER ATTEMPT (Min. 100 attempts) 1. 10.1 Kerry Collins 2. 9.4 John Hufnagel 1994 1972

Ζ.	9.4	John Hulhagel	1972			
3.	9.3	Trace McSorley	2016			
4.	9.0	Chuck Fusina	1977			
5.	8.7	John Hufnagel	1971			
	8.7	Mike McQueary	1997			
7.	8.5	Tom Shuman	1973			
	8.5	Tony Sacca	1991			
9.	8.4	Trace McSorley	2017			
10.	8.3	Sean Clifford	2019			
CAREER YARDS PER ATTEMPT						
(Min 200 attempts)						

(Min. 200 attempts) 8.9 8.7 Mike McQueary John Hufnagel 1. 2.

		(111111. 200 utterripts)	
1.	8.9	Mike McQueary	1995-97
2.	8.7	John Hufnagel	1970-72
3.	8.1	Chuck Fusina	1975-78
	8.1	Kerry Collins	1991-94
	8.1	Trace McSorley	2015-18
6.	7.9	Tom Shuman	1972-74
7.	7.8	Daryll Clark	2005-09
	7.8	Sean Clifford	2018-pres.
9.	7.5	Tom Sherman	1965-67
	7.5	Kevin Thompson	1996-98

SEASON YARDS PER COMPLETION					
		(Min. 100 attempts)			
1.	17.7	John Hufnagel	1972		
2.	16.6	Tom Shuman	1973		
3. 4.	16.1	Trace McSorley	2016		
4. 5.	15.6 15.5	Chuck Fusina Tom Sherman	1977 1967		
5. 6.	15.3	Tony Sacca	1907		
7.	15.2	Kerry Collins	1994		
	15.2	Tony Sacca	1988		
9.	15.1	Mike McQueary	1997		
10.	15.0	Todd Blackledge	1981		
11.	14.7	Doug Strang	1984		
	14.7	Tony Sacca	1991		
13.	14.5	Doug Strang	1983		
	14.5	Michael Robinson	2005		
16.	14.5 14.4	Kerry Collins Kevin Thompson	1992 1999		
10.	14.4	Michael Robinson	2003		
18.	14.3	Chuck Fusina	1976		
19.	14.0	Matt Senneca	2001		
	14.0	Kevin Thompson	1998		
	14.0	Tom Shuman	1974		
	14.0	John Andress	1975		
	14.0	Sean Clifford	2019		
CARI		ARDS PER CON	/IPLETION		
		(Min. 200 attempts)			
1.	16.0	Mike McQueary	1995-97		
2.	15.9	Tom Sherman	1965-67		
3.	15.8	John Hufnagel	1970-72		
4.	15.4	Tom Shuman	1972-74		
5.	14.7	Doug Strang	1981-84		
6. 7.	14.6 14.5	Tony Sacca Chuck Fusina	1988-91 1975-78		
7. 8.	14.3	Kerry Collins	1973-78		
9.	14.2	Michael Robinson	2002-05		
10.	14.2	Tom Bill	1987-90		
11.	14.1	Todd Blackledge	1980-82		
12.	14.1	Kevin Thompson	1996-99		
13.	13.9	John Sacca	1991-93		
14.	13.7	Chuck Burkhart	1967-69		
	13.7	Trace McSorley	2015-18		
16.	13.6	John Andress	1974-76		
18.	13.2 13.1	John Shaffer Matt Knizner	1983-86 1984-87		
10.	12.9	Daryll Clark	2005-09		
19.	12.9	Sean Clifford	2003-09 2018-pres.		
			· · ·		
SEA		OUCHDOWN F	ASS PCT.		
1.	8.08	Tom Shuman	1973		
2.	7.95	Kerry Collins	1994		
3.	7.85	Kevin Thompson	1999		
4.	7.53	Todd Blackledge	1982		
5.	7.49	Trace McSorley	2016		
6.	7.41	Pete Liske	1962		
7.	7.35	John Hufnagel	1971		
8. 9.	7.34 7.21	Doug Strang Sean Clifford	1983 2019		
9. 10.	7.19	Tony Sacca	1991		
		OUCHDOWN F			
1.	9.14	Elwood Petchel	1946-48		
2. 3.	7.67 7.17	Tom Shuman Mike McQueary	1972-74 1994-97		
з. 4.	6.76	Galen Hall	1994-97		
r.	6.76	Pete Liske	1961-63		
6.	6.48	John Sacca	1992-93		
7.	6.37	John Hufnagel	1970-72		
8.	6.33	Trace McSorley	2015-18		
9 .	6.29	Sean Clifford	2018-pres.		
10.	6.23	Todd Blackledge	1980-82		

SE.			SING EFFI 10 attempts)	CIENCY
1.	172.9		Collins	1994
2.	156.9	Trace	McSorley	2016
3. 4.	153.7 151.8		McSorley Iufnagel	2017 1971
4. 5.	149.8	Tony S		1991
6.	148.5	Sean	Clifford	2019
7.	148.0		lufnagel	1972
8. 9.	146.4 146.1		Fusina Clifford	1977 2022
10.	145.0		AcQueary	1997
11. 12.	143.7		human	1973 2008
12.	143.4 142.6	Daryll Daryll		2008
14.	137.7	Matt N	AcGloin	2012
15.	137.4		Clifford	2020
16. 17.	134.2 134.0		Blackledge ian Hackenbe	1982 rg 2013
18.	133.6		Clifford	2013
	133.6		Strang	1983
20.	131.8	Kevin	Thompson	1999
CA			SING EFFI 20 attempts)	CIENCY
1.	145.6		McQueary	1994-97
2. 3.	144.5	-	McSorley Clifford	2015-18
3. 4.	142.2 140.8		lufnagel	2018-pres. 1970-72
5.	140.4	Daryll		2006-09
6.	137.3		Collins	1991-94
7. 8.	132.7		Fusina	1975-78
o. 9.	128.3 128.0		AcGloin human	2009-12 1972-74
10.	127.7	Pete L		1961-63
SE	EASON	I INTE	ERCEPTIC	IN PCT.
1.	1.12		AcGloin	2012
2.	1.46		Collins	1992
3. 4.	1.60 1.67		Clifford ian Hackenbe	2022 rg 2015
5.	1.71	Tony S		19 1991
6.	1.79	Waĺly	Richardson	1995
7.	1.86	Daryll		2008
8.	1.94 1.94	John S	acca McSorley	1992 2018
10.	1.96		Shaffer	1986
11.	2.07		McSorley	2016
12.	2.07		ny Morelli	2006
13. 14.	2.09 2.19		Clifford Clifford	2021 2019
15.	2.47	Pete L	iske	1962
CA	AREEF	R INTE	ERCEPTIC	IN PCT.
1.	2.02		Richardson	1992, 94-96
2. 3.	2.06 2.10		McSorley AcGloin	2015-18 2009-12
3. 4.	2.10		ny Morelli	2009-12
5.	2.17	Daryll		2006-09
6.	2.26		Clifford	2018-pres.
7.	2.31 2.31	John S	acca ny Morelli	1992-93 2004-07
9.	2.51		ian Hackenbe	
10.	2.82	Pete L		1961-63
CAF			ING PERC	
			ARTING (m 10 starts)	įB
1.		22-0-0	Chuck Burkha	
2.		25-1-0	John Shaffer	1984-86
3. 4.		22-2-0 26-3-0	Tom Shuman John Hufnage	1972-74 el 1970-72
4. 5.		20-3-0 29-4-0	Todd Blackled	
6.	.871	27-4-0	Chuck Fusina	1976-78
7.		22-4-0	Daryll Clark	2006-09
8.		21-5-0 21-5-0	Kerry Collins Wally Richards	1994-97 on 1992, 94-96
10.		31-9-0	Trace McSorle	
11.	.773	8-2-1	Tom Sherman	í 1965-67
12. 13.		19-6-0 0.3.0	Kevin Thomps	
13. 14.		9-3-0 29-10-1	Mike McQuea Tony Sacca	ry 1994-97 1988-91
15.	.692	18-8-0	Anthony Mor	elli 2004-07
	.675	27-13	Sean Cliffor	d 2018-pres.

SEAS	SON	300-YD. PASSING	GAMES
1.	5	Trace McSorley	2016
2.	4	Matt McGloin	2012
	4	Christian Hackenberg	2013
	4	Christian Hackenberg	2014
	4 4	Trace McSorley	2017 2021
7.	4 2	Sean Clifford Kerry Collins	1994
7.	2	Daryll Clark	2009
	ź	Sean Clifford	2009
		300-YD. PASSING	
1.	10	Trace McSorley	2015-18
2.	9	Christian Hackenberg	2013-15
3.	7		018-pres.
4.	6 4	Matt McGloin	2009-12 1991-94
5.	4	Kerry Collins	1991-94
SEAS	SON	200-YD. PASSING	GAMES
1.	11	Matt McGloin	2012
	11	Trace McSorley	2016
	11	Trace McSorley	2016
4.	10	Kerry Collins	1994
5.	9	Christian Hackenberg	2013
6.	8	Daryll Clark	2009
0	8	Sean Clifford	2021
8.	7	Todd Blackledge	1982
	7 7	Michael Robinson	2005 2007
11.	6	Anthony Morelli Tony Sacca	1991
11.	6	Wally Richardson	1991
	6	Mike McQueary	1995
	6	Daryll Clark	2008
	6	Christian Hackenberg	2014
	6	Christian Hackenberg	2015
	6	Trace McSorley	2018
	6	Sean Clifford	2019
CAB	EER	200-YD. PASSING	GAMES
1.	28	Trace McSorley	2015-18
2.	20 23		2015-18)18-pres.
3.	21	Christian Hackenberg	2013-15
J. 4.	18	Matt McGloin	2009-12
5.	16	Kerry Collins	1991-94
5.	16	Zack Mills	2001-04
7.	14	Daryll Clark	2006-09
8.	11	Chuck Fusina	1975-78
	11	Tony Sacca	1988-91
	11	Anthony Morelli	2004-07

-		
E	E	Ē

2022 PENN STATE FOOTBALL 29

2018

2014

2019

2001

2016

2017

2003

2021

2002

2016

2017

2019

2014

2017

1997

NE	JUR	U VVAICH														
BE	CEI	IVING			SEAS	ON RECEIVING	GTDs	CAF	REER	100-YD.	RECEIVIN	G GAMES		GA	ME TOTAL	OFFENSE
		RECEIVING YAI	SDAGE	1.	13	Bobby Engram	1993	1.	16	Bobby	Engram	1991, 93-95		Yards	Rush Pass	
				2.	12	Jahan Dotson	2021	2.	11		Dotson	2018-21	1.	461		IcSorley vs. Ohio State
1. 2.	3026 2842	Bobby Engram DaeSean Hamilton	1991, 93-95 2014-17	3.	11 11	Bobby Engram Allen Robinson	1995 2012	3. 4.	10 9		Robinson Iodwin	2011-13 2014-16	2. 3.	456 452		lackenberg vs. UCF Clifford at Marvland
3.	2771	Deon Butler	2005-08		11	Chris Godwin	2012	4.	9		an Hamilton	2014-16	3. 4.	452 418		Aills vs. Ohio State
4.	2757	Jahan Dotson	2018-21	6.	10	Joe Jurevicius	1997		9		revicius	1994-97	5.	408		CSorley vs. Minnesota
5.	2479	Allen Robinson	2011-13	7.	9	0.J. McDuffie	1992	7.	8		Johnson	1999-2002	б.	402		IcSorleý vs. Washington
6. 7.	2421 2395	Chris Godwin Derek Moye	2014-16 2008-11		9	Freddie Scott	1994	8.	7		Duffie	1988-92	7.	398		Robinson vs. Wisconsin
7. 8.	2015	Jordan Norwood	2008-11		9 9	Deon Butler Mike Cosiski	2005 2017	9.	6 6	Deon I		2005-08	8. 9.	393 389		lifford vs. Villanova Iills vs. Iowa
9.	2008		1999-2002		9	Mike Gesicki DaeSean Hamilton	2017		6	Derek	Jackson Move	1980-83 2008-11	9.	389 389		lins vs. iowa IcSorley vs. Michigan St.
10.	2006	Kenny Jackson	1980-83	12.	8	Terry Smith	1991		6		e Scott	1993-95	11.	383		IcSorley at Michigan St.
11.	1988	0.J. McDuffie	1988-92		8	Derek Moye	2010		-				12.	379		lifford at Minnesota
12.	1894	Joe Jurevicius	1994-97		8	Pat Freiermuth	2018	SEA	SON	100-YD.	RECEIVIN	G GAMES	13.	371		lackenberg vs. Boston Coll.
13. 14.	1837 1825	Jack Curry Terry Smith	1965-67 1988-91		8	KJ Hamler	2019	1.	8	Allen (Robinson	2013	15	371		IcSorley vs. Nebraska
15.	1743	Derrick Williams	2005-08	17.	8 7	Jahan Dotson Kenny Jackson	2020 1982	2.			Engram	1993	15. 16.	370 369		McQueary vs. Pittsburgh asey vs. Iowa
16.	1702	Tony Johnson	2000-03	17.	7	Kenny Jackson	1983		6		Engram	1995	17.	366		lifford vs. Maryland
17.	1697	Parker Washington			7	Bobby Engram	1994	4.	5	0.J. Mo		1992	18.	364	-20 384 T.M	IcSorley vs. Wisconsin
18.	1658	KJ Hamler	2018-19		7	Deon Butler	2008		5 5	Freddi Joe Jur		1994 1996	19.	363	92 271 J.H	ufnagél at Boston College
19. 20.	1520 1481	Freddie Scott Mike Gesicki, TE	1993-95 2014-17		7	Graham Zug	2009		5		Johnson	2001		363		Robinson vs. Wisconsin
20.	1437	Chafie Fields	1996-99		7	Pat Freiermuth	2019		5	Chris G		2015		363	-32 395 M.I	McGloin vs. Indiana
22.	1343	Ted Kwalick, TE	1966-68		CVB	EER RECEPTIO	אר		5	Jahan		2020	CAF	REF	TDs BESI	PONSIBLE I
23.	1263	Scott Fitzkee	1975-78						5	Jahan		2021				
24.	1245	DeAndre Thompkins	2015-18	1.	214	DaeSean Hamilton	2014-17	11.	4		Engram	1994	1. 2.	107 89	Trace McSorle Sean Cliffor	
25.	1222	David Daniels	1988-90	2. 3.	183 179	Jahan Dotson Deon Butler	2018-21 2005-08		4 4	Joe Jur مکمد D	an Hamilton	1997 2014	3.	65	Daryll Clark	2010 1
CC	ποην	RECEIVING YAR		4.	177	Allen Robinson	2003-00		4		an Hamilton	2014	4.	55	Christian Hac	
				5.	167	Bobby Engram	1991, 93-95		4	KJ Han		2019	5.	54	Saquon Bark	
1.	1432	Allen Robinson	2013	6.	161	Derrick Williams	2005-08						6.	53	Matt McGloin	
2. 3.	1182 1101	Jahan Dotson Chris Godwin	2021 2015	7.	158	Jordan Norwood	2005-08	TC)TA	{L 0]	FFENS	5E	8.	53 51	Zack Mills Todd Blackleo	200 dge 198
3. 4.	1084	Bobby Engram	1995	8. 9.	154 144	Chris Godwin Derek Moye	2014-16 2008-11				TAL OFFE		9.	47	Tony Sacca	198 198
5.	1029	Bobby Engram	1994	9. 10.	130	Parker Washingto					IAL UFFE	1135	10.	46	Michael Robi	
6.	1018	Allen Robinson	2012	11.	129	Mike Gesicki, TE	2014-17	1		Rush Pass	Tra en MaCaulau	2015 10				
7.	982	Chris Godwin	2016	12.	125	0.J. McDuffie	1988-92	1. 2.		1697 9899 1038 9384	Trace McSorley Sean Clifford	2015-18 2018-pres.	SEA	SON	TDs RESI	PONSIBLE I
8. 9.	977 973	0.J. McDuffie Freddie Scott	1992 1994	13.	117	Jack Curry	1965-67	3.		-242 8457			1.	39	Trace McSorle	
9. 10.	973 917	Bryant Johnson	2002	14. 15.	110 109	Bryant Johnson Kenny Jackson	1999-2002 1980-83	4.	7796		Zack Mills	2001-04	2.	39	Trace McSorle	
11.	904	KJ Hamler	2019	15. 16.	109	Terry Smith	1960-65	5.	6361	619 5742		2006-09	3.	31	Daryll Clark	.,
12.	899	DaeSean Hamilton	2014	17.	107	Tony Johnson	2000-03	6.	6325	-65 6390		2009-12	4.	30	Trace McSorle	ey .
13.	885	Derek Moye	2010	18.	102	Saquon Barkley, RE		7. 8.	6000 5300	131 5869 -4 5304		1988-91 1991-94	5.	29	Daryll Clark	
14. 15.	884 873	Jahan Dotson Bobby Engram	2020 1993	19.	98	KJ Hamler	2018-19	o. 9.	5168	1637 3531				29 29	Matt McGloin Lydell Mitche	
15. 16.	869	Joe Jurevicius	1995	20.	94	Joe Jurevicius	1994-97	10.	5162	-220 5382		1975-78	8.	29	Michael Robi	
17.	866	Bryant Johnson	2001		CEN	SON RECEPTIO	סוור	11.	5154				0.	28	Sean Cliffor	
18.	857	DaeSean Hamilton	2017					12.	4911	99 4812			10.	25	Todd Blackleo	lge
19.	846	Terry Smith	1991	1.	97	Allen Robinson	2013	13. 14.	4212 4182	667 3545 -237 4419		1970-72		25	Tony Sacca	
20.	820	Parker Washington	n 2021	2. 3.	91 82	Jahan Dotson DaeSean Hamilton	2021 2014	14.		3932 0	Evan Royster	2007-10	12.	24 24	Christian Hac Doug Strang	kenberg .
	CARE	ER RECEIVING	TDs	4.	77	Allen Robinson	2014				,			24	Saquon Barkl	ev
1				5.	69	Chris Godwin	2015		SEA	SUN TU	TAL OFFE	INSE	15.	23	Ki-Jana Carte	
1. 2.	31 25	Bobby Engram Kenny Jackson	1991, 93-95 1980-83	6.	64	Parker Washingt				Rush Pass				23	Larry Johnson	n 2
2.	25	Jahan Dotson	2018-21	7.	63	0.J. McDuffie	1992	1.	4061		Trace McSorley	2017		23	Sean Cliffor	d 2
4.	22	Deon Butler	2005-08	9.	63 59	Bobby Engram Chris Godwin	1995 2016	2. 3.	3979 3328	212 3614 798 2530		2016 2018	C	EAS		L OFFENS
5.	18	Derek Moye	2008-11	10.	57	Mike Gesicki, TE	2010	4.	3270		Sean Clifford	2010	0		ARDS PE	
	18	Chris Godwin	2014-16	11.	56	KJ Hamler	2019	5.	3220	-51 3271	Matt McGloin	2012				
8.	18 17	DaeSean Hamilton Allen Robinson	2014-17 2011-13	12.	55	Terry Smith	1991	6.	3214	211 3003		2009	1.		Kerry Collins	
9.	16	0.J. McDuffie	1988-92		55	Derrick Williams	2007	7.	3156	806 2350			2. 3.		Tom Shuman Chuck Fusina	
	16	Pat Freiermuth, TE	2018-20	15.	55 54	Geno Lewis Juwan Johnson	2014 2017	8. 9.	3056 2887	402 2654 -68 2955		2019 1berg 2013	J. 4.		Ki-Jana Carte	
11.	15	Terry Smith	1988-91	IJ.	54	Saquon Barkley, RE		10.	2883	-94 2977	Christian Hacker		5.	7.70		
	15	Joe Jurevicius	1994-97	17.	53	Derek Moye	2010	11.	2874	282 2592		2008	6.	7.47		
14.	15 13	Mike Gesicki, TE Jordan Norwood	2014-17 2005-08		53	DaeSean Hamilton	2017	12.	2660	-19 2679	Kerry Collins	1994	7.		Sean Cliffor	d 2
17.	13	KJ Hamler	2005-00	19.	52	Bobby Engram	1994	13.	2638	-13 2651	Anthony Morelli		8. 9.		Daryll Clark John Hufnage	دا
16.	11	Tony Johnson	2000-03		52	Jahan Dotson	2020	14. 15.	2618 2445	201 2417 -80 2525	Zack Mills Christian Hacker	2002 1berg 2015			Trace McSorle	
	11	Scott Fitzkee	1975-78	CAR	EER V	ARDS PER RE	CEPTION	15. 16.	2445 2427	-80 2525 -61 2488	Tony Sacca	10erg 2015 1991				
	11	Freddie Scott	1993-95					17.	2336	-88 2424	Anthony Morelli		C	ARF	ER TOTA	L OFFENS
	11 11	Jesse James Parker Washington	2012-14 2020-pres	1. 2.	20.54 20.15	Ray Roundtree Joe Jurevicius	1984-87 1994-97	18.	2316	315 2001	Rashard Casey	2000	_		ARDS PE	
		i arker washington	2020 hies.	2. 3.	19.58	Saeed Blacknall	2014-17	19.	2218		Sean Clifford	2020	1.		Kerry Collins	199
				4.	19.43	Scott Fitzkee	1975-78	20. 21.	2201 2191	162 2039 -27 2218		1972 1982	1.		Mike McQuea	
				5.	18.89	Jimmy Cefalo	1974-77	21.	2191	-27 2218	Mike McQueary	1982	3.		Ki-Jana Carte	
				6. 7	18.40	Kenny Jackson Bryant Johnson	1980-83	23.	2164	-53 2221	Chuck Fusina	1977	4.	6.92		
				7. 8.	18.25 18.12	Bryant Johnson Bobby Engram	1999-2002 1991, 93-95	24.	2087	2087 0	Larry Johnson	2002	5.	6.87		
				0.	18.12	Dean DiMidio	1982-85	25.	2077	-121 2198			6. 7.		Daryll Clark Sean Cliffor	200 d 2018- p
				10.	17.71	David Daniels	1988-90	26.	2003	137 1866	Tony Sacca	1990	8.		John Hufnage	
													6		CI 1 5 .	

RECORD WATCH

67 302 R. Casey vs. Iowa 2000 26 340 S. Clifford vs. Maryland 2020 -20 384 T. McSorley vs. Wisconsin 2016 92 271 J. Hufnagel at Boston College 1972 125 238 M. Robinson vs. Wisconsin 2005 -37 395 M. McGloin vs. Indiana 2012 R TDs RESPONSIBLE FOR Trace McSorley Sean Clifford 2015-18 2018-pres. Daryll Clark 2006-09 Christian Hackenberg 2013-15 Saquon Barkley 2015-17 2009-12 . Matt McGloin Zack Mills 2001-04 Todd Blackledge 1980-82 Tony Sacca 1988-91 Michael Robinson 2002-05 N TDs RESPONSIBLE FOR Trace McSorley 2017 Trace McSorley 2016 Daryll Clark 2009 Trace McSorley 2018 Daryll Clark 2008 Matt McGloin 2012 Lydell Mitchell 1971 Michael Robinson 2005 Sean Clifford 2019 Todd Blackledge 1982 1991 Tony Sacca Christian Hackenberg 2013 Doug Strang 1983 Saguon Barkley 2017 Ki-Jana Carter 1994 Larry Johnson 2002 Sean Clifford 2021 SON TOTAL OFFENSE YARDS PER PLAY 64 Kerry Collins 1994 Tom Shuman 1973 9 Chuck Fusina 1977 8 Ki-Jana Carter 1994 7 2002 Larry Johnson 0 Trace McSorlev 2016 7 2022 24 Sean Clifford Darvll Clark 2008 8 John Hufnagel 1971 2 1 Trace McSorley 2017 EER TOTAL OFFENSE YARDS PER PLAY Kerry Collins 1991-94 2 Miké McQueary 1995-97 Ki-Jana Carter 1992-94 Tom Shuman 1972-74 Trace McSorley 2015-18 Daryll Clark 2005-09 35 Sean Clifford 2018-pres. 59 8. 6.66 John Hufnagel 1970-72 6.59 Chuck Fusina 9. 1975-78 10. 6.42 Larry Johnson 1998-2002

RECORD WATCH

пE	LUI	U WAICH	•
ΚI	CK	ING	
	CA	REER FIELD GO	DALS
1.	78	Kevin Kelly	2005-08
2.	54	Sam Ficken	2003-08
3.	50	Craig Fayak	1990-93
4.	47	Travis Forney	1996-99
5.	45	Brett Conway	1993-96
6. 7.	43 40	Jake Pinegar Massimo Manca	2018-pres. 1982, 84-86
8.	39	Matt Bahr	1976-78
	39	Robbie Gould	2001-04
	39	Tyler Davis	2015-17
CA	REER	FIELD GOAL A	TTEMPTS
1.	107	Kevin Kelly	2005-08
2.	80	Craig Fayak	1990-93
3. 4.	75 63	Sam Ficken Chris Bahr	2011-14 1973-75
٦.	63	Travis Forney	1996-99
6.	61	Matt Bahr	1976-78
	61	Brett Conway	1993-96
0	61	Robbie Gould	2002-04
9.	59 59	Massimo Manca Jake Pinegar	1982, 84-86 2018-pres.
	SETC	ON FIELD GOA	
1.	91.7 91.7	Tyler Davis Jake Pinegar	2016 2019
3.	83.3	Kevin Kelly	2008
4.	82.8	Sam Ficken	2014
5.	82.6	Ray Tarasi	1989
6.	82.4	Anthony Fera	2011
7. 8.	81.5 81	Matt Bahr Nick Gancitano	1978 1983
9.	80.8	Travis Forney	1983
,,	80.8	Massimo Manca	1985
	CARE	EER FIELD GOA	AL PCT.
1.	79.6	Tyler Davis	2015-17
2.	77.6	Ńick Gancitano	1981-84
3.	75.0	Collin Wagner	2006-10
4. 5.	74.6 73.8	Travis Forne. Brett Conway	1996-99 1993-96
5. 6.	72.9	Kevin Kelly	2005-08
	72.9	Jake Pinegar	2018-pres.
8.	72.0	Sam Ficken	2011-14
9. 10.	69.0 67.8	Herb Menhardt Massimo Manca	1976, 78-80 1982, 84-86
		IGEST FIELD G	
1.	57	Jordan Stout vs. Pitt	
2.	55 55	Chris Bahr at Temple Chris Bahr at Ohio S	
	55	Chris Bahr at Syracu	
5.	54	Herb Menhardt at N	
_	54	Sam Ficken vs. Kent	
7.	53	Massimo Manca vs. N	
	53 53	Kevin Kelly vs. Iowa Jordan Stout vs. Ida	
10.	52	Chris Bahr vs. West	
	52	Eric Etze at Notre Da	
	52	Brett Conway vs. Ter	
	52	Kevin Kelly at Syrac	
14.	52 51	Jordan Stout vs. Mich Pete Mauthe at Pitt	
14.	51	Brett Conway vs. Mi	
	51	Ryan Primanti vs. II	
	51	Robbie Gould at Wis	
18.	50	Chris Bahr at Syracu	
	50 50	Chris Bahr at Pittsbu Matt Bahr vs. Syracu	
	50 50	Massimo Manca vs.	
	50	Massimo Manca vs. N	
	50	Craig Fayak at Alaba	ama 1990
	50	Travis Forney at Min	
	50 50	Robbie Gould vs. Vir Kovin Kelly at Wisco	
	50 50	Kevin Kelly at Wisco Sam Ficken vs. Tem	
	50	Jordan Stout vs. Ohio	
	50	Jordan Stout vs. India	

SE	EASO	N EXTRA POINTS	MADE
1.	71	Tyler Davis	2017
2.	62	Brett Conway	1994
	62	Tyler Davis	2016
4.	60	Kevin Kelly	2008
5. 6.	59 56	Al Vitiello Jake Pinegar	1971
0. 7.	50	Jake Pinegar	2019 2018
8.	49	Kevin Kelly	2005
9.	46	Collin Wagner	2009
10.	44	Kevin Kelly	2007
	44	Travis Forney	1999
C <i>I</i>	REEF	R EXTRA POINTS	MADE
1.	183	Kevin Kelly	2005-08
2.	166	Jake Pinegar 2	2018-pres.
3.	144	Tyler Davis	2015-17
4.	141	Brett Conway	1993-96
5.	132	Craig Fayak	1990-93
6.	117	Travis Forney	1996-99
7. 8.	115	Robbie Gould Sam Ficken	2002-04
o. 9.	109 98	Al Vitiello	2011-14 1971-72
9. 10.	90 86		982, 84-86
10.			·
	C	CAREER PAT PCT	·
1	100.0	(Min. 50 Attempts) (59-59) Herb Menhard	1076 70 00
1.		(85-85) Collin Wagne	,
		(144-144) Tyler Davis	2015-17
4.		(141-142) Brett Conway	
5.		(183-185) Kevin Kelly	2005-08
6.		(86-87) Massimo Manc	
7.		(109-112) Sam Ficken	2011-14
8.	96.7 ((117-121) Travis Forney	1996-99
9.	96.2 ((76-79) Nick Gancitar	10 1981-84
10.	95.9 (166-173) Jake Pinegar	2018-pres.
זת	T 3 T T		
ΡU		TING	
PL		IT AVERAGE, CARE	ER
	PUN	NT AVERAGE, CARE (Min. 50 punts)	
1. 2.		NT AVERAGE, CARE <i>(Min. 50 punts)</i> Jordan Stout Jeremy Boone	ER 2019-21 2007-09
1. 2. 3.	PUN 44.81 43.13 43.03	VT AVERAGE, CARE (Min. 50 punts) Jordan Stout Jeremy Boone Blake Gillikin	2019-21 2007-09 2016-19
1. 2. 3. 4.	PUN 44.81 43.13 43.03 43.00	NT AVERAGE, CARE (Min. 50 punts) Jordan Stout Jeremy Boone Blake Gillikin George Reynolds	2019-21 2007-09 2016-19 1980-83
1. 2. 3. 4. 5.	PUN 44.81 43.13 43.03 43.00 41.84	NT AVERAGE, CARE (Min. 50 punts) Jordan Stout Jeremy Boone Blake Gillikin George Reynolds Pat Pidgeon	2019-21 2007-09 2016-19 1980-83 1996-99
1. 2. 3. 4. 5. 6.	PUN 44.81 43.13 43.03 43.00 41.84 41.79	VT AVERAGE, CARE (Min. 50 punts) Jordan Stout Jeremy Boone Blake Gillikin George Reynolds Pat Pidgeon Ralph Giacomarro	2019-21 2007-09 2016-19 1980-83 1996-99 1979-82
1. 2. 3. 4. 5.	PUN 44.81 43.13 43.03 43.00 41.84	VT AVERAGE, CARE (Min. 50 punts) Jordan Stout Jeremy Boone Blake Gillikin George Reynolds Pat Pidgeon Ralph Giacomarro	2019-21 2007-09 2016-19 1980-83 1996-99
1. 2. 3. 4. 5. 6. 7. 8. 9.	PUN 44.81 43.13 43.03 43.00 41.84 41.79 41.74 41.73 40.50	YT AVERAGE, CARE (Min. 50 punts) Jordan Stout Jeremy Boone Blake Gillikin George Reynolds Pat Pidgeon Ralph Giacomarro Jeremy Kapinos Anthony Fera Chris Clauss	2019-21 2007-09 2016-19 1980-83 1996-99 1979-82 2003-06 2008-11 1987
1. 2. 3. 4. 5. 6. 7. 8.	PUN 44.81 43.13 43.03 43.00 41.84 41.79 41.74 41.73	YT AVERAGE, CARE (Min. 50 punts) Jordan Stout Jeremy Boone Blake Gillikin George Reynolds Pat Pidgeon Ralph Giacomarro Jeremy Kapinos Anthony Fera Chris Clauss	2019-21 2007-09 2016-19 1980-83 1996-99 1979-82 2003-06 2008-11
1. 2. 3. 4. 5. 6. 7. 8. 9.	PUN 44.81 43.13 43.03 43.00 41.84 41.79 41.74 41.73 40.50 39.95	VT AVERAGE, CARE (Min. 50 punts) Jordan Stout Jeremy Boone Blake Gillikin George Reynolds Pat Pidgeon Ralph Giacomarro Jeremy Kapinos Anthony Fera Chris Clauss David Royer	2019-21 2007-09 2016-19 1980-83 1996-99 1979-82 2003-06 2008-11 1987 1999-02
1. 2. 3. 4. 5. 6. 7. 8. 9.	PUN 44.81 43.13 43.03 43.00 41.84 41.79 41.74 41.73 40.50 39.95	YT AVERAGE, CARE (Min. 50 punts) Jordan Stout Jeremy Boone Blake Gillikin George Reynolds Pat Pidgeon Ralph Giacomarro Jeremy Kapinos Anthony Fera Chris Clauss	2019-21 2007-09 2016-19 1980-83 1996-99 1979-82 2003-06 2008-11 1987 1999-02
1. 2. 3. 4. 5. 6. 7. 8. 9. 10.	PUN 44.81 43.13 43.00 41.84 41.79 41.74 41.73 40.50 39.95 PUN 46.55	VT AVERAGE, CARE (Min. 50 punts) Jordan Stout Jeremy Boone Blake Gillikin George Reynolds Pat Pidgeon Ralph Giacomarro Jeremy Kapinos Anthony Fera Chris Clauss David Royer VT AVERAGE, SEAS (Min. 30 punts) Jordan Stout	2019-21 2007-09 2016-19 1980-83 1996-99 1979-82 2003-06 2008-11 1987 1999-02 DN 2021
1. 2. 3. 4. 5. 6. 7. 8. 9. 10.	PUN 44.81 43.13 43.00 41.84 41.79 41.74 41.73 40.50 39.95 PUN 46.55 44.23	VT AVERAGE, CARE (Min. 50 punts) Jordan Stout Jeremy Boone Blake Gillikin George Reynolds Pat Pidgeon Ralph Giacomarro Jeremy Kapinos Anthony Fera Chris Clauss David Royer VT AVERAGE, SEAS (Min. 30 punts) Jordan Stout Barney Amor	2019-21 2007-09 2016-19 1980-83 1996-99 1979-82 2003-06 2008-11 1987 1999-02 DN 2021 2021 2022
1. 2. 3. 4. 5. 6. 7. 8. 9. 10. 10. 1. 2. 3.	PUN 44.81 43.13 43.03 43.00 41.84 41.79 41.74 41.73 40.50 39.95 PUN 46.55 44.23 43.95	VT AVERAGE, CARE (Min. 50 punts) Jordan Stout Jeremy Boone Blake Gillikin George Reynolds Pat Pidgeon Ralph Giacomarro Jeremy Kapinos Anthony Fera Chris Clauss David Royer VT AVERAGE, SEAS (Min. 30 punts) Jordan Stout Barney Amor Blake Gillikin	2019-21 2007-09 2016-19 1980-83 1996-99 1979-82 2003-06 2008-11 1987 1999-02 DN 2021 2021 2022 2018
1. 2. 3. 4. 5. 6. 7. 8. 9. 10. 1. 2. 3. 4.	PUN 44.81 43.13 43.03 43.00 41.84 41.79 41.74 41.73 40.50 39.95 PUN 46.55 44.23 43.95 43.55	VT AVERAGE, CARE (Min. 50 punts) Jordan Stout Jeremy Boone Blake Gillikin George Reynolds Pat Pidgeon Ralph Giacomarro Jeremy Kapinos Anthony Fera Chris Clauss David Royer VT AVERAGE, SEAS (Min. 30 punts) Jordan Stout Blake Gillikin Ralph Giacomarro	2019-21 2007-09 2016-19 1980-83 1996-99 1979-82 2003-06 2008-11 1987 1999-02 DN 2021 2021 2022 2018 1981
1. 2. 3. 4. 5. 6. 7. 8. 9. 10. 10. 1. 2. 3.	PUN 44.81 43.13 43.03 43.00 41.84 41.79 41.74 41.73 40.50 39.95 PUN 46.55 44.23 43.95	VT AVERAGE, CARE (Min. 50 punts) Jordan Stout Jeremy Boone Blake Gillikin George Reynolds Pat Pidgeon Ralph Giacomarro Jeremy Kapinos Anthony Fera Chris Clauss David Royer VT AVERAGE, SEAS (Min. 30 punts) Jordan Stout Blake Gillikin Ralph Giacomarro	2019-21 2007-09 2016-19 1980-83 1996-99 1979-82 2003-06 2008-11 1987 1999-02 DN 2021 2021 2022 2018
1. 2. 3. 4. 5. 6. 7. 8. 9. 10. 1. 2. 3. 4. 5. 6. 7.	PUN 44.81 43.03 43.00 41.84 41.79 41.74 41.73 40.50 39.95 PUN 46.55 43.95 43.95 43.32 43.31 43.15	VT AVERAGE, CARE (Min. 50 punts) Jordan Stout Jeremy Boone Blake Gillikin George Reynolds Pat Pidgeon Ralph Giacomarro Jeremy Kapinos Anthony Fera Chris Clauss David Royer VT AVERAGE, SEAS (Min. 30 punts) Jordan Stout Barney Amor Blake Gillikin Ralph Giacomarro Blake Gillikin	2019-21 2007-09 2016-19 1980-83 1996-99 1979-82 2003-06 2008-11 1987 1999-02 DN 2021 2021 2022 2018 1981 2009 1980 2017
1. 2. 3. 4. 5. 6. 7. 8. 9. 10. 1. 2. 3. 4. 5. 6. 7. 8.	PUN 44.81 43.03 43.00 41.84 41.79 41.74 41.73 40.50 39.95 PUN 46.55 44.23 43.95 43. 35 43.35 43.31 43.15 43.03	VT AVERAGE, CARE (Min. 50 punts) Jordan Stout Jeremy Boone Blake Gillikin George Reynolds Pat Pidgeon Ralph Giacomarro Jeremy Kapinos Anthony Fera Chris Clauss David Royer VT AVERAGE, SEAS (Min. 30 punts) Jordan Stout Baney Amor Blake Gillikin Ralph Giacomarro Jeremy Boone Ralph Giacomarro Blake Gillikin	2019-21 2007-09 2016-19 1980-83 1996-99 1979-82 2003-06 2008-11 1987 1999-02 DN 2021 2022 2018 1981 2009 1980 2017 2008
1. 2. 3. 4. 5. 6. 7. 8. 9. 10. 1. 2. 3. 4. 5. 6. 7. 8. 9.	PUN 44.81 43.03 43.00 41.84 41.79 41.74 41.73 99.95 PUN 46.55 43.95 43.25 43.32 43.31 43.15 43.02	VT AVERAGE, CARE (Min. 50 punts) Jordan Stout Jeremy Boone Blake Gillikin George Reynolds Pat Pidgeon Ralph Giacomarro Jeremy Kapinos Anthony Fera Chris Clauss David Royer VT AVERAGE, SEAS (Min. 30 punts) Jordan Stout Blake Gillikin Ralph Giacomarro Jeremy Boone Ralph Giacomarro Blake Gillikin Jeremy Boone	2019-21 2007-09 2016-19 1980-83 1996-99 1979-82 2003-06 2008-11 1987 1999-02 DN 2021 2018 1981 2009 1980 2017 2008 2007
1. 2. 3. 4. 5. 6. 7. 8. 9. 10. 1. 2. 3. 4. 5. 6. 7. 8. 9. 10.	PUIN 44.81 43.03 43.00 41.84 41.79 41.74 41.73 40.50 39.95 PUIN 46.55 43.95 43.95 43.32 43.31 43.03 43.02 42.92	VT AVERAGE, CARE (Min. 50 punts) Jordan Stout Jeremy Boone Blake Gillikin George Reynolds Pat Pidgeon Ralph Giacomarro Jeremy Kapinos Anthony Fera Chris Clauss David Royer VT AVERAGE, SEAS (Min. 30 punts) Jordan Stout Baney Amor Blake Gillikin Ralph Giacomarro Jeremy Boone Ralph Giacomarro Blake Gillikin Jeremy Boone Jeremy Boone Jeremy Boone Jeremy Boone John Bruno Jr.	2019-21 2007-09 2016-19 1980-83 1996-99 1979-82 2003-06 2008-11 1987 1999-02 DN 2021 2022 2018 1981 2009 1980 2017 2008 2007 1985
1. 2. 3. 4. 5. 6. 7. 8. 9. 10. 1. 2. 3. 4. 5. 6. 7. 8. 9. 10.	PUN 44.81 43.03 43.00 41.84 41.79 41.74 41.73 99.95 PUN 46.55 43.95 43.25 43.32 43.31 43.15 43.02	VT AVERAGE, CARE (Min. 50 punts) Jordan Stout Jeremy Boone Blake Gillikin George Reynolds Pat Pidgeon Ralph Giacomarro Jeremy Kapinos Anthony Fera Chris Clauss David Royer VT AVERAGE, SEAS (Min. 30 punts) Jordan Stout Baneg Amor Blake Gillikin Ralph Giacomarro Jeremy Boone Ralph Giacomarro Blake Gillikin Jeremy Boone Jeremy Boone Jeremy Boone Jeremy Boone John Bruno Jr.	2019-21 2007-09 2016-19 1980-83 1996-99 1979-82 2003-06 2008-11 1987 1999-02 DN 2021 2022 2018 1981 2009 1980 2017 2008 2007 1985
1. 2. 3. 4. 5. 6. 7. 8. 9. 10. 1. 2. 3. 4. 5. 6. 7. 8. 9. 10. 10. 11.	PUN 44.81 43.03 43.00 41.84 41.79 41.74 41.73 41.74 41.73 41.73 41.73 41.73 41.73 41.73 41.73 41.73 41.73 43.95 43.25 43.25 43.21 43.02 43	VT AVERAGE, CARE (Min. 50 punts) Jordan Stout Jeremy Boone Blake Gillikin George Reynolds Pat Pidgeon Ralph Giacomarro Jeremy Kapinos Anthony Fera Chris Clauss David Royer VT AVERAGE, SEAS (Min. 30 punts) Jordan Stout Barney Amor Blake Gillikin Ralph Giacomarro Blake Gillikin Jeremy Boone Jeremy Boone John Bruno Jr.	2019-21 2007-09 2016-19 1980-83 1996-99 1979-82 2003-06 2008-01 1987 1999-02 DN 2021 2022 2018 1981 2009 1980 2017 2008 2017 2008 2017 2008
1. 2. 3. 4. 5. 6. 7. 8. 9. 10. 1. 2. 3. 4. 5. 6. 7. 8. 9. 10. 10. 2. 10. 2. 2. 2. 2. 2. 2. 2. 2. 2. 2. 2. 2. 2.	PUN 44.81 43.03 43.00 41.84 41.79 41.74 41.73 40.50 39.95 41.74 40.50 39.95 43.25 43.25 43.25 43.32 43.35 43.02 43.31 43.02 42.92 JNT	VT AVERAGE, CARE (Min. 50 punts) Jordan Stout Jeremy Boone Blake Gillikin George Reynolds Pat Pidgeon Ralph Giacomarro Jeremy Kapinos Anthony Fera Chris Clauss David Royer VT AVERAGE, SEAS (Min. 30 punts) Jordan Stout Barney Amor Blake Gillikin Ralph Giacomarro Jeremy Boone Jeremy Boone Jeremy Boone John Bruno Jr. C RETURN ETURN AVERAGE, S	2019-21 2007-09 2016-19 1980-83 1996-99 1979-82 2003-06 2008-11 1987 1999-02 ON 2021 2022 2018 1981 2009 1980 2017 2008 2007 1985 SEASON
1. 2. 3. 4. 5. 6. 7. 8. 9. 10. 1. 2. 3. 4. 5. 6. 7. 8. 9. 10. 10. 10. 10. 11. 2. 10. 11. 12. 11. 12. 13. 14. 14. 14. 15. 14. 14. 14. 14. 14. 14. 14. 14. 14. 14	PUN 44.81 43.03 43.00 41.84 41.79 41.74 41.73 40.50 39.95 PUN 46.55 43.95 43.95 43.95 43.32 43.31 43.02 43.15 43.03 13.02 43.15 43.03 13.02 43.11 43.02 43.11 43.02 43.13 10.01 10.0	VT AVERAGE, CARE (Min. 50 punts) Jordan Stout Jeremy Boone Blake Gillikin George Reynolds Pat Pidgeon Ralph Giacomarro Jeremy Kapinos Anthony Fera Chris Clauss David Royer VT AVERAGE, SEAS (Min. 30 punts) Jordan Stout Baney Amor Blake Gillikin Ralph Giacomarro Jeremy Boone Jeremy Boone Jer	2019-21 2007-09 2016-19 1980-83 1996-99 1979-82 2003-06 2008-11 1987 1999-02 ON 2021 2022 2018 1981 2009 1980 2017 2008 2007 1985 C S EASON 2020
1. 2. 3. 4. 5. 6. 7. 8. 9. 10. 1. 2. 3. 4. 5. 6. 7. 8. 9. 10. 10. 2. 10. 2. 2. 2. 2. 2. 2. 2. 2. 2. 2. 2. 2. 2.	PUN 44.81 43.03 43.00 41.84 41.79 41.74 41.73 40.50 59.95 PUN 46.55 43.95 43.95 43.95 43.95 43.32 43.31 43.02 43.31 43.02 42.92 JNT RI 24.6 21.4	VT AVERAGE, CARE (Min. 50 punts) Jordan Stout Jeremy Boone Blake Gillikin George Reynolds Pat Pidgeon Ralph Giacomarro Jeremy Kapinos Anthony Fera Chris Clauss David Royer VT AVERAGE, SEAS (Min. 30 punts) Jordan Stout Barey Amor Blake Gillikin Ralph Giacomarro Jeremy Boone Ralph Giacomarro Blake Gillikin Jeremy Boone Jeremy Boone Jordson Don Jonas	2019-21 2007-09 2016-19 1980-83 1996-99 1979-82 2003-06 2008-11 1999-02 0N 2021 2017 2018 1981 2009 1980 2017 2018 2007 1985 SEASON 2020 1960
1. 2. 3. 4. 5. 6. 7. 8. 9. 10. 1. 2. 3. 4. 5. 6. 7. 8. 9. 10. 10. 11. 2. 3. 4. 5. 6. 7. 8. 9. 10. 10. 11. 2. 3. 4. 5. 6. 7. 8. 9. 10. 10. 10. 10. 10. 10. 10. 10. 10. 10	PUN 44.81 43.03 43.00 41.84 41.79 41.74 41.73 40.50 39.95 PUN 46.55 43.95 43.95 43.95 43.32 43.31 43.02 43.15 43.03 13.02 43.15 43.03 13.02 43.11 43.02 43.11 43.02 43.13 10.01 10.0	VT AVERAGE, CARE (Min. 50 punts) Jordan Stout Jeremy Boone Blake Gillikin George Reynolds Pat Pidgeon Ralph Giacomarro Jeremy Kapinos Anthony Fera Chris Clauss David Royer VT AVERAGE, SEAS (Min. 30 punts) Jordan Stout Baney Amor Blake Gillikin Ralph Giacomarro Jeremy Boone Jeremy Boone Jer	2019-21 2007-09 2016-19 1980-83 1996-99 1979-82 2003-06 2008-11 1987 1999-02 ON 2021 2022 2018 1981 2009 1980 2017 2008 2007 1985 C S EASON 2020
1. 2. 3. 4. 5. 6. 7. 8. 9. 10. 1. 2. 3. 4. 5. 6. 7. 8. 9. 10. 10. 11. 2. 3. 4. 5. 6. 7. 8. 9. 10. 10. 11. 2. 3. 4. 5. 6. 7. 8. 9. 10. 10. 10. 10. 10. 10. 10. 10. 10. 10	PUN 44.81 43.03 43.00 41.74 41.79 41.74 41.73 40.50 39.95 PUN 46.55 44.23 43.95 43.95 43.25 43.31 43.02 43.31 43.02 42.92 JNT INT RI 24.6 21.4 19.2 JNT 7.5 17.0	VT AVERAGE, CARE (Min. 50 punts) Jordan Stout Jeremy Boone Blake Gillikin George Reynolds Pat Pidgeon Ralph Giacomarro Jeremy Kapinos Anthony Fera Chris Clauss David Royer VT AVERAGE, SEAS (Min. 30 punts) Jordan Stout Barney Amor Blake Gillikin Ralph Giacomarro Jeremy Boone Jeremy Boone	2019-21 2007-09 2016-19 1980-83 1996-99 1979-82 2003-06 2008-11 1987 1999-02 ON 2021 2022 2018 1980 2007 2021 2022 2018 1981 2009 1980 2017 2008 2007 1985 SEASON 2020 1960 1973 1973 1973 1973
1. 2. 3. 4. 5. 6. 7. 8. 9. 10. 1. 2. 3. 4. 5. 6. 7. 8. 9. 10. 10. 11. 2. 3. 4. 5. 6. 7. 8. 9. 10. 10. 11. 2. 3. 4. 5. 6. 7. 8. 9. 10. 10. 10. 10. 10. 10. 10. 10. 10. 10	PUN 44.81 43.03 43.00 41.84 41.79 41.74 41.73 40.50 39.95 PUN 46.55 43.95 43.95 43.95 43.95 43.32 43.31 43.02 43.31 43.02 43.31 1NT RI 24.6 21.4 19.2 17.0 16.1	VT AVERAGE, CARE (Min. 50 punts) Jordan Stout Jeremy Boone Blake Gillikin George Reynolds Pat Pidgeon Ralph Giacomarro Jeremy Kapinos Anthony Fera Chris Clauss David Royer VT AVERAGE, SEAS (Min. 30 punts) Jordan Stout Barney Amor Blake Gillikin Ralph Giacomarro Jeremy Boone Jeremy Boone John Bruno Jr.	2019-21 2007-09 2016-19 1980-83 1996-99 1979-82 2003-06 2008-11 1987 1999-02 DN 2021 2022 2018 1981 2009 1980 2017 2008 2007 1985 CS SEASON 2020 1960 1973 1953 1953 1912 1954
1. 2. 3. 4. 5. 6. 7. 8. 9. 10. 1. 2. 3. 4. 5. 6. 7. 8. 9. 10. 2. 3. 4. 5. 6. 7. 8. 9. 10. 1. 2. 3. 4. 5. 6. 7. 8. 9. 10. 1. 2. 3. 8. 9. 10. 1. 1. 2. 3. 8. 9. 10. 1. 1. 1. 1. 1. 1. 1. 1.	PUN 44.81 43.03 43.00 41.74 41.74 41.73 41.74 41.73 41.74 41.73 41.74 41.73 41.74 41.73 41.74 41.73 43.95 43.95 43.25 43.32 43.95 43.32 43.95 43.32 43.95 43.32 43.02 43.32 43.02 43.02 43.02 42.92 JNT INT RI 24.6 2.14 19.2 17.5 17.0 16.1 16.0	VT AVERAGE, CARE (Min. 50 punts) Jordan Stout Jeremy Boone Blake Gillikin George Reynolds Pat Pidgeon Ralph Giacomarro Jeremy Kapinos Anthony Fera Chris Clauss David Royer VT AVERAGE, SEAS (Min. 30 punts) Jordan Stout Barney Amor Blake Gillikin Ralph Giacomarro Blake Gillikin Peremy Boone Ralph Giacomarro Blake Gillikin Jeremy Boone Jeremy Boone John Bruno Jr. C RETURN COMMENT COMM	2019-21 2007-09 2016-19 1980-83 1996-99 1979-82 2003-06 2008-11 1987 1999-02 0N 2021 2022 2018 1981 2009 1980 2017 2008 2017 2008 2007 1985 CS EASON 2020 1960 1973 1953 1912 2054 1954
1. 2. 3. 4. 5. 6. 7. 8. 9. 10. 1. 2. 3. 4. 5. 6. 7. 8. 9. 10. 10. 11. 2. 3. 4. 5. 6. 7. 8. 9. 10. 10. 11. 2. 3. 4. 5. 6. 7. 8. 9. 10. 10. 10. 10. 10. 10. 10. 10. 10. 10	PUN 44.81 43.03 43.00 41.84 41.79 41.74 41.73 40.50 39.95 PUN 46.55 43.95 43.95 43.95 43.95 43.32 43.31 43.02 43.31 43.02 43.31 1NT RI 24.6 21.4 19.2 17.0 16.1	VT AVERAGE, CARE (Min. 50 punts) Jordan Stout Jeremy Boone Blake Gillikin George Reynolds Pat Pidgeon Ralph Giacomarro Jeremy Kapinos Anthony Fera Chris Clauss David Royer VT AVERAGE, SEAS (Min. 30 punts) Jordan Stout Barney Amor Blake Gillikin Ralph Giacomarro Jeremy Boone Jeremy Boone John Bruno Jr.	2019-21 2007-09 2016-19 1980-83 1996-99 1979-82 2003-06 2008-11 1987 1999-02 DN 2021 2022 2018 1981 2009 1980 2017 2008 2007 1985 CS SEASON 2020 1960 1973 1953 1953 1912 1954
1. 2. 3. 4. 5. 6. 7. 8. 9. 10. 1. 2. 3. 4. 5. 6. 7. 8. 9. 10. 1. 2. 3. 4. 5. 6. 7. 8. 9. 10. 10. 11. 2. 3. 4. 5. 6. 7. 8. 9. 10. 10. 10. 10. 10. 10. 10. 10. 10. 10	PUN 44.81 43.03 43.00 41.84 41.79 41.74 41.73 40.50 39.95 41.74 40.50 39.95 44.23 43.95 43.55 43.55 43.55 43.55 43.32 43.32 43.02 43.32 43.02 43.95 10.17 10.17 10.17 10.17 10.17 10.17 10.17 10.17 10.17 10.17 10.17 10.17 10.17 10.17 10.17 10.17 10.17 10.17 10.17 10.17 10.17 10.17 10.17 10.17 10.17 10.17 10.17 10.17 10.17 10.17 10.17 10.17 10.17 10.17 10.17 10.17 10.17 10.17 10.17 10.17 10.17 10.17 10.17 10.17 10.17 10.17 10.17 10.17 10.17 10.17 10.17 10.17 10.17 10.17 10.17 10.17 10.17 10.17 10.17 10.17 10.17 10.17 10.17 10.17 10.17 10.17 10.17 10.17 10.17 10.17 10.17 10.17 10.17 10.17 10.17 10.17 10.17 10.17 10.17 10.17 10.17 10.17 10.17 10.17 10.17 10.17 10.17 10.17 10.17 10.17 10.17 10.17 10.17 10.17 10.17 10.17 10.17 10.17 10.17 10.17 10.17 10.17 10.17 10.17 10.17 10.17 10.17 10.17 10.17 10.17 10.17 10.17 10.17 10.17 10.17 10.17 10.17 10.17 10.17 10.17 10.17 10.17 10.17 10.17 10.17 10.17 10.17 10.17 10.17 10.17 10.17 10.17 10.17 10.17 10.17 10.17 10.17 10.17 10.17 10.17 10.17 10.17 10.17 10.17 10.17 10.17 10.17 10.17 10.17 10.17 10.17 10.17 10.17 10.17 10.17 10.17 10.17 10.17 10.17 10.17 10.17 10.17 10.17 10.17 10.17 10.17 10.17 10.17 10.17 10.17 10.17 10.17 10.17 10.17 10.17 10.17 10.17 10.17 10.17 10.17 10.17 10.17 10.17 10.17 10.17 10.17 10.17 10.17 10.17 10.17 10.17 10.17 10.17 10.17 10.17 10.17 10.17 10.17 10.17 10.17 10.17 10.17 10.17 10.17 10.17 10.17 10.17 10.17 10.17 10.17 10.17 10.17 10.17 10.17 10.17 10.17 10.17 10.17 10.17 10.17 10.17 10.17 10.17 10.17 10.17 10.17 10.17 10.17 10.17 10.17 10.17 10.17 10.17 10.17 10.17 10	VT AVERAGE, CARE (Min. 50 punts) Jordan Stout Jeremy Boone Blake Gillikin George Reynolds Pat Pidgeon Ralph Giacomarro Jeremy Kapinos Anthony Fera Chris Clauss David Royer VT AVERAGE, SEAS (Min. 30 punts) Jordan Stout Barney Amor Blake Gillikin Ralph Giacomarro Blake Gillikin Jeremy Boone Jeremy Boone John Bruno Jr. C RECTURN ETURN AVERAGE, SE (Min. 6 returns) Jahan Dotson Don Jonas Gary Hayman Lenny Moore Shorty Miller Ron Younker Bob Pollard Dick Hoak	2019-21 2007-09 2016-19 1980-83 1996-99 1979-82 2003-06 2008-11 1987 1999-02 0N 2021 2022 2018 1981 2009 1980 2017 2008 2007 1985 SEASON 2020 1960 1973 1953 1912 1954 1954

	100 Jim Boring vs. Johns Hopkins 1933						
2.		Mark Robinson vs. Rutgers 1982					
					/s. Indiana	1999	
4.					. West Virginia	1948	
					West Virginia	1978	
					it Syracuse	1989	
					vs. NC State	1973	
8.					vs. Michigan Sta		
	81 Ja	llldl	DOUS	011	vs. Michigan Sta	118 2020	
Sſ	COF	RΤ.	N٢	2			
					SCORING		
	Points	TD	PAT	FG	50010110		
1.	425	1	*183	78	Kevin Kelly	2005-08	
2.	318	53	0	0	Saguon Barkley	2015-17	
3.	295	0	166	43	Jake Pinegar 20)18-pres.	
4.	282	0	132		Craig Fayak	1990-93	
5.	276	0	141	45	Brett Conway	1993-96	
6.	271	0	109		Sam Ficken	2011-14	
7.	261	0	144	39	Tyler Davis	2015-17	
8.	258	0	117	47	Travis Forney	1996-99	
9.	246	41	0	0	Lydell Mitchell	1969-71	
10.	232	0	115	39	Robbie Gould	2001-04	
'2-pi	conversi	on r	un; **	2-pt	conversion recep	tion	
	(SCORING		
1	Points	TD 29	PAT 0	FG	Ludall Mitchell	1071	
1. 2.	174 140	29	0 **0	0 0	Lydell Mitchell	1971 2002	
2. 3.	140	23	0	0	Larry Johnson Ki-Jana Carter	1994	
٦.	138	23	0	0	Saquon Barkley	2017	
5.	130	23	0	0	Saquon Barkley	2017	
б.	128	0	62	22	Tyler Davis	2010	
7.	120	20	**0	0	Curtis Enis	1997	
8.	120	0	60		Kevin Kelly	2008	
9.	119	11			Pete Mauthe	1909	
10.	116	19	*0	0	Richie Anderson	1992	
11.	110	1	44		Kevin Kelly	2007	
12.	107	Ö	44	21	Travis Forney	1999	
13.	102	17	0	0	John Cappelletti	1973	
14.	101	0	53		Jake Pinegar	2018	
15.	100	0	28		Sam Ficken	2014	
וח	EFE	IN	[5]	Ξ			
					LES FOR LO	JSS	
			(51	пе	1975)		
1.	29.0	Со	(Sii ourtne		<i>1975)</i> rown	1999	

	CA	REER INTERCEPTI	ONS
1.	19	Neal Smith	1967-69
2.	15		1976-78,80
	15	Darren Perry	1988-91
4.	13		1993-96
5.	12	Junior Powell	1961-63
	12		1990-93
	12		1993-96
	12		2002-05
	12		2005-08
10.	11		1951-53
	11		1967-69
	9	Ji'Ayir Brown	2020-22
	SE	ASON INTERCEPTI	ONS
1.	10	Neal Smith	1969
	10	Pete Harris	1978
3.	8	Don Eyer	1952
	8	Jack Sherry	1952
	8	Neal Smith	1968
6.	7	Milt Plum	1956
	7	Dick Gingrich	1965
	7	Darren Perry	1990
	7	Kim Herring	1996
0.	6	11 Times, Last:	
		Ji'Ayir Brown	2021
LO	NGE	ST INTERCEPTION R	ETURNS
1.	99*	Michael Mauti at Illinois	2012
2.	98	Wayne Berfield at Boston	1958
	91	Mark Robinson at Pittsbur	gh 1981
	90*	Alan Zemaitis at Purdue	2003
	87	Ji'Ayir Brown at Maryland	2021
6.	85	Tom Silvano vs. Gettysburg	
	85	Scott Radecic at West Virgi	nia 1982

 2010
 85
 Scott Radicic at West Virginia
 1981

 1997
 8.
 83
 Yaacov Yisrael at Iowa
 2003

 2008
 9.
 82
 Coop French at Penn
 1929

 1909
 82*
 Pete Curkendall vs. Maryland
 1986

 1992
 * Non-Scoring Play
 2007

 1999
 1973
 1973

SEASON TACKLES FOR LOSS						
		(Since 1975)				
1.	29.0	Courtney Brown	1999			
2.	24.0	Terry Killens	1995			
3.	23.0	Larry Rubin	1979			
	23.0	Courtney Brown	1998			
	23.0	Michael Haynes	2002			
6.	21.5	Maurice Evans	2007			
7.	21.0	Tyoka Jackson	1993			
8.	20.0	Bruce Clark	1978			
	20.0	Todd Atkins	1994			
	20.0	LaVar Arrington	1999			
	20.0	Aaron Maybin	2008			
	20.0	Yetur Gross-Matos	2018			
13.	19.5	Carl Nassib	2015			
14.	18.0	Willie Smith	1994			
	18.0	Todd Atkins	1995			
	18.0	Brandon Noble	1996			
	18.0	Brad Scioli	1998			
	18.0	Justin Kurpekis	2000			
		SEASON SACKS				

	SEASUN SACKS						
		(Since 1975)					
1.	15.5	Carl Nassib	2015				
2.	15.0	Larry Rubin	1978				
	15.0	Michael Haynes	2002				
4.	13.5	Courtney Brown	1999				
5.	12.5	Maurice Evans	2007				
6.	12.0	Larry Rubin	1978				
	12.0	Aaron Maybin	2008				
8.	11.5	Shane Conlan	1983				
	11.5	Courtney Brown	1998				
10.	11.0	Mark D'Ónofrio	1989				
	11.0	Terry Killens	1995				
	11.0	Tamba Hali	2005				

2022

GAME 1

PENN STATE VS. PURDUE

ROSS-ADE STADIUM | FOX | 9/1/22 | 57,307



	- France						
SCO	DRIN	G SU	MM.	ARY			
	1	2	3	4	OT	F	
PSU	0	21	0	14	-	35	
PUR	0	0	7	З	-	10	
1st	3:38 Fineran, N	PUR Nitchell 36 y	/d field go	al	10-73/-	4:30/0-3	
2nd	13:09	PSU			12-79/	5:23/7-3	
	Tinsley, M	itchell 12 y	d pass fror	n Clifford, S	ean (Pined	ar kick)	
	9:43	PUR				26/7-10	
	Doerue, King 3 yd rush (Fineran kick)						
	1:44	PSU			8-43/4:3	0/14-10	
	Clifford, Se	ean 2 yd rus	sh (Pinega	r kick)			
	0:02	PSU			2-82/0:2	8/21-10	
	Strange, B	renton 67 y	/d pass fro	m Clifford,	Sean (Pine	gar kick)	
3rd	11:16	PUR			9-75/3:4		
	Doerue, K	ing 2 yd rus	h (Fineran	kick)			
	1:11	PÚR			10-81/4:4	0/21-24	
	Jones, Cha	arlie 7 yd pa	iss from O'	Connell, Ai	dan (Finera	an kick)	
4th	10:44	PSÚ			4-55/1:2		
	Lambert-Si	mith, KeAndı	re 29 yd pas	s from Cliffor	d, Sean (Pin	egar kick)	
	8:29	PUR			-,	/-/28-31	
	Jefferson,	Chris 72 yd	intercepti	on return (Fineran kio	:k)	
	0:57	PSU			8-80/1:2	5/35-31	
	Lee, Keyvo	one 10 yd p	ass from C	lifford, Sea	n (Pinegar	kick)	

TEAM STATS

	PSU	PUR
First Downs	24	26
Rushing Yards	98	61
Passing Yards	308	365
Passing (C-A-Int)	22-41-1	30-60-0
Total Offense	406	426
Plays	73	82
Fumbles (#-Lost)	0-0	1-1
Penalties (#-Yards)	5-56	9-92
Possession Time	30:44	29:16
3rd-Down Conv.	5-14	5-16
Red Zone	3-3	4-4
Touchdowns	5	4
Field goals	0	1
OTHER		
Time of Game		3:59
Purdue		0-1, 0-1 Big Ten

Purdue	0-1, 0-1 Big Ter
Penn State	1-0, 1-0 Big Ter

GAME RECAP

WEST LAFAYETTE, Ind. - Sean Clifford connected with Keyvone Lee for a 10-yard touchdown to give the Penn State football team the lead with 57 seconds remaining as the Nittany Lions earned a 35-31 win over Purdue at Ross-Ade Stadium to begin the 2022 season

Clifford completed 20-of-37 passes for 282 yards and a career-high-tying four passing touchdowns, while adding a 2-yard rushing score. Mitchell Tinsley caught seven passes for 84 yards and a touchdown in his Penn State debut, while KeAndre Lambert-Smith had four receptions for 58 yards and a touchdown. Brenton Strange added a 67-yard touchdown reception.

Joey Porter Jr. led the Nittany Lions with eight tackles to go with six pass breakups and a fumble recovery. Johnny Dixon and Jonathan Sutherland each had a sack, while Dixon broke up two passes. Keaton Ellis broke up four passes and Zakee Wheatley forced a fumble.

HOW IT HAPPENED

The Boilermakers got on the board first, finishing a 73-yard drive with a 36-yard field goal by Mitchell Fineran with 3:38 left in the first quarter

Penn State answered with a 12-yard touchdown pass from Clifford to Tinsley with 13:09 left in the second quarter. The Nittany Lions finished a 12-play, 79-yard drive as Clifford found a wide-open Tinsley on a crossing route. The drive was sparked by a 20-yard reception by Parker Washington and a 12-yard catch by Devyn Ford. Penn State took a 7-3 lead.

Purdue responded with a touchdown drive, concluding with a 3-yard run by King Doerue. The Boilermakers' 75-yard drive was aided by a pair of penalties. Purdue led 10-7 with 9:43 left in the second quarter.

Penn State re-took the lead on a 2-yard touchdown rush by Clifford with 1:44 left in the first half. The eight-play, 43-yard drive including four runs by Nicholas Singleton and a 10-yard catch by Strange.

The Nittany Lions forced a turnover in Purdue territory with 30 seconds left in the half. On a reverse play, Wheatley knocked the ball loose and Porter Jr. recovered the ball at the Penn State 18.

Penn State took advantage of the turnover with a 67-yard touchdown reception by Strange. The redshirt junior caught the ball along the sideline and fought off multiple Boilermakers to break loose for the score and his longest career reception. Penn State held a 21-10 lead at the break. Purdue scored on a 2-yard run by Doerue on the opening drive of the

second half. A 75-yard drive included a 22-yard pass from Aidan O'Connell to Charlie Jones

The Boilermakers took the lead on a 7-yard touchdown pass from O'Connell to Jones late in the third quarter. Purdue denjoered a 10-play, 81-yard drive, which included a 26-yard reception by Mershawn Rice and a 23-yard catch by Payne Durham. Purdue led 24-21 with 1:11 left in the third quarter.

The Nittany Lions answered with a 29-yard touchdown reception by Lambert-Smith in the fourth quarter. After forcing a three-and-out, Penn State started the drive at their own 45 yard-line. Clifford hit Mitchell Tinsley for a 17-yard reception and Kaytron Allen for a nine-yard pass. Clifford connected with Lambert-Smith on a slant and the sophomore spun out of a tackle and took it to the end zone. Penn State held a 28-24 lead with 10:44 remaining. Purdue re-took the lead on a 72-yard pick-six by Chris Jefferson to hold a

31-28 advantage with 8:29 to go.

After a key third-down pass breakup by Hardy to force a Purdue punt, the Nittany Lions took over on their own 20 yard-line with 2:22 remaining. The drive began with an 8-yard completion to Tinsley and a 7-yard

reception by Lambert-Smith. Two plays later, Clifford connected with Tinsley towards the sideline for a 27-yard catch-and-run to the Purdue 30. On secondand-five at the Purdue 25, Clifford hit Tyler Warren for a 15-yard gain to the Purdue 10. On the next play, Clifford rolled out to his right and lofted a pass to Lee, who took it into the end-zone for the go-ahead score. Penn State took a 35-31 lead with 57 seconds remaining.

INDIVIDUAL STATISTICS

RUSHING (ATT-YDS-TD)

Penn State-Singleton, Nicholas 10-31; Allen, Kaytron 9-31; Lee, Keyvone 9-30; Washington, Parker 1-4; Clifford, Sean 4-2-1. Purdue-Doerue, King 15-57-2; Downing, Dylan 4-14; Sheffield, TJ 1-7; O'Connell, Aidan 2-(-17).

PASSING (CMP-ATT-TD-INT-YDS)

Penn State-Clifford, Sean 20-37-4-1-282; Allar, Drew 2-4-0-0-26. Purdue-O'Connell, Aidan 30-60-1-0-365.

5055

Notes

- Penn State is now 16-3-1 all-time against Purdue, including a 8-2 record in road matchups.
- The Nittany Lions are now 112-22-2 all-time in season openers.
- The Blue and White has won 18 of its last 21 season openers and six of its last seven.
- Penn State is now 16-14 all-time in Big Ten openers and 18-12 in Big Ten road openers.
- QB Sean Clifford completed 20-of-37 passes for 282 yards and a career-high-tying four touchdowns. He added a 2-yard rushing touchdown.
- With 282 passing yards, Clifford became the third Penn State quarterback to surpass the 8,000-career passing yard mark, joining Trace McSorley (9,899; 2015-18) and Christian Hackenberg (8,457; 2013-15). Clifford now has 8,121 career passing yards.
- With 284 total yards (282 passing; 2 rushing), Clifford surpassed the 9,000-career total yard mark. He now has 9,020 total yards (8,121 passing; 899 rushing).
- Clifford became the third Penn State guarterback to start a game in four different seasons, joining Tony Sacca (1988-92) and Zack Mills (2001-04).
- TE Brenton Strange hauled in a 67-yard touchdown reception late in the second quarter. It was his longest career reception and his seventh career touchdown reception.
- WR Mitchell Tinsley caught a team-high seven passes for 84 yards and a touchdown.
- Tinsley hauled in a 12-yard touchdown reception early in the second quarter. It was his first reception and first touchdown as a Nittany Lion.
- With seven catches on Thursday, Tinsley has made at least seven receptions in each of his last six career games.
- · Penn State broke up 16 passes, including six by Joey Porter Jr. and four by Keaton Ellis.
- Penn State's school-record 16 pass breakups at Purdue are the most in the FBS for a single game since 2018, when Tulane had 20 against East Carolina.
- Porter's six pass breakups vs. the Boilermakers set a school record and tied a Big Ten record for a single game.
- LB Jonathan Sutherland notched his first career full sack in the fourth guarter.
- S Zakee Wheatley forced a fumble in the second quarter, his first career forced fumble.
- K Jake Pinegar has now made 143 career extra points, moving into third all-time at Penn State.
- · P Barney Amor landed two punts inside the 10.

TOP RECEIVERS (REC-YDS-TD)

Penn State-Tinsley, Mitchell 7-84-1; Lambert-Smith, KeAndre 4-58-1; Warren, Tyler 3-23; Strange, Brenton 2-77-1; Washington, Parker 2-30; Lee, Keyvone 2-15-1; Ford, Devyn 1-12; Allen, Kaytron 1-9. Purdue-Jones, Charlie 12-153-1; Sheffield, TJ 4-49; Rice, Mershawn 3-59; Durham, Payne 3-43; Thompson, Broc 3-28; Tracy Jr., Tyrone 2-17; Doerue, King 2-10; Downing, Dylan 1-6.

TOP TACKLERS (UA-A-T)

Penn State-Porter, Jr., Joey 8-0-8; Jacobs, Curtis 3-3-6; Brown, Ji'Ayir 5-0-5; Sutherland, Jonathan 3-0-3; Reed, Jaylen 3-0-3; Dixon, Johnny 3-0-3; Elsdon, Tyler 3-0-3; Wheatley, Zakee 2-0-2; Hardy, Daequan 2-0-2; Vanover, Amin 1-1-2

Purdue-Jefferson, Chris 5-2-7; Graham, Jalen 4-2-6; Allen, Cam 4-2-6; Douglas, Kieren 4-1-5; Washington, Clyde 4-1-5; Brothers, O.C. 4-1-5; Humpich, Scotty 3-2-5; Boyd Jr., Prince 2-3-5; Sullivan, Jack 3-0-3; Sydnor, Khrodae 2-1-3; Kane, Sanoussi 1-2-3.



SCO	DRIN	G SU	MM <i>I</i>	ARY		
	1	2	3	4	OT	F
OHIO	0	7	0	З	-	10
PSU	14	12	14	6	-	46
1st			sh (Pinegar	· kick)		5:51/7-0
	2:28 Singleton,	PSU Nicholas 7	0 yd rush (Pinegar ki	ck)	:30/14-0
2nd	9:43 Safety	PSU			-/0:	:04/16-0
	5:14 Pinegar, Ja	PSU Jke 25 vd fi	eld goal		10-49/4	:00/19-0
	1:34	OHIO	ish (Vakos I	kick)	8-75/3	:40/19-7
	0:15	PSU				:14/26-7
3rd	9:25	PSU PSU	pass from	Cilliora, Se		08/33-7
5.4	Evans, Omari 32 yd pass from Allar, Drew (Pinegar kick)					
	4:33	PSU				:15/40-7
			4 yd rush (Pinegar ki		
4th	13:44	PSU	6 All	D (D		:00/46-7
			ass from Alla	ar, Drew (P		
	6:50 Vakos, Nat	OHIO haniel 21 y	rd field goa	1	15-76/6:4	5/46-10
			- 9			

TEAM STATS

	OHIO	PSU
First Downs	16	27
Rushing Yards	99	234
Passing Yards	164	338
Passing (C-A-Int)	17-40-0	31-42-0
Total Offense	263	572
Plays	66	76
Fumbles (#-Lost)	1-0	0-0
Penalties (#-Yards)	3-35	4-35
Possession Time	28:02	31:58
3rd-Down Conv.	4-15	3-12
Red Zone	2-2	3-3
Touchdowns	1	6
Field goals	1	1
OTHER		

OTHER	
Time of Game	3:35
Penn State	1-0, 1-0 Big Ten
Ohio	1-1, 0-0 MAC

GAME RECAP

UNIVERSITY PARK, Pa. - The Penn State Football team defeated Ohio, 46-10, in its 2022 home opener at Beaver Stadium.

GAME 2 PENN STATE VS. OHIO

Freshman Nicholas Singleton had a breakout-performance with 10 carries for 179 yards, including 70 and 44-yard touchdowns and a 48-yard run. Singleton's first career touchdown was Penn State's longest run since Journey Brown's 85-yard run versus Pitt in 2019. His 179 yards are a school record for a Beaver Stadium debut.

Singleton became the first Nittany Lion with multiple 40+ yard touchdown runs in a game since Larry Johnson at Indiana on Nov. 16, 2002 (touchdown runs of 41, 43 and 69 yards). He is the first Nittany Lion with three 40+ yard runs in a game since Johnson's performance against Indiana (runs of 41, 41, 43 and 69).

Penn State produced 572 total yards, with 234 on the ground and 338 in the air. Sean Clifford was 19-for-27 passing for 213 yards and a touchdown along with a 1-yard touchdown run. Seventeen Nittany Lions registered at least one catch, led by Parker Washington with four for 60 yards

The Nittany Lions limited the Bobcats to just 264 yards, 16 first downs and just two plays over 20 yards. Tyler Elsdon had a team-high six tackles and Dominic DeLuca collected a team-high five solo tackles.

HOW IT HAPPENED

The Nittany Lions got on the board first as a 12-play, 77-yard drive finished with a 1-yard touchdown rush by Clifford. The redshirt senior completed all six passes attempted on the drive, tallying 62 yards. The drive included a 38-yard reception by Washington and a 15-yard grab by Tyler Warren. Clifford had a 15yard run to setup his touchdown rush. Penn State led 7-0 with 6:45 remaining in the first quarter.

Penn State needed just one play to score on its next drive as Singleton ran 70 yards for his first career touchdown, which doubled the Nittany Lions' lead with 2:28 left in the opening quarter.

Unable to score on a third-straight possession, Penn State responded with a safety on Ohio's first play of its drive. Pinned at the 1-yard line after a 45-yard punt by Barney Amor, the Bobcats botched a handoff in the endzone and were able to jump on the ball before a Nittany Lion defender could. Penn State added a field goal with 5:14 remaining in the second quarter

on Jake Pinegar's 25-yard kick.

Ohio got on the board in its final possession of the first half. The Bobcats turned in an eight-play, 75-yard drive capitalized by a one-yard rushing touchdown by Sieh Bangura.

Starting at its own 22-yard line with 1:29 left in the first half, Penn State effectively ran its two-minute offense for a 7-yard touchdown throw from Clifford to Mitchell Tinsley with 15 seconds left. Clifford made eight competitions for all 78 yards gained on the drive, including a 34-yard catch by Washington that preceded Tinsley's touchdown.

The Nittany Lions recorded the first score of the second half with a 32yard pass from Drew Allar to Omari Evans for both of their first collegiate touchdowns with 9:25 left in the third quarter. Starting from their 30-yard line, the five-play drive took only two minutes and eight seconds, which was aided by a 7-yard catch by Washington and 15-yard roughing the passer penalty added to it.

Singleton's second touchdown, of 44 yards, made it 40-7 with 4:33 left in the third quarter. All three plays in the 52-yard drive were Singleton rushes. Penn State's final touchdown was Allar's second touchdown, a 28-yard

pass to Khalil Dinkins for his first career touchdown, a minute and 16 seconds into the fourth quarter. The Nittany Lions orchestrated a 55-yard drive on nine plays, and the freshman quarterback accounted for all but one yard with four rushes for 17 yards and three completions for 37 yards.

Ohio notched a 21-yard field goal to complete a 15-play, 76-yard drive with 6:50 left in the game

INDIVIDUAL STATISTICS

RUSHING (ATT-YDS-TD)

Penn State-Singleton, Nicholas 10-179-2; Allen, Kaytron 6-23; Clifford, Sean 8-14-1; Smith, Tank 2-14; Allar, Drew 5-11; Lee, Keyvone 1-0; Holzworth, Tyler 1-0; Veilleux, Christian 1-(-7).

Ohio-Rourke, Kurtis 5-29; Navarro, Parker 7-26; Bangura, Sieh 7-25-1; McCormick, Nolan 4-17; Toledo, Tyler 1-5; Harris CJ 1-1; Kacmarek, Will 0-(-1); TEAM 1-(-3).

PASSING (CMP-ATT-TD-INT-YDS)

Penn State-Clifford, Sean 19-27-1-0-213; Allar, Drew 6-8-2-0-88; Veilleux, Christian 6-7-0-37

Ohio-Rourke, Kurtis 14-30-0-0-119; Navarro, Parker 2-7-0-0-28; Harris CJ 0-2-0-0; Jones, Jacoby 1-1-0-0-17.

5055

Notes

- · Penn State is now 6-1 all-time against Ohio, with all six meetings at home
- The Nittany Lions are now 121-13-1 all-time in home openers.
- · Penn State has won 19 of its last 21 home openers.
- · Nittany Lion freshmen (true and redshirt) combined for 423 of the team's 572 yards (74 percent).
- In the first half, Sean Clifford completed passes to 10 different receivers. Penn State last had 10 receivers catch a pass in a half at Maryland in 2019 (first half).
- The Nittany Lions finished the game with a program-record 17 receivers catching a pass. Only 15 Nittany Lions caught a pass during the entire 2021 season.
- Since 1960, Penn State has had 11 seasons with 17 players catching at least one pass. The Nittany Lions had 17 pass catchers in the Ohio game.
- Penn State had touchdown runs of 44 and 70 yards, both by RB Nicholas Singleton. The Nittany Lions had multiple 40+ yard touchdown runs in a game for the first time since 2018 at Illinois (Miles Sanders, 48 yards; Ricky Slade, 61 yards).
- Clifford earned his 21st career 200-yard passing game, finishing with 213 yards. Clifford is tied with Christian Hackenberg (2013-15) for the second-most 200-yard games in program history.
- With his 1-yard touchdown rush in the first quarter, Clifford moved into sole possession of fifth all-time at Penn State for rushing touchdowns by a quarterback with 12, passing Zack Mills (2001-04)
- · Allar found Omari Evans on a 32-yard touchdown strike in the third guarter, his first career touchdown pass.
- Singleton's the first Nittany Lion with multiple 40+ yard touchdown runs in a game since Larry Johnson at Indiana on Nov. 16, 2002 (touchdown runs of 41, 43 and 69 yards).
- Singleton is the first Nittany Lion with three 40+ yard runs in a game since Johnson's performance against Indiana (runs of 41, 41, 43 and 69).
- The 179 rushing yards by Singleton is a Penn State record for a Beaver Stadium debut.
- The Nittany Lions limited Ohio to 164 passing yards, the 59th time the Nittany Lions have held an opponent under 200 passing yards since 2014.
- CB Johnny Dixon recorded a career-high 1.5 tackles for loss. Dixon notched a solo sack in the third quarter.
- P Barney Amor landed two punts inside the 20 and hit two punts of 50 or more yards.

TOP RECEIVERS (REC-YDS-TD)

Penn State-Washington, Parker 4-60; Wallace III, Harrison 4-35; Tinsley, Mitchell 3-27-1; Evans, Omari 2-30-1; Lambert-Smith, KeAndre 2-26; Saunders, Kalen 2-21; Dottin, Jaden 2-14; Ford, Devyn 2-13; Meiga, Malick 2-12; Dinkins, Khalil 1-28-1; Allen, Kaytron 1-22. Ohio-Wiglusz, Sam 4-23; Bostic, James 3-31; Walton, Ty 3-22; Bangura, Sieh 2-35; Rourke, Kurtis 1-17; McCormick, Nolan 1-14; Jones, Jacoby 1-12; Foster, Tyler 1-5; Burton, Alec 1-5.

TOP TACKLERS (UA-A-T)

Penn State-Elsdon, Tyler 3-3-6; DeLuca, Dominic 5-0-5; Brown, Ji'Ayir 4-1-5; Carter, Abdul 2-3-5; Jacobs, Curtis 1-4-6; Winston Jr., Kevin 2-1-3; Miller, Cam 1-2-3; Dennis-Sutton, Dani 2-0-2; Dwyer, Robbie 2-0-2; Dixon, Johnny 1-1-2; Jaylen Reed 1-1-2.

Ohio-Gregory, John 3-3-6; Houston, Bryce 3-3-6; Drake, Tarig 5-0-5; Williams Jr., Adonis 4-1-5; Thompson, Keye 4-1-5; Cox, Torrie 3-1-4; Sanders, Zack 3-1-4; McCrory, Jack 3-1-4; Johnson, Ben 2-1-3; Caesar, Kai 1-2-3; Kelly, Kyle 1-2-3.

GAME 3 PENN STATE VS. AUBURN

JORDAN-HARE STADIUM | CBS | 9/17/22 | 87,451



SCORING SUMMARY						
	1	2	3	4	OT	F
PSU	7	7	17	10	-	41
AUB	3	3	0	6	-	12
1st	8:20	AUB			9-33/	4:48/0-3
	Carlson, A	nders 31 yo	d field goal			
	4:21	PSU			9-75/	3:59/7-3
	Clifford, Se	ean 7 yd ru	sh (Pinega	r kick)		
2nd	6:59	AÚB			12-67/	5:14/7-6
	Carlson, Anders 22 yd field goal					
	1:46	PSU			11-68/5	:06/14-6
Allen, Kaytron 3 yd rush (Pinegar kick)						
3rd	12:16	PSÚ			, .	:07/21-6
Singleton, Nicholas 1 yd rush (Pinegar kick)						
	9:27	PSU			4-(-1)/1	:09/24-6
Pinegar, Jake 48 yd field goal						
	1:07	PSU			6-48/3	:07/31-6
			ush (Pinega	ar kick)		
4th	14:27	AUB				0/31-12
	Hunter, Jarquez 22 yd pass from Ashford, Robby (Rush failed)					
	12:03	PSU)4/38-12
			54 yd rush (Pinegar kic		
	5:21	PSU			9-65/5:4	7/41-12
	Pinegar, Jake 22 yd field goal					

TEAM STATS

	PSU	AUB
First Downs	19	23
Rushing Yards	245	119
Passing Yards	232	296
Passing (C-A-Int)	17-23-0	21-38-2
Total Offense	477	415
Plays	62	74
Fumbles (#-Lost)	2-0	3-2
Penalties (#-Yards)	9-80	7-61
Possession Time	30:22	29:38
3rd-Down Conv.	5-11	5-14
Red Zone	5-5	2-4
Touchdowns	5	1
Field goals	2	2
OTHER		2.20

Time of Game	3:28
Auburn	2-1, 0-0 SEC
Penn State	3-0, 1-0 Big Ter

GAME RECAP

AUBURN, Ala. – The No. 22/23 Penn State football team exploded in the second half to earn a 41-12 win over Auburn on Saturday in Jordan-Hare Stadium. The Nittany Lions scored 17 unanswered points in the third quarter and outscored the Tigers, 27-6, in the second half.

A balanced Penn State offense earned 477 total yards, including 245 on the ground and 232 through the air. Freshman Nicholas Singleton went over the 100-yard rushing mark for the second-straight game, tallying 124 yards and two touchdowns on 10 carries. Singleton had a 54-yard touchdown run and another 53-yard run. Fellow freshman Kaytron Allen added 52 yards and two touchdowns on the ground. Sean Clifford completed 14-of-19 passes for 178 yards and had a 7-yard touchdown run to go with a 25-yard reception.

The Penn State defense forced four takeaways, including two fumbles and two interceptions. The Nittany Lions recorded 11 tackles for loss and six sacks. Abdul Carter led Penn State with six tackles, including a sack, and a forced fumble. Ji'Ayir Brown added five tackles, a sack, a forced fumble and an interception. Adisa Isaac tallied three tackles for loss and a sack, while Chop Robinson registered a sack, a forced fumble and a fumble recovery. Zakee Wheatley made his first career interception.

Auburn threw for 296 yards. IJ Finley passed for 152 yards, while Robby Ashford had 144 yards and a touchdown. Jarquez Hunter had a 22-yard touchdown reception. Owen Pappoe led the Tigers with six tackles and a forced fumble.

HOW IT HAPPENED

Auburn got on the board with a 31-yard field goal by Anders Carlson. The Tigers led 3-0 with 8:20 to go in the opening quarter.

The Nittany Lions responded with a 9-play, 75-yard drive that ended with a 7-yard touchdown rush by Clifford. Allen had a 16-yard carry, while Mitchell Tinsley came up with two key catches on the drive, including a 34yard reception, to setup the Nittany Lions at the 7-yard line. Penn State led 7-3 with 4:21 remaining in the first quarter.

Wheatley came up with a key interception to end a potential Auburn scoring drive in the first quarter. On 3rd-and-6 at the Penn State 28-yard line, Finley was flushed out of the pocket and fired a throw that was caught by a diving Wheatley.

Auburn cut its deficit to one with a field goal in the second quarter. A 12play, 67-yard drive ended with a 22-yard kick by Carlson. The Nittany Lions held a 7-6 advantage with 6:59 left in the second quarter.

The Nittany Lions extended their lead on a 3-yard touchdown rush by Allen in the second quarter. The drive was highlighted by a 25-yard pass from KeAndre Lambert-Smith to Clifford to setup Penn State inside the Auburn 10. Penn State led 14-6 with 1:46 remaining in the first half.

Another key takeaway led to a Penn State field goal in the third quarter. After a strip-sack by Brown, and a fumble recovery by Robinson, Penn State took over at the Auburn 30-yard line. Jake Pinegar converted a 48-yard kick.

Penn State took advantage of an interception by Brown to add another score late in the third quarter. A 27-yard return by Brown, and an Auburn penalty, set up Penn State at the Auburn 48-yard line. Parker Washington hauled in 26- and 17-yard passes from Clifford to setup a 6-yard touchdown run by Allen.

Auburn responded with a 22-yard touchdown reception by Hunter, from Ashford, to finish a 6-play, 65-yard drive. Auburn's two-point conversion attempt was no good.

Penn State answered with a 54-yard touchdown run by Singleton. The Nittany Lions tallied the final score of the day, a 22-yard field goal by Pinegar.

INDIVIDUAL STATISTICS

RUSHING (ATT-YDS-TD)

Penn State-Singleton, Nicholas 10-124-2; Allen, Kaytron 9-52-2; Ford, Devyn 7-37; Lee, Keyvone 4-18; Clifford, Sean 6-15-1; Veilleux, Christian 1-3; TEAM 2-(-4).

Auburn-Bigsby, Tank 9-39; Ashford, Robby 11-29; Finley, TJ 9-21; Hunter, Jarquez 5-16; Jackson, Shedrick 1-12; Alston, Damari 1-2.

PASSING (CMP-ATT-TD-INT-YDS)

Penn State-Clifford, Sean 14-19-0-0-178; Allar, Drew 2-2-0-0-29; Lambert-Smith, KeAndre 1-1-0-0-25; Veilleux, Christian 0-1-0-0. Auburn-Finley, TJ 11-19-0-1-152; Ashford, Robby 10-19-1-1-144.

Notes

- The Nittany Lions are 25-24 all-time against current members of the SEC.
- Penn State earned the Big Ten's first sweep of a home-andhome series against an SEC opponent since Northwestern in 2010 and 2012 against Vanderbilt.
- The Nittany Lions earned the Big Ten's first road win against an SEC opponent since Purdue's 35-3 win at Missouri in 2017.
- The Nittany Lions' 29-point win is the second-largest margin of victory for a Big Ten team in a road game against an SEC opponent, behind only Purdue's win over Missouri.
- Penn State's 29-point margin was the Big Ten's sixth win over an SEC team by 29 or more points and the third in a regular season game. Penn State also had a 29-point win (43-14) over Auburn in the 1996 Outback Bowl.
- It marked Auburn's largest margin of defeat in a non-conference home game since 1982 (41-7 loss to Nebraska).
- Penn State finished with 245 yards rushing. Since 2014, the Nittany Lions have gone over 200 rushing yards 35 times (30-5 in those games).
- Penn State had five rushing touchdowns in a game for the first time since the 2019 Cotton Bowl vs. Memphis.
- The Nittany Lions had two freshmen running backs (Kaytron Allen and Nicholas Singleton) each score two touchdowns. Since at least 2000, they are the only Penn State freshmen to both score two rushing touchdowns in a game.
- WR KeAndre Lambert-Smith completed a 25-yard pass to QB Sean Clifford in the second quarter.
- With runs of 54 and 53 yards, RB Nicholas Singleton now has five runs of 40+ yards this season and three over 50 yards. He leads the country in 40+ yard runs this season.
- Through three games this season, Singleton has 334 rushing yards. Since 2000, only Larry Johnson (362, 2002) has more rushing yards through the first three games of a season.
- Since 2000, Singleton has the most rushing yards by a Penn State freshman through the first three games of a season.
- The Nittany Lions forced two fumbles and two interceptions. Penn State had four takeaways in a game for the first time since the Michigan State game in 2019.
- Penn State recorded 11 tackles for loss and six sacks. The Nittany Lions registered 10 or more tackles for loss for the 26th time since 2014.
- S Ji'Ayir Brown tallied five tackles (four solo), a sack, a forced fumble and an interception.
- DE Adisa Isaac recorded a career-high three tackles for loss, including a sack early in the third guarter.
- S Zakee Wheatley recorded his first career interception in the first quarter.
- Pinegar accounted for 11 points on the day. He now has 273 career points, moving into fifth all-time at Penn State. He moved past Sam Ficken (271; 2011-14).

TOP RECEIVERS (REC-YDS-TD)

Penn State-Strange, Brenton 6-80; Washington, Parker 4-58; Tinsley, Mitchell 3-47; Lambert-Smith 2-16; Clifford, Sean 1-25; Ford, Devyn 1-6.

Auburn-Johnson, Ja'Varrius 6-73; Jackson, Shedrick 4-76; Hunter, Jarquez 3-37-1; Bigsby, Tank 2-38; Johnson Jr., Malcolm 2-28; King, Landen 1-24; Moore, Koy 1-13; Fromm, Tyler 1-5; Shenker, John Samuel 1-2.

TOP TACKLERS (UA-A-T)

Penn State-Carter, Abdul 6-0-6; Wilson, Marquis 4-2-6; Brown, Ji'Ayir 4-1-5; King, Kobe 4-1-5; Elsdon, Tyler 4-0-4; Reed, Jaylen 3-0-3; Hardy, Daequan 3-0-3; Isaac, Adisa 3-0-3; Jacobs, Curtis 2-1-3; Porter Jr., Joey 2-0-2; Tarburton, Nick 2-0-2; Sutherland, Jonathan 2-0-2.

Auburn-Pappoe, Owen 4-2-6; Riley, Cam 4-2-6; Leota, Eku 5-0-5; James, DJ 4-1-5; Wooden, Colby 4-1-5; Hall, Derick 2-3-5; Scott, Keionte 2-2-4; Jones, Jayson 2-1-3; Puckett, Zion 2-1-3; Steiner, Wesley 2-1-3; Bridges, Cayden 2-1-3.



SCORING SUMMARY						
	1	2	3	4	OT	F
СМИ	0	14	0	0	-	14
PSU	14	7	6	6	-	33
1st 8:42 PSU 9-59/4:56/7-0 Tinsley, Mitchell 5 yd pass from Clifford, Sean (Pinegar kick)						
	6:38	PSU				:11/14-0
	Strange, B	renton 4 yd	pass from	Clifford, S	ean (Pineg	jar kick)
2nd	12:39	CMU			11-45/4	:31/14-7
	Hogan, Fin	in 2 yd pass	from Rich	ardson, Da	aniel (Rolst	on kick)
	6:25	CMU			9-67/3:2	21/14-14
	Wilson, Jo	el 14 yd pas	s from Ric	hardson, [Daniel (Role	ston kick)
	1:58	PSU			5-34/1:3	88/21-14
	Allen, Kayt	tron 14 yd r	ush (Pineg	jar kick)		
3rd	11:55	PSU			2-7/0:4	5/27-14
	Strange, Brenton 3 yd pass from Clifford, Sean (Pinegar kick blocked)					olocked)
4th	14:43	PSU			4-52/1:2	22/33-14
Clifford, Sean 1 yd rush (Pass failed)						

TEAM STATS

	CMU	PSU
First Downs	20	21
Rushing Yards	88	166
Passing Yards	275	237
Passing (C-A-Int)	29-52-2	24-39-0
Total Offense	363	403
Plays	75	71
Fumbles (#-Lost)	2-2	0-0
Penalties (#-Yards)	8-80	5-45
Possession Time	29:33	30:27
3rd-Down Conv.	5-15	5-13
Red Zone	2-4	5-6
Touchdowns	2	5
Field goals	0	0
OTHER		
Time of Game		3:24
Penn State		4-0, 1-0 Bia Ten

Penn State	4-0, 1-0 Big Ten
Central Michigan	1-3, 0-0 MAC

GAME RECAP

UNIVERSITY PARK, Pa. - The No. 14/15 Penn State football team used 19 unanswered points to defeat Central Michigan, 33-14, Saturday afternoon at Beaver Stadium. Freshman running back Kaytron Allen recorded his first career 100-yard rushing game, racking up 111 and a touchdown on just 13 carries

GAME 4 PENN STATE VS. CENTRAL MICHIGAN

The Nittany Lions notched 166 rushing yards, averaging 5.2 yards per carry on the ground. Nicholas Singleton collected 46 yards on 12 attempts, and Sean Clifford had 23 yards and a touchdown on five carries.

Clifford went 22-of-34 passing for 217 yards and three touchdowns. Parker Washington caught a team-high six catches for 64 yards and Brenton Strange had five receptions for 42 yards and two touchdowns.

The Nittany Lions had a 4-0 turnover advantage, producing two interceptions and two fumbles. PJ Mustipher had a team-high six tackles, and Dani Dennis-Sutton picked up a game-high two sacks. Kalen King broke up a game-high four passes along with a forced fumble and fumble recovery. Johnny Dixon and Zakee Wheatley each recorded an interception.

The Chippewas' quarterback Daniel Richardson went 26-45 for 235 yards, two touchdowns and two interceptions. Carlos Carriere collected a game-high 111 receiving yards on 11 catches. Lew Nichols III rushed for 68 yards on 13 carries.

HOW IT HAPPENED

The Nittany Lions produced the game's first score on a Mitchell Tinsley 5-yard touchdown reception with 8:42 left in the first quarter. Forcing a threeand-out after the kickoff, Penn State went 59 yards on nine plays in 4:56 in their first possession. Clifford went three-for-three for 47 yards on the drive, including a 27-yard throw to Washington on the first play.

Penn State needed just three plays on its next drive for a second touchdown, a 4-vard reception from Strange with 6:38 remaining in the opening quarter. Zakee Wheatley put the ball on Central Michigan's 15-yard line after returning an interception 34 yards, which was aided by Ji'Ayir Brown hitting the quarterback on his throw.

Central Michigan got on the board with a 2-yard touchdown catch from Finn Hogan on fourth-and-goal with 12:39 left in the second quarter. The Chinnewas converted three third downs for first downs on the 11-play, 45yard drive.

The game was tied up with 6:25 remaining in the first half, as Richardson hit Joel Wilson for a 14-yard touchdown pass. After getting an incompletion on a Penn State fourth down at the Central Michigan 33-yard line, the Chippewas went all the way down the field on nine plays in 3:23. Richardson threw four completions for 56 yards, including a 20-yarder to Carriere to put Central Michigan in the redzone.

The Nittany Lions took back the lead with 1:58 remaining before halftime on a 14-yard rushing touchdown from Allen. He had three rushes for 33 yards in the five-play, 98-second drive. Washington gave Penn State excellent field position with a 14-yard punt return to Central Michigan's 34-yard line.

Penn State scored three minutes and five seconds into the second half on another short vardage touchdown catch from Strange, this time for 3 vards. The Chippewas gifted the Nittany Lions the ball in excellent field position, muffing a punt that Curtis Jacobs recovered at Central Michigan's seven-yard

Clifford ran in for a 1-yard touchdown, 17 seconds into the fourth quarter to make it 33-14. On the drive, Allen had a career-best 37-yard run to get the Nittany Lions into the red zone

The Nittany Lions tallied the final score of the day, a 22-yard field goal by Pinegar.

INDIVIDUAL STATISTICS

RUSHING (ATT-YDS-TD)

Penn State-Allen, Kaytron 13-111-1; Singleton, Nicholas 12-42; Clifford, Sean 5-23-1; Allar, Drew 1-(-6); TEAM 1-(-4). CMU-Nichols, Lew 13-67; Bailey, Myles 1-10; Lukes, Marion 2-9; Bauer, Jase 3-8; Wilson, Joel 1-2; Richardson, Daniel 3-(-8).

PASSING (CMP-ATT-TD-INT-YDS)

Penn State-Clifford, Sean 22-34-3-0-217; Allar, Drew 2-5-0-0-20. CMU-Richardson, Daniel 26-45-2-2-235; Bauer, Jase 3-7-0-0-40.

Notes

- Penn State is now 2-0 all-time against Central Michigan.
- The Nittany Lions are 32-2 all-time against MAC opponents.
- This is the 39th 4-0 start in program history. .
- Penn State has scored 30+ points in four straight games to start the season for the first time since 2018 (45 vs. Appalachian State, 51 at Pittsburgh, 63 vs. Kent State, 63 at Illinois).
- Penn State forced four opponent turnovers for the second consecutive game, the first time that the Nittany Lions have forced at least four turnovers in two straight games since forcing four by both Virginia and Navy early in the 2012 season.
- With RB Kaytron Allen's 111-yard rushing performance, Penn State has had two true freshmen running backs post 100-yard games in a single season for the first time since 2019, when Devyn Ford (once) and Noah Cain (twice) each eclipsed the 100-yard plateau
- With 217 passing yards, QB Sean Clifford earned his 22nd career game with 200 passing yards. He broke a tie with Christian Hackenberg (2013-15) to move into sole possession for second all-time at Penn State
- WR Mitchell Tinsley hauled in a 5-yard touchdown reception in the first quarter. It was his 21st career touchdown reception and third as a Nittany Lion.
- TE Brenton Strange recorded his first career game with multiple receiving touchdowns, grabbing a 4-yard touchdown pass in the first quarter and a 3-yard TD pass in the third stanza.
- The Nittany Lions recorded two interceptions, including one each by S Zakee Wheatley and CB Johnny Dixon and two fumble recoveries, by LB Curtis Jacobs and CB Kalen King, marking the second-straight game where Penn State has forced four turnovers.
- The Nittany Lions have forced multiple takeaways in a game on 44 occasions since 2014 and twice in 2022 (four takeaways at Auburn).
- Penn State registered 9 pass breakups in the first half and 13 in the game.
- The Nittany Lions recorded double-digit pass breakups in a game for the second time this season. Penn State had 16 pass breakups at Purdue.
- Penn State forced a Central Michigan turnover on downs at the PSU 5 in the third quarter. Kalen King's forced fumble in the fourth quarter resulted in a second red zone stop. Penn State has four red zone stops this season.
- CB Kalen King forced and recovered a fumble in the fourth quarter. It was his second career forced fumble and first career fumble recovery.
- S Zakee Wheatley intercepted a pass in the first quarter and returned it 34 yards. It was Wheatley's second career interception and third takeaway this season.
- CB Johnny Dixon intercepted a pass late in the second guarter. It was his second career interception and first as a Nittany Lion.
- DE Dani Dennis-Sutton notched a career-high two sacks in the fourth quarter
- P Barney Amor landed three punts on or inside the 10, giving him 10 punts inside the 20 this seasor
- LB Curtis Jacobs recovered a fumble on a muffed punt in the third quarter. It was his first career fumble recovery.

TOP RECEIVERS (REC-YDS-TD)

Penn State-Washington, Parker 6-64; Strange, Brenton 5-42-2; Tinsley, Mitchell 4-51-1; Wallace III, Harrison 2-39; Clifford, Liam 2-19; Johnson, Theo 1-11; Allen, Kaytron 1-7; Lambert-Smith, KeAndre 1-4; Singleton, Nicholas 1-0; Ford, Devyn 1-0. CMU-Carriere, Carlos 11-111; Wilson, Joel 5-59-1; Nichols, Lew 4-16; Koenigsknecht, Noah 3-41; Hogan, Finn 2-8-1; Bailey, Myles 1-20; Brewer, Kenny 1-10; Lukes, Marion 1-10; McGaughy, Jalen 1-0.

TOP TACKLERS (UA-A-T)

Penn State-Mustipher, PJ 3-3-6; Carter, Abdul 4-1-5; Wheatley, Zakee 4-1-5; Porter, Jr., Joey 2-3-5; King, Kalen 3-1-4; Brown, Ji'Ayir 3-1-4; Jacobs, Curtis 3-0-3; DeLuca, Dominic 3-0-3; Reed, Javlen 2-1-3; King, Kobe 1-2-3; Elsdon, Tyler 2-0-2; Dennis-Sutton, Dani 2-0-2; Buddin, Jamari 2-0-2. CMU-Moretti, Kyle 6-2-8; Kent Jr., Ronald 5-2-7; Whiteside, Justin 3-4-7; Incoom, Thomas 4-1-5; Jones, Trey 3-2-5; Cochran, Dakota 4-0-4; Kent, Donte 3-1-4; Davis, Jayden 2-2-4; Whiteside, John Wesley 3-0-3; Apsey, Nick 1-2-3; Brown Lawai'a 1-1-2; Jackson, Irone 0-2-2.



GAME 5

PENN STATE VS. NORTHWESTERN

BEAVER STADIUM | BTN | 10/1/22 | 105,524



SCORING SUMMARY						
	1	2	3	4	OT	F
NU	0	0	7	0	-	7
PSU	7	7	0	З	-	17
1st	0:15	PSU			5-60/1	1:44/7-0
	Strange, B	renton 20 y	yd pass fror	n Clifford,	Sean (Pine	gar kick)
2nd	5:02	PSU			7-45/3:	47/14-0
	Singleton,	, Nicholas 2	yd rush (P	inegar kicl	()	
3rd	2:10	NU			9-82/3:	13/14-7
Gill, Jacob 47 yd pass from Hilinski, Ryan (Stage kick)						
4th	14:29	PSU			7-54/2:	41/17-7
Pinegar, Jake 38 yd field goal						

TEAM STATS

	NU	PSU
First Downs	12	21
Rushing Yards	31	220
Passing Yards	210	140
Passing (C-A-Int)	15-37-1	10-20-1
Total Offense	241	360
Plays	65	78
Fumbles (#-Lost)	3-2	4-4
Penalties (#-Yards)	2-10	7-55
Possession Time	22:32	37:28
3rd-Down Conv.	4-16	4-15
Red Zone	0-1	3-3
Touchdowns	1	2
Field goals	0	1
OTHER		
Time of Game		3:20
Penn State		5-0, 2-0 Big Ten
NL AL A		4 4 4 4 D' T

Time of Game	э.
Penn State 5-0, 2-0	3ig T
Northwestern 1-4, 1-1	3ig T

GAME RECAP

UNIVERSITY PARK, Pa. - No. 11/12 Penn State defeated Northwestern, 17-7, in its Big Ten home-opener on a soggy day in Beaver Stadium Saturday.

The Nittany Lions' defense set the tone in the victory with five three-and-outs on Northwestern's first five possessions, a feat which has not occurred against a Big Ten opponent since 2011. The unit recovered two fumbles, grabbed an interception and forced three fourth quarter turnover-on-downs, including a fourth-and goal stand at the 1-yard line with 11:51 left in regulation. Penn State was extremely successful in stopping the run, limiting the Wildcats to 31 yards on 28 carries. Penn State held Northwestern to zero or negative yards on 14 of 28 carries.

Penn State has forced 11 turnovers in the last three games, the most in any three-game stretch since forcing 13 in 1996 (five vs. Northwestern, five vs. Michigan, three vs. Michigan State).

PJ Mustipher had a team-high eight tackles, with four solo, including the one on Northwestern quarterback Ryan Hilinski on fourth down for the goal-line stand. Ji'Ayir Brown notched the interception and a team-high five solo tackles, including one for loss.

Nicholas Singleton rushed for 87 yards and a touchdown on 21 carries, while Kaytron Allen had 86 yards on 21 attempts. Sean Clifford was 10-of-20 for 140 passing yards and a touchdown. Wide receiver Parker Washington recorded team highs of four catches and 73 receiving yards. Tight end Brenton Strange had a 20-yard touchdown reception.

Hilinski went 15-of-37 for 210 passing yards and a touchdown to pace the Wildcats. Jacob Gill had a 47-yard touchdown grab.

HOW IT HAPPENED

The Nittany Lions got on the board first with a 20-yard Brenton Strange touchdown reception with 15 seconds left in the first guarter. Penn State needed just four plays to cover 60 yards for the score. Keyvone Lee had two carries for 15 yards, and Washington notched a 13-yard reception. The drive began at the Penn State 40yard line after Brown's interception.

Penn State doubled its lead on a 2-yard rushing touchdown from Singleton with 5:02 remaining in the first half. Singleton led a grinding seven-play, 45-yard drive in 3:47. He had five carries for 22 yards and an 11-yard reception. Lee converted a fourth-and-one with a 7-yard carry.

Northwestern got on the board with 2:10 left in the third guarter, as Gill caught a 47-yard touchdown reception. Starting from its own 18-yard line, the Wildcats used nine plays to score in 3:13.

Penn State responded with a 38-yard field goal from Jake Pinegar 31 seconds into the fourth guarter on a seven-play, 54yard drive in 2:41. Clifford hit Washington on a 43-yard pass on the second play, the longest play of the game for the Nittany Lions. Allen followed with a 13-yard rush to put the team in field goal position.

INDIVIDUAL STATISTICS

RUSHING (ATT-YDS-TD)

Penn State-Singleton, Nicholas 21-87-1; Allen, Kaytron 21-86; Lee, Keyvone 10-40; Clifford, Sean 3-13; TEAM 3-(-6). Northwestern-Hull, Evan 11-45; Tyus III, Anthony 2-6; Washington,

5055

Malik 1-0; Porter, Cam 7-(-5); Hilinski, Ryan 4-(-10); TEAM 1-(-5).

PASSING (CMP-ATT-TD-INT-YDS)

Penn State-Clifford, Sean 10-20-1-1-140. Northwestern-Hilinski, Ryan 15-37-1-1-210.

Notes

- Penn State is now 15-5 all-time against Northwestern
- The Nittany Lions have won eight of the last 10 matchups against the Wildcats
- The Nittany Lions are 5-0 to start the season for the 32nd time in program history.
- Penn State had 37:28 of possession, the most for the Nittany Lions since having 40:22 in the 2020 season opener at Indiana.
- QB Sean Clifford connected with Brenton Strange for a 20-yard score in the first quarter
- RB Nicholas Singleton scored on a 2-yard run in the second quarter. It was Singleton's fifth rushing touchdown this season.
- Since 2000, only Noah Cain (8; 2019), Saquon Barkley (7; 2015) and Ricky Slade (6; 2018) have more rushing touchdowns in their freshman season than Singleton's five scores.
- TE Brenton Strange had a 20-yard touchdown catch in the first quarter for this third receiving touchdown in the last two games.
- · Penn State held Northwestern to just 31 yards rushing, the fewest rushing yards allowed since giving up (minus-19) yards to Purdue in 2019.
- Penn State held Northwestern without a first down in the first quarter. It was the first time Penn State held an opponent without a first down in a guarter since Michigan in 2021 (first quarter).
- Penn State forced a three-and-out on Northwestern's first five drives. This marks the most consecutive three-and-outs to start a game since forcing seven against Idaho (8/31/19).
- The five three-and-outs to start the game are also the most against a Big Ten foe since holding Illinois to six consecutive three-and-outs in 2011.
- · Penn State held Northwestern to zero or negative yards on 14 of the Wildcats' 28 rushes.
- DE Nick Tarburton recorded a sack, giving the Nittany Lions 10 players who have recorded at least one sack this season.
- S Ji'Ayir Brown intercepted a pass in the first quarter and returned it 30 yards. It was Brown's eighth career interception and second this season.
- P Barney Amor landed four punts inside the 20, giving him a total of 14 punts inside the 20 this season.
- Of the four punts inside the 20, three (7-, 4-, 8-yard lines) were inside the 10

TOP RECEIVERS (REC-YDS-TD)

Penn State-Washington, Parker 4-73; Tinsley, Mitchell 2-16; Strange, Brenton 1-20-1; Wallace III, Harrison 1-12; Singleton, Nicholas 1-11; Johnson, Theo 1-8.

Northwestern-Navarro, Donny 4-55; Washington, Malik 4-42; Lang, Marshall 3-34; Hull 3-32; Gill, Jacob 1-47-1.

TOP TACKLERS (UA-A-T)

Penn State-Mustipher, PJ 4-4-8; Brown, Ji'Ayir 5-1-6; Ellis, Keaton 4-0-4; Robinson, Chop 2-2-4; Wheatley, Zakee 3-0-3; Reed, Jaylen 2-1-3; Sutherland, Jonathan 2-1-3; Wilson, Marguis 2-0-2; King, Kalen 2-0-2; King, Kobe 2-0-2; Carter, Abdul 1-1-2; Beamon, Hakeem 0-2-2.

Northwestern-Mueller, Xander 8-6-14; Gallagher, Bryce 6-6-12; Mitchell, Cameron 9-2-11; Heard II, Rod 5-2-7; Lewis, Jeremiah 4-3-7; O'Rourke, Devin 2-2-4; Holmes, Taishan 2-2-4; Pate, Jaylen 3-0-3; Metz, Greyson 1-2-3.



PSU 14 3 - 17 Und 6 10 10 - 41 1st 9:43 MICH 11-64/5:17/0- Moody, Jake 29 yd field goal 13-77/6:10/0- Moody, Jake 24 yd field goal 2nd 8:29 MICH 13-77/6:10/0- Corum, Blake 1 yd rush (Moody kick) 13-70/6:20/0-1 Corum, Blake 1 yd rush (Moody kick) 6:11 PSU 7-75/2:18/7-1 Allen, Kaytron 1 yd rush (Pinegar kick)	SCORING SUMMARY							
Unit Ite Ite <th></th> <th>1</th> <th>2</th> <th>3</th> <th>4</th> <th>OT</th> <th>F</th>		1	2	3	4	OT	F	
1st 9:43 MICH 11-64/5:17/0- Moody, Jake 29 yd field goal 1:25 MICH 13-77/6:10/0- Moody, Jake 24 yd field goal 2nd 8:29 MICH 13-70/6:20/0-1 Corum, Blake 1yd rush (Moody kick) 6:11 PSU 7-75/2:18/7-1 Allen, Kaytron 1 yd rush (Pinegar kick) 4:27 PSU -/-/14-1 Jacobs, Curtis 47 yd interception return (Pinegar kick) 0:02 MICH 11-60/1:38/14-1 Moody, Jake 23 yd field goal 3rd 13:15 PSU 9-70/1:38/17-1 Pinegar, Jake 27 yd field goal 11:12 MICH 4-81/1:57/17-2 Edwards, Donovan 67 yd rush (Bell pass from McCarthy) 7.20 MICH 1-61/0:11/17-3	PSU	0	14	З	0	-	17	
Moody, Jake 29 yd field goal 12:5 MICH 13-77/6:10/0- Moody, Jake 24 yd field goal 13-70/6:20/0-1 2nd 8:29 MICH 13-70/6:20/0-1 Corum, Blake 1 yd rush (Moody kick) 6:11 PSU 7-75/2:18/7-1 Allen, Kaytron 1 yd rush (Pinegar kick) -/-/14-1 Jacobs, Curtis 47 yd interception return (Pinegar kick) 0:02 MICH 11-60/1:38/14-1 Moody, Jake 23 yd field goal 13:15 PSU 9ringar, Jake 27 yd field goal 9-70/1:38/17-1 Pinegar, Jake 27 yd field goal 11:12 MICH 11:12 MICH 4-81/1:57/17-2 Edwards, Donovan 67 yd rush (Bell pass from McCarthy) 7:20 MICH								
Moody, Jake 24 yd field goal 2nd 8:29 MICH 13-70/6:20/0-1 Corum, Blake 1 yd rush (Moody kick) 6:11 PSU 7-75/2:18/7-1 Allen, Kaytron 1 yd rush (Pinegar kick) -/-/14-1 Jacobs, Curtis 47 yd interception return (Pinegar kick) 0:02 MICH 11-60/1:38/14-1 Moody, Jake 23 yd field goal 13:15 PSU 3rd 13:15 PSU 9-70/1:38/17-1 Pinegar, Jake 27 yd field goal 11:12 MICH 4-81/1:57/17-2 Edwards, Donovan 67 yd rush (Bell pass from McCarthy) 7:20 MICH 1-61/0:11/17-3	1st							
Corum, Blake 1 yd rush (Moody kick) 6:11 PSU 7-75/2:18/7-1 Allen, Kaytron 1 yd rush (Pinegar kick) 4:27 PSU -/-/14-1 Jacobs, Curtis 47 yd interception return (Pinegar kick) 0:02 MICH 11-60/1:38/14-1 Moody, Jake 23 yd field goal 3rd 13:15 PSU 9-70/1:38/17-1 Pinegar, Jake 27 yd field goal 11:12 MICH 4-81/1:57/17-2 Edwards, Donovan 67 yd rush (Bell pass from McCarthy) 7.20 MICH 1-61/0:11/17-3 -61/0:11/17-3		1:25 MICH 13-77/6:10/0-6						
6:11 PSU 7-75/2:18/7-1 Allen, Kaytron 1 yd rush (Pinegar kick) 4:27 PSU -/-/14-1 Jacobs, Curtis 47 yd interception return (Pinegar kick) 0:02 MICH 11-60/1:38/14-1 Moody, Jake 23 yd field goal 3rd 13:15 PSU 9-70/1:38/17-1 Pinegar, Jake 27 yd field goal 11:12 MICH 4-81/1:57/17-2 Edwards, Donovan 67 yd rush (Bell pass from McCarthy) 7:20 MICH 1-61/0:11/17-3	2nd	8:29 MICH 13-70/6:20/0-13 Corum, Blake 1 yd rush (Moody kick)						
4:27 PSU -/-/14-1 Jacobs, Curtis 47 yd interception return (Pinegar kick) 0:02 MICH 11-60/138/14-1 Moody, Jake 23 yd field goal 3rd 13:15 PSU 9-70/138/17-1 Pinegar, Jake 27 yd field goal 11:12 MICH 4-81/1:57/17-2 Edwards, Donovan 67 yd rush (Bell pass from McCarthy) 7:20 MICH 1-61/0:11/17-3		6:11	PSU			7-75/2:	18/7-13	
0:02 MICH 11-60/1:38/14-1 Moody, Jake 23 yd field goal 3rd 13:15 PSU 9-70/1:38/17-1 Pinegar, Jake 27 yd field goal 11:12 MICH 4-81/1:57/17-2 Edwards, Donovan 67 yd rush (Bell pass from McCarthy) 7:20 MICH 1-61/0:11/17-3		Jacobs, Curtis 47 yd interception return (Pinegar kick)						
3rd 13:15 PSU 9-70/1:38/17-1 Pinegar, Jake 27 yd field goal 11:12 MICH 4-81/1:57/17-2 Edwards, Donovan 67 yd rush (Bell pass from McCarthy) 7:20 MICH -61/0:11/17-3		0.02		ld goal		11-60/1:3	8/14-16	
11:12 MICH 4-81/1:57/17-2 Edwards, Donovan 67 yd rush (Bell pass from McCarthy) 7:20 MICH 1-61/0:11/17-3	3rd	13:15	PSÚ			9-70/1:3	8/17-16	
		11:12	MIĆH		Bell pass fr			
				ısh (Mood	y kick)			
4th 11:00 MICH 15-48/9:26/17-3 Moody, Jake 37 yd field goal	4th	Moody, Ja	ke 37 yd fie	ld goal				
5:03 MICH 6-47/4:03/17-4 Edwards, Donovan 3 yd rush (Moody kick)				yd rush (M	oody kick)		3/17-41	

THEAIM STATS

	PSU	MICH
First Downs	10	28
Rushing Yards	111	418
Passing Yards	157	145
Passing (C-A-Int)	12-29-0	17-24-1
Total Offense	268	563
Plays	51	79
Fumbles (#-Lost)	0-0	2-0
Penalties (#-Yards)	5-55	9-61
Possession Time	18:04	41:56
3rd-Down Conv.	4-12	11-17
Red Zone	2-2	6-6
Touchdowns	2	4
Field goals	1	4
OTHER		
Time of Game		3:24

Time of Game	3:24
Penn State	5-1, 2-1 Big Ten
Michigan	7-0, 4-0 Big Ten

GAME RECAP

ANN ARBOR, Mich. — The No. 10/10 Penn State football team dropped its first contest of the 2022 campaign by a score of 41-17 to No. 5/4 Michigan in Michigan Stadium on Saturday afternoon.

GAME 6 **PENN STATE VS. MICHIGAN**

The Nittany Lions' defense held the Michigan offense to field goals on three of its four trips inside the red zone in the first half. It also recorded one of two Penn State touchdowns on the day, when Curtis Jacobs picked off a tipped pass and took it all the way to the end zone for a score. However, the Wolverine rushing attack gained significant momentum in the second half, with two 60-plus-yard touchdown runs by Donovan Edwards and Blake Corum, respectively, inflating the Michigan lead.

Penn State did its best to keep pace with the Wolverines, however only one offensive touchdown and one field goal on 268 yards of offense proved not enough.

On the defensive side of the ball, the Nittany Lions were led by Ji'Ayir Brown's nine total tackles, all of which came in the first half. His performance was highlighted by an impressive one-arm tackle-for-loss inside the fiveyard line to keep Michigan out of the end zone in the first half. Coziah Izzard pitched in with Penn State's only sack of the day, as the Wolverine rushing attack diverted attention away from the guarterback.

Offensively, a few big plays resulted in scoring drives for the Nittany Lions, including a 62-yard run from Sean Clifford and a 48-yard reception for Harrison Wallace III, but Penn State struggled to push the ball downfield for the majority of the game.

HOW IT HAPPENED

On the first possession of the game, Michigan took the ball deep into Penn State territory before the Nittany Lion defense stymied the drive and forced the Wolverines to a 29-yard field goal. After a Penn State three-and-out, the Wolverines took over at their own

17 and strung together a 13-play, 77-yard drive that the Nittany Lions stopped in the red zone once again to force another field goal that put Michigan up 6-0 with 1:25 left in the first quarter.

In the Wolverines' first drive of the second quarter, Corum punched in a 1-yard touchdown to put his team up 13-0. The Nittany Lions broke through with 6:11 left in the second guarter as

Kaytron Allen burst through the line for a touchdown run on a fourth-andgoal play from inside the 1yard line. The drive was highlighted by a 62-yard scamper by Clifford.

With 4:27 left in the second quarter and the Wolverines driving down the field, Chop Robinson tipped a pass at the line of scrimmage that was picked off by Curtis Jacobs and returned 47 yards to the house for a Penn State score. The pick-six was Jacobs' first as a Nittany Lion and gave Penn State a 14-13 advantage, its first of the game. Penn State's red zone defense kept the Wolverines out of the end zone for

the third time in the game, as Michigan settled for a 23-yard field goal. The Nittany Lions entered the break down, 16-14. Clifford came out firing in the second half and led a nine-play scoring drive

that was highlighted by a 16-yard dot to Mitchell Tinsley and a 48-yard pass to Harrison Wallace III. Jake Pinegar converted a 27-yard field goal with 13:15 left in the third quarter to give the Nittany Lions a 17-16 lead.

The Wolverines answered right back, as Donovan Edwards exploded for a 67-yard rushing touchdown. Michigan converted its two-point conversion attempt as well, resulting in a 24-17 lead.

After a Sean Clifford pass fell incomplete on fourth down, Blake Corum sped through the middle for a 61-yard score to extend the Wolverines' lead to 31-17 with 7:20 remaining in the third quarter.

Michigan tacked on three more points on a 37-yard field goal with 11:00 to go in the fourth and added another touchdown with 5:03 to play on Donovan Edwards' second touchdown run of the day to go ahead, 41-17.

INDIVIDUAL STATISTICS

RUSHING (ATT-YDS-TD)

Penn State-Clifford, Sean 6-74; Singleton, Nicholas 6-19; Allen, Kaytron 6-18-1; Lee, Keyvone 1-6; Allar, Drew 2-(-3); TEAM 1-(-1). Michigan-Edwards, Donovan 16-173-2; Corum, Blake 28-166-2; McCarthy, J.J. 7-57; Stokes, C.J. 4-22.

PASSING (CMP-ATT-TD-INT-YDS)

Penn State-Clifford, Sean 7-19-0-0-120; Allar, Drew 5-10-0-0-37. Michigan-McCarthy, J.J. 17-24-0-1-145.

Notes

- · Penn State is now 10-16 all-time against Michigan.
- Penn State is 13-18 all-time in regular season games between Top-10 teams.
- QB Sean Clifford went over the 10,000-career total yard mark. He now has 10,027 career total yards (8,989 passing, 1,038 rushing)
- Clifford had a 62-yard run in the second quarter, a career-long run. His previous longest rush was 58 yards vs. Buffalo in 2019.
- On the 62-yard run, Clifford surpassed the 1,000-career rushing yard mark. He became the third PSU quarterback to reach the , 1,000 rushing yard mark, joining Trace McSorley (1,697; 2015-18) and Michael Robinson (1,637; 2002-05). Clifford now has 1,038 career rushing yards (came into game with 964).
- Clifford is the 47th Nittany Lion to reach 1,000 career rushing vards.
- On a 9-yard completion to Brenton Strange, Clifford recorded his 694th career completion, moving past Christian Hackenberg (693; 2013-15) for second all-time at Penn State. He now has 699 career completions.
- RB Kaytron Allen scored on a 1-yard run in the second quarter. It was his fourth career rushing touchdown.
- Penn State has now forced 13 takeaways this season (seven . fumble recoveries, six interceptions).
- LB Curtis Jacobs recorded a 47-yard pick-six in the second quarter. Jacobs' pick-six was Penn State's first since Daequan Hardy's 17-yard pick-six at Michigan State in 2021.
- With DT Coziah Izzard's sack in the fourth guarter, 11 different Penn State players have recorded at least one sack this season.
- S Ji'Ayir Brown finished the game with nine tackles (four solo) with a tackle for loss.
- Brown made seven tackles in the first quarter.
- DE Chop Robinson notched a career-high five tackles (four solo)
- S Jaylen Reed recorded a career-best four tackles.
- Izzard posted two tackles for loss, including a solo sack in the fourth quarter. It was his third career sack.
- K Jake Pinegar now has 286 career points. With five on the day, he moved past Craig Fayak (282; 1990-93) for third all-time at Penn State
- P Barney Amor landed a 50-yard punt at the Michigan 17 in the first quarter.

TOP RECEIVERS (REC-YDS-TD)

Penn State-Tinsley, Mitchell 5-57; Washington, Parker 3-33; Wallace III, Harrison 2-57; Strange, Brenton 1-9; Allen, Kavron 1-1. Michigan-Bell, Ronnie 5-39; Wilson, Roman 4-29; Johnson, Cornelius 3-43; Corum, Blake 3-15; Edwards, Donovan 1-21; Anthony, Andrel 1-(-2).

TOP TACKLERS (UA-A-T)

Penn State-Brown, Ji'Ayir 4-5-9; Sutherland, Jonathan 2-5-7; Elsdon, Tyler 1-5-6; Mustipher, PJ 4-2-6; Ellis, Keaton 2-3-5; Carter, Abdul 4-1-5; Jacobs, Curtis 3-2-5; Robinson, Chop 4-1-5; Wheatley, Zakee 3-1-4; Reed, Jaylen 1-3-4; Porter Jr, Joey 3-1-4; King, Kalen 3-0-3; Dennis-Sutton, Dani 2-1-3. Michigan-Moore, Rod 3-2-5; Colson, Junior 0-5-5; Turner, DJ 2-2-4; Smith, Mazi 0-4-4; Morris, Mike 2-2-4; Jenkins, Kris 1-3-4; Johnson, Will 2-0-2; Green, Gemon 1-1-2; Paige, Makari 1-1-2; Benny, Rayshaun 0-2-2.

GAME 7

PENN STATE VS. MINNESOTA

BEAVER STADIUM | ABC | 10/22/22 | 109,813



SCC	DRIN	G SU	MM	ARY		
	1	2	3	4	OT	F
MINN	13	7	0	7	-	17
PSU	0	17	21	7	-	45
1st	1:57 Trickett, M	MINN atthew 35	yd field goa	al	4-(-3)/	2:35/0-3
2nd	13:55	PSU ake 41 yd fi			9-51/.	3:02/3-3
	9:05 Warren, Ty 4:01	PSU rler 38 yd p PSU	ass from Cli pass from C		n (Pinegar 8-86/3	:05/17-3 r kick)
3rd	11:59 Washingto 6:33	PSU n, Parker 35 PSU	yd rush (Tr yd pass froi 6 yd rush (F	m Clifford,	4-64/1:0 Sean (Pinec 7-55/2:3	gar kick)
	0:27 Tinsley, M 8:03	PSU itchell 20 y MINN	d pass from	Clifford,	11-67/4:3 Sean (Pinec 14-68/7:1	gar kick) 8/38-17
	6:35	PSU	d pass from F 0 yd rush (F		3-40/1:2	

TEAM STATS

	MINN	PSU
First Downs	16	24
Rushing Yards	165	175
Passing Yards	175	304
Passing (C-A-Int)	9-22-1	24-33-1
Total Offense	340	479
Plays	68	67
Fumbles (#-Lost)	0-0	0-0
Penalties (#-Yards)	8-52	4-35
Possession Time	31:30	28:30
3rd-Down Conv.	2-13	5-11
Red Zone	3-4	3-3
Touchdowns	2	6
Field goals	1	1
OTHER		
Time of Game		3:19
Penn State		6-1, 3-1 Big Ten

Penn State	6-1, 3-1 Big Te
Minnesota	4-3, 1-3 Big Te

GAME RECAP

UNIVERSITY PARK, Pa. – The No. 16/16 Penn State football team (6-1, 3-1 Big Ten) defeated Minnesota (4-3, 1-3 Big Ten), 45-17, Saturday night in front of a raucous Penn State White Out crowd of 109,813 fans.

Sean Clifford threw for 295 yards and four touchdowns, while Nicholas Singleton led the rushing attack with 79 yards and two touchdowns on 13 carries, and Kaytron Allen notched 77 yards. Wide receiver Parker Washington recorded seven catches for 70 yards and a touchdown, and tight end Theo Johnson collected 75 yards and a touchdown on five catches.

The Nittany Lion defense stifled the Golden Gophers in the first half, forcing Minnesota to an 0-for-6 start on third downs and 2-for-13 overall on the game. The Gophers entered the game leading FBS in third down conversion percentage (66.2%). The Penn State White Out crowd made its mark on the game, as the Golden Gophers were called for five false start penalties before the break.

Curtis Jacobs recorded a career-high 14 tackles (7 solo), including two for a loss. Ji'Ayir Brown had an interception and seven tackles.

Both sides of the ball excelled after halftime, as Penn State outscored Minnesota, 28-7, in the last two quarters. The Nittany Lions racked up touchdowns on each of their first four drives of the half and finished the game with 479 yards.

HOW IT HAPPENED

The Golden Gophers got on the board first with a field goal on a drive started by a 37-yard interception return to the Nittany Lions' 14-yard line. Penn State's defense, helped by another false start penalty, pushed Minnesota back 3 yards, forcing the 35-yard field goal.

Jake Pinegar knocked a 41-yard field goal through the uprights to tie the game up just over a minute into the second quarter.

A 22-yard catch-and-run by Singleton set up a 38-yard touchdown pass from Clifford to Tyler Warren with 9:05 left in the second quarter to give the Lions a 10-3 lead.

Penn State scored on its third consecutive drive, once again on a touchdown grab by a tight end. Johnson hauled in the 18-yard pass from Clifford to put the Nittany Lions up 17-3 with 4:01 to play in the first half. The score was keyed by a 30-yard catch by Mitchell Tinsley that put the Nittany Lions just outside the red zone.

 $\dot{\rm Minnesota}$ scored its first touchdown of the contest on a 3-yard run by Mohammed Ibrahim to cut the Penn State lead to 17-10 heading into halftime.

Washington hauled in a huge 35-yard touchdown ball with 11:59 left in the third quarter to cap a four-play 64-yard scoring drive to put the Nittany Lions up 24-10.

Penn State's defense capitalized on the momentum and intercepted Minnesota on the ensuing drive. Brown picked off Athan Kaliakmanis at the Penn State 10 and returned the ball 35 yards to set the offense up with a short field. The Nittany Lions offense capitalized on the turnover and excellent field position, as scoring another touchdown via a 16-yard scamper by Singleton for a 31-10 lead.

Mitchell Tinsley became the fourth Nittany Lion to haul in a touchdown catch in the game with his 20-yard score late in the third quarter.

The Gophers manufactured their second touchdown, a 4-yard Brevyn Spann-Ford catch. with 8:03 left.

After Penn State recovered an onside kick, Singleton picked up his second touchdown, a 30-yard rush, to put the Nittany Lions up 45-17.

Notes

· Penn State is now 10-6 all-time against Minnesota.

- The Nittany Lions hold an 8-6 record in full-stadium Penn State White Outs.
- Penn State is 3-2 when wearing its Generations of Greatness uniforms.
- Penn State is 73-24-5 in homecoming games, including wins in 14 of the last 17 homecoming contests.
- Penn State's 45 points are its most in a Penn State White Out Game.
- QB Sean Clifford became the career completions leader at Penn State, passing Trace McSorley (720; 2015-18) for the all-time record. Clifford has 722 career completions.
- · Clifford tied a career high with four touchdown passes.
- RB Nicholas Singleton scored on runs of 16 and 30 yards. It was his third game with multiple rushing touchdowns this season.
- WR Parker Washington hauled in a 35-yard touchdown in the third quarter. It was his 11th career touchdown reception and first this season.
- TE Theo Johnson tallied five catches for a career-high 75 yards and a touchdown.
- Penn State held Minnesota to 2-of-13 (15.3 percent) on third down. The Gophers began the game 0-of-6 after entering the game with an FBS-leading 66.2 conversion percentage.
- The Nittany Lions allowed completions on 9-of-22 attempts. Penn State has held three teams under a 50 completion percentage this season (Ohio, 42.5; Northwestern, 40.5; Minnesota 40.9).
- LB Curtis Jacobs registered a career-high 14 tackles, besting his previous mark of 10 vs. Arkansas in the 2022 Outback Bowl.
- S Ji'Ayir Brown recorded an interception in the third quarter and returned it 35 yards. It marked Brown's ninth career interception.
- Since 2000, Brown has the third most career interception return yards (204) at Penn State, trailing only Alan Zemaitis (269; 2003-05) and Anthony Scirrotto (234; 2005-08).
- LB Abdul Carter registered a career-high eight tackles.
- Carter recorded six tackles in the first half.
- DE Adisa Isaac posted a career-high five tackles.
- LB Dominic DeLuca blocked a punt in the third quarter. It was Penn State's first blocked punt since Journey Brown against Buffalo in 2019.

INDIVIDUAL STATISTICS

RUSHING (ATT-YDS-TD)

Penn State-Singleton, Nicholas 13-79-2; Allen, Kaytron 15-77; Smith, Tank 4-13; Evans, Omari 1-7; TEAM 1-(-1).

Minnesota-Ibrahim, Mohamed 30-102-1; Kaliakmanis, Athan 7-45; Williams, Bryce 4-11; Potts, Trey 5-7.

PASSING (CMP-ATT-TD-INT-YDS)

Penn State-Clifford, Sean 23-31-4-1-295; Allar, Drew 1-2-0-0-9. Minnesota-Kaliakmanis, Athan 9-22-1-1-175.

TOP RECEIVERS (REC-YDS-TD)

Penn State-Washington, Parker 7-70-1; Johnson, Theo 5-75-1; Tinsley, Mitchell 4-58-1; Allen, Kaytron 3-13; Singleton, Nicholas 2-28; Warren, Tyler 1-38-1; Wallace III, Harrison 1-17; Strange, Brenton 1-5.

Minnesota-Spann-Ford, Brevyn 5-68-1; Brown-Stephens, Michael 2-55; Brockington, Lemeke 1-33; Williams, Bryce 1-19.

TOP TACKLERS (UA-A-T)

Penn State-Jacobs, Curtis 7-7-14; Carter, Abdul 3-5-8; Brown, Ji'Ayir 6-1-7; Isaac, Adisa 0-5-5; Elsdon, Tyler 3-0-3; King, Kalen 1-2-3; King, Kobe 1-2-3; Sutherland, Jonathan 1-2-3; Hardy, Daequan 0-3-3; Reed, Jaylen 2-0-2; Katshir, Charlie 2-0-2; Dennis-Sutton, Dani 2-0-2; Vanover, Amin 2-0-2. Minnesota-Sori-Marin, Mariano 7-8-15; Howden, Jordan 4-3-7; Lindenberg, Cody 3-4-7; Bishop, Beanie 4-1-5; Smith, Terell 3-1-4; Rush, Thomas 3-1-4; Nubin, Tyler 3-1-4; Logan-Redding, Jalen 2-2-4; Baugh, Kyler 2-1-3; Dixon, Michael 1-1-2; Carter, Trill 1-1-2.



DREW **ALLAR** Quarterback | 6-5 | 238

Freshman Medina, Ohio/Medina Major: Division of Undergraduate Studies

» 2022

Season: Has appeared in six games...Completed 18-of-31 passes for 209 yards and two touchdowns.

at Purdue (9/1): Came off the bench to open the second half, completing 2-of-4 passes for 26 yards. Ohio (9/10): Completed 6-of-8 passes for 88 yards and two touchdowns in relief...Found Omari Evans on a 32-yard scoring strike in the third quarter and Khalil Dinkins on a 28-yard score in the fourth quarter...Added 11 rushing yards. at Auburn (9/17): Completed both of his passing attempts for 29 yards in fourth quarter relief action. Central Michigan (9/24): Entered the game in the fourth quarter and completed two passes, including a 20-yard strike to Liam Clifford. at Michigan (10/15): Came into the game in the fourth quarter and completed five passes for 37 yards. Minnesota (10/22): Saw action in the fourth quarter...Completed one pass for 9 yards.

» 2022 GAME-BY-GAME

Passing (Comp-Att-Yds-TD-INT)

at Purdue 2-4-26-0-0; Ohio 6-8-88-2-0; at Auburn 2-2-29-0-0; Central Michigan 2-5-20-0-0; Northwestern DNP; at Michigan 5-10-37-0-0; Minnesota 1-2-9-0-0.

Rushing (Carries-Yards-TD)

at Purdue 0-0-0; Ohio 5-11-0; at Auburn 0-0-0; Central Michigan 1-(-6)-0; Northwestern DNP; at Michigan 2-(-3)-0; Minnesota 0-0-0.

» ALLAR'S CAREER PASSING STATISTICS & GAME HIGHS											
	C-A	Yds.	%	TD-INT	YPG	LG					
2022	18-31	209	58.1	2-0	34.8	32					
CAREER	18-31	209	58.1	2-0	34.8	32					
Pass Comp	letions				6; Ohio,	9/10/22					
Pass Atten	npts			10; a	at Michigan, 1	0/15/22					
Passing Ya	rds				88; Ohio,	9/10/22					
Passing To	uchdowns				2; Ohio,	9/10/22					
Long Pass					32; Ohio,	9/10/22					
				e							
2 or more	Passing Tou	uchdowns	5		1; Ohio,	9/10/22					
Multi-Pass	ing Touchd	lown Halv	/es		l; Ohio (2nd),	9/10/22					
	2			3; Last: Central							

» ALLAF	» ALLAR'S CAREER RUSHING STATISTICS & GAME HIGHS											
	AttYds.	Avg.	TD	LG	RecYds.	Avg.	TD	LG				
2022	8-2	0.3	-	8	-	-	-	-				
CAREER	8-2	0.3	-	8	-	-	-	-				
Rushing Y	ards					11; ()hio, 9/	/10/22				
Total Offe	nse					99; ()hio, 9/	/10/22				



KAYTRON **ALLEN**

Running Back | 5-11 | 201 Freshman Norfolk, Va./IMG Academy (Fla.)

Major: Division of Undergraduate Studies

» 2022

15

Awards: Weekly: Named Big Ten Freshman of the Week (9/26).

Season: Has appeared in seven games...Owns 396 yards on 78 carries (5.1) with four touchdowns and a long rush of 37 yards...Has seven receptions for 52 yards...Named the Coaching Staff's Offensive Player of the Week following Central Michigan (9/24).

at Purdue (9/1): Tallied 31 yards on eight carries...Added a reception for nine yards. Ohio (9/10): Rushed for 23 yards on six attempts with a long rush of 11 yards...Made a career-long 22-yard reception in the second quarter. Auburn (9/17): Ran nine times for 52 yards...Added two touchdown runs of three yards in the second quarter and six yards in the third quarter...The two scores were the firsts of his career....Had a long run of 18 yards. Central Michigan (9/24): Posted his first career 100-yard game, running for 111 yards on 13 carries, with a long rush of 37...Scored on a 14-yard run in the second quarter. Northwestern (10/1): Recorded 86 yards on career-high 21 carries and had a long run of 13 yards. at Michigan (10/15): Scored on a 1-yard run in the second quarter... Finished with 16 yards on six carries...Added a reception. Minnesota (10/22): Finished with 77 yards on a team-high 15 carries...Also picked up 13 receiving yards on three catches.

» 2022 GAME-BY-GAME

Rushina (Carries-Yards-TD)

at Purdue 8-31-0; Ohio 6-23-0; at Auburn 9-52-2; Central Michigan 13-111-1; Northwestern 21-86-0; at Michigan 6-16-1; Minnesota 15-77-0.

Receiving (Receptions-Yards-TD)

at Purdue 1-9-0; Ohio 1-22-0; at Auburn 0-0-0; Central Michigan 1-7-0; Northwestern 0-0-0; at Michigan 1-1-0; Minnesota 3-13-0.

» ALLEN	I'S CAREE	R STA	TIST	ICS &	GAME HIG	HS				
	AttYds.	Avg.	TD	LG	RecYds.	Avg.	TD	LG		
2022	78-396	5.1	4	37	7-52	7.4	-	22		
CAREER	78-396	5.1	4	37	7-52	7.4	-	22		
Rushing /	Attempts				21; No	orthwes	tern, 10)/1/22		
Rushing \	/ards				111; Centi	al Michi	gan, 9/	24/22		
Longest F	Rush									
Rushing 1	ouchdowns									
Decention					2.	Minnoce	+- 10	(22/22		

 Receptions.
 3; Minnesota, 10/22/22

 Receiving Yards
 22; Ohio, 9/10/22

 Longest Reception
 22; Ohio, 9/10/22



BARNEY AMOR Punter | 6-1 | 192 Redshirt Senior+ Doylestown, Pa./Central Bucks/Colgate Major: Supply Chain Management

» 2022

Awards: *Midseason*: Named to the Ray Guy Award Watch List. *Weekly*: Earned Big Ten Special Teams Player of the Week (10/3)...Named to the Ray Guy Award's Ray's 8 twice (9/3; 9/12).

Season: Has been Penn State's primary punter through the first seven games...15 of his 30 punts have landed inside the 20 and 12 have landed inside the 10...Has eight punts of 50-plus yards...Named the Coaching Staff's Special Teams Player of the Week three times (Purdue, 9/1; Central Michigan, 9/24; Northwestern, 10/1).

at Purdue (9/1): Averaged 46.9 yards on eight punts...Landed two punts inside the 10, including one on the 3-yard line in the second guarter and the 9-yard line in first quarter...Totaled three punts landing inside the 20. **Ohio (9/10):** Punted three times and averaged 49.0 yards per kick...Had two punts go for 50-plus yards and landed a pair of punts inside the 10yard line...In the second quarter, knocked a punt in down to the 1-yard line, setting up a safety. at Auburn (9/17): Averaged 43.0 vards on three punts...Landed two punts inside the 20 including one inside the 10. Central Michigan (9/24): Landed all three of his punts inside the 10... Knocked a 48-yard punt to the CMU 3, a 51-yard punt to the CMU 10 in the third quarter, which was muffed and recovered Curtis Jacobs, and a punt to the CMU 6. Northwestern (10/1): Placed four punts inside the 20...0f the four inside the 20, three landed inside the 10 at 7-, 4- and 8-yard lines. at Michigan (10/15): Booted three punts averaging 43 yards, with a long of 50 vards... Knocked one inside the 20-vard line. Minnesota (10/22): Punted four times and averaged 42.2 yards per punt with a long punt of 48 vards.

» AMOR	'S CARE	ER PUN	TING S	TATIS	TICS 8	GAME	HIGH	5
	Punts	Yards	Avg.	I-20	FC	50+	LG	BLK
2018*	-	-	-	-	-	-	-	-
2019*	63	2,651	42.1	17	21	11	60	-
2020*			No Sea	ason (CO	VID-19)			
2021	-	-	-	-	-	-	-	-
2022	30	1,327	44.2	15	11	8	52	-
PSU	26	1,158	44.5	15	11	8	52	-
CAREER	89	3,809	42.8	32	30	19	60	-
Punt Atte	mpts					8; at	Purdue,	9/1/22
Punt Yard	ls					375; at	Purdue,	9/1/22
Punt Ave	rage					50.2; Villa	anova, 8	/24/19*
Longest F	Punt				60 y	ards; Villa	anova, 8	/24/19*
50-Yard P	unts				3; Twi	e: Last at	Purdue,	9/1/22
Punts Ins	ide the 20)				4; Northw	estern,	10/1/22
*At Colgat	e (2017-20	Ŋ.						



HAKEEM BEAMON Defensive Tackle | 6-3 | 264 Redshirt Junior Midlothian, Va./Manchester Major: Rehabilitation and Human Services

51

» 2022

Season: Has made six starts at defensive tackle...Owns six tackles, 2.5 tackles for loss and three pass breakups.

at Purdue (9/1): Recorded a half tackle for loss...Added a pass breakup. Ohio (9/10): Had a quarterback hurry. Central Michigan (9/24): Assisted on a tackle. Northwestern (10/1): Made a career-high two pass breakups...Assisted on a tackle for loss...Recorded two assisted tackles. at Michigan (10/15): Tallied a tackle for loss. Minnesota (10/22): Picked up a half tackle for loss.

» 2022 GAME-BY-GAME

Tackles (Solo-Assisted-Total)

at Purdue 0-1-1; Ohio 0-0-0; at Auburn 0-0-0; Central Michigan 0-1-1; Northwestern 0-2-2; at Michigan 1-0-1; Minnesota 0-1-1.





» BEAMON'S CAREER STATISTICS & GAME HIGHS

	UA-A	TK	FF	FR	1	PBU	SACK	TFL					
2019	1-1	2	-	-	-	-	-	-					
2020	4-3	7	-	-	-	-	-	1.5-2					
2021	-	-	-	-	-	-	-	-					
2022	1-5	6	-	-	-	3	-	2.5-7					
CAREER	6-9	15	-	-	-	3	-	4-9					
Tackles													
Tackles for	r Loss					1.0; at	Michigan	, 10/15/22					
Pass Breal	kups					2; Nor	thwester	n, 10/1/22					

JI'AYIR **BROWN**

Safety | 5-11 | 202 Senior+ Trenton, N.J./Trenton Central/Lackawanna College Major: Telecommunications

» CAREER NOTES & RECORDS

Career: Has a hand in 12 career takeaways as a Nittany Lion (9 interceptions, 2 fumble recoveries, 1 forced fumble).

» 2022

Awards: Weekly: Tabbed Bronko Nagurski National Defensive Player of the Week and Big Ten Defensive Player of the Week following Auburn (9/17)...Was named honorable mention Jim Thorpe Award Player of the Week after Auburn. **Preseason:** Named to the Bednarik Award, Jim Thorpe Award and Reese's Senior Bowl watch lists...Tabbed preseason All-Big Ten First Team by Pro Football Focus.

Season: Has started seven games at safety...Owns 41 tackles (31 solo) with 3.5 tackles for loss, one sack, three interceptions, a forced fumble, two pass breakups and four quarterback hurries...Named the Coaching Staff's Defensive Player of the Week twice (Auburn, 9/17; Northwestern, 10/1)...Voted a team captain.

at Purdue (9/1): Made five solo stops. Ohio (9/10): Made five tackles (4 solo)...Added a half tackle for loss and a pass breakup. Auburn (9/17): Tallied five tackles (four solo), a sack, a forced fumble and an interception... Recorded a strip-sack in the third quarter, his first career sack and second career forced fumble...Picked off a pass deep in Penn State territory and returned it 27 yards in the third quarter. Central Michigan (9/24): Made four tackles (3 solo) with a pair of quarterback hurries...Hurry in the first quarter forced a Zakee Wheatley interception. Northwestern (10/1): Recorded an interception in the first quarter and returned it 30 yards...Made six tackles (5 solo) to go along with a tackle for loss...Added a quarterback hurry. at Michigan (10/15): Led the squad with nine tackles (4 solo), including one tackle for loss. Minnesota (10/22): Registered seven total tackles (6 solo)...Snagged his third interception of the season and ran it back 35 yards to spark a Nittany Lion scoring drive...Added a pass breakup.

» 2022 GAME-BY-GAME

Tackles (Solo-Assisted-Total)

at Purdue 5-0-5; Ohio 4-1-5; at Auburn 4-1-5; Central Michigan 3-1-4; Northwestern 5-1-6; at Michigan 4-5-9; Minnesota 6-1-7.

» BROWN'S CAREER STATISTICS & GAME HIGHS												
	UA-A	TK	FF	FR	1	PBU	SACK	TFL				
2020	5-1	6	-	-	-	1	-	1.0-4				
2021	61-12	73	1	2	6	5	-	1.0-2				
2022	31-10	41	1	-	3	2	1.0-5	3.5-14				
CAREER	97-23	120	2	2	9	8	1.0-5	5.5-20				
Tackles .13; Illinois, 10/23/2 Tackles For Loss .10; Four Times: Last: at Michigan, 10/15/2 Sacks .10; Four Times: Last: at Muchigan, 10/17/2 Interceptions .2; vs. Arkansas, 1/1/2 Interception Return .87 yards; at Maryland, 11/7/2 Porced Fumbles .1; Two Times: Last: at Auburn, 9/17/2 Forced Fumbles .1; Two Times: Last: at Auburn, 9/17/2												

» 2022

16

2

Season: Has appeared in four games...Made four tackles (2 solo).

at Purdue (9/1): Assisted on a tackle. Ohio (9/10): Tallied one stop. Central Michigan (9/24): Recorded two solo tackles. Minnesota (10/22): Picked up his first career tackle for loss.

JAMARI **BUDDIN**

Major: Division of Undergraduate Studies

Linebacker | 6-2 | 216

Ypsilanti, Mich./Belleville

Redshirt Freshman

» 2022 GAME-BY-GAME

Tackles (Solo-Assisted-Total)

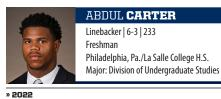
at Purdue 0-1-1; Ohio 0-1-1; at Auburn 0-0-0; at Central Michigan 2-0-2; Northwestern DNP; at Michigan DNP; Minnesota 1-0-1.

» BUDDIN'S CAREER STATISTICS & GAME HIGHS

	UA-A	TK	FF	FR	1	PBU	SACK	TFL
2021	3-1	4	-	-	-	-	-	-
2022	3-2	5	-	-	-	-	-	1.0/1
CAREER	6-3	9	-	-	-	-	-	1.0/1

 Tackles
 3; Ball State, 9/11/21

 Tackles for Loss
 1.0; Minnesota, 10/22/22



Season: Has appeared in seven games, including one start...Owns 31 tackles (20 solo) with 1.5 sacks, 3.5 tackles for loss, a forced fumble and two pass breakups.

Ohio (9/10): Made five tackles (2 solo). **at Auburn (9/17):** Tied for the team lead with six tackles (all solo)...Forced his first career fumble in the second quarter, which was recovered by Jonathan Sutherland...Recorded his first career sack in the third quarter. **Central Michigan (9/24):** Finished second on the team with five tackles (4 solo) to go along with a pass breakup. **Northwestern (10/1):** Made two tackles, including a tackle for loss. **at Michigan (10/15):** Recorded five tackles (4 solo) and added a tackle for loss. **Minnesota (10/22):** Made the first start of his career at linebacker...Totaled eight tackles (3 solo)...Picked up a half of a sack.

» 2022 GAME-BY-GAME

Tackles (Solo-Assisted-Total)

at Purdue 0-0-0; Ohio 2-3-5; at Auburn 6-0-6; Central Michigan 4-1-5; Northwestern 1-1-2; at Michigan 4-1-5; Minnesota 3-5-8.

» CARTE	ER'S CAH	REER	STAT	ISTICS	8 GA	ME HI	GHS			
	UA-A	TK	FF	FR	Т	PBU	SACK	TFL		
2022	20-11	31	1	-	-	2	1.5-13	3.5-13		
CAREER	20-11	31	1	-	-	2	1.5-13	3.5-13		
Fackles 8; Minnesota, 10/22/22										
Tackles Fo	r Loss			1.	0; Twice	: Last at	Michigan	, 10/15/22		
Sacks						1.0	at Aubur	n, 9/17/22		
Pass Brea	kups			1; Tv	wice: La	st Centra	l Michiga	n, 9/24/22		
Forced Fu	mbles					1	at Aubur	n, 9/17/22		



» 2022 «

Season: Has appeared in three games.

LIAM CHIFFORD Wide Receiver | 6-1 | 199 Redshirt Freshman Maineville, Ohio/St. Xavier Major: Division of Undergraduate Studies

» 2022

42

Season: Has appeared in six games...Owns three grabs for 31 yards, including a long catch of 20 yards.

2022 PENN STATE FOOTBALL 39

Ohio (9/10): Recorded his first career reception, a 12-yarder in the fourth quarter. **Central Michigan (9/24):** Made two grabs for 19 yards, including a 20-yard reception from Drew Allar in the fourth quarter.

» 2022 GAME-BY-GAME

Receiving (Receptions-Yards-TD)

at Purdue 0-0-0; Ohio 1-12-0; at Auburn 0-0-0; Central Michigan 2-19-0; Northwestern 0-0-0; at Michigan DNP; Minnesota 0-0-0.

» CLIFFORD'S CAREER STATISTICS & GAME HIGHS												
	AttYds.	Avg.	TD	LG	RecYds.	Avg.	TD	LG				
2022	-	-	-	-	3-31	10.3	-	20				
CAREER	-	-	-	-	3-31	10.3	-	20				
Reception	15				2; Centr	al Michi	gan, 9/	24/22				
Receiving	Yards											
Long Rece	eption				20; Centr	al Michi	gan, 9/	24/22				

	Allen
	100
-	

Quarterback | 6-2 | 212 Redshirt Senior+ Cincinnati, Ohio/Saint Xavier Major: Journalism

SEAN CLIFFORD

14

» CAREER NOTES & RECORDS

Career: One of two Penn State players to reach 10,000 yards of total offense and one of three quarterbacks to eclipse 8,000 career passing yards...Current all-time leader at Penn State in completion percentage (.606) and completions (722)...Ranks second at PSU in career passing touchdowns (75) and passing yardage (9,284), is third in passing efficiency (142.2) and attempts (1,192), fifth in wins as a starting quarterback (27), sixth in interception percentage (2.2), and tied for seventh in yards per passing attempt (7.79)...Stands second in school history in 200-yard passing games (23) and third in 300-yard games (7)...Among Penn State quarterbacks, is third all-time in rushing yardage (1,038) and fourth in rushing touchdowns (14)...Is second all-time in program history in career total yards (10,322) and touchdowns responsible for (89)...Owns 29 career games with multi-touchdown passes, including 15 with three or more TDs and five with four or more...Has thrown for at least 250 passing yards and three passing touchdowns in 10 career games...Has six career touchdown passes of 70 or more yards...Has completed 127 career passes of 20 or more yards...Has 10 games with both a passing and rushing touchdown and Penn State is 9-1 in those games.



» 2022

Awards: Weekly: Named Big Ten Co-Offensive Player of the Week following Purdue (9/1)...Was also Tabbed Rose Bowl Game Big Ten Player of the Week and was selected for the Davey O'Brien Award Great 8 after Purdue...Recognized as the Big Ten Offensive Player of the Week following Minnesota (10/22)...Also was selected to the Davey O'Brien Award Great 8 list after Minnesota. Preseason: Named to the Davey O'Brien Award, Manning Award, Maxwell Award, Walter Camp Player of the Year, Wuerffel Trophy and Senior Bowl watch lists.

Season: Has started seven games at guarterback...Completed 115-of-187 passes for 1,445 yards, 13 touchdowns and three interceptions...Voted a team captain...Joins Jonathan Sutherland as the only four-time captains in team history.

at Purdue (9/1): Completed 20-of-37 passes for 282 yards and a careerhigh-tying four touchdowns....Added a 2-yard rushing touchdown to give him five total scores...Connected with Keyvone Lee for a 10-yard touchdown pass with 57 seconds remaining to give PSU the lead...Other touchdown passes came on a 67-yarder to Brenton Strange, a 29-yarder to KeAndre Lambert-Smith and a 12-yarder to Mitchell Tinsley. Ohio (9/10): Was 19-for-27 for 213 yards and a touchdown...Tallied a 1-yard rushing touchdown in the first quarter and a 7-yard touchdown pass to Tinsley late in the second quarter. at Auburn (9/17): Went 14-of-19 for 178 yards...Had a 7-yard rushing touchdown in the first quarter...Made a 25-yard reception in the second quarter, the first of his career. Central Michigan (9/24): Completed 22-of-34 passes for 217 vards and four total touchdowns (3 passing, 1 rushing)...Connected with Tinsley for a 5-yard touchdown pass on Penn State's opening drive...Added a 4-yard touchdown pass to Strange in the first guarter and a 3-yard touchdown toss to Strange in the third guarter...Scored on a 1-yard run in the fourth quarter. Northwestern (10/1): Went 10-for-20 for 140 yards and a touchdown in the win...Ran for 13 yards on three rushing attempts...Found Strange on a 20-yard scoring strike in the first quarter...Connected with Parker Washington on a 43-yard toss in the third guarter. at Michigan (10/15): Completed seven passes for 120 yards... Ripped off a career-long 62-yard run and led the team in rushing yards with 78...Tossed a 48-yard pass to Harrison Wallace III, leading to a field goal. Minnesota (10/22): Went 23-of-31 for 295 yards and four touchdowns...Threw for six 20+ yard plays in the contest, three of which went for touchdowns... Passed Trace McSorley for most career completions in program history.

» 2022 GAME-BY-GAME

Passing (Comp-Att-Yds-TD-INT) at Purdue 20-37-282-4-1; Ohio 19-27-213-1-0; at Auburn 14-19-178-

0-0; Central Michigan 22-34-217-3-0; Northwestern 10-20-140-1-0; at Michigan 7-19-120; Minnesota 23-31-295-4-1.

Rushing (Carries-Yards-TD)

at Purdue 4-2-1; Ohio 8-14-1; at Auburn 6-15-1; Central Michigan 5-23-1; Northwestern 3-13-0; at Michigan 6-78-0; Minnesota 0-0-0.

» CLIFF	ord's car	EER PA	SSING 9	STATISTIC	s s game	HIGHS		
	C-A	Yds.	%	TD-INT	YPG	LG		
2018	5-7	195	71.4	2-0	48.8	95		
2019	189-319	2,654	59.2	23-7	221.2	72		
2020	152-251	1,883	60.6	16-9	209.2	75		
2021	261-428	3,107	60.9	21-8	239.0	86		
2022	115-187	1,445	61.5	13-3	206.4	67		
CAREER	722-1,192	9,284	60.6	75-27	206.3	95		
Pass Completions								
Pass Atte	mpts							

Passing Yards	
Passing Touchdowns	4; Five times: Last vs. Minnesota, 10/22/22
Long Pass	
20-yard or Longer Completions In	A Game 7; Twice: Last Villanova, 9/25/21
200-yard Passing Games	
300-yard Passing Games	7; Last: at Michigan State (313), 11/27/21
400-yard Passing Games	1; Villanova (401), 9/25/21
2 or more Passing Touchdowns	
3 or more Passing Touchdowns	15;Last: vs. Minnesota (4), 10/22/22
4 or more Passing Touchdowns	5; Last: vs. Minnesota (4), 10/22/22
Multi-Passing Touchdown Quarte	rs13; Last: Minnesota (2, 2nd, 3rd), 10/22/22
Multi-Passing Touchdown Halves	21;Last: Minnesota (2, 1st, 2nd), 10/22/22
20-vard or Longer Completions	127: Last: vs Minnesota (6x) 10/22/22

» CLIFF	ORD'S CAR	EER R	USH	ing s	TATISTIC	5 6 GA	ME I	HIGHS
	AttYds.	Avg.	TD	LG	RecYds.	Avg.	TD	LG
2018	5-(-3)	-0.6	-	6	-	-	-	-
2019	116-402	3.5	5	58	-	-	-	-
2020	99-335	3.4	3	35	-	-	-	-
2021	99-163	1.6	2	43	-	-	-	-
2022	32-141	4.4	4	64	1-25	25.0	-	25
CAREER	351-1,038	3.0	14	64	1-25	25.0	-	25
CAREER 351-1,038 3.0 14 64 1-25 25.0 - Rushing Attempts								

lotal uttense	
300 yards Total Offense	9; Last at Maryland (367), 11/6/21
400 yards Total Offense	1; at Maryland (452), 9/27/19
Passing and Rushing Touchdown Gam	es 10 (9-1 in games) · Last (MIL 9/24/22

	SEBASTIAN COSTANTINI 29
	Safety 5-11 188 Redshirt Junior
2	
1.	Collegeville, Pa./Malvern Prep
	Major: Computer Science

» 2022

Season: Has appeared in six games, primarily on special teams.

at Purdue (9/1): Made a solo stop. at Auburn (9/17): Recorded a solo tackle. at Michigan (10/15): Picked up a solo tackle.

» 2022 GAME-BY-GAME

Tackles (Solo-Assisted-Total)

at Purdue 1-0-1; Ohio 0-0-0; at Auburn 1-0-1; Central Michigan 0-0-0; Northwestern 0-0-0; at Michigan 1-0-1; Minnesota 0-0-0.

» COSTANTINI'S CAREER STATISTICS & GAME HIGHS								
	UA-A	TK	FF	FR	I	PBU	SACK	TFL
2020	1-0	1	-	-	-	-	-	-
2021	-	-	-	-	-	1	-	-
2022	3-0	3	-	-	-	-	-	-
CAREER	4-0	4	-	-	-	1	-	-

Pass Breakups. 1; Ball State, 9/11/21

JEFFREY DAVIS JR.	24
 Cornerback 6-0 180 Redshirt Freshman	
Bristol, Conn./Kingswood Oxford School Major: Division of Undergraduate Studies	
wajor. Division of officergraduate studies	

» 2022

Season: Has appeared in one game...Selected Coaching Staff's Developmental Squad Defensive Player of the Week following Auburn (9/17)

» 2022 GAME-BY-GAME

Tackles (Solo-Assisted-Total) at Purdue DNP; Ohio 0-0-0; at Auburn DNP; Central Michigan DNP; Northwestern DNP; at Michigan DNP; Minnesota DNP.

» DAVIS' CAREER STATISTICS & GAME HIGHS

	UA-A	TK	FF	FR	Т	PBU	SACK	TFL
2022	-	-	-	-	-	-	-	-
CAREER	-	-	-	-	-	-	-	-
Tackles								N/A

Tackles



NICA DAWAINS	53
Offensive Line 6-4 315	
Sophomore	
Allentown, Pa./Parkland	
Major: Recreation, Parks & Tourism Manage	ement

» 2022

Season: Has appeared in two games.



DOMINIC DELUCA Linebacker | 6-1 | 209 **Redshirt Freshman**

٦Ц

West Pittston, Pa./Wyoming Area Major: Division of Undergraduate Studies

» 2022

Season: Has appeared in seven games on defense and special teams... Owns 15 tackles (12 solo) and a half tackle for loss...Joined the team as a run-on in the spring of 2021.

at Purdue (9/1): Tallied two solo stops. Ohio (9/10): Recorded a careerhigh five tackles (all solo)...Three of the five tackles came on special teams. at Auburn (9/17): Assisted on a tackle for loss. Central Michigan (9/24): Made three solo stops...Added a quarterback hurry. at Michigan (10/15): Picked up two tackles. Minnesota (10/22): Totaled two tackles (1 solo)...Blocked a punt in the third quarter that led to a Nittany Lion touchdown drive.

» 2022 GAME-BY-GAME

Tackles (Solo-Assisted-Total)

at Purdue 2-0-2; Ohio 5-0-5; at Auburn 0-1-1; Central Michigan 3-0-3; Northwestern 0-0-0; at Michigan 1-1-2; Minnesota 1-1-2.

» DELUCA'S CAREER STATISTICS & GAME HIGHS									
	UA-A	TK	FF	FR	Т	PBU	SACK	TFL	
2021	-	-	-	-	-	-	-	-	
2022	12-3	15	-	-	-	-	-	0.5-2	
CAREER	12-3	15	-	-	-	-	-	0.5-2	
Tackles									



DANI DENNIS-SUTTON 33

Defensive End | 6-5 | 253 Freshman Millsboro, Del./McDonogh School (Md.) Major: Division of Undergraduate Studies

» 2022

Season: Has appeared in seven games...Made three sacks, ten total tackles, and broke up a pass.

Ohio (9/10): Made two solo tackles...Added a guarterback hurry. at Auburn (9/17): Recorded a sack for a loss of for yards in the fourth quarter, the first of his career. Central Michigan (9/24): Registered a career-high two sacks...Added a pass breakup. at Michigan (10/15): Picked up three tackles (2 solo) and a quarterback hurry. Minnesota (10/22): Totaled two solo stops.

» 2022 GAME-BY-GAME

Tackles (Solo-Assisted-Total)

at Purdue 0-0-0; Ohio 2-0-2; at Auburn 1-0-1; Central Michigan 2-0-2; Northwestern 0-0-0; at Michigan 2-1-3; Minnesota 2-0-2.

» DENNIS-SUTTON'S CAREER STATISTICS & GAME HIGHS									
	UA-A	TK	FF	FR	I	PBU	SACK	TFL	
2022	9-1	10	-	-	-	1	3.0-21	3.0-21	
CAREER	9-1	10	-	-	-	1	3.0-21	3.0-21	
Tackles						3; at	Michigan	, 10/15/22	
Tackles For Loss							n, 9/24/22		
Sacks								n, 9/24/22	
Pass Breakups						1: Centra	al Michiga	n. 9/24/22	



KHALIL **DINKINS** 16 Tight End | 6-4 | 234 **Redshirt Freshman** Wexford, Pa./North Allegheny Major: Division of Undergraduate Studies

» 2022

Season: Has appeared in four games.

Ohio (9/10): Made his first career reception, a 28-yard touchdown grab from Drew Allar in the fourth guarter.

» 2022 GAME-BY-GAME

Receiving (Receptions-Yards-TD) at Purdue DNP; Ohio 1-28-1; Auburn 0-0-0; Central Michigan 0-0-0; Northwestern DNP; at Michigan DNP; Minnesota 0-0-0.

» DINKING CAREER STATISTICS & CAME HIGHS

" DIMM		at or a		.103 (0110		
	AttYds.	Avg.	TD	LG	RecYds.	Avg.	TD	LG
2022	-	-	-	-	1-28	28.0	1	28
CAREER	-	-	-	-	1-28	28.0	1	28
						,	,	
						,	,	
						,	,	

JOHNNY **DIXON**

Cornerback | 6-0 | 190 Junior

Tampa, Fla./Chamberlain/South Carolina Major: Recreation, Park, and Tourism Management

» 2022

Season: Has appeared in seven games at cornerback, making three starts...Tallied eight tackles (5 solo), 2.5 tackles for loss, two sacks, six pass breakups, an interception and a quarterback hurry.

at Purdue (9/1): Made three solo stops, including a sack for a loss of 10 yards...Added two pass breakups. Ohio (9/10): Recorded a sack in the third quarter and a career-high 1.5 tackles for loss...Tallied two total tackles. at Auburn (9/17): Registered two tackles and a guarterback hurry. Central Michigan (9/24): Recorded first career interception as a Nittany Lion... Broke up a career-high three passes. Northwestern (10/1): Broke up a pass. at Michigan (10/15): Assisted on one tackle.

» 2022 GAME-BY-GAME

Tackles (Solo-Assisted-Total)

at Purdue 3-0-3; Ohio 1-1-2; at Auburn 1-1-2; Central Michigan 0-0-0 Northwestern 0-0-0; at Michigan 0-1-1; Minnesota 0-0-0.

» DIXON'S CAREER STATISTICS & GAME HIGHS										
	UA-A	TK	FF	FR		PBU	SACK	TFL		
2019*	2-1	3	-	-	1	1	-	1-2		
2020*	28-6	34	-	1	-	5	-	-		
2021	8-2	10	-	-	-	2	-	0.5-0		
2022	5-3	8	-	-	1	6	2.0-15	2.5-17		
PSU	13-5	18	-	-	1	8	2.0-15	3.0-17		
CAREER	43-12	55	-	1	2	13	2.0-15	4.0-19		

Interceptions1; Twice: Last: Central Michigan, 9/24/22 NOTE: Played for South Carolina 2019-2020; *At South Carolina



JADEN **DOTTIN**

Wide Receiver | 6-2 | 199 **Redshirt Sophomore** Cambridge, Mass./Suffield Academy Major: Psychology

» 2022

Season: Has started one game.

Ohio (9/10): Made first career start...Recorded first career reception... Finished with two receptions for 14 yards.

» 2022 GAME-BY-GAME

Receiving (Receptions-Yards-TD)

at Purdue DNP; Ohio 2-14-0; at Auburn DNP; Central Michigan DNP; Northwestern DNP; at Michigan DNP; Minnesota DNP.

» DOTTI	N'S CARE	ER ST <i>i</i>	ITIS:	rics (6 GAME HI	GHS		
	AttYds.	Avg.	TD	LG	RecYds.	Avg.	TD	LG
2022	-	-	-	-	2-14	7.0	-	9
CAREER	-	-	-	-	2-14	7.0	-	9
Receptior	15					2;()hio, 9/	/10/22
Receiving	Yards					14; ()hio, 9/	10/22
Longest R	eception					9; ()hio, 9/	10/22



CRISTIAN DRIVER

Safety | 5-11 | 191 Freshman Flower Mound, Texas/Liberty Christian Major: Division of Undergraduate Studies

» 2022

З

Season: Has appeared in one game

» 2022 GAME-BY-GAME

Tackles (Solo-Assisted-Total)

at Purdue DNP; Ohio DNP; at Auburn DNP; Central Michigan 0-0-0; Northwestern DNP; at Michigan DNP; Minnesota DNP.

» DRIVE	R'S CAF	EER 9	STATI	STICS	8 GA	ME HIG	SHS	
	UA-A	TK	FF	FR	I	PBU	SACK	TFL
2022	-	-	-	-	-	-	-	-
CAREER	-	-	-	-	-	-	-	-

ZANE DURANT



Defensive Tackle | 6-1 | 276 Freshman Lake Nona, Fla./Lake Nona Major: Division of Undergraduate Studies

» 2022

Season: Has appeared in six games.

at Purdue (9/1): Assisted on a tackle.

» 2022 GAME-BY-GAME

Tackles (Solo-Assisted-Total)

at Purdue 0-1-1; Ohio 0-0-0; at Auburn 0-0-0; Central Michigan 0-0-0; Northwestern 0-0-0; at Michigan DNP; Minnesota 0-0-0.

» DURANT'S CAREER STATISTICS & GAME HIGHS										
	UA-A	TK	FF	FR	1	PBU	SACK	TFL		
2022	0-1	1	-	-	-	-	-	-		
CAREER	0-1	1	-	-	-	-	-	-		
Tackles							1; at Purdi	ue, 9/1/22		



TYLER DUZANSKY Long Snapper | 6-4 | 212 **Redshirt Freshman** Glen Ellyn, Ill./St. Francis Prep Major: Division of Undergraduate Studies

» 2022

Season: Has appeared in four games as a reserve long snapper.



Linebacker | 6-1 | 259 **Redshirt Junior** Pringle, Pa./Wyoming Valley West Major: Health Policy and Administration

» 2022

19

Season: Has appeared in six games, primarily on special teams.

Ohio (9/10): Recorded two solo stops, the first two tackles of his career. Central Michigan (9/24): Assisted on a tackle.

» 2022 GAME-BY-GAME

Tackles (Solo-Assisted-Total) at Purdue 0-0-0; Ohio 2-0-2; Auburn 0-0-0; Central Michigan 0-1-1; Northwestern 0-0-0; at Michigan 0-0-0; Minnesota DNP.

» DWYE	R'S CAR	EER S	STATI	STICS	6 GAI	ME HIG	HS	
	UA-A	TK	FF	FR	I	PBU	SACK	TFL
2022	2-1	3	-	-	-	-	-	-
CAREER	2-1	3	-	-	-	-	-	-

2022 PENN STATE FOOTBALL 41



BRYCE EFFNER Offensive Line | 6-5 | 294 **Redshirt Senior** Aurora, III./Metea Valley Major: Psychology

» 2022

13

28

Season: Has appeared in seven games on the offensive line... Named the Coaching Staff's Offensive Player of the Week following Auburn (9/17).

at Purdue (9/1): Helped Penn State gain 406 yards, including 308 through the air. Ohio (9/10): Aided the Penn State offense gain 572 vards...Nittany Lion freshmen (true and redshirt) combined for 423 of the 572 yards (74 percent)...Blocked for Sean Clifford, Drew Allar and Christian Veilleux, who combined for 338 passing yards...Paved way for the Nittany Lions to gain 234 yards rushing, including touchdown runs of 44 and 70 yards, both by Nicholas Singleton. at Auburn (9/17): Assisted the Nittany Lion offense in netting 477 yards of offense in the road victory...Helped Penn State finish with 245 yards rushing...Paved the way for five Nittany Lion rushing touchdowns...Prior to the five rushing touchdowns, Auburn had allowed just one rushing score in its last seven games dating back to 2021...Blocked for the freshmen tandem of Singleton and Kaytron Allen, who each had two rushing scores...Singleton had runs of 54 and 53 yards. Central Michigan (9/24): Penn State totaled 403 yards of offense in the win...Helped Clifford account for four touchdowns (3 passing, 1 rushing)... Paved way for Allen's 111 yards on the ground and one touchdown. Northwestern (10/1): Penn State totaled 360 yards of offense including 220 yards on the ground. at Michigan (10/15): Sean Clifford recorded 74 yards on the ground, including a career-best 62-yard run. Minnesota (10/22): Helped pave the way for Nicholas Singleton (79 yards) and Kaytron Allen (77 yards) who both topped 75 rushing yards in the game... Also pass blocked for Sean Clifford, who set his season high in passing yards in the game.

DVON ELLIES

qı

Defensive Tackle | 6-1 | 295 **Redshirt Junior** Burtonsville, Md./McDonogh School Major: Telecommunications

» 2022

48

39

Season: Has appeared in seven games, making one start... Has collected seven total tackles and one forced fumble.

at Purdue (9/1): Made a solo tackle. at Auburn (9/17): Made a solo tackle and added a quarterback hurry. Central Michigan (9/24): Assisted on a tackle. Northwestern (10/1): Started and assisted on a tackle. at Michigan (10/15): Made three tackles...Recorded his first career forced fumble.

» 2022 GAME-BY-GAME

Tackles (Solo-Assisted-Total)

at Purdue 1-0-1; Ohio 0-0-0; at Auburn 1-0-1; Central Michigan 0-1-1; Northwestern 0-1-1; at Michigan 1-2-3; Minnesota 0-0-0.

» ELLIES	5' CAREI	ER ST	ATIST	TICS &	GAMI	e HIGH	S		
	UA-A	TK	FF	FR	Т	PBU	SACK	TFL	
2019	-	-	-	-	-	-	-	-	
2020	3-0	3	-	-	-	-	1.0-10	1.0-10	
2021	7-8	15	-	1	-	-	-	1.5-1	
2022	3-4 7 1								
CAREER	13-12	25	1	1	-	-	1.0-10	2.5-11	
Tackles									
Tackles fo	r Loss				. 1.0; T	wice: Las	t: Rutgers	, 11/20/21	
Sacks						1.0;	at Rutger	rs, 12/5/20	
Fumble R	ecoveries					1;	vs. Illinois	, 10/23/21	
Forced Fu	mbles					1; at	Michigan	, 10/15/22	



six pass breakups.

KEATON **ELLIS**

Safety | 5-11 | 189 Junior State College, Pa./State College Area

Major: Recreation, Park & Tourism Management



Season: Started all seven games at safety...Has 14 tackles (9 solo) and

at Purdue (9/1): Tallied a career-high for pass breakups. Ohio (9/10): Made two tackles and added a pass breakup. Central Michigan (9/24): Assisted on a tackle. Northwestern (10/1): Made four solo tackles... Added a pass breakup. at Michigan (10/15): Picked up five tackles (2 solo). Minnesota (10/22): Recorded a solo tackle.

» 2022 GAME-BY-GAME

Tackles (Solo-Assisted-Total)

at Purdue 1-0-1; Ohio 1-1-2; at Auburn 0-0-0; Central Michigan 0-1-1; Northwestern 4-0-4; at Michigan 2-3-5; Minnesota 1-0-1.

» ELLIS'	CAREE	R STA	» ELLIS' CAREER STATISTICS & GAME HIGHS											
	UA-A	TK	FF	FR	Т	PBU	SACK	TFL						
2019	9-9	18	3	1	-	2	-	-						
2020	7-5	12	-	-	1	2	-	1-4						
2021	14-4	18	-	-	-	1	-	-						
2022	9-5	14	-	-	-	6	-	-						
CAREER	39-23	62	3	1	1	11	-	1-4						
Tackles Forced Fu Intercepti Pass Brea	mbles ions			1; Thr	ee time	es: Last: N	linnesota 1; Illinois	, 11/19/19 , 12/19/20						

TYLER ELSDON
Linebacker 6-2 236
Sophomore
Frackville, Pa./North Schuykill
Major: Health Policy & Administration

» 2022

Season: Has made seven starts at middle linebacker...Recorded 25 tackles (15 solo), two tackles for loss, a quarterback hit, and a pass breakup.

at Purdue (9/1): Made three solo tackles in first career start. Ohio (9/10): Paced the team with six tackles (3 solo), matching his career high...Added a half tackle for loss. at Auburn (9/17): Made four solo tackles...Added a tackle for loss. Central Michigan (9/24): Posted two solo stops. Northwestern (10/1): Recorded a pass breakup and assisted on a tackle. at Michigan (10/15): Picked up six total tackles. Minnesota (10/22): Recorded three solo tackles, including a tackle for loss, and a quarterback hurry.

» 2022 GAME-BY-GAME

Tackles (Solo-Assisted-Total)

at Purdue 3-0-3; Ohio 3-3-6; at Auburn 4-0-4; Central Michigan 2-0-2; Northwestern 0-1-1; at Michigan 1-5-6; Minnesota 3-0-3.

	UA-A	TK	FF	FR	1	PBU	SACK	TFL
2020	1-0	1	-	-	-	-	-	-
2021	9-2	11	-	-	-	-	-	-
2022	15-10	25	-	-	-	1	-	2.0-4
CAREER	25-12	37	-	-	-	1	-	2.0-4

Pass Breakup1; Northwestern, 10/1/22



Wide Receiver | 6-0 | 182 Freshman

Killeen, Texas/Shoemaker Major: Division of Undergraduate Studies

» 2022

Season: Has appeared in seven games.

Ohio (9/10): Tallied two receptions for 30 yards and a touchdown, the first of his career...Score came on a 32-yard pass from Drew Allar in the third quarter...The touchdown grab was his first career catch. Minnesota (10/22): Recorded seven rushing yards on one carry.

» 2022 GAME-BY-GAME

Receiving (Receptions-Yards-TD) at Purdue 0-0-0; Ohio 2-30-1; at Auburn 0-0-0; Central Michigan 0-0-0; Northwestern 0-0-0; at Michigan 0-0-0; Minnesota 0-0-0.

» EVANS' CAREER STATISTICS & GAME HIGHS

	AttYds.	Avg.	TD	LG	RecYds.	Avg.	TD	LG
2022	1-7	7.0	-	7	2-30	15.0	1	32
CAREER	1-7	7.0	-	7	2-30	15.0	1	32
Reception	IS					2; ()hio, 9/	/10/22
Receiving	Yards)hio, 9/	/10/22
Receiving	Touchdown	s				1;()hio, 9/	/10/22
Longest R	eception)hio, 9/	/10/22
Rushing Y	ards				7;	Minneso	ota, 10/	/22/22
Longest R	un				7;	Minneso	ota, 10/	/22/22

OLUMUYIWA **FASHANU** 74

Offensive Lineman | 6-6 | 308 Sophomore Waldorf, Md./Gonzaga College Major: Supply Chain & Information Systems

» suss

43

Season: Has started all seven games at left tackle...Named the coaching staff's Offensive Player of the Game twice (Purdue 9/1; Auburn 9/17).

at Purdue (9/1): Helped Penn State gain 406 yards, including 308 through the air. Ohio (9/10): Aided the Penn State offense gain 572 yards...Nittany Lion freshmen (true and redshirt) combined for 423 of the 572 yards (74 percent)...Blocked for Sean Clifford, Drew Allar and Christian Veilleux, who combined for 338 passing yards...Paved way for the Nittany Lions to gain 234 yards rushing, including touchdown runs of 44 and 70 yards, both by Nicholas Singleton. at Auburn (9/17): Assisted the Nittany Lion offense in netting 477 yards of offense in the road victory...Helped Penn State finish with 245 yards rushing ... Paved the way for five Nittany Lion rushing touchdowns...Prior to the five rushing touchdowns, Auburn had allowed just one rushing score in its last seven games dating back to 2021...Blocked for the freshmen tandem of Singleton and Kaytron Allen, who each had two rushing scores...Singleton had runs of 54 and 53 yards. Central Michigan (9/24): Penn State totaled 403 yards of offense in the win...Helped Clifford account for four touchdowns (3 passing, 1 rushing)... Paved way for Allen's 111 yards on the ground and one touchdown. Northwestern (10/1): Penn State totaled 360 yards of offense including 220 yards on the ground. at Michigan (10/15): Sean Clifford recorded 74 yards on the ground, including a career-best 62-yard run. Minnesota (10/22): Helped pave the way for Nicholas Singleton (79 yards) and Kaytron Allen (77 yards) who both topped 75 rushing yards in the game ... Also pass blocked for Sean Clifford, who set his season high in passing yards in the game.

MEHKI FLOWERS Safety | 6-0 | 179

Major: Division of Undergraduate Studies

» 2022

Season: Has appeared in one game.

» 2022 GAME-BY-GAME

2022 PENN STATE FOOTBALL **42**

Tackles (Solo-Assisted-Total)

at Purdue DNP; Ohio DNP; at Auburn DNP; Central Michigan 0-0-0; Northwestern DNP; at Michigan DNP; Minnesota DNP.

» FLOWERS' CAREER STATISTICS & GAME HIGHS									
	UA-A	TK	FF	FR	I	PBU	SACK	TFL	_
2022	-	-	-	-	-	-	-	-	
CAREER	-	-	-	-	-	-	-	-	

DAEQUAN HARDY



Cornerback | 5-9 | 179 **Redshirt Junior** Pittsburgh, Pa./Penn Hills Major: Psychology

Season: Has appeared in seven games at nickel corner...Registered 12 tackles (6 solo), a half sack and three pass breakups.

at Purdue (9/1): Made two solo tackles and two pass breakups...Had a key pass breakup late in the fourth quarter to force a punt and set up Penn State's eventual game-winning drive on offense. Ohio (9/10): Tallied a solo tackle. at Auburn (9/17): Made three solo stops. Central Michigan (9/24): Assisted on a tackle. Northwestern (10/1): Broke up a pass. at Michigan (10/15): Picked up two solo tackles...Forced the first fumble of his career. Minnesota (10/22): Assisted on three tackles...Recorded the a half sack.

» 2022 GAME-BY-GAME

Tackles (Solo-Assisted-Total)

at Purdue 2-0-2; Ohio 1-0-1; Auburn 3-0-3; Central Michigan 0-1-1; Northwestern 0-0-0; at Michigan 2-0-2; Minesota 0-3-3.

	UA-A	TK	FF	FR	1	PBU	SACK	TFL
2019	-	-	-	-	-	-	-	-
2020	8-2	10	-	-	-	2	1.0-7	1.0-7
2021	11-4	15	-	-	2	7	1.0-8	3.0-13
2022	8-4	12	1	-	-	3	0.5-1	0.5-1
CAREER	27-10	37	1	-	2	12	2.5-16	4.5-21
Tackles				.3; Four	limes: L	.ast: vs. N	Ainnesota	, 10/22/22
Tackles fo							,	.,
Intercepti	ions			1;Twi	ce: Last:	at Michi	gan State	, 11/27/21
Sacks					1.0;	Twice: La	ast: at low	a, 10/9/21
Pass Breakups2; Last: at Purdue, 9/1/2						ue, 9/1/22		
Forced Fumbles						10/15/22		



34 TYLER **HOLZWORTH**

Running Back | 6-0 | 194 **Redshirt Freshman** Milford, N.J./Delaware Valley Regional/Delaware Valley University Major: Division of Undergraduate Studies

» 2022 Season: Has appeared in one game.

Ohio (9/10): Tallied one carry.

» 2022 GAME-BY-GAME

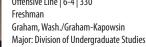
10

Rushina (Carries-Yards-TD) at Purdue DNP; Ohio 0-0-0; at Auburn DNP; Central Michigan DNP;

Northwestern DNP; at Michigan DNP; Minnesota DNP.

				'				
» HOLZWORTH'S CAREER STATISTICS & GAME HIGHS								
	AttYds.	Avg.	TD	LG	RecYds.	Avg.	TD	LG
2022	1-0	-	-	-	-	-	-	-
CAREER	1-0	-	-	-	-	-	-	-

Rushing Attempts.....1; Ohio, 9/10/22 VEGA IOANE 71 Offensive Line | 6-4 | 330



» 2022 Season: Has appeared in two games.



Freshman Harrisburg, Pa./Central Dauphin East

ADISA **ISAAC**



Defensive End | 6-4 | 243 Redshirt Junior Brooklyn, N.Y./Canarsie Major: Rehabilitation and Human Services

» 2022

Season: Has started seven games at defensive end...Recorded 14 tackles (5 solo), 5 tackles for loss, one sack and four quarterback hurries... Named the coaching staff's Defensive Player of the Game following Auburn (9/17).

at Purdue (9/1): Made a solo tackle. Ohio (9/10): Assisted on two tackles for loss...Added a quarterback hurry. at Auburn (9/17): Recorded a career-high three tackles for loss...Added a sack early in the fourth quarter. Northwestern (10/1): Assisted on a tackle for loss and added a quarterback hurry. at Michigan (10/15): Picked up two tackles. Minnesota (10/22): Assisted on a career-high five tackles, including a half tackle for loss.

» 2022 GAME-BY-GAME

Tackles (Solo-Assisted-Total)

at Purdue 1-0-1; Ohio 0-2-2; at Auburn 3-0-3; Central Michigan 0-0-0; Northwestern 0-1-1; at Michigan 1-1-2; Minnesota 0-5-5.

	UA-A	TK	FF	FR	1	PBU	SACK	TFL
2019	4-10	14	1	-	-	-	1.5-8	3.0-13
2020	5-8	13	-	-	-	-	1.5-15	1.5-15
2021	-	-	-	-	-	-	-	-
2022	5-9	14	-	-	-	-	1.0-7	5-16
CAREER	14-27	41	1	-	-	-	4.0-30	9.5-44
Tackles						. 5; vs. M	<i>Ainnesota</i>	, 10/22/2
Tackles fo	r Loss					2.5; a	t Marylan	d, 9/27/1
Sacks						1.5; a	t Marylan	d, 9/27/19
Forced Fu	mbles					1; a	t Marylan	d, 9/27/19



GOLDEN ISRAEL-ACHUMBA 78 Offensive Line | 6-4 | 315 Redshirt Sophomore Bowie, Md./DeMatha Catholic

Major: Division of Undergraduate Studies

» 2022

Season: Has appeared in two games on special teams.

COZIAH **IZZARD**

Defensive Tackle | 6-3 | 287 Sophomore Columbia, Md./DeMatha Catholic Maior: Telecommunications

» 2022

Season: Has appeared in two games...Owns two tackles for loss and one sack.

at Michigan (10/15): Recorded two tackles for loss, including a sack. Minnesota (10/22): Assisted on two tackles.

» 2022 GAME-BY-GAME

Tackles (Solo-Assisted-Total)

at Purdue DNP; Ohio DNP; at Auburn DNP; Central Michigan DNP; Northwestern 0-0-0; Michigan 2-0-2; Minnesota 0-2-2.

» IZZARD'S CAREER STATISTICS & GAME HIGHS								
	UA-A	TK	FF	FR	I	PBU	SACK	TFL
2021	11-10	21	1	-	-	-	2.0-14	3.0-15
2022	2-2	4		-			1.0-5	2.0-9
CAREER	13-12	25	1	-	-	-	3.0-19	5.0-26
Tackles							.5; Illinois	, 10/23/21
Tackles fo	r Loss					2.0; at	Michigan	, 10/15/22
Sacks				1.0; Thre	e times	: Last: at	Michigan	, 10/15/22
Forced Fu	mbles						1; Rutgers	, 11/20/21



CURTIS **JACOBS** Linebacker | 6-1 | 227

Sophomore Glen Burnie, Md./McDonogh School Major: Telecommunications

» 2022

20

Awards: Named preseason All-Big Ten second team by Pro Football Focus.

Season: Has started seven games at linebacker....Made 36 tackles (19 solo) with 3.5 tackles for loss, one sack, two fumble recoveries, a pass breakup, and an interception returned for a touchdown.

at Purdue (9/1): Made six tackles (3 solo). Ohio (9/10): Made five tackles (1 solo)...Added a half tackle for loss and a pass breakup. at Auburn (9/17): Made three tackles (2 solo)...Added a sack for a loss of five yards. Central Michigan (9/24): Made three solo tackles...Recovered a fumble on a muffed punt, his first career fumble recovery. Northwestern (10/1): Recovered a fumble late in the second quarter. at Michigan (10/15): Recorded the first pick-six of his career on a 47-yard return in the second quarter... Also chalked up five total tackles (3 solo). Minnesota (10/22): Set a career high with 14 total tackles (7 solo), including two tackles for loss.

» 2022 GAME-BY-GAME

Tackles (Solo-Assisted-Total)

at Purdue 3-3-6; Ohio 1-4-5; at Auburn 2-1-3; Central Michigan 3-0-3; Northwestern 0-0-0; at Michigan 3-2-5; Minnesota 7-7-14.

» JACOB	» JACOBS' CAREER STATISTICS & GAME HIGHS									
	UA-A	TK	FF	FR	Т	PBU	SACK	TFL		
2020	6-3	9	-	-	-	1	-	0.5-1		
2021	39-22	61	-	-	1	-	3.0-11	7.0-20		
2022	19-17	36	-	2	1	1	1.0-5	3.5-12		
CAREER	64-42	106	-	2	2	2	4.0-16	11.0-33		
Tackles						14; vs. N	Ainnesota	, 10/22/22		
Tackles Fo	or Loss			. 2.0; Thr	ee time	s: Last: N	Ainnesota	, 10/22/22		
Sacks				1.0; Four Times: Last: at Auburn, 9/17/22						
Intercepti	ions				1; Twice	; Last at	Michigan	, 10/15/22		
Long Inte	rception I	Return.			48	yards; at	Michigan	, 10/15/22		
Fumble R		1	; Twice:	Last: No	rthwester	n, 10/1/22				
Pass Brea	kups					1; Twice	: Last: Ohi	io, 9/10/22		
10+ Tackl	e Games.				2; Last: v	/s. Minne	esota (14)	, 10/22/22		



» 2022

99

Season: Has appeared in five games... Has hauled in seven passes for 94 yards and one touchdown.

Central Michigan (9/24): Made an 11-yard reception. **Northwestern** (10/1): Tallied an 8-yard reception. **Minnesota (10/22):** Caught five passes for a career-high 75 yards and a score in a career game...Hauled in a personal-best 25-yard ball and an 18-yard touchdown grab.

» 2022 GAME-BY-GAME

Receiving (Receptions-Yards-TD)

at Purdue DNP; Ohio DNP; at Auburn 0-0-0; Central Michigan 1-11-0; Northwestern 1-8-0; at Michigan 0-0-0; Minnesota 5-75-1.

» JOHNS	» JOHNSON'S CAREER STATISTICS & GAME HIGHS							
	AttYds.	Avg.	TD	LG	RecYds.	Avg.	TD	LG
2020	-	-	-	-	4-56	14.0	-	23
2021	-	-	-	-	19-213	12.0	1	37
2022	-	-	-	-	7-94	13.4	1	25
CAREER	-	-	-	-	30-363	12.1	2	37
					5;			
Receiving	Touchdown	s			. 1; Twice: Last: 	Minneso	, 10	/22/22

2022



CHARLIE KATSHIR Linebacker | 6-3 | 230 Redshirt Senior Camp Hill, Pa./Cumberland Valley Major: Hospitality Management

» 2022

Season: Has appeared in two games.

Minnesota (10/22): Totaled two solo tackles, including the first tackle for loss of his career.

» 2022 GAME-BY-GAME

Tackles (Solo-Assisted-Total)

at Purdue DNP; Ohio DNP; at Auburn DNP; Central Michigan DNP; Northwestern 0-0-0; at Michigan DNP; Minnesota 2-0-2.

» KATSHIR'S CAREER STATISTICS & GAME HIGHS								
	UA-A	TK	FF	FR	I	PBU	SACK	TFL
2019	3-2	5	1	-	-	-	-	-
2020	3-2	5	-	-	-	-	-	-
2021	7-4	11	-	-	-		-	-
2022	2-0	2	-	-	-	-	-	1.0-5
CAREER	15-8	23	1	-	-	-	-	1.0-5
Tackles						4	; Ball Stat	te, 9/11/21
Forced Fu	mbles						1; Purdu	ie, 10/5/19

Forced Fumbles	1; Purdue, 10/5/19
Tackles for Loss	1; Minnesota, 10/22/22

	KALEN KING	4
	Cornerback 5-11 189	
	Sophomore	
9 .	Detroit, Mich./Cass Tech	
	Major: Division of Undergraduate Studies	

Season: Has appeared in seven games, starting three games at cornerback...Made 16 tackles (12 solo), 10 pass breakups and forced and recovered a fumble...Named the coaching staff's Defensive Player of the Game following Central Michigan (9/24).

at Purdue (9/1): Made a solo tackle...Added a pass breakup. Ohio (9/10): Assisted on a tackle. at Auburn (9/17): Made two solo stops and broke up a pass. Central Michigan (9/24): Forced and recovered a fumble in the fourth quarter...The fumble was his first career recovery...Registered a career-high four pass breakups. Northwestern (10/1): Tallied three pass breakups...Added two solo tackles and a quarterback hurry. at Michigan (10/15): Picked up three solo tackles, including a tackle for loss. Minnesota (10/22): Recorded three total tackles (1 solo)... Added one pass break up.

» 2022 GAME-BY-GAME

» 2022

84

Tackles (Solo-Assisted-Total)

at Purdue 1-0-1; Ohio 0-1-1; at Auburn 2-0-2; Central Michigan 3-1-4; Northwestern 2-0-2; at Michigan 3-0-3; Minnesota 1-2-3.

» KING'S	» KING'S CAREER STATISTICS & GAME HIGHS							
	UA-A	TK	FF	FR	1	PBU	SACK	TFL
2021	15-8	23	1	-	-	5	-	1.0-2
2022	12-4	16	1	1	-	10	-	1.0-2
CAREER	27-12	39	2	1	-	15	-	2.0-4
Tackles						7;	vs. Arkans	sas, 1/1/22
Tackles fo	r Loss			1.	.0; Twic	e; Last at	Michigan	, 10/15/22
Forced Fu	mbles			1; Tv	vice: La	st: Centra	l Michiga	n, 9/24/22
Fumble Recoveries						n, 9/24/22		
Pass Brea	kups					4: Centra	l Michiga	n. 9/24/22



Season: Has appeared in seven games...Made 18 tackles (8 solo) and broke up two passes.

2022 PENN STATE FOOTBALL **43**

at Purdue (9/1): Assisted on one tackle. Ohio (9/10): Broke up a pass and had an assisted tackle. at Auburn (9/17): Made a career-high five tackles (4 solo). Central Michigan (9/24): Made three tackles. Northwestern (10/1): Made two solo stops. at Michigan (10/15): Assisted on three tackles. Minnesota (10/22): Recorded three total tackles (1 solo)... Added one pass break up.

» 2022 GAME-BY-GAME

Tackles (Solo-Assisted-Total)

at Purdue 0-1-1; Ohio 0-1-1; at Auburn 4-1-5; Central Michigan 1-2-3; Northwestern 2-0-2; at Michigan 0-3-3; Minnesota 1-2-3.

» KING'S CAREER STATISTICS & GAME HIGHS									
	UA-A	TK	FF	FR	I	PBU	SACK	TFL	_
2021	1-2	3	-	-	-	-	-	-	
2022	8-10	18	-	-	-	2	-	-	
CAREER	9-12	21	-	-	-	2	-	-	

	GRAYSON KLINE
-	Tight End 6-5 234 Redshirt Senior
	Sinking Spring, Pa./Warwick Major: Criminology

» 2022

Season: Has appeared in one game...Graduated in August 2022 with bachelor's degree in criminology.

» 2022 GAME-BY-GAME

Receiving (Receptions-Yards-TD)

at Purdue DNP; Ohio 0-0-0; at Auburn DNP; Central Michigan DNP; Northwestern DNP; at Michigan DNP; Minnesota DNP.

» KLINE'S CAREER STATISTICS & GAME HIGHS

 Att.-Yds.
 Avg.
 TD
 LG
 Rec.-Yds.
 Avg.
 TD
 LG

 2022
 <td

Wide Receiver | 6-1 | 176



KEANDRE **LAMBERT-SMITH**

Sophomore Norfolk, Va./Maury Major: Recreation, Parks & Tourism Management

» 2022

Season: Has played in six games at wide receiver, making five starts... Made nine receptions for 104 yards and a touchdown.

at Purdue (9/1): Made four receptions for 58 yards...Caught a 29-yard touchdown in the fourth quarter. Ohio (9/10): Tallied two grabs for 26 yards. at Auburn (9/17): Made two receptions for 16 yards...Completed a 25-yard pass to quarterback Sean Clifford in the second quarter, his first career pass attempt and completion. Central Michigan (9/24): Made a 4-yard reception.

» 2022 GAME-BY-GAME

Receiving (Receptions-Yards-TD)

at Purdue 4-58-1; Ohio 2-26-0; at Auburn 2-16-0; Central Michigan 1-4-0; Northwestern 0-0-0; at Michigan 0-0-0; Minnesota DNP.

» LAMB	ERT-SMIT	H'S CA	REE	R ST/	ATISTICS 8	GAM	E HIO	SHS
	AttYds.	Avg.	TD	LG	RecYds.	Avg.	TD	LG
2020	-	-	-	-	15-138	9.2	-	20
2021	-	-	-	-	34-521	15.3	3	83
2022	-	-	-	-	9-104	11.6	1	29
CAREER	-	-	-	-	58-763	13.2	4	83
Reception	1s					. 5; at lo	owa, 10	0/9/21
Receiving	y Yards				8	88; Villan	ova, 9/	25/21
Receiving	J Touchdown	s		1;	Four Times: La	ast: at Pu	ırdue, 9	9/1/22
Longest R	leception					ds; Villan	ova, 9/	25/21
20-yard R	eceptions				8; Last:	at Purdu	ie (1), 9	9/1/22



KEYVONE **LEE**

Running Back | 6-0 | 225

Sophomore St. Petersburg, Fla./American Collegiate Academy Major: Recreation, Parks & Tourism Management

» 2022

Awards: Named to the Doak Walker Award watch list.

Season: Has appeared in five games, starting two games at running back...Named the coaching staff's offensive player of the game following Purdue (9/1).

at Purdue (9/1): Carried the ball nine times for 30 yards...Added two receptions for 15 yards and a score...Caught the game-winning 10-yard touchdown from Sean Clifford with 57 seconds remaining. Ohio (9/10): Tallied an 8-yard reception. at Auburn (9/17): Registered four carries for 18 yards, including a long rush of nine yards. Northwestern (10/1): Carried the ball 10 times for 40 yards with a long rush of 10 yards. at Michigan (10/15): Rushed once for six yards.

» 2022 GAME-BY-GAME

Rushing (Carries-Yards-TD)

89

at Purdue 9-30-0; Ohio 1-0-0; at Auburn 4-18-0; Central Michigan DNP; Northwestern 10-40-0 at Michigan 1-6-0; Minnesota DNP.

Receiving (Receptions-Yards-TD)

at Purdue 2-15-1; Ohio 1-8-0; at Auburn 0-0-0; Central Michigan DNP; Northwestern 0-0-0; at Michigan 0-0-0; Minnesota DNP.

	AttYds.	Avg.	TD	LG	RecYds.	Avg.	TD	LG
2020	89-438	4.9	4	31	12-66	5.5	-	14
2021	108-530	4.9	2	44	15-130	8.7	-	24
2022	25-94	3.8	-	12	3-23	7.7	1	10
CAREER	222-1,062	4.8	6	44	30-219	7.3	1	24
Rushing	/ards ſouchdowns. Rush			1	; Six Times, La	st: Rutg	ers, 11/	20/2
Reception	ns					6: 10	wa. 11/	21/20
	y Yards							
	, Touchdown							
Longest F	Reception					24; Ball S	state 9/	/11/21
» LEE'S	CAREER R	ETUR	N ST	ATIS	rics & Gai	VE HI	GHS	
	KR-Yds.	Avg.	TD	LG	PR-Yds.	Avg.	TD	LG

2020	1-6	6.0	-	6	-	-	-	-
CAREER	1-6	6.0	-	6	-	-	-	-
Kick Retur	ns				1; a	t Nebras	ka, 11/	/14/20
Kick Retur	n Yards				б;а	t Nebras	ka, 11/	14/20
Long Kick	Return				6 yards; a	t Nebras	ka, 11/	/14/20

RODNEY MCGRAW Defensive Tackle | 6-5 | 267

Redshirt Freshman Chicago, III./Elkhart (Ind.) Major: Division of Undergraduate Studies

Season: Appeared in three games.

» 2022

Minnesota (10/22): Recorded his first career tackle.

» 2022 GAME-BY-GAME

Tackles (Solo-Assisted-Total)			
at Purdue DNP; Ohio 0-0-0; at Auburn	1 DNP; Central	Michigan	0-0-0;
Northwestern DNP· at Michigan DNP· Mi	nnesota 0-1-1		

» MCGR	» MCGRAW'S CAREER STATISTICS & GAME HIGHS											
	UA-A	TK	FF	FR	1	PBU	SACK	TFL				
2022	0-1	1	-	-	-	-	-	-				
CAREER	0-1	1	-	-	-	-	-	-				

Tackles 1; Minnesota, 10/22/22

2022

MALICK MEIGA

Wide Receiver | 6-4 | 200 Sophomore

Saint Jerome, QC/Cegep du Vieux Major: Division of Undergraduate Studies

» 2022

24

Season: Has appeared in seven games on offense and special teams.

Ohio (9/10): Tallied a career-high two receptions for 12 yards.

» 2022 GAME-BY-GAME

Receiving (Receptions-Yards-TD)

at Purdue 0-0-0; Ohio 2-12-0; at Auburn 0-0-0; Central Michigan 0-0-0; Northwestern 0-0-0; at Michigan 0-0-0; Minnesota 0-0-0.

» MEIGA	'S CAREE	R STA	TIST	ICS &	GAME HIG	SHS		
	AttYds.	Avg.	TD	LG	RecYds.	Avg.	TD	LG
2021	-	-	-	-	3-78	26.0	1	67
2022	-	-	-	-	2-12	6.0	-	6
CAREER	-	-	-	-	5-90	18.0	1	67
Receiving	Touchdown	s				1; Rutg	ers, 11,	20/21
Longest R	eception					67; Rutg	ers, 11,	20/21



CAM MILLER Cornerback | 6-0 | 173 Freshman

Fernandina Beach, Fla./Trinity Christian Academy Major: Division of Undergraduate Studies

5

» 2022

Season: Has appeared in four games.

Ohio (9/10): Tallied three tackles (1 solo).

» 2022 GAME-BY-GAME

Tackles (Solo-Assisted-Total)

at Purdue DNP; Ohio 1-2-3; at Auburn 0-0-0; Central Michigan 0-0-0; Northwestern DNP; at Michigan 0-0-0; Minnesota 0-0-0.

» MILLE	» MILLER'S CAREER STATISTICS & GAME HIGHS											
	UA-A	TK	FF	FR	I	PBU	SACK	TFL				
2022	1-2	3	-	-	-	-	-	-				
CAREER	1-2	3	-	-	-	-		-				



FATORMA **MULBAH** 55

Defensive Tackle | 6-3 | 296 Sophomore Harrisburg, Pa./Susquehanna Township Major: Supply Chain & Information Systems

» 2022

90

Season: Has appeared in seven games primarily on special teams.

» 2022 GAME-BY-GAME

Tackles (Solo-Assisted-Total)

at Purdue 0-0-0; Ohio 0-0-0; at Auburn 0-0-0; Central Michigan 0-0-0; Northwestern 0-0-0; at Michigan 0-0-0; Minnesota 0-0-0.

» MULB	» MULBAH'S CAREER STATISTICS & GAME HIGHS										
	UA-A	TK	FF	FR	I	PBU	SACK	TFL			
2021	2-2	4	-	-	-	-	-	-			
2022	-	-	-	-	-	-	-	-			
CAREER	2-2	4	-	-	-	-	-	-			
Tackles							: Rutaers.	11/20/21			

PJ **MUSTIPHER**

Defensive Tackle | 6-4 | 318

Major: Telecommunications



Senior+ Owings Mills, Md./McDonogh School

» 2022

Awards: Named to the Rotary Lombardi Award, Bronko Nagurski Trophy, Outland Trophy and Reese's Senior Bowl watch lists...Named to preseason All-Big Ten third team by Pro Football Focus.

Season: Started seven games at defensive tackle...Made 23 tackles (13 solo) with a tackle for loss and quarterback hurry...Named the coaching staff's Defensive Player of the Game following Northwestern (10/1)... Voted a team captain...Is a team captain for the second-straight season.

at Purdue (9/1): Recorded a solo tackle. at Auburn (9/17): Made a solo tackle and added a quarterback hurry. Central Michigan (9/24): Registered a team-best six tackles (3 solo). Northwestern (10/1): Matched a career high in tackles with eight (4 solo), which included an assisted tackle for loss. at Michigan (10/15): Racked up six tackles (4 solo).

» 2022 GAME-BY-GAME

Tackles (Solo-Assisted-Total)

at Purdue 1-0-1; Ohio 0-0-0; at Auburn 1-1-2; Central Michigan 3-3-6; Northwestern 4-4-8; at Michigan 4-2-6; Minnesota 0-0-0.

	UA-A	TK	FF	FR	I	PBU	SACK	TFL
2018	7-7	14	1	-	-	-	-	1.0-3
2019	14-23	37	1	-	-	-	1.0-9	4.5-25
2020	12-23	35	-	-	-	1	1.0-6	1.5-6
2021	16-5	21	-	-	-	-	1.0-9	3.0-16
2022	13-10	23	-	-	-	-	-	1.0-0
CAREER	62-68	130	2	-	-	1	3.0-24	11-50

 Tackles for Loss
 2.0; Four Times: Last: at Iowa, 10/12/19

 Sacks
 1.0; Three Times: Last: Villanova, 9/25/21

 Forced Fumbles
 .1; Twice: Last: at Iowa, 10/12/19

 Pass Breakups
 1; Maryland, 11/7/20

-	ALC:
1	
74	2 LAN
.1	See.
	-

JB **NELSON** Offensive Line | 6-5 | 294

Junior

Pittsburgh, Pa./Mount Lebanon/Lackawanna CC Major: Division of Undergraduate Studies

» 2022

Season: Appeared in two games.



HUNTER NOURZAD

Offensive Line | 6-3 | 312

Redshirt Senior Marietta, Ga./The Walker School/Cornell Major: Management & Organizational Leadership (Master's)

2022

Season: Appeared in five games at guard and center, with two starts... Named the coaching staff's Offensive Player of the Game following Auburn 9/17).

at Purdue (9/1): Helped Penn State gain 406 vards, including 308 through the air. Ohio (9/10): Aided the Penn State offense gain 572 yards...Nittany Lion freshmen (true and redshirt) combined for 423 of the 572 yards (74 percent)...Blocked for Sean Clifford, Drew Allar and Christian Veilleux, who combined for 338 passing yards...Paved way for the Nittany Lions to gain 234 yards rushing, including touchdown runs of 44 and 70 yards, both by Nicholas Singleton. at Auburn (9/17): Assisted the Nittany Lion offense in netting 477 yards of offense in the road victory...Helped Penn State finish with 245 yards rushing...Paved the way for five Nittany Lion rushing touchdowns...Prior to the five rushing touchdowns, Auburn had allowed just one rushing score in its last seven games dating back to 2021. Blocked for the freshmen tandem of Singleton and Kaytron Allen. who each had two rushing scores...Singleton had runs of 54 and 53 yards. at Michigan (10/15): Sean Clifford recorded 74 yards on the ground, including a career-best 62-yard run. Minnesota (10/22): Helped pave the way for Nicholas Singleton (79 yards) and Kaytron Allen (77 yards) who both topped 75 rushing yards in the game...Also pass blocked for Sean Clifford, who set his season high in passing yards in the game.



GABRIEL NWOSU Kicker/Punter | 6-6 | 268 Redshirt Freshman Derwood, Md./The Bullis School Major: Division of Undergraduate Studies

» 2022

55

Season: Has appeared in seven games, sharing time as a kickoff specialist.

at Purdue (9/1): Had three kickoffs, averaging 63.7 yards, and two touchbacks. Ohio (9/10): Kicked off four times, knocking two for touchbacks. at Auburn (9/17): Totalled five kickoffs for 320 yards, averaging 64.0 yards per each kick and registered two touchbacks. Central Michigan (9/24): Had a 61-yard kickoff. Northwestern (10/1): Averaged 63 yards on a pair of kickoffs and had one touchback. at Michigan (10/15): Kicked off once for 48 yards. Minnesota (10/22): Kicked off twice for a total of 132 yards.

» NWOSU'S CAI	REER	KICKOFF	STATIS	STICS 8	GAME	HIGHS
	KO	Yds.	Avg.	TB	OB	
2022	18	1,138	63.2	7	1	
CAREER	18	1,138	63.2	7	1	
Kickoffs					5; at Aubi	urn, 9/17/22
Kickoff Yards					20; at Aubi	urn, 9/17/22
Kickoff Average					65.0;0	hio, 9/10/22
Touchbacks			. 2; Three	Times: La	st: at Aubi	urn, 9/17/22

2022 PENN STATE FOOTBALL 45

JAKE **PINEGAR**

64

99

Kicker | 6-2 | 199 Redshirt Senior Ankeny, Iowa/Ankeny Centennial Major: Health Policy & Administration

» CAREER NOTES & RECORDS

Career: Ranks second on the career extra points list (166), sixth in field goals (43), seventh in field goal percentage (72.9) and 9th in field goal attempts (59)...Is third on the all-time scoring list with 295 points...Is the 14th Nittany Lion to reach 200 career points.

» 2022

Season: Started seven games as Penn State's placekicker and has also shared duties on kickoffs...Has connected on 6-of-8 field goal attempts, with a long kick of 48 yards.

at Purdue (9/1): Connected on all five extra points. Ohio (9/10): Made a 25-yard field goal and converted on 5-of-6 extra points. at Auburn (9/17): Converted on two field goals, making kicks of 48 and 22 yards... Also connected on all five extra points. Central Michigan (9/24): Made three extra points...Kicked off four times, tallying three touchbacks. Northwestern (10/1): Converted on a 38-yard field goal in the fourth quarter...Made both extra point attempts. at Michigan (10/15): Was perfect on the day, knocking through two extra points and one field goal... Also kicked off three times and averaged 61 yards per kick. Minnesota (10/22): Knocked through all six extra point attempts... Added a 41-yard field goal...Kicked off six times and averaged 65 yards per kick with four touchbacks.

» PINE	GAR'S	CARE	er sc	ORING	STAT	ristic	5 8 G	AM	E HIGH	S
	FGM-A	%	0-19	20-29	30-39	40-49	50+	LG	XP	PTS
2018	16-24	66.6	1-1	5-5	5-7	5-11	-	49	53-55	101
2019	11-12	91.7	-	4-4	4-5	3-3	-	47	56-58	89
2020	9-13	69.2	-	4-5	4-5	1-3	-	40	27-28	54
2021	1-2	50.0	-	-	-	1-1	0-1	43	2-2	5
2022	6-8	75	-	3-3	1-2	2-3	-	48	28-30	46
Career	43-59	72.9	1-1	15-16	14-19	12-21	0-1	49	166-173	295
Career 43-59 72.9 1-1 15-16 14-19 12-21 0-1 49 166-173 293 PATs Made										
10+ Po	int Gam	es				7; Las	t: at Au	ıburn	(11), 9/1	7/22

» PINEGAR'S C	AREER	KICKOFF	STAT	ISTICS	8 GAM	e highs
	KO	Yds.	Avg.	TB	OB	
2018	3	184	61.3	0	0	
2019	-	-	-	-	-	
2020	-	-	-	-	-	
2021	-	-	-	-	-	
2022	15	961	64.1	10	0	
CAREER	18	1145	63.6	10	0	
Kickoffs				6;	Minnesot	a, 10/22/22
Kickoff Yards				390;	Minnesot	a, 10/22/22
Kickoff Average			. 65.0; Tv	vice: Last:	Minnesot	a, 10/22/22
Touchbacks				4;	Minnesot	a, 10/22/22



JOEY **PORTER JR.** Cornerback | 6-2 | 194 Redshirt Junior Bakersfield, Calif./North Allegheny (Pa.) Major: Rehabilitation and Human Services

» CAREER NOTES & RECORDS

Game: Records Set: Six pass breakups at Purdue set a school record... The six breakups tied a Big Ten record for a single game with Michigan's Jourdan Lewis (vs. Michigan State, 2015) and Minnesota's Michael Carter (vs. Purdue, 2012). Notable: The six breakups are tied for the most in a single game for an FBS player since Houston's William Jackson III had seven against Temple in 2015.



» 2022

Awards: Weekly: Named the Bednarik Award National Player of the Week (9/6)...Was named a Jim Thorpe Award semifinalist following Minnesota (10/22). Preseason: Named to the Bednarik Award, Bronko Nagurski Trophy, Jim Thorpe Award and Lott IMPACT Trophy watch lists..Named preseason All-Big Ten second team by Pro Football Focus.

Season: Has started seven games at cornerback...Has 21 tackles (16 solo), 11 pass breakups and a fumble recovery...Named the coaching staff's Defensive Player of the Game following Purdue (9/1).

at Purdue (9/1): Tallied a career-high six pass breakups...Recovered a fumble in the second quarter, his first career fumble recovery...Recorded a team-high eight tackles, all solo. Ohio (9/10): Made a solo stop. at Auburn (9/17): Made two solo tackles. Central Michigan (9/24): Broke up three passes...Tallied five tackles (2 solo). Northwestern (10/1): Assisted on a tackle and added a pass breakup. at Michigan (10/15): Picked up four tackles (3 solo). Minnesota (10/22): Collected one pass breakup and one guarterback hurry.

» 2022 GAME-BY-GAME

Tackles (Solo-Assisted-Total)

at Purdue 8-0-8; Ohio 1-0-1; at Auburn 2-0-2; Central Michigan 2-3-5; Northwestern 0-1-1; at Michigan 3-1-4; Minnesota 0-0-0.

» PORTER'S CAREER STATISTICS & GAME HIGHS														
	UA-A	TK	FF	FR	I	PBU	SACK	TFL						
2019	2-1	3	-	-	-	1	-	-						
2020	24-9	33	-	-	-	4	1.0-8	2.0-9						
2021	40-11	51	1	-	1	4	-	-						
2022	16-5	21	-	1	-	11	-	-						
CAREER	82-26	108	1	1	1	20	1.0-8	2.0-9						
Tackles							9; Illinois	, 10/23/21						
Tackles Fo	r Loss				1.0; Tw	vice: Last:	at Rutger	rs, 12/5/20						
Sacks						1.0; a	at Indiana	, 10/24/20						
Forced Fu	mbles						1; Aubur	n, 9/18/21						
Fumble R	ecoveries						1; at Purd	ue, 9/1/22						
Intercepti	ions						1; Indian	a, 10/2/21						
Pass Brea	kups				Interceptions 1; Indiana, 10/2/21 Pass Breakups 6; at Purdue, 9/1/22									



JAYLEN REED

Safety | 6-0 | 208

Sophomore Detroit, Mich./Martin Luther King Major: Division of Undergraduate Studies

» 2022

Season: Appeared in seven games...Has 20 tackles (14 solo), two pass breakups and a guarterback hurry.

at Purdue (9/1): Posted three solo tackles. Ohio (9/10): Made two tackles...Added a pass breakup. Auburn (9/17): Registered three solo stops...Added a quarterback hurry, which resulted in a Zakee Wheatley interception in the first quarter. Central Michigan (9/24): Logged three tackles (2 solo). Northwestern (10/1): Made three tackles (2 solo). at Michigan (10/15): Picked up four tackles. Minnesota (10/22): Assisted on two tackles...Added a pass breakup.

» 2022 GAME-BY-GAME

Tackles (Solo-Assisted-Total)

at Purdue 3-0-3; Ohio 1-1-2; Auburn 3-0-3; Central Michigan 2-1-3; Northwestern 2-1-3; at Michigan 1-3-4; Minnesota 2-0-2.

	UA-A	TK	FF	FR	1	PBU	SACK	TFL
2021	4-2	6		-		-		-
2022	14-6	20	-	-	-	2	-	-
CAREER	18-8	26	-	-	-	2	-	-
Tackles						4; at	Michigan,	10/15/22



CHOP ROBINSON

Defensive End | 6-3 | 239 Sophomore Gaithersburg, Md./Quince Orchard Major: Division of Undergraduate Studies

» 2022

Season: Has appeared in six games...Has 14 tackles (8 solo), 3.5 tackles for loss, one sack, two pass breakups, two quarterback hurries, a fumble recovery and a forced fumble...Named the coaching staff's Defensive Player of the Week following Ohio (9/10).

at Purdue (9/1): Recorded a key OB hurry on the final play of the game. forcing an incompletion...Added a solo stop. Ohio (9/10): Assisted on two tackles, equaling a full tackle for loss...Added a pass breakup. at Auburn (9/17): Recorded his first sack in a Nittany Lion uniform...Forced a fumble on the sack, the first of his career...Recovered a fumble in the third quarter on Ji'Ayir Brown's sack...Added a quarterback hurry. Central Michigan (9/24): Assisted on a tackle and added a quarterback hurry. Northwestern (10/1): Made four tackles (2 solo) and assisted on a tackle for loss. at Michigan (10/15): Tipped a pass at the line of scrimmage which was picked off and returned for a 47-yard touchdown by Curtis Jacobs... Added a tackle for loss among his career-high five tackles.

» 2022 GAME-BY-GAME

Tackles (Solo-Assisted-Total)

at Purdue 1-0-1; Ohio 0-2-2; at Auburn 1-0-1; Central Michigan 0-1-1; Northwestern 2-2-4; at Michigan 4-1-5; Minnesota DNP.

» ROBIN	ISON'S C	AREE	R ST <i>i</i>	TISTI	CS & I	GAME	HIGHS	
	UA-A	TK	FF	FR	I	PBU	SACK	TFL
2021*	12-7	19	-	-	-	-	2.0-16	2.5-18
2022	8-6	14	1	1	-	2	1.0-9	3.5-14
PSU	8-6	14	1	1	-	2	1.0-9	3.5-14
CAREER	20-13	33	1	1	-	2	3.0-25	6.0-32
Tackles						5; at	Michigan	, 10/15/22
Tackles Fo								
Sacks				1.0; T	hree Tin	nes: Last	at Aubur	n, 9/17/22
Forced Fu	mbles					1	at Aubur	n, 9/17/22
Fumble R	ecoveries					1	at Aubur	n, 9/17/22
Pass Brea	kups				1; Twice	e, Last at	Michigan	, 10/15/22
*At Maryla	and (2021).							
Ø		(CODZ	(RO	MAI	NO		48

Linebacker | 6-2 | 223 **Redshirt Senior** Newton, N.J./Blair Academy Major: Recreation, Parks & Tourism Management

» suss

Season: Has appeared in three games.

at Auburn (9/17): Made a solo tackle.

» 2022 GAME-BY-GAME

Tackles (Solo-Assisted-Total) at Purdue DNP; Ohio 0-0-0; at Auburn 1-0-1; Central Michigan 0-0-0; Northwestern DNP; at Michigan DNP; Minnesota DNP.

» ROMA	» ROMANO'S CAREER STATISTICS & GAME HIGHS										
	UA-A	TK	FF	FR	T	PBU	SACK	TFL			
2021	1-0	1	-	-	-	-	-	-			
2022	1-0	1	-	-	-	-	-	-			
CAREER	2-0	2	-	-	-	-	-	-			

ЦЦ

Offensive Line | 6-3 | 280 Freshman Burlington, Ky./The Taft School (Conn.) Major: Division of Undergraduate Studies

DOMINIC RULLI

Season: Has appeared in one game.



SANDER SAHAYDAK Kicker | 6-0 | 176 Redshirt Freshman Bethlehem, Pa./Liberty Major: Division of Undergraduate Studies

Season: Has appeared in four games, primarily sharing kickoff duties.

at Purdue (9/1): Recorded three kickoffs, averaging 64.0 yards, and one touchback. Ohio (9/10): Had four kickoffs and averaged 60.0 yards per kick. at Auburn (9/17): Kicked off three times, averaging 64.7 yards per kick with one touchback.

» SAHAYDAK	S CAREE	R KICK	DFF STA	TISTIC	CS & GAI	NE HIGHS
	KO	Yds.	Avg.	TB	OB	
2022	11	680	61.8	2	1	
CAREER	11	680	61.8	2	1	
Kickoffs					4; Oh	iio, 9/10/22
Kickoff Yards					240; Oh	io, 9/10/22
Kickoff Average				64	.7; at Aubu	rn, 9/17/22
Touchbacks			1;	Twice: La	st: at Aubu	rn, 9/17/22

SAHAYDAK'S	CAREER	SCORING	STATISTICS	6 GAME HIGHS

	FGM-A	%	0-19	20-29	30-39	40-49	50+	LG	XP	PTS
022	0-1	0.0	-	-	-	-	0-1	-	-	-
areer	0-1	0.0	-	-	-	-	0-1	-	-	-



20 Ca

> Wide Receiver | 5-10 | 178 Freshman Columbus, Ohio/Westerville South Major: Division of Undergraduate Studies

KADEN SAUNDERS

» 2022

Season: Has appeared in two games.

Ohio (9/10): Made two grabs for 21 yards.

» 2022 GAME-BY-GAME

Receiving (Receptions-Yards-TD) at Purdue DNP; Ohio 2-21-0; at Auburn 0-0-0; Central Michigan DNP; Northwestern DNP; at Michigan DNP; Minnesota DNP

» SAUNDERS'	CAREER	STATISTICS	8	GAME	HIGH

	AttYds.	Avg.	TD	LG	RecYds.	Avg.	TD	LG
2022	-	-	-	-	2-21	10.5	-	13
CAREER	-	-	-	-	2-21	10.5	-	13
Reception	15					2;()hio, 9/	/10/22
Receiving	Yards) Dhio, 9/	/10/22
Longest R	eception					13; () Dhio, 9/	/10/22



JUICE SCRUGGS



Offensive Line | 6-3 | 310 Redshirt Senior Ashtabula, Ohio/Cathedral Prep (Pa.) Major: Hospitality Management

» 2022

Awards: Named to the Rimington Trophy watch list.

Season: Has started seven games at center...Named the coaching staff's Offensive Player of the Game following Auburn (9/17)...Voted a team captain.

at Purdue (9/1): Helped Penn State gain 406 yards, including 308 through the air. Ohio (9/10): Aided the Penn State offense gain 572 yards...Nittany Lion freshmen (true and redshirt) combined for 423 of the 572 yards (74 percent)...Blocked for Sean Clifford, Drew Allar and Christian Veilleux, who combined for 338 passing yards...Paved way for the Nittany Lions to gain 234 yards rushing, including touchdown runs of 44 and 70 yards, both by Nicholas Singleton. at Auburn (9/17): Assisted the Nittany Lion offense in netting 477 yards of offense in the road victory...Helped Penn State finish with 245 yards rushing...Paved the way for five Nittany Lion rushing touchdowns...Prior to the five rushing touchdowns, Auburn had allowed just one rushing score in its last seven games dating back to 2021...Blocked for the freshmen tandem of Singleton and Kaytron Allen, who each had two rushing scores...Singleton had runs of 54 and 53 yards. Central Michigan (9/24): Penn State totaled 403 yards of offense in the win...Helped Clifford account for four touchdowns (3 passing, 1 rushing).... Paved way for Allen's 111 yards on the ground and one touchdown. Northwestern (10/1): Penn State totaled 360 yards of offense including 220 yards on the ground. at Michigan (10/15): Sean Clifford recorded 74 yards on the ground, including a career-best 62-yard run. Minnesota (10/22): Helped pave the way for Nicholas Singleton (79 yards) and Kaytron Allen (77 yards) who both topped 75 rushing yards in the game... Also pass blocked for Sean Clifford, who set his season high in passing yards.



JADEN SEIDER Safety | 5-10 | 179

Redshirt Junior Morgantown, W.Va./State College Area Major: Labor and Human Resources

» 2022

Season: Has appeared in one game.

» 2022 GAME-BY-GAME

Tackles (Solo-Assisted-Total)

at Purdue DNP; Ohio 0-0-0; at Auburn DNP; Central Michigan DNP; Northwestern DNP; at Michigan DNP; Minnesota DNP.

» SEIDE	» SEIDER'S CAREER STATISTICS & GAME HIGHS									
	UA-A	TK	FF	FR	Т	PBU	SACK	TFL		
2021	-	-		-		-		-		
2022	-	-	-	-	-	-	-	-		
CAREER	-	-	-	-	-	-	-	-		



» 2022

Season: Has appeared in two games.



70

Running Back | 6-0 | 219 Freshman Shillington, Pa./Governor Mifflin

NICHOLAS SINGLETON

Major: Division of Undergraduate Studies

» CAREER NOTES & RECORDS

Game: *Records Set:* Ran for 179 yards in the home opener win over Ohio (9/10), a Penn State record for a Beaver Stadium debut. *Notable:* Against Ohio (9/10), became the first Nittany Lion with multiple 40+ yard touchdown runs in a game since Larry Johnson at Indiana on Nov. 16, 2002...Was the first Penn Stater with three 40+ yard runs in a game since Johnson's performance against Indiana...The 70-yard touchdown run in the first quarter was Penn State's longest run since an 85-yard run by Journey Brown against Pittsburgh in 2019...The run was the longest by a Nittany Lion freshman since Devyn Ford's 81-yard run against Idaho in 2019.

» 2022 «

26

Awards: Weekly: Named Big Ten Freshman of the Week twice (9/12 - Ohio; 9/19 - Auburn). Preseason: Named Preseason Freshman All-America by On3 and 247Sports.

Season: Has appeared in seven games, making five starts at running back...Has also handled returning kickoffs...Leads team with 561 yards rushing on 82 carries (6.8 average) with seven touchdowns...Has seven rushes for 20+ yards this season.

at Purdue (9/1): Recorded 10 carries for 31 yards...Returned three kicks for 65 yards, including a long return of 25 yards. Ohio (9/10): Ran for a career-high 179 yards on 10 carries with two touchdowns...Scored on a 70yard run in the first guarter, his first career touchdown...Added a 44-yard touchdown in the third quarter...Had three runs of 40-plus vards...Finished with 219 all-purpose yards (179 rushing, 40 kick return). at Auburn (9/17): Finished with 10 rushes for 124 yards and two touchdowns... Scored on a 54-yard run in the fourth guarter and a 1-yard run in the third quarter...Had a 53-yard run in the third quarter, setting up his 1-yard score. Central Michigan (9/24): Ran for 42 yards on 12 carries... Tallied a 21-vard rush in the third guarter. Northwestern (10/1): Paced the team with 87 yards on 21 carries and a touchdown with a long run of 19 yards...Scored on a 2-yard run in the second quarter...Added an 11-yard reception. at Michigan (10/15): Gained 19 yards on six carries. Minnesota (10/22): Ran 13 times for 79 yards and two touchdowns... Added two catches for 28 yards...Recorded a 30-yard rushing touchdown, a 16-yard rushing touchdown and a 22-yard reception to add to his resume of explosive plays.

» 2022 GAME-BY-GAME

Rushing (Carries-Yards-TD)

at Purdue 10-31-0; Ohio 10-179-2; at Auburn 10-124-2; Central Michigan 12-42-0; Northwestern 21-87-1; at Michigan 6-19-0; Minnesota 13-79-2.

Receiving (Receptions-Yards-TD)

at Purdue 0-0-0; Ohio 1-0-0; at Auburn 0-0-0; Central Michigan 1-0-0; Northwestern 1-11-0; at Michigan 0-0-0; Minnesota 2-28-0.

» SINGL	ETON'S C <i>i</i>	REER	STA	TIST	ics & gam	E HIGI	HS	
	AttYds.	Avg.	TD	LG	RecYds.	Avg.	TD	LG
2022	82-561	6.8	7	70	5-39	7.8	-	22
CAREER	82-561	6.8	7	70	5-39	7.8	-	22
Rushing A	ttempts				13;	Minneso	ota, 10/	22/22
Rushing Y	ards					. 179; 0)hio, 9/	10/22
Longest R	ush					70; 0)hio, 9/	10/22
Touchdow	/ns		2;	Three t	imes: Last: vs.	Minneso	ota, 10/	22/22
Reception	ns				2;	Minneso	ota, 10/	22/22
Receiving	Yards					Minneso	ota, 10/	22/22
Longest R	eception					Minneso	ota, 10/	22/22

5055

2022 PENN STATE FOOTBALL 47



TANK SMITH Running Back | 5-7 | 226 Redshirt Junior Pittsburgh, Pa./ Penn Hills/Saint Francis Major: Telecommunications

» 2022

10

Season: Has appeared in three games.

Ohio (9/10): Tallied two carries for a career-best 14 yards...Added a reception. **Minnesota (10/22):** Toted the ball four times for 13 yards.

» 2022 GAME-BY-GAME

Rushing (Carries-Yards-TD)

at Purdue DNP; Ohio 2-14-0; at Auburn DNP; Central Michigan DNP; Northwestern 0-0-0; at Michigan DNP; Minnesota 4-13-0.

Receiving (Receptions-Yards-TD)

at Purdue DNP; Ohio 1-2-0; at Auburn DNP; Central Michigan DNP; Northwestern 0-0-0; at Michigan DNP; Minnesota 0-0-0.

» SMITH	I'S CAREE	R STA	TIST	ICS 8	GAME HIG	SHS		
	AttYds.	Avg.	TD	LG	RecYds.	Avg.	TD	LG
2020	1-7	7.0	-	7	-	-	-	-
2021	4-5	1.3	-	7	-	-	-	-
2022	6-27	4.5	-	10	1-2	2.0	-	2
CAREER	11-39	2.6	-	10	1-2	2.0	-	2
Rushing Y Longest R Reception Receiving	'ards Rush Ns Yards		· · · · · · · · · · · · · · · · · · ·		4;	14; (10; (1; (2; ()hio, 9/)hio, 9/)hio, 9/)hio, 9/	/10/22 /10/22 /10/22 /10/22



CHRIS STOLL Long Snapper | 6-2 | 255 Redshirt Senior Westerville, Ohio/St. Francis DeSales Major: Health Policy & Administration 91

» 2022

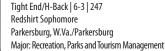
Awards: Selected to the Patrick Mannelly Award watch list...Named to the Allstate AFCA Good Works Team watch list.

Season: Has started seven games as Penn State's primary long snapper... Voted a team captain.

at Purdue (9/1): Helped Barney Amor land two punts inside the 10, including a 52-yard punt at the Purdue 9 yard-line and a 41-yard punt at the 3 yard-line. Ohio (9/10): Snapped for Amor, who landed a pair of punts inside the 10-yard line...In the second quarter, Amor knocked a punt in down to the 1-yard line, setting up a safety. at Auburn (9/17): Amor landed two punts inside the 20 including one inside the 10...Jake Pinegar made two field goals, including a long kick of 48 yards. Central Michigan (9/24): Snapped for Amor, who landed all three of his punts inside the 10. Northwestern (10/1): Assisted Pinegar in successfully converting a 38-yard field goal...Amor landed three punts inside the 10 at 7-, 4- and 8-yard lines. at Michigan (10/15): Snapped for Pinegar, who made a 27-yard field goal in the third quarter and converted all three extra-point attempts. Minnesota (10/22): Helped Pinegar convert all six of his extra point attempts as well as his 41-yard field goal make...Snapped for Amor, who averaged 42.2 yards per punt.

BRENTON **STRANGE**

86



» 2022

Awards: Named to the Mackey Award watch list.

Season: Has started seven games at tight end...Posted 17 receptions for 245 yards and four touchdowns...Named the coaching staff's Offensive Player of the Game following Northwestern (10/1).

at Purdue (9/1): Recorded two receptions for 77 yards and a touchdown... Hauled in a 67-yard touchdown reception from Sean Clifford late in the second quarter...The 67-yard reception was a career long. Ohio (9/10): Made a 12-yard reception. at Auburn (9/17): Recorded a team- and career-high six catches for 80 yards, including 59 yards after the catch...The 80 yards also marked a career best. Central Michigan (9/24): Hauled in five receptions for 42 yards and a career-best two touchdowns...Grabbed a 4-yard touchdown pass in the first quarter and a 3-yard TD pass in the third stanza. Northwestern (10/1): Caught a 20-yard touchdown in the first quarter. at Michigan (10/15): Hauled in one 9-yard pass. Minnesota (10/22): Caught one pass for five yards.

» 2022 GAME-BY-GAME

Receiving (Receptions-Yards-TD)

at Purdue 2-77-1; Ohio 1-12-0; at Auburn 6-80-0; Central Michigan 5-42-2; Northwestern 1-20-1; at Michigan 1-9-0; Minnesota 1-5-0.

» STRANGE'S CAREER STATISTICS & GAME HIGHS

	AttYds.	Avg.	TD	LG	RecYds.	Avg.	TD	LG	
2019	-	-	-	-	1-4	4.0	1	4	
2020	-	-	-	-	17-164	9.6	2	28	
2021	-	-	-	-	20-225	11.3	3	40	
2022	-	-	-	-	17-245	14.4	4	67	
CAREER	-	-	-	-	55-638	11.6	10	67	
Receiving Yards .6; at Auburn, 9/17/2. Receiving Yards .80; at Auburn, 9/17/2. Receiving Touchdowns .2: Central Michigan, 9/24/2. Long Reception .67; at Purdue, 9/1/2. 20-yard Receptions. .7: Last: Northwestern (1), 10/1/2.									



JONATHAN SUTHERLAND Linebacker | 5-11 | 214

Redshirt Senior+ Ottawa, Ont./Episcopal (Va.) Major: Educational Leadership (Master's)

» 2022

Awards: Named to the Paul Hornung Award watch list.

Season: Has played seven games at linebacker, including six starts...Owns 20 tackles (10 solo), a sack, and a fumble recovery...Voted a team captain... Joins Sean Clifford as the only four-time captains in team history.

at Purdue (9/1): Recorded a sack for a loss of seven yards...Added three solo tackles. Ohio (9/10): Assisted on a tackle and added a quarterback hurry. at Auburn (9/17): Made two solo tackles...Added his first career fumble recovery. Central Michigan (9/24): Assisted on a tackle. Northwestern (10/1): Made three tackles (2 solo). at Michigan (10/15): Picked up seven tackles (2 solo). Minnesota (10/22): Totaled three tackles (1 solo)... Added his first pass break up of the season.

» 2022 GAME-BY-GAME

Tackles (Solo-Assisted-Total) at Purdue 3-0-3; Ohio 0-1-1; at Auburn 2-0-2; Central Michigan 0-1-1; Northwestern 2-1-3; at Michigan 2-5-7; Minnesota 1-2-3.

	UA-A	TK	FF	FR	I	PBU	SACK	TFL		
2018	24-14	38	1	-	-	1	-	2.0-4		
2019	11-12	23	-	-	-	-	-	0.5-0		
2020	6-8	14	-	-	-	2	0.5-5	2.0-7		
2021	13-11	24	-	-	1	1	-	2.0-2		
2022	10-10	20	-	1	-	1	1.0-7	1.0-7		
CAREER	64-55	119	1	1	1	5	1.5-12	7.5-20		
Tackles Tackles fo Sacks	r Loss				1	.5; Mich	gan State	, 12/12/20		
Forced Fu								,		
Fumble R								,		
Intercepti	ions						1; Rutgers	, 11/20/21		
					.1; Five Times: Last: Minnesota, 10/22/21					
Blocked K	icks				2; Idah	o, 8/31/19				

» SUTHERLAND'S CAREER STATISTICS & GAME HIGHS

atten.	NICK TARBURTON	46
36	Defensive End 6-3 258	
	Redshirt Senior Green Lane, Pa./Pennridge	
	Major: Organizational Development (Ma	aster's)

» suss

Season: Has started seven games at defensive end...Has eight tackles (5 solo), two tackles for loss, a sack, a forced fumble and a recovery.

at Auburn (9/17): Recorded two solo stops. Central Michigan (9/24): Made two tackles, including one tackle for loss. Northwestern (10/1): Had a hand in two takeaways...Posted a strip sack in the second quarter, his first career forced fumble, which was recovered by Curtis Jacobs...Also recovered a fumble in the second quarter. at Michigan (10/15): Collected two tackles. Minnesota (10/22): Assisted on one tackle...Added a quarterback hurry.

» 2022 GAME-BY-GAME

Tackles (Solo-Assisted-Total)

at Purdue 0-0-0; Ohio 0-0-0; at Auburn 2-0-2; Central Michigan 1-1-2; Northwestern 1-0-1; at Michigan 1-1-2; Minnesota 0-1-1.

» TARBURTON'S CAREER STATISTICS & GAME HIGHS

	UA-A	TK	FF	FR	I	PBU	SACK	TFL	
2018	-	-	-	-	-	-	-	-	
2019	-	-	-	-	-	-	-	-	
2020	2-0	2	-	-	-	-	-	-	
2021	13-17	30	-	1	-	2	1.0-7	4.0-22	
2022	5-3	8	1	1	-	-	1.0-5	2.0-6	
CAREER	20-20	40	1	2	-	2	2.0-12	6.0-28	
Tackles						8;	vs. Arkans	as, 1/1/22	
Tackles Fo	or Loss					2.0;	vs. Arkans	as, 1/1/22	
Sacks				1.0	; Twice:	Last: No	rthwester	n, 10/1/22	
Forced Fu	mbles					1; No	rthwester	n, 10/1/22	
Fumble R	ecoveries			1	; Twice:	Last: No	rthwester	n, 10/1/22	
Pass Brea	kuns				1:	Twice · La	st [.] Indian	a. 10/2/21	



landon **tengwall**

Offensive Line | 6-6 | 307 **Redshirt Freshman** Annapolis, Md./Our Lady of Good Counsel Major: Division of Undergraduate Studies

» 2022

Season: Started five games at left guard...Named the coaching staff's Offensive Player of the Game following Auburn (9/17).

at Purdue (9/1): Helped Penn State gain 406 yards, including 308 through the air. Ohio (9/10): Aided the Penn State offense gain 572 vards...Nittany Lion freshmen (true and redshirt) combined for 423 of the 572 yards (74 percent)...Blocked for Sean Clifford, Drew Allar and Christian Veilleux, who combined for 338 passing yards...Paved way for the Nittany Lions to gain 234 yards rushing, including touchdown runs of 44 and 70 yards, both by Nicholas Singleton. at Auburn (9/17): Assisted the Nittany Lion offense in netting 477 yards of offense in the road victory...Helped Penn State finish with 245 yards rushing...Paved the way for five Nittany Lion rushing touchdowns...Prior to the five rushing touchdowns, Auburn had allowed just one rushing score in its last seven games dating back to 2021...Blocked for the freshmen tandem of Singleton and Kaytron Allen, who each had two rushing scores...Singleton had runs of 54 and 53 yards. Central Michigan (9/24): Penn State totaled 403 yards of offense in the win...Helped Clifford account for four touchdowns (3 passing, 1 rushing)... Paved way for Allen's 111 yards on the ground and one touchdown. Northwestern (10/1): Penn State totaled 360 yards of offense including 220 yards on the ground.



MITCHELL TINSLEY Wide Receiver | 6-1 | 205 Senior+ Lee's Summit, Mo./Lee's Summit/WKU

Major: Media Services

Awards: Named to the Biletnikoff Award and Reese's Senior Bowl watch lists...Selected Preseason All-America second team by Pro Football Network...Named Preseason All-Big Ten second team by Pro Football Focus.

Season: Has appeared in seven games, making four starts...Has a reception in 33-straight games...Owns 28 receptions for 340 yards and four touchdowns.

at Purdue (9/1): Caught a team-high seven passes for 84 yards and a touchdown...Hauled in a 12-yard touchdown reception early in the second guarter from Sean Clifford. Ohio (9/10): Made three grabs for 27 yards and a touchdown...Scored on a 7-yard reception late in the first half. at Auburn (9/17): Made three grabs for 47 yards...Hauled in a 34-yard grab in the first quarter to set up an eventual Penn State touchdown. Central Michigan (9/24): Hauled in four catches for 51 yards and a touchdown... Grabbed a 5-yard touchdown in the first quarter. **Northwestern (10/1):** Made two receptions for 16 yards. at Michigan (10/15): Led the squad with five grabs for 57 yards. Minnesota (10/22): Picked up four catches for 58 yards and a score...Hauled in a 20-yard touchdown and an additional 30-yard grab to highlight his day.

» 2022 GAME-BY-GAME

Receiving (Receptions-Yards-TD)

at Purdue 7-84-1; Ohio 3-27-1; at Auburn 3-47-0; Central Michigan 4-51-1; Northwestern 2-16-0; at Michigan 5-57-0; Minnesota 4-58-1.

	AttYds.	Avg.	TD	LG	RecYds.	Avg.	TD	LG
2020*	1-5	5.0	-	5	43-377	8.8	4	38
2021*	-	-	-	-	87-1,402	16.1	14	75
2022	-	-	-	-	28-340	12.1	4	34
PSU	-	-	-	-	28-340	12.1	4	34
CAREER	-	-	-	-	158-2,119	13.4	22	75
Reception	1S				1	0; at Ric	e, 11/1	3/21*
Receiving	Yards				19	8; at Ric	e, 11/1	3/21*
Receiving	Touchdown	s 2; F	our Tir	nes: La	st: vs. Appalach	ian Stat	e, 12/1	8/21*
Long Rece	eption			75 yard	ls; vs. Appalach	ian Stat	e, 12/1	8/21*

100-yard Receiving Games..... 6; Last: vs. Appalachian State (103), 12/18/21*



» TINSLEY'S CAREER RETURN STATISTICS & GAME HIGHS KR-Yds. TD LG PR-Yds. TD LG Avg. Avg. 20203 5-6 1.2 5 CAREER 5-6 1.2 5

Long Punt Return 5 yards; at Charlotte, 12/6/20* *At Western Kentucky (2020-21).

DAVON **TOWNLEY JR.**

Defensive End | 6-6 | 269 **Redshirt Freshman** Minneapolis, Minn./North Community Major: Division of Undergraduate Studies

» 2022

Season: Has appeared in four games.

Minnesota (10/22): Recorded the first tackle of his career.

» 2022 GAME-BY-GAME

Tackles (Solo-Assisted-Total) at Purdue DNP; Ohio 0-0-0; at Auburn 0-0-0; Central Michigan 0-0-0; Northwestern DNP; at Michigan DNP; Minnesota 0-1-1.

» TOWNLEY'S CAREER STATISTICS & GAME HIGHS										
	UA-A	TK	FF	FR	I	PBU	SACK	TFL		
2022	0-1	1	-	-	-	-	-	-		
CAREER	0-1	1	-	-	-	-	-	-		

JORDAN VAN DEN BERG 52
Defensive Tackle 6-3 295 Redshirt Freshman
Johannesburg, South Africa/Providence Christian Major: Telecommunications
major. refectorininamentions

» suss

Season: Has appeared in six games.

Ohio (9/10): Assisted on two tackles. at Auburn (9/17): Recorded a solo sack in the fourth quarter. Central Michigan (9/24): Assisted on a tackle. Northwestern (10/1): Made one stop. at Michigan (10/15): Picked up one solo tackle. Minnesota (10/22): Recorded one quarterback hurry.

» 2022 GAME-BY-GAME

Tackles (Solo-Assisted-Total)

at Purdue 0-0-0; Ohio 0-2-2; at Auburn 1-0-1; Central Michigan 0-1-1; Northwestern 0-1-1; at Michigan 1-0-1; Minnesota 0-0-0.

» VAN DEN BERG'S CAREER STATISTICS & GAME HIGHS										
	UA-A	TK	FF	FR	1	PBU	SACK	TFL		
2021	4-2	6	1	-	-	-	1.0-9	2.0-12		
2022	2-4	6	-	-			1.0-3	1.0-3		
CAREER	6-6	12	1	-	-	-	2.0-12	3.0-15		
Tackles						5;	vs. Arkans	as, 1/1/22		
Tackles Fo	r Loss			1.0;	Four Tin	nes: Last	at Aubur	n, 9/17/22		
Sacks										
Forced Fumbles										

ANTE.	AMIN VANOVER
	Defensive End 6-4 264
385	Sophomore
1	Newark, N.J./St. Joseph's
	Major: Division of Undergraduate Studies

» suss

Season: Has appeared in seven games...Owns nine tackles, a half tackle for loss and three pass breakups.

at Purdue (9/1): Made two tackles (1 solo) and added a half tackle for loss. Ohio (9/10): Tallied two tackles (1 solo)...Added his first career pass breakup. at Auburn (9/17): Broke up a pass. Central Michigan (9/24): Broke up a pass. Northwestern (10/1): Assisted on a tackle. at Michigan (10/15): Assisted on two tackles. Minnesota (10/22): Picked up two solo tackles.

» 2022 GAME-BY-GAME

Tackles (Solo-Assisted-Total)

at Purdue 1-1-2; Ohio 1-1-2; Auburn 0-0-0; Central Michigan 0-0-0; Northwestern 0-1-1; at Michigan 0-2-2; Minnesota 2-0-2.

» VANOVER'S CAREER STATISTICS & GAME HIGHS

	UA-A	TK	FF	FR	I	PBU	SACK	TFL
2020	3-0	3	-	-	-	-	-	-
2021	2-2	4	-	-	-	-	-	1.0-7
2022	4-5	9	-	-	-	3	-	0.5-2
CAREER	9-7	16	-	-	-	3	-	1.5-9
Tackles						3;	vs. Arkans	sas, 1/1/22
Tackles Fo	r Loss					1.0;	vs. Arkans	sas, 1/1/22
Pass Breal	kups		1;	Three Tir	nes: La	st: Centra	l Michiga	n, 9/24/22
	-						-	

CHRISTIAN **VEILLEUX** Quarterback | 6-4 | 200 **Redshirt Freshman** Orange, N.J./DePaul Catholic Major: Division of Undergraduate Studies

» 2022

18

Season: Has appeared in two games.

Ohio (9/10): Completed 6-of-7 passes for 37 yards. at Auburn (9/17): Recorded a 3-yard rush.

» 2022 GAME-BY-GAME

Passing (Comp-Att-Yds-TD-INT)

at Purdue DNP; Ohio 6-7-37-0-0; at Auburn 0-1-0; Central Michigan DNP; Northwestern DNP; at Michigan DNP; Minnesota DNP.

Rushing (Carries-Yards-TD)

at Purdue DNP; Ohio 1-(-7)-0; at Auburn 1-3-0; Central Michigan DNP; Northwestern DNP; at Michigan DNP; Minnesota DNP.

» VEILLE	UX'S CAI	REER PA	SSING S	TATISTICS	8 GAME H	IIGHS				
	C-A	Yds.	%	TD-INT	YPG	LG				
2021	16-26	238	61.5	3-0	119.0	67				
2022	6-8	37	85.7	0-0	18.5	13				
CAREER	22-34	275	64.7	3-0	68.8	67				
	•									
Touchdow	n Passes				. 3; Rutgers, 1	1/20/21				
Long Pass										
200-yard p	200-yard passing games 1; Rutgers (235), 11/20/21									

» VEILLEUX'S CAREER STATISTICS & GAME HIGHS

	AttYds.	Avg.	TD	LG	RecYds.	Avg.	TD	LG
2021	12-39	3.3	-	14	-	-	-	-
2022	2-(-4)	-2.0	-	-	-	-	-	-
CAREER	14-35	2.5	-	14	-	-	-	-
Rushing A	Attempts				1	10; Rutge	ers, 11/	/20/21

2022

2022 PENN STATE FOOTBALL 49



Offensive Line | 6-5 | 301 **Redshirt Junior** Robbinsville, N. I. /The Hun School Major: Communication Arts & Sciences

CAEDAN WALLACE

» 2022

Season: Started seven games at right tackle...Named the coaching staff's Offensive Player of the Game following Auburn (9/17).

at Purdue (9/1): Helped Penn State gain 406 yards, including 308 through the air. Ohio (9/10): Aided the Penn State offense gain 572 yards...Nittany Lion freshmen (true and redshirt) combined for 423 of the 572 yards (74 percent)...Blocked for Sean Clifford, Drew Allar and Christian Veilleux, who combined for 338 passing yards...Paved way for the Nittany Lions to gain 234 yards rushing, including touchdown runs of 44 and 70 yards, both by Nicholas Singleton. at Auburn (9/17): Assisted the Nittany Lion offense in netting 477 yards of offense in the road victory...Helped Penn State finish with 245 yards rushing...Paved the way for five Nittany Lion rushing touchdowns...Prior to the five rushing touchdowns, Auburn had allowed just one rushing score in its last seven games dating back to 2021...Blocked for the freshmen tandem of Singleton and Kaytron Allen, who each had two rushing scores...Singleton had runs of 54 and 53 yards. Central Michigan (9/24): Penn State totaled 403 yards of offense in the win...Helped Clifford account for four touchdowns (3 passing, 1 rushing)... Paved way for Allen's 111 yards on the ground and one touchdown. Northwestern (10/1): Penn State totaled 360 yards of offense including 220 yards on the ground. at Michigan (10/15): Sean Clifford recorded 74 yards on the ground, including a career-best 62-yard run. Minnesota (10/22): Helped pave the way for Nicholas Singleton (79 yards) and Kaytron Allen (77 yards) who both topped 75 rushing yards in the game... Also pass blocked for Sean Clifford, who set his season high in passing vards.

HARRISON WALLACE III

Wide Receiver | 6-1 | 190 Redshirt Freshman Parkersburg, W.V./Pike Road Major: Division of Undergraduate Studies

» 2022

Season: Has appeared in seven games at wide receiver.

Ohio (9/10): Made four receptions for 35 yards...The four catches were the firsts of his career. Central Michigan (9/24): Tallied two grabs for a career-high 39 yards, including a long catch of 26 yards. Northwestern (10/1): Made a 12-yard reception. at Michigan (10/15): Hauled in a 48yard pass in the third quarter...Finished with a career-best 57 yards on two catches. Minnesota (10/22): Caught one pass for 17 yards.

» 2022 GAME-BY-GAME

Receiving (Receptions-Yards-TD)

at Purdue 0-0-0; Ohio 4-35-0; at Auburn 0-0-0; Central Michigan 2-39-0; Northwestern 1-12-0; at Michigan 2-57-0; Minnesota 1-17-0.

	AttYds.	Avg.	TD	LG	RecYds.	Avg.	TD	LG
2021	-	-	-	-	-	-	-	-
2022	-	-	-	-	10-160	16	-	48
CAREER	-	-	-	-	10-160	16	-	48
Receiving	Yards					nt Michig	, jan 10/	15/22



TYLER WARREN Tight End | 6-6 | 256 Sophomore

Mechanicsville, Va./Atlee Major: Advertising and Public Relations

» 2022

Season: Appeared in six games, with three starts, at tight end... Has five receptions for 77 yards and a touchdown this season.

at Purdue (9/1): Made three receptions for 23 yards with a long reception of 15 yards...Had a key 15-yard reception to set up a gamewinning touchdown late in the fourth quarter. Ohio (9/10): Tallied a 16yard reception. Minnesota (10/22): Hauled in one 38-yard touchdown that became the longest reception of his career and set his career high in receiving yards in a game.

» 2022 GAME-BY-GAME

Receivina (Receptions-Yards-TD)

at Purdue 3-23-0; Ohio 1-16-0; at Auburn 0-0-0; Central Michigan 0-0-0; Northwestern DNP; at Michigan 0-0-0; Minnesota 1-38-1.

» WARREN'S CAREER STATISTICS & GAME HIGHS												
	AttYds.	Avg.	TD	LG	RecYds.	Avg.	TD	LG				
2021	6-6	1.0	2	4	5-61	12.2	1	29				
2022	-	-	-	-	5-77	9.8 1 3						
CAREER	6-6	1.0	2	2 4 10-138 13.8 2								
Receiving Receiving	y Yards 1 Touchdown	s				Minneso Minneso	ots, 10/ ota, 10/	22/22 22/22				
Rushing Y	/ards				1; Twice: La	. 3 Villan	ova, 9/	25/2				
-												

PARKER **WASHINGTON**

Wide Receiver | 5-10 | 212 Sophomore Sugar Land, Texas/William B. Travis Major: Recreation, Parks & Tourism Management

» CAREER NOTES & RECORDS

Career: Has caught a pass in all 29 games of his career...Owns 130 career receptions, ranking 12th all-time at Penn State...Has recorded 1,697 career receiving yards, good for 18th in program history.

» 2022

Awards: Named to the Biletnikoff Award and Earl Campbell Tyler Rose Award watch lists...Tabbed preseason All-Big Ten first team by Pro Football Focus.

Season: Has appeared in seven games, making five starts at wide receiver...Has been Penn State's primary punt returner...Owns 30 grabs for 388 yards...Has returned 11 punts for 74 yards, with a long return of 30 yards.

at Purdue (9/1): Tallied two receptions for 30 yards, including a long catch of 20 yards...Added a 4-yard rush...Handled punt return duties and had a long return of 10 yards. Ohio (9/10): Made four receptions for 60 yards...Had a long reception of 34 yards...Had four punt returns for 46 yards...Recorded a career long return of 30 yards. at Auburn (9/17): Made four catches for 58 yards with a long reception of 26 yards. Central Michigan (9/24): Led the team with six receptions for 64 yards, including a long catch of 27 yards in the first quarter...Also added a 20-yard grab in the third quarter...Returned two punts for 19 yards. Northwestern (10/1): Recorded 73 yards on four receptions...Made a 43-yard grab in the third quarter...Had a 12-yard punt return. at Michigan (10/15): Hauled in three passes for 33 yards. Minnesota (10/22): Caught seven passes for 70 yards and a touchdown... His first score of the season came on a 35-yard jump ball from Sean Clifford.

» 2022 GAME-BY-GAME

ШЦ

Rushing (Carries-Yards-TD)

at Purdue 1-4-0; Ohio 0-0-0; at Auburn 0-0-0; Central Michigan 0-0-0; Northwestern 0-0-0; at Michigan 0-0-0; Minnesota 0-0-0.

Receiving (Receptions-Yards-TD)

at Purdue 2-30-0; Ohio 4-60-0; at Auburn 4-58-0; Central Michigan 6-64-0; Northwestern 4-73-0; at Michigan 3-33-0; Minnesota 7-70-1.

» WASHINGTON'S CAREER STATISTICS & GAME HIGHS

	AttYds.	Avg.	TD	LG	RecYds.	Avg.	TD	LG		
2020	-	-	-	-	36-489	13.6	6	49		
2021	2-12	6.0	-	6	64-820	12.8	4	67		
2022	1-4	4.0	-	- 4 30-388 12.9 1						
CAREER	3-16	5.3	- 6 130-1,697 13.1 11							
Receiving Receiving Longest R 20-yard R	Yards Touchdown eception eceptions	s	· · · · · · · · · · · · · · · · · · ·	2;1	Twice: Last: at 14 'hree Times: La 67 yarc 26; Last: 2; Last: a	8; Villan st: Villan ls; Villan Minnesc	iova, 9/ iova, 9/ iova, 9/ iova, 9/ ota, 10/	/25/21 /25/21 /25/21 /22/22		
Rushing Attempts										

» WASHINGTON'S CAREER RETURN STATISTICS & GAME HIGHS											
	KR-Yds.	Avg.	TD	LG	PR-Yds.	Avg.	TD	LG			
2020	5-100	20.0	-	25	-						
2021	-	-	-	-	2-23 11.5 -						
2022	-	-	-	-	10-72 7.2 -						
CAREER	5-100	20.0	-	25	12-97	8.1	-	30			
Kick Retur Long Kick Punt Retu Punt Retu	n Yards Return rns rn Yards					1; Maryl rds; Illin 4; (46; (and, 11 ois, 12/)hio, 9/)hio, 9/	1/7/20 '19/20 '10/22 '10/22			

ZAKEE WHEATLEY



Safety | 6-2 | 193 Redshirt Freshman Crofton, Md./Archbishop Spalding Major: Division of Undergraduate Studies

» 2022

З

Season: Appeared in seven games...Has a hand in three takeaways (2 interceptions, 1 forced fumble)...Owns 18 tackles (14 solo).

at Purdue (9/1): Forced his first career fumble, late in the first half that halted a Purdue scoring drive...Added two solo tackles. Ohio (9/10): Assisted on a tackle. at Auburn (9/17): Recorded his first career interception in the first quarter...Added two tackles. Central Michigan (9/24): Intercepted a pass for the second-straight game, this one in the first quarter and returned it 34 yards...Had a career-high five tackles (4 solo). Northwestern (10/1): Made three solo stops. at Michigan (10/15): Racked up four tackles (3 solo). Minnesota (10/22): Picked up one solo tackle.

» 2022 GAME-BY-GAME

Tackles (Solo-Assisted-Total)

at Purdue 2-0-2; Ohio 0-1-1; at Auburn 1-1-2; Central Michigan 4-1-5; Northwestern 3-0-3; at Michigan 3-1-4; Minnesota 1-0-1.

» WHEA:	» WHEATLEY'S CAREER STATISTICS & GAME HIGHS											
	UA-A	TK	FF	FR	1	PBU	SACK	TFL				
2021	1-1	2	-	-	-	-	-	-				
2022	14-4	18	1	-	2	-	-	-				
CAREER	15-5	20	1	-	2	-	-	-				
Tackles						5; Centra	l Michiga	n, 9/24/22				
Forced Fu	mbles						1; at Purd	ue, 9/1/22				
Intercepti	ons			1: Tv	wice: La	ist Centra	l Michiga	n, 9/24/22				



JAKE WILSON Defensive End | 6-3 | 249 Redshirt Sophomore Nazareth, Pa./Nazareth Major: Electrical Engineering qЦ

» 2022

Season: Has appeared in seven games, primarily on special teams.

Ohio (9/10): Recorded a quarterback hurry.

» 2022 GAME-BY-GAME

Tackles (Solo-Assisted-Total)

at Purdue 0-0-0; Ohio 0-0-0; at Auburn 0-0-0; Central Michigan 0-0-0; Northwestern 0-0-0; at Michigan 0-0-0; Minnesota 0-0-0.

» WILSON'S CAREER STATISTICS & GAME HIGHS										
	UA-A	TK	FF	FR	Т	PBU	SACK	TFL		
2022	-	-	-	-	-	-	-	-		
CAREER	-	-	-	-	-	-	-	-		

	MARQUIS WILSON
1110	Cornerback 5-11 180
0 1 1 A	Junior
2.06114	Windsor, Conn./Windsor
-21/2	Major: Criminology

» 2028

6

Season: Has appeared in seven games...Recorded 14 tackles (8 solo), a half tackle for loss and two pass breakups.

at Purdue (9/1): Tallied a solo tackle. Ohio (9/10): Made two tackles (1 solo)...Made a career-high two pass breakups. at Auburn (9/17): Tied for the team lead with six tackles (4 solo)...The six stops were a career high. Added a half tackle for loss. Central Michigan (9/24): Assisted on a tackle. Northwestern (10/1): Made two solo stops. Minnesota (10/22): Assisted on two tackles.

» 2022 GAME-BY-GAME

Tackles (Solo-Assisted-Total)

at Purdue 1-0-1; Ohio 1-1-2; at Auburn 4-2-6; Central Michigan 0-1-1; Northwestern 2-0-2; at Michigan 0-0-0; Minnesota 0-2-2.

» WILSON'S CAREER DEFENSIVE STATISTICS & GAME HIGHS											
	UA-A	TK	FF	FR	I	PBU	SACK	T	FL		
2019	11-7	18	3	1	2	-	-		-		
2020	8-5	13	-	-	-	2	-	0.5	5-0		
2021	3-3	6	-	-	-	1	-	1.0)-2		
2022	8-6	14	-	-	-	2	-	0.4	5-2		
CAREER	30-20	50	3	1	2	5	-	2.0)-4		
Tackles						6	at Aubu	ırn, 9/ [.]	17/22		
Tackles for Loss											
Forced Fu	mbles						2; Indian	a, 11/	16/19		
Fumble Recoveries											
Interceptions											
Longest Ir	nterceptio	n Retur	n		13 ya	rds; vs.	Memphi	is, 12/2	28/19		
Pass Brea	kups						2; 01	nio, 9/ ⁻	10/22		
» WILSO	N'S CAR	EER O	FFENS	IVE	STATIS	TICS	8 GAN	IE H	GHS		
	AttYds	. Avg	. TD	LG	Rec.	-Yds.	Avg.	TD	LG		
2021	-	-	-	-	3-	29	9.3	-	14		
2022	-	-	-	-		-	-	-	-		
CAREER	-	-	-	-	3-	29	9.3	-	14		
Receiving	Receptions										



KEVIN WINSTON JR.

Freshman Columbia, Md./DeMatha Catholic Major: Division of Undergraduate Studies

Safety | 6-2 | 199

» 2022

Season: Has appeared in six games.

Ohio (9/10): Made three tackles (2 solo). Central Michigan (9/24): Tallied two stops. at Michigan (10/15): Recorded two tackles.

» 2022 GAME-BY-GAME

Tackles (Solo-Assisted-Total)

at Purdue DNP; Ohio 2-1-3; at Auburn 0-0-0; Central Michigan 1-1-2; Northwestern 0-0-0; at Michigan 1-1-2; Minnesota 0-0-0.

» WINST	'UN'S C/	AREEL	I STA	ristic	5 8 G	AME	lighs	
	UA-A	TK	FF	FR	I	PBU	SACK	TFL
2022	4-3	7	-	-	-	-	-	-
CAREER	4-3	7	-	-	-	-	-	-

	SAL WORMLEY	77
66	Offensive Line 6-3 302	
	Redshirt Junior Newark, N.J./Smyrna (Del.)	
	Major: Journalism	

» 2022

Season: Has started seven games at right guard...Named the coaching staff's Offensive Player of the Game twice (Auburn -9/17; Northwestern - 10/1).

at Purdue (9/1): Helped Penn State gain 406 yards, including 308 through the air. Ohio (9/10): Aided the Penn State offense gain 572 yards...Nittany Lion freshmen (true and redshirt) combined for 423 of the 572 yards (74 percent)...Blocked for Sean Clifford, Drew Allar and Christian Veilleux, who combined for 338 passing yards...Paved way for the Nittany Lions to gain 234 yards rushing, including touchdown runs of 44 and 70 yards, both by Nicholas Singleton. at Auburn (9/17): Assisted the Nittany Lion offense in netting 477 yards of offense in the road victory... Helped Penn State finish with 245 yards rushing...Paved the way for five Nittany Lion rushing touchdowns...Prior to the five rushing touchdowns, Auburn had allowed just one rushing score in its last seven games dating back to 2021...Blocked for the freshmen tandem of Singleton and Kaytron Allen, who each had two rushing scores...Singleton had runs of 54 and 53 yards. Central Michigan (9/24): Penn State totaled 403 yards of offense in the win...Helped Clifford account for four touchdowns (3 passing, 1 rushing)...Paved way for Allen's 111 yards on the ground and one touchdown. Northwestern (10/1): Penn State totaled 360 yards of offense including 220 yards on the ground. at Michigan (10/15): Sean Clifford recorded 74 yards on the ground, including a career-best 62-yard run. Minnesota (10/22): Helped pave the way for Nicholas Singleton (79 yards) and Kaytron Allen (77 yards) who both topped 75 rushing yards in the game...Also pass blocked for Sean Clifford, who set his season high in passing yards in the game.



21

Linebacker | 6-2 | 218 Freshman

KEON WYLIE

Philadelphia, Pa./Imhotep Charter Major: Division of Undergraduate Studies 32

» 2022

Season: Has appeared in one game.

- » 2022 GAME-BY-GAME
- Tackles (Solo-Assisted-Total)

at Purdue DNP; Ohio DNP; at Auburn DNP; Central Michigan 0-0-0; Northwestern DNP; at Michigan DNP; Minnesota DNP.

» WYLIE'S CAREER STATISTICS & GAME HIGHS											
	UA-A	TK	FF	FR	I	PBU	SACK	TFL			
2022	-	-	-	-	-	-	-	-			
CAREER	-	-	-	-	-	-	-	-			



2022 RESULTS & STATISTICS

	Date	Opponent		Score	Att.
*	09/01/2022	at Purdue	W	35-31	57307
	09/10/2022	Ohio	w	46-10	107306
	09/17/2022	at Auburn	w	41-12	87451
	09/24/2022	Central Mich.	w	33-14	106624
*	10/01/2022	Northwestern	w	17-7	105524
*	10/15/2022	at Michigan	L	17-41	110812
*	10/22/2022	Minnesota	w	45-17	109813

Game Records

Record	Overall	Home	Away	Neutral
ALL GAMES	6-1	4-0	2-1	0-0
CONFERENCE	3-1	2-0	1-1	0-0
NON-CONFERENCE	3-0	2-0	1-0	0-0

Team Statistics

Rus	hing	

Player	gp	att	gain	loss	net	avg	td	lg	avg/g
Nicholas Singleton	7	82	581	20	561	6.8	7	70	80.1
Kaytron Allen	7	78	401	5	396	5.1	4	37	56.6
Sean Clifford	7	32	175	34	141	4.4	4	62	20.1
Keyvone Lee	5	25	96	2	94	3.8	0	12	18.8
Devyn Ford	4	7	40	3	37	5.3	0	30	9.3
Tank Smith	3	6	29	2	27	4.5	0	10	9.0
Omari Evans	7	1	7	0	7	7.0	0	7	1.0
Parker Washington	7	1	4	0	4	4.0	0	4	0.6
Drew Allar	6	8	21	19	2	0.3	0	8	0.3
Christian Veilleux	2	2	3	7	-4	-2.0	0	3	-2.0
Team	7	8	0	16	-16	-2.0	0	0	-2.3
Total	7	251	1357	108	1249	5.0	15	70	178.4
Opponents	7	236	1156	175	981	4.2	8	67	140.1

Passing

Player	gp	effic	comp-att-int	pct	yds	td	lg	avg/g
Sean Clifford	7	146.1	115-187-3	61.5	1445	13	67	206.4
Drew Allar	6	136.0	18-31-0	58.1	209	2	32	34.8
Christian Veilleux	2	113.9	6-8-0	75.0	37	0	13	18.5
KeAndre Lambert-Smith	6	310.0	1-1-0	100.0	25	0	25	4.2
Total	7	144.3	140-227-3	61.7	1716	15	67	245.1
Opponents	7	103.2	138-272-7	50.7	1630	6	49	232.9

Receiving

Player	gp	no.	yds	avg	td	lg	avg/g
Parker Washington	7	30	388	12.9	1	43	55.4
Mitchell Tinsley	7	28	340	12.1	4	34	48.6
Brenton Strange	7	17	245	14.4	4	67	35.0
Harrison Wallace III	7	10	160	16.0	0	48	22.9
KeAndre Lambert-Smith	6	9	104	11.6	1	29	17.3
Theo Johnson	5	7	94	13.4	1	25	18.8
Kaytron Allen	7	7	52	7.4	0	22	7.4
Tyler Warren	6	5	77	15.4	1	38	12.8
Devyn Ford	4	5	31	6.2	0	12	7.8
Nicholas Singleton	7	5	39	7.8	0	22	5.6
Liam Clifford	6	3	31	10.3	0	20	5.2
Keyvone Lee	5	3	23	7.7	1	10	4.6
Kaden Saunders	2	2	21	10.5	0	13	10.5
Omari Evans	7	2	30	15.0	1	32	4.3
Jaden Dottin	1	2	14	7.0	0	9	14.0
Malick Meiga	7	2	12	6.0	0	6	1.7
Khalil Dinkins	4	1	28	28.0	1	28	7.0
Tank Smith	3	1	2	2.0	0	2	0.7
Sean Clifford	7	1	25	25.0	0	25	3.6
Total	7	140	1716	12.3	15	67	245.1
Opponents	7	138	1630	11.8	6	49	232.9

	PSU	OPP
First Downs	146	141
Rushing	54	58
Passing	81	71
Penalty	11	12
Rushing Yardage	1249	981
Rushing attempts	251	236
Average per rush	5.0	4.2
Average per game	178.4	140.1
TDs Rushing	15	8
Passing Yardage	1716	1630
Comp-Att-Int	140-227-3	138-272-7
Average per pass	7.6	6.0
Average per catch	12.3	11.8
Average per game	245.1	232.9
TDs Passing	15	6
Total offense	2965	2611
Average per play	6.2	5.1
Average per game	423.6	373.0
Kick returns: #-Yards	13-232	19-330
Punt returns: #-Yards	12-75	7-34
Int returns: #-Yards	7-173	3-109
Fumbles-Lost	6-4	12-7
Penalties-Yards	39-361	46-391
Punts-Avg	30-44.2	36-40.8
Time of possession / game	29:39	30:21
3rd-down conversion	31/88	36/107
4rd-down conversion	10/17	11/19
PAT-attempts	(28-30) 93%	(13-13) 100%
2-point conversion-attempts	(0-1) 0%	(1-2) 50%

Interceptions

Player	no.	yds	avg	td	lg
Ji'Ayir Brown	3	92	30.7	0	35
Zakee Wheatley	2	34	17.0	0	34
Johnny Dixon	1	0	0.0	0	0
Curtis Jacobs	1	47	47.0	1	47
Total	7	173	24.7	1	47
Opponents	3	109	36.3	1	72

2022 PENN STATE FOOTBALL 52

no. yds avg lg tb fc i20 50+ blk

2022 RESULTS & STATISTICS

Field Goals										Puntina
Player	fg	pct.	01-19	20-29	30-39	40-49	50-99	lg	blk	Player
Jake Pinegar	6-8	75.0	0-0	3-3	1-2	2-3	0-0	48	0	Barney Ar
Sander Sahaydak	0-1	0.0	0-0	0-0	0-0	0-0	0-1	0	0	Total
Opponents	9-9	100.0	0-0	5-5	4-4	0-0	0-0	37	0	Opponen

				PAT					
Player	td	fg	kick	rush	rcv	pass	dxp	saf	pts
Jake Pinegar	-	6-8	28-30	-	-	-	-	-	46
Nicholas Singleton	7	-	-	-	-	-	-	-	42
Sean Clifford	4	-	-	-	-	-	-	-	24
Brenton Strange	4	-	-	-	-	-	-	-	24
Mitchell Tinsley	4	-	-	-	-	-	-	-	24
Kaytron Allen	4	-	-	-	-	-	-	-	24
Curtis Jacobs	1	-	-	-	-	-	-	-	6
KeAndre Lambert-Smith	1	-	-	-	-	-	-	-	6
Keyvone Lee	1	-	-	-	-	-	-	-	6
Parker Washington	1	-	-	-	-	-	-	-	6
Theo Johnson	1	-	-	-	-	-	-	-	6
Tyler Warren	1	-	-	-	-	-	-	-	6
Khalil Dinkins	1	-	-	-	-	-	-	-	6
Omari Evans	1	-	-	-	-	-	-	-	6
Total	31	6-9	28-30	0	0	0	0	1	234
Opponents	15	9-9	13-13	0	1	1	0	0	132

Score by Periods

Team	1st	2nd	3rd	4th	от	тот
Penn St.	42	85	61	46	0	234
Opponents	15	48	36	33	0	132
FG Sequence						

Team Name	Penn St.	Opponents
Ohio	(25),42	(21)
Auburn	(48),(22)	(31),(22)
Central Mich.	56,38	
Northwestern	(38)	
Michigan	(27)	(29),(24),(23),(37)
Purdue		(36)

Numbers in (parentheses) indicate field goal was made

Kickoffs

Player	no.	yds	avg	tb	ob	retn	net	ydin
Gabe Nwosu	18	1138	63.2	7	1			
Jake Pinegar	15	961	64.1	10	0			
Sander Sahaydak	11	680	61.8	2	1			
Total	44	2779	63.2	19	2	19	41.6	23
Opponents	31	1870	60.3	11	1	13	41	24

Player	no.	yc	15		avg		Ig	τι		TC	12	-	50		DIK
Barney Amor	30	1327		44		_	52	1		1	15		8		0
Total	30	1327			1.2		52	1		.1	15		8		0
Opponents	36	1469		40).8		55	1	1	.0	7	4	4		1
Dunt Deturne															
Punt Returns						_									
Player					no.	_	yds			avg		td			g
Parker Washington				11			74		6.7			0		30	
Marquis Wilson				1		_	1		1.0			0		1	
Total				12	2	_	75		6.3			0		30	
Opponents				7			34		4.9			0		14	
Kick Returns															
Player							yds			21/0		to	4		g
				11		21			19.1	avg		0	1	30	y
Nicholas Singleton				1		6	.0		5.0			0		50 6	
Daequan Hardy Omari Evans				1		o 16			5.0 16.0			0			
				13										16	
Total						23			17.8			0		30	
Opponents				19		33	0		17.4	•		0		24	
All Purpose															
Player		g	r	ush	rc	v	pr	k	r	ir	•	tota		av	g/g
Nicholas Singleton		7	56		39	-	0	21	_	0		10		115.	
Parker Washington		7	4		388		74	0	-	0		66		66.6	
Kaytron Allen		7	39	6	52		0	0		0	-	48		64.0	
Mitchell Tinsley		7	0		340		0	0		0	-	40	-	48.6	
Brenton Strange		7	0		245		0	0		0		45		35.0	
Sean Clifford		7	14	1	25		0	0		0		66	-	23.7	
Harrison Wallace III		7	0	-	160		0	0		0		60		22.9	
Keyvone Lee					23		0	0		0		17		23.4	
	one Lee dre Lambert-Smith				104		0	0		0		04		17.3	
Theo Johnson		6 5	0		94		0	0		0		4		18.8	
Ji'Ayir Brown		7	0		0		0	0		92	9			13.1	
Tyler Warren		6	0		77		0	0		0		7		12.8	
Devyn Ford		4	37		31		0	0		0	6			17.0	
Omari Evans		7	7		30		0	16		0	5		-	7.6	
Curtis Jacobs		7	0		0		0	0		47	4			6.7	
Zakee Wheatley		7	0		0		0	0		34		4		4.9	
Liam Clifford		6	0		31		0	0		0	3			5.2	
Tank Smith		3	27		2		0	0		0	2			9.7	
Khalil Dinkins		4	0		28		0	0		0	2			7.0	
Kaden Saunders		2	0		21		0	0		0	2			10.5	
Jaden Dottin		1	0		14		0	0		0	1			14.0	
Malick Meiga		7	0		12		0	0		0	1			1.7	
Daequan Hardy		7	0		0		0	6		0	6			0.9	
Drew Allar		6	2		0		0	0		0	2			0.3	
Marquis Wilson		7	0		0		1	0		0	1			0.1	
Christian Veilleux		2	-4		0		0	0		0	-4		-	-2.0	
Total		7	12	49	171	6	75	23	2	173	3 3	445		492.	.1
Opponents		7	98	1	163	0	34	33	0	109) 3	084		440.	.6
Total Offense						-		-			-		_		
Player			g	- ·	lays	-	rush		pas	s		tal	-	avg	/g
Sean Clifford			7	219	9	-	.41	-	445		1586)		26.6	
Nicholas Singleton			7	82			61	0			561		1	0.1	
Kaytron Allen			7	78			96	0			396			6.6	
Drew Allar			6	39		2			09		211			5.2	
Keyvone Lee			5	25			4	0			94			8.8	
Devyn Ford			4	7			7	0			37			.3	
Christian Veilleux			2 3	10			4	3			33			6.5	
Tank Smith							7	0			27		9.		
	Andre Lambert-Smith					0		2			25		4.		
Omari Evans			7	1		7		0			7		1.		
Parker Washington			7	1	_	4		0			4	_	0.		
Total			7	47			.249		716	-	296			23.6	
Opponents			7	50	8	9	81	1	630		261	1	3	73.0	

2022 RESULTS & STATISTICS

				Та	ckles		Sacks	Pass	defen	se	Fumbles	blk	d
##	Player	gp	ua	а	tot	tfl/yds	no-yds	int-yds	brup	qbh	fr-yds f	f kick	saf
16	Ji'Ayir Brown	7	31	10	41	3.5-14	1-5	3-92	2	4	. 1		
23	Curtis Jacobs	7	19	17	36	3.5-12	1-5	1-47	1		2-0		
11	Abdul Carter	7	20	11	31	3.5-13	1.5-11		2		. 1		
43	Tyler Elsdon	7	15	10	25	2-4			1	1			
97	PJ Mustipher	7	13	10	23	1-0				1			
9	Joey Porter Jr.	7	16	5	21				11	1	1-0		
0	Jonathan Sutherland	7	10	10	20	1-7	1-7		1	1	1-0		
7	Jaylen Reed	7	14	6	20				2	1			
41	Kobe King	7	8	10	18				2				
6	Zakee Wheatley	7	14	4	18			2-34		•	. 1		
4	Kalen King	7	12	4	16	1-2			10	1	1-1 1		
34	Dominic DeLuca	7	12	3	15	0.5-2				1		1	
44	Demeioun Robinson	6	8	6	14	3.5-14	1-9		2	3	1-0 1		
2	Keaton Ellis	7	9	5	14				6				
8	Marquis Wilson	7	8	6	14	0.5-2			2				
20	Adisa Isaac	7	5	9	14	5-16	1-7			5			
25	Daequan Hardy	7	8	4	12	0.5-1	0.5-1		3		. 1		
33	Dani Dennis-Sutton	7	9	1	10	3-21	3-21		1	2			
56	Amin Vanover	7	4	5	9	0.5-2			3	2			
3	Johnny Dixon	7	5	3	8	2.5-17	2-15	1-0	6	1			
46	Nick Tarburton	7	5	3	8	2-6	1-5			1	1-0 1		
91	Dvon Ellies	7	3	4	7					1	. 1		
21	Kevin Winston	6	4	3	7								
52	Jordan van den Berg	7	2	4	6	1-3	1-3			2			
51	Hakeem Beamon	7	1	5	6	2.5-7			3	1			
42	Jamari Buddin	5	3	2	5	1-1							
99	Coziah Izzard	3	2	2	4	2-9	1-5			•			
39	Robbie Dwyer	6	2	1	3								
5	Cam Miller	4	1	2	3								
29	Sebastian Costantini	7	3		3	•	•			•			
45	Charlie Katshir	2	2		2	1-5	•			•			
86	Brenton Strange	7	1		1								
84	Theo Johnson	5	1		1	•	•			•			
28	Devyn Ford	4	1		1	•	•			•			
48	Cody Romano	3	1		1	•	•			•			
99	Gabe Nwosu	7	1		1								
80	Malick Meiga	7	1		1	•	•			•			
28	Zane Durant	6		1	1								
18	Davon Townley	4		1	1								
90	Rodney McGraw	3		1	1								
94	Jake Wilson	7		•	•					1			
	Totals	7	274	168	442	41-158	15-94	7-173	58	30	7-1 8	1	1
	Opponents	7	277	186	463	29-96	9-56	3-109	22	22	4-0 6	1	0

S	CC	IRI	NG	SUN	/MA]	RY
_				<u> </u>		

5	GU	KINI	550	IMM	ARY							
	Play	rs Yds	Time	Result	Qtr.	Scoring Play	Play	s Yds	Time	Result	Qtr.	Scoring Play
	PUR	DUE (5)					MIN	NESOTA	(7)			
	12	79	5:23	TD	2	Tinsley 12 yd pass from Clifford (Pinegar kick)	9	51	3:02	FG	1	Pinegar 41-yd field goal
	8	43	4:30	TD	2	Clifford 2 yd rush (Pinegar kick)	7	76	2:55	TD	2	Warren 38 yd pass from Clifford (Pinegar kick)
	2	82	0:28	TD	2	Strange 67 yd pass from Clifford (Pinegar kick)	8	86	3:05	TD	2	Johnson 18 yd pass from Clifford (Pinegar kick)
	4	55	1:20	TD	4	Lambert-Smith 29 yd pass from Clifford (Pinegar kick)	4	64	1:06	TD	3	Washington 35 yd pass from Clifford (Pinegar kick)
	8	80	1:25	TD	4	Lee 10 yd pass from Clifford (Pinegar kick)	7	55	2:37	TD	3	Singleton 16 yd run (Pinegar kick)
							11	67	4:39	TD	3	Tinsley 20 yd pass from Clifford (Pinegar kick)
	OHI	0 (8)					3	40	1:27	TD	4	Singleton 30 yd run (Pinegar kick)
	12	77	5:51	TD	1	Clifford 1 yd rush (Pinegar kick)						
	1	85	0:30	TD	1	Singleton 70 yd rush (Pinegar kick)						
	-	-	-	SAF	2	Safety (Fumble recovered in end zone)						
	10	49	4:00	FG	2	Pinegar 25 yd field goal						
	8	78	1:14	TD	2	Tinsley 12 yd pass from Clifford (Pinegar kick)						
	5	70	2:08	TD	3	Evans 32 yd pass from Allar (Pinegar kick)						
	3	52	1:15	TD	3	Singleton 44 yd rush (Pinegar kick)						
	9	55	4:00	TD	4	Dinkins, Kh. 28 yd pass from Allar (Pinegar kick missed)						
	AUB	URN (7)										
	9	75	3:59	TD	1	Clifford 7 yd rush (Pinegar kick)						
	11	68	5:06	TD	2	Allen 3 yd rush (Pinegar kick)						
	3	58	1:07	TD	3	Singleton 1 yd rush (Pinegar kick)						
	4	-1	1:09	FG	3	Pinegar 48 yd field goal						
	6	48	3:07	TD	3	Allen 6 yd rush (Pinegar kick)						
	4	75	2:24	TD	4	Singleton 54 yd rush (Pinegar kick)						
	9	65	5:47	FG	4	Pinegar 22 yd field goal						
	CEN	TRAL MI	CHIGAN	1 (5)								
	9	59	4:56	TD	1	Tinsley 5 yd pass from Clifford (Pinegar kick)						
	3	15	1:11	TD	1	Strange 4 yd pass from Clifford (Pinegar kick)						
	5	34	1:38	TD	2	Allen 14 yd rush (Pinegar kick)						
	2	7	0:45	TD	3	Strange 3 yd pass from Clifford (Pinegar kick blocked)						
	4	52	1:22	TD	4	Clifford 1 yd rush (Pass failed)						
	NOR	THWEST	FRN (3)								
	5	60	1:44	, TD	1	Strange 20 yd pass from Clifford (Pinegar kick)						
	7	45	3:47	TD	2	Singleton 2 yd rush (Pinegar kick)						
	7	54	2:41	FG	4	Pinegar 38 yd field goal						
	міс	HIGAN (3	3									
	7	75	2:18	TD	2	Allen 1 yd rush (Pinegar kick)						
	-	47	-	TD	2	Jacobs 47 yd interception return (Pinegar kick)						
	9	70	1:38	FG	3	Pinegar 27 yd field goal						

RED ZONE RECAP

		PENN STATE				OPPONENT	
Opponent	Scores/Chances	Result	Pct.	Opponent	Scores/Chances	Result	Pct.
at Purdue	3/3	3 TD	100%	at Purdue	4/4	3 TD, 1 FG	100%
Ohio	3/3	2 TD, 1 FG	100%	Ohio	2/2	1 TD, 1 FG	100%
at Auburn	5/5	4 TD, 1 FG	100%	at Auburn	2/4	2 FG, 1 INT, 1 TO on Downs	50%
Central Michigan	5/6	5 TD, 1 Missed FG	83%	Central Michigan	2/4	2 TD, 1 Fumble, 1 TO on Downs	50%
Northwestern	3/3	2 TD, 1 FG	100%	Northwestern	0/1	1 TO on Downs	0%
at Michigan	2/2	1 TD, 1 FG	100%	at Michigan	6/6	2 TDs, 4 FGs	100%
Minnesota	3/3	3 TD	100%	Minnesota	3/4	2 TDs, 1 FG	75%
TOTAL	24/25	20 TD, 4 FG, 1 Missed FG	96%	TOTAL	19/25	10 TD, 9 FG, 1 INT, 1 Fumble, 3 TO on Downs	76%

PENN STATE GAME-BY-GAME

			Rushir	ng		I	Receivi	ing		Pas	ssing			Kic	k Re	tur	ns	Pur	nt Re	etu	rns	tot
Date	Opponent	no.	yds	td	lg	no.	yds	td	lg	cmp-att-int	yds	td	lg	no.	yds	td	lg	no.	yds	td	lg	off
09/01/2022	at Purdue	32	98	1	12	22	308	4	67	22-41-1	308	4	67	4	70	0	25	2	1	0	10	406
09/10/2022	Ohio	34	234	3	70	31	338	3	34	31-42-0	338	3	34	3	56	0	20	5	47	0	30	572
09/17/2022	at Auburn	39	245	5	54	17	232	0	34	17-23-0	232	0	34	1	30	0	30	0	0	0	0	477
09/24/2022	Central Mich.	32	166	2	37	24	237	3	29	24-39-0	237	3	29	1	19	0	19	2	19	0	14	403
10/01/2022	Northwestern	58	220	1	19	10	140	1	43	10-20-1	140	1	43	0	0	0	0	1	12	0	12	360
10/15/2022	at Michigan	22	111	1	62	12	157	0	48	12-29-0	157	0	48	4	57	0	19	0	0	0	0	268
10/22/2022	Minnesota	34	175	2	30	24	304	4	38	24-33-1	304	4	38	0	0	0	0	2	-4	0	0	479
Penn St.		251	1249	15	70	140	1716	15	67	140-227-3	1716	15	67	13	232	0	30	12	75	0	30	2965
Opponents		236	981	8	67	138	1630	6	49	138-272-7	1630	6	49	19	330	0	24	7	34	0	14	2611

Penn St. Averages

Games	Avg/ rush	Avg/ catch	Pass effic	KR avg	PR avg	All purpose avg/game	Total offense avg/game
7	5.0	12.3	144.3	17.8	6.3	492.1	423.6

			Т	ackle	s	Sacks	Fι	umble	Pass	Defei	nse	blkd	PAT a	ttemp	ts		off	
Date	Opponent	ua	а	total	tfl-yds	no-yds	ff	fr-yds	int-yds	qbh	brup	kick	kick	rush r	·cν	saf	t/o	pts
09/01/2022	at Purdue	43	8	51	3.0-21	2-17	1	1-0	0-0	1	16	0	5-5	0	0	0	7	35
09/10/2022	Ohio	29	30	59	5.0-16	1-5	0	0-0	0-0	5	9	0	5-6	0	0	1	0	46
09/17/2022	at Auburn	51	10	61	11.0-52	7-44	3	2-0	2-27	9	3	0	5-5	0	0	0	7	41
09/24/2022	Central Mich.	38	24	62	3.0-18	2-17	1	2-1	2-34	5	13	0	3-4	0	0	0	13	33
10/01/2022	Northwestern	30	18	48	5.0-16	1-5	1	2-0	1-30	3	10	0	2-2	0	0	0	14	17
10/15/2022	at Michigan	49	42	91	7.0-18	1-5	2	0-0	1-47	1	1	0	2-2	0	0	0	7	17
10/22/2022	Minnesota	34	36	70	7.0-17	1-1	0	0-0	1-35	6	6	1	6-6	0	0	0	7	45
Penn St.		274	168	442	41.0-158	15-94	8	7-1	7-173	30	58	1	28-30	0	0	1	55	234
Opponents	1	277	186	463	29.0-96	9-56	6	4-0	3-109	22	22	1	13-13	0	1	0	10	132

					Punt	ting					Field	d Goa	ls		Kic	koffs		
Date	Opponent	no.	yds	avg	long	blkd	tb	fc	50+	i20	md-att	long	blkd	no.	yds	avg	tb	ob
09/01/2022	at Purdue	8	375	46.9	52	0	1	5	4	3	0-0	0	0	6	383	63.8	3	0
09/10/2022	Ohio	3	147	49.0	52	0	0	0	2	2	1-2	25	0	8	500	62.5	2	0
09/17/2022	at Auburn	3	129	43.0	47	0	0	1	0	2	2-2	48	0	8	514	64.3	3	1
09/24/2022	Central Mich.	4	178	44.5	51	0	0	0	1	3	0-2	0	0	6	373	62.2	3	0
10/01/2022	Northwestern	5	200	40.0	48	0	0	3	0	4	1-1	38	0	4	256	64.0	3	0
10/15/2022	at Michigan	3	129	43.0	50	0	0	0	1	1	1-1	27	0	4	231	57.8	1	1
10/22/2022	Minnesota	4	169	42.3	48	0	0	2	0	0	1-1	41	0	8	522	65.3	4	0
Penn St.		30	1327	44.2	52	0	1	11	8	15	6-9	48	0	44	2779	63.2	19	2
Opponents		36	1469	40.8	55	1	1	10	4	7	9-9	37	0	31	1870	60.3	11	1

OPPONENT GAME-BY-GAME

			Rushir	ng		I	Receiv	ing		Pas	ssing			Kio	k Re	tur	ns	Pur	nt Re	etur	'ns	tot
Date	Opponent	no.	yds	td	lg	no.	yds	td	lg	cmp-att-int	yds	td	lg	no.	yds	td	lg	no.	yds	td	lg	off
09/01/2022	at Purdue	22	61	2	9	30	365	1	30	30-59-0	365	1	30	3	43	0	15	1	0	0	0	426
09/10/2022	Ohio	26	99	1	25	17	164	0	22	17-40-0	164	0	17	5	83	0	18	0	0	0	0	263
09/17/2022	at Auburn	36	119	0	28	21	296	1	43	21-38-2	296	1	43	4	78	0	24	2	20	0	14	415
09/24/2022	Central Mich.	23	88	0	18	29	275	2	25	29-52-2	275	2	25	2	35	0	20	2	9	0	12	363
10/01/2022	Northwestern	28	31	0	29	15	210	1	47	15-37-1	210	1	47	1	19	0	19	0	0	0	0	241
10/15/2022	at Michigan	55	418	4	67	17	145	0	35	17-24-1	145	0	35	2	33	0	17	2	5	0	5	563
10/22/2022	Minnesota	46	165	1	16	9	175	1	49	9-22-1	175	1	49	2	39	0	23	0	0	0	0	340
Opponents		236	981	8	67	138	1630	6	49	138-272-7	1630	6	49	19	330	0	24	7	34	0	14	2611
Penn St.		251	1249	15	70	140	1716	15	67	140-227-3	1716	15	67	13	232	0	30	12	75	0	30	2965

Opponents Averages

Games	Avg/ rush	Avg/ catch	Pass effic	KR avg	PR avg	All purpose avg/game	Total offense avg/game
7	4.2	11.8	103.2	17.4	4.9	440.6	373.0

			Т	ackle	s	Sacks	Fι	umble	Pass	Defei	nse	blkd	PAT a	ttemp	ots		off	1
Date	Opponent	ua	а	total	tfl-yds	no-yds	ff	fr-yds	int-yds	qbh	brup	kick	kick	rush	rcv	saf	t/o	pts
09/01/2022	at Purdue	44	18	62	3.0-9	1-6	0	0-0	1-72	8	6	0	4-4	0	0	0	7	31
09/10/2022	Ohio	50	28	78	8.0-44	5-35	0	0-0	0-0	1	2	0	1-1	0	0	0	0	10
09/17/2022	at Auburn	40	20	60	3.0-6	0-0	2	0-0	0-0	0	3	0	0-0	0	0	0	0	12
09/24/2022	Central Mich.	41	26	67	4.0-11	1-6	0	0-0	0-0	3	4	1	2-2	0	0	0	0	14
10/01/2022	Northwestern	47	34	81	5.0-10	0-0	4	4-0	1-0	3	2	0	1-1	0	0	0	0	7
10/15/2022	at Michigan	20	28	48	4.0-12	2-9	0	0-0	0-0	5	3	0	3-3	0	1	0	0	41
10/22/2022	Minnesota	35	32	67	2.0-4	0-0	0	0-0	1-37	2	2	0	2-2	0	0	0	3	17
Opponents	;	277	186	463	29.0-96	9-56	6	4-0	3-109	22	22	1	13-13	0	1	0	10	132
Penn St.		274	168	442	41.0-158	15-94	8	7-1	7-173	30	58	1	28-30	0	0	1	55	234

					Punt	ting					Field	l Goa	ls		Kickoffs			
Date	Opponent	no.	yds	avg	long	blkd	tb	fc	50+	i20	md-att	long	blkd	no.	yds	avg	tb	ob
09/01/2022	at Purdue	7	304	43.4	55	0	1	3	1	1	1-1	36	0	6	307	51.2	0	1
09/10/2022	Ohio	8	283	35.4	45	0	0	1	0	1	1-1	21	0	4	257	64.3	0	0
09/17/2022	at Auburn	3	126	42.0	46	0	0	2	0	0	2-2	31	0	4	249	62.3	2	0
09/24/2022	Central Mich.	4	178	44.5	47	0	0	1	0	1	0-0	0	0	3	192	64.0	1	0
10/01/2022	Northwestern	7	279	39.9	49	0	0	2	0	2	0-0	0	0	2	114	57.0	0	0
10/15/2022	at Michigan	0	0	0.0	0	0	0	0	0	0	4-4	37	0	9	556	61.8	5	0
10/22/2022	Minnesota	7	299	42.7	53	1	0	1	3	2	1-1	35	0	3	195	65.0	3	0
Opponents	;	36	1469	40.8	55	1	1	10	4	7	9-9	37	0	31	1870	60.3	11	1
Penn St.		30	1327	44.2	52	0	1	11	8	15	6-9	48	0	44	2779	63.2	19	2

INDIVIDUAL GAME-BY-GAME

RUSHING & RECEIVING

Rushing								
Player	No-Yds/TD	Purdue	Ohio	AUB	СМИ	NU	Mich	MINN
Nicholas Singleton	82-561/7	10-31/0	10-179/2	10-124/2	12-42/0	21-87/1	6-19/0	13-79/2
Kaytron Allen	78-396/4	8-31/0	6-23/0	9-52/2	13-111/1	21-86/0	6-16/1	15-77/0
Sean Clifford	32-141/4	4-2/1	8-14/1	6-15/1	5-23/1	3-13/0	6-74/0	-
Keyvone Lee	25-94/0	9-30/0	1-0/0	4-18/0	DNP	10-40/0	1-6/0	DNP
Drew Allar	8-2/0	-	5-11/0	-	16/0	DNP	23/0	-
Devyn Ford	7-37/0	-	-	7-37/0	-	DNP	DNP	DNP
Tank Smith	6-27/0	DNP	2-14/0	DNP	DNP	-	DNP	4-13/0
Christian Veilleux	24/0	DNP	17/0	1-3/0	DNP	DNP	DNP	DNP
Omari Evans	1-7/0	-	-	-	-	-	-	1-7/0
Parker Washington	1-4/0	1-4/0	-	-	-	-	-	-
Tyler Holzworth	1-0/0	DNP	1-0/0	DNP	DNP	DNP	DNP	DNP

Receiving

Player	No-Yds/TD	Purdue	Ohio	AUB	СМИ	NU	Mich	MINN
Parker Washington	30-388/1	2-30/0	4-60/0	4-58/0	6-64/0	4-73/0	3-33/0	7-70/1
Mitchell Tinsley	28-340/4	7-84/1	3-27/1	3-47/0	4-51/1	2-16/0	5-57/0	4-58/1
Brenton Strange	17-245/4	2-77/1	1-12/0	6-80/0	5-42/2	1-20/1	1-9/0	1-5/0
Harrison Wallace III	10-160/0	-	4-35/0	-	2-39/0	1-12/0	2-57/0	1-17/0
KeAndre Lambert-Smith	9-104/1	4-58/1	2-26/0	2-16/0	1-4/0	-	-	DNP
Theo Johnson	7-94/1	DNP	DNP	-	1-11/0	1-8/0	-	5-75/1
Kaytron Allen	7-52/0	1-9/0	1-22/0	-	1-7/0	-	1-1/0	3-13/0
Tyler Warren	5-77/1	3-23/0	1-16/0	-	-	DNP	-	1-38/1
Nicholas Singleton	5-39/0	-	1-0/0	-	1-0/0	1-11/0	-	2-28/0
Devyn Ford	5-31/0	1-12/0	2-13/0	1-6/0	1-0/0	DNP	DNP	DNP
Liam Clifford	3-31/0	-	1-12/0	-	2-19/0	-	DNP	-
Keyvone Lee	3-23/1	2-15/1	1-8/0	-	DNP	-	-	DNP
Omari Evans	2-30/1	-	2-30/1	-	-	-	-	-
Kaden Saunders	2-21/0	DNP	2-21/0	-	DNP	DNP	DNP	DNP
Jaden Dottin	2-14/0	DNP	2-14/0	DNP	DNP	DNP	DNP	DNP
Malick Meiga	2-12/0	-	2-12/0	-	-	-	-	-
Khalil Dinkins	1-28/1	DNP	1-28/1	-	-	DNP	DNP	-
Sean Clifford	1-25/0	-	-	1-25/0	-	-	-	-
Tank Smith	1-2/0	DNP	1-2/0	DNP	DNP	-	DNP	-

KICKING & PUNTING

KICKOFFS								
Season	ко	Total Yards	TB	OB	Kick Avg.	Returns	Rtn. Yds.	Yds./ Rtn.
Nwosu, Gabriel	18	1138	7	1	63.2	8	147	18.4
Pinegar, Jake	15	961	10	0	63.4	3	49	16.3
Sahaydak, Sander	11	680	2	1	61.8	8	133	16.6

Gabriel Nwosu

		Total			Kick		Rtn.	Yds./
Game	KO	Yards	TB	OB	Avg.	Returns	Yds.	Rtn.
at Purdue	3	191	2	0	63.7	1	15	15.0
Ohio	4	260	2	0	65.0	1	17	17.0
at Auburn	5	320	5	0	64.0	3	53	17.6
Central Michigan	1	61	0	0	61.0	1	20	20.0
Northwestern	2	126	1	0	63.0	1	19	19.0
at Michigan	1	48	0	1	48	-	-	-
Minnesota	2	132	0	0	66	1	23	23

Sander Sayahdak

		Total			Kick		Rtn.	Yds./
Game	KO	Yards	TB	OB	Avg.	Returns	Yds.	Rtn.
at Purdue	3	192	1	0	64.0	2	28	14.0
Ohio	4	240	0	0	60.0	4	66	16.5
at Auburn	3	194	1	1	64.7	1	24	24.0
Central Michigan	1	54	0	0	54.0	1	15	15.0

Jake Pinegar Total Kick Yds./ Rtn. Game KO Yards TB OB Avg. Returns Yds. Rtn. Central MIchigan 4 258 0 64.5 3 -Northwestern 2 130 2 0 65.0 at Michigan 183 61.0 2 33 16.5 1 0 3 Minnesota 6 390 4 0 65 16 16 1

PUNTING

		Total							
Season	No.	Yds	Avg.	Long	120	50+	TB	FC	Blk
Amor, Barney	30	1327	44.2	52	15	8	1	11	-
		Total							
Game	No.	Yds	Avg.	Long	120	50+	TB	FC	Blk
at Purdue	8	375	46.9	52	3	4	1	5	-
Ohio	3	147	49.0	52	2	2	0	0	-
at Auburn	3	129	43.0	47	2	0	0	1	-
Central Michigan	4	178	44.5	51	3	1	0	0	-
Northwestern	5	200	40.0	48	4	0	0	3	-
at Michigan	3	129	43.0	50	1	1	0	0	-
Minnesota	4	169	42.2	48	0	0	0	2	-



PASSING									
#1 KeAndre Lambert-Smith	Comp	Att	Int	Pct	Yards	TD	Long	Sacked	Effic.
Auburn	1	1	0	100.0	25	0	25	0-0	310.0
Totals	1	1	0	100.0	25	0	25	0-0	310.0
#11 Christian Veilleux	Com	p At	t In	t Pct	Yards	TD	Long	Sacked	Effic.

		1		-					_
Ohio	6	7	0	85.7	37	0	13	1-7	130.1
Auburn	0	1	0	0.0	0	0	0	0-0	0.0
Totals	6	8	0	75.0	37	0	13	1-7	113.9

#14 Sean Clifford	Comp	Att	Int	Pct	Yards	TD	Long	Sacked	Effic.
Purdue	20	37	1	54.1	282	4	67	1-6	148.3
Ohio	19	27	0	70.4	213	1	34	3-22	148.9
Auburn	14	19	0	73.7	178	0	34	0-0	152.4
Central Mich.	22	34	0	64.7	217	3	29	0-0	147.4
Northwestern	10	20	1	50.0	140	1	43	0-0	115.3
Michigan	7	19	0	36.8	120	0	48	1-2	89.9
Minnesota	23	31	1	74.2	295	4	38	0-0	190.3
Totals	115	187	3	61.5	1445	13	67	5-30	146.1

#15 Drew Allar	Comp	Att	Int	Pct	Yards	TD	Long	Sacked	Effic.
Purdue	2	4	0	50.0	26	0	15	0-0	104.6
Ohio	6	8	0	75.0	88	2	32	1-6	249.9
Auburn	2	2	0	100.0	29	0	16	0-0	221.8
Central Mich.	2	5	0	40.0	20	0	20	1-6	73.6
Michigan	5	10	0	50.0	37	0	10	1-7	81.1
Minnesota	1	2	0	50.0	9	0	9	0-0	87.8
Totals	18	31	0	58.1	209	2	32	3-19	136.0

TACKLE BREAKDOWN

Di di di Bori	
RUSHING TACKLES	
Jacobs, Curtis	29
Brown, Ji'Ayir	24
Mustipher, PJ	21
Carter, Abdul	21
King, Kobe	15
Elsdon, Tyler	14
Sutherland, Jonathan	14
Isaac, Adisa	13
Robinson, Chop	13
Dennis-Sutton, Dani	10
Porter Jr., Joey	9
King, Kalen	8
Reed, Jaylen	8
Tarburton, Nick	8
Ellies, Dvon	6
van den Berg, Jordan	6
Vanover, Amin	6
Wheatley, Zakee	6
Winston Jr., Kevin	6
Beamon, Hakeem	5
Dixon, Johnny	5
Ellis, Keaton	5
DeLuca, Dominic	4
Hardy, Daequan	4
Izzard, Coziah	4
Dwyer, Robbie	3
Wilson, Marquis	3
Katshir, Charile	2
Miller, Cam	2
Buddin, Jamari	1
Durant, Zane	1
McGraw, Rodney	1
Romano, Cody	1
Townley, Davon	1
TOTAL	279

PASSING TACKLES	
Brown, Ji'Ayir	17
Reed, Jaylen	13
Porter, Jr., Joey	12
Elsdon, Tyler	11
Wilson, Marquis	11
Wheatley, Zakee	9
Carter, Abdul	8
King, Kalen	8
Jacobs, Curtis	7
DeLuca, Dominic	6
Ellis, Keaton	6
Hardy, Daequan	6
Sutherland, Jonathan	5
Buddin, Jamari	3 3 2 2 2 2 2
Dixon, Johnny	3
Isaac, Adisa	2
King, Kobe	2
Vanover, Amin	2
Constantini, Sebastian	1
Miller, Cam	1
Mustipher, PJ	1
Winston Jr., Kevin	1
TOTAL	135

SPECIAL TEAMS TACKLES	Total	KO	Punt
	Iotai	NU	runt
DeLuca, Dominic	5	5	-
Carter, Abdul	2	2	-
Costantini, Sebastian	2	2	-
Ellis, Keaton	2	2	-
Hardy, Daequan	2	-	2
Wheatley, Zakee	2	2	-
Buddin, Jamari	1	1	-
Elsdon, Tyler	1	-	1
Ford, Devyn	1	1	-
Johnson, Theo	1	-	1
King, Kobe	1	1	-
Meiga, Malick	1	1	-
Nwosu, Gabe	1	1	-
Strange, Brenton	1	-	1
Sutherland, Jonathan	1	1	-
TOTALS	24	19	5

ALL-PURPOSE

Player	g	rush	rcv	pr	kr	ir	total	avg/g
Nicholas Singleton	7	561	39	0	210	0	810	115.7
Parker Washington	7	4	388	74	0	0	466	66.6
Kaytron Allen	7	396	52	0	0	0	448	64.0
Mitchell Tinsley	7	0	340	0	0	0	340	48.6
Brenton Strange	7	0	245	0	0	0	245	35.0
Sean Clifford	7	141	25	0	0	0	166	23.7
Harrison Wallace III	7	0	160	0	0	0	160	22.9
Keyvone Lee	5	94	23	0	0	0	117	23.4
KeAndre Lambert-Smith	6	0	104	0	0	0	104	17.3
Theo Johnson	5	0	94	0	0	0	94	18.8
Ji'Ayir Brown	7	0	0	0	0	92	92	13.1
Tyler Warren	6	0	77	0	0	0	77	12.8
Devyn Ford	4	37	31	0	0	0	68	17.0
Omari Evans	7	7	30	0	16	0	53	7.6
Curtis Jacobs	7	0	0	0	0	47	47	6.7
Zakee Wheatley	7	0	0	0	0	34	34	4.9
Liam Clifford	6	0	31	0	0	0	31	5.2
Tank Smith	3	27	2	0	0	0	29	9.7
Khalil Dinkins	4	0	28	0	0	0	28	7.0
Kaden Saunders	2	0	21	0	0	0	21	10.5
Jaden Dottin	1	0	14	0	0	0	14	14.0
Malick Meiga	7	0	12	0	0	0	12	1.7
Daequan Hardy	7	0	0	0	6	0	6	0.9
Drew Allar	6	2	0	0	0	0	2	0.3
Marquis Wilson	7	0	0	1	0	0	1	0.1
Christian Veilleux	2	-4	0	0	0	0	-4	-2.0
Team	7	-16	0	0	0	0	-16	-2.3
Total	7	1249	1716	75	232	173	3445	492.1
Opponents	7	981	1630	34	330	109	3084	440.6

GAME LEADERS

Opponent	Rushing Attempts	Rushing Yards	Receptions	Receiving Yards	All-Purpose Yards	Tackles
at Purdue	Singleton - 10	Allen/Singleton - 31	Tinsley - 7	Tinsley - 84	Singleton - 95	Porter Jr 8
Ohio	Singleton - 10	Singleton - 179	Wallace III/Washington - 4	Washington - 60	Singleton - 219	Elsdon - 6
at Auburn	Singleton - 10	Singleton - 124	Strange – 6	Strange - 80	Singleton - 154	Carter/Wilson, M 6
Central Michigan	Allen - 13	Allen - 111	Washington - 6	Washington - 64	Allen - 118	Mustipher - 6
Northwestern	Allen/Singleton - 21	Singleton - 87	Washington - 4	Washington - 72	Singleton - 98	Mustipher - 8
at Michigan	Clifford - 5	Clifford - 78	Tinsley - 3	Wallace III - 48	Singleton - 76	Brown - 9
Minnesota	Allen - 15	Singleton - 79	Washington - 7	Johnson - 75	Singleton - 107	Jacobs - 14

TACKLES									
Player	S-A	Total	Purdue	Ohio	AUB	СМИ	NU	Mich	MINN
Ji'Ayir Brown	31-10	41	5-0	4-1	4-1	3-1	5-1	4-5	6-1
Curtis Jacobs	19-17	36	3-3	1-4	2-1	3-0	-	3-2	7-7
Abdul Carter	20-11	31	-	2-3	6-0	4-1	1-1	4-1	3-5
Tyler Elsdon	15-10	25	3-0	3-3	3-1	2-0	0-1	1-5	3-0
PJ Mustipher	13-10	23	1-0	-	1-1	3-3	4-4	4-2	-
Joey Porter Jr.	16-5	21	8-0	1-0	2-0	2-3	0-1	3-1	-
Jaylen Reed	14-6	20	3-0	1-1	3-0	2-1	2-1	1-3	2-0
Jonathan Sutherland	10-10	20	3-0	0-1	2-0	0-1	2-1	2-5	1-2
Zakee Wheatley	14-4	18	2-0	0-1	1-1	4-1	3-0	3-1	1-0
Kobe King	8-10	18	0-1	0-1	4-1	1-2	2-0	0-3	1-2
Kalen King	12-4	16	1-0	0-1	2-0	3-1	2-0	3-0	1-2
Dominic DeLuca	12-3	15	2-0	5-0	0-1	3-0	-	1-1	1-1
Keaton Ellis	9-5	14	1-0	1-1	-	0-1	4-0	2-3	1-0
Demeioun Robinson	8-6	14	1-0	0-2	1-0	0-1	2-2	4-1	DNP
Marquis Wilson	8-6	14	1-0	1-1	4-2	0-1	2-0	-	0-2
Adisa Isaac	5-9	14	1-0	0-2	3-0	-	0-1	1-1	0-5
Daequan Hardy	8-4	12	2-0	1-0	3-0	0-1	-	2-0	0-3
Dani Dennis-Sutton	9-1	10	-	2-0	1-0	2-0	-	2-1	2-0
Amin Vanover	4-5	9	1-1	1-1	-	-	0-1	0-2	2-0
Johnny Dixon	5-3	8	3-0	1-1	1-1	-	-	0-1	-
Nick Tarburton	5-3	8	-	-	2-0	1-1	1-0	1-1	0-1
Kevin Winston	4-3	7	DNP	2-1	-	1-1	-	1-1	-
Dvon Ellies	3-4	7	1-0	-	1-0	0-1	0-1	1-2	-
Jordan van den Berg	2-4	6	-	0-2	1-0	0-1	0-1	1-0	-
Hakeem Beamon	1-5	6	0-1	-	-	0-1	0-2	1-0	0-1
Jamari Buddin	3-2	5	0-1	0-1	-	2-0	DNP	DNP	1-0
Coziah Izzard	2-2	4	DNP	DNP	DNP	DNP	-	2-0	0-2
Sebastian Costantini	3-0	3	1-0	-	1-0	-	-	1-0	-
Robbie Dwyer	2-1	3	-	2-0	-	0-1	-	-	DNP
Cam Miller	1-2	3	DNP	1-2	-	-	DNP	DNP	-
Charlie Katshir	2-0	2	DNP	DNP	DNP	DNP	-	DNP	2-0
Cody Romano	1-0	1	DNP	-	1-0	-	DNP	DNP	DNP
Malick Meiga	1-0	1	-	-	-	1-0	-	-	-
Theo Johnson	1-0	1	DNP	DNP	-	-	-	1-0	-
Brenton Strange	1-0	1	-	-	1-0	-	-	-	-
Devyn Ford	1-0	1	-	-	1-0	-	DNP	DNP	DNP
Gabe Nwosu	1-0	1	-	-	-	1-0	-	-	-
Rodney McGraw	0-1	1	DNP	-	DNP	-	DNP	DNP	0-1
Zane Durant	0-1	1	0-1	-	-	-	-	DNP	-
Davon Townley	0-1	1	DNP	-	-	-	DNP	DNP	0-1

TACKLES FOR LOSS

Player	UA-A	Total	Purdue	Ohio	AUB	СМИ	NU	Mich	MINN
Adisa Isaac	3-4	5.0	-	1.0-2	3.0-10	-	0.5-2	-	0.5-2
Abdul Carter	3-1	3.5	-	-	1.0-11	-	1.0-1	1.0-1	0.5-0
Ji'Ayir Brown	3-1	3.5	-	0.5-1	1.0-5	-	1.0-5	1.0-3	-
Curtis Jacobs	3-1	3.5	-	0.5-2	1.0-5	-	-	-	2.0-5
Demeioun Robinson	2-3	3.5	-	1.0-3	1.0-9	-	0.5-1	1.0-1	DNP
Dani Dennis-Sutton	3-0	3.0	-	-	1.0-4	2.0-17	-	-	-
Johnny Dixon	2-1	2.5	1.0-10	1.5-7	-	-	-	-	-
Hakeem Beamon	1-3	2.5	0.5-2	-	-	-	0.5-2	1.0-2	0.5-1
Coziah Izzard	2-0	2.0	DNP	DNP	DNP	DNP	-	2.0-9	-
Nick Tarburton	2-0	2.0	-	-	-	1.0-1	1.0-5	-	-
Tyler Elsdon	1-2	2.0	-	0.5-1	0.5-1	-	-	-	1.0-2
Jordan van den Berg	1-0	1.0	-	-	1.0-3	-	-	-	-
Charlie Katshir	1-0	1.0	DNP	DNP	DNP	DNP	-	DNP	1.0-5
Jonathan Sutherland	1-0	1.0	1.0-7	-	-	-	-	-	-
Jamari Buddin	1-0	1.0	-	-	-	-	DNP	DNP	1.0-1
Kalen King	1-0	1.0	-	-	-	-	-	1.0-2	-
PJ Mustipher	0-2	1.0	-	-	0.5-0	-	0.5-0	-	-
Daequan Hardy	0-1	0.5	-	-	-	-	-	-	0.5-1
Marquis Wilson	0-1	0.5	-	-	0.5-2	-	-	-	-
Amin Vanover	0-1	0.5	0.5-2	-	-	-	-	-	-
Dominic DeLuca	0-1	0.5	-	-	0.5-2	-	-	-	-

SACKS

Player	UA-A	Total	Purdue	Ohio	AUB	CMU	NU	Mich	MINN
Dani Dennis-Sutton	3-0	3	-	-	1-4	2-17	-	-	-
Johnny Dixon	2-0	2	1-10	1-5	-	-	-	-	-
Abdul Carter	1-1	1.5	-	-	1-11	-	-	-	0.5-0
Jonathan Sutherland	1-0	1	1-7	-	-	-	-	-	-
Ji'Ayir Brown	1-0	1	-	-	1-5	-	-	-	-
Adisa Isaac	1-0	1	-	-	1-7	-	-	-	-
Curtis Jacobs	1-0	1	-	-	1-5	-	-	-	-
Demeioun Robinson	1-0	1	-	-	1-9	-	-	-	DNP
Nick Tarburton	1-0	1	-	-	-	-	1-5	-	-
Jordan van den Berg	1-0	1	-	-	1-3	-	-	-	-
Coziah Izzard	1-0	1	DNP	DNP	DNP	DNP	-	1-5	-
Daequan Hardy	0-1	0.5	-	-	-	-	-	-	0.5-1

-

-

--

TURNOVERS BY GAME

PENN STATE: 13 GAINED

Michigan (1)

2

3

Interception

Interception

Minnesota (1)

F LININ JIA	IL. 13	GAINLD			
ТҮРЕ	OTR	PLAYER	PLAYS/ YDS	1st DOWNS	RESULT
	Q		100	Donis	nesoer
Purdue (1)					
Fumble	2	Porter Jr by Sheffield (Forced - Wheatley) 2/82	2	TD
Ohio (0)					
-	-	-	-	-	-
Auburn (4)					
Interception	1	Wheatley of Finley	4/16	1	Punt
Fumble	2	Sutherland by Jackson (Forced - Carter)	3/1	-	Punt
Fumble	3	Robinson by Finley (Forced - Brown)	4/(-1)	-	Field Goal
Interception	3	Brown of Ashford	6/48	3	TD
Central Michig	an (4)				
Interception	1	Wheatley of Richardson	3/15	2	TD
Interception	2	Dixon of Richardson	10/41	2	Missed FG
Fumble	3	Jacobs by Williams (Muffed Punt)	2/7	1	TD
Fumble	4	King by Carriere (Forced - King)	13/56	4	Missed FG
Northwestern	(3)				
Interception	1	Brown of Hilinski	5/60	4	TD
Fumble	2	Tarburton by TEAM (No Force)	7/45	3	TD
Fumble	2	Jacobs by Hilinski (Forced - Tarburton)	2/1	-	End of Half

-/47

7/55

4

Jacobs of McCarthy

Brown of Kaliakmanis

ТҮРЕ	QTR	PLAYER	PLAYS/ YDS	1st DOWNS	RESULT
Purdue (1)					
Interception	4	Jefferson of Clifford	-/72	-	TD
Ohio (0)					
-	-	-	-	-	

Auburn (V)

Central Michigan (0)

-	-	-	-	-	

Northwestern (5)

Fumble	1	Mueller by Singleton (Forced - McLaughlin)	3/5	-	Punt
Interception	1	Gallagher of Clifford	3/(-1)	-	nterception
Fumble	2	Mitchell by Singleton (Forced - Heard II)	2/(-7)	-	Fumble
Fumble	3	Gallagher by Lee (Forced - Hollis)	3/3	-	Punt
Fumble	4	Lewis by Allen (Forced - Gallagher)	4/8	- '	TO on Down

Michigan (0)

TD

TD

-	-	-	-	-	-
Minnesota (1)					

Interception	1	Walley of Clifford	4/-3 -	FG
		,		

OPPONENT: 6 GAINED

- -



TURNOVERS BY PLAYER

FUMBLES

Player	No-Lost	Purdue	Ohio	AUB	СМИ	NU	Mich	MINN
Nicholas Singleton	2-2	-	-	-	-	2-2	-	-
Keyvone Lee	2-1	-	-	1-0	DNP	1-1	-	DNP
Kaytron Allen	1-1	-	-	-	-	1-1	-	-
Sean Clifford	1-0	-	-	1-0	-	-	-	-

FORCED FUMBLES

Player	Number	Purdue	Ohio	AUB	СМИ	NU	Mich	MINN
Kalen King	1	-	-	-	1	-	-	-
Zakee Wheatley	1	1	-	-	-	-	-	-
Abdul Carter	1	-	-	1	-	-	-	-
Ji'Ayir Brown	1	-	-	1	-	-	-	-
Daequan Hardy	1	-	-	-	-	-	1	-
Demeioun Robinson	1	-	-	1	-	-	-	DNP
Nick Tarburton	-	-	-	-	1	-	-	
Dvon Ellies	1	-	-	-	-	-	1	-

FUMBLES RECOVERED

Player	Number	Purdue	Ohio	AUB	СМИ	NU	Mich	MINN
Curtis Jacobs	2	-	-	-	1	1	-	-
Jonathan Sutherland	1	-	-	1	-	-	-	-
Kalen King	1	-	-	-	1	-	-	-
Joey Porter Jr.	1	1	-	-	-	-	-	-
Demeioun Robinson	1	-	-	1	-	-	-	DNP
Nick Tarburton	1	-	-	-	-	1	-	-

INTERCEPTIONS

(#-Yards)	Total	at PUR	OHIO	at AU	СМИ	NU	at MICH	MINN	at OSU	at IND	UMD	at RU	MSU
Brown, Ji'Ayir	3	-	-	1	-	1	-	1	-	-	-	-	-
Wheatley, Zakee	2	-	-	1	1	-	-	-	-	-	-	-	-
Dixon, Johnny	1	-	-	-	1	-	-	-	-	-	-	-	-
Jacobs, Curtis	1	-	-	-	-	-	1	-	-	-	-	-	-

INTERCEPTIONS THROWN

	Total	at PUR	OHIO	at AU	сми	NU	at MICH	MINN	at OSU	at IND	UMD	at RU	MSU
Clifford, Sean	3	1	-	-	-	1	-	1	-	-	-	-	-

SCORING BREAKDOWN

PEN	IN ST	ATE DRIVES	OPPO	NEN	DRIVES		
Special T	eams/Defe	res (30 TD, 6 FG) nsive Touchdown: e recovered in end zone)	Totals: 16 scoring drives (11 TD, 5 FG) Special Teams/Defensive Touchdown: 1 INT (Purdue – Jefferson 72 yds) LONGEST DRIVES BY:				
1 INT (Mic	chigan - retui	rned for a touchdown)					
LONGEST	DRIVES BY:		Plays:	15	at Michigan (10/15)		
Plays:	12 12	at Purdue (9/1) Ohio (9/10)	·	15	Ohio (9/10)		
Yards:	86 85	Minnesota (10/22) Ohio (9/10)	Yards:	82 81	Northwestern (10/1) at Purdue (9/1)		
Time:	5:51 5:47	Ohio (9/10) at Auburn (9/17)	Time:	9:26 7:18	at Michigan (10/15) Minnesota (10/22)		



LONG PLAY BREAKDOWN

BY YARDAGE

OFFENSE (37)

Yards	Туре	Player(s)	Opponent
70*	Run	Singleton, Nicholas	Ohio
67*	Pass	Strange, Brenton from Clifford, Sean	Purdue
62	Run	Clifford, Sean	Michigan
54*	Run	Singleton, Nicholas	Auburn
53	Run	Singleton, Nicholas	Auburn
48	Pass	Wallace III, Harrison from Clifford, Sean	Michigan
48	Run	Singleton, Nicholas	Ohio
44*	Run	Singleton, Nicholas	Ohio
43	Pass	Washington, Parker from Clifford, Sean	Northwestern
38*	Pass	Warren, Tyler from Clifford, Sean	Minnesota
37	Run	Allen, Kaytron	Central Michigan
35*	Pass	Washington, Parker from Clifford, Sean	Minnesota
34	Pass	Washington, Parker from Clifford, Sean	Ohio
34	Pass	Tinsley, Mitchell from Clifford, Sean	Auburn
32*	Pass	Evans, Omari from Allar, Drew	Ohio
30	Pass	Tinsley, Mitchell from Clifford, Sean	Minnesota
30*	Run	Singleton, Nicholas	Minnesota
30	Run	Ford, Devyn	Auburn
29*	Pass	Lambert-Smith, KeAndre from Clifford, Sean	Purdue
29	Pass	Tinsley, Mitchell from Clifford, Sean	Central Michigan
28*	Pass	Dinkins, Khalil from Allar, Drew	Ohio
27	Pass	Tinsley, Mitchell from Clifford, Sean	Purdue
27	Pass	Washington, Parker from Clifford, Sean	Central Michigan
26	Pass	Washington, Parker from Clifford, Sean	Auburn
26	Pass	Wallace III, Harrison from Clifford, Sean	Central Michigan
25	Pass	Johnson, Theo from Clifford, Sean	Minnesota
25	Pass	Clifford, Sean from Lambert-Smith, KeAndre	Auburn
24	Pass	Strange, Brenton from Clifford, Sean	Auburn
22	Pass	Singleton, Nicholas from Clifford, Sean	Minnesota
22	Pass	Allen, Kaytron from Clifford, Sean	Ohio
21	Run	Singleton, Nicholas	Central Michigan
20*	Pass	Tinsley, Mitchell from Clifford, Sean	Minnesota
20	Pass	Washington, Parker from Clifford, Sean	Purdue
20	Run	Clifford, Sean	Ohio
20	Pass	Washington, Parker from Clifford, Sean	Central Michigan
20	Pass	Clifford, Liam from Allar, Drew	Central Michigan
20*	Pass	Strange, Brenton from Clifford, Sean	Northwestern

DEFENSE (5)

Yards	Туре	Player(s)	Opponent
47*	INT	Jacobs, Curtis	Michigan
35	INT	Brown, Ji'Ayir	Minnesota
34	INT	Wheatley, Zakee	Central Michigan
30	INT	Brown, Ji'Ayir	Northwestern
27	INT	Brown, Ji'Ayir	Auburn

SPECIAL TEAMS (6)

Yards	Туре	Player(s)	Opponent
30	KR	Singleton, Nicholas	Auburn
30	PR	Washington, Parker	Ohio
25	KR	Singleton, Nicholas	Purdue
20	KR	Singleton, Nicholas	Purdue
20	KR	Singleton, Nicholas	Ohio
20	KR	Singleton, Nicholas	Ohio

* - touchdown scored on play



LONG PLAY BREAKDOWN

LONG PLAYS BY THE NUMBERS

BY YARDAG	jΕ		BY TYPE		
Yards	No.	TD	Туре	No.	TD
100+	0	0	Rushing	11	4
90-99	0	0	Passing	26	7
80-89	0	0	Punt returns	1	0
70-79	1	1	Kick returns	5	0
60-69	2	1	Interceptions	5	1
50-59	2	1	Fumble returns	0	0
40-49	5	2	Other	0	0
30-39	14	4	TOTAL	48	13
20-29	24	3			

PENN STATE (48 PLAYS)										
Play	#	Long	Play	Opponent						
Passing	26	67*	Strange, Brenton from Clifford, Sean	at Purdue						
Rushing	11	70*	Singleton, Nicholas	Ohio						
KR	5	30	Singleton, Nicholas	at Auburn						
PR	1	30	Washington, Parker	Ohio						
INT	5	47*	Jacobs, Curtis	Michigan						

OPPONENTS (39 PLAYS) Play # Long Play Opponent Passing 24 49 Brown-Stephens, Michael from Kaliakmanis, Athan Minnesota Rushing 8 67* Edwards, Donovan Michigan KR 4 24 Hunter, Jarquez at Auburn INT 72* Jefferson, Chris at Purdue 2

20+ YARD PLAYS BY PLAYER

Player	No.	TD	R	Р	KR	PR	IR	FR
Allen, Kaytron	2	-	1	1	-	-	-	-
Brown, Ji'Ayir	3	-	-	-	-	-	3	-
Clifford, Liam	1	-	-	1	-	-	-	-
Clifford, Sean	3	-	2	1	-	-	-	-
Dinkins, Khalil	1	1	-	1	-	-	-	-
Evans, Omari	1	1	-	1	-	-	-	-
Ford, Devyn	1	-	1	-	-	-	-	-
Jacobs, Curtis	1	1	-	-	-	-	1	-
Johnson, Theo	1	-	-	1	-	-	-	-
Lambert-Smith, KeAnd	dre 1	1	-	1	-	-	-	-
Singleton, Nicholas	13	4	7	1	5	-	-	-
Strange, Brenton	3	2	-	3	-	-	-	-
Tinsley, Mitchell	5	1	-	5	-	-	-	-
Wallace III, Harrison	2	-	-	2	-	-	-	-
Warren, Tyler	1	1	-	1	-	-	-	-
Washington, Parker	8	1	-	7	-	1	-	-
Wheatley, Zakee	1	-	-	-	-	-	1	-
TOTAL	48	13	11	26	5	1	5	-

LONGEST PLAYS OF THE YEAR

Devel in a		
Rushing 70*	Singleton, Nicholas	Ohio (9/10)
Rushing Touchdov	vn	
70*	Singleton, Nicholas	Ohio (9/10)
Passing		
67*	Strange, Brenton from Clifford, Sean	at Purdue (9/1)
De seine Touch dou		
Passing Touchdov 67*		at Durdue (0/1)
07	Strange, Brenton from Clifford, Sean	at Purdue (9/1)
Kick Return		
30	Singleton, Nicholas	at Auburn (9/17)
Punt Return		
30	Washington, Parker	Ohio (9/10)
Interception Retu	rn	
47*	Jacobs, Curtis	Michigan (10/15)
Punt		
52	Amor, Barney	Ohio (9/10)
Field Goal		
48	Pinegar, Jake	at Auburn (9/17)

* - touchdown scored on play

* - touchdown scored on play



FENSIVE	JIANILI										
OPPONENT	LT	LG	C	RG	RT	TE	QB	RB	WR	WR	WR
at Purdue	Fashanu	Tengwall	Scruggs	Wormley	C. Wallace	Strange	Clifford	Lee	Washington	Lambert-Smith	Warren (TE
Ohio	Fashanu	Tengwall	Scruggs	Wormley	C. Wallace	Strange	Clifford	Lee	Dottin	Lambert-Smith	Tinsley
at Auburn	Fashanu	Tengwall	Scruggs	Wormley	C. Wallace	Strange	Clifford	Singleton	Washington	Lambert-Smith	Warren (TE
Central Michigan	Fashanu	Tengwall	Scruggs	Wormley	C. Wallace	Strange	Clifford	Singleton	Washington	Lambert-Smith	Warren (TE
Northwestern	Fashanu	Tengwall	Scruggs	Wormley	C. Wallace	Strange	Clifford	Singleton	Johnson (TE)	Lambert-Smith	Tinsley
at Michigan	Fashanu	Nourzad	Scruggs	Wormley	C. Wallace	Strange	Clifford	Singleton	Washington	Tinsley	Johnson (T
Minnesota	Fashanu	Nourzad	Scruggs	Wormley	C. Wallace	Strange	Clifford	Singleton	Washington	Tinsley	Johnson (TE

DEFENSIVE STARTERS

OPPONENT	DE	DT	DT	DE	LB	LB	LB	СВ	S	S	CB
at Purdue	Tarburton	Mustipher	Beamon	lsaac	Jacobs	Elsdon	Sutherland	Porter Jr.	Brown	Ellis	King
Ohio	Tarburton	Mustipher	Beamon	lsaac	Jacobs	Elsdon	Sutherland	Porter Jr.	Brown	Ellis	Dixon
at Auburn	Tarburton	Mustipher	Beamon	lsaac	Jacobs	Elsdon	Sutherland	Porter Jr.	Brown	Ellis	King
Central Michigan	Tarburton	Mustipher	Beamon	lsaac	Jacobs	Elsdon	Sutherland	Porter Jr.	Brown	Ellis	Dixon
Northwestern	Tarburton	Mustipher	Ellies	lsaac	Jacobs	Elsdon	Sutherland	Porter Jr.	Brown	Ellis	King
at Michigan	Tarburton	Mustipher	Beamon	lsaac	Jacobs	Elsdon	Sutherland	Porter Jr.	Brown	Ellis	Dixon
Minnesota	Tarburton	Mustipher	Beamon	lsaac	Jacobs	Elsdon	Carter	Porter Jr.	Brown	Ellis	King

CAREER STARTS

Player	′19	'20	'21	'22	Total
Clifford, Sean (QB)	12	8	13	7	40
Porter Jr., Joey (CB)	-	8	13	7	28
Tinsley, Mitchell (WR)	-	9^	14^	4	27
Wallace, Caedan (OL)	-	7	13	7	27
Strange, Brenton (TE)	-	5	13	7	25
Lambert-Smith, KeAndre (WR)	-	5	13	5	23
Mustipher, PJ (DT)	1	9	6	7	23
Nourzad, Hunter (OL)	-	10+	10+	2	22
Washington, Parker (WR)	-	9	7	5	21
Brown, Ji'Aiyr (S)	-	-	13	7	20
Scruggs, Juice (OL)	-	-	13	7	20
Jacobs, Curtis (LB)	-	-	11	7	18
Tarburton, Nick (DE)	-	-	8	7	15
Ellis, Keaton (S)	1	5	1	7	14
Dixon, Johnny (CB)	1*	8*	-	3	12
Johnson, Theo (TE)	-	1	6	3	10
Lee, Keyvone (RB)	-	3	4	2	9
Sutherland, Jonathan (S)**	-	-	2	6	9
Fashanu, Olumuyiwa (OL)	-	-	1	7	8
Izzard,Coziah (DT)	-	-	7	-	7

Player	′19	'20	'21	<u>'22</u>	Total
Elsdon, Tyler (LB)	-	-	-	7	7
lsaac, Adisa (DE)	-	-	-	7	7
Wormley, Sal (OL)	-	-	-	7	7
Beamon, Hakeem (DT)	-	-	-	6	6
King, Kalen (CB)	-	-	1	4	5
Singleton, Nicholas (RB)	-	-	-	5	5
Tengwall, Landon (OL)	-	-	-	5	5
Warren, Tyler (TE)	-	-	-	3	3
Effner, Bryce (OL)	-	-	2	-	2
Wilson, Marquis (CB)	-	2	-	-	2
Carter, Abdul (LB)	-	-	-	1	1
Dottin, Jaden (WR)	-	-	-	1	1
Ellies, Dvon (DT)	-	-	1	-	1
Hardy, Daequan (CB)	-	-	1	-	1
Vilbert,Smith (DE)	-	-	1	-	1

* Starts at South Carolina

^ Starts at WKU

+ Starts at Cornell

PARTICIPATION CHART

berk berk <th< th=""><th>athan Sutherland 7/6</th><th></th><th></th><th></th><th></th><th></th><th></th><th></th><th></th><th>atmb</th><th></th><th></th><th></th></th<>	athan Sutherland 7/6									atmb			
Endoce Endoce Serie <			START	START				XXX	-	-	-	-	
bit below <	Andre Lampert-Smith 6/5								-				
Benkelsskogen 7/4 51.48 Mart 7/4 51.48 Mart 61.40 Constrained Constrain	ton Ellis 7/7	/7 START	-	-	-	-	-						
Interna 74 Shaff XX Shaff S	nny Dixon 7/3	/3 XXX	START	XXX	START	XXX	START	XXX	-	-	-	-	-
S Sorta Nota	ker Washington 7/5	/5 START	XXX	START	START	XXX	START	START	-	-	-	-	-
3 Match 3.000 5.000 <td< td=""><td></td><td></td><td></td><td></td><td></td><td>START</td><td>XXX</td><td>START</td><td>-</td><td>-</td><td>-</td><td>-</td><td>-</td></td<>						START	XXX	START	-	-	-	-	-
b Aber Norman's 70 XX									-	-	-	-	-
Istarbar Maine Main Main Main Main Main Main Main Main									-	-	-	-	-
7 Japake Med 70 Not No									-	-	-	-	-
7. Kooksandari 20 No. <	rison Wallace III 7/0	/0 XXX	-	-	-	-	-						
B. MageNerin 70 XX XX <thxx< th=""> XX <thxx< th=""> XX XX</thxx<></thxx<>	len Reed 7/0	/0 XXX	-	-	-	-	-						
jake jake <t< td=""><td>len Saunders 2/0</td><td>/0 -</td><td>XXX</td><td>XXX</td><td>-</td><td>-</td><td>-</td><td>-</td><td>-</td><td>-</td><td>-</td><td>-</td><td>-</td></t<>	len Saunders 2/0	/0 -	XXX	XXX	-	-	-	-	-	-	-	-	-
10 Models Support	rquis Wilson 7/0	/0 XXX	-	-	-	-	-						
0 0 Nobel Apple 2/1 XX XX </td <td></td> <td>7 START</td> <td>START</td> <td>START</td> <td>START</td> <td>START</td> <td>START</td> <td>START</td> <td>-</td> <td>-</td> <td>-</td> <td>-</td> <td>-</td>		7 START	START	START	START	START	START	START	-	-	-	-	-
0 0 Nobel Apple 2/1 XX XX </td <td></td> <td></td> <td></td> <td></td> <td></td> <td></td> <td></td> <td></td> <td>-</td> <td>-</td> <td>-</td> <td>-</td> <td>-</td>									-	-	-	-	-
11 Abde (arbor) 20 XX			XXX	START		START	START	START	-	-	-	-	-
1) Order below 20 XX XX<									-	-	-	-	-
3 Jorgen Allen 70 XX XX<									-	-	-	-	-
3 Original Divert 10 Not <td< td=""><td></td><td></td><td></td><td></td><td></td><td></td><td>XXX</td><td></td><td></td><td></td><td></td><td></td><td></td></td<>							XXX						
4 Sonciford 7) SIART													
5 Brownellow 60 XX XX <td></td>													
6 May legions 7/1 START						JIANI							
6 Judii Dalaing 30 - XX XX -						-							
7 Sahl, Mason 10 - - - No No - <													
8 9 Dirac Laries 70 XX													
Bown Downly,L. Mod - XXX XXX XXX -<													
9 Jaden Iostan 1/1 - Staft Staft -													
0 Ads back 77 START STA													
1 Newn Warstan Jr. 6/0 - XXX XXX XXX XXX XXX -													
3 Gurdi Anolos 777 START START START START START START START START START									-	-	-	-	-
4 Jefferg Yoards L. 10 - XXX -									-	-	-	-	
4 Heynone Lee 5/2 51ART XDAX XDX -	tis Jacobs 7/7	7 START		START	START	START	START	START	-	-	-		-
4 Keyono Lee 5/2 START START XXX XXX <td>frey Davis Jr. 1/0</td> <td>/0 -</td> <td>XXX</td> <td>-</td>	frey Davis Jr. 1/0	/0 -	XXX	-	-	-	-	-	-	-	-	-	-
5 Despensively 7/0 XXX XXX XXX XXX XXX - </td <td></td> <td>/2 START</td> <td>START</td> <td>XXX</td> <td>-</td> <td>XXX</td> <td>XXX</td> <td>-</td> <td>-</td> <td>-</td> <td>-</td> <td>-</td> <td>-</td>		/2 START	START	XXX	-	XXX	XXX	-	-	-	-	-	-
6 Jades Sideri 1.0 - XXX XXX -			XXX	XXX	XXX		XXX	XXX	-	-	-	-	-
8 Zane Drunt 6/0 XXX XX									-	-	-	-	-
9 ebstan Gxtanini 7/0 XXX XXX XXX XXX XXX XXX									-		-	-	-
2 Reon Wylei 1/0 - <t< td=""><td></td><td></td><td></td><td></td><td></td><td></td><td></td><td></td><td></td><td></td><td></td><td></td><td></td></t<>													
3 Damic Journol 7/0 XXX													
4 Dominic Peluca 70 XXX XXX XXX XXX XXX XXX XXX -													
4 Jyle Holzworth 1/0 - XXX -													
8 Tank Smith 3/0 - XXX XXX XXX XXX -													
9 Robel Davyer 6/0 XXX													
I Kobe King 7/0 XXX XXX XXX XXX XXX XXX XXX - - - XXX -													
2 Jamari Buddin 5/0 XXX XXX XXX - - XXX - <td></td>													
3 Tyler Elsdon 7/7 START													
4 Tyler Warren 6/4 START XXX START START - XXX XXX - - - - - - - - - - - - - - - - XXX XXX XXX - - - - - XXX XXX XXX - - - - - - XXX XXX XXX XXX - XXX													
4 Chop Robinson 6/0 XXX XXX XXX XXX XXX XXX XXX XXX XXX - - - - - - - - - XXX - XXX - XXX -													
5 Charlie Katshir 2/0 - - XXX - XXX -									-	-	-	-	-
6 Nick Tarburton 7/7 START START START START START START - <td>op Robinson 6/0</td> <td>/0 XXX</td> <td>XXX</td> <td>XXX</td> <td>XXX</td> <td></td> <td>XXX</td> <td>-</td> <td>-</td> <td>-</td> <td>-</td> <td>-</td> <td>-</td>	op Robinson 6/0	/0 XXX	XXX	XXX	XXX		XXX	-	-	-	-	-	-
8 Cody Romano 3/0 - XXX XXX XXX XXX XXX -	arlie Katshir 2/0	/0 -	-	-	-	XXX	-	XXX	-	-	-	-	-
8 Hyler Duzansky 4/0 - XXX XXX XXX XXX - </td <td>k Tarburton 7/7</td> <td>/7 START</td> <td>START</td> <td>START</td> <td>START</td> <td>START</td> <td>START</td> <td>START</td> <td>-</td> <td>-</td> <td>-</td> <td>-</td> <td>-</td>	k Tarburton 7/7	/7 START	-	-	-	-	-						
1 Hakeem Beamon 7/7 START <	ly Romano 3/0	/0 -	XXX	XXX	XXX	-	-	-	-	-	-	-	-
1 Hakeem Beamon 7/7 START <	er Duzanskv 4/0	/0 -	XXX	XXX	XXX	-	-	XXX	-	-	-	-	-
1 Jimmy Christ 3/0 - XXX XXX - - - XXX - - - - - - - - - - - - - - - - - - XXX -	keem Beamon 7/7	7 START	START	START	START	XXX	START	START	-	-	-	-	-
2 Dominic Rulli 1/0 - - - - - XXX -													
2 Jordan van den Berg 7/0 XXX													
3 Nick Dawkins 2/0 XXX													
5 Fatorma Mulbah 7/0 XXX XXX XXX XXX XXX XXX XXX - <td></td>													
5 JB Nelson 2/0 - XXX - XXX -									-		-		
6 Amin Vanover 7/0 XXX									-	-	-		
8 Landon Tengwall 5/5 START													
4 Hunter Nourzad 5/2 XXX XXX XXX - - START START - <th< td=""><td></td><td></td><td></td><td></td><td></td><td></td><td></td><td></td><td></td><td></td><td></td><td></td><td></td></th<>													
5 Drew Shelton 2/0 - XXX - - - XXX -													
D Juice Scruggs 7/7 START START </td <td></td>													
Vega loane 1/0 - XXX -													
2 Bryce Effner 7/0 XXX													
4 Olumuyiwa Fashanu 7/7 START													
Y Sal Wornley 7/7 START									-	-	-	-	-
A Golden Israel-Achumba 2/0 - XXX XXX						START			-	-	-	-	-
A Golden Israel-Achumba 2/0 - XXX XXX	Wormley 7/7	7 START	START	START	START	START	START	START	-	-	-	-	-
Caedan Wallace 7/7 START									-	-		-	
Malick Meiga 7/0 XXX XXX XXX XXX XXX XXX XXX					START	START	START	START		-	-		-
Liam Clifford 6/0 XXX XXX XXX XXX XXX - XXX			XXX	XXX	XXX	XXX	-	XXX	-	-	-	-	-
Johnson, Theo 5/3 XXX XXX START START													
Benton Strange 7/7 START START START START START START													
Definition and a line 1/0 - XXX	5												
) Grayson Kune 170 - XXX													
ChrisStell 7/0 XXX XXX XXX XXX XXX XXX XXX													
DvonEllies 7/1 XXX XXX XXX XXX XXX START XXX XXX													
2 Jake Pinegar 7/0 XXX XXX XXX XXX XXX XXX XXX XXX XXX X													
3 Sander Sahaydak 4/0 XXX XXX XXX XXX XXX													
4 Jake Wilson 7/0 XXX XXX XXX XXX XXX XXX XXX XXX XXX X													
6 Barney Amor 7/0 XXX XXX XXX XXX XXX XXX XXX XXX XXX									-	-	-	-	-
7 PJ Mustipher 7/7 START START START START START START START			START			START			-				
9 Gabe Nwosu 7/0 XXX XXX XXX XXX XXX XXX XXX XXX		/0 XXX	-	-	-	-	-						



102, Mohamed Ibrahim, Minnesota, 2022

30, Mohammed Ibrahim, Minnesota, 2022

223, Chase Brown, Illinois, 2021

44, Mike Hart, Michigan, 2007 (OR)

Trevor Siemian, Northwestern, 2014

71, Jonathan Taylor, Wisconsin, 2018

365, Aidan O'Connell, at Purdue, 2022

400, Brian Lewerke, Michigan State, 2017

532, Case Keenum, Houston, 2011 (OR) *

30. Aidan O'Connell, at Purdue, 2022

45, Case Keenum, Houston, 2011 (OR) *

37, Ryan Hilinski, vs. Northwestern, 2022

57, Taulia Tagovailoa, at Maryland, 2021

60, Aidan O'Connell, at Purdue, 2022

4, Justin Fields, Ohio State, 2020

Sam Darnold, USC, 2016 ^ P.J. Walker, Temple, 2014

Gary Nova, Rutgers, 2014

26, Daniel Richardson, vs. Central Michigan, 2022

45, Daniel Richardson, vs. Central Michigan, 2022

348 (365 P, -17 R), Aidan O'Connell, at Purdue, 2022

425 (400 P, 25 R), Brian Lewerke, Michigan State, 2017

542 (532 P. 10 R), Case Keenum, Houston, 2011 (OR) *

58, Jaxon Smith-Njigba from C.J. Stroud, Ohio State 2021 70, Akrum Wadley from Nate Stanley, Iowa, 2017

80, Dominique Barnes from Kurt Hess, Youngstown State, 2010

111, Carlos Carriere, vs. Central Michigan, 2022

11, Carlos Carriere, vs. Central Michigan, 2022

99. Thomas Lewis from John Paci, Indiana, 1993

100, Darrynton Evans, Appalachian State, 2018

100, Darrynton Evans, Appalachian State, 2018

100. Darrynton Evans, Appalachian State, 2018

58, Lynn Bowden Jr., Kentucky, 2018 + 75, Venric Mark, Northwestern, 2012

87, Willie Reid, Florida State, 2005 !

72, Chris Jefferson, at Purdue, 2022

27, Lerentee McCray, Florida, 2011 \$

Isaiahh Loudermilk, Wisconsin, 2018

Nick Aspey, vs. Central Michigan, 2022

57, Jerron Cage, Ohio State, 2021

Dominique Dafney, Iowa, 2018

99, D.J. Johnson, Iowa, 2002

50, Derek Dimke, Illinois, 2010

Noah Ruggles, Ohio State, 2021

2, David Dowell, Michigan State, 2017

153, Charlie Jones, at Purdue, 2022

Deonta Burnett, USC, 2016 ^

228, Patrick Edwards, Houston, 2011 *

Montee Ball, Wisconsin, 2011

(177) Donovan Edwards/(172) Blake Corum, Michigan, 2022

(67) Donovan Edwards/(61) Blake Corum, Michigan, 2022

(67) Donovan Edwards/(61) Blake Corum, Michigan, 2022

(177) Donovan Edwards/(172) Blake Corum, Michigan, 2022

THE LAST TIME...

PENN STATE

100+ Yards Rushing: 150+ Yards Rushing: 200+ Yards Rushing: 300+ Yards Rushing: 30-34 Rushing Attempts: 35+ Rushing Attempts: Three Touchdowns Rushing: Four Touchdowns Rushing: Five Touchdowns Rushing 60+ Yard Run: 70+ Yard Run: 80+ Yard Run: 90+ Yard Run Two Players Rush For 100 Yards: QB/RB Rush For 100 Yards: Four Rushing TD in One Quarter: 300+ Yards Passing: 350+ Yards Passing: 400+ Yards Passing: 20-24 Pass Completions: 25-29 Pass Completions: 30-34 Pass Completions: 35+ Pass Completions: 30-39 Pass Attempts: 40-49 Pass Attempts: 50+ Pass Attempts: Four Touchdown Passes: Five Touchdown Passes: Four Interceptions Thrown: 300+ Yards Total Offense: 350+ Yards Total Offense: 400+ Yards Total Offense: 450+ Yards Total Offense: 100+ Yards Receiving: 150+ Yards Receiving: 200+ Yards Receiving: Two Players w/ 100 Yards Receiving: Two Players w/ 150 Yards Receiving: Back-to-Back 100 Yards Receiving Games: Three Straight 100-Yard Receiving Games: 10+ Receptions: 50+ Yard Reception: 60+ Yard Reception: 70+ Yard Reception: 80+ Yard Reception: Three Touchdowns Receiving: Four Touchdowns Receiving: 150+ All-Purpose Yards: 200+ All-Purpose Yards: 250+ All-Purpose Yards: 300+ All-Purpose Yards: Five Touchdowns Scored: Kickoff Return For Touchdown: Rushing, Receiving & Kickoff Return TD in a game: 100-Yard Kickoff Return Punt Return For Touchdown: 80-Yard Punt Return: Zero Punts in a Game: Multiple Interceptions: 90-Yard Interception Return: Interception Return For Touchdown: Five Interceptions in a Game (Team): Multiple Forced Fumbles: Fumble Return For Touchdown (Defense): Fumble Return For Touchdown (Special Teams): Blocked Field Goal: Blocked Field Goal For Touchdown: Blocked Extra Point: Blocked Punt: Two Blocked Punts: Blocked Punt For Touchdown: Safety: Two-Point Conversion Attempt: Two-Point Conversion: 50-Yard Field Goal Four Field Goals: Five Field Goals:

111, Kaytron Allen vs. Central Michigan, 2022 202, Journey Brown vs. Memphis, 2019 ~ 202, Journey Brown vs. Memphis, 2019 ~ 327, Larry Johnson at Indiana, 2002 33, Saquon Barkley at Indiana, 2016 35, Zach Zwinak vs. Nebraska, 2013 Journey Brown vs. Rutgers, 2019 Saguon Barkley at Pittsburgh, 2016 Ki-Jana Carter vs. Michigan State, 1994 62, Sean Clifford at Michigan, 2022 70, Nicholas Singleton vs. Ohio, 2022 85. Journey Brown vs. Pittsburgh, 2019 92, Saguon Barkley vs. Washington, 2017 @ Will Levis (108) & Journey Brown (103) vs. Rutgers, 2019 Will Levis (108) & Journey Brown (103) vs. Rutgers, 2019 vs. UMass, 2014 (2nd; Belton [2], Zwinak [2]) 313, Sean Clifford at Michigan State, 2021 363, Sean Clifford at Maryland, 2021 401, Sean Clifford vs. Villanova, 2021 23. Sean Clifford vs. Minnesota, 2022 27, Sean Clifford at Maryland, 2021 32, Trace McSorley vs. Washington, 2017 @ 37, Sean Clifford at Purdue, 2022 31, Sean Clifford vs. Minnesota, 2022 43, Sean Clifford at Minnesota, 2019 52, Sean Clifford at Ohio State, 2021 Sean Clifford vs. Minnesota, 2022 Rashard Casev vs. Louisiana Tech, 2000 Zack Mills at Boston College, 2004 367 (363 P, 4 R), Sean Clifford at Maryland, 2021 367 (363 P, 4 R), Sean Clifford at Maryland, 2021 452 (398 P, 54 R), Sean Clifford at Maryland, 2019 452 (398 P, 54 R), Sean Clifford at Maryland, 2019 137, Jahan Dotson at Michigan State, 2021 242, Jahan Dotson at Maryland, 2021 242, Jahan Dotson at Maryland, 2021 Jahan Dotson (127) & Parker Washington (108) at Ohio State, 2021 Geno Lewis (173) & DaeSean Hamilton (165) vs. UCF, 2014 # Jahan Dotson, 21 (126 at Ohio State; 242 at Maryland) Jahan Dotson, 2020-21 (108 vs. MSU; 189 at Illinois; 102 at Wisconsin) 11, Jahan Dotson at Ohio State, 2021 67, Brenton Strange at Purdue, 2022 67. Brenton Strange at Purdue, 2022 86, Jahan Dotson at Maryland, 2021 86, Jahan Dotson at Maryland, 2021 Jahan Dotson at Maryland, 2021 Bobby Engram vs. Minnesota, 1993 154 (124 Rush, 30 KR), Nicholas Singleton at Auburn, 2022 219 (179 Rush, 40 KR), Nicholas Singleton vs. Ohio, 2022 254 (242 Rec, 12 PR), Jahan Dotson at Maryland, 2021 358 (211 Rush, 94 Rec, 53 KR), Saquon Barkley at Iowa, 2017 (SR) 5 (4 rushing, 1 receiving), Saquon Barkley at Pittsburgh, 2016 100, Lamont Wade at Michigan State , 2020 Derrick Williams vs. Illinois, 2008 100, Lamont Wade at Michigan State, 2020 81, Jahan Dotson vs. Michigan State, 2020 81, Jahan Dotson vs. Michigan State, 2020 Purdue, 2013 2, Ji'Ayir Brown vs. Arkansas, 2022 \$ 99, Michael Mauti at Illinois, 2012 47, Curtis Jacobs at Michigan, 2022 at Rutgers, 2014 3. Lamont Wade, at Ohio State, 2019 9 yards, Torrence Brown at Indiana, 2016 (forced by Brandon Bell) 14 yds, Nick Scott vs. Indiana, 2017 (forced by Irvin Charles) Arnold Ebiketie vs. Indiana, 2021 60 yards, Grant Haley vs. Ohio State, 2016 (Marcus Allen block) Parker Cothren at Northwestern, 2015 Dominic DeLuca vs. Minnesota, 2022 Jonathan Sutherland vs. Idaho, 2019 0 yards, Michael Yancich vs. Ohio State, 2012 (Mike Hull block) Team (Fumble recovered in end zone), vs. Ohio, 2022 Sean Clifford to Parker Washington (pass failed) vs. Central Michigan, 2022 Sean Clifford to Jahan Dotson vs. Michigan, 2021 52, Jordan Stout vs. Michigan, 2021

OPPONENT

100+ Yards Rushing: 150+ Yards Rushing: 200+ Yards Rushing: 30-34 Rushing Attempts: 35+ Rushing Attempts: Three Touchdowns Rushing: Four Touchdowns Rushing: 50+ Yard Run: 60+ Yard Run: 70+ Yard Run: Two Players Rush For 100 Yards: 300+ Yards Passing: 400+ Yards Passing: 500+ Yards Passing: 25-29 Pass Completions: 30-44 Pass Completions 45+ Pass Completions: 30-39 Pass Attempts: 40-49 Pass Attempts: 50+ Pass Attempts: 60+ Pass Attempts: Four Touchdown Passes: Five Touchdown Passes: Four Interceptions Thrown: Five Interceptions Thrown: 300+ Yards Total Offense: 400+ Yards Total Offense: 500+ Yards Total Offense 100+ Yards Receiving: 150+ Yards Receiving: 200+ Yards Receiving: 10+ Receptions: 50+ Yard Reception: 70+ Yard Reception: 80+ Yard Reception: 90+ Yard Reception: Three Touchdown Receptions: Kickoff Return For Touchdown: 90-Yard Kickoff Return: 100-Yard Kickoff Return Punt Return For Touchdown: 70-Yard Punt Return: 80-Yard Punt Return: Multiple Interceptions: Interception Return For Touchdown: Fumble Return For Touchdown Blocked Punt: Blocked Punt For Touchdown: Blocked Field Goal: Blocked Extra Point: 2, Team (blocked punt, snap out of the end zone on punt), lowa, 2018 Safety: Two Safeties: Team (blocked punt, snap out of the end zone on punt), lowa, 2018 Defensive Extra Point: 50-Yard Field Goal: Four Field Goals

- Croke Park Classic (Dublin, Ireland) | ! - Orange Bowl | \$ - Outback Bowl | ^ - Rose Bowl | * - TicketCity Bowl @ - PlayStation Fiesta Bowl | + - VRBO Citrus Bowl | ~ Goodyear Cotton Bowl

(SR) - School Record | (OR) - Opponent Record



Tyler Davis at Rutgers, 2016

Collin Wagner vs. Temple, 2010