

UNIVERSITY OF MINNESOTA ATHLETIC COMMUNICATIONS | 225 BIERMAN ATHLETIC BUILDING, 516 1518 AVE SE, MINNEAPOLIS, MN 55455 | GOPHERSPORTS.COM

2022 SCHEDULE

	RANK	OPPONENT	TIME	тν	RESULT		
SE	SEPTEMBER						
1	RV/RV	New Mexico State	8 p.m.	BTN	W, 38-0		
10	RV/RV	Western Illinois	11 a.m.	BTN	W, 62-10		
17	RV/RV	Colorado	2:30 p.m.	ESPN2	W, 49-7		
24	RV/RV	at RV/21 Michigan St.*	2:30 p.m.	BTN	W, 34-7		
00	TOBER						
1	21/23	Purdue**	11 a.m.	ESPN2	L, 10-20		
15	RV/RV	at #24/RV Illinois*	11 a.m.	BTN	L, 14-26		
22	RV/NR	at #16/16 Penn State*	6:30 p.m.	ABC			
29		Rutgers*	1:30 p.m.	BTN			
NO	VEMBER	ર					
5		at Nebraska*	TBA	TBA			
12		Northwestern*	TBA	TBA			
19		lowa*	TBA	TBA			
26		at Wisconsin*	TBA	TBA			
* Bi	* Big Ten game // ^ Homecoming game // All times Central						
AP	AP/Coaches Poll rankings as of day of game						

AP/Coaches Poll rankings as of day of game

WEEKLY MEDIA SCHEDULE

10/17 10 a.m.	Head Coach P.J. Fleck (in person)
10/18 12 p.m.	Gopher Football Weekly with P.J. Fleck (KFAN)
1:15 p.m	n. Student-athletes press conference (in person)
10/19 1 p.m.	DC Joe Rossi, OC Kirk Ciarrocca,
	TE Brevyn Spann-Ford (via Zoom)
10/20	No Availability
10/21	No Availability

10/22 6:30 p.m. at Penn State

UPDATED BIOS & STATS

Visit GopherSports.com for updated bios and career stats.

TABLE OF CONTENTS

Page 15 Pages 16-19 Pages 20-21 Pages 22-23 Page 24 Pages 25-26	Roster, Pronunciations Single-Game Career Highs Longest Plays, Scoring Drives Career Starts/Games Played, Starting Lineups The Last Time Best of the Fleck Era
0	
0	Game Recaps Governor's Victory Bell
raye 44	Governors victory dell

ATHLETIC COMMUNICATIONS

Paul Rovnak e-mail: psrovnak@umn.edu | cell: 651-592-5741 Karl Anderson e-mail: kganders@umn.edu | cell: 612-910-2564 @GopherFootball | GopherSports.com

RV/NR minnesota at #16/16**PENN STATE**



Minnesota Record: 4-2, 1-2 B1G Head Coach P.J. Fleck 6th Year (10th overall) at Minnesota: 39-25 vs. Penn State: 1-0 Overall Record: 69-47 vs. Penn State: 1-0

Penn St Record: 5-2, 2 Head Coach Jame 9th Year (12th at Penn State vs. Minnesota: 1-1 Overall Record: 96-50 vs. Minnesota: 1-1

Strea Last Meet

e:	Oct. 22, 2022 / 6:30 p.m. CT
	University Park, Pa.
	Beaver Stadium
	Natural Grass
	106,572
erall:	Minnesota Trails 6-9
k:	Minnesota Won 1
PA:	Minnesota Trails 2-5
k:	Minnesota Lost 3
ting:	Minnesota won 31-26
	in Minneapolis (11/9/19)

Television: ABC Joe Tessitore (PXP) Greg McElroy (Analyst) Katie George (Reporter) **Badin: KFAN** SiriusXM: 135 or 195 SXM App: 957 Mike Grimm (PXP) Darrell Thompson (Analyst) Justin Gaard (Reporter) Tanner Hoops (Host) Dan Rowbotham (Engineer)

FIVE THINGS TO KNOW

Looking to snap a two-game losing streak, RV/NR Minnesota (4-2, 1-2 B1G) stays on the road for the second straight week with a visit to No. 16/16 Penn State (5-2, 2-2) Saturday. Kickoff is set for 6:30 p.m. on ABC with radio coverage on KFAN.

Saturday marks the 16th battle for the Governor's Victory Bell, 2 a full history of which can be found on Page 44. First played for

in 1993 in recognition of Penn State's first Big Ten game, the all-time series record for the Bell is tilted in the Nittany Lions' favor at 9-6. The Bell is currently in Minnesota's possession following a 31-26 victory in 2019. The Gophers are looking for consecutive wins in the series for the first time since winning four straight from 1999-04

Minnesota boasts one of the best defenses in the nation under 3 defensive coordinator Joe Rossi. The Golden Gophers rank

sixth in the country by allowing 263.7 total yards per contest. They also have the No. 4 defense in terms of scoring (11.7

ppg) and fifth-ranked unit for passing yards allowed (159.2), as well as the No. 20 rush defense (104.5). Minnesota joins Georgia, Illinois, Michigan, Ohio State and Syracuse as the only teams in the

nation that rank in the top 20 of each of those categories. Minnesota has allowed 70 points through its first six games, its fewest since yielding 55 through six games in 1999 and second fewest since giving up 44 through six games in 1967. The Gophers have outscored opponents 207-70 this year, for a scoring differential of +137 that is their best through six games since 2003 (+167) and third best overall since 1934.

With Penn State ranked 16th, Saturday marks the second straight game that Minnesota is facing an AP Top-25 opponent

on the road after playing at No. 24 Illinois last week. It's the first time since 2016 that the Gophers will play consecutive road games against ranked teams. Minnesota is 2-5 all-time against the Nittany Lions when they are ranked, with one of those wins coming in the most recent matchup between the schools, a 31-26 victory in Minneapolis in 2019. The other was one of the most notable wins in program history when unranked Minnesota took down then-No. 2 Penn State in State College, 24-23, in 1999. (more info on Page 3). The Gophers are looking to snap an 11-game losing streak to

				j			
BEST OF THE BEST Here's how Minnesota's defense ranks this season							
compared to some of the other top units in the nation. TEAM TOTAL SCORING RUSH YPG PASS YPG							
Illinois Boise State	1	1 22	3 19	2			
Georgia	3	2	5	8			
Michigan	4	5	6	9			
Ohio State		10	9	7			
Minnesota lowa	5	4	20 24	5 3			
Syracuse	8	6	11	12			
Air Force	9	12	47	4			
Rutgers	10	36	8	27			

ranked opponents on the road, last winning at then-No. 21 Nebraska in 2014.

The 2022 campaign is the sixth for head coach P.J. Fleck at Minnesota, where he holds a record of 39-25. He is 5 already tied for fifth in program history for wins, sixth in Big Ten wins (22), and is seventh in games coached (64). Fleck's .609 win percentage is third best among the 11 Minnesota coaches with at least 45 games under their helm behind only Henry L. Williams (.786, 1900-21) and Bernie Bierman (.716, 1932-41, 45-50). A win Saturday would make Fleck the fifth coach at Minnesota to reach 40 wins and he is on track to do it in the third fewest games (65). In his 10th season overall as a college head coach, Fleck is 69-47 (.595).

	2
	2

Mohamed Ibrahim returned from a one-game absence to run for 127 yards and a touchdown at Illinois Saturday. He's run for 100+ yards in each of his last 14 games and is one touchdown shy of tying the Minnesota career record of 43.

IUIA	AI #	
	Date/Time:	Oct. 22, 2022 / 6:
	Site:	University Park,
	Stadium:	Beaver Stadium
÷	Surface:	Natural Grass
ate	Capacity:	106,572
2-2 B1G	Series Overall:	Minnesota Trails
es Franklin overall)	Streak:	Minnesota Won
: 72-35	Series in PA:	Minnesota Trails
	Strook	Minnocota Lost

Minnesota at Penn State // Oct. 22, 2022

QUICK FACTS

UNIVERSITY FACTS

Location: Minneapolis, Minn. Population: 429,954 Founded: 1851 Joined Big Ten: 1896 (charter member) First Year of Big Ten Football: 1896 Enrollment: 52,376 Nickname: Golden Gophers Colors: Marcon and Gold Band: University of Minnesota Marching Band President: Joan T.A. Gabel Director of Athletics: Mark Coyle Faculty Reps: Dr. Frances Homans, Dr. Donald Dengel Ticket Office Phone: 612-624-8080 Website: GopherSports.com

TEAM INFORMATION

Offensive Formation: Multiple Defensive Formation: 4-3 Letterwinners returning from 2021: 41 (17 offense, 20 defense, 4 specialists) Letterwinners lost from 2021: 24 (10 offense, 13 defense, 1 specialists) Starters Returning from 2021: 14 (5 offense, 5 defense, 4 specialists) Starters Lost from 2021: 12 (6 offense, 6 defense, 0 specialists)

COACHES

P.J. Fleck (SL)	Head Coach
Kirk Ciarrocca (PB)	Offensive Coordinator / QBs
Joe Rossi (PB)	Defensive Coordinator / LBs
Kenni Burns (SL)	Asst. Head Coach / RBs
Brian Callahan (SL)	Run Game Coordinator / O-line
Danny Collins (SL)	Safeties
Paul Haynes (SL)	Cornerbacks / Co-DC
Greg Harbaugh (PB)	Tight Ends
Matt Simon (SL)	WRs / Co-Offensive Coordinator
Rob Wenger (SL)	Spec. Teams Coord. / Rush Ends
Brick Haley (SL)	Defensive Line
Gameday Locations: SL	Sideline; PB - Press Box

TEAM HISTORY

First Year of Football: 1882 All-Time Record: 722-534-44 (.572) All-Time Big Ten Record: 366-406-28 (.475) Huntington Bank Stadium Record: 55-36 (.604) Big Ten Championships (Last): 18 (1967) All-Time Bowl Record: 10-12 National Championships: 7 Consensus All-America Selections: 36 First Team All-Big Ten Selections: 185

A WIN WOULD...

 Make Minnesota 7-9 all-time against Penn State, including 3-5 in University Park, and 2-0 versus the Nittany Lions under P.J. Fleck

· End a three-game losing streak at Beaver Stadium

• Give the Gophers their third straight win over a team from the Big Ten East

• Avoid the team's first three-game losing streak overall since dropping four straight in 2018

Enhance Fleck's record to 40-25 at Minnesota and 70-47 overall, making him one of five coaches in program history to reach 40 wins

• Get Fleck his 40th win in 65 games as Gophers head coach, third fastest in team annals to get there

• Snap an 11-game losing streak on the road to teams ranked in the AP Poll

• Be Minnesota's first win on the road over an AP Top 20 team since winning at then-No. 6 Ohio State in 2000

 Push the Gophers to 16-5 in their last 21 games away from Huntington Bank Stadium

FACING PENN STATE

Minnesota and Penn State meet for the 16th time on Saturday with the Golden Gophers trailing in the all-time series 9-6.

▶ The Golden Gophers won, 31-26, when the teams last met in Minneapolis in 2019 and have prevailed in two of the past three matchups.

▶ In University Park, Minnesota trails 2-5. It won two in a row at Beaver Stadium in 1999 and 2003 but has since dropped the last three contests there.

▶ Due to scheduling quirks, it'll be the first time in six seasons that the teams will be playing at Penn State. Not having played there since Oct. 1, 2016, it's currently Minnesota's longest gap between road games within the Big Ten. The next closest is last playing at Michigan in 2017, while it's faced every other team on the road since 2019.

▶ P.J. Fleck is 1-0 all-time against Penn State after the 2019 home victory. He has faced 27 teams as head coach of Minnesota and is undefeated against 16 of them. In his coaching career, he's taken on 42 teams and has not lost to 20 opponents.

	PLAYER CONNECTIONS MINNESOTA (YR.) PENN STATE (
Our Lady of Good Counsel (MD)	Mohamed Ibrahim (6th)	Landon Tengwall (R-Fr.)	

Minnesota has three Pennsylvaniva natives on its roster:redshirt junior RB Trey Potts (Williamsport), freshman DL Anthony Smith (Shippensburg) and freshman WR Ike White (Philadelphia).

► Gophers redshirt junior long snapper Austin Sullivan suited up for Penn State during the team's 2019 home slate but did not see game action in a redshirt season.

► Gophers offensive coordinator/quarterbacks coach **Kirk Ciarrocca** hails from Lewisberry, which is about two hours southeast of University Park, and graduated from Temple University in Philadelphia.

Ciarrocca spent the 2020 season with the Nittany Lions as their OC/QBs coach.

Minnesota defensive coordinator/linebackers coach Joe Rossi is from Pittsburgh, about three hours southwest of Penn State, and graduated from Allegheny College in Meadville, Pa.

Penn State has one Minnesotan on its roster in redshirt freshman DL Davon Townley Jr. from Minneapolis and North Community High School.

Minnesota running backs coach Kenni Burns played at Indiana from 2003-06. Penn State OC/QBs coach Mike Yurich was a GA with the Hoosiers for those first two years.

▶ Penn State enters the game with a 5-2 record overall and is third in the Big Ten East with a 2-1 mark in league play. The Nittany Lions won their first five games of the season before falling last week at Michigan, 41-17.

▶ Minnesota and Penn State have played one common opponent so far in Purdue. The Gophers lost at home to the Boilermakers, 20-10, on Oct. 1, while the Nittany Lions opened the season with a 35-31 win at Purdue.

► Sean Clifford has completed 92-of-156 passes for 1,150 yards with nine touchdown passes and two interceptions for Penn State this year. He's also rushed 32 times for 141 yards and four scores. However, he exited in the fourth quarter of Saturday's loss to Michigan due to injury and did not return. Clifford was replaced by Drew Allar, who has competed 17-of-29 passes this season for 200 yards with two TDs and no picks.

▶ Nicholas Singleton has 482 rushing yards with five touchdowns on 69 carries to lead the Nittany Lion rushing attack. His 6.99 yards per carry is second best in the Big Ten and sixth nationally. Kaytron Allen is not far behind Singleton with 319 rush yards and four TDs on 63 carries.

► The receiving corps is led by Mitchell Tinsley and Parker Washington. Tinsley has a team-high 24 catches for 282 yards and three touchdowns, while Washington has 23 receptions for a team-best 318 yards. Meanwhile, Brenton Strange leads the Nittany Lions with four receiving scores.

Defensively, Ji'Ayir Brown leads the team with 34 tackles and, he's also got 3.5 tackles for loss. Adisa Isaac has a team-high 4.5 TFLs, while Dani Dennis-Sutton's 3.0 sacks are most on the sugad.

▶ Brown and Zakee Wheatley each have two interceptions to lead Penn State, while Joey Porter Jr. has broken up 10 passes. His 1.7 passes defended per game ranks third in the country and second in the Big Ten.

LAST TIME VS. THE NITTANY LIONS

▶ With assistance from the AP: Minnesota's Jordan Howden picked off Sean Clifford in the end zone with 1:01 left, the third interception thrown by Penn State's quarterback, and the 13th-ranked Gophers held on for a 31-26 victory over the fifth-ranked Nittany Lions for their first win over a top-five team in 20 years in 2019.

Tanner Morgan passed for 339 yards and three touchdowns to direct a dismantling of Penn State's staunch defense.

► Rashod Bateman got the Gophers going with a 66-yard score on their first possession and finished with seven catches for 203 yards, the second-most in program history. Tyler Johnson had seven receptions for 104 yards and a touchdown, too, as Minnesota made enough early gains to hold up during the late rally by Penn State.

▶ Journey Brown's second rushing touchdown of the game with 3:49 to go cut the lead to five points, and the Gophers promptly went three and out. K.J. Hamler muffed the punt when a teammate backed into him, and though the Nittany Lions recovered, they were pushed back to their 28-yard line.

► Clifford, who went 23 for 43 for 340 yards and one score, connected with Jahan Dotson for 49 yards to get Penn State to the 11. Two plays later, however, came the drive killer for Penn State. Daniel George was called for offensive pass interference during an over-the-middle catch by Brown that reached the 2. Clifford, who was off target for most of the day, overthrew George on the next play before the game-sealing pick by Howden. Clifford, who came into the game leading the Big Ten in total offense, had only three interceptions over the first eight games.

► Antoine Winfield Jr. had the first two picks in the first half, matching the FBS lead and setting the all-time Minnesota record with seven on the season. Both were inside the 10-yard line.

▶ The Gophers had 321 yards and a 24-13 lead at halftime, already the most points allowed in a game by the Nittany Lions on the season, but a fumble near midfield at the end of a run on the first play after a punt sapped some momentum.

▶ Penn State went the other way for a touchdown pass from Clifford to backup tight end Nick Bowers, but Bateman broke open again for a 36-yard gain on the next drive to set up a scoring plunge by **Seth Green**.

Chris Williamson batted down Clifford's fourth-down throw into the end zone on the ensuing drive by Penn State, giving the Gophers another opportunity to drain the clock.

PREVIOUSLY IN UNIVERSITY PARK

▶ With assistance from the AP: Saquon Barkley scored on a 25-yard run on Penn State's first offensive play of overtime and the Nittany Lions beat Minnesota 29-26 when the teams last met in University Park in 2016.

Minnesota at Penn State // Oct. 22, 2022

TEAM COMPARISON

	MINN	PSU
Points Per Game	34.5	31.5
Points Allowed Per Game	11.7	19.2
Rush Yards Per Game	227.3	179.0
Rush Yards Allowed Per Game	104.5	136.0
Pass Yards Per Game	214.8	235.3
Pass Yards Allowed Per Game	159.2	242.5
Interceptions Thrown/Made	7/6	2/6
Total Offense Per Game	442.2	414.3
Total Defense Per Game	263.7	378.5
Yards Per Play	6.57	6.05
Yards Per Play Allowed	4.65	5.16
1st Downs Per Game	25.3	20.3
1st Downs Allowed Per Game	14.5	20.8
Turnover Margin	0	+7
Sacks By/Allowed Per Game	1.50/1.00	2.33/1.50
3rd Down Offense/Defense	66.2/21.9	33.8/36.2
4th Down Offense/Defense	50.0/69.2	56.2/56.2
Red Zone Offense/Defense	89.7/90.9	95.5/76.2
Kick Return Average	26.44	17.85
Punt Return Average	6.83	7.90
Field Goal Percentage	85.7	62.5
Punting Average	39.75	44.54
Time of Possession	34:58	29:50
Penalties/Yards Per Game	3.67/33.83	5.83/54.33

NCAA RANKING COMPARISON

	MINN	PSU
Points Per Game	37	55
Points Allowed Per Game	4	22
Rush Yards Per Game	16	45
Rush Yards Allowed Per Game	20	56
Pass Yards Per Game	94	74
Pass Yards Allowed Per Game	5	83
Total Offense Per Game	38	63
Total Defense Per Game	6	69
Yards Per Play	30	54
Yards Per Play Allowed	10	39
1st Downs Per Game	18	82
1st Downs Allowed Per Game	9	76
Turnover Margin	69	12
Sacks By/Allowed Per Game	106/17	47/41
3rd Down Offense/Defense	1/1	105/54
4th Down Offense/Defense	64/111	46/85
Red Zone Offense/Defense	30/117	9/28
Kick Return Average	9	105
Punt Return Average	76	60
Field Goal Percentage	33	102
Punting Average	112	32
Time of Possession	5	68
Penalties/Yards Per Game	1/4	48/59

BIG TEN STANDINGS

	West	B1G	Pct.	Overall	Pct.	Strk.
1.	Illinois	3-1	.750	6-1	.857	W5
	Purdue	3-1	.750	5-2	.714	W4
3.	Nebraska	2-2	.500	3-4	.429	L1
4.	Minnesota	1-2	.333	4-2	.667	L2
	lowa	1-2	.333	3-3	.500	L2
	Northwestern	1-2	.333	1-5	.167	L5
7.	Wisconsin	1-3	.250	3-4	.429	L1
	East	B1G	Pct.	Overall	Pct.	Strk.
1.	Michigan	4-0	1.000	7-0	1.000	W7
	Ohio State	3-0	1.000	6-0	1.000	W7
3.	Penn State	2-1	.667	5-1	.833	L1
4.	Maryland	2-2	.500	5-2	.714	W1
5.	Indiana	1-3	.250	3-4	.429	L4
	Michigan State	1-3	.250	3-4	.429	W1
7.	Rutgers	0-3	.000	3-3	.600	L3
				CHEDUL	E.	
00	ct. 22 Iowa at Ohi		,	· · ·		
_	Indiana at F					
Purdue at Wisconsin, 2:30 p.m. (ESPN)						
Northwestern at Maryland, 2:30 p.m. (BTN) Minnesota at Penn State, 6:30 p.m. (ABC)						
_	Minnesota	at Pen	n State	, 6:30 p.n	n. (ABC)	

Illinois, Michigan, Michigan State, Nebraska

► Barkley finished with 63 yards on 20 carries for Penn State and Trace McSorley completed 19 of 40 passes for 335 yards and a touchdown. McSorley added 73 rushing yards and another score for the Nittany Lions, who battled back from a 13-3 halftime deficit to salvage momentum in a season already soured by injuries.

Mitch Leidner completed 24 of 40 passes for 241 yards with a touchdown, and Rodney Smith and Shannon Brooks added 104 and 100 rushing yards, respectively, for Minnesota. Brooks and Drew Wolitarsky scored touchdowns for the Gophers and Irvin Charles hauled in an 80-yard score for Penn State.

► Emmit Carpenter kicked four field goals for Minnesota, including a go-ahead 37-yarder with 54 seconds to go. But Tyler Davis' third field goal, a 40-yarder with two seconds left, forced overtime. Carpenter's 46-yarder put Minnesota up after the first half of overtime before Barkley ended it on the next play.

Penn State's star running back was bottled up for much of the afternoon and was forced to the sideline when it appeared he was hurt in the first half. Barkley averaged just two yards per carry before his game-sealing run.

NOTABLE WINS OVER PENN STATE

▶ Nov. 9, 2013: David Cobb carried 27 times for 139 yards and a touchdown, and Minnesota held Penn State scoreless over the final 33-plus minutes to grind out a 24-10 victory. Philip Nelson had 186 yards and a score on 15-for-24 passing, plus one touchdown and 40 yards rushing.

Oct. 2, 2004: Laurence Maroney ran for 144 yards and a touchdown and Minnesota overcame Penn State's scrappy defense to beat the Nittany Lions 16-7.

Nov. 6, 1999: Arland Bruce made a diving 27-yard catch on a tipped ball on fourth-and-16 with 1:22 left, setting up Dan Nystrom's 32-yard field goal as time ran out to beat the undefeated and second-ranked Nittany Lions, 24-23. Billy Cockerham was 14-of-24 for 277 yards and two TDs, and he ran for 44 yards and a score.

RECAPPING ILLINOIS

▶ With assistance from the AP: Chase Brown rushed for 180 yards on a career-high 41 carries and caught a 40-yard touchdown pass, Minnesota was limited to its fewest yards in five years, and No. 24 Illinois won its sixth straight game with a 26-14 victory Saturday.

▶ Mohamed Ibrahim rushed for 127 yards, his nation-leading 14th straight 100-yard game and the bulk of the Gophers' 180 total yards.

Minnesota quarterback Tanner Morgan, held to just 21 yards on 4-for-12 passing, left early in the fourth quarter after taking a hit to the head. Athan Kaliakmanis entered for the Gophers and was intercepted twice.

Illinois quarterback Tommy DeVito, back from an ankle injury that forced him out of last week's game at lowa in the first half, ran for a 5-yard touchdown early in the third quarter to put the Illini up 20-14. He completed 25 of 32 passes for 252 yards and a touchdown.

Brown got wide open on a wheel route for his 40-yard touchdown to finish Illinois' nine-play, 75-yard drive to open the game. Fabrizio Pinton tacked on a 31-yard field goal to give the Illini a 10-0 lead early in the second quarter. Pinton then connected from 23 yards in the third and from 30 yards in the fourth to extend Illinois' lead.

▶ Ibrahim was about all Minnesota had going offensively. The Gophers were just 2 of 7 on third downs and finished with their fewest yards since gaining 133 against Ohio State in 2017.

No opponent had scored a touchdown at Memorial Stadium this season before Morgan's 9-yard run in the middle of the second quarter. Quentin Redding's 92-yard return of the second-half kickoff set up Ibrahim's 4-yard touchdown, which gave the Gophers a brief 14-13 lead.

IN THE POLLS

► After losing two straight Minnesota has fallen out of the USA Today Coaches Poll but remains among those receiving votes in the Associated Press Poll.

► As noted on Page 1, Penn State enters Saturday's game ranked 16th in the AP Poll. The Golden Gophers are 0-9 all-time against teams with that ranking; all have come with the Gophers themselves unranked. The most recent matchup came in a 2015 loss at Northwestern.

▶ Minnesota is actually 2-2 in its last four games against teams ranked 16th or better by the AP. The most recent occurence was a loss to No. 4 Ohio State to open 2021, but prior to that it beat No. 9 Auburn in the 2020 Outback Bowl. In the 2019 regular season, the Gophers lost at home to No. 13 Wisconsin, but three weeks before that topped No. 5 Penn State in Minneapolis.

► The Gophers are 1-1 against ranked foes this season. Last week, they lost at No. 24/RV Illinois, 26-14, but the Golden Gophers did beat RV/21 Michigan State on Sept. 24, 34-7.

► Aside from Penn State, Illinois is the only other opponent on Minnesota's schedule to be ranked in both of the latest polls, coming in at No. 18 from the AP and No. 20 by the Coaches in each. In addition, Purdue is receiving votes in both polls.

▶ Minnesota was receiving votes in the AP Preseason Poll. 2022 is the 11th season that Minnesota can make that claim, including three of the past four years, according to CollegePollArchive.com. The Gophers are looking to start and finish the year in the AP Poll for the second time in program history, also doing so in 2019.

SUCCESS ON 3RD DOWNS

On 3rd downs this season, Minnesota leads the country in both conversion percentage and opponent conversion percentage.

▶ Minnesota's offense has converted 47 of 71 3rd downs for a nation's best 66.2 percent. For context, Ohio State is in second place at 58.0 percent, and there are only 14 teams other than Minnesota above 50 percent in the FBS this year.

▶ The Gophers went 2-of-7 (28.6%) on third downs at Illinois and 4-of-12 (33.3%) against Purdue. Prior to that, they converted on over 63 percent in each of the other four contests, including 13-of-15 (86.7 percent) versus Colorado and 10-of-12 (83.3) at Michigan State.

▶ On the other side of the ball, Minnesota has allowed opponents to convert just 16-of-73 third downs, a measly 21.9 percent. Alabama (25.2 percent) and Marshall (25.6) are the only other teams in the FBS below 26 percent.

► The 16 conversions are by far the fewest in the nation as James Madison, Marshall and Ohio State are second with 22 allowed.

▶ Illinois has had the most "success" against Minnesota this year by converting 6-of-17 3rd downs (35.3%). Otherwise, Purdue was 4-of-14 (28.6%), Michigan State was 2-of-8 (25.0%), New Mexico State was 2-of-9 (22.2%), Colorado was 1-of-12 (8.3%) and Western Illinois was 1-of-13 (7.7%).

THE EPITOME OF EFFICIENCY

► According to BCFToys.com, Minnesota has been one of the most efficient teams this year in regards to points per drive, net available yards and net yards per play.

 Ratings and supporting data on BCFToys is calculated from the results of non-garbage possessions in FBS vs.
 FBS games.

Minnesota at Penn State // Oct. 22, 2022

ALL-TIME VS. PENN STATE

			. VO.			DIA	
Overa	11:						6-9
Home	:						4-4
Away	:						2-5
Year	Date	AP	Ranks	W/L	Sco	re	Venue
1993	9/4	-	/ 17	L	20-3	38	Away
1994	9/3	-	/ 9	L	3-5	6	Home
1997	10/18	3 -	· / 1	L	15-1	6	Away
1998	10/10) -	/ 13	L	17-2	27	Home
1999	11/6	-	/ 2	W	24-2	23	Away
2000	10/7		- / -	W	25-1	6	Home
2003	9/27	2	4 / -	W	20-1	4	Away
2004	10/2	1	8/-	W	16-	7	Home
2005	10/1	1	8/-	L	14-4	14	Away
2006	10/7		- / -	L	27-28	(ot)	Home
2009	10/17	7 -	/ 14	L	0-2	0	Away
2010	10/23	3.	- / -	L	21-3	33	Home
2013	11/9		- / -	W	24-1		Home
2016	10/1		- / -	L	26-29 (ot)		Away
2019	11/9	1	3/5	W	31-2	26	Home
CAF	REE	R S1	ATS	VS. F	PENI	N S1	ΓΑΤΕ
PLAYE	R	GP/GS	C-A	INT	TD	YDS	RTG
Morgar	n	1/1	18-20	0	3	339	
PLAYE	R	GP/GS	RUSH	YDS	TD	AVG	LG
Ibrahim	I	1/0	7	33	0	4.7	21
Morgar	ı	1/1	4	0	0	0.0	7
	-						
PLAYE		GP/		2 YDS 31	TD 1	AVG	
Autmar		1/0		31 1		10.3 1.0	21 1
Spann-	Fora	1/0	JI	1	0	1.0	1
PLAYE	R	GP/G	S TKL	TFL (SK) INT	PBU	FF/FR
Howde	n	1/1	6	0	1-0	1	0/0
Sori-Ma	arin	1/1	5	0	0	0	0/0
Oliver		1/0	1	0	0	0	0/0
PLAYE	R	GP/GS	FG-FGA	LG X	P-XPA	PUNT	AVG

- 11-405 36.8 Trickett[^] 1/0 - -^ Stats recorded while playing at Kent State

Players listed recorded statistics beyond participation

ON THIS DATE

Minnesota	is 9-7 all-1	time when pla	aying on Oct. 22.
• 1892	W	40-24	vs. Grinnell
• 1898	L	0-6	vs. Iowa State
• 1904	W	146-0	vs. Grinnell
• 1921	W	6-0	vs. Indiana
• 1927	W	38-0	vs. Iowa
• 1932	W	21-6	at lowa
• 1949	L	7-14	at #12 Michigan
 1955 	L	13-14	at #1 Michigan
• 1960	W	10-0	at Michigan
• 1966	L	0-49	at Michigan
• 1977	W	16-0	vs. #1 Michigan
• 1983	L	8-19	at Northwestern
• 1988	L	6-13	vs. Ohio State
• 1994	W	17-14	at Wisconsin
• 2011	L	14-41	vs. Nebraska
• 2016	W	34-32	vs. Rutgers

▶ The Minnesota offense is averaging 2.95 points per drive, 28th in the FBS, while the defense is fifth at 1.18. The net rating of 1.77 points per drive ranks eighth in the country behind only Ohio State (3.71), Georgia (3.13), Michigan (2.76), Tennessee (2.00), Alabama (1.95), Ole Miss (1.86) and UCLA (1.80).

Available yards percentage is calculated by dividing drive yards earned by available yards measured from starting field position to end zone.

▶ The Gophers rank 24th offensively in available yards percentage at .576, while the defense is No. 10 at .351. That gives them a net percentage of .225 that sits eighth behind Ohio State (.479), Georgia (.411), Michigan (.362), UCLA (.290), James Madison (.273), Alabama (.272) and Illinois (.241).

Minnesota also ranks 45th in offensive yards per play at 6.16, while the defense is sixth in the FBS at 4.32. The net difference of 1.84 puts the team 10th in the country behind Ohio State (4.45), Michigan (3.31), Georgia (3.14), Alabama (2.55), UCLA (2.53), Texas (2.36), TCU (2.08), Ole Miss (2.01) and Western Kentucky (1.95).

EXPLOSIVE PLAYS PUSH OFFENSE

Minnesota's offense is averaging 6.57 vards per play this season, 30th in the country, and that's been aided by 101 plays from scrimmage of at least 10+ yards. That figure is tied for 47th in the nation, but 40 of the teams above the Gophers has played seven games while Minnesota has played six.

▶ In those 101 plays, 45 have been rushes of at least 10 yards, tied for the 18th most in the country. Fourteen teams ranked above Minnesota have played seven or more games.

A list of the Gophers' longest plays this year can be found on Page 22.

AT THE HALFWAY MARK

Minnesota has reached the halfway mark of the season with a 4-2 record.

Since the NCAA allowed 12 regular season games starting in 2006 (and excluding the 2020 COVID season), Minnesota has had a 4-2 record or better at the midway point of the season nine times in the prior 15 seasons.

Minnesota reached a bowl games in all nine of those seasons, got to at least eight wins five times and nine wins at least three times. Two of the three nine-win seasons have come under P.J. Fleck.

Year	Thru 6 games	Final Record	Bowl
2006	2-4	6-7	Insight (L)
2007	1-5	1-11	N/A
2008	5-1	7-6	Insight (L)
2009	4-2	6-7	Insight (L)
2010	1-5	3-9	N/A
2011	1-5	3-9	N/A
2012	4-2	6-7	Car Care (L)
2013	4-2	8-5	Texas (L)
2014	5-1	8-5	Citrus (L)
2015	4-2	6-7	Quick Lane (W)
2016	4-2	9-4	Holiday (W)
2017	3-3	5-7	N/A
2018	3-3	7-6	Quick Lane (W)
2019	6-0	11-2	Outback (W)
2021	4-2	9-4	Guaranteed Rate (W)
2022	4-2		

Morgan leads maroon & Gold

Sixth-year senior quarterback **Tanner Morgan** is in his fourth full season as the Minnesota starter, and he's become the winningest QB to wear the Maroon and Gold. Morgan was injured last week at Illinois and, as of Monday, his status for Saturday was still to be determined.

GOPHERS VS. NITTANY LION FACTS

LAST WINS	
Minnesota Home Win:	11/9/2019 (31-26)
 Minnesota Road Win: 	9/27/2003 (20-14)
 Penn State Home Win; 	10/1/2016 (29-26, ot)
Penn State Road Win:	10/23/2010 (33-21)
	10/20/2010 (00 21)
GOPHERS' STREAKS	
Current Streak:	Won 1
Home Streak:	Won 2
Away Streak:	Lost 3
 Longest Win Streak All-Time: 	4 (11/6/1999-10/2/2004)
Home Win Streak: 2 (2x, MR: 11/9/2013-present)
 Away Win Streak: 	2 (11/6/1999-9/27/2003)
 Longest Losing Streak All-Time: 4 (2x, MR: 10/1/2005-10/23/2010)
Home Losing Streak: 2 (2x,	MR: 10/7/2006-10/23/2010)
 Away Losing Streak: 	3 (10/1/2005-present)
THIS AND THAT	
 Most Gophers Points - Win: 	31 (31-26, 11/9/2019)
 Fewest Gophers Points - Win: 	16 (16-7, 10/2/2004)
 Most Gophers Points - Loss: 	27 (27-28 (ot), 10/7/2006)
 Fewest Gophers Points - Loss: 	0 (0-20, 10/17/2009)
Most Gophers Points - at Home:	31 (31-26, 11/9/2019)
Fewest Gophers Points - at Home	
Most Gophers Points - at PSU:	41 (41-14, 11/7/2020)
Fewest Gophers Points - at PSU:	
Most Penn State Points - Win:	56 (56-3, 9/3/1994)
Fewest Penn State Points - Win:	16 (16-15, 10/18/1997)
Most Penn State Points - Loss:	26 (26-31, 11/9/2019)
Fewest PSU Points - Loss:	7 (7-16, 10/2/2004)
Most PSU Points - at Home:	44 (44-14, 10/1/2005)
Fewest PSU Points - at Home:	14 (14-20, 9/27/2003)
Most PSU Points - in MPLS:	56 (56-3, 9/3/1994)
Fewest PSU Points - in MPLS:	7 (7-16, 10/2/2004)
Largest Gopher Home Win Margir	(, , , , , , , , , , , , , , , , , , ,
Largest Gopher Road Win Margin	
Largest PSU Home Win Margin:	30 (44-14, 10/1/2005)
Largest PSU Road Win Margin:	53 (56-3, 9/3/1994)
Times Gophers Shut Out: Times Dama State Shut Out:	1 0 (0-20, 10/17/2009)
<u>Times Penn State Shut Out:</u>	0
Overtime Games: 2, PSU leads 2-0	
Tie Games	0

At Monday's press conference, head coach P.J. Fleck said, "In terms of the quarterback situation, we have other quarterbacks that can play if he's not able to go, but that's not necessarily just ruled out yet."

Morgan is 31-14 as a starter, seven more wins than the previous school record of 24 held by Mitch Leidner. Morgan has completed 637 (second most in school history) of 1,027 passes (third most) for 9,236 yards (second most) and 63 touchdowns (second most) in his career.

▶ His career completion percentage of .620 is first in school history (48 points ahead of second place), as is his 151.58 efficiency rating and .689 win percentage.

▶ He has led the Gophers in passing each year since 2018, joining him with Adam Weber (2007-10) and Rickey Foggie (1984-87) as the only QBs in Gopher history to lead the team in passing yards four times. He is on track to become the first to do it in five years this season.

Morgan has at least 12 season and game team records and was All-B1G Honorable Mention in 2020. In 2019. he was named All-B1G Second Team. a Davev O'Brien Award semifinalist and a Manning Award finalist.

This season, he has completed 83-of-124 passes for 1,164 yards and seven touchdowns with five interceptions. He's also added 74 rushing yards and a career-high four touchdowns on 24 carries.

Morgan is 12th in the FBS and second in the Big Ten in yards per pass attempt (9.39). Also within the league, he's second in yards per completion (14.02) and fifth in pass efficiency (156.4) and completion percentage (.669).

Minnesota at Penn State // Oct. 22, 2022

THE POLLS

AP Poll Top 25 (Oct. 16)

Rnk	Team	Record	, PtsPvs.			
1.	Georgia (31)					
2.	Ohio State (17)	6-0	15092			
3.	Tennessee (15)	6-0	14746			
4.	Michigan	7-0	13845			
5.	Clemson	7-0	13364			
6.	Alabama	6-1	1232			
7.	Ole Miss	7-0	11739			
8.	TCU	6-0	1166 13			
9.	UCLA	6-0	1048 11			
10.	Oregon	5-1	95312			
11.	Oklahoma State	5-1	9138			
12.	USC	6-1	7			
13.	Wake Forest	5-1	79014			
14.	Syracuse	6-0	751 18			
15.	Utah	5-2	71520			
16.	Penn State*	5-1	62910			
17.	Kansas State	5-1	59917			
18.	Illinois*	6-1	24			
19.	Kentucky	5-2	414T-22			
20.	Texas	5-2	368T-22			
21.	Cincinnati	5-1	21			
22.	North Carolina	6-1	210 RV			
23.	North Carolina State	5-2	155 15			
24.	Mississippi State	5-2	150 16			
25.	Tulane	6-1	115 RV			
Others receiving votes: Purdue 95*, LSU 87, UCF 13,						

South Carolina 13, Kansas 12, Oregon State 6, James Madison 6, Maryland 5, South Alabama 4, Liberty 2, Minnesota 1, Florida State 1, Arkansas 1.

* - 2022 Opponent

AFCA Coaches Poll Top 25 (Oct. 16)

Rnk	Team	Record	Pts	Pvs.
1.	Georgia (43)	7-0	1550	2
2.	Ohio State (17)	6-0	1511	3
3.	Michigan (1)	7-0	1411	4
4.	Tennessee (2)	6-0	1408	8
5.	Clemson	7-0	1351	5
6.	Alabama	6-1	1236	1
7.	Ole Miss	7-0	1210	9
8.	TCU	6-0	1089	15
9.	Oregon	5-1	1000	11
10.	UCLA	6-0	995	12
11.	Oklahoma State	5-1	868	7
12.	USC	6-1	852	6
13.	Wake Forest	5-1	823	14
14.	Syracuse	6-0	738	18
15.	Utah	5-2	663	19
16.	Penn State*	5-1	653	10
17.	Kansas State			
18.	Kentucky	5-2	450	22
19.	Cincinnati	5-1	370	21
20.	Illinois*	6-1	341	RV
21.	Texas	5-2	336	24
22.	North Carolina	6-1	236	25
23.	North Carolina State	5-2	232	13
24.	Mississippi State	5-2	212	17
25.	Tulane	6-1	83	RV
Othe	rs receiving votes: LS	U 51, UCF 3	33, Kansas	30,
Sout	h Carolina 24, Purdue 2	3*, Marylan	d 15, Libert	y 12,
Wash	nington 9, Baylor 7, Coa	stal Carolin	a 5, Pittsbu	rgh

4, South Alabama 3, Arkansas 3, UTSA 1.

* - 2022 Opponent

 Last season, Morgan completed 149-of-250 passes for 2,044 yards and 10 touchdowns against nine interceptions for an efficiency rating of 134.3, and he added two rushing touchdowns. He ranked fourth in the B1G in yards per completion (13.72) and fifth in yards per pass (8.18).

MORGAN B1G PLAYER OF THE WEEK

After helping Minnesota to a 34-7 win at Michigan State on Sept. 24, Tanner Morgan was named the Big Ten Co-Offensive Player of the Week along with Michigan's Blake Corum.

Morgan completed 23-of-26 passes for 268 yards and three touchdowns with no interceptions. It was his fourth career game completing at least 83 percent of his passes, and he now owns the top three marks in program history after completing 88.5 percent against the Spartans.

It was his eighth career game with at least three touchdowns passes and the third of his career with at least that many scoring strikes and no interceptions.

Morgan was the first Gopher to be named Big Ten Offensive Player of the Week since Nov. 9, 2020, when Mohamed Ibrahim received the honor.

It was the third time in his career that Morgan was tabbed as the conference's Offensive Player of the Week. as he was also bestowed the honor on Nov. 11, 2019 and Sept. 30, 2019. Morgan and Adam Weber are the only Minnesota guarterbacks to be named Big Ten Offensive Player of the Week three times in their careers.

BACKING UP MORGAN

Thanks to the first three contests of the season being well in hand by halftime, Minnesota's backup guarterbacks have both been able to see extensive action this year.

Redshirt junior **Cole Kramer** has played in five games and completed 5-of-8 passes for 41 yards and added 26 yards on five carries, while redshirt freshman Athan Kaliakmanis has also played in five games and gone 5-of-11 for 84 yards with two interceptions.

When Morgan was injured at Illinois, it was Kaliakmanis who came on in relief. He completed two of his six passes for 17 yards and threw the first two interceptions of his career.

Kaliakmanis is seeing his first career action this sea-son. He was a four-star recruit according to 247Sports and ESPN and ranked as the No. 16 quarterback in the nation according to Rivals. He was listed as the No. 2 prospect in Illinois according to 247Sports and 267th overall by ESPN.

Kramer established himself last year as the team's Wildcat QB as he rushed 36 times for 165 yards and two TDs, averaging 4.6 yards per carry.

▶ Of his 36 carries, 15 came on third down and he turned 10 of them into first downs. Of the five he didn't convert, three were on plays of 3rd-and-5 or longer. A 3rd-and-3 rush against Nebraska went for 2 yards, but he followed with a 5-yard TD pass on 4th down.

Kramer also completed all three of his pass attempts for 62 yards and two touchdowns. Kramer was one of two players in the country last year, along with UCF's Ryan O'Keefe, with two touchdown passes on three or fewer attempts. Over the five prior seasons, Kramer was one of only 10 to accomplish the feat.

WORKHORSE IBRAHIM

Mohamed Ibrahim is back in 2022 after missing nearly all of last season following a season-ending lower leg injury in Minnesota's 2021 season opener. He missed the Purdue contest this year due to injury but returned with no signs of rust Saturday at Illinois with 127 rushing yards and a score on 15 carries.

On the season, Ibrahim has rushed 104 times in five games for 694 yards (6.7 average) and nine touchdowns. He's posted those numbers despite not playing beyond the opening drive of the second half in any of the first three contests this season.

Ibrahim is fourth in the country in rushing yards per game (138.8, 2nd in B1G), sixth in scoring (10.8, 2nd), ninth in rushing touchdowns (9, 2nd), 10th in total touchdowns (9, 2nd), 11th in all-purpose yards per game (145.80, 3rd) and yards per carry (6.67, 3rd) and 14th in rushing yards (694, 4th).

Ibrahim opened the year with 21 rushes for 132 yards and two touchdowns against New Mexico State, followed with 130 yards and two more scores on 23 carries versus Western Illinois, had 202 yards and three touchdowns on 23 carries against Colorado and tallied 103 yards and a score on 22 rushes at Michigan State prior to Saturday's game at Illinois.

Ibrahim has 19 career 100-yard rushing games, ► including a streak of 14 in a row from the 2020 Outback Bowl to the present. His 14-game streak is the longest active streak in the country and the longest in program history, four more than former Gopher Laurence Maroney.

According to ESPN Stats & Info, Ibrahim's current streak is the longest by any player since Ezekiel Elliott to do so in 15 straight games for Ohio State from 2014-15.

The 2020 Big Ten Ameche-Dayne Running Back of the Year, Ibrahim holds the program record with 42 career rushing touchdowns and four career games of 200 yards. He's also second in total touchdowns (42) and rushing vards per game (108.7), third in 100-vard games (19), fifth in rushing yards (3,697) and points scored (252), and sixth in yards per carry (5.68) and rush attempts (651).

An All-Big Ten First Team honoree and AP Third-Team All-American in 2020, Ibrahim ran 201 times (25th most in school single-season history) for 1,076 yards (23rd most in school single season-history) and 15 touchdowns (most ever for a junior at Minnesota and ranks fourth in school-single season history). He led the Big Ten in the following categories: rushing attempts (201), rushing yards (1,076), rushing yards per game (153.7), rushing touchdowns (15), scoring (90), points per game (12.9) and all-purpose yards per game (168.4).

He also set a school record with a rushing average of 153.7 yards per game and tied a school mark with four rushing scores in one game (at Maryland and at Illinois).

RELIABLE TIGHT END TARGET

Gopher tight end Brevyn Spann-Ford is making the most of his redshirt senior campaign so far as he leads the team in targets (28), receptions (18), receiving yards (252), yards after catch (101), and he is tied for second in touchdown receptions (1).

He's been targeted at least three times in every game, the only Gopher to make that claim this year. He's also the only Minnesota player to have at least one catch in each game this season; he's got two in each contest.

Spann-Ford saw his production grow over the final weeks of 2021, serving as a reliable target in the Gopher passing attack. Of Spann-Ford's 30 targets last year, 17 came in the final four weeks of the regular season, including a season-high six targets versus Illinois and four against Iowa and Wisconsin. He caught 23 passes for 296 yards and a touchdown last year, tying for third on the team in receptions and ranking fourth in receiving yards.

Spann-Ford's 76.7 percent catch rate was the best on the team for anyone with at least 10 targets last year.

Minnesota at Penn State // Oct. 22, 2022

HONORS AND AWARDS

Chris Autman-Bell, WR

Watch List: East-West Shrine Bowl 1000, Senior Bowl
Preseason Third Team All-Big Ten (Athlon, PFF)

Trill Carter, DL

- Preseason Second Team All-Big Ten (Phil Steele) Chuck Filiaga, OL
- Watch List: Polynesian College Football Player of the Year Award
- Preseason Third Team All-Big Ten (Phil Steele) Jordan Howden. DB

Watch List: Senior Bowl

- Preseason Fourth Team All-Big Ten (Athlon)
- Mohamed Ibrahim, RB
- PFF Second Team Midseason All-America Team
- Senior Bowl Offensive Player of the Week (9/19)
- Rose Bowl Game Big Ten Player of the Week (9/19)
- PFF Team of the Week (Week 3, 9/20)
- Watch Lists: Comeback Player of the Year Award, Doak Walker Award, East-West Shrine Bowl 1000, Maxwell Award, Senior Bowl
- Preseason Second Team All-American (The Athletic)
 Preseason Second Team All-Big Ten (Athlon, PFF,
- Phil Steele)
 Preseason Third Team All-Big Ten (PFF)
- Preseason No. 28 overall (No. 6 RB) on ESPN's Top 100 Players in 2022
- Preseason No. 21 on PFF's Top 25 Running Backs Tanner Morgan, QB

• Big Ten Co-Offensive Player of the Week (9/26)

- Davey O'Brien Great 8 (Week 4, 9/27)
- Watch List: East-West Shrine Bowl 1000, Senior Bowl, Unitas Golden Arm Award, Wuerffel Trophy
- Preseason No. 38 on PFF's Top 50 Quarterbacks
 Tyler Nubin, DB
- Watch List: East-West Shrine Bowl 1000, Senior Bowl
 Preseason Third Team All-Big Ten (Athlon)

Trey Potts, RB

Watch List: Comeback Player of the Year Award
 Preseason Fourth Team All-Big Ten (Phil Steele)

Axel Ruschmeyer, OL

• Preseason Third Team All-Big Ten (PFF) Thomas Rush, DL

• Watch List: East-West Shrine Bowl 1000

• Preseason Third Team All-Big Ten (Athlon, Phil Steele) John Michael Schmitz, OL

- PFF First Team Midseason All-America Team
- Watch Lists: East-West Shrine Bowl 1000, Lombardi Award, Outland Trophy, Rimington Award, Senior Bowl
- Preseason First Team All-American (The Athletic, Athlon, ESPN)
- Preseason Second Team All-American (AP, CBS, PFF, Phil Steele, Walter Camp)
- Preseason First Team All-Big Ten (Athlon, PFF, Phil Steele)

 Preseason No. 73 overall (No. 2 C) on ESPN's Top 100 Players in 2022

 Preseason No. 4 on PFF's Top 25 Interior Offensive Linemen Mariano Sori-Marin, LB

- Watch List: Butkus Award, East-West Shrine Bowl 1000
- Preseason Third Team All-Big Ten (Athlon, Phil Steele) Brevyn Spann-Ford, TE
- Watch List: East-West Shrine Bowl 1000
- Preseason Fourth Team All-Big Ten (Athlon)
- Preseason Honorable Mention All-Big Ten (PFF)
- Preseason No. 20 on PFF's Top 25 Tight Ends

Justin Walley, DB

- Preseason Third Team All-Big Ten (PFF)
- Preseason Fourth Team All-Big Ten (Athlon) Brady Weeks. LS
- Preseason Third Team All-Big Ten (Phil Steele)
 Dylan Wright, WR
- Watch List: Earl Campbell Tyler Rose Award
- Preseason Third Team All-Big Ten (Phil Steele)

► At Indiana last season, Spann-Ford had three catches for 67 yards, all in the first half, with the receiving yards being a career-high. He logged career-long 48-yard reception in the second quarter that was the longest for a Minnesota tight end since a 50-yard reception for **Nate Wozniak** versus Middle Tennessee on Sept. 16, 2017.

BROWN-STEPHENS: PLAYMAKER

Redshirt junior wide receiver Michael Brown-Stephens is second on the team in receptions (15), receiving yards (233) and targets (24).

▶ He also has 92 yards after catch, which ranks third on the team. Those yards amount to 39.5 percent of his 233 total receiving yards this year.

► At Michigan State, he had a career-high six receptions on six targets and led the team with 73 yards.

► Last year he had 23 catches in 2021 and turned them into 392 receiving yards, the second-highest yardage total on the team. His 17.0 yards per catch average was third on the team and ranked fifth in the Big Ten among players with at least 20 catches.

► At Purdue last year, Brown-Stephens caught two passes for 105 yards, tallying catches of 54 and 51 yards, the second and third longest receptions by a Gopher last year, respectively. Since 2000, the only Minnesota player with more receiving yards on two or fewer receptions was **Duane Bennett**, with 121 yards on two catches vs. Michigan State on Oct. 31, 2009.

▶ The last time a Gopher had multiple catches of 50+ yards in one game was **Rashod Bateman**, who had TD catches of both 86 and 61 yards at Illinois on Nov. 3, 2018.

JACKSON STEPPING UP

▶ With Chris Autman-Bell out for the season, fellow wide receiver Daniel Jackson has helped pick up some of the production.

▶ Jackson missed the first two games of the season due to injury, but he's quickly made up for lost time. He leads the team in touchdown receptions (2), targets per game (4.8) and yards after catch per game (24.8), is second in yards per game (45.5) and total YAC (99) and third in receptions (12) and targets (19).

► After catching two passes for 26 yards against Colorado, he followed with three catches for 42 yards and two touchdowns at Michigan State. It was the first multi-TD game of his career. Against Purdue, he posted a careerhigh 110 receiving yards on six receptions, including a career-long 66 yard gain.

► His nine targets against the Boilermakers were the most by a Gopher this year, while his 17 targets over the last three weeks (since Autman-Bell's injury) are tied for the team lead with **Brevyn Spann-Ford**.

▶ Despite missing two games last year, Jackson was second on the team in receptions (25), targets (53) and targets per game (4.8). He had a career-high 58 receiving yards versus Ohio State in the 2021 season opener.

Geary making most of 7th year

Wide receiver Clay Geary is in his seventh season of eligibility for the Golden Gophers and making the most of his last go-around in Maroon and Gold.

► After redshirting as a freshman walk-on in 2016, he played in nine games over the next two seasons with one catch. He was put on scholarship prior to 2019 and was surprised with the news after throwing out the first pitch at a Minnesota Twins game. He then went on to play in 10 games that year, mostly on special teams, before appearing five times in 2020 with five receptions for 50 yards. Geary then missed all of 2021 after a torn ACL in camp.

► He's gotten back into the fold this year with six catches for 85 yards and a touchdown. The touchdown, an acrobatic eight-yard reception against Colorado, was the first of his career.

Geary has caught all six passes thrown his way, the most catches without a miss or drop on the team this season.

Potts, Williams Aiming to Bounce Back from Injuries

Running backs Trey Potts and Bryce Williams are both looking to bounce back from season-ending injuries suffered in 2021.

▶ So far, so good for the RB pair as Potts has 62 carries for 301 yards (4.9 average) and three touchdowns to go with three receptions for 23 yards in five games. Williams has played in all six games and carried 33 times for 195 yards (5.9 average) and two scores and caught eight passes for 53 yards.

Potts left the field in the fourth quarter of the team's 2021 game at Purdue. He was immediately observed and treated by the team's medical staff and was then transported to a hospital for further observation. Potts was discharged from an Indiana hospital on Oct. 8 and returned to Minneapolis.

► The Gophers turned to Potts as their lead back after the season-ending injury to All-American **Mohamed Ibrahim**. In four games as a starter, Potts rushed for 518 yards and scored six touchdowns on 102 carries.

▶ In his first career start against Miami (OH) on Sept. 11, Potts ran for 178 yards and two touchdowns on 34 carries, smashing personal highs in all three categories. In fact, Potts' 34 carries were the most by an FBS player last season until Sept. 25, and tied for 14th.

▶ He followed that by rushing for 121 yards and a career-high three touchdowns on 26 carries at Colorado, then tallied 141 yards on 27 rushes against Bowling Green before adding 78 yards and a TD on 15 carries at Purdue.

Overall on the season, Potts rushed 111 times for 552 yards and six touchdowns, averaging 110.4 yards per game and 5.0 yards per rush. He also caught three passes for 16 yards, returned six punts for 65 yards and brought back one kick for 17 yards.

► From Sept. 11 to Oct. 2 (his four games as a starter), Potts had the third-most rushing yards of any FBS player in the country and the second most carries.

► Through games on Oct. 2 of last year, Potts ranked ninth in the country in rushing yards, 11th in rushing yards per game, 19th in punt return average (10.8), 21st in rushing TDs and 25th in all-purpose yards per game (130.0).

 Three games after Potts' injury, Williams suffered a season-ending injury at Northwestern.

▶ In eight games in 2021, Williams ran for 186 yards and three touchdowns on 37 carries. Most of his production came in a three-game span, running for 184 yards and two touchdowns on 32 carries from Oct. 16 to Oct. 30. Williams was also second on the team in kick returns (5) and kick return yards (60).

▶ In the first game without Ibrahim or Potts, it was Williams who got the start against Nebraska on Oct. 16. It was the third start of his career and his first since Oct. 26, 2018. Williams finished with 127 rushing yards on 17 carries, highlighted by a career-long touchdown run of 56 yards that gave Minnesota a 30-16 lead with just over two minutes to play. The 56-yard run tied Ibrahim for the longest rush by a Gopher last year.

GOPHER UPPERCLASSMEN

The 2022 season is unique in the number of players still competing in their fifth season of competition and beyond. Below is a list of those players for Minnesota.

FIFTH YEAR OR MORE (23)

Fifth Year (15)	
Aune, Josh	LB
Bishop, Beanie*	DB
Boe, Nathan	OL
Howden, Jordan	DB
Jefferies, Darnell*	DL
Jelen, Preston	RB
Oliver, Braelen	LB
Rush, Thomas	DL
Shaw, Karter*	OL
Smith, Terrell	DB
Sori-Marin, Mariano	LB
Spann-Ford, Brevyn	TE
Surgers, Lorenza*	DL
Trickett, Matthew*	K
Williams, Bryce	RB
Sixth Year (7)	
Autman-Bell, Chris	WR
Filiaga, Chuck*	OL
Ibrahim, Mohamed	RB
Morgan, Tanner	QB
Pickerign, Samuel	TE
Ruschmeyer, Axel	OL
Schmitz, John Michael	OL
Seventh Year (1)	

* Grad Transfer

Geary, Clay

DEFENSIVE RANKINGS SINCE 2019

Joe Rossi was promoted to Minnesota defensive coordinator / linebackers coach on Nov. 24, 2018. Since 2019, Rossi's first full season as DC, the Gophers rank among the best defenses in the nation.

l				
l	FBS Rank	B1G Rank	Stat	Total
l	3rd	1st	Pass Yards	7,167
l	3rd	1st	Passing 1st Downs	329
l	3rd	2nd	Total Yards	12,103
l	3rd	2nd	First Downs	661
l	5th	1st	Rush Attempts	1,203
l	5th	1st	Total Plays	2,292
l	5th	3rd	Pass TDs	44
l	10th	5th	Points	799
l	11th	1st	Pass Completions	633
l	11th	3rd	Rushing 1st Downs	281
l	12th	4th	Rush Yards	4,936
l	14th	4th	Touchdowns	100
l	15th	1st	Pass Attempts	1,089
	20th	5th	Rushing TDs	48
	23rd	5th	Completion Pct.	58.1

AUTMAN-BELL OUT FOR YEAR

► Sixth-year wide receiver **Chris Autman-Bell** suffered a season-ending lower leg injury against Colorado and had surgery on Sept. 21. Head coach **P.J. Fleck** said the team would apply for a seventh-year of eligibility but would leave the decision up to Autman-Bell and his family whether to use it or not if it was granted.

► Through three games this year, Autman-Bell was leading the team in targets (15), targets per game (5.0), receptions (11), receiving yards (214), receiving yards per game (71.3) and yards per catch (19.5), and he was tied for the lead in touchdown receptions (1).

► Against Western Illinois on Sept. 10, Autman-Bell caught five passes for 118 yards. It was his fifth career game with 100+ receiving yards and the second highest total of his career behind 129 against Purdue in 2020.

Autman-Bell has played in 47 career games with 125 catches (12th in program history) for 1,970 yards (9th) and 13 TDs (T-13th).

He had caught at least one pass in 45 games and has made at least one catch in his past 41 games, which remains the longest active FBS streak and the second longest streak in school history behind **Ron Johnson's** Big Ten record streak of 46 games.

Despite missing the first two games of the 2021 season, and two others due to varying injuries, Autman-Bell still led the team last year in receptions (36), receiving yards (506), receiving yards per game (46.0), receiving touchdowns (6), targets (59) and targets per game (5.4).
 In addition, his catch percentage of 61.0 was sec-

ond-highest on the team of anyone with at least 10 targets.

O-LINE RELOADS

WR

Minnesota is coming off a 2021 season where it boasted one of the deepest and most experienced offensive lines in the entire country.

▶ The Golden Gophers' line had more combined starts at the FBS level than any team in the nation with 235. In addition, 12 members of the unit had appeared in at least one game and nine had started at least one contest.

► Four of the five starters have moved on, but center John Micheal Schmitz, a preseason All-American and nominee for the Lombardi Award, Outland Trophy and Rimington Award, returns to anchor the unit. The sixth-year senior has started a unit-high 29 games in his career and was Pro Football Focus' highest-graded returning center in the country this year.

► As a whole, the offensive line consists of 95 career starts covered by seven players. Second-year transfer **Karter Shaw** started 19 games at right guard while at Utah State, while newcomer **Chuck Filiaga** had 12 starts during his time at Michigan.

STARTS BY O-LINE POSITION							
PLAYER	LT	LG	C	RG	RT	OL	TOTAL
Schmitz	0	0	29	0	0	0	29
Shaw*	0	0	0	19	0	0	19
Filiaga [^]	0	8	0	9	0	0	17
Ruschmeyer, A.	0	12	0	0	0	3	15
Ersery	6	0	0	0	1	0	7
Carroll	0	0	0	0	6	0	6
Boe	0	0	1	1	0	0	2
TOTAL	6	20	30	29	7	3	95
* starts recorded	while a	t Utah	State				
^ includes 11 star	rts reco	rded w	hile at l	Michiga	n		

► In the season opener against New Mexico State, Aireontae Ersery made his first career start at left tackle, while Axel Ruschmeyer lined up next to him at left guard. Schmitz manned the center position, while Filiaga made his Gopher debut by starting at right guard, and Notre Dame transfer Quinn Carroll made his first career start when he lined up at right tackle. The unit did not allow a sack, while racking up 297 yards on the ground. ▶ It's been the same starting lineup for the o-line all season and it's been a big reason why the Gophers rank in the top 40 nationally in total offense, rushing offense and scoring offense. In addition, the six sacks given up is tied for 12th nationally, while the 24 tackles for loss allowed is tied for eighth.

▶ While the unit may lack the number of starts as a year ago, it is certainly not a young group, but rather a group that has considerable experience in the program. Of the 19 offensive linemen on the Minnesota roster, nearly half are entering at least their fourth year of college, with 15 having at least two years of eligibility remaining.

GOPHERS 'D' AMONG THE BEST

As noted on Page 1, Minnesota boasts one of the best defenses in the nation under defensive coordinator Joe Rossi.

► One reason Minnesota has been successful this year is that the defense gets off the field. The unit has limited opponents to just 56.7 plays per game this year, tied with Ohio State for third fewest in the country.

► The Gophers have gone 68 straight quarters, each of the last 17 games, without allowing an opponent to score more than 10 points in any quarter. The last team to do so was Miami (OH), which scored 13 points in the fourth quarter on Sept. 11, 2021. Minnesota's steak is far and away the longest active in the nation.

CONSECUTIVE QUARTERS ALLOWING ≤ 10 PTS.					
Team	Qtr. Streak	Last Qtr with > 10 pts.			
Minnesota	68	13, 4th vs. Miami (OH), 9/11/21			
Cincinnati	36	14, 4th vs. SMU, 11/20/21			
lowa	28	21, 4th vs. Michigan, 12/4/21			
San Jose State	26	16, 2nd vs. Fresno State, 11/25/21			
Illinois	22	13, at Indiana, 9/2/22			
Troy	20	14, vs. Alabama A&M, 9/10/22			

Prior to giving up 20 points against Purdue,

Minnesota held seven straight opponents to 14 points or less for the first time since the last six games of 1962 and the first two of 1963. Minnesota had also gone five straight games with holding opponents to 10 points or less, its best streak since 1962.

► After shutting out New Mexico State in the 2022 season opener, Minnesota kept its next opponent, Western Illinois, off the scoreboard until a field goal with 1:10 remaining in the first quarter. It ended a scoreless streak by the Gophers defense of 112 minutes and 38 seconds dating back to the second quarter of the Guaranteed Rate Bowl versus West Virginia.

► The Leathernecks' late touchdown with less than five minutes to play was the first allowed by the Minnesota defense since the second quarter of the Guaranteed Rate Bowl versus West Virginia, a streak of nine straight quarters without allowing a TD.

Minnesota has outscored opponents 180-33 over the first three quarters of games this year; backups played significant fourth-quarter minutes in each of the team's first four games. Saturday at Illinois, the Illini became the first team to score in either the second or third quarters this year. Of the 70 points Minnesota has allowed this year, 37 have come in the fourth quarter.

▶ Prior to their loss to Purdue, the Golden Gophers had held each of their last 11 opponents under 300 yards of total offense, which was the longest active streak in the nation. Since the start of 2021, Minnesota has held 13 teams below that number, trailing only Wisconsin (14) for the most in the nation.

Minnesota has held 13 of its last 18 opponents below their rushing average entering the game, including eight by more than 50 yards.

Minnesota at Penn State // Oct. 22, 2022

GOPHERS IN THE NFL

There were 16 former Gophers on an NFL roster or practice squad as of Oct. 11, 2022.

		_	
Player	At Minn.	Pos.	NFL Team
Rashod Bateman	2018-20	WR	Baltimore
De'Vondre Campbell	2013-15	OLB	Green Bay
Blake Cashman	2015-18	LB	Houston
Carter Coughlin	2016-19	LB	N.Y. Giants
Daniel Faalele	2018-21	OT	Baltimore
Jack Gibbens (PS)	2021	LB	Tennessee
Seth Green (PS)	2017-20	TE	Dallas
Tyler Johnson	2016-19	WR	Houston
Ko Kieft	2017-21	TE	Tampa Bay
Boye Mafe	2018-21	LB	Seattle
Eric Murray	2012-15	S	Houston
Esezi Otomewo	2018-21	DE	Minnesota
Benjamin St-Juste	2019-20	CB	Washington
Maxx Williams (PS)	2013-14	TE	Arizona
Damien Wilson	2013-14	OLB	Carolina
Antoine Winfield, Jr.	2016-19	S	Tampa Bay

STRONG AWAY FROM HOME

Dating back to a 37-15 win at Wisconsin on Nov. 24, 2018, Minnesota has gone 15-5 (.750) away from home, including two bowl wins. It's the best 20-game stretch away from home in team history. Since the date of Minnesota's win at Wisconsin, the only Big Ten team with more wins or a higher win percentage away from home is Ohio State at 18-3 (.857). Below is a list of the 20 Gopher games during the current span.

Date	Opponent	W/L	Score	Venue		
11/24/18	Wisconsin	W	37-15	Away		
12/26/18	Georgia Tech	W	34-10	Neutral ¹		
9/7/19	Fresno State	W	38-25 (2ot)	Away		
9/28/19	Purdue	W	38-31	Away		
10/19/19	Rutgers	W	42-7	Away		
11/16/19	lowa	L	19-23	Away		
11/23/19	Northwestern	W	38-22	Away		
1/1/20	Auburn	W	31-24	Neutral ²		
10/30/20	Maryland	L	44-45 (ot)	Away		
11/7/20	Illinois	W	41-14	Away		
12/12/20	Nebraska	W	24-17	Away		
12/19/20	Wisconsin	L	17-20 (ot)	Away		
9/18/21	Colorado	W	30-0	Away		
10/2/21	Purdue	W	20-13	Away		
10/30/21	Northwestern	W	41-14	Away		
11/13/21	lowa	L	22-27	Away		
11/20/21	Indiana	W	35-14	Away		
12/18/21	West Virginia	W	18-6	Neutral		
9/24/22	Michigan State	W	34-7	Away		
10/15/22	Illinois	L	14-26	Away		
	ane Bowl - Detroit,					
	^² Outback Bowl - Tampa, Fla.					
³ Guaranteed Rate Bowl - Phoenix, Ariz.						

Minnesota 13 of its last 14 opponents, and 15 of its last 17, below their total offense average entering the game, including nine by more than 100 yards and three by more than 200. Opponent Offense Avg. Offense Yards Diff. Illinois 406.8 472 +65.2 Purdue 446.5 359 -87.5 at Michigan State -190.3 430.3 240 Colorado 255.0 226 -29.0 Western Illinois 405.0 194 -211.0 New Mexico State 303.0 91 -212.0 vs. West Virginia 385.1 206 -179.1 Wisconsin 390.6 -157.6 233 at Indiana 305.7 218 -87.7 at lowa 299.2 277 -22.2 -59.6 Illinois 324.6 265 at Northwestern 354.4 241 -113.4 Maryland 447.2 268 -179.2 Nebraska 493.6 377 -116.6at Purdue 406.5 448 +41 5

SHUT-DOWN DEFENSE

▶ Minnesota is coming off a season where it finished with the No. 3 total defense in the country, allowing just 278.8 yards per game. It was the program's lowest mark since 1974 when it allowed a school record 135.4 yards per game.

192

63

-99.7

-258.5

291.7

321.5

Bowling Green

at Colorado

► The Gophers had one of the strongest rush defenses in the country last year, ranking eighth nationally and second in the Big Ten by allowing 97.5 rushing yards per game. That was the best opponent rush total for the Gophers since a program-record 52.2 yards allowed per game in 1962.

Minnesota led the country last year in fewest opponent rush attempts (376) and ranked seventh in opponent rush yards (1268), 12th in opponent rushing touchdowns (11) and 13th in opponent yards per carry (3.37).

► Teams didn't have much success passing either last year as Minnesota ranked eighth nationally and second in the Big Ten with 181.2 yards allowed per game. Since the start of 2021, Minnesota has held a team below 100 yards passing six times, tied for the most in the country.

▶ The Gophers held opponents to 17.3 points per game last year, good for sixth in the country. It was the first time since 1999 (16.3) and the second time since 1977 (15.5) that Minnesota held its opponents below 20 points per game. Since the start of 2021, the Gophers have held 13 opponents to 16 points or fewer, second most in the nation behind only Georgia (17).

STOPPING THE EXPLOSIVE PLAY

One key for success this year for the Minnesota defense has been the ability to prevent explosive plays. The longest pass play from scrimmage for a Gopher foe is 40 yards, while only two runs have gone for longer than 20 yards (tied for second fewest in the nation).

Minnesota is one of 10 teams in the country that has given up two or fewer plays from scrimmage longer than 40 yards. Only 11plays from scrimmage have gone for more than 20 yards, tied for best in the country. The Maroon and Gold has yielded just 55 plays of 10 yards or more from scrimmage, tied for fourth best in the FBS, while the six plays of 30+ yards is tied for third.

► The Golden Gophers' 35 pass plays allowed of 10 yards or more is tied for fourth best in the country, while the nine passes of more than 20 yards is second and five passes of 30+ yards is tied for ninth. The Gophers are one of eight teams that has allowed no more than one pass play of 40+ yards.

Minnesota at Penn State // Oct. 22, 2022

MORE ON THE NMSU SHUTOUT

▶ Minnesota's 38-0 shutout of New Mexico State on Sept. 1 saw a smothering performance by the Golden Gophers' defense, holding the Aggies to just 91 yards of total offense with 53 yards passing and 38 rushing yards. It's the first time since at least 2000 the Gophers held an opponent to 55 or fewer yards in both passing and rushing offense in one game.

► The Aggies were held to only 33 plays on the night, the fewest ever by a Minnesota opponent and tied for the lowest total in the FBS since 2017. The previous school mark was 40, set by Nebraska in 1960 and matched by Middle Tennessee State in 2010.

▶ NMSU gained 91 yards (53 passing, 38 rushing), the second fewest by an FBS team so far this season. The Golden Gophers also held the Aggies to just six first downs, equaling the fewest allowed in the **P.J. Fleck** era (two off the modern school record) and the second lowest total this year by an FBS program (New Mexico had 88 vs. LSU on Sept. 24).

► The 91 yards of total offense allowed was the sixth best performance in program history since 1960 and the second fewest since 1967 after last year's performance at Colorado where the Buffaloes were limited to 63 yards.

The 38 rushing yards allowed marked the 11th time since 2000 the Gophers held their opponent to at least that number. Four of those 11 games have come under Fleck.

▶ New Mexico State had 21 rushing attempts, tied for the fewest by a Minnesota opponent since Miami (OH) also had 21 in 2011. Colorado also had 21 last year.

► Since 1977, this is just the second time that Minnesota has recorded shutouts in consecutive seasons or multiple in one year. The Gophers held Kent State scoreless in the 2006 opener then did the same to Temple two games later.

► Coupled with a 30-0 shutout at Colorado last year, Minnesota joins Georgia (5), Penn State (2), Purdue (2), Texas (2), Texas A&M (2), Virginia (2) and Wisconsin (2) as the only Power 5 programs with multiple shutouts since the start of the 2021 season. Of those seven teams, however, Minnesota, Georgia, Penn State and Texas are the only ones with multiple shutouts of FBS programs.

SORI-MARIN LEADS DEFENSE

► Fifth-year linebacker Mariano Sori-Marin is the top returning tackler from last season. He has carried that into 2022, leading the team with 39 tackles so far and ranking second with 3.0 tackles for loss. He also has one pass breakup.

▶ On the watch list for the 2022 Butkus Award, he has at least five tackles in every game this year, including a season-high nine at Michigan State on Sept. 24. No other Gopher has at least two tackles in every game this year.

► Sori-Marin, who started all 13 games last year but was limited to less than one quarter of play at Purdue because of injury, finished with 85 tackles, including 23 in a two-game span. After 11 at Northwestern, he had 12 against Illinois, which was the most by a Gopher last year.

► Sori-Marin also had 4.5 tackles for loss in 2021 to go with three pass breakups, two forced fumbles and an interception.

WALLEY: FRESHMAN AA

► Sophomore defensive back Justin Walley earned a spot on the 247Sports True Freshman All-American team last season and was PFF's highest graded true freshman cornerback.

This year, he's started all six games and has 17 tackles. He's second on the team in interceptions (1), pass breakups (2) and fumble recoveries (1).

Minnesota at Penn State // Oct. 22, 2022

WHAT'S BACK IN 2022

Pass Yards	100.0%
Receiving Yards	
Rush Yards	40.6%
Scoring	77.0%
Total Offense Yards	67.3%
All-Purpose Yards	60.1%
Tackles	51.3%
Tackles for Loss	
Sacks	
Interceptions	
Pass Breakups	
Forced Fumbles	
Fumble Recoveries	
Punt Return Yards	
Kick Return Yards	
Field Goals Made	100.0%
Punting Yards	100.0%
-	

BEST NON-CON RECORDS

Since P.J. Fleck arrived in Minnesota in 2017, the Golden Gophers have gone 17-1 against non-conference opponents, including bowl games, which gives them the fourth best winning percentage in the FBS.

Team	W-L	Win Pct.
Alabama	25-1	.962
Georgia	23-1	.958
Oklahoma State	20-1	.952
Minnesota	17-1	.944
Kentucky	22-2	.917

BOWL STREAKS

Minnesota has won five straight bowl games dating back to the 2015 Quick Lane Bowl. Excluding national championship game appearances, only Alabama has a longer active streak with seven straight wins.

Team	Streak	Last Bowl Loss				
Alabama	7	2015 Sugar Bowl				
Minnesota	5	2015 Citrus Bowl				
Kentucky	4	2017 Music City Bowl				
Northwestern	4	2015 Outback Bowl				
Syracuse	4	2004 Champs Sports Bowl				
Texas	4	2014 Texas Bowl				
Troy	4	2009 GMAC Bowl				

► At Michigan State, Walley had three tackles, plus an interception and a fumble recovery. Since at least 2000, he's just the third Gopher to have an interception and fumble recovery in the same game (Jalen Myrick at Purdue in 2015, Mario Reese vs. Iowa in 2006).

Walley played in all 13 games last season and started the final six of the season. He made 29 tackles, broke up seven passes, recovered two fumbles, forced one fumble and made one interception.

During the season, he was named Big Ten Freshman of the Week after a standout performance in Minnesota's 23-13 win against Wisconsin. He recorded his first career interception and finished the game with a career high five tackles, helping Minnesota win Paul Bunyan's Axe for the second time in four years.
 Walley was the first Gopher freshman defensive play-

er to be named Big Ten Freshman of the Week.

SENIOR SECONDARY

► With sophomore Justin Walley manning one of the cornerback spots, the rest of the secondary is filled out by fifth year corner Terrell Smith, fifth year safety Jordan Howden and fourth-year senior safety Tyler Nubin.

► Howden has a team-high two interceptions, while Smith and Nubin each have one. Smith made his pick to preserve a shutout in the opener against New Mexico State, while Nubin's came against Purdue.

► Also against Purdue, Nubin recorded his first forced fumble of the season (second career). He became the first Minnesota player to have both a forced fumble and an interception in the same game since **Eric Murray** versus TCU on Sept. 3, 2015.

Nubin is second on the team with 28 tackles, and he has 2.0 tackles for loss, one pass breakup and a forced fumble. He had a career-high 13 tackles, including 2.0 for loss, Saturday at Illinois. The 13 stops are the most by a Gopher this year.

► Howden is not far behind Nubin with 23 stops, 1.0 tackles for loss and two pass breakups. Howden had 10 tackles against the Illini, his second career game with double-digit stops.

► Smith has 17 tackles and is third on the team with 2.0 tackles for loss. He's also got one sack, a forced fumble, one interception and three pass breakups. He's one of 11 players in the country, and one of eight in the Power 5, to record that stat line this year.

TRANSFERS REINFORCE DEFENSE

► The Gophers' defense in 2022 is looking to its five transfers to provide depth and production at key spots along the defensive line and in the secondary.

Defensie Back Beanie Bishop spent the past four seasons at Western Kentucky where he played in 36 career games and made 76 tackles, totaled 8.5 tackles for loss, defended 12 passes, made three interceptions and forced one fumble.

► Last season, he was named All-Conference USA First Team as a defensive back as he made 43 tackles and 6.5 tackle for loss, broke up four passes, made three interceptions (returned one for a touchdown) and forced one fumble. He also returned 28 kickoffs for 676 yards to earn all-conference honorable mention as a kickoff returner.

► Fellow defensive back **Ryan Stapp** comes to Minnesota following three years at Abilene Christian where he made 91 tackles in 27 games. He added 6.5 tackles for loss, 13 pass breakups and four interceptions. While with the Wildcats, where he was teammates with former Gopher linebacker **Jack Gibbens**, Stapp was on the Southland Conference Commissioner's Honor Roll.

▶ Defensive lineman **Kyler Baugh** is one of three defensive linemen to transfer in to Minnesota. Baugh played the previous three years at Houston Baptist where he played in 26 career games with 18 starts. He made 104 career tackles, which included 11.0 tackles for loss and 5.0 sacks, broke up four passes, forced a fumble and recovered another. He was a three-time Southland Conference Commissioner's Academic Honor Roll honoree.

▶ Darnell Jefferies is a defensive lineman coming off a four-year career at Clemson where he was a part of the 2018 national championship team and the 2019 squad that reached the national title game. He played in 29 career games for the Tigers and made 22 tackles, one tackle for loss and half a sack.

▶ The third defensive lineman is Lorenza Surgers who is playing in Minnesota after four seasons at Vanderbilt. He played in 18 career games and made 19 career tackles, which included 1.5 tackles for loss and one sack. He also broke up two passes.

► Four of the five transfers have played in all six games for the Gophers this year. Baugh has started all six contests and has 17 tackles, 0.5 for loss and a pass breakup. Bishop has 16 stops and a pass breakup, while Stapp has made nine tackles with 1.0 sack, and Jefferies has made two stops.

Surgers has four tackles, including a sack, in four games.

REDDING READY ON RETURNS

Redshirt freshman wide receiver Quentin Redding has emerged as a potent weapon in the return game this year for Minnesota.

► He's returned eight kickoffs for 221 yards, and his average of 27.6 yards per return leads the Big Ten and ranks ninth nationally.

Saturday at Illinois, he set career highs in returns (5) and return yards (151), highlighted by a career-long 92-yard return to start the second half.

Redding's return was Minnesota's longest since Rodney Smith returned the opening kick 100 yards for a TD versus Nebraska on Nov. 11, 2017. Redding's 151 kick return yards were the most for a Minnesota player since KiAnte Hardin had 165 versus Illinois on Nov. 21, 2015.

Redding is also averaging 6.8 yards on punt returns, gaining 41 yards on six returns.

TRICKETT CAN KICK IT

► Fifth-year kicker **Matthew Trickett** is six-of-seven on field goal tries with a long of 46 yards, and he's made all 25 extra point tries. He's currently tied for first in the Big Ten with his 85.7 percent success rate on field goals.

► Last year Trickett made the most of his first season with Minnesota after transferring from Kent State. he made 36 of 38 extra points and 17 of 25 field goals for 87 points, 41 more than any other Gopher. He ranked ninth in the Big Ten in scoring and 11th with 6.7 points per game. His 87 points were 11th overall in Minnesota single-season history and seventh all-time among Gopher kickers.

► Trickett's 17 made field goals tied for fifth most in program history and the most since **Emmit Carpenter** made 17 in 2018. He made 1.31 field goals per game, good for sixth in the Big Ten.

Trickett did miss eight field goal tries last year, though five of those attempts were from 45 yards or longer and three were 50-plus yards.

KESICH: KICKOFF SPECIALIST

Junior kickoff specialist Dragan Kesich has posted touchbacks on 33 of 38 kickoffs, including a career-high eight against Western Illinois.

► He's tied for eighth in the nation with his 33 touchbacks this year, while his touchback percentage of 86.84 percent sits fourth. In addition, he's eighth in kickoff yard average (64.63).

► As a result of Kesich's prowess, Minnesota opponents have only had five kickoff returns this year, which ties for fifth fewest in the country, and the 107 kickoff return yards allowed is 10th.

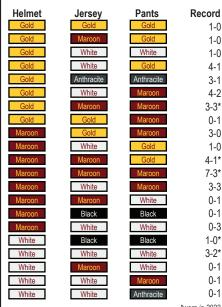
► Last year Kesich played in 12 of 13 games and had 42 touchbacks on 66 kickoffs. He finished 30th in the country with his 63.64 percent touchback rate and 24th with his 63.59 average yardage on kickoffs.

Minnesota was 11th nationally by holding opponents to 16.67 yards per return and 21st with only 295 kickoff return yards allowed. The Gophers also tied for 31st in the country with only 18 opponent kick returns this year.

Minnesota at Penn State // Oct. 22, 2022

GOPHER UNIFORM TRACKER

Since P.J. Fleck's first season in 2017, Minnesota has worn the following uniform combinations.



*worn in 2022

CRAWFORD THE PUNTER FROM DOWN UNDER

Mark Crawford is back for his third season as the Gophers' punter. He's only been called on to punt 12 times this year with nine of those punts coming in the team's last two games. The 12 punts are tied for the fewest for any team in the country this year with Washington and UCLA.

Crawford is averaging 39.8 yards on his boots this year. Six of the 12 punts have been fair caught, four have landed inside the 20-yard line and only one has been a touchback

Last year, he punted 47 times for 1961 yards, an average of 41.7 yards per punt that ranked eighth in the Big Ten. He had six kicks cover at least 50 yards and 24 punts land inside the 20-yard line.

A native of Perth, Australia, Crawford played Australian Rule's Football in the winter until he was 17 and then played cricket in the summer until he was 22.

He trained in Melbourne with Prokick Australia, which has seen its graduates win six Ray Guy Awards (all since 2013) and 85 All-America honors.

Crawford was named the co-Big Ten Special Teams Player of the Week on Oct. 4 last year after a standout performance in Minnesota's 20-13 win at Purdue.

► He continually flipped the field in a rain-soaked game, as he averaged 51.3 yards on six punts. He recorded a career-long, 60-yard punt twice, which was Minnesota's longest punt since Ryan Santoso had a 61-yarder against Illinois on Oct. 21, 2017.

He was the first Gopher to be named Big Ten Special Teams Player of the Week since holder Casey O'Brien was recognized on Oct. 21, 2019, and he was the first Minnesota punter to receive the honor since 2013 when Peter Mortell was recognized twice.

CONTROLLING THE CLOCK

Minnesota has dominated time of possession this year, averaging a Big Ten's best 34:58 minutes with the ball. That figure ranks fifth nationally.

The Golden Gophers opened the year with their ► highest time of possession in six years under P.J. Fleck when they had the ball for a staggering 44:30 against New Mexico State. Minnesota held it for at least 8:58 in every quarter, including 13:29 in the third quarter alone.

Six times in the Fleck era Minnesota has held the ball for more than 40 minutes in a game. In addition to New Mexico State, Minnesota also had it for 42:29 this year at Michigan State. It happened three times last year for the Gophers, holding the ball for 40:02 at Iowa, 40:09 at Northwestern and 40:13 at Colorado. In 2019, Minnesota recorded 42:53 against Maryland.

In 62 games under Fleck, Minnesota has led in time of possession 48 times and gone 33-15 in those contests.

Minnesota had an average time of possession of 35:25 last year, which led the Big Ten and ranked third nationally behind only Air Force (36:35) and Army (35:28).

MILESTONE WATCH

 Having already broken former Gopher great and current radio analyst Darrell Thompson's school record of 40 career rushing touchdowns, Mohamed Ibrahim is now one touchdown shy of tying Thompson for most overall touchdowns scored as a Gopher at 43.

Ibrahim also needs 10 points to tie Thompson (262) for fourth most in program history overall and the most by a non-kicker.

Ibrahim is 113 rushing yards away from tying Thomas Hamner (3,810) for fourth in program annals and 236 behind Laurence Maroney (3,933) for third.

Ibrahim is nine carries shy of matching Maroney and ► Marion Barber (660 each) for fourth in Gophers history. Tanner Morgan is two pass attempts away from tying Mitch Leidner (1,029) for second in Gophers history.

► More milestone information can be found on page 12.

ACTIVE CAREER FBS LEADERS

Tanner Morgan leads all active FBS players in passing yards per attempt (8.99) and ranks ninth in passing yards (9,236), 17th in total offense (9,260), 18th in pass efficiency (151.58), 22nd in passing touchdowns (63), 23rd in pass attempts (1,027), 25th in pass completions (637), 28th in total plays (1,237) and 35th in completion percentage (.620).

Despite missing nearly all of 2021 because of injury, Mohamed Ibrahim ranks second among all active FBS players in rushing yards per game (108.7), third in rushing yards (3,697), rushing touchdowns (42), total touchdowns scored (42), rushing attempts (651) and rushing attempts per game (19.15), fourth in all-purpose plays per game (19.82), seventh in all-purpose yards per game (114.50), eighth in all-purpose yards (3,893), 12th in yards per rush (5.7), 15th in points per game (7.4) and 27th in total points (252).

Defensive back Ryan Stapp has scored two touchdowns in his career (one INT and one FR. both at Abilene Christian) to rank 12th among active FBS players in defensive touchdowns.

Fellow defensive back Beanie Bishop averaged 25.2 yards per kick return at Western Kentucky, a figure that still ranks 18th in the FBS. He has no returns this year at Minnesota, however.

Including his career at Kent State, Matthew Trickett ranks fifth among active FBS players in field goals made (70), sixth in field goal attempts (89), seventh in field goals made per game (1.49), eighth in total points (367) and field goal attempts per game (1.89), 10th in points per game (7.8), 17th in extra point percentage (.981) and extra points made and attempted (157-160), and 34th in field goal percentage (.787).

FIVE YEARS OF FLECK

As noted on Page 1, the Gophers are in their sixth season under P.J. Fleck. The first five years of the Fleck Era, in which they went 35-23 overall, stack up among the best of any five-year span in program history.

The .603 win percentage is tied for the best mark since 1960-64 (.649) and is tied for the second best percentage since 1944-48.

► The team's 21 Big Ten wins are the most since the program won 23 from 1965-69.

The three bowl wins in a five-year span are tied for ► second most in program history behind only four from 2015-19 (of which two belong to Fleck).

CIARROCCA BACK AS OC

Kirk Ciarrocca has returned as Minnesota's offensive coordinator and quarterbacks coach, a role he previously held from 2017-19

Ciarrocca returned after being away for two years. He spent 2020 as the offensive coordinator and quarterbacks coach at Penn State and served in a non-coaching role as an offensive analyst at West Virginia in 2021.

WELCOME BACK, KIRK							
Comparing Ciarrocca's final season at Minnesota with how the							
offense performe	ed in the two years after he left.						
2019	STATS	2020-21					
13	Total Games	20					
34.1	Points Per Game	26.1					
43.1	Rush Att. Per Game	45.0					
178.7	Rush Yards Per Game	196.0					
4.1	Rush Yards Per. Att.	4.4					
1.9	Rush TDs Per Game	2.3					
16.3/24.8	Pass Comp./Att. Per Game	13.0/22.1					
253.3	Pass Yards Per Game	175.0					
15.5/10.2	Pass Yards Per Comp./Att	13.5/7.9					
3.9	TD:INT Ratio	1.4					
2.4	Pass TDs/Game	1.0					
177.99	Passer Rating	133.27					
432.0	Total Offense Per Game	371.0					
6.4	Yards Per Play	5.5					

For further evidence of Ciarrocca's success at Minnesota, guarterback Tanner Morgan has had eight of his 10 best games in regards to pass efficiency with Ciarrocca as his OC.

In addition to previously working with Fleck at Minnesota, Ciarrocca was also his offensive coordinator at Western Michigan for four seasons. Ciarroccaa has spent seven total seasons as an offensive coordinator under Fleck and helped both programs produce record-setting numbers on offense

Ciarrocca was named one of 15 semifinalists for the Broyles Award in 2019 after the Gophers averaged 432 yards per game (fourth most in school history in the modern era) and 34.1 points per game (third most in school history in the modern era). That same year, Minnesota rushed for 25 touchdowns and threw for 31 touchdowns, which was the first time in school history that the Gophers reached both of those numbers in the same season.

With Ciarrocca as the OC and Joe Rossi as the DC. Minnesota has gone 18-5. That span covers the final four games of 2018 (3-1), the 2019 regular season (10-2) and this season (4-2).

THREE ADDED TO COACHING STAFF

► In addition to the hiring of Ciarrocca, Minnesota added three assistant coaches to its staff in the offseason.

Danny Collins is coaching the Gopher safeties. He has been on the Minnesota staff since 2017 and has served in multiple roles with the Gophers, most recently as a Senior Defensive Analyst.

Collins was in quality control in his first season in Minnesota in 2017, then transitioned to a graduate assistant position for the 2018 season and was named interim defensive backs coach for Minnesota's win against Georgia Tech in the Quick Lane Bowl.

Collins moved back to quality control in 2019 and again worked on the defensive side of the ball. He was thrust into on-field coaching duties again at the Outback Bowl and was the interim defensive line coach. Collins came to Minnesota from Western Michigan where he was a defensive GA from 2015-17 under **P.J. Fleck**.

Greg Harbaugh (pronounced HAR-bo) is coaching the Gopher tight ends. He returns to Minnesota for a third stint with the Gophers, as he previously served in a quality control role twice on the Minnesota staff (2017, '19). Harbaugh most recently was the receivers coach at Western Michigan for the 2020 and 2021 seasons. Prior to his first stint at Minnesota in 2017, Harbaugh was also at Western Michigan in 2015 and 2016 as a graduate assistant under Fleck.

▶ Veteran coach and proven recruiter **Brick Haley** is leading Minnesota's defensive line. Haley brings more than 30 years of experience – both in college and in the NFL – to the Gophers. He has primarily coached the defensive line in his career, but has also been a defensive coordinator and coached linebackers.

► Haley most recently was at Missouri where he coached the defensive line for four seasons and also held the title of Senior Associate Head Coach. Prior to Missouri, Haley spent two seasons at Texas, and before that he was at LSU for from 2009-14, where he perennially directed one of the nation's most disruptive defensive fronts.

▶ In addition to those three, one other offseason change saw cornerbacks coach **Paul Haynes** get promoted to co-defensive coordinator. Haynes joined the University of Minnesota coaching staff in February 2020 and has been instrumental in the Gophers cornerbacks' contributions to a stout defense.

GOPHER GRADUATES

Minnesota's 2022 roster features 17 student-athletes who have already graduated: Chris Autman-Bell, Nathan Boe, Chuck Filiaga, Clay Geary, Mohamed Ibrahim, Jordan Howden, Darnell Jefferies, Preston Jelen, Tanner Morgan, Braelen Oliver, Samuel Pickerign, Axel Ruschmeyer, Thomas Rush, John Michael Schmitz, Terell Smith, Mariano Sori-Marin and Lorenza Surgers.

FOUR GOPHERS DRAFTED

▶ Minnesota had four players selected in the 2021 NFL Draft. That ups its total since 2020 to 11, which is fifth in the Big Ten and tied for 13th nationally.

Seattle took **Boye Mafe** in the second round with the 40th overall pick, making him the first Minnesota defensive lineman drafted since **Ra'Shede Hageman** went 37th overall in 2014.

► Daniel Faalele was next off the board as Baltimore took him in the fourth round with the No. 110 pick. Faalele was the first Gopher offensive lineman to be drafted since 2006 when both Greg Eslinger and Mark Setterstrom were selected. ► The Minnesota Vikings selected defensive lineman Esezi Otomewo in the fifth round with the No. 165 pick. He was the first Gopher to be selected by the Vikings since 2010, when the purple and gold took linebacker Nate Triplett in the fifth round.

► Ko Kieft was the final Gopher off the board as the tight end was taken by the Tampa Bay Buccaneers in the sixth round with the No. 218 overall pick. He became the first Gopher tight end picked since Maxx Williams in 2015.

▶ With the picks of Mafe and Otomewo, it was the first time two Gopher d-linemen were taken in the same draft since 1958.

Minnesota has now had 12 players taken in a fouryear span (2019-22). That is the most selections in that time frame in school history since the draft was reduced to seven rounds in 1994. Minnesota's previous best in a fouryear span was from 1988-91 when it had 14 players taken in drafts that were 12 rounds.

SCORIGAMI

Scorigami is a concept thought up by Jon Bois at SB Nation and tracks final scores that have never happened before in NFL history. Inspired by Bois, what follows are the Scorigami results this season for Minnesota football.

Minnesota 38, New Mexico State 0. No scorigami. It's the fourth such score in program history. The Gophers have won by this score three times in their program history, with the most recent occurence taking place in 1975 against Western Michigan.

Minnesota 62, Western Illinois 10. Scorigami achieved. In 1,296 games in program history, this was the first to end by this score.

Minnesota 49, Colorado 7. No Scorigami. This was the third game in program history to end in this score, all Minnesota victories. The last was in 1998 against lowa.

Minnesota 34, Michigan State 7. No Scorigami. This was the seventh game in program history to end in this score, with Minnesota winning five of them. The most recent was a victory over Nebraska in 2019.

Purdue 20, Minnesota 10. Scorigami achieved. In 1,299 games in program history, this was the first to end by this score.

Illinois 26, Minnesota 14. No Scorigami. This was the third game in program history to end by this score, most recently a win at Nebraska in 1960. It's the first time Minnesota has lost by the score.

Minnesota at Penn State // Oct. 22, 2022

11,790

9,260

3,305

3,119

2,989

2,640 2,434

2,395 2,232

2,054

1,970

		IN THE MINNESOTA RECO			
INDIVIDUAL CAREER RECORDS		Passing Yards		300	Yard Passing Games
Rushing Yards		1. Adam Weber, 2007-10	10,917	1.	Cory Sauter, 1994-97
1. Darrell Thompson, 1986-89	4,654	2. Tanner Morgan, 2018-pres.	9,236	2.	Adam Weber, 2007-10
2. Rodney Smith, 2015-19	4,122			3.	Tim Schade, 1993-94
3. Laurence Maroney, 2003-05	3,933			4.	Tanner Morgan, 2018-pres.
4. Thomas Hamner, 1996-99	3,810	Passing Yards Per Game (Min. 15 games	,		Bryan Cupito, 2003-06
5. Mohamed Ibrahim, 2018-pres.	3,697	1. Adam Weber, 2007-10	218.3		Asad Abdul-Khaliq, 2000-03
5. Monamed Isramin, 2010-pres.	3,037	2. Mike Hohensee, 1981-82	217.8		Mike Hohensee, 1981-82
		3. Bryan Cupito, 2003-06	196.0		Mike Honensee, 1901-02
Rushing Yards Per Game		4. Tanner Morgan, 2018-pres.	192.4		
1. Laurence Maroney, 2003-05	109.3			Tota	al Offense (Rush Yards-Pass Yards)
2. Mohamed Ibrahim, 2018-pres.	108.7	Dessing Attempts		1.	Adam Weber, 2007-10 (873-10,917)
•		Passing Attempts	4 504	2.	Tanner Morgan, 2018-pres. (24-9,236)
		1. Adam Weber, 2007-10	1,594		3 3 3 1 1 1 1 1 1 1 1 1 1
Rushing Yards Per Carry (Min. 200 attempts)		2. Mitch Leidner, 2013-16	1,029		
1. Wayne "Red" Williams, 1942-45	6.25	3. Tanner Morgan, 2018-pres.	1,027	Rec	eptions
2. Gary Russell, 2004-05	6.07			1.	Eric Decker, 2006-09
3. Rick Upchurch, 1973-74	6.06	Passing Completions		2.	Tyler Johnson, 2016-19
4. Laurence Maroney, 2003-05	5.96		000	3.	Ron Johnson, 1998-01
5. Marion Barber III, 2001-04	5.70	1. Adam Weber, 2007-10	909		Tutu Atwell, 1994-97
 Mohamed Ibrahim, 2018-pres. 	5.68	2. Tanner Morgan, 2018-pres.	637	5.	Ernie Wheelwright, 2004-07
o. monumed isramin, 2010 pres.	0.00			6.	Rashod Bateman, 2018-20
		Completion Percentage			
Rushing Attempts		1. Tanner Morgan, 2018-pres. (581-94	0) .620	7.	j e e i i i e i i i e i i i i i i i i i i
1. Darrell Thompson, 1986-89	936			8.	Luke Leverson, 1996-99
2. Thomas Hamner, 1996-99	882	2. Mark Carlson, 1976-79 (255-447)	.572		Chuck Rios, 1990-94
3. Rodney Smith, 2015-19	879			10.	Drew Wolitarsky, 2013-16
4. Laurence Maroney, 2003-05	660	Passing Touchdowns			Omar Douglas, 1990-93
Marion Barber, 1977-80	660	1. Adam Weber, 2007-10	72	12.	Chris Autman-Bell, 2018-pres.
	651	2. Tanner Morgan, 2018-pres.	63		
6. Mohamed Ibrahim, 2018-pres.	031			Rec	eiving Yards
		Doop Efficiency Poting			Tyler Johnson, 2016-19
Rushing Touchdowns		Pass Efficiency Rating	454 50		Eric Decker, 2006-09
1. Mohamed Ibrahim, 2018-pres.	42	1. Tanner Morgan, 2018-pres.	151.58		Ron Johnson, 1998-01
2. Darrell Thompson, 1986-89	40	2. Bryan Cupito, 2003-06	138.34		
				4.	Tutu Atwell, 1994-97
100-Yard Rushing Games		Touchdown:Interception Ratio		5.	Ernie Wheelwright, 2004-07
1. Darrell Thompson, 1986-89	23	1. Bryan Cupito, 2003-06 (55:25)	2.20	6.	Rashod Bateman, 2018-20
	23			7.	Ryan Thelwell, 1994-96
2. Laurence Maroney, 2003-05		2. Asad Abdul-Khaliq, 2000-03 (55:26)	2.12	8.	Jared Ellerson, 2002-05
3. Mohamed Ibrahim, 2018-pres.	19	3. Tanner Morgan, 2018-pres. (63:32)	1.97	9.	Chris Autman-Bell, 2018-pres.
		Starting OD Win Demonstrate (Min 45 at-			
200-Yard Rushing Games		Starting QB Win Percentage (Min. 15 sta	•	Rec	eiving Touchdowns
1. Mohamed Ibrahim, 2018-pres.	4	1. Tanner Morgan, 2018-pres. (31-14)	.689		Tyler Johnson, 2016-19
2. Laurence Maroney, 2003-05	3	2. Sandy Stephens, 1959-61 (16-9)	.640	2.	Ron Johnson, 1998-2001
Chris Darkins, 1992-95	3				
Darrell Thompson, 1986-89	3	QB Wins		3.	Ernie Wheelwright, 2004-07
Garry White, 1977-80	3		24		Eric Decker, 2006-09
		1. Tanner Morgan, 2018-pres.	31	5.	Rashod Bateman, 2018-20
		2. Mitch Leidner, 2013-16	24	6.	Tutu Atwell, 1994-97
Total Touchdowns				7.	Da'Jon McKnight, 2008-11
1. Darrell Thompson, 1986-89	43	QB Starts			Jared Ellerson, 2002-2005
2. Mohamed Ibrahim, 2018-pres.	42	1. Adam Weber, 2007-10	50		Ben Utecht, 2000-03
		2. Tanner Morgan, 2018-pres.	45		Dwayne McMullen, 1981-84
Dainta Saarad		2. Taimer morgan, 2010-pies.	40	11	Ryan Thelwell, 1994-96
Points Scored	0.07				•
1. Dan Nystrom, 1999-02	367	250-Yard Passing Games		40	Omar Douglas, 1990-93 Chris Autman Ball, 2019 proc
2. Emmit Carpenter, 2015-18	276	1. Adam Weber, 2007-10	14	13.	Chris Autman-Bell, 2018-pres.
	268	2. Tanner Morgan, 2018-pres.	12		Maxx Williams, 2013-14
3. Chip Lohmiller, 1984-87			14		
 Chip Lohmiller, 1984-87 Darrell Thompson, 1986-89 	262	•			
	262 252	• • •		Con	secutive Games with a Recention
4. Darrell Thompson, 1986-89					secutive Games with a Reception Ron Johnson, 1998-01



HEAD COACH // SIXTH SEASON

P.J. Fleck was named head football coach at Minnesota on January 6, 2017. Fleck, 41, is the 30th head coach in the program's history. He has a career record of 69-47 and is 39-25 at Minnesota.

In five years, Fleck has established himself as one of the most successful coaches ever to lead the Minnesota program. Fleck is already sixth in program history in overall wins (35) and Big Ten wins (21), and eighth in games coached (58). Fleck's .603 win percentage is third best among the 11 Minnesota coaches with at least 45 games under their helm behind only Henry L. Williams (.786, 1900-21) and Bernie Bierman (.716, 1932-41, '45-50).

Fleck and Williams are the only two Gopher coaches to record nine or more wins in a season twice, as Minnesota posted 11 wins in 2019 and nine in 2021 under Fleck (Williams posted at least nine wins in six straight seasons from 1900-1905).

The 11 wins in 2019 were the most for a Minnesota team since 1904 when that year's team went 13-0 under Williams. Fleck is 3-0 in bowl games and those three wins are tied with Glen Mason (3-4 bowl record during his time coaching the Gophers from 1997-2006) for the most in school history.

Fleck guided the Gophers to a 6-3 Big Ten record in 2021 and a 7-2 mark in 2019, making him the first Minnesota coach since Murray Warmath (1960, 1961 and 1967; six wins each) to win at least six conference games more than once.

At Minnesota, Fleck has coached three All-Americans (Antoine Winfield Jr., Rashod Bateman and Mohamed Ibrahim), eight Academic All-Americans (Blaise Andries three times, Sam Renner twice, Jack Gibbens, Payton Jordahl and Gary Moore) and 268 Academic All-Big Ten performers. He was named Big Ten Coach of the Year in 2019, paced Minnesota to two top-10 wins (Penn State and Auburn) in the same season since 1956 and led Minnesota to its first New Year's Day bowl win (2020 Outback Bowl against Auburn) since 1962. He has also led Minnesota to a 3-0 record in bowl games and has had 12 players selected in the NFL Draft while at Minnesota.

In 2021, Fleck also became a Wall Street Journal best-selling author when his Row The Boat book, which was co-authored with Jon Gordon, peaked at No. 2 on the list in June.

On the field in 2021, Fleck led Minnesota to a 9-4 record and a second place finish in the Big Ten West division with a 6-3 mark. The Gophers beat Wisconsin for the first time at home since 2003 to reclaim Paul Bunyan's Axe and picked up a postseason win against West Virginia in the Guaranteed Rate Bowl.

Minnesota's dominant defense and offensive depth were the stories of the season, as the Gophers won their final three games of the year for the first time since 1973.

The Gophers ended the season with the nation's No. 3 total defense (278.8 yards per game) and the nation's No. 6 scoring defense (17.3 points per game). Minnesota also ended the year ranked fourth in first downs defense (202), eighth in rushing defense (97.5) and eighth in passing yards allowed (181.2). Minnesota held eight opponents to 14 points or less and recorded its first shutout (30-0 road win at Colorado) since 2006 (62-0 against Temple) and its first road shutout of a Power 5 opponent since 1977 (21-0 at Illinois).

On offense, the Gophers boasted the most experienced offensive line in the nation and were a force rushing the ball, despite losing All-American Mohamed Ibrahim in the first game of the season and playing much of the season without five scholarship running backs. Still, the Gophers were the only team in the nation to have five different running backs all record at least one 100-yard rushing game. In total, Minnesota rushed for 2,575 yards and 27 touchdowns and passed for 2,106 yards and 12 scores.

In 2020, Fleck guided the Gophers to a 3-4 record as Minnesota played an all-Big Ten schedule in the midst of the global Covid-19 pandemic. The Gophers posted wins road wins at Nebraska and Illinois and beat Purdue at home. They suffered overtime setbacks at Maryland and at Wisconsin. The season was highlighted by Big Ten Running Back of the Year Mohamed Ibrahim, who set school records in season rushing yards per game (153.7), consecutive 100-yard rushing games (8) and touchdowns in consecutive games (8). He tied

FLECK AT A GLANCE

Coaching History

coaching mato	1y.
2017-	Minnesota, Head Coach
2013-17	Western Michigan, Head Coach
2012	Tampa Bay Buccaneers, Wide Receivers
2010-11	Rutgers, Wide Receivers Coach
2009	Northern Illinois, Recruiting Coord, WRs
2007-08	Northern Illinois, Wide Receivers
2006	Ohio State, Graduate Assistant

Coaching Honors

Big Ten Coach of the Year, AFCA Region 3 Coach of the Year, George Munger Award Finalist, Dodd Trophy Finalist, Eddie Robinson Award Finalist, Bear Bryant Award Finalist, AFCA school records in most rushing touchdowns in a game (4), most rushing touchdowns in a first half (4), most rushing touchdowns in one half (4) and consecutive 200-yard rushing games (2).

Ibrahim, who was named AP Third-Team All-America, rushed 201 times (25th most in school single-season history) for 1,076 yards (23rd most in school single season-history) and 15 touchdowns (most ever for a junior at Minnesota and ranks fourth in school-single season history) in the abbreviated and unusual season. He led Big Ten in the following categories: rushing attempts (201), rushing yards (1,076), rushing yards per game (153.7), rushing touchdowns (15), scoring (90), points per game (12.9) and all-purpose yards per game (168.4).

In 2019, Fleck led Minnesota to historic heights as the Gophers won 11 games for the first time since 1904. Minnesota also won seven Big Ten games for the first time in school history, beat two top-10 teams, won a Jan. 1 bowl game and ended the season ranked No. 10.

Fleck was voted Big Ten Coach of the Year by his fellow conference head coaches and was named AFCA Region 3 Coach of the Year. He was also named a finalist for the George Munger Award, Dodd Trophy, Eddie Robinson Award, Bear Bryant Award and AFCA National Coach of the Year.

Minnesota won four Big Ten games by at least 20 points for the first time since 1934 and beat No. 5 Penn State at home and No. 9 Auburn in the Outback Bowl. That was the first time that Minnesota beat two top 10 teams in the same season since 1956. It was also the first time that Minnesota won a Jan. 1 bowl game since 1962.

The Penn State win was Minnesota's first win against a top-five team since it beat No. 2 Penn State on the road in 1999. It was Minnesota's first home win against a top-five team since it beat No. 1 Michigan 16-0 in 1977. The Outback Bowl victory against Auburn was Minnesota's best ranked nonconference win in school history.

The Gophers ascended to No. 7 in the AP Poll, which was the team's highest ranking since it was No. 5 on Nov. 19, 1962. Minnesota was also ranked No. 8 in the College Football Playoffs, which is its highest CFP ranking in school history. The Gophers ended the year ranked No. 10, which was their best ranking to end a season since 1962.

Minnesota averaged 34.1 points per game, which was the third most in school history. The Gopher defense allowed only 306.6 yards per game, which was the fewest since 1977.

On offense, Minnesota was led by quarterback Tanner Morgan (All-Big Ten Second Team), running back Rodney Smith (All-Big Ten Second Team) and receivers Tyler Johnson (All-Big Ten First Team) and Rashod Bateman (All-Big Ten First Team). Johnson and Bateman became the first teammates ever to both be named All-Big Ten First Team wide receivers.

Morgan set a slew of single-season school records, including passing yards, passing touchdowns and consecutive games with a touchdown. Smith rushed for more than 1,000 yards and became Minnesota's career leader in all-purpose yards. Johnson set single-season school records in receptions, receiving yards and receiving touchdowns and left Dinkytown as the school's career record holder in receiving yards and touchdowns. Bateman was named Big Ten Receiver of the Year and was one of 12 semifinalists for the Biletnikoff Award as he set program records for a sophomore in receiving yards and touchdowns.

Minnesota's defense was anchored by Antoine Winfield Jr. (All-Big Ten First Team) and Carter Coughlin (All-Big Ten Second Team). Winfield was named the program's seventh Unanimous All-American and was one of five finalists for the Bronko Nagurski Award, which is presented to the best defensive player in the nation. He led Minnesota in tackles and tied a school modern-era record with seven interceptions. Coughlin ended his career as one of the best to ever wear the Maroon and Gold, and he ranks third all-time in sacks and fourth in tackles for loss.

In 2018, Fleck led Minnesota to a 7-6 record and regular-season wins against Wisconsin, Purdue, Indiana, Fresno State, Miami (Ohio) and New Mexico State. The Gophers beat Georgia Tech 34-10 in the

GLANCE	2016	National Coach of the Year Finalist Mid-American Conference Coach of the Year.
)	2010	AFCA Region 3 Coach of the Year, Eddie Robinson
bl, 1999	2014	Award finalist, George Munger Award finalist Mid-American Conference Coach of the Year
(elementary education)		

Bowl Games: 2022 Guaranteed Rate, 2020 Outback, 2018 Quick Lane, 2017 Cotton, 2015 Bahamas, 2014 Famous Idaho Potato

NFL Draft Picks Who Played For Fleck

Minnesota (head coach)

- 2022 Boye Mafe, DL, Round 2, Pick 40, Seattle
- 2022 Daniel Faalele, OL, Round 4, Pick 110, Baltimore
- 2022 Esezi Otomewo, DL, Round 5, Pick 165, Minnesota
- 2022 Ko Kieft, TE, Round 6, Pick 218, Tampa Bay
- 2021 Rashod Bateman, WR, Round 1, Pick 27, Baltimore
- 2021 Benjamin St-Juste, DB, Round 3, Pick 74, Washington
- 2020 Antoine Winfield Jr., DB, Round 2, Pick 45, Tampa Bay
- 2020 Tyler Johnson, WR, Round 5, Pick 161, Tampa Bay

2020 - Kamal Martin, LB, Round 5, Pick 175, Green Bay 2020 - Carter Coughlin, LB, Round 7, Pick 218, New York Giants 2020 - Chris Williamson, DB, Round 7, Pick 247, New York Giants 2019 - Blake Cashman, LB, Round 5, Pick 157, New York Jets

Western Michigan (head coach)

- 2018 Chukwuma Okorafor, OT, Round 3, Pick 92, Pittsburgh
- 2018 Darius Phillips, DB, Round 5, Pick 170, Cincinnati
- 2017 Corey Davis, WR, Round 1, Pick 5, Tennessee 2017 - Taylor Moton, OT, Round 2, Pick 64, Carolina
- 2017 Keion Adams, LB, Round 7, Pick 248, Pittsburgh
- 2016 Willie Beavers, OT, Round 4, Pick 121, Minnesota
- 2016 Daniel Braverman, WR, Round 7, Pick 230, Chicago

Rutgers (wide receivers coach)

2012 - Mohamed Sanu, WR, Round 3, Pick 83, Cincinnati

Playing Experience: Northern Illinois (wide receiver), 1999-2003; San Francisco 49ers (wide receiver), 2004-05

Quick Lane Bowl and the 24-point margin of victory was the largest bowl win in school history.

Minnesota also made history when it won the final game of the regular season (Wisconsin) and its bowl game (Georgia Tech), as that was the first time ever that the Gophers won the final game of the season and a bowl game.

Under Fleck, a young Minnesota team beat rival Wisconsin for the first time since 2003 and for the first time on the road since 1994 to claim Paul Bunyan's Axe. The Gophers also downed Purdue's potent offense, as they held the Boilers to a season low in points (10) and yards (233). Minnesota also beat Fresno State, which finished the season ranked No. 18, to give the Bulldogs one of their two defeats om the season. The win against Fresno State also marked the first time that Minnesota beat a team ranked in the final AP poll since 1999.

The Gophers had 112 players on the roster and 58 (51.7%) were freshmen, which was the most in the nation in 2018. The Gophers had 78 underclassmen (69.6%), which ranked tenth in college football.

Fleck played two freshmen quarterbacks (Zack Annexstad, Tanner Morgan) and both threw for more than 1,200 yards and seven touchdowns. Minnesota's two leading rushers (Mohamed Ibrahim, Bryce Williams) were both freshmen and three of Minnesota top-four receivers (Rashod Bateman, Chris Autman-Bell, Demetrius Douglas) were freshmen. On defense, freshman Terell Smith led Minnesota with eight pass breakups.

Minnesota set a program record as eight Gophers were named Big Ten Player of the Week (record was tied in 2019), and Tyler Johnson became the first Minnesota receiver ever to record 78 catches, 1,169 yards (single season school record) and 12 (single season school record) touchdowns in a season.

In 2017, Fleck led a young and inexperienced Gopher squad, as 49 of Minnesota's 110 players (44.5%) were freshmen or redshirt freshmen and 76 (69%) were underclassmen. Fleck guided Minnesota to a 5-7 record and those five wins were the most by a first-year Gopher head coach new to the program since the legendary Murray Warmath won seven games in 1954.

Fleck won his Gopher debut against Buffalo, which made him the school's first head coach to win his debut since John Gutekunst in 1986 (before Fleck, Minnesota's six most recent head coaches all lost their first game). Minnesota then posted a dominating 48-14 win at Oregon State, which made Fleck the first Gopher coach to win a true road opener since 1954 when Warmath and the Gophers won 46-7 at Pittsburgh.

Minnesota's 34-point win at Oregon State was the Gophers' 11th largest margin of victory in a road game since 1920 and largest since 2006. The 48 points were the most the Gophers scored on the road since they beat Northwestern 49-21 in 1980.

Minnesota posted three 30-point wins in 2017, as it beat Oregon State by 34, Nebraska by 33 and Middle Tennessee by 31. The last time Minnesota won three games by 30 points in the same season was 2005 when it started the year with three straight with three straight 30-point wins

The Gophers beat Nebraska 54-21 in Fleck's first season. The 54 points were the most that the Gophers scored in a Big Ten game since they beat Indiana 63-26 in 2006. The 54 points were the 14th most scored by Minnesota since 1946 and the fifth most against a Big Ten opponent in the same timeframe.

Öff the field, Fleck and his team can often be found supporting the University of Minnesota Masonic Children's Hospital and annually host a diaper drive during training camp and a turkey drive during Thanksgiving to give back to the community. Minnesota has also hosted a canned food drive and school supplies drive under Fleck. In the classroom, Minnesota has posted program record GPAs under Fleck.

Fleck came to Minnesota after spending four years as the head coach at Western Michigan, where he was 30-22 overall and 21-11 in the Mid-American Conference. While leading the Broncos, Fleck authored one of the most memorable turnarounds in college football history. The Broncos were 1-11 in his first year in 2013, but ended the 2016 season with a No. 12 ranking, a 13-1 record, a conference championship and a berth in the Cotton Bowl.

The Broncos were 12-0 in the 2016 regular season and posted wins against Big Ten opponents Northwestern and Illinois. Fleck then led his team to a 29-23 win against Ohio in the Mid-American Conference championship game before ending the season with a narrow bowl game defeat to Wisconsin.

Fleck was named MAC Coach of the Year in 2014 and 2016 and in 2016 he the Broncos to their first MAC Championship since 1988.

Earning FBS Region 3 Coach of the Year from the American Football Coaches Association, Fleck was also named a finalist for the Eddie Robinson Award and the George Munger Award after Western Michigan became the first team in MAC history to win each of its eight league games by 14 or more points.

Fleck turned Western Michigan into a pipeline for the NFL as well, as seven of his players were taken in NFL Drafts.

Fleck coached receiver Corey Davis and offensive lineman Taylor Moton while at Western Michigan. Davis, who was the first Consensus All-American in Western Michigan history, caught 91 passes for 1,427 yards and 18 touchdowns in 2016. He ended his career with 5,212 yards in four seasons, which made him the Football Bowl Subdivision all-time career receiving record holder. Davis, who was selected fifth overall in the 2017 NFL Draft, joined Randy Moss as the only Mid-American Conference receiver to be drafted in the first round. Moton signed one of the NFL's most lucrative contracts (fouryear, \$72 million) for an offensive lineman in July 2021.

Off the field, Western Michigan had a program-record seven student-athletes named to the 2016 MAC Distinguished Scholar Athlete team and the Bronco team posted a 3.14 program GPA in Fleck's last semester at the school.

Prior to his time at Western Michigan, Fleck served as the wide receivers coach for the NFL's Tampa Bay Buccaneers in 2012 and coached the receivers at Rutgers from 2010-11. He coached receivers and was the recruiting coordinator at Northern Illinois in 2009 and tutored the receivers for the Huskies from 2007-08. Fleck's coaching career began at Ohio State as a graduate assistant in 2006.

Fleck played receiver at Northern Illinois from 1999-2003 and helped lead the Huskies to a No. 10 ranking, a 10-2 record and wins against Maryland, Alabama and lowa State in his final season. He ranks in the top five in Northern Illinois history in career receptions (179) and receiving yards (2,162). Fleck holds the school record for punt returns (87) and ranks second in punt return yards (716). He earned First Team All-Mid-American Conference in 2003 and was named Academic All-AMC and Second Team CoSIDA Academic All-American. He graduated in 2004 with a bachelor's degree in elementary education.

Fleck played the 2004-05 seasons with the NFL's San Francisco 49ers. He signed with the 49ers as a free agent in 2004 and spent most of his time on the practice squad before seeing action against New England late in the season. He spent the 2005 season on the injured reserve roster and in 2006 he stopped playing professionally and started his coaching career.

Fleck and his wife, Heather, have four children, Gavin, Carter, Paisley (P.J.) and Harper.

ROW THE BOAT

The OAR = The ENERGY! The symbol of strength and purpose. The amount one brings to their life Academically, Athletically, Socially and Spiritually! The only tool that can move the boat forward!

The BOAT = The SACRIFICE! What are you willing to give up for something that you've never had? The more you serve and give, the bigger your boat gets. The bigger your boat gets, the more people you can actually influence. Influence is about the messengers, not just the message.

The COMPASS = The DIRECTION! This is set by the leader of the boat! Whomever you surround yourself with is who and what you will become. Where is the bow of your boat pointed? Your boat will go where you have directed your energy towards!

The "NEVER GIVE UP" mantra known as ROW THE BOAT came to life from tragedy, sorrow and heartbreak. This mantra can apply to all walks of life and can be used in every aspect of your life. Everyone, not just athletes and athletic teams can share, use and live the ROW THE BOAT lifestyle in their personal and professional lives. By applying ROW THE BOAT, one can have the proper perspective to overcome adversity and humble success by living a lifestyle dedicated to serving and giving.

FUTURE: When rowing a boat, as in life, you aren't able to see what is coming your way. Your back is actually facing the future, unable to see what's coming next. Facing the opposite direction can be a very scary and uncomfortable position to be in. However, as in life, worrying about the future only prohibits you from being your absolute best in the present. You aren't able to control the future, but you can control how you react and prepare for it with every stroke you take.

PRESENT: You are rowing in the present, which is the ONLY thing you can actually control while rowing a boat. You determine whether you take your oar out of the water or keep rowing. You control whether you ROW fast or slow, confident or hesitant, efficient or rushed and whether you ROW for yourself or others! If you stop rowing, you will not go anywhere. As a team, you control whether all of you want to ROW together with purpose, or ROW because you have to. If you ROW on just one side of the boat, you will go in circles. ROW in unison with everyone else in the boat, no matter the circumstance (chaotic storms or calm seas), you will come out on the other end better and more experienced for never quitting. Getting everyone in the boat to ROW, no matter what circumstances life throws you, can be very difficult; however... keep ROWING!

PAST: When rowing the boat, the only thing you can actually learn from, but can't change, is the horizon you are looking at. With every passing stroke you learn, but can never go back! You aren't able to change the past, only learn from it and take with you the lessons to make you better today. You must embrace and learn from your past to create your future! Changing your best daily will take you places you thought were impossible!

GOPHERS RECORD...

Overall	2022 4-2	Under Fleck 39-25
Big Ten	1-2	22-24
Non-conference	3-0	17-1
Home	3-1	23-12
Away	1-1	13-13
<u>Neutral</u> As AP Top-25 Team	<u>0-0</u> 0-1	<u>3-0</u> 5-3
vs. AP Top 25	0-1	3-10
vs. FBS Non-Ranked Teams	4-1	35-15
vs. FCS	1-0	2-0
Day Game Night Game	3-2 1-0	27-18 12-7
Scoring First	4-0	33-5
Opponent Scores First	0-2	6-20
Leading After 1st Quarter	4-0	29-4
Trailing After 1st Quarter	0-2	2-19
Tied After 1st Quarter Leading at Halftime	0-0 4-0	8-2 36-4
Trailing at Halftime	0-2	2-20
Tied at Halftime	0-0	1-1
Leading After 3rd Quarter	4-0	36-2
Trailing After 3rd Quarter Tied After 3rd Quarter	0-1 0-1	2-21 1-2
Overtime	0-0	1-2
Scoring 0-14 Points	0-2	0-12
Scoring 15-28 Points	0-0	9-9
Scoring 29+ Points	4-0	30-4
Allowing 0-14 Points	4-0	22-2 12-7
Allowing 15-28 Points Allowing 29+ Points	0-2 0-0	12-7 5-16
Games Decided by 1-8 Points	0-0	14-9
Games Decided by 9-19 Points	0-2	5-7
Games Decided by 20 Points of More	4-0	20-9
More Rushing Yards than Opponent	4-0 0-2	35-7 4-18
Fewer Rushing Yards than Opponent With 100-Yard Rusher	0-2 4-1	28-10 28-10
Allow 100-Yard Rusher	0-2	4-15
More Passing Yards than Opponent	4-1	22-13
Fewer Passing Yards than Opponent	0-1	17-12
With 300-Yard Passer Allow 300-Yard Passer	0-0 0-0	3-1 3-3
More Total Offense than Opponent	4-0	32-5
Less Total Offense than Opponent	0-2	7-20
Total Offense 300+ Yards	4-1	35-15
Allow 300+ Yards Total Offense	0-2	10-21
Total Offense 400+ Yards Allow 400+ Yards Total Offense	4-0 0-1	23-5 4-14
No Turnovers	1-0	15-3
Less Than Three Turnovers	4-0	31-17
Three or More Turnovers	0-2	3-7
No Takeaways Three or More Takeaways	0-1 1-1	5-8 7-4
Commit Fewer Turnovers	2-0	21-7
Commit More Turnovers	0-1	8-15
Equal Turnovers	2-1	10-3
Control Time of Possession	4-0	34-15
Opponent Controls Time of Possession ABC	<u>0-2</u> 0-0	<u> </u>
BTN	3-1	16-10
CBS Sports Network	0-0	1-0
FOX	0-0	1-3
FS1	0-0	7-4
ESPN ESPN2	0-0 1-1	3-1 6-3
ESPNU	0-0	1-1
PAC-12 Network	0-0	1-0
August	0-0	3-0
September	4-0	13-4
October	0-2	10-10
November December	0-0 0-0	9-10 3-1
January	0-0	<u>1-0</u>
Artificial Turf	3-2	31-24
Grass	1-0	8-1
Outdoors	4-2 0-0	37-25
Indoors Win Coin Toss	2-1	<u> </u>
Lose Coin Toss	2-1	20-14

Minnesota at Penn State // Oct. 22, 2022

HUNTINGTON BANK STADIUM

Minnesota is 55-36 all-time at Huntington Bank Stadium, including a 23-12 record under Head Coach P.J. Fleck.

tt. Gm	n. Avg.	Home Record
35 7	50,805	4-3
93 7	49,513	1-6
96 7	47,714	3-4
56 7	46,637	4-3
81 7	47,797	5-2
56 7	47,865	6-1
84 7	52,355	3-4
97 7	43,814	6-1
06 7	44,358	4-3
07 7	37,915	5-2
30 7	46,190	6-1
53 3	651	1-2
78 7	46,140	4-3
60 4	44,565	3-1
32 91	45,142	55-36
	35 7 93 7 96 7 56 7 81 7 56 7 84 7 97 7 06 7 30 7 53 3 78 7 60 4	35 7 50,805 93 7 49,513 96 7 47,714 56 7 46,637 81 7 47,797 56 7 47,865 84 7 52,355 97 7 43,814 06 7 44,358 07 7 37,915 30 7 46,190 53 3 651 78 7 46,140 60 4 44,565

* Only family members were able to attend games due to Covid-19

LARGEST CROWDS AT HUNTINGTON BANK STADIUM

Rank	Date	Opponent	Crowd	W/L
1.	9/13/15	TCU	54,147	L
2.	10/17/15	Nebraska	54,062	L
3.	9/26/15	Ohio	53,917	W
4.	11/30/19	Wisconsin	53,756	L
5.	11/23/13	Wisconsin	53,090	L
6.	11/28/15	Wisconsin	52,850	L
7.	9/19/15	Kent State	52,823	W
8.	11/9/19	Penn State	51,883	W
9.	9/28/13	lowa	51,382	L
10.	10/18/14	Purdue	51,241	W

KICKOFF TEMPERATUES AT HUNTINGTON BANK STADIUM

Warmest

Game	Degrees	W/L
UNLV (8/29/13 at 6 p.m.)*	92	W
Miami (OH) (9/15/18 at 2:30 p.m.)	91	W
New Mexico State (9/10/11 at 2:30 p.m.)	* 88	L
New Mexcio State (9/1/22 at 8 p.m.)*	83	W
TCU (9/3/15 at 8 p.m.)*	82	L
Air Force (9/12/09 at 6 p.m.)*	80	W
New Mexico State (8/30/18 at 6:00 p.m.)	* 77	W
Colorado (9/17/22 at 2:30 p.m.)	76	W
Ohio (9/26/15 at 2:30 p.m.)	76	W
San Jose State (9/20/14 at 3 p.m.)	75	W
* Season Opener		
Coldest (all games at or below freezing	g listed)	
Game	Degrees	W/L
Ohio State (11/15/14 at 11 a.m.)	15	L
Wisconsin (11/23/13 at 2:30 p.m.)	18	L
Purdue (11/10/18 at 2:30 p.m.)	21	W
Illinois (11/21/15 at 11 a.m.)	22	W
Northwestern (11/17/18 at 11 a.m.)	23	L
lowa (11/27/10 at 2:30 p.m.)	23	W
Michigan State (11/24/12 at 2:30 p.m.)	25	L
Michigan (10/24/20 at 6:30 p.m.)	30	L
Northwestern (11/19/16 at 2:30 p.m.)	30	W
Purdue (10/10/09 at 11 a.m.)	31	W
Wisconsin (11/28/15 at 2:30 p.m.)	32	L



IUNTINGTON BANK STADIUM

STADIUM SEATING

50,805	Capacity of stadium
25,000	Approximate number of seats with permanent chairbacks
37	Private Suites
57	Loge Boxes
1,250	Outdoor Club seats
250	Indoor Club seats
20,000	Square-foot Club Room for game day and non-game day usage

STADIUM BY THE NUMBERS

STADIUM BY THE N	UMBERS
1,300,000	Total number of on-site work hours to complete stadium
24,000	Cubic yards of cast-in-place concrete, enough to make a five-foot-wide sidewalk from Minneapolis to Rochester, MN (74 miles)
8,800	Tons of structural steel, 97% of which is from recycled steel
4,019,760	LED lights make up the video boards at the stadium. The main video scoreboard is the third-largest
	in college sports.
740,000	Units of brick
2,020,000	Feet of cable for telecom, broadcast, sound, fire alarm and security systems (382 miles)
2,210,000	Feet of electrical wire/cable for power (418 miles)
900,000	Square feet of finished space
7,500	Light fixtures
350	LCD televisions
38	Miles of Aquatherm Blue Pipe filled with Glycol-based heat to keep the field from freezing
12	Elevators and two escalators

STADIUM FACTS

Playing Surface	FieldTurf
Architect	Populous (formerly HOK Sport)
General Contractor	Mortenson (in partnership with Thor)
Construction Cost	\$288.5 million

OTHER STADIUM NOTES

- When completed, Huntington Bank Stadium became the first new football stadium in the Big Ten since 1960 and the first in NCAA FBS since 2006 (additional NCAA FBS stadiums have since been built).
- The Gophers locker room is a state-of-the-art 60 x 25-yard area, shaped like a football with 120 custom-built lockers and 10 LCD televisions.
- The Gophers have a private recruiting room that can accommodate 150 people.
- The main high-definition video display in the stadium is one of the largest in college sports at approximately 48 feet high by 108 feet wide. It boasts Daktronics HD-16 technology and was the first of its kind in the Big Ten Conference.
- The University achieved LEED certification (Leadership in Energy and Environmental Design) for Huntington Bank
- Stadium, making it the first LEED certified college football stadium in America. The certification is achieved by accumulating credits for various environmentally and sustainable efforts in design and construction.
- In addition to Minnesota college football games, Huntington Bank Stadium has hosted Gopher hockey games, Monday Night Football (Minnesota vs. Chicago), NHL Stadium Series (Minnesota vs. Chicago), international soccer match (Manchester City vs. Olympiacos), MLB All-Star concert, U2, Rolling Stones, Beyonce, One Direction, Luke Bryan and Florida Georgia Line. The Minnesota Vikings (2014-15) and Minnesota United (2017-18) also played seasons at Huntington Bank Stadium while their new stadiums were being built.

Minnesota at Penn State // Oct. 22, 2022

	ALPHA ROST	ER
##	NAME	POSITION
52	Spencer Alvarez	OL
29	Josh Aune	LB
7	Chris Autman-Bell	WR
32	Maverick Baranowski	LB
93 89	Kyler Baugh Nate Becker	DL
78	Ashton Beers	
20	Cole Berghorn	RB
85	Frank Bierman	TE
7	Beanie Bishop	DB
98	Trey Bixby	DL
66	Nathan Boe	OL
3	Austin Booker	DL
0	Le'Meke Brockington	WR
22	Michael Brown-Stephens	WR
16	Coleman Bryson	DB
77	Quinn Carroll	OL
1	Trill Carter	DL
17	Cade Conzemius	WR OL
75 96	Tyler Cooper Mark Crawford	P
84	Jack DiSano	TE
11	Michael Dixon	DB
91	Deven Eastern	DL
69	Aireontae Ersery	OL
26	Zach Evans	RB
76	Chuck Filiaga	OL
46	Lucas Finnessy	LB
6	Miles Fleming	DB
18	Clay Geary	WR
86	Jameson Geers	TE
19	Joey Gerlach	LB
0	Jalen Glaze	DB
25	Aidan Gousby	DB
33 12	Max Grand	RB
31	Darius Green Jordan Greenhow	DB
28	Colton Gregersen	DB
50	JJ Guedet	OL
42	Jack Hawkinson	DL
13	Kristen Hoskins	WR
23	Jordan Howden	DB
58	Jackson Hunter	OL
24	Mohamed Ibrahim	RB
9	Daniel Jackson	WR
57	Cameron James	OL
90	Darnell Jefferies	DL
25	Preston Jelen	RB
89 28	Nathan Jones	TE WR
17	Zach Jorgensen Jah Joyner	DL
8	Athan Kaliakmanis	QB
80	Dino Kaliakmanis	WR
87	Nick Kallerup	TE
18	Rhyland Kelly	DB
99	Dragan Kesich	K
2	Gage Keys	DL
6	Jacob Knuth	QB
12	Cole Kramer	QB
41	Cade Larson	LB
73	Tyrell Lawrence	OL
35	Derik LeCaptain	LB
48 71	Jacob Lewis Martes Lewis	K OL
45	Cody Lindenberg	LB
45 97	Jalen Logan-Redding	DL
$\frac{37}{43}$	Eli Mau	LB
70	Cade McConnell	OL
52	Luther McCoy	DL
	,	

	NUMERICAL	RO	STE	R				
#	Name	Pos	Ht	Wt	Year	Yrs in College/at MN	Yrs Left	Hometown / HS / Previous College
0	Le'Meke Brockington	WR	6-0	195	R-Fr.	2/2	4	Moultrie, Ga. / Colquitt County
0	Jalen Glaze	DB	6-0	185	R-So.	3/3	3	Tallahassee, Fla. / Lincoln
	Trill Carter	DL	6-2	300	R-Jr.	4/4	3	Leesburg, Ga. / Crisp County
	Ike White	WR	5-11	185	Fr.	1/1	4	Philadelphia, Pa. / St. Frances Academy
	Gage Keys	DL	6-5 6-2	280 215	R-So.	3/3 6/6	4	Hilliard, Ohio / Hilliard Davidson
	Tanner Morgan Austin Booker	QB DL	6-6	215	6th R-Fr.	2/2	4	Union, Ky. / Ryle Greenwood, Ind. / Center Grove
	Trey Potts	RB	5-11	240	R-Jr.	4/4	3	Williamsport, Pa. / Williamsport
	Terell Smith	DB	6-1	215	5th	5/5	1	Snellville, Ga. / South Gwinnett
	Justin Walley	DB	5-11	185	So.	2/2	3	D'Iberville, Miss. / D'Iberville
	Dylan Wright	WR	6-3	215	R-Jr.	4/2	3	Dallas, Texas / West Mesquite / Texas A&M
6	Miles Fleming	DB	5-11	185	R-So.	3/3	4	Columbus, Ohio / Bishop Hartley
6	Jacob Knuth	QB	6-4	205	Fr.	1/1	4	Harrisburg, S.D. / Harrisburg
	Chris Autman-Bell	WR	6-1	215	6th	6/6	1	Kankakee, III. / Bishop McNamara
	Beanie Bishop	DB	5-10	185	R-Jr.	5/1	2	Louisville, Ky. / Pleasure Ridge Park / W. Kentucky
	Athan Kaliakmanis	QB	6-4	205	R-Fr.	2/2	4	Antioch, III. / Antioch
-	Thomas Rush Daniel Jackson	DL	6-3 6-0	250 200	5th Jr.	5/5	1	Marysville, Ohio / Marysville
	Michael Dixon	DB	6-0	200	Jr. Jr.	3/3	3	Kansas City, Kan. / Bishop Miege Statesboro, Ga. / Statesboro
	Darius Green	DB	6-1	190	R-Fr.	2/2	4	Covington, Ga. / Newton
	Cole Kramer	QB	6-1	205	R-Jr.	4/4	3	Eden Prairie, Minn. / Eden Prairie
	Kristen Hoskins	WR	5-9	170	Fr.	1/1	4	Alexandria, Minn. / Alexandria
	Devon Williams	LB	6-1	220	R-Fr.	2/2	4	Dublin, Ohio / Dublin Coffman
14	Braelen Oliver	LB	6-0	230	R-Sr.	5/5	2	Douglasville, Ga. / Douglas County
14	Evan Redding	WR	5-11	180	Fr.	1/1	4	Menomonee Falls, Wis. / Menomonee Falls
15	Donald Willis	LB	6-2	215	R-Jr.	4/4	3	Garfield Heights, Ohio / Garfield Heights
	Coleman Bryson	DB	6-2	200	Fr.	1/1	4	Waynesville, N.C. / Rabun Gap-Nacoochee School
	Cade Conzemius	WR	5-10	165	Fr.	1/1	4	Minnetonka, Minn. / Minnetonka
	Jah Joyner	DL	6-5	250	R-So.	3/3	4	Danbury, Conn. / Danbury
	Clay Geary	WR	5-10	200	6th	7/7	1	Lakeville, Minn. / Lakeville South
	Rhyland Kelly Joey Gerlach	DB LB	6-2 6-3	180 205	Fr. Fr.	1/1 1/1	4	Winnipeg, Manitoba, Canada / Clearwater Academy International Woodbury, Minn. / Woodbury
	Samuel Pickerign	TE	6-4	203	6th	6/6	1	Alpharetta, Ga. / Minnehaha Academy
	Cole Berghorn	RB	5-11	200	Fr.	1/1	4	Walworth, Wis. / Badger
	Steven Ortiz Jr.	DB	6-0	180	R-Fr.	2/2	4	Goodyear, Ariz. / Desert Edge
21	Bryce Williams	RB	6-0	215	R-Sr.	5/5	2	Sarasota, Fla. / Cardinal Mooney
22	Michael Brown-Stephens	WR	5-11	195	R-Jr.	4/4	3	Springfield, Ohio / Springfield
22	Ryan Stapp	DB	6-0	175	Jr.	4/1	2	College Station, Texas / College Station / Abilene Christian
	Jordan Howden	DB	6-0	210	5th	5/5	1	San Diego, Calif. / Desert Pines (Nevada)
	Mohamed Ibrahim	RB	5-10	210	6th	6/6	1	Baltimore, Md. / Our Lady of Good Counsel
	Tariq Watson	DB	5-10	170	Fr.	1/1	4	Gretna, La. / Helen Cox
	Aidan Gousby	DB	6-0	180	Fr.	1/1	4	Lehigh Acres, Fla. / Lehigh Senior
	Preston Jelen Zach Evans	RB RB	5-10 5-10	210 205	R-Sr. Fr.	5/5	2 4	Prior Lake, Minn. / Prior Lake Heath, Texas / Rockwall-Heath
	Victor Pless	DB	5-10	175	R-So.	3/3	4	Kennesaw, Ga. / Harrison
	Tyler Nubin	DB	6-2	210	Sr.	4/4	2	Saint Charles, Ill. / St. Charles North
	Colton Gregersen	DL	6-2	230	Fr.	1/1	4	Burnsville, Minn. / Burnsville
	Zach Jorgensen	WR	6-2	185	Fr.	1/1	4	Fairmont, Minn. / Fairmont
29	Josh Aune	LB	6-2	235	R-Sr.	5/5	2	St. Paul, Minn. / Highland Park
30	Jordan Nubin	RB	5-11	210	R-Fr.	2/2	4	St. Charles, III. / St. Charles North
31	Jordan Greenhow	DB	5-11	185	R-Fr.	2/1	4	Glen Allen, Va. / Glen Allen
32	Maverick Baranowski	LB	6-3	210	Fr.	1/1	4	Ponce Inlet, Fla. / Spruce Creek
	Max Grand	RB	5-9	195	Fr.	1/1	4	Ellsworth, Wis. / Ellsworth
	Jack Tinnen	LB	6-4	205	Fr.	1/1	4	Brookfield, Wis. / Brookfield Central
	Derik LeCaptain	LB	6-2	235	R-Jr.	4/4	3	Gardner, Wis. / Southern Door
	Ryan Shamburger	P	6-2	187	Jr.	3/1	3	McKinney, Texas / Mckinney North / Navarro College
	Brady Weeks	LS	6-0	215	Sr.	4/4	2	O'Fallon, Mo. / Fort Zumwalt West
	Cade Larson	LB	6-1 6-4	205	Fr. R-Fr.	2/2	4	Harrisburg, S.D. / Harrisburg
	Jack Hawkinson Eli Mau	DL LB	6-4	215 225	R-Fr. R-Fr.	2/2	4	Frankfort, III. / Lincoln-Way East Victoria, Minn. / Chanhassen
	Tyler Stolsky	LB	6-2	225	Fr.	1/1	4	Portage, Mich. / Portage Central
	Cody Lindenberg	LB	6-3	235	R-So.	3/3	4	Anoka, Minn. / Anoka
	Lucas Finnessy	LB	6-3	240	R-So.	3/3	3	Sussex, Wis. / Hamilton
	Hayden Schwartz	DL	6-4	245	Fr.	1/1	4	Jacksonville, Fla. / The Bolles School
	Jacob Lewis	K	6-2	207	Jr.	3/1	3	Delaware, Ohio / Olentangy Berlin / Ball State
	Austin Sullivan	LS	6-3	235	R-Jr.	4/3	3	Slate Hill, N.Y. / Minisink Valley / Penn State
	JJ Guedet	OL	6-7	310	R-Jr.	4/4	3	Washington, III. / Washington Community
	Spencer Alvarez	OL	6-6	260	Fr.	1/1	4	Columbia Heights, Minn. / Columbia Heights
52	Luther McCoy	DL	6-5	305	R-Fr.	2/2	4	Saint Johns, Fla. / Creekside



Minnesota at Penn State // Oct. 22, 2022

##	NAME	POSITION
2	Tanner Morgan	QB
59	Tony Nelson	OL
30	Jordan Nubin	RB
27	Tyler Nubin	DB
14	Braelen Oliver	LB
21	Steven Ortiz Jr.	DB
19	Samuel Pickerign	TE
26	Victor Pless	DB
3	Trey Potts	RB
79	Logan Purcell	OL
14	Evan Redding	WR
81	Quentin Redding	WR
96	Logan Richter	DL
65	Axel Ruschmeyer	OL
68	Jackson Ruschmeyer	OL
8	Thomas Rush	DL
60	John Michael Schmitz	OL
82	Wyatt Schroeder	TE
62	Jacob Schuster	DL
47	Hayden Schwartz	DL
36	Ryan Shamburger	Р
55	Karter Shaw	OL
80	Anthony Smith	DL
4	Terell Smith	DB
55	Mariano Sori-Marin	LB
88	Brevyn Spann-Ford	TE
22	Ryan Stapp	DB
44	Tyler Stolsky	LB
92	Danny Striggow	DL
49	Austin Sullivan	LS
99	Lorenza Surgers	DL
34	Jack Tinnen	LB
95	Matthew Trickett	K
5	Justin Walley	DB
24	Tariq Watson	DB
37	Brady Weeks	LS
1	Ike White	WR
21	Bryce Williams	RB
13	Devon Williams	LB
15	Donald Willis	LB
5	Dylan Wright	WR
	D	

Players	By	Country	(3)
I locks of C	1-1.		

107

United States	107
Canada	2
Australia	1
Players By State (26)	
Minnesota	26
Illinois	12
Wisconsin	11
Georgia	9
Ohio	8
Florida	6
Texas	6
Missouri	3
Pennsylvania	9 8 6 3 2 2 2 2 2 2 1 1
Indiana	2
Kentucky	2
North Carolina	2
Oklahoma	2
South Dakota	2
Arizona	1
California	1
Connecticut	1
lowa	1
Kansas	1
Louisiana	1
Maryland	1
Michigan	1
Mississippi	1
New York	1
Utah	1
Virginia	1
Washington	1

# Name	Pos	Ht	Wt	Year	Yrs in College/at MN	Yrs Left	Hometown / HS / Previous College
55 Karter Shaw	OL	6-4	310	R-Sr.	5/2	2	South Jordan, Utah / Herriman / Utah State
55 Mariano Sori-Marin	LB	6-3	245	5th	5/5	1	Mokena, III. / Providence Catholic
57 Cameron James	OL	6-8	305	R-Fr.	2/2	4	Chicago, III. / Simeon Career Academy
58 Jackson Hunter	OL	6-6	275	R-Fr.	2/2	4	Oconomowoc, Wis. / Oconomowoc
59 Tony Nelson	OL	6-6	280	Fr.	1/1	4	Tracy, Minn. / Tracy-Milroy-Balaton
60 John Michael Schmitz	OL	6-4	320	6th	6/6	1	Flossmoor, III. / Homewood-Flossmoor
62 Jacob Schuster	DL	6-2	300	R-Fr.	2/2	4	Lacey, Wash. / Tumwater
65 Axel Ruschmeyer	OL	6-4	305	R-Sr.	6/6	1	Hutchinson, Minn. / Holy Family Catholic
66 Nathan Boe	OL	6-5	300	R-Sr.	5/5	2	Lakeville, Minn. / Lakeville North
68 Jackson Ruschmeyer	OL	6-4	295	R-So.	4/4	3	Hutchinson, Minn. / Holy Family Catholic
69 Aireontae Ersery	OL	6-6	325	R-So.	3/3	4	Kansas City, Mo. / Ruskin
70 Cade McConnell	OL	6-5	300	Fr.	1/1	4	Choctaw, Okla. / Choctaw
71 Martes Lewis	OL	6-7	325	R-So.	3/3	4	Merrillville, Ind. / Merrillville
73 Tyrell Lawrence	OL	6-7	355	R-So.	3/3	4	Milton, Ontario, Canada / Clearwater Academy International
75 Tyler Cooper	OL	6-5	310	R-Jr.	4/4	3	Saint Croix Falls, Wis. / Saint Croix Falls
76 Chuck Filiaga	OL	6-6	330	Gr.	6/1	1	Aledo, Texas / Aledo / Michigan
77 Quinn Carroll	OL	6-6	310	Gr.	4/1	3	Edina, Minn. / Edina / Notre Dame
78 Ashton Beers	OL	6-5	300	Fr.	1/1	4	Slinger, Wis. / Slinger
79 Logan Purcell	OL	6-7	260	R-Fr.	2/2	4	Annandale, Minn. / Annandale
80 Dino Kaliakmanis	WR	6-2	200	R-Fr.	2/2	4	Antioch, III. / Antioch
80 Anthony Smith	DL	6-6	280	Fr.	1/1	4	Shippensburg, Pa. / Shippensburg
81 Quentin Redding	WR	5-7	150	R-Fr.	2/2	4	Menomonee Falls, Wis. / Menomonee Falls
82 Wyatt Schroeder	TE	6-5	260	R-So.	3/3	4	Saint Francis, Minn. / St. Francis
84 Jack DiSano	TE	6-4	245	Fr.	1/1	4	Glenview, Ill. / Glenbrook South
85 Frank Bierman	TE	6-3	245	Jr.	3/1	3	Tipton, Iowa / Tipton / Iowa Western CC
86 Jameson Geers	TE	6-6	250	R-Fr.	2/2	4	Channahon, III. / Providence Catholic
87 Nick Kallerup	TE	6-5	270	R-Jr.	4/4	3	Wayzata, Minn. / Wayzata
88 Brevyn Spann-Ford	TE	6-7	270	R-Sr.	5/5	2	St. Cloud, Minn. / St. Cloud Technical Senior
89 Nate Becker	DL	6-5	260	R-Fr.	2/2	4	Maple Grove, Minn. / Maple Grove
89 Nathan Jones	TE	6-5	235	Fr.	1/1	4	Brock, Texas / Brock
90 Darnell Jefferies	DL	6-2	295	Gr.	5/1	2	Covington, Ga. / Newton / Clemson
91 Deven Eastern	DL	6-6	290	R-Fr.	2/2	4	Shakopee, Minn. / Shakopee
92 Danny Striggow	DL	6-5	250	R-So.	3/3	3	Long Lake, Minn. / Orono
93 Kyler Baugh	DL	6-2	300	Sr.	4/1	2	Talihina, Okla. / Talihina / Houston Baptist
95 Matthew Trickett	K	6-0	195	5th	5/2	1	Cleveland, Ohio / St. Ignatius / Kent State
96 Mark Crawford	Р	6-5	220	Jr.	3/3	3	Perth, Western Australia
96 Logan Richter	DL	6-4	325	R-Jr.	4/4	3	Perham, Minn. / Perham
97 Jalen Logan-Redding	DL	6-4	275	R-So.	3/3	4	Columbia, Mo. / Rock Bridge
98 Trey Bixby	DL	6-4	250	Fr.	1/1	4	Eden Prairie, Minn. / Eden Prairie
99 Dragan Kesich	K	6-4	230	Jr.	3/3	3	Oak Creek, Wis. / Oak Creek
99 Lorenza Surgers	DL	6-5	275	Gr.	5/1	2	Cary, N.C. / Panther Creek / Vanderbilt
			2.5	0	0, 1	-	,,

PRONUNCIATION GUIDE

Players

Josh Aune Chris Autman-Bell Maverick Baranowski Kyler Baugh Lemeke Brockington Cade Conzemius Jack DiSano Aireontae Ersery **Chuck Filiaga** Lucas Finnessy Clay Geary Aidan Gousby Darius Green JJ Guedet Kristen Hoskins Jordan Howden Mohamed Ibrahim Preston Jelen Jah Joyner Athan Kaliakmanis Dino Kaliakmanis Nick Kallerup Dragan Kesich Jacob Knuth Tyrell Lawrence

AHN-ee OTT-man bell BARE-eh-now-skee BAW leh-MEK-ee kun-ZEE-mee-us duh-SAWN-oh AIR-ee-on-tay ER-ser-ee fil-ee-ONG-uh FIN-uh-see GEER-ee GOO7-bee DARE-ee-us guh-DAY christian HOW-din I-bruh-hem JELL-in jah AY-than KAL-ee-ack-man-is DEE-no KAL-ee-ack-man-is KAL-er-up drag-GONE KEH-sitch kuh-NOOTH TY-rell

Derik LeCaptain Martes Lewis Eli Mau Jordan Nubin Tyler Nubin Braelen Oliver Samuel Pickerign Axel Ruschmeyer Jackson Ruschmeyer Wyatt Schroeder Jacob Schuster **Terell Smith** Mariano Sori-Marin Tyler Stolsky Danny Striggow Lorenza Surgers Justin Walley Tariq Watson **Devon Williams** Dylan Wright

COACHES

Kirk Ciarrocca Greg Harbaugh, Jr. Joe Rossi Rob Wenger Mike Sypniak (trainer)

leh-KAP-tin MAR-tez mau (rhymes with how) NEW-bin NEW-bin BRAY-lin PICK-er-in AX-el RUSH-my-er RUSH-my-er SHROH-der SHOO-ster tuh-RELL MAR-ee-on-oh SORE-ee MARE-in STOLE-skee STRIG-oh lor-REN-zuh SUR-jers WALL-ee tuh-REEK DEV-in DAY-lin

shuh-ROCK-uh HAR-bo ROSS-ee wen-ger SIPP-nee-ack

17

ROSTER BREAKDOWN BY POSITION

# Name	Pos	Ht	Wt	Year	Years in College/at MN	Years Left	Hometown / HS / Previous College
2 Tanner Morgan	QB	6-2	215	6th	6/6	1	Union, Ky. / Ryle
6 Jacob Knuth	QB	6-4	205	Fr.	1/1	4	Harrisburg, S.D. / Harrisburg
8 Athan Kaliakmanis	QB	6-4	205	R-Fr.	2/2	4	Antioch, III. / Antioch
12 Cole Kramer	QB	6-1	205	R-Jr.	4/4	3	Eden Prairie, Minn. / Eden Prairie
3 Trey Potts	RB	5-11	210	R-Jr.	4/4	3	Williamsport, Pa. / Williamsport
20 Cole Berghorn	RB	5-11	200	Fr.	1/1	4	Walworth, Wis. / Badger
21 Bryce Williams	RB	6-0	215	R-Sr.	5/5	2	Sarasota, Fla. / Cardinal Mooney
24 Mohamed Ibrahim	RB	5-10	210	6th	6/6	1	Baltimore, Md. / Our Lady of Good Counsel
25 Preston Jelen	RB	5-10	210	R-Sr.	5/5	2	Prior Lake, Minn. / Prior Lake
26 Zach Evans	RB	5-10	205	Fr.	1/1	4	Heath, Texas / Rockwall-Heath
30 Jordan Nubin	RB	5-11	210	R-Fr.	2/2	4	St. Charles, III. / St. Charles North
33 Max Grand	RB	5-9	195	Fr.	1/1	4	Ellsworth, Wis. / Ellsworth
0 Le'Meke Brockington	WR	6-0	195	R-Fr.	2/2	4	Moultrie, Ga. / Colquitt County
1 Ike White	WR	5-11	195	Fr.	1/1	4	Philadelphia, Pa. / St. Frances Academy
5 Dylan Wright	WR	6-3	215	R-Jr.	4/2	3	Dallas, Texas / West Mesquite / Texas A&M
5 Dylan wright 7 Chris Autman-Bell		6-1		6th	6/6	1	Kankakee, III. / Bishop McNamara
	WR		215				
9 Daniel Jackson	WR	6-0	200	Jr.	3/3	3	Kansas City, Kan. / Bishop Miege
13 Kristen Hoskins	WR	5-9	170	Fr.	1/1	4	Alexandria, Minn. / Alexandria
14 Evan Redding	WR	5-11	180	Fr.	1/1	4	Menomonee Falls, Wis. / Menomonee Falls
17 Cade Conzemius	WR	5-10	165	Fr.	1/1	4	Minnetonka, Minn. / Minnetonka
18 Clay Geary	WR	5-10	200	6th	7/7	1	Lakeville, Minn. / Lakeville South
22 Michael Brown-Stephens	WR	5-11	195	R-Jr.	4/4	3	Springfield, Ohio / Springfield
28 Zach Jorgensen	WR	6-2	185	Fr.	1/1	4	Fairmont, Minn. / Fairmont
30 Dino Kaliakmanis	WR	6-2	200	R-Fr.	2/2	4	Antioch, III. / Antioch
81 Quentin Redding	WR	5-7	150	R-Fr.	2/2	4	Menomonee Falls, Wis. / Menomonee Falls
19 Samuel Pickerign	TE	6-4	240	6th	6/6	1	Alpharetta, Ga. / Minnehaha Academy
82 Wyatt Schroeder	TE	6-5	260	R-So.	3/3	4	Saint Francis, Minn. / St. Francis
84 Jack DiSano	TE	6-4	245	Fr.	1/1	4	Glenview, III. / Glenbrook South
85 Frank Bierman	TE	6-3	245	Jr.	3/1	3	Tipton, Iowa / Tipton / Iowa Western CC
86 Jameson Geers	TE	6-6	250	R-Fr.	2/2	4	Channahon, III. / Providence Catholic
87 Nick Kallerup	TE	6-5	270	R-Jr.	4/4	3	Wayzata, Minn. / Wayzata
88 Brevyn Spann-Ford	TE	6-7	270	R-Sr.	5/5	2	St. Cloud, Minn. / St. Cloud Technical Senior
89 Nathan Jones	TE	6-5	235	Fr.	1/1	4	Brock, Texas / Brock
50 JJ Guedet	OL	6-7	310	R-Jr.	4/4	3	Washington, Ill. / Washington Community
52 Spencer Alvarez	OL	6-6	260	Fr.	1/1	4	Columbia Heights, Minn. / Columbia Heights
55 Karter Shaw	OL	6-4	310	R-Sr.	5/2	2	South Jordan, Utah / Herriman / Utah State
57 Cameron James	OL	6-8	305	R-Fr.	2/2	4	Chicago, III. / Simeon Career Academy
58 Jackson Hunter	OL	6-6	275	R-Fr.	2/2	4	Oconomowoc, Wis. / Oconomowoc
59 Tony Nelson	OL	6-6	280	Fr.	1/1	4	Tracy, Minn. / Tracy-Milroy-Balaton
50 John Michael Schmitz	OL	6-4	320	6th	6/6	1	Flossmoor, III. / Homewood-Flossmoor
65 Axel Ruschmeyer	OL	6-4	305	R-Sr.	6/6	1	Hutchinson, Minn. / Holy Family Catholic
66 Nathan Boe	OL	6-5	300	R-Sr.	5/5	2	Lakeville, Minn. / Lakeville North
	OL				4/4	3	
68 Jackson Ruschmeyer		6-4 6-6	295 325	R-So.	3/3	4	Hutchinson, Minn. / Holy Family Catholic
69 Aireontae Ersery	OL			R-So.			Kansas City, Mo. / Ruskin
70 Cade McConnell	OL	6-5	300	Fr.	1/1	4	Choctaw, Okla. / Choctaw
71 Martes Lewis	OL	6-7	325	R-So.	3/3	4	Merrillville, Ind. / Merrillville
73 Tyrell Lawrence	OL	6-7	355	R-So.	3/3	4	Milton, Ontario, Canada / Clearwater Academy International
75 Tyler Cooper	OL	6-5	310	R-Jr.	4/4	3	Saint Croix Falls, Wis. / Saint Croix Falls
76 Chuck Filiaga	OL	6-6	330	Gr.	6/1	1	Aledo, Texas / Aledo / Michigan
77 Quinn Carroll	OL	6-6	310	Gr.	4/1	3	Edina, Minn. / Edina / Notre Dame
78 Ashton Beers	OL	6-5	300	Fr.	1/1	4	Slinger, Wis. / Slinger
					2/2		

Minnesota at Penn State // Oct. 22, 2022

ROSTER BREAKDOWN BY POSITION

# Nama	Pos	Ht	Wt	Veer	Veere in College/st MN	Vooro Loff	Hemotown / HS / Provinue College
# Name 1 Trill Carter	DL	6-2	300	Year R-Jr.	Years in College/at MN 4/4	Years Left 3	Hometown / HS / Previous College
2 Gage Keys	DL	6-5	280	R-JI. R-So.	3/3	4	Leesburg, Ga. / Crisp County Hilliard, Ohio / Hilliard Davidson
						4	
3 Austin Booker	DL	6-6	240	R-Fr. 5th	2/2		Greenwood, Ind. / Center Grove
8 Thomas Rush 17 Jah Joyner	DL DL	6-3 6-5	250 250	R-So.	5/5 3/3	1 4	Marysville, Ohio / Marysville
	DL	6-5	230	Fr.		4	Danbury, Conn. / Danbury
28 Colton Gregersen				R-Fr.			Burnsville, Minn. / Burnsville
42 Jack Hawkinson	DL	6-4	215		2/2	4	Frankfort, III. / Lincoln-Way East
47 Hayden Schwartz	DL	6-4	245	Fr.	1/1	4 4	Jacksonville, Fla. / The Bolles School
52 Luther McCoy	DL	6-5	305	R-Fr.	2/2		Saint Johns, Fla. / Creekside
62 Jacob Schuster	DL	6-2	300	R-Fr.	2/2	4	Lacey, Wash. / Tumwater
80 Anthony Smith	DL	6-6	280	Fr.	1/1	4	Shippensburg, Pa. / Shippensburg
89 Nate Becker	DL	6-5	260	R-Fr.	2/2	4	Maple Grove, Minn. / Maple Grove
90 Darnell Jefferies	DL	6-2	295	Gr.	5/1	2	Covington, Ga. / Newton / Clemson
91 Deven Eastern	DL	6-6	290	R-Fr.	2/2	4	Shakopee, Minn. / Shakopee
92 Danny Striggow	DL	6-5	250	R-So.	3/3	3	Long Lake, Minn. / Orono
93 Kyler Baugh	DL	6-2	300	Sr.	4/1	2	Talihina, Okla. / Talihina / Houston Baptist
96 Logan Richter	DL	6-4	325	R-Jr.	4/4	3	Perham, Minn. / Perham
97 Jalen Logan-Redding	DL	6-4	275	R-So.	3/3	4	Columbia, Mo. / Rock Bridge
98 Trey Bixby	DL	6-4	250	Fr.	1/1	4	Eden Prairie, Minn. / Eden Prairie
99 Lorenza Surgers	DL	6-5	275	Gr.	5/1	2	Cary, N.C. / Panther Creek / Vanderbilt
13 Devon Williams	LB	6-1	220	R-Fr.	2/2	4	Dublin, Ohio / Dublin Coffman
14 Braelen Oliver	LB	6-0	230	R-Sr.	5/5	2	Douglasville, Ga. / Douglas County
15 Donald Willis	LB	6-2	215	R-Jr.	4/4	3	Garfield Heights, Ohio / Garfield Heights
19 Joey Gerlach	LB	6-3	205	Fr.	1/1	4	Woodbury, Minn. / Woodbury
29 Josh Aune	LB	6-2	235	R-Sr.	5/5	2	St. Paul, Minn. / Highland Park
32 Maverick Baranowski	LB	6-3	210	Fr.	1/1	4	Ponce Inlet, Fla. / Spruce Creek
34 Jack Tinnen	LB	6-4	205	Fr.	1/1	4	Brookfield, Wis. / Brookfield Central
35 Derik LeCaptain	LB	6-2	235	R-Jr.	4/4	3	Gardner, Wis. / Southern Door
41 Cade Larson	LB	6-1	205	Fr.	1/1	4	Harrisburg, S.D. / Harrisburg
43 Eli Mau	LB	6-2	225	R-Fr.	2/2	4	Victoria, Minn. / Chanhassen
44 Tyler Stolsky	LB	6-2	225	Fr.	1/1	4	Portage, Mich. / Portage Central
45 Cody Lindenberg	LB	6-3	235	R-So.	3/3	4	Anoka, Minn. / Anoka
46 Lucas Finnessy	LB	6-3	240	R-So.	3/3	3	Sussex, Wis. / Hamilton
55 Mariano Sori-Marin	LB	6-3	245	5th	5/5	1	Mokena, III. / Providence Catholic
0 Jalen Glaze	DB	6-0	185	R-So.	3/3	3	Tallahassee, Fla. / Lincoln
4 Terell Smith	DB	6-1	215	5th	5/5	1	Snellville, Ga. / South Gwinnett
5 Justin Walley	DB	5-11	185	So.	2/2	3	D'Iberville, Miss. / D'Iberville
6 Miles Fleming	DB	5-11	185	R-So.	3/3	4	Columbus, Ohio / Bishop Hartley
7 Beanie Bishop	DB	5-10	185	R-Jr.	5/1	2	Louisville, Ky. / Pleasure Ridge Park / Western Kentucky
11 Michael Dixon	DB	6-2	210	Jr.	3/3	3	Statesboro, Ga. / Statesboro
12 Darius Green					2/2		
	DB	6-1	190	R-Fr.		4	Covington, Ga. / Newton
16 Coleman Bryson	DB	6-2	200	Fr.	1/1		Waynesville, N.C. / Rabun Gap-Nacoochee School
18 Rhyland Kelly	DB	6-2	180	Fr.	1/1	4	Winnipeg, Manitoba, Canada / Clearwater Academy International
21 Steven Ortiz Jr.	DB	6-0	180	R-Fr.	2/2	4	Goodyear, Ariz. / Desert Edge
22 Ryan Stapp	DB	6-0	175	Jr.	4/1	2	College Station, Texas / College Station / Abilene Christian
23 Jordan Howden	DB	6-0	210	5th	5/5	1	San Diego, Calif. / Desert Pines (Nevada)
24 Tariq Watson	DB	5-10	170	Fr.	1/1	4	Gretna, La. / Helen Cox
25 Aidan Gousby	DB	6-0	180	Fr.	1/1	4	Lehigh Acres, Fla. / Lehigh Senior
26 Victor Pless	DB	5-10	175	R-So.	3/3	4	Kennesaw, Ga. / Harrison
27 Tyler Nubin	DB	6-2	210	Sr.	4/4	2	Saint Charles, III. / St. Charles North
31 Jordan Greenhow	DB	5-11	185	R-Fr.	2/1	4	Glen Allen, Va. / Glen Allen
48 Jacob Lewis	К	6-2	207	Jr.	3/1	3	Delaware, Ohio / Olentangy Berlin / Ball State
95 Matthew Trickett	К	6-0	195	5th	5/2	1	Cleveland, Ohio / St. Ignatius / Kent State
99 Dragan Kesich	К	6-4	230	Jr.	3/3	3	Oak Creek, Wis. / Oak Creek
		6-2	187	Jr.	3/1	3	McKinney, Texas / Mckinney North / Navarro College
36 Ryan Shamburger	Р						
36 Ryan Shamburger 96 Mark Crawford	P P	6-5	220	Jr.	3/3	3	Perth, Western Australia
, ,			220	Jr.	3/3	3	Perth, Western Australia
, ,			220 215	Jr. Sr.	3/3	3	Perth, Western Australia O'Fallon, Mo. / Fort Zumwalt West

Minnesota at Penn State // Oct. 22, 2022

SINGLE-GAME CAREER HIGHS

OUARTERBACKS

#2 Tanner Morgan Pass completions: 25, at Iowa, 11/16/19 Pass attempts: 37, vs. Wisconsin, 11/30/19 Pass yards: 396, at Purdue, 9/28/19 Pass TDs: 4, 2x, MR: at Northwestern, 11/23/19 Had intercepted: 3, vs. Purdue, 10/1/22 Long pass: 86, at Illinois, 11/3/18 Rush attempts: 11, vs. Northwestern, 11/17/18 Rush yards: 35, at Nebraska, 10/20/18 (4 carries) Rush TDs: 2, vs. New Mexico State, 9/1/22 Long rush: 18, 2x, MR: at Northwestern, 10/30/21 Total offense attempts: 43 (36 p, 7 r), 2x, MR: at Iowa, 11/16/19 Total offense yards: 368 (-28 r/396 p), at Purdue, 9/28/19 All-purpose yards: 35 (rush), at Nebraska, 10/20/18 Punt attempts: 1, 2x, MR: at Wisconsin, 12/19/20 Punt yards: 35, at Wisconsin, 12/19/20 (1 punt) Long punt: 35, at Wisconsin, 12/19/20

#8 Athan Kaliakmanis

Pass completions: 3, vs. Western Illinois, 9/10/22 Pass attempts: 6, at Illinois, 10/15/22 Pass yards: 67, vs. Western Illinois, 9/10/22 Had intercepted: 2, at Illinois, 10/15/22 Long pass: 26, vs. Western Illinois, 9/10/22 Rush attempts: 4, vs. Colorado, 9/17/22 Rush yards: 10, vs. Colorado, 9/17/22 Rush TDs: 1, vs. Western Illinois, 9/10/22 Long rush: 9, vs. Colorado, 9/17/22 Total offense attempts: 8 (6 p, 2 r), at Illinois, 10/15/22 Total offense yards: 68 (67 p, 14), vs. Western Illinois, 9/10/22 All-purpose yards: 10 (rush), vs. Colorado, 9/17/22

#12 Cole Kramer

Pass completions: 3, vs. New Mexico State, 9/1/22 Pass attempts: 4, vs. Western Illinois, 9/10/22 Pass yards: 37, at Iowa, 11/13/21 Pass TDs: 1, 2x, MR: at Iowa, 11/13/21 Had intercepted: 1, at Iowa, 11/16/19 Long pass: 37, at Iowa, 11/13/21 Rush attempts: 8, at Purdue, 10/2/21 Rush yards: 32, at Purdue, 10/2/21 (8 carries) Rush TDs: 1, 2x, MR: vs. Maryland, 10/23/21 Long rush: 19, vs. Bowling Green, 9/25/21 Total offense attempts: 8 (8 rush), at Purdue, 10/2/21 Total offense yards: 41 (4 r, 37 p), at Iowa, 11/13/21 All-purpose yards: 32 (rush), at Purdue, 10/2/21

RUNNING BACKS #3 Trey Potts

Total TDs: 3, at Colorado, 9/18/21 Rush attempts: 34, vs. Miami (OH), 9/11/21 Rush yards: 178, vs. Miami (OH), 9/11/21 (34 carries) Rush TDs: 3, at Colorado, 9/18/21 Long rush: 54, vs. Bowling Green, 9/25/21 Receptions: 2, at Nebraska, 12/12/20 Receiving yards: 14, 2x, MR: vs. New Mexico State, 9/1/22 (1 reception) Receiving yards: 14, 2x, MR: vs. New Mexico State, 9/1/22 (1 rr Long reception: 14, vs. New Mexico State, 9/1/22 Total offense attempts: 34 (rush), vs. Miami (OH), 9/11/21 Total offense yards: 178 (rush), vs. Miami (OH), 9/11/21 Kick returns: 1, 2x, MR: vs. Ohio State, 9/2/21 Kick return: 25, vs. Michigan, 10/24/20 (1 return) Long kick return: 25, vs. Michigan, 10/24/20 Punt returns: 3, at Colorado, 9/18/21 Punt return yards: 29, at Colorado, 9/18/21 (3 returns) Long punt return: 27, vs. Bowling Green, 9/25/21 All-purpose yards: 178 (rush), vs. Miami (OH), 9/11/21

#21 Bryce Williams

Total TDs: 2, at Wisconsin, 11/24/18 Rush attempts: 33, vs. Miami (OH), 9/15/18 Rush yards: 141, vs. Miami (OH), 9/15/18 (33 carries) Rush TDs: 2, at Wisconsin, 11/24/18 Rush 1Ds: 2, at Wisconsin, 11/24/18 Long rush: 56, vs. Nebraska, 10/16/21 Receptions: 5, vs. Purdue, 10/1/22 Receiving yards: 35, vs. Miami (OH), 9/15/18 (1 reception) Long reception: 35, vs. Miami (OH), 9/15/18 Total offense attempts: 33 (rush), vs. Miami (OH), 9/15/18 Kick returns: 2, at Purdue, 10/2/21 Kick return yards: 39, at Purdue, 10/2/21 (2 returns) Long kick return: 22, at Purdue, 10/2/21 All-purpose yards: 176 (141 ru/35 rec), vs. Miami (OH), 9/15/18

#24 Mohamed Ibrahim

Total TDs: 4, 2x, MR: at Illinois, 11/7/20 Rush attempts: 41, at Maryland, 10/30/20 Rush yards: 224, 2x, MR: at Illinois, 11/7/20 Rush TDs: 4, 2x, MR: at Illinois, 11/7/20 Long rush: 74, vs. New Mexico State, 8/30/18 Receptions: 4, vs. Michigan, 10/24/20 Receiving yards: 31, at Illinois, 11/7/20 (2 receptions) Long reception: 22, at Illinois, 11/7/20 Total offense attempts: 41 (rush), at Maryland, 10/30/20 Total offense yards: 224 (rush), 2x, MR: at Illinois, 11/7/20 Kick returns: 1, 3x, MR: at Illinois, 11/7/20 Kick return yards: 27, at Illinois, 11/7/20 (1 return) Long kick return: 27, at Illinois, 11/7/20 All-purpose yards: 282 (224 ru/31 rec/27 kr), at Illinois, 11/7/20

#25 Preston Jelen

Total TDs: 1, vs. Western Illinois, 9/10/22 Rush attempts: 3, 2x, MR: vs. Colorado, 9/17/22 Rush yards: 32, vs. Western Illinois, 9/10/22 (2 carries) Rush TDs: 1, vs. Western Illinois, 9/10/22 Long rush: 30, vs. Western Illinois, 9/10/22 Total offense attempts: 3, 2x, MR: (3 rush), vs. Colorado, 9/17/22 Total offense yards: 32 (rush), vs. Western Illinois, 9/10/22 Punt returns: 1, vs. Michigan, 10/24/20 Punt return yards: 17, vs. Michigan, 10/24/20 (1 return) Long punt return: 17, vs. Michigan, 10/24/20 All-purpose yards: 22 (rush), vs. Maryland, 10/26/19 Tackles: 3, at Maryland, 10/30/20 Blocked kicks: 1, vs. Michigan, 10/24/20

#30 Jordan Nubin

Rush attempts: 5, vs. New Mexico State, 9/1/22 Rush yards: 16, vs. New Mexico State, 9/1/22 Long rush: 7, vs. New Mexico State, 9/1/22 Total offense attempts: 5 (rush), vs. New Mexico State, 9/1/22 Total offense yards: 16 (rush), vs. New Mexico State, 9/1/22 All-purpose yards: 16 (rush), vs. New Mexico State, 9/1/22

#33 Max Grand

Rush attempts: 3, 2x, MR: vs. Western Illinois, 9/10/22 Rush yards: 10, vs. New Mexico State, 9/1/22 Long rush: 4, vs. New Mexico State, 9/1/22 Total offense attempts: 3, 2x, MR: (3 rush), vs. Western Illinois, 9/10/22 Total offense yards: 10 (rush), vs. New Mexico State, 9/1/22 All-purpose yards: 10 (rush), vs. New Mexico State, 9/1/22

WIDE RECEIVERS

#0 Lemeke Brockington Receptions: 1, 4x, MR: at Michigan State, 9/24/22 Receiving yards: 36, vs. Western Illinois, 9/10/22 (1 reception) Long reception: 36, vs. Western Illinois, 9/10/22 All-purpose yards: 36 (rec), vs. Western Illinois, 9/10/22

#5 Dylan Wright Total TDs: 1, 3x, MR: vs. Colorado, 9/17/22 Receptions: 5, vs. Ohio State, 9/2/21 Receiving yards: 73, vs. Miami (OH), 9/11/21 (3 receptions) Receiving TDs: 1, 3x, MR: vs. Colorado, 9/17/22 Long reception: 39, at Colorado, 9/18/21 All-purpose yards: 73 (rec), vs. Miami (OH), 9/11/21

#7 Chris Autman-Bell

Total TDs: 2, at Indiana, 11/20/21 Receptions: 11, vs. Nebraska, 10/16/21 Receiving yards: 129, vs. Purdue, 11/20/20 (5 receptions) Receiving TDs: 2, at Indiana, 11/20/21 Long reception: 70, at Purdue, Sep 28, 2019 Kick returns: 1, at Wisconsin, 12/19/20 Kick return yards: 12, at Wisconsin, 12/19/20 (1 return) Long kick return: 12, at Wisconsin, 12/19/20 All-purpose yards: 129 (rec), vs. Purdue, 11/20/20

#9 Daniel Jackson Total TDs: 2, at Michigan State, 9/24/22 Receptions: 6, vs. Purdue, 10/1/22 Receiving yards: 110, vs. Purdue, 10/1/22 (6 receptions) Receiving TDs: 2, at Michigan State, 9/24/22 Long reception: 66, vs. Purdue, 10/1/22 All-purpose yards: 110 (rec) vs. Purdue, 10/1/22

#18 Clay Geary Total TDs: 1, vs. Colorado, 9/17/22 Receptions: 4, at Nebraska, 12/12/20 Receiving yards: 65, vs. Western Illinois, 9/10/22 (3 receptions) Receiving TDs: 1, vs. Colorado, 9/17/22 Long reception: 26, vs. Western Illinois, 9/10/22 All-purpose yards: 65 (rec), vs. Western Illinois, 9/10/22 Tackles: 1, vs. Maryland, 10/26/19

#22 Michael Brown-Stephens

Total TDs: 1, 2x, MR: vs. Nebraska, 10/16/21 Receptions: 6, at Michigan State, 9/24/22 Receiving yards: 105, at Purdue, 10/2/21 (2 receptions) Receiving TDs: 1, 2x, MR: vs. Nebraska, 10/16/21 Long reception: 54, at Purdue, 10/2/21 All-purpose yards: 105 (rec), at Purdue, 10/2/21

#81 Quentin Redding Kick returns: 5, at Illinois, 10/15/22 Kick return yards: 151, at Illinois, 10/15/22 (5 returns) Long kick return: 92, at Illinois, 10/15/22 Punt returns: 3, vs. Colorado, 9/17/22 Punt return yards: 24, vs. Purdue, 10/1/22 (2 returns) Long punt return: 20, vs. Purdue, 10/1/22 All-purpose yards: 151 (kr), at Illinois, 10/15/22

TIGHT ENDS

#86 Jameson Geers Receptions: 2, vs. New Mexico State, 9/1/22 Receiving yards: 12, vs. New Mexico State, 9/1/22 (2 receptions) Long reception: 8, vs. New Mexico State, 9/1/22 All-purpose yards: 12 (rec), vs. New Mexico State, 9/1/22

#87 Nick Kallerup Total TDs: 1, at Michigan State, 9/24/22 Receptions: 1, 2x, MR: at Michigan State, 9/24/22 Receiving yards: 16, vs. New Mexico State, 9/1/22 (1 reception) Receiving TDs: 1, at Michigan State, 9/24/22 Long reception: 16, vs. New Mexico State, 9/1/22 All-purpose yards: 16 (rec), vs. New Mexico State, 9/1/22

#88 Brevyn Spann-Ford

Total TDs: 1, 4x, MR: vs. Western Illinois, 9/10/22 Receptions: 4, 2x, MR: at Illinois, 10/15/22 Receiving yards: 67, at Indiana, 11/20/21 (3 receptions) Receiving TDs: 1, 4x, MR: vs. Western Illinois, 9/10/22 Long reception: 48, at Indiana, 11/20/21 All-purpose yards: 67 (rec), at Indiana, 11/20/21

DEFENSIVE LINE

#1 Trill Carter Tackles: 5, at Nebraska, 12/12/20 Tackles for loss: 2.0, 2x, MR: at lowa, 11/13/21 Sacks: 1.0, 3x, MR: vs. Purdue, 10/1/22 Interceptions: 1, at Maryland, 10/30/20 Long interception return: 24, at Maryland, 10/30/20 Pass breakups: 1, 2x, MR: at Purdue, 10/2/21

#2 Gage Keys

Tackles: 3, vs. Purdue, 10/1/22

#3 Austin Booker

Tackles: 1, vs. Colorado, 9/17/22 Tackles for loss: 1.0, vs. Colorado, 9/17/22

#8 Thomas Rush

Tackles: 4, 2x, MR: at Michigan State, 9/24/22 Tackles for loss: 2.0, at Colorado, 9/18/21 Sacks: 2.0, at Colorado, 9/18/21 Fumbles forced: 1, at Michigan State, 9/24/22 Fumbles recovered: 1, at Nebraska, 12/12/20 Pass breakups: 1, 4x, MR: vs. Purdue, 10/1/22

#17 Jah Joyner

Tackles: 3, at Illinois, 10/15/22 Tackles for loss: 1.0, 2x, MR: at Illinois, 10/15/22 Sacks: 1.0, vs. West Virginia, 12/28/21 Pass breakups: 1, vs. Colorado, 9/17/22

#62 Jacob Schuster

Tackles: 1, vs. New Mexico State, 9/1/22

#80 Anthony Smith

Tackles: 1, vs. New Mexico State, 9/1/22

Minnesota at Penn State // Oct. 22, 2022

SINGLE-GAME CAREER HIGHS

#90 Darnell Jefferies'

Tackles: 4, vs. The Citadel, 9/19/20 Tackles for loss: 0.5, 2x, MR: vs. Wake Forest, 11/16/19 Sacks: 0.5, vs. Wake Forest, 11/16/19 *All career highs recorded while playing at Clemson

#91 Deven Eastern

Tackles: 2, vs. Western Illinois, 9/10/22 Tackles for loss: 1.0, vs. Western Illinois, 9/10/22

#92 Danny Striggow

Tackles 5, at Illinois, 10/15/22 Tackles for loss: 1.0, 5x, MR: at Illinois, 10/15/22 Sacks: 1.0, 3x, MR: vs. Purdue, 10/1/22 Interceptions: 1, at Michigan State, 9/24/22 Long interception return: 7, at Michigan State, 9/24/22

#93 Kyler Baugh*

Tackles: 9, vs. Northern Colorado, 9/11/21 Tackles for loss: 2.0, at Sam Houston State, 11/23/19 Sacks: 1.0, 4x, MR: at Incarnate Word, 10/30/21 Fumbles forced: 1, at Prairie View A&M, 9/18/21 Fumbles recovered: 1, vs. Northwestern State, 10/9/21 Pass breakups: 2, at Abilene Christian, 10/12/19 *All career highs recorded while playing at Houston Baptist

#96 Logan Richter

Tackles: 1, 3x, MR: vs. Colorado, 9/17/22

#97 Jalen Logan-Redding Tackles: 2, 2x, MR: vs. Western Illinois, 9/10/22 Tackles for loss: 1.0, vs. Western Illinois, 9/10/22 Sacks: 1.0, vs. Western Illinois, 9/10/22 Fumbles recovered: 1, 2x, MR: vs. Purdue, 10/1/22 Pass breakups: 1, vs. Bowling Green, 9/25/21

#99 Lorenza Surgers

Tackles: 4, at Florida, 10/9/21* Tackles for Loss: 1.5, vs. UConn, 10/2/21* Sacks: 1.0, 2x, MR: vs. Colorado, 9/17/22 Pass breakups: 1, 2x, MR: at Florida, 10/9/21* *Recorded while playing at Vanderbilt

LINEBACKERS

#13 Devon Williams Tackles: 1, 2x, MR: vs. Colorado, 9/17/22

#14 Braelen Oliver

Tackles: 10, at Illinois, 10/15/22 Tackles for loss: 1.0, 4x, MR: at Illinois, 10/15/22 Sacks: 1.0, 3x, MR: at Iowa, 11/16/19 Fumbles forced: 1, vs. Bowling Green, 9/25/21 Fumbles recovered: 1, vs. Georgia Southern, 9/14/19 Pass breakups: 1, 3x, MR: vs. Colorado, 9/17/22

#15 Donald Willis

Tackles: 4, vs. Purdue, 11/20/20 Tackles for loss: 1.0, vs. Wisconsin, 11/27/21 Pass breakups: 1, 2x, MR: vs. West Virginia, 12/28/21

#29 Josh Aune

Tackles: 4, vs. Purdue, 11/20/20 Tackles for loss: 1.0, vs. New Mexico State, 9/1/22 Interceptions: 1, vs. Purdue, 11/20/20 Long interception return: 5, vs. Purdue, 11/20/20

#35 Derik LeCaptain

Total TDs: 1, at Northwestern, 10/30/21 Tackles: 3, 2x, MR: vs. Colorado, 9/17/22 Pass breakups: 1, vs. Colorado, 9/17/22 Rush attempts: 3, at Northwestern, 10/30/21 Rush yards: 31, at Northwestern, 10/30/21 (3 carries) Rush TDs: 1, at Northwestern, 10/30/21 Long rush: 24, at Northwestern, 10/30/21 Receptions: 1, vs. West Virginia, 12/28/21 Receiving yards: 11, vs. West Virginia, 12/28/21 (1 reception) Long reception: 11, vs. West Virginia, 12/28/21 Total offense attempts: 3 (rush), at Northwestern, 10/30/21 Total offense yards: 31 (rush), at Northwestern, 10/30/21 Kick returns: 1, 2x, MR: at Illinois, 10/15/22 Kick return yards: 17, at Illinois, 10/15/22 Long kick return: 17, at Illinois, 10/15/22 All-purpose yards: 31 (rush), at Northwestern, 10/30/21

#45 Cody Lindenberg Tackles: 7, at Illinois, 10/15/22 Tackles for loss: 1.0, 2x, MR: at Illinois, 10/15/22 Pass breakups: 1, 2x, MR: vs. Purdue, 10/1/22

#46 Lucas Finnessy Tackles: 1, 2x, MR: at Illinois, 10/15/22

#55 Mariano Sori-Marin

Tackles: 18, at Nebraska, 12/12/20 Tackles for loss: 2.0, at Colorado, 9/18/21 Fumbles forced: 1, 3x, MR: vs. Illinois, 11/6/21 Interceptions: 1, vs. Bowling Green, 9/25/21 Long interception return: 10, vs. Bowling Green, 9/25/21 Pass breakups: 2, vs. Michigan, 10/24/20

DEFENSIVE BACKS #0 Jalen Glaze

Tackles: 1, 3x, MR: at Michigan State, 9/24/22

#4 Terell Smith

Tackles: 8, 2x, MR: vs. Fresno State, 9/8/18 Tackles for loss: 1.0, 4x, MR: vs. Colorado, 9/17/22 Sacks: 1.0, vs. Colorado, 9/17/22 Fumbles forced: 1, vs. Colorado, 9/17/22 Fumbles recovered: 1, vs. Bowling Green, 9/25/21 Interceptions: 1, 3x, MR: vs. New Mexico State, 9/1/22 Long interception return: 23, vs. Ohio State, 9/2/21 Pass breakups: 3. vs. New Mexico State. 8/30/18

#5 Justin Walley

Total TDs: 1, at Northwestern, 10/30/21 Tackles: 6, vs. Purdue, 10/1/22 Fumbles forced: 1, at Iowa, 11/13/21 Fumbles recovered: 1, 3x, MR: at Michigan State, 9/24/22 Long Fumble Return: 25, at Northwestern, 10/30/21 Fumble return TD: 1, at Northwestern, 10/30/21 Interceptions: 1, 2x, MR: at Michigan State, 9/24/22 Pass breakups: 2, 2x, MR: at Iowa, 11/13/21

#7 Beanie Bishop*

Total TDs: 1, vs. Middle Tennessee State, 11/6/21 Tackles: 7, 2x, MR: vs. Florida Atlantic, 11/20/21 Tackles for loss: 3.0, vs. Florida Atlantic, 11/20/21 Fumbles forced: 1, at Rice, 11/13/21 Interceptions: 2, vs. Middle Tennessee State, 11/6/21 Pass breakups: 2, vs. Appalachian State, 12/18/21 Receptions: 1, at Louisiana Tech, 11/24/18 Receiving yards: -2, at Louisiana Tech, 11/24/18 (1 reception) Long reception: -2, at Louisiana Tech, 11/24/18 Kick returns: 6, vs. UTSA, 10/9/21 Kick return yards: 144, vs. UTSA, 10/9/21 (6 returns) Long kick return: 48, vs. UTSA, 12/3/21 All-purpose yards: 144 (kr), vs. UTSA, 10/9/21 *All career highs recorded while playing at Western Kentucky

#11 Michael Dixon

Tackles: 7, vs. Miami (OH), 9/11/21 Tackles for loss: 1.0, at Illinois, 10/15/22 Interceptions: 1, vs. West Virginia, 12/28/21 Pass breakups: 2, vs. Colorado, 9/17/22

#12 Darius Green

Tackles: 2, vs. Colorado, 9/17/22

#16 Coleman Bryson

Tackles: 1, 2x, MR: vs. Colorado, 9/17/22

#22 Ryan Stapp

Total TDs: 1, 2x, MR: at Lamar, 9/25/21* Tackles: 11, vs. Stephen F. Austin, 10/19/19* Tackles for loss: 2.0, at Louisiana Christian, 9/11/21* Sacks: 1.0, at Michigan State, 9/24/22 Fumbles forced: 1, 2x, MR: at Eastern Kentucky, 10/9/21* Fumbles recovered: 1, at Jacksonville State, 11/6/21* Interceptions: 1, 4x, MR: at Lamar, 9/25/21* Pass breakups: 3, 2x, MR: at Jacksonville State, 11/6/21* Kick returns: 5, at Nicholls State, 10/26/19* Kick return vards: 130. at Nicholls State. 10/26/19 (5 returns)* Long kick return: 52, at Nicholls State, 10/26/19 Punt returns: 1, at Eastern Kentucky, 10/9/21* Punt return yards: -6, at Eastern Kentucky, 10/9/21 (1 return)* Long punt return: -6, at Eastern Kentucky, 10/9/21* All-purpose yards: 139 (kr), at Nicholls State, 10/26/19* *Recorded while playing at Abilene Christian

#23 Jordan Howden

Tackles: 12, vs. South Dakota State, 8/29/19 Tackles for loss: 1.0, 2x, MR: vs. Western Illinois, 9/10/22 Interceptions: 1, 4x, MR: vs. Purdue, 10/1/22 Pass breakups: 3, vs. Indiana, 10/26/18

#24 Tarig Watson

Fumbles forced: 1, 2x, MR: vs. Purdue, 10/1/22 Long interception return: 20, at Indiana, 11/20/21 Pass breakups: 1, 5x, MR: vs. Colorado, 9/17/22

SPECIAL TEAMS

#37 Brady Weeks Tackles: 1, 3x, MR: at Illinois, 10/15/22

#48 Jacob Lewis*

Points scored: 7 (1 FG/4 PAT), vs. Buffalo, 12/18/20 Kick PATs: 4, 2x, MR: vs. San Jose State, 12/31/20 Field goals made: 2, 4x, MR: vs. Georgia State, 12/25/21 Field goal attempts: 3, vs. Georgia State, 12/25/21 Long field goal made: 51, vs. Eastern Michigan, 11/11/20 Kickoffs: 8, at Central Michigan, 12/5/20 Kickoff Touchbacks: 5, at Miami (OH), 11/4/20 (6 kickoffs) Tackles: 1, vs. Miami (OH), 10/23/21 *All career highs recorded while playing at Ball State

#95 Matthew Trickett

Foints scored: 19 (5 FG/4 PAT), vs. Utah State, 12/20/19* Kick PATs: 9, vs. Akron, 11/17/20* Field goals made: 5, vs. Utah State, 12/20/19* Field goal attempts: 5, vs. Utah State, 12/20/19* Long field goal made: 50, vs. Miami (OH), 9/11/21 Kickoffs: 11, 2x, MR: at Bowling Green, 11/10/20* Kickoff Touchbacks: 7, vs. Bowling Green, 9/21/19 (11 kickoffs)* Punt attempts: 11, at Penn State, 9/15/18* Punt yards: 405, at Penn State, 9/15/18 (11 punts)* Longest punt: 52, vs. Eastern Michigan, 11/23/18* *recorded while playing at Kent State

#96 Mark Crawford

Punt attempts: 6, 2x, MR: at Purdue, 10/2/21 Punt yards: 308, at Purdue, 10/2/21 (6 punts) Longest punt: 60, 2x, MR: at Purdue, 10/2/21

#99 Dragan Kesich

Field goal attempts: 1, at lowa, 11/13/21 Kickoffs: 10. vs. Western Illinois. 9/10/22 Kickoff Touchbacks: 8, vs. Western Illinois, 9/10/22 (10 kickoffs)

Tackles: 2, vs. Western Illinois, 9/10/22 #27 Tyler Nubin

Tackles: 13, at Illinois, 10/15/22 Tackles for loss: 2.0, at Illinois, 10/15/22 Sacks: 1.0, vs. West Virginia, 12/28/21 Interceptions: 1, 5x, MR: vs. Purdue, 10/1/22

Minnesota at Penn State // Oct. 22, 2022

MINNESOTA LONGEST PLAYS

Pass:	66	Daniel Jackson from Tanner Morgan vs. Purdue (10/1/22)
Rush:	44	Mohamed Ibrahim at Illinois, 10/15/22
Field Goal:	46	Matthew Trickett vs. Western Illinois (9/10/22)
Punt:	46	3x, MR: Mark Crawford vs. Purdue (10/1/22)
Kick Return:	92	Quentin Redding at Illinois, 10/15/22
Punt Return:	20	Quentin Redding vs. Purdue (10/1/22)
INT Return:	7	Danny Striggow at Michigan State (9/24/22)
Fumble Return:	5	Justin Walley at Michigan State (9/24/22)

LONGEST PASSES

Yards		Players	Opponent
66	1	Daniel Jackson from Tanner Morgan	Purdue
54	2	Chris Autman-Bell from Tanner Morgan	Western Illinoi
45*	3	Brevyn Spann-Ford from Tanner Morgan	Western Illinoi
39*	2	Chris Autman-Bell from Tanner Morgan	Colorado
36	2	Lemeke Brockington from Tanner Morgan	Western Illinoi
35	1	Michael Brown-Stephens from Tanner Morgan	Western Illinoi
28	4	Michael Brown-Stephens from Tanner Morgan	Purdue
28	2	Brevyn Spann-Ford from Tanner Morgan	Purdue
26	2	Dylan Wright from Tanner Morgan	Michigan State
26	3	Clay Geary from Athan Kaliakmanis	Western Illinoi
26	1	Michael Brown-Stephens from Tanner Morgan	New Mexico S
23*	1	Daniel Jackson from Tanner Morgan	Michigan State
21	2	Daniel Jackson from Tanner Morgan	Purdue
21	3	Clay Geary from Athan Kaliakmanis	Western Illinoi
20	3	Brevyn Spann-Ford from Tanner Morgan	Purdue
20	3	Dylan Wright from Athan Kaliakmanis	Western Illinoi
20	2	Brevyn Spann-Ford from Tanner Morgan	New Mexico S
19	2	Michael Brown-Stephens from Tanner Morgan	Michigan State
19	2	Lemeke Brockington from Tanner Morgan	Michigan State
19	3	Chris Autman-Bell from Tanner Morgan	New Mexico S
18	1	Brevyn Spann-Ford from Tanner Morgan	Michigan State
18	3	Daniel Jackson from Tanner Morgan	Colorado
18	4	Clay Geary from Cole Kramer	Western Illinoi
18	1	Michael Brown-Stephens from Tanner Morgan	Western Illinoi
18	3	Michael Brown-Stephens from Tanner Morgan	New Mexico S
17	2	Mohamed Ibrahim from Tanner Morgan	Michigan State
17	2	Chris Autman-Bell from Tanner Morgan	Western Illinoi
17	1	Chris Autman-Bell from Tanner Morgan	Western Illinoi
16	1	Brevyn Spann-Ford from Tanner Morgan	Michigan State
16	2	Nick Kallerup from Tanner Morgan	New Mexico S
15	4	Michael Brown-Stephens from Tanner Morgan	Purdue
15	3	Daniel Jackson from Tanner Morgan	Michigan State
15	1	Dylan Wright from Tanner Morgan	Michigan State
15	1	Dylan Wright from Tanner Morgan	Colorado
15	1	Chris Autman-Bell from Tanner Morgan	Colorado
15	2	Chris Autman-Bell from Tanner Morgan	Western Illinoi
15	1	Chris Autman-Bell from Tanner Morgan	Western Illinoi
15	1	Chris Autman-Bell from Tanner Morgan	New Mexico S
		-	

ois ois ois ois te ois State te ois ois State te te State te ois ois State te ois ois te State te te ois ois State

LONGEST RUSHES

Yards	Qtr.	Player	Opponent
44	2	Mohamed Ibrahim	Illinois
34	1	Mohamed Ibrahim	Colorado
32	2	Mohamed Ibrahim	Colorado
30*	4	Preston Jelen	Western Illinois
23	3	Mohamed Ibrahim	Western Illinois
22*	4	Bryce Williams	Colorado
22	4	Bryce Williams	Western Illinois
21	3	Mohamed Ibrahim	Illinois
21	1	Mohamed Ibrahim	Michigan State
19	1	Mohamed Ibrahim	Illinois
19	1	Mohamed Ibrahim	Colorado
18*	2	Mohamed Ibrahim	Colorado
17	2	Mohamed Ibrahim	Minnesota
16	3	Bryce Williams	Colorado
16	3	Mohamed Ibrahim	Western Illinois
16	2	Trey Potts	New Mexico State
16	1	Mohamed Ibrahim	New Mexico State
15	4	Trey Potts	Michigan State
15	1	Tanner Morgan	Michigan State
15	3	Mohamed Ibrahim	Colorado
15	2	Trey Potts	Western Illinois
15*	1	Trey Potts	Western Illinois
15	1	Mohamed Ibrahim	New Mexico State

LONGEST RETURNS

Yards 92 25	Qtr. 3 4	Player (Type) Quentin Redding (KR) Quentin Redding (KR)	Opponent Illinois Purdue
23	1	Quentin Redding (KR)	Western Illinois
22	3	Quentin Redding (KR)	New Mexico State
20	3	Quentin Redding (PR)	Purdue
17	4	Derik LeCaptian (KR)	Illinois
17	2	Quentin Redding (KR)	Illinois
17	2	Quentin Redding (KR)	Illinois
16	1	Quentin Redding (KR)	Illinois

* play resulted in a touchdown

OPPONENT LONGEST PLAYS

Pass:	40	Chase Brown from Tommy DeVito, Illinois (10/15/22)
Rush:	68	Devin Mockobee, Purdue (10/1/22)
Field Goal:	47	Mason Laramie, Western Illinois (9/10/22)
Punt:	64	Nick Davenport, Western Illinois (9/10/22)
Kick Return:	35	Jay Parker, Western Illinois (9/10/22)
Punt Return:	11	Charlie Jones, Purdue (10/1/22)
INT Return:	42	Cam Allen, Purdue (10/1/22)
Fumble Return:	0	2x, MR: Ronald Williams, Jr., Michigan State (9/24/22)

Minnesota at Penn State // Oct. 22, 2022

MINNESOTA SCORING DRIVES

		Time of		Time
Opponent	Plays-Yds	Possession	Qtr.	Remaining
New Mexico State	7-74	4:23	1	9:50
New Mexico State	13-64	6:53	2	14:57
New Mexico State	11-66	5:22	2	8:26
New Mexico State	12-70	5:25	2	0:19
New Mexico State	13-77	8:23	3	6:31
New Mexico State	9-59	5:00	3	0:07
Western Illinois	12-60	6:32	1	6:39
Western Illinois	4-65	1:27	1	3:48
Western Illinois	12-75	5:57	2	10:05
Western Illinois	*7-96	3:30	2	5:01
Western Illinois	6-53	2:02	2	1:02
Western Illinois	6-69	3:15	2 3 3 3	10:45
Western Illinois	3-63	1:30	3	9:07
Western Illinois	6-67	3:18	3	1:28
Western Illinois	11-43	4:21	4	10:24
Western Illinois	5-78	3:01	4	6:23
Colorado	9-75	5:28	1	9:32
Colorado	2-11	0:42	1	8:44
Colorado	8-57	5:00	2	9:08
Colorado	8-91	3:08	2	1:37
Colorado	8-53	0:57	2	0:08
Colorado	10-60	6:29	3	3:46
Colorado	5-67	2:30	4	14:14
Michigan State	10-75	5:10	1	9:50
Michigan State	9-77	5:01	1	2:57
Michigan State	12-66	6:15	2	10:14
Michigan State	12-90	6:53	3	3:26
Michigan State	6-28	3:44	4	14:08
Michigan State	^15-76	@10:37	4	1:48
Purdue	6-24	2:35	2	10:22
Purdue	8-52	4:34	3	8:06
Illinois	8-80	4:32	2 3	8:30
Illinois	1-4	0:13	3	14:34

^ Longest drive by plays | * Longest drive by yards | @ Longest Drive by Time

OPPONENT SCORING DRIVES

Opponent	Plays-Yds	Time of Possession	Otr.	Time Remaining	ļ
Western Illinois	8-46	2:32	φu. 1	1:10	
Western Illinois	*5-75	1:57	4	4:26	
Colorado	*10-75	5:19	4	8:55	
Michigan State	*8-75	1:31	4	0:17	
Purdue	10-68	4:26	1	8:59	
Purdue	4-4	1:29	1	2:07	
Purdue	12-70	5:07	4	4:57	
Purdue	2-70	0:45	4	3:13	
Illinois	*9-75	4:04	1	10:56	
Illinois	15-74	5:36	2	13:06	
Illinois	^19-72	@8:05	2	0:20	
Illinois	*7-75	2:49	3	11:45	
Illinois	*15-75	6:54	4	13:02	
^ Longest drive by p	olays * Longest dri	ive by yards @ Lo	ongest Dr	ive by Time	

OPENING DRIVES - OFFENSE

		1st Half	2nd Half			
Game	Plays-Yds	TOP	Result	Plays-Yds	TOP	Result
NMSU	7-74	4:32	TD	13-77	8:29	TD
WIU	2-20	0:41	Fumble	6-69	3:15	TD
CU	9-75	5:28	TD	10-60	6:29	TD
MSU	10-75	5:10	TD	12-90	6:53	TD
PUR	3-0	1:35	Punt	8-52	4:34	TD
ILL	7-43	3:39	INT	1-4	0:13	TD
PSU						
RU						
NEB						
NU						
IOWA						
WIS						

Scoring Play

Mahamad Ibrahim A usad a	
	ush (Matthew Trickett kick good)
	ush (Matthew Trickett kick good)
Matthew Trickett 26-yard fi	
	h (Matthew Trickett kick good)
	h (Matthew Trickett kick good)
Trey Potts 1-yard rush (Ma	tthew Trickett kick good)
Mohamed Ibrahim 1-yard r	ush (Matthew Trickett kick good)
Trey Potts 15-yard rush (M	atthew Trickett kick good)
Tanner Morgan 1-yard rush	h (Matthew Trickett kick good)
Trey Potts 2-yard rush (Ma	tthew Trickett kick good)
Matthew Trickett 34-yard fi	eld goal
	ush (Matthew Trickett kick good)
	d pass from Tanner Morgan (Matthew Trickett kick good)
	rush (Matthew Trickett kick good)
Matthew Trickett 46-yard fi	0,
	n (Matthew Trickett kick good)
	ush (Matthew Trickett kick good)
	ush (Matthew Trickett kick good)
	rush (Matthew Trickett kick good)
	pass from Tanner Morgan (Matthew Trickett kick good)
	from Tanner Morgan (Matthew Trickett kick good)
	m Tanner Morgan (Matthew Trickett kick good)
	h (Matthew Trickett kick good)
	ush (Matthew Trickett kick good)
	ss from Tanner Morgan (Matthew Trickett kick good)
Matthew Trickett 26-yard fi	
	from Tanner Morgan (Matthew Trickett kick good)
	s from Tanner Morgan (Matthew Trickett kick good)
Matthew Trickett 22-yard fi	
Matthew Trickett 45-yard fi	
	(Matthew Trickett kick good)
	n (Matthew Trickett kick good)
wonamed ibranim 4-yard r	ush (Matthew Trickett kick good)

Scoring Play

Mason Laramie 47-yard field goal Naseim Brantley 33-yard pass from Nick Davenport (Mason Laramie kick good) Austin Smith 4-yard pass from J.T. Shrout (Cole Becker kick good) Germie Bernard 27-yard pass from Noah Kim (Jack Stone kick good) Dylan Downing 2-yard run (Mitchell Fineran kick good) Mitchell Fineran 43-yard field goal Mitchell Fineran 25-yard field goal Devin Mockobee 2-yard rush (Mitchell Fineran kick good) Chase Brown 40-yard pass from Tommy DeVito (Fabrizio Pinton kick good) Fabrizio Pinton 31-yard field goal Fabrizio Pinton 23-yard field goal Tommy DeVito 5-yard rush (Fabrizio Pinton kick good)

Fabrizio Pinton 23-yard field goal

	OPENING DRIVES - DEFENSE					
		1st Half	f		2nd Hal	f
Game	Plays-Yds	TOP	Result	Plays-Yds	TOP	Result
NMSU	3-5	0:47	Punt	3-(-6)	1:24	Punt
WIU	4-5	1:08	TO on Downs	3-4	1:00	Punt
CU	1-(-14)	0:00	Fumble	11-35	4:39	TO on Downs
MSU	3-7	1:52	Punt	12-70	4:41	Fumble
PUR	10-68	4:26	TD	3-(-4)	2:16	Punt
ILL	9-75	4:04	TD	7-75	2:49	TD
PSU						
RU						
NEB						
NU						
IOWA						
WIS						

CAREER STARTS / GAMES PLAYED / CAPTAINS

DEFENSE

#55

#27

#93

#1

#4

#8

#5

#14

#23 Jordan Howden

Tyler Nubin

Kyler Baugh

Trill Carter

Terell Smith

Thomas Rush

Braelen Oliver

Justin Walley

#22 Ryan Stapp

Mariano Sori-Marin

DB

LB

DB

DL

DL

DB

DB

LB

LB

DB

42 / 51

33 / 51 26/38

24 / 321

24 / 26 22 / 41

16 / 332

14 / 52 14 / 34

12 / 19

NECENIGE

UFFENSE					
#2	Tanner Morgan	QB	45 / 48		
#7	Chris Autman-Bell	WR	40 / 47		
#60	John Michael Schmitz	OL	29 / 51		
#24	Mohamed Ibrahim	RB	22 / 34		
#55	Karter Shaw	OL	19 / 381		
#76	Chuck Filiaga	OL	17 / 45 ²		
#65	Axel Ruschmeyer	OL	15 / 30		
#22	Michael Brown-Stephens	WR	15 / 24		
#9	Daniel Jackson	WR	15 / 22		
#88	Brevyn Spann-Ford	TE	11/41		
#69	Aireontae Ersery	OL	7/8		
#5	Dylan Wright	WR	6 / 27 ³		
#77	Quinn Carroll	OL	6 / 204		
#21	Bryce Williams	RB	5/32		
#3	Trey Potts	RB	5/17		
#18	Clay Geary	WR	2/30		
#66	Nathan Boe	OL	2/23		
#87	Nick Kallerup	TE	1 / 24		
#12	Cole Kramer	QB	0 / 16		
#25	Preston Jelen	RB	0/13		
#50	JJ Guedet	OL	0/9		
#0	Lemeke Brockington	WR	0/6		
#75	Tyler Cooper	OL	0/6		
#71	Martes Lewis	OL	0/6		
#30	Jordan Nubin	RB	0/6		
#81	Quentin Redding	WR	0/6		
#86	Jameson Geers	TE	0/5		
#8	Athan Kaliakmanis	QB	0/5		
#80		WR	0/4		
#82		TE	0/4		
#68		OL	0/3		
#33		RB	0/2		
#1	Ike White	WR	0/2		
	Kristen Hoskins	WR	0/1		
#58		OL	0/1		
#79	Logan Purcell	OL	0/1		
1 Incl	udes 23 games with 19 start	s at Utah S	state		

¹ Includes 23 games with 19 starts at Utah State

² Includes 39 games with 11 starts at Michigan

³ Includes 9 games with 0 starts at Texas A&M

⁴ Includes 14 games with 0 starts at Notre Dame

OFFENSIVE STARTERS

	#3 #7	Beanie Bishop	DB	11/423
3	#99	Lorenza Surgers	DL	8/224
4	#95 #97	Jalen Logan-Redding		5/12
	#15	Donald Willis	LB	4/30
	#29	Josh Aune	DB	4/26
	#11		DB	3/24
	#45	Cody Lindenberg	LB	3/15
	#17	Jah Joyner	DL	1/11
	#90	Darnell Jefferies	DL	0/355
	#35	Derik LeCaptain	LB	0/30
	#00 #0	Jalen Glaze	DB	0/22
	#46	Lucas Finnessy	LB	0/21
	#92	Danny Striggow	DL	0/21
	#96	Logan Richter	DL	0/11
	#12	Darius Green	DB	0/6
	#2	Gage Keys	DL	0/6
	#6	Miles Fleming	DB	0/5
	#16	Coleman Bryson	DB	0/4
	#91	Deven Eastern	DL	0/4
	#13	Devon Williams	LB	0/4
	#62	Jacob Schuster	DL	0/3
	#89	Nate Becker	DL	0/2
	#80	Anthony Smith	DL	0/2
	#32	Maverick Baranowski	LB	0/1
	#3	Austin Booker	DL	0/1
	#18	Rhyland Kelly	DB	0/1
	#52		DL	0/1
	#47	Hayden Schwartz	DL	0/1
	#21	Steven Ortiz, Jr.	DB	0/1
	#24	Tariq Watson	DB	0/1
		udes 26 games with 18		
	² Incl	udes 27 games with 16	i starts at Abilene	Christian

³ Includes 36 games with 11 starts at Western Kentucky ⁴ Includes 18 games with 8 starts at Vanderbilt

⁵ Includes 29 games with 0 starts at Clemson

SPECIAL TEAMS

-						
#95	Matthew Trickett	K	- / 47 1			
#37	Brady Weeks	LS	-/39			
#96	Mark Crawford	Р	- / 24			
#99	Dragan Kesich	K	- / 23			
#48	Jacob Lewis	K	- / 19 ²			
¹ Incl	¹ Includes 28 games played at Kent State					
21						

² Includes 19 games played at Ball State

GAME CAPTAINS

Minnesota does not have season captains in 2022, but instead has captains for each game. The individuals listed below participated in the coin toss. Minnesota's captains wear a block "C" near their left shoulder.

Game Captains (present at coin toss): New Mexico State: Samuel Pickerign Western Illinois: Samuel Pickerign **Colorado: Samuel Pickerign** at Michigan State: Samuel Pickerign Purdue: Samuel Pickerign at Illinois: Samuel Pickerign at Penn State: Rutgers: at Nebraska: Northwestern: lowa:

at Wisconsin:

Opponent New Mexico State Western Illinois Colorado at Michigan State Purdue at Illinois at Penn State Rutgers at Nebraska Northwestern Iowa at Wisconsin	QB Morgan Morgan Morgan Morgan Morgan	RB Ibrahim Ibrahim Ibrahim Ibrahim Potts Ibrahim	WR Autman-Bell Autman-Bell Jackson Jackson Jackson	TE Spann-Ford Spann-Ford Spann-Ford Spann-Ford Spann-Ford	LT Ersery Ersery Ersery Ersery Ersery	LG A. Ruschr A. Ruschr A. Ruschr A. Ruschr A. Ruschr A. Ruschr	neyer neyer neyer neyer	C Schmitz Schmitz Schmitz Schmitz Schmitz	RG Filiaga Filiaga Filiaga Filiaga Filiaga	RT Carroll Carroll Carroll Carroll Carroll	WR Brown-Ste Brown-Ste Brown-Ste Brown-Ste Brown-Ste	ephens k ephens ephens ephens ephens	WR/TE Kallerup (TE) Wright (WR) Geary (WR) Wright (WR) Wright (WR) Wright (WR)
DEFEN	SIVE S	TARTE	RS										
Opponent New Mexico State Western Illinois Colorado at Michigan State Purdue at Illinois at Penn State	DE Rush Rush Rush Rush Rush	DT Carter Carter Carter Carter Carter Carter	Baugh Baugh Baugh Baugh	DE Logan-Redding Logan-Redding Logan-Redding Logan-Redding Joyner Logan-Redding	g So g So g So So	LB pri-Marin pri-Marin pri-Marin pri-Marin pri-Marin pri-Marin	LB Olive Olive Olive Olive Olive	er Dixol er Dixol er Willia er Willia er Willia	B/LB n (DB) n (DB) s (LB) s (LB) s (LB) s (LB) s (LB)	CB Walley Walley Walley Walley Walley	CB Smith Smith Smith Smith Smith	S Howden Howden Howden Howden Howden	Nubin Nubin

Rutgers at Nebraska

Northwestern lowa

at Wisconsin

Minnesota at Penn State // Oct. 22, 2022

MINNESOTA IN	DIVIDUAL - LAST TIME	90+ yard pass play:	96, Asad Abdul Khaliq to Jared Ellerson at Northwestern, 10/4/03*
100+ yards rushing:	127, Mohamed Ibrahim at Illinois, 10/15/22	Two 50+ yard catches in one gam	
150+ yards rushing:	202, Mohamed Ibrahim vs. Colorado, 9/17/22	Two 60+ yard catches in one gam	•
200+ yards rushing:	202, Mohamed Ibrahim vs. Colorado, 9/17/22	Three+ TDs passing:	3, Tanner Morgan at Michigan State, 9/24/22
250+ yards rushing:	258, Laurence Maroney vs. Wisconsin, 10/15/05	Four+ TDs passing:	4, Tanner Morgan at Northwestern, 11/23/19
100+ yards rushing in one half:	100 (1st), Mohamed Ibrahim vs. Colorado, 9/17/22	Five+ TDs passing:	5, Adam Weber vs. Michigan State, 10/31/09
100+ yards rushing in one half:	179 (1st), Mohamed Ibrahim vs. Colorado, 9/17/22	Six+ TDs passing:	6, Scott Eckers vs. Purdue, 10/9/93*
QB with 100+ yards rushing:	183, Demry Croft vs. Nebraska, 11/11/17	30+ passing attempts:	33, Tanner Morgan vs. Purdue, 10/1/22
QB with 100 rushing/200 passing:	110 rush/211 pass, MarQueis Gray vs.	40+ passing attempts:	40, Mitch Leidner at Penn State, 10/1/16
ab with roo rushing/200 pussing.	New Mexico State, 9/10/11	50+ passing attempts:	51, Adam Weber vs. Northwestern, 11/1/08
2 players with 100+ yards rushing:	Ky Thomas (144), Mar'Keise Irving (129)	60+ passing attempts:	66, Tim Schade at Penn State, 9/4/93
2 players with 100° yards rushing.	vs. West Virginia, 12/28/21	20+ completions:	23, Tanner Morgan at Michigan State, 9/24/22
3 players with 100+ yards rushing:	Garry White (129), Duane Gregory (128) and	25+ completions:	25, Tanner Morgan at Ilowa, 11/16/19
o players with root yards rushing.	Marion Barber (118) vs. Northwestern, 10/4/80	30+ completions:	31, Adam Weber vs. Northern Illinois, 9/25/10
Consecutive 100-yd rush games:	(14) Mohamed Ibrahim, 2020 Outback Bowl to present	400+ yds. total offense:	411, Adam Weber vs. Michigan State, 10/31/09
25+ rushing attempts:	26, Ky Thomas at Indiana, 11/20/21	500+ yds. total offense:	536, Tim Schade at Penn State, 9/4/93*
30+ rushing attempts:	34, Trey Potts, vs Miami (OH), 9/11/21	200+ all-purpose yards:	282, Mohamed Ibrahim, at Illinois, 11/7/20
40+ rushing attempts:	41, Mohamed Ibrahim, at Maryland, 10/30/20	300+ all-purpose yards:	333, Laurence Maroney vs. Purdue, 9/24/05
50+ rushing attempts:	57, Kent Kitzmann, at Illinois, 11/12/77*	Three+ made field goals:	3, Matthew Trickett vs Wisconsin, 11/27/21
Three+ TDs rushing:	3, Mohamed Ibrahim vs. Colorado, 9/17/22	Four+ made field goals:	4, Emmit Carpenter at Penn State, 10/1/16
	· · ·		· · · · ·
Four+ TDs rushing:	4, Mohamed Ibrahim, at Ilinois, 11/7/20*	Five+ made field goals:	5, Dan Nystrom vs. Arkansas, 12/30/02*
Four+ TDs rushing in one half:	4, Mohamed Ibrahim, at Maryland, 10/30/20 (first half)*	Made a 50-yard field goal:	50, Matthew Trickett vs. Miami (OH), 9/11/21
Two players with 3+ rushing TDs	3, Demry Croft, Kobe McCrary vs. Nebraska, 11/11/17	Three or more 40+ field goals:	3, Emmit Carpenter vs. Indiana State 9/10/16 (42, 44, 45)
50+ yard rush play:	50, Ky Thomas vs. West Virginia, 12/28/21	Record a punt of 60+ yards:	60, Mark Crawford at Purdue, 10/2/21
60+ yard rush play:	61, Cam Wiley, at Nebraska, 12/12/20	Two 60+ punts:	2, Mark Crawford at Purdue, 10/2/21 (60,60)
70+ yard rush play:	74, Mohamed Ibrahim vs. New Mexico State, 8/30/18	Three or more 50+ punts:	3, Mark Crawford at Purdue, 10/2/21 (60,60, 58)
80+ yard rush play:	93, Laurence Maroney vs. Wisconsin, 10/15/05	15+ tackles:	18, Mariano Sori-Marin at Nebraska, 12/12/20
90+ yard rush play:	93, Laurence Maroney vs. Wisconsin, 10/15/05	20+ tackles:	20, Blake Cashman vs. Northwestern, 11/17/18
100+ yards receiving:	110, Daniel Jackson vs. Purdue, 10/1/22	25+ tackles:	26, Pete Najarian vs. Purdue, 9/22/84
150+ yards receiving:	154, Rashod Bateman, at Illinois, 11/7/20	30+ tackles:	32, Bill Light vs. Iowa, 10/31/70*
200+ yards receiving:	204, Tyler Johnson vs. Auburn, 1/1/20	Two+ interceptions:	2, Antoine Winfield Jr. vs. Penn State, 11/9/19
100+ yards receiving in one half:	105 (1st), Daniel Jackson vs. Purdue, 10/1/22	Three interceptions:	3, Jeff Wright vs. Michigan St., 11/14/70*
Consecutive games 100+ yards rcvg:	2, Rashod Bateman (139 at Illinois, 11/7/20 and 111 .	Interception by a defensive line	eman: Danny Striggow at Michigan State, 9/24/22
	vs. Iowa, 11/13/20)	Interception by a linebacker:	Mariano Sori-Marin vs. Bowling Green, 9/25/21
Three straight 100+ yards rcvg games:	3, Tyler Johnson (104 vs. Penn State, 11/9/19, 170 at	Two or more forced fumbles:	2, Kamal Martin vs. Illinois, 10/5/19
	lowa, 11/16/19, 125 at Northwestern, 11/23/19)	Blocked punt:	Preston Jelen, vs. Michigan, 10/24/20
Four straight 100+ yards rcvg games:	4, Tyler Johnson (107 vs. Iowa, 10/6/18, 119 at Ohio	Blocked punt return for TD:	Logan Hutton vs. Eastern Illinois, 8/28/14
	State, 10/13/18, 184 at Nebraska, 10/20/18 and 102	Blocked field goal:	Micah Dew-Treadway vs. Purdue, 11/20/20
	vs. Indiana, 10/26/18)	Blocked FG return for TD:	Martez Shabazz vs. UNLV (51 yards), 8/29/13
2 players with 100+ yards rcvg:	WR Rashod Bateman (203) and WR Tyler Johnson	Blocked PAT:	Andrew Stelter at Northwestern, 11/18/17
	(104) vs. Penn State, 11/9/19	PAT Return for Defensive PAT:	Mario Reese, INT return, at Wisconsin, 10/14/06
2 receivers with 100+ yards rcvg:	Rashod Bateman (203) and Tyler Johnson (104)	Interception return for TD:	Coney Durr (72 yards) vs. Maryland, 10/26/19
	vs. Penn State, 11/9/19	Fumble return for TD:	Justin Walley (25 yards) at Northwestern 10/30/21
10+ receptions:	11, Chris Autman-Bell vs Nebraska 10/16/21	Punt return for TD:	Demetrius Douglas (69 yards) at Wisconsin, 11/24/18
Two+ TDs receiving:	2, Daniel Jackson at Michigan State, 9/24/22	Kickoff return for TD:	Rodney Smith (100 yards) vs. Nebraska, 11/11/19
Three+ TDs receiving:	3, Rashod Bateman at Northwestern, 11/23/19	PR TD/KR TD same season:	Marcus Jones, 2013 (KR vs. UNLV, PR at NMSU)
Four+ TDs receiving:	4, Logan Payne vs. Temple, 9/16/06	Safety:	Esezi Otomewo sack, intentional grounding
Five+ TDs receiving:	5, Omar Douglas vs. Purdue, 10/9/93*		penalty vs. Nebraska 10/16/21
100-yard rusher and 100-yard receiver:		Made 2-pt. conversion:	Brock Annexstad fake PAT rush,
	Bell (118 rec) vs. Western Illinois, 9/10/22		vs. West Virginia, 12/28/21
200-vard rusher and 100-vard receiver:	Mohamed Ibrahim (224 rush) and Rashod Bateman	Missed 2-pt. conversion:	Tanner Morgan pass attempt failed at Iowa 11/13/21
	(154) at Illinois, 11/7/20	Missed PAT:	Matthew Trickett vs Illinois 11/6/21
2 100-vard rushers & 100-vard receiver:	Rodney Smith (153 rush), Mohamed Ibrahim (101		
	rush), and Tyler Johnson (100 rec), vs. New Mexico	MINNES	OTA TEAM - LAST TIME
	State, 8/30/18	Scored 100+ points: 1	146 vs. Grinnell (W, 146-0), 10/22/1904*
100-yard rusher & 2 100-yard receivers:	Shannon Brooks (154 rush), Rashod Bateman (108		81 vs. Butler (W, 81-0), 11/13/26
	rec) and Tyler Johnson (102 rec), vs. Indiana, 10/26/18	· · ·	81 vs. Butler (W, 81-0), 11/13/26
Rec. TDs in consecutive games:	3, Chris Autman-Bell (11/13/21 - 11/27/21)		62 vs. Western Illinois (W, 62-10), 9/10/22
300+ yards passing:	368, Tanner Morgan at Iowa, 11/16/19	· · · · · · · · · · · · · · · · · · ·	62 vs. Western Illinois (W, 62-10), 9/10/22
350+ yards passing:	368, Tanner Morgan at Iowa, 11/16/19	· · · ·	49 vs. Colorado (W, 49-7), 9/17/22
*	· ·	· · · · · · · · · · · · · · · · · · ·	
400+ yards passing:	416, Adam Weber vs. Michigan State, 10/31/09	·	34 at Michigan State (W, 34-7), 9/24/22
450+ yards passing:	478, Tim Schade vs. Penn State, 9/4/93*		vs. Wisconsin (L, 0-31), 11/25/17
Consecutive 300-yard passing gms:	(2), Tanner Morgan, 339 vs. Penn State, 11/9/19;	· · · · ·	at Northwestern (L, 0-39), 11/18/17
	368 at Iowa, 11/16/19*	· · · · · · · · · · · · · · · · · · ·	vs. Wisconsin (L, 0-31), 11/25/17
Consecutive games with passing TD:	3, Tanner Morgan (9/10/22-10/1/22)		vs. Illinois (L, 6-14), 11/6/21
50+ yard pass play:	66, Tanner Morgan to Daniel Jackson, vs. Purdue, 10/1/22	· · · · · · · · · · · · · · · · · · ·	at Ohio State, (L, 14-30), 10/13/18
60+ yard pass play:	66, Tanner Morgan to Daniel Jackson, vs. Purdue, 10/1/22		vs. Purdue, (L, 10-20), 10/1/22
70+ yard pass play:	73, Tanner Morgan to Tyler Johnson vs. Auburn, 1/1/20		vs. West Virginia (W, 18-6), 12/28/21
80+ yard pass play:	86, Tanner Morgan to Rashod Bateman at Illinois, 11/3/18	No offensive TDs in game:	vs. Wisconsin (0-31), 11/25/17

Minnesota at Penn State // Oct. 22, 2022

Shut out an opponent:	vs. New Mexico State (W, 38-0), 9/1/22	50+ pass attempts:	52, Aidan O'Connell, Purdue, 10/2/21
Shut out opponent on the road:	at Colorado (W, 30-0), 9/18/21	20+ completions:	25, Tommy DeVito, Illinois, 10/15/22
Shut out opponent at home:	vs. New Mexico State (W, 38-0), 9/1/22	25+ completions:	25, Tommy DeVito, Illinois, 10/15/22
Touchdowns on O, D and ST:	at New Mexico State (W, 44-21), 9/7/13	30+ completions:	34, Aidan O'Connell, Purdue, 10/2/21
30+ first downs:	32 at Michigan State (W, 34-7), 9/24/22	4+ TD passes:	4, C.J. Stroud, Ohio State, 9/2/21
<10 first downs:	8, vs. Wisconsin (L, 0-31), 11/25/17	100+ yards receiving:	106, Charlie Jones, Iowa 11/13/21
<100 net rushing yards:	47 vs. Purdue (L, 10-20), 10/1/22	150+ yards receiving:	187, KJ Hill, Ohio State, 10/13/18
200+ rushing yards:	240 at Michigan State (W, 34-7), 9/24/22	10+ receptions:	15, Rondale Moore, Purdue, 11/20/20
300+ rushing yards:	334 vs. Colorado (W, 49-7), 9/17/22	3+ TD receptions:	3, Robert Tonyan, Indiana State, 9/10/1
400+ rushing yards:	409 vs. Nebraska (W, 54-21), 11/11/17	4+ field goals:	4, Fabrizio Pinton, Illinois, 10/15/22
500+ rushing yards:	530 at Iowa (W, 10-61), 11/19/83	Blocked a punt:	Chase Pennycuff, Middle Tennessee, 9
4+ rushing touchdowns:	4 vs. Colorado (W, 49-7), 9/17/22	Blocked a field goal:	Logan Lee, Iowa, 11/13/21
4+ rushing touchdowns on road:	4 at Colorado (W, 30-0), 9/18/21	Blocked field goal returned for TD:	Monquavion Brinson (77 yards), Georgia
5+ rushing touchdowns:	7 vs. Western Illinois (W, 62-10), 9/10/22	Missed PAT:	Keith Duncan, Iowa, 11/13/20 (wide)
6+ rushing touchdowns:	7 vs. Western Illinois (W, 62-10), 9/10/22	Missed FG facing Dramatic Gopher:	Connor Culp (27 yards), Nebraska, 10/1
7+ rushing touchdowns:	7 vs. Western Illinois (W, 62-10), 9/10/22	Blocked PAT:	Simon Connette, San Jose State, 9/21/
<100 net passing yards:	38 at Illinois (L, 14-26), 10/15/22	Made 2-pt. conversion:	Tyler Goodson rush, Iowa, 11/13/20
400+ total net yards:	508 at Michigan State (W, 34-7), 9/24/22	Missed 2-pt. conversion:	Jarret Doege pass fail, West Virginia, 12
500+ total net yards:	508 at Michigan State (W, 34-7), 9/24/22	Punt return for TD:	Nick Dugas (68 yds.), Louisiana, 9/7/02
600+ total net yards:	679 vs. Western Illinois (W, 62-10), 9/10/22	Blocked punt return for TD:	Zach Domicone (rec. in end zone), Ohio
700+ total net yards:	704 vs. Toledo (W, 63-21), 9/4/04	Kickoff return for TD:	Noah Igbinoghene, 96 yards, Auburn, 1,
<100 total net yards:	96 vs. Michigan State (L, 10-26), 11/24/12	Interception return for TD:	Scott Nelson (25 yards), Wisconsin, 11/
<200 total net yards:	180 at Illinois (L, 14-26), 10/15/22	Two Int. returns for TD:	Marcus Williams (52, 40 yards), North Dal
No sacks allowed:	at Michigan State (W, 34-7), 9/24/22	Fumble return for TD:	Haskell Garrett (32 yards), Ohio State, 9
No punts	at Michigan State (W, 34-7), 9/24/22	Fumble recovered for TD:	Richard Willock (rec. in end zone), lowa
100+ yards in penalties:	157 vs. Michigan State (W, 42-34), 10/31/09	Safety:	Devon Still, Penn State, 10/23/10
Forced 4+ turnovers:	4 at Wisconsin (W, 37-15), 11/24/18	ΠΟΠΛΙΕΛ	IT TEAM - LAST TIM
Forced 3+ fumbles:	4 (recovered 1), at Wisconsin (W, 37-15), 11/24/18	UFFUNEN	II IEAIVI - LAJI IIIVI
3+ fumble recoveries:	3 at Oregon State (W, 48-14), 9/9/17	200+ yards rushing:	220, Illinois, 10/15/22
Recorded 3+ interceptions:	3 vs. Penn State (W, 31-26), 11/9/19	300+ yards rushing:	430, Illinois, 11/3/18
Committed 5+ turnovers:	5 at Northwestern (L, 0-39), 11/18/17	400+ yards rushing:	430, Illinois, 11/3/18
Attempted an onside kick:	vs. Wisconsin, 11/30/19	< 50 yards rushing:	38, Michigan State, 9/24/22
Recovered own onside kick:	vs. Iowa, 10/29/10 (Jordan Wettstein kick, Kim Royston recovery)	< 100 yards rushing:	38, Michigan State, 9/24/22
Recovered opp. onside kick:	at Indiana, 11/20/21 (Daniel Jackson recovery)	300+ yards passing:	371, Purdue, 10/2/21
Scoring drive of 90+ yards:	90 (12 plays) at Michigan State (W, 34-7), 9/24/22	400+ yards passing:	412, Ohio State, 10/13/18
Played an overtime game:	at Maryland (L, 44-45 in OT), 10/30/20	<100 yards passing:	90, Colorado, 9/17/22
Played a double overtime game:	at Fresno State (W, 38-35 in 2OT), 9/7/19	400+ total net yards:	472, Illinois, 10/15/22
Won an overtime game:	at Fresno State (W, 38-35 in 2OT), 9/7/19	500+ total net yards:	675, Maryland, 10/30/20
Lost an overtime game:	at Maryland (L, 44-45 in OT), 10/30/20	600+ total net yards:	675, Maryland, 10/30/20
Beat AP No. 1 Team	vs. No. 1 Michigan (W, 16-0), 10/22/77	< 100 total net yards:	91, New Mexico State, 9/1/22
Beat AP Top 5 Team	vs. No. 5 Penn State (W, 31-26), 11/9/19	< 200 total net yards:	194, Western Illinois, 9/10/22
Beat AP Top 10 Team	vs. No. 9 Auburn (W, 31-24), 1/1/20	30+ first downs:	30, Wisconsin, 10/9/10
Beat AP Top 25 Team	vs. No. 18 Wisconsin, 11/27/21	<10 first downs:	8, Western Illinois, 9/10/22
Beat AP Top 25 Team (Road):	at No. 21 Nebraska (W, 28-24), 11/22/14	30+ points:	45, Ohio State, 9/2/21
	vs. No. 9 Auburn (W, 31-24), 1/1/20	40+ points:	45, Ohio State, 9/2/21
Attempted a fake field goal:	vs. Michigan, 11/3/12 (did not convert)	50+ points:	55, Illinois, 11/3/18
Attempted a fake punt:	vs. Michigan, 10/24/20 (Ko Kieft rush failed, did not convert)	60+ points:	63, Oklahoma, 9/20/86
* indicates a school record bol	, , , , , , , , , , , , , , , , ,	Touchdowns on O, D and ST:	vs. Georgia Southern, 9/14/19
	· · · · · · · · · · · · · · · · · · ·	0 nointe:	New Merrice State 0/4/22

OPPONENT INDIVIDUAL - LAST TIME

100+ yards rushing:	180, Chase Brown, Illinois, 10/15/22
150+ yards rushing:	180, Chase Brown, Illinois, 10/15/22
200+ yards rushing:	221, Jake Funk, Maryland, 10/30/20
250+ yards rushing:	266, Le'Veon Bell, Michigan State, 11/24/12
300+ yards rushing:	301, Anthony Davis, Wisconsin, 11/23/02
2 players with 100+ yards rushing:	Reggie Corbin (213) and AJ Bush (127), Illinois, 11/3/18
3 players with 100+ yards rushing:	Devine Ozigbo (152), Adrian Martinez (125), and
	Maurice Washington (109), Nebraska, 10/20/18
Three or more TDs rushing:	3, LeShun Daniels, Iowa, 11/14/15
50+ yard rush play:	68, Devin Mockobee, Purdue, 10/1/22
25+ rushing attempts:	41, Chase Brown, Illinois, 10/15/22
30+ rushing attempts:	41, Chase Brown, Illinois, 10/15/22
40+ rushing attempts:	41, Chase Brown, Illinois, 10/15/22
300+ yards passing:	371, Aidan O'Connell, Purdue, 10/2/21
400+ yards passing:	439, David Fales, San Jose State, 9/21/13
50+ yard pass play:	72, Alex Padilla to Charlie Jones, Iowa 11/13/21
60+ yard pass play:	72, Alex Padilla to Charlie Jones, Iowa 11/13/21
70+ yard pass play:	72, Alex Padilla to Charlie Jones, Iowa 11/13/21
30+ pass attempts:	32, Tommy DeVito, Illinois, 10/15/22
40+ pass attempts:	40, Aidan O'Connell, Purdue, 10/1/22

4+ TD passes:	4, C.J. Stroud, Ohio State, 9/2/21
100+ yards receiving:	106, Charlie Jones, Iowa 11/13/21
150+ yards receiving:	187, KJ Hill, Ohio State, 10/13/18
10+ receptions:	15, Rondale Moore, Purdue, 11/20/20
3+ TD receptions:	3, Robert Tonyan, Indiana State, 9/10/16
4+ field goals:	4, Fabrizio Pinton, Illinois, 10/15/22
Blocked a punt:	Chase Pennycuff, Middle Tennessee, 9/6/14
Blocked a field goal:	Logan Lee, Iowa, 11/13/21
Blocked field goal returned for TD:	Monquavion Brinson (77 yards), Georgia Southern, 9/14/19
Missed PAT:	Keith Duncan, Iowa, 11/13/20 (wide)
Missed FG facing Dramatic Gopher:	Connor Culp (27 yards), Nebraska, 10/16/21
Blocked PAT:	Simon Connette, San Jose State, 9/21/13
Made 2-pt. conversion:	Tyler Goodson rush, Iowa, 11/13/20
Missed 2-pt. conversion:	Jarret Doege pass fail, West Virginia, 12/28/21
Punt return for TD:	Nick Dugas (68 yds.), Louisiana, 9/7/02
Blocked punt return for TD:	Zach Domicone (rec. in end zone), Ohio State, 10/30/10
Kickoff return for TD:	Noah Igbinoghene, 96 yards, Auburn, 1/1/20
Interception return for TD:	Scott Nelson (25 yards), Wisconsin, 11/27/21
Two Int. returns for TD:	Marcus Williams (52, 40 yards), North Dakota State, 9/24/11
Fumble return for TD:	Haskell Garrett (32 yards), Ohio State, 9/2/21
Fumble recovered for TD:	Richard Willock (rec. in end zone), Iowa, 11/23/96
Safety:	Devon Still, Penn State, 10/23/10
OPPONEN	IT TEAM - LAST TIME
200+ yards rushing:	220, Illinois, 10/15/22
300+ yards rushing:	430, Illinois, 11/3/18
400+ yards rushing:	430, Illinois, 11/3/18
< 50 yards rushing:	38, Michigan State, 9/24/22
< 100 yards rushing:	38, Michigan State, 9/24/22
300+ yards passing:	371, Purdue, 10/2/21
400+ yards passing:	412, Ohio State, 10/13/18
<100 yards passing:	90, Colorado, 9/17/22

New Mexico State, 9/1/22

New Mexico State, 9/1/22

New Mexico State, 9/1/22

New Mexico State, 9/1/22

0-for-12, Purdue, 11/10/18

120 (12 penalties), Illinois, 11/7/20

vs. Nebraska, 10/12/19 (did not convert)

at Indiana, 11/20/21 (Minnesota recovered)

Minnesota snap into end zone, Oregon State, 9/1/16

vs Wisconsin, 11/27/21

at Purdue, 10/10/15

Michigan State, 9/24/22

Michigan State, 9/24/22

0 points:

Safety:

0 points in first half:

0 points in second half:

100+ yards in penalties: No penalties

No third downs converted:

Attempted a fake punt Attempted an onside kick:

No offensive TDs in first half:

No offensive TDs in second half:

No offensive TDs entire game:

No offensive TDs in entire B1G game:

	B	EST OF THE FLECK E	RA	F
IN	DIV	DUAL OFFENSE		
		Yards		
1.	224	Mohamed Ibrahim at Illinois	11/7/20	
	224	Mohamed Ibrahim vs. Georgia Tech	12/26/18	
3.		Rodney Smith vs. Illinois	10/5/19	
	207		10/30/20	
5.	202	Mohamed Ibrahim vs. Colorado	9/17/22	T
	-	Attempts		
1.	41	Mohamed Ibrahim at Maryland	10/30/20	
2.	34	Trey Potts vs. Miami (OH)	9/11/21	
3.	33	Mohamed Ibrahim vs. Iowa	11/13/20	
-	33 31	Bryce Williams vs. Miami (OH)	9/15/18	
5.	51	Mohamed Ibrahim vs. Georgia Tech	12/26/18	A
Rus	shing	Touchdowns		
1.	4	Mohamed Ibrahim at Illinois	11/7/20	
	4	Mohamed Ibrahim at Maryland	10/30/20	
3.	3	Done 8x, MR:		
		Mohamed Ibrahim vs. Colorado	9/17/22	
Des	!	Mauria		
1.	ssing 396		9/28/19	Т
2.		Tanner Morgan at Purdue Tanner Morgan at Iowa	9/26/19 11/16/19	
	339	Tanner Morgan vs. Penn State	11/9/19	
-	302	Tanner Morgan vs. Indiana	10/26/18	
	296	Tanner Morgan vs. Wisconsin	11/30/19	
		npletions		
1.	25	Tanner Morgan at Iowa	11/16/19	Т
2.	23	· · · · · · · · · · · · · · · · · · ·	9/24/22	
3. 4.	21 20	Tanner Morgan at Purdue	9/28/19 10/16/21	
4.	20 20	Tanner Morgan vs. Nebraska Tanner Morgan vs. Wisconsin	11/30/19	
	20		11/30/13	
Pas	ss Atte	empts		
1.	37	Tanner Morgan vs. Wisconsin	11/30/19	s
2.	36	8	11/16/19	
3.	33	5	10/1/22	
	33	Tanner Morgan vs. Iowa	11/13/20 10/6/18	
	33 33	Zack Annexstad vs. Iowa Zack Annexstad vs. New Mexico St.	8/30/18	
	55	Zack Annexstad VS. New Mexico St.	0/30/10	
Pas	ssing	Touchdowns		
1.	4	Tanner Morgan at Northwestern	11/23/19	
	4	Tanner Morgan at Purdue	9/28/19	
3.	3	Done 9x, MR: Tanner Morgan at Michigan State	9/24/22	h
		Taimer worgan at wichigan State	5/24/22	
Red	ceptio	ns		
1.	12	Tyler Johnson vs. Auburn	1/1/20	
2.	11	Chris Autman-Bell vs. Nebraska	10/16/21	
	11	Tyler Johnson at Nebraska	10/20/18	
4.	10	Rashod Bateman at Illinois	11/7/20	F
	10	Tyler Johnson vs. Georgia Southern	9/14/19	
Red	ceivin	g Yards		
1.	204	Tyler Johnson vs. Auburn	1/1/20	
2.	203	Rashod Bateman vs. Penn State	11/9/19	
3.	184	Tyler Johnson at Nebraska	10/20/18	
4.	177	Rashod Bateman at Purdue	9/28/19	
5.	175	Rashod Bateman at Illinois	11/3/18	

Minnesota at Penn State // Oct. 22, 2022

Receiving Touchdowns

Red	ceiving	g Touchdowns	
1.	3	Rashod Bateman at Northwestern	11/23/19
	3	Tyler Johnson vs. Georgia Southern	9/14/19
	3	Tyler Johnson vs. Miami (OH)	9/15/18
	3	Tyler Johnson vs. Michigan State	10/14/17
5.	2	Done 8x, MR:	
		Daniel Jackson at Michigan State	9/24/22
Tot	al Offe	ense	
1.	368	Tanner Morgan at Purdue	9/28/19
2.	345	Tanner Morgan at Iowa	11/16/19
3.	339	Tanner Morgan vs. Penn State	11/9/19
4.	300	Tanner Morgan vs. Indiana	10/26/18
5.	295	Tanner Morgan at Michigan State	9/24/22
All-	Purpo	se Yards	
1.	282	Mohamed Ibrahim at Illinois	11/7/20
2.	279	Rodney Smith vs. Nebraska	11/11/17
3.	237	Rodney Smith vs. Illinois	10/5/19
4.	227	Mohamed Ibrahim at Maryland	10/30/20
5.	224	Mohamed Ibrahim vs. Georgia Tech	12/26/18

INDIVIDUAL DEFENSE

Tac	kles		
1.	20	Blake Cashman vs. Northwestern	11/17/18
2.	18	Mariano Sori-Marin at Nebraska	12/12/20
3.	16	Thomas Barber vs. Michigan State	10/14/17
4.	15	Kamal Martin vs. Nebraska	10/12/19
	15	Thomas Barber at Northwestern	11/18/17
	15	Jonathan Celestin vs. Maryland	9/30/17
Tac	kles fo	or Loss	
1.	4.0	Blake Cashman vs. New Mexico St.	8/30/18
2.	3.0	Carter Coughlin vs. Penn State	11/9/19
	3.0	Carter Coughlin at Ohio State	10/13/18
4.	2.5	Blake Cashman vs. Northwestern	11/17/18
	2.5	Carter Coughlin at Purdue	10/7/17
Sac	ks		
1.	2.0	Esezi Otomewo vs. West Virginia	12/28/21
	2.0	Boye Mafe vs. Bowling Green	9/25/21
	2.0	Thomas Rush at Colorado	9/18/21
	2.0	Boye Mafe at Colorado	9/18/21
	2.0	Boye Mafe at Illinois	11/7/20
	2.0	Carter Coughlin at Ohio State	10/13/18
	2.0	Carter Coughlin vs. Miami (OH)	9/15/18
	2.0	Carter Coughlin vs. Illinois	10/21/17
Inte	rcepti	ons	
1.	2	Antoine Winfield, Jr., vs. Penn State	11/9/19
	2	Antoine Winfield, Jr., at Rutgers	10/19/19
	2	Kamal Martin at Purdue	9/28/19
4.	1	Done 41x, MR: Jordan Howden and	I
		Tyler Nubin vs. Purdue	10/1/22
Pas	s Brea	•	
1.	3	Jack Gibbens at Purdue	10/2/21
	3	Jordan Howden vs. Indiana	10/26/18
	3	Coney Durr at Ohio State	10/13/18
	3	Terell Smith vs. New Mexico St.	8/30/18
5.	2	Done 31x, MR:	
		Terrell Smith vs. Purdue	10/1/22

IN

IN	INDIVIDUAL SPECIAL TEAMS					
Fie	ld Goa	als Made				
1.	3	Matthew Trickett vs. Wisconsin	11/27/21			
	3	Matthew Trickett at Iowa	11/13/21			
	3	Emmit Carpenter at Wisconsin	11/24/18			
4.	2	Done 15x, MR:				
		Matthew Trickett at Michigan State	9/24/22			
Kic	k Retu	ırn Yards				
1.	151	Quentin Redding at Illinois	10/15/22			
2.	135	Rodney Smith vs. Nebraska	11/11/17			
3.	126	Demetrius Douglas at Nebraska	10/20/18			
4.	121	Shannon Brooks vs. Michigan State	10/14/17			
5.	104	Demetrius Douglas vs. Northwestern	11/17/18			
Pur	nt Retu	urn Yards				
1.	79	Antoine Winfield, Jr., vs. New Mexico St.	8/30/18			
2.	69	Demetrius Douglas at Wisconsin	11/24/18			
3.	31	Antoine Winfield, Jr., vs. Miami (OH)	9/15/18			
4.	27	Trey Potts vs. Bowing Green	9/25/21			
5.	24	Quentin Redding vs. Purdue	10/1/22			
10		EST PLAYS				
		ESTPLATS				
Rus						
1.	74	Mohamed Ibrahim vs. New Mexico St				
2.	73	Demry Croft vs. Nebraska^	11/11/17			
3.	64	Rodney Smith vs. Illinois	10/5/19			
	64	Demry Croft vs. Nebraska	11/11/17			
	64	Demry Croft at Oregon State [^]	9/9/17			

Pass Play

1.	86	Tanner Morgan to	
~	70	Rashod Bateman at Illinois^	11/3/18
2.	73	Tanner Morgan to	1/1/20
	73	Tyler Johnson vs. Auburn^ Tanner Morgan to Tyler	1/1/20
	15	Johnson vs. Georgia Southern ^A	9/14/19
4.	70	Tanner Morgan to	5/14/15
	10	Chris Autman-Bell at Purdue [^]	9/28/19
5.	69	Tanner Morgan to	
		Chris Autman-Bell at Nebraska	10/20/18
Field	d Goa	I	
1.	53	Emmit Carpenter vs. Fresno State	9/8/18
2.	50	Matthew Trickett vs. Miami (OH)	9/11/21
	50	Emmit Carpenter vs. Fresno State	9/8/18
4.	49	Matthew Trickett vs. West Virginia	12/28/21
	49	Emmit Carpenter vs. Iowa	10/6/18
	49	Emmit Carpenter at Oregon State	9/9/17
Pun	t		
1.	68	Ryan Santoso vs. Michigan State	10/14/17
2.	64	Ryan Santoso vs. Middle Tennessee	9/16/17
3.	61	Ryan Santoso vs. Illinois	10/21/17
4.	60	Mark Crawford at Purdue	10/2/21
	60	Mark Crawford at Purdue	10/2/21
Pun	t Retu	Irn	
1.	76	Antoine Winfield, Jr., vs. New Mexico St.^	8/30/18
2.	69	Demetrius Douglas at Wisconsin [^]	11/24/18
3.	31	Antoine Winfield, Jr., vs. Miami (OH)	9/15/18
4.	20	Quentin Redding vs. Purdue	10/1/22
5.	19	Demetrius Douglas vs. Georgia Southern	9/14/19
	19	Demetrius Douglas vs. Northwestern	11/17/18

Minnesota at Penn State // Oct. 22, 2022

Kic	k Retu	IPD	
1.			11/11/17
	100	Rodney Smith vs. Nebraska^	11/11/17
2.	92	Quentin Redding at Illinois	10/15/22
3.	87	Demetrius Douglas at Nebraska	10/20/18
4.	42	Rodney Smith vs. Wisconsin	11/25/17
5.	40	Rodney Smith vs. Middle Tennessee	9/16/17
Inte	rcepti	on Return	
1.	72	Coney Durr vs. Maryland [^]	10/26/19
2.	67	Jacob Huff vs. Middle Tennessee^	9/16/17
3.	43	Chris Williamson vs. South Dakota State^	8/29/19
4.	42	Antonio Shenault vs. Miami (OH)	9/15/18
5.	33	Antoine Winfield, Jr., vs. Penn State	11/9/19
	33	Antoine Winfield, Jr., at Rutgers^	10/19/19
Fun	nble R	leturn	
1.	40	Blake Cashman vs. Purdue [^]	11/10/18
2.		Justin Walley at Northwestern^	10/30/21
3.	5	Justin Walley at Michigan State	9/24/22
^ R4	sulter	d in a Touchdown	
	Jound		
TE	AM	OFFENSE	
Poi	nts		
1.	62	vs. Western Illinois	9/10/22
2.	54	vs. Nebraska	11/11/17
3.	52	vs. Maryland	10/26/19
3.	49	vs. Colorado	9/17/22
5.	48	at Oregon State	9/9/17
	48	vs. New Mexico State	8/30/18
Tot	al Offe	anse	
1.	679		9/10/22
2.			11/7/20
	522		8/30/18
4.			11/11/17
5.	508	at Michigan State (240/268)	9/24/22
0.		at monigan state (146/200)	0/2-1/22
Rus	hing `	Varde	
1.	•	vs. Nebraska	11/11/17
			9/17/22
2. 3.	332	vs. Illinois	10/5/19
4.	326	vs. Maryland	10/23/21
4. 5.	325	at Illinois	11/7/20
J.	525	at minois	11/1/20
Rus	hina	Attempts	
1.	58	at Oregon State	9/9/17
2.	57	0	9/1/22
3.	56	vs. Maryland	10/23/21
4.	55	vs. Illinois	10/21/17
 5.			10/26/19
0.	04	vs. maryiana	10/20/10
Van	de De	Duch	
		r Rush	11/11/17
1. 2.	9.09	vs. Nebraska (409/45)	11/11/17
	6.91 6.57		11/7/20
		()	10/12/19
	6.46		11/10/18
5.	6.42	vs. Colorado (334/52)	9/17/22

Rus	hing To	ouchdowns	
1.	7	vs. Western Illinois	9/10/22
2.	6	vs. Nebraska	11/11/17
3.	5	vs. New Mexico State	9/1/22
•.	5	vs. Purdue	11/20/20
	5	at Illinois	11/7/20
	5	at Maryland	10/30/20
		,	
	5	at Oregon State	9/9/17
Pas	sing Ya	urds	
1.	396	at Purdue	9/28/19
2.	372	vs. Western Illinois	9/10/22
		at lowa	11/16/19
3.			
4.	349	at Nebraska	10/20/18
5.	339	vs. Penn State	11/9/19
Pas	s Comr	oletions	
1.	25	at lowa	11/16/19
2.	23	at Michigan State	9/24/22
3.	21	vs. Nebraska	10/16/21
5.	21		
_		at Purdue	9/28/19
5.		vs. Auburn	1/1/20
	20	vs. Wisconsin	11/30/19
	20	at Nebraska	10/20/18
Pas	s Atten	unts	
1.	39 39	at lowa	11/16/19
2.	37	vs. Wisconsin	11/30/19
3.		at Nebraska	10/20/18
_	36	vs. lowa	10/6/18
5.	34	vs. New Mexico State	8/30/18
Pas	sina Ta	ouchdowns	
1.	4	at Northwestern	11/23/19
1.	4	at Purdue	9/28/19
3.	3	Done 10x, MR: at Michigan State	
э.	3	Done Tox, MR. at Michigan State	9/24/22
Firs	t Down	S	
1.	35	vs. Western Illinois	9/10/22
2.	32	at Michigan State	9/24/22
3.	31	vs. New Mexico State	9/1/22
4.	30	at Illinois	11/7/20
	30	vs. Maryland	10/26/19
	50		10/20/15
TE	am l	DEFENSE	
Few	est Poi	nts Allowed	
1.	0	vs. New Mexico State	9/1/22
	0	at Colorado	9/18/21
3.		vs. Miami (OH)	9/15/18
4.	6		12/28/21
5.	7	0	9/24/22
J.		vs. Colorado	9/17/22
	7		10/19/19
	7	vs. Nebraska	10/12/19
Few	est Tof	al Yards Allowed	
1.		at Colorado	9/18/21
2.		vs. New Mexico State	9/1/21 9/1/22
∠. 3.		at Rutgers	10/19/19
		0	
4.		vs. Bowling Green	9/25/21
5.	194	vs. Western Illinois	9/10/22

-			
		h Yards Allowed	0/40/04
1. 2.		at Colorado	9/18/21
Z. 3.		vs. Bowling Green vs. Western Illinois	9/25/21 9/10/22
3. 4.		at Michigan State	9/10/22
4.		vs. New Mexico State	9/24/22 9/1/22
		vs. New Mexico State	8/30/18
	50	vs. New Mexico State	0/30/10
Fouro	of Doo	s Yards Allowed	
1.		at Rutgers	10/19/19
2.	53	°	9/1/22
3.		at Michigan	11/4/17
4.		vs. Georgia Southern	9/14/19
5.		at Indiana	11/20/21
5.		vs. Georgia Tech	12/26/18
		0	
Fewe	st Pas	s Completions Allowed	
1.	4	vs. New Mexico State	9/1/22
2.	5	vs. Georgia Southern	9/14/19
	5	vs. Georgia Tech	12/26/18
4.	6	at Illinois	11/7/20
5.	7	vs. Illinois	11/6/21
Most	Sacks	Recorded	
1.	6	vs. Nebraska	11/11/17
2.	5	vs. West Virginia	12/28/21
3.	4	Done 8x, MR: at Purdue	10/2/21
		eptions Recorded	
1.		vs. Penn State	11/9/19
	3	0	10/19/19
	3		11/24/18
4.	2	Done 10x, MR: vs. Purdue	10/1/22
Maat	F	les Ferred	
		les Forced	44/04/40
1. 2.		at Wisconsin	11/24/18
Ζ.		vs. Illinois at Oregon State	10/21/17 9/9/17
4.	3 2	0	9/9/17 12/12/20
ч.	2	Done 7X, WIX. at Nebraska	12/12/20
Most	Turno	vers Forced	
1.	4		11/24/18
	4	at Purdue	10/7/17
3.	3	Done 9x, MR: vs. Purdue	10/1/22
Fewe	st Firs	t Downs Allowed	
1.	6	vs. New Mexico State	9/1/22
	6	at Colorado	9/18/21
3.	8	vs. Western Illinois	9/10/22
4.	10	vs. Maryland	10/26/19
	10	vs. Miami (OH)	9/15/18

Minnesota at Penn State // Oct. 22, 2022

2022 RESULTS: OVERALL 4-2 | BIG TEN 1-2 | HOME 3-1 | AWAY 1-1

21	122 RESULIS: UVERALL 4-2 BIG		- 1 AVVAY -	
DateRankOpponent9/1RV/RVNew Mexico State9/10RV/RVWestern Illinois9/17RV/RVColorado9/24RV/RVat RV/#21Michigan S10/121/23Purdue10/15RV/RVat #24/RV Illinois10/22RV/RVat #16/16 Penn State10/29Rutgers11/15at Nebraska11/12Northwestern11/19Iowa11/26at Wisconsin	W, 62-10 Minneapolis BTN 43,859 Morga W, 49-7 Minneapolis ESPN2 42,101 Morga t. W, 34-7 East Lansing BTN 74,587 Morga L, 10-20 Minneapolis ESPN2 48,288 Morga L, 14-26 Champaign BTN 45,683 Morga	an (13-19-174-0, 0 TD) Ibrahii an (14-18-287-0, 1 TD) Ibrahii an (11-16-157-1, 3 TD) Ibrahii an (23-26-268-0, 3 TD) Ibrahii an (18-33-257-3, 0 TD) B. Willi gan (4-12-21-1, 0 TD) Ibrahii	D Rusher Top Receiver n (21-132-2) Brown-Stephens (3-52-0) n (23-130-2) Autman-Bell (5-118-0) n (23-202-3) Autman-Bell (3-58-1) n (22-103-1) Brown-Stephens (6-73-0) ams (11-35-1) Jackson (9-110-0) n (12-127-1) Spann-Ford (4-32-0)	Lindenberg (6) Sori-Marin (6)
	NCAP Overall Team S All game	Statistics		
	Team Statistics			
		MINN	OPP	
	Scoring Points per game	207 34.5	70 11.7	
	Points Off Turnovers	24	0	
	First Downs Rushing	152 83	87 37	
	Passing	60	45	
	Penalty	9	5	
	Rushing Yardage Yards gained rushing	1364 1445	627 740	
	Yards lost rushing	81	113	
	Rushing attempts Average per rush	259 5.3	169 3.7	
	Average per game	227.3	104.5	
	TDs Rushing Passing Yardage	20 1289	<u> </u>	
	Comp-Att-Int	93-145-7	105-171-6	
	Average per pass Average per catch	8.9 13.9	5.6 9.1	
	Average per game	214.8	159.2	
	TDs Passing Total offense	7 2653	4 1582	
	Total plays	404	340	
	Average per play Average per game	6.6 442.2	4.7 263.7	
	Kick returns: #-Yards	9-238	5-107	
	Punt returns: #-Yards	6-41	2-11	
	Int returns: #-Yards Kick return average	6-7 26.4	7-43 21.4	
	Punt return average	6.8	5.5	
	Int return average Fumbles-Lost	1.2	<u>6.1</u> 4-3	
	Penalties-Yards	22-203	34-309	
	Average per game Punts-Yards	33.8 12-477	51.5 32-1370	
	Average per punt	39.8	42.8	
	Net punt average	37.2	39.7	
	Kickoffs-Yards Average per kick	39-2481 63.6	20-1216 60.8	
	Net kick average	39.7	36.9	
	Time of possession / game 3rd-down conversion	34:58 47/71	25:01 16/73	
	3rd-down pct	66%	22%	
	4rd-down conversion 4rd-down pct	2/4 50%	9/13 69%	
	Sacks by-Yards	9-69	6-35	
	Misc Yards	0	0 7	
	Touchdowns scored Field goals - attempts	27 6-7	7-7	
	On-Side kicks	0-0	0-0	
	Red-zone scores Red-zone touchdowns	(26-29) 90%	(10-11) 91% (4-11) 36%	
	PAT-attempts	(27-27) 100%	(4-11) 30% (7-7) 100%	
	2-point conversion-attempts	(0-0) 0%	(0-0) 0%	
	Attendance Games / Avg per game	178260 4/44565	120270 2/60135	
	Neutral site games	-	0/0	
	Score by Periods Team 1st 2nd 3rd 4th OT TOT Minnesota 49 68 63 27 0 207 Opponents 20 6 7 37 0 70			

All Purpose



2022-23 Minnesota Football Individual Statistics

All games

Rushing										Punt Returns
Player	gp	att	gain	loss	net	avg	td	lg	avg/g	Player
Mohamed Ibrahim	5	104	707	13	694	6.7	9	44	138.8	Quentin Redding
Trey Potts	5	62	318	17	301	4.9	3	16	60.2	Total
Bryce Williams	6	33	199	4	195	5.9	2	22	32.5	Opponents
Tanner Morgan	6	24	95	21	74	3.1	4	15	12.3	
Jordan Nubin	6	9	27	1	26	2.9	0	7	4.3	Interceptions
Athan Kaliakmanis	5	7	19	14	5	0.7	1	9	1.0	Player
Max Grand	2	6	14	2	12	2.0	0	4	6.0	Jordan Howden
Preston Jelen	5	5	40	1	39	7.8	1	30	7.8	Terell Smith
Cole Kramer	5	5	26	0	26	5.2	0	11	5.2	Tyler Nubin
Team	6	4	0	8	-8	-2.0	0	0	-1.3	Danny Striggow
Total	6	259	1445	81	1364	5.3	20	44	227.3	Justin Walley
Opponents	6	169	740	113	627	3.7	3	68	104.5	Total

Passing

Player	gp	effic	comp-att-int	pct	yds	td	lg	avg/g
Tanner Morgan	6	156.4	83-124-5	66.9	1164	7	66	194.0
Athan Kaliakmanis	5	73.2	5-11-2	45.5	84	0	26	16.8
Cole Kramer	5	105.6	5-8-0	62.5	41	0	18	8.2
Team	6	0.0	0-2-0	0.0	0	0	0	0.0
Total	6	145.1	93-145-7	64.1	1289	7	66	214.8
Opponents	6	109.0	105-171-6	61.4	955	4	40	159.2

Receiving	_						
Player	gp	no.	yds	avg	td	lg	avg/g
Brevyn Spann-Ford	6	18	252	14.0	1	45	42.0
Michael Brown-Stephens	6	15	233	15.5	0	35	38.8
Daniel Jackson	4	12	182	15.2	2	66	45.5
Chris Autman-Bell	3	11	214	19.5	1	54	71.3
Bryce Williams	6	8	53	6.6	0	12	8.8
Dylan Wright	6	7	112	16.0	1	26	18.7
Clay Geary	6	6	85	14.2	1	26	14.2
Mohamed Ibrahim	5	5	35	7.0	0	17	7.0
Lemeke Brockington	6	4	66	16.5	0	36	11.0
Trey Potts	5	3	23	7.7	0	14	4.6
Nick Kallerup	6	2	22	11.0	1	16	3.7
Jameson Geers	4	2	12	6.0	0	8	3.0
Total	6	93	1289	13.9	7	66	214.8
Opponents	6	105	955	9.1	4	40	159.2

no.	yds	avg	td	lg
6	41	6.8	0	20
6	41	6.8	0	20
2	11	5.5	0	11
no.	yds	avg	td	lg
2	0	0.0	0	0
1	0	0.0	0	0
1	0	0.0	0	0
1	7	7.0	0	7
1	0	0.0	0	0
6	7	1.2	0	7
7	43	6.1	0	42
	6 6 2 1 1 1 1 1 5	6 41 6 41 2 11 2 11 2 0 1 0 1 0 1 7 1 0 6 7	6 41 6.8 6 41 6.8 2 11 5.5 2 0 0.0 1 0 0.0 1 0 0.0 1 0 0.0 1 0 0.0 6 7 1.2	6 41 6.8 0 6 41 6.8 0 2 11 5.5 0 no. yds avg td 2 0 0.0 0 1 0 0.0 0 1 7 7.0 0 1 0 0.0 0 6 7 1.2 0

Kick Poturns

KICK KETURNS					
Player	no.	yds	avg	td	lg
Quentin Redding	8	221	27.6	0	92
Derik LeCaptain	1	17	17.0	0	17
Total	9	238	26.4	0	92
Opponents	5	107	21.4	0	35

Fumble Returns yds avg td lg Player no alen Logan-Redding 2 0.0 0 0 0 Justin Walley 5 5.0 0 1 5 Total 3 5 1.7 0 5 0 2 0.0 0 Opponents 0

Scoring										Total Offense
				PAT						Player
Player	td	fg	kick	rush	rcv	pass	dxp	saf	pts	Tanner Morgan
Mohamed Ibrahim	9	-	-	-	-	-	-	-	54	Mohamed Ibrah
Matthew Trickett	-	6-7	27-27	-	-	-	-	-	45	Trey Potts
Tanner Morgan	4	-	-	-	-	-	-	-	24	Bryce Williams
Trey Potts	3	-	-	-	-	-	-	-	18	Athan Kaliakma
Bryce Williams	2	-	-	-	-	-	-	-	12	Cole Kramer
Daniel Jackson	2	-	-	-	-	-	-	-	12	Preston Jelen
Dylan Wright	1	-	-	-	-	-	-	-	6	Jordan Nubin
Clay Geary	1	-	-	-	-	-	-	-	6	Max Grand
Chris Autman-Bell	1	-	-	-	-	-	-	-	6	Team
Preston Jelen	1	-	-	-	-	-	-	-	6	Total
Brevyn Spann-Ford	1	-	-	-	-	-	-	-	6	Opponents
Nick Kallerup	1	-	-	-	-	-	-	-	6	
Athan Kaliakmanis	1	-	-	-	-	-	-	-	6	Punting
Total	27	6-7	27-27	0	0	0	0	0	207	Player
Opponents	7	7-7	7-7	0	0	0	0	0	70	Mark Crawford

Player g rush rcv pr kr ir total avg/g Mohamed Ibrahim 5 694 35 0 0 0 729 145.8 Trey Potts 5 301 23 0 0 0 324 64.8 0 41 221 0 262 Quentin Redding 0 43.7 6 Brevyn Spann-Ford 6 0 252 0 0 0 252 42.0 Bryce Williams 6 195 53 0 0 0 248 41.3 Michael Brown-Stephens 6 0 233 0 0 0 233 38.8 Chris Autman-Bell 214 0 0 0 71.3 3 0 214 Daniel Jackson 4 0 182 0 0 0 182 45.5 112 0 Dylan Wright 0 0 0 112 18.7 6 6 85 0 0 0 85 14.2 Clay Geary 0 Tanner Morgan 74 0 0 0 0 74 12.3 6 6 Lemeke Brockington 0 66 0 0 0 66 11.0 Preston Jelen 5 39 0 0 0 0 39 7.8 Cole Kramer 5 26 0 0 0 0 26 5.2 4.3 Jordan Nubin 26 0 0 0 0 26 6 6 Nick Kallerup 0 22 0 0 0 22 3.7 Derik LeCaptain 0 0 17 0 17 2.8 6 0 4 0 12 0 0 0 12 3.0 lameson Geers Max Grand 2 12 0 0 0 0 12 6.0 Danny Striggow 6 0 0 0 7 7 0 1.2 Athan Kaliakmanis 5 0 0 0 0 1.0 5 5 -8 0 0 Team 6 -8 0 0 -1.3 Total 6 1364 1289 41 238 7 2939 489.8 6 627 955 11 107 43 1743 290.5 Opponents

Player	g	plays	rush	pass	total	avg/g
Tanner Morgan	6	148	74	1164	1238	206.3
Mohamed Ibrahim	5	104	694	0	694	138.8
Trey Potts	5	62	301	0	301	60.2
Bryce Williams	6	33	195	0	195	32.5
Athan Kaliakmanis	5	18	5	84	89	17.8
Cole Kramer	5	13	26	41	67	13.4
Preston Jelen	5	5	39	0	39	7.8
Jordan Nubin	6	9	26	0	26	4.3
Max Grand	2	6	12	0	12	6.0
Team	6	0	-8	0	-8	-1.3
Total	6	404	1364	1289	2653	442.2
Opponents	6	340	627	955	1582	263.7

....

1	Player	no.	yds	avg	lg	tb	fc	i20	50+	blk
L	Mark Crawford	12	477	39.8	46	1	6	4	0	0
1	Total	12	477	39.8	46	1	6	4	0	0
	Opponents	32	1370	42.8	64	3	14	3	6	0

Kickoffs

(31),(23),(23),(30)

no.	yds	avg	tb	ob	retn	net	ydIn
38	2456	64.6	33	0			
1	25	25.0	0	0			
39	2481	63.6	33	0	5	39.7	25
20	1216	60.8	7	1	9	36.9	28
	38 1 39	 38 2456 1 25 39 2481 	38 2456 64.6 1 25 25.0 39 2481 63.6	38 2456 64.6 33 1 25 25.0 0 39 2481 63.6 33	38 2456 64.6 33 0 1 25 25.0 0 0 39 2481 63.6 33 0	38 2456 64.6 33 0	1 25 25.0 0 0 3 39 2481 63.6 33 0 5 39.7

Field Goals Player fg pct. 01-19 20-29 30-39 40-49 50-99 lg blk Matthew Trickett 6-7 85 7 0-0 3-4 1-1 2-2 0-0 46 0

Illinois

Matthew Hickett	0-7	05.7	0-0	3-4	1.1	2"2	0-0	40	U
Opponents	7-7	100.0	0-0	3-3	2-2	2-2	0-0	47	0
FG Sequence									
Team Name		Mii	nnesot	a	Opp	onent	5		
New Mexico St.		(26	5)						
Western III.		(34	4),(46)		(47)				
Michigan St.		(26	5),(22)						
Purdue		28	,(45)		(43)	,(25)			

Numbers in (parentheses) indicate field goal was made

Minnesota at Penn State // Oct. 22, 2022

NCAA	2022-23 Minnesota Football Passing Game-by-Game All games										
#2 Tanner Morgan	Comp	At	t Int	Pct	Yards	TD	Long	Sacked	Effic.		
New Mexico St.	13	19) 0	68.4	174	0	26	0-0	145.3		
Western III.	14	18	3 0	77.8	287	1	54	0-0	230.0		
Colorado	11	16	5 1	68.8	157	3	39	1-7	200.6		
Michigan St.	23	26	5 0	88.5	268	3	26	0-0	213.1		
Purdue	18	33	3 3	54.5	257	0	66	2-10	101.8		
Illinois	4	12	2 1	33.3	21	0	11	1-4	31.4		
Totals	83	124	5	66.9	1164	7	66	4-21	156.4		
#8 Athan Kaliakmanis	Co	mp /	Att Ir	nt Po	t Yards	s TD	Long	Sacked	Effic		
New Mexico St.		0	1	0 0.	0 0	0	0	0-0	0.0		
Western III.		3	3	0 100.	0 67	0	26	0-0	287.6		
Colorado		0	1	0 0.	0 0	0	0	1-4	0.0		
Illinois		2	6	2 33.	3 17	0	11	1-10	-9.5		
Totals		5	11	2 45.	5 84	0	26	2-14	73.2		
#12 Cole Kramer	Comp	Att	Int	Pct	Yards	TD	Long	Sacked	Effic		
New Mexico St.	3	3	0	100.0	14	0	8	0-0	139.2		
Western III.	1	4	0	25.0	18	0	18	0-0	62.8		
Colorado	1	1	0	100.0	9	0	9	0-0	175.6		
Colorado		- ÷ ÷	•	10010	.			•••	2/0/0		



2022-23 Minnesota Football Rushing/Receiving Game-by-Game All games

Rushing

Player	No-Yds/TD	NMSU	WIU	CU	MSU	Purdue	Illini
Mohamed Ibrahim	104-694/9	21-132/2	23-130/2	23-202/3	22-103/1	DNP	15-127/1
Trey Potts	62-301/3	17-89/1	10-79/2	13-51/0	13-72/0	9-10/0	DNP
Bryce Williams	33-195/2	4-25/0	8-51/0	4-58/1	6-26/0	11-35/1	-
Tanner Morgan	24-74/4	5-22/2	2-4/1	31/0	3-27/0	51/0	6-23/1
Jordan Nubin	9-26/0	5-16/0	2-3/0	2-7/0	-	-	-
Athan Kaliakmanis	7-5/1	-	1-1/1	4-10/0	-	DNP	26/0
Max Grand	6-12/0	3-10/0	3-2/0	DNP	DNP	DNP	DNP
Preston Jelen	5-39/1	DNP	2-32/1	3-7/0	-	-	-
Cole Kramer	5-26/0	1-5/0	1-5/0	-	2-16/0	1-0/0	DNP

Receiving

Player	No-Yds/TD	NMSU	WIU	CU	MSU	Purdue	Illini
Brevyn Spann-Ford	18-252/1	2-29/0	3-64/1	3-34/0	3-40/0	3-53/0	4-32/0
Michael Brown-Stephens	15-233/0	3-52/0	3-55/0	-	6-73/0	3-53/0	-
Daniel Jackson	12-182/2	DNP	DNP	2-26/0	3-42/2	6-110/0	1-4/0
Chris Autman-Bell	11-214/1	3-38/0	5-118/0	3-58/1	DNP	DNP	DNP
Bryce Williams	8-53/0	1-10/0	1-9/0	-	1-1/0	5-33/0	-
Dylan Wright	7-112/1	1-7/0	1-20/0	2-31/1	3-54/0	-	-
Clay Geary	6-85/1	-	3-65/0	1-8/1	2-12/0	-	-
Mohamed Ibrahim	5-35/0	1-8/0	1-5/0	-	2-20/0	DNP	1-2/0
Lemeke Brockington	4-66/0	1-2/0	1-36/0	1-9/0	1-19/0	-	-
Trey Potts	3-23/0	1-14/0	-	-	1-1/0	1-8/0	DNP
Nick Kallerup	2-22/1	1-16/0	-	-	1-6/1	-	-
Jameson Geers	2-12/0	2-12/0	-	-	-	DNP	DNP



2022-23 Minnesota Football Overall Defense Statistics All games

				Та	ckles		Sacks	Pass	defen	se	Fumbl	es	blk	d
##	Player	gp	ua	а	tot	tfl/yds	no-yds	int-yds	brup	qbh	fr-yds	ff	kick	sat
55	Mariano Sori-Marin	6	15	24	39	3-4			1					
27	Tyler Nubin	6	18	10	28	2-6		1-0	1			1		
14	Braelen Oliver	6	11	13	24	1-1			1					
23	Jordan Howden	6	16	7	23	1-2		2-0	2					
45	Cody Lindenberg	6	11	8	19	2-6			2	1				
5	Justin Walley	6	12	5	17			1-0	2		1-5			
93	Kyler Baugh	6	4	13	17	0.5-0			1					
4	Terell Smith	6	16	1	17	2-16	1-14	1-0	3			1	•	
7	Beanie Bishop	6	11	5	16				1					
8	Thomas Rush	6	9	7	16	1-10	1-10		1	1		1		
92	Danny Striggow	6	10	4	14	4-24	3-21	1-7						
11	Michael Dixon	6	5	8	13	1-2			2					
15	Donald Willis	6	5	4	9									
22	Ryan Stapp	6	8	1	9	1-8	1-8							
1	Trill Carter	6	3	6	9	1.5-2	1-1			2				
35	Derik LeCaptain	6	5	2	7				1					
17	Jah Joyner	6	5	1	6	1-3			1	2				
97	Jalen Logan-Redding	6	1	5	6	1-14	1-14				2-0		•	
2	Gage Keys	6	2	3	5					1				
91	Deven Eastern	4	2	2	4	1-1								
99	Lorenza Surgers	4	2	2	4	1-1	1-1							
12	Darius Green	6	3	1	4									
0	Jalen Glaze	5	2	1	3									
29	Josh Aune	6	3		3	1-2								
16	Coleman Bryson	4	1	1	2									
46	Lucas Finnessy	6	1	1	2									
90	Darnell Jefferies	6	1	1	2									
13	Devon Williams	3		2	2									
24	Tariq Watson	1	2		2								<u> </u>	
62	Jacob Schuster	3		1	1									
5	Dylan Wright	6	1		1									
88	Brevyn Spann-Ford	6	1		1									
80	Anthony Smith	2	1		1									
3	Austin Booker	1	1		1	1-1								
96	Logan Richter	4		1	1									
37	Brady Weeks	6	1		1									
	Totals	6	189	140	329	26-103	9-69	6-7	19	7	3-5	3	0	0
	Opponents	6	236	196	432	24-74	6-35	7-43	20	8	2-0	3	0	0

TURNOVERS BY GAME

	G	IVEAWA	ſS	PTS.	T/	AKEAWA	YS	PTS.
Game	FUM	INT	TOTAL	OFF TO	FUM	INT	TOTAL	OFF TO
NMSU	0	0	0	0	0	1	1	0
WIU	1	0	1	0	0	1	1	7
CU	0	1	1	0	1	0	1	7
MSU	1	0	0	0	1	2	3	14
PUR	0	3	3	0	1	2	3	3
ILL	0	3	3	0	0	0	0	0
PSU								
RU								
NEB								
NU								
IOWA								
WIS								
TOTAL	2	7	9	0	3	6	9	31

32

Minnesota at Penn State // Oct. 22, 2022



2022-23 Minnesota Football Total Tackles Game-by-Game All games



2022-23 Minnesota Football Tackles For Loss Game-by-Game All games

Player	S-A	Total	NMSU	WIU	CU	MSU	Purdue	Illini
Mariano Sori-Marin	15-24	39	1-4	2-3	4-2	2-7	3-4	3-4
Tyler Nubin	18-10	28	1-0	1-0	1-0	2-5	4-1	9-4
Braelen Oliver	11-13	24	1-1	-	1-2	0-2	1-6	8-2
Jordan Howden	16-7	23	0-2	4-0	0-2	0-1	3-1	9-1
Cody Lindenberg	11-8	19	-	4-2	1-1	-	2-2	4-3
Terell Smith	16-1	17	-	1-0	2-0	4-0	6-1	3-0
Justin Walley	12-5	17	1-1	1-0	2-1	3-0	4-2	1-1
Kyler Baugh	4-13	17	0-3	-	1-2	0-2	1-3	2-3
Beanie Bishop	11-5	16	2-0	1-0	3-1	-	1-2	4-2
Thomas Rush	9-7	16	1-2	1-1	1-1	3-1	2-1	1-1
Danny Striggow	10-4	14	2-1	-	1-1	-	3-1	4-1
Michael Dixon	5-8	13	0-2	0-1	0-2	1-1	1-1	3-1
Ryan Stapp	8-1	9	-	2-1	1-0	2-0	3-0	-
Donald Willis	5-4	9	-	1-0	0-2	1-2	-	3-0
Trill Carter	3-6	9	1-1	-	0-1	0-1	2-2	0-1
Derik LeCaptain	5-2	7	-	3-0	1-2	-	1-0	-
Jah Joyner	5-1	6	1-0	1-1	-	-	-	3-0
Jalen Logan-Redding	1-5	6	0-2	1-1	-	0-1	-	0-1
Gage Keys	2-3	5	1-0	-	-	1-0	0-3	-
Darius Green	3-1	4	-	-	2-0	0-1	1-0	-
Deven Eastern	2-2	4	0-1	1-1	1-0	-	DNP	DNP
Lorenza Surgers	2-2	4	-	0-1	2-1	-	DNP	DNP
Josh Aune	3-0	3	1-0	1-0	1-0	-	-	-
Jalen Glaze	2-1	3	0-1	1-0	-	1-0	-	DNP
Tariq Watson	2-0	2	DNP	2-0	DNP	DNP	DNP	DNP
Lucas Finnessy	1-1	2	-	-	0-1	-	-	1-0
Darnell Jefferies	1-1	2	-	-	-	1-0	-	0-1
Coleman Bryson	1-1	2	-	0-1	1-0	-	DNP	DNP
Devon Williams	0-2	2	-	0-1	0-1	DNP	DNP	DNP
Brady Weeks	1-0	1	-	-	-	-	-	1-0
Anthony Smith	1-0	1	1-0	-	DNP	DNP	DNP	DNP
Brevyn Spann-Ford	1-0	1	-	-	-	-	1-0	-
Dylan Wright	1-0	1	-	-	-	-	1-0	-
Austin Booker	1-0	1	DNP	DNP	1-0	DNP	DNP	DNP
Jacob Schuster	0-1	1	0-1	-	-	DNP	DNP	DNP
Logan Richter	0-1	1	DNP	-	0-1	-	DNP	-

Player	UA-A	Total	NMSU	WIU	CU	MSU	Purdue	Illini
Danny Striggow	4-0	4.0	1.0-10	-	1.0-9	-	1.0-2	1.0-3
Mariano Sori-Marin	3-0	3.0	-	1.0-2	1.0-1	-	1.0-1	-
Tyler Nubin	2-0	2.0	-	-	-	-	-	2.0-6
Cody Lindenberg	2-0	2.0	-	1.0-2	-	-	-	1.0-4
Terell Smith	2-0	2.0	-	1.0-2	1.0-14	-	-	-
Trill Carter	1-1	1.5	-	-	-	-	1.0-1	0.5-1
Jah Joyner	1-0	1.0	-	-	-	-	-	1.0-3
Ryan Stapp	1-0	1.0	-	-	-	1.0-8	-	-
Jordan Howden	1-0	1.0	-	1.0-2	-	-	-	-
Austin Booker	1-0	1.0	DNP	DNP	1.0-1	DNP	DNP	DNP
Josh Aune	1-0	1.0	1.0-2	-	-	-	-	-
Braelen Oliver	1-0	1.0	-	-	-	-	-	1.0-1
Michael Dixon	1-0	1.0	-	-	-	-	-	1.0-2
Deven Eastern	1-0	1.0	-	1.0-1	-	-	DNP	DNP
Thomas Rush	1-0	1.0	1.0-10	-	-	-	-	-
Jalen Logan-Redding	1-0	1.0	-	1.0-14	-	-	-	-
Lorenza Surgers	1-0	1.0	-	-	1.0-1	-	DNP	DNP
Kyler Baugh	0-1	0.5	-	-	-	-	-	0.5-0



Sacks Game-by-Game All games UA-A Total NMSU WIU CU MSU Purdue Illini

2022-23 Minnesota Football

Player	UA-A	Total	NMSU	WIU	CU	MSU	Purdue	Illini
Danny Striggow	3-0	3	1-10	-	1-9	-	1-2	-
Trill Carter	1-0	1	-	-	-	-	1-1	-
Terell Smith	1-0	1	-	-	1-14	-	-	-
Thomas Rush	1-0	1	1-10	-	-	-	-	-
Ryan Stapp	1-0	1	-	-	-	1-8	-	-
Jalen Logan-Redding	1-0	1	-	1-14	-	-	-	-
Lorenza Surgers	1-0	1	-	-	1-1	-	DNP	DNP



2022-23 Minnesota Football Returns Game-by-Game All games

Punt Returns

Player	No-Yds	NMSU	WIU	CU	MSU	Purdue	Illini
Quentin Redding	6-41	-	-	3-14	1-3	2-24	-

Kick Returns

Player	No-Yds	NMSU	WIU	CU	MSU	Purdue	Illini
Quentin Redding	8-221	1-22	1-23	-	-	1-25	5-151
Derik LeCaptain	1-17	-	-	-	-	-	1-17

Interceptions Returns

Player	No-Yds	NMSU	wiu	CU	MSU	Purdue	Illini
Jordan Howden	2-0	-	1-0	-	-	1-0	-
Danny Striggow	1-7	-	-	-	1-7	-	-
Terell Smith	1-0	1-0	-	-	-	-	-
Justin Walley	1-0	-	-	-	1-0	-	-
Tyler Nubin	1-0	-	-	-	-	1-0	-

Fumble Returns

Player	No-Yds	NMSU	WIU	CU	MSU	Purdue	Illini
Jalen Logan-Redding	2-0	-	-	1-0	-	1-0	-
Justin Walley	1-5	-	-	-	1-5	-	-



2022-23 Minnesota Football **Games Played** All games

_	Player	GP-GS	NMSU	WIU	CU	MSU	Purdue	Illini		Player	GP-GS	NMSU	WIU	CU	MSU	Purdue	i
0	Jalen Glaze	5/0	XXX	XXX	XXX	XXX	XXX		45	Cody Lindenberg	6/0	XXX	XXX	XXX	XXX	XXX	XXX
0	Lemeke Brockington	6/0	XXX	XXX	XXX	XXX	XXX	XXX	46	Lucas Finnessy	6/0	XXX	XXX	XXX	XXX	XXX	XXX
1	Trill Carter	6/6	START	START	START	START	START	START	47	Hayden Schwartz	1/0		XXX				
1	Ike White	2/0	XXX	XXX					48	Jacob Lewis	0/0						
2	Tanner Morgan	6/6	START	START	START	START	START	START	49	Austin Sullivan	0/0						
2	Gage Keys	6/0	XXX	XXX	XXX	XXX	XXX	XXX	50	JJ Guedet	4/0	XXX	XXX	ХХХ	XXX		
3	Trey Potts	5/1	XXX	XXX	XXX	XXX	START		52	Luther McCoy	1/0		XXX				
3	Austin Booker	1/0			XXX				52	Spencer Alvarez	0/0						
4	Terell Smith	6/6	START	START	START	START	START	START	55	Karter Shaw	6/0	XXX	XXX	ХХХ	XXX	XXX	XXX
5	Dylan Wright	6/4	XXX	START	XXX	START	START	START	55	Mariano Sori-Marin	6/6	START	START	START	START	START	START
5	Justin Walley	6/6	START	START	START	START	START	START	57	Cameron James	0/0						
6	Miles Fleming	2/0		XXX	XXX				58	Jackson Hunter	1/0	XXX					
6	Jacob Knuth	0/0							59	Tony Nelson	0/0						
7	Beanie Bishop	6/0	XXX	XXX	XXX	XXX	XXX	XXX	60	John Michael Schmitz	6/6	START	START	START	START	START	STAR
7	Chris Autman-Bell	3/3	START	START	START				62	Jacob Schuster	3/0	ХХХ	ХХХ	ХХХ			
8	Thomas Rush	6/6	START	START	START	START	START	START	65	Axel Ruschmeyer	6/6	START	START	START	START	START	STAR
8	Athan Kaliakmanis	5/0	XXX	XXX	XXX	XXX		XXX	66	Nathan Boe	6/0	XXX	XXX	XXX	XXX	XXX	ХХХ
9	Daniel Jackson	4/3			XXX	START	START	START	68	Jackson Ruschmeyer	3/0	XXX	XXX	XXX			
11	Michael Dixon	6/2	START	START	XXX	XXX	XXX	XXX	69	Aireontae Ersery	6/6	START	START	START	START	START	STAR
12	Cole Kramer	5/0	XXX	XXX	XXX	XXX	XXX		70	Cade McConnell	0/0						
12	Darius Green	6/0	XXX	XXX	XXX	XXX	XXX	 XXX	71	Martes Lewis	6/0	XXX	XXX	XXX	 XXX	XXX	XXX
13	Devon Williams	3/0	XXX	XXX	XXX				73	Tyrell Lawrence	0/0					1	
	Kristen Hoskins	1							75		:	 XXX	 XXX	 XXX	 XXX		
13		1/0			XXX					Tyler Cooper	4/0						
14	Braelen Oliver	6/6	START	START	START	START	START	START	76	Chuck Filiaga	6/6	START	START	START	START	START	STAR
14	Evan Redding	0/0							77	Quinn Carroll	6/6	START	START	START	START	START	STAR
15	Donald Willis	6/4	XXX	XXX	START	START	START	START	78	Ashton Beers	0/0						
16	Coleman Bryson	4/0	XXX	XXX	XXX	XXX			79	Logan Purcell	1/0		XXX				
17	Jah Joyner	6/1	XXX	XXX	XXX	XXX	START	XXX	80	Dino Kaliakmanis	4/0	XXX	XXX	XXX	XXX		
17	Cade Conzemius	0/0							80	Anthony Smith	2/0	XXX	XXX				
18	Clay Geary	6/1	XXX	XXX	START	XXX	XXX	XXX	81	Quentin Redding	6/0	XXX	XXX	XXX	XXX	XXX	XXX
18	Rhyland Kelly	1/0		XXX					82	Wyatt Schroeder	4/0	XXX	XXX	XXX	XXX		
19	Samuel Pickerign	0/0							84	Jack DiSano	0/0						
19	Joey Gerlach	0/0							85	Frank Bierman	0/0						
20	Cole Berghorn	0/0							86	Jameson Geers	4/0	XXX	XXX	XXX	XXX		
21	Bryce Williams	6/0	XXX	XXX	XXX	XXX	XXX	XXX	87	Nick Kallerup	6/1	START	XXX	XXX	XXX	XXX	XXX
21	Steven Ortiz Jr.	1/0		XXX					88	Brevyn Spann-Ford	6/6	START	START	START	START	START	STAR
22	Ryan Stapp	6/0	XXX	XXX	ХХХ	XXX	XXX	XXX	89	Nate Becker	2/0		ХХХ	ХХХ			
22	Michael Brown-Stephens	6/6	START	START	START	START	START	START	89	Nathan Jones	0/0						
23	Jordan Howden	6/6	START	START	START	START	START	START	90	Darnell Jefferies	6/0	XXX	ХХХ	ХХХ	ХХХ	XXX	XXX
24	Mohamed Ibrahim	5/5	START	START	START	START		START	91	Deven Eastern	4/0	XXX	XXX	ХХХ	XXX		
24	Tarig Watson	1/0		XXX					92	Danny Striggow	6/0	ххх	ххх	ххх	ххх	XXX	ХХХ
25	Preston Jelen	5/0		XXX	XXX	XXX	XXX	XXX	93	Kyler Baugh	6/6	START	START	START	START	START	STAR
25	Aidan Gousby	0/0							95	Matthew Trickett	6/0	XXX	XXX	XXX	XXX	XXX	XXX
26	Victor Pless	0/0							96	Logan Richter	4/0		XXX	XXX	XXX		XXX
26	Zach Evans	0/0							96	Mark Crawford	6/0	 XXX	XXX	XXX	XXX	XXX	XXX
20		6/6	 START	START	START	START	START	START	97			START	START	START	START	XXX	STAR
	Tyler Nubin						-	START		Jalen Logan-Redding	6/5	-			START		
28	Colton Gregersen	0/0								Trey Bixby	0/0						
	Zach Jorgensen	0/0								Lorenza Surgers	4/0	XXX	XXX	XXX	XXX		
	Josh Aune	6/0	XXX	XXX	XXX	XXX	XXX	XXX	99	Dragan Kesich	6/0	XXX	XXX	XXX	XXX	XXX	XXX
	Jordan Nubin	6/0	XXX	XXX	XXX	XXX	XXX	XXX									
	Maverick Baranowski	1/0						XXX									
	Max Grand	2/0	XXX	XXX													
	Jack Tinnen	0/0															
35	Derik LeCaptain	6/0	XXX	XXX	XXX	XXX	XXX	XXX									
36	Ryan Shamburger	0/0															
37	Brady Weeks	6/0	XXX	XXX	XXX	XXX	XXX	XXX									
41	Cade Larson	0/0															
	Jack Hawkinson	0/0															
	Eli Mau	0/0															
	Tyler Stolsky	0/0															





Minnesota at Penn State // Oct. 22, 2022



2022-23 Minnesota Football Team Game-by-Game All games

			Rushir	۱g		R	leceivi	ng		Pas	sing			Kie	k Re	tuı	'ns	Pur	it R	etu	rns	tot
Date	Opponent	no.	yds	td	lg	no.	yds	td	lg	cmp-att-int	yds	td	lg	no.	yds	td	lg	no.	yds	td	lg	off
09/01/2022	New Mexico St.	57	297	5	16	16	188	0	26	16-23-0	188	0	26	1	22	0	22	0	0	0	0	485
09/10/2022	Western III.	52	307	7	30	18	372	1	54	18-25-0	372	1	54	1	23	0	23	0	0	0	0	679
09/17/2022	Colorado	52	334	4	34	12	166	3	39	12-20-1	166	3	39	0	0	0	0	3	14	0	8	500
09/24/2022	at Michigan St.	48	240	1	21	23	268	3	26	23-26-0	268	3	26	0	0	0	0	1	3	0	3	508
10/01/2022	Purdue	26	44	1	9	18	257	0	66	18-33-3	257	0	66	1	25	0	25	2	24	0	20	301
10/15/2022	at Illinois	24	142	2	44	6	38	0	11	6-18-3	38	0	11	6	168	0	92	0	0	0	0	180
Minnesota		259	1364	20	44	93	1289	7	66	93-145-7	1289	7	66	9	238	0	92	6	41	0	20	2653
Opponents		169	627	3	68	105	955	4	40	105-171-6	955	4	40	5	107	0	35	2	11	0	11	1582

Minnesota Averages

Games	Avg/ rush	Avg/ catch	Pass effic	KR avg	PR avg	All purpose avg/game	Total offense	avg/game
6	5.3	13.9	145.1	26.4	6.8	489.8	•	442.2
			Tackles	6.0	eka Eumek	la Daga Dafanga hika	DAT attamate	~ #

			т	ackle	S	Sacks	F	umble	Pass	Defe	nse	blkd	PAT a	ttemp	ots		off	
Date	Opponent	ua	a	total	tfl-yds	no-yds	ff	fr-yds	int-yds	qbh	brup	kick	kick	rush	rcv	saf	t/o	pts
09/01/2022	New Mexico St.	14	22	36	3.0-22	2-20	0	0-0	1-0	0	2	0	5-5	0	0	0	0	38
09/10/2022	Western III.	28	14	42	6.0-23	1-14	0	0-0	1-0	5	0	0	8-8	0	0	0	7	62
09/17/2022	Colorado	27	24	51	5.0-26	3-24	1	1-0	0-0	0	9	0	7-7	0	0	0	0	49
09/24/2022	at Michigan St.	21	24	45	1.0-8	1-8	1	1-5	2-7	0	1	0	4-4	0	0	0	14	34
10/01/2022	Purdue	40	30	70	3.0-4	2-3	1	1-0	2-0	2	6	0	1-1	0	0	0	3	10
10/15/2022	at Illinois	59	26	85	8.0-20	0-0	0	0-0	0-0	0	1	0	2-2	0	0	0	0	14
Minnesota		189	140	329	26.0-103	9-69	3	3-5	6-7	7	19	0	27-27	0	0	0	24	207
Opponents	i	236	196	432	24.0-74	6-35	3	2-0	7-43	8	20	0	7-7	0	0	0	0	70

					Punt	ing					Field	l Goa	ls		Kic	koffs		
Date	Opponent	no.	yds	avg	long	blkd	tb	fc	50+	i20	md-att	long	blkd	no.	yds	avg	tb	ob
09/01/2022	New Mexico St.	1	31	31.0	31	0	0	1	0	1	1-1	26	0	7	455	65.0	7	0
09/10/2022	Western III.	1	46	46.0	46	0	0	1	0	1	2-2	46	0	11	671	61.0	8	0
09/17/2022	Colorado	1	24	24.0	24	0	0	0	0	0	0-0	0	0	8	517	64.6	7	0
09/24/2022	at Michigan St.	0	0	0.0	0	0	0	0	0	0	2-2	26	0	7	455	65.0	7	0
10/01/2022	Purdue	5	215	43.0	46	0	0	2	0	1	1-2	45	0	3	193	64.3	2	0
10/15/2022	at Illinois	4	161	40.3	44	0	1	2	0	1	0-0	0	0	3	190	63.3	2	0
Minnesota		12	477	39.8	46	0	1	6	0	4	6-7	46	0	39	2481	63.6	33	0
Opponents	;	32	1370	42.8	64	0	3	14	6	3	7-7	47	0	20	1216	60.8	7	1

2022-23 Minnesota Football Opponents Game-by-Game All games

			Rushi	ng		R	leceivi	ng		Pas	sing			Kie	k Re	tur	ns	Pur	nt Re	etu	rns	tot
Date	Opponent	no.	yds	td	lg	no.	yds	td	lg	cmp-att-int	yds	td	lg	no.	yds	td	lg	no.	yds	td	lg	off
09/01/2022	New Mexico St.	21	38	0	10	4	53	0	34	4-12-1	53	0	34	0	0	0	0	0	0	0	0	91
09/10/2022	Western III.	19	35	0	14	16	159	1	38	16-32-1	159	1	38	2	50	0	35	0	0	0	0	194
09/17/2022	Colorado	34	136	0	18	10	90	1	28	10-24-0	90	1	28	1	19	0	19	0	0	0	0	226
09/24/2022	at Michigan St.	14	38	0	9	23	202	1	27	23-31-2	202	1	27	0	0	0	0	0	0	0	0	240
10/01/2022	Purdue	27	160	2	68	27	199	0	28	27-40-2	199	0	28	1	20	0	20	1	11	0	11	359
10/15/2022	at Illinois	54	220	1	23	25	252	1	40	25-32-0	252	1	40	1	18	0	18	1	0	0	0	472
Opponents		169	627	3	68	105	955	4	40	105-171-6	955	4	40	5	107	0	35	2	11	0	11	1582
Minnesota		259	1364	20	44	93	1289	7	66	93-145-7	1289	7	66	9	238	0	92	6	41	0	20	2653

Opponents Averages

NCAA

Games	Avg/ rush	Avg/ catch	Pass effic	KR avg	PR avg	All purpose avg/game	Total offense avg/game
6	3.7	9.1	109.0	21.4	5.5	290.5	263.7

			٦	ackle	S	Sacks	Fu	umble	Pass	Defe	nse	blkd	PAT a	ttem	pts		of	F
Date	Opponent	ua	a	total	tfl-yds	no-yds	ff	fr-yds	int-yds	qbh	brup	kick	kick	rush	rcv	saf	t/o	pts
09/01/2022	New Mexico St.	55	26	81	1.0-1	0-0	0	0-0	0-0	2	2	0	0-0	0	0	0	0	0
09/10/2022	Western III.	38	50	88	4.0-5	0-0	1	1-0	0-0	0	3	0	1-1	0	0	0	0	10
09/17/2022	Colorado	49	20	69	6.0-21	2-11	0	0-0	1-0	1	2	0	1-1	0	0	0	0	7
09/24/2022	at Michigan St.	37	56	93	3.0-8	0-0	1	1-0	0-0	0	2	0	1-1	0	0	0	0	7
10/01/2022	Purdue	34	24	58	7.0-23	2-10	1	0-0	3-43	0	6	0	2-2	0	0	0	0	20
10/15/2022	at Illinois	23	20	43	3.0-16	2-14	0	0-0	3-0	5	5	0	2-2	0	0	0	0	26
Opponents		236	196	432	24.0-74	6-35	3	2-0	7-43	8	20	0	7-7	0	0	0	0	70
Minnesota		189	140	329	26.0-103	9-69	3	3-5	6-7	7	19	0	27-27	0	0	0	24	207

					Punt	ing					Field	l Goa	ıls		Kic	koffs		
Date	Opponent	no.	yds	avg	long	blkd	tb	fc	50+	i20	md-att	long	blkd	no.	yds	avg	tb	ob
09/01/2022	New Mexico St.	6	246	41.0	48	0	0	5	0	0	0-0	0	0	1	64	64.0	0	0
09/10/2022	Western III.	8	342	42.8	64	0	0	3	1	1	1-1	47	0	3	191	63.7	1	1
09/17/2022	Colorado	6	227	37.8	47	0	0	1	0	1	0-0	0	0	2	130	65.0	2	0
09/24/2022	at Michigan St.	4	203	50.8	55	0	1	2	2	0	0-0	0	0	2	123	61.5	0	0
10/01/2022	Purdue	5	233	46.6	54	0	2	1	3	1	2-2	43	0	5	325	65.0	4	0
10/15/2022	at Illinois	3	119	39.7	47	0	0	2	0	0	4-4	31	0	7	383	54.7	0	0
Opponents		32	1370	42.8	64	0	3	14	6	3	7-7	47	0	20	1216	60.8	7	1
Minnesota		12	477	39.8	46	0	1	6	0	4	6-7	46	0	39	2481	63.6	33	0



2022-23 Minnesota Football By Quarter Statistics All games

3rd-Down Conversions

Date	Opponent		Score	Ove	rall	1st	Qtr	2nd	Qtr	3rd	Qtr	4th	Qtr	Over	time
09/01/2022	New Mexico St.	W	38-0	11-14	78.6	2-2	100.0	4-5	80.0	3-3	100.0	2-4	50.0	0-0	0.0
09/10/2022	Western III.	W	62-10	7-11	63.6	2-3	66.7	2-3	66.7	0-0	0.0	3-5	60.0	0-0	0.0
09/17/2022	Colorado	W	49-7	13-15	86.7	4-4	100.0	4-5	80.0	3-3	100.0	2-3	66.7	0-0	0.0
09/24/2022	at Michigan St.	W	34-7	10-12	83.3	2-2	100.0	3-4	75.0	2-2	100.0	3-4	75.0	0-0	0.0
10/01/2022	Purdue	L	10-20	4-12	33.3	0-2	0.0	2-5	40.0	2-3	66.7	0-2	0.0	0-0	0.0
10/15/2022	at Illinois	L	14-26	2-7	28.6	0-1	0.0	1-1	100.0	1-3	33.3	0-2	0.0	0-0	0.0
	Minnesota			47-71	66.2	10-14	71.4	16-23	69.6	11-14	78.6	10-20	50.0	0-0	0.0
	Opponents			16-73	21.9	2-16	12.5	5-23	21.7	5-15	33.3	4-19	21.1	0-0	0.0

4th-Down Conversions

Date	Opponent		Score	Ove	erall	1s	t Qtr	2nc	l Qtr	3rd	Qtr	4tł	ו Qtr	Over	time
09/01/2022	New Mexico St.	W	38-0	0-0	0.0	0-0	0.0	0-0	0.0	0-0	0.0	0-0	0.0	0-0	0.0
09/10/2022	Western III.	W	62-10	1-1	100.0	1-1	100.0	0-0	0.0	0-0	0.0	0-0	0.0	0-0	0.0
09/17/2022	Colorado	W	49-7	0-1	0.0	0-0	0.0	0-0	0.0	0-0	0.0	0-1	0.0	0-0	0.0
09/24/2022	at Michigan St.	W	34-7	0-0	0.0	0-0	0.0	0-0	0.0	0-0	0.0	0-0	0.0	0-0	0.0
10/01/2022	Purdue	L	10-20	0-1	0.0	0-1	0.0	0-0	0.0	0-0	0.0	0-0	0.0	0-0	0.0
10/15/2022	at Illinois	L	14-26	1-1	100.0	0-0	0.0	0-0	0.0	0-0	0.0	1-1	100.0	0-0	0.0
	Minnesota			2-4	50.0	1-2	50.0	0-0	0.0	0-0	0.0	1-2	50.0	0-0	0.0
	Opponents			9-13	69.2	2-3	66.7	1-3	33.3	1-2	50.0	5-5	100.0	0-0	0.0

Time of Possession

Date	Opponent		Score	Overall	1st Qtr	2nd Qtr	3rd Qtr	4th Qtr	Overtime
09/01/2022	New Mexico St.	W	38-0	44:24	04:23	17:40	13:23	08:58	00:00
09/10/2022	Western III.	W	62-10	39:13	08:48	11:29	08:03	10:53	00:00
09/17/2022	Colorado	W	49-7	36:07	12:11	10:12	06:29	07:15	00:00
09/24/2022	at Michigan St.	W	34-7	42:29	10:11	10:47	06:53	14:38	00:00
10/01/2022	Purdue	L	10-20	27:38	05:10	09:03	08:07	05:18	00:00
10/15/2022	at Illinois	L	14-26	19:56	05:22	04:56	05:55	03:43	00:00
	Minnesota		Total	209:47	46:05	64:07	48:50	50:45	00:00
			Avg.	34:58	07:41	10:41	08:08	08:27	00:00
	Opponents		Total	150:06	28:17	41:30	26:51	53:28	00:00
			Avg.	25:01	04:43	06:55	04:29	08:55	00:00



2022-23 Minnesota Football Red-Zone Results All games

Minnesota Inside Opponent Red-Zone

				Times	Times	Total		Rush	Pass	FGs	Fa	ailed t	o s	core in	side	RZ
Date	Opponent		Score	In RZ	Scored	Pts	TDs	TDs	TDs	Made	FGA	Down	Int	Fumb	Half	Game
09/01/2022	New Mexico St.	W	38-0	6	6	38	5	5	0	1	1	0	0	0	0	0
09/10/2022	Western III.	W	62-10	7	7	45	6	6	0	1	1	0	0	0	0	0
09/17/2022	Colorado	W	49-7	6	5	35	5	3	2	0	0	0	1	0	0	0
09/24/2022	at Michigan St.	W	34-7	5	5	27	3	1	2	2	2	0	0	0	0	0
10/01/2022	Purdue	L	10-20	3	1	7	1	1	0	0	1	0	1	0	0	0
10/15/2022	at Illinois	L	14-26	2	2	14	2	2	0	0	0	0	0	0	0	0
	Totals 26 of 29) (8	9.7%)	29	26	166	22	18	4	4	5	0	2	0	0	0

Opponents Inside Minnesota Red-Zone

				Times	Times	Total		Rush	Pass	FGs	F	ailed t	o se	core in	side	RZ
Date	Opponent		Score	In RZ	Scored	Pts	TDs	TDs	TDs	Made	FGA	Down	Int	Fumb	Half	Game
09/01/2022	New Mexico St.	W	38-0	0	0	0	0	0	0	0	0	0	0	0	0	0
09/10/2022	Western III.	W	62-10	1	1	3	0	0	0	1	1	0	0	0	0	0
09/17/2022	Colorado	W	49-7	1	1	7	1	0	1	0	0	0	0	0	0	0
09/24/2022	Michigan St.	W	34-7	1	0	0	0	0	0	0	0	0	0	1	0	0
10/01/2022	Purdue	L	10-20	3	3	17	2	2	0	1	1	0	0	0	0	0
10/15/2022	Illinois	L	14-26	5	5	19	1	1	0	4	4	0	0	0	0	0
	Totals 10 of 11	L (9	0.9%)	11	10	46	4	3	1	6	6	0	0	1	0	0

Minnesota at Penn State // Oct. 22, 2022



2022-23 Minnesota Football Individual Game Highs All games

Minnesota - Individual Game Highs RUSHES	Mohamed Ibrahim vs Colorado (09/17/2022)
RUSHES	Mohamed Ibrahim vs Colorado (09/17/2022) Mohamed Ibrahim vs Western III. (09/10/2022)
YARDS RUSHING	
TD RUSHES	 Mohamed Ibrahim vs Colorado (09/17/2022) Mohamed Ibrahim vs Colorado (09/17/2022)
LONG RUSH PASS ATTEMPTS	Mohamed Ibrahim at Illinois (10/15/2022)
	 Tanner Morgan vs Purdue (10/01/2022)
PASS COMPLETIONS	Tanner Morgan at Michigan St. (09/24/2022)
YARDS PASSING	 Tanner Morgan vs Western III. (09/10/2022)
TD PASSES	Tanner Morgan at Michigan St. (09/24/2022)
	Tanner Morgan vs Colorado (09/17/2022)
	 Tanner Morgan vs Purdue (10/01/2022)
RECEPTIONS	Daniel Jackson vs Purdue (10/01/2022)
	 Michael Brown-Stephens at Michigan St. (09/24/2022)
YARDS RECEIVING	 Chris Autman-Bell vs Western III. (09/10/2022)
TD RECEPTIONS	 Daniel Jackson at Michigan St. (09/24/2022)
LONG RECEPTION	 Daniel Jackson vs Purdue (10/01/2022)
PUNTS	Mark Crawford vs Purdue (10/01/2022)
PUNTING AVG	 Mark Crawford vs Western III. (09/10/2022)
LONG PUNT	Mark Crawford vs Purdue (10/01/2022)
	 Mark Crawford vs Western III. (09/10/2022)
PUNTS INSIDE 20	Mark Crawford at Illinois (10/15/2022)
	Mark Crawford vs Purdue (10/01/2022)
	Mark Crawford vs Western III. (09/10/2022)
	 Mark Crawford vs New Mexico St. (09/01/2022)
LONG PUNT RETURN	 Quentin Redding vs Purdue (10/01/2022)
LONG KICKOFF RETURN	 Quentin Redding at Illinois (10/15/2022)
TACKLES	 Tyler Nubin at Illinois (10/15/2022)
SACKS	Trill Carter vs Purdue (10/01/2022)
	Danny Striggow vs Purdue (10/01/2022)
	Ryan Stapp at Michigan St. (09/24/2022)
	Danny Striggow vs Colorado (09/17/2022)
	Lorenza Surgers vs Colorado (09/17/2022)
	Terell Smith vs Colorado (09/17/2022)
	Jalen Logan-Redding vs Western III. (09/10/2022)
	Danny Striggow vs New Mexico St. (09/01/2022)
TACKLES FOR LOSS	Thomas Rush vs New Mexico St. (09/01/2022) Tyler Nubin at Illinois (10/15/2022)



2022-23 Minnesota Football Team Game Highs All games

Minnesota - Game Highs

Hinnesota Game Highs		
RUSHES	57	New Mexico St. (09/01/2022)
YARDS RUSHING	334	Colorado (09/17/2022)
YARDS PER RUSH	6.4	Colorado (09/17/2022)
TD RUSHES	7	Western III. (09/10/2022)
PASS ATTEMPTS	33	Purdue (10/01/2022)
PASS COMPLETIONS	23	at Michigan St. (09/24/2022)
YARDS PASSING	372	Western III. (09/10/2022)
YARDS PER PASS	14.9	Western III. (09/10/2022)
TD PASSES	3	at Michigan St. (09/24/2022)
	3	Colorado (09/17/2022)
TOTAL PLAYS	80	New Mexico St. (09/01/2022)
TOTAL OFFENSE	679	Western III. (09/10/2022)
YARDS PER PLAY	8.8	Western III. (09/10/2022)
POINTS	62	Western III. (09/10/2022)
SACKS BY	3	Colorado (09/17/2022)
FIRST DOWNS	34	Western III. (09/10/2022)
PENALTIES	7	at Michigan St. (09/24/2022)
PENALTY YARDS	65	at Michigan St. (09/24/2022)
TURNOVERS	3	at Illinois (10/15/2022)
	3	Purdue (10/01/2022)
PUNTS	5	Purdue (10/01/2022)
PUNTING AVG	46.0	Western III. (09/10/2022)
LONG PUNT	46	Purdue (10/01/2022)
	46	Western III. (09/10/2022)
PUNTS INSIDE 20	1	at Illinois (10/15/2022)
	1	Purdue (10/01/2022)
	1	Western III. (09/10/2022)
	1	New Mexico St. (09/01/2022)
LONG PUNT RETURN	20	Purdue (10/01/2022)



2022-23 Minnesota Football Opponent Individual Match Highs All games

Opponent - Individual Game Highs		
RUSHES	41	Chase Brown at Illinois (10/15/2022)
YARDS RUSHING	180	Chase Brown at Illinois (10/15/2022)
TD RUSHES	1	Tommy Devito at Illinois (10/15/2022)
	1	Devin Mockobee vs Purdue (10/01/2022)
	1	Dylan Downing vs Purdue (10/01/2022)
LONG RUSH	68	Devin Mockobee vs Purdue (10/01/2022)
PASS ATTEMPTS	40	Aidan O'Connell vs Purdue (10/01/2022)
PASS COMPLETIONS	27	Aidan O'Connell vs Purdue (10/01/2022)
YARDS PASSING	252	Tommy Devito at Illinois (10/15/2022)
TD PASSES	1	Tommy Devito at Illinois (10/15/2022)
	1	Noah Kim at Michigan St. (09/24/2022)
	1	J.T. Shrout vs Colorado (09/17/2022)
	1	Nick Davenport vs Western III. (09/10/2022)
LONG PASS	40	Tommy Devito at Illinois (10/15/2022)
RECEPTIONS	9	Isaiah Williams at Illinois (10/15/2022)
YARDS RECEIVING	72	Jafar Armstrong vs Western III. (09/10/2022)
TD RECEPTIONS	1	Chase Brown at Illinois (10/15/2022)
	1	Germie Bernard at Michigan St. (09/24/2022)
		Austin Smith vs Colorado (09/17/2022)
	1	Naseim Brantley vs Western III. (09/10/2022)
LONG RECEPTION		Chase Brown at Illinois (10/15/2022)
FIELD GOALS	4	Fabrizio Pinton at Illinois (10/15/2022)
LONG FIELD GOALS	47	Mason Laramie vs Western III. (09/10/2022)
PUNTS	7	Jack Beulke vs Western III. (09/10/2022)
PUNTING AVG	64.0	Nick Davenport vs Western III. (09/10/2022)
LONG PUNT	64	Nick Davenport vs Western III. (09/10/2022)
PUNTS INSIDE 20	1	Jack Ansell vs Purdue (10/01/2022)
	1	Ashton Logan vs Colorado (09/17/2022)
	1	Nick Davenport vs Western III. (09/10/2022)
LONG PUNT RETURN		Charlie Jones vs Purdue (10/01/2022)
LONG KICKOFF RETURN	35	Jay Parker vs Western III. (09/10/2022)
TACKLES	18	······································
SACKS		Kydran Jenkins vs Purdue (10/01/2022)
TACKLES FOR LOSS		Semisi Fakasiieiki vs Purdue (10/01/2022)
	2	Guy Thomas vs Colorado (09/17/2022)
INTERCEPTIONS	2	Cam Allen vs Purdue (10/01/2022)



2022-23 Minnesota Football Opponent Match Highs All games

Opponent - Game Highs		
RUSHES	54	at Illinois (10/15/2022)
YARDS RUSHING	220	at Illinois (10/15/2022)
YARDS PER RUSH	5.9	Purdue (10/01/2022)
TD RUSHES	2	Purdue (10/01/2022)
PASS ATTEMPTS	40	Purdue (10/01/2022)
PASS COMPLETIONS	27	Purdue (10/01/2022)
YARDS PASSING	252	at Illinois (10/15/2022)
YARDS PER PASS	7.9	at Illinois (10/15/2022)
TD PASSES	1	at Illinois (10/15/2022)
	1	at Michigan St. (09/24/2022)
	1	Colorado (09/17/2022)
	1	Western III. (09/10/2022)
TOTAL PLAYS		at Illinois (10/15/2022)
TOTAL OFFENSE	472	at Illinois (10/15/2022)
YARDS PER PLAY	5.5	at Illinois (10/15/2022)
POINTS	26	at Illinois (10/15/2022)
SACKS BY	2	at Illinois (10/15/2022)
	2	Purdue (10/01/2022)
	2	Colorado (09/17/2022)
FIRST DOWNS	27	at Illinois (10/15/2022)
PENALTIES		Western III. (09/10/2022)
PENALTY YARDS	65	at Michigan St. (09/24/2022)
TURNOVERS	3	Purdue (10/01/2022)
	3	at Michigan St. (09/24/2022)
PUNTS	8	Western III. (09/10/2022)
PUNTING AVG	50.8	at Michigan St. (09/24/2022)
LONG PUNT	64	Western III. (09/10/2022)
PUNTS INSIDE 20	1	Purdue (10/01/2022)
	1	Colorado (09/17/2022)
	1	Western III. (09/10/2022)
LONG PUNT RETURN	11	Purdue (10/01/2022)

NCAA Statistics

Minnesota - 2022-23 Football Ranking Summary thru games 10/15/2022

Statistic	National Rank	Conference Rank	Value	National Leader	Value	Conference Leader	^e Value
3rd Down Conversion Pct (131 ranked)	1		0.662	Minnesota	0.662	Minnesota	0.662
3rd Down Conversion Pct Defense (131 ranked)	1	1		Minnesota		Minnesota	0.219
4th Down Conversion Pct (131 ranked)	64	8		Georgia		Ohio St.	1.000
				Ohio St.	1.000		
				Clemson	1.000		
4th Down Conversion Pct Defense (131 ranked)	111	11	0.692	Cincinnati	0.091	Illinois	0.222
Blocked Kicks (35 ranked)				Central Mich. South Carolina	5	Rutgers	4
Blocked Kicks Allowed (129 ranked)	1	1	0	69 teams tied		5 teams tied	0
Blocked Punts (19 ranked)				South Carolina		Rutgers	
Blocked Punts Allowed (131 ranked)	1	1	0	93 teams tied		9 teams tied	(
Completion Percentage (131 ranked)	54	7		UCLA		Michigan	0.73
Defensive TDs (35 ranked)		, i	0.041	Cincinnati		lowa	2
				Western Ky.		Purdue	
Fewest Penalties (131 ranked)	1	1	22	Minnesota	22	Minnesota	22
Fewest Penalties Per Game (131 ranked)	1	1	3.67	Minnesota	3.67	Minnesota	3.67
Fewest Penalty Yards (131 ranked)	2	1	203	Navy	198	Minnesota	203
Fewest Penalty Yards Per Game (131 ranked)	4	1	33.83	Air Force	29.86	Minnesota	33.83
First Downs Defense (131 ranked)	6	3	87	Boise St.	72	Ohio St.	75
First Downs Offense (131 ranked)	44	7	152	Washington	195	Purdue	179
Fumbles Lost (130 ranked)	14	2	2	Duke	0	Michigan	1
				Oregon	0		
				Southern California	0		<u> </u>
Fumbles Recovered (123 ranked)	83			Duke		Michigan St.	8
Kickoff Return Defense (131 ranked)	84			Colorado		Nebraska	13.75
Kickoff Returns (130 ranked)	9			Miami (FL)		Minnesota	26.44
Net Punting (131 ranked)	101	13		Michigan St.		Michigan St.	46.29
Passes Had Intercepted (131 ranked)	93			Kansas St.		Penn St.	2
Passes Intercepted (131 ranked)	44	6	6	Illinois Southern California	12	Illinois	12
Passing Offense (131 ranked)	94	12	214.8	Washington	380.0	Ohio St.	315.7
Passing Yards Allowed (131 ranked)	5	3	159.2	Boise St.	134.3	Illinois	143.1
Passing Yards per Completion (131 ranked)	25	2	13.86	Air Force	23.46	Ohio St.	15.15
Punt Return Defense (131 ranked)	43	7	5.50	Army West Point	-10.00	Rutgers	-3.00
Punt Returns (131 ranked)	76	8	6.83	Kansas St.	34.00	Nebraska	16.50
Red Zone Defense (129 ranked)	117	12	0.909	UCF	0.524	Illinois	0.636
Red Zone Offense (131 ranked)	30	6	0.897	Clemson	1.000	Ohio St.	1.000
				Ohio St.	1.000		
				Tennessee	1.000		
Rushing Defense (131 ranked)	20			James Madison		Illinois	77.9
Rushing Offense (131 ranked)	16			Air Force		Michigan	241.7
Sacks Allowed (131 ranked)	17			Oregon		Ohio St.	0.67
Scoring Defense (131 ranked)	4	3		Illinois		Illinois	8.9
Scoring Offense (131 ranked)	37			Ohio St.		Ohio St.	48.8
Tackles for Loss Allowed (131 ranked)	16			Air Force		Ohio St.	3.17
Team Passing Efficiency (131 ranked)	51			Ohio St.		Ohio St.	204.88
Team Passing Efficiency Defense (131 ranked)	11		109.02			Illinois	75.36
Team Sacks (131 ranked)	106			Old Dominion		Michigan	3.43
Team Tackles for Loss (130 ranked)	120			Cincinnati		Ohio St.	6.8
Time of Possession (131 ranked)	5		34:58			Minnesota	34:58
Total Defense (131 ranked)	6			Illinois		Illinois	221.0
Total Offense (131 ranked)	38		442.2	Tennessee	551.0	Ohio St.	543.
Turnover Margin (131 ranked)	72			Southern California	2.14	Penn St.	1.13
Turnovers Gained (131 ranked)	73			Liberty		Illinois	17
Turnovers Lost (131 ranked)	55	6	9	Southern California		Michigan	4
Winning Percentage (128 ranked)	40	7	0.007	9 teams tied	1 000	Michigan	1.000

Minnesota at Penn State // Oct. 22, 2022

Statistic	Player	National Rank	Conference Rank	Value	National Leader	Value Conference Leader	Valu
All Purpose (200 ranked)	Mohamed Ibrahim	11	3	145.80	Israel Abanikanda, Pittsburgh	186.17 Chase Brown, Illinois	166.5
Blocked Kicks (2 ranked)					De'Von Fox, Temple	3 Max Melton, Rutgers Lukas Van Ness, Iowa	
Combined Kick Returns (200 ranked)	Quentin Redding	30	2	262	Johnnie Lang, Arkansas St.	695 Isaac Guerendo, Wisconsin	3
Completion Percentage (118 ranked)	Tanner Morgan	35	5	0.669	J.J. McCarthy, Michigan	0.771 J.J. McCarthy, Michigan	0.7
Completions Per Game (99 ranked)	Tanner Morgan	99	13	13.83	Will Rogers, Mississippi St.	32.43 Aidan O'Connell, Purdue	29.
Field Goal Percentage (100 ranked)	Matthew Trickett	33	1	0.857	11 players tied	1.000 Drew Stevens, Iowa Matthew Trickett, Minnesota	0.8 0.8
Field Goals Per Game (121 ranked)	Matthew Trickett	61	6	1.00	John Hoyland, Wyoming	2.14 Jake Moody, Michigan	1.
Forced Fumbles (37 ranked)					Jacoby Windmon, Michigan St.	0.86 Jacoby Windmon, Michigan St.	0.
Fumbles Recovered (47 ranked)	Jalen Logan-Redding Justin Walley	3	1		JT Killen, Coastal Carolina Jordan Veneziale, Georgia St.	3 4 players tied	
Interceptions Per Game (126 ranked)	Jordan Howden	35			Emmanuel Forbes, Mississippi St. Clark Phillips, Utah Bentlee Sanders, Nevada	0.7 Kendall Smith, Illinois 0.7 0.7	(
Kickoff Return TDs (1 ranked)					17 players tied	1	
Kickoff Returns (61 ranked)	Quentin Redding	9	1	27.6	Key'Shawn Smith, Miami (FL)	34.4 Quentin Redding, Minnesota	27
Passes Defended (29 ranked)				2.1.0	Devon Witherspoon, Illinois Ridge Texada, North Texas	1.7 Devon Witherspoon, Illinois	1
Pagging Efficiency (119 ranked)	Toppor Morgon	25	5	156.4			207
Passing Efficiency (118 ranked)	Tanner Morgan	35	5		C.J. Stroud, Ohio St.	207.6 C.J. Stroud, Ohio St.	207
Passing TDs (125 ranked)	Tanner Morgan	86			Drake Maye, North Carolina C.J. Stroud, Ohio St.	24 C.J. Stroud, Ohio St. 24	
Passing Yards (130 ranked)	Tanner Morgan	92	11		Michael Penix Jr., Washington	2,560 Taulia Tagovailoa, Maryland	2,0
Passing Yards Per Game (130 ranked)	Tanner Morgan	90	10		Michael Penix Jr., Washington	365.7 Aidan O'Connell, Purdue	325
Passing Yards per Completion (118 ranked)	Tanner Morgan	20	2	14.02	Austin Aune, North Texas	15.38 C.J. Stroud, Ohio St.	15.
Points Responsible For (200 ranked)	Tanner Morgan	85	12		Drake Maye, North Carolina	164 C.J. Stroud, Ohio St.	1
	Mohamed Ibrahim Matthew Trickett	119 195	14 24	54 45			
Points Responsible For Per Game (197 ranked	· · · · · · · · · · · · · · · · · · ·	75	9		C.J. Stroud, Ohio St.	24.0 C.J. Stroud, Ohio St.	24
	Mohamed Ibrahim	79	10				
Punt Return TDs (3 ranked)	Matthew Trickett	169	22	7.5	Quadric Bullard, UCF	2 Malcolm Hartzog, Nebraska	
					Eric Garror, Louisiana	2 A.J. Henning, Michigan	
Punt Returns (52 ranked)					Eric Garror, Louisiana	18.4 A.J. Henning, Michigan	ę
Punting (71 ranked)					Bryce Baringer, Michigan St.	51.4 Bryce Baringer, Michigan St.	51
Receiving TDs (191 ranked)	Daniel Jackson	191	19	2	Jalin Hyatt, Tennessee	10 Marvin Harrison Jr., Ohio St. Charlie Jones, Purdue	
Receiving Yards (200 ranked)					Trey Palmer, Nebraska	781 Trey Palmer, Nebraska	7
Receiving Yards Per Game (200 ranked)					Ali Jennings, Old Dominion	129.2 Trey Palmer, Nebraska	111
Receptions Per Game (197 ranked)					Xavier Hutchinson, Iowa St.	9.6 Charlie Jones, Purdue	6
Rush Yards Per Carry (157 ranked)	Mohamed Ibrahim Trey Potts	11 78	3 11	6.67 4.85	Miyan Williams, Ohio St.	7.77 Miyan Williams, Ohio St.	7.
Rushing TDs (156 ranked)	Mohamed Ibrahim	9	2	9	Blake Corum, Michigan	13 Blake Corum, Michigan	
. . <i>,</i>	Tanner Morgan Trey Potts	104 156	11 22	4			
Rushing Yards (198 ranked)	Mohamed Ibrahim	14			Chase Brown, Illinois	1,059 Chase Brown, Illinois	1,0
Rushing Yards Per Game (199 ranked)	Trey Potts Mohamed Ibrahim	161	17	301	DeWayne McBride, UAB	155.6 Chase Brown, Illinois	
	Trey Potts	92	12	60.2			151
Sacks (131 ranked)	Danny Striggow	76	10		Felix Anudike-Uzomah, Kansas St. Laiatu Latu, UCLA David Perales, Fresno St.	1.08 Mike Hall Jr., Ohio St. 1.08 1.08	0.
Scoring (178 ranked)	Mohamed Ibrahim Matthew Trickett	6 72			DeWayne McBride, UAB	13.2 Blake Corum, Michigan	11
Solo Tackles (34 ranked)					Shaun Dolac, Buffalo	7.6 Aaron Casey, Indiana	5
Tackles For Loss (27 ranked)					Ivan Pace Jr., Cincinnati	2.1 Jacoby Windmon, Michigan St. Mike Hall Jr., Ohio St.	1
Total Interceptions (33 ranked)	Jordan Howden	33	5		Emmanuel Forbes, Mississippi St. Clark Phillips, Utah Bentlee Sanders, Nevada	5 Kendall Smith, Illinois 5 5	
Total Offense (200 ranked)	Tanner Morgan Mohamed Ibrahim	95 115	10 15		Drake Maye, North Carolina	380.1 Aidan O'Connell, Purdue	32
Total Points Scored (149 ranked)	Mohamed Ibrahim Matthew Trickett	32 96		54	Israel Abanikanda, Pittsburgh Blake Corum, Michigan	78 Blake Corum, Michigan 78	
Total Tackles (500 ranked)	Mariano Sori-Marin Tyler Nubin	182 464			Jason Henderson, Old Dominion	14.3 Jack Campbell, Iowa	1
Total Touchdowns (106 ranked)	Mohamed Ibrahim	10			Israel Abanikanda, Pittsburgh Blake Corum, Michigan	13 Blake Corum, Michigan 13	
Yards per Pass Attempt (118 ranked)	Tanner Morgan	12	2	0.30	C.J. Stroud, Ohio St.	10.86 C.J. Stroud, Ohio St.	10.
Yards per Pass Attempt (118 ranked) Yards per Reception (200 ranked)							
TAIOS DEL BECEDIION (200 FANKEO)	Michael Brown-Stephens	101	8	15.53	Trea Shropshire, UAB	25.86 Emeka Egbuka, Ohio St.	18.

Minnesota at Penn State // Oct. 22, 2022

RV/RV Gophers 38, New Mexico State 0



SCORE BY QUARTERS							_
Team		1st	2nd	3rd	4th	Total	
New Mexico St. Minnesota		0	0	0	0	0 38	
minisola		1	17	14	0	30	
SCORING SUMMARY							_
Qtr Time Scoring Play						V-I	
1st 09:50 MINN - #24 M.Ibral						0-1	
2nd 14:57 MINN - #24 M.Ibral 2nd 08:26 MINN - #95 M.Tricl 2nd 00:19 MINN - #2 T.Morga	ett 26 yd FG, 11-66, 05:22		3			0-1 0-2	7
3rd 06:31 MINN - #2 T.Morga	n 1 yd rush (#95 M.Trickett	kick), 13-77, 08:29				0-3	
3rd 00:07 MINN - #3 T.Potts	1 yd rush (#95 M.Trickett k					0-3	8
Second and	NMSU	MINN 21	NEW MEXICO ST.			MINNESOTA	
	2	21 22 9	Russens Diego Pavia Atmonte Watkins	No. Gain L	oss Net TD Lg Avg	RUSHING	io. Gain Loss Net TD Lg As
21 FAIRING	1	0 297 57 5.2	Ahmonte Watkins	3 14 3 13 6 9 3 7 6 17	oss Net TD Lg Aug 0 54 0 8 4.7 0 53 0 10 4.3 0 9 0 4 1.5 0 7 0 4 2.3 22 -6 0 9 0.4 22 24 0 10 1.8	Mahamed Brahlim Tayy Pass Bayce Walliams Tanner Morgan Jordan Nubin Max Gannd Cole Kramer	21 1520 0 1522 2 16 6. 17 49 0 499 1 16 5. 4 2.5 0 2.5 0 11 6. 5 2.2 0 2.2 2. 14 4. 5 1.7 1.6 0 7 3. 2 10 0 100 0 7 3. 1 5 0.5 5 5 5 5 5
mpts	1 28 21 1.0 0 60	57	Jamoni Jones Star Thomas	3 7	0 7 0 4 15	Tanner Morgan	4 25 0 26 0 11 4. 5 22 0 22 2 14 4.
hdowns	0	5	Gavin Frakes	Totals: 21 60	22 -5 0 9 0.8 22 28 0 10 1.8	Jordan Nution Max Grand	5 17 1 16 0 7 3. 3 10 0 10 0 4 3.
t Rushing ushing	60 22 53	200				TEAM	1 5 0 5 0 5 5 1 0 2 2 0 0 2 57 200 3 297 5 16 5
PASSING Attempts-int	53 4-12-1	5.2 5 200 3 188 1623-0 8.2	PASSING	0-8-1 ¥1	ds TD Long Sack	Totals: PASSING	C-A-I Yds TD Long Sad
Attempt Completion	4.4	82	PASSING Gavin Frakes Diego Pavia	27-1 6 250 1 Totals: 6-12-1 5	ds TD Long Sack 0 0 34 2 0 0 9 0 3 0 34 2	Totale: PASSING Tanner Morgan Cole Komer Athan Kalakmanis Totale:	13-19-0 174 0 26 0 3-3-0 14 0 8 0
hdowns	4-12-1 4.4 13.2 0 91 23					Athan Kalakmanis Tetaku	330 14 0 8 0 010 0 0 0 0 16020 188 0 26 0 749 No Yeste VAC 35 100
NGE TANKS plays	91 20	485 80	RECEIVING Justice Powers	TAR No.	Yards VAC TD Long	RECEIVING	TAR No. Yards YAC TD Lon
1 Per Play Iber-Lost	2.8	6.1	Chris Bellamy	3 1	9 0 0 9	Chris Autman-Bell	5 3 52 26 0 26 4 3 38 18 0 19
nber-Yards 15	5-35	80 6.1 0-0 3-05 1-01	RECEIVING Justice Powers Chris Bellamy Doninic Gicinto Star Thomas Kordel David J.J. Jones Judio Parker James	2 1	Yards YAC TD Long 34 34 0 24 9 0 0 9 9 4 0 9 1 4 0 1 0 0 0 0 0 0 0 0 0 0 0 0	Michael Bow-Sophens Chris Autman-Bel Benyn Spann-Ford Jameson Gaen Nick Kallensp Teep Patas Bryce Williams	$ \begin{array}{cccccccccccccccccccccccccccccccccccc$
ts Per Punt	41.0 41 0	21.0	J.J. Jones Instin Part	2 1 1 0 1 0 1 0 1 0		Tay Pats Ence Williams	1 1 54 17 0 14
1 P MI	41 0	21	Jordin Parker Jamoni Jones	1 0	0 0 0 0 0 0 0 0 53 44 0 34	Bryce Williams Mohamed Brahim Dylan Wight Lemeke Brockingtor	1 1 <th1< th=""> <th1< th=""> <th1< th=""> <th1< th=""></th1<></th1<></th1<></th1<>
S Bir Pourt r Punt	0	0		686 12 4	~ 1 ** 1 * 1 **	Lemeke Brockington	a 1 7 5 6 7 1 1 2 2 0 2
105						ika Mhòs Totain	22 16 188 110 0 26
tos te Per Vickott r Kickott	1-64 64.0	7-455 65.0	PUNTING Josh Carlson	No. Yds 6 266	Avg Long Inth TB 41.0 48 0 0 41.0 48 0 0 Skott Intercept Intercept Vds Lg No Yds 0 0 0 0	PUNTING Mark Crawford	No. Yds Avg Long in20 11 1 21 21.0 31 1 0
1.000	42 0	40 7	RETURNS	Totals: 6 266 Punt K	41.0 43 0 0 Jokoff Intercept	Tetals RETURNS Pur	
ards Number-Yards-TD	0.0.0	0.00	Tetale	No Yds Lg No	Yds Lg No Yds Lg	No Yde	Lg No Yds Lg No Yds L
ardis Vaurber Vfarda - TD Refarm 1: Naurber Vfar-TD Refarm Naurber Vfar-TD 1: Varbot V Ando	0.0	0.0				Terel Smith 0 0 Totals: 0 0	0 1 22 22 0 0 0 0 0 0 1 0 0 9 1 22 22 1 0 0
Return Number Vide TD	0.0	22.0	FIELD GOALS	a Qar Ta		FIELD GOALS	0 1 22 22 1 0 0 1 22 22 1 0 1 Otr Time Dist Result 2 1 0 1 2rd 0 2 2 1 0 1 0 1 2rd 0 1 2 2 1 0 1 0 1 2rd 0 1 0 1 0 1 0 1 0 1 0 1 0 1 0 1 0 1 0 1 0 1 0 1 0 1 0 1 0
s: Number-Yds-TD	000	000	KICKOFFS Ethan Aberteen	No. Yan	ds Aug Till OR 6 64.0 0 0 7 RR PR IR Total 0 0 0 34 0 14 0 0 0 13 0 9	KICKOFFS Dragen Kesich	OP 1916 Dist Result 100 02.00 26 GGC00 No. Yandis Avg TB 66 7 465 46.0 7 0 Rash Rev KR PR R Fell 122 14 0 0 0 56 30 52 0 0 0 56 30 52 0 0 0 52 31 0 0 0 38 38
ine	15:20 02:47	44:30	Ethan Abertson ALL-PURPOS Justice Powers Diego Pavia Ahmonte Watkins Janmon Jones	E Rush Rov	KR PR IR Total	ALL-PURPOSE	Rush Rov KR PR IR Tota
	03:47 04:10 01:31	44:30 11:13 92:50	Diego Pavia	14 0	0 0 0 14	ALL-PURPOSE Mohamed Ibrahim Tay Patts Michael Brown-Stephens	122 8 0 0 0 146 89 14 0 0 0 103
	06:02	13.29	Jamoni Jones	9 0	0 0 0 13	Chris Autman-Bell	0 38 0 0 0 38
aversions.	2.9	11-14	FLMBLES New Mexico St None Minnesota - None				
Conversions res-Chances	0.0	0-0 6-6					
	0.0	5-6 1-6					
mber-Yaxda	0.0	2-20 5-5					
ons	0.0	0-0					
10×87	0	0					
	NEW MEXICO ST.						
	# Name Solo	Aat Total Sacks-Yd 2 9 0.00	is TFL-Yds FF	FR-Yds Int-1	Yds DrUp Diks	GBH	
	22 Bryce Jackson 7 11 Dylan Early 6	Ast Total Sacks-Yd 2 9 0.00 2 8 0.00 1 6 0.00	0.00 0	0-0 0- 0-0 0- 0-0 0-	0 0 0	0 1 0	
	1 Devlin Kirklin 5 2 Chris Oloh 4	1 6 0.0-0	0.00 0	0-0 0-	0 0 0	0	
	16 Donavan King 5	1 6 0.00 2 6 0.00 0 5 0.00 1 5 0.00 1 5 0.00	0.0-0 0	0-0 0-	0 0 0	0	
	I block Delak 10 Spin-Lackson (2014) 10 Spin-Lackson (2014) 11 Spin-Lackson (2014) 10 Spin-Lackson (2014) 12 Spin-Lackson (2014) 10 Spin-Lackson (2014) 13 Spin-Lackson (2014) 10 Spin-Lackson (2014) 14 Spin-Lackson (2014) 10 Spin-Lackson (2014) 15 Spin-Lackson (2014) 11 Spin-Lackson (2014) 14 Spin-Lackson (2014) 11 Spin-Lackson (2014) 15 Julia 11 Spin-Lackson (2014) 14 Spin-Lackson (2014) 11 Spin-Lackson (2014) 15 Julia 12 Spin-Lackson (2014) 12 July Spin-Lackson (2014) 12 Spin-Lackson (2014) 13 July Spin-Lackson (2014) 12 Spin-Lackson (2014)	2 6 5 5000 1 5 0.000 1 5 0.000 1 5 0.000 1 5 0.000 1 5 0.000 1 5 0.000 1 2 0.000 1 2 0.000 1 2 0.000 1 2 0.000 1 2 0.000 1 0.000 0 1 0.000 0 1 0.000 0 1 0.000 0 1 0.000 0 1 0.000 0 1 0.000 0 1 0.000 0 1 0.000 0 1 0.000 0 1 0.000 0 1 0.000 0 1 0.000 0 1 0.000 0 1 0.000 0 1 0.000 0 1 0.000 0 1 0.000 0 1 0.000 0	0.00 0	80 80 80 80 80	0 0 0	0 0 0 1	
	un neck Giacolone 4 93 Tyriece Thomas 3	1 5 0.0-0 1 4 0.0-0	0.00 0	0.0 0-	0 0 0	0	
	93 Tyriece Thomas 3 18 Amari Pouncy 2 0 Josh Ferguson 0	2 4 0.0-0	0.0-0 0	0-0 0-	0 0 0	0	
	10 Lazarus Williams 1 4 B.I.Sculetk 1	1 2 0.00	0.00 0	0-0 0-	0 0 0	0	
	5 J.J. Denil 1	1 2 0.00 1 2 0.00 1 2 0.00 1 2 0.00 1 2 0.00 1 2 0.00 1 2 0.00	0.00 0	0-0 0- 0-0 0- 0-0 0-	0 0 0 0 0 0	0	
	20 Menki Miller 1 7 D.J. McCullough 1	1 2 0.0-0	0.00 0	0-0 0- 0-0 0- 0-0 0-		0	
	15 Tomen Union 1 22 Keyshaun Ellot 0	1 2 0.0-0 2 2 0.0-0	0.00 0	0-0 0-		0	
	6 Syrus Dumas 1 49 Gabe Peterson	0 1 0.00	0.00 0	0-0 0-	0 0 0	0	
	49 Gabe Peterson 1 25 Braylon Stewart 1 98 Izalah Reed 1	0 1 0.00	0.00 0	0-0 0-	0 0 0	0	
	46 James Blowers 1	0 1 0.0-0	0.00 0	0-0 0-	0 0 0	0	
	43 Taylor Milton 0 21 Jayvhon Gipson 0	0 1 0.00 1 1 0.00 1 1 0.00	000 000 000 0 000 0	00 0- 00 0- 00 0- 00 0- 00 0- 00 0- 00 0- 00 0-		0 0 0 0	
	9 Linwood Crump 0 Totals 55	0 0 0.00 26 81 0.0-0	0.0-0 0	00 0-		0	
	# Name Solo	Ast Total Sacks-Yd 4 5 0.0-0 1 3 1.0-10	Is TFL-Yds FF	FR-Yds Int-1	Yds BrUp Biks 0 0 0 0 0 0	CEEH 0 0 0 0	
	55 Mariano Sori-Marin 1 92 Danny Striggow 2	1 3 1.0-10	1.0-10 0	0.0 0-	0 0 0	0	
	e inomas Rush 1 93 Kyler Baugh 0	Ast Total Sacke-Yd 4 5 0.00 1 3 1.0-10 2 3 1.0-10 3 3 0.00 0 2 0.00 1 2 0.00	1.0-10 0 0.0-0 0	0.0 0-	0 0 0	0	
	7 Beanie Bishop 2 14 Braelen Oliver 4	0 2 0.0-0	0.00 0	0.0 0	0 0 0	0	
	5 Justin Walley 1	1 2 0.00	0.00 0	0-0 0-	0 1 0	0	
	1 ins Carter 1 97 Jalen Logan-Redding 0	2 2 0.0-0	0.00 0	0-0 0-	0 0 0	0	
	23 Jordan Howden 0 11 Michael Dison 0	2 2 0.0-0	0.00 0	0.0 0-	0 0 0	0	
	2 Gage Keys 1 27 Tuler Million 1	0 1 0.00	0.00 0	0-0 0-	0 0 0	0	
	17 Jah Joyner 1	4 5 1.00 1 3 1.040 2 3 1.040 3 3 0.040 0 2 0.040 1 2 0.040 1 2 0.040 1 2 0.040 2 2 0.040 2 2 0.040 2 2 0.040 2 2 0.040 0 1 0.040 0 1 0.040 0 1 0.040 0 1 0.040 1 1 0.040 1 1 0.040	Is TRL-Yess IPE 0.00 0 0 0.01 0 0 0.01 0 0 0.00 0 0 0.00 0 0 0.00 0 0 0.00 0 0 0.00 0 0 0.00 0 0 0.00 0 0 0.00 0 0 0.00 0 0 0.00 0 0 0.00 0 0 0.00 0 0 0.00 0 0 0.00 0 0 0.00 0 0	FR-Mds Ine- 60 0	0 0 0	0	
	29 Josh Aune 1 80 Anthony Smith 1	0 1 0.0-0	1.0.2 0	0-0 0- 0-0 0- 0-0 0-	0 0 0	0	
	91 Deven Eastern 0 62 Jacob Schuster 0	1 1 0.0-0	0.00 0	0-0 0- 0-0 0- 0-0 0-		0	
	0 Jalen Glaze 0	1 1 0.0-0	0.00 0	0-0 0-	0 0 0	0	
	4 Terel Smith 0 Totals 14	0 0 0.00	0.0-0 0				



SCORE BY	QUARTERS								
Team		1st		2nd		ird	4th		otal
Western III. Minnesota		3		0		0 21	7		10 62
SCORING S Qtr Tim									V-H
1st 06:3	e Scoring Play 9 MINN - #24 M.Ibrahim 1 yd rus	h (#95 M.Trickett kick),	12-60, 06:32	2					0-7
1st 03:4	8 MINN - #3 T.Potts 15 yd rush (#95 M.Trickett kick), 4-6							0-14
1st 01:1 2nd 10:0	0 WIU - #9 M.Laramie 47 yd FG, 5 MINN - #2 T.Morgan 1 yd rush	8-46, 02:38 (#95 M Trickett kick) 12	-75 05:57						3-14 3-21
2nd 05:0	1 MINN - #3 T.Potts 2 yd rush (#	95 M. Trickett kick), 7-96	, 03:30						3-28
2nd 01:0 3rd 10:4	2 MINN - #95 M.Trickett 34 yd F0 5 MINN - #24 M.Ibrahim 1 yd rus	3, 6-53, 02:02	0.02-15						3-31 3-38
3rd 09:0	07 MINN - #88 B.Spann-Ford 45 y	d pass from #2 T.Morga	n (#95 M.Tri	ckett kick), 3	8-63, 01:3	D			3-45
3rd 01:2	28 MINN - #8 A.Kaliakmanis 1 yd	rush (#95 M.Trickett kicl	k), 6-67, 03:	18					3-52
4th 10:2 4th 06:2	 MINN - #95 M.Trickett 46 yd F0 MINN - #25 P.Jelen 30 yd rush 	a, 11-43, 04:21 (#95 M.Trickett kick), 5	78, 03:01						3-62
4th 04:2	26 WIU - #18 N.Brantley 33 yd pas	s from #15 N.Davenport	(#9 M.Lara	mie kick), 5-	75, 01:57				10-62
5		8 NU	MINN W	ESTERN ILL.	No.	Gain Loss Not	TD is two	MINNESOTA	No. Gain Loss N
		6	16 H	eny Ogala udzvick Chaquette	2	17 0 17 56 0 16	0 14 8.5	RUSHING Mohamed Brahim Tray Potts	23 132 2 1 10 79 0 3
S SUSSESS THE SUSSESS SUSSES SUSSESS SUSSESS SUSSESS SUSSESS SUSSESS S		1 25 19	3 J 207 N	Ritikemi enny Ogala udovick Chaquette ay Pasker lick Davenpot aylin Jackson atlar Amstrong do, Collow	2 5	Gain Loss Net 17 0 17 16 0 15 4 0 4 19 15 4 0 0 0 0 2 -2 0 4 -4	0 4 20	Notaina Boann Tray Pots Bryce Williams Prestan Jelen Cole Kramer Tanner Mogan Jordan Nubin Mas Grand Arber Haltis manin	No. Gala Lease 20 1 20 2 1 50 20 0 2 2 2 20 0 2 4 0 2 2 0 0 2 4 0 2 3 0 2 4 0 2 1 0 7 64 2 32 5 1 0 2 1 4 2 3 0 2 1 0 2 7 16 16 14 5 10 10 10 1 16 16 18 3-30 12 12 12 Totalic 16554 127 13 12 14 12 14 12 Totalic 16554 127 13 14 14 14 14 14 14 14 14 14 14 14
Rush hdowns		19 13 0 56 21	52 J 5.9 J 7 <u>6</u> 212 5 972	aylin Jackson alar Armetrong rin Collins	1 2	0 2 2	0 0 1.0	Tanner Morgan Jordan Nubin	2 4 0 -
Rushing		56	212		Totals: 19	56 21 25	0 14 1.8		2 4 2 1 1 1 0
Assing Attempts-Int		159 16-32-1	372 18-05-1	PASSING		SAI YES TO	Long Sack	PASSING	Totals: 52 212 5 5 C-8-1 Yds 1
Attempt Completion		159 16-32-1 5.0 9.9	19.054 14.9 20.7	PASSING enty Ogala ick Deverport	a Totala	XAI Yds TD 1771 3H 0 1550 125 1 1420-1 159 1	14 0 38 1	PASSING Tanner Morgan Cole Kramer Arban Kalukimanis	14-18-0 287 1-4-0 18 9-9-0 47
hdowns NSE YARDS		1 194	1					RECEIVING	-2-0 6/ Totalis 19-05-0 272 TAR No. Yards
plays Per Play		194 51 2.8 0-0 9-63 8-342 42.8 42.8 1	1 679 77 J 8.8 N 1-1 J	BECEIVING alar Amesong aseim Brandey ayin Jackot nin Collins onald McKinney ay Paker udzvick Choquette enny Ogala	5	R No. Yandis YA 1 5 72 11 2 50 7 1 2 50 7 1 2 9 3 1 2 8 14 1 1 22 9 1 1 4 9 1 1 2 9 1 1 2 9 1 1 2 9 2 1 4 0 2 16 159 55	0 38 1 23 0 6 0 8 0 23 0 4 0 1 0 0 1 0 0	RECEIVER RECEIVER Chird Automa Bell Clay Geney Brevyt Spann Ford Michael Brookingtin Dylar Illingt Bryce Willams Mohamd Dahim Re-Willam Precton Jalen	TAR No. Yank 7 5 1% 3 2 46 4 3 64 3 3 65 2 1 36 2 1 20 1 1 20 1 1 5 1 1 5 1 1 5 1 1 5 1 1 5 1 0 0 1 1 8 2 1 10 5 1 0 1 0 1 2 1 10 3 0 10 7 5 40 1 0 10 1 0 10 1 0 10 1 0 10
ber-Lost sber-Yards		943	1-1 J 3-28 E 1-45 D	aylin Jackson rin Collins		2 9 3	0 8	Brevyt Spann-Ford Michael Brown-Stephene	4 2 64
S Is Per Punt		42.0	1-45 L 46.0 J 45 L	onad McKinney ay Pasker udsvick Chonuette	3	1 23 9	0 4	Dylan Wright	2 1 20
reat		1	1 -	eny Ogala	Totals: 2	1 4 0	0 0	Mohamed Ibrahim like White	1 1 5
		0	0					Preston Jelen	1 0 0 Totals: 25 18 272
IDS Is Per Kickoff		3 3-191 60.7 36.7	11-471 61.0 30.3 8	PUNTING ack Davke lick Davenport RETURNES ay Pasker Total	2	273 29.7 48 44 44.0 44	0 0	PUNTING Mark Crawford	Tomis: 1 46 46.0
r Kückoff		36.7 1	30.3 0	RETURNS	Totals: 8 Punt	242 42.6 64 Kickoff	1 0 Intercept	RETURNS	Punt Kickoff
rds kunber-Yards-TD		0	0000 3	ay Paker	No Yds U	g No Yds Lg 0 2 50 25	No Yds Lg 0 0 0	Quentin Reddin	No Yds Lg No Yds I 0 0 0 1 22 1
Return : Number-Yds-TD Deturn		0.0 250-0	0.0	Total DELD GOM	s (0 0	0 2 50 25 TV Tome (No	0 0 0	Jordan Howdee Totals ERE D.GOALS	Part Kökkil No Vás Lg No Yás I 0 0 0 5 2 I I I I 0 0 0 1 2 I
Heeum Number-Yds-TD m: Number-Yds-TD		25.0 0.00 0.00	22.0 1-0-0	FIELD GOAS Isson Laramie KICKOFFS Isson Laramie ALL-PURPOR	1	tr Time Dia at 01:10 47		Mathew Tickett Mathew Tickett	2nd 01.02 4th 10.24
Yards		0-0-0 0 20:47	28.12	KICKOFFS lason Laramie	N 1	a. Yards Avg 1 191 63.7	TB 08	KACKOFFS Dragan Kesich	No. Yards 1 10 646 1
		22.47 05:10 04:33 06:57	09:50 10:27	ALL-PURPOR	16 R	ah Rov KR PR	IR Total	ALL-PURPOS Mohamed Brahim	E Rush Rov KR
		06:57 04:37 1-13	08:03 J 10:53 N	ay Pasker Isseim Erandey		4 4 50 0 0 50 0 0	0 58 0 50	Mohamed Ibshim Chris Autman-Bell Trey Potts Clay Geary	150 5 0 0 118 0 79 0 0 0 45 0
oversions lonversions		1-13 0-2 1-1	7-11 p	ALL-PURPOR after Americang ay Pasker baselim Drandey onald McKinney AMELES esten III None Innecota - Michael Bro		0 23 0 0	0 23	Clay Geory	0 65 0
and the second sec		0-1	1-7	nnesata - Michael Bro	wo-Stephens 1-				
mber-Yards		0-0	1-54						
205		0-0 1-1	0-0						
lov er	WESTERN ILL.	0	7						
	# Name 28 T.J. Limehou	Solo Ant Tota 60 1 7 8 4 3 7 7 3 4 7	I Sacke-Yd 0.0-0		0 0	Yds Int-Yds 0 0-0	BrUp Bi	ks QEH	
	2 New 3 7 Lankard 1 2 Address 2 2 Address 3 2 Address 4 2 Address 4 Address Address 4 Addres Address	4 3 7 2 3 4 7 4 2 6		0.0-0 0.0-0 1.0-1 0.0-0	0 0	0 00 0 00 0 00 0 00	0 0	0	
	5 Bryce Cross 51 Chase Graha	4 2 6 m 1 5 6 ney 1 5 6	0.0-0		0 5	0 0-0	0 0	0	
	19 Anthony Quin 22 Mo Reed	ney 1 5 6 0 2 5 n 0 2 5	0.0-0	0.0-0 1.0-2 0.5-0	0 0	0 0-0 0 0-0 0 0-0	0 0	0	
	2/ Actan Harriso 7 Alaric Wooter 6 The Menor	n 3 2 5 1 3 1 4 1 3 4	0.00 0.00 0.00 0.00 0.00 0.00 0.00 0.0	0.50 0.00 0.00	0 0	0 0-0 0 0-0 0 0-0	0 0	0	
	58 Michael News 92 Tables Michael	nan 2 1 3 1 2 3	0.0-0	0.00	0 0	0 0-0 0 0-0	0 0	0	
	54 Sam Cook 21 Eil West	1 2 3	0.0-0	1.0-2	0 0	0 0-0	0 0	0	
	11 Cole Watts 97 Jake Detives	0 3 3 x 2 0 2	0.0-0	0.0-0	0 0	0 00	0 0		
	25 Cam Washing 57 Ryan Crandal	plan 1 1 2 1 1 2	0.0-0	0.0-0	0 0	0 00	0 0	0	
	54 Tui Valvai 41 Elliot Cassen	0 2 2	0.0-0	0.0-0	0 0	0 00	0 0	0	
	43 Carter Monor 65 Garret Stelle	1 0 1 1 0 1	0.0-0	0.0-0	0 0	0 00	0 0	0	
	25 Chimobi Neo 96 Malcolm Mou	kocha 1 0 1 Ible 1 0 1 0 1 1	0.00	000 040 040 040 040 040 040 040 040 040	0 0	0 00 0 00 0 00 0 00 0 00	0 0	0	
	12 Jalen McKe 24 Corey Scott	0 1 1 0 1 1 Totals 20 50 mi	0.0-0 0.0-0	0.00	0 0	0 00 0 00 0 00	0 0	0	

	CostMark CostMark	Solo Aat Tota etg 4 2 6 Marin 2 3 5 in 4 0 4 ain 2 0 3 2 1 3 2 1	d Sacks Yd 0.00 0.00 0.00 0.00 0.00 0.00 0.00 0.	 TFL-Yds 1.02 1.02 0.00 	0 0	Yds Int-Yds 0 00 0 00 0 10 0 00 0 00 0 00 0 00 0 00 0 00 0 00 0 00 0 00 0 00 0 00 0 00 0 00 0 00 0 00 0 00 0 00 0 00 0 00	BrUp Bi	ks GBH 0 1 0 0	
	55 Mariano Sot- 23 Jordan Howd	Marin 2 3 5 an 4 0 4	0.0-0	1.0-2	0 0	0 0-0 0 1-0	0 0	0	
	25 Derik LeCapt 22 Ryan Stapp	ain 3 0 3 2 1 3	0.0-0	0.0-0	0 0	0 00	0 0	0	
	24 Tariq Watson 97 Jalen Logan-	2 0 2 Redding 1 1 2	0.0-0	0.0-0	0 0	0 00	0 0	0	
	B Thomas Rust Thomas Rust Tromas Rust Tromas Rust Tromas Rust	1 1 2	0.0-0	0.00	0 0	0 00	0 0		
	an Deven Easter 27 Tyler Nubin 5 harrs Walter	1 1 2	0.00	0.00	0 0	0 00	0 0		
	7 Bearle Bisho 15 Devald Willie	p 1 0 1 p 1 0 1 1 0 1	0.00	0.00	0 0	0 00	000		
	4 Tanul Smith 23 Josh Arma	1 0 1	0.0-0	1.0-2	0 0	0 00 0 00 0 00	0 0	0	
	0 Jalen Gizze 11 Michael Disp	1 0 1	0.0-0	0.0-0	0 0	0 00 0 00 0 00		0	
	99 Lorenza Surg 16 Coleman Bry	ers 0 1 1 son 0 1 1	0.0-0	0.00	0 0	0 0-0 0 0-0 0 0-0	0 0		

0 0 0 0.000 000 0 00 0 0 0 0 1 0 0 0 0.000 000 0 00 0 0 0 1 Totals 28 14 42 1.0-14 66-22 0 0-0 10 0 5

1 Trill Carter 2 Gage Keys

Minnesota at Penn State // Oct. 22, 2022

RV/RV Gophers 49, Colorado 7

RV/RV Gophers 34, RV/#21 Michigan State 7




SCORE	BY QL	ARTERS												tte: Sep 17, 20 apolis, Minnes on Bank Stadi ttendance: 421		
Team						1st		2nd		3rd		4th		Total		
Colorad	io ota					0 14		0 21		0		7		7 49		
SCORIN		MARY														
Qtr	Time	Scoring Play													-H	
1st 1st	09:32 08:44	MINN - #24 M.Ibrahi MINN - #24 M.Ibrahi	m 5 yd rush (#95≬ m 2 yd rush (#95≬	A.Trick A.Trick	ett ki	ck), 9- ck), 2-	75, 05:28							0-	-7 14	
2nd	09:08	MINN - #24 M.Ibrahi	m 18 yd rush (#95	M.Tric	kett k	tick), 8	8-57, 05:00							0-3	21	
2nd 2nd	01:37 00:08	MINN - #7 C.Autman MINN - #5 D.Wright	-Bell 39 yd pass f 16 yd pass from #	rom #2 2 T.Ma	T.Mo	organ ((#95 M	#95 M.Tric I.Trickett k	kett kick), 8 ick), 8-53, 0	3-91, 0 0:57	3:08				0-1	28 35	
3rd	03:46	MINN - #18 C.Geary	8 yd pass from #2	2 T.Mo	rgan (#95 M	.Trickett k	ick), 10-60,	06:29					0-	42	
4th	14:14	MINN - #21 B.William	ns 22 yd rush (#95	6 M. Tri	ckett	kick), !	5-67, 02:30)						0-		
	08:55	CU - #82 A.Smith 4	d pass from #5 J. cu	.Shrou	1 (#36	C.Bec			9				MINNESOTA	7-	49	
AME			CU 14 10				29 21	RUSHING		No. Gain	Loss Net TI	Lg Avg	MINNESOTA RUSP	ENG No.	Gain Loss	Net TD
0 0 1			4				7 0	RUSHING for Smith tafe Offerdahl surice Rell		10 70 8 56	0 70 0 1 55 0 0 16 0 1 9 0 1 8 0 1 8 0 1 8 0 1 8 0	18 7.0 14 4.9 16 16.0 8 2.0 4 1.3 5 0.2 0 -11.5 18 4.0	RuSH Mohamed Roshim Bryce Williams Truy Puts Athan Kallakmani Poston Jalan	n 23 4 13 is 4 2 2	204 2 58 0 58 7 54 4 8 1 7 0 4 7	202 3 58 1 51 0 10 0 7 0 7 0 -1 0
			136				224 G	wer McCown yle Stacks		10 70 8 56 1 16 3 10 6 9 4 11	0 70 0 1 55 0 0 16 0 1 9 0 1 8 0 10 1 0 22 22 0 10 1	8 3.0	Athan Kaliakmani	4 4	54 4 8 1 7 0	58 1 51 0 10 0 7 0 7 0
e Per Rush			34 4.0				6.4 Bi 4 J	endon Lewis F. Shraut		3 10 6 9 4 11 2 0	10 1 0	5 0.2	Jordan Nubit Tanner Morgan	2	7 0	7 0
Sained Rushing			0				355	PASSING	Totals:	24 172 C-6-I	Yes	18 4.0 .000 Sack	PAS	Totalis: 52 SENG C	255 21 Al Yes	234 4 TD Lon
actor incompts g Attempts a Per Push g Touchdowns Count Pushing Lost Rushing RDS PASSING income Attempts Int			36 90 10-24-0				21 166 J	F. Shrout wer McCown		4-11-0 4-7-0	24 1 52 0 14 0	10 2 28 1	Taxan Manager	11-	-16-1 157 2-0 0	3 39
esone-Attempts-Int e Per Attempt			10-24-0 3-8 9-0				12-20-1 0 8.3 13.8	endon Lewis	Total	240	24 1 52 0 14 0 90 1	10 2 28 1 12 0 28 3	TEAM Colo Kramer Athan Kalakmani	1- 1-	10 9	0 0
elione-Attempte-Int e Per Attempte e Per Completion g Touchdowns OFFENSE VARDS			9.0				12.0	RECEIVIN	a –	TAR No.	Taxia YAC	TD Long	RECE Chris Autran Bel	Toble: 12- IVING TAP	10 0 20-1 166 R No. Yard	0 0 3 29 36 YAC T
Interest plays			1 226 58 2.9 2.1 4-05 6-227				3 500 0 72 5 69 3 00 0 425 M 1-24 Å	iniel Arlas Ik Olsen		6 2 2	22 8 9 0	0 12	Chris Autnan-Bell Brevyn Spann-Fa		3 58	10
UPFERSE TANUS Hense plays e Gain Per Play e Gain Per Play s: Number-Yards s: Number-Yards e Yards Per Punt dis Per Punt 20 oris			3.9 2-1				6.9 Ja 0-0 Ca	ik Olsan yior Jackson ésb Faula ortana Lemonique C atin Smith			9 0 28 2 15 10 10 0 4 2 6 0 0 0 0 0	0 6 0 29 0 15 0 10 1 4 0 2 0 0 0 0 0 0	Chris Autnan-Bei Brevyt Spann-Fo Dytar Wight Daniel Jackson Lemeke Bocking City Geary Michael Brown-Sn	and 4 3 pon 1 1 1sphens 1 1	2 34 2 31 2 26 1 9 1 8 0 0 0 0	10 5 15 0 0 0 0
s: Number-Yards YARDS			4-35 6-227				4-25 M 1-24 Å 24.0 Ja	ortana Lemonique C asín Smith	paig	2 1	10 0 4 2	0 10 1 4	Clay Geary Michael Brown-St	ton 1	1 9	0
e Yards Per Punt rds Per Punt			37.8				24.0 Ja 24 M	yle Stacks surice Bell		1 1 2 1 3 1 1 1 2 0 3 0 1 0	2 6	0 2	Michael Brown-St Trey Pots Dino Kaliakmanis	sphers 1	0 0	0
20 eda aacka			1				0 To	ye sracks surice Bell ady Russell Robinson safe Offerdahl		1 0		0 0	Dito Kalakitana	Totale: 18	12 160	22
			0					PUNTING	Total	a: 24 10	90 28	0 0 1 28 1420 TB 1 0		(Tau) 80	Note Assess	
F-YARDS e Yards Per Kickoff			2-130 65.0				8-517 A	htor Logan		6 227	27.8 47 27.8 47	1 0	PUN Maik Counterd	1	24 24.0	24
where Year's per Köckett and Per Köckett andra kanna Keith Yanda Ber Betaum Ber Betaum Kons Naumber-Yda-ta Ber Betaum Kons Naumber-Yda-ta Ber Betaum Kons Naumber-Yda-ta Matharms Naumber-Yda-ta Ma			40				40.4	RETURNS	Total P No Y	unt unt			RETURNS	TING No. 1 Totale 1 S Past No Yds Lg Redding 2 14 8	No Yes	# 10
éch Yards um:: Number-Yards-T	D		0				0 M	surice Bell siah Lewis	0	0 0 1	Yds Lg 7 10 10 0 0 19 19	to Yds Lg 0 0 0 0 1 0 0 1 0 0	Quertin	Redzing 2 14 8 Tatale: 2 14 8	0 0	0 0
e Per Return	D		0.0 1-19-0				4.7	Tat RELD GOM	66: 0	0 0 1	19 19 Date (Nat	I O O	PELO I	60#5 0	y Time	Dist
e Per Return tions: Number-Yds-TD			12.0 1.0-0 0-0-0				0.0	FIELD GOA HICKNER Is Backer ALL-PURPO for Smith anice Bell yfor Jackson MELES orado - J.T. Shnout meastra - None	5	No. Y	120 65.0	Result TB OB 2 0 IR Tatal 0 55 0 25 0 28	KICKI Dragar Kesich ALL-PU Mohamed Boshim	DFFS No	Yards 517 sh Rov Ki 2 0 4 0 538 0 538 0	Avg T 64.5 3 R PR B
Returns: Number-Yds	TD		000				0000 00 000 00 12:11 M 12:11 M 10:12 CU 08:13 CU 05:21 M 13:15 0:1 5:6 5:6 0:6	ALL-PURPO For Smith	95	Rush R	N KR PR	IR Total 0 70	ALL-PU Mohamed Brahin	RPCGE Rui	A Rov K	R PR I
sion Time			22:53				36:07 CI	urice Bell		55 1	0 0 0	0 55 0 35	Riyce Williams Chris Autman Bel Trey Putts	a 0	1 0 0 58 0	
ater			04:40				10:12 PU	ylor Jackson MBLES		0 5	8 0 0	0 28	Trey Putst	51	0 0	0 0 0
ster			0 22:53 02:49 04:40 06:47 09:29 1-12				05:31 Mi	inesata - None	1-1,0000000	Laws IV						
Iown Conversions			45				0-1									
lowns			1-1				5-6									
sals ly: Number-Yards ks			0-1 2-11													
			1-1				7-7									
als If Tumover			0.0				0-0									
		c	OLORADO													
			Name Isaiah Lewis Jesaih Lewis Jesaih Mack Guy Thomas Josh Chandler-Semedo	Solo 7	Ast 1	Total 8 6	Sacks-Yds 0.0-0	TFL-Yds	. FF	FR-Yds 0-0	Int-Yds 1-0	BrUp B	lks GBH			
			Jeremy Mack Guy Thomas			6	0.0-0	0.0-0	0	0-0 0-0 0-0	0-0	0	0 0 0 0 0 0 0 0			
			Josh Chandler-Semedo	3	3	6	1.0-7	1.54	0	0-0	0-0	0	0 0			
			3 Trevor Woods 3 Kaylin Moore 5 Mister Williams	3	2	5	0.00	0.00	0	0-0	0-0	0	0 0			
				4		4	0.0-0	1.0-2	0	0-0	0-0		0 0			
		1	0 Robert Barnes 5 Nikko Reed	1	0	4	0.0-0	0.0-0	0	0-0	0-0	0	0 0			
			5 Tyas Martin 4 Tensance Lang	2	0	2	0.0-0	0.00	0	0-0	0-0	0	0 0			
			2 Quinn Peny 0 Ryan Williams	1		2	0.0-0	0.00	0	0-0	0-0	0	3 1 0 0			
			0 Eoghan Keny 9 Jalen Sami	0		2	0.0.0	0.00	0	0-0	0-0	0	3 0 0 0			
			9 Isaac Hurtado 1 Nalm Radman	1		1	0.00	0.00	0	0-0	0-0	0	0 0			
			6 Jason Oliver	1	0	1	0.00	0.00	0	0.0	0-0	0	0 0			
			Gradent Seame Robert Samoes Nakke Reed Sakke Reed	1	0	1	000 000 000 000 000 000 000 000 104 000 000	0.04 0.04 0.04 0.04 0.04 0.04 0.04 0.04	0	00 00 00 00 00 00 00 00 00 00 00 00 00	0-0 0-0 0-0 0-0 0-0 0-0 0-0 0-0 0-0 0-0	0				
			Jamar Montgomery Turke Texture	0	1	1	0.0-0		0	0.0	0-0	0	0 0			
				0 als 49	20	69	2.0-11	6.0-21	0	0-0	0-0	2	0 1			
						Tete	Fache	TFL-Yds	FF	FR-Yds	la M	Belle -	D- 094			
			5 Mariano Sori-Marin	3010	2	G	Sacks-Yds 0.0-0	1.0-1	0	0.0	Int-Yds 0-0	1	0 0 0 0			
			seanle Bishop Justin Walley	Solo 4 3 2	1	4	0.00	0.00	0	0-0	0-0	0	0 0			
		1	e Lorenza Surgers G. Kyler Baugh			3	1.0-1	1.0-1	0	0.0	0-0	0	0 0			
		-	4 Braelen Oliver 5 Derik LeCaptain	1	2	3	0.0-0	0.00	0	0-0	0-0	1				
			INNEESOTA Kans Susses Susses	2	2 0 0 1	2	1.0-1 0.0-0 0.0-0 1.0-54 0.0-0 1.0-9 0.0-0 0.0-0 0.0-0 0.0-0 0.0-0	0.00 0.00 1.014 0.00 0.00 1.09 0.00 0.00	1	0-0 0-0 0-0 0-0 0-0 0-0 0-0 0-0 0-0 0-0	0-0 0-0 0-0	0				
			2 Danny Striggow	1	1	2	0.0-0	0.00	0	0-0	0-0	0	0 0			
			5 Cody Lindenberg 1 Michael Dison	1	1	2	0.0.0	0.00	0	0-0	0-0	1	0 0			
		la la	3 Jordan Howden	0	2	2	0.00	0.00	0	0.0	0-0	0	0 0			
			5 Cody Lindenberg 1 Michael Dixon 2 Jordan Howden 5 Donaid Willis 7 Tyler Nubin 9 Josh Aune	1	0	1	0.0-0	0.00	0	0-0 0-0	0-0	1	0 0			
			1 Deven Eastern	1	0	1	0.00	0.00	0	0-0 0-0	0-0	0	0 0			
			2 Ryan Stapp 3 Austin Booker	1	0	1	0.0-0	1.0-1	0	0-0	0-0	0	0 0			
			Austin Booker Coleman Bryson Tell Carter Coleman Bryson Tell Carter Coleman Bryson Coleman Bryson Coleman Bryson Coleman Bryson Coleman Bryson Coleman Bryson Tell Tell	1	0	1	0.0-0	0.0.0	0	0-0 0-0 0-0	0-0	0	0 0			
			6 Lucas Finnessy 6 Logan Richter	0	1	1	0.0-0 0.0-0 0.0-0	0.0.0	0	0-0 0-0 0-0	0-0 0-0 0-0		0 0 0 0			
			2 Devon Williams	0	1	4	0.00	0.0-0		0.0	0.0	0	0 0			
			7 Jah Joyner	0	0	0	0.0-0	0.0-0	0	0-0	0-0	1	0 0			



Scoring Summary report Minnesota vs Michigan St. (Sep 24, 2022) Minnesota (4-0, 1-0) vs Michigan St. (2-2, 0-1)

Team	1st	2nd	3rd	4th	Total
Minnesota	14	3	7	10	34
Michigan St.	0	0	0	7	7

FUEL GAM FIRST DOV Pushing Passing Panalty NET YARDS Rushing At Average Pie Rushing To Yards Gain Yards Lost NET YARDS



Minnesota at Penn State // Oct. 22, 2022

Purdue 20, #21/23 Minnesota 10



Purdue vs Minn Purdue (3-2	, 1-1) vs Minnesota (4-1, 1-1)			Sta	Date: Oct 01, 2022 Site: Minneapolis, dium: Huntington Bank Stadium Attendance: 48288	×
SCORE BY QUARTERS							SCC
Team		1st 10	2nd 0	3rd 0	4th 10	Total 20	Tea
Purdue Minnesota		0	3	7	0	10	Illin
SCORING SUMMARY							<u>scc</u>
Qtr Time Scoring Pla	y					V-H	Q
1st 08:59 PUR - #38	D.Downing 2 yd rush (#24 M.Fineran	kick), 10-68,	04:26			7-0	15
	M.Fineran 43 yd FG, 4-4, 01:29					10-0	2n 2n
	5 M.Trickett 45 yd FG, 6-24, 02:35 L B.Williams 1 yd rush (#95 M.Tricke					10-3 10-10	2n 2n
	M.Fineran 25 yd FG, 12-70, 05:07	tt KICK), 8-52,	.04:34			13-10	21
	0.Mockobee 2 yd rush (#24 M.Finera	nkiek) 2.70	00-45			20-10	34
							41
ME	PUR		INN PURDUE			MINNESOTA RISHING No. Gain Loss Net TD La /	41
SWING .	18			11 112 0	112 1 68 10.2	Bryce Williams 11 28 2 25 1 9	12 FULL GAME 14 FIRST DOWNS
	2		10 Dylan Downing 1 Aidan O'Connell	10 22 0 4 13 2	112 1 64 102 22 1 11 32 10 0 9 25 6 0 7 20		14 FIRST DOWNS
IDS RUSHING Attempts	160		C7 Kibe Lewis	2 7 1 Totali: 27 164 4	6 0 7 20 560 2 68 5.9	Tanar Margan 5 9 10 -1 0 5 - Totalic 26 69 22 67 1 9	02 Passing
Des Desk	5.9		Adar O'Carrel	NG CAI Y	ts TD Long Sack	Tanner Morgan 19-22-2 257 0 66	ACK Penalty NET YARDS RUSHING
Touchdowns almed Rushing out Rushing IDS PASSING	2 164		10	Totals: 27-40-2 1 940 TAR No. V	0 0 20 2	Totals: 18-23-2 257 0 66 RECEIVING TAR No. Yank YAC TD Is	2 Net YANDS HAUSHING 2 Rahling Atsempte 3 Average Per Rush 3 Rahling Tauchdowne 12 Yands Gained Rushing 3 Yands Lost Rashing 18 NET YARDS PASSING
out Rashing IDS PASSING	- 164 4 199		57 Charle Jones	10 6	15 7 0 28	RECEIVING TAIL No. Yandi YAC TD Lo Daniel Jackson 9 6 110 66 0 4 Bryce Williams 7 5 32 36 0 1	Rushing Touchdowns
tions-Attempts-Int Per Attempt	27-40-2	10-	33-3 Deion Burks Dyton Downing Payne Durtom	5 4 4	15 7 0 28 15 21 0 54 18 21 0 12 11 4 0 9	Daniel Jackson 9 6 110 66 0 4 Bryon Williams 7 5 32 34 0 1 Brevyn Spann-Ford 4 2 52 1.0 2 Michael Brown-Szephens 6 2 52 1.5 0 2	Austring Touchdowne Yards Gained Rushing Yards Lost Rushing NET YARDS PASSING
Per Completion	7.4	1	4.3 Payne Durtam	5 4	11 4 0 9 14 9 0 c	Brevyn Spann-Fond 6 2 52 31 0 2 Michael Brown-Stephens 6 3 52 25 0 2 Tony Potitis 1 1 4 4 0 1 Dylan Wright 2 0 0 0 0 1	IN NET YARDS PASSING Completions-Attempts
Touchdowns XFENSE YARDS	0	1	4.3 Tyrane Tracy Jr. 0 TJ Sheffeld 04 Paul Riteri 57 Devin Mackabee	10 6 5 4 5 4 6 4 6 2 1 1 2 1	15 7 0 28 15 21 0 14 18 21 0 12 14 0 9 0 5 10 4 0 12 14 19 0 5 5 10 18 0 0 12 13 19 0 0 12 13 18 0 0 12 13 18 0 0 13 5	Dylan Wight 2 0 0 0 1 Totalu 21 18 257 152 0 6	Average Per Attempt 44 Average Per Completi
NetRol YARDS Brow plays I Gain Per Play Number-Lost	199 67 54 1-1		17 Devin Mackabee 12 Kabe Lewis 1-0	2 1		man as as as / 152 0 0	
i Gain Her Hay Number-Lost	5.4		-O	1 1 Totals: 40 27 1	99 72 0 28		TOTAL OFFENSE YA
(ARDS	4-55 5-233	3	215 Jack Assel	NG No. Yds #	vg Long In20 TB 1.6 54 1 2	PUNTING No. Yds Ang Long In20 Mark Crawford 5 215 42.0 46 1	Average Gain Per Pla
n Yards Per Punt de Per Punt	46.6	4	10 RETURNS	5 222 4 Totals: 5 223 4 Part Kic		Totals: 5 215 42.0 46 1	
0	1			Punt Kic No Yds Lg No Y	ik Lg No Yds Lg	No Yds Lg No Yds Lg No Yds	PUNTS-YARDS
di ida	2		Charlie Jones Delan Burks	0 0 0 1 2	0 20 0 0 0 0	Questin Redding 2 24 20 1 25 25 0 0 Jordan Howden 0 0 0 0 0 0 1 0 Tyler Nubin 0 0 0 0 0 0 1 0	Le PLINTS-YARDS Areage Yards Per PL Net Yards Per PLut Inside 20 50 50 50 50 50 50 50 50 50 5
h -YARDS	1		2 Lacob Wahlberg 2 Cam Allen	0 0 0 0	0 0 1 1 1 0 0 2 42 42 0 20 3 43 42	Tyter Nubin 0 0 0 0 0 0 1 0 Totalic 2 24 20 1 25 25 2 0	0 Inside 20 0 50+ Yards
YAROS • Yards Per Kickoff ds Per Kickoff	5-325 65.0	6	193	Totale 1 11 11 1 2	0 20 2 43 42	RELD GONLS Op Time Dist Result	Touchbacks Fair catch
ds Per Kickoff	42		4.3 RED G 41 Mitchel Forcan 2 Mitchel Forcan	1et 02:0 4th 04:5	43 GOOD 25 GOOD	Muthew Trickett 2nd 14:51 28 MISSE Muthew Trickett 2nd 10:22 45 GOOD	NICKOFF-YARDS
ch Yards	0			405 045 475 No. Yards 5 225	Avg TE OB 620 4 0	KICKOFFS No. Yards Ave TB C	
ch Yards. rns: Number-Yards-TD i Per Return	1-11-0 11.0	2:	24-0 Chris Van Eekenno 2.0 ALL-PUR	5 225 POSE Ruth Roy	65.0 4 0 6R PR IR Tatal	Dragan Keich 2 192 643 2 1 ALL-PURPOSE Ruth Roy KR PR IR To	
itumi: Number-Yds-TD i Per Return	1-20-0 20.0	15	25-0 Devis Mackabee 5.0 Charlie Jones	112 5	0 0 0 117	Daniel Jackson 0 110 0 0 0 11 Bace Williams 25 22 0 0 0 6	Part returns: Number-Y
ion: Number-Yds-TD istum: Number-Yds-TD	3-43-0	2	20 ALL-PLB 25-0 Devis Mackabee 50 Charle Jones 0-0 Dytan Downing 0-0 Delan Barks 0-0 FUMBLES	0 55 22 28 0 25	GR PR IR Tatal 0 0 0 117 0 11 0 66 0 0 0 40 20 0 0 55	ALL-PUBPOE Ruth Rov HS R R Consid-Locked 0 100 0 0 0 0 10 Bryce Williams 25 22 0 0 0 0 4 Brwyer Space-Ford 0 52 0 0 0 0 5 Michael Brwue-Staphene 0 52 0 0 0 5	Touchbacks Fair Clack Yards D Purt returns: Number Average Per Return Kickoff returns: Number
eturni: Number-Yds-TD ecus Yards			0-0 FUMBLES 0 Purdue - Devis Mod 138 Minnesuta - Tanner				a Average Par Return Interceptions: Number Fumble Returns: Numb Miscellaneous Yards Possession Time tst Quester Data
abartis: Namber-Yos-I D exas Yards on Time rter	32:22 07:43 08:04	23	Pardae - Devin Mod 138 Minnesota - Tanner 117	Morgan 1-0			Fumble Returns: Numb
inter	08:04						Miscellaneous Yards Possession Time
rter rter	06:53 09:42	05	107				1st Quarter 2nd Quarter
wn Corvensions	4-14	4	-12				2rd Quarter 4th Quarter
ever Conversions Scores-Chances Wris ak	00 33 23 13		-12 4 3 3				Third Deven Companying
ala.	1-3	1	13 13				Fourth-Down Conversion Red-Zone Scores-Char
Number-Yards	2-10		1.3 -1				Touchdowns
n wenkons de	0.0		H0				Field goals Sacks By: Number-Ya
is l'Turnover	2-2		3				PAT Kicks 2Pts Conversions
	PURDUE						Field Goals Points off Turnover
		Ast Total	Sacks-Yds TFL-Y	da FF FR-Yda I	nt-Yds BrUp B	ks QBH	Points of Turnover
	97 Semiki Fakasileki 5 0 Bryce Hamoton 7	3 B 0 7	0.0-0 2.0-4	0 0-0	0-0 0 0		
		3 6		0 0-0	0.0 0 0	0 0	
	58 Branson Deen 3 21 Sanous Kane 3 37 Jacob Wahlberg 2 30 Cam Allen 1	2 4	0.0-0 0.0-0 0.0-0 0.0-0 0.0-0 0.0-0	0 0-0	0-0 0 1 1-1 0 1 2-42 1 1		
	10 Can Alien 1 1 Resea Taylor 2	3 4	0.0-0 0.0-0	0 0-0	2-42 1 0 0-0 0 0		
	1 Rese Taylor 2 44 Kydras Jenkim 2 90 Lawrence Johnson 2	1 2	1.5-6 1.5-6	1 0-0	00 0		
	44 Feetheldemakh 3	1 1	0.0-0 0.0-0	0 00		0	
	50 Salahan Kpaka 2 96 Rhonda Syldor 1 17 Chris Jefferson 1 99 Jack Sallvan 0	0 2 1 2	0.0-0 0.0-0	0 00	00 0 0		
	17 Chris Jefferson 1	1 2	0.0-0 10-0 0.0-0 0.0-0 0.0-0 0.5-3	0 0.0	00 1 0		
		0 1	0.0-0 0.0-0	0 0-0	0-0 0 1	0	
	43 Kieren Douglas 0 35 Actorio Stevens 0	1 1	0.0-0 0.0-0	0 0-0	0-0 0 0	0	
	54 Ben Kreel 0	1 1	000 000	0 0.0	0-0 0	0	
	23 Cory Trice 0 Totals 34	0 0 24 58	2.0-0 0.0-0		0-0 2 0 2-42 6 0	0 0	
	MINNESOTA						
	Name Solo Terrell Smith 6 S5 Mariano Sori-Marin 3	Ast Total	Sacks-Yds TFL-Y	ds FF FR-Yds I	nt-Yds BrUp B		
	4 Terell Smith 6 55 Mariano Sori-Marin 3	4 7	0.0-0 1.0-1	0 0.0	0-0 2 0		
	14 Braslen Oliver 1	6 7 2 6	0.0-0 0.0-0	0 00	0-0 0 0	0	
	27 Tyler Nahin 4 23 Jondan Howden 3 92 Danny Striggow 3 1 Trill Cartar 2	1 5				0 0	
	23 Jordan Howden 3 92 Danny Striggow 3	1 4	0.00 0.00 1.0-2 1.0-2 1.0-1 1.0-1	0 0-0	0-0 0		
	1 Trill Carter 2 45 Cody Lindenberg 2	2 4	10-1 10-1	0 0-0	00 0 0		
	22 Kyler Baush 1	3 4	0.0-0 0.0-0	0 0-0	0-0 0 1		
	22 Ryan Stapp 3 8 Thomas Rush 2	0 3	0.0-0 0.0-0		00 0	0	
	8 Thomas Ruth 2 7 Bearle Bahop 1 2 Gage Keys 0 11 Michael Dison 1	2 3	00-0 00-0 00-0 00-0 00-0 00-0	0 0-0	00 1 0	0 0	
	2 Gage Keys 0 11 Michael Dison 1	1 2	0.0-0 0.0-0	0 0-0	00 0 0		
	12 Darlus Green 1	0 1	0.0-0 0.0-0	0 0-0			
		0 1	0.0-0 0.0-0		0.0 0 1	0	
	5 Dylan Wright 1 17 Jah Joyner 0 97 Jalen Logan-Redding 0	0 1	0.0-0 0.0-0	0 00	00 0 0		

#24/RV Illinois 26, RV/RV Minnesota 14



Scoring Summary report Minnesota vs Illinois (Oct 15, 2022) Minnesota (4-2, 1-2) vs Illinois (6-1, 3-1) Date: Oct 15, 2022 Site: Champaign, Illinois Stadium: Memorial Stadium Attendance: 45683 QUARTERS
 SJAMARY

 Intel: Scoling Play

 Intel: Scoling Play V-H -10 7-13 4-13 14-20 14-23 14-26 RL Mohamed Ibra Tanner Morgan TEAM Actan Kalakm
 15
 129
 2
 127
 1
 64
 8.5

 6
 27
 4
 23
 1
 9
 3.8

 1
 0
 2
 2
 0
 0
 2.0

 2
 4
 10
 4
 0
 4
 20

 2
 4
 10
 4
 0
 4
 40

 24
 160
 18
 142
 2
 24
 59
 C-M Yds 25-32-0 252 RE Drevyt Spann Depiel Jackers Moham Michael Dylar V Rigoe I 4161 40.2 35.2 No. Yok Avg Long In20 TB 4 167 802 44 1 1 In 4 161 802 44 1 1 Mark Crowfor Hugh
 Punt
 Kickoff
 Insecopt

 No
 Yds
 Lg
 No
 Yds
 Lg
 No
 Yds
 Lg

 0
 0
 0
 5
 151
 60
 0
 0
 0
 0
 0
 0
 0
 0
 0
 0
 0
 0
 0
 0
 0
 0
 0
 0
 0
 0
 0
 0
 0
 0
 0
 0
 0
 0
 0
 0
 0
 0
 0
 0
 0
 0
 0
 0
 0
 0
 0
 0
 0
 0
 0
 0
 0
 0
 0
 0
 0
 0
 0
 0
 0
 0
 0
 0
 0
 0
 0
 0
 0
 0
 0
 0
 0
 0
 0
 0
 0
 0
 0
 0
 0
 0
 0
 0
 0
 0
 0
 0
 0
 0
 0
 < Quertin Red Delik LeCapi 0.0
6-160-0
28.0
0-0-0
0
19:56
05:55
02:43
2.7
1 18.0 No. Yards Avg TB OB 2 190 63.3 2 0 Denses Karl 0 40:04 09:38 10:04 09:05 11:17 6-17 4-4 5-5
 Rush
 Rov
 KR
 PR
 IR
 Total

 0
 0
 151
 0
 0
 151


 127
 2
 0
 0
 0
 128

 0
 22
 0
 0
 0
 32

 23
 0
 0
 0
 0
 23
 ALL-PUR Cuertin Redding Mohamad Ibshim Brevyn Spann-Foot Tanner Morgan PUMELS Minneutta - None Illinois - None 0 42 0 0 0 220 0 58 0 0 0 58 0 55 0 0 0 55 45 2-14 2-2 0-0 4-4 0 0 # Name 17 Gabe Ji 49 Seth Gr 20 Sydney 4 Jer/Zha 8 Tarique 6 Tenuro 0-0 1-0 0-0 0-0 0-0 0-0 0-0

42 Michael Marche 34 Ryan Meed 48 Bryce Barres

Minnesota at Penn State // Oct. 22, 2022



GOVERNOR'S VICTORY BELL Minnesota vs. Penn State

Like Floyd of Rosedale, Minnesota's fourth and most recent traditional game trophy was founded by a pair of state governors.

Then-acting Governor Mark Singel of Pennsylvania and former Governor Arne Carlson of Minnesota established the Governor's Victory Bell on Sept. 4, 1993, the date of the first Minnesota-Penn State game. The contest, which took place at Beaver Stadium on the Penn State campus, marked the first game between the two teams and also signified the inaugural Big Ten game for the Nittany Lions.

"As the Nittany Lions' initial conference opponent, Minnesota always will occupy a special place in Penn State football history, and we think it is appropriate to mark the occasion in this distinctive fashion," said Singel in 1993. "Governor Robert Casey was an early supporter of Penn State's move to the Big Ten Conference, and I know he looks forward to future conference games involving the Nittany Lions."

"Big Ten athletics has been a tremendously positive experience in the life of our state," said Carlson. "Minnesota's matchup against Penn State is a historic welcome to a school that will further enrich that experience for all of us. This trophy marks a very special occasion, and will allow us to remember it for years to come."

An artists' conception of the Governor's Victory Bell was presented by Singel and Carlson prior to the kickoff of that 1993 game, which Penn State won 38-20. The design of the trophy

is a brass bell bearing a medallion of the Big Ten Conference, suspended from a wooden frame. At the top of the frame is a plaque which features the state seals of Minnesota and Pennsylvania, along with the following inscription:

Governor's Victory Bell

Presented annually to the winner of the Penn State-Minnesota football game Established September 4, 1993 Governor Robert Casey, Pennsylvania Governor Arne Carlson, Minnesota

At the bottom of the base, the Minnesota and Penn State athletics logos appear, along with individual brass plates for inscription of the scores of the games between the two teams. After a two year hiatus between 1995-96, the battle for the Governor's Victory Bell returned in 1997 when Penn State earned a hard-fought 16-15 victory at Beaver Stadium. The 1998 game returned to the Metrodome for only the second time in the short history of the Bell, where the Nittany Lions earned a 27-17 win. Minnesota took the Victory Bell home for the first time in 1999 when the Golden Gophers scored a historic 24-23 upset against the second-ranked Nittany Lions at Beaver Stadium. In 2000, the Golden Gophers were again victorious, winning 25-16 at the Metrodome.

The Nittany Lions and Golden Gophers didn't meet in 2001 and 2002 and when the series renewed in 2003, the Gophers earned the right to keep the Bell with a 20-14 win in Happy Valley. Penn State claimed the bell for the first time in six years with their 44-14 win against Minnesota in 2005 and retained it with a 28-27 overtime win against the Gophers in the Metrodome in 2006. After a two-year hiatus, the series resumed in 2009 with a 20-0 Penn State victory in Happy Valley. A 33-21 win for Penn State at TCF Bank Stadium in 2010 gave the Nittany Lions four straight wins in the series. Minnesota reclaimed the Bell in 2013 with a 24-10 home win. The teams did not play in 2014 or 2015. In 2016, Penn State won 29-26 in Happy Valley overtime to secure the Bell. The No. 13 Gophers beat No. 5 Penn State 31-26 on Nov. 9, 2019 to earn back the Bell - the win was Minnesota's first home victory against a top-five team since it beat No. 1 Michigan 16-0 - to win the Little Brown Jug - in 1977.

The addition of the Governor's Victory Bell to the Golden Gophers' list of traditional trophy games means that Minnesota has four active "trophy" rivalries on its schedule, more than any other college football program in the country.



PENN	I STAT	E (9)					
1993	1998	2009					
1994	2005	2010					
1997	2006	2016					
MINNESOTA (6)							
1999	2004						
2000	2013						
2003	2019						