

SCORE BY QUARTERS

| Team | 1st | 2nd | 3rd | 4th | Total |
|----------|-----|-----|-----|-----|-------|
| Penn St. | 14 | 3 | 3 | 0 | 20 |
| Iowa | 3 | 7 | 3 | 10 | 23 |

SCORING SUMMARY

| Qtr | Time | Scoring Play | V-H |
|-----|-------|--|-------|
| 1st | 11:08 | IOW - #10 C.Shudak 34 yd FG, 48, 01:26 | 0-3 |
| 1st | 08:37 | PSU - #21 N.Cain 2 yd rush (#98 J.Stout kick), 9-75, 02:31 | 7-3 |
| 1st | 03:21 | PSU - #14 S.Clifford 4 yd rush (#98 J.Stout kick), 4-39, 01:23 | 14-3 |
| 2nd | 12:31 | PSU - #98 J.Stout 32 yd FG, 14-66, 03:25 | 17-3 |
| 2nd | 07:08 | IOW - #16 C.Jones 9 yd pass from #7 S.Petras (#10 C.Shudak kick), 11-75, 05:23 | 17-10 |
| 3rd | 06:40 | PSU - #98 J.Stout 44 yd FG, 11-42, 03:19 | 20-10 |
| 3rd | 01:36 | IOW - #10 C.Shudak 48 yd FG, 10-45, 05:04 | 20-13 |
| 4th | 08:08 | IOW - #10 C.Shudak 36 yd FG, 6-32, 02:27 | 20-16 |
| 4th | 06:26 | IOW - #89 N.Ragaini 44 yd pass from #7 S.Petras (#10 C.Shudak kick), 1-44, 00:09 | 20-23 |

TIME DETAILS

Kickoff time: 03:05 PM End of Game: 06:44 PM Total elapsed: 03:39

OFFICIALS

Referee: John O'Neill Umpire: Brad Hudak Linesman: Kris Van Meter Line judge: Vincent Winters Back judge: Michael Elliott Field judge: Gary Powers Side judge: LaShell Nelson Center judge: Greg Blum Replay Official: Thomas Kissinger

WEATHER

Weather: Cloudy 82 F Wind: South East 12 mph





| FULL GAME | PSU | IOW |
|--------------------------------|---------|---------|
| FIRST DOWNS | 18 | 18 |
| Rushing | 6 | 8 |
| Passing | 11 | 9 |
| Penalty | 1 | 1 |
| NET YARDS RUSHING | 107 | 110 |
| Rushing Attempts | 33 | 45 |
| Average Per Rush | 3.2 | 2.4 |
| Rushing Touchdowns | 2 | 0 |
| Yards Gained Rushing | 127 | 156 |
| Yards Lost Rushing | 20 | 46 |
| NET YARDS PASSING | 180 | 195 |
| Completions-Attempts-Int | 22-46-4 | 17-31-1 |
| Average Per Attempt | 3.9 | 6.3 |
| Average Per Completion | 8.2 | 11.5 |
| Passing Touchdowns | 0 | 2 |
| TOTAL OFFENSE YARDS | 287 | 305 |
| Total offense plays | 79 | 76 |
| Average Gain Per Play | 3.6 | 4.0 |
| Fumbles: Number-Lost | 1-0 | 0-0 |
| Penalties: Number-Yards | 10-59 | 4-42 |
| PUNTS-YARDS | 5-252 | 9-398 |
| Average Yards Per Punt | 50.4 | 44.2 |
| Net Yards Per Punt | 51.4 | 41.9 |
| Inside 20 | 2 | 6 |
| 50+ Yards | 3 | 1 |
| Touchbacks | 0 | 1 |
| Fair catch | 2 | 4 |
| KICKOFF-YARDS | 5-325 | 6-383 |
| Average Yards Per Kickoff | 65.0 | 63.8 |
| Net Yards Per Kickoff | 40 | 40 |
| Touchbacks | 5 | 4 |
| Fair Catch Yards | 0 | 43 |
| Punt returns: Number-Yards-TD | 1-1-0 | 2-2-0 |
| Average Per Return | 1.0 | 1.0 |
| Kickoff returns: Number-Yds-TD | 0-0-0 | 0-0-0 |
| Average Per Return | 0.0 | 0.0 |
| Interceptions: Number-Yds-TD | 12-0 | 4-0-0 |
| Fumble Returns: Number-Yds-TD | 0-0-0 | 0-0-0 |
| Miscellaneous Yards | 0 | 0 |
| Possession Time | 23:59 | 35:52 |
| 1st Quarter | 06:19 | 08:38 |
| 2nd Quarter | 05:03 | 09:52 |
| 3rd Quarter | 05:52 | 09:07 |
| 4th Quarter | 06:45 | 08:15 |
| Third-Down Conversions | 5-16 | 7-19 |
| Fourth-Down Conversions | 0-3 | 0-0 |
| Red-Zone Scores-Chances | 4-4 | 3-4 |
| Touchdowns | 2-4 | 1-4 |
| Field goals | 2-4 | 2-4 |
| Sacks By: Number-Yards | 3-19 | 1-11 |
| PAT Kicks | 2-2 | 2-2 |
| Field Goals | 2-2 | 3-3 |
| Points off Turnover | 7 | 3 |





FULL GAME

PENN ST.

| RUSHING | No. | Gain | Loss | Net | TD | Lg | Avg |
|------------------|-----|------|------|-----|----|----|------|
| Sean Clifford | 3 | 36 | 0 | 36 | 1 | 22 | 12.0 |
| Keyvone Lee | 10 | 30 | 0 | 30 | 0 | 6 | 3.0 |
| Ta'Quan Roberson | 10 | 42 | 15 | 27 | 0 | 10 | 2.7 |
| Noah Cain | 8 | 18 | 3 | 15 | 1 | 3 | 1.9 |
| Devyn Ford | 1 | 1 | 0 | 1 | 0 | 1 | 1.0 |
| TEAM | 1 | 0 | 2 | -2 | 0 | 0 | -2.0 |
| Totals: | 33 | 127 | 20 | 107 | 2 | 22 | 3.2 |

| PASSING | | | C-A | -I | Yds | TD | Lo | ong | Sack |
|-----------------------|---------|------|------|-----------|-------|-----|----|-------|-------|
| Sean Clifford | | | 15-2 | 5-2 | 146 | 0 | | 30 | 0 |
| Ta'Quan Roberson | | | 7-21 | 7-21-2 | | 0 | | 12 | 1 |
| | Tot | als: | 22-4 | 6-4 | 180 | 0 | ; | 30 | 1 |
| RECEIVING | | | TAR | No. | Yard | s Y | AC | TD | Long |
| Jahan Dotson | | | 17 | 8 | 48 | 3 | 39 | 0 | 12 |
| KeAndre Lambert-Smith | | | 7 | 5 | 61 | 2 | 21 | 0 | 30 |
| Parker Washington | | | 5 | 3 | 26 | | 5 | 0 | 16 |
| Cam Sullivan-Brown | | | 5 | 2 | 16 | | 4 | 0 | 12 |
| Brenton Strange | | | 7 | 1 | 15 | - | 15 | 0 | 15 |
| Noah Cain | | | 2 | 1 | 9 | - | 0 | 0 | 9 |
| Devyn Ford | | | 1 | 1 | 3 | | 2 | 0 | 3 |
| Keyvone Lee | | | 1 | 1 | 2 | | 0 | 0 | 2 |
| Theo Johnson | | | 1 | 0 | 0 | | 0 | 0 | 0 |
| | Tot | als: | 46 | 22 | 180 |) 9 | 96 | 0 | 30 |
| PUNTING | | | No. | Yds | Avg | Lo | ng | In20 |) ТВ |
| Jordan Stout | | | 5 | 252 | 50.4 | . 5 | 8 | 2 | 0 |
| | Tot | als: | 5 | 252 | 50.4 | 5 | 8 | 2 | 0 |
| RETURNS | RETURNS | | t | | Kicko | ff | | Inter | cept |
| | No | Yds | s Lg | No | Yds | Lg | No | b Yo | ls Lg |
| Jahan Dotson | 1 | 1 | 1 | 0 | 0 | 0 | 0 | C | 0 |
| Jaquan Brisker | 0 | 0 | 0 | 0 | 0 | 0 | 1 | -2 | 2 0 |
| Totals: | 1 | 1 | 1 | 0 | 0 | 0 | 1 | -2 | 2 0 |

| FIELD GOALS | Qtr | Time | Dist | Result |
|--------------|-----|-------|------|--------|
| Jordan Stout | 2nd | 12:31 | 32 | GOOD |
| Jordan Stout | 3rd | 06:40 | 44 | GOOD |
| | | | | |

| KICKOFFS | No. | Yard | s | Avg | тв | OB |
|-----------------------|------|------|----|------|----|-------|
| Jordan Stout | 5 | 325 | | 65.0 | 5 | 0 |
| ALL-PURPOSE | Rush | Rcv | KR | PR | IR | Total |
| KeAndre Lambert-Smith | 0 | 61 | 0 | 0 | 0 | 61 |
| Jahan Dotson | 0 | 48 | 0 | 1 | 0 | 49 |
| Sean Clifford | 36 | 0 | 0 | 0 | 0 | 36 |
| Keyvone Lee | 30 | 2 | 0 | 0 | 0 | 32 |
| FUMBLES | | | | | | |

FUMBLES Penn St. - Ta'Quan Roberson 1-0

Iowa - None

IOWA

| RUSHING | | No. | Gain | Loss | Net | TD | Lg | Avg |
|--------------------|---------|-----|-------|------|-----|-----|----|------|
| Tyler Goodson | | 25 | 103 | 15 | 88 | 0 | 20 | 3.5 |
| Ivory Kelly-Martin | | 5 | 15 | 0 | 15 | 0 | 7 | 3.0 |
| Charlie Jones | | 2 | 14 | 0 | 14 | 0 | 7 | 7.0 |
| Monte Pottebaum | | 1 | 8 | 0 | 8 | 0 | 8 | 8.0 |
| Tyrone Tracy Jr. | | 1 | 3 | 0 | 3 | 0 | 3 | 3.0 |
| TEAM | | 3 | 0 | 8 | -8 | 0 | 0 | -2.7 |
| Spencer Petras | | 8 | 13 | 23 | -10 | 0 | 4 | -1.2 |
| | Totals: | 45 | 156 | 46 | 110 | 0 | 20 | 2.4 |
| PASSING | · | С | -A-I | Yds | TD | Lon | g | Sack |
| Spencer Petras | | 17 | -31-1 | 195 | 2 | 44 | | 3 |
| | Totals: | 17 | -31-1 | 195 | 2 | 44 | | 3 |

| RECEIVING | | | TAR | No. | Yards | YA | C | TD | Long |
|---------------------------------|-----|------|---------|-------|---------|------|----|----------|----------|
| Nico Ragaini | | | 7 | 4 | 73 | 3 | 4 | 1 | 44 |
| Charlie Jones | | | 4 | 3 | 13 | 1 | 1 | 1 | 9 |
| Keagan Johnson | | | 2 | 2 | 45 | 3 | 6 | 0 | 42 |
| Luke Lachey | | | 3 | 2 | 25 | 8 | 3 | 0 | 14 |
| Tyler Goodson | | | 4 | 2 | 16 | 1 | 1 | 0 | 8 |
| Arland Bruce IV | | | 3 | 2 | 11 | 1 | 1 | 0 | 11 |
| Sam LaPorta | | | 3 | 1 | 8 | C |) | 0 | 8 |
| Tyrone Tracy Jr. | | | 4 | 1 | 4 | 1 | | 0 | 4 |
| Ivory Kelly-Martin | | | 1 | 0 | 0 | C |) | 0 | 0 |
| | Tot | als: | 31 | 17 | 195 | 11 | 2 | 2 | 44 |
| PUNTING | | | No. | Yds | Avg | Lor | ng | In20 |) ТВ |
| Tory Taylor | | | 9 | 398 | 44.2 | 53 | 3 | 6 | 1 |
| | Tot | als: | 9 | 398 | 44.2 | 53 | 3 | 6 | 1 |
| RETURNS | | Pun | t | H | Kickoff | | | Inter | cept |
| | No | Yds | s Lg | No | Yds | Lg | No | y Yd | ls Lg |
| Charlie Jones | 2 | 2 | 2 | 0 | 0 | 0 | 0 | C | 0 |
| Jestin Jacobs | 0 | 0 | 0 | 0 | 0 | 0 | 1 | 0 | 0 |
| Jack Koerner | 0 | 0 | 0 | 0 | 0 | 0 | 1 | C | 0 |
| Riley Moss | 0 | 0 | 0 | 0 | 0 | 0 | 1 | 0 | 0 |
| Matt Hankins | 0 | 0 | 0 | 0 | 0 | 0 | 1 | 0 | 0 |
| Totals: | 2 | 2 | 2 | 0 | 0 | 0 | 4 | 0 | |
| FIELD GOALS | | | Qtr | Т | ime | Dis | st | R | esult |
| Caleb Shudak | | | 1st | 1 | 1:08 | 34 | ł | | OOD |
| Caleb Shudak | | | 3rd | 0 | 1:36 | 48 | 3 | | OOD |
| Caleb Shudak | | | 4th | 08 | 8:08 | 36 | 6 | G | OOD |
| KICKOFFS | | | No. | | rds | Avg | | тв | OB |
| Caleb Shudak | | | 6 | - | 83 | 63.8 | | 4 | 0 |
| ALL-PURPOSE | | | Rush | Rc | v KR | PF | 2 | IR | Total |
| Tyler Goodson | | | 88 | 16 | 6 0 | 0 | | 0 | 104 |
| Nico Ragaini | | | 0 | 73 | _ | 0 | | 0 | 73 |
| | | | · · | 1 4 - | | | | <u> </u> | 4 - |
| Keagan Johnson Charlie Jones | | | 0 14 | 45 | - | 0 | _ | 0 0 | 45 29 |





FULL GAME PENN ST.

| # | Name | Solo | Ast | Total | Sacks-Yds | TFL-Yds | FF | FR-Yds | Int-Yds | BrUp | Blks | QBH |
|-----|---------------------|------|-----|-------|-----------|---------|----|--------|---------|------|------|-----|
| 13 | Ellis Brooks | 8 | 6 | 14 | 0.0-0 | 0.0-0 | 0 | 0-0 | 0-0 | 0 | 0 | 0 |
| 1 | Jaquan Brisker | 7 | 2 | 9 | 0.0-0 | 0.5-0 | 0 | 0-0 | 12 | 1 | 0 | 0 |
| 17 | Arnold Ebiketie | 5 | 4 | 9 | 1.0-9 | 3.5-15 | 0 | 0-0 | 0-0 | 0 | 0 | 0 |
| 16 | Ji'Ayir Brown | 5 | 0 | 5 | 0.0-0 | 0.0-0 | 0 | 0-0 | 0-0 | 0 | 0 | 0 |
| 40 | Jesse Luketa | 4 | 1 | 5 | 0.0-0 | 2.5-6 | 0 | 0-0 | 0-0 | 0 | 0 | 2 |
| 12 | Brandon Smith | 3 | 2 | 5 | 0.0-0 | 0.0-0 | 0 | 0-0 | 0-0 | 0 | 0 | 0 |
| 23 | Curtis Jacobs | 3 | 1 | 4 | 1.0-2 | 2.0-4 | 0 | 0-0 | 0-0 | 0 | 0 | 1 |
| 9 | Joey Porter Jr. | 3 | 0 | 3 | 0.0-0 | 0.0-0 | 0 | 0-0 | 0-0 | 1 | 0 | 0 |
| 5 | Tariq Castro-Fields | 2 | 1 | 3 | 0.0-0 | 0.0-0 | 0 | 0-0 | 0-0 | 0 | 0 | 0 |
| 46 | Nick Tarburton | 2 | 0 | 2 | 0.0-0 | 0.0-0 | 0 | 0-0 | 0-0 | 0 | 0 | 1 |
| 25 | Daequan Hardy | 2 | 0 | 2 | 1.0-8 | 2.0-12 | 0 | 0-0 | 0-0 | 0 | 0 | 0 |
| 54 | Derrick Tangelo | 1 | 1 | 2 | 0.0-0 | 0.5-1 | 0 | 0-0 | 0-0 | 0 | 0 | 0 |
| 91 | Dvon Ellies | 1 | 0 | 1 | 0.0-0 | 0.0-0 | 0 | 0-0 | 0-0 | 0 | 0 | 1 |
| 14 | A.J. Lytton | 1 | 0 | 1 | 0.0-0 | 0.0-0 | 0 | 0-0 | 0-0 | 0 | 0 | 0 |
| 0 | Jonathan Sutherland | 0 | 0 | 0 | 0.0-0 | 0.0-0 | 0 | 0-0 | 0-0 | 1 | 0 | 0 |
| 99 | Coziah Izzard | 0 | 0 | 0 | 0.0-0 | 0.0-0 | 0 | 0-0 | 0-0 | 0 | 0 | 1 |
| | Totals | 47 | 18 | 65 | 3.0-19 | 11.0-38 | 0 | 0-0 | 12 | 3 | 0 | 6 |
| IOW | Α | | | | | | | | | | | |
| # | Name | Solo | Ast | Total | Sacks-Yds | TFL-Yds | FF | FR-Yds | Int-Yds | BrUp | Blks | QBH |
| 31 | Jack Campbell | 7 | 2 | 9 | 0.0-0 | 0.0-0 | 0 | 0-0 | 0-0 | 0 | 0 | 1 |
| 28 | Jack Koerner | 4 | 3 | 7 | 0.0-0 | 0.0-0 | 0 | 0-0 | 1-0 | 0 | 0 | 0 |
| 85 | Logan Lee | 3 | 4 | 7 | 0.0-0 | 0.5-1 | 0 | 0-0 | 0-0 | 0 | 0 | 0 |
| 8 | Matt Hankins | 3 | 2 | 5 | 0.0-0 | 0.0-0 | 0 | 0-0 | 1-0 | 0 | 0 | 0 |
| 44 | Seth Benson | 3 | 2 | 5 | 0.0-0 | 0.0-0 | 0 | 0-0 | 0-0 | 0 | 0 | 2 |

| 85 | Logan Lee | | 3 | 4 | 7 | 0.0-0 | 0.5-1 | 0 | 0-0 | 0-0 | 0 | 0 | 0 |
|----|---------------------|------|----|----|----|--------|--------|---|-----|-----|---|---|---|
| 8 | Matt Hankins | | 3 | 2 | 5 | 0.0-0 | 0.0-0 | 0 | 0-0 | 1-0 | 0 | 0 | 0 |
| 44 | Seth Benson | | 3 | 2 | 5 | 0.0-0 | 0.0-0 | 0 | 0-0 | 0-0 | 0 | 0 | 2 |
| 4 | Dane Belton | | 2 | 3 | 5 | 0.0-0 | 0.5-2 | 0 | 0-0 | 0-0 | 0 | 0 | 2 |
| 97 | Zach VanValkenburg | | 1 | 4 | 5 | 0.0-0 | 0.0-0 | 0 | 0-0 | 0-0 | 0 | 0 | 1 |
| 13 | Joe Evans | | 2 | 2 | 4 | 0.0-0 | 0.0-0 | 0 | 0-0 | 0-0 | 0 | 0 | 1 |
| 99 | Noah Shannon | | 0 | 4 | 4 | 0.0-0 | 0.0-0 | 0 | 0-0 | 0-0 | 0 | 0 | 0 |
| 26 | Kaevon Merriweather | | 2 | 1 | 3 | 0.0-0 | 0.0-0 | 0 | 0-0 | 0-0 | 1 | 0 | 0 |
| 5 | Jestin Jacobs | | 2 | 1 | 3 | 0.0-0 | 0.0-0 | 0 | 0-0 | 1-0 | 0 | 0 | 0 |
| 94 | Yahya Black | | 1 | 2 | 3 | 0.0-0 | 0.0-0 | 0 | 0-0 | 0-0 | 0 | 0 | 0 |
| 45 | Deontae Craig | | 1 | 1 | 2 | 1.0-11 | 1.0-11 | 0 | 0-0 | 0-0 | 0 | 0 | 0 |
| 92 | John Waggoner | | 0 | 2 | 2 | 0.0-0 | 0.0-0 | 0 | 0-0 | 0-0 | 0 | 0 | 0 |
| 6 | Keagan Johnson | | 1 | 0 | 1 | 0.0-0 | 0.0-0 | 0 | 0-0 | 0-0 | 0 | 0 | 0 |
| 33 | Riley Moss | | 1 | 0 | 1 | 0.0-0 | 0.0-0 | 0 | 0-0 | 1-0 | 0 | 0 | 0 |
| 91 | Lukas Van Ness | | 0 | 1 | 1 | 0.0-0 | 0.0-0 | 0 | 0-0 | 0-0 | 0 | 0 | 0 |
| 10 | Arland Bruce IV | | 0 | 1 | 1 | 0.0-0 | 0.0-0 | 0 | 0-0 | 0-0 | 0 | 0 | 0 |
| 37 | Kyler Fisher | | 0 | 1 | 1 | 0.0-0 | 0.0-0 | 0 | 0-0 | 0-0 | 0 | 0 | 0 |
| 22 | Terry Roberts | | 0 | 0 | 0 | 0.0-0 | 0.0-0 | 0 | 0-0 | 0-0 | 1 | 0 | 0 |
| | То | tals | 33 | 36 | 69 | 1.0-11 | 2.0-14 | 0 | 0-0 | 4-0 | 2 | 0 | 7 |





PENN ST.

| | | | Drive S | Started | | | Driv | ve Ended | | Consu | ımed |
|-------------|-------------|-------|---------|---------|--------|-------|-------|----------|--------------|----------|-------|
| Team | Qtr | Spot | Time | Obta | ained | Spot | Time | | How lost | PI - Yds | TOP |
| PSU | 1st | PSU02 | 12:39 | P | unt | PSU02 | 12:34 | | Interception | 1 - 0 | 00:05 |
| PSU | | PSU25 | 11:08 | Kic | koff | IOW00 | 08:37 | + | TOUCHDOWN | 9 - 75 | 02:31 |
| PSU | | PSU29 | 07:00 | P | unt | IOW43 | 05:33 | | Interception | 6 - 28 | 01:27 |
| PSU | | IOW39 | 04:44 | Interc | eption | IOW00 | 03:21 | + | TOUCHDOWN | 4 - 39 | 01:23 |
| PSU | | PSU20 | 00:56 | P | unt | IOW14 | 12:31 | | *FIELD GOAL | 14 - 66 | 03:25 |
| PSU | 2nd | PSU25 | 07:08 | Kic | koff | PSU09 | 05:46 | | Punt | 316 | 01:22 |
| PSU | | PSU03 | 02:11 | P | unt | PSU08 | 01:31 | | Interception | 2 - 5 | 00:40 |
| PSU | | PSU12 | 00:37 | P | unt | | | | | 38 | 00:00 |
| PSU | 3rd | PSU25 | 15:00 | Kic | koff | PSU30 | 13:55 | | Punt | 3 - 5 | 01:05 |
| PSU | | PSU32 | 09:59 | P | unt | IOW26 | 06:40 | | *FIELD GOAL | 11 - 42 | 03:19 |
| PSU | | PSU25 | 01:36 | Kic | koff | PSU30 | 00:08 | | Punt | 3 - 5 | 01:28 |
| PSU | 4th | PSU01 | 11:58 | P | unt | PSU04 | 10:35 | | Punt | 3 - 3 | 01:23 |
| PSU | | PSU25 | 08:08 | Kic | koff | PSU06 | 06:35 | | Punt | 319 | 01:33 |
| PSU | | PSU25 | 06:26 | Kic | koff | IOW45 | 03:39 | | Downs | 8 - 30 | 02:47 |
| PSU | | PSU08 | 02:38 | P | unt | PSU08 | 02:13 | | Interception | 4 - 0 | 00:25 |
| PSU | | PSU08 | 00:39 | P | unt | PSU11 | 00:02 | | Downs | 4 - 3 | 00:37 |
| Penn St. | | | | Q1 | Q2 | Q3 | | Q4 | H1 | H2 | Total |
| Time of pos | ssession | | | 06:19 | 05:03 | 05:52 | | 06:45 | 11:22 | 12:37 | 23:59 |
| 3rd down co | onversions | | | 5-6 | 0-2 | 0-3 | | 0-5 | 5-8 | 0-8 | 5-16 |
| Average fie | ld position | | | PSU27 | PSU13 | PSU27 | F | PSU13 | PSU22 | PSU19 | PSU20 |
| 4th down co | • | | | 0-0 | 0-0 | 0-0 | | 0-3 | 0-0 | 0-3 | 0-3 |

IOWA

4th down conversions

| Drive Started | | | | | | Dri | ive Ende | d | Consumed | | | |
|---------------|--------------|-------|-------|---------|--------|-------|----------|-------|--------------|----------|-------|--|
| Team | Qtr | Spot | Time | Obta | ined | Spot | Time | | How lost | PI - Yds | TOP | |
| IOW | 1st | IOW25 | 15:00 | Kicl | coff | PSU49 | 12:39 | | Punt | 7 - 26 | 02:21 | |
| IOW | | PSU08 | 12:34 | Interce | eption | PSU16 | 11:08 | | *FIELD GOAL | 48 | 01:26 | |
| IOW | | IOW25 | 08:37 | Kicl | coff | IOW22 | 07:00 | | Punt | 33 | 01:37 | |
| IOW | | IOW20 | 05:33 | Interce | eption | IOW24 | 04:44 | | Interception | 2 - 4 | 00:49 | |
| IOW | | IOW25 | 03:21 | Kicl | coff | PSU45 | 00:56 | | Punt | 6 - 30 | 02:25 | |
| IOW | 2nd | IOW25 | 12:31 | Kicl | coff | PSU00 | 07:08 | | *TOUCHDOWN | 11 - 75 | 05:23 | |
| IOW | | IOW36 | 05:46 | Pu | nt | PSU42 | 02:11 | | Punt | 6 - 22 | 03:35 | |
| IOW | | IOW45 | 01:31 | Interce | eption | PSU47 | 00:37 | | Punt | 3 - 8 | 00:54 | |
| IOW | 3rd | IOW07 | 13:55 | Pu | nt | IOW22 | 09:59 | | Punt | 6 - 15 | 03:56 | |
| IOW | | IOW25 | 06:40 | Kicl | coff | PSU30 | 01:36 | | *FIELD GOAL | 10 - 45 | 05:04 | |
| IOW | | IOW15 | 00:08 | Pu | nt | IOW46 | 11:58 | | Punt | 7 - 31 | 03:10 | |
| IOW | 4th | PSU50 | 10:35 | Pu | nt | PSU18 | 08:08 | | *FIELD GOAL | 6 - 32 | 02:27 | |
| IOW | | PSU44 | 06:35 | Pu | nt | PSU00 | 06:26 | | *TOUCHDOWN | 1 - 44 | 00:09 | |
| IOW | | IOW45 | 03:39 | Dov | vns | IOW48 | 02:38 | | Punt | 3 - 3 | 01:01 | |
| IOW | | PSU40 | 02:13 | Interce | eption | PSU47 | 00:39 | | Punt | 37 | 01:34 | |
| IOW | | PSU11 | 00:02 | Dov | vns | PSU13 | 00:00 | | End of half | 12 | 00:02 | |
| Iowa | | | | Q1 | Q2 | Q3 | | Q4 | H1 | H2 | Total | |
| Time of po | ossession | | | 08:38 | 09:52 | 09:07 | | 08:15 | 18:30 | 17:22 | 35:52 | |
| 3rd down o | conversions | | | 1-5 | 3-5 | 3-6 | | 0-3 | 4-10 | 3-9 | 7-19 | |
| Average fi | eld position | | | IOW37 | IOW35 | IOW16 | | PSU40 | IOW37 | IOW43 | IOW40 | |



0-0

0-0

0-0

0-0

0-0

0-0

0-0



| | | | Drive Sta | rted | | Drive I | Ended | Consumed | | |
|------|-----|-------|-----------|--------------|-------|---------|-------------------|----------|-------|--|
| Team | Qtr | Spot | Time | Obtained | Spot | Time | How lost | PI - Yds | TOP | |
| IOW | 1st | IOW25 | 15:00 | Kickoff | PSU49 | 12:39 | Punt | 7 - 26 | 02:21 | |
| PSU | | PSU02 | 12:39 | Punt | PSU02 | 12:34 | Interception | 1 - 0 | 00:05 | |
| IOW | | PSU08 | 12:34 | Interception | PSU16 | 11:08 | *FIELD GOAL | 48 | 01:26 | |
| PSU | | PSU25 | 11:08 | Kickoff | IOW00 | 08:37 | *TOUCHDOWN | 9 - 75 | 02:31 | |
| IOW | | IOW25 | 08:37 | Kickoff | IOW22 | 07:00 | Punt | 33 | 01:37 | |
| PSU | | PSU29 | 07:00 | Punt | IOW43 | 05:33 | Interception | 6 - 28 | 01:27 | |
| IOW | | IOW20 | 05:33 | Interception | IOW24 | 04:44 | Interception | 2 - 4 | 00:49 | |
| PSU | | IOW39 | 04:44 | Interception | IOW00 | 03:21 | *TOUCHDOWN | 4 - 39 | 01:23 | |
| IOW | | IOW25 | 03:21 | Kickoff | PSU45 | 00:56 | Punt | 6 - 30 | 02:25 | |
| PSU | | PSU20 | 00:56 | Punt | IOW14 | 12:31 | *FIELD GOAL | 14 - 66 | 03:25 | |
| IOW | 2nd | IOW25 | 12:31 | Kickoff | PSU00 | 07:08 | *TOUCHDOWN | 11 - 75 | 05:23 | |
| PSU | | PSU25 | 07:08 | Kickoff | PSU09 | 05:46 | Punt | 316 | 01:22 | |
| IOW | | IOW36 | 05:46 | Punt | PSU42 | 02:11 | Punt | 6 - 22 | 03:35 | |
| PSU | | PSU03 | 02:11 | Punt | PSU08 | 01:31 | Interception | 2 - 5 | 00:40 | |
| IOW | | IOW45 | 01:31 | Interception | PSU47 | 00:37 | Punt | 3 - 8 | 00:54 | |
| PSU | | PSU12 | 00:37 | Punt | | | | 38 | 00:00 | |
| PSU | 3rd | PSU25 | 15:00 | Kickoff | PSU30 | 13:55 | Punt | 3 - 5 | 01:05 | |
| IOW | | IOW07 | 13:55 | Punt | IOW22 | 09:59 | Punt | 6 - 15 | 03:56 | |
| PSU | | PSU32 | 09:59 | Punt | IOW26 | 06:40 | *FIELD GOAL | 11 - 42 | 03:19 | |
| IOW | | IOW25 | 06:40 | Kickoff | PSU30 | 01:36 | *FIELD GOAL | 10 - 45 | 05:04 | |
| PSU | | PSU25 | 01:36 | Kickoff | PSU30 | 00:08 | Punt | 3 - 5 | 01:28 | |
| IOW | | IOW15 | 00:08 | Punt | IOW46 | 11:58 | Punt | 7 - 31 | 03:10 | |
| PSU | 4th | PSU01 | 11:58 | Punt | PSU04 | 10:35 | Punt | 3 - 3 | 01:23 | |
| IOW | | PSU50 | 10:35 | Punt | PSU18 | 08:08 | *FIELD GOAL | 6 - 32 | 02:27 | |
| PSU | | PSU25 | 08:08 | Kickoff | PSU06 | 06:35 | Punt | 319 | 01:33 | |
| IOW | | PSU44 | 06:35 | Punt | PSU00 | 06:26 | *TOUCHDOWN | 1 - 44 | 00:09 | |
| PSU | | PSU25 | 06:26 | Kickoff | IOW45 | 03:39 | Downs | 8 - 30 | 02:47 | |
| IOW | | IOW45 | 03:39 | Downs | IOW48 | 02:38 | Punt | 3 - 3 | 01:01 | |
| PSU | | PSU08 | 02:38 | Punt | PSU08 | 02:13 | Interception | 4 - 0 | 00:25 | |
| IOW | | PSU40 | 02:13 | Interception | PSU47 | 00:39 | Punt | 37 | 01:34 | |
| PSU | | PSU08 | 00:39 | Punt | PSU11 | 00:02 | Downs | 4 - 3 | 00:37 | |
| IOW | | PSU11 | 00:02 | Downs | PSU13 | 00:00 | End of half | 12 | 00:02 | |
| | | | | | | | | | | |





PENN ST.

| PENN S | ST. | | IOWA | | |
|--------|-----|------------------------|------|----|---------------------|
| Pos | ## | OFFENSE | Pos | ## | OFFENSE |
| WR | 5 | Dotson, Jahan | WR | 6 | Johnson, Keagan |
| WR | 13 | Lambert-Smith, KeAndre | QB | 7 | Petras, Spencer |
| QB | 14 | Clifford, Sean | RB | 15 | Goodson, Tyler |
| RB | 28 | Ford, Devyn | WR | 16 | Jones, Charlie |
| OL | 53 | Walker, Rasheed | OL | 56 | DeJong, Nick |
| OL | 68 | Wilson, Eric | OL | 64 | Schott, Kyler |
| OL | 70 | Scruggs, Juice | OL | 65 | Linderbaum, Tyler |
| OL | 73 | Miranda, Mike | OL | 77 | Colby, Connor |
| OL | 79 | Wallace, Caedan | OL | 78 | Richman, Mason |
| TE | 84 | Johnson, Theo | TE | 84 | LaPorta, Sam |
| TE | 86 | Strange, Brenton | WR | 89 | Ragaini, Nico |
| Pos | ## | DEFENSE | Pos | ## | DEFENSE |
| S | 1 | Brisker, Jaquan | DB | 4 | Belton, Dane |
| CB | 5 | Castro-Fields, Tariq | LB | 5 | Jacobs, Jestin |
| CB | 9 | Porter Jr., Joey | DB | 8 | Hankins, Matt |
| LB | 12 | Smith, Brandon | DB | 28 | Koerner, Jack |
| LB | 13 | Brooks, Ellis | LB | 31 | Campbell, Jack |
| S | 16 | Brown, Ji'Ayir | DB | 33 | Moss, Riley |
| DE | 17 | Ebiketie, Arnold | LB | 44 | Benson, Seth |
| LB | 23 | Jacobs, Curtis | DL | 85 | Lee, Logan |
| DE | 46 | Tarburton, Nick | DL | 92 | Waggoner, John |
| ΤK | 54 | Tangelo, Derrick | DL | 97 | VanValkenburg, Zach |
| ТК | 97 | Mustipher, PJ | DL | 99 | Shannon, Noah |

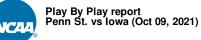
Penn St.

0-Sutherland, Jonathan, 2-Roberson, Ta'Quan, 3-Washington, Parker, 6-Sullivan-Brown, Cam, 10-Lovett, John, 14-Lytton, A.J., 21-Cain, Noah, 24-Lee, Keyvone, 24-Davis Jr., Jeffrey, 25-Hardy, Daequan, 40-Luketa, Jesse, 90-Checa, Rafael, 91-Stoll, Chris, 91-Ellies, Dvon, 98-Stout, Jordan, 99-Izzard, Coziah

lowa

2-Gersonde, Ryan, 3-Tracy Jr., Tyrone, 9-Taylor, Tory, 10-Shudak, Caleb, 10-Bruce IV, Arland, 13-Evans, Joe, 21-Kelly-Martin, Ivory, 22-Roberts, Terry, 26-Merriweather, Kaevon, 27-Harris, Jermari, 37-Fisher, Kyler, 38-Pottebaum, Monte, 39-Elkin, Luke, 45-Craig, Deontae, 85-Lachey, Luke, 91-Van Ness, Lukas, 94-Black, Yahya



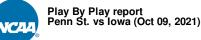


ort

| 1st Quarter | |
|--|----------|
| Penn St. wins toss and defers; IOW will receive; PSU will defend South end-zone. | |
| #98 J.Stout kickoff 65 yards to the IOW00, Touchback. Iowa drive starts at 15:00 | |
| 1-10 IOW25 (15:00) #7 S.Petras pass incomplete to #89 N.Ragaini. | |
| 2-10 IOW25 (14:54) #15 T.Goodson rush for 9 yards gain to the IOW34 (#16 J.Brown). | D1 |
| 3-1 IOW34 (14:16) #7 S.Petras rush for 4 yards gain to the IOW38 (#54 D.Tangelo), 1ST DOWN. 1-10 IOW38 (13:49) #7 S.Petras pass complete to #85 L.Lachey for 14 yards to the PSU48 (#13 E.Brooks), 1ST DOWN. | R1 P2 |
| 1-10 PSU48 (13:14) #15 T.Goodson rush for 1 yard loss to the PSU49 (#54 D.Tangelo; #1 J.Brisker). | • = |
| 2-11 PSU49 (12:58) #7 S.Petras pass incomplete to #85 L.Lachey QB hurried by #46 N.Tarburton. | |
| 3-11 PSU49 (12:52) #7 S.Petras pass incomplete to #15 T.Goodson. 4-11 PSU49 (12:48) #9 T.Taylor punt 47 yards to the PSU02. | |
| 7 plays, 26 yards, 02:21 | |
| Penn St. drive starts at 12:39 | |
| 1-10 PSU02 #14 S.Clifford pass intercepted by #5 J.Jacobs at PSU08 QB hurried by #44 S.Benson, End Of Play. 1 plays. 0 yards. 00:05 | |
| Iowa drive starts at 12:34 | |
| 1-G PSU08 (12:30) #15 T.Goodson rush for 1 yard gain to the PSU07 (#46 N.Tarburton). | |
| 2-G PSU07 (11:48) #7 S.Petras pass incomplete to #3 T.Tracy Jr. QB hurried by #91 D.Ellies. 3-G PSU07 (11:47) #7 S.Petras sacked for loss of 9 yards to the PSU16 (#17 A.Ebiketie). | |
| 4-G PSU16 (11:11) #10 C.Shudak field goal attempt from 34 yards GOOD, clock 11:08. | |
| Penn St. 0, Iowa 3. | |
| <i>4 plays, -8 yards, 01:26</i> #10 C.Shudak kickoff 64 yards to the PSU01 fair catch by #10 J.Lovett at PSU01. | |
| Penn St. drive starts at 11:08 | |
| 1-10 PSU25 (11:08) #14 S.Clifford pass complete to #13 K.Lambert-Smith for 17 yards to the PSU42, End Of Play, 1ST DOWN. | P1 |
| 1-10 PSU42 (10:56) #14 S.Clifford pass complete to #13 K.Lambert-Smith for 4 yards to the PSU46 (#28 J.Koerner), out of bounds. 2-6 PSU46 (10:40) #28 D.Ford rush for 1 yard gain to the PSU47 (#85 L.Lee). | |
| 3-5 PSU47 (10:05) #14 S.Clifford pass complete to #3 P.Washington for 5 yards to the IOW48 (#31 J.Campbell), 1ST DOWN. | P2 |
| 1-10 IOW48 (09:43) #14 S.Clifford pass incomplete to #6 C.Sullivan-Brown broken up by #26 K.Merriweather. | |
| 2-10 IOW48 (09:38) #14 S.Clifford pass complete to #3 P.Washington for 16 yards to the IOW32 (#28 J.Koerner), 1ST DOWN. | P3 P4 |
| 1-10 IOW32 (09:22) #14 S.Clifford pass complete to #86 B.Strange for 15 yards to the IOW17 (#8 M.Hankins; #26 K.Merriweather), 1ST DOWN. | Г4 |
| 1-10 IOW17 (08:50) #14 S.Clifford pass incomplete to #5 J.Dotson. | |
| 2-10 IOW17 (08:46) #14 S.Clifford pass incomplete to #13 K.Lambert-Smith, 1ST DOWN, PENALTY IOW Pass Interference (#28 | X5 |
| J.Koerner) 15 yards from IOW17 to IOW02, 1ST DOWN. NO PLAY. 1-G IOW02 (08:37) #21 N.Cain rush for 2 yards gain to the IOW00 TOUCHDOWN, clock 08:37. | |
| | |
| IOW03 #98 J.Stout kick attempt good. | |
| Penn St. 7, Iowa 3. | |
| Penn St. 7, Iowa 3. 9 plays, 75 yards, 02:31 | |
| Penn St. 7, Iowa 3. 9 plays, 75 yards, 02:31 #98 J.Stout kickoff 65 yards to the IOW00, Touchback. Iowa drive starts at 08:37 | |
| Penn St. 7, Iowa 3. 9 plays, 75 yards, 02:31 #98 J.Stout kickoff 65 yards to the IOW00, Touchback. Iowa drive starts at 08:37 1-10 IOW25 (08:33) #15 T.Goodson rush for 1 yard loss to the IOW24 (#40 J.Luketa). | |
| Penn St. 7, Iowa 3. 9 plays, 75 yards, 02:31 #98 J.Stout kickoff 65 yards to the IOW00, Touchback. Iowa drive starts at 08:37 1-10 IOW25 (08:33) #15 T.Goodson rush for 1 yard loss to the IOW24 (#40 J.Luketa). 2-11 IOW24 (07:53) #7 S.Petras sacked for loss of 2 yards to the IOW22 (#23 C.Jacobs). |] |
| Penn St. 7, Iowa 3. 9 plays, 75 yards, 02:31 #98 J.Stout kickoff 65 yards to the IOW00, Touchback. Iowa drive starts at 08:37 1-10 IOW25 (08:33) #15 T.Goodson rush for 1 yard loss to the IOW24 (#40 J.Luketa). 2-11 IOW24 (07:53) #7 S.Petras sacked for loss of 2 yards to the IOW22 (#23 C.Jacobs). 3-13 IOW22 (07:11) #7 S.Petras pass incomplete to #15 T.Goodson QB hurried by #99 C.Izzard. 4-13 IOW22 (07:06) #9 T.Taylor punt 49 yards to the PSU29 fair catch by #5 J.Dotson at PSU29. | |
| Penn St. 7, Iowa 3. 9 plays, 75 yards, 02:31 #98 J.Stout kickoff 65 yards to the IOW00, Touchback. Iowa drive starts at 08:37 1-10 IOW25 (08:33) #15 T.Goodson rush for 1 yard loss to the IOW24 (#40 J.Luketa). 2-11 IOW24 (07:53) #7 S.Petras sacked for loss of 2 yards to the IOW22 (#23 C.Jacobs). 3-13 IOW22 (07:11) #7 S.Petras pass incomplete to #15 T.Goodson QB hurried by #99 C.Izzard. 4-13 IOW22 (07:06) #9 T.Taylor punt 49 yards to the PSU29 fair catch by #5 J.Dotson at PSU29. 3 plays, -3 yards, 01:37 | |
| Penn St. 7, Iowa 3. 9 plays, 75 yards, 02:31 #98 J.Stout kickoff 65 yards to the IOW00, Touchback. Iowa drive starts at 08:37 1-10 IOW25 (08:33) #15 T.Goodson rush for 1 yard loss to the IOW24 (#40 J.Luketa). 2-11 IOW24 (07:53) #7 S.Petras sacked for loss of 2 yards to the IOW22 (#23 C.Jacobs). 3-13 IOW22 (07:11) #7 S.Petras pass incomplete to #15 T.Goodson QB hurried by #99 C.Izzard. 4-13 IOW22 (07:06) #9 T.Taylor punt 49 yards to the PSU29 fair catch by #5 J.Dotson at PSU29. <i>3 plays, -3 yards, 01:37</i> Penn St. drive starts at 07:00 | |
| Penn St. 7, Iowa 3.9 plays, 75 yards, 02:31#98 J.Stout kickoff 65 yards to the IOW00, Touchback.Iowa drive starts at 08:371-10IOW25 (08:33) #15 T.Goodson rush for 1 yard loss to the IOW24 (#40 J.Luketa).2-11IOW24 (07:53) #7 S.Petras sacked for loss of 2 yards to the IOW22 (#23 C.Jacobs).3-13IOW22 (07:11) #7 S.Petras pass incomplete to #15 T.Goodson QB hurried by #99 C.Izzard.4-13IOW22 (07:06) #9 T.Taylor punt 49 yards to the PSU29 fair catch by #5 J.Dotson at PSU29.3 plays, -3 yards, 01:37Penn St. drive starts at 07:001-10PSU29 (07:00) #21 N.Cain rush for 3 yards gain to the PSU32 (#97 Z.VanValkenburg; #91 L.Van Ness).2-7PSU32 (06:30) #14 S.Clifford pass incomplete to #5 J.Dotson. | |
| Penn St. 7, Iowa 3.9 plays, 75 yards, 02:31#98 J.Stout kickoff 65 yards to the IOW00, Touchback.Iowa drive starts at 08:371-10 IOW25 (08:33) #15 T.Goodson rush for 1 yard loss to the IOW24 (#40 J.Luketa).2-11 IOW24 (07:53) #7 S.Petras sacked for loss of 2 yards to the IOW22 (#23 C.Jacobs).3-13 IOW22 (07:11) #7 S.Petras pass incomplete to #15 T.Goodson QB hurried by #99 C.Izzard.4-13 IOW22 (07:06) #9 T.Taylor punt 49 yards to the PSU29 fair catch by #5 J.Dotson at PSU29. <i>3 plays, -3 yards, 01:37</i> Penn St. drive starts at 07:001-10 PSU29 (07:00) #21 N.Cain rush for 3 yards gain to the PSU32 (#97 Z.VanValkenburg; #91 L.Van Ness).2-7 PSU32 (06:30) #14 S.Clifford pass incomplete to #5 J.Dotson.3-7 PSU32 (06:29) #14 S.Clifford rush for 10 yards gain to the PSU42 (#31 J.Campbell), 1ST DOWN. | R6 |
| Penn St. 7, Iowa 3.9 plays, 75 yards, 02:31#98 J.Stout kickoff 65 yards to the IOW00, Touchback.Iowa drive starts at 08:371-10 IOW25 (08:33) #15 T.Goodson rush for 1 yard loss to the IOW24 (#40 J.Luketa).2-11 IOW24 (07:53) #7 S.Petras sacked for loss of 2 yards to the IOW22 (#23 C.Jacobs).3-13 IOW22 (07:11) #7 S.Petras pass incomplete to #15 T.Goodson QB hurried by #99 C.Izzard.4-13 IOW22 (07:66) #9 T.Taylor punt 49 yards to the PSU29 fair catch by #5 J.Dotson at PSU29. | R6 P7 |
| Penn St. 7, Iowa 3.9 plays, 75 yards, 02:31#98 J.Stout kickoff 65 yards to the IOW00, Touchback.Iowa drive starts at 08:371-10 IOW25 (08:33) #15 T.Goodson rush for 1 yard loss to the IOW24 (#40 J.Luketa).2-11 IOW24 (07:53) #7 S.Petras sacked for loss of 2 yards to the IOW22 (#23 C.Jacobs).3-13 IOW22 (07:11) #7 S.Petras pass incomplete to #15 T.Goodson QB hurried by #99 C.Izzard.4-13 IOW22 (07:06) #9 T.Taylor punt 49 yards to the PSU29 fair catch by #5 J.Dotson at PSU29. <i>3 plays, -3 yards, 01:37</i> Penn St. drive starts at 07:001-10 PSU29 (07:00) #21 N.Cain rush for 3 yards gain to the PSU32 (#97 Z.VanValkenburg; #91 L.Van Ness).2-7 PSU32 (06:30) #14 S.Clifford pass incomplete to #5 J.Dotson.3-7 PSU32 (06:29) #14 S.Clifford rush for 10 yards gain to the PSU42 (#31 J.Campbell), 1ST DOWN. | |
| Penn St. 7, Iowa 3. 9 plays, 75 yards, 02:31 #98 J.Stout kickoff 65 yards to the IOW00, Touchback. Iowa drive starts at 08:37 1-10 IOW25 (08:33) #15 T.Goodson rush for 1 yard loss to the IOW24 (#40 J.Luketa). 2-11 IOW24 (07:53) #7 S.Petras sacked for loss of 2 yards to the IOW22 (#23 C.Jacobs). 3-13 IOW22 (07:11) #7 S.Petras pass incomplete to #15 T.Goodson QB hurried by #99 C.Izzard. 4-13 IOW22 (07:06) #9 T.Taylor punt 49 yards to the PSU29 fair catch by #5 J.Dotson at PSU29. <i>3 plays, -3 yards, 01:37</i> Penn St. drive starts at 07:00 1-10 PSU29 (07:00) #21 N.Cain rush for 3 yards gain to the PSU32 (#97 Z.VanValkenburg; #91 L.Van Ness). 2-7 PSU32 (06:30) #14 S.Clifford pass incomplete to #5 J.Dotson. 3-7 PSU32 (06:29) #14 S.Clifford rush for 10 yards gain to the PSU42 (#31 J.Campbell), 1ST DOWN. 1-10 PSU42 (06:10) #14 S.Clifford pass complete to #5 J.Dotson for 11 yards to the IOW47 (#26 K.Merriweather), 1ST DOWN. 1-10 PSU42 (06:33) #14 S.Clifford pass complete to #6 J.Jotson for 11 yards to the IOW43 (#8 M.Hankins), out of bounds. 2-6 IOW43 (05:33) #14 S.Clifford pass intercepted by #28 J.Koerner at IOW00, Touchback. 6 plays, 28 yards, 01:27 | |
| Penn St. 7, Iowa 3. 9 plays, 75 yards, 02:31 #98 J.Stout kickoff 65 yards to the IOW00, Touchback. Iowa drive starts at 08:37 1-10 IOW25 (08:33) #15 T.Goodson rush for 1 yard loss to the IOW24 (#40 J.Luketa). 2-11 IOW24 (07:53) #7 S.Petras sacked for loss of 2 yards to the IOW22 (#23 C.Jacobs). 3-13 IOW22 (07:11) #7 S.Petras pass incomplete to #15 T.Goodson QB hurried by #99 C.Izzard. 4-13 IOW22 (07:06) #9 T.Taylor punt 49 yards to the PSU29 fair catch by #5 J.Dotson at PSU29. <i>3 plays, -3 yards, 01:37</i> Penn St. drive starts at 07:00 1-10 PSU29 (07:00) #21 N.Cain rush for 3 yards gain to the PSU32 (#97 Z.VanValkenburg; #91 L.Van Ness). 2-7 PSU32 (06:30) #14 S.Clifford pass incomplete to #5 J.Dotson. 3-7 PSU32 (06:30) #14 S.Clifford pass complete to #5 J.Dotson for 11 yards to the IOW47 (#26 K.Merriweather), 1ST DOWN. 1-10 PSU42 (06:10) #14 S.Clifford pass complete to #5 J.Dotson for 11 yards to the IOW47 (#26 K.Merriweather), 1ST DOWN. 1-10 PSU42 (06:10) #14 S.Clifford pass complete to #5 J.Dotson for 11 yards to the IOW47 (#26 K.Merriweather), 1ST DOWN. 1-10 PSU42 (06:10) #14 S.Clifford pass complete to #6 C.Sullivan-Brown for 4 yards to the IOW43 (#8 M.Hankins), out of bounds. 2-6 IOW43 (05:33) #14 S.Clifford pass intercepted by #28 J.Koerner at | |
| Penn St. 7, Iowa 3. 9 plays, 75 yards, 02:31 #98 J.Stout kickoff 65 yards to the IOW00, Touchback. Iowa drive starts at 08:37 1-10 IOW25 (08:33) #15 T.Goodson rush for 1 yard loss to the IOW24 (#40 J.Luketa). 2-11 IOW24 (07:53) #7 S.Petras sacked for loss of 2 yards to the IOW22 (#23 C.Jacobs). 3-13 IOW22 (07:11) #7 S.Petras pass incomplete to #15 T.Goodson QB hurried by #99 C.Izzard. 4-13 IOW22 (07:06) #9 T.Taylor punt 49 yards to the PSU29 fair catch by #5 J.Dotson at PSU29. <i>3 plays, -3 yards, 01:37</i> Penn St. drive starts at 07:00 1-10 PSU29 (07:00) #21 N.Cain rush for 3 yards gain to the PSU32 (#97 Z.VanValkenburg; #91 L.Van Ness). 2-7 PSU32 (06:30) #14 S.Clifford pass incomplete to #5 J.Dotson. 3-7 PSU32 (06:29) #14 S.Clifford rush for 10 yards gain to the PSU42 (#31 J.Campbell), 1ST DOWN. 1-10 PSU42 (06:10) #14 S.Clifford pass complete to #5 J.Dotson for 11 yards to the IOW47 (#26 K.Merriweather), 1ST DOWN. 1-10 PSU42 (06:33) #14 S.Clifford pass complete to #6 J.Jotson for 11 yards to the IOW43 (#8 M.Hankins), out of bounds. 2-6 IOW43 (05:33) #14 S.Clifford pass intercepted by #28 J.Koerner at IOW00, Touchback. 6 plays, 28 yards, 01:27 | |
| Penn St. 7, Iowa 3. 9 plays, 75 yards, 02:31 #98 J.Stout kickoff 65 yards to the IOW00, Touchback. Iowa drive starts at 08:37 1-10 IOW25 (08:33) #15 T.Goodson rush for 1 yard loss to the IOW24 (#40 J.Luketa). 2-11 IOW24 (07:53) #7 S.Petras sacked for loss of 2 yards to the IOW22 (#23 C.Jacobs). 3-13 IOW22 (07:11) #7 S.Petras pass incomplete to #15 T.Goodson QB hurried by #99 C.Izzard. 4-13 IOW22 (07:06) #9 T.Taylor punt 49 yards to the PSU29 fair catch by #5 J.Dotson at PSU29. <i>3 plays, -3 yards, 01:37</i> Penn St. drive starts at 07:00 1-10 PSU29 (07:00) #21 N.Cain rush for 3 yards gain to the PSU32 (#97 Z.VanValkenburg; #91 L.Van Ness). 2-7 PSU32 (06:30) #14 S.Clifford pass incomplete to #5 J.Dotson. 3-7 PSU32 (06:10) #14 S.Clifford pass complete to #5 J.Dotson for 11 yards to the IOW47 (#26 K.Merriweather), 1ST DOWN. 1-10 PSU42 (06:10) #14 S.Clifford pass complete to #6 C.Sullivan-Brown for 4 yards to the IOW43 (#8 M.Hankins), out of bounds. 2-6 IOWa drive starts at 05:33 14 OW 40 (05:33) #14 S.Clifford pass intercepted by #28 J.Koerner at IOW00, Touchback. 6 plays, 28 yards, 01:27 Owa drive starts at 05:33 | |
| Penn St. 7, Iowa 3. 9 plays, 75 yards, 02:31 #98 J.Stout kickoff 65 yards to the IOW00, Touchback. Iowa drive starts at 08:37 1-10 IOW25 (08:33) #15 T.Goodson rush for 1 yard loss to the IOW24 (#40 J.Luketa). 2-11 IOW22 (07:53) #7 S.Petras sacked for loss of 2 yards to the IOW22 (#23 C.Jacobs). 3-13 IOW22 (07:11) #7 S.Petras pass incomplete to #15 T.Goodson QB hurried by #99 C.Izzard. 4-13 IOW22 (07:06) #9 T.Taylor punt 49 yards to the PSU29 fair catch by #5 J.Dotson at PSU29. <i>3 plays</i> , -3 yards, 01:37 Penn St. drive starts at 07:00 1-10 PSU29 (07:00) #21 N.Cain rush for 3 yards gain to the PSU32 (#97 Z.VanValkenburg; #91 L.Van Ness). 2-7 PSU32 (06:30) #14 S.Clifford pass incomplete to #5 J.Dotson. 3-7 PSU32 (06:29) #14 S.Clifford pass complete to #5 J.Dotson for 11 yards to the IOW47 (#26 K.Merriweather), 1ST DOWN. 1-10 PSU42 (06:10) #14 S.Clifford pass complete to #6 C.Sullivan-Brown for 4 yards to the IOW43 (#8 M.Hankins), out of bounds. 2-6 IOW43 (05:33) #14 S.Clifford pass intercepted by #28 J.Koerner at IOW00, Touchback. 6 plays, 28 yards, 01:27 Iowa drive starts at 05:33 1-10 IOW20 (05:33) #21 I.Kelly-Martin rush for 4 yards gain to the IOW24 (#13 E.Brooks). | |
| Penn St. 7, Iowa 3. 9 plays, 75 yards, 02:31 #98 J. Stout kickoff 65 yards to the IOW00, Touchback. Iowa drive starts at 08:37 1-10 IOW24 (07:53) #7 S.Petras sacked for loss of 2 yards to the IOW22 (#40 J.Luketa). 2-11 IOW24 (07:53) #7 S.Petras pass incomplete to #15 T.Goodson QB hurried by #99 C.Izzard. 4-13 IOW22 (07:06) #9 T.Taylor punt 49 yards to the PSU29 fair catch by #5 J.Dotson at PSU29. 3 plays, -3 yards, 01:37 Penn St. drive starts at 07:00 1-10 PSU29 (07:00) #21 N.Cain rush for 3 yards gain to the PSU32 (#97 Z.VanValkenburg; #91 L.Van Ness). 2-7 PSU32 (06:30) #14 S.Clifford pass incomplete to #5 J.Dotson. 3-7 PSU32 (06:10) #14 S.Clifford pass complete to #5 J.Dotson for 11 yards to the IOW47 (#26 K.Merriweather), 1ST DOWN. 1-10 PSU42 (05:10) #14 S.Clifford pass complete to #6 C.Sullivan-Brown for 4 yards to the IOW43 (#8 M.Hankins), out of bounds. 2-6 IOW43 (05:33) #14 S.Clifford pass intercepted by #28 J.Korener at IOW00, Touchback. 6 plays, 28 yards, 01:27 6 plays, 28 yards, 01:27 Iowa drive starts at 05:33 21 I.Kelly-Martin rush for 4 yards gain to the IOW24 (#13 E.Brooks). 2-6 IOW24 (04:43) #24 K.Lee rush for 2 yards gain to the IOW37 (#31 J.Campbell). | |
| Penn St. 7, Jowa 3. 9 plays, 75 yards, 02:31 #98 J.Stout kickoff 65 yards to the IOW00, Touchback. Jowa drive starts at 08:37 110 IOW25 (08:33) #15 T.Goodson rush for 1 yard loss to the IOW24 (#40 J.Luketa). 2:11 IOW24 (07:53) #7 S.Petras sacked for loss of 2 yards to the IOW22 (#23 C.Jacobs). 3:13 IOW22 (07:11) #7 S.Petras pass incomplete to #15 T.Goodson QB hurried by #99 C.Izzard. 4:13 IOW22 (07:06) #9 T.Taylor punt 49 yards to the PSU29 fair catch by #5 J.Dotson at PSU29. <i>3 plays, -3 yards, 01:37</i> Penn St. drive starts at 07:00 1:10 PSU29 (07:00) #21 N.Cain rush for 3 yards gain to the PSU32 (#97 Z.VanValkenburg; #91 L.Van Ness). 2:7 PSU32 (06:29) #14 S.Clifford pass incomplete to #5 J.Dotson. 3:7 PSU32 (06:29) #14 S.Clifford pass complete to #6 J.Dotson. 3:7 PSU32 (06:29) #14 S.Clifford pass complete to #6 J.Dotson for 1 yards to the IOW47 (#26 K.Merriweather), 1ST DOWN. 1:10 PSU42 (06:10) #14 S.Clifford pass complete to #6 J.Dotson for 1 yards to the IOW43 (#8 M.Hankins), out of bounds. 2:6 IOW34 (05:33) #14 S.Clifford pass intercepted by #28 J.Koerner at IOW00, Touchback. <i>6 plays, 28 yards, 01:27 Obva drive starts at 05:33</i> 1:10 IOW20 (05:33) #21 | |
| Penn St. 7, Iowa 3. $g plays, 75 yards, 02:31$ #98 J.Stout kickoff 65 yards to the IOW00, Touchback.Iowa drive starts at 08:371-10 IOW25 (08:33) #15 T. Goodson rush for 1 yard loss to the IOW22 (#40 J.Luketa).2-11 IOW24 (07:53) #7 S.Petras sacked for loss of 2 yards to the IOW22 (#23 C.Jacobs).3-13 IOW22 (07:11) #7 S.Petras pass incomplete to #15 T.Goodson QB hurried by #99 C.Izzard.4-13 IOW22 (07:06) #9 T.Taylor punt 49 yards to the PSU29 fair catch by #5 J.Dotson at PSU29. $3 plays, -3 yards, 01:37$ Penn St. drive starts at 07:001-10 PSU29 (07:00) #21 N.Cain rush for 3 yards gain to the PSU32 (#97 Z.VanValkenburg; #91 L.Van Ness).2-7 PSU32 (06:29) #14 S.Clifford pass incomplete to #5 J.Dotson.37 PsU32 (06:29) #14 S.Clifford pass incomplete to #5 J.Dotson.37 PSU32 (06:30) #14 S.Clifford pass complete to #5 J.Dotson for 11 yards to the IOW47 (#26 K.Merriweather), 1ST DOWN.1-10 IOW47 (05:49) #14 S.Clifford pass intercepted by #28 J.Koerner at IOW00, Touchback.6 plays, 28 yards, 01:27Iowa drive starts at 05:331-10 IOW20 (05:33) #21 I.Kelly-Martin rush for 4 yards gain to the IOW24 (#13 E.Brooks).2 plays, 4 yards, 00:49Penn St. drive starts at 04:441-10 IOW23 (04:43) #24 K.Lee rush for 2 yards gain to the IOW37 (#31 J.Campbell).2 plays, 4 yards, 00:49Penn St. drive starts at 04:441-10 IOW37 (04:43) #24 K.Lee rush for 2 yards gain to the | P7 |
| Penn St. 7, Iowa 3. 9 plays, 75 yards, 02:31 #98 J.Stout kickoff 65 yards to the IOW00, Touchback. Iowa drive starts at 08:37 1-10 IOW25 (08:33) #15 T.Goodson rush for 1 yard loss to the IOW22 (#23 C.Jacobs). 3-11 IOW24 (07:53) #7 S.Petras sacked for loss of 2 yards to the IOW22 (#23 C.Jacobs). 3-13 IOW22 (07:11) #7 S.Petras pass incomplete to #15 T.Goodson QB hurried by #99 C.Izzard. 4-13 IOW22 (07:06) #9 T.Taylor punt 49 yards to the PSU29 fair catch by #5 J.Dotson at PSU29. 3 plays, -3 yards, 01:37 Penn St. drive starts at 07:00 10 PSU29 (07:00) #21 N.Cain rush for 3 yards gain to the PSU32 (#97 Z.VanValkenburg; #91 L.Van Ness). 2-7 PSU32 (06:29) #14 S.Clifford pass complete to #5 J.Dotson. 3-7 PSU32 (06:29) #14 S.Clifford pass complete to #5 J.Dotson for 11 yards to the IOW47 (#26 K.Merriweather), 1ST DOWN. 1-10 IOW47 (05:49) #14 S.Clifford pass complete to #5 J.Dotson for 11 yards to the IOW43 (#8 M.Hankins), out of bounds. 2-6 IOW43 (05:33) #14 S.Clifford pass intercepted by #28 J.Koerner at IOW00, Touchback. 6 Jays, 28 yards, 01:27 Iowa drive starts at 05:33 1-10 IOW20 (05:33) #21 I.Kelly-Martin rush for 4 yards gain to the IOW37 #1 J.Brisker return for 2 yards loss to | P7 |
| Penn St. 7, Iowa 3. 9 plays, 75 yards, 02:31 #98 J.Stout kickoff 65 yards to the IOW00, Touchback. Iowa drive starts at 08:37 1-10 IOW25 (08:33) #15 T.Goodson rush for 1 yard loss to the IOW22 (#40 J.Luketa). 2-11 IOW22 (07:11) #7 S.Petras pass incomplete to #15 T.Goodson QB hurried by #99 C.Izzard. 4-13 IOW22 (07:06) #9 T.Taylor punt 49 yards to the PSU29 fair catch by #5 J.Dotson at PSU29. 3 plays, -3 yards, 01:37 Penn St. drive starts at 07:00 10:00 27:00 #21 N.Cain rush for 3 yards gain to the PSU32 (#97 Z.VanValkenburg; #91 L.Van Ness). 2-7 PSU32 (06:29) #14 S.Clifford pass incomplete to #5 J.Dotson. 3-7 PSU32 (06:29) #14 S.Clifford pass complete to #5 J.Dotson. 3-7 PSU32 (06:29) #14 S.Clifford pass complete to #5 J.Dotson. 3-7 PSU32 (06:29) #14 S.Clifford pass complete to #5 J.Dotson tor 11 yards to the IOW47 (#26 K.Merriweather), 1ST DOWN. 1-10 IOW42 (06:10) #14 S.Clifford pass complete to #5 J.Dotson tor 11 yards to the IOW43 (#8 M.Hankins), out of bounds. 2-6 IOW43 (05:33) #14 S.Clifford pass complete to #6 C.Sullivan-Brown for 4 yards to the IOW43 (#8 M.Hankins), out of bounds. 2-6 IOW43 (05:33) #14 S.Clifford pass intercepted by #28 J.Koerner at IOW00, Touchback. 6 plays, 2 | P7 |
| Penn St. 7 jvards, 02:31 #98 J.Stout kickoff 65 yards to the IOW00, Touchback. Iowa drive starts at 08:37 110 IoW25 (08:33) #15 T. Goodson rush for 1 yard loss to the IOW24 (#40 J.Luketa), 2:11 IoW22 (07:53) #7 S.Petras pass incomplete to #15 T. Goodson QB hurried by #99 C.Izzard. 4:13 IOW22 (07:11) #7 S.Petras pass incomplete to #15 T. Goodson QB hurried by #99 C.Izzard. 4:13 IOW22 (07:06) #9 T. Taylor punt 49 yards to the PSU29 fair catch by #5 J.Dotson at PSU29. 3 plays, -3 yards, 01:37 Penn St. drive starts at 07:00 1:10 PSU29 (07:00) #21 N.Cain rush for 3 yards gain to the PSU32 (#97 Z.VanValkenburg; #91 L.Van Ness). 2:7 PSU32 (06:30) #14 S.Clifford pass incomplete to #5 J.Dotson. 3:7 PSU32 (06:30) #14 S.Clifford pass complete to #5 J.Dotson for 11 yards to the IOW47 (#26 K.Merriweather), 1ST DOWN. 1:10 IOW47 (05:49) #14 S.Clifford pass complete to #5 J.Dotson for 11 yards to the IOW47 (#26 K.Merriweather), 1ST DOWN. 1:10 IOW47 (05:33) #14 S.Clifford pass complete to #5 J.Dotson for 11 yards to the IOW47 (#26 K.Merriweather), 1ST DOWN. 1:10 IOW24 (06:33) #21 I.Kelly-Martin rush for 4 yards gain to the IOW24 (#13 E.Brooks). 2:10 IoW24 (04:50) #7 S.Petras pass intercepted by #1 J.Brisker at IOW37 #1 J.Brisker return for 2 yards loss to the IOW39 (#6 K.Johnson). | P7 |
| Penn St. 7, Jowa 3. 9 plays, 75 yards, 02:31 #98 J.Stout kickoff 65 yards to the IOW00, Touchback. Jowa drive starts at 08:37 1-10 IOW24 (07:53) #15 T.Goodson rush for 1 yard loss to the IOW22 (#23 C.Jacobs). 3-11 IOW22 (07:53) #7 S.Petras sacked for loss of 2 yards to the IOW22 (#23 C.Jacobs). 3-11 IOW22 (07:06) #9 T.Taylor punt 49 yards to the PSU29 fair catch by #5 J.Dotson at PSU29. 3 plays, -3 yards, 01:37 Penn St. drive starts at 07:00 1-10 PSU29 (07:00) #21 N.Cain rush for 3 yards gain to the PSU32 (#97 Z.VanValkenburg; #91 L.Van Ness). 2-7 PSU32 (06:30) #14 S.Clifford pass incomplete to #5 J.Dotson. 7 PSU32 (06:30) #14 S.Clifford pass complete to #5 J.Dotson for 11 yards to the IOW47 (#26 K.Merriweather), 1ST DOWN. 1-10 PSU42 (06:10) #14 S.Clifford pass complete to #6 C.Sullivan-Brown for 4 yards to the IOW43 (#8 M.Hankins), out of bounds. 10 / / / / / / / / / / / / / / / / / / / | P7 P8 |
| Penn St. 7, Jowa 3. 9 plays, 75 yards, 02:31 #98 J.Stout kickoff 65 yards to the IOW00, Touchback. Iowa drive starts at 08:37 110 IOW22 (07:53) #15 T.Goodson rush for 1 yard loss to the IOW22 (#23 C.Jacobs), 2:11 IOW22 (07:53) #15 T.Goodson rush for 1 yard loss to the IOW22 (#23 C.Jacobs), 3:11 IOW22 (07:53) #15 T.Goodson rush for 1 yard loss to the IOW22 (#23 C.Jacobs), 3:11 IOW22 (07:53) #15 T.Goodson rush for 3 yards gain to the IOW22 (#23 C.Jacobs), 3:11 IOW22 (07:00) #21 N.Cain rush for 3 yards gain to the PSU29 fair catch by #5 J.Dotson at PSU29. Penn St. drive starts at 07:00 1:10 IOW22 (06:00) #21 N.Cain rush for 3 yards gain to the PSU32 (#97 Z.VanValkenburg; #91 L.Van Ness). 2:7 PSU32 (06:30) #14 S.Clifford pass complete to #5 J.Dotson. 3:7 PSU32 (06:29) #14 S.Clifford pass complete to #5 J.Dotson for 11 yards to the IOW44 (#26 K.Merriweather), 1ST DOWN. 1:10 PSU42 (06:10) #14 S.Clifford pass complete to #5 J.Dotson for 1 yards to the IOW43 (#8 M.Hankins), out of bounds. 2:6 IOW3 (06:33) #14 S.Clifford pass complete to #5 J.Dotson for 11 yards to the IOW43 (#8 M.Hankins), out of bounds. 1:0 IOW20 (05:33) #14 S.Clifford pass intercepted by #28 J.Koerner at IOW00, Touchback. 2:0 IOW30 (06:33) #21 I.Kelly-Martin rush for 4 yards gain to the | P7 |
| Penn St. 7, Jowa 3. 9 plays, 75 yards, 02:31 #98 J.Stout kickoff 65 yards to the IOW00, Touchback. Jowa drive starts at 08:37 1-10 IOW24 (07:53) #15 T.Goodson rush for 1 yard loss to the IOW22 (#23 C.Jacobs). 3-11 IOW22 (07:53) #7 S.Petras sacked for loss of 2 yards to the IOW22 (#23 C.Jacobs). 3-11 IOW22 (07:06) #9 T.Taylor punt 49 yards to the PSU29 fair catch by #5 J.Dotson at PSU29. 3 plays, -3 yards, 01:37 Penn St. drive starts at 07:00 1-10 PSU29 (07:00) #21 N.Cain rush for 3 yards gain to the PSU32 (#97 Z.VanValkenburg; #91 L.Van Ness). 2-7 PSU32 (06:30) #14 S.Clifford pass incomplete to #5 J.Dotson. 7 PSU32 (06:30) #14 S.Clifford pass complete to #5 J.Dotson for 11 yards to the IOW47 (#26 K.Merriweather), 1ST DOWN. 1-10 PSU42 (06:10) #14 S.Clifford pass complete to #6 C.Sullivan-Brown for 4 yards to the IOW43 (#8 M.Hankins), out of bounds. 10 / / / / / / / / / / / / / / / / / / / | P7 P8 |

2-4 PSU49 (02:27) #15 T.Goodson rush for 6 yards gain to the PSU43 (#23 C.Jacobs), 1ST DOWN.
1-10 PSU43 (01:49) #15 T.Goodson rush for 2 yards loss to the PSU45 (#23 C.Jacobs).





2-12 PSU45 (01:11) #7 S.Petras pass incomplete to #3 T.Tracy Jr. QB hurried by #40 J.Luketa.

3-12 PSU45 (01:08) #7 S.Petras pass incomplete to #84 S.LaPorta broken up by #0 J.Sutherland.

4-12 PSU45 (01:01) #9 T.Taylor punt 45 yards to the PSU00, Touchback.

6 plays, 30 yards, 02:25

Penn St. drive starts at 00:56

1-10PSU20 (00:56) #14 S.Clifford pass complete to #5 J.Dotson for 12 yards to the PSU32 (#8 M.Hankins), 1ST DOWN.P91-10PSU32 (00:41) #14 S.Clifford pass complete to #5 J.Dotson for 7 yards to the PSU39 (#31 J.Campbell; #44 S.Benson).P9

2-3 PSU39 (00:25) #14 S.Clifford pass incomplete to #86 B.Strange.

3-3 PSU39 (00:21) #14 S.Clifford pass complete to #21 N.Cain for 9 yards to the PSU48 (#31 J.Campbell), out of bounds, 1ST DOWN. P10

| | Time 1st Downs Conversions | | | | | | | | | | |
|----------|----------------------------|-------|---|---|---|----|-----|-----|---------|-------------|-----------|
| Summary | Score | Poss | R | Р | Х | т | 3rd | 4td | Rushing | Passing | Penalties |
| Penn St. | 14 | 06:19 | 1 | 8 | 1 | 10 | 3-3 | 0-0 | 6-22 | 12-18-2-133 | 0-0 |
| Iowa | 3 | 08:38 | 3 | 1 | 0 | 4 | 1-5 | 0-0 | 12-35 | 1-9-1-14 | 1-15 |





| FIRST QUARTER | | | | | | | | | PSU | | | | IOW | 1 | |
|--------------------------|--------|--------|----------|--------|-------|---------|-------|---------------------|--------|------|-------|-----|--------|------|------|
| Score | | | | | | | | | 14 | | | | 3 | | |
| FIRST DOWNS | | | | | | | | | 10 | | | | 4 | | |
| RUSHES-YARDS (NET) | | | | | | | | | 6-22 | | | | 12-3 | 5 | |
| PASSING YDS (NET) | | | | | | | | | 133 | | | | 14 | | |
| Passes Cmp-Att-Int | | | | | | | | 12 | 2-18-2 | | | | 1-9-1 | | |
| TOTAL OFFENSE PLAY | YS-YAF | RDS | | | | | | 2 | 4-155 | | | | 21-49 | Э | |
| Fumble Returns-Yards | | | | | | | | | 0-0 | | | | 0-0 | | |
| Punt Returns-Yards | | | | | | | | | 0-0 | | | | 0-0 | | |
| Kickoff Returns-Yards | | | | | | | | | 0-0 | | | | 0-0 | | |
| Interception Returns-Yar | ds | | | | | | | | 12 | | | | 2-0 | | |
| Punts (Number-Avg) | | | | | | | | (| 0-0.0 | | | | 3-47. | 0 | |
| Fumbles-Lost | | | | | | | | | 0-0 | | | | 0-0 | | |
| Penalties-Yards | | | | | | | | | 0-0 | | | | 1-15 | | |
| Possession Time | | | | | | | | (| 06:19 | | | | 08:38 | 3 | |
| Third-Down Conversions | | | | | | | | 3 | B of 3 | | | | 1 of { | 5 | |
| Fourth-Down Conversion | S | | | | | | | (|) of 0 | | | | 0 of (| C | |
| Red-Zone Scores-Chanc | es | | | | | | | | 3-3 | | | | 1-1 | | |
| | I | PENN | ST. | | | | | | | IOW | Ά | | | | |
| Rushing | No. | Gain | Loss | Net | TD | Lg | Avg | Rushing | No. | Gain | Loss | Net | TD | Lg | Avg |
| Sean Clifford | 2 | 14 | 0 | 14 | 1 | 10 | 7.0 | Tyler Goodson | 8 | 42 | 4 | 38 | 0 | 20 | 4.8 |
| Noah Cain | 2 | 5 | 0 | 5 | 1 | 3 | 2.5 | Ivory Kelly-Martin | 1 | 4 | 0 | 4 | 0 | 4 | 4.0 |
| Keyvone Lee | 1 | 2 | 0 | 2 | 0 | 2 | 2.0 | Spencer Petras | 3 | 4 | 11 | -7 | 0 | 4 | -2.3 |
| Devyn Ford | 1 | 1 | 0 | 1 | 0 | 1 | 1.0 | | | | | | | | |
| Passing | C-A- | ł | Yds | TD | Lor | ng | Sack | Passing | C-A-I | Y | ds 1 | D | Long | 3 | Sack |
| Sean Clifford | 12-18 | -2 | 133 | 0 | 30 |) | 0 | Spencer Petras | 1-9-1 | 1 | 14 | 0 | 14 | | 2 |
| Receiving | TAR | No. | Yards | 5 Y. | AC | TD | Long | Receiving | TAR | No. | Yards | YA | C | TD | Long |
| KeAndre Lambert-Smith | 3 | 3 | 51 | 1 | 0 | 0 | 30 | Luke Lachey | 2 | 1 | 14 | 4 | ŀ | 0 | 14 |
| Jahan Dotson | 7 | 3 | 30 | 2 | 22 | 0 | 12 | Nico Ragaini | 2 | 0 | 0 | C |) | 0 | 0 |
| Parker Washington | 2 | 2 | 21 | | 1 | 0 | 16 | Tyler Goodson | 2 | 0 | 0 | C |) | 0 | 0 |
| Brenton Strange | 2 | 1 | 15 | 1 | 5 | 0 | 15 | Tyrone Tracy Jr. | 2 | 0 | 0 | C |) | 0 | 0 |
| Punting | No. | Yds | Avg | Lor | ng | In20 | тв | Punting | No. | Yds | Avg | Lor | ng | In20 | тв |
| | | | | | | | | Tory Taylor | 3 | 141 | 47.0 | 49 |) | 1 | 1 |
| Punt Returns | No. | | Yards | | TD | L | .ong | Punt Returns | No. | | Yards | - | TD | L | ong |
| Kick Returns | No. | | Yards | | TD | L | .ong | Kick Returns | No. | | Yards | - | TD | L | ong |
| Tackles | UA-A | 1 | Total | ; | Sacks | ; | TFL | Tackles | UA-/ | 4 | Total | (| Sacks | | TFL |
| Curtis Jacobs | 3-0 | | 3 | | 1.0 | | 2.0 | Jack Campbell | 4-1 | | 5 | | 0.0 | | 0.0 |
| Arnold Ebiketie | 1-1 | | 2 | | 1.0 | | 1.0 | Matt Hankins | 2-1 | | 3 | | 0.0 | | 0.0 |
| Derrick Tangelo | 1-1 | | 2 | | 0.0 | | 0.5 | Jack Koerner | 2-0 | | 2 | | 0.0 | | 0.0 |
| Ellis Brooks | 2-0 | | 2 | | 0.0 | | 0.0 | Kaevon Merriweather | 1-1 | | 2 | | 0.0 | | 0.0 |
| Qtr Time Scoring Pla | ay | | | | | | | | | | | | | | V-H |
| 1st 11:08 IOW - #10 C | .Shuda | k 34 y | d FG, 48 | , 01:2 | 6 | | | | | | | | | | 0-3 |
| 1st 08:37 PSU - #21 N | | | | | | 9-75, 0 |)2:31 | | | | | | | | 7-3 |
| 1st 03:21 PSU - #14 S | | • | | | , | | | | | | | | | | 14-3 |





2nd Quarter

| | | | | | 2nd Qu | arter | | | | |
|---------------|--------------------------------------|----------------|---------------|---------------|-------------|------------|----------------|---------------------------|--------------------|-----------|
| | (14:58) #14 S.C | | | | | | | | | |
| | (14:56) #14 S.C | | | | | | | | t of bounds dOT | |
| | (14:41) #14 S.C (14:20) #21 N.C | | | | | | | 4 S.Benson), ou | t of bounds, 1ST | DOWN. P11 |
| | (13:45) #14 S.C | | | | | | | - - vans | | |
| 3-7 IOW39 | | | | | | | | | | R12 |
| | (13:14) #14 S.C | | | | | | | | | |
| | (12:45) #14 S.C | | | | | | | | | |
| 3-7 IOW14 | (12:38) #14 S.C | Clifford pass | s incomplete | e to #86 B.S | Strange QE | 3 hurried | by #31 J.Car | | | |
| 4-7 IOW14 | <u>(12:31)</u> #98 J.S | Stout field go | bal attempt | | | | | | | r |
| | | | | | enn St. 17 | , | | | | |
| | #00 Stout kiel | off CE word | a ta tha ION | | olays, 66 y | ards, 03: | 22 | | | |
| lowa drive s | #98 J.Stout kick tarts at 12:31 | kon 65 yaru | | | Dack. | | | | | |
| | (12:30) #15 T.C | Goodson rus | sh for 4 var | ds loss to th | ne IOW21 | (#17 A F | oiketie) | | | |
| | | | | | | | | #13 E.Brooks; #5 | 5 T.Castro-Fields) |). |
| | | | | | | | | | rdy) 15 yards fro | |
| | to IOW44, 1ST | | | | | | | · | • • | |
| | (11:01) #21 I.K | | | | | | | | | |
| 2-8 IOW46 | (10:23) #21 I.K | | rush for 7 ya | ards gain to | the PSU4 | 7 (#16 J. | Brown). | | | |
| | (10:05) Timeou | | | | | | | | | Do |
| | (09:42) #38 M.I | | | | | | | | | R6 |
| | (09:18) #7 S.Pe (09:13) #15 T.C | | | | | | | acobs. | | |
| | (08:30) #7 S.Pe | | | | | | | #9.1 Porter.lr) | 1ST DOWN | P7 |
| | (08:01) #15 T.C | | | | | | | | ior bount. | 17 |
| | (07:44) #3 T.Tr | | | | | | | ounds. | | |
| 3-3 PSU09 | (07:10) #7 S.Pe | etrás pass c | complete to | #16 C.Jone | es for 9 ya | rds to the | PSU00 TOL | JCHDOWN, clock | k 07:08, 1ST DO\ | NN. P8 |
| PSU03 | #10 C.Shudak I | kick attempt | t good. | | - | | | | | |
| | | | | | nn St. 17, | | | | | |
| | | | | | olays, 75 y | ards, 05: | 23 | | | |
| Donn St. driv | #10 C.Shudak I 10 starts at 07:0/ | | ards to the | PS000, 100 | испраск. | | | | | |
| | | | b for 4 var | de loce to th | | | w #2 T Robo | rean at PSI 121 r | ecovered by PSU | #2 |
| 1-10 1-3023 | T.Roberson at | | | 15 1055 10 11 | 6130211 | | y #2 1.1100e | 15011 at 1 5021 1 | ecovered by F30 | #2 |
| 2-14 PSU21 | | | | ete to #5 J.C | otson. | | | | | |
| 3-14 PSU21 | | | | | | PSU16. N | O PLAY. | | | |
| | PENALTY PSU | | | | | | | | | |
| | PENALTY PSU | | | | | | | | | |
| | (06:30) #24 K.L | | | | | | | /a.a. | | |
| 4-26 PSU09 | (05:52) #98 J.S | stout punt 5 | 5 yards to ti | | | | | /36. | | |
| lowa drive s | tarts at 05:46 | | | 3 pi | ays, -16 y | aros, ura | 22 | | | |
| | (05:45) #7 S.Pe | etras pass c | complete to | #10 A Bruc | e IV for 11 | vards to | the IOW47 (| (#12 B Smith) 19 | ST DOWN | P9 |
| | (04:59) #7 S.Pe | | | | | yardo to | | (<i>"TE B.O.</i> min), T | or bound. | 10 |
| | | | | | | ards to t | he PSU42 (# | 13 E.Brooks; #2 | 3 C.Jacobs), 1ST | DOWN. P10 |
| | (04:21) #15 T.C | | | | | | | | ,, | |
| 2-12 PSU44 | (03:42) #15 T.C | Goodson rus | sh for 2 yar | ds gain to t | he PSU42 | (#40 J.Lı | uketa). | , | | |
| | (03:02) #7 S.Pe | | | | e IV for 0 | yards to t | he PSU42 (# | 1 J.Brisker). | | |
| 4-10 PSU42 | (02:17) #9 T.Ta | aylor punt 39 | 9 yards to t | | | | - | | | |
| Donn St. driv | ve starts at 02:1 | 1 | | 6 p | lays, 22 ya | ards, 03:3 | 35 | | | |
| | | | se complete | to #12 K I | ambort Sr | nith for 5 | varde to the | DCI 108 (#00 N C | Shannon; #28 J.K | oorpor) |
| | (01:37) #2 T.Ro | | | | | | | 13000 (#33 N.C | mannon, #20 J.N | Gerner). |
| 2.5 10000 | (01.07) #2 1.11 | berson pac | ss intercept | | olays, 5 ya | | | | | |
| lowa drive s | tarts at 01:31 | | | | | , | - | | | |
| 1-10 IOW45 | (01:31) #7 S.Pe | etras pass c | complete to | #16 C.Jone | es for 0 ya | rds to the | IOW45, End | l Of Play. | | |
| 2-10 IOW45 | (01:07) #7 S.Pe | etras pass c | complete to | #15 T.Goo | dson for 8 | | | | | |
| | (00:48) #7 S.Pe | | | | | | . – – | | | |
| 4-2 PSU47 | (00:41) #9 T.Ta | aylor punt 3 | 5 yards to t | | | | | 12. | | |
| Donn Ct dat | in starts at 00-0 | 7 | | 3 p | olays, 8 ya | ras, 00:5 | 4 | | | |
| | /e starts at 00:3 | | vr 2 vordo la | | | D Baltan | #851 Loo) | | | |
| 1-10 5012 | (00:37) #21 N.((00:34) Timeou | | n o yarus 10 | iss to the Pa | 5009 (#4 | D. Dellon; | #05 L.Lee). | | | |
| 2-13 PSI 109 | Kneel down by | | PSI I07 for | loss of 2 va | urde | | | | | |
| 21010000 | (00:31) Timeou | | 1 0007 101 | 1000 01 Z yd | | | | | | |
| 3-15 PSU07 | PENALTY PSU | | : (#73 M.Mir | randa) 3 ya | rds from P | SU07 to | PSU04. NO F | PLAY. | | |
| | (00:31) Timeou | it by PSU. | , | , , | | | | | | |
| 3-18 PSU04 | (00:28) #2 T.Ro | oberson rus | sh for 0 yard | | | | - | | | |
| | | | | 3 p | lays, -8 ya | ards, 00:3 | 2 | | | |
| | | Time | 4 - 1 | + Downo | | C | rolonc | | | |
| Summary | Score | Time | R P | t Downs Y | т | 3rd | ersions 4td | Rushing | Passing | Penalties |
| | 30018 | Poss | n P | Х | | JIU | +iu | nusining | rassilly | FEHAILIES |

POWERED BY Senius sports

| Play By Pl Penn St. v | ay repo s lowa | ort (Oct 09, 20) | 21) | | | | | | | Site Stadium: | te: Oct 09, 2021 : Iowa City, Iowa Kinnick Stadium tendance: 69250 |
|--------------------------|-------------------|---------------------|-----|---|---|---|-----|-----|------|------------------|---|
| Penn St. | 3 | 05:03 | 1 | 1 | 0 | 2 | 2-5 | 0-0 | 7-19 | 4-10-1-18 | 5-33 |
| Iowa | 7 | 09:52 | 1 | 4 | 1 | 6 | 3-5 | 0-0 | 9-21 | 8-11-0-69 | 0-0 |





| SECOND QUARTER | | | | | | | | | PSU | | | | IOW | | |
|--------------------------|--------|------|-------|-----|-------|------|------|--------------------|--------|------|-------|-----|---------|------|------|
| Score | | | | | | | | | 3 | | | | 7 | | |
| FIRST DOWNS | | | | | | | | | 2 | | | | 6 | | |
| RUSHES-YARDS (NET) | | | | | | | | | 7-19 | | | | 9-21 | | |
| PASSING YDS (NET) | | | | | | | | | 18 | | | | 69 | | |
| Passes Cmp-Att-Int | | | | | | | | | 4-10-1 | | | | 8-11- | 0 | |
| TOTAL OFFENSE PLAY | YS-YAR | DS | | | | | | | 17-37 | | | | 20-90 |) | |
| Fumble Returns-Yards | | | | | | | | | 0-0 | | | | 0-0 | | |
| Punt Returns-Yards | | | | | | | | | 0-0 | | | | 0-0 | | |
| Kickoff Returns-Yards | | | | | | | | | 0-0 | | | | 0-0 | | |
| Interception Returns-Yar | ds | | | | | | | | 0-0 | | | | 1-0 | | |
| Punts (Number-Avg) | | | | | | | | | 1-55.0 | | | | 2-37. | 0 | |
| Fumbles-Lost | | | | | | | | | 1-0 | | | | 0-0 | | |
| Penalties-Yards | | | | | | | | | 5-33 | | | | 0-0 | | |
| Possession Time | | | | | | | | | 05:03 | | | | 09:52 | 2 | |
| Third-Down Conversions | | | | | | | | | 2 of 5 | | | | 3 of \$ | 5 | |
| Fourth-Down Conversion | s | | | | | | | | 0 of 0 | | | | 0 of (|) | |
| Red-Zone Scores-Chanc | es | | | | | | | | 0-0 | | | | 1-1 | | |
| | F | PENN | ST. | | | | | | | IOV | VA | | | | |
| Rushing | No. | Gain | Loss | Net | TD | Lg | Avg | Rushing | No. | Gain | Loss | Net | TD | Lg | A |
| Sean Clifford | 1 | 22 | 0 | 22 | 0 | 22 | 22.0 | Ivory Kelly-Martin | 2 | 9 | 0 | 9 | 0 | 7 | 4 |
| Keyvone Lee | 1 | 3 | 0 | 3 | 0 | 3 | 3.0 | Monte Pottebaum | 1 | 8 | 0 | 8 | 0 | 8 | 8 |
| Noah Cain | 2 | 3 | 3 | 0 | 0 | 3 | 0.0 | Tyrone Tracy Jr. | 1 | 3 | 0 | 3 | 0 | 3 | 3 |
| TEAM | 1 | 0 | 2 | -2 | 0 | 0 | -2.0 | Tyler Goodson | 5 | 7 | 6 | 1 | 0 | 4 | 0 |
| Passing | C-A-I | Y | ds T | D | Long | g | Sack | Passing | C-A- | I | Yds | TD | Lon | g | Sac |
| Sean Clifford | 3-7-0 | 1 | 13 | 0 | 7 | | 0 | Spencer Petras | 8-11- | 0 | 69 | 1 | 22 | | 0 |
| Ta'Quan Roberson | 1-3-1 | (| 5 | 0 | 5 | | 0 | | | | | | | | |
| Receiving | TAR | No. | Yards | s Y | AC | TD | Long | Receiving | TAR | No. | Yards | YA | C | TD | Lon |
| Jahan Dotson | 5 | 3 | 13 | | 10 | 0 | 7 | Tyler Goodson | 2 | 2 | 16 | 1 | 1 | 0 | 8 |
| KeAndre Lambert-Smith | 1 | 1 | 5 | | 6 | 0 | 5 | Arland Bruce IV | 2 | 2 | 11 | 1 | 1 | 0 | 11 |
| Noah Cain | 1 | 0 | 0 | | 0 | 0 | 0 | Charlie Jones | 2 | 2 | 9 | 8 | 3 | 1 | 9 |
| Parker Washington | 1 | 0 | 0 | | 0 | 0 | 0 | Nico Ragaini | 2 | 1 | 22 | 1. | 4 | 0 | 22 |
| Punting | No. | Yds | Avg | Lo | na | In20 | тв | Punting | No. | Yds | Avg | Lor | na | In20 | т |
| Jordan Stout | 1 | 55 | 55.0 | 5 | • | 0 | 0 | Tory Taylor | 2 | 74 | 37.0 | 39 | • | 2 | |
| Punt Returns | No. | | Yards | | TD | L | .ong | Punt Returns | No. | | Yards | | TD | L | .ong |
| Kick Returns | No. | | Yards | | TD | | .ong | Kick Returns | No. | | Yards | | TD | | ong |
| Tackles | UA-A | | Total | | Sacks | | TFL | Tackles | UA-/ | 4 | Total | | Sacks | | TFI |
| Ellis Brooks | 2-2 | | 4 | | 0.0 | | 0.0 | Seth Benson | 3-0 | | 3 | | 0.0 | | 0.0 |
| Arnold Ebiketie | 1-1 | | 2 | | 0.0 | | 1.5 | Jack Koerner | 1-1 | | 2 | | 0.0 | | 0.0 |
| Jaquan Brisker | 2-0 | | 2 | | 0.0 | | 0.0 | Logan Lee | 1-1 | | 2 | | 0.0 | | 0.5 |
| Jesse Luketa | 1-1 | | 2 | | 0.0 | | 0.5 | Dane Belton | 0-1 | | 1 | | 0.0 | | 0.5 |
| | | | - | | | | | | • • | | | | | | |
| Qtr Time Scoring Pla | NV NV | | | | | | | | | | | | | | V- |





3rd Quarter

| #10 C.Shudak kickoff 65 yards to the PSU00, Touchback. | |
|--|-------|
| Penn St. drive starts at 15:00 | |
| 1-10 PSU25 (14:59) #21 N.Cain rush for 3 yards gain to the PSU28 (#4 D.Belton; #99 N.Shannon). | |
| 2-7 PSU28 (14:29) #21 N.Cain rush for 2 yards gain to the PSU30 (#85 L.Lee; #97 Z.VanValkenburg). | |
| 3-5 PSU30 (14:10) #2 T.Roberson pass incomplete to #86 B.Strange. | (h a) |
| 4-5 PSU30 (14:07) #98 J.Stout punt 58 yards to the IOW12 #16 C.Jones return 18 yards to the IOW30 (#40 J.Luketa; #23 C.Jacc | (DS) |
| PENALTY IOW Illegal Block in Back (#27 J.Harris) 7 yards from IOW14 to IOW07. | |
| 3 plays, 5 yards, 01:05 | |
| 1-10 IOW07 (13:40) #15 T.Goodson rush for 4 yards gain to the IOW11 (#13 E.Brooks; #12 B.Smith). | |
| 2-6 IOW11 (13:05) #7 S.Petras rush for 3 yards gain to the IOW14 (#13 E.Brooks; #17 A.Ebiketie). | |
| 3-3 IOW14 (12:28) #7 S.Petras pass complete to #16 C.Jones for 4 yards to the IOW18 (#13 E.Brooks), 1ST DOWN. | P11 |
| 1-10 IOW18 (11:48) #15 T.Goodson rush for 3 yards gain to the IOW21 (#12 B.Smith) PENALTY IOW Illegal Motion (#38 M.Potteb | |
| 5 yards from IOW18 to IOW13. NO PLAY. | adiny |
| 1-15 IOW13 (11:30) #7 S.Petras pass complete to #3 T.Tracy Jr. for 4 yards to the IOW17 (#5 T.Castro-Fields). | |
| 2-11 IOW17 (10:51) #7 S.Petras pass complete to #89 N.Ragaini for 5 yards to the IOW22 (#1 J.Brisker). | |
| 3-6 IOW22 (10:15) #7 S.Petras pass incomplete to #16 C.Jones QB hurried by #40 J.Luketa. | |
| 4-6 IOW22 (10:09) #9 T.Taylor punt 47 yards to the PSU31 #5 J.Dotson return 1 yard to the PSU32 (#10 A.Bruce IV; #37 K.Fishe | r). |
| 6 plays, 15 yards, 03:56 | / |
| Penn St. drive starts at 09:59 | |
| 1-10 PSU32 (09:58) #2 T.Roberson rush for 9 yards gain to the PSU41 (#4 D.Belton). | |
| 2-1 PSU41 (09:40) #24 K.Lee rush for 4 yards gain to the PSU45 (#85 L.Lee; #13 J.Evans), 1ST DOWN. | R13 |
| 1-10 PSU45 (09:32) #24 K.Lee rush for 2 yards gain to the PSU47 (#5 J.Jacobs; #99 N.Shannon). | |
| 2-8 PSU47 (09:12) #2 T.Roberson pass complete to #6 C.Sullivan-Brown for 12 yards to the IOW41 (#5 J.Jacobs), 1ST DOWN. | P14 |
| 1-10 IOW41 (09:00) #2 T.Roberson rush for 10 yards gain to the IOW31 (#31 J.Campbell), 1ST DOWN. | R15 |
| 1-10 IOW31 (08:47) #2 T.Roberson rush for 7 yards gain to the IOW24 (#13 J.Evans). | _ |
| 2-3 IOW24 (08:29) #2 T.Roberson pass complete to #5 J.Dotson for 5 yards to the IOW19 (#31 J.Campbell; #28 J.Koerner), 1ST | P16 |
| DOWN. | |
| 1-10 IOW19 (08:14) #24 K.Lee rush for 4 yards gain to the IOW15 (#85 L.Lee). | |
| 2-6 IOW15 (07:30) #2 T.Roberson pass incomplete to #84 T.Johnson. | |
| 3-6 IOW15 (07:28) #2 T.Roberson sacked for loss of 11 yards to the IOW26 (#45 D.Craig). | |
| 4-17 IOW26 (06:41) #98 J.Stout field goal attempt from 44 yards GOOD, clock 06:40. | |
| Penn St. 20, Iowa 10. | |
| 11 plays, 42 yards, 03:19 | |
| #98 J.Stout kickoff 65 yards to the IOW00, Touchback. Iowa drive starts at 06:40 | |
| | |
| 1-10 IOW25 (06:39) #15 T.Goodson rush for 8 yards gain to the IOW33 (#13 E.Brooks), out of bounds. 2-2 IOW33 (06:01) #15 T.Goodson rush for 3 yards gain to the IOW36 (#1 J.Brisker), 1ST DOWN. | R12 |
| 1-10 IOW36 (05:34) #15 T.Goodson rush for 18 yards gain to the PSU46 (#9 J.Porter Jr.), 1ST DOWN. | R13 |
| 1-10 PSU46 (05:15) #15 T.Goodson rush for 0 yards to the PSU46 (#40 J.Luketa). | 1115 |
| 2-10 PSU46 (04:42) #7 S.Petras rush for 3 yards gain to the PSU43 (#13 E.Brooks). | |
| 3-7 PSU43 (03:59) #7 S.Petras pass complete to #84 S.LaPorta for 8 yards to the PSU35 (#16 J.Brown), 1ST DOWN. | P14 |
| 1-10 PSU35 (03:19) #21 I.Kelly-Martin rush for 0 yards to the PSU35 (#13 E.Brooks). | 1 1 7 |
| 2-10 PSU35 (02:40) #21 I.Kelly-Martin rush for 2 yards gain to the PSU33 (#13 E.Brooks; #12 B.Smith). | |
| 3-8 PSU33 (02:06) #7 S.Petras pass complete to #6 K.Johnson for 3 yards to the PSU30, out of bounds. | |
| 4-5 PSU30 (01:39) #10 C.Shudak field goal attempt from 48 yards GOOD, clock 01:36. | |
| Penn St. 20, Iowa 13. | |
| 10 plays, 45 yards, 05:04 | ¥ |
| #10 C.Shudak kickoff 59 yards to the PSU06 fair catch by #24 J.Davis Jr. at PSU06. | |
| Penn St. drive starts at 01:36 | |
| 1-10 PSU25 (01:35) #21 N.Cain rush for 3 yards gain to the PSU28 (#94 Y.Black). | |
| 2.7 PSU28 (00:50) #21 N Coin ruch for 2 yords gain to the PSU20 (#28 L Koornor: #02 L Waggonor) | |

PSU28 (00:59) #21 N.Cain rush for 2 yards gain to the PSU30 (#28 J.Koerner; #92 J.Waggoner). PSU30 (00:20) #2 T.Roberson pass incomplete to #86 B.Strange.

2-7 3-5

PSU30 (00:17) #98 J.Stout punt 55 yards to the IOW15 #16 C.Jones return 0 yards to the IOW15 (#14 A.Lytton).

3 plays, 5 yards, 01:28

lowa drive starts at 00:08

4-5

1-10 IOW15 (00:08) #16 C.Jones rush for 7 yards gain to the IOW22 (#1 J.Brisker), out of bounds.

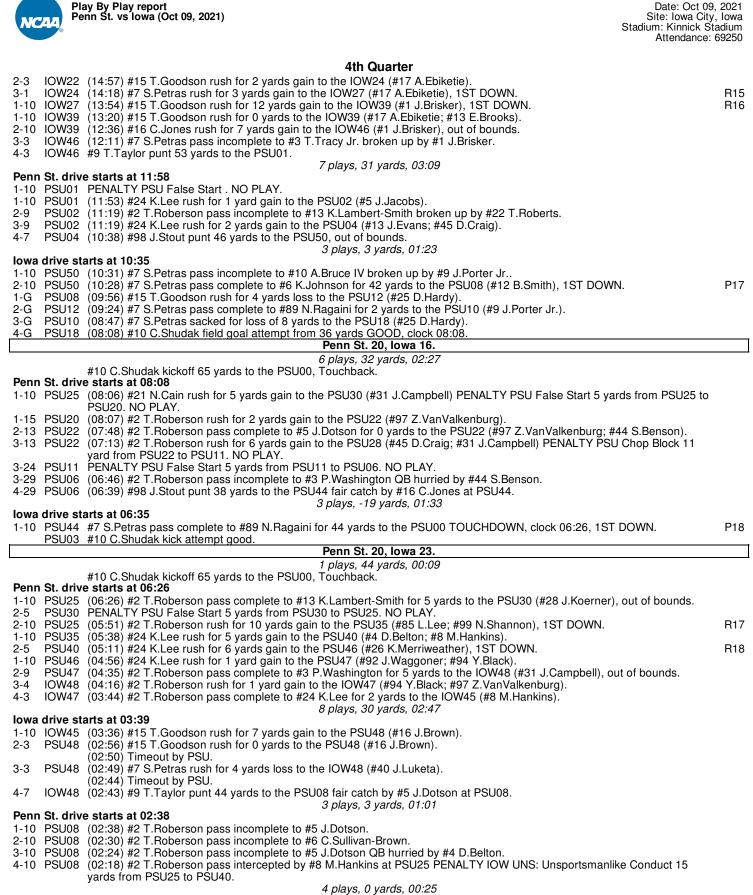
| | | Time | | 1st D | owns | | Conve | ersions | | | |
|----------|-------|-------|---|-------|------|---|-------|---------|---------|----------|-----------|
| Summary | Score | Poss | R | Р | Х | т | 3rd | 4td | Rushing | Passing | Penalties |
| Penn St. | 3 | 05:52 | 2 | 2 | 0 | 4 | 0-3 | 0-0 | 11-35 | 2-5-0-17 | 0-0 |
| Iowa | 3 | 09:07 | 2 | 2 | 0 | 4 | 2-4 | 0-0 | 10-48 | 5-6-0-24 | 2-12 |





| THIRD QUARTER | | | | | | | | PSU | | | | IOW | | |
|------------------------|---------|---------|----------|-------|---------------|-------|--------------------|----------|------|-------|--------|--------|------|------|
| Score | | | | | | | | 3 | | | | 3 | | |
| FIRST DOWNS | | | | | | | | 4 | | | | 4 | | |
| RUSHES-YARDS (NE | T) | | | | | | | 11-35 | | | | 10-48 | 3 | |
| PASSING YDS (NET) | | | | | | | | 17 | | | | 24 | | |
| Passes Cmp-Att-Int | | | | | | | | 2-5-0 | | | | 5-6-0 | | |
| TOTAL OFFENSE PL | AYS-YAF | RDS | | | | | | 16-52 | | | | 16-72 | 2 | |
| Fumble Returns-Yards | | | | | | | | 0-0 | | | | 0-0 | | |
| Punt Returns-Yards | | | | | | | | 1-1 | | | | 2-2 | | |
| Kickoff Returns-Yards | | | | | | | | 0-0 | | | | 0-0 | | |
| Interception Returns-Y | ards | | | | | | | 0-0 | | | | 0-0 | | |
| Punts (Number-Avg) | | | | | | | | 2-56.5 | | | | 1-47.0 |) | |
| Fumbles-Lost | | | | | | | | 0-0 | | | | 0-0 | | |
| Penalties-Yards | | | | | | | | 0-0 | | | | 2-12 | | |
| Possession Time | | | | | | | | 05:52 | | | | 09:07 | , | |
| Third-Down Conversion | าร | | | | | | | 0 of 3 | | | | 2 of 4 | Ļ | |
| Fourth-Down Conversion | ons | | | | | | | 0 of 0 | | | | 0 of 0 |) | |
| Red-Zone Scores-Char | nces | | | | | | | 1-1 | | | | 0-0 | | |
| | 1 | PENN | I ST. | | | | | | IOV | VA | | | | |
| Rushing | No. | Gain | Loss | Net | TD L | g Avg | Rushing | No. | Gain | Loss | Net | TD | Lg | Avg |
| Ta'Quan Roberson | 4 | 26 | 11 | 15 | 0 1 | 0 3.8 | Tyler Goodson | 5 | 33 | 0 | 33 | 0 | 18 | 6.6 |
| Noah Cain | 4 | 10 | 0 | 10 | 0 | 3 2.5 | Charlie Jones | 1 | 7 | 0 | 7 | 0 | 7 | 7.0 |
| Keyvone Lee | 3 | 10 | 0 | 10 | 0 4 | 4 3.3 | Spencer Petras | 2 | 6 | 0 | 6 | 0 | 3 | 3.0 |
| - | | | | | | | Ivory Kelly-Martin | 2 | 2 | 0 | 2 | 0 | 2 | 1.0 |
| Passing | C-A-I | Y | ′ds T | D | Long | Sack | Passing | C-A- | I Y | (ds 1 | TD Lor | | I | Sack |
| Ta'Quan Roberson | 2-5-0 | | 17 (| C | 12 | 1 | Spencer Petras | 5-6-0 24 | | 24 | 0 8 | | | 0 |
| Receiving | TAR | No. | Yards | YAC | с тр | Long | Receiving | TAR | No. | Yards | YA | C | TD | Long |
| Cam Sullivan-Brown | 1 | 1 | 12 | 4 | 0 | 12 | Sam LaPorta | 1 | 1 | 8 | 0 | | 0 | 8 |
| Jahan Dotson | 1 | 1 | 5 | 5 | 0 | 5 | Nico Ragaini | 1 | 1 | 5 | 2 | | 0 | 5 |
| Brenton Strange | 2 0 0 0 | | 0 | 0 | Charlie Jones | 2 | 1 | 4 | 3 | 3 0 | | 4 | | |
| Theo Johnson | - | | 0 |) 0 (| | 0 | Tyrone Tracy Jr. | 1 | 1 | 4 | 1 | | 0 | 4 |
| Punting | No. | Yds | Avg | Long | j In2 | 0 ТВ | Punting | No. | Yds | Avg | Lon | g | In20 | тв |
| Jordan Stout | 2 | 113 | 56.5 | 58 | 2 | 0 | Tory Taylor | 1 | 47 | 47.0 | 47 | - | 0 | 0 |
| Punt Returns | No. | | Yards | T | D | Long | Punt Returns | No. | | Yards | ٦ | D | L | ong |
| Jahan Dotson | 1 | | 1 | C |) | 1 | Charlie Jones | 2 | | 2 | | 0 | | 2 |
| Kick Returns | No. | | Yards | T | D | Long | Kick Returns | No. | | Yards | ٦ | D | L | ong |
| Tackles | UA-A | 1 | Total | S | acks | TFL | Tackles | UA- | A | Total | S | Backs | | TFL |
| Ellis Brooks | 4-3 | | 7 | | 0.0 | 0.0 | Logan Lee | 1-2 | | 3 | | 0.0 | | 0.0 |
| Jaquan Brisker | 3-0 | | 3 | | 0.0 | 0.0 | Dane Belton | 1-1 | | 2 | | 0.0 | | 0.0 |
| Brandon Smith | 0-2 | | 2 | 0.0 | | 0.0 | Jack Campbell | 1-1 | | | 0.0 | | 0.0 | |
| A.J. Lytton | 1-0 | | 1 | 0.0 | | 0.0 | Jack Koerner | | 0-2 | | 2 0.0 | | | |
| Qtr Time Scoring P | | | | | | | | | | - | | | | V-H |
| 3rd 06:40 PSU - #98 | - | 14 vd F | -G 11-42 | 03.19 | | | | | | | | | | 3-0 |
| 3rd 01:36 IOW - #10 | | | | | | | | | | | | | | 3-3 |





lowa drive starts at 02:13

1-10 PSU40 (01:37) #15 T.Goodson rush for 1 yard loss to the PSU41 (#17 A.Ebiketie). (01:28) Timeout by PSU.

- 2-11 PSU41 Kneel down by Iowa at PSU44 for loss of 3 yards.
- 3-14 PSU44 Kneel down by Iowa at PSU47 for loss of 3 yards.
- 4-17 PSU47 PENALTY IOW Delay Of Game declined.

POWERED BY genius sports



4-17 PSU47 (00:39) #9 T.Taylor punt 39 yards to the PSU08 fair catch by #5 J.Dotson at PSU08. 3 plays, -7 yards, 01:34

Penn St. drive starts at 00:39

- 1-10 PSU08 (00:38) #2 T.Roberson rush for 3 yards gain to the PSU11 (#13 J.Evans).
- 2-7 PSU11 (00:14) #2 T.Roberson pass incomplete to #13 K.Lambert-Smith.
- 3-7 PSU11 (00:13) #2 T.Roberson pass incomplete to #86 B.Strange.
- 4-7 PSU11 (00:08) #2 T.Roberson pass incomplete to #5 J.Dotson QB hurried by #4 D.Belton.
 - 4 plays, 3 yards, 00:37

lowa drive starts at 00:02

1-10 PSU11 Kneel down by Iowa at PSU13 for loss of 2 yards.

1 plays, -2 yards, 00:02

| | | Time | | 1st D | owns | | Conve | ersions | | | |
|----------|-------|-------|---|-------|------|---|-------|---------|---------|-----------|-----------|
| Summary | Score | Poss | R | Р | Х | Т | 3rd | 4td | Rushing | Passing | Penalties |
| Penn St. | 0 | 06:45 | 2 | 0 | 0 | 2 | 0-5 | 0-3 | 9-31 | 4-13-1-12 | 5-26 |
| lowa | 10 | 08:15 | 2 | 2 | 0 | 4 | 1-5 | 0-0 | 14-6 | 3-5-0-88 | 1-15 |





| | | | | | | | | PSU | | | | IOW | | |
|---------------------------------|---|---|---|--|---|--|---|---|---|---|--|---|---|---|
| | | | | | | | | 0 | | | | 10 | | |
| | | | | | | | | 2 | | | | 4 | | |
| | | | | | | | | 9-31 | | | | 14-6 | | |
| | | | | | | | | 12 | | | | 88 | | |
| | | | | | | | | 4-13-1 | | | | 3-5-0 |) | |
| S-YAR | DS | | | | | | | 22-43 | | | | 19-94 | 1 | |
| | | | | | | | | 0-0 | | | | 0-0 | | |
| | | | | | | | | 0-0 | | | | 0-0 | | |
| | | | | | | | | 0-0 | | | | 0-0 | | |
| ds | | | | | | | | 0-0 | | | | 1-0 | | |
| | | | | | | | : | 2-42.0 | | | | 3-45. | 3 | |
| | | | | | | | | 0-0 | | | | 0-0 | | |
| | | | | | | | | 5-26 | | | | 1-15 | | |
| | | | | | | | | 06:45 | | | | 08:15 | 5 | |
| | | | | | | | | 0 of 5 | | | | 1 of { | 5 | |
| S | | | | | | | | 0 of 3 | | | | 0 of (|) | |
| es | | | | | | | | | 1-2 | | | | | |
| F | ST. | | | | | | | /A | | | | | | |
| No. (| Gain | Loss | Net | TD | Lg | Avg | Rushing | No. | Gain | Loss | Net | TD | Lg | Avç |
| 4 | 16 | 0 | 16 | 0 | 10 | 4.0 | Tyler Goodson | 7 | 21 | 5 | 16 | 0 | 12 | 2.3 |
| 5 | 15 | 0 | 15 | 0 | 6 | 3.0 | Charlie Jones | 1 | 7 | 0 | 7 | 0 | 7 | 7.0 |
| | | | | | | | TEAM | 3 | 0 | 8 | -8 | 0 | 0 | -2.7 |
| | | | | | | | Spencer Petras | 3 | 3 | 12 | -9 | 0 | 3 | -3.0 |
| C-A-I | | Yds | TD | Lon | g | Sack | Passing | C-A-I Yds | | ′ds T | TD Lon | | J | Sack |
| an Roberson 4-13-1 | | 12 0 | | 5 | | 0 | Spencer Petras | Petras 3-5-0 | | 88 1 4 | | 44 | | 1 |
| TAR | No. | Yards | s Y | AC | TD | Long | Receiving | TAR | No. | Yards | YA | C | TD | Long |
| 3 | 1 | 5 | | 5 | 0 | 5 | Nico Ragaini | 2 | 2 | 46 | 1 | 8 | 1 | 44 |
| 2 | 1 | 5 | | 4 | 0 | 5 | Keagan Johnson | 1 | 1 | 42 | 3 | 6 | 0 | 42 |
| 1 | 1 | 2 | | 0 | 0 | 2 | Tyrone Tracy Jr. | 1 | 0 | 0 | C |) | 0 | 0 |
| 4 | 1 | 0 | 1 | 2 | 0 | 0 | Arland Bruce IV | 1 | 0 | 0 | (|) | 0 | 0 |
| No. | Yds | Avg | Lor | ıg | In20 | тв | Punting | No. | Yds | Avg | Lor | ng | In20 | тв |
| 2 | 84 | 42.0 | 46 | 5 | 0 | 0 | Tory Taylor | 3 | 136 | 45.3 | 53 | 3 | 3 | 0 |
| No. | | Yards | - | ГD | L | .ong | Punt Returns | No. | | Yards | | TD | L | ong |
| No. | | Yards | | ГD | L | .ong | Kick Returns | No. | | Yards | | TD | L | ong |
| UA-A | L. | Total | ; | Sacks | | TFL | Tackles | UA- | Α | Total | ; | Sacks | | TFL |
| 3-1 | | 4 | | 0.0 | | 1.0 | Zach VanValkenburg | 1-2 | 2 | 3 | | 0.0 | | 0.0 |
| 2-0 | | 2 | | 1.0 | | 2.0 | Joe Evans | 1-1 | 1-1 | | 2 0.0 | | 0 0.0 | |
| ardy 2-0 2 1.0 ker 2-0 2 0.0 | | | 0.0 Matt Hankins | | 1-1 | | 2 0.0 | | 0.0 | 0.0 | | | | |
| 2-0 | | 2 | | 0.0 | | 0.0 | Yahya Black | 0-2 | 2 | 2 | | 0.0 | | 0.0 |
| y | | | | | | | | | | | | | | V-H |
| , | | | | | | | | | | | | | | |
| | ds s es F No. 0 4 5 F A-13-1 4-13-1 7 A 3 2 1 4 No. 0 2 No. 0 No. 0 2 No. 0 2-0 2-0 2-0 | s es PENN Ao. Gain 4 16 5 15 4 4 5 15 4 5 4 4 3 1 1 1 1 1 1 1 1 1 1 1 1 1 1 1 1 1 | C-A-I Yds 7 6 6 0 7 16 0 15 4 16 0 15 4 16 7 12 7 12 7 12 7 12 1 12 1 12 1 12 1 12 1 12 1 1 2 1 3 1 2 1 1 1 2 1 3 1 2 3 4 2 1 1 2 34 4 3 3 1 3 1 3 1 3 1 3 1 3 1 3 1 3 1 3 1 3 1 3 1 3 1 3 1 3 2 2 2 2 2 <td>C-A-I Yds No. Gain Loss Net 4 16 0 16 5 15 0 15 4-13-1 12 0 4-13-1 12 0 4 16 0 16 5 15 0 15 4 16 0 16 5 15 0 15 4 16 0 16 5 15 0 15 4 16 0 16 5 15 0 15 4 12 0 16 7 1 12 0 1 1 2 16 1 1 2 16 1 1 2 16 1 1 2 16 1 1 2 16 1 1 2 16 1 1 2 16 1 1 2 16 1 1 2 16 1 1 2 16 1 1 2 16 1<</td> <td>No. Gain Loss Net TD 4 16 0 16 0 5 15 0 16 0 4 16 0 16 0 5 15 0 15 0 4 16 0 16 0 5 15 0 15 0 4-13-1 12 0 5 7 No. Yds YD Lon 4-13-1 12 0 5 7 15 3 1 5 2 1 5 4 1 1 1 2 0 4 1 1 2 0 4 1 1 2 0 4 1 1 2 0 4 1 1 2 0 4 1 1 2 0 4 1 1 2 1 1 2 84</td> <td>No. Gain Loss Net TD Log 4 16 0 16 0 10 5 15 0 15 0 10 4 16 0 16 0 10 5 15 0 15 0 6 Ker Yds TD Lorg Lorg 4-13-1 12 0 5 0 4-13-1 12 0 5 0 3 1 5 5 0 3 1 5 5 0 1 1 2 0 0 1 1 2 0 0 1 1 2 0 0 1 1 2 0 0 2 84 42.0 46 0 1 1 2 0 0 1 1 2 0 0 1 1 0 2 0 0 <tr< td=""><td>ds s s s s s s s s s s s s s</td><td>YS-YARDS dis X <t< td=""><td>0 2 9-31 9-31 12 4-13-1 YS-YARDS 22-43 0-0 0-0 0-0 0-0 0-0 0-0 0-0 2-42.0 0-0 0-0 0-0 0-0 0-0 0-0 0-0 0-0 2-42.0 0-0 0-0 5-26 0-01 5-26 0-05 0-0 0-0 5-26 0-0 5-26 0-0 5-26 0-0 5-26 0-0 5-26 0-0 5-26 0-0 5-26 0-0 5 0-0 5 0-0 5 0-0 5 0 10 4.0 1 12 0 5 1 1 2 0 5 1 1 2 0</td><td>$\begin{array}{c c c c c c c c c c c c c c c c c c c$</td><td>No. Not Not Not Not Not Not Source Source</td><td>Pice 0 2 9-31 12 12 4-13-1 12 4-13-1 12 12 4-13-1 22.43 0.0<td>0 10 2 4 9-31 14-6 12 88 4-13-1 3-56 22:43 0-0 0-0 0-0 0-0 0-0 0-0 0-0 0-0 0-0 0-0 0-0 0-0 0-0 0-0 0-0 0-0 0-0 0-0 0-0 0-0 0-0 0-0 0-0 0-0 0-0 0-0 0-0 0-0 0-0 242.0 3-45: 0-0 0-10 242.0 0-10 0-10 0-10 0-10 0-10 0-10 0-10 0-10 0-10 0-10 0-10 0-10 0-10 10 0 0 10 0 0 10 0 0 10<!--</td--><td>0 10 2 4 9-31 14-6 12 88 4-13-1 3-50 22:43 19:94 0:0 0:0 0:0 0:0 0:0 0:0 0:0 0:0 0:0 0:0 0:0 0:0 0:0 0:0 0:0 0:0 0:0 0:0 0:0 0:0 0:0 0:0 0:0 0:0 0:0 3:45:3 0:0 0:15 0:0 15 0:15 0:0 15 0:15 0:0 15 0:15 0:16 0 0:16 0 0:16 0 0:17 1:15 0:18 1:15 0:12 0 1:13 1:12 1:15 0:16 1:16 0:16 1:17 1:16 <</td></td></td></t<></td></tr<></td> | C-A-I Yds No. Gain Loss Net 4 16 0 16 5 15 0 15 4-13-1 12 0 4-13-1 12 0 4 16 0 16 5 15 0 15 4 16 0 16 5 15 0 15 4 16 0 16 5 15 0 15 4 16 0 16 5 15 0 15 4 12 0 16 7 1 12 0 1 1 2 16 1 1 2 16 1 1 2 16 1 1 2 16 1 1 2 16 1 1 2 16 1 1 2 16 1 1 2 16 1 1 2 16 1 1 2 16 1 1 2 16 1< | No. Gain Loss Net TD 4 16 0 16 0 5 15 0 16 0 4 16 0 16 0 5 15 0 15 0 4 16 0 16 0 5 15 0 15 0 4-13-1 12 0 5 7 No. Yds YD Lon 4-13-1 12 0 5 7 15 3 1 5 2 1 5 4 1 1 1 2 0 4 1 1 2 0 4 1 1 2 0 4 1 1 2 0 4 1 1 2 0 4 1 1 2 0 4 1 1 2 1 1 2 84 | No. Gain Loss Net TD Log 4 16 0 16 0 10 5 15 0 15 0 10 4 16 0 16 0 10 5 15 0 15 0 6 Ker Yds TD Lorg Lorg 4-13-1 12 0 5 0 4-13-1 12 0 5 0 3 1 5 5 0 3 1 5 5 0 1 1 2 0 0 1 1 2 0 0 1 1 2 0 0 1 1 2 0 0 2 84 42.0 46 0 1 1 2 0 0 1 1 2 0 0 1 1 0 2 0 0 <tr< td=""><td>ds s s s s s s s s s s s s s</td><td>YS-YARDS dis X <t< td=""><td>0 2 9-31 9-31 12 4-13-1 YS-YARDS 22-43 0-0 0-0 0-0 0-0 0-0 0-0 0-0 2-42.0 0-0 0-0 0-0 0-0 0-0 0-0 0-0 0-0 2-42.0 0-0 0-0 5-26 0-01 5-26 0-05 0-0 0-0 5-26 0-0 5-26 0-0 5-26 0-0 5-26 0-0 5-26 0-0 5-26 0-0 5-26 0-0 5 0-0 5 0-0 5 0-0 5 0 10 4.0 1 12 0 5 1 1 2 0 5 1 1 2 0</td><td>$\begin{array}{c c c c c c c c c c c c c c c c c c c$</td><td>No. Not Not Not Not Not Not Source Source</td><td>Pice 0 2 9-31 12 12 4-13-1 12 4-13-1 12 12 4-13-1 22.43 0.0<td>0 10 2 4 9-31 14-6 12 88 4-13-1 3-56 22:43 0-0 0-0 0-0 0-0 0-0 0-0 0-0 0-0 0-0 0-0 0-0 0-0 0-0 0-0 0-0 0-0 0-0 0-0 0-0 0-0 0-0 0-0 0-0 0-0 0-0 0-0 0-0 0-0 0-0 242.0 3-45: 0-0 0-10 242.0 0-10 0-10 0-10 0-10 0-10 0-10 0-10 0-10 0-10 0-10 0-10 0-10 0-10 10 0 0 10 0 0 10 0 0 10<!--</td--><td>0 10 2 4 9-31 14-6 12 88 4-13-1 3-50 22:43 19:94 0:0 0:0 0:0 0:0 0:0 0:0 0:0 0:0 0:0 0:0 0:0 0:0 0:0 0:0 0:0 0:0 0:0 0:0 0:0 0:0 0:0 0:0 0:0 0:0 0:0 3:45:3 0:0 0:15 0:0 15 0:15 0:0 15 0:15 0:0 15 0:15 0:16 0 0:16 0 0:16 0 0:17 1:15 0:18 1:15 0:12 0 1:13 1:12 1:15 0:16 1:16 0:16 1:17 1:16 <</td></td></td></t<></td></tr<> | ds s s s s s s s s s s s s s | YS-YARDS dis X <t< td=""><td>0 2 9-31 9-31 12 4-13-1 YS-YARDS 22-43 0-0 0-0 0-0 0-0 0-0 0-0 0-0 2-42.0 0-0 0-0 0-0 0-0 0-0 0-0 0-0 0-0 2-42.0 0-0 0-0 5-26 0-01 5-26 0-05 0-0 0-0 5-26 0-0 5-26 0-0 5-26 0-0 5-26 0-0 5-26 0-0 5-26 0-0 5-26 0-0 5 0-0 5 0-0 5 0-0 5 0 10 4.0 1 12 0 5 1 1 2 0 5 1 1 2 0</td><td>$\begin{array}{c c c c c c c c c c c c c c c c c c c$</td><td>No. Not Not Not Not Not Not Source Source</td><td>Pice 0 2 9-31 12 12 4-13-1 12 4-13-1 12 12 4-13-1 22.43 0.0<td>0 10 2 4 9-31 14-6 12 88 4-13-1 3-56 22:43 0-0 0-0 0-0 0-0 0-0 0-0 0-0 0-0 0-0 0-0 0-0 0-0 0-0 0-0 0-0 0-0 0-0 0-0 0-0 0-0 0-0 0-0 0-0 0-0 0-0 0-0 0-0 0-0 0-0 242.0 3-45: 0-0 0-10 242.0 0-10 0-10 0-10 0-10 0-10 0-10 0-10 0-10 0-10 0-10 0-10 0-10 0-10 10 0 0 10 0 0 10 0 0 10<!--</td--><td>0 10 2 4 9-31 14-6 12 88 4-13-1 3-50 22:43 19:94 0:0 0:0 0:0 0:0 0:0 0:0 0:0 0:0 0:0 0:0 0:0 0:0 0:0 0:0 0:0 0:0 0:0 0:0 0:0 0:0 0:0 0:0 0:0 0:0 0:0 3:45:3 0:0 0:15 0:0 15 0:15 0:0 15 0:15 0:0 15 0:15 0:16 0 0:16 0 0:16 0 0:17 1:15 0:18 1:15 0:12 0 1:13 1:12 1:15 0:16 1:16 0:16 1:17 1:16 <</td></td></td></t<> | 0 2 9-31 9-31 12 4-13-1 YS-YARDS 22-43 0-0 0-0 0-0 0-0 0-0 0-0 0-0 2-42.0 0-0 0-0 0-0 0-0 0-0 0-0 0-0 0-0 2-42.0 0-0 0-0 5-26 0-01 5-26 0-05 0-0 0-0 5-26 0-0 5-26 0-0 5-26 0-0 5-26 0-0 5-26 0-0 5-26 0-0 5-26 0-0 5 0-0 5 0-0 5 0-0 5 0 10 4.0 1 12 0 5 1 1 2 0 5 1 1 2 0 | $ \begin{array}{c c c c c c c c c c c c c c c c c c c $ | No. Not Not Not Not Not Not Source Source | Pice 0 2 9-31 12 12 4-13-1 12 4-13-1 12 12 4-13-1 22.43 0.0 <td>0 10 2 4 9-31 14-6 12 88 4-13-1 3-56 22:43 0-0 0-0 0-0 0-0 0-0 0-0 0-0 0-0 0-0 0-0 0-0 0-0 0-0 0-0 0-0 0-0 0-0 0-0 0-0 0-0 0-0 0-0 0-0 0-0 0-0 0-0 0-0 0-0 0-0 242.0 3-45: 0-0 0-10 242.0 0-10 0-10 0-10 0-10 0-10 0-10 0-10 0-10 0-10 0-10 0-10 0-10 0-10 10 0 0 10 0 0 10 0 0 10<!--</td--><td>0 10 2 4 9-31 14-6 12 88 4-13-1 3-50 22:43 19:94 0:0 0:0 0:0 0:0 0:0 0:0 0:0 0:0 0:0 0:0 0:0 0:0 0:0 0:0 0:0 0:0 0:0 0:0 0:0 0:0 0:0 0:0 0:0 0:0 0:0 3:45:3 0:0 0:15 0:0 15 0:15 0:0 15 0:15 0:0 15 0:15 0:16 0 0:16 0 0:16 0 0:17 1:15 0:18 1:15 0:12 0 1:13 1:12 1:15 0:16 1:16 0:16 1:17 1:16 <</td></td> | 0 10 2 4 9-31 14-6 12 88 4-13-1 3-56 22:43 0-0 0-0 0-0 0-0 0-0 0-0 0-0 0-0 0-0 0-0 0-0 0-0 0-0 0-0 0-0 0-0 0-0 0-0 0-0 0-0 0-0 0-0 0-0 0-0 0-0 0-0 0-0 0-0 0-0 242.0 3-45: 0-0 0-10 242.0 0-10 0-10 0-10 0-10 0-10 0-10 0-10 0-10 0-10 0-10 0-10 0-10 0-10 10 0 0 10 0 0 10 0 0 10 </td <td>0 10 2 4 9-31 14-6 12 88 4-13-1 3-50 22:43 19:94 0:0 0:0 0:0 0:0 0:0 0:0 0:0 0:0 0:0 0:0 0:0 0:0 0:0 0:0 0:0 0:0 0:0 0:0 0:0 0:0 0:0 0:0 0:0 0:0 0:0 3:45:3 0:0 0:15 0:0 15 0:15 0:0 15 0:15 0:0 15 0:15 0:16 0 0:16 0 0:16 0 0:17 1:15 0:18 1:15 0:12 0 1:13 1:12 1:15 0:16 1:16 0:16 1:17 1:16 <</td> | 0 10 2 4 9-31 14-6 12 88 4-13-1 3-50 22:43 19:94 0:0 0:0 0:0 0:0 0:0 0:0 0:0 0:0 0:0 0:0 0:0 0:0 0:0 0:0 0:0 0:0 0:0 0:0 0:0 0:0 0:0 0:0 0:0 0:0 0:0 3:45:3 0:0 0:15 0:0 15 0:15 0:0 15 0:15 0:0 15 0:15 0:16 0 0:16 0 0:16 0 0:17 1:15 0:18 1:15 0:12 0 1:13 1:12 1:15 0:16 1:16 0:16 1:17 1:16 < |

