

BASKETBALL

2019-20 GAME NOTES

J.D. CAMPBELL • SENIOR ASSISTANT AD (MBB CONTACT)

JC56@INDIANA.EDU • 812-322-1437

2019-20 SCHEDULE

DATE	OPPONENT	TIME (ET)	TV
0. 29	Gannon (Exhibition)	W, 84-54	BTN +
N. 5	Western Illinois	W, 98-65	BTN+
N. 9	Portland State	W, 85-74	BTN+
N. 12	North Alabama	W, 91-65	BTN
N. 16	Troy^	W, 100-62	BTN
N. 20	Princeton^	W, 79-54	BTN
N. 25	Louisiana Tech^	W, 88-75	BTN
N. 30	South Dakota State^	W, 64-50	BTN+
D. 3	#17/19 Florida State	[®] W, 80-64	ESPN2
D. 7	at Wisconsin+	L, 64-84	BTN
D. 10	UConn#	W, 57-54	ESPN
D. 13	Nebraska+	W, 96-90 (ot	•
D. 21	Notre Dame%	W, 62-60	ESPN
D. 29	Arkansas	L, 64-71	BTN
J. 4	at #15 Maryland+	L, 59-75	FOX
J. 8	Northwestern+	W, 66-62	BTN
J. 11	#11/12 Ohio State+	W, 66-54	FOX
J. 15	at Rutgers+	L, 50-59	BTN
J. 18	at Nebraska+	W, 82-74	BTN
J. 23	#11/9 Michigan St.+	W, 67-63	FS1
J. 26	#17 Maryland+	L, 76-77	CBS
J. 29	at #24/23 Penn State	+ L, 49-64	BTN
F. 1	at Ohio State+	L, 68-59	ESPN
F. 8	Purdue+	L, 62-74	ESPN
F. 13	#21/17 lowa+	W, 89-77	BTN
F. 16	at Michigan+	L, 65-89	CBS
F. 19	at Minnesota+	W, 68-56	BTN
F. 23	#9 Penn State+	12 p.m.	FS1
F. 27	at Purdue+	7 p.m.	FS1
M. 1	at Illinois+	2 p.m.	BTN
M. 4	Minnesota+	7 p.m.	BTN
M. 7	Wisconsin+	12 p.m.	ESPN/2
M. 11-15	Big Ten Tournament		BTN/CBS

+Big Ten Conference

Home games in **bold**

- ^ Indiana Challenge
- @ Big Ten/ACC Challenge
- #- Jimmy V Classic
- % Crossroads Classic (Bankers Life Fieldhouse)
- + Big Ten Conference Game

	UPCOMING MEDIA AVAILABILITY								
Date	Opponent	Time	Where						
F. 26	Purdue	2 p.m.	Press Room						

ARCHIE MILLER RADIO SHOW

Date	Where	<u>l ime</u>				
F. 24	Holiday Inn	7 p.m.				







@INDIANAMBB

#9 PENN STATE (20-6, 10-5 BIG) AT INDIANA (17-9, 7-8 BIG)



Sunday, Feb. 23 • 12 p.m. ET Simon Skjodt Assembly Hall (17,222) • Bloomington, Ind.



TV: FS1 (Brandon Gaudin and Donny Marshall)
Radio: IU Radio Network (Don Fischer, Errek Suhr, Joe Smith)
Series History: Indiana leads, 39-12
Last Meeting: at PSU 64, IU 49 - 1/29/20

OPENING TIP

Indiana University is in its 120th season of competition in men's basketball and will play its lone home game in a stretch of 4 of 5 on the road when it hosts Penn State on Sunday. The Hoosiers are coming off a 68-56 win at Minnesota, while Penn State fell 62-56 at home to Illinois. **PSU won the first meeting between the two teams 64-49 on January 29. The Hoosiers are tied for 4th in the country with 4 wins over nationally ranked teams (Florida State, Ohio State, Michigan State, Iowa).**

THE COACHES

Indiana Coach **Archie Miller** is in his third season of guiding the Cream and Crimson. He is 191-102 in eight-plus years as a head coach, which includes six years at the University of Dayton. His Flyer teams made NCAA Tournament appearances in each of his last four seasons, including a trip to the Elite Eight in 2014. He is 52-40 at IU. Pat Chambers is in his 9th year and is 147-146 with the Nittany Lions.

NEWS & NOTES

Freshman **Trayce Jackson-Davis** has been named Big Ten Freshman of the Week four times this season and is coming off a career-high 27-point, 16 rebound performance at Minnesota. His 16 rebounds were the most by an IU freshman since Jarred Jeffries had 17 against Penn State in 2001. He is averaging a team-best 14.0 points and 8.0 rebounds. He is just one of four freshman nationally (Vernon Carey, Jr. - Duke, Zeke Nnaji - Arizona and Isiah Stewart - Washington) to lead his team in scoring, rebounds, field goal percentage, free throws made and free throws attempted and blocked shots. **In the Big Ten, Jackson-Davis is the top freshman scorer overall and in conference games (13.4).** He also leads in overall and conference play in field goal percentage (60.1 and 55.8), blocked shots (1.9 and 1.9), free throws made (105 and 57) and attempts (149 and 80). He is second overall and in league games in rebounding (8.0 and 7.6). He is 10th in the BIG in scoring, 9th in rebounding, 2nd in field goal percentage and 6th in blocked shots.

Redshirt sophomore and Minnesota native **Race Thompson** played a career-high 25 minutes against Minnesota and had 9 points and a career-best 10 rebounds. Senior **Devonte Green** is averaging 10.7 ppg., and leads the team in 3FG% at 38.5%. He had 11 against Minnesota and has made 11 3's in his last 3 games. Senior **De'Ron Davis** tied a school record by making all 9 of his field goal attempts against Michigan (Will Sheehey, 2013 vs. Purdue). Junior **Aljami Durham** tied his season-best effort in scoring in Big Ten play (Wisconsin) with 17 points at Michigan. Sophomore **Rob Phinisee** is shooting 37.3% from long range and leads the team with 63 assists. Junior **Justin Smith** is averaging 10.8 points and leads the Hoosiers with 26 steals.

ODDS AND TRENDS

For the 3rd time this season, IU rallied from a 10-point deficit to win a game (UConn, Northwestern, Minnesota). IU posted its best defensive effort in B1G play holding the Gophers to 56 points on 34.4% shooting from the field and a 16.0% effort from long distance. The Hoosiers have shot a B1G high 607 free throws. IU is shooting 40.0% from 3FG-range in last 5 games.



ROSTER

	NUMERICAL								
#	Name	Ht.	Wt.	Pos.	Yr/Exp	Hometown/High School/Previous College			
0	Cooper Bybee#	6-1	185	G	Jr./JC	Ellettsville, Ind./Edgewood/Olney Central			
1	Aljami Durham	6-4	185	G	Jr./2L	Lilburn, Ga./Berkmar			
2	Armaan Franklin	6-4	195	G	Fr./HS	Indianapolis, Ind./Cathedral			
3	Justin Smith	6-7	230	F	Jr./2L	Buffalo Grove, III./Adlai Stevenson			
4	Trayce Jackson-Davis	6-9	245	F	Fr./HS	Greenwood, Ind./Center Grove			
5	Michael Shipp#	6-3	185	G	Fr./HS	Cincinnati, Ohio/Moeller			
10	Rob Phinisee	6-1	190	G	So./1L	Lafayette, Ind./McCutcheon			
11	Devonte Green	6-3	185	G	Sr./3L	North Babylon, N.Y./Long Island Lutheran			
14	Nathan Childress#	6-6	210	F	Fr./HS	Zionsville, Ind./Zionsville			
15	Adrian Chapman#	6-2	190	G	Sr./HS E	Brownsburg, Ind./Brownsburg			
20	De'Ron Davis	6-10	255	F	Sr./3L F	Park Hill, Colo./Overland			
21	Jerome Hunter	6-7	220	F	R-Fr./RS	Pickerington, Ohio/Pickerington North			
22	Jacquez Henderson#	6-2	185	G	Jr./TR	Winter, Park, Fla./Geneva School/Butler			
23	Damezi Anderson	6-7	225	F	So./1L	South Bend, Ind./Riley			
25	Race Thompson	6-8	235	F	R-So./1L	Plymouth, Minn./Armstrong			
50	Joey Brunk	6-11	245	F/C	R-Jr./TR	Indianapolis, Ind./Southport/Butler			

ALPHABETICAL

#	Name	Ht.	Wt.	Pos.	Yr/Exp	Hometown/High School/Previous College
23	Damezi Anderson	6-7	225	F	So./1L	South Bend, Ind./Riley
50	Joey Brunk	6-11	245	F/C	R-Jr./TR	Indianapolis, Ind./Southport/Butler
0	Cooper Bybee#	6-1	185	G	Jr./JC	Ellettsville, Ind./Edgewood/Olney Central
15	Adrian Chapman#	6-2	190	G	Sr./HS	Brownsburg, Ind./Brownsburg
14	Nathan Childress#	6-6	210	F	Fr./HS	Zionsville, Ind./Zionsville
20	De'Ron Davis	6-10	255	F	Sr./3L	Park Hill, Colo./Overland
1	Aljami Durham	6-4	185	G	Jr./2L	Lilburn, Ga./Berkmar
2	Armaan Franklin	6-4	195	G	Fr./HS	Indianapolis, Ind./Cathedral
11	Devonte Green	6-3	185	G	Sr./3L	North Babylon, N.Y./Long Island Lutheran
22	Jacquez Henderson#	6-2	185	G	Jr./TR	Winter, Park, Fla./Geneva School/Butler
21	Jerome Hunter	6-7	220	F	R-Fr./RS	Pickerington, Ohio/Pickerington North
4	Trayce Jackson-Davis	6-9	245	F	Fr./HS	Greenwood, Ind./Center Grove
10	Rob Phinisee	6-1	190	G	So./1L	Lafayette, Ind./McCutcheon
5	Michael Shipp#	6-3	185	G	Fr./HS	Cincinnati, Ohio/Moeller
3	Justin Smith	6-7	230	F	Jr./2L	Buffalo Grove, Ill./Adlai Stevenson
25	Race Thompson	6-8	235	F	R-So./1L	Plymouth, Minn./Armstrong

- Non-Scholarship

Pronunciation Guide

De'Ron - "Duh-RON" // Devonte - "Duh-VON-tay" Damezi - "DUH-me-zee" // Phinisee - "FIN-ih-see"

Head Coach: Archie Miller, (Third season - NC State, '02)

Associate Head Coach: Tom Ostrom (Third season - Minnesota, '97) Assistant Coach: Bruiser Flint (Third season - Saint Joseph's, '87) Assistant Coach: Mike Roberts (First season - Indiana, '05) Athletic Trainer: Tim Garl (39th season - Alabama '78)

Director of Athletic Performance: Clif Marshall (Third season - Louisville, '05)

Assistant A.D. - Director of Basketball Administration: Bill Comar (Third season - Kenyon, '93)

Director of Basketball Operations: Brian Walsh (Third season - Akron, '14)
Team and Recruitment Analyst: Ben Sander (Third season - Arizona, '15)
Team and Recruitment Analyst: Drew Gladstone (Third season - DePaul '09)

POSTGAME NOTES AGAINST MINNESOTA

- After trailing 23-13, senior guard **Devonte Green's** 3-pointer with 10:37 remaining in the first half sparked a 6-0 run that helped the Hoosiers claw to 23-19 at the 9:14 mark.
- Two free throws by **Green** put the Hoosiers up for good with 14:34 left in the game, 39-38. Green followed by hitting a 3-pointer on the next possession as part of a 7-0 IU run.
- With the Hoosiers leading only 60-56, IU went on an 8-0 run, capped off by a freshman forward **Trayce Jackson-Davis** layup with :59 remaining to seal off the win, 68-56.
- Jackson-Davis recorded his eighth doubledouble of the season and Indiana has won all eight of those games.
- The Hoosier defense held the Golden Gophers to 21-of-61 (34.4 percent) from the floor and 4-of-25 (16.0 percent) from behind the arc.
- IU outscored Minnesota 10-0 in second chance points, 23-9 in bench points and 34-24 in points in the paint.
- The Hoosiers had two players score in double figures on Wednesday: **Jackson-Davis** (27) and **Green** (11).
- **Jackson-Davis** finished the game with career highs in points with 27 and rebounds with 16
- Green tallied 11 points on the night, while hitting three 3-pointers and dishing out two assists
- Redshirt sophomore **Race Thompson** put up nine points and grabbed a career-high 10 boards in 25 minutes of action.
- Junior guard Aljami Durham scored seven points, while dishing out four assists in 23 minutes.
- Sophomore guard Rob Phinisee scored six points and dished out a team-high six assists, while recording two steals.
- Junior forward **Justin Smith** tallied five points and five rebounds in 32 minutes.
- Senior forward **De'Ron Davis** scored three points and grabbed a rebound in 10 minutes.
- Redshirt freshman Jerome Hunter recorded a block and a steal for the Hoosiers.
- Freshman forward **Armaan Franklin** picked up nine minutes of action.



A MAGICAL MOMENT

BLOOMINGTON, Ind. - Once a coach, always a coach.

Bob Knight, the legendary former head coach of Indiana basketball, the man who helped the Hoosiers to three of their five national championships and won nearly twice as many games as any other basketball coach in Indiana University history, returned to Simon Skjodt Assembly Hall following a near 20-year absence to the thunderous adoration of a sell-out crowd.

During a ceremony at halftime of the Hoosiers' battle with rival Purdue, former players from the 1979-80 Big Ten championship team and throughout the decades were honored, but it was Knight's appearance that was the highlight. Knight's former players were announced, then a video presentation helped introduce the coach who is, for many, Indiana basketball.

He didn't speak to the crowd. He didn't have to. Everyone else was happy to speak for him.

"I think this is one of the great days in college sports history," said Quinn Buckner, a star during his days at IU and an anchor on Knight's undefeated 1975-76 team.

Buckner was joined by another former IU star, Randy Wittman, in the hallway after halftime. The grown men were emotional. Their coach had finally returned home.

"Randy was very instrumental and led the charge," Buckner said. "We all pitched in to try to get him here to see the reaction from the people who appreciate not only Indiana basketball, but Coach Bob Knight. We thought that was really important. Get him in and let him really enjoy it. We really think he did. Did you see him get fired up?"

Knight enjoyed the warmth of the crowd and plenty of hugs with his former players, but on Branch McCracken Court once again, Knight couldn't help himself.

He pumped his first. He yelled "Play defense!" to the student section, drawing another roar from the crowd.

Again, once a coach, always a coach.

It's almost difficult to put into words how important Knight's return to Assembly Hall was to much of the Indiana fanbase. The building Knight built into one of the most intimidating in all of college basketball chanted "Bobby! Bobby! Bobby!" as Knight walked onto the court, escorted by his son, Pat Knight, Buckner, former IU player Steve Green, and former IU star Scott May.

Knight's departure from IU in 2000 was controversial, and echoes of Knight's dismissal still resound with some fans today. There were many who feared the man they called "The General" would never come back to Bloomington let alone Assembly Hall.

IU has reached out to Knight repeatedly over the years, but old wounds can take a while to heal. The time that has passed, the reasons why it took so long for Knight to come back, ultimately are irrelevant.

"We have to be realistic about today," Buckner said. "We had a historic day. The only thing that matters is that coach came back to Bloomington, and he came back to IU. What was here before is gone."

Director of Athletics Fred Glass welcomed Knight back with open arms.

"Over the course of his Hall-of-Fame career, I don't think anything meant more to Coach Knight than the relationships he developed with his players," Glass said. "It's great that he is able to enjoy this moment with so many of them. We are very pleased to welcome him back to Simon Skjodt Assembly Hall.'

Wittman wasn't shy about his feelings.

"I am emotional," Wittman said. "He's a big part of who I am and who we are. I came here as a kid and left here as a man. What I've done in my life was in a big part owed to him. It's very emotional."

Knight was emotional as well. He had tears in his eyes as the cheers washed over him, and he clearly enjoyed spending time with his players. But the spark is always there.

He embraced former guard Keith Smart, the kid who drained a floating jumper with: 04 seconds left to bring the Hoosiers their 1987 national championship. Knight hugged Smart, grabbed his shoulders, and shook him for a second. Smart immediately responded by breaking down into a defensive stance and moving his feet, recreating a drill that he had run thousands of times for Knight during his IU days.

It all made for a special moment in Indiana basketball history, the brightest spot in what has been a roller-coaster year. The 2019-20 Hoosiers fell to Purdue, but for those in attendance, the day wasn't about the present. It was about the past and dreaming of a brighter future.

"As Quinn said, I don't know if there's going to be a bigger day," Wittman said. "Hopefully we'll win a couple more national championships before long, but to have our coach go back to Indiana and let these fans and the state of Indiana show their appreciation... and he showed his appreciation for them."

Knight visited with ESPN analyst Dick Vitale on the court, joking that he wanted the headset. Knight then led the crowd in a fist-pumping chant of "De-fense!" De-fense!" again before making his way off the court with Pat Knight, Smart, and former star Mike Woodson in tow.

But then Knight stopped. He stood just short of the tunnel he had entered countless times before. He raised his hands to the student section, most of whom weren't even born when he last coached at IU. It didn't make a difference. They understood the impact of the man, the importance of the moment. The students roared one more time, and Knight stood with his head down.

He remained in place for 17 seconds, savoring the moment. The IU band broke into the final five notes of the IU fight song, and when the fans screamed the traditional "I-U!" to close the song, The General once again began marching, this time out of the spotlight.

Knight may return again in the future. He may not. It doesn't make a difference. The chance for Knight to walk on the court one more time, to bask in the roars of the crowd, has been anticipated for years. Now it has happened, and it's a moment that will provide closure for many.

Woodson was clear why he felt it was important for Knight to finally return to Assembly Hall.

"He made all his marks right here at Indiana University," Woodson said. "This is home."



LAST TIME VS. PENN STATE - 1/29/20



Official Basketball Box Score - Final Indiana at Penn State 01/30/20 Bryce Jordan Center 2019-20 Men's Basketball

Officials: Terry Wymer, Larry Scirotto, Courtney Green

			_															,	
India	na - 49		Re	cord: 15	-6 (5-5														
				FG	3P	FT	Re	bou	ınds	Fo	uls	TP	AS	то	ет	Blo	cks	+/-	ı
NO.	Name		Min	M-A	M-A	M-A	OR	DR	TOT	PF	FD	11-	AS	10	31	BS	BA	+/-	ı
3	Justin Smith	H	28:34	6-8	1-1	0-0	1	6	7	4	2	13	0	3	0	0	0	-9	ı
4	Trayce Jackson-Davis	F	30:34	5-9	0-0	4-4	3	4	7	2	2	14	0	2	1	2	0	-16	ı
50	Joey Brunk	С	14:14	3-4	0-0	0-0	1	5	6	3	1	6	0	2	0	0	0	-5	ı
1	Aljami Durham	G	30:24	1-7	1-3	2-2	0	1	1	0	1	5	1	2	0	1	1	-11	ı
10	Rob Phinisee	G	24:08	0-6	0-1	0-0	0	2	2	1	0	0	4	2	0	0	0	-14	ı
20	De'Ron Davis		17:11	2-7	0-0	2-2	2	3	5	4	2	6	1	1	0	0	1	-9	ı
23	Damezi Anderson		15:28	0-3	0-2	0-0	0	4	4	1	0	0	0	1	0	0	0	-6	ı
11	Devonte Green		21:38	2-10	0-3	0-0	0	3	3	2	0	4	3	2	0	0	0	-7	ı
2	Armaan Franklin		17:49	0-3	0-1	1-2	0	5	5	0	4	1	0	1	2	0	1	2	ı
Tear	n						4	0	4			0		2					ı
Tota	ls			19-57	2-11	9-10	11	33	44	18	12	49	9	18	3	3	3	-15	l

1	Shooti	ng By Pe	riod
	1 st FG%	10-29	34.5%
ı	3PT%	1-6	16.7%
,	FT%	7-8	87.5%
П	2 nd FG%	9-28	32.1%
ı	3PT%	1-5	20.0%
Н	FT%	2-2	100%
	GM FG%	19-57	33.3%
Т	3PT%	2-11	18.2%
	FT%	9-10	90.0%

	Oldic 04		0014. 10															
			FG	3P	FT	Re	bou	ınds	Fo	uls	тр	۸,	то	ст	Blo	cks	+/-	ı
NO.	Name	Min	M-A	M-A	M-A	OR	DR	TOT	PF	FD	11	AS	10	31	BS	BA	+/-	ı
1	Seth Lundy	15:03	1-3	1-3	0-0	1	2	3	1	1	3	0	0	0	0	0	10	
11	Lamar Stevens	33:24	7-21	0-2	3-8	2	7	9	1	6	17	2	2	4	1	2	6	ı
21	John Harrar	19:39	2-3	0-0	0-0	2	3	5	3	2	4	0	2	2	0	0	2	
0	Myreon Jones (23:26	2-7	0-4	1-2	0	2	2	2	1	5	2	1	4	0	0	21	ı
5	Jamari Wheeler (32:12	2-4	0-0	0-0	1	4	5	1	0	4	5	1	4	0	1	0	
12	Izaiah Brockington	13:00	1-4	0-0	0-0	0	0	0	1	0	2	0	0	0	1	0	-2	ı
24	Mike Watkins	20:21	1-7	0-0	6-10	2	4	6	2	6	8	0	0	1	1	0	13	
2	Myles Dread	23:28	3-6	2-5	1-2	1	1	2	1	0	9	1	0	0	0	0	15	ı
4	Curtis Jones	19:27	5-9	2-4	0-1	0	2	2	0	1	12	2	1	0	0	0	10	
Tear	n	•	•		•	2	2	4			0		0					ı
Tota	ls		24-64	5-18	11-23	11	27	38	12	17	64	12	7	15	3	3	15	

	Shooti	ng By Pe	riod
1 st	FG%	11-32	34.4%
	3PT%	2-9	22.2%
	FT%	4-8	50%
2 nd	FG%	13-32	40.6%
	3PT%	3-9	33.3%
	FT%	7-15	46.7%
GM	FG%	24-64	37.5%
	3PT%	5-18	27.8%
	FT%	11-23	47.8%
	Dood	Rall Rahr	undo: 9 C

Technical Fouls::NONE

	IND	PSU	Ti			
Biggest lead	3 (1 st 18:11)	20 (2 nd 3:01)				
Best Scoring Run	5(1st 18:11)	8(2 nd 13:03)	ħ			
Lead Changes	8					
Times Tied	9					
Time with Lead	08:08	25:55	I			

oints from	IND	PSU	Period by Period Scoring									
urnovers	6	21		1st	2nd	TOT						
aint	28	36	IND	28	21	49						
econd Chance	8	11	IND	28	21	49						
ast Breaks	7	12	PSU	28	36	64						
ench	11	31	P30	20	36	04						

IU LEADS SERIES, 39-12

11/26/78 12/12/81 1/9/93 2/9/93 1/8/94 2/5/94 1/18/95 2/25/95 1/27/96 2/14/96 1/26/97 2/11/97 2/4/98 1/31/99 1/8/00 2/2/00 1/17/01 2/3/01 1/5/02 1/8/03 3/18/03	\\\\\\\\\\\\\\\\\\\\\\\\\\\\\\\\\\\\\\	86-65 80-51 105-57 88-84** 80-72 76-66 71-69 73-60 68-85 70-55 81-57 95-76 98-95** 87-77 77-69 85-78* 61-551 78-65 68-71 68-63 68-71 69-65 84-68* 55-661 67-61 69-65	Anchorage Bloomington Bloomington Univ. Park Bloomington Bloomington Univ. Park
2/28/09 3/12/09 1/21/10 12/27/10 3/10/11 1/8/12 1/22/12 3/8/12 1/7/13 1/23/13		51-66	Univ. Park Indianapolis Univ. Park

1/11/14	W	79-76	Univ. Park
2/12/14 1/13/15	L W	66-65 76-73	Bloomingtor
2/6/16	VV I	63-68	Bloomingtor Univ. Park
1/18/17	W	78-75	Univ. Park
2/1/17	W	110-102***	Bloomingtor
1/09/18	W	74-70	Bloomingtor
12/4/18	W	64-62	Univ. Park
1/29/20	L	49-64	Univ. Park



ACTIVE INDIANA PLAYERS CAREER VS. PENN STATE

					Tota		3-Poi	nt	F-Thr	ow	ı	Rebou	nds									
##	Player	gp-gs	min	avg	fg-fga	fg%	3fg-fga	3fg%	ft-fta	ft%	off	def	tot	avg	pf	dq	а	to	blk	stl	pts	avg
04	Trayce Jackson-Davis	1-1	30	30.0	5-9	.556	0-0	.000	4-4	1.000	3	4	7	7.0	2	0	0	2	2	1	14	14.0
11	Green, Devonte	5-1	119	23.8	13-39	.333	4-16	.250	8-10	.800	1	18	19	3.8	8	0	12	9	2	2	38	7.6
10	Phinisee,Rob	2-2	53	26.5	4-15	.267	1-3	.333	3-3	1.000	0	7	7	3.5	1	0	9	3	1	1	12	6.0
20	Davis, De'Ron	4-0	59	14.8	7-18	.389	0-0	.000	10-11	.909	7	10	17	4.3	14	1	2	4	3	4	24	6.0
50	Joey Brunk	1-1	14	14.0	3-4	.750	0-0	.000	0-0	.000	1	5	6	6.0	3	0	0	2	0	0	6	6.0
01	Durham, Aljami	3-2	70	23.3	4-14	.286	3-7	.429	6-8	.750	0	3	3	1.0	4	0	4	3	2	0	17	5.7
03	Smith, Justin	3-3	59	19.7	7-15	.467	1-1	1.000	0-0	.000	5	13	18	6.0	11	0	0	7	0	2	15	5.0
02	Armaan Franklin	1-0	18	18.0	0-3	.000	0-1	.000	1-2	.500	0	5	5	5.0	0	0	0	1	0	2	1	1.0
23	Damezi Anderson	1-0	16	16.0	0-3	.000	0-2	.000	0-0	.000	0	4	4	4.0	1	0	0	1	0	0	0	0.0

ACTIVE PENN STATE PLAYERS CAREER VS. INDIANA																						
					Tota	I	3-Poi	nt	F-Thre	ow		Rebou	nds									
## Pla	ayer	gp-gs	min	avg	fg-fga	fg%	3fg-fga	3fg%	ft-fta	ft%	off	def	tot	avg	pf	dq	а	to	blk	stl	pts	avo
11 Ste	evens, Lamar	5-5	169	33.8	33-75	.440	4-11	.364	13-28	.464	7	33	40	8.0	12	0	7	13	2	9	83	16.6
04 Cu	ırtis Jones	1-0	20	20.0	5-9	.556	2-4	.500	0-1	.000	0	2	2	2.0	0	0	2	1	0	0	12	12.0
02 Dre	ead, Myles	2-1	48	24.0	7-16	.438	4-12	.333	3-4	.750	1	3	4	2.0	4	0	1	1	0	1	21	10.5
24 Wa	atkins, Mike	5-1	100	20.0	15-24	.625	0-0	.000	10-20	.500	7	24	31	6.2	11	0	1	5	4	3	40	8.0
00 Jor	nes, Myreon	2-1	38	19.0	4-12	.333	1-7	.143	1-3	.333	0	3	3	1.5	3	0	4	2	0	6	10	5.0
21 Ha	rrar, John	2-2	42	21.0	3-5	.600	0-0	.000	3-6	.500	6	5	11	5.5	6	0	0	2	0	2	9	4.5
01 Se	th Lundy	1-1	15	15.0	1-3	.333	1-3	.333	0-0	.000	1	2	3	3.0	1	0	0	0	0	0	3	3.0
05 Wh	heeler, Jamari	3-1	71	23.7	3-10	.300	0-2	.000	1-2	.500	5	9	14	4.7	3	0	9	2	2	7	7	2.3
12 Iza	aiah Brockington	1-0	13	13.0	1-4	.250	0-0	.000	0-0	.000	0	0	0	0.0	1	0	0	0	1	0	2	2.0
35 Bu	ıttrick, Trent	1-0	4	4.0	0-1	.000	0-1	.000	0-0	.000	0	0	0	0.0	0	0	0	0	0	0	0	0.0



KEY STAFF FOR THE HOOSIERS

Tom Ostrom, Associate Head Coach Enters his third year at IU...came with Miller from Dayton... also has worked at South Alabama and Florida... worked for Billy Donovan with the Gators.

Bruiser Flint. Assistant Coach

Long-time head coach at Drexel who also guided UMass and was an assistant for John Calipari at UMass... in third year at IU

Mike Roberts, Assistant Coach

Former Hoosier (2000-05) who joins the staff for his first season after serving as an assistant at UNC Greensboro. Rice and California... also was a graduate assistant under Coach Bob Knight at Texas Tech.

Bill Comar, Asst. AD/BB Admin.

Enters his third year... came from Dayton. had been a part of teams that made 16 postseason appearances, including 12 NCAA Tournament berths in stops that include Miami of Ohio. Xavier and UD.

Clif Marshall. Dir. of Ath. Perf.

In third year... longtime trainer of professional athletes, most notably several NFL standouts. Also worked with BB programs at Xavier and Davton.

Tim Garl, Athletic Trainer Enters 39th year in the program...

new training room is named in his honor.

Dr. Larry Rink, Team Doctor

Enters 40th year with the team

Dr. Steve Ahlfeld, Team Doctor

Enters 34th year with the team

Brian Walsh, Director of Operations

Enters 3rd year with the team

Ben Sander, Recruitment Analyst Enters 2nd year with the team

Drew Gladstone, Recruitment Analyst

Enters 3rd year with the team, but first as full-timer

Don Fischer, Radio Play by Play

Enters 47th year with the team Has third longest tenure in nation among pbp announcers. Ray Goss (Duquesne, 52) and Bill Hillgrove (Pitt. 51)

J.D. Campbell, Sr. Asst. AD/Communications

Enters 13th year with the team

1.000 POINT STREAK

Senior guard **Devonte Green** would need to score 114 points the rest of the season to continue the streak of at least one player from every recruiting class since 2008 eclipsing the mark.

2000	1/	1
2008	Verdell.	Jones III

2009	Jordan Hulls, Christian Watford
2010	Victor Oladipo, Will Sheehey

2011	Cody Zeller
2012	Yogi Ferrell
2013	Troy Williams

2014 James Blackmon, Jr.,

Robert Johnson

2015 Juwan Morgan

WHEN GREEN TURNS RED HOT

The Hoosiers are 7-3 when Devonte Green scores 18 points or more.

30 (5 -7 3FG)	12/3/19 vs. Fla. State
27 (7-113FG)	2/13/20 vs. lowa
26 (8-10 3FG)	3/14/19 vs. Ohio State
20 (4-5 3FG)	1/30/18 at Ohio State

JACKSON-DAVIS DOUBLE-DOUBLES

The Hoosiers are 8-0 when freshman Travce Jackson-Davis records a double-double.

27/16	2/19/20 vs. Minnesota
25/15	12/13/19 vs. Nebraska
19/14	11/30/19 vs. South Dakota State
17/14	11/16/19 vs. Troy
18/13	1/18/20 at Nebraska
21/11	1/25/19 vs. Louisiana Tech
17/10	2/13/20 vs. lowa
13/10	11/9/19 vs. Portland State

COMPARING FROSH BIG MEN AT IU

Cody Zeller, 2011-12 (B1G Frosh of the Year) 15.6 ppg., 6.6 rpg., 62.3 FG%, 216, FTA, 42 blocks

Noah Vonleh, 2013-14 (B1G Frosh of the Year) 11.3 ppg., 9.0 rpg., 52.3 FG%, 134 FTA, 41 blocks

Thomas Bryant, 2015-16 11.9 ppg., 5.8 rpg., 68.3 FG%, 136 FTA, 32 blocks

Trayce Jackson-Davis, 2019-20 14.0 ppg., 8.0 rpg., 60.1 GF%, 149 FTA, 50 blocks

RECENT IU MCDONALD'S ALL-AMERICANS

2007 Eric Gordon

2011 Cody Zeller

2012 Yogi Ferrell 2013 Noah Vonleh

2014 James Blackmon, Jr.

2015 Thomas Bryant

2018 Romeo Langford

2019 Trayce Jackson-Davis

HOOSIERS IN THE NBA/G LEAGUE

Eric Gordon - Houston Rockets Victor Oladipo - Indiana Pacers Cody Zeller - Charlotte Hornets Noah Vonleh - Denver Nuggets Yogi Ferrell - Sacramento Kings Romeo Langford - Boston Celtics **OG Anunoby - Toronto Raptors**

Thomas Bryant - Washington Wizards Juwan Morgan-Utah Jazz/Utah Stars Nick Zeisloft - Santa Cruz Warriors

GOLD JERSEY WINNERS

WEEK 1 Trayce Jackson-Davis

WEEK 2 Joey Brunk

WEEK 3 Trayce Jackson-Davis

WEEK 4 Trayce Jackson-Davis

WEEK 5 Joev Brunk

WEEK 6 Justin Smith

WEEK 7 Damezi Anderson

WEEK 8 Trayce Jackson-Davis

WEEK 9 Joey Brunk

WEEK 10 Travce Jackson-Davis

WEEK 11 Rob Phinisee

CROSSROADS DRAMATICS

Archie Miller is 3-0 in the event with 3 dramatic triumphs.

2019--Freshman Armaan Franklin hits a 3-pointer with 15.7 seconds as IU rallied from a 5-point deficit in the final 4 minutes to beat Notre Dame, 62-60. IU had led by as many as 17 in the 2nd half.

2018--Freshman Rob Phinisee hit a desperation 3-pointer at the buzzer to give IU a 71-68 win over Butler. The Hoosiers trailed by as many as 11 and the game-winner gave IU its largest lead of the contest.

2017--Junior Zach McRoberts offensive rebound off a missed Juwan Morgan free throw and feed to Morgan for a dunk with 10 seconds left, gave IU an 80-77 overtime win over Notre Dame. The Irish led by as many as 14 in the first half.



	INDIANA ALL-TIME		
1.	Calbert Cheaney	2,613*	1990-93
2.	Steve Alford	2,438	1984-87
3.	Don Schlundt	2,192	1952-55
4.	A.J. Guyton	2,100	1997-00
5.	Mike Woodson	2,061	1977-80
6.	Kevin "Yogi" Ferrell	1,986	2012-16
7.	Alan Henderson	1,979	1992-95
8.	Damon Bailey	1,741	1991-94
	,		
9.	Kent Benson	1,740	1974-77
10.	Christian Watford	1,730	2010-13
11.	Eric Anderson	1,715	1989-92
12.	Brian Evans	1,701	1993-96
13.	Scott Mav	1,593	1974-76
14.	Greg Graham	1,590	1990-93
15.	Randy Wittman	1,549	1979-83
16.	Archie Dees	1,546	1956-58
17.	Bracey Wright	1,498	2003-05
18.	D.J. White	1,447	2004-08
19.	Walt Bellamy	1,441	1959-61
	•		
20.	Ray Tolbert	1,427	1978-81
21.	Robert Johnson	1,413	2014-18
22.	Kirk Haston	1,406	1999-01
23.	Jimmy Rayl	1,401	1961-63
24.	Juwan Morgan	1,374	2015-18
25.	Andrae Patterson	1,365	1995-98
26.	Uwe Blab	1,357	1982-85
27.	Verdell Jones III	1,347	2009-12
28.	Ted Kitchel	1,336	1979-83
29.	Jordan Hulls	1,318	2010-13
30.	Tom Bolyard	1,299	1961-63
31.	Joby Wright	1,272	1970-72
32.	Steve Green	1,265	1973-75
33.	Tom VanArsdale	1,252	1963-65
34.	Dick VanArsdale	1,240	1963-65
35.	James Blackmon Jr.	1,235	2015-17
36.	Steve Downing	1,220	1971-73
37.	Tom Coverdale	1,217	2000-03
38.	Jeff Newton	1,203	2000-03
39.	Quinn Buckner	1,195	1973-76
	•		
40.	Cody Zeller	1,157	2011-13
41.	Will Sheehey	1,120	2011-14
42.	Victor Oladipo	1.117	2010-13
43.	Troy Williams	1,115	2013-16
44.	Marshall Strickland	1,106	2003-06
45.	Vernon Payne	1,101	1966-68
46.	Joe Cooke		1968-69
		1,099	
47.	Bob Leonard	1,098	1952-54
48.	Daryl Thomas	1,095	1984-87
49.	Rick Calloway	1,073	1986-88
50.	Jay Edwards	1,038	1988-89
51.	Butch Joyner	1,030	1966-68
52.	Jared Jeffries	1,008	2001-02
53.	Matt Nover	978	1990-93
54.	Isiah Thomas	968	1980-81
55.	Luke Recker	954	1998-99
56	John Ritter	925	1971-73
57.	Wayne Radford	922	1975-78
58.	Neil Reed	920	1995-97
59.	Ken Johnson	919	1968-70
60.	John Laskowski	903	1973-75
61.	Pat Graham	890	1990-91,93-94
62.	Wally Choice	889	1954-56
63.	Michael Lewis	887	1997-00
64.	Devonte Green	886	2016-pr.

ARCHIE MILLER RECORD WHEN...

ARCHIE MILLER RECE	NUD MUPI	l
Controlling the tip Scoring first Leading at the half Trailing at the half Tied at the half Leading with 5:00 left Trailing with 5:00 left Trailing with 5:00 left Overtime Games Game decided by 1-5 points Game decided by 1-15 points Game decided by 11-15 points Game decided by 16+ points Vs. ranked opponents Vs. unranked opponents	AT IU W-L 29-10 22-13 39-9 11-28 1-4 43-5 6-34 2-1 4-2 17-10 5-13 9-6 21-11 9-16 42-23	19-'20 W-L 10-4 10-4 14-1 3-7 0-1 15-2 1-7 1-0 1-0 4-1 2-3 6-2 5-3 4-3 13-6
REBOUNDING Out-rebounds opponent Out-rebounded by opponent Rebounds are even	43-14 9-24 1-1	15-4 2-5 0-0
TURNOVERS Forces more turnovers Commits more turnovers Turnovers are even	36-10 13-27 3-3	12-0 4-9 1-0
FIELD GOALS Shoots 50% or better Shoots between 40-49% Shoots below 40%	26-4 23-20 3-16	7-1 9-5 1-3
THREE-POINTERS Shoots 50% or better Shoots between 40-49% Shoots below 40%	7-1 8-5 37-34	2-1 2-1 13-7
OFFENSE Scores less than 60 points Scores 60-69 points Scores 70-79 points Scores 80+ points	1-14 13-16 14-9 24-1	1-4 6-4 1-1 9-0
Allows less than 60 points Allows 60-69 points Allows 70-79 points Allows 80+ points	14-3 20-7 14-20 3-10	5-1 7-2 4-4 1-2
BENCH SCORING Bench out-scores opponent Opponent bench scores more Bench scoring is even	32-21 17-19 3-0	12-5 5-4 0-0
FREE THROW SHOOTING Shoots 70% or better Shoots 60-69% Shoots less than 60%	21-14 16-14 15-12	8-5 4-2 5-2
DOUBLE FIGURE SCORING 0 in double figures 1 in double figures 2 in double figures 3 in double figures 4 in double figures 5+ in double figures	1-0 0-5 6-15 19-14 18-4 7-2	1-0 0-1 2-4 7-4 6-0 1-0
BY MONTH November December January February March	16-5 14-5 8-17 9-10 5-3	7-0 4-2 4-4 2-3 0-0
DAY OF THE WEEK Sunday Monday Tuesday Wednesday Thursday Friday Saturday	4-7 4-2 10-7 7-6 5-3 6-5 16-7	0-3 1-0 4-0 3-2 2-0 1-0 6-4

ASSOCIATED PRESS	TOP	25
(Feb. 16)		

RK	TEAM	REC	PTS
1	Baylor	23-1	1559
2	Gonzaga	26-1	1518
3	Kansas	22-3	1434
4	San Diego State	26-0	1404
5	Dayton	23-2	1294
6	Duke	22-3	1285
7	Maryland	21-4	1194
8	Florida State	21-4	1088
9	Penn State	20-5	1024
10	Kentucky	20-5	1011
11	Louisville	21-5	837
12	Villanova	19-6	824
13	Auburn	22-3	818
14	Oregon	20-6	742
15	Creighton	20-6	718
16	Seton Hall	18-7	672
17	West Virginia	18-7	552
18	Colorado	20-6	501
19	Marquette	17-7	404
20	Iowa	18-8	254
21	Butler	19-7	242
22	Houston	20-6	237
23	BYU	21-7	188
24	Arizona	18-7	102
25	Ohio State	17-8	95

Others receiving votes: Texas Tech 92, Michigan State 87, Michigan 83, LSU 55, Rhode Island 39, Virginia 32, Cincinnati 14, Stephen F. Austin 14, Illinois 12, Northern Iowa 9, Utah State 8, Rutgers 6, Florida 6, East Tennessee State 5, Saint Mary's 4, Tulsa 3, Richmond 3, SMU 2, New Mexico State 2, Wright State 1, Arizona State 1

USA TODAY COACHES POLL (Feb. 16)

	(rep	. TO)	
RK	TEAM	REC	PTS
1	Baylor	23-1	788
2	Gonzaga	26-1	772
2	Kansas	22-3	723
4	San Diego St.	26-0	717
5	Dayton	23-2	659
6	Duke	22-3	652
7	Maryland	21-4	601
8	Florida State	21-4	524
9	Penn St.	20-5	503
10	Kentucky	20-5	488
11	Louisville	21-5	466
12	Auburn	22-3	398
13	Villanova	19-6	383
14	Seton Hall	18-7	355
15	Creighton	20-6	340
16	Oregon	20-6	311
17	Colorado	20-6	287
18	West Virginia	18-7	279
19	Marquette	17-7	171
20	lowa	18-8	168
21	Arizona	18-7	132
22	Houston	20-6	131
23	Butler	19-7	124
24	Ohio St.	17-8	79
25	Michigan St	17-9	76

Others receiving votes: Texas Tech 59; Brigham Young 56; Michigan 44; Illinois 24; Virginia 20; Louisiana State 16; Northern Iowa 10; Rhode Island 9; Southern Methodist 6; Oklahoma 6; St. Mary's 5; Florida 5; Rutgers 3; East Tennessee St. 3; Cincinnati 3; Stephen F. Austin 2; Wisconsin 1; Arizona State 1.

Saturday



HOOSIER BASKETBALL SIGNS THREE TO NATIONAL LETTERS OF INTENT

Indiana University men's basketball coach Archie Miller has announced the signing of national letters of intent for three students-athletes to attend IU and play basketball for the Hoosiers beginning next season. Joining the Cream and Crimson will be guard Trey Galloway (Culver, IN/Culver Academy), forward Jordan Geronimo (Newark, N.J./St. Paul's) and guard Anthony Leal (Bloomington, IN/South).

The class is currently rated 20th in the country by 247Sports.com.

Quoting Coach Miller"We are excited to add three high-quality young men and their families to the Indiana basketball program. Anthony, Jordan and Trey have competed at championship levels in high school, AAU and have been extremely well coached throughout their lives. They bring toughness, athleticism, versatility and a high basketball IQ and represent everything we look for on and off the court. They make others better, will have a positive impact on our team culture and are prepared to help us compete at the highest level in the Big Ten."

Trey Galloway

G 6-4.200

Culver, IN (Culver Academies) Ranked #139: 247, #137, Rivals.com

Helped Culver Academies, which is coached by his father, Mark, to an Indiana Class 3A state title in 2018 and a championship game appearance in 2019 ..l. averaged 16.2 points, 6.4 rebounds, 3.6 assists and 1.4 steals per game... earned a spot on the "core six" Indiana Junior All-Star team... named to the Indiana Basketball Coaches Association Underclass All-State-Supreme 15... named second-team All-State by AP... played for Indiana Elite and Coach Mike Fox where he averaged 16.1 points, shot 42.9 percent from 3-point range, 61.4 percent overall from the field and 66.7 percent from the line this past summer ... also averaged 3.9 rebounds, 2.1 assists, 1.4 turnovers and 0.6 steals per game... is the son of Mark and Dawn Galloway...father played collegiately at Bethel (IN).

Jordan Geronimo

F 6-6 195 Newark, N.J. (St. Pauls School) Ranked #81: 247, #77: Rivals.com

Has a 7-foot wingspan... at St. Paul's, Geronimo averaged 14.2 points per game as a junior while shooting 52% on two-pointers and 38% from three-point range... added 8.0 rebounds, 3.0 blocks, 2.0 assists and 2.0 steals per contest... coached by Maxwell Gordon... played AAU ball for Mass Rivals and coach Vin Pastore where they advanced to the Adidas Gauntlet finals... averaged 9.1 points per game and shot 56 percent from the field and 36.4 percent from behind the 3-point line... is the son of Jose and Dawn Geronimo... Dawn (Royster) was a standout basketball player at North Carolina.

Anthony Leal

G 6-5 195

Bloomington, IN (Bloomington South) Ranked #101: 247, #112: Rivals.com

An outstanding student who is a direct admit to the Kelley School of Business... at Bloomington South, he averaged 19.9 points, 4.9 rebounds, 2.7 assists and 2.1 steals as a junior... led team to a sectional title and a spot in the regional championship game... has scored 1,143 points ... as a sophomore, he made 66 3-pointers, knocking down better than 51 percent of his attempts from beyond the arc while averaging 14.4 points per game... played for legendary coach J.R. Holmes and attended same high school as former Hoosier standout Jordan Hulls... named to the Indiana Basketball Coaches Association Underclass All-State-Supreme 15... earned a spot on the "core six" Indiana Junior All-Star team... played AAU for Mike Fox and Indiana Elite... is the son of Martin and Sherry Leal.





INDIANA UNIVERSITY BICENTENNIAL

200 Years in the Making - Celebrating the IU Bicentennial

Two centuries ago, pioneer Hoosiers recognized that education was essential to Indiana's prosperity, and they made a provision for it in the state's constitution. Indiana Seminary was founded on January 20, 1820. It became Indiana College in 1828 and Indiana University in 1838. An early Trustee noted that when IU welcomed its first students, "a fire was kindled on the altar of learning that has never been extinguished."

Over 200 years, that fire has grown stronger. It has fueled an engine of prosperity for Indiana and the nation, sparked discoveries that solve the world's problems, and illuminated possibilities of human imagination. The original class of 12 men has become a diverse student community more than 110,000 strong from 139 countries. The single building that comprised our first campus is today a statewide network of IU campuses and a global online learning environment. And with the nation's third largest alumni body, IU has graduates in every corner of the world.

"The IU Bicentennial is an opportunity to reflect on Indiana University's first 200 years, and to envision all that it will become in its next century," said Indiana University President Michael A. McRobbie.

The Indiana University Bicentennial is a multi-year, multi-campus program that is academically driven, historically grounded, intellectually stimulating, and enjoyable. Through focused study and criticism, reflection, celebration, and documentation, the Bicentennial demonstrates how Indiana University has served as a "people's university." The Program includes a dynamic series of Bicentennial Signature Projects complemented by activities stemming from individuals, departments, schools, and campuses.

The Goals of the IU Bicentennial are:

- Celebrate and recognize
- Chronicle, document, and explore
- Inspire and engage

Glass Honors Fischer, Rink With IU Bicentennial Medal

IU Vice President and Director of Intercollegiate Athletics Fred Glass presented IU play-by-play voice Don Fischer and team physician Dr. Larry Rink with the IU Bicentennial Medal previously this season.

The IU Bicentennial medal is awarded to organizations and individuals who, through their personal, professional, artistic, or philanthropic efforts, have broadened the reach of Indiana University around the state, nation, and world. Recipients have enlarged the footprint of IU, or have helped put IU on the map in unique ways, and should be seen as models for future students, faculty, alumni, and organizations to emulate as IU enters its third century.

Fischer clearly reaches that intentionally high bar. Since first coming onto the IU scene in 1973 as the play-by-play voice of Indiana Football, he's been the person that millions of Hoosier fans have trusted to share what unfolds on the field and the court for their beloved Indiana Hoosiers. He's been behind the microphone for many of the truly great moments in IU Athletics history, including three of Indiana's five NCAA men's basketball championships. His longevity is exceeded only by his excellence at his craft, as he has been honored as the National Sports Media Association's Indiana Sportscaster of the Year 26 times.

Dr. Rink is in his 40th season with the Indiana Basketball program. He initiated cardiovascular testing on IU players in 1980 and is considered a pioneer in this area and is a founding member of the Sports Cardiology Division of the American College of Cardiology. Dr. Rink practices cardiology and sports medicine in Bloomington. He is a graduate of the Indiana University School of Medicine and completed his internal medicine residency and cardiovascular fellowship at IU. He is currently a clinical professor of medicine with the IU School of Medicine. Dr. Rink served as the Medical Director for IU Sports Medicine Program in Bloomington for many years. He now serves as Executive Director of the Dr. Lawrence D. Rink Sports Medicine and Technology Center in our athletic complex. He is the recipient of the Distinguished Alumnus Award from the IU School of Medicine and has an Honorary "I" Men Association appointment.



2019-20 SEASON STATS

Overall record: 17-9 Conf: 7-8 Home: 13-3 Away: 2-6 Neutral: 2-0

					Total		3-Poir	nt	F-Thro	W		Rebou	ınds									
##	Player	gp-gs	min	avg	fg-fga	fg%	3fg-fga	3fg%	ft-fta	ft%	off	def	tot	avg	pf	dq	а	to	blk	stl	pts	avg
04	Trayce Jackson-Davis	26-26	754	29.0	131-218	.601	0-0	.000	105-149	.705	75	134	209	8.0	49	0	34	33	50	17	367	14.1
03	Justin Smith	26-26	790	30.4	106-213	.498	9-33	.273	59-91	.648	54	84	138	5.3	56	0	23	44	9	26	280	10.8
11	Devonte Green	23-6	517	22.5	80-210	.381	45-117	.385	40-55	.727	7	56	63	2.7	24	0	48	42	5	18	245	10.7
01	Aljami Durham	26-26	686	26.4	75-177	.424	28-79	.354	74-93	.796	4	49	53	2.0	54	1	68	46	9	16	252	9.7
50	Joey Brunk	26-26	543	20.9	84-159	.528	0-0	.000	25-49	.510	45	98	143	5.5	53	0	20	30	9	5	193	7.4
10	Rob Phinisee	21-11	481	22.9	51-134	.381	19-51	.373	27-38	.711	2	44	46	2.2	47	1	69	46	5	19	148	7.0
21	Jerome Hunter	24-0	335	14.0	31-88	.352	14-51	.275	24-32	.750	14	38	52	2.2	33	1	7	20	5	6	100	4.2
02	Armaan Franklin	26-9	394	15.2	34-101	.337	13-56	.232	19-30	.633	2	39	41	1.6	43	0	37	26	2	8	100	3.8
25	Race Thompson	23-0	282	12.3	27-54	.500	3-10	.300	20-29	.690	25	58	83	3.6	28	0	9	9	14	14	77	3.3
23	Damezi Anderson	18-0	222	12.3	17-54	.315	8-35	.229	9-10	.900	11	28	39	2.2	24	0	17	13	3	4	51	2.8
20	De'Ron Davis	25-0	209	8.4	28-57	.491	0-1	.000	14-31	.452	15	21	36	1.4	36	0	11	16	4	8	70	2.8
00	Cooper Bybee	4-0	4	1.0	1-1	1.000	1-1	1.000	0-0	.000	0	0	0	0.0	1	0	0	0	0	0	3	0.8
22	Jacquez Henderson	1-0	1	1.0	0-0	.000	0-0	.000	0-0	.000	0	0	0	0.0	0	0	0	0	0	0	0	0.0
14	Nathan Childress	3-0	5	1.7	0-3	.000	0-0	.000	0-0	.000	2	1	3	1.0	0	0	0	0	0	0	0	0.0
05	Michael Shipp	1-0	1	1.0	0-0	.000	0-0	.000	0-0	.000	0	0	0	0.0	0	0	0	0	0	0	0	0.0
15	Adrian Chapman	1-0	1	1.0	0-1	.000	0-0	.000	0-0	.000	0	0	0	0.0	0	0	0	0	0	0	0	0.0
	Team										39	34	73					15				
	Total	26	5225		665-1470	.452	140-434	.323	416-607	.685	295	684	979	37.7	448	3	343	340	115	141	1886	72.5
	Opponents	26	5225		619-1465	.423	193-587	.329	329-481	.684	222	593	815	31.3	499	13	333	327	88	163	1760	67.7

TEAM STATISTICS	IND	OPP		Date
SCORING	1886	1760	_	11/05/19
Points per game	72.5	67.7		11/09/19
Scoring margin	+4.8	-		11/12/19
FIELD GOALS-ATT	665-1470	619-1465		11/16/19
Field goal pct	.452	.423		11/20/19
3 POINT FG-ATT	140-434	193-587		11/25/19
3-point FG pct	.323	.329		11/30/19
3-pt FG made per game	5.4	7.4		12/03/19
FREE THROWS-ATT	416-607	329-481	*	12/07/19
Free throw pct	.685	.684		12/10/19
F-Throws made per game	16.0	12.7	*	12/13/19
REBOUNDS	979	815		12/21/19
Rebounds per game	37.7	31.3		12/29/19
Rebounding margin	+6.3	-	*	01/04/20
ASSISTS	343	333	*	01/08/20
Assists per game	13.2	12.8	*	01/11/20
TURNOVERS	340	327	*	01/15/20
Turnovers per game	13.1	12.6	*	01/18/20
Turnover margin	-0.5	-	*	01/23/20
Assist/turnover ratio	1.0	1.0	*	01/26/20
STEALS	141	163	*	01/29/20
Steals per game	5.4	6.3	*	02/01/20
BLOCKS	115	88	*	02/08/20
Blocks per game	4.4	3.4	*	02/13/20
ATTENDANCE	258033	136184	*	02/16/20
Home games-Avg/Game	16-16127	8-13338	*	02/19/20
Neutral site-Avg/Game	-	2-14742		

Score by Periods	1st	2nd	OT	Totals
Indiana	946	926	14	1886
Opponents	869	883	8	1760

	Date	Opponent		Score	Att.
	11/05/19	WESTERN ILL.	W	98-65	17222
	11/09/19	PORTLAND ST.	W	85-74	17222
	11/12/19	NORTH ALA.	W	91-65	17222
	11/16/19	TROY	W	100-62	17222
	11/20/19	PRINCETON	W	79-54	17222
	11/25/19	LOUISIANA TECH	W	88-75	11930
	11/30/19	SOUTH DAKOTA ST.	W	64-50	12562
	12/03/19	FLORIDA ST.	W	80-64	17222
*	12/07/19	at Wisconsin	L	64-84	17287
	12/10/19	vs UConn	W	57-54	10945
*	12/13/19	NEBRASKA	Wot	96-90	17222
	12/21/19	vs Notre Dame	W	62-60	18538
	12/29/19	ARKANSAS	L	64-71	14892
*	01/04/20	at Maryland	L	59-75	16631
*	01/08/20	NORTHWESTERN	W	66-62	13751
*	01/11/20	OHIO ST.	W	66-54	15456
*	01/15/20	at Rutgers	L	50-59	8000
*	01/18/20	at Nebraska	W	82-74	15925
*	01/23/20	MICHIGAN ST.	W	67-63	17222
*	01/26/20	MARYLAND	L	76-77	17222
*	01/29/20	at Penn St.	L	49-64	7656
*	02/01/20	at Ohio St.	L	59-68	18809
*	02/08/20	PURDUE	L	62-74	17222
*	02/13/20	IOWA	W	89-77	17222
*	02/16/20	at Michigan	L	65-89	12707
*	02/19/20	at Minnesota	W	68-56	9686

^{* -} Conference game



2019-20 BIG TEN ONLY STATS

RECORD:	OVERALL	HOME	AWAY	NEUTRAL
ALL GAMES	7-8	5-2	2-6	0-0
CONFERENCE	7-8	5-2	2-6	0-0
NON-CONFERENCE	0-0	0-0	0-0	0-0

					Total		3-Poir	nt	F-Thro	W		Rebou	ınds									
##	Player	gp-gs	min	avg	fg-fga	fg%	3fg-fga	3fg%	ft-fta	ft%	off	def	tot	avg	pf	dq	а	to	blk	stl	pts	avg
04	Trayce Jackson-Davis	15-15	446	29.7	72-129	.558	0-0	.000	57-80	.713	41	73	114	7.6	28	0	25	20	28	7	201	13.4
03	Justin Smith	15-15	465	31.0	57-117	.487	4-18	.222	30-48	.625	27	52	79	5.3	33	0	15	26	4	8	148	9.9
01	Aljami Durham	15-15	393	26.2	35-96	.365	17-47	.362	48-60	.800	0	27	27	1.8	29	1	35	25	3	9	135	9.0
11	Devonte Green	15-3	303	20.2	41-123	.333	25-67	.373	28-35	.800	7	41	48	3.2	16	0	26	23	3	6	135	9.0
10	Rob Phinisee	14-11	354	25.3	38-96	.396	15-39	.385	10-16	.625	1	29	30	2.1	34	0	46	31	5	16	101	7.2
50	Joey Brunk	15-15	312	20.8	47-91	.516	0-0	.000	10-22	.455	27	50	77	5.1	34	0	8	17	4	3	104	6.9
21	Jerome Hunter	14-0	209	14.9	18-51	.353	11-32	.344	12-16	.750	9	24	33	2.4	18	0	6	12	2	1	59	4.2
20	De'Ron Davis	15-0	143	9.5	24-39	.615	0-1	.000	6-16	.375	9	16	25	1.7	22	0	6	8	2	4	54	3.6
25	Race Thompson	12-0	144	12.0	14-33	.424	2-6	.333	6-11	.545	11	28	39	3.3	14	0	3	5	9	8	36	3.0
02	Armaan Franklin	15-1	177	11.8	13-47	.277	5-26	.192	4-8	.500	0	17	17	1.1	23	0	13	11	2	4	35	2.3
23	Damezi Anderson	8-0	79	9.9	2-21	.095	1-14	.071	5-6	.833	4	13	17	2.1	8	0	4	3	1	2	10	1.3
00	Cooper Bybee	1-0	0	0.0	0-0	.000	0-0	.000	0-0	.000	0	0	0	0.0	0	0	0	0	0	0	0	0.0
	Team										27	10	37					10				
	Total	15	3025		361-843	.428	80-250	.320	216-318	.679	163	380	543	36.2	259	1	187	191	63	68	1018	67.9
	Opponents	15	3025		379-857	.442	113-330	.342	195-285	.684	133	353	486	32.4	267	4	209	159	55	85	1066	71.1

TEAM STATISTICS	IND	OPP
SCORING	1018	1066
Points per game	67.9	71.1
Scoring margin	-3.2	-
FIELD GOALS-ATT	361-843	379-857
Field goal pct	.428	.442
3 POINT FG-ATT	80-250	113-330
3-point FG pct	.320	.342
3-pt FG made per game	5.3	7.5
FREE THROWS-ATT	216-318	195-285
Free throw pct	.679	.684
F-Throws made per game	14.4	13.0
REBOUNDS	543	486
Rebounds per game	36.2	32.4
Rebounding margin	+3.8	-
ASSISTS	187	209
Assists per game	12.5	13.9
TURNOVERS	191	159
Turnovers per game	12.7	10.6
Turnover margin	-2.1	-
Assist/turnover ratio	1.0	1.3
STEALS	68	85
Steals per game	4.5	5.7
BLOCKS	63	55
Blocks per game	4.2	3.7
ATTENDANCE	115317	106701
Home games-Avg/Game	7-16474	8-13338
Neutral site-Avg/Game	-	0-0

Score by Periods	1st	2nd	OT	Totals
Indiana	481	523	14	1018
Opponents	531	527	8	1066

	Date	Opponent		Score	Att.
*	12/07/19	at Wisconsin	L	64-84	17287
*	12/13/19	NEBRASKA	Wot	96-90	17222
*	01/04/20	at Maryland	L	59-75	16631
*	01/08/20	NORTHWESTERN	W	66-62	13751
*	01/11/20	OHIO ST.	W	66-54	15456
*	01/15/20	at Rutgers	L	50-59	8000
*	01/18/20	at Nebraska	W	82-74	15925
*	01/23/20	MICHIGAN ST.	W	67-63	17222
*	01/26/20	MARYLAND	L	76-77	17222
*	01/29/20	at Penn St.	L	49-64	7656
*	02/01/20	at Ohio St.	L	59-68	18809
*	02/08/20	PURDUE	L	62-74	17222
*	02/13/20	IOWA	W	89-77	17222
*	02/16/20	at Michigan	L	65-89	12707
*	02/19/20	at Minnesota	W	68-56	9686

^{* -} Conference game



SPECIALTY STATS

Game	Paint	2nd	Off TO	FB	Bench
W. Illinois	58/22	15/11	20/12	31/5	29/15
Portland St.	52/33	23/12	18/8	18/14	26/9
N. Alabama	24/16	8/4	23/10	12/2	46/23
Troy	38/20	18/7	23/11	14/8	33/39
Princeton	50/22	6/14	22/9	13/2	28/19
La. Tech	34/36	9/2	20/16	9/15	30/46
SDSU	30/24	6/7	9/13	15/2	18/30
Florida St.	30/28	9/11	16/14	9/10	33/20
@ Wisconsin	30/32	12/11	6/18	11/5	21/17
UConn	34/30	9/12	12/7	7/7	17/5
Nebraska	52/42	26/10	10/21	19/18	28/3
Notre Dame	34/24	15/10	10/16	8/13	19/25
Arkansas	34/20	9/12	6/9	4/15	14/6
@ Maryland	22/34	13/13	9/25	10/10	13/9
Northwestern	32/36	12/9	13/15	17/2	5/14
Ohio St.	20/16	7/13	14/12	3/2	31/18
@ Rutgers	34/36	12/9	13/18	19/19	2/17
@ Nebraska	40/30	15/9	10/13	9/11	21/15
Mich. State	34/18	11/4	17/6	8/4	16/10
Maryland	36/30	11/9	7/8	13/11	37/12
@ Penn St.	28/36	8/11	6/21	7/12	11/31
@ Ohio St.	20/26	0/8	9/10	4/0	24/18
Purdue	20/28	12/7	11/17	1/11	17/33
lowa	30/38	6/8	25/18	22/7	45/16
@ Michigan	42/40	5/17	5/8	1/5	24/30
@ Minnesota	34/24	10/0	16/6	5/4	23/9

STARTING LINEUPS

Game	1	2	3	4	5
W. Illinois	Franklin	Durham	Smith	TJD	Brunk
Portland St.	Franklin	Durham	Smith	TJD	Brunk
N. Alabama	Franklin	Durham	Smith	TJD	Brunk
Troy	Franklin	Durham	Smith	TJD	Brunk
Princeton	Franklin	Durham	Smith	TJD	Brunk
La. Tech	Franklin	Durham	Smith	TJD	Brunk
SDSU	Franklin	Durham	Smith	TJD	Brunk
Florida St.	Franklin	Durham	Smith	TJD	Brunk
@ Wisconsir	n Franklin	Durham	Smith	TJD	Brunk
UConn	Green	Durham	Smith	TJD	Brunk
Nebraska	Green	Durham	Smith	TJD	Brunk
Notre Dame	Green	Durham	Smith	TJD	Brunk
Arkansas	Green	Durham	Smith	TJD	Brunk
@ Maryland	Green	Durham	Smith	TJD	Brunk
Northweste	rn Green	Durham	Smith	TJD	Brunk
Ohio St.	Phinisee	Durham	Smith	TJD	Brunk
@ Rutgers	Phinisee	Durham	Smith	TJD	Brunk
@ Nebraska	Phinisee	Durham	Smith	TJD	Brunk
Mich. State	Phinisee	Durham	Smith	TJD	Brunk
Maryland	Phinisee	Durham	Smith	TJD	Brunk
@ Penn St.	Phinisee	Durham	Smith	TJD	Brunk
@ Ohio St.	Phinisee	Durham	Smith	TJD	Brunk
Purdue	Phinisee	Durham	Smith	TJD	Brunk
Iowa	Phinisee	Durham	Smith	TJD	Brunk
@ Michigan	Phinisee	Durham	Smith	TJD	Brunk
@ Minnesot	aPhinisee	Durham	Smith	TJD	Brunk



INDIANA TEAM GAME-BY-GAME

Opponent	Date	Score		fg-fga	pct	3fg-fga	pct	ft-fta	pct	off	def	tot	avg	pf	а	t/o	blk	stl	pts	avg
WESTERN ILL.	11/05/19	98-65	W	38-65	.585	5-11	.455	17-25	.680	14	33	47	47.0	12	18	11	6	6	98	98.0
PORTLAND ST.	11/09/19	85-74	W	30-60	.500	3-14	.214	22-30	.733	16	25	41	44.0	22	11	10	4	4	85	91.5
NORTH ALA.	11/12/19	91-65	W	23-46	.500	8-21	.381	37-45	.822	7	21	28	38.7	23	12	13	9	6	91	91.3
TROY	11/16/19	100-62	W	35-65	.538	9-23	.391	21-30	.700	15	36	51	41.8	25	21	12	6	11	100	93.5
PRINCETON	11/20/19	79-54	W	31-55	.564	3-10	.300	14-17	.824	7	27	34	40.2	13	19	9	2	8	79	90.6
LOUISIANA TECH	11/25/19	88-75	W	27-56	.482	6-19	.316	28-38	.737	9	29	38	39.8	15	13	18	4	7	88	90.2
SOUTH DAKOTA ST.	11/30/19	64-50	W	24-58	.414	7-20	.350	9-18	.500	16	29	45	40.6	15	12	19	7	6	64	86.4
FLORIDA ST.	12/03/19	80-64	W	25-45	.556	7-15	.467	23-38	.605	10	25	35	39.9	19	10	18	4	5	80	85.6
at Wisconsin	12/07/19	64-84	L	21-50	.420	5-14	.357	17-26	.654	10	18	28	38.6	19	12	12	3	3	64	83.2
vs UConn	12/10/19	57-54	W	21-57	.368	2-13	.154	13-18	.722	11	23	34	38.1	15	14	13	3	11	57	80.6
NEBRASKA	12/13/19	96-90	Wot	32-68	.471	5-25	.200	27-38	.711	19	35	54	39.5	14	14	15	6	5	96	82.0
vs Notre Dame	12/21/19	62-60	W	25-61	.410	5-17	.294	7-12	.583	15	27	42	39.8	13	14	12	4	5	62	80.3
ARKANSAS	12/29/19	64-71	L	25-59	.424	5-21	.238	9-18	.500	12	29	41	39.8	17	12	14	3	4	64	79.1
at Maryland	01/04/20	59-75	L	22-61	.361	4-18	.222	11-18	.611	15	27	42	40.0	21	7	14	6	3	59	77.6
NORTHWESTERN	01/08/20	66-62	W	20-54	.370	3-14	.214	23-30	.767	15	25	40	40.0	13	11	16	4	9	66	76.9
OHIO ST.	01/11/20	66-54	W	20-49	.408	6-12	.500	20-36	.556	8	27	35	39.7	19	10	11	4	11	66	76.2
at Rutgers	01/15/20	50-59	L	19-60	.317	2-19	.105	10-12	.833	11	26	37	39.5	17	6	15	2	4	50	74.6
at Nebraska	01/18/20	82-74	W	31-61	.508	8-26	.308	12-20	.600	12	36	48	40.0	17	21	16	8	2	82	75.1
MICHIGAN ST.	01/23/20	67-63	W	26-57	.456	4-12	.333	11-20	.550	10	21	31	39.5	15	12	8	2	6	67	74.6
MARYLAND	01/26/20	76-77	L	30-57	.526	9-19	.474	7-10	.700	9	24	33	39.2	17	22	6	2	0	76	74.7
at Penn St.	01/29/20	49-64	L	19-57	.333	2-11	.182	9-10	.900	11	33	44	39.4	17	9	17	3	3	49	73.5
at Ohio St.	02/01/20	59-68	L	19-42	.452	7-12	.583	14-18	.778	4	20	24	38.7	12	10	13	5	4	59	72.8
PURDUE	02/08/20	62-74	L	22-51	.431	7-21	.333	11-14	.786	8	20	28	38.3	22	15	14	5	2	62	72.3
IOWA	02/13/20	89-77	W	28-61	.459	11-21	.524	22-32	.688	16	23	39	38.3	20	16	17	5	11	89	73.0
at Michigan	02/16/20	65-89	L	28-61	.459	3-12	.250	6-12	.500	7	14	21	37.6	18	7	7	3	1	65	72.7
at Minnesota	02/19/20	68-56	W	24-54	.444	4-14	.286	16-22	.727	8	31	39	37.7	18	15	10	5	4	68	72.5
Indiana		1886		665-1470	.452	140-434	.323	416-607	.685	295	684	979	37.7	448	343	340	115	141	1886	72.5
Opponents		1760		619-1465	.423	193-587	.329	329-481	.684	222	593	815	31.3	499	333	327	88	163	1760	67.7



INDIANA OPPONENT GAME-BY-GAME

Opponent	Date	Score		fg-fga	pct	3fg-fga	pct	ft-fta	pct	off	def	tot	avg	pf	а	t/o	blk	stl	pts	avg
WESTERN ILL.	11/05/19	98-65	W	22-64	.344	7-24	.292	14-15	.933	9	19	28	28.0	20	9	12	3	6	65	65.0
PORTLAND ST.	11/09/19	85-74	W	21-51	.412	8-16	.500	24-32	.750	7	17	24	26.0	22	8	10	5	7	74	69.5
NORTH ALA.	11/12/19	91-65	W	19-44	.432	7-14	.500	20-27	.741	6	21	27	26.3	31	7	22	0	9	65	68.0
TROY	11/16/19	100-62	W	20-63	.317	5-25	.200	17-31	.548	16	22	38	29.3	25	13	16	3	7	62	66.5
PRINCETON	11/20/19	79-54	W	19-51	.373	6-27	.222	10-13	.769	7	18	25	28.4	14	10	15	2	7	54	64.0
LOUISIANA TECH	11/25/19	88-75	W	28-57	.491	10-25	.400	9-15	.600	2	27	29	28.5	28	17	20	2	13	75	65.8
SOUTH DAKOTA ST.	11/30/19	64-50	W	19-56	.339	6-28	.214	6-8	.750	7	22	29	28.6	16	8	17	2	6	50	63.6
FLORIDA ST.	12/03/19	80-64	W	25-53	.472	7-19	.368	7-16	.438	7	18	25	28.1	24	7	14	2	8	64	63.6
at Wisconsin	12/07/19	64-84	L	30-56	.536	8-20	.400	16-18	.889	8	21	29	28.2	18	13	4	6	5	84	65.9
vs UConn	12/10/19	57-54	W	21-51	.412	6-21	.286	6-10	.600	10	27	37	29.1	20	15	22	8	5	54	64.7
NEBRASKA	12/13/19	96-90	Wot	33-75	.440	12-32	.375	12-18	.667	11	20	31	29.3	23	19	9	0	5	90	67.0
vs Notre Dame	12/21/19	62-60	W	21-56	.375	6-27	.222	12-17	.706	9	23	32	29.5	14	19	9	3	5	60	66.4
ARKANSAS	12/29/19	64-71	L	25-62	.403	12-31	.387	9-12	.750	9	26	35	29.9	18	11	11	3	5	71	66.8
at Maryland	01/04/20	59-75	L	24-62	.387	6-24	.250	21-25	.840	11	25	36	30.4	16	10	7	3	5	75	67.4
NORTHWESTERN	01/08/20	66-62	W	25-56	.446	4-16	.250	8-10	.800	5	24	29	30.3	23	13	14	4	4	62	67.0
OHIO ST.	01/11/20	66-54	W	17-52	.327	9-26	.346	11-19	.579	10	26	36	30.6	24	8	16	3	3	54	66.2
at Rutgers	01/15/20	50-59	L	23-49	.469	4-15	.267	9-18	.500	5	31	36	30.9	14	14	13	6	6	59	65.8
at Nebraska	01/18/20	82-74	W	25-63	.397	9-30	.300	15-22	.682	8	22	30	30.9	18	16	11	1	8	74	66.2
MICHIGAN ST.	01/23/20	67-63	W	22-49	.449	9-21	.429	10-14	.714	5	24	29	30.8	17	13	13	6	4	63	66.1
MARYLAND	01/26/20	76-77	L	27-56	.482	12-29	.414	11-18	.611	10	19	29	30.7	15	14	5	3	3	77	66.6
at Penn St.	01/29/20	49-64	L	24-64	.375	5-18	.278	11-23	.478	11	27	38	31.0	12	12	7	3	15	64	66.5
at Ohio St.	02/01/20	59-68	L	26-56	.464	10-27	.370	6-8	.750	11	20	31	31.0	16	19	10	1	6	68	66.5
PURDUE	02/08/20	62-74	L	25-52	.481	8-16	.500	16-24	.667	8	21	29	31.0	14	14	12	4	6	74	66.9
IOWA	02/13/20	89-77	W	26-52	.500	4-14	.286	21-27	.778	7	21	28	30.8	21	9	18	5	7	77	67.3
at Michigan	02/16/20	65-89	L	31-54	.574	9-17	.529	18-22	.818	10	27	37	31.1	16	17	8	6	2	89	68.2
at Minnesota	02/19/20	68-56	W	21-61	.344	4-25	.160	10-19	.526	13	25	38	31.3	20	18	12	4	6	56	67.7
Opponents		1760		619-1465	.423	193-587	.329	329-481	.684	222	593	815	31.3	499	333	327	88	163	1760	67.7
Indiana		1886		665-1470	.452	140-434	.323	416-607	.685	295	684	979	37.7	448	343	340	115	141	1886	72.5



GAME-BY-GAME COMPARISON

Opponent	1st	2nd	Score	Mar	Total FG	FG Pct	3-Pointers	3FG Pct	Free Throws	FT Pct	Rebo	unds	Assist	T/Over	Block	Steal	Fouls
WESTERN ILL.	46/25	52/40	98-65	+33	38-65/22-64	.585/.344	5-11/7-24	.455/.292	17-25/14-15	.680/.933	47/28	+19	18/9	11/12	6/3	6/6	12/20
PORTLAND ST.	43/33	42/41	85-74	+11	30-60/21-51	.500/.412	3-14/8-16	.214/.500	22-30/24-32	.733/.750	41/24	+17	11/8	10/10	4/5	4/7	22/22
NORTH ALA.	47/40	44/25	91-65	+26	23-46/19-44	.500/.432	8-21/7-14	.381/.500	37-45/20-27	.822/.741	28/27	+1	12/7	13/22	9/0	6/9	23/31
TROY	58/32	42/30	100-62	+38	35-65/20-63	.538/.317	9-23/5-25	.391/.200	21-30/17-31	.700/.548	51/38	+13	21/13	12/16	6/3	11/7	25/25
PRINCETON	35/31	44/23	79-54	+25	31-55/19-51	.564/.373	3-10/6-27	.300/.222	14-17/10-13	.824/.769	34/25	+9	19/10	9/15	2/2	8/7	13/14
LOUISIANA TECH	52/36	36/39	88-75	+13	27-56/28-57	.482/.491	6-19/10-25	.316/.400	28-38/9-15	.737/.600	38/29	+9	13/17	18/20	4/2	7/13	15/28
SOUTH DAKOTA ST.	37/26	27/24	64-50	+14	24-58/19-56	.414/.339	7-20/6-28	.350/.214	9-18/6-8	.500/.750	45/29	+16	12/8	19/17	7/2	6/6	15/16
FLORIDA ST.	41/30	39/34	80-64	+16	25-45/25-53	.556/.472	7-15/7-19	.467/.368	23-38/7-16	.605/.438	35/25	+10	10/7	18/14	4/2	5/8	19/24
Wisconsin	27/47	37/37	64-84	(20)	21-50/30-56	.420/.536	5-14/8-20	.357/.400	17-26/16-18	.654/.889	28/29	(1)	12/13	12/4	3/6	3/5	19/18
UConn	34/29	23/25	57-54	+3	21-57/21-51	.368/.412	2-13/6-21	.154/.286	13-18/6-10	.722/.600	34/37	(3)	14/15	13/22	3/8	11/5	15/20
NEBRASKA	40/39	42/43	96-90	+6	32-68/33-75	.471/.440	5-25/12-32	.200/.375	27-38/12-18	.711/.667	54/31	+23	14/19	15/9	6/0	5/5	14/23
Notre Dame	34/23	28/37	62-60	+2	25-61/21-56	.410/.375	5-17/6-27	.294/.222	7-12/12-17	.583/.706	42/32	+10	14/19	12/9	4/3	5/5	13/14
ARKANSAS	38/33	26/38	64-71	(7)	25-59/25-62	.424/.403	5-21/12-31	.238/.387	9-18/9-12	.500/.750	41/35	+6	12/11	14/11	3/3	4/5	17/18
Maryland	20/28	39/47	59-75	(16)	22-61/24-62	.361/.387	4-18/6-24	.222/.250	11-18/21-25	.611/.840	42/36	+6	7/10	14/7	6/3	3/5	21/16
NORTHWESTERN	31/34	35/28	66-62	+4	20-54/25-56	.370/.446	3-14/4-16	.214/.250	23-30/8-10	.767/.800	40/29	+11	11/13	16/14	4/4	9/4	13/23
OHIO ST.	31/34	35/20	66-54	+12	20-49/17-52	.408/.327	6-12/9-26	.500/.346	20-36/11-19	.556/.579	35/36	(1)	10/8	11/16	4/3	11/3	19/24
Rutgers	24/31	26/28	50-59	(9)	19-60/23-49	.317/.469	2-19/4-15	.105/.267	10-12/9-18	.833/.500	37/36	+1	6/14	15/13	2/6	4/6	17/14
Nebraska	46/41	36/33	82-74	+8	31-61/25-63	.508/.397	8-26/9-30	.308/.300	12-20/15-22	.600/.682	48/30	+18	21/16	16/11	8/1	2/8	17/18
MICHIGAN ST.	37/30	30/33	67-63	+4	26-57/22-49	.456/.449	4-12/9-21	.333/.429	11-20/10-14	.550/.714	31/29	+2	12/13	8/13	2/6	6/4	15/17
MARYLAND	36/45	40/32	76-77	(1)	30-57/27-56	.526/.482	9-19/12-29	.474/.414	7-10/11-18	.700/.611	33/29	+4	22/14	6/5	2/3	0/3	17/15
Penn St.	28/28	21/36	49-64	(15)	19-57/24-64	.333/.375	2-11/5-18	.182/.278	9-10/11-23	.900/.478	44/38	+6	9/12	17/7	3/3	3/15	17/12
Ohio St.	22/31	37/37	59-68	(9)	19-42/26-56	.452/.464	7-12/10-27	.583/.370	14-18/6-8	.778/.750	24/31	(7)	10/19	13/10	5/1	4/6	12/16
PURDUE	28/37	34/37	62-74	(12)	22-51/25-52	.431/.481	7-21/8-16	.333/.500	11-14/16-24	.786/.667	28/29	(1)	15/14	14/12	5/4	2/6	22/14
IOWA	49/34	40/43	89-77	+12	28-61/26-52	.459/.500	11-21/4-14	.524/.286	22-32/21-27	.688/.778	39/28	+11	16/9	17/18	5/5	11/7	20/21
Michigan	34/41	31/48	65-89	(24)	28-61/31-54	.459/.574	3-12/9-17	.250/.529	6-12/18-22	.500/.818	21/37	(16)	7/17	7/8	3/6	1/2	18/16
Minnesota	28/31	40/25	68-56	+12	24-54/21-61	.444/.344	4-14/4-25	.286/.160	16-22/10-19	.727/.526	39/38	+1	15/18	10/12	5/4	4/6	18/20



INDIANA SINGLE-GAME HIGHS

POINTS	100		TROY (11/16/19)
	98		WESTERN ILL. (11/05/19)
	96		NEBRASKA (12/13/19)
FIELD GOALS MADE	38		WESTERN ILL. (11/05/19)
FIELD GOAL ATTEMPTS	68		NEBRASKA (12/13/19)
FIELD GOAL PERCENTAGE	.585	(38-65)	WESTERN ILL. (11/05/19)
3 PT FIELD GOALS MADE	11		IOWA (02/13/20)
3 PT FG ATTEMPTS	26		at Nebraska (01/18/20)
3 PT FG PERCENTAGE	.583	(7-12)	at Ohio St. (02/01/20)
FREE THROWS MADE	37		NORTH ALA. (11/12/19)
FREE THROW ATTEMPTS	45		NORTH ALA. (11/12/19)
FREE THROW PERCENTAGE	.900	(9-10)	at Penn St. (01/29/20)
REBOUNDS	54		NEBRASKA (12/13/19)
ASSISTS	22		MARYLAND (01/26/20)
STEALS	11		IOWA (02/13/20)
	11		OHIO ST. (01/11/20)
	11		vs UConn (12/10/19)
	11		TROY (11/16/19)
BLOCKED SHOTS	9		NORTH ALA. (11/12/19)
TURNOVERS	19		SOUTH DAKOTA ST. (11/3)
FOULS	25		TROY (11/16/19)

OPPONENT SINGLE-GAME HIGHS

POINTS	90		NEBRASKA (12/13/19)
	89		at Michigan (02/16/20)
	84		at Wisconsin (12/07/19)
FIELD GOALS MADE	33		NEBRASKA (12/13/19)
FIELD GOAL ATTEMPTS	75		NEBRASKA (12/13/19)
FIELD GOAL PERCENTAGE	.574	(31-54)	at Michigan (02/16/20)
3 PT FIELD GOALS MADE	12	,	MARYLAND (01/26/20)
	12		ARKANSAS (12/29/19)
	12		NEBRASKA (12/13/19)
3 PT FG ATTEMPTS	32		NEBRASKA (12/13/19)
3 PT FG PERCENTAGE	.529	(9-17)	at Michigan (02/16/20)
FREE THROWS MADE	24	, ,	PORTLAND ST. (11/09/19)
FREE THROW ATTEMPTS	32		PORTLAND ST. (11/09/19)
FREE THROW PERCENTAGE	.933	(14-15)	WESTERN ILL. (11/05/19)
REBOUNDS	38	,	at Minnesota (02/19/20)
	38		at Penn St. (01/29/20)
	38		TROY (11/16/19)
ASSISTS	19		at Ohio St. (02/01/20)
	19		vs Notre Dame (12/21/19)
	19		NEBRASKA (12/13/19)
STEALS	15		at Penn St. (01/29/20)
BLOCKED SHOTS	8		vs UConn (12/10/19)
TURNOVERS	22		vs UConn (12/10/19)
	22		NORTH ALA. (11/12/19)
FOULS	31		NORTH ALA. (11/12/19)

INDIANA INDIVIDUAL GAME HIGHS

OPPONENT INDIVIDUAL GAME HIGHS

Points	30		Devonte Green vs Florida St. (12/03/19)
Folites	27		Trayce Jackson-Davis at Minnesota (02/19/20)
	27		, , , ,
Field Cools Made			Devonte Green vs Iowa (02/13/20)
Field Goals Made	11		Trayce Jackson-Davis at Minnesota (02/19/20)
F: 11.0 1.411	11		Justin Smith vs Western III. (11/05/19)
Field Goal Att.	17		Trayce Jackson-Davis vs South Dakota St. (11/3
	17	(0.0)	Justin Smith vs Western III. (11/05/19)
FG Pct (min 5 made)	1.000	(9-9)	De'Ron Davis at Michigan (02/16/20)
	1.000	(7-7)	Aljami Durham vs Western III. (11/05/19)
	1.000	(6-6)	Trayce Jackson-Davis vs Troy (11/16/19)
3-Point FG Made	7		Devonte Green vs Iowa (02/13/20)
3-Point FG Att.	12		Devonte Green vs Arkansas (12/29/19)
3-Pt FG Pct (min 2 made)	1.000	(3-3)	Aljami Durham vs Western III. (11/05/19)
	1.000	(2-2)	Rob Phinisee vs Maryland (01/26/20)
	1.000	(2-2)	Justin Smith vs Troy (11/16/19)
Free Throws Made	14		Trayce Jackson-Davis vs North Ala. (11/12/19)
Free Throw Att.	15		Trayce Jackson-Davis vs North Ala. (11/12/19)
FT Pct (min 3 made)	1.000	(8-8)	Aljami Durham at Wisconsin (12/07/19)
	1.000	(5-5)	Aljami Durham at Rutgers (01/15/20)
	1.000	(4-4)	Trayce Jackson-Davis at Penn St. (01/29/20)
	1.000	(4-4)	Devonte Green vs Maryland (01/26/20)
	1.000	(4-4)	Aljami Durham vs Nebraska (12/13/19)
	1.000	(4-4)	Rob Phinisee vs UConn (12/10/19)
	1.000	(4-4)	Aljami Durham vs Troy (11/16/19)
	1.000	(4-4)	Justin Smith vs Troy (11/16/19)
	1.000	(4-4)	Race Thompson vs Portland St. (11/09/19)
	1.000	(4-4)	Aljami Durham vs Western Ill. (11/05/19)
	1.000	(3-3)	Race Thompson at Minnesota (02/19/20)
	1.000	(3-3)	Justin Smith at Ohio St. (02/01/20)
	1.000	(3-3)	Devonte Green at Maryland (01/04/20)
	1.000	(3-3)	Trayce Jackson-Davis at Wisconsin (12/07/19)
	1.000	(3-3)	Race Thompson vs Troy (11/16/19)
	1.000	(3-3)	Aljami Durham vs North Ala. (11/12/19)
	1.000	(3-3)	Aljami Durham vs Portland St. (11/12/13)
Rebounds	16	(3 3)	Trayce Jackson-Davis at Minnesota (02/19/20)
Assists	8		Armaan Franklin vs Western Ill. (11/05/19)
Steals	4		Race Thompson vs Iowa (02/13/20)
Steals	4		Rob Phinisee vs Ohio St. (01/11/20)
Blocked Shots	4		Trayce Jackson-Davis vs South Dakota St. (11/3
Blocked Silots	4		Trayce Jackson-Davis vs Western III. (11/05/19)
Turnous	5		Rob Phinisee vs Iowa (02/13/20)
Turnovers	5		. , , ,
			Justin Smith vs Northwestern (01/08/20)
	5		Aljami Durham vs Louisiana Tech (11/25/19)
Fouls	5		Aljami Durham vs Nebraska (12/13/19)
	5		Jerome Hunter vs Troy (11/16/19)
	5		Rob Phinisee vs Portland St. (11/09/19)
Minutes	40		Justin Smith vs Nebraska (12/13/19)
	37		Justin Smith vs Portland St. (11/09/19)
	36		Justin Smith vs Maryland (01/26/20)
	36		Trayce Jackson-Davis at Nebraska (01/18/20)
	36		Justin Smith at Rutgers (01/15/20)
	36		Justin Smith vs UConn (12/10/19)

Points	38		Luka Garza vs Iowa (02/13/20)
	29		Jalen Smith vs Maryland (01/26/20)
Field Goals Made	14		Luka Garza vs Iowa (02/13/20)
Field Goal Att.	22		Luka Garza vs Iowa (02/13/20)
FG Pct (min 5 made)	.778	(7-9)	Matt Hauser vs Portland St. (11/09/19)
3-Point FG Made	6		Isaiah Joe vs Arkansas (12/29/19)
3-Point FG Att.	17		Isaiah Joe vs Arkansas (12/29/19)
3-Pt FG Pct (min 2 made)	1.000	(3-3)	Brandon Johns Jr. at Michigan (02/16/20)
	1.000	(3-3)	Aaron Wheeler vs Purdue (02/08/20)
	1.000	(3-3)	Devin Vassell vs Florida St. (12/03/19)
	1.000	(2-2)	Isaiah Thompson vs Purdue (02/08/20)
Free Throws Made	13	()	Holland Woods vs Portland St. (11/09/19)
Free Throw Att.	16		Holland Woods vs Portland St. (11/09/19)
FT Pct (min 3 made)	1.000	(8-8)	Zion Young vs Western III. (11/05/19)
i i i de (iiiii o iiidae)	1.000	(6-6)	C.J. Brim vs North Ala. (11/12/19)
	1.000	(5-5)	Juwan Durham vs Notre Dame (12/21/19)
	1.000	(4-4)	Zavier Simpson at Michigan (02/16/20)
	1.000	(4-4)	Connor McCaffery vs Iowa (02/13/20)
	1.000	(4-4)	Aaron Wiggins at Maryland (01/04/20)
	1.000	(4-4)	Isaiah Joe vs Arkansas (12/29/19)
	1.000	(4-4)	D'Mitrik Trice at Wisconsin (12/07/19)
	1.000	(4-4)	Jaelin Llewellyn vs Princeton (11/20/19)
		, ,	, , , , ,
	1.000	(3-3)	Darryl Morsell at Maryland (01/04/20)
	1.000	(3-3)	Amorie Archibald vs Louisiana Tech (11/25/19)
	1.000	(3-3)	Isaiah Crawford vs Louisiana Tech (11/25/19)
Dahamada	1.000	(3-3)	Matt Hauser vs Portland St. (11/09/19)
Rebounds	14		Daniel Oturu at Minnesota (02/19/20)
Assists	11		Zavier Simpson at Michigan (02/16/20)
Steals	4		Jamari Wheeler at Penn St. (01/29/20)
	4		Myreon Jones at Penn St. (01/29/20)
	4		Lamar Stevens at Penn St. (01/29/20)
	4		Drew Friberg vs Princeton (11/20/19)
Blocked Shots	5		Akok Akok vs UConn (12/10/19)
Turnovers	7		D.J. Carton vs Ohio St. (01/11/20)
	7		Christian Vital vs UConn (12/10/19)
Fouls	5		Franz Wagner at Michigan (02/16/20)
	5		Kevin Cross at Nebraska (01/18/20)
	5		Luther Muhammad vs Ohio St. (01/11/20)
	5		Robbie Beran vs Northwestern (01/08/20)
	5		Desi Sills vs Arkansas (12/29/19)
	5		M.J. Walker vs Florida St. (12/03/19)
	5		Douglas Wilson vs South Dakota St. (11/30/19
	5		Derric Jean vs Louisiana Tech (11/25/19)
	5		Tyrek Williams vs Troy (11/16/19)
	5		Mervin James vs North Ala. (11/12/19)
	5		Christian Agnew vs North Ala. (11/12/19)
	5		Emanuel Littles vs North Ala. (11/12/19)
	5		Alonzo Walker vs Portland St. (11/09/19)



THE LAST TIME...

J ranked in Coaches' top 25:	TEAM	TEAM ASSISTS Had 20-29 assists: 22 vs. Maryland, 1/26/20 Had 30 or more assists: 31, at Alaska Anchorage, 11/21/01 TEAM BLOCKED SHOTS
Played A.P. No. 1 team:		TEAM BLOCKED SHOTS
Defeated A.P. No. 1 team: Defeated team ranked 2-10 by A.P.: Defeated team ranked in AP Top 2! Defeated A.P. top 25 on the road: Defeated A.P. top 10 on the road: Defeated A.P. Top 25 on neutral site:		TEAM BLOCKED SHOTS
Defeated team ranked 2-10 by A.P.: Defeated team ranked in AP Top 2 Defeated A.P. top 25 on the road: Defeated A.P. top 10 on the road: Defeated A.P. top 10 on the road: Defeated A.P. Top 25 on neutral site:	3/2/19, Michigan State (6) W, 63-62	
Defeated team ranked in AP Top 2! Defeated A.P. top 25 on the road: Defeated A.P. top 10 on the road: Defeated A.P. Top 25 on neutral site:	3/2/19, Michigan State (6) W, 63-62	
Defeated A.P. top 25 on the road: Defeated A.P. top 10 on the road: Defeated A.P. Top 25 on neutral site:		Had 10 or more blocked shots:
Defeated A.P. top 10 on the road: Defeated A.P. Top 25 on neutral site:	5:2/14/20, lowa (21), 89-77	TEAM OTEM O
Defeated A.P. Top 25 on neutral site:	2/2/19, at Michigan State (6) W, 79-65	TEAM STEALS
		Had 10 or more steals:
		Had 15 or more steals:
<u>INDI</u>	Crossroads Classic, Indianapolis, Indiana	TEAM TURNOVERS
INDI	ANA INDIVIDUALS	Had Less than 10 Turnovers:
lad a triple-double:	Juwan Morgan - 10 points, 10 rebounds, 10 assists	Tiau Less than 10 furnovers
	vs. Jacksonville, 12/22/2018 (2nd in school history)	MISCELLANEOUS
iad a double-double:	Trayce Jackson-Davis (27p, 16r)	Two IU players had a double-double in the same game:
	at Minnesota, 2/19/20	Trayce Jackson-Davis (25p, 15r) and Justin Smith (16p and 10r)
lad 30+ points and 10+ reb.:	Juwan Morgan vs. Notre Dame, 34 points, 11 rebounds,	
	12/16/17	Three IU players had a double-double in the same game:2/1/17 vs. Penn State
	Trayce Jackson-Davis (20), Rob Phinisee (13),	Thomas Bryant (31p, 11r), Robert Johnson (27p, 11r) and Devonte Green (10p, 10r)
	11), Damezi Anderson (10) vs. N. Alabama, 11/12/19	1000 01
ix players in double figures:	James Blackmon Jr. (33), Thomas Bryant (13)	IU player had double digit assists in consecutive games:
	gi" Ferrell (13), Robert Johnson (12), Troy Williams (11),	Jamal Meeks (12/1/90 – 12 assists and 12/4/90 – 11 assists)
		III player led team in points rehounds assists in same sema. Traves leakeen Device
		IU player led team in points, rebounds, assists in same game:Trayce Jackson-Davis
	nts in the same game:	
	Justin Smith (20), Juwan Morgan (20)) vs. Minnesota	IU player scored 30 points in consecutive games: November 20 and 24, 2007
	21 (2nd half), Juwan Morgan vs. St. Francis, 3/19/19	Eric Gordon, (30 points vs. UNC-Wilmington, 31 points vs. Illinois State)
	9-9, De'Ron Davis at Michigan, 2/16/20	
erfect beyond 3-point line (5 att.):	5-5, Robert Johnson vs, IPFW, 12/9/15	IU player scored 30 points or more in 4 straight games:1971 - George McGinnis, Twice
erfect at FT line (10 att.):	10-10, Juwan Morgan vs. Arkansas State, 11/22/17	
		IU player had 20 points and 20 rebounds in a game:
	16, Trayce Jackson-Davis, at Minnesota, 2/19/20	D.J. White: 21 points, 22 rebounds at Michigan
ad 10 or more assists:		T
ad 6 or more steals:		Three players with 10+ rebounds in same game:
ad 5 of more blocked shots		Thomas Bryant (11), Robert Johnson (11), Devonte Green (10) vs. Penn State
TFAM FI	ELD GOAL SHOOTING	IU player made 10 consecutive 3-pointers:12/23/05 - 1/3/06
		Robert Vaden (12 straight over 3 games)
Shot 60 percent or better:	648 (35-54) Jacksonville 12/22/18	
hot 70 percent or better:		IU played OT:12/13/19 vs. Nebraska, W, 96-90
/lade 30-39 field goals:	30 vs. Maryland, 1/26/20	
lade 40-49 field goals:		IU played 20T:
	52, vs. South Dakota, 11/27/76	
	72, at Michigan State, 2/2/19	IU played 30T:2/11/17 vs. Penn State, W, 110-102 (2nd-ever 30T game)
ttempted 80-89 field goals:	83, vs. Buffalo, 12/10/99 92, vs. Iowa, 1/11/75	IU shot 60 percent from the floor in a half:11/25/19, vs. La. Tech
ttempted 90 or more field goals:	nes:(.667) vs. Delaware State, 12/19/16	10 snot 60 percent from the floor in a nair:
	(.607) vs. Delaware State, 12/19/10	(Filst Hall013, 15-31)
	(.000) V3.74d3tii11 Cdy, 127 227 10	IU shot 70 percent from the floor in a half:
<u>TEAM</u>	<u>3-POINT SHOOTING</u>	(Second Half720, 18-25)
hot 50 percent or better:		
		IU shot 80 percent from the floor in a half:
		(Second Half808, 21-26)
		1116 11 11 11 11 12 11 1 2 11 1 2 11 1 1 2 11 1 1 1 1 1 1 1 1 1 1 1 1 1 1 1 1 1 1
	s:	IU failed to make at least one 3-pointer:
		An opponent failed to make a free throw12/29/07 vs. Chicago State (0-for-5)
	31, vs. 10wa, 2/13/20	An opponent falled to make a free throw127 237 07 vs. Gilldago State (0-101-3)
		IU had four players play at least 40 minutes in a single game:2/1/17, vs. PSU
TEAM FR	EE THROW SHOOTING	
Shot 80 percent or better:	900 (9-10), at Penn St., 1/29/20	
Shot 90 percent or better:		IU had five players play at least 40 minutes in a single game:1/15/05 at Purdue,
	1.000 (16-16), at Maryland, 1/11/19	(Bracey Wright (48), D.J. White (46), Marshall Strickland (46),
	22, vs. lowa, 2/13/20	Robert Vaden (45) and A.J. Ratliff (40))
lade 30-39 free throws:		
	45, vs. Chicago State, 11/8/13	Overcame a deficit with five minutes left to win:
	::	trailed 55-54 (5:00) and won 62-60
		Overcame a halftime deficit in two consecutive games to win:
		Overcame a nairtime deficit in two consecutive games to win:
attempted 60 or more free throws	::	12/8/16 vs. Eduisville (trailed 35-28 and worl 66-67),
		10/ 10 V3. Dation (trained 20 27 and wort 35 30)
	EAM SCORING	Overcame a halftime deficit in two consecutive <u>road</u> games to win:
	96, vs. Nebraska, 12/13/19	3/1/06 at Purdue (trailing 27-25 and won 70-59)
	100, vs. Troy 11/16/19	
cored 110 or more points:	110, vs. Penn State, 2/1/17	
TC/	M DEBOTINDING	Overcame a halftime deficit in three consecutive games to win:
	AM REBOUNDING 44, at Penn St., 1/29/20	3/1/06 at Purdue (trailing 27-25 and won 70-59), 3/4/06 at Michigan (trailing 30-27 and won 69-67)
/uu →v →J CDUUIIU3	54 vs. Nebraska, 12/13/19	3/10/06 vs. Wisconsin (trailing 19-15 and won 61-56)
lad 50-59 rebounds:		The state of the s
	62, vs. Chicago State, 11/8/13	



BOX SCORES



Official Basketball Box Score - Final **Western III. at Indiana**11/06/19 Simon Skjodt Assembly Hall, Bloomir

2019-20 Men's Basketball

inciai	s. Do Doloski, Ci	iau bailow	, Julii Fiby
+/-	Shootii	ng By Pe	eriod
+/-	1st FG%	9-30	30.0%
-37	3PT%	4-13	30.8%
-26	FT%	3-3	100%
-15	2 nd FG%	13-34	38.2%
-27	3PT%	3-11	27.3%
-28	FT%	11-12	91.7%
-9	GM FG%	22-64	34.4%
-26	3PT%	7-24	29.2%
-1	FT%	14-15	93.3%
2	Dead	Ball Rebo	unds: 1, 0

west	ern III 65		He	cora: u-	1													
				FG	3P	FT	Re	bou	ınds	Fo	uls	Ŧ	AS	τ0	от.	Blo	cks	+/-
NO.	Name		Min	M-A	M-A	M-A	OR	DR	TOT	PF	FD	IP	AS	10	51	BS	BA	+/-
15	Ben Pyle	F	36:11	1-13	1-7	2-2	0	3	3	3	2	5	4	4	2	0	2	-37
24	James Claar	F	28:14	3-7	0-0	1-1	3	3	6	4	1	7	0	1	0	3	0	-26
1	Zion Young	G	24:52	2-7	0-2	8-8	3	2	5	3	4	12	1	0	0	0	0	-15
10	Kobe Webster	G	32:32	6-13	3-5	3-4	0	3	3	0	4	18	3	5	1	0	1	-27
40	C.J. Duff	G	20:52	3-9	2-4	0-0	0	0	0	1	0	8	0	1	0	0	2	-28
42	Kyle Arrington		16:37	4-7	0-2	0-0	2	4	6	3	1	8	0	0	1	0	0	-9
2	Jaeden King		29:37	2-7	1-4	0-0	0	2	2	2	0	5	1	1	2	0	1	-26
32	Roderick Smith		09:59	1-1	0-0	0-0	1	0	-1	4	0	2	0	0	0	0	0	-1
12	Jack Hallee		00:33	0-0	0-0	0-0	0	1	1	0	0	0	0	0	0	0	0	2
30	Jake Weyhrich		00:33	0-0	0-0	0-0	0	0	0	0	0	0	0	0	0	0	0	2
Tear	n				•		0	1	1			0		0				
Tota	ls			22-64	7-24	14-15	9	19	28	20	12	65	9	12	6	3	6	-33
							•						Te	echn	ical	Fou	ls::N	ONE

													Τe	echn	ical	Foul	s::N	ONE			
lia	na - 98		Re	cord: 1-	0																
				FG	3P	FT	Re	bou	nds	Fo	uls	TP	40	то	СТ	Blo	cks	+/-	Г	Shooti	ng By
0.	. Name		Min	M-A	M-A	M-A	OR	DR	TOT	PF	FD	IP	AS	10	31	BS	BA	+/-	15	t FG%	20-3
3	Justin Smith	F	22:22	11-17	1-2	1-3	3	4	7	1	3	24	0	2	3	2	1	26		3PT%	4-9
4	Trayce Jackson-Davis	F	22:08	4-5	0-0	0-0	1	5	6	0	2	8	0	0	1	4	0	32		FT%	2-4
50	Joey Brunk	С	20:42	5-7	0-0	1-2	3	4	7	0	2	11	0	2	0	0	0	23	21	d FG%	18-3
1	Aljami Durham	G	27:08	7-7	3-3	4-4	0	4	4	1	3	21	3	1	0	0	0	37		3PT%	1-2
2	Armaan Franklin	G	27:21	1-5	0-2	3-4	0	5	5	2	3	5	8	0	0	0	0	16		FT%	15-2
0	Rob Phinisee		17:35	6-10	1-2	1-2	0	2	2	2	1	14	3	3	1	0	0	14	G	M FG%	38-6
23	Damezi Anderson		19:43	1-2	0-1	0-0	1	1	2	3	0	2	3	2	0	0	0	10		3PT%	5-11
25	Race Thompson		14:13	1-2	0-0	2-2	1	5	6	1	1	4	0	0	0	0	0	3		FT%	17-2
20	De'Ron Davis		08:01	0-2	0-0	2-4	2	0	2	1	3	2	1	0	0	0	0	-2		Dead	Ball Re
21	Jerome Hunter		16:00	2-5	0-1	3-4	2	1	3	1	2	7	0	1	1	0	1	19			
4	Nathan Childress		01:45	0-2	0-0	0-0	1	0	1	0	0	0	0	0	0	0	1	-4			
0	Cooper Bybee		01:23	0-0	0-0	0-0	0	0	0	0	0	0	0	0	0	0	0	-4			
5	Michael Shipp		00:33	0-0	0-0	0-0	0	0	0	0	0	0	0	0	0	0	0	-2			
5	Adrian Chapman		00:33	0-1	0-0	0-0	0	0	0	0	0	0	0	0	0	0	0	-1			
22	Jacquez Henderson		00:33	0-0	0-0	0-0	0	0	0	0	0	0	0	0	0	0	0	-2			
eai	m						0	2	2			0		0							
ota	ils			38-65	5-11	17-25	14	33	47	12	20	98	18	11	6	6	3	33			
													Te	echni	ical	Foul	s::N	ONE			

	Shooti	ng By Pe	riod
-	1st FG%	20-32	62.5%
ô	3PT%	4-9	44.4%
2	FT%	2-4	50%
3	2 nd FG%	18-33	54.5%
7	3PT%	1-2	50.0%
3	FT%	15-21	71.4%
4	GM FG%	38-65	58.5%
)	3PT%	5-11	45.5%
	FT%	17-25	68.0%
2	Dead	Ball Rebo	unds: 2, 0
Э			

	WIU	IND
Biggest lead	3 (1st 10:35)	37 (2 nd 2:12)
Best Scoring Run	7(1st 12:08)	18(1 st 6:51)
Lead Changes		4
Times Tied		1
Time with Lead	01:57	36:01

oints from	WIU	IND	Period	by P	eriod S	Scoring
irnovers	12	20		1st	2nd	TOT
int	22	58				
cond Chance	11	15	WIU	25	40	65
st Breaks	5	31	IND	46	52	98
ench	15	29	IND	46	52	98



Official Basketball Box Score - Final Portland St. at Indiana

Portla	and St 74		Re	cord: 1-	1																
				FG	3P	FT	Re	bou	ınds	Fo	uls	ŦΩ	AS	то	СТ	Blo	cks		Shooti	ng By Pe	riod
NO.	Name		Min	M-A	M-A	M-A	OR	DR	TOT	PF	FD	IP	AS	10	31	BS	BA	+/-	1 st FG%	9-27	33.3%
0	Sal Nuhu	T	25:28	0-5	0-0	1-2	0	3	3	3	3	1	0	2	1	3	3	-6	3PT%	3-7	42.9%
22	Alonzo Walker	F	16:18	2-7	0-1	2-3	0	1	1	5	3	6	0	0	0	0	1	0	FT%	12-14	85.7%
10	Matt Hauser	G	36:23	7-9	4-6	3-3	3	1	4	4	2	21	3	0	2	0	0	-14	2 nd FG%	12-24	50.0%
11	Holland Woods	G	38:20	5-13	4-8	13-16	0	0	0	2	9	27	3	4	0	0	0	-15	3PT%	5-9	55.6%
30	Chris Whitaker	G	25:50	3-7	0-0	4-6	0	3	3	4	3	10	1	1	1	0	0	-1	FT%	12-18	66.7%
3	Rashaad Goolsby		28:33	3-6	0-0	1-2	2	3	5	1	2	7	1	2	3	1	0	-5	GM FG%	21-51	41.2%
12	Trey Wood		11:53	0-1	0-0	0-0	0	1	1	1	0	0	0	0	0	1	0	-11	3PT%	8-16	50.0%
15	lan Burke		06:45	0-1	0-1	0-0	0	0	0	1	0	0	0	0	0	0	0	2	FT%	24-32	75.0%
2	Markus Golder		10:30	1-2	0-0	0-0	0	0	0	1	0	2	0	0	0	0	0	-5	Dead	Ball Rebo	unds: 5,
Tear	n						2	5	7			0		1							
Tota	ls			21-51	8-16	24-32	7	17	24	22	22	74	8	10	7	5	4	-11			

											Te	chn	ical I	Foul	s:Wa	alker	2 nd 1	1:13				
ndia	na - 85		Re	cord: 2-	0																	
				FG	3P	FT	Re	bou	nds	Fo	uls	тр	40	то	ст	Blo	cks	+/-		Shooti	ng By Pe	riod
NO.	Name		Min	M-A	M-A	M-A	OR	DR	TOT	PF	FD	ır	АЗ	10	31	BS	BA	+/-	1 st	FG%	15-31	48.4%
3	Justin Smith	F	36:14	7-14	0-2	2-4	5	3	8	2	3	16	0	2	1	0	1	8		3PT%	2-6	33.3%
4	Trayce Jackson-Davis	F	28:34	5-9	0-0	3-6	2	8	10	2	4	13	2	1	0	2	2	13		FT%	11-15	73.3%
50	Joey Brunk	С	19:52	2-5	0-0	4-5	1	4	5	1	4	8	0	0	0	0	1	5	2 nd	FG%	15-29	51.7%
1	Aljami Durham	G	32:05	7-11	1-4	3-3	0	1	1	3	2	18	2	1	1	0	0	7		3PT%	1-8	12.5%
2	Armaan Franklin	G	21:30	2-4	0-2	0-0	0	0	0	2	2	4	0	2	0	0	0	4		FT%	11-15	73.3%
10	Rob Phinisee		26:25	1-7	0-2	5-6	0	1	1	5	3	7	7	3	2	0	1	11	GN	IFG%	30-60	50.0%
25	Race Thompson		16:23	3-4	0-0	4-4	5	4	9	3	2	10	0	0	0	1	0	-1		3PT%	3-14	21.4%
20	De'Ron Davis		03:55	0-0	0-0	0-0	0	0	0	2	0	0	0	1	0	1	0	1		FT%	22-30	73.3%
21	Jerome Hunter		15:02	3-6	2-4	1-2	1	2	3	2	1	9	0	0	0	0	0	7		Dead	Ball Rebo	unds: 5, 1
Tear	n						2	2	4			0		0								
Tota	ils			30-60	3-14	22-30	16	25	41	22	21	85	11	10	4	4	5	11				
									т	aah	nios	I Ea	ulo	look	200	Davi	o one	0.50				

					Tech	inical Fo	ouls:J	acksor	-Davis 2	2110
	PST	IND	Points from	PST	IND	Desired and	D			
liggest lead	1 (1st 17:35)	18 (2 nd 0:59)	Turnovers	8	18	Period	1st	eriod S	TOT	
est Scoring Run	8(2 nd 14:04)	6(1st 15:26)	Paint	22	52					
ead Changes		2	Second Chance	12	23	PST	33	41	74	
imes Tied		0	Fast Breaks	14	18	IND	43	42	85	
ime with Lead	00:50	38:22	Bench	9	26	IIND	42	44	65	



Official Basketball Box Score - Final North Ala. at Indiana 13/19 Simon Skjotl Assembly Hall, Bloomin 2019-20 Men's Basketball

Ala 65		Red	cord: 1-	2																	
			FG	3P	FT	Re	bοι	ınds	Fo	uls	τn	AS	τ0	от.	Blo	cks			Shootii	ng By Pe	erioc
Name		Min	M-A	M-A	M-A	OR	DR	TOT	PF	FD	IP	AS	10	51	BS	BA	+/-	1 st	FG%	14-26	50
Mervin James	F	19:19	2-8	0-0	0-0	0	3	3	5	1	4	2	5	2	0	4	-16		3PT%	7-10	70
Payton Youngblood	F	26:03	2-5	1-4	1-3	0	4	4	4	2	6	0	0	2	0	1	-17		FT%	5-6	83
Emanuel Littles	F	17:08	0-1	0-0	2-3	2	3	5	5	4	2	0	3	1	0	1	-9	2 nd	FG%	5-18	27
Jamari Blackmon	G	30:09	5-8	4-5	5-7	0	1	1	1	5	19	2	3	2	0	0	-11		3PT%	0-4	
C.J. Brim	G	25:25	2-6	1-1	6-6	0	0	0	2	3	11	1	1	0	0	2	-23		FT%	15-21	7
Christian Agnew		20:06	4-5	1-2	2-2	1	1	2	5	3	11	1	2	1	0	0	-17	GM	FG%	19-44	43
Cameron Diggs		22:52	1-4	0-0	0-0	1	2	3	3	0	2	1	3	0	0	0	-17		3PT%	7-14	50
James Anderson		22:52	3-6	0-2	0-0	0	1	1	4	2	6	0	3	0	0	0	-8		FT%	20-27	74
Aleksa Matic		02:01	0-0	0-0	0-0	0	0	0	1	0	0	0	0	0	0	0	-5	_	Dead	Ball Rebo	und
Travon King		10:11	0-1	0-0	4-6	0	0	0	1	3	4	0	0	1	0	1	-4				
Logan Windeler		03:54	0-0	0-0	0-0	0	2	2	0	0	0	0	1	0	0	0	-3				

						_			_	-								_			-
			FG	3P	FT	Re	bοι	nds	Fo	uls	TP	AS	то	от	Blo	cks	+/-		Shootii	ng By Pe	riod
NO.	Name	Min	M-A	M-A	M-A	OR	DR	TOT	PF	FD	11-	АЗ	10	31	BS	BA	+/-	151	FG%	14-26	53.8
5	Mervin James F	19:19	2-8	0-0	0-0	0	3	3	5	1	4	2	5	2	0	4	-16		3PT%	7-10	70.0
14	Payton Youngblood F	26:03	2-5	1-4	1-3	0	4	4	4	2	6	0	0	2	0	1	-17		FT%	5-6	83.3
21	Emanuel Littles F	17:08	0-1	0-0	2-3	2	3	5	5	4	2	0	3	1	0	1	-9	2 ⁿ	d FG%	5-18	27.8
3	Jamari Blackmon G	30:09	5-8	4-5	5-7	0	1	1	1	5	19	2	3	2	0	0	-11		3PT%	0-4	0.0
11	C.J. Brim G	25:25	2-6	1-1	6-6	0	0	0	2	3	11	1	1	0	0	2	-23		FT%	15-21	71.4
2	Christian Agnew	20:06	4-5	1-2	2-2	1	1	2	5	3	11	1	2	1	0	0	-17	GM	ΛFG%	19-44	43.2
15	Cameron Diggs	22:52	1-4	0-0	0-0	1	2	3	3	0	2	1	3	0	0	0	-17		3PT%	7-14	50.0
13	James Anderson	22:52	3-6	0-2	0-0	0	1	1	4	2	6	0	3	0	0	0	-8		FT%	20-27	74.1
24	Aleksa Matic	02:01	0-0	0-0	0-0	0	0	0	1	0	0	0	0	0	0	0	-5	_	Dead I	Ball Rebo	unds:
1	Travon King	10:11	0-1	0-0	4-6	0	0	0	1	3	4	0	0	1	0	1	-4				
4	Logan Windeler	03:54	0-0	0-0	0-0	0	2	2	0	0	0	0	1	0	0	0	-3				
Tear	n	•		•	•	2	4	6			0		1								
Tota	is		19-44	7-14	20-27	6	21	27	31	23	65	7	22	9	0	9	-26				

ks	+/-		Shooti	ng By Pe	eriod
ВА	+/-	1 st	FG%	14-26	53.8%
4	-16		3PT%	7-10	70.0%
1	-17		FT%	5-6	83.3%
1	-9	2 nd	FG%	5-18	27.8%
0	-11		3PT%	0-4	0.0%
2	-23		FT%	15-21	71.4%
0	-17	GM	FG%	19-44	43.2%
0	-17		3PT%	7-14	50.0%
0	-8		FT%	20-27	74.1%
0	-5	-	Dead	Ball Rebo	unds: 5, 0
1	-4				
0	-3				

	Technical Fouls:Brim 1st5:56																	
ndia	diana - 91 Record: 3-0																	
				FG	3P	FT	Re	bou	nds	Fo	uls	ΤP	AS	то	ст	Blo	cks	+/-
NO.	Name		Min	M-A	M-A	M-A	OR	DR	TOT	PF	FD	11-	АЗ	10	31	BS	BA	+/-
3	Justin Smith	F	19:36	0-2	0-1	3-4	2	0	2	1	3	3	0	1	1	0	0	9
4	Trayce Jackson-Davis	F	21:33	3-4	0-0	14-15	2	6	8	2	8	20	0	1	0	3	0	7
50	Joey Brunk	С	17:49	2-2	0-0	2-3	0	2	2	3	2	6	0	0	0	0	0	16
1	Aljami Durham	G	29:04	3-7	2-6	3-3	0	1	1	4	2	11	0	3	0	2	0	24
2	Armaan Franklin	G	20:29	1-5	1-3	2-2	0	2	2	4	1	5	3	3	0	0	0	12
10	Rob Phinisee		21:51	4-8	2-4	3-4	0	2	2	2	3	13	6	2	0	0	0	19
21	Jerome Hunter		19:40	4-9	1-4	3-4	0	1	1	1	4	12	0	0	2	1	0	16
25																		
20	De'Ron Davis		13:09	1-2	0-0	4-6	0	2	2	2	4	6	0	2	1	0	0	5
23	Damezi Anderson		19:19	4-5	2-3	0-0	1	2	3	3	1	10	2	1	0	0	0	5
Tear	n						0	1	1			0		0				
Tota	ls			23-46	8-21	37-45	7	21	28	23	31	91	12	13	6	9	0	26
													Τe	chn	ical	Foul	s::N	ONE

	Shooti	ng By Pe	riod						
st	FG%	12-22	54.5%						
	3PT%	6-13	46.2%						
	FT%	17-20	85%						
2 nd	FG%	11-24	45.8%						
	3PT%	2-8	25.0%						
	FT%	20-25	80%						
GM FG% 23-46 50.0%									
	3PT%	8-21	38.1%						
	FT%	37-45	82.2%						

st FG% 12-22 54.5% 3PT% 6-13 46.2% FT% 17-20 85% pnd FG% 11-24 45.5% 3PT% 2-8 25.0% FT% 20-25 80% 3PT% 8-21 38.1% FT% 37-45 82.2%	Shooti	ng By Pe	riod
FT% 17-20 85% 2nd FG% 11-24 45.8% 3PT% 2-8 25.0% FT% 20-25 80% 3M FG% 23-46 50.0% 3PT% 8-21 38.1%	1st FG%	12-22	54.5%
and FG% 11-24 45.8% 3PT% 2-8 25.0% FT% 20-25 80% GM FG% 23-46 50.0% 3PT% 8-21 38.1%	3PT%	6-13	46.2%
3PT% 2-8 25.0% FT% 20-25 80% GM FG% 23-46 50.0% 3PT% 8-21 38.1%	FT%	17-20	85%
FT% 20-25 80% GM FG% 23-46 50.0% 3PT% 8-21 38.1%	2 nd FG%	11-24	45.8%
GM FG% 23-46 50.0% 3PT% 8-21 38.1%	3PT%	2-8	25.0%
3PT% 8-21 38.1%	FT%	20-25	80%
	GM FG%	23-46	50.0%
FT% 37-45 82.2%	3PT%	8-21	38.1%

NC	44

Official Basketball Box Score - Final Troy at Indiana

																	Offic	cials: Ct	ris Be	aver, Bill I	McCarthy,	Brooks We
оу	- 62		Red	ord: 0-	3																	
				FG	3P	FT	Re	bou	nds	Fo	uls	TP	•	то	ОТ.	Blo	cks	+/-		Shootir	ng By Pe	riod
Ю.	Name	N	Min	M-A	M-A	M-A	OR	DR	TOT	PF	FD	IP	AS	10	31	BS	BA	+/-	1 st	FG%	10-26	38.5%
1	Tyrek Williams	- 02	2:32	0-0	0-0	2-2	0	0	0	5	1	2	0	1	0	0	0	-5		3PT%	4-14	28.6%
24	Nick Stampley	12	2:38	0-5	0-3	0-0	1	0	1	0	4	0	1	1	0	0	1	-22		FT%	8-14	57.1%
00	Ty Gordon (2	1:15	1-6	1-3	1-2	1	2	3	1	2	4	2	2	0	0	1	-35	2 nd	FG%	10-37	27.0%
3	Darian Adams (34	4:26	2-9	2-6	1-2	1	3	4	4	1	7	4	4	0	0	0	-30		3PT%	1-11	9.1%
12	Charles Norman (34	4:26	2-9	1-6	5-7	2	4	6	3	4	10	0	0	3	0	1	-32		FT%	9-17	52.9%
10	Zay Williams	29	9:32	11-19	1-2	5-11	5	3	8	3	8	28	2	4	0	3	1	-19	GM	FG%	20-63	31.7%
2	KJ Simon	27	7:25	3-6	0-2	1-3	0	2	2	2	2	7	2	3	2	0	0	-18		3PT%	5-25	20.0%
35	Davion Thomas	05	5:29	0-1	0-1	0-0	0	0	0	1	0	0	0	0	0	0	0	-7		FT%	17-31	54.8%
15	Atakan Sahinkaya	23	3:12	1-5	0-0	1-2	5	6	11	4	2	3	2	1	2	0	1	-9		Dead I	Ball Rebo	unds: 5, 0
4	Tahj Small	07	7:19	0-2	0-1	1-2	0	1	1	2	1	1	0	0	0	0	1	-13				
20	Jalen Tuck	0.	1:46	0-1	0-1	0-0	0	0	0	0	0	0	0	0	0	0	0	0				
ear	n		•				1	1	2			0		0								
ota	ıls			20-63	5-25	17-31	16	22	38	25	25	62	13	16	7	3	6	-38				
													Te	echn	ical	Fou	ls::N	ONE				

													Te	chni	ical	Foul	s::N	ONE			
ndia	na - 100		Re	cord: 4-	0																
				FG	3P	FT	Re	bou	nds	Fo	uls	TP	40	то	ст	Blo	cks	+/-	Shoot	ing By Pe	eriod
NO.	Name		Min	M-A	M-A	M-A	OR	DR	TOT	PF	FD	11-	AS	10	31	BS	BA	+/-	1st FG%	20-35	57.1%
3	Justin Smith	F	22:02	8-9	2-2	4-4	2	3	5	3	4	22	2	2	3	1	0	18	3PT%	5-14	35.7%
4	Trayce Jackson-Davis	F	24:33	6-6	0-0	5-9	4	10	14	3	5	17	1	2	2	1	0	27	FT%	13-15	86.7%
50	Joey Brunk	С	10:59	2-2	0-0	1-3	0	2	2	4	3	5	3	1	0	1	0	19	2nd FG%	15-30	50.0%
1	Aljami Durham	G	28:26	5-10	3-4	4-4	0	2	2	1	3	17	4	2	0	1	0	29	3PT%	4-9	44.4%
2	Armaan Franklin	G	25:54	2-6	1-3	1-2	0	3	3	3	2	6	2	1	0	0	2	18	FT%	8-15	53.3%
25	Race Thompson		15:55	2-3	0-1	3-3	2	4	6	1	2	7	1	0	1	1	0	19	GM FG%	35-65	53.8%
11	Devonte Green		19:57	2-8	1-6	1-2	0	0	0	2	1	6	4	1	2	0	0	25	3PT%	9-23	39.1%
21	Jerome Hunter		15:07	2-7	0-3	0-0	2	1	3	5	2	4	1	1	1	0	0	19	FT%	21-30	70.0%
20	De'Ron Davis		17:39	0-4	0-0	2-3	2	2	4	2	3	2	3	1	2	1	1	8	Dead	Ball Rebo	ounds: 2. 0
23	Damezi Anderson		15:56	6-9	2-4	0-0	2	4	6	1	0	14	0	1	0	0	0	8			
0	Cooper Bybee		01:46	0-0	0-0	0-0	0	0	0	0	0	0	0	0	0	0	0	0			
14	Nathan Childress		01:46	0-1	0-0	0-0	1	1	2	0	0	0	0	0	0	0	0	0			
Tear	n						0	4	4			0		0							
Tota	ls			35-65	9-23	21-30	15	36	51	25	25	100	21	12	11	6	3	38			
										_			Te	chni	ical	Foul	s::N	ONE			

							160	iiiicai	i ouis
	TRO	IND	Points from	TRO	IND				
Biggest lead	0 (1st 20:00)	43 (2 nd 11:02)		11	23	Period	1st	2nd	TOT
Best Scoring Run	7(2 nd 7:18)	10(1st 14:26)	Paint	20	38				
Lead Changes		0	Second Chance	7	18	TRO	32	30	62
Times Tied		1	Fast Breaks	8	14	IND	58	42	100
Time with Lead	00:00	39:33	Bench	39	33	IND	36	4	100

	UNA	IND	h
Biggest lead	2 (1 st 17:17)	27 (2 nd 7:02)	Ė
Best Scoring Run	5(1st 13:33)	11(2 nd 11:27)	Ī
Lead Changes		10	5
Times Tied		5	Ī
Time with Lead	03:09	33:33	П

oints from	UNA	IND	Period	by Pe	eriod S	coring
urnovers	10	23		1st	2nd	TOT
aint	16	24		40	25	65
econd Chance	4	8	UNA	40	25	65
ast Breaks	2	12	IND	47	44	91
ench	23	46	IND	47	44	91



BOX SCORES



Official Basketball Box Score - Final **Princeton at Indiana**11/21/19 Simon Skjodt Assembly Hall, Bloomir

2019-20 Men's Basketball

13-26 1-6 8-11

3PT% FT%

97% 3PT% FT% iM FG% 3PT% FT% 8-11 18-29 2-4 6-6 31-55 3-10 14-17 50.0% 16.7% 72.7% 62.1% 50.0% 100% 56.4% 30.0% 82.4%

NC44

Official Basketball Box Score - Final **Louisiana Tech at Indiana** 11/26/19 Smon Skjodt Assembly Hall, Bloomin 2019-20 Men's Basketball

Game Time: 1:30 AM Game Duration: 2:09 Attendance: 11.930

				FG	3P	FT	Re	bou	nds	Fo	uls	-			~=	Blo	cks	,		Shootii	ng By Pe	eriod
NO.	Name		Min	M-A	M-A	M-A	OR	DR	TOT	PF	FD	TP	AS	10	SI	BS	BA	+/-	1st	FG%	12-26	46.2%
5	Drew Friberg	F	29:58	2-6	2-5	0-0	1	4	5	2	1	6	1	2	4	0	1	-32		3PT%	4-14	28.6%
20	Tosan Evbuomwan	F	21:42	4-7	0-1	2-4	0	2	2	1	4	10	1	1	0	0	0	-20		FT%	3-5	60%
34	Richmond Aririguzoh	С	24:29	1-3	0-0	2-2	1	6	7	3	1	4	2	4	0	1	0	-17	2 nd	FG%	7-25	28.0%
00	Jaelin Llewellyn	G	28:47	5-12	1-6	4-4	0	3	3	1	3	15	1	2	1	0	0	-20		3PT%	2-13	15.4%
14	Ethan Wright	G	13:05	0-2	0-2	0-0	0	0	0	2	0	0	1	2	0	0	0	-10		FT%	7-8	87.5%
4	Max Johns		16:43	0-1	0-0	0-0	1	2	3	1	1	0	1	3	0	1	0	-9	GM	FG%	19-51	37.3%
22	Jerome Desrosiers		13:34	1-2	1-2	0-0	0	1	1	2	1	3	1	0	0	0	0	-7		3PT%	6-27	22.2%
31	Elijah Barnes		09:03	0-0	0-0	1-2	0	0	0	0	1	1	1	0	1	0	0	-8		FT%	10-13	76.9%
3	Ryan Langborg		25:20	5-15	2-10	1-1	1	0	1	2	1	13	0	1	1	0	1	0		Dead	Ball Rebo	unds: 1,
2	Jose Morales		09:31	1-1	0-0	0-0	0	0	0	0	0	2	1	0	0	0	0	1				
32	Keeshawn Kellman		03:27	0-1	0-0	0-0	0	0	0	0	0	0	0	0	0	0	0	0				
10	Charlie Bagin		01:27	0-1	0-1	0-0	0	0	0	0	0	0	0	0	0	0	0	-1				
11	Konrad Kiszka		01:27	0-0	0-0	0-0	0	0	0	0	0	0	0	0	0	0	0	-1				
25	Jacob O'Connell		01:27	0-0	0-0	0-0	0	0	0	0	0	0	0	0	0	0	0	-1				
Tear	n				•		3	0	3			0		0								
Tota	ls			19-51	6-27	10-13	7	18	25	14	13	54	10	15	7	2	2	-25				

				FG	3P	FT	Re	bοι	ınds	Fo	uls	ΤP	AS	то	ст	Blo	cks	+/-
NO.	Name		Min	M-A	M-A	M-A	OR	DR	TOT	PF	FD	115	AS	10	31	BS	BA	+/-
3	Justin Smith	F	30:33	6-9	0-0	2-2	0	3	3	2	1	14	0	0	2	0	0	21
4	Trayce Jackson-Davis	F	23:02	5-6	0-0	1-2	1	3	4	4	3	11	1	0	0	0	0	5
50	Joey Brunk	С	24:32	7-11	0-0	2-2	3	5	8	1	2	16	0	4	2	1	1	29
-1	Aljami Durham	G	28:43	3-6	0-1	0-0	1	3	4	1	1	6	6	0	0	0	0	17
2	Armaan Franklin	G	12:19	2-4	0-1	0-0	0	0	0	0	0	4	2	0	1	0	0	-2
11	Devonte Green		26:21	5-8	2-3	4-6	0	1	1	1	4	16	4	1	1	0	0	29
21	Jerome Hunter		09:16	0-1	0-1	2-2	0	1	1	0	1	2	0	0	0	1	0	0
25	Race Thompson		22:39	2-5	0-1	1-1	1	4	5	1	1	5	2	1	2	0	0	20
10	Rob Phinisee		11:15	0-1	0-0	2-2	0	3	3	1	1	2	2	2	0	0	1	5

23 Damezi Anderson 0 Cooper Bybee 14 Nathan Childress

	PRI	IND
Biggest lead	3 (1 st 18:50)	25 (2 nd 0:49)
Best Scoring Run	5(1st 8:01)	10(1 st 15:35)
Lead Changes		3
Times Tied		3
Time with Lead	02:48	35:53

oints from	PRI	IND	Period	by P	eriod S	Scoring
urnovers	9	22		1st	2nd	TOT
aint	22	50	PRI	31	23	54
econd Chance	14	6	PRI	31	23	54
ast Breaks	2	13	IND	35	44	79
ench	19	28	IND	33	***	19



				FG	3P	FT	De	hou	nds	Eο	ule					Ric	cks		Chootis	ng By Pe	riod
				-						-		TP	AS	TO	ST			+/-			
NO.	Name		Min	M-A	M-A	M-A	OR	DR	TOT	PF	FD		_			BS	BA		1 st FG%	14-27	51.9%
11	Jacolby Pemberton	F	15:26	1-2	1-1	0-0	0	2	2	3	0	3	2	2	0	0	1	-7	3PT%	6-14	42.9%
23	Mo Muhammed	F	15:27	2-5	0-1	1-2	1	2	3	3	1	5	1	0	3	0	1	-15	FT%	2-5	40%
1	Derric Jean	G	24:41	2-4	1-2	0-0	0	2	2	5	2	5	2	4	2	0	0	-10	2 nd FG%	14-30	46.7%
5	Kalob Ledoux	G	18:30	3-7	0-2	0-0	0	2	2	2	0	6	0	6	1	0	0	-18	3PT%	4-11	36.4%
25	Daquan Bracey	G	28:19	3-11	2-5	2-6	0	1	1	4	4	10	1	4	2	0	1	-16	FT%	7-10	70%
33	Andrew Gordon		08:15	1-1	0-0	0-0	0	1	1	2	0	2	0	0	0	1	0	-3	GM FG%	28-57	49.1%
3	Amorie Archibald		31:38	8-13	5-9	3-3	0	5	5	1	3	24	4	0	2	0	0	1	3PT%	10-25	40.0%
22	Isaiah Crawford		29:37	5-8	1-3	3-3	0	5	5	4	2	14	3	2	2	0	1	-4	FT%	9-15	60.0%
35	Oliver Powell		11:27	0-0	0-0	0-1	0	2	2	1	2	0	2	0	1	0	0	5	Dead	Ball Rebo	unds: 3, (
24	Cobe Williams		10:38	2-5	0-2	0-0	0	1	1	2	0	4	2	2	0	0	0	4			
13	Stacey Thomas		04:51	1-1	0-0	0-0	0	2	2	1	1	2	0	0	0	1	0	0			
10	Xaiver Armstead		01:11	0-0	0-0	0-0	0	1	1	0	0	0	0	0	0	0	0	-2			
Tear	n					•	1	1	2			0		0							
Tota	ls			28-57	10-25	9-15	2	27	29	28	15	75	17	20	13	2	4	-13			

ndiar	na - 88		Re	cord: 6-	0														
				FG	3P	FT	Re	bou	nds	Fo	uls	TP	AS	τ0		Blo	cks	+/-	Shoot
NO.	Name		Min	M-A	M-A	M-A	OR	DR	TOT	PF	FD	IP	AS	10	51	BS	BA	+/-	1 st FG%
3	Justin Smith	F	32:18	1-6	0-2	1-3	3	0	3	1	2	3	1	2	3	1	0	11	3PT%
4	Trayce Jackson-Davis	F	32:06	5-9	0-0	11-13	3	8	11	2	8	21	0	1	1	2	1	6	FT%
50	Joey Brunk	С	24:40	5-10	0-0	2-2	3	5	8	3	2	12	4	1	0	0	0	6	2 nd FG%
1	Aljami Durham	G	30:59	6-10	1-4	5-7	0	4	4	2	6	18	4	5	2	1	0	17	3PT%
2	Armaan Franklin	G	22:51	1-4	0-3	2-3	0	3	3	3	5	4	2	2	0	0	0	9	FT%
11	Devonte Green		26:13	6-11	3-5	1-2	0	2	2	0	1	16	2	4	1	0	1	0	GM FG%
23	Damezi Anderson		06:29	1-2	1-2	2-2	0	1	1	1	1	5	0	0	0	0	0	3	3PT%
25	Race Thompson		11:12	2-2	1-1	1-2	0	2	2	2	1	6	0	1	0	0	0	0	FT%
20	De'Ron Davis		03:55	0-0	0-0	0-0	0	0	0	1	0	0	0	0	0	0	0	4	Dead
21	Jerome Hunter		09:17	0-2	0-2	3-4	0	2	2	0	2	3	0	1	0	0	0	9	
Tear	n						0	2	2			0		1					
Tota	ls			27-56	6-19	28-38	9	29	38	15	28	88	13	18	7	4	2	13	
				•	•	•							Te	chn	leai	Foul	e N/	ONE	

							- 10	ecnnic	ai rouis	::IV
	LTU	IND	Points from	1 711	IND					
Biggest lead	2 (1 St 19-29)	23 (1 st 7:29)				Period				ı
	,	- (-/	Turriovers	16	20		1st	2nd	TOT	ı
Best Scoring Run	7(2 nd 0:58)	12(1 st 7:29)	Paint	36	34	LTU	36	39	75	ı
_ead Changes		1	Second Chance	2	9	LIO	30	39	75	ı
Times Tied		1	Fast Breaks	15	9	IND	52	36	88	i
Time with Lead	00:57	38:09	Bench	46	30	IND	52	30	88	1



Official Basketball Box Score - Final South Dakota St. at Indiana

Shooting By Period

1st FG% 10-26 38.5%
3PT% 4-13 30.8%
FF% 2-4 50%
291 GG% 9-30 30.0%
3PT% 2-15 13.3%
FF% 4-4 100%
GM FG% 19-56 33.9%
3PT% 6-28 21.4%
FF% 6-8 75.0% 38.5% 30.8% 50% 30.0% 13.3% 100% 33.9% 21.4% 75.0%

50.0% 40.0% 45.5% 33.3% 30.0% 57.1% 41.4% 35.0% 50.0%

Official Basketball Box Score - Final Florida St. at Indiana

19:31 61.3% 6-13 46.2% 8-10 80% 8-25 32.0% 0-6 0.0% 20-28 71.4% 27-56 48.2% 6-19 31.6% 8-838 73.7%

Shooting By Period

1st FG% 12-24 50.0%

3PT% 2-8 25.0%

FT% 4-9 44.4%

2nd FG% 13-29 44.8%

3PT% 5-11 45.5%

FT% 3-7 42.9%

GM FG% 25-53 47.2%

3PT% 7-19 36.8%

FT% 7-16 43.8%

Dead Ball Rebounds: 5.0

Dead Ball Rebounds: 5.0

Journ	Dakota St 50																_	_
				FG	3P	FT	Re	bou	nds	Fo	uls	TP	AS	то	ет	Blo	cks	+/-
NO.	Name		Min	M-A	M-A	M-A	OR	DR	TOT	PF	FD		73		٥.	BS	BA	Τ/-
32	Matt Dentlinger	П	31:27	1-4	0-0	1-2	0	3	3	1	2	3	0	0	0	2	2	-14
35	Douglas Wilson	F	16:37	2-4	0-0	2-2	2	0	2	5	2	6	0	3	0	0	1	-2
0	Brandon Key	G	29:44	1-6	1-3	1-2	1	3	4	2	3	4	2	6	0	0	1	-14
11	Noah Freidel	G	22:21	1-8	1-7	0-0	0	3	3	3	3	3	0	2	1	0	1	-9
34	Alex Arians	G	28:57	2-6	0-3	0-0	1	4	5	3	0	4	1	1	1	0	1	-19
50	David Wingett		16:04	1-9	1-5	0-0	0	3	3	1	0	3	1	0	2	0	1	-2
3	Baylor Scheierman		21:50	2-4	1-3	2-2	0	4	4	0	3	7	3	2	1	0	0	-6
2	Tray Buchanan		22:11	7-10	1-3	0-0	0	0	0	0	2	15	1	1	1	0	0	-8
10	Alou Dillon		06:47	2-4	1-3	0-0	0	0	0	1	0	5	0	0	0	0	0	0
1	Matt Mims		02:01	0-0	0-0	0-0	0	0	0	0	0	0	0	0	0	0	0	2
23	Owen King		02:01	0-1	0-1	0-0	1	0	1	0	0	0	0	0	0	0	0	2
Tear	n					•	2	2	4			0		2				
Tota	is			19-56	6-28	6-8	7	22	29	16	15	50	8	17	6	2	7	-1

													T	echn	ical	Fou	ls::N	ONE		
India	na - 64		Re	cord: 7-0)															
				FG	3P	FT	Re	bou	nds	Fo	uls	Ŧ		то	от.	Blo	cks	+/-	Shooti	ng By Pe
NO.	Name		Min	M-A	M-A	M-A	OR	DR	TOT	PF	FD	IP	AS	10	51	BS	BA	+/-	1st FG%	14-28
3	Justin Smith	F	31:10	6-11	1-2	5-7	5	3	8	2	4	18	1	3	1	0	0	15	3PT%	4-10
4	Trayce Jackson-Davis	F	30:53	9-17	0-0	1-1	9	5	14	3	1	19	1	1	0	4	2	19	FT%	5-11
50	Joey Brunk	С	20:11	0-1	0-0	1-4	0	4	4	2	3	1	0	1	0	1	0	9	2 nd FG%	10-30
1	Aljami Durham	G	28:57	2-7	1-4	0-0	0	3	3	3	3	5	1	2	2	1	0	8	3PT%	3-10
2	Armaan Franklin	G	19:19	1-6	1-4	0-0	0	3	3	0	0	3	4	3	1	0	0	5	FT%	4-7
11	Devonte Green		24:11	4-8	3-6	0-0	0	2	2	0	1	11	3	4	1	1	0	10	GM FG%	24-58
23	Damezi Anderson		15:23	1-3	1-3	2-2	0	3	3	2	2	5	2	1	0	0	0	11	3PT%	7-20
25	Race Thompson		09:23	0-0	0-0	0-2	1	2	3	0	1	0	0	0	0	0	0	2	FT%	9-18
20	De'Ron Davis		07:22	1-3	0-0	0-2	1	1	2	0	1	2	0	0	1	0	0	-6	Dead	Ball Rebo
21	Jerome Hunter		13:11	0-2	0-1	0-0	0	2	2	3	0	0	0	2	0	0	0	-3		
Tear	n						0	1	1			0		2						
Tota	ls			24-58	7-20	9-18	16	29	45	15	16	64	12	19	6	7	2	14		
					•	•							-			F	b t	ONIE		

							rec	iiiicai	rouis
	SDS	IND	Points from	SDS	INID				
Biggest lead	2 (15 17-42)	16 (2 nd 11:00)				Period	by P	eriod S	
	. ,		Turriovers	13	9		1st	2nd	TOT
Best Scoring Run	6(2 nd 8:19)	11(1st 3:52)	Paint	24	30	000	26		
Lead Changes		1	Second Chance	7	6	SDS	26	24	50
Times Tied		2	Fast Breaks	2	15	IND	37	27	64
Time with Lead	00:18	36:39	Bench	30	18	IND	3/	21	64

NC	44	
F1		

Totals

Floric	ia St 64		Re	cord: 7-	2													
NO.	Name		Min	FG M-A	3P M-A	FT M-A	Re or		nds тот		uls FD	ΤP	AS	то	ST	BIC	cks BA	+/-
10	Malik Osborne	F	22:27	3-5	1-2	0-0	1	2	3	1	2	7	1	1	2	0	1	4
15	Dominik Olejniczak	C	09:08	2-2	0-0	0-2	1	1	2	1	3	4	0	0	0	0	0	-6
3	Trent Forrest	G	34:48	5-9	0-0	3-6	4	0	4	2	4	13	2	4	1	0	1	-1
23	M.J. Walker	G	19:08	4-8	2-6	0-0	0	4	4	5	1	10	0	2	0	0	0	1
24	Devin Vassell	G	33:57	3-7	3-3	1-3	0	4	4	3	4	10	0	1	2	0	0	-13
00	RayQuan Evans		02:40	0-0	0-0	0-0	0	0	0	0	0	0	0	1	0	0	0	-7
1	RaiQuan Gray		26:05	4-10	0-2	0-1	0	3	3	4	1	8	2	2	1	0	2	-25
2	Anthony Polite		17:35	2-4	1-3	2-2	1	2	3	4	3	7	0	1	1	1	0	-12
5	Balsa Koprivica		05:36	0-0	0-0	0-0	0	1	1	2	0	0	0	0	0	0	0	-6
4	Patrick Williams		26:18	2-7	0-2	1-2	0	1	1	2	1	5	2	1	1	1	0	-8
31	Wyatt Wilkes		02:18	0-1	0-1	0-0	0	0	0	0	0	0	0	0	0	0	0	-7
Tear	n						0	0	0			0		1				
Tota	ls			25-53	7-19	7-16	7	18	25	25	19	64	7	14	8	2	4	-16

a	ils			25-53	7-19	7-16	7	18	25	25	19	64	7	14	8	2	4	-16				
											Te	chn	ical	Foul	s:Co	ach	2 nd 1	0:12				
aı	na - 80		Re	cord: 8-	0																	
				FG	3P	FT	Re	bou	ınds	Fo	uls	TD	AS	τ0	ОТ.	Blo	cks		Г	Shootii	ng By Pe	riod
).	Name		Min	M-A	M-A	M-A	OR	DR	TOT	PF	FD	IP	AS	10	51	BS	BA	+/-	15	t FG%	15-26	57.7%
	Justin Smith	F	35:09	4-7	0-1	6-9	2	3	5	1	6	14	1	2	0	0	0	9		3PT%	4-7	57.1%
	Trayce Jackson-Davis	F	34:42	3-5	0-0	9-14	5	3	8	2	7	15	0	2	2	2	0	14		FT%	7-12	58.3%
)	Joey Brunk	С	15:36	2-3	0-0	0-2	1	2	3	1	2	4	0	1	0	1	0	-5	2r	d FG%	10-19	52.6%
	Aljami Durham	G	25:51	2-7	0-2	1-4	0	2	2	2	2	5	4	3	0	0	1	5		3PT%	3-8	37.5%
	Armaan Franklin	G	22:59	3-5	1-3	2-2	2	2	4	3	4	9	1	1	1	0	0	5		FT%	16-26	61.5%
	Devonte Green		28:36	10-15	5-7	5-7	0	6	6	2	3	30	3	4	2	0	1	24	G	M FG%	25-45	55.6%
ı	Damezi Anderson		20:12	1-3	1-2	0-0	0	0	0	2	0	3	1	2	0	1	0	13		3PT%	7-15	46.7%
,	Race Thompson		08:35	0-0	0-0	0-0	0	3	3	2	0	0	0	0	0	0	0	1		FT%	23-38	60.5%
)	De'Ron Davis		00:59	0-0	0-0	0-0	0	0	0	2	0	0	0	1	0	0	0	0	_	Dead	Ball Rebo	unds: 7, 0
	Jerome Hunter		07:21	0-0	0-0	0-0	0	2	2	2	0	0	0	2	0	0	0	14				
ar	n						0	2	2			0		0								
а	ils			25-45	7-15	23-38	10	25	35	19	24	80	10	18	5	4	2	16				
-							_			_								_				

	FSU	IND							
			Points from	FSU	IND	Period	by P	eriod S	corina
Biggest lead	7 (1 st 16:33)	17 (2 nd 1:39)	Turnovers	14	16		1st	2nd	TOT
Best Scoring Run	6(2 nd 11:46)	12(1st 11:59)	Paint	28	30				
Lead Changes		1	Second Chance	11	9	FSU	30	34	64
Times Tied		1	Fast Breaks	10	9				
Time with Lead	04:43	34:14	Bench	20	33	IND	41	39	80



BOX SCORES



NO. Name

3 Justin Smith
4 Trayce Jackson-Davis
50 Joey Brunk
1 Aljami Durham
2 Armaan Franklin
11 Devonte Green
25 Race Thompson
25 Race Thompson
20 DeRon Davis
21 Jerome Hunter
0 Cooper Bybee
Toam

						,		-,,
ΤP	Λς.	то	ет	Blo	cks	+/-	Shooting By I	Period
	73		٥.	BS	BA	T/-	1st FG% 10-30	33.3%
10	1	2	0	0	0	-12	3PT% 2-8	25.0%
9	0	1	0	1	1	-28	FT% 5-7	71.4%
2	1	2	1	0	2	-9	2 nd FG% 11-20	55.0%
17	2	3	0	0	1	-19	3PT% 3-6	50.0%
5	1	0	0	0	0	-17	FT% 12-19	63.2%
10	3	1	1	0	1	-8	GM FG% 21-50	42.0%
5	2	0	1	1	0	-2	3PT% 5-14	35.7%
4	0	1	0	0	1	-6	FT% 17-26	65.4%
0	0	0	0	0	0	-2	Dead Ball Re	bounds: 6, 1
2	2	2	0	1	0	3		
0	0	0	0	0	0	0		

		ONE

Wisc	onsin - 84		Re	cord: 5-	4 (1-0)															
				FG	3P	FT	Re	eboι	ınds	Fo	uls	1	••		~-	Blo	cks	,	Shootin	ng By Per
NO.	Name		Min	M-A	M-A	M-A	OR	DR	TOT	PF	FD	TP	AS	то	SI	BS	BA	+/-	1st FG%	20-32
2	Aleem Ford	F	26:29	4-6	3-5	2-2	1	4	5	4	3	13	1	0	0	3	0	33	3PT%	6-13
35	Nate Reuvers	F	28:03	8-12	2-3	2-2	1	3	4	4	3	20	0	0	2	2	0	20	FT%	1-2
0	D'Mitrik Trice	G	30:34	2-7	0-3	4-4	1	4	5	2	2	8	4	2	0	0	0	13	2 nd FG%	10-24
23	Kobe King	G	28:59	10-15	1-3	3-4	2	2	4	2	4	24	1	1	0	1	1	23	3PT%	2-7
34	Brad Davison	G	26:38	1-6	0-1	0-0	0	4	4	0	2	2	2	0	1	0	1	21	FT%	15-16
1	Brevin Pritzl		22:19	3-6	2-5	1-2	0	1	- 1	2	3	9	2	0	0	0	0	0	GM FG%	30-56
5	Tyler Wahl		16:14	2-3	0-0	2-2	1	1	2	1	1	6	1	1	2	0	0	-5	3PT%	8-20
12	Trevor Anderson		14:15	0-1	0-0	0-0	0	1	-1	0	0	0	2	0	0	0	1	0	FT%	16-18
32	Joe Hedstrom		03:05	0-0	0-0	0-0	0	0	0	1	0	0	0	0	0	0	0	-2	Dead I	Ball Rebou
3	Walt McGrory		01:46	0-0	0-0	0-0	0	0	0	2	0	0	0	0	0	0	0	-1		
31	Michael Ballard		01:01	0-0	0-0	2-2	0	0	0	0	1	2	0	0	0	0	0	-1		
4	Carter Higginbottom		00:37	0-0	0-0	0-0	0	0	0	0	0	0	0	0	0	0	0	-1		
Tea	n						2	1	3			0		0		•				
Tota	ls			30-56	8-20	16-18	8	21	29	18	19	84	13	4	5	6	3	20		
							•						Te	chn	ical	Foul	s::N	ONE		

т	DIU	CNS				2110011	ng by re	riou
'	BS	BA	+/-		1 st	FG%	20-32	62.5%
)	3	0	33			3PT%	6-13	46.2%
2	2	0	20			FT%	1-2	50%
)	0	0	13		2 nd	FG%	10-24	41.7%
)	1	1	23			3PT%	2-7	28.6%
	0	1	21			FT%	15-16	93.8%
)	0	0	0		GM	FG%	30-56	53.6%
2	0	0	-5			3PT%	8-20	40.0%
)	0	1	0			FT%	16-18	88.9%
)	0	0	-2	ľ		Dead	Ball Rebo	unds: 1, 1
)	0	0	-1	ĺ				
)	0	0	-1					

							rec	nnicai	rouis
	IU	UW	Points from	IU	UW	D1-	d b P		
Biggest lead	2 (1 st 19:11)	31 (2 nd 11:40)	Turnovers	6	18	Perior	1st	2nd	TOT
Best Scoring Run	10(2 nd 8:25)	14(1 st 13:31)	Paint	30	32	-			
Lead Changes		1	Second Chance	12	11	IU	27	37	64
Times Tied		1	Fast Breaks	11	5	uw	47	37	84
Time with Lead	00:24	38:01	Bench	21	17	OW	47	3/	04

Min FG
Min M-A
24:23 4-6
25:54 3-6
16:41 1-4
32:48 3-7
23:36 2-5
21:57 3-8
19:59 2-7
19:11 0-1
14:01 1-3
00:13 0-0

F 24:23 F 25:54 C 16:41 G 32:48 G 23:36 21:57 19:59 16:17 04:11 14:01

3P FT M-A M-A 0-1 2-4 0-0 3-3 0-0 0-0 3-4 8-8 0-2 1-2 1-2 3-4 1-3 0-0 0-0 0-1 0-0 0-4 0-2 0-0 0-0 0-0

Nebraska at Indiana

43.8% 23.1% 60% 44.8% 10.0% 78.9% 71.4% 50.0% 75% 47.1% 20.0% 71.1%

Dahamada				District					
2019-20 Men	s Basketba	all		Off	icials:	Larry	Scirotto,	Paul Szelc	, Keith I

Nebra	iska - 90	R	ecord: 4	-6 (0-1)																	
			FG	3P	FT	Re	bou	nds	Fo	uls	7	AS	то.	СТ	Blo	cks	+/-	١ſ	Shootii	ng By Pe	riod
NO.	Name	Min	M-A	M-A	M-A	OR	DR	TOT	PF	FD	ır	АЗ	10	31	BS	BA	+/-	ŀ	st FG%	15-33	45.59
24	Yvan Ouedraogo	32:38	4-11	0-0	1-4	5	5	10	4	3	9	1	2	1	0	2	-2	П	3PT%	4-13	30.89
3	Cam Mack	44:31	5-14	3-8	2-2	0	3	3	3	2	15	10	4	2	0	2	-5	П	FT%	5-5	1009
11	Dachon Burke	40:28	9-16	4-8	3-4	0	1	1	4	3	25	2	2	2	0	1	-6	1	nd FG%	16-36	44.49
22	Haanif Cheatham	41:10	7-15	2-6	5-6	0	6	6	2	3	21	3	0	0	0	1	-3	Ш	3PT%	6-14	42.99
34	Thorir Thorbjarnarson	41:01	7-12	3-5	0-0	0	1	1	4	1	17	1	1	0	0	0	-1	Ш	FT%	5-9	55.69
1	Kevin Cross	12:22	1-3	0-2	1-2	3	4	7	2	2	3	2	0	0	0	0	-4		OT FG%	2-6	33.39
25	Matej Kavas	10:34	0-3	0-3	0-0	0	0	0	2	0	0	0	0	0	0	0	-8	Ш	3PT%	2-5	40.09
30	Charlie Easley	02:15	0-1	0-0	0-0	0	0	0	2	0	0	0	0	0	0	0	-1	П	FT%	2-4	50%
00	Akol Arop	00:01	0-0	0-0	0-0	0	0	0	0	0	0	0	0	0	0	0	0		GM FG%	33-75	44.09
Tear	n					3	0	3			0		0					Ш	3PT%	12-32	37.59
Tota	ls		33-75	12-32	12-18	11	20	31	23	14	90	19	9	5	0	6	-6	L	FT%	12-18	66.79
			•		•							т	ohni	ool	Eaul	ou:N/	ONE		Dead	Ball Rebo	unds: 2.

ndiar	na - 96		Re	cord: 10	1-1 (1-1)												
	++			FG	3P	FT	Re	bou	nds	Fo	uls	TP		то	СТ	Blo	cks	+/-
NO.	Name		Min	M-A	M-A	M-A	OR	DR	TOT	PF	FD	IP	AS	10	51	BS	BA	+/-
3	Justin Smith	F	40:17	5-9	0-2	6-10	3	7	10	1	5	16	2	2	0	1	0	13
4	Trayce Jackson-Davis	F	34:55	9-12	0-0	7-11	6	9	15	0	6	25	2	1	1	3	0	11
50	Joey Brunk	С	17:15	3-4	0-0	2-2	1	4	5	2	1	8	0	4	0	0	0	3
1	Aljami Durham	G	32:17	4-10	2-5	4-4	0	3	3	5	3	14	3	2	0	0	0	5
11	Devonte Green	G	14:31	2-7	1-5	0-0	0	1	1	1	0	5	1	2	1	0	0	17
2	Armaan Franklin		16:43	0-4	0-4	0-0	0	1	1	0	1	0	2	1	0	1	0	-2
10	Rob Phinisee		26:29	6-10	2-4	2-2	0	2	2	1	1	16	4	1	1	0	0	-8
23	Damezi Anderson		16:10	0-4	0-3	5-6	2	4	6	2	3	5	0	1	1	0	0	-4
25	Race Thompson		08:31	1-4	0-1	1-2	2	2	4	1	1	3	0	0	0	1	0	-6
20	De'Ron Davis		07:27	1-1	0-0	0-0	0	0	0	1	1	2	0	0	1	0	0	5
21	Jerome Hunter		10:25	1-3	0-1	0-1	2	1	3	0	1	2	0	0	0	0	0	-4
Tear	n					3	1	4			0		1		•			
Tota	ls		32-68	5-25	27-38	19	35	54	14	23	96	14	15	5	6	0	6	

			FG	3P	FT	Re	bou	ınds	Fo	uls	тп	AS	то	от	Blo	cks	+/-		Shootir	ng By Per
0. N	ame	Min	M-A	M-A	M-A	OR	DR	TOT	PF	FD	115	АЗ	10	31	BS	BA	+/-	1 st	FG%	14-32
3 Ji	ustin Smith F	40:17	5-9	0-2	6-10	3	7	10	1	5	16	2	2	0	1	0	13		3PT%	3-13
1 T	rayce Jackson-Davis F	34:55	9-12	0-0	7-11	6	9	15	0	6	25	2	1	1	3	0	11		FT%	9-15
0 J	pey Brunk C	17:15	3-4	0-0	2-2	1	4	5	2	1	8	0	4	0	0	0	3	2 nd	FG%	13-29
I A	ljami Durham G	32:17	4-10	2-5	4-4	0	3	3	5	3	14	3	2	0	0	0	5		3PT%	1-10
1 D	evonte Green G	14:31	2-7	1-5	0-0	0	1	1	1	0	5	1	2	1	0	0	17		FT%	15-19
2 A	rmaan Franklin	16:43	0-4	0-4	0-0	0	1	1	0	1	0	2	1	0	1	0	-2	:OT	FG%	5-7
0 R	ob Phinisee	26:29	6-10	2-4	2-2	0	2	2	1	1	16	4	1	1	0	0	-8		3PT%	1-2
3 D	amezi Anderson	16:10	0-4	0-3	5-6	2	4	6	2	3	5	0	1	1	0	0	-4		FT%	3-4
5 R	ace Thompson	08:31	1-4	0-1	1-2	2	2	4	1	1	3	0	0	0	1	0	-6	GM	FG%	32-68
0 D	e'Ron Davis	07:27	1-1	0-0	0-0	0	0	0	1	1	2	0	0	1	0	0	5		3PT%	5-25
1 J	erome Hunter	10:25	1-3	0-1	0-1	2	1	3	0	1	2	0	0	0	0	0	-4		FT%	27-38
am						3	1	4			0		1						Dead B	Ball Rebou
tals			32-68	5-25	27-38	19	35	54	14	23	96	14	15	5	6	0	6			
												Τe	chn	ical	Foul	s::N	ONE			

								Tech	nical	Fouls:	:N
	NEB	IND	Points from	NEB	IND	_					
Biggest lead	4 (1 St 7:05)	9 (1 st 16:57)				Perio					
	, , ,	- (/	Turnovers	21	10		1st	2nd	OT1	TOT	
Best Scoring Run	12(1 st 13:30)	6(1 st 16:57)	Paint	42	52					-00	
Lead Changes	1	2	Second Chance	10	26	NEB	39	43	8	90	
Times Tied	8	3	Fast Breaks	18	19	IND	40	42	14	96	
Time with Lead	07:45	33:28	Bench	3	28	IND	40	42	14	96	
,								•	•		



Official Basketball Box Score - Final Indiana at UConn 12/11/19 Madison Square Garden, New York, NY 2019 Jimmy V Classic

Game Time: 3:00 AM Game Duration: 2:16 Attendance: 10.945

India	na - 57		Re	cord: 9-																		
				FG	3P	FT	Re	bou	nds	Fo	uls	TD		то	от.	Blo	cks	. 1		Shooti	ng By Pe	riod
NO.	Name		Min	M-A	M-A	M-A	OR	DR	TOT	PF	FD	IP	AS	10	31	BS	BA	+/-	1 st	FG%	12-26	46.2%
3	Justin Smith	F	36:23	2-7	1-3	3-4	1	3	4	3	4	8	3	3	3	0	0	0		3PT%	2-6	33.3%
4	Trayce Jackson-Davis	F	28:20	4-8	0-0	0-0	2	5	7	1	3	8	3	3	2	0	2	-2		FT%	8-10	80%
50	Joey Brunk	С	18:31	4-10	0-0	1-1	1	1	2	1	2	9	0	0	0	1	3	-5	2 nd	FG%	9-31	29.0%
1	Aljami Durham					3-4	2	0	2	2	4	9	3	1	1	1	0	-10		3PT%	0-7	0.0%
11	Devonte Green	G	29:55	2-10	1-6	1-3	0	3	3	2	2	6	1	2	2	0	1	5		FT%	5-8	62.5%
2	Armaan Franklin		07:36	1-1	0-0	1-2	0	1	1	1	2	3	0	1	0	0	0	7	GM	FG%	21-57	36.8%
23	Damezi Anderson		13:01	1-2	0-1	0-0	0	1	1	1	0	2	2	1	1	0	0	6		3PT%	2-13	15.4%
25	Race Thompson		03:37	0-0	0-0	0-0	0	0	0	2	0	0	0	0	0	0	0	3		FT%	13-18	72.2%
10	Rob Phinisee		12:52	1-3	0-0	4-4	1	3	4	1	3	6	2	1	0	0	0	5		Dead	Ball Rebo	unds: 3, 0
20	De'Ron Davis		08:24	2-6	0-0	0-0	1	0	1	0	0	4	0	1	0	0	2	0				
21	Jerome Hunter		11:29	1-2	0-1	0-0	0	1	1	1	0	2	0	0	1	1	0	6				
Tear	n		3	5	8			0		0												
Tota	ls	13-18	11	23	34	15	20	57	14	13	10	3	8	3								
Technical Fouls::NONE																						

UCon	n - 54		Re	3																		
				FG	3P	FT	Re	ebou	nds	Fo	uls	ΤP	•	то	от.	Blo	cks	+/-		Shootii	ng By Pe	eriod
NO.	Name		Min	M-A	M-A	M-A	OR	DR	TOT	PF	FD	IP	AS	10	31	BS	ВА	+/-	1 st	FG%	11-23	47.8%
12	Tyler Polley	F	31:52	3-7	3-7	3-4	1	2	3	2	2	12	0	0	0	0	0	-4		3PT%	4-11	36.4%
23	Akok Akok	F	24:36	4-5	1-2	0-0	1	4	5	3	0	9	1	0	0	5	0	9		FT%	3-5	60%
25	Josh Carlton	F	35:51	9-14	0-0	0-0	2	3	5	4	2	18	0	4	0	1	1	-2	2 nd	FG%	10-28	35.7%
1	Christian Vital	G	32:54	2-8	1-5	2-5	1	7	8	4	5	7	5	7	3	0	1	-2		3PT%	2-10	20.0%
3	Alterique Gilbert	G	27:51	1-9	1-4	0-0	0	4	4	2	0	3	8	3	0	0	1	8		FT%	3-5	60%
10	Brendan Adams		17:03	0-2	0-2	0-0	0	3	3	1	2	0	0	3	1	0	0	-12	GM	I FG%	21-51	41.2%
15	Sidney Wilson		11:14	2-3	0-0	1-1	1	3	4	2	3	5	1	2	0	2	0	3		3PT%	6-21	28.6%
0	Jalen Gaffney		01:39	0-0	0-0	0-0	0	0	0	1	0	0	0	0	0	0	0	-4		FT%	6-10	60.0%
2	James Bouknight		15:06	0-3	0-1	0-0	1	0	1	1	1	0	0	3	1	0	0	-11		Dead	Ball Rebo	ounds: 1. 0
5	Isaiah Whaley		01:54	0-0	0-0	0-0	0	0	0	0	0	0	0	0	0	0	0	0				
Tear	n						3	1	4			0		0		•						
Tota	ls			21-51	6-21	6-10	10	27	37	20	15	54	15	22	5	8	3	-3				
													-			-		0115				

0-0	0.0	~	0	5	4	~	10	U	*	U				2"" FG%	10-28	35.7%
1-5	2-5	1	7	8	4	5	7	5	7	3	0	1	-2	3PT%	2-10	20.0%
1-4	0-0	0	4	4	2	0	3	8	3	0	0	1	8	FT%	3-5	60%
0-2	0-0	0	3	3	1	2	0	0	3	1	0	0	-12	GM FG%	21-51	41.2%
0-0	1-1	1	3	4	2	3	5	1	2	0	2	0	3	3PT%	6-21	28.6%
0-0	0-0	0	0	0	1	0	0	0	0	0	0	0	-4	FT%	6-10	60.0%
0-1	0-0	1	0	1	1	1	0	0	3	1	0	0	-11	Dead	Ball Rebo	ounds: 1, 0
0-0	0-0	0	0	0	0	0	0	0	0	0	0	0	0			
		3	1	4			0		0							
6-21	6-10	10	27	37	20	15	54	15	22	5	8	3	-3			
								Т	echr	nical	Fou	ıls::N	ONE			

							Tec	hnica	Fouls:	:NOI
	IND	UCO	Points from	IND	uco	Period	hu De	ried C	ooring	ſ
Biggest lead	7 (2 nd 15:21)	10 (1st 5:17)		12	7	renou	1st	2nd	TOT	ſ
Best Scoring Run	10(1st 1:19)	8(1st 13:30)	Paint	34	30	IND	34			i
Lead Changes	4	i	Second Chance	9	12	IND	34	23	57	
Times Tied	7	,	Fast Breaks	7	7	UCO	29	25	54	í
Time with Lead	20:11	12:57	Bench	17	5	000	25	23	5	



Official Basketball Box Score - Final **Notre Dame at Indiana** 2/21/19 Barkers Life Fieldhouse, Indianapo 2/019 Crossroads Classic

																Omici	ais. ra	ui Sze	DU, DU DUI	uski, Jelli e	y Alideisoni
lotre	Dame - 60	R	ecord: 8-	4																	
			FG	3P	FT	Re	bou	ınds	Fo	uls	TP	AS	то	ст	Blo	cks	+/-		Shootii	ng By Pe	riod
NO.	Name	Min	M-A	M-A	M-A	OR	DR	TOT	PF	FD	11-	AS	10	31	BS	BA	+/-	1 st	FG%	8-29	27.6%
11	Juwan Durham I	17:45	3-6	0-0	5-5	2	2	4	3	4	11	1	2	0	1	0	-1		зрт%	2-15	13.3%
33	John Mooney	35:33	5-13	1-3	4-8	2	8	10	1	4	15	0	1	1	0	2	-6		FT%	5-9	55.6%
0	Rex Pflueger 0	28:25	0-3	0-3	0-0	1	2	3	2	1	0	6	0	1	1	1	6	2 nd	FG%	13-27	48.1%
3	Prentiss Hubb 0	31:17	2-6	0-3	1-2	0	0	0	1	1	5	4	3	0	0	1	-6		3PT%	4-12	33.3%
10	T.J. Gibbs 0	26:02	2-8	0-5	0-0	0	1	1	3	1	4	5	0	1	0	0	-9		FT%	7-8	87.5%
14	Nate Laszewski	27:26	3-8	2-6	2-2	3	7	10	0	1	10	2	1	0	1	0	0	GN	IFG%	21-56	37.5%
23	Dane Goodwin	32:18	6-12	3-7	0-0	0	3	3	4	1	15	1	2	2	0	0	6		3PT%	6-27	22.2%
	Nikola Djogo	01:14	0-0	0-0	0-0	0	0	0	0	0	0	0	0	0	0	0	0		FT%	12-17	70.6%
Tear	n					1	0	1			0		0						Dead	Ball Rebo	unds: 4, 0
Tota	ls		21-56	6-27	12-17	9	23	32	14	13	60	19	9	5	3	4	-2				

ndiar	na - 62		Re	cord: 11	-1													
				FG	3P	FT	Re	bou	nds	Fo	uls	TP	AS	то	ст	Blo	cks	+/-
NO.	Name		Min	M-A	M-A	M-A	OR	DR	TOT	PF	FD	11-	АЗ	10	31	BS	BA	+/-
3	Justin Smith	F	34:56	2-10	0-0	0-1	2	4	6	3	1	4	0	1	1	1	1	7
4	Trayce Jackson-Davis	F	27:42	7-9	0-0	0-0	1	6	7	2	1	14	1	1	2	2	0	-1
50	Joey Brunk	С	30:47	4-9	0-0	1-3	4	10	14	1	3	9	3	2	0	0	0	0
1	Aljami Durham	G	28:50	1-6	0-2	3-4	1	1	2	4	4	5	4	2	1	0	0	1
11	Devonte Green	G	29:42	5-11	1-5	0-0	0	0	0	0	1	11	2	0	1	1	1	9
10	Rob Phinisee		14:44	0-6	0-2	0-0	0	2	2	0	1	0	2	1	0	0	1	-17
25	Race Thompson		04:03	0-0	0-0	0-0	2	1	3	0	0	0	1	1	0	0	0	-1
23	Damezi Anderson		04:19	0-1	0-1	0-0	0	0	0	0	0	0	0	1	0	0	0	-5
20	De'Ron Davis		00:53	0-0	0-0	0-0	0	0	0	2	0	0	0	1	0	0	0	-2
2	Armaan Franklin		13:53	5-6	4-5	3-4	0	1	1	1	3	17	1	0	0	0	0	12
21	Jerome Hunter		10:11	1-3	0-2	0-0	0	1	1	0	0	2	0	1	0	0	0	7
Tean	n					5	1	6			0		1					
Γota	ls			25-61	5-17	7-12	15	27	42	13	14	62	14	12	5	4	3	2

											Т	ecl	hnical	Fouls::	40
	ND	IND		Doin	ts from		ND	IND	Б			_			
Biggest lead	nd	17 (2 nd 16:3					יב	III	ш	Perio	a by	/ P(erioa	Scoring	
biggest lead	5 (2" 3:42)	17 (2 16:3	5)	Turn	overs		16	10	ı		15	st	2nd	TOT	
Best Scoring Run	12(2 nd 3:42)	10(1 st 4:47))	Paint	t		24	34	ŀ		۲.				
Lead Changes		2	٦	Seco	nd Cha	ance	10	15	ı	ND	2	3	37	60	
Times Tied		1	7	Fast	Breaks		13	8	ľ	IND	3	4	28	62	
Time with Lead	04:00	32:56	7	Benc	:h		25	19	П	IIVD	3	*	20	02	

	Shooti	ng By Pe	eriod
1 st	FG%	14-30	46.7%
	3PT%	3-9	33.3%
	FT%	3-4	75%
2 nd	FG%	11-31	35.5%
	3PT%	2-8	25.0%
	FT%	4-8	50%
GM	FG%	25-61	41.0%
	3PT%	5-17	29.4%
	FT%	7-12	58.3%

NO. Name

3 Justin Smith

4 Trayce Jackson-Davis

50 Joey Brunk

1 Aljami Durham

11 Devonte Green

10 Rob Phinise

23 Damezi Anderson

23 Damezi Anderson

25 Race Thompson

20 DeRon Davis

Team

ARK

Best Scoring Run 9(2nd 4:58) 7(1st 5:41)

IND

7 (2nd 0:27) 11 (2nd 16:04)

Totals

Biggest lead

Lead Changes



TP AS TO ST Blocks



Official Basketball Box Score - Fin Arkansas at Indiana 12/29/19 Simon Skjodt Assembly Hall, Bloo 2019-20 Men's Basketball

NC44 Indiana - 59

NO. Name

NO. Name

3 Justin Smith

4 Trayce Jackson-Davis

50 Joey Brunk

1 Aljami Durham

11 Devonte Green

10 Rob Phinisee

25 Race Thompson

2 Armaan Franklin

20 De Ron Davis

23 Damezi Anderson 21 Jerome Hunter Team

Official Basketball Box Score - Final Indiana at Maryland 01/04/20 XFINITY Center, Colege Park 2019-20 Men's Basketball

Game Time: 5:00 PM Game Duration: 2:14 Attendance: 16,631

Shooting By Period

If FG% 8-30 26.7%
3PT% 1-7 14.3%
FT% 3-6 50%
40.76% 14.31 45.2%
3PT% 3-11 27.3%
FT% 8-12 66.7%
4-18 22.2%
FT% 4-18 22.2%
FT% 11-18 61.1%
Dead Ball Rebunds: 5.1

29.09 25.09

75% 48.4% 25.0% 88.2% 38.7% 25.0% 84.0%

3PT% 3-11 FT% 8-12 SM FG% 22-61 3PT% 4-18 FT% 11-18

Arkar	nsas - 71		Re	cord: 11	-1																
				FG	3P	FT	Re	bou	ınds	Fo	uls	TP	40	то	ст	Blo	cks	+/-	Г		Sh
NO.	Name		Min	M-A	M-A	M-A	OR	DR	TOT	PF	FD	115	AS	10	31	BS	BA	+/-	1	st	FC
2	Adrio Bailey	F	32:54	1-6	0-0	1-2	3	5	8	2	1	3	0	1	1	2	1	2	Ш		3P
1	Isaiah Joe	G	38:31	7-20	6-17	4-4	1	4	5	0	5	24	0	2	0	0	0	7	Ш		FT
3	Desi Sills	G	31:19	3-9	2-4	2-2	0	5	5	5	2	10	1	0	1	0	0	1	12	nd	FC
15	Mason Jones	G	31:07	8-17	4-9	1-1	0	6	6	4	4	21	6	4	0	0	2	14	Ш		3P
33	Jimmy Whitt Jr.	G	32:00	3-5	0-0	1-2	0	3	3	3	3	7	3	3	2	1	0	13	Ш		FT
35	Reggie Chaney		17:00	3-4	0-0	0-0	3	1	4	1	0	6	0	0	0	0	0	5	G	зм	FC
5	Jalen Harris		17:09	0-1	0-1	0-1	0	1	1	3	2	0	1	1	1	0	0	-7	Ш		3P
Tear	n						2	1	3			0		0					Ш		FT
Tota	ls			25-62	12-31	9-12	9	26	35	18	17	71	11	11	5	3	3	7			

				FG	3P	FT	R	ebou	ınds	Fo	uls	TP	**	то	СТ	Blo	ocks	+/-	Г	Shootin	ng By Pe	riod
Ю.	Name		Min	M-A	M-A	M-A	OF	R DR	TOT	PF	FD	I'P	AS	10	31	BS	BA	+/-	1	st FG%	12-35	34.3%
2	Adrio Bailey	F	32:54	1-6	0-0	1-2	3	5	8	2	1	3	0	1	1	2	1	2	ı	3PT%	4-14	28.6%
1	Isaiah Joe	G	38:31	7-20	6-17	4-4	1	4	5	0	5	24	0	2	0	0	0	7	ı	FT%	5-8	62.5%
3	Desi Sills	G	31:19	3-9	2-4	2-2	0	5	5	5	2	10	1	0	1	0	0	1	2	nd FG%	13-27	48.1%
15	Mason Jones	G	31:07	8-17	4-9	1-1	0	6	6	4	4	21	6	4	0	0	2	14		3PT%	8-17	47.1%
33	Jimmy Whitt Jr.	G	32:00	3-5	0-0	1-2	0	3	3	3	3	7	3	3	2	1	0	13		FT%	4-4	100%
35	Reggie Chaney		17:00	3-4	0-0	0-0	3	- 1	4	1	0	6	0	0	0	0	0	5	c	M FG%	25-62	40.3%
5	Jalen Harris		17:09	0-1	0-1	0-1	0	_1	1	3	2	0	1	1	1	0	0	-7	1	3PT%	12-31	38.7%
ear	n						2	1	3			0		0					L	FT%	9-12	75.0%
ota	ls			25-62	12-31	9-12	9	26	35	18	17	71	11	11	5	3	3	7		Dead I	Sall Rebo	ounds: 2, 1
												Tec	hnic	al Fo	ouls:	Jone	ıs 2 ^{no}	¹ 9:37				
dia	na - 64	_	Re	cord: 11	_		_	_		_	_						_		_			
				FG	3P	FT		bou		Fοι		TP	ΔS	TO	ST	Blo		4/-			ng By Pe	
-	Name		Min	M-A	M-A	M-A	OR	DR	тот	PF	FD	TP	AS			BS	ВА	+/-	1	st FG%	15-32	46.9%
3	Justin Smith	-	24:33	M-A 2-4	M-A 0-0	M-A 2-2	OR 2	DR 6	тот 8	PF 4	FD 4	6	0	TO	0	BS 0	BA	-9	1	st FG% 3PT%	15-32 2-8	46.9% 25.0%
3	Justin Smith Trayce Jackson-Davis	-	24:33 34:10	M-A 2-4 8-11	M-A 0-0 0-0	M-A 2-2 4-9	OR 2 4	6 2	тот 8 6	PF 4 0	FD	6 20	0		0	0 2	ВА	-9 -5	ľ	st FG% 3PT% FT%	15-32 2-8 6-11	46.9% 25.0% 54.5%
3	Justin Smith Trayce Jackson-Davis Joey Brunk	F	24:33 34:10 26:41	M-A 2-4 8-11 4-8	M-A 0-0 0-0 0-0	M-A 2-2 4-9 0-0	OR 2 4 2	DR 6	8 6 11	PF 4 0 2	FD 4	6 20 8	0 0 2		0 0	0 2 0	0 2 1	-9	ľ	st FG% 3PT%	15-32 2-8	46.9% 25.0%
3 4 50 1	Justin Smith Trayce Jackson-Davis Joey Brunk Aljami Durham	FCG	24:33 34:10 26:41 05:00	M-A 2-4 8-11 4-8 1-2	M-A 0-0 0-0 0-0 0-0	M-A 2-2 4-9 0-0 0-0	OR 2 4 2 0	6 2	тот 8 6	9F 4 0 2 2	FD 4	6 20 8 2	0 0 2 2	0 1 1 1 1	0 0 0	0 2 0	0 2 1	-9 -5 -6 1	ľ	st FG% 3PT% FT% and FG% 3PT%	15-32 2-8 6-11 10-27 3-13	46.9% 25.0% 54.5% 37.0% 23.1%
3 4 50 1	Justin Smith Trayce Jackson-Davis Joey Brunk Aljami Durham Devonte Green	FCGG	24:33 34:10 26:41 05:00 30:30	M-A 2-4 8-11 4-8 1-2 5-16	M-A 0-0 0-0 0-0 0-0 4-12	M-A 2-2 4-9 0-0 0-0 0-0	2 4 2 0	DR 6 2 9 1 1	8 6 11 1	PF 4 0 2 2 1	FD 4	6 20 8 2 14	0 0 2	0 1 1 1 3	0 0 0 0	0 2 0 0 0	0 2 1 0	-9 -5 -6 1	ľ	st FG% 3PT% FT% nd FG%	15-32 2-8 6-11 10-27	46.9% 25.0% 54.5% 37.0%
3 4 50 1 11	Justin Smith Trayce Jackson-Davis Joey Brunk Aljami Durham Devonte Green Rob Phinisee	FCGG	24:33 34:10 26:41 05:00 30:30 22:37	M-A 2-4 8-11 4-8 1-2 5-16 1-3	M-A 0-0 0-0 0-0 0-0 4-12 1-2	M-A 2-2 4-9 0-0 0-0 0-0 2-4	OR 2 4 2 0 0 0	6 2 9 1 1 2	8 6 11 1 1 2	PF 4 0 2 2 1 1 2	FD 4 6 1 1 1 1 1	6 20 8 2 14 5	0 0 2 2	0 1 1 1 3 3 3	0 0 0 0 1	0 2 0 0 0	BA 0 2 1 0 0 0 0	-9 -5 -6 1 -10 8	2	st FG% 3PT% FT% nd FG% 3PT% FT%	15-32 2-8 6-11 10-27 3-13 3-7 25-59	46.9% 25.0% 54.5% 37.0% 23.1% 42.9% 42.4%
3 4 50 1 11 10 2	Justin Smith Trayce Jackson-Davis Joey Brunk Aljami Durham Devonte Green Rob Phinisee Armaan Franklin	FCGG	24:33 34:10 26:41 05:00 30:30 22:37 21:53	M-A 2-4 8-11 4-8 1-2 5-16 1-3 2-8	M-A 0-0 0-0 0-0 0-0 4-12 1-2 0-4	2-2 4-9 0-0 0-0 0-0 2-4 1-3	OR 2 4 2 0 0 0 0 0	6 2 9 1 1 2	8 6 11 1 1 2 2	PF 4 0 2 2 1 2 1	FD 4 6 1 1 1 1 3	6 20 8 2 14 5	0 0 2 2	0 1 1 1 3	0 0 0 0	0 2 0 0 0	BA 0 2 1 0 0 0 0 0	-9 -5 -6 1 -10 8 -13	2	st FG% 3PT% FT% and FG% 3PT% FT% siM FG% 3PT%	15-32 2-8 6-11 10-27 3-13 3-7 25-59 5-21	46.9% 25.0% 54.5% 37.0% 23.1% 42.9% 42.4% 23.8%
3 4 50 1 11 10 2	Justin Smith Trayce Jackson-Davis Joey Brunk Aljami Durham Devonte Green Rob Phinisee Armaan Franklin Damezi Anderson	FCGG	24:33 34:10 26:41 05:00 30:30 22:37 21:53 20:44	M-A 2-4 8-11 4-8 1-2 5-16 1-3 2-8 0-3	M-A 0-0 0-0 0-0 0-0 4-12 1-2 0-4 0-2	2-2 4-9 0-0 0-0 0-0 2-4 1-3 0-0	OR 2 4 2 0 0 0 0 3	DR 6 2 9 1 1 2 2	8 6 11 1 1 2 2 5	PF 4 0 2 2 1 2 1 2	FD 4 6 1 1 1 1 3 0	6 20 8 2 14 5 0	0 0 2 2	0 1 1 1 3 3 3	0 0 0 0 1 0	0 2 0 0 0 0 0	BA 0 2 1 0 0 0 0 0 0 0	-9 -5 -6 1 -10 8 -13	2	st FG% 3PT% FT% nd FG% 3PT% FT%	15-32 2-8 6-11 10-27 3-13 3-7 25-59	46.9% 25.0% 54.5% 37.0% 23.1% 42.9% 42.4%
3 4 50 1 11 10 2 23 25	Justin Smith Trayce Jackson-Davis Joey Brunk Aljami Durham Devonte Green Rob Phinisee Armaan Franklin Damezi Anderson Race Thompson	FCGG	24:33 34:10 26:41 05:00 30:30 22:37 21:53 20:44 11:51	M-A 2-4 8-11 4-8 1-2 5-16 1-3 2-8 0-3 2-3	M-A 0-0 0-0 0-0 0-0 4-12 1-2 0-4 0-2 0-1	2-2 4-9 0-0 0-0 0-0 2-4 1-3 0-0 0-0	OR 2 4 2 0 0 0 0 3 0	DR 6 2 9 1 1 2 2 2 3	8 6 11 1 1 2 2 5 3	PF 4 0 2 2 1 2 1 2 1	FD 4 6 1 1 1 1 3 0 0 0	6 20 8 2 14 5 5 0 4	0 0 2 2 3 1 1 1	0 1 1 1 3 3 3	0 0 0 0 1 0 1 1	BS 0 2 0 0 0 0 0 1 0 0	BA 0 2 1 0 0 0 0 0 0 0 0	-9 -5 -6 1 -10 8 -13 -4 3	2	st FG% 3PT% FT% and FG% 3PT% FT% GM FG% 3PT% FT%	15-32 2-8 6-11 10-27 3-13 3-7 25-59 5-21 9-18	46.9% 25.0% 54.5% 37.0% 23.1% 42.9% 42.4% 23.8%
3 4 50 1 11 10 2 23 25	Justin Smith Trayce Jackson-Davis Joey Brunk Aljami Durham Devonte Green Rob Phinisee Armaan Franklin Damezi Anderson	FCGG	24:33 34:10 26:41 05:00 30:30 22:37 21:53 20:44	M-A 2-4 8-11 4-8 1-2 5-16 1-3 2-8 0-3	M-A 0-0 0-0 0-0 0-0 4-12 1-2 0-4 0-2	2-2 4-9 0-0 0-0 0-0 2-4 1-3 0-0	OR 2 4 2 0 0 0 0 3	DR 6 2 9 1 1 2 2	TOT 8 6 11 1 1 2 2 5 3 0	PF 4 0 2 2 1 2 1 2	FD 4 6 1 1 1 1 3 0	6 20 8 2 14 5 5 0 4 0	0 0 2 2	0 1 1 1 3 3 2 1 1	0 0 0 0 1 0	0 2 0 0 0 0 0	BA 0 2 1 0 0 0 0 0 0 0	-9 -5 -6 1 -10 8 -13	2	st FG% 3PT% FT% and FG% 3PT% FT% GM FG% 3PT% FT%	15-32 2-8 6-11 10-27 3-13 3-7 25-59 5-21 9-18	46.9% 25.0% 54.5% 37.0% 23.1% 42.9% 42.4% 23.8% 50.0%
3 4 50 1 11 10 2 23 25	Justin Smith Trayce Jackson-Davis Joey Brunk Aljami Durham Devonte Green Rob Phinisee Armaan Franklin Damezi Anderson Race Thompson De'Ron Davis	FCGG	24:33 34:10 26:41 05:00 30:30 22:37 21:53 20:44 11:51	M-A 2-4 8-11 4-8 1-2 5-16 1-3 2-8 0-3 2-3	M-A 0-0 0-0 0-0 0-0 4-12 1-2 0-4 0-2 0-1 0-0	M-A 2-2 4-9 0-0 0-0 2-4 1-3 0-0 0-0 0-0	OR 2 4 2 0 0 0 0 3 0 0 1	DR 6 2 9 1 1 2 2 2 3 0 1	TOT 8 6 11 1 1 2 2 5 3 0 2	PF 4 0 2 2 1 2 1 2 1	FD 4 6 1 1 1 1 3 0 0 0 0	6 20 8 2 14 5 5 0 4 0	0 0 2 2 3 1 1 1	0 1 1 1 3 3 2 1 1 1 1	0 0 0 0 1 0 1 1	BS 0 2 0 0 0 0 0 1 0 0 0 0	BA 0 2 1 0 0 0 0 0 0 0 0 0	-9 -5 -6 1 -10 8 -13 -4 3	2	st FG% 3PT% FT% and FG% 3PT% FT% GM FG% 3PT% FT%	15-32 2-8 6-11 10-27 3-13 3-7 25-59 5-21 9-18	46.9% 25.0% 54.5% 37.0% 23.1% 42.9% 42.4% 23.8% 50.0%

11	5	3	3	7		Dead	Ball Rebo	unds: 2, 1
Fo	uls:	Jone	es 2 ⁿ	^d 9:37				
0	ST	Blo	cks	+/-		Shootii	ng By Pe	eriod
U	51	BS	BA	+/-	1 st F	G%	15-32	46.9%
0	0	0	0	-9	3	BPT%	2-8	25.0%
1	0	2	2	-5	F	T%	6-11	54.5%
1	0	0	1	-6	2 nd F	G%	10-27	37.0%
1	0	0	0	1	3	BPT%	3-13	23.1%
3	1	0	0	-10	F	T%	3-7	42.9%
3	0	0	0	8	GM F	G%	25-59	42.4%
2	1	0	0	-13	3	PT%	5-21	23.8%
1	1	1	0	-4	F	T%	9-18	50.0%
1	1	0	0	3	_	Dead	Ball Rebo	unds: 4, 0
1	0	0	0	0				
0								

	ing By Pe	
1 st FG%	15-32	46.9%
3PT%	2-8	25.0%
FT%	6-11	54.5%
2 nd FG%	10-27	37.0%
3PT%	3-13	23.1%
FT%	3-7	42.9%
GM FG%	25-59	42.4%
3PT%	5-21	23.8%
FT%	9-18	50.0%
Dead	Ball Rebo	unds: 4, 0

Tota	ıls			22-61	4-18	11-18	15	27	42	21	16	59	7	14	3	6	3	-16			
													T	echn	ical	Fou	ls::N	ONE			
Mary	and - 75		Re	cord: 12	2-2 (2-1)															
				FG	3P	FT	Re	bou	nds	Fo	uls	TD	40	то	СТ	Blo	cks	+/-	Shooti	ng By P	eri
NO.	Name		Min	M-A	M-A	M-A	OR	DR	TOT	PF	FD	IP	AS	10	31	BS	BA	+/-	1st FG%	9-31	
24	Donta Scott	F.	18:54	3-7	1-5	2-2	0	0	0	3	1	9	1	0	1	0	0	1	3PT%	4-16	
25	Jalen Smith	F	25:24	6-10	2-3	5-7	3	5	8	3	5	19	0	1	0	1	1	30	FT%	6-8	
-1	Anthony Cowan	G :	34:17	4-13	1-6	4-5	2	4	6	0	4	13	6	0	1	0	1	33	2 nd FG%	15-31	
2	Aaron Wiggins	G :	28:47	4-10	1-5	4-4	1	7	8	2	3	13	2	1	0	0	0	24	3PT%	2-8	
11	Darryl Morsell	G :	30:31	4-8	1-2	3-3	0	3	3	1	2	12	0	1	1	0	0	9	FT%	15-17	
5	Eric Ayala	1	22:07	2-6	0-1	3-4	0	1	1	1	3	7	0	0	1	0	0	25	GM FG%	24-62	
4	Ricky Lindo Jr.	(08:06	0-2	0-0	0-0	2	1	3	1	0	0	0	1	0	1	2	3	3PT%	6-24	
15	Chol Marial	0	08:23	1-2	0-0	0-0	0	3	3	4	1	2	0	0	0	1	0	-3	FT%	21-25	
10	Serrel Smith Jr.		12:32	0-3	0-1	0-0	1	0	1	0	2	0	1	3	1	0	2	-10	Dead	Ball Reb	our
00	Joshua Tomaic		06:13	0-0	0-0	0-0	0	1	1	1	0	0	0	0	0	0	0	-11			
12	Reese Mona		02:48	0-0	0-0	0-0	0	0	0	0	0	0	0	0	0	0	0	-12			
13	Hakim Hart	(01:58	0-1	0-1	0-0	0	0	0	0	0	0	0	0	0	0	0	-9			
Tea	n						2	0	2			0		0							
Tota	ıls			24-62	6-24	21-25	11	25	36	16	21	75	10	7	5	3	6	16			
							•						T	echn	ical	Fou	ls::N	ONE			

FG M-A 3-7 3-8 4-7 1-5 6-13

0-2 0-0 0-0 0-2 3-7 0-1 1-1 0-3 0-0 0-1

							Te	chnica	l Fouls:	::N
	IU	UMD	Points from	IU	UMD	Period	hy D	wind C	corina	1
gest lead	5 (1 st 10:56)	30 (2 nd 3:44)	Turnovers	9	25	renou	1st	2nd	TOT	
t Scoring Run	9(2 nd 0:41)	12(2 nd 3:44)	Paint	22	34					
d Changes		2	Second Chance	13	13	IU	20	39	59	
es Tied		4	Fast Breaks	10	10	UMD	28	47	75	
e with Lead	07:49	27:18	Bench	13	9	OWID	20	4/	75	



Official Basketball Box Score - Final Northwestern at Indiana I/20 Simon Skjodt Assembly Hall, Bloom 2019-20 Men's Basketball

| 1 1 2 | 0 0 0 | 0 | 25-59 | 5-21 | 9-18 | 12 29 | 41 | 17 | 17 | 64 | 12 | 14 | 4 | 3 | 3 | -7

ARK 33 38

IND 38 26

1st 2nd TOT

6 14

North	western - 62	Re	cord: 5-	9 (0-4)																	
			FG	3P	FT	Re	ebou	ınds	Fo	uls	ΤP	40	то	СТ	Blo	cks		5	Shootin	ng By Pe	riod
NO	. Name	Min	M-A	M-A	M-A	OR	DR	TOT	PF	FD	IP	AS	10	31	BS	BA	+/-	1 st F	G%	14-29	48.3
10	Miller Kopp F	37:57	5-12	2-3	0-0	1	4	5	4	1	12	3	1	1	0	1	-12	3	BPT%	2-8	25.0
22	Pete Nance F	17:11	1-9	1-6	0-0	1	2	3	4	0	3	2	1	0	0	-1	0	F	T%	4-4	100
31	Robbie Beran F	29:25	4-7	0-3	0-0	1	4	5	5	1	8	0	2	1	1	0	5	2 nd F	G%	11-27	40.7
15	Ryan Young C	28:14	5-8	0-0	0-0	2	5	7	3	2	10	3	1	0	0	0	-19	3	BPT%	2-8	25.0
12	Pat Spencer G	34:41	5-8	0-0	5-6	0	4	4	3	5	15	5	4	0	0	- 1	-10	F	T%	4-6	66.7
21	A.J. Turner	32:16	4-9	1-3	3-4	0	1	1	0	3	12	0	1	1	0	-1	-3	GM F	G%	25-56	44.6
2	Ryan Greer	05:23	0-1	0-0	0-0	0	0	0	2	0	0	0	1	1	0	0	6	3	PT%	4-16	25.0
4	Jared Jones	14:53	1-2	0-1	0-0	0	1	1	2	1	2	0	1	0	3	0	13	F	T%	8-10	80.0
Tea	m					0	3	3			0		2						Dead I	Ball Rebo	unds:
T-4	1-		05.50	4 40	0.40	_	04	00	200	40	20	40	4.4	4		- 4					

Name	1	Min	M-A	M-A	M-A	OR	DR	TOT	PF	FD	IP	AS	10	31	BS	ВА	+/-	1 st FG%	14-29	48.3%
Miller Kopp	F 3	37:57	5-12	2-3	0-0	1	4	5	4	1	12	3	1	1	0	1	-12	3PT%	2-8	25.0%
Pete Nance	F 1	7:11	1-9	1-6	0-0	1	2	3	4	0	3	2	1	0	0	1	0	FT%	4-4	100%
Robbie Beran	F 2	9:25	4-7	0-3	0-0	1	4	5	5	1	8	0	2	1	1	0	5	2 nd FG%	11-27	40.7%
Ryan Young	C 2	28:14	5-8	0-0	0-0	2	5	7	3	2	10	3	1	0	0	0	-19	3PT%	2-8	25.0%
Pat Spencer	G 3	34:41	5-8	0-0	5-6	0	4	4	3	5	15	5	4	0	0	1	-10	FT%	4-6	66.7%
A.J. Turner	3	2:16	4-9	1-3	3-4	0	1	1	0	3	12	0	1	1	0	1	-3	GM FG%	25-56	44.6%
Ryan Greer	0	5:23	0-1	0-0	0-0	0	0	0	2	0	0	0	1	1	0	0	6	3PT%	4-16	25.0%
Jared Jones	1	4:53	1-2	0-1	0-0	0	1	1	2	1	2	0	1	0	3	0	13	FT%	8-10	80.0%
n						0	3	3			0		2					Dead	Ball Rebo	unds: 3, 0
ls			25-56	4-16	8-10	5	24	29	23	13	62	13	14	4	4	4	-4			
		•										Т	echr	nical	Fou	leN	ONE			

12	Pat Spencer	G		5-8	0-0	5-6	0	4	4	3	5	15	5	4	0	0	1	-10	F	T%	4-6	66.7%
21	A.J. Turner		32:16	4-9	1-3	3-4	0	1	1	0	3	12	0	1	1	0	1	-3	GM F	G%	25-56	44.6%
2	Ryan Greer		05:23	0-1	0-0	0-0	0	0	0	2	0	0	0	1	1	0	0	6	3	BPT%	4-16	25.0%
4	Jared Jones		14:53	1-2	0-1	0-0	0	1	1	2	1	2	0	1	0	3	0	13	F	T%	8-10	80.0%
Tea	m						0	3	3			0		2						Dead I	Ball Rebo	unds: 3,
Tota	als			25-56	4-16	8-10	5	24	29	23	13	62	13	14	4	4	4	-4				
													T	echr	nical	Fou	ls::N	IONE				
India	na - 66		Re	cord: 12	2-3 (2-2	!)																
				FG	3P	FT	Re	bou	ınds	Fo	ouls	тп	AS	то	ст	Blo	ocks	+/-	S	Shootin	ng By Pe	eriod
NO.	. Name		Min	M-A	M-A	M-A	OR	DR	TOT	PF	FD	1''	МЭ	10	31	BS	ВА	+/-	1 st F	G%	10-25	40.0%
3	Justin Smith	F	33:49	7-11	1-2	3-5	4	2	6	2	3	18	1	5	3	0	0	12	3	BPT%	3-10	30.0%
4	Trayce Jackson-Davis	F	34:25	7-11	0-0	7-9	4	3	7	1	8	21	1	2	1	2	1	4	F	T%	8-11	72.7%
50	Joey Brunk	С	29:49	2-6	0-0	1-1	4	8	12	1	3	5	0	1	0	1	0	7	2 nd F	G%	10-29	34.5%
1	Aljami Durham	G	28:22	2-7	1-4	11-12	0	1	-1	0	6	16	4	2	3	0	0	10	3	BPT%	0-4	0.0%
11	Devonte Green	G	19:41	0-6	0-2	1-2	0	6	6	1	1	1	2	0	0	1	1	-13	F	T%	15-19	78.9%
2	Armaan Franklin		14:42	1-4	0-2	0-0	0	1	-1	1	0	2	1	1	0	0	1	4	GM F	G%	20-54	37.0%
10	Rob Phinisee		17:44	0-2	0-1	0-0	0	2	2	4	1	0	2	3	1	0	0	8	3	BPT%	3-14	21.4%
25	Race Thompson		07:19	0-2	0-0	0-0	1	1	2	1	0	0	0	0	1	0	0	-1	F	T%	23-30	76.7%
21	Jerome Hunter		09:27	1-4	1-2	0-0	0	1	1	1	0	3	0	0	0	0	1	-8	-	Dead I	Ball Rebo	unds: 2,
20	De'Ron Davis		02:38	0-0	0-0	0-1	1	0	-1	1	-1	0	0	0	0	0	0	-1				
00	Dames Andress		00.04	0.4	0.4	0.0	_	^	^	_	^	^	^		_	^		_	1			

Tear	n						0	3	3			0		2					Dead	Ball Rebo	ounds: 3, 0
Tota	ıls			25-56	4-16	8-10	5	24	29	23	13	62	13	14	4	4	4	-4			
													Te	echr	ical	Fou	ls::N	ONE			
India	na - 66		Re	cord: 12	2-3 (2-2	!)															
				FG	3P	FT	Re	bou	nds	Fo	uls	ΤP	•	то	СТ	Blo	cks	+/-	Shooti	ng By Pe	eriod
NO.	Name		Min	M-A	M-A	M-A	OR	DR	тот	PF	FD	IIP	AS	10	51	BS	ВА	+/-	1st FG%	10-25	40.0%
3	Justin Smith	F	33:49	7-11	1-2	3-5	4	2	6	2	3	18	1	5	3	0	0	12	3PT%	3-10	30.0%
4	Trayce Jacks	on-Davis F	34:25	7-11	0-0	7-9	4	3	7	1	8	21	1	2	1	2	1	4	FT%	8-11	72.7%
50	Joey Brunk	C	29:49	2-6	0-0	1-1	4	8	12	1	3	5	0	1	0	1	0	7	2 nd FG%	10-29	34.5%
1	Aljami Durhan	n G	28:22	2-7	1-4	11-12	0	1	1	0	6	16	4	2	3	0	0	10	3PT%	0-4	0.0%
11	Devonte Gree	n G	19:41	0-6	0-2	1-2	0	6	6	1	1	1	2	0	0	1	1	-13	FT%	15-19	78.9%
2	Armaan Frank	ilin	14:42	1-4	0-2	0-0	0	1	1	1	0	2	1	1	0	0	1	4	GM FG%	20-54	37.0%
10	Rob Phinisee		17:44	0-2	0-1	0-0	0	2	2	4	1	0	2	3	1	0	0	8	3PT%	3-14	21.4%
25	Race Thomps	on	07:19	0-2	0-0	0-0	1	1	2	1	0	0	0	0	1	0	0	-1	FT%	23-30	76.7%
21	Jerome Hunte	r	09:27	1-4	1-2	0-0	0	1	1	1	0	3	0	0	0	0	1	-8	Dead	Ball Rebo	ounds: 2, 0
20	De'Ron Davis		02:38	0-0	0-0	0-1	1	0	1	1	1	0	0	0	0	0	0	-1			
23	Damezi Ander	rson	02:04	0-1	0-1	0-0	0	0	0	0	0	0	0	0	0	0	0	-2			
Tear	n					-	1	0	1			0		2							
Tota	ils			20-54	3-14	23-30	15	25	40	13	23	66	11	16	9	4	4	4			
							•						Te	echn	ical	Fou	ls::N	ONE			
		NOR	IN	ID	_				_												
Bigg	jest lead	10 (2 nd 11:59	10 (1 ^s	t 8:59)		ts fron	1	NC 1	R I	ND 13	F	Perio									
Best	Scoring Run	11(1 st 4:02)	10(2 ^{nc}		Pain			3	_	32	╁	-	-		2nd	TC	-				
	d Changes	1	1			nd Ch		•		12	11	NOF	3	4	28	6	2				
Time	es Tied		3		Fast	Break:	s _	12	2 [17	JΓ	IND	3	1	35	6	6				
Time	with Lead	19:16	15:	:07	Ben	ch		1-	4	5	11	IND	٦	"	33	١ ٥	٥				

NC44					01/11/2			kindt A				omino	ton							Attenda	ince: 15,4
الملحالة								20 Me													
																Officia	als: Lan	ry Scirc	tto, Cour	tney Green	ı, Eric Cu
Ohio St 54		R	cord: 1	1-5 (1-4)																
			FG	3P	FT	Re	bou	nds	Fo	uls	TD	40	то	ст	Blo	cks	+/-		Shootin	ng By Pe	riod
NO. Name		Min	M-A	M-A	M-A	OR	DR	TOT	PF	FD	11-	AS	10	31	BS	BA	+/-	1 st	FG%	11-24	45.89
24 Andre We	sson	F 37:00	5-9	3-6	2-2	2	5	7	1	2	15	2	1	0	1	0	-17		3PT%	7-12	58.3%
25 Kyle Youn	g	F 22:54	0-2	0-0	1-3	1	2	3	2	4	1	0	1	0	1	0	-22		FT%	5-6	83.39
34 Kaleb Wes	son	F 34:35	3-11	2-4	3-6	3	7	10	3	7	11	1	4	0	0	1	-11	2 nd	FG%	6-28	21.49
4 Duane Wa	shington Jr. (G 08:02	0-0	0-0	2-2	0	1	1	0	1	2	0	0	0	0	0	-10		3PT%	2-14	14.39
13 CJ Walker	. (G 27:45	3-11	1-6	0-0	0	4	4	4	0	7	2	0	2	0	0	-13		FT%	6-13	46.29
1 Luther Mu	hammad	18:24	1-6	1-4	0-0	0	1	1	5	0	3	0	1	0	0	1	1	GM	FG%	17-52	32.79
3 D.J. Carto	n	28:31	3-9	2-4	2-2	1	0	1	4	3	10	3	7	1	0	2	1		3PT%	9-26	34.69
32 E.J. Liddel	I	16:30	1-1	0-0	1-4	0	2	2	4	2	3	0	1	0	1	0	6		FT%	11-19	57.99
0 Alonzo Ga	ffney	02:53	0-0	0-0	0-0	0	0	0	0	0	0	0	0	0	0	0	5		Dead I	Ball Rebo	unds: 6,
10 Justin Ahr	ens	03:26	1-3	0-2	0-0	1	0	1	1	0	2	0	0	0	0	0	0				
Team						2	4	6			0		1								
Totals			17-52	9-26	11-19	10	26	36	24	19	54	8	16	3	3	4	-12				
						_			_			Tr	chn	ical	Fou	le ··N	ONE				

Ohio St. at Indiana

ndia	na - 66		Re	cord: 13	3-3 (3-2	!)															
				FG	3P	FT	Re	bou	nds	Fo	uls	ΤP	•	то	ОТ.	Blo	cks		Shooti	ing By Pe	riod
NO.	Name		Min	M-A	M-A	M-A	OR	DR	TOT	PF	FD	IP	AS	10	31	BS	BA	+/-	1st FG%	9-28	32.1%
3	Justin Smith	F	30:48	2-11	0-2	2-4	1	1	2	1	2	6	3	0	2	0	1	17	3PT%	4-8	50.0%
4	Trayce Jackson-Davis	F	27:47	1-3	0-0	4-6	1	2	3	4	5	6	2	2	1	2	0	15	FT%	9-17	52.9%
50	Joey Brunk	С	26:37	3-5	0-0	1-2	1	4	5	4	2	7	1	1	1	0	0	7	2 nd FG%	11-21	52.4%
1	Aljami Durham	G	16:57	1-2	0-0	1-4	0	3	3	3	3	3	1	4	2	0	0	7	3PT%	2-4	50.0%
10	Rob Phinisee	G	29:06	5-12	3-4	0-2	0	7	7	3	1	13	1	1	4	1	1	17	FT%	11-19	57.9%
11	Devonte Green		29:25	5-8	2-3	7-11	1	4	5	0	6	19	1	0	0	0	0	4	GM FG%	20-49	40.8%
25	Race Thompson		04:58	1-1	1-1	0-0	0	2	2	1	0	3	0	0	0	1	0	-2	3PT%	6-12	50.0%
2	Armaan Franklin		04:32	1-3	0-1	0-1	0	0	0	1	1	2	0	0	0	0	1	-4	FT%	20-36	55.6%
20	De'Ron Davis		11:00	1-3	0-0	0-0	0	3	3	1	0	2	0	2	1	0	0	1	Dead B	Ball Rebou	unds: 11,
21	Jerome Hunter		18:50	0-1	0-1	5-6	0	1	1	1	4	5	1	0	0	0	0	-2			
Tear	n						4	0	4			0		1		•					
Tota	ıls			20-49	6-12	20-36	8	27	35	19	24	66	10	11	11	4	3	12			
_							_			_		_	Te	ohn	lool	Eaul	a.:Ala	ONE			

							Т	echnic	al Foul
	OSU	IND	Points from	OSII	IND	Desir	J L D	!	Scorina
Biggest lead	5 (1st 3:32)	12 (2 nd 0:10)	Turnovers	12	14	Perio	1st	2nd	TOT
Best Scoring Run	8(1st 3:32)	10(2 nd 7:57)	Paint	16	20	+			
Lead Changes		6	Second Chance	13	7	ost	34	20	54
Times Tied		3	Fast Breaks	2	3	IND	04	35	66
Time with Lead	07:22	30:26	Bench	18	31	IND	31	35	66





ndia	na - 50		Re	cord: 13	3-4 (3-3	1)														
				FG	3P	FT	Re	bou	nds	Fo	uls	тп	40	то	ст	Blo	cks	+/-	Shooti	ng By
NO.	Name		Min	M-A	M-A	M-A	OR	DR	TOT	PF	FD	115	AS	10	31	BS	BA	+/-	1 st FG%	10-2
3	Justin Smith	F	36:07	6-10	0-1	3-4	1	6	7	2	3	15	1	2	0	0	1	-11	3PT%	0-8
4	Trayce Jackson-Davis	F	18:46	2-6	0-0	0-0	4	2	6	3	1	4	1	1	0	2	2	-15	FT%	4-4
50	Joey Brunk	С	31:33	5-10	0-0	0-1	4	6	10	1	3	10	1	0	1	0	2	1	2 nd FG%	9-33
1	Aljami Durham	G	28:22	2-9	1-3	5-5	0	2	2	3	6	10	2	3	1	0	0	-1	3PT%	2-11
10	Rob Phinisee	G	31:40	3-11	1-6	2-2	0	3	3	2	1	9	1	3	1	0	0	-13	FT%	6-8
11	Devonte Green		15:10	0-4	0-3	0-0	0	0	0	1	0	0	0	2	0	0	0	-8	GM FG%	19-6
25	Race Thompson		05:55	0-0	0-0	0-0	0	1	1	2	0	0	0	0	0	0	0	3	3PT%	2-19
2	Armaan Franklin		04:48	0-1	0-0	0-0	0	1	1	0	0	0	0	0	0	0	0	4	FT%	10-1
21	Jerome Hunter		19:31	1-5	0-2	0-0	1	2	3	2	0	2	0	3	1	0	1	-1	Dead	Ball R
20	De'Ron Davis		04:38	0-0	0-0	0-0	0	1	1	0	0	0	0	0	0	0	0	-8		
23	Damezi Anderson		03:30	0-4	0-4	0-0	0	1	1	1	0	0	0	0	0	0	0	4		
Tear	n						1	1	2			0		2						
Γota	ls			19-60	2-19	10-12	11	26	37	18	14	50	6	16	4	2	6	-9	i	

Shooti	ng By Pe	riod
1 st FG%	10-27	37.0%
3PT%	0-8	0.0%
FT%	4-4	100%
2 nd FG%	9-33	27.3%
3PT%	2-11	18.2%
FT%	6-8	75%
GM FG%	19-60	31.7%
3PT%	2-19	10.5%
FT%	10-12	83.3%

TULA	15			13-00	2-19	10-12	- 11	20	31	10	14	30	b	10	*	-	b	-9	ı
n	rs - 59		D-	cord: 13	4 (4 0	. –					Т	echi	nical	Fou	ls:C	oach	2 nd 1	5:53	
nuige	18 - 39		ne	FG	3P	FT	Re	bou	nds	Fo	uls	TD	AS	то.	СТ	Blo	cks		ŀΓ
NO.	Name		Min	M-A	M-A	M-A	OR	DR	TOT	PF	FD	IP	AS	10	51	BS	BA	+/-	Н
1	Akwasi Yeboah	F	24:26	5-7	2-4	2-3	0	7	7	0	3	14	1	2	2	0	0	5	П
15	Myles Johnson	С	26:14	4-8	0-0	0-3	0	3	3	2	3	8	0	1	0	1	1	12	ıΙ
22	Caleb McConnell	G	26:43	4-6	0-2	2-2	0	6	6	2	1	10	0	2	1	0	0	5	Ш
23	Montez Mathis	G	18:08	2-4	0-0	0-0	2	1	3	2	0	4	3	1	0	0	0	0	ıΙ
24	Ron Harper Jr.	G	29:53	2-6	1-4	1-2	0	3	3	2	1	6	2	3	0	2	0	5	П
13	Shaq Carter		13:02	1-3	0-0	0-0	0	4	4	0	0	2	0	0	0	2	0	-4	Н
4	Paul Mulcahy		18:41	1-2	1-1	0-1	1	0	1	2	3	3	1	3	0	1	0	6	ıΙ
42	Jacob Young		20:33	2-6	0-0	1-3	1	2	3	1	5	5	3	1	1	0	0	8	П
0	Geo Baker		22:20	2-7	0-4	3-4	1	3	4	3	1	7	4	0	2	0	1	8	١.
Tean	n						0	2	2			0		0					ı
Tota	ls			23-49	4-15	9-18	5	31	36	14	17	59	14	13	6	6	2	9	1

	Shooti	ng By Pe	riod
1 st	FG%	13-27	48.1%
	зрт%	3-8	37.5%
	FT%	2-3	66.7%
2 nd	FG%	10-22	45.5%
	3PT%	1-7	14.3%
	FT%	7-15	46.7%
GM	FG%	23-49	46.9%
	3PT%	4-15	26.7%
	FT%	9-18	50.0%
	Dead	Ball Rebo	unds: 4, 0

Shoo	ting By Pe	eriod
1 st FG%	13-27	48.1%
3PT%	3-8	37.5%
FT%	2-3	66.7%
2 nd FG%	10-22	45.5%
3PT%	6 1-7	14.3%
FT%	7-15	46.7%
GM FG%	23-49	46.9%
3PT%	4-15	26.7%
FT%	9-18	50.0%

T au ividically		10.41	1-2	1-1	0-1		0		-	J	9		0	0		0	0		JF 1 /0	
42 Jacob Young		20:33	2-6	0-0	1-3	1	2	3	1	5	5	3	1	1	0	0	8	ıl	FT%	
 Geo Baker 		22:20	2-7	0-4	3-4	1	3	4	3	1	7	4	0	2	0	1	8	ı	Dead	Ba
Team						0	2	2			0		0					l		
Totals			23-49	4-15	9-18	5	31	36	14	17	59	14	13	6	6	2	9	l		
-												To	chn	ical	Fou	s::N	ONE			
	IU	RU														_				
Biggest lead	1 (1 st 6:52)	. nnd .			s from		IU		RU	P	erio	d by	Perio	od S	cori	ng				
Diggest lead	1 (1" 6:52)	17 (2 1	2:06)	Turno	vers		13		18			1st	2n	d	TO	г				
Best Scoring Run	7(1st 15:12)	12(1st 17	(30)	Paint			34		36	┢			-	-	_	_				
Lead Changes		2		Secor	nd Cha	nce	12		9		IU	24	26	3	50					
Times Tied		0		Fast E	Breaks		19		19	Ι.	RU	31	28	,	59					
Time with Lead	03:03	36:00)	Bencl	h		2		17	Ľ	טר	31	20	•	59					



Official Basketball Box Score - Fin Indiana at Nebraska 01/19/20 Pinnacle Bank Arena, Lincol Nebraska vs. Indiana

na - 82		Re	cord: 14	1-4 (4-3)																
			FG	3P	FT	Re	bou	nds	Fo	uls	Ŧ	40	τ0	от.	Blo	cks			Shootii	ng By Pe	riod
Name		Min	M-A	M-A	M-A	OR	DR	TOT	PF	FD	IP	AS	10	31	BS	BA	+/-	1 st	FG%	18-34	52
Justin Smith	F	32:23	7-12	1-3	0-1	3	4	7	2	1	15	2	1	0	1	0	3		3PT%	6-16	37
Trayce Jackson-Davis	F	36:10	6-7	0-0	6-8	2	11	13	0	4	18	4	0	0	1	0	12		FT%	4-6	66
Joey Brunk	С	28:21	7-8	0-0	2-5	2	3	5	1	4	16	2	2	0	2	0	13	2 nd	FG%	13-27	48
Aljami Durham	G	20:55	1-6	1-5	4-6	0	0	0	3	3	7	1	2	0	0	0	-13		3PT%	2-10	20
Rob Phinisee	G	23:55	2-7	1-5	0-0	0	1	1	4	2	5	4	4	1	1	0	13		FT%	8-14	57
Devonte Green		14:10	1-6	1-4	0-0	0	4	4	2	0	3	4	2	0	1	0	-4	GM	IFG%	31-61	50
Race Thompson		07:37	0-2	0-1	0-0	1	2	3	0	0	0	0	0	0	1	0	-11		3PT%	8-26	30
Armaan Franklin		22:43	3-8	2-5	0-0	0	6	6	3	4	8	4	3	1	1	1	18		FT%	12-20	60
Jerome Hunter		08:05	2-3	2-3	0-0	0	0	0	2	0	6	0	1	0	0	0	5		Dead	Ball Rebo	unds
De'Ron Davis		05:41	2-2	0-0	0-0	0	3	3	0	0	4	0	0	0	0	0	4				
n						4	2	6			0		1								
ls			31-61	8-26	12-20	12	36	48	17	18	82	21	16	2	8	1	8				
	Trayce Jackson-Davis Joey Brunk Aljami Durham Rob Phinisee Devonte Green Race Thompson Armaan Franklin	Name Justin Smith F Trayce Jackson-Davis F Joep Brunk F Algami Durham G Rob Phinisee G Devonte Green Race Thompson Armaan Franklin Jerome Hunter De/Ron Davis	Name Min Justin Smith F 38-23 Trayce Jackson-Davis F 36:10 Joey Brunk G 28:05 Joey Brunk G 20:55 Rob Phinisee G 20:55 Devonte Green 14:10 Race Thompson 07:37 Armaan Franklin 22-43 Jerome Hunter 08:05 De'Ron Davis 05:41	Name	Mane	Name	Mame	Name	Mane Min FG 3P FT Rebounds	Mane Min M-	Name	Name	Mane Min MA MA MA MA MA MA MA M	Mane	Name	Name	Name	Mane Min M- M- M- M- M- M- M- M	Mane	Name	Name Min S4 3P F7 Rebounds Fouls Fouls F0 TP AS TO ST Blocks 4/- 14 F6 % 18-34 F7 % 18

ebra	iska - 74	Re	cord: 7-	11 (2-5	5)															
			FG	3P	FT	Re	bou	nds	Fo	uls	TP	AS	τ0	ОТ.	Blo	cks	+/-	Shooti	ng By Pe	riod
NO.	Name	Min	M-A	M-A	M-A	OR	DR	TOT	PF	FD	IP	AS	10	51	BS	BA	+/-	1st FG%	13-31	41
24	Yvan Ouedraogo F	22:23	2-4	0-0	0-0	2	3	5	1	1	4	0	1	0	0	1	-5	3PT%	6-13	46
3	Cam Mack G	37:19	5-15	3-8	7-11	0	3	3	3	7	20	9	3	0	1	2	-11	FT%	9-14	64
11	Dachon Burke 0	27:50	5-12	0-4	2-4	1	3	4	1	5	12	0	1	2	0	2	-14	2 nd FG%	12-32	37
22	Haanif Cheatham G	34:13	4-10	2-5	0-1	0	1	1	0	1	10	3	1	0	0	0	-8	3PT%	3-17	17
34	Thorir Thorbjarnarson G	37:19	5-9	1-5	2-2	1	8	9	4	1	13	3	2	3	0	0	-3	FT%	6-8	
1	Kevin Cross	15:54	1-5	1-3	2-2	0	2	2	5	1	5	1	2	0	0	1	-4	GM FG%	25-63	39
30	Charlie Easley	16:08	2-4	2-3	2-2	1	0	1	2	1	8	0	0	3	0	1	4	3PT%	9-30	30
25	Matej Kavas	02:41	0-2	0-1	0-0	0	0	0	0	0	0	0	0	0	0	1	-5	FT%	15-22	68
23	Jervay Green	06:13	1-2	0-1	0-0	0	1	1	2	0	2	0	1	0	0	0	6	Dead	Ball Rebo	unds
Tear	n				•	3	1	4			0		0							
Γota	ils		25-63	9-30	15-22	8	22	30	18	17	74	16	11	8	1	8	-8			
					•				•			Te	echn	ical	Fou	ls::N	ONE			

Maryland at Indiana

									-ouis::i
	IND	NEB	Points from	IND	NEB	Period	by P	eriod S	corina
	19 (2 nd 15:02)	- ,	TUTTIOVETS	10	13		1st	2nd	TOT
Best Scoring Run	10(2 nd 15:02)	11(1 st 12:18)	Paint	40	30				
Lead Changes	12	2	Second Chance	15	9	IND	46	36	82
Times Tied	4		Fast Breaks	9	-11	NEB	41	33	74
Time with Lead	27:23	11:21	Bench	21	15	NEB	41	33	/4



Michigan St. at Indiana

Officials: Terry Oglesby, Mike Eades, Don Daily

Michi	gan St 63	Re	cord: 14	-5 (6-2	!)														
			FG	3P	FT			nds		uls	ΤP	AS	то	ST		cks	+/-	Γ	
NO.	Name	Min	M-A	M-A	M-A	OR	DR	TOT	PF	FD					BS	BA		1 ^s	st
11	Aaron Henry	F 31:07	5-11	2-4	0-0	1	1	2	2	1	12	0	5	0	0	0	-7		
23	Xavier Tillman	F 35:43	3-6	0-1	3-4	1	9	10	4	6	9	5	0	2	3	0	-5		
30	Marcus Bingham Jr.	F 15:00	2-6	1-2	0-0	1	4	5	1	0	5	1	1	0	1	0	1	2r	nd
44	Gabe Brown	F 26:50	4-6	2-3	0-0	0	2	2	2	0	10	0	0	0	0	0	-6		
5	Cassius Winston	34:35	5-11	3-6	4-6	0	2	2	1	5	17	5	3	1	0	1	1		
2	Rocket Watts	16:54	1-3	1-3	2-2	1	1	2	2	2	5	1	0	0	0	0	-5	G	м
15	Thomas Kithier	09:34	1-2	0-0	1-2	1	0	1	1	1	3	0	1	0	0	0	-3		
25	Malik Hall	21:22	1-2	0-0	0-0	0	3	3	3	0	2	1	1	0	2	1	5		
3	Foster Loyer	05:17	0-2	0-2	0-0	0	0	0	0	0	0	0	0	1	0	0	-2	_	_
34	Julius Marble	03:38	0-0	0-0	0-0	0	2	2	1	0	0	0	0	0	0	0	1		
Tear	n					0	0	0			0		2						
Tota	ils		22-49	9-21	10-14	5	24	29	17	15	63	13	13	4	6	2	-4		
												Tr	chn	ical	Foul	eNi	ONE		

	Shooti	ng By Pe	eriod
1 st	FG%	11-27	40.7%
	3PT%	3-11	27.3%
	FT%	5-6	83.3%
2 nd	FG%	11-22	50.0%
	3PT%	6-10	60.0%
	FT%	5-8	62.5%
GM	FG%	22-49	44.9%
	3PT%	9-21	42.9%
	FT%	10-14	71.4%
	Dead	Ball Rebo	unds: 4, I

Shooting By Period
1st FG% 16:32 50.0%
3PT% 1:5 20.0%
FT% 4:6 66.7%
3PT% 3:7 42.9%
FT% 7:14 50%
GM FG% 26:57 45.6%
3PT% 4:12 33.3%
FT% 11:20 55.0%
Dead Ball Rebounds: 6, 1

Shooting By Peri FG% 16-32 3PT% 1-5 FT% 4-6

		Shootii	ng By Pe	riod
FT% 5-6 83.3% 2nd FG% 11-22 50.0% 3PT% 6-10 60.0% FT% 5-8 62.5% GM FG% 22-49 44.9% 3PT% 9-21 42.9%	1 st	FG%	11-27	40.7%
and FG% 11-22 50.0% 3PT% 6-10 60.0% FT% 5-8 62.5% GM FG% 22-49 44.9% 3PT% 9-21 42.9%		3PT%	3-11	27.3%
3PT% 6-10 60.0% FT% 5-8 62.5% GM FG% 22-49 44.9% 3PT% 9-21 42.9%		FT%	5-6	83.3%
FT% 5-8 62.5% GM FG% 22-49 44.9% 3PT% 9-21 42.9%	2 nd	FG%	11-22	50.0%
GM FG% 22-49 44.9% 3PT% 9-21 42.9%		3PT%	6-10	60.0%
3PT% 9-21 42.9%		FT%	5-8	62.5%
	GM	FG%	22-49	44.9%
FT% 10-14 71.4%		3PT%	9-21	42.9%
		FT%	10-14	71.4%

4	*						2	019-	20 Men	's Ba	skett	all						
																	Offic	ials: F
Mary	land - 77		Re	cord: 16	6-4 (6-3)													
				FG	3P	FT	Re	bou	nds	Fo	uls	ΤP	AS	то	ст	Blo	cks	+/-
NO.	Name		Min	M-A	M-A	M-A	OR	DR	TOT	PF	FD	11	AS	10	31	BS	BA	+/-
24	Donta Scott	F	24:05	1-5	1-5	0-0	1	2	3	2	0	3	0	1	0	1	0	-7
25	Jalen Smith	F	34:38	10-14	4-6	5-7	4	7	11	1	6	29	2	2	1	2	0	10
1	Anthony Cowan	G	36:02	6-15	2-7	4-7	1	1	2	2	7	18	4	0	1	0	1	-7
5	Eric Ayala	G	30:59	2-5	1-2	0-2	0	2	2	0	1	5	6	0	1	0	0	13
11	Darryl Morsell	G	24:04	4-7	1-1	1-1	2	4	6	4	1	10	1	1	0	0	1	3
2	Aaron Wiggins		26:10	3-7	2-5	0-0	0	3	3	2	1	8	0	1	0	0	0	3
4	Ricky Lindo Jr.		07:31	1-1	1-1	1-1	1	0	1	2	1	4	0	0	0	0	0	4
00	Joshua Tomaic		05:39	0-0	0-0	0-0	0	0	0	2	0	0	0	0	0	0	0	-15
10	Serrel Smith Jr.		10:52	0-2	0-2	0-0	0	0	0	0	0	0	1	0	0	0	0	1
Tea	m						1	0	1			0		0				
Tota	ils			27-56	12-29	11-18	10	19	29	15	17	77	14	5	3	3	2	1

Sho	oting By Po	eriod
1 st FG%	6 17-31	54.8%
3PT	% 9-17	52.9%
FT%	2-3	66.7%
	6 10-25	40.0%
3PT	% 3-12	25.0%
FT%	9-15	60%
GM FG%	27-56	48.2%
3PT	% 12-29	41.4%
5 FT%	11-18	61.1%
De	ad Ball Rebo	ounds: 2. I

			Re	FG	3P	FT	Re	bou	ınds	Fo	uls					Blo	cks	
NO.	Name		Min	M-A	M-A	M-A	OR	DR	тот	PF	FD	TP	AS	то	ST	BS	ВА	+/-
3	Justin Smith	F	35:58	3-10	0-1	0-0	4	4	8	4	3	6	1	1	0	1	1	-6
4	Trayce Jackson-Davis	F	19:07	6-10	0-0	1-1	1	7	8	3	3	13	3	2	0	0	1	0
50	Joey Brunk	С	21:04	3-7	0-0	0-0	2	1	3	1	1	6	0	0	0	0	1	3
1	Aljami Durham	G	21:03	1-2	1-2	1-2	0	0	0	1	1	4	3	0	0	0	0	1
10	Rob Phinisee	G	26:13	4-6	2-2	0-1	0	2	2	3	1	10	7	2	0	1	0	-4
11	Devonte Green		22:41	5-10	2-6	4-4	0	5	5	1	3	16	3	0	0	0	0	-6
21	Jerome Hunter		26:53	4-7	3-6	1-2	1	3	4	0	1	12	1	1	0	0	0	-10
20	De'Ron Davis		12:57	2-2	0-0	0-0	1	0	1	3	0	4	3	0	0	0	0	6
2	Armaan Franklin		10:03	2-3	1-2	0-0	0	1	1	1	1	5	1	0	0	0	0	7
23	Damezi Anderson		04:01	0-0	0-0	0-0	0	0	0	0	1	0	0	0	0	0	0	4
Tear	n						0	1	1			0		0				
Tota	otals			30-57	9-19	7-10	9	24	33	17	15	76	22	6	0	2	3	-1

ks	+/-		Shooti	ng By Pe	eriod
BA	+/-	1 st	FG%	13-25	52.0%
1	-6		3PT%	6-9	66.7%
1	0		FT%	4-5	80%
1	3	2 nd	FG%	17-32	53.1%
0	1		3PT%	3-10	30.0%
0	-4		FT%	3-5	60%
0	-6	GM	FG%	30-57	52.6%
0	-10		3PT%	9-19	47.4%
0	6	П	FT%	7-10	70.0%
0	7	_	Dead	Ball Rebo	unds: 2, 0
0	4				
3	-1				

				iccora. i	(,												
				FG	3P	FT	Re	bou	ınds	Fo	uls	TP	40	то	ст	Blo	cks	+/-
Ю.	Name		Mir	M-A	M-A	M-A	OR	DR	TOT	PF	FD	115	АЗ	10	31	BS	BA	+/-
3	Justin Smith		F 34:2	4 1-4	0-0	4-5	3	1	4	3	4	6	0	1	1	0	1	6
4	Trayce Jacks	on-Davis	F 30:2	3 5-12	0-0	2-6	0	4	4	2	3	12	2	0	1	0	3	7
50	Joey Brunk		27:3	9 7-12	0-0	0-0	2	4	6	3	0	14	1	1	0	0	0	1
1 .	Aljami Durhan	n (3 24:2	9 4-9	2-3	1-2	0	2	2	2	1	11	1	0	0	0	2	9
	Rob Phinisee		3 26:5		1-4	1-2	0	1	1	2	2	8	4	3	1	0	0	-8
	Race Thomps		11:0		0-0	0-0	1	3	4	1	1	4	1	0	2	2	0	6
	Devonte Gree		13:2		0-3	0-0	0	1	1	1	0	2	1	3	0	0	0	1
	De'Ron Davis		08:2		0-0	0-2	1	0	-1	0	3	2	1	0	0	0	0	-3
2	Armaan Frank	din	15:1	0 2-4	1-2	1-1	0	2	2	1	1	6	1	0	1	0	0	6
21	Jerome Hunte	r	08:0	8 0-0	0-0	2-2	0	2	2	0	2	2	0	0	0	0	0	-5
eam	1						3	1	4			0		0				
otal	ls			26-57	4-12	11-20	10	21	31	15	17	67	12	8	6	2	6	4
													Τe	chn	ical	Foul	s::N	ONE
		MSU	11	1D				_										
iaaı	est lead	3 (2 nd 11:06)	_			s from		MS		ND	Pe	riod	by F	Perio	od S	corir	ıg	
			- 1	,		overs		6		17	Г		1s	t 2	nd	TO	Г	
est	Scoring Run	10(1st 4:56)	10(1 ^s	12:35)	Paint			18	3 3	34	Г.		00		20	-		
	Changes		6			nd Cha		4	_	11	n	130	30	Ί,	20	03		
	s Tied		6	1		Fast Breaks		4		8	Г	ND	37		20	67		
ime	with Lead	04:11	31	:56	Bench			10) .	16	Ι.	ND	3/		טכ	67		
ead ime:	Changes s Tied	10(1 1100)	6	,	Seco Fast		4		11	\vdash	ISU ND	37	+	33	63 67			

							Te	chnica	l Fouls:
	UMD	IND	Points from	UMD	IND	n ·			
Biggest lead	14 (1 st 6:58)	8 (2 nd 11:44)	Turnovers	8	7	Period	1 by P	2nd	TOT
Best Scoring Run	8(1 st 6:58)	7(2 nd 17:58)	Paint	30	36	-	_		
Lead Changes	U(1 0.00)	4	Second Chance		11	UMD	45	32	77
Times Tied		1	Fast Breaks	11	13	IND		40	70
Time with Lead	24:31	14:48	Bench	12	37	IND	36	40	76





Indiana at Penn State

NC44

ndiana - 59

NO. Name

Totals

3 Justin Smith 4 Trayce Jackson-Davis

50 Joey Brunk 1 Aljami Durham 10 Rob Phinisee
11 Devonte Green
21 Jerome Hunter
20 De'Ron Davis
2 Armaan Frankli

Indiana at Ohio State 02/01/20 Value City Arena, Columbus, Ohio 2019-20 Men's Basketball

3PT% FT%

PT% 3-6 2nd FG% 11-22 3PT% 4-7 FT% 11-12 GM FG% 19-42 3PT% 7-12 FT% 14-18

8-20 3-5 3-6 40.0% 60.0%

50.0% 50.0% 57.1% 91.7% 45.2% 58.3% 77.8%

ndiar	na - 49		Red	ord: 15	-6 (5-5)																
				FG	3P	FT	Re	bou	ınds	Fo	uls			то	~=	Blo	cks	,		Shootii	ng By Pe	eriod
NO.	Name		Min	M-A	M-A	M-A	OR	DR	TOT	PF	FD	IP	AS	10	51	BS	ВА	+/-	1 st	FG%	10-29	34.5%
3	Justin Smith	F	28:34	6-8	1-1	0-0	1	6	7	4	2	13	0	3	0	0	0	-9		3PT%	1-6	16.7%
4	Trayce Jackson-Davis	F	30:34	5-9	0-0	4-4	3	4	7	2	2	14	0	2	1	2	0	-16		FT%	7-8	87.5%
50	Joey Brunk	С	14:14	3-4	0-0	0-0	1	5	6	3	1	6	0	2	0	0	0	-5	2 ^{no}	FG%	9-28	32.1%
1	Aljami Durham	G	30:24	1-7	1-3	2-2	0	1	1	0	1	5	1	2	0	1	1	-11		3PT%	1-5	20.0%
10	Rob Phinisee	G	24:08	0-6	0-1	0-0	0	2	2	1	0	0	4	2	0	0	0	-14		FT%	2-2	100%
20	De'Ron Davis		17:11	2-7	0-0	2-2	2	3	5	4	2	6	1	1	0	0	1	-9	GN	IFG%	19-57	33.3%
23	Damezi Anderson		15:28	0-3	0-2	0-0	0	4	4	1	0	0	0	1	0	0	0	-6		3PT%	2-11	18.2%
11	Devonte Green		21:38	2-10	0-3	0-0	0	3	3	2	0	4	3	2	0	0	0	-7		FT%	9-10	90.0%
2	Armaan Franklin		17:49	0-3	0-1	1-2	0	5	5	0	4	1	0	1	2	0	1	2		Dead	Ball Rebo	unds: 1,
Tean	n						4	0	4			0		2								
Tota	ls			19-57	2-11	9-10	11	33	44	18	12	49	9	18	3	3	3	-15				
							_			_					_		_	_				

					7	Γech	nica	I Fou	ıls:E	Bench 2 ^{na}	1:16
Re	cord: 15	-5 (5-4)								
	EC	20	ET	Doboundo	Foule					Diooko	

enn	State - 64		Re	cord: 15	5-5 (5-4)													
				FG	3P	FT	Re	bοι	nds	Fo	uls	TР	40	то	ст	Blo	cks	+/-	ľ
NO.	Name		Min	M-A	M-A	M-A	OR	DR	TOT	PF	FD	11	AS	10	31	BS	BA	+/-	ı
1	Seth Lundy	F	15:03	1-3	1-3	0-0	1	2	3	1	1	3	0	0	0	0	0	10	
11	Lamar Stevens	F	33:24	7-21	0-2	3-8	2	7	9	1	6	17	2	2	4	1	2	6	ı
21	John Harrar	F	19:39	2-3	0-0	0-0	2	3	5	3	2	4	0	2	2	0	0	2	1
0	Myreon Jones	G	23:26	2-7	0-4	1-2	0	2	2	2	1	5	2	1	4	0	0	21	ı
5	Jamari Wheeler	G	32:12	2-4	0-0	0-0	1	4	5	1	0	4	5	1	4	0	1	0	
12	Izaiah Brockington		13:00	1-4	0-0	0-0	0	0	0	1	0	2	0	0	0	1	0	-2	1
24	Mike Watkins		20:21	1-7	0-0	6-10	2	4	6	2	6	8	0	0	1	1	0	13	
2	Myles Dread		23:28	3-6	2-5	1-2	1	1	2	1	0	9	1	0	0	0	0	15	ı
4	Curtis Jones		19:27	5-9	2-4	0-1	0	2	2	0	1	12	2	1	0	0	0	10	١.
Tear	n						2	2	4			0		0					
Tota	ıls			24-64	5-18	11-23	11	27	38	12	17	64	12	7	15	3	3	15	
					•								т,	ohn	iool	Earl	lau:Ni	ONE	:

Points from

Turnovers
Paint
Second Chance
Fast Breaks

3 (1st 18:11) 20 (2nd 3:01)

Best Scoring Run 5(1st 18:11) 8(2nd 13:03)

1		Shooti	ing By Po	eriod
1	1 st	FG%	11-32	34.4%
		зрт%	2-9	22.2%
ı		FT%	4-8	50%
	2 nd	FG%	13-32	40.6%
ш		3PT%	3-9	33.3%
Т		FT%	7-15	46.7%
н	GM	FG%	24-64	37.5%
		зрт%	5-18	27.8%
		FT%	11-23	47.8%
Ш		Dead	Ball Rebo	ounds: 8, 0

Shooti	ng By Pe	eriod
1 st FG%	11-32	34.4%
3PT%	2-9	22.2%
FT%	4-8	50%
2 nd FG%	13-32	40.6%
3PT%	3-9	33.3%
FT%	7-15	46.7%
GM FG%	24-64	37.5%
3PT%	5-18	27.8%
FT%	11-23	47.8%

)		15		FT%	11-23	
)	0	10	_	Dead	Ball Rebou	u

Onio:	State - 68		He	cord: 14																	
				FG	3P	FT	Re	bou	nds	Fo	uls	TD.	AS	τ0		Blo	cks	+/-	Shoo	ting By P	eriod
NO.	Name		Min	M-A	M-A	M-A	OR	DR	TOT	PF	FD	IP	AS	10	31	BS	BA	+/-	1 st FG%	12-28	42.99
24	Andre Wesson	F	35:00	3-6	3-5	1-2	0	2	2	2	1	10	4	3	0	0	1	6	3PT%	3-13	23.19
25	Kyle Young	F	15:42	3-3	0-0	0-0	2	1	3	4	1	6	2	0	0	0	0	5	FT%	4-4	1009
34	Kaleb Wesson	F	31:29	7-12	1-2	0-0	5	6	11	4	5	15	2	0	1	1	1	10	2nd FG%	14-28	50.09
1	Luther Muhammad	G	27:40	2-8	1-5	0-0	0	0	0	1	1	5	3	2	0	0	1	1	3PT%	7-14	50.09
13	CJ Walker	G	35:34	5-9	2-5	2-2	0	2	2	2	1	14	4	2	3	0	0	4	FT%	2-4	509
32	E.J. Liddell		18:15	1-3	0-0	1-2	1	2	3	3	2	3	1	1	0	0	1	5	GM FG%	26-56	46.49
4	Duane Washington Jr.		19:26	1-9	0-5	2-2	0	2	2	0	1	4	3	2	1	0	1	9	3PT%	10-27	37.09
10	Justin Ahrens		13:37	4-6	3-5	0-0	1	2	3	0	0	11	0	0	0	0	0	6	FT%	6-8	75.09
0	Alonzo Gaffney		03:17	0-0	0-0	0-0	0	0	0	0	0	0	0	0	1	0	0	-1	Dea	d Ball Reb	ounds: 1
Tean	n						2	3	5			0		0		•					
Tota	ls			26-56	10-27	6-8	11	20	31	16	12	68	19	10	6	1	5	9			

al Basketball Box Score - Fir Iowa at Indiana mon Skjodt Assembly Hall, Bloc 2019-20 Men's Basketball

| Rebounds | Fouls | Fouls | Roll | R

TP AS TO ST

19-42 7-12 14-18 4 20 24 12 16 59 10 13 4 5

							Te	chnica	I Fouls:
	IND	OSU	Points from	IND	osu	Period	hy P	eriod S	Coring
Biggest lead	1 (1 st 17:43)	19 (2 nd 6:06)	Turnovers	9	10		1st	2nd	TOT
Best Scoring Run	5(1st 17:43)	9(1st 11:18)	Paint	20	26				
Lead Changes		4	Second Chance	0	8	IND	22	37	59
Times Tied		0	Fast Breaks	4	0	osu	31	37	68
Time with Lead	00:39	0:39 39:02 Bench		24	18	050	31	3/	66

| Fig. |

8-4 2-4 2-2 1-2 2-2 1-1 0-0 0-0

Biggest lead

Lead Changes Times Tied

Biggest lead

Lead Changes Times Tied

Purdue at Indiana
Simon Skjodt Assembly Hall, Bk
2019-20 Men's Basketball

IND 28 21

PSU

NC44 Iowa - 77

NO. Name

55 Luka Garza
1 Joe Toussaint
5 CJ Fredrick
10 Joe Wieskamp
30 Connor McCaffery
15 Ryan Kriener
4 Bakari Evelyn
20 Riley Till
13 Austin Ash
Team

Purd	ue - 74	Re	cord: 14	-10 (7-	-6)																
			FG	3P	FT	Re	bou	nds	Fo	uls	TP	40	то	СТ	Blo	cks	+/-	Г	Shooti	ng By Pe	eriod
NO.	Name	Min	M-A	M-A	M-A	OR	DR	TOT	PF	FD	IP	AS	10	31	BS	BA	+/-	15	FG%	14-27	51.99
12	Evan Boudreaux F	24:28	2-7	0-2	1-2	3	1	4	2	3	5	1	0	0	0	1	2		3PT%	5-10	50.09
50	Trevion Williams F	23:47	3-11	0-1	0-0	1	3	4	0	0	6	2	1	2	2	-1	5		FT%	4-6	66.7
2	Eric Hunter Jr. G	32:47	4-7	2-4	2-3	1	4	5	2	1	12	2	3	2	0	1	7	2 ⁿ	d FG%	11-25	44.09
20	Nojel Eastern G	30:23	2-2	0-0	4-6	1	2	3	3	4	8	5	1	0	0	0	10		3PT%	3-6	50.09
55	Sasha Stefanovic G	28:04	2-7	1-3	5-8	0	4	4	1	4	10	1	1	0	1	1	3		FT%	12-18	66.7
1	Aaron Wheeler	15:32	4-4	3-3	0-0	1	2	3	1	1	11	2	0	1	0	0	10	GI	/ FG%	25-52	48.19
32	Matt Haarms	16:13	3-4	0-0	2-3	0	3	3	4	5	8	0	1	0	1	0	7		3PT%	8-16	50.09
3	Jahaad Proctor	16:37	2-4	0-1	2-2	0	0	0	1	2	6	1	2	1	0	1	10		FT%	16-24	66.79
11	Isaiah Thompson	12:09	3-6	2-2	0-0	1	0	1	0	2	8	0	1	0	0	0	6	_	Dead	Ball Rebo	ounds: 7
Tear	n					0	2	2			0		2								
Tota	ils		25-52	8-16	16-24	8	21	29	14	22	74	14	12	6	4	5	12				

140.	Haine					٠	D								50	-		1-1 G /6	14-27	31.070
12	Evan Boudreaux F	24:28	2-7	0-2	1-2	3	1	4	2	3	5	1	0	0	0	1	2	3PT%	5-10	50.0%
50	Trevion Williams F	23:47	3-11	0-1	0-0	1	3	4	0	0	6	2	1	2	2	1	5	FT%	4-6	66.7%
2	Eric Hunter Jr. G	32:47	4-7	2-4	2-3	1	4	5	2	1	12	2	3	2	0	1	7	2 nd FG%	11-25	44.0%
20	Nojel Eastern G	30:23	2-2	0-0	4-6	1	2	3	3	4	8	5	1	0	0	0	10	3PT%	3-6	50.0%
55	Sasha Stefanovic G	28:04	2-7	1-3	5-8	0	4	4	1	4	10	1	1	0	1	1	3	FT%	12-18	66.7%
1	Aaron Wheeler	15:32	4-4	3-3	0-0	1	2	3	1	1	11	2	0	1	0	0	10	GM FG%	25-52	48.1%
32	Matt Haarms	16:13	3-4	0-0	2-3	0	3	3	4	5	8	0	1	0	1	0	7	3PT%	8-16	50.0%
3	Jahaad Proctor	16:37	2-4	0-1	2-2	0	0	0	1	2	6	1	2	1	0	1	10	FT%	16-24	66.7%
11	Isaiah Thompson	12:09	3-6	2-2	0-0	1	0	1	0	2	8	0	1	0	0	0	6	Dead	Ball Rebo	unds: 7, 1
Tear	n					0	2	2			0		2							
Tota	ls		25-52	8-16	16-24	8	21	29	14	22	74	14	12	6	4	5	12			
									•			Te	chn	ical	Foul	s::N	ONE			

PUR IND 17 11

28 20 7 12 11 1

PUR 37 37 74

IND

ndia	na - 62		Re	cord: 1	5-8 (5-7)													
				FG	3P	FT	Re	eboι	ınds	Fo	uls	ΤP	۸.	то	ст	Blo	cks	+/-	ı
NO.	Name		Min	M-A	M-A	M-A	OR	DR	TOT	PF	FD	115	AS	10	31	BS	BA	+/-	ı
3	Justin Smith	F	25:07	5-8	1-2	0-0	1	4	5	3	2	11	0	3	0	0	0	-5	ı
4	Trayce Jackson-Davis	F	34:07	4-9	0-0	8-10	2	6	8	3	7	16	4	1	1	3	2	-2	ı
50	Joey Brunk	С	23:52	4-6	0-0	0-0	1	2	3	3	1	8	0	2	0	0	0	-11	ı
1	Aljami Durham	G	22:51	2-6	1-4	0-0	0	1	1	3	0	5	4	3	0	1	2	-4	ı
10	Rob Phinisee	G	27:34	2-4	1-2	0-0	1	0	1	2	0	5	2	1	1	0	0	-5	ı
11	Devonte Green		20:21	1-7	1-4	0-0	0	4	4	3	1	3	1	1	0	1	0	-15	ı
21	Jerome Hunter		23:41	3-8	2-6	2-2	0	3	3	3	2	10	2	2	0	0	0	-7	ı
2	Armaan Franklin		10:20	1-2	1-2	1-2	0	0	0	2	1	4	1	1	0	0	0	1	ı
25	Race Thompson		07:37	0-1	0-1	0-0	1	0	1	0	0	0	1	0	0	0	0	-9	ı
20	De'Ron Davis		04:30	0-0	0-0	0-0	1	0	-1	0	0	0	0	0	0	0	0	-3	ı
Tear	n						1	0	1			0		0					
Tota	ls			22-51	7-21	11-14	8	20	28	22	14	62	15	14	2	5	4	-12	ı
													To	echr	ical	Fou	ls::N	ONE	

Points from Turnovers

Paint Second Change Fast Breaks

PUR IND

16 (2nd 12:59) 5 (1st 17:43)

Best Scoring Run | 14(2nd 19:46) | 7(2nd 9:03)

3PT% 3-9 33.3% FT% 5-6 83.3% 2 nd FG% 12-28 42.9% 3PT% 4-12 33.3% FT% 6-8 75% GM FG% 22-51 43.1% 3PT% 7-21 33.3%	Shooti	ng By Pe	riod
FT% 5-6 83.3% 2nd FG% 12-28 42.9% 3PT% 4-12 33.3% FT% 6-8 75% GM FG% 22-51 43.1% 3PT% 7-21 33.3%	1st FG%	10-23	43.5%
2 nd FG% 12-28 42.9% 3PT% 4-12 33.3% FT% 6-8 75% GM FG% 22-51 43.1% 3PT% 7-21 33.3%	3PT%	3-9	33.3%
3PT% 4-12 33.3% FT% 6-8 75% GM FG% 22-51 43.1% 3PT% 7-21 33.3%	FT%	5-6	83.3%
FT% 6-8 75% GM FG% 22-51 43.1% 3PT% 7-21 33.3%	2 nd FG%	12-28	42.9%
GM FG% 22-51 43.1% 3PT% 7-21 33.3%	3PT%	4-12	33.3%
3PT% 7-21 33.3%	FT%	6-8	75%
	GM FG%	22-51	43.1%
FT% 11-14 78.6%	3PT%	7-21	33.3%
	FT%	11-14	78.6%

+/-	Shootii	ng By Pe	eriod
+/-	1 st FG%	10-23	43.5%
-5	3PT%	3-9	33.3%
-2	FT%	5-6	83.3%
-11	2 nd FG%	12-28	42.9%
-4	3PT%	4-12	33.3%
-5	FT%	6-8	75%
-15	GM FG%	22-51	43.1%
-7	3PT%	7-21	33.3%
1	FT%	11-14	78.6%
-9	Dead	Ball Rebo	unds: 2, 0
-3			

	na - 89			FG	3P	FT	Re	hou	nds	Fo	ule					Rio	cks	П
NO.	Name		Min	M-A	M-A	M-A	-		тот	-	FD	TP	AS	то	ST	BS	BA	+
3	Justin Smith	F	31:31	1-5	0-0	4-6	4	3	7	2	3	6	1	1	0	0	1	:
4	Trayce Jackson-Davis	F	33:51	6-12	0-0	5-6	7	3	10	1	6	17	2	2	1	2	2	1
50	Joey Brunk	С	09:40	1-3	0-0	1-2	0	1	1	4	1	3	0	1	0	0	0	(
1	Aljami Durham	G	28:38	2-6	1-5	1-2	0	2	2	1	2	6	4	1	1	0	0	
10	Rob Phinisee	G	26:15	4-9	2-3	2-2	0	2	2	4	1	12	5	5	3	0	0	١.
25	Race Thompson		24:44	4-6	0-0	2-5	0	4	4	2	3	10	0	2	4	2	0	1
11	Devonte Green		24:34	7-15	7-11	6-7	1	3	4	0	3	27	2	3	2	0	2	1
21	Jerome Hunter		08:29	1-2	1-2	0-0	0	4	4	3	1	3	0	1	0	0	0	1
20	De'Ron Davis		10:00	2-3	0-0	1-2	1	1	2	3	1	5	1	0	0	1	0	ı
2	Armaan Franklin		02:18	0-0	0-0	0-0	0	0	0	0	0	0	1	0	0	0	0	
Tear	n		3	0	3			0		1				_				
Tota	ls			28-61	11-21	22-32	16	23	39	20	21	89	16	17	11	5	5	1

M-A 14-22

Min M-A
C 39:40 14-22
G 16:12 1-3
G 11:11 0-1
G 37:43 5-11
G 34:36 0-4
18:27 3-4
27:28 3-5
09:33 0-1
05:10 0-1

M-A 3-6 0-0 0-1 1-3 0-2 0-0 0-1 0-0 7-8 1-1 0-0 5-8 4-4 0-0 3-4 0-0 1-2

4:20	•			
. 1		Shooti	ng By Pe	eriod
+/-	1 st	FG%	16-34	47.1%
2		зрт%	7-12	58.3%
11		FT%	10-17	58.8%
0	2 ^{no}	FG%	12-27	44.4%
9		3PT%	4-9	44.4%
-1		FT%	12-15	80%
16	GN	IFG%	28-61	45.9%
12		3PT%	11-21	52.4%
10		FT%	22-32	68.8%
0		Dead	Ball Rebo	unds: 6, 0

42.9% 28.6% 72.7% 58.3% 28.6% 81.3% 50.0% 28.6% 77.8%

1st FG% 12-28 42.99

st FG%
3PT%
FT%
and FG%
3PT%
FT%
GM FG%
3PT%
FT% 12-28 2-7 8-11 14-24 2-7 13-16 26-52 4-14 21-27

						recnni	cai re	ouis:mi	unter 2
	IOW	IND	Points from	IOW	IND	n			
Biggest lead	4 (1 st 16:56)	20 (2 nd 15:32)	Turnovers	18	25	Period	1st	erioa s	TOT
Best Scoring Run	7(1st 1:21)	12(1st 9:48)	Paint	38	30				
Lead Changes	3		Second Chance	8	6	IOW	34	43	77
Times Tied		2	Fast Breaks	7	22	IND	49	40	89
Time with Lead	03:42	35:03	Bench 16		45	"AD	49	40	- 69

5 NCAA CHAMPIONSHIPS • 8 FINAL FOURS • 22 BIG TEN CHAMPIONSHIPS • 45 ALL-AMERICANS • 77 NBA DRAFT PICKS





Official Basketball Box Score - Final Indiana at Michigan 02/16/20 Crister Center, Ann Arbor 2019-20 Men's Basketball

India	na - 65		Re	cord: 16	-9 (6-8)													
NO.	Name		Min	FG M-A	3P M-A	FT M-A		bou DR	Inds TOT		uls FD	ΤP	AS	то	ST	Blo	CKS BA	+/-	
3	Justin Smith	F	23:59	4-6	0-0	1-2	1	1	2	3	1	9	1	3	0	0	1	-15	Н
4	Trayce Jackson-Davis	F	26:37	2-3	0-0	1-2	1	1	2	2	2	5	1	0	0	2	0	-18	ı
50	Joey Brunk	С	15:39	3-10	0-0	0-0	0	1	1	0	1	6	0	0	0	0	2	-10	
1	Aljami Durham	G	31:29	6-10	2-3	3-5	0	4	4	1	4	17	2	1	0	1	1	-15	ı
10	Rob Phinisee	G	21:06	2-7	0-2	0-1	0	0	0	1	1	4	2	0	0	0	1	-14	H
11	Devonte Green		21:23	1-7	1-3	0-0	1	3	4	0	0	3	1	1	1	0	0	-12	
21	Jerome Hunter		21:00	1-4	0-2	1-2	3	2	5	1	3	3	0	1	0	0	0	-9	H
20	De'Ron Davis		18:54	9-9	0-0	0-0	1	1	2	4	4	18	0	1	0	0	0	-3	ı
25	Race Thompson		11:47	0-3	0-1	0-0	0	1	- 1	2	0	0	0	0	0	0	1	-12	١.
2	Armaan Franklin		06:02	0-1	0-1	0-0	0	0	0	4	0	0	0	0	0	0	0	-7	l
23	Damezi Anderson		02:04	0-1	0-0	0-0	0	0	0	0	0	0	0	0	0	0	0	-5	l
Tear	n						0	0	0			0		0					l
Tota	ls			28-61	3-12	6-12	7	14	21	18	16	65	7	7	1	3	6	-24	l
													-		-11	F	d h	ONE	

S	hooti	ng By Pe	eriod
1 st F	G%	15-30	50.0%
3	PT%	3-6	50.0%
F	T%	1-1	100%
2 nd F	G%	13-31	41.9%
3	PT%	0-6	0.0%
F	T%	5-11	45.5%
GM F	G%	28-61	45.9%
3	PT%	3-12	25.0%
F	T%	6-12	50.0%

												Te	echn	ical	Foul	ls::N	ONE	
Michi	gan - 89	Re	cord: 16	5-9 (7-7	7													
			FG	3P	FT	Re	ebou	nds	Fo	uls	TР	AS	т0	ОТ.	Blo	cks	+/-	ΙĪ
NO.	Name	Min	M-A	M-A	M-A	OR	DR	TOT	PF	FD	IP	AS	10	51	BS	BA	+/-	Н
2	Isaiah Livers	26:30	4-9	2-4	2-2	1	4	5	3	1	12	1	0	1	0	1	20	Н
15	Jon Teske	24:46	2-5	0-0	2-2	2	5	7	3	2	6	1	2	0	4	0	13	Н
3	Zavier Simpson	30:37	4-7	0-0	4-4	0	1	1	2	2	12	11	1	0	0	1	8	Н
21	Franz Wagner (26:04	7-11	2-4	0-0	2	6	8	5	1	16	0	2	0	0	1	9	Н
55	Eli Brooks	30:48	5-8	1-4	2-2	1	1	2	0	4	13	1	1	0	0	0	16	Н
0	David DeJulius	20:49	1-2	0-0	0-0	0	1	1	1	0	2	3	0	0	0	0	15	Н
51	Austin Davis	13:10	4-6	0-0	1-2	2	3	5	2	2	9	0	2	0	0	0	6	Н
23	Brandon Johns Jr.	19:41	3-3	3-3	5-8	1	4	5	0	5	14	0	0	1	1	0	15	Н
5	Adrien Nunez	02:04	0-0	0-0	0-0	0	0	0	0	0	0	0	0	0	0	0	5	1
11	Colin Castleton	02:04	0-0	0-0	2-2	0	0	0	0	1	2	0	0	0	1	0	5	
22	Cole Bajema	02:04	1-2	1-2	0-0	0	1	1	0	0	3	0	0	0	0	0	5	
24	CJ Baird	01:23	0-1	0-0	0-0	0	0	0	0	0	0	0	0	0	0	0	3	
Tear	n					1	1	2			0		0		•			
Tota	ie		31-54	9-17	18-22	10	27	37	16	18	89	17	8	2	6	3	24	1

Shooti	ng By Pe	riod
1 st FG%	16-29	55.2%
3PT%	4-10	40.0%
FT%	5-6	83.3%
2 nd FG%	15-25	60.0%
3PT%	5-7	71.4%
FT%	13-16	81.3%
GM FG%	31-54	57.4%
3PT%	9-17	52.9%
FT%	18-22	81.8%

	Ind	Mich	Points from	Ind	Mich
Biggest lead	2 (1 st 19:31)	24 (2 nd 0:24)	Turnovers	5	WICI 8
Best Scoring Run	6(2 nd 2:49)	9(2 nd 12:43)	Paint	42	40
Lead Changes		5	Second Chance	5	17
Times Tied		2	Fast Breaks	1	5
Time with Lead	03:29	35:07	Bench	24	30

_	Mich				
_		Period			
	8		1st	2nd	TOT
	40			٠,	0.5
	17	Ind	34	31	65
	5	Mich	41	48	89
	30	MICH	41	40	89



Official Basketball Box Score - Final Indiana at Minnesota 02/20/20 Williams Arena, Minneapolis 2019-20 Men's Basketball

Officials: Bill Ek, Steve McJunkins, Paul Szelc

ndia	na - 68		Re	cord: 17	-9 (7-8)													
				FG	3P	FT			nds		uls	ΤP	AS	то	ST		cks	+/-	
NO.	Name		Min	M-A	M-A	M-A	OR		TOT	PF					,	BS	BA		151
3	Justin Smith	F	31:40	2-6	0-1	1-2	0	5	5	2	2	5	1	0	0	1	0	16	ıl
4	Trayce Jackson-Davis	F	34:54	11-15	0-0	5-9	4	12	16	1	6	27	1	2	0	2	3	10	ıl
50	Joey Brunk	С	07:39	0-2	0-0	0-1	1	1	2	2	1	0	0	0	0	0	0	-3	2 ⁿ
1	Aljami Durham	G	22:50	2-6	1-3	2-2	0	0	0	2	3	7	4	0	0	0	0	5	ı
10	Rob Phinisee	G	24:15	2-4	0-1	2-2	0	2	2	4	1	6	6	3	2	0	0	12	ı
20	De'Ron Davis		10:00	1-3	0-1	1-1	0	1	1	1	1	3	0	1	1	0	0	-3	GN
11	Devonte Green		24:23	3-9	3-7	2-2	0	2	2	2	2	11	2	3	0	0	0	3	ıl
21	Jerome Hunter		10:55	0-1	0-0	0-0	0	0	0	2	0	0	0	0	0	1	0	-5	ıl
25	Race Thompson		24:52	3-6	0-0	3-3	2	8	10	1	3	9	1	0	1	1	1	21	_
2	Armaan Franklin		08:32	0-2	0-1	0-0	0	0	0	1	1	0	0	0	0	0	0	4	
Tear	n						1	0	1			0		1					
Tota	ls			24-54	4-14	16-22	8	31	39	19	20	68	15	10	4	5	4	12	
											٠.	Tack	nica	I Eo	ıle · F	lanc	h and	7-25	

_			
+/-	Shooti	ng By Pe	eriod
	1st FG%	11-27	40.7%
16	3PT%	2-9	22.2%
10	FT%	4-7	57.1%
-3	2 nd FG%	13-27	48.1%
5	3PT%	2-5	40.0%
12	FT%	12-15	80%
-3	GM FG%	24-54	44.4%
3	3PT%	4-14	28.6%
-5	FT%	16-22	72.7%
21	Dead	Ball Rebo	ounds: 3, 0
4			

Technical	Fouls:Bench	2 nd 7:25

Minne	esota - 56	Re	cord: 1	2-13 (6-	-9)													
			FG	3P	FT	Re	bou	nds	Fo	uls	TP	AS	τ0	ОТ.	Blo	cks	+/-	ı
NO.	Name	Min	M-A	M-A	M-A	OR	DR	TOT	PF	FD	IP	AS	10	51	BS	BA	+/-	ı
30	Alihan Demir	F 22:16	3-7	0-1	0-0	1	1	2	4	0	6	1	2	1	1	0	-8	H
25	Daniel Oturu (34:40	5-15	0-1	1-4	5	9	14	4	7	11	3	3	0	3	4	-9	H
0	Payton Willis 0	31:25	5-9	1-5	1-2	2	2	4	2	2	12	2	0	1	0	0	-5	ı
5	Marcus Carr (37:25	3-9	1-4	5-8	1	3	4	4	5	12	7	3	1	0	0	-12	H
22	Gabe Kalscheur (34:39	1-11	1-9	3-4	1	1	2	2	3	6	2	3	1	0	1	-19	ı
35	Isaiah Ihnen	14:57	2-4	1-3	0-0	1	2	3	2	0	5	2	0	1	0	0	-7	H
1	Tre' Williams	11:48	1-3	0-1	0-0	0	3	3	0	0	2	1	0	0	0	0	3	ı
21	Jarvis Omersa	08:07	1-1	0-0	0-0	0	1	1	2	0	2	0	1	1	0	0	0	ı
42	Michael Hurt	02:08	0-0	0-0	0-1	1	1	2	0	1	0	0	0	0	0	0	-3	Ι'
3	Bryan Greenlee	02:35	0-2	0-1	0-0	0	1	1	0	0	0	0	0	0	0	0	0	l
Tear	n					1	1	2			0		0					ĺ
Tota	ls		21-61	4-25	10-19	13	25	38	20	18	56	18	12	6	4	5	-12	l
									_			T	achr	ical	Fou	le··N	ONE	•

	ing By Pe	eriod
1 st FG%	13-31	41.9%
3PT% FT%	2-11 3-7	18.2% 42.9%
2 nd FG%	8-30	26.7%
3PT%	2-14	14.3%
FT%	7-12	58.3%
GM FG%	21-61	34.4%
3PT%	4-25	16.0%
FT%	10-19	52.6%
Dead	Ball Rebo	ounds: 5, 0

							eciii	iicai r	ouis	VOI
	IND	MINN	Points from	IND	MINN					1
Biggest lead	12 (2 nd 0:59)	10 (1 st 11:00)	Turnovers	16	6	Period I	,	riod S	TOT	ł
			Paint	34	24					
ead Changes		5	Second Chance	10	0	IND	28	40	68	
imes Tied		5	Fast Breaks	5	4	MINN	21	25	56	
ime with Lead	16:07	22:41	Bench	23	9	INITIALA	5	2	36	



ARCHIE MILLER

THIRD YEAR AT INDIANA • NINTH YEAR AS COLLEGE HEAD COACH

Career Record: 191-103 Overall • 92-56 Conference Record at Indiana: 52-40 Overall • 24-29 Big Ten

- Practiced with Kobe Bryant, when Miller's father coached Kobe in the 1996 McDonald's All-American Game.
- · Named the 29th head coach of the Indiana Men's Basketball program on March 25, 2017, by Indiana University Vice President and Director of Athletics Fred
- · Miller has delivered on his promise to build the program from the inside out, with six Hoosier natives in his first two recruiting classes including McDonald's All-Americans and Indiana Mr. Basketball winners Romeo Langford (2018) and Trayce Jackson-Davis (2019).
- · Last season, the Hoosiers earned their first national ranking under Miller and were rated as high as 21st in the country in early January. IU earned nationally ranked wins over Michigan State (twice), Marquette (Gavitt Games) and Wisconsin and notched triumphs against Louisville and Butler (Crossroads Classic).
- IU finished with 19 wins and won two post season games in the NIT. Senior Juwan Morgan and Langford would go on to earn All-Big Ten honors and Langford was named to the USBWA All-District team. Morgan would finish his career 24th on the IU all-time scoring list and also finished eighth in career blocks and 10th in career rebounds. The Hoosiers also improved to 32nd in adjusted defense after finishing 65th in 2017-18. IU also finished 36th in the country in blocked shots.
- · In his first season at IU, Miller saw the Hoosiers improve dramatically during his first season. After seeing IU allow 76 points per game on 45.9 percent shooting and 41.7 percent accuracy from 3-point range in the month of November, IU limited teams to 65.4 points on 41.3 percent shooting from the floor and 33.1 percent from long distance in the month of February.
- IU posted a two-win improvement in the Big Ten from 2016-17 to 2017-18.
- He saw junior forward Juwan Morgan emerge as the most improved player in the Big Ten adding more than 10 points per game scoring in Big Ten play during the 2017-18 season. Morgan earned secondteam All-Big Ten honors and was named All-District by the USBWA and NABC in 2018. Senior Rob Johnson averaged a career-best 14.0 points per game earned honorable mention All-Big-Ten honors his senior year.

- · Regarded as one of the top young coaches in the country, Miller is a tireless recruiter, noted developer of talent, and a gifted tactician whose teams are known for their stout defense and efficient offense. His 2018 recruiting class at IU was ranked 7th in the nation after a successful haul of players from the Big Ten footprint.
- · The 41-year old native of Beaver Falls, Pennsylvania, came to IU after serving six seasons as head coach at the University of Dayton, where he won Atlantic 10 Conference regular season championships in 2016 and 2017.
- · He guided the Flyers to a 139-63 record (69.8) and a 68-34 mark (66.7) in the Atlantic 10. He took Dayton to the NCAA Tournament each of the last four years with the Flyers advancing to the Elite Eight in the 2014 Tournament. UD was nationally ranked in three of Miller's six seasons (2013-14, 2014-15 and 2015-16).
- · During their elite eight run, UD topped Ohio State (60-59), Syracuse (55-53) and Stanford (82-72) before falling to Florida (62-52) in the regional finals. In 2015, they defeated Boise State (56-55) and Providence (66-53) and were eliminated by Oklahoma (72-66) in the Sweet Sixteen. In 2016, they were defeated by Final Four participant Syracuse (70-51) in the second round and by Wichita State (64-58) in their first tournament game this season.
- · Miller is one of five active coaches who had at least five NCAA wins in his first four seasons. The others are Mark Few, Thad Matta, Shaka Smart and Roy Williams. With three NCAA wins in 2014 and another two in 2015, Dayton was one of just six teams to have at least five NCAA tournament wins in those two years. The others were Arizona, UConn, Kentucky, Michigan State and Wisconsin.
- For his efforts during the 2016-17 season, he was named Atlantic 10 and NABC District Coach of the Year. He led UD to perform at a championship level despite playing a 2016-17 campaign where the team's top six scorers missed a total of 32 games during the year due to injury. He also was a finalist for the 2015 Jim Phelan National Coach of the Year Award.
- · He comes from a family of coaches with his father, John, having guided Archie and his brother Sean at Blackhawk High School in Beaver Falls. His brother Sean has been the head coach at the University of Arizona and also was the head coach at Xavier University. John was one of the country's top high school coaches when he retired in 2005, with 657 wins in a 35year coaching career. Archie, Sean and their sister Lisa all played Division I college basketball.

- Miller is regarded as a top recruiter - Arizona's 2011 recruits were a Top 10 class - and game strategist - he was the architect of the Wildcats upset of eighthranked Texas to get them to the Sweet 16. He was reunited with his brother during the summer of 2015 on the coaching staff of USA Basketball's U19 World Championship. When Sean was elevated to the team's head coach, he turned to his brother to help USA basketball win the gold at the 2015 FIBA U19 World Championship that was held June 27-July 5 in Heraklion, Crete, Greece.
- He was a four-year letterwinner at North Carolina State from 1998-2002. A point guard, he is currently third at NC State in career FT% (.846, 165-195), sixth in career 3-pt. FG% (.429, 218-509), and fourth in career threes (218). As a senior, he helped lead the Wolfpack to the finals of the ACC championship game and was named to the all-tournament team. That season was coach Herb Sendek's first NCAA team at NC State.
- · As an assistant, Miller coached in the Big Ten, Pac-12 and ACC, where he honed his craft under some of the most respected coaches in the country. He began his coaching career at NC State, serving as a coaching intern under Sendek in 2002-03. Miller then went to Western Kentucky as a full-time member of Darrin Horn's staff for one season. He returned to NC State, first as Director of Basketball Operations (2004-05), and then as a fulltime assistant coach (2005-06). When Sendek went to Arizona State in 2006-07, Miller remained on his coaching staff before joining Thad Matta at Ohio State for two seasons (2007-09). As a coach, he has been part of 20-plus win and NCAA seasons at NC State (2005-06), Ohio State (2008-09), Arizona (2010-11), and Dayton (2013-14, 2014-15, 2015-16 and 2016-17).
- · In April, 2015, he joined his father and brother in the Beaver County Sports Hall of Fame. Other greats in the Beaver County Hall include Mike Ditka, Tony Dorsett, Terry Francona, Pete and Press Maravich, Joe Namath, Babe Parilli and Norm Van Lier.
- · Miller earned his bachelor's degree in Parks, Recreation and Tourism from NC State in 2002. He was born October 30, 1978. He is married to the former Morgan Nicole Cruse and they have a 15-year old daughter, Leah.



BIRTHDATE Oct. 30, 1978

BIRTHPLACE Beaver Falls, Pa.

> WIFE Morgan

CHILDREN Leah

HIGH SCHOOL Blackhawk (Pa.)

COLLEGE N.C. State ('02)

DEGREE B.A., Parks, Recreation & Tourism

> **COACHING EXPERIENCE**

> NC STATE 2002-03: Intern

WESTERN KENTUCKY 2003-04: Assistant Coach

NC STATE

2004-05: Director of Operations 2005-06: Assistant Coach

ARIZONA STATE 2006-07: Assistant Coach

OHIO STATE 2007-09: Assistant Coach

ARIZONA 2009-11: Assistant Coach

DAYTON 2011-17: Head Coach

INDIANA 2017-Present: Head Coach



#1 • ALJAMI DURHAM

JUNIOR • GUARD • 6-4 • 181 LILBURN, GEORGIA • BERKMAR

- Team Captain
- 5th in Big Ten in FT Percentage (79.6)
- Third-year player who has started 65 career games... averaged 8.3 points in 30 starts last season and led the team in FT shooting (74.0) and was second in triples (40)... missed Gannon game due to injury... had 11 points and 4 assists against Marquette in closed scrimmage... had 21 points and 3 assists against Western Illinois... made all 7 field goals and all 3 three-pointers... posted 18 points, 2 assists and a steal against PSU... contributed 11 points against North Alabama... had 17 points and 4 assists against Troy... chipped in 6 points, 4 boards and 6 assists against Princeton... posted 18 points, 4 assists and 2 steals against Louisiana Tech... had 5 points, 3 boards and 2 steals against South Dakota State... had 9 points, 4 boards and a team-high 4 assists against FSU... notched a team-high 17 points and made all 8 of his FT's at Wisconsin... tied his career-high with 3 3FG... had 9 points and 3 assists against UConn... finished with 14 points, 3 boards and 3 assists against Nebraska... had 5 points and 4 assists against Notre Dame... had 2 points and 2 assists against Arkansas... had 5 points and 4 boards at Maryland... notched 16 points, 4 assists, 3 steals and made a career-high 11 free throws against Northwestern... had 3 points, 3 boards and 2 steals against Ohio State... had 10 points and 2 assists at Rutgers... had 7 points at Nebraska... had 11 points against MSU, including the go-ahead triple with under 2:00 to play... had 3 points against Maryland... had 5 points at PSU... finished with 8 points, 3 boards and 3 assists at OSU...had 5 points and 4 assists against Purdue... posted 6 points and 4 assists against Iowa... had 17 points, 4 boards and 2 assists at Michigan... posted 7 points and 4 assists with no turnovers at Minnesota.



SINGLE-GAME **CAREER HIGHS**

POINTS - 22 vs. St. Francis, 3/19/19

FG MADE - 9 vs. St. Francis, 3/19/19

3FG MADE - 3

(9x) last vs. Wisconsin, 12/7/19 **REBOUNDS - 5** (2x) last vs. Michigan, 1/25/19

ASSISTS - 6 vs. Princeton, 11/20/19

BLOCKS - 2

vs. Iowa, 2/7/19

STEALS - 3 vs. Northwestern, 1/8/20

MINUTES - 46 vs. Wisconsin, 2/26/19

2019-20 GAME-BY-GAME

				Tota	ıl [3-Poin	ters	Free th	rows		Rebou	nds								
Opponent	Date	gs	min	fg-fga	pct	3fg-fga	pct	ft-fta	pct	off	def	tot	avg	pf	а	t/o			pts	avg
WESTERN ILL.	11/05/19	*	27	7-7	1.000	3-3	1.000	4-4	1.000	0	4	4	4.0	1	3	1	0	0	21	21.0
PORTLAND ST.	11/09/19	*	32	7-11	.636	1-4	.250	3-3	1.000	0	1	1	2.5	3	2	1	0	1	18	19.5
NORTH ALA.	11/12/19	*	30	3-7	.429	2-6	.333	3-3	1.000	0	1	1	2.0	4	0	3	2	0	11	16.7
TROY	11/16/19	*	28	5-10	.500	3-4	.750	4-4	1.000	0	2	2	2.0	1	4	2	1	0	17	16.8
PRINCETON	11/20/19	*	28	3-6	.500	0-1	.000	0-0	.000	1	3	4	2.4	1	6	0	0	0	6	14.6
LOUISIANA TECH	11/25/19	*	31	6-10	.600	1-4	.250	5-7	.714	0	4	4	2.7	2	4	5	1	2	18	15.2
SOUTH DAKOTA ST.	11/30/19	*	29	2-7	.286	1-4	.250	0-0	.000	0	3	3	2.7	3	1	2	1	2	5	13.7
FLORIDA ST.	12/03/19	*	25	2-7	.286	0-2	.000	1-4	.250	0	2	2	2.6	2	4	3	0	0	5	12.6
at Wisconsin	12/07/19	*	33	3-7	.429	3-4	.750	8-8	1.000	0	1	1	2.4	- 1	2	3	0	0	17	13.1
vs UConn	12/10/19	*	30	3-8	.375	0-2	.000	3-4	.750	2	0	2	2.4	2	3	1	1	1	9	12.7
NEBRASKA	12/13/19	*	32	4-10	.400	2-5	.400	4-4	1.000	0	3	3	2.5	5	3	2	0	0	14	12.8
vs Notre Dame	12/21/19	*	28	1-6	.167	0-2	.000	3-4	.750	1	1	2	2.4	4	4	2	0	1	5	12.2
ARKANSAS	12/29/19	*	5	1-2	.500	0-0	.000	0-0	.000	0	1	1	2.3	2	2	1	0	0	2	11.4
at Maryland	01/04/20	*	23	1-5	.200	0-2	.000	3-4	.750	0	4	4	2.4	2	0	1	0	0	5	10.9
NORTHWESTERN	01/08/20	*	29	2-7	.286	1-4	.250	11-12	.917	0	1	1	2.3	0	4	2	0	3	16	11.3
OHIO ST.	01/11/20	*	17	1-2	.500	0-0	.000	1-4	.250	0	3	3	2.4	3	1	4	0	2	3	10.8
at Rutgers	01/15/20	*	29	2-9	.222	1-3	.333	5-5	1.000	0	2	2	2.4	3	2	3	0	1	10	10.7
at Nebraska	01/18/20	*	21	1-6	.167	1-5	.200	4-6	.667	0	0	0	2.2	3	1	2	0	0	7	10.5
MICHIGAN ST.	01/23/20	*	25	4-9	.444	2-3	.667	1-2	.500	0	2	2	2.2	2	1	0	0	0	-11	10.5
MARYLAND	01/26/20	*	21	1-2	.500	1-2	.500	1-2	.500	0	0	0	2.1	1	3	0	0	0	4	10.2
at Penn St.	01/29/20	*	30	1-7	.143	1-3	.333	2-2	1.000	0	1	1	2.0	0	1	2	1	0	5	10.0
at Ohio St.	02/01/20	*	27	3-4	.750	0-1	.000	2-2	1.000	0	3	3	2.1	2	3	1	0	2	8	9.9
PURDUE	02/08/20	*	23	2-6	.333	1-4	.250	0-0	.000	0	1	1	2.0	3	4	3	1	0	5	9.7
IOWA	02/13/20	*	29	2-6	.333	1-5	.200	1-2	.500	0	2	2	2.0	1	4	1	0	1	6	9.5
at Michigan	02/16/20	*	32	6-10	.600	2-3	.667	3-5	.600	0	4	4	2.1	- 1	2	1	1	0	17	9.8
at Minnesota	02/19/20	*	22	2-6	.333	1-3	.333	2-2	1.000	0	0	0	2.0	2	4	0	0	0	7	9.7
Totals		26	686	75-177	.424	28-79	.354	74-93	.796	4	49	53	2.0	54	68	46	9	16	252	9.7

			Total		3-Point		F-Throw	rs		Rebo	ounds								Scori	ng
Season	gp-gs	min/avg	fg-fga	pct	fg-fga	pct	ft-fta	pct	off	def	tot	avg	pf	fo	ast	to	blk	stl	pts	avg
2017-18	31-9	583/18.8	47-115	.409	14-49	.286	40-56	.714	5	54	59	1.9	57	0	39	25	4	11	148	4.8
2018-19	34-30	978/28.8	94-233	.403	40-115	.348	54-73	.740	6	59	65	1.9	72	2	54	42	9	16	282	8.3
2019-20	26-26	686/26.4	75-177	.424	28-79	.354	74-93	.796	4	49	53	2.0	54	1	68	46	9	16	252	9.7
TOTAL	91-65	2247/24.7	216-525	.411	82-243	.337	168-222	.757	15	162	177	1.9	183	3	161	113	22	43	682	7.5



#2 • ARMAAN FRANKLIN

FRESHMAN • GUARD • 6-4 • 195 INDIANAPOLIS, INDIANA • CATHEDRAL

- Big Ten Co-Freshman of the Week (12/23)
- · Ranked #133 in the country by 247 Sports and #137 in the nation by Rivals.com... was Indianapolis City Player of the Year... averaged 13.0 points, 5.0 rebounds and 3.5 assists in preseason... had 14 against Marquette and 12 against Gannon... started opener and had 5 points, 5 boards and 8 assists without a turnover against WIU... had 4 points against PSU... finished with 5 points and 3 assists against North Alabama... contributed 6 points, 3 boards and 2 assists against Troy... had 4 points, 2 assists and a steal against Princeton... chipped in 4 points, 3 rebounds and 2 assists against Louisiana Tech... had 3 points and 4 assists against South Dakota State... posted his best start of the season with 9 points and 4 boards against Florida State... had 5 points and an assist against Wisconsin... came off the bench for the first time and had 3 points against UConn... scored a season-high 17 points, including the game-winning 3-pointer with 15.7 seconds left against Notre Dame... made 4 of 5 triples... notched 5 points and 2 boards against Arkansas... had a basket at Maryland, against Northwestern and versus Ohio State... came off the bench and had 8 points, 6 boards and 4 assists at Nebraska... had 6 points and 2 boards against MSU and tied the game at 51-51 with a 3-pointer after MSU earned its first lead... had 5 points against Maryland... had a point and 5 boards against PSU... had 4 points against Purdue... played 9 minutes at Minnesota.



SINGLE-GAME **CAREER HIGHS**

POINTS - 17 vs. Notre Dame, 12/21/19

FG MADE - 5 vs. Notre Dame, 12/21/19

3FG MADE - 4 vs. Notre Dame. 12/21/19

REBOUNDS - 6 at Nebraska. 1/18/20

ASSISTS - 8 vs. W. Illinois, 11/5/19

BLOCKS - 1 vs. Nebraska, 12/13/19

STEALS - 2 at Penn State, 1/29/20

MINUTES - 28 vs. W. Illinois, 11/5/19

2019-20 GAME-BY-GAME

				Tota	al	3-Point	ers	Free th	rows		Rebou	nds								
Opponent	Date	gs	min	fg-fga	pct	3fg-fga	pct	ft-fta	pct	off	def	tot	avg	pf	а	t/o	blk	stl	pts	avg
WESTERN ILL.	11/05/19	*	27	1-5	.200	0-2	.000	3-4	.750	0	5	5	5.0	2	8	0	0	0	5	5.0
PORTLAND ST.	11/09/19	*	22	2-4	.500	0-2	.000	0-0	.000	0	0	0	2.5	2	0	2	0	0	4	4.5
NORTH ALA.	11/12/19	*	20	1-5	.200	1-3	.333	2-2	1.000	0	2	2	2.3	4	3	3	0	0	5	4.7
TROY	11/16/19	*	26	2-6	.333	1-3	.333	1-2	.500	0	3	3	2.5	3	2	1	0	0	6	5.0
PRINCETON	11/20/19	*	12	2-4	.500	0-1	.000	0-0	.000	0	0	0	2.0	0	2	0	0	1	4	4.8
LOUISIANA TECH	11/25/19	*	23	1-4	.250	0-3	.000	2-3	.667	0	3	3	2.2	3	2	2	0	0	4	4.7
SOUTH DAKOTA ST.	11/30/19	*	20	1-6	.167	1-4	.250	0-0	.000	0	3	3	2.3	0	4	3	0	1	3	4.4
FLORIDA ST.	12/03/19	*	23	3-5	.600	1-3	.333	2-2	1.000	2	2	4	2.5	3	1	1	0	1	9	5.0
at Wisconsin	12/07/19	*	24	2-5	.400	0-2	.000	1-2	.500	0	0	0	2.2	4	1	0	0	0	5	5.0
vs UConn	12/10/19		8	1-1	1.000	0-0	.000	1-2	.500	0	1	1	2.1	- 1	0	1	0	0	3	4.8
NEBRASKA	12/13/19		17	0-4	.000	0-4	.000	0-0	.000	0	1	1	2.0	0	2	1	1	0	0	4.4
vs Notre Dame	12/21/19		14	5-6	.833	4-5	.800	3-4	.750	0	1	1	1.9	- 1	1	0	0	0	17	5.4
ARKANSAS	12/29/19		22	2-8	.250	0-4	.000	1-3	.333	0	2	2	1.9	- 1	1	2	0	1	5	5.4
at Maryland	01/04/20		12	1-6	.167	0-3	.000	0-0	.000	0	0	0	1.8	4	1	3	0	0	2	5.1
NORTHWESTERN	01/08/20		15	1-4	.250	0-2	.000	0-0	.000	0	1	1	1.7	1	1	1	0	0	2	4.9
OHIO ST.	01/11/20		5	1-3	.333	0-1	.000	0-1	.000	0	0	0	1.6	- 1	0	0	0	0	2	4.8
at Rutgers	01/15/20		4	0-1	.000	0-0	.000	0-0	.000	0	1	1	1.6	0	0	0	0	0	0	4.5
at Nebraska	01/18/20		23	3-8	.375	2-5	.400	0-0	.000	0	6	6	1.8	3	4	3	- 1	1	8	4.7
MICHIGAN ST.	01/23/20		15	2-4	.500	1-2	.500	1-1	1.000	0	2	2	1.8	- 1	1	0	0	1	6	4.7
MARYLAND	01/26/20		10	2-3	.667	1-2	.500	0-0	.000	0	1	1	1.8	- 1	1	0	0	0	5	4.8
at Penn St.	01/29/20		18	0-3	.000	0-1	.000	1-2	.500	0	5	5	2.0	0	0	1	0	2	1	4.6
at Ohio St.	02/01/20		7	0-1	.000	0-0	.000	0-0	.000	0	0	0	1.9	- 1	0	1	0	0	0	4.4
PURDUE	02/08/20		10	1-2	.500	1-2	.500	1-2	.500	0	0	0	1.8	2	1	1	0	0	4	4.3
IOWA	02/13/20		2	0-0	.000	0-0	.000	0-0	.000	0	0	0	1.7	0	1	0	0	0	0	4.2
at Michigan	02/16/20		6	0-1	.000	0-1	.000	0-0	.000	0	0	0	1.6	4	0	0	0	0	0	4.0
at Minnesota	02/19/20		9	0-2	.000	0-1	.000	0-0	.000	0	0	0	1.6	_1_	0	0	0	0	0	3.8
Totals		9	394	34-101	.337	13-56	.232	19-30	.633	2	39	41	1.6	43	37	26	2	8	100	3.8

			Total		3-Point	:	F-Throw	s		Rebo	unds								Scori	ng
Season	gp-gs	min/avg	fg-fga	pct	fg-fga	pct	ft-fta	pct	off	def	tot	avg	pf	fo	ast	to	blk	stl	pts	avg
2019-20	26-9	394/15.2	34-101	.337	13-56	.232	19-30	.633	2	39	41	1.6	43	0	37	26	2	8	100	3.8
TOTAL	26-9	394/15.2	34-101	.337	13-56	.232	19-30	.633	2	39	41	1.6	43	0	37	26	2	8	100	3.8



#3 • JUSTIN SMITH

JUNIOR • FORWARD • 6-7 • 227 BUFFALO GROVE. ILLINOIS • STEVENSON H.S.

- IU Male Scholar Athlete of the Month (January)
- Third-year player who has started 67 career games... was 5th on the team in scoring (8.2) and third in rebounds (4.5)... tied his career-high with 24 points and added 7 boards and a career-high 3 steals against WIU... notched 18 points and 8 rebounds (5 offensive) against PSU... had 3 points and 2 boards against North Alabama.... scored a team-high 22 points, making 8 of 9 field goals, including both of his 3FG. Also had 5 boards and tied a careerhigh with 3 steals... had 14 points and 2 steals against Princeton and 3 points, 3 boards and 3 steals against Louisiana Tech... finished with 18 points and 8 boards against South Dakota State... posted another solid effort with 14 points and 5 boards against Florida State... finished with 10 points and 2 rebounds at Wisconsin... had 8 points, 4 rebounds, 3 assists and 3 steals against UConn... had his first double-double of the season and fourth of his career with 16 points and 10 boards against Nebraska... had 4 points and 6 rebounds against Notre Dame... had 6 points and 8 boards against Arkansas... had 7 points and 5 boards at Maryland... finished with 18 points, 6 rebounds and 3 steals against Northwestern... had 6 points, 3 assists and 2 steals against Ohio State... had a team-high 15 points with 7 boards at Rutgers... finished with 15 points, 7 rebounds and 2 assists at Nebraska... had 6 points, 4 boards and a steal against MSU... had 6 points and 8 rebounds against Maryland... finished with 13 points and 7 rebounds at PSU... had 5 points and 2 steals at OSU... contributed 11 points and 5 rebounds against Purdue... had 6 points and 7 boards and played lock-down defense against lowa... had 9 points and 2 rebounds at Michigan... chipped in 5 points and 5 boards with a block at Minnesota.



SINGLE-GAME **CAREER HIGHS**

POINTS - 24 (2x) last vs. W. Illinois, 11/5/19

FG MADE - 11 vs. W. Illinois, 11/5/19

3FG MADE - 3 vs. Michigan State, 3/2/19

REBOUNDS - 12

(2x) last at Northwestern, 1/23/19 ASSISTS - 3

(4x) last vs. Ohio St., 1/11/20

(2x) last at Michigan St., 2/2/19

STEALS - 3 (6x) last vs. Northwestern, 1/8/20

BLOCKS - 3

MINUTES - 41 vs. Nebraska, 12/13/19

DOUBLE-DOUBLES - 4 last vs. Nebraska, 12/13/19 16p. 10r

2019-20 GAME-BY-GAME

				Total		3-Poin	ters	Free th	rows		Rebou	nds								
Opponent	Date	gs	min	fg-fga	pct	3fg-fga	pct	ft-fta	pct	off	def	tot	avg	pf	а	t/o	blk	stl	pts	avg
WESTERN ILL.	11/05/19	*	22	11-17	.647	1-2	.500	1-3	.333	3	4	7	7.0	1	0	2	2	3	24	24.0
PORTLAND ST.	11/09/19	*	37	7-14	.500	0-2	.000	2-4	.500	5	3	8	7.5	2	0	2	0	1	16	20.0
NORTH ALA.	11/12/19	*	20	0-2	.000	0-1	.000	3-4	.750	2	0	2	5.7	1	0	1	0	1	3	14.3
TROY	11/16/19	*	22	8-9	.889	2-2	1.000	4-4	1.000	2	3	5	5.5	3	2	2	1	3	22	16.3
PRINCETON	11/20/19	*	31	6-9	.667	0-0	.000	2-2	1.000	0	3	3	5.0	2	0	0	0	2	14	15.8
LOUISIANA TECH	11/25/19	*	32	1-6	.167	0-2	.000	1-3	.333	3	0	3	4.7	1	1	2	1	3	3	13.7
SOUTH DAKOTA ST.	11/30/19	*	31	6-11	.545	1-2	.500	5-7	.714	5	3	8	5.1	2	1	3	0	1	18	14.3
FLORIDA ST.	12/03/19	*	35	4-7	.571	0-1	.000	6-9	.667	2	3	5	5.1	1	1	2	0	0	14	14.3
at Wisconsin	12/07/19	*	24	4-6	.667	0-1	.000	2-4	.500	1	- 1	2	4.8	1	1	2	0	0	10	13.8
vs UConn	12/10/19	*	36	2-7	.286	1-3	.333	3-4	.750	1	3	4	4.7	3	3	3	0	3	8	13.2
NEBRASKA	12/13/19	*	40	5-9	.556	0-2	.000	6-10	.600	3	7	10	5.2	1	2	2	1	0	16	13.5
vs Notre Dame	12/21/19	*	35	2-10	.200	0-0	.000	0-1	.000	2	4	6	5.3	3	0	1	1	1	4	12.7
ARKANSAS	12/29/19	*	24	2-4	.500	0-0	.000	2-2	1.000	2	6	8	5.5	4	0	0	0	0	6	12.2
at Maryland	01/04/20	*	30	3-7	.429	0-2	.000	1-2	.500	0	5	5	5.4	0	0	2	0	0	7	11.8
NORTHWESTERN	01/08/20	*	33	7-11	.636	1-2	.500	3-5	.600	4	2	6	5.5	2	1	5	0	3	18	12.2
OHIO ST.	01/11/20	*	30	2-11	.182	0-2	.000	2-4	.500	1	- 1	2	5.3	- 1	3	0	0	2	6	11.8
at Rutgers	01/15/20	*	36	6-10	.600	0-1	.000	3-4	.750	1	6	7	5.4	2	1	2	0	0	15	12.0
at Nebraska	01/18/20	*	33	7-12	.583	1-3	.333	0-1	.000	3	4	7	5.4	2	2	1	1	0	15	12.2
MICHIGAN ST.	01/23/20	*	34	1-4	.250	0-0	.000	4-5	.800	3	- 1	4	5.4	3	0	1	0	1	6	11.8
MARYLAND	01/26/20	*	36	3-10	.300	0-1	.000	0-0	.000	4	4	8	5.5	4	1	1	1	0	6	11.6
at Penn St.	01/29/20	*	28	6-8	.750	1-1	1.000	0-0	.000	1	6	7	5.6	4	0	3	0	0	13	11.6
at Ohio St.	02/01/20	*	28	1-4	.250	0-0	.000	3-3	1.000	0	2	2	5.4	3	1	0	0	2	5	11.3
PURDUE	02/08/20	*	25	5-8	.625	1-2	.500	0-0	.000	1	4	5	5.4	3	0	3	0	0	11	11.3
IOWA	02/13/20	*	32	1-5	.200	0-0	.000	4-6	.667	4	3	7	5.5	2	1	1	0	0	6	11.1
at Michigan	02/16/20	*	24	4-6	.667	0-0	.000	1-2	.500	1	1	2	5.3	3	1	3	0	0	9	11.0
at Minnesota	02/19/20	*	32	2-6	.333	0-1	.000	1-2	.500	0	5	5	5.3	2	1	0	1	0	5	10.8
Totals		26	790	106-213	.498	9-33	.273	59-91	.648	54	84	138	5.3	56	23	44	9	26	280	10.8

			Total		3-Point		F-Throw	s		Rebo	ounds								Scori	ing
Season	gp-gs	min/avg	fg-fga	pct	fg-fga	pct	ft-fta	pct	off	def	tot	avg	pf	fo	ast	to	blk	stl	pts	avg
2017-18	31-9	463/14.9	82-149	.550	3-10	.300	33-49	.673	43	55	98	3.2	58	1	7	34	10	7	200	6.5
2018-19	35-32	866/24.7	122-246	.496	7-32	.219	36-70	.514	61	95	156	4.5	84	1	28	65	15	22	287	8.2
2019-20	26-26	790/30.4	106-213	.498	9-33	.273	59-91	.648	54	84	138	5.3	56	0	23	44	9	26	280	10.8
TOTAL	92-67	2119/23.0	310-608	.510	19-75	.253	128-210	.610	158	234	392	4.3	198	2	58	143	34	55	767	8.3



#4 • TRAYCE JACKSON-DAVIS

FRESHMAN • FORWARD • 6-9 • 245 GREENWOOD, INDIANA • CENTER GROVE

- Named Preseason Big Ten Freshman of the Year, CBSSports.com.
- Big Ten Preseason Newcomer of the Year, ESPN.com
- Big Ten Co-Freshman of the Week (11/18)
- Indiana Challenge MVP
- Big Ten Freshman of the Week (12/2)
- Big Ten Co-Freshman of the Week (12/16)
- Big Ten Freshman of the Week (2/10)
- 10th in Big Ten in scoring (14.0) 7th in rebounding (8.0)
- 2nd in field goal percentage (60.1) 6th in blocked shots (1.9)

 Indiana Mr. Basketball and McDonald's All-American...son of and raised by Ray (former NFL player) and Karla Jackson... biological father is Dale Davis (former NBA player)... ranked No. 15 in the country by 247Sports, No. 17 by ESPN and No. 18 by Rivals.com... started opener and had 8 points, 6 boards and 4 blocks against WIU... had his first double-double with 13 points and 10 boards against PSU... added 2 blocks... finished with 20 points, 8 rebounds and 3 blocked shots against North Alabama... made 14 of 15 free throws in the game...had 17 points, 14 rebounds and 2 steals in the win over Troy. Made all 6 of his field goal attempts.... posted 11 points and 4 boards against Princeton... had his 3rd double-double with 21 points and 11 rebounds against Louisiana Tech... made 11 of 13 free throws... had his fourth double-double of the season with 19 points and 14 rebounds against South Dakota State... battled Florida State and had 15 points, 8 rebounds and 2 blocks... made 9 of 14 free throws, the third time he has made 9 or more in a game... had 9 points, 3 boards and a blocked shot at Wisconsin... finished with 8 points, 7 boards, 3 assists and 2 steals against UConn... had a career-night with 25 points, 15 boards and 3 blocked shots against Nebraska... was the 5th double-double of the season for him... had 22 points in second half and overtime... had 14 points and 7 rebounds against Notre Dame... had game-saving block with 3.7 seconds left... had 20 points and 6 rebounds against Arkansas... had 7 points, 5 boards and 3 blocked shots against Maryland... contributed a team-high 21 points with 7 boards and 2 blocks against Northwestern... had 6 points, 3 boards, 2 assists and 2 blocks against OSU... had 4 points, 6 boards and 2 blocks at Rutgers... had his 6th double-double of the year with 18 points, 13 boards and a career-high 4 assists at Nebraska... had 12 points, 4 boards and 2 assists versus Michigan State...deflected a Cassius Winston pass which ended up deciding the contest in the final seconds... had 13 points and 8 boards against Maryland... posted 14 points and 7 boards at PSU... had 7 points, 7 boards and 3 blocks at OSU... finished with 16 points, 8 boards, 4 assists and 3 blocks against Purdue... notched his 7th double-double with a 17-point, 10-board effort against lowa...added 2 assists and 2 blocks... finished with 5 points and 2 blocks at Michigan... posted the 8th double-double of his career with a career-high 27 points and 16 rebounds at Minnesota... has had 2 or more blocks in 6 straight games.



SINGLE-GAME **CAREER HIGHS**

POINTS - 27 at Minnesota, 2/19/20

FG MADE - 11 at Minnesota, 2/19/20

3FG MADE - N/A

REBOUNDS - 16 at Minnesota, 2/19/20

ASSISTS - 4

(2x) last vs. Purdue, 2/8/20

BLOCKS-4 vs. W. Illinois, 11/5/19

STEALS - 2 (4x) last vs. Notre Dame, 12/21/19

MINUTES - 36 at Nebraska, 1/18/20

DOUBLE-DOUBLES - 8 last at Minnesota, 2/19/20

2019-20 GAME-BY-GAME

				Iota		3-Point	ers	Free thr	ows		Rebou	nas								
Opponent	Date	gs	min	fg-fga	pct	3fg-fga	pct	ft-fta	pct	off	def	tot	avg	pf	а	t/o	blk	stl	pts	avg
WESTERN ILL.	11/05/19	*	22	4-5	.800	0-0	.000	0-0	.000	1	5	6	6.0	0	0	0	4	1	8	8.0
PORTLAND ST.	11/09/19	*	29	5-9	.556	0-0	.000	3-6	.500	2	8	10	8.0	2	2	1	2	0	13	10.5
NORTH ALA.	11/12/19	*	21	3-4	.750	0-0	.000	14-15	.933	2	6	8	8.0	2	0	1	3	0	20	13.7
TROY	11/16/19	*	25	6-6	1.000	0-0	.000	5-9	.556	4	10	14	9.5	3	1	2	1	2	17	14.5
PRINCETON	11/20/19	*	23	5-6	.833	0-0	.000	1-2	.500	1	3	4	8.4	4	1	0	0	0	11	13.8
LOUISIANA TECH	11/25/19	*	32	5-9	.556	0-0	.000	11-13	.846	3	8	11	8.8	2	0	1	2	1	21	15.0
SOUTH DAKOTA ST.	11/30/19	*	31	9-17	.529	0-0	.000	1-1	1.000	9	5	14	9.6	3	1	1	4	0	19	15.6
FLORIDA ST.	12/03/19	*	35	3-5	.600	0-0	.000	9-14	.643	5	3	8	9.4	2	0	2	2	2	15	15.5
at Wisconsin	12/07/19	*	26	3-6	.500	0-0	.000	3-3	1.000	1	2	3	8.7	2	0	1	1	0	9	14.8
vs UConn	12/10/19	*	28	4-8	.500	0-0	.000	0-0	.000	2	5	7	8.5	- 1	3	3	0	2	8	14.1
NEBRASKA	12/13/19	*	35	9-12	.750	0-0	.000	7-11	.636	6	9	15	9.1	0	2	1	3	1	25	15.1
vs Notre Dame	12/21/19	*	28	7-9	.778	0-0	.000	0-0	.000	1	6	7	8.9	2	1	1	2	2	14	15.0
ARKANSAS	12/29/19	*	34	8-11	.727	0-0	.000	4-9	.444	4	2	6	8.7	0	0	1	2	0	20	15.4
at Maryland	01/04/20	*	23	3-8	.375	0-0	.000	1-1	1.000	3	2	5	8.4	3	0	2	3	0	7	14.8
NORTHWESTERN	01/08/20	*	34	7-11	.636	0-0	.000	7-9	.778	4	3	7	8.3	- 1	1	2	2	1	21	15.2
OHIO ST.	01/11/20	*	28	1-3	.333	0-0	.000	4-6	.667	1	2	3	8.0	4	2	2	2	1	6	14.6
at Rutgers	01/15/20	*	19	2-6	.333	0-0	.000	0-0	.000	4	2	6	7.9	3	1	1	2	0	4	14.0
at Nebraska	01/18/20	*	36	6-7	.857	0-0	.000	6-8	.750	2	11	13	8.2	0	4	0	1	0	18	14.2
MICHIGAN ST.	01/23/20	*	31	5-12	.417	0-0	.000	2-6	.333	0	4	4	7.9	2	2	0	0	1	12	14.1
MARYLAND	01/26/20	*	20	6-10	.600	0-0	.000	1-1	1.000	- 1	7	8	8.0	3	3	2	0	0	13	14.1
at Penn St.	01/29/20	*	30	5-9	.556	0-0	.000	4-4	1.000	3	4	7	7.9	2	0	2	2	1	14	14.0
at Ohio St.	02/01/20	*	34	2-6	.333	0-0	.000	3-4	.750	2	5	7	7.9	- 1	2	2	3	0	7	13.7
PURDUE	02/08/20	*	34	4-9	.444	0-0	.000	8-10	.800	2	6	8	7.9	3	4	1	3	1	16	13.8
IOWA	02/13/20	*	34	6-12	.500	0-0	.000	5-6	.833	7	3	10	8.0	- 1	2	2	2	1	17	14.0
at Michigan	02/16/20	*	27	2-3	.667	0-0	.000	1-2	.500	1	1	2	7.7	2	1	0	2	0	5	13.6
at Minnesota	02/19/20	*	35	11-15	.733	0-0	.000	5-9	.556	4	12	16	8.0	- 1	1	2	2	0	27	14.1
Totals		26	754	131-218	.601	0-0	.000	105-149	.705	75	134	209	8.0	49	34	33	50	17	367	14.1

			Total		3-Point		F-Throw	s		Rebo	ounds								Scori	ng
Season	gp-gs	min/avg	fg-fga	pct	fg-fga	pct	ft-fta	pct	off	def	tot	avg	pf	fo	ast	to	blk	stl	pts	avg
2019-20	26-26	754/29.0	131-218	.601	0-0	.000	105-149	.705	75	134	209	8.0	49	0	34	33	50	17	367	14.1
TOTAL	26-26	754/29.0	131-218	.601	0-0	.000	105-149	.705	75	134	209	8.0	49	0	34	33	50	17	367	14.1



#10 • ROB PHINISEE

SOPHOMORE • GUARD • 6-1 • 190 LAFAYETTE, INDIANA • MCCUTCHEON

 Played in 32 games and started 29 times last year... averaged 6.8 points and had a team-high 94 assists... his 2.29 assist/turnover ratio was third highest single-season mark for IU since the 1996-97 season... had 35 steals and averaged 3.3 rebounds... missed most of October due to injury, but did play 13 minutes and had 5 points against Gannon... contributed 14 points off the bench against Western Illinois... had 7 points and 7 assists against PSU...had 13 points and 6 assists against North Alabama... did not play against Troy due to strep throat...had 2 points, 3 boards and 2 assists against Princeton... missed 4 games due to injury (ankle) and illness (strep throat)... returned to the lineup against UConn... played 13 minutes and had 6 points, 4 boards and 2 assists... contributed 16 points and 4 assists in 27 minutes against Nebraska... had 5 points and 2 boards against Arkansas... had a basket and 3 rebounds at Maryland... had 2 assists and 2 boards against Northwestern... made his first start of the season a big one... had 13 points and 4 steals against the Buckeyes... had 9 points at Rutgers... had 5 points and 4 assists at Nebraska... had 8 points and 4 assists against MSU... finished with 10 points and 7 assists against Maryland... led the team with 4 assists at Maryland... had 11 points and 3 assists at OSU... finished with 5 points and 2 assists against Purdue... had 12 points with 5 assists and 3 steals against lowa... had 4 points and 2 assists at Michigan... chipped in 6 points, 2 rebounds and 6 assists against Minnesota.



SINGLE-GAME **CAREER HIGHS**

POINTS - 17 at Illinois, 3/7/19

FG MADE - 7 at Illinois, 3/7/19

3FG MADE - 3

(5x) last vs. Ohio State, 1/11/20

REBOUNDS - 8 vs. St. Francis, 3/19/19

ASSISTS - 8

(2x) last vs. UC Davis, 11/23/18

BLOCKS - 1

(4x) last at Nebraska, 1/18/20

STEALS - 5

vs. Chicago State, 11/6/18

MINUTES - 43 vs. Wisconsin, 2/26/19

2019-20 GAME-BY-GAME

				Total		3-Poin	iters	Free th	rows		Rebou	nds								
Opponent	Date	gs	min	fg-fga	pct	3fg-fga	pct	ft-fta	pct	off	def	tot	avg	pf	а	t/o	blk	stl	pts	avg
WESTERN ILL.	11/05/19		17	6-10	.600	1-2	.500	1-2	.500	0	2	2	2.0	2	3	3	0	1	14	14.0
PORTLAND ST.	11/09/19		26	1-7	.143	0-2	.000	5-6	.833	0	1	1	1.5	5	7	3	0	2	7	10.5
NORTH ALA.	11/12/19		22	4-8	.500	2-4	.500	3-4	.750	0	2	2	1.7	2	6	2	0	0	13	11.3
PRINCETON	11/20/19		11	0-1	.000	0-0	.000	2-2	1.000	0	3	3	2.0	1	2	2	0	0	2	9.0
vs UConn	12/10/19		13	1-3	.333	0-0	.000	4-4	1.000	- 1	3	4	2.4	1	2	1	0	0	6	8.4
NEBRASKA	12/13/19		27	6-10	.600	2-4	.500	2-2	1.000	0	2	2	2.3	1	4	1	0	1	16	9.7
vs Notre Dame	12/21/19		15	0-6	.000	0-2	.000	0-0	.000	0	2	2	2.3	0	2	1	0	0	0	8.3
ARKANSAS	12/29/19		23	1-3	.333	1-2	.500	2-4	.500	0	2	2	2.3	2	1	3	0	0	5	7.9
at Maryland	01/04/20		22	1-3	.333	0-1	.000	0-0	.000	0	3	3	2.3	3	1	1	1	1	2	7.2
NORTHWESTERN	01/08/20		18	0-2	.000	0-1	.000	0-0	.000	0	2	2	2.3	4	2	3	0	1	0	6.5
OHIO ST.	01/11/20		29	5-12	.417	3-4	.750	0-2	.000	0	7	7	2.7	3	1	1	1	4	13	7.1
at Rutgers	01/15/20		31	3-11	.273	1-6	.167	2-2	1.000	0	3	3	2.8	2	1	3	0	1	9	7.3
at Nebraska	01/18/20	*	24	2-7	.286	1-5	.200	0-0	.000	0	- 1	1	2.6	4	4	4	1	1	5	7.1
MICHIGAN ST.	01/23/20	*	27	3-8	.375	1-4	.250	1-2	.500	0	1	1	2.5	2	4	3	0	1	8	7.1
MARYLAND	01/26/20	*	26	4-6	.667	2-2	1.000	0-1	.000	0	2	2	2.5	3	7	2	1	0	10	7.3
at Penn St.	01/29/20	*	24	0-6	.000	0-1	.000	0-0	.000	0	2	2	2.4	1	4	2	0	0	0	6.9
at Ohio St.	02/01/20	*	27	4-7	.571	2-3	.667	1-2	.500	0	2	2	2.4	0	3	2	1	0	11	7.1
PURDUE	02/08/20	*	28	2-4	.500	1-2	.500	0-0	.000	1	0	1	2.3	2	2	1	0	1	5	7.0
IOWA	02/13/20	*	26	4-9	.444	2-3	.667	2-2	1.000	0	2	2	2.3	4	5	5	0	3	12	7.3
at Michigan	02/16/20	*	21	2-7	.286	0-2	.000	0-1	.000	0	0	0	2.2	1	2	0	0	0	4	7.1
at Minnesota	02/19/20	*	24	2-4	.500	0-1	.000	2-2	1.000	0	2	2	2.2	4	6	3	0	2	6	7.0
Totals		11	481	51-134	.381	19-51	.373	27-38	.711	2	44	46	2.2	47	69	46	5	19	148	7.0

			Total		3-Point	:	F-Throw	s		Rebo	ounds								Scori	ng
Season	gp-gs	min/avg	fg-fga	pct	fg-fga	pct	ft-fta	pct	off	def	tot	avg	pf	fo	ast	to	blk	stl	pts	avg
2018-19	32-29	874/27.3	78-216	.361	27-87	.310	35-53	.660	12	92	104	3.3	67	1	94	41	4	35	218	6.8
2019-20	21-11	481/22.9	51-134	.381	19-51	.373	27-38	.711	2	44	46	2.2	47	1	69	46	5	19	148	7.0
TOTAL	53-40	1355/25.6	129-350	.369	46-138	.333	62-91	.681	14	136	150	2.8	114	2	163	87	9	54	366	6.9



#11 • DEVONTE GREEN

SENIOR • GUARD • 6-3 • 185 NORTH BABYLON, NEW YORK • LONG ISLAND LUTHERAN H.S.

Team Captain

GAME NOTES

- 7th in B1G in 3FG Made per game (2.0)
- Brother of NBA Champion and current Los Angeles Laker Danny Green... Has started 30 times in 112 career games... last year he played in 28 games and started 9 times... 3rd on the team in scoring at 9.4 points... led the team in 3FG% at 41.0... had 85 assists (3.1)... second on the team with 38 steals... averaged 15.4 points in last 7 games of season... missed all of preseason and first 3 regular season games due to injured hamstring... made his season debut against Troy and had 6 points, 4 assists and 2 steals in 20 minutes... came off the bench with 16 points and 4 assists against Princeton... posted 16 points, 2 assists and 2 rebounds against Louisiana Tech... scored 15 in first half... had 11 points and 3 assists against South Dakota State... scored a career-high 30 points, making 5 of 7 3FG against Florida State... Green's 30 points were the most off the bench for a Hoosier since Matt Roth had 29 against Ohio State in 2009... had 6 boards, 3 assists and 2 steals... chipped in 10 points, 4 rebounds and 3 assists at Wisconsin... made his first start of the season and had 6 points, 3 rebounds and 2 steals, including the game clincher with 2.5 seconds left... had 5 points in 14 minutes against Nebraska... had 11 points and 2 assists against Notre Dame... posted 14 points against Arkansas... led the Hoosiers with 18 points and 2 assists at Maryland... finished with a team-high 19 points off the bench against Ohio State... also added 5 rebounds... chipped in 3 points, 4 boards and 4 assists at Nebraska... had 2 points against Michigan State... posted 16 points, 5 boards and 3 assists against Maryland... had 4 points, 3 boards and 3 assists at PSU... had 13 points at OSU... had 3 points and 4 rebounds against Purdue... set his Big Ten career-high with 27 points against lowa... hit his first 4 triples and made 7 of 11 for the game... made 6 of 7 from the line... added 2 assists and 2 steals... had 3 points and 4 boards at Michigan... came off the bench to add 11 points and 2 assists at Minnesota.



SINGLE-GAME **CAREER HIGHS**

POINTS - 30 vs. Florida State, 12/3/19

FG MADE - 10 vs. Florida State, 12/3/19

3FG MADE - 8 vs. Ohio State (B1G Tourn.),

REBOUNDS - 11 vs. Arkansas (NIT), 3/23/19

ASSISTS - 7 vs. Minnesota. 2/9/18

BLOCKS - 3 vs. Purdue, 2/19/19

STEALS - 5 vs. Northwestern, 1/14/18

MINUTES - 45 vs. Penn State, 2/1/17

DOUBLE-DOUBLES - 2 last vs. Arkansas (NIT), 3/23/19

2019-20 GAME-BY-GAME

				Total		3-Point	ers	Free th	rows		Rebou	nds								
Opponent	Date	gs	min	fg-fga	pct	3fg-fga	pct	ft-fta	pct	off	def	tot	avg	pf	а	t/o	blk	stl	pts	avg
TROY	11/16/19		20	2-8	.250	1-6	.167	1-2	.500	0	0	0	0.0	2	4	1	0	2	6	6.0
PRINCETON	11/20/19		26	5-8	.625	2-3	.667	4-6	.667	0	1	1	0.5	- 1	4	1	0	1	16	11.0
LOUISIANA TECH	11/25/19		26	6-11	.545	3-5	.600	1-2	.500	0	2	2	1.0	0	2	4	0	1	16	12.7
SOUTH DAKOTA ST.	11/30/19		24	4-8	.500	3-6	.500	0-0	.000	0	2	2	1.3	0	3	4	1	1	11	12.3
FLORIDA ST.	12/03/19		29	10-15	.667	5-7	.714	5-7	.714	0	6	6	2.2	2	3	4	0	2	30	15.8
at Wisconsin	12/07/19		22	3-8	.375	1-2	.500	3-4	.750	3	1	4	2.5	1	3	1	0	1	10	14.8
vs UConn	12/10/19	*	29	2-10	.200	1-6	.167	1-3	.333	0	3	3	2.6	2	1	2	0	3	6	13.6
NEBRASKA	12/13/19	*	14	2-7	.286	1-5	.200	0-0	.000	0	1	1	2.4	1	1	2	0	1	5	12.5
vs Notre Dame	12/21/19	*	30	5-11	.455	1-5	.200	0-0	.000	0	0	0	2.1	0	2	0	- 1	1	11	12.3
ARKANSAS	12/29/19	*	30	5-16	.313	4-12	.333	0-0	.000	0	1	- 1	2.0	1	3	3	0	1	14	12.5
at Maryland	01/04/20	*	22	6-13	.462	3-7	.429	3-3	1.000	0	3	3	2.1	1	2	1	0	1	18	13.0
NORTHWESTERN	01/08/20	*	20	0-6	.000	0-2	.000	1-2	.500	0	6	6	2.4	1	2	0	1	0	1	12.0
OHIO ST.	01/11/20		30	5-8	.625	2-3	.667	7-11	.636	1	4	5	2.6	0	1	0	0	0	19	12.5
at Rutgers	01/15/20		16	0-4	.000	0-3	.000	0-0	.000	0	0	0	2.4	1	0	2	0	0	0	11.6
at Nebraska	01/18/20		14	1-6	.167	1-4	.250	0-0	.000	0	4	4	2.5	2	4	2	- 1	0	3	11.1
MICHIGAN ST.	01/23/20		13	1-5	.200	0-3	.000	0-0	.000	0	1	1	2.4	1	1	3	0	0	2	10.5
MARYLAND	01/26/20		22	5-10	.500	2-6	.333	4-4	1.000	0	5	5	2.6	1	3	0	0	0	16	10.8
at Penn St.	01/29/20		22	2-10	.200	0-3	.000	0-0	.000	0	3	3	2.6	2	3	2	0	0	4	10.4
at Ohio St.	02/01/20		18	4-8	.500	3-4	.750	2-2	1.000	1	1	2	2.6	0	0	2	0	0	13	10.6
PURDUE	02/08/20		20	1-7	.143	1-4	.250	0-0	.000	0	4	4	2.7	3	1	1	1	0	3	10.2
IOWA	02/13/20		25	7-15	.467	7-11	.636	6-7	.857	1	3	4	2.7	0	2	3	0	2	27	11.0
at Michigan	02/16/20		21	1-7	.143	1-3	.333	0-0	.000	1	3	4	2.8	0	1	1	0	1	3	10.6
at Minnesota	02/19/20		24	3-9	.333	3-7	.429	2-2	1.000	0	2	2	2.7	2	2	3	0	0	11	10.7
Totals		6	517	80-210	.381	45-117	.385	40-55	.727	7	56	63	2.7	24	48	42	5	18	245	10.7

			Total		3-Point		F-Throw	rs		Rebo	ounds								Scor	ing
Season	gp-gs	min/avg	fg-fga	pct	fg-fga	pct	ft-fta	pct	off	def	tot	avg	pf	fo	ast	to	blk	stl	pts	avg
2016-17	32-3	485/15.2	47-106	.443	24-55	.436	24-34	.706	9	48	57	1.8	24	0	34	40	6	22	142	4.4
2017-18	31-12	697/22.5	80-220	.364	33-98	.337	43-61	.705	9	51	60	1.9	33	0	76	59	6	32	236	7.6
2018-19	28-9	706/25.2	88-219	.402	48-117	.410	39-53	.736	6	90	96	3.4	39	0	85	63	13	38	263	9.4
2019-20	23-6	517/22.5	80-210	.381	45-117	.385	40-55	.727	7	56	63	2.7	24	0	48	42	5	18	245	10.7
TOTAL	114-30	2405/21.1	295-755	.391	150-387	.388	146-203	.719	31	245	276	2.4	120	0	243	204	30	110	886	7.8



#20 • DE'RON DAVIS

SENIOR • FORWARD • 6-10 • 255 PARK HILL, COLORADO • OVERLAND H.S.

· Has made 22 starts in three seasons... last year he played in 30 games and made three starts... averaged 5.4 points and 2.5 rebounds... finished the season ranked 7th all-time at IU by making 55.7% of his field goal attempts... had 6 points in 14 minutes against Gannon... had 2 points and 2 boards against Western Illinois... came off the bench and had 6 points and 2 rebounds against UNA... contributed 2 points, 4 boards, 3 assists and 2 steals against Troy... missed Princeton game with sore back... had 2 points and 2 boards against South Dakota State... had a rebound at Wisconsin... had 4 points against UConn... had a basket in 7 minutes against Nebraska... came off the bench and had 6 points and 3 rebounds at Maryland... had 2 points, 3 boards and a steal against OSU... made both of his field goals and added 3 boards at Nebraska... had a bucket, a boards and an assist against MSU... made both field goal attempts and had 3 assists against Maryland... notched 6 points and 5 boards at PSU... had a bucket at OSU... had 5 points, 2 boards, an assist and a block against lowa... tied an IU record by making all 9 of his field goal attempts at Michigan... matched mark set by Will Sheehey in 2013 at Purdue... finished with a career-high 18 points and added 2 boards... had 3 points at Minnesota.



SINGLE-GAME **CAREER HIGHS**

POINTS - 18 at Michigan, 2/16/20

FG MADE - 9 at Michigan, 2/16/20

3FG MADE - N/A

REBOUNDS - 8

(2x) - last vs. Penn State, 2/1/17

ASSISTS - 7 vs. lowa, 2/7/19

BLOCKS-4

vs. Iowa, 12/4/17

STEALS - 2 (7x) last vs. Troy, 11/16/19

MINUTES - 29

vs. Howard, 11/12/17

2019-20 GAME-BY-GAME

			Tot	al	3-Poin	ters	Free th	rows		Rebou	nds	1							
Opponent	Date	gs min	fg-fga	pct	3fg-fga	pct	ft-fta	pct	off	def	tot	avg	pf	а	t/o	blk	stl	pts	avg
WESTERN ILL.	11/05/19	8	0-2	.000	0-0	.000	2-4	.500	2	0	2	2.0	1	1	0	0	0	2	2.0
PORTLAND ST.	11/09/19	4	0-0	.000	0-0	.000	0-0	.000	0	0	0	1.0	2	0	1	1	0	0	1.0
NORTH ALA.	11/12/19	13	1-2	.500	0-0	.000	4-6	.667	0	2	2	1.3	2	0	2	0	1	6	2.7
TROY	11/16/19	17	0-4	.000	0-0	.000	2-3	.667	2	2	4	2.0	2	3	1	1	2	2	2.5
LOUISIANA TECH	11/25/19	4	0-0	.000	0-0	.000	0-0	.000	0	0	0	1.6	1	0	0	0	0	0	2.0
SOUTH DAKOTA ST.	11/30/19	7	1-3	.333	0-0	.000	0-2	.000	1	1	2	1.7	0	0	0	0	1	2	2.0
FLORIDA ST.	12/03/19	1	0-0	.000	0-0	.000	0-0	.000	0	0	0	1.4	2	0	1	0	0	0	1.7
at Wisconsin	12/07/19	4	0-1	.000	0-0	.000	0-4	.000	1	0	1	1.4	1	0	0	0	0	0	1.5
vs UConn	12/10/19	9	2-6	.333	0-0	.000	0-0	.000	1	0	1	1.3	0	0	1	0	0	4	1.8
NEBRASKA	12/13/19	7	1-1	1.000	0-0	.000	0-0	.000	0	0	0	1.2	1	0	0	0	1	2	1.8
vs Notre Dame	12/21/19	1	0-0	.000	0-0	.000	0-0	.000	0	0	0	1.1	2	0	1	0	0	0	1.6
ARKANSAS	12/29/19	2	0-1	.000	0-0	.000	0-0	.000	0	0	0	1.0	2	1	1	0	0	0	1.5
at Maryland	01/04/20	17	2-6	.333	0-0	.000	2-4	.500	0	3	3	1.2	0	0	0	1	1	6	1.8
NORTHWESTERN	01/08/20	2	0-0	.000	0-0	.000	0-1	.000	1	0	1	1.1	1	0	0	0	0	0	1.7
OHIO ST.	01/11/20	11	1-3	.333	0-0	.000	0-0	.000	0	3	3	1.3	1	0	2	0	1	2	1.7
at Rutgers	01/15/20	4	0-0	.000	0-0	.000	0-0	.000	0	1	1	1.3	0	0	0	0	0	0	1.6
at Nebraska	01/18/20	6	2-2	1.000	0-0	.000	0-0	.000	0	3	3	1.4	0	0	0	0	0	4	1.8
MICHIGAN ST.	01/23/20	9	1-1	1.000	0-0	.000	0-2	.000	1	0	1	1.3	0	1	0	0	0	2	1.8
MARYLAND	01/26/20	13	2-2	1.000	0-0	.000	0-0	.000	1	0	1	1.3	3	3	0	0	0	4	1.9
at Penn St.	01/29/20	18	2-7	.286	0-0	.000	2-2	1.000	2	3	5	1.5	4	1	1	0	0	6	2.1
at Ohio St.	02/01/20	9	1-1	1.000	0-0	.000	0-0	.000	0	0	0	1.4	3	0	3	0	0	2	2.1
PURDUE	02/08/20	4	0-0	.000	0-0	.000	0-0	.000	1	0	1	1.4	0	0	0	0	0	0	2.0
IOWA	02/13/20	10	2-3	.667	0-0	.000	1-2	.500	1	1	2	1.4	3	1	0	1	0	5	2.1
at Michigan	02/16/20	19	9-9	1.000	0-0	.000	0-0	.000	1	1	2	1.5	4	0	1	0	0	18	2.8
at Minnesota	02/19/20	10	1-3	.333	0-1	.000	1-1	1.000	0	1	1	1.4	1	0	1	0	1	3	2.8
Totals		0 209	28-57	.491	0-1	.000	14-31	.452	15	21	36	1.4	36	11	16	4	8	70	2.8

			Total		3-Point		F-Throw	s		Rebo	unds								Scori	ng
Season	gp-gs	min/avg	fg-fga	pct	fg-fga	pct	ft-fta	pct	off	def	tot	avg	pf	fo	ast	to	blk	stl	pts	avg
2016-17	34-4	471/13.9	66-136	.485	0-0	.000	68-90	.756	53	53	106	3.1	82	4	31	41	24	14	200	5.9
2017-18	15-15	282/18.8	56-91	.615	0-0	.000	32-64	.500	27	37	64	4.3	37	1	16	12	22	12	144	9.6
2018-19	30-3	407/13.6	60-100	.600	0-0	.000	41-71	.577	25	51	76	2.5	62	0	27	30	18	13	161	5.4
2019-20	25-0	209/8.4	28-57	.491	0-1	.000	14-31	.452	15	21	36	1.4	36	0	11	16	4	8	70	2.8
TOTAL	104-22	1369/13.2	210-384	.547	0-1	.000	155-256	.605	120	162	282	2.7	217	5	85	99	68	47	575	5.5



#21 • JEROME HUNTER

REDSHIRT FRESHMAN • FORWARD • 6-7 • 270 PICKERINGTON, OHIO • PICKERINGTON NORTH

· Sat out last season as a medical redshirt after lower leg surgery... did not participate in basketball activities from November, 2018 to July, 2019... Hunter was ranked #46 by 247Sports and #49 by Rivals for the Class of 2018... averaged 4.5 points in preseason play... had 7 points and 2 steals against Marquette... had his first career appearance as a Hoosier and had 7 points and 3 rebounds... had 9 points and 3 rebounds off the bench against PSU... had 2 3FG... posted 12 points and 2 steals against North Alabama... had 4 points and 3 rebounds against Troy... had 2 points against Princeton... notched 3 points and 2 boards against Louisiana Tech... had 2 points, 3 rebounds, 2 assists and a blocked shot at Wisconsin... had a basket, a rebound and a steal against UConn... had 2 points and 3 rebounds in 10 minutes against Nebraska... scored a basket against Notre Dame... did not play against Arkansas due to a thigh bruise... played 3 minutes at Maryland... had a 3-pointer against Northwestern... made 5 free throws in a season-high 19 minutes against Ohio State... had 2 points and 3 rebounds at Rutgers... hit 2 3FG at Nebraska... had 2 rebounds and made 2 FT's with .6 seconds left against MSU... tied his season-high with 12 points against Maryland... hit career-best 3 3FG and 4 rebounds against the Terps... missed PSU game after becoming ill following warmups... had 9 points and 4 rebounds at OSU... finished with 10 points, 3 rebounds and 2 assists against Purdue... had 3 points and 4 boards against lowa... had 3 points and 5 rebounds at Michigan... had a key blocked shot that sparked IU coming back from a 10-point first half deficit against Minnesota



SINGLE-GAME **CAREER HIGHS**

POINTS - 12 (2x) last vs. Maryland, 1/26/20

FG MADE - 4 (2x) last vs. Maryland, 1/26/20

3FG MADE - 3 vs. Maryland, 1/26/20

REBOUNDS - 5 (at Michigan, 2/16/20

ASSISTS - 2 vs. Wisconsin, 12/7/19

BLOCKS - 1 (3x) last vs. Wisconsin, 12/7/19

STEALS - 2 vs. N. Alabama, 11/12/19

MINUTES - 28 at Ohio State, 2/1/20

2019-20 GAME-BY-GAME

			Tota	1	3-Poin	ters	Free th	rows		Rebou	nds								
Opponent	Date	gs min	fg-fga	pct	3fg-fga	pct	ft-fta	pct	off	def	tot	avg	pf	а	t/o	blk	stl	pts	avg
WESTERN ILL.	11/05/19	16	2-5	.400	0-1	.000	3-4	.750	2	1	3	3.0	1	0	1	0	1	7	7.0
PORTLAND ST.	11/09/19	15	3-6	.500	2-4	.500	1-2	.500	1	2	3	3.0	2	0	0	0	0	9	8.0
NORTH ALA.	11/12/19	19	4-9	.444	1-4	.250	3-4	.750	0	1	1	2.3	1	0	0	1	2	12	9.3
TROY	11/16/19	15	2-7	.286	0-3	.000	0-0	.000	2	1	3	2.5	5	1	1	0	1	4	8.0
PRINCETON	11/20/19	10	0-1	.000	0-1	.000	2-2	1.000	0	1	1	2.2	0	0	0	1	0	2	6.8
LOUISIANA TECH	11/25/19	10	0-2	.000	0-2	.000	3-4	.750	0	2	2	2.2	0	0	1	0	0	3	6.2
SOUTH DAKOTA ST.	11/30/19	13	0-2	.000	0-1	.000	0-0	.000	0	2	2	2.1	3	0	2	0	0	0	5.3
FLORIDA ST.	12/03/19	7	0-0	.000	0-0	.000	0-0	.000	0	2	2	2.1	2	0	2	0	0	0	4.6
at Wisconsin	12/07/19	14	1-3	.333	0-2	.000	0-0	.000	1	2	3	2.2	2	2	2	1	0	2	4.3
vs UConn	12/10/19	11	1-2	.500	0-1	.000	0-0	.000	0	1	1	2.1	1	0	0	1	1	2	4.1
NEBRASKA	12/13/19	10	1-3	.333	0-1	.000	0-1	.000	2	1	3	2.2	0	0	0	0	0	2	3.9
vs Notre Dame	12/21/19	10	1-3	.333	0-2	.000	0-0	.000	0	1	1	2.1	0	0	1	0	0	2	3.8
at Maryland	01/04/20	3	0-2	.000	0-1	.000	0-0	.000	0	0	0	1.9	1	0	0	0	0	0	3.5
NORTHWESTERN	01/08/20	9	1-4	.250	1-2	.500	0-0	.000	0	1	1	1.9	1	0	0	0	0	3	3.4
OHIO ST.	01/11/20	19	0-1	.000	0-1	.000	5-6	.833	0	1	1	1.8	1	1	0	0	0	5	3.5
at Rutgers	01/15/20	20	1-5	.200	0-2	.000	0-0	.000	- 1	2	3	1.9	2	0	3	0	1	2	3.4
at Nebraska	01/18/20	7	2-3	.667	2-3	.667	0-0	.000	0	0	0	1.8	2	0	1	0	0	6	3.6
MICHIGAN ST.	01/23/20	8	0-0	.000	0-0	.000	2-2	1.000	0	2	2	1.8	0	0	0	0	0	2	3.5
MARYLAND	01/26/20	27	4-7	.571	3-6	.500	1-2	.500	1	3	4	1.9	0	1	1	0	0	12	3.9
at Ohio St.	02/01/20	28	3-8	.375	2-4	.500	1-1	1.000	- 1	3	4	2.0	0	0	1	0	0	9	4.2
PURDUE	02/08/20	24	3-8	.375	2-6	.333	2-2	1.000	0	3	3	2.0	3	2	2	0	0	10	4.5
IOWA	02/13/20	8	1-2	.500	1-2	.500	0-0	.000	0	4	4	2.1	3	0	1	0	0	3	4.4
at Michigan	02/16/20	21	1-4	.250	0-2	.000	1-2	.500	3	2	5	2.3	1	0	1	0	0	3	4.3
at Minnesota	02/19/20	11	0-1	.000	0-0	.000	0-0	.000	0	0	0	2.2	2	0	0	1	0	0	4.2
Totals		0 335	31-88	.352	14-51	.275	24-32	.750	14	38	52	2.2	33	7	20	5	6	100	4.2

			Total		3-Point		F-Throw	/S		Rebo	unds								Scori	ng
Season	gp-gs	min/avg	fg-fga	pct	fg-fga	pct	ft-fta	pct	off	def	tot	avg	pf	fo	ast	to	blk	stl	pts	avg
2019-20	24-0	335/14.0	31-88	.352	14-51	.275	24-32	.750	14	38	52	2.2	33	1	7	20	5	6	100	4.2
TOTAL	24-0	335/14.0	31-88	.352	14-51	.275	24-32	.750	14	38	52	2.2	33	1	7	20	5	6	100	4.2



#23 • DAMEZI ANDERSON

SOPHOMORE • FORWARD • 6-7 • 225 **SOUTH BEND, INDIANA • RILEY**

· Second-year player who appeared in 21 games and averaged 1.5 points and 1.1 rebounds... started both preseason games... had 10 points, 3 boards and 4 assists against Gannon... had 2 points, 2 rebounds and a career-high 3 assists against WIU... Did not play against PSU as a precautionary measure due to a leg injury... had a career-high 10 points with 2 rebounds against North Alabama... made 2 of 3 3FG... bettered his career-high with 14 points and 6 rebounds in 16 minutes of action against Troy... had 2 assists against Princeton... had 5 points against Louisiana Tech and South Dakota State... hit a key 3FG and added an assist and a block against FSU... had 5 points, 4 rebounds and 2 assists at Wisconsin... had a basket, a rebound and a steal against UConn... key contributor with 5 points and 6 boards against Nebraska... had a key overtime steal... had 5 rebounds against Arkansas... had 2 rebounds and 2 assists at Maryland... did not play against Ohio State (illness)... played 4 minutes against Maryland...played 15 minutes against PSU and had 4 rebounds...saw 2 minutes of action at Michigan.



SINGLE-GAME **CAREER HIGHS**

POINTS - 14 vs. Troy, 11/16/19

FG MADE - 6 vs. Troy, 11/16/19

3FG MADE - 3 vs. Jacksonville, 12/22/18

REBOUNDS - 6 (2x) last vs. Nebraska, 12/13/19

ASSISTS - 3 vs. W. Illinois, 11/5/19

BLOCKS - 1

(2x) last vs. Arkansas, 12/29/19

STEALS - 1

(5x) last vs. Arkansas, 12/29/19

MINUTES - 26 at Arkansas, 11/18/18

2019-20 GAME-BY-GAME

				Tota	1	3-Point	ers	Free th	rows		Rebou	nds								
Opponent	Date	gs	min	fg-fga	pct	3fg-fga	pct	ft-fta	pct	off	def	tot	avg	pf	а	t/o	blk	stl	pts	avg
WESTERN ILL.	11/05/19		19	1-2	.500	0-1	.000	0-0	.000	1	1	2	2.0	3	3	2	0	0	2	2.0
NORTH ALA.	11/12/19		19	4-5	.800	2-3	.667	0-0	.000	1	2	3	2.5	3	2	1	0	0	10	6.0
TROY	11/16/19		16	6-9	.667	2-4	.500	0-0	.000	2	4	6	3.7	- 1	0	1	0	0	14	8.7
PRINCETON	11/20/19		9	0-3	.000	0-2	.000	0-0	.000	0	1	1	3.0	1	2	0	0	0	0	6.5
LOUISIANA TECH	11/25/19		6	1-2	.500	1-2	.500	2-2	1.000	0	1	1	2.6	- 1	0	0	0	0	5	6.2
SOUTH DAKOTA ST.	11/30/19		15	1-3	.333	1-3	.333	2-2	1.000	0	3	3	2.7	2	2	1	0	0	5	6.0
FLORIDA ST.	12/03/19		21	1-3	.333	1-2	.500	0-0	.000	0	0	0	2.3	2	1	2	- 1	0	3	5.6
at Wisconsin	12/07/19		20	2-7	.286	1-3	.333	0-0	.000	1	3	4	2.5	2	2	0	1	1	5	5.5
vs UConn	12/10/19		13	1-2	.500	0-1	.000	0-0	.000	0	1	1	2.3	- 1	2	1	0	1	2	5.1
NEBRASKA	12/13/19		16	0-4	.000	0-3	.000	5-6	.833	2	4	6	2.7	2	0	1	0	1	5	5.1
vs Notre Dame	12/21/19		4	0-1	.000	0-1	.000	0-0	.000	0	0	0	2.5	0	0	1	0	0	0	4.6
ARKANSAS	12/29/19		21	0-3	.000	0-2	.000	0-0	.000	3	2	5	2.7	2	- 1	1	1	1	0	4.3
at Maryland	01/04/20		16	0-1	.000	0-1	.000	0-0	.000	1	1	2	2.6	2	2	1	0	0	0	3.9
NORTHWESTERN	01/08/20		2	0-1	.000	0-1	.000	0-0	.000	0	0	0	2.4	0	0	0	0	0	0	3.6
at Rutgers	01/15/20		3	0-4	.000	0-4	.000	0-0	.000	0	1	1	2.3	- 1	0	0	0	0	0	3.4
MARYLAND	01/26/20		4	0-0	.000	0-0	.000	0-0	.000	0	0	0	2.2	0	0	0	0	0	0	3.2
at Penn St.	01/29/20		16	0-3	.000	0-2	.000	0-0	.000	0	4	4	2.3	- 1	0	1	0	0	0	3.0
at Michigan	02/16/20		2	0-1	.000	0-0	.000	0-0	.000	0	0	0	2.2	0	0	0	0	0	0	2.8
Totals		0	222	17-54	.315	8-35	.229	9-10	.900	11	28	39	2.2	24	17	13	3	4	51	2.8

			Total		3-Point	3-Point		s		Rebo	unds								Scori	ng
Season	gp-gs	min/avg	fg-fga	pct	fg-fga	pct	ft-fta	pct	off	def	tot	avg	pf	fo	ast	to	blk	stl	pts	avg
2018-19	21-0	201/9.6	12-43	.279	7-30	.233	0-1	.000	3	21	24	1.1	17	0	8	11	0	3	31	1.5
2019-20	18-0	222/12.3	17-54	.315	8-35	.229	9-10	.900	11	28	39	2.2	24	0	17	13	3	4	51	2.8
TOTAL	39-0	423/10.8	29-97	.299	15-65	.231	9-11	.818	14	49	63	1.6	41	0	25	24	3	7	82	2.1



#25 • RACE THOMPSON

REDSHIRT SOPHOMORE • FORWARD • 6-8 • 235 PLYMOUTH, MINNESOTA • ARMSTRONG

· Third-year member of the program who has battled injuries throughout his career.... saw action in nine games last season... solid preseason averaging 5.5 points, 4.0 rebounds, 1.5 blocks, assists and steals... had 10 points against Gannon... had 4 points and 6 rebounds off the bench against WIU... had a career-high 10 points and 9 rebounds against Portland State... had 5 points, 4 rebounds and a career-high 3 blocked shots against North Alabama... another outstanding performance off the bench with 7 points and 6 rebounds against Troy... chipped in 5 points, 5 boards, 2 assists and 2 steals... had 6 points and 2 rebounds against Louisiana Tech... had 3 boards against FSU... finished with 4 points and 4 rebounds at Wisconsin... played 4 minutes against UConn... had 3 points, 4 boards and a block against Nebraska... had 3 rebounds and an assist against Notre Dame... posted 4 points and 3 rebounds against Arkansas... finished with 3 points and 3 rebounds at Maryland... had 2 boards against Northwestern... had a 3-pointer and 2 boards against Ohio State... had a rebound in 6 minutes at Rutgers... contributed 3 boards and a blocked shot at Nebraska... key contributor off the bench with 4 points and 4 boards against MSU before leaving the game at end of first half with tightness in his back after a hard fall... missed 3 games... saw brief action against Purdue... played a career-high 25 minutes and tied his career-best with 10 points against lowa... had 4 boards and a career-high 4 steals. .. played a career-high 25 minutes and finished with 9 points and a career-high 10 boards against Minnesota... also added a steal and a block.



SINGLE-GAME **CAREER HIGHS**

POINTS - 10 (2x) vs. lowa, 2/13/20

FG MADE - 4 vs. lowa, 2/13/20

3FG MADE - 1 (3x) last vs. Ohio Staet, 1/11/20

REBOUNDS - 10 at Minnesota, 2/19/20

ASSISTS -2 vs. Princeton, 11/20/19

BLOCKS - 3 vs. N. Alabama, 11/12/19

STEALS - 4 vs. lowa, 2/13/20

MINUTES - 25 at Minnesota, 2/19/20

2019-20 GAME-BY-GAME

				Tot	al	3-Poin	ters	Free th	rows		Rebou	nds	1							
Opponent	Date	gs	min	fg-fga	pct	3fg-fga	pct	ft-fta	pct	off	def	tot	avg	pf	а	t/o	blk	stl	pts	avg
WESTERN ILL.	11/05/19		15	1-2	.500	0-0	.000	2-2	1.000	1	5	6	6.0	1	0	0	0	0	4	4.0
PORTLAND ST.	11/09/19		16	3-4	.750	0-0	.000	4-4	1.000	5	4	9	7.5	3	0	0	1	0	10	7.0
NORTH ALA.	11/12/19		18	1-2	.500	0-0	.000	3-4	.750	2	2	4	6.3	1	1	0	3	2	5	6.3
TROY	11/16/19		16	2-3	.667	0-1	.000	3-3	1.000	2	4	6	6.3	1	1	0	1	1	7	6.5
PRINCETON	11/20/19		23	2-5	.400	0-1	.000	1-1	1.000	1	4	5	6.0	1	2	1	0	2	5	6.2
LOUISIANA TECH	11/25/19		11	2-2	1.000	1-1	1.000	1-2	.500	0	2	2	5.3	2	0	1	0	0	6	6.2
SOUTH DAKOTA ST.	11/30/19		10	0-0	.000	0-0	.000	0-2	.000	1	2	3	5.0	0	0	0	0	0	0	5.3
FLORIDA ST.	12/03/19		9	0-0	.000	0-0	.000	0-0	.000	0	3	3	4.8	2	0	0	0	0	0	4.6
at Wisconsin	12/07/19		17	2-3	.667	0-0	.000	0-1	.000	1	3	4	4.7	2	0	1	0	0	4	4.6
vs UConn	12/10/19		4	0-0	.000	0-0	.000	0-0	.000	0	0	0	4.2	2	0	0	0	0	0	4.1
NEBRASKA	12/13/19		9	1-4	.250	0-1	.000	1-2	.500	2	2	4	4.2	1	0	0	1	0	3	4.0
vs Notre Dame	12/21/19		4	0-0	.000	0-0	.000	0-0	.000	2	1	3	4.1	0	1	1	0	0	0	3.7
ARKANSAS	12/29/19		12	2-3	.667	0-1	.000	0-0	.000	0	3	3	4.0	1	1	1	0	1	4	3.7
at Maryland	01/04/20		12	1-3	.333	1-1	1.000	0-0	.000	2	1	3	3.9	1	0	2	1	0	3	3.6
NORTHWESTERN	01/08/20		8	0-2	.000	0-0	.000	0-0	.000	1	1	2	3.8	1	0	0	0	1	0	3.4
OHIO ST.	01/11/20		5	1-1	1.000	1-1	1.000	0-0	.000	0	2	2	3.7	1	0	0	1	0	3	3.4
at Rutgers	01/15/20		6	0-0	.000	0-0	.000	0-0	.000	0	1	1	3.5	2	0	0	0	0	0	3.2
at Nebraska	01/18/20		8	0-2	.000	0-1	.000	0-0	.000	1	2	3	3.5	0	0	0	1	0	0	3.0
MICHIGAN ST.	01/23/20		11	2-2	1.000	0-0	.000	0-0	.000	1	3	4	3.5	1	1	0	2	2	4	3.1
PURDUE	02/08/20		8	0-1	.000	0-1	.000	0-0	.000	1	0	1	3.4	0	1	0	0	0	0	2.9
IOWA	02/13/20		24	4-6	.667	0-0	.000	2-5	.400	0	4	4	3.4	2	0	2	2	4	10	3.2
at Michigan	02/16/20		11	0-3	.000	0-1	.000	0-0	.000	0	1	1	3.3	2	0	0	0	0	0	3.1
at Minnesota	02/19/20		25	3-6	.500	0-0	.000	3-3	1.000	2	8	10	3.6	1	1	0	1	1	9	3.3
Totals		0	282	27-54	.500	3-10	.300	20-29	.690	25	58	83	3.6	28	9	9	14	14	77	3.3

			Total		3-Point		F-Throw	s		Rebo	ounds								Scori	ng
Season	gp-gs	min/avg	fg-fga	pct	fg-fga	pct	ft-fta	pct	off	def	tot	avg	pf	fo	ast	to	blk	stl	pts	avg
2018-19	9-0	63/7.0	2-5	.400	0-3	.000	2-4	.500	5	14	19	2.1	4	0	1	0	3	3	6	0.7
2019-20	23-0	282/12.3	27-54	.500	3-10	.300	20-29	.690	25	58	83	3.6	28	0	9	9	14	14	77	3.3
TOTAL	32-0	345/10.8	29-59	.492	3-13	.231	22-33	.667	30	72	102	3.2	32	0	10	9	17	17	83	2.6

GAME NOTES

#50 • JOEY BRUNK

REDSHIRT JUNIOR • FORWARD • 6-11 • 245 INDIANAPOLIS, INDIANA • SOUTHPORT

• Transfer from Butler... has two years of eligibility... averaged 7.6 points and 3.9 rebounds and shot 61.7% from the field last season averaging 18+ minutes per game... averaged 8.5 points and team-high 6.0 boards in preseason... made 6 of 7 field goal attempts... had 11 points and 7 boards against Marquette... made his first career start with the Hoosiers and had 11 points and 7 rebounds against WIU... had 8 points and 5 rebounds against Portland State... notched 6 points and 2 rebounds against North Alabama... had 5 points, 2 boards and 3 assists against Troy... posted a season-high 16 points with 8 boards, 2 steals and a block against Princeton... scored 12 points and added 8 rebounds and 4 assists against Louisiana Tech... had 4 points, 3 boards and a blocked shot against FSU... had 2 points and led the team with 6 rebounds at Wisconsin... came up huge with 9 second-half points against UConn... also had 2 boards and a blocked shot... contributed 8 points and 4 boards against Nebraska... had 9 points, a career-high 14 boards and 3 assists against Notre Dame... notched 8 points and 11 boards against Arkansas... had 9 points and 10 boards at Maryland... posted 5 points and 12 rebounds against Northwestern... had 7 points and 5 boards and played outstanding defense against OSU... had his first double-double at IU with 10 points and 10 rebounds against Rutgers... tied his season-high with 16 points at Nebraska... had 5 boards, 2 assists and 2 blocks... led team with 14 points and 6 boards and had key layup at end of shot clock in final minute in win over MSU... had 6 points and 3 boards against Maryland... had 6 points and 6 boards against PSU... had 4 points and 2 boards at OSU... finished with 8 points and 3 rebounds against Purdue... had 3 points against Iowa... had 6 points at Michigan and 2 rebounds at Minnesota.



SINGLE-GAME **CAREER HIGHS**

POINTS - 20 at Seton Hall, 1/9/19

FG MADE - 7 (4x) last vs. Michigan State, 1/23/20

3FG MADE - 1 at Seton Hall, 1/9/19

REBOUNDS - 14 vs. Notre Dame, 12/21/19

ASSISTS - 4 (2x) last vs. La. Tech. 11/25/19

BLOCKS - 2 (2x) last at Nebraska, 1/18/20

STEALS - 2 (2x) last vs. Princeton, 11/20/19

MINUTES - 31 (2x) last vs. Notre Dame, 12/21/19

DOUBLE-DOUBLES - 2 last at Rutgers, 1/15/20 10p, 10r

2019-20 GAME-BY-GAME

Opponent	Date	gs	min	fg-fga	pct	3fg-fga	pct	ft-fta	pct	off	def	tot	avg	pf	а	t/o	blk	stl	pts	avg
WESTERN ILL.	11/05/19	*	21	5-7	.714	0-0	.000	1-2	.500	3	4	7	7.0	0	0	2	0	0	11	11.0
PORTLAND ST.	11/09/19	*	19	2-5	.400	0-0	.000	4-5	.800	1	4	5	6.0	1	0	0	0	0	8	9.5
NORTH ALA.	11/12/19	*	18	2-2	1.000	0-0	.000	2-3	.667	0	2	2	4.7	3	0	0	0	0	6	8.3
TROY	11/16/19	*	11	2-2	1.000	0-0	.000	1-3	.333	0	2	2	4.0	4	3	1	- 1	0	5	7.5
PRINCETON	11/20/19	*	25	7-11	.636	0-0	.000	2-2	1.000	3	5	8	4.8	- 1	0	4	- 1	2	16	9.2
LOUISIANA TECH	11/25/19	*	25	5-10	.500	0-0	.000	2-2	1.000	3	5	8	5.3	3	4	1	0	0	12	9.7
SOUTH DAKOTA ST.	11/30/19	*	20	0-1	.000	0-0	.000	1-4	.250	0	4	4	5.1	2	0	1	- 1	0	1	8.4
FLORIDA ST.	12/03/19	*	15	2-3	.667	0-0	.000	0-2	.000	1	2	3	4.9	- 1	0	1	- 1	0	4	7.9
at Wisconsin	12/07/19	*	16	1-4	.250	0-0	.000	0-0	.000	1	5	6	5.0	3	1	2	0	1	2	7.2
vs UConn	12/10/19	*	19	4-10	.400	0-0	.000	1-1	1.000	1	1	2	4.7	- 1	0	0	- 1	0	9	7.4
NEBRASKA	12/13/19	*	18	3-4	.750	0-0	.000	2-2	1.000	1	4	5	4.7	2	0	4	0	0	8	7.5
vs Notre Dame	12/21/19	*	31	4-9	.444	0-0	.000	1-3	.333	4	10	14	5.5	- 1	3	2	0	0	9	7.6
ARKANSAS	12/29/19	*	27	4-8	.500	0-0	.000	0-0	.000	2	9	11	5.9	2	2	1	0	0	8	7.6
at Maryland	01/04/20	*	20	4-7	.571	0-0	.000	1-4	.250	7	3	10	6.2	4	- 1	- 1	0	0	9	7.7
NORTHWESTERN	01/08/20	*	30	2-6	.333	0-0	.000	1-1	1.000	4	8	12	6.6	- 1	0	1	- 1	0	5	7.5
OHIO ST.	01/11/20	*	26	3-5	.600	0-0	.000	1-2	.500	1	4	5	6.5	4	- 1	- 1	0	- 1	7	7.5
at Rutgers	01/15/20	*	32	5-10	.500	0-0	.000	0-1	.000	4	6	10	6.7	- 1	1	0	0	1	10	7.6
at Nebraska	01/18/20	*	28	7-8	.875	0-0	.000	2-5	.400	2	3	5	6.6	- 1	2	2	2	0	16	8.1
MICHIGAN ST.	01/23/20	*	27	7-12	.583	0-0	.000	0-0	.000	2	4	6	6.6	3	1	1	0	0	14	8.4
MARYLAND	01/26/20	*	21	3-7	.429	0-0	.000	0-0	.000	2	1	3	6.4	- 1	0	0	0	0	6	8.3
at Penn St.	01/29/20	*	14	3-4	.750	0-0	.000	0-0	.000	1	5	6	6.4	3	0	2	0	0	6	8.2
at Ohio St.	02/01/20	*	22	1-3	.333	0-0	.000	2-4	.500	0	2	2	6.2	2	- 1	0	1	0	4	8.0
PURDUE	02/08/20	*	24	4-6	.667	0-0	.000	0-0	.000	1	2	3	6.0	3	0	2	0	0	8	8.0
IOWA	02/13/20	*	10	1-3	.333	0-0	.000	1-2	.500	0	1	1	5.8	4	0	1	0	0	3	7.8
at Michigan	02/16/20	*	16	3-10	.300	0-0	.000	0-0	.000	0	1	1	5.6	0	0	0	0	0	6	7.7
at Minnesota	02/19/20	*	8	0-2	.000	0-0	.000	0-1	.000	1	1	2	5.5	2	0	0	0	0	0	7.4
Totals		26	543	84-159	.528	0-0	.000	25-49	.510	45	98	143	5.5	53	20	30	9	5	193	7.4

			Total		3-Point		F-Throw	s		Rebo	unds								Scori	ng
Season	gp-gs	min/avg	fg-fga	pct	fg-fga	pct	ft-fta	pct	off	def	tot	avg	pf	fo	ast	to	blk	stl	pts	avg
2016-17*	7-0	49/7.0	7-13	.538	0-2	.000	8-12	.667	0	7	7	1.0	8	0	1	3	1	1	22	3.1
2017-18*	20-0	109/5.5	11-21	.524	0-0	.000	3-6	.500	13	22	35	1.8	10	0	3	7	2	0	25	1.3
2018-19*	33-13	615/18.6	95-154	.617	1-3	.333	59-91	.648	47	71	118	3.6	49	0	32	32	6	5	250	7.6
2019-20	26-26	543/20.9	84-159	.528	0-0	.000	25-49	.510	45	98	143	5.5	53	0	20	30	9	5	193	7.4
TOTAL	26-26	543/20.9	84-159	.528	0-0	.000	25-49	.510	45	98	143	5.5	53	0	20	30	9	5	193	7.4
All*	86-39	1316/15.3	197-347	.568	1-5	.200	95-158	.601	105	198	303	3.5	120	0	56	72	18	11	490	5.7

^{*} Statistics from prior team/school



#0 • COOPER BYBEE

ELLETTSVILLE. INDIANA • EDGEWOOD

- Non-scholarship player from Olney (Central CC)... played at nearby Edgewood HS as a prep.
- · Hit a three-pointer against Gannon.
- · Saw action against WIU and Troy.
- Hit first career-three-pointer in regular season against Princeton... saw action at Wisconsin

#5 • MICHAEL SHIPP

FRESHMAN • GUARD • 6-3 • 185 CINCINNATI. OHIO • MOELLER

- Recently joined the team as a non-scholarship player.
- · Saw action against Gannon.
- · Saw action against WIU.



#14 • NATHAN CHILDRESS FRESHMAN • FORWARD • 6-6 • 210

ZIONSVILLE, INDIANA • ZIONSVILLE

- A non-scholarship player who played at Zionsville High School.
- · Saw action against Gannon.
- · Saw action against WIU.
- Saw action against Troy and had 2 boards... played against Princeton.



#15 • ADRIAN CHAPMAN

SENIOR • GUARD • 6-2 • 190 BROWNSBURG, INDIANA • BROWNSBURG

- · Recently joined the team as a non-scholarship player... cousin of former walk-on Quentin Taylor
- · Saw action against Gannon.



#22 • JACQUEZ HENDERSON


JUNIOR • FORWARD • 6-2 • 185 WINTER PARK, FLORIDA • THE GENEVA SCHOOL

- · Recently joined the team as a non-scholarship player.
- · Saw action against Gannon.
- · Saw action against WIU.







INDIANA'S NATIONAL PLAYERS OF THE YEAR



 Helms Foundation National Player of the Year



1976 Naismith Award Helms Foundation National Player of the Year Rupp Award • Sporting News Player of the Year



1993 Wooden Award

- Naismith Award
- Rupp Award Sporting News Player of the Year



2013 • Rupp Award • Sporting News Player of the Year



2019-20 ROSTER



#0 **Cooper Bybee** Jr. • G • 6-1 • 185 Ellettsville, Ind. Edgewood



#1 **Aljami Durham** Jr. • G • 6-4 • 181 Lilburn, Ga. Berkmar 9.7 ppg, 2.6 APG



#2 **Armaan Franklin** Fr. • F • 6-4 • 195 Indianapolis, Ind. Cathedral 3.8 ppg., 1.4 apg



#3 **Justin Smith** Jr. • F • 6-7 • 227 Buffalo Grove, III. Adlai Stevenson 10.8 ppg., 5.3 rpg



Trayce Jackson-Davis Fr. • F • 6-9 • 245 Greenwood, Ind. Center Grove 14.0 ppg., 8.8 rpg



#5 Michael Shipp Fr. • G • 6-3 • 185 Cincinnati, Ohio Moeller



#10 **Rob Phinisee** So. • G • 6-1 • 190 Lafayette, Ind. McCutcheon 7.0 ppg., 3.3 apg



#11 **Devonte Green** Sr. • G • 6-3 • 185 North Babylon, N.Y. Long Island Lutheran 10.7 ppg., 2.1 apg



#14 **Nathan Childress** Fr. • F • 6-6 • 210 Zionsville, Ind. Zionsville



#15 **Adrian Chapman** Sr. • G • 6-2 • 190 Brownsburg, Ind. Brownsburg



#20 **De'Ron Davis** Sr. • F • 6-10 • 255 Park Hill, Colo. Overland 2.8 ppg., 1.4 rpg



#21 Jerome Hunter R-Fr. • F • 6-7 • 214 Pickerington, Oh. Pinkerington North 4.2 ppg., 2.2 rpg



#22 Jacquez Henderson Jr. • G • 6-2 • 185 Winter Park, Fla. The Geneva School



#23 **Damezi Anderson** So. • F • 6-7 • 215 South Bend, Ind. Riley 2.8 ppg., 2.2 rpg



#25 **Race Thompson** R-So. • F • 6-8 • 228 Plymouth, Minn. Armstrong 3.3 ppg., 3.6 rpg



#50 **Joey Brunk** R-Jr. • F • 6-11 • 245 Indianapolis, Ind. Southport/Butler 7.4 ppg., 5.5 rpg



Archie MIller 3rd Year at IU 9th year as college head coach 3rd year at IU 52-40