

# ATHLETICS COMMUNICATIONS

Fawcett Center, 6th Floor | 2400 Olentangy River Rd. | Columbus, Ohio 43210

#### 2019-20 No. 21 Ohio State Results/Schedule (12-5, 2-4) Date . W/L.. Score (AP) Opp. (TV)...... **OCTOBER** 30-Wed. Cedarville (exh.) .....W ..... NOVEMBER (7-0, 0-0) 6-Wed. Cincinnati (FS1) ......W ......64(18)-56 UMass Lowell (BTN) .... W ......76 (18)-56 10-Sun. 13-Wed. 1-Villanova (FS1).....W 76(16)-51(10) 18-Mon. 2-Purdue FW (BTN+).....W ......85(10)-46 22-Fri. 2a-Kent State (BTN) ...... W .......71(10)-52 25-Mon. 29-Fri. Morgan State (BTN)......W ......90(10)-57 **DECEMBER (4-2, 1-1)** at 3-North Carolina(ESPN) W ......74(6)-49(7) 4-Wed. 7-Sat. 15-Sun. at Minnesota.....L......1(3)-84 Southeast Missouri......W ......80(5)-48 17-Tues. 21-Sat. 4-vs. Kentucky......W .....71(5)-65(6) 29-Sun. 5-vs. West Virginia .....L .....59(2)-67(22) **JANUARY (1-3, 1-3)** 3-Fri. Wisconsin.....L.....57(5)-61 7-Tues at Maryland.....L....55(11)-65(12) 11-Sat. at Indiana.....L....L Nebraska......W ......80(21)-68 14-Tues. at Penn State ...... (ESPNU) ...... Noon 18-Sat. 23-Thurs. Minnesota..... (FS1)..... 6:30 p.m. 26-Sun. at Northwestern......(BTN).....6:30 p.m. FEBRUARY (0-0, 0-0) Indiana..... (ESPN/2) ...... Noon 1-Sat. 4-Tues. at Michigan.....7 p.m. 9-Sun. at Wisconsin ...... (CBS)..........1 p.m. 12-Wed. Rutgers ...... (BTN) ....... 7 p.m. 15-Sat. Purdue ...... (FOX) ...... Noon 20-Thurs. at lowa ...... (ESPN)/2 ...... 7 p.m. $Maryland......4 \ p.m.$ 23-Sun. 27-Thurs. at Nebraska.....(ESPN/2/U)......9 p.m. MARCH (0-0, 0-0)

Home games in **Bold** // All Times Eastern // 1 - 2019 Gavitt Games, Value City Arena, Columbus, Ohio // 2 - 2019 Ohio State Classic, Value City Arena, Columbus, Ohio // 2 a - Ohio State Classic, St. John Arena, Columbus, Ohio // 3 - Big Ten/ACC Challenge, Dean Smith Center, Cheple Hill, N.C. // 4 - CBSSports Classic, T-Mobile Arena, Las Vegas // 5 - Cleveland Classic, Rocket Mortgage Fieldhouse, Cleveland, Ohio // 6 - at Bankers Life Fieldhouse, Indianapolis

11-15 Wed.-Sun. 6- Big Ten Tournament.....



1-Sun.

8-Sun.

5-Thurs.

# **FOLLOW THE BUCKEYES**

Michigan......4 p.m.

Illinois...... (ESPN/2) ..... 7 p.m.

at Michigan State ...... (CBS).....4:30 p.m.

@OhioStateHoops @OhioStateAthletics @Chris Holtmann @Ryan Peton @CoachTLJohnson BUCKEYES

@CoachJDiebler

@MNetti

@Truth\_Q

@OSUADAthComm

@BrettRybak

@OhioStateHoops



(O)

# Jan. 18, 2020

Opponent:	. Penn State Nittany Lions (12-5, 2-4)
Site:	Bryce Jordan Center (15,261)
Game Time:	12:01 p.m.
Television:	ESPNU
Talent	Mike Couzens (Play-By-Play)
	Sean Farnham (Expert Analysis)
	None (Sideline)
Radio:03	SU-IMG Sports Network (70 stations)
Local Radio:	WBNS-FM 97.1, AM-1460
Satellite Radio	:Sirius-84,81(PSU)/XM-84,81(PSU)
Radio Talent:	Paul Keels (Play-By-Play)
	Ron Stokes (Expert Analysis)

# **Starting Five**

- The Buckeyes are 1,158-417 all-time when playing in the state of Ohio (.735) ... against Ohio teams, Ohio State is 237-79 (.749) all-time, regardless of location. The Buckeyes faced a pair of intrastate foes this season. Ohio State defeated Cincinnati Nov. 6 at Value City Arena (64-56) and then Kent State Nov. 25 at St. John Arena (W, 72-51). Ohio State is 179-30 vs. Ohio teams in Columbus (.856). In the state of Pennsylvania, Ohio State owns a record of 25-22 (.532). The Buckeyes last won in Pennsylvania Feb. 28, 2017, a 71-70 victory over Penn State.
- Three current Buckeyes were named Mr. Basketball in their respective states. Junior Kaleb Wesson was named Ohio Mr. Basketball as a senior at Westerville South High School ... freshman D.J. Carton was named Mr. Basketball in Iowa in 2019 as a senior at Bettendorf High School and freshman E.J. Liddell was named Illinois Mr. Basketball in both 2018 and 2019 after leading Belleville High School to back-to-back state titles.
- Andre and Kaleb Wesson are one of 16 sets of brothers playing in NCAA Division I this season and one of two sets in the Big Ten (Iowa, McCaffery) also have siblings on the roster.
- Ohio State has 59 players all-time with 1,000 or more career points, the ninth-most nationally and the most of any Big Ten school (research credit: Duke). Kaleb Wesson is the most recent Buckeye to reach the milestone with 1,051 career points over his career. He became the 37th Ohio State player all-time to reach 500 rebounds with nine vs. West Virginia Dec. 29. His 22 points vs. Wisconsin Jan. 3 put him over the 1,000-point mark.
- Ohio State will play before at least five sold out crowds at Value City Arena in 2020. The Wisconsin (19,049), Indiana (Feb. 1), Purdue (Feb. 15), Maryland (Feb. 23) and Michigan (March 1) games are sellouts. There is limited availability for Minnesota (Jan. 23), Rutgers (Feb. 12) and Illinois (March 5).

# **Buckeyes Among Leaders in Home Wins**

Ohio State is No. 2 nationally for the most home wins with a 171-31 (.847) record since the 2009-10 season. Maryland is the next-best Big Ten team at No. 11 with 158 wins. Going back to the 2008-09 season to the present, the Buckeyes own the third-most home victories with 186 wins over 220 games (186-34). The Buckeyes also have played the eighth-most ranked teams in the country since 2005. Ohio State has played 148 (62 wins/11th) opponents ranked among the *Associated Press* Top 25 during that span.

Hon	ne Wins From	2009-10	to 201	9-20 (a:	s of 1/12/20
Rk.	Team	Gms	Ws	Ls	W %
1	Kentucky	187	177	10	.947
2	Ohio State	202	171	31	.847
3.	Kansas	180	170	10	.944

# Off the Bench

• Freshmen D.J. Carton and E.J. Liddell are among the Top 10 rookies in the Big Ten in:

	Carton	Liddell
Field Goals	60 (3rd)	39 (10th)
Field Goals Att.	128 (3rd)	
3 Field Goals Made	20 (2nd)	
3 FGs Att.	51 (5th)	
FTs Made	33 (6th)	35 (4th)
FTs Attempted	46 (5th)	4 (4th)
Def. Rebounds		47 (6th)
Tot. Rebounds		61 (6th)
Assists	49 (1st)	
Steals	11 (6th)	
Blocks		18 (3rd)
Points	173 (3rd)	116 (8th)
01. 0 .		

- Ohio State is 61-19 all-time when games are sold out at Value City Arena. Ohio State is 53-16 in sold out games against the Big Ten, including a 20-11 record against ranked conference opponents. The last sellout at VCA was vs. Wisconsin Jan. 3, 2020 (L, 61-57).
- Ohio State is 1,700-1,098 all-time after an 12-5 start this season.
- In the first NCAA NET rankings of the year, released Dec. 16, Ohio State was rated the No. 1 team nationally after its 9-1 start. The Buckeyes were ranked No. 1 in the first NET rankings a year ago as well. This year (as of 1/15), Ohio State is 2-5 in Quad 1 games with a total of 12 Quad 1 (8) and Quad 2 (4) games remaining on the schedule.
- When the then-No. 5 Buckeyes tipped vs. the No. 6 Kentucky Wildcats Dec. 21 in Las Vegas, the Wesson family reached 300 games played as Buckeyes. Keith Wesson, who lettered for Ohio State from 1983-87, played in 115 games. Senior

Andre Wesson has appeared in 113 games while junior Kaleb Wesson has taken the court as a Buckeye 82 times. In 310 games played, the Wessons have scored 2,003 points for an average of 6.5 a game.

- In three seasons as Ohio State head coach, Chris Holtmann teams have made 10 or more 3s 21 times (15-6 rcd.). Ohio State made 10+ from distance five times in 2017-18 and posted a 4-1 record in those games. The Buckeyes were 5-5 in 2018-19 and are 6-0 this year when make 10+ 3-pointers.
- The Buckeyes have made 30 or more field goals seven times this year (7-0) after doing so three times a season ago (3-0). Chris Holtmann Ohio State teams have scored 30 or more FGs in 22 games during his tenure (21-1) after doing so 12 times in his first year (12-1). Ohio State has won its last nine games when reaching at least 30 FGs made.

# Kaleb Wesson Welcomed to Exclusive Club

Ohio State junior Kaleb Wesson has entered both the 1,000 career point and 500 career rebound club with 1,051 points and 547 boards. Wesson became the 29th Buckeye all-time with both 1,000 points and 500 rebounds in a career.

# The Ohio State vs. Penn State Series

Ohio State leads the all-time series with the Nittany Lions 36-17. Ohio State owns a 19-5 record in Columbus and is 13-9 in State College. The teams have played on a neutral court seven times with the Buckeyes winning four. Andre Wesson has faced the Nittany Lions five times over his career, most of any Buckeye. He averages 8.0 points and 3.5 rebounds in the series. Younger brother Kaleb Wesson averages 11.2 points and 4.6 boards. Luther Muhammad contributes 17 points and 3.5 rebounds. As a ranked team, Ohio State is 19-7 vs. the Nittany Lions.

# **Scouting Penn State**

The Nittany Lions enter the game with the Buckeyes with a 12-5 record and a 2-4 slate in Big Ten Conference play. League wins have come at home vs. Maryland and vs. Iowa on a neutral court at the Palestra in Philadelphia. Minnesota, Ohio State and Rutgers won home games vs. the Nittany Lions and Wisconsin won in State College. Penn State is led by senior Lamar Stevens with 16.1 points per game. He is followed by sophomore Myreon Jones (13.9 ppg.), junior Izaiah Brockington (10.5 ppg.) and senior Mike Watkins (10.2 ppg.). Watkins is the team leader on the boards with 8.3 a game.

# Ohio State vs. The Big Ten

The Buckeyes own an overall record of 828-734 against current league members. Chris Holtmann faced six league opponents during his six years as a head coach prior to taking over for the Buckeyes in 2017-18. He entered his first year of Big Ten competition with a 4-5 record vs. conference foes. He is 30-28 vs. conference opponents in nine years as a head coach.

# OHIO STATE/HOLTMANN VS. THE BIG TEN

	Overall		Holtman	n (career)
Illinois	73	103	2	2(1)
Indiana	81	106	5	3(2)
lowa	76	78	3	2(3)
Maryland	6	9	1	3
Michigan	97	78	1	3(4)
Michigan State	57	71	1	3
Minnesota	87	58	2	1
Nebraska	17	4	3	0
Northwestern	119	47	4	1(5)
Penn State	36	17	2	3
Purdue	84	88	2	2(6)
Rutgers	7	3	3	1
Wisconsin	88	72	1	4
Totals	828	734	30	28

- (1) 0-1 at Gardner Webb-L (A) 63-62, 11/25/12
- 1-2 /0-1 at GW- L (A) 73-49, 11/21/11:
  - 1-1 at Butler- L (N) 82-73, 12/2014; W (N) 83-78, 12/17/16
- 0-1 at GW-L (A) 65-56, 11/17/12
- 0-1 at GW-L (A) 80-58, 11/21/10 2-0 at Butler-W (H) 65-56 12/6/14; W (H) 70-68 11/16/16
- 1-0 at Butler- W (N) 74-68 12/19/15

# 108 Years in Big Ten

Ohio State celebrated 108 years as a member of the Big Ten Conference in men's basketball in 2020. The Buckeyes finished in the No. 6 spot in the 1913 conference standings, the first season of league play. Over 108 seasons, Ohio State has earned 20 Big Ten regular-season titles with 29 NCAA Tournament appearances, one national championship (1960) and 10 trips to the Final Four. Ten former coaches

# No. 21 Ohio State (12-5, 2-4)

All-Time vs. 2019-20 Opponents				
Opponent	Series			
Cincinnati Bearcats	8-4			
UMass Lowell River Hawks	2-0			
Villanova Wildcats	3-1			
Stetson Hatters	4-0			
Purdue Fort Wayne Mastodons	2-0			
Kent State Golden Flashes	6-0			
Morgan State Bears				
North Carolina Tar Heels	3-12			
Penn State Nittany Lions	36-17			
Minnesota Golden Gophers	87-58			
Southeast Missouri State Red Hawks	1-0			
Kentucky Wildcats	10-11			
West Virginia Mountaineers	9-8			
Wisconsin Badgers	88-72			
Maryland Terrapins	6-9			
Indiana Hoosiers	81-106			
Nebraska Cornhuskers	17-4			
Northwestern Wildcats	119-47			
Michigan Wolverines	97-78			
Rutgers Scarlet Knights	7-3			
Purdue Boilermakers	84-88			
Iowa Hawkeyes	76-78			
Illinois Fighting Illini	73-103			
Michigan State Spartans	57-71			

and players are members of the Naismith Memorial Basketball Hall of Fame while 55 student-athletes have been drafted by National Basketball Association teams, including 24 in the first round.

# **Noting the Nebraska Game**

- The win over Nebraska gave the Buckeyes win number 1,700 over 121 seasons.
- The win over the Huskers gave the Buckeyes its 10th win in the state of Ohio this year. Ohio State has won at least 10 games in Ohio in each of the last 16 years and for the 56th time in history. The Ohio State record for consecutive seasons winning 10 or more games in the state of Ohio is 17 from 1978-1994.
- With the win over Nebraska, Chris Holtmann has defeated each Big Ten coach, including former Michigan coach John Beilein and Nebraska's Tim Miles, he has faced at least once during his Ohio State career. The only coach Holtmann has yet to face is first-year Michigan coach Juwan Howard. The Buckeyes take on the Wolverines in Ann Arbor Feb. 4 and then in Columbus March 1.
- · Six Buckeyes scored in double figures: CJ

20	19-20 Ohio State	Num	erica	al Ro	ster	
No	. Name	Pos.	Ht.	Wt.	CI.	Notes
0	Alonzo Gaffney	F	6-9	200	Fr.	Won state title in Ohio as a HS soph. with Villa Angela-St. Joseph in 2017 made first career appearance vs. UMass Lowell Nov. 10, 10 pts., 8 rebs.
1	Luther Muhammad*	G	6-3	185	So.	Defense-first mentality with ability to contribute on the offensive end led second-half run going 7-7 at foul line in 71-52 win vs. Kent State Nov. 25
2	Musa Jallow* *	G	6-5	200	Jr.	Came off bench to score 10 pts on 3-4 shooting from 3-point range in win at No. 3 Purdue as a FR out indefinitely after right ankle surgery Oct. 18
3	D.J. Carton	G	6-2	190	Fr.	Mr. Basketball 2019 in the state of Iowa Big Ten FOW Dec. 23 after 15 pt., 5 reb., 2 asts., 2 blks., steal in 71-65 win over Kentucky Dec. 21
4	Duane Washington J	lr.* G	6-3	190	So.	Scorer's mentality made 4-6 3s on way to game high 14 pts in 76-51 win vs. No. 10 Villanova scored 18 pts (4-8 from 3) at No. 7 UNC Dec. 4
10	Justin Ahrens*	F	6-5	180	So.	First career start vs. Maryland 2/23/19 career-high 29 points in home win over No. 22 Iowa Feb. 27, 2019
13	CJ Walker	G	6-1	195	Jr.	Played two seasons at Florida State before transfer to Ohio State 10 pts, 7 asts in win vs. No. 10 Villanova Nov. 13 9 pts. , 5 asts., vs. No. 6 UK
14	Justice Sueing	F	6-6	210	Jr.	Transfer from Univ. of California will sit out this season with two years of eligibility starting with 2020-21 campaign left foot surgery 1/14/20
15	Ibrahima Diallo	С	6-10	220	Fr.	Native of Saly, Senegal played last year at Prolific Prep in California has six siblings went glass for 1st Buckeye bucket in win vs. Stetson
24	Andre Wesson***	F	6-6	220	Sr.	Older of the Wesson brothers 113 games played, most on the team 48 starts perfect shooting vs. Morgan St. Nov. 29 4-4 3FGs, 7-7 at line, 19 pts.
25	Kyle Young**	F	6-8	205	Jr.	Career-high 15 pts. (5-5 shooting) vs. Stetson career-best 13 rebs. (7 off) in win vs. Cincinnati Nov. 6 47-75 from field this year (.635)
32	E.J. Liddell	F	6-6	235	Fr.	Mr. Basketball 2018, 2019 in state of Illinois won state titles with Belleville West as a junior and senior career-high 14 points at Minnesota Dec. 15
34	Kaleb Wesson**	F	6-9	270	Jr.	Mr. Basketball 2017 in Ohio preseason 2019-20 All-BigTen selection Karl Malone Award candidate 22 pts., 13 rebs., 1 blk., 2 ast. vs. UW Jan. 3
40	Danny Hummer**	G	6-0	175	Sr.	Transfer from Air Force played 5 mins. in first career game as a Buckeye vs. PFW last year scored first OSU pts. on a layup vs. Minnesota (12/2/18)
42	Harrison Hookfin*	F	6-5	220	So.	Added to the Ohio State roster in late January 2019 played high school basketball at Lebanon (Ohio) High School bucket vs. Stetson 1st pts. at OSU
Itai	lics indicates possible s	tarters	// * Inc	dicates	letters	s earned

OSU Games Played, Ca	areer Starts
NoPlayer	Career GP-GS/at OSU
34-Kaleb Wesson	82-78
24-Andre Wesson	113-48
1-Luther Muhammad	50-43
25-Kyle Young	
2-Musa Jallow	
13-CJ Walker	
4-Duane Washington Jr	
10-Justin Ahrens	
3-D.J. Carton	
40-Danny Hummer	
32-E.J. Liddell	
0-Alonzo Gafney	
42-Harrison Hookfin	
15-Ibrahima Diallo	5-U
OSU's Record When	
	'19-20 Holtmann
	@OSU
Playing ranked teams	3-2 7-15
Leading at the half	11-2 47-8
Trailing at the half	1-3 7-21
Tied at the half	0-0 3-0
Holtmann Career Reco	ord57-29
Leading with 5:00 left	12-1 52-3
Trailing with 5:00 left	0-4 3-26
Tied with 5:00 left	0-02-0

Leading at the half	1 1 - Z				
Trailing at the half		7-21			
Tied at the half		3-0			
Holtmann Career Record		57-29			
Leading with 5:00 left		52-3			
Trailing with 5:00 left	0-4	3-26			
Tied with 5:00 left	0-0	2-0			
Holtmann Career Record		57-29			
In overtime	0-0	1-1			
Outrebounding opponent	11-3	46-12			
Opp. outrebounds OSU	0-2	10-15			
Teams tie in rebounds	1-0	1-2			
Holtmann Career Record		57-29			
Shooting 50 pct. or better	6-0	24-2			
Shooting less than 50 pct.	6-5	33-27			
Holtmann Career Record		57-29			
Opp. shoots 50 pct. or better	0-1	1-9			
Opp. shoots less than 50 pct.		56-20			
Holtmann Career Record		57-29			
OSU shoots better than opp.	12-1	53-4			
Opp. shoots better than OSU	0-4	4-25			
OSU/Opp. tie in FG pct.	0-0	0-0			
Holtmann Career Record		57-29			
OSU makes 10 3s	6-0	14-6			
Opp. makes 10 3s	1-0	8-10			
OSU scores 70 or more	11-1	46-6			
OSU scores less than 70	1-4	11-23			
Holtmann Career Record		57-29			
Opp. scores 70 or more	1-1	10-17			
	11-4				
Holtmann Career Record		57-29			
OSU has 15 or fewer TOs	11-2	53-21			
OSU has more TOs than opp.	5-4	19-17			
Teams tie in TOs	0-0	3-0			
OSU consecutive games, made 3		193			
Last with 0 made: March 2, 2014 at Indiana (0-11)					
Opp. consecutive games, made 3		44			
Last with 0 made: Minnesota	a (0-13), Dec	2, 2018			
l .					

Oh:	Ctata	:	Overtime	C
umm	SIMIE		UVERHINE	2411167

Totals	46-56 (.451)
Neutral	
Away	18-22 (.440)
Home	

# **Ohio State One-Point Games**

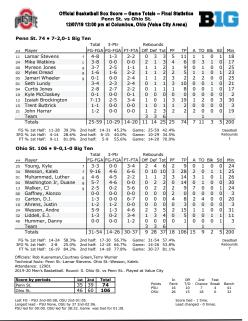
Totals	71-61 (.538)
Neutral	15-10 (.600)
Away	23-24 (.489)
Home	33-27 (.550)

Walker (18), D.J. Carton (13), Kaleb Wesson (13), Andre Wesson (11), E.J. Liddell (10) and Kyle Young (10). The last time six Buckeyes scored in double figures was against Minnesota (12/2/18).

- All five starters scored in double digits. The last time five starters scored in double figures was at Indiana (2/23/18 2ot).
- The 38 points scored in the first half by the Buckeyes are the most since Ohio State tallied 45 in the second half vs. Southeast Missouri State Dec. 17.
- Six Buckeyes rejected at least one shot vs. the Huskers. The last time six Buckeyes recorded a block in the game was at Nebraska Feb. 20, 2016.
- Nebraska went the FT line just five times, hitting 3. The last time the Buckeyes sent an opponent to the foul line five or fewer times was against Samford Nov. 20, 2018 (4-5).
- With Andre and Kaleb Wesson's combined 24 points, the entire Wesson family, including Keith Wesson (1983-87), surpassed a collective 2,000 points (2,003). The trio have played in 310 games for the Buckeyes.
- The Buckeyes shot 30-for-55 (0.545) from the field, their highest since the game against SEMO (12/17/2019).
- Chris Holtmann remains undefeated against Nebraska, improving his all-time record to 3-0.
- Andre Wesson went 3-for-3 from the 3-point line in the first five minutes in the game to score the Buckeyes first nine points.
- With his 18 points, CJ Walker surpassed his previous season high of 11 against Purdue Fort Wayne (11/22/19).
- Kaleb Wesson recorded his 13th career double-double and seventh of the season. He finished with 13 points and 14 rebounds.
- K. Wesson moved to No. 31 (547) on the all-time rebounds list with 14 vs. Nebraska. He passed J.J. Sullinger (535) and Ron Sepic (543) vs. the Huskers. No. 30 Lenzelle Smith is up next with 551.
- Offensively, K. Wesson is No. 53 on the alltime scoring list with 1,051 after a 13-point outing vs. the Huskers. Jamie Skelton and Ken Johnson are tied for No. 51 with 1,055. Kam Williams is No. 50 with 1,057.
- His 14 rebounds are a career high. His previous high was 13 (3x) with his last time being against Wisconsin (1/3/20).

# The Last Time vs. Penn State No. 6 Ohio State 106, Penn State 74 (12/7/19)

COLUMBUS -- The No. 6 Ohio State men's basketball team ran past Penn State, 106-74, in its Big Ten opener at Value City Arena. The Buckeyes eclipsed the 100-point mark against a Big Ten opponent for the first time since 2006. Kaleb Wesson notched his third double-double of the season with 28 points and 10 rebounds while Andre Wesson totaled 15 points and five boards and Luther Muhammad and Duane Washington Jr. scored 14 apiece. Izaiah Brockington paced Penn State with 19 points, while Lamar Stevens, who fouled out with 13:26 remaining, scored 11. Ohio State held an 11-9 lead after a Mike Watkins jumper with 13:55 left to play in the opening half but the Buckeyes went on a 9-0 run over the next 5:01 to push the advantage to 20-9 with 8:54 remaining. Brockington hit a pair of shots later in the half to cut the deficit to seven but a pair of D.J. Carton free throws in the waning seconds of the half gave Ohio State a 46-35 lead at the break. The Buckeyes then caught fire from long distance in the second half. With the Buckeyes up 60-50 with 13:26 remaining, Lamar Stevens, the Nittany Lions' leading scorer, fouled Ohio State's CJ Walker on a shot and then picked up a technical for his fifth foul and the disqualification. Walker followed by making 3-of-4 from the line but Penn State answered right back with a 5-0 spurt of their own to make it a 63-55 game with 12:45 left to play.



# **Ohio State on This Date**

OSU Record: 14-12; In Columbus: 10-5; Road: 4-6; Neutral: 0-1 As Ranked Team: 4-0; Vs. Ranked Teams: 2-1

1/18/13	L	Northwestern	22-30
1/18/16	L	Oberlin	20-24
1/18/19	W	Oberlin	35-24
1/18/27	W	Illinois	29-28
1/18/30	L	1-@Ashland	27-28
1/18/36	W	lowa	34-26
1/18/37	L	@Indiana	36-43
1/18/41	W	Duquesne	44-33
1/18/43	W	Chicago	47-29
1/18/47	W	Northwestern	60-49
1/18/54	L	@Indiana	72-94(3)
1/18/58	W	Minnesota	95-79
1/18/64	L	@Michigan	64-82(3)
1/18/69	W	@Michigan	98(13)-85
1/18/75	W	@Wisconsin	89-67
1/18/79	W	Minnesota	83(16)-80

1/18/81	L	Indiana	60-67
1/18/84	W	@Michigan	62-60
1/18/86	L	2-vs. Boston College.	74-87
1/18/88	W	Michigan	70-68(10)
1/18/90	L	@Michigan	88-90
1/18/95	L	@Minnesota	61-81
1/18/97	L	Minnesota	67-73(7)
1/18/03	L	Wisconsin	52-53
1/18/06	W	Wisconsin	77(19)-67(15)
1/18/17	W	@Nebraska	67-66
1-Game p	olaye	ed by Buckeye "B" team	
2-At Bosi	ton (	Gardens, Boston	

# Noteworthy on this Date

Ohio State has won its last two games on this date, the most recent a 67-66 thriller in Lincoln, Nebraska in 2017. The Buckeyes are 4-0 when playing on this date as a ranked team.

2019-20 OHI	IO STATE QUICK FACTS
	Columbus, Ohio (pop. 2.0m)
	1870
	837 (Columbus), 66,444 (All campuses) Buckeyes
	Scarlet (PMS 200) and Gray (PMS 429)
	Brutus Buckeye
	Dr. Michael Drake (Stanford)
	Eugene Smith (Notre Dame, '77)
	Davidson (University of the South, '82)
Comerciace	Dig leii
BASKETBALL HISTOR	
	1898 1,700-1,098 (121 seasons)*
	29 (1939-44-45-46-50-60-61-62-68-71-
	-92-2006-07-09-10-11-12-13-14-15-18-19)
NCAA Record	51-28
	<b>ips</b> 1 (1960)
	4 (1939-61-62-07)
	.10 (1939-44-45-46-60-61-62-68-07-12) 14
	45-46-50-60-61-62-68-71-92-07-12-13)
	14
,	62-68-71-80-83-91-92-07-10-11-12-13)
	9 (1979-84-86-88-89-93-03-08-16)
	1 (1988)
	Season Rcd. 803-719 (108 seasons)*
	<b>ps (reg. season)</b> 20 (1925-33-39-44-
	1-62-63-64-68-71-91-92-06-07-10-11-12)
	<b>3</b> 9-44-46-50-60-61-62-71-92-06-07-11)
,	Game Appearances/Titles8/4
	03-06-07-09-10-11-12-13/2007-10-11-13)
	ecord27-15
Home Court	Value City Arena
Voor Onened/1et Com	(19,049/18,809-students present) e1998-99/0akland (11/13/98), W 89-61
	271-52 (22 years)*
2018-19 INFORMATION	<b>N</b> 20-15
	8-12/8th
	<b>ing/Lost</b>
Starters Returning/Los	<b>st</b>
TEAM FACTS	
	Chris Holtmann (Taylor, 1994)
	<b>Yrs.)</b>
Career Record (Yrs.)	171-114 (9 yrs.)
	on Record25-19 (3rd yr.)
	<b>pearances/Rcd.</b> 5 (6-5) Ryan Pedon (3rd yr./Wooster, 2000)
Assistant Guaciles	Terry Johnson (3rd yr./IPFW, 1998)
	Jake Diebler (1st yr./Valparaiso, 2009)
Dir. of Basketball Ope	rations David Egelhoff
Div of Duct	(18th yr./Ohio State, 2001)
	evelopment Terence Dials (1st yr.) Coach Mike Netti (3rd yr.)
	Kyle Davis
	Brad Watson
	hysican Dr. James Borchers
Team Physician	Dr. Grant Jones
	J
Equipment Manager	Eric Buchanan
OHIO STATE ATHLETIC	CS COMMUNICATIONS
	irector, Communications
	Dan Wallenberg
	wallenberg.1@osu.edu 614-292-6861 / 614-266-4306
•	
Secondary Contact/E-	mail:Brett Rybak/rybak.13@osu.edu
Office/Cell:	
Twitter:	@BrettRybak
*113 games (82-31) vac	ated by the NCAA between 1998-99 an
	g Ten games (41-15) and 56 games at VC
(49-7).	

	2019-20 <i>ASSOCI</i>	ATED PRES	SS POLL		2019-20 ESPN/	<i>USA TODA</i> an. 13)	Y POLL
Rk	Team (No. 1 votes)	Rcd	Points	Rk	Team (No. 1 votes)	Rcd	Points
1	Gonzaga		1574	1	Gonzaga	18-1	775
2	Baylor	13-1	1567	2	Baylor	13-1	764
3	Duke	15-1	1529	3	Duke	15-1	757
4	Auburn	15-0	1359	4	Auburn	15-0	685
5	Butler	15-1	1299	5	Butler	15-1	660
6	Kansas	12-3	1286	6	San Diego State	17-0	622
7	San Diego State	17-0	1266	7	Kansas	12-3	586
8	Oregon	14-3	1163	8	Oregon	14-3	543
9	Florida State	14-2	1093	9	Florida State	14-2	508
10	Kentucky	12-3	960	10	Louisville	13-3	469
11	Louisville	13-3	943	11	Dayton	14-2	452
12	West Virginia	13-2	911	12	Kentucky	12-3	449
13	Dayton	14-2	842	13	West Virginia	13-2	432
14	Villanova	12-3	822	14	Michigan State	13-4	391
15	Michigan State	13-4	735	15	Villanova	12-3	356
16	Wichita State	15-1	629	16	Wichita State	15-1	309
17	Maryland	13-3	616	17	Maryland	13-3	301
18	Seton Hall	12-4	496	18	Seton Hall	12-4	279
19	Michigan	11-5	358	19	Ohio State	11-5	137
20	Colorado	13-3	345	20	Michigan	11-5	131
21	Ohio State	11-5	270	21	Colorado	13-3	120
22	Memphis	13-3	232	22	Memphis	13-3	73
23	Texas Tech	10-5	111	23	Texas Tech		72
24	Illinois	12-5	109	24	lowa	11-5	60
25	Creighton	13-4	97	25	Stanford		59
Virgir UNI 1 Tech Akror	rs Receiving Votes: Iowa 88 nia 41; Penn State 36; LSU 30 10; Purdue 10; Duquesne 9; W 5; Oregon State 4; Houston 4; n 1; Harvard 1; Saint Mary's 1.	; Arizona 20; <i>Wisco</i> /ashington 9; <i>Rutger</i> BYU 3; East Tennes	nsin 19, Liberty 11; s 8; TCU 8; Virginia	38, A Wisc	urs Receiving Votes: Creight vizona 37; Illinois 33; Penn St vonsin 17; Purdue 15; UNI 10; TC vw Mexico 3; Liberty 2; Yale 1;	ate 23; LSU 22; <i>Rut</i> CU 7; Saint Mary's 6;	gers 19, Houston 18;
2019	-20 Opponents in <i>Italic</i>			İ			

- Kyle Young put up 10 points, marking his sixth time scoring in double-digits this season.
- D.J. Carton made his second-career start and first in Columbus for the Buckeyes.

# **Kaleb Wesson on Honors Lists**

Junior Kaleb Wesson was tabbed a member of the 2019-20 Preseason All-Big Ten squad by conference media Oct. 2. He was one of three unanimous selections on the squad of 10 league players. Wesson also was listed as one of 20 preseason candidates for the Karl Malone Award, given annually by the Naismith Memorial Basketball Hall of Fame to the best power forward in the country. Wesson, listed as a center with the Buckeyes, could play his way on to the Kareem Abdul-Jabbar **Award** list for the country's best center when the award lists are reduced to 10 in mid-February and to five in March. He was named to the preseason Top 50 watch list for the **Wooden Award** Nov. 6 and was selected to the Midseason Top 25 Jan. 8. He also was named by the U.S. Basketball Writers as one of 46 players being considered for the Oscar Robertson Trophy Dec. 5. The award is given to the organization's national player of the year selection.

# **Carton Wins First B1G F0W**

After helping the Buckeyes to a pair of wins over Southeast Missouri State and then vs. No. 6 Kentucky in Las Vegas, Ohio State freshman D.J. Carton was named the Big Ten's Co-Freshman of the week Dec. 23. Carton averaged 12.5 points over the two wins while shooting 60% from the field (9-15), going 4-for-4 at the foul line, handing out seven assists, blocking a pair of shots and recording a steal in 25.5 minutes per game off the bench. Against Kentucky, he led the Buckeyes in scoring with 15 points on 5-of-6 shooting. He also

grabbed five rebounds, had two assists, two blocks and a steal.

# Kaleb Wesson Earns B1G POW

Kaleb Wesson was named the Big Ten Player of the Week Nov. 18 after a well-rounded effort vs. No. 10 Villanova Nov. 13 at Value City Arena. In a 77-51 win over the Wildcats, Wesson scored 10 points, grabbed 11 rebounds, recorded four blocks, handed out three assists and notched a steal in 35 minutes of game action.

# Wesson Brothers = Difference Makers

Senior Andre Wesson along with junior sibling Kaleb Wesson have been significant contributors over the last three seasons for Chris Holtmann, now in his third season as head coach of the Buckeyes.

Wess-Ometer (Career Points)	Pts.	Gms.
Keith Wesson (1983-87)	354	115
Andre Wesson (2017-)	598	113
Kaleb Wesson (2018-)	1,041	82
Totals	2,003	310

# **Buckeyes Face Daunting Schedule**

The No. 21 Buckeyes face several Associated Press Top 25 teams during the 2019-20 season. Current No. 15 and preseason No. 1 Michigan State takes on Ohio State in the final regular-season game of the year for both teams in East Lansing March 8 (4:30 p.m./CBS). Then-No. 6 Kentucky and the Buckeyes traveled to Las Vegas Dec. 21 for the CBSSports Classic (W, 71-65). No. 17 Maryland and the Buckeyes play both in Columbus Feb. 23 and in College Park Jan. 7 (L, 67-55). Ohio State traveled to then-No. 7 North Carolina Dec. 4 in the Big Ten/ACC Challenge (W, 74-49) after then-No. 10, current No. 14 Villanova visited Columbus Nov. 13 for a Gavitt Games contest (W, 76-71). No. 19 Michigan plays host to Ohio

21 27 23	
23	20
	11
41	12
40	7
21	6
46	18
25	10
32	41
35	7
32	20
32	28
17	
2	20
5	12
18	
15	15
	432

State Feb. 4 (7 p.m.) and then travels to Columbus March 1 (4 p.m.). Then-No. 22 and current No. 12 West Virginia (L, 67-59) defeated the Buckeyes Dec. 29 in Cleveland. No. 24 Illinois travels to Ohio State March 5. Six Big Ten teams are currently receiving votes for Top 25 consideration: Iowa, Indiana, Penn State, Wisconsin, Purdue and Rutgers.

# **Dials Returns to Ohio State Sidelines**

Terence Dials, the 2006 Big Ten Player of the Year and 2015 inductee into the Ohio State Athletics Hall of Fame, was named the director of professional development with the men's basketball program, Chris Holtmann, head coach of the Buckeyes, announced Sept. 4. His duties will primarily include providing and arranging professional development and community service opportunities for the Buckeyes. Dials will work with the Eugene D. Smith Leadership Institute to arrange internships, mentors, job fairs and other personal and career growth initiatives for student-athletes. He also will provide academic support, oversight and mentoring.

# **Buckeyes Earn NABC Academic Honor, Lane** Named B1G Distinguished Scholar

The National Association of Basketball Coaches named the 2018-19 Buckeyes a winner of the NABC Team Academic Excellence Award after the squad posted a team GPA of 3.03 last year. It marks the second-consecutive year Chris Holtmann's team has earned the honor.

# Cincinnati Game Second Earliest Opener in **Ohio State History**

When Ohio State tipped vs. Cincinnati in the

2019-20 opener, the game was the second earliest opening date in Ohio State history. The Nov. 6 date with the Bearcats in Columbus was second only to the Nov. 5, 2004 opener, the first game of the Thad Matta era, vs. Towson State in the Guardian's Classic at Value City Arena. Ohio State won that game 74-53.

# **Matta Enters Ohio State Athletics Hall of Fame**

Thad Matta, the all-time winningest coach in Ohio State history, was selected to enter the Ohio State Athletics Hall of Fame during a ceremony Sept. 6. The 13th coach in program history, Matta recorded 337 career wins, made nine NCAA Tournament appearances, five "Sweet Sixteens," three "Elite Eights" and two Final Fours over 13 seasons (2005-17).

# Kaleb Wesson Tests NBA Waters, Returns for **Junior Year**

Kaleb Wesson elected to enter his name into the 2019 NBA Draft process to gain feedback into his goal of becoming a professional basketball player. After going through the process he elected to return to Ohio State for his junior year. Wesson made the decision in late May.

# Sueing Selects Ohio State, Eligible in 2020-21

Justice Sueing joined the Ohio State program in May of 2019 following a transfer from the University of California. Sueing, a 6-foot, 6-inch forward from Honolulu, Hawaii, will have two years of eligibility with the Buckeyes after sitting out the 2019-20 campaign to satisfy NCAA transfer rules. Sueing played 31 games for the Golden Bears a season ago. He averaged 14.3 points and 6.0 rebounds while shooting better than 78 percent from the foul line (129-165).

# **Diebler Added to Coaching Staff**

Jake Diebler, who spent three seasons with the Buckeyes as the team's video coordinator (2014-2016) was hired as an assistant coach with the Buckeyes after spending the last two years as an assistant at Vanderbilt. Diebler, older brother of Ohio State great Jon Diebler, is a 2009 graduate of Valparaiso. He was a standout high school player at Upper Sandusky (Ohio).

# **Diallo Picks Ohio State**

Ibrahima Diallo, a 6-foot, 10-inch center from Senegal, signed a letter of intent to play for Chris Holtmann and the Buckeyes in mid-April 2019. Diallo enters the 2019-20 season along with a stellar freshman class. He joins forwards Alonzo Gaffney and E.J. Liddell and guard D.J. Carton. Diallo played a season ago at Prolific Prep in California where he averaged 11 points, 11 rebounds and nearly four blocks a game.

# Buckeyes Enter 2019-20 Campaign with 20+ Wins in 14 of the Last 15 Seasons

Ohio State has 29 seasons with 20 or more wins and three with 30 or more. Holtmann has won at least 20 games in each of his two years at Ohio State and the Buckeyes have won 20 or more in 14 of the last 15 seasons.

	keye Career		-Doul	oles
Date	Opponent	Pt./Reb.	W/L	Score
2018-19 (1)				
2/7/19	Penn State	15/10	W	74-70
Kaleb Wes	son (13 Career, 11-	2 record)		
2017-18 (1)				
2/4/18	Illinois	10/10	W	75-67
2018-19 (5)				
12/15/18	Bucknell	22/10	W	73-71
12/22/18	vs. UCLA	15/12	W	80-66
2/27/19	No. 22 Iowa	18/11	W	90-70
3/14/19	Indiana	17/13	W	79-75
3/22/19	vs. Iowa State	21/12	W	62-59
2019-20 (7)				
11/10/19	UMass Lowell	13/13	W	76-56
11/13/19	No. 10 Villanova	10/11	W	76-51
12/7/19	Penn State	28/10	W	106-74
12/17/19	SEM0	18/10	W	80-48
1/3/20	Wisconsin	22/13	L	61-57
1/11/20	at Indiana	11/10	L	66-54
1/14/20	Nebraska	13/14	W	80-68
Kyle Young	(2 Career, 2-0 reco	ord)		
Date 2019-20 (2)	Opponent	Pt./Reb.	W/L	Score
11/6/19	Cincinnati	14/13	W	64-56
11/18/19		15/10	W	86-57

# WINS FOLLOW BUCKEYE DOUBLE-DOUBLES

Ohio State has had a player record a doubledouble (10+ points, rebounds, assists, steals or blocks) in 923 games. The Buckeyes are 647-276 in those contests (.701). Kaleb Wesson (13/14) is the latest to record a double-double (vs. Nebraska, 1/14/20) for the Buckeyes.

Onio State Team Double-Double	e Kecords	
Ohio State Team Double-Double Games with W L OS	SU W%	Total
1 or more 647 276	.701	923
1 or more 647 276 2 or more 145 51	.740	196

# Notable Numbers--Kaleb Wesson Reaches 1,000

Kaleb Wesson has scored 1,051 career points over three seasons to average 12.8 points or his career. He has played in 82 games with 78 starts.

# **Upcoming Milestones/Streaks**

- Duane Washington Jr. has made at least one 3-pointer in 11 of his last 13 games played, including two while coming off the bench following a rib injury. He has made 44% of his shots from distance (29-66) ... he needs five points to reach 400 as a Buckeye (395/8.1 ppg.) ... at the line has made his last 12 FTs and 14 of the last 15.
- Musa Jallow, out following ankle surgery, is closing on 1,000 career minutes. In two seasons, he has played 987 minutes in 68 career games (14.5 mpg.) ... he also has 149 career rebounds and 184 career points.
- Kaleb Wesson, has 547 career rebounds while also reaching 1,000 points (1,051) this season ... he scored 22 vs. Wisconsin to eclipse 1,000 career points ... after scoring eight points in the season opener vs. Cincinnati, he has reached double digits offensively in each of the last 16 games and in 20 of his last 22 games dating back to last season ... has made 305 of 416 at the foul line for his career (73%).
- Kyle Young is shooting 64% from the field this year (47-74) and 62% for his career

This Date in	n Ohio State Basketball History Janurary
1/3/2012	First Big Ten Conference regular-season game vs. Nebraska, a 71-40 home win for the Buckeyes
1/5/1993	First Big Ten Conference regular-season game vs. Penn State, a 71-68 road win for the Buckeyes
1/6/1975	Ohio State set the single game assist record with 31 at Michigan State (L, 88-84). Mark Bayless led
	the Buckeyes with 10
1/7/2018	Win No. 9 vs. a No. 1 foe all-time was against Michigan State, 80-64 at VCA it was Chris
	Holtmann's first ranked-opponent win at Ohio State
1/8/1983	The Buckeyes take down No. 1 Indiana at St. John Arena, 70-67, Ohio State's fourth win vs. a No.
	1 team
1/13/2016	JaQuan Lyle recorded Ohio State's fifth triple-double with 16 pts., 12 rebs., 11 asts., in 94-68 win
	vs. Rutgers
1/15/2018	Ohio State set a team record for made 3s in a regulation game with 17 in a win vs. Maryland at
	VCA, 91-69
1/15/2003	Ohio State sets record for most FTs made in a game without a miss (16-16) vs. Michigan
	(L, 61-50)
1/15/2005	Ohio State set a team record for made 3s in a game with 18 in a double OT loss at LSU, 113-101
1/18/1913	First Big Ten Conference regular-season game, a 30-22 loss in Columbus to Northwestern
1/21/1913	First Big Ten Conference regular-season game vs. Wisconsin, a 22-11 road loss for the Buckeyes
1/21/1918	First Big Ten Conference regular-season game vs. Michigan, a 27-7 home win for the Buckeyes
1/22/1981	Ohio State sets record for team FG shooting percentage making 34 of 47 shots (.723) in a 76-63 win
	at Minnesota
1/22/2000	Ken Johnson sets Ohio State single game record with 11 blocks vs. St. John's in NYC he later
	tied the effort vs. Iowa (2/9/2000) in Columbus
1/22/2013	Aaron Craft sets Ohio State career steals record (205) with first of four thefts vs. Iowa at VCA. Craft,
	a junior at the time, passed Jay Burson (204)
	Craft went on to set both the Ohio State and Big Ten record for career thefts with 337 from 2011-14.
1/22/2011	No. 1 Ohio State wins 73-68 at Illinois for win No. 20 (34-3), the seventh-consecutive 20-win
	season for Thad Matta, a program record
1/23/1915	First Big Ten Conference regular-season game vs. Illinois, a 24-17 road loss for the Buckeyes
1/24/1987	Ohio State wins first road game vs. a No. 1 opponent, an 80-76 win at Iowa
1/25/1913	First Big Ten Conference regular-season win, a 34-22 win in Columbus over Indiana
1/25/1964	Gary Bradds records an Ohio State record 20 field goals in a 98-87 win over Purdue at SJA Bradds
	scored 47 points
1/25/2018	Ohio State ties record for most FTs made without a miss (16-16) vs. Penn State (L, 82-79)
1/27/2001	Ohio State great Gary Bradds has his No. 35 jersey retired in a game vs. Michigan State at VCA, second Buckeye to be so honored
1/27/1951	First Big Ten Conference regular-season game vs. Michigan State, a 58-49 home win for the Buckeyes
1/27/1964	Gary Brads sets Ohio State record with 18 made FTs in 48 point effort at Michigan State (L, 102-99)
1/28/1961	Fred Taylor sets OSU mark for fastest coach to 50 wins in his 64th game (50-14) win No. 50 vs.
	Purdue (91-62)

1/29/2015 First Big Ten Conference regular-season game vs. Maryland, an 80-56 home win for the

(144-233) ... reached 300 points for his career with nine at North Carolina ... he missed the Wisconsin and Maryland games following an appendectomy Dec. 29 following an 11-rebound effort vs. West Virginia in Cleveland.

Buckeyes

- With a game-high 19 points vs. Morgan State, Andre Wesson reached 500 career points (598) ... he averages 5.3 ppg. over his 113game career ... needs one rebound to reach 300 and two points to reach 600.
- CJ Walker hit the 500-point mark for his career with 10 at North Carolina (573)... he scored 440 in two years at Florida State and has 133 this season as a Buckeye ... recorded seven assists twice this season (vs. Villanova and vs. Penn State) ... at least one steal in 12 of the last 13 games.

# Noting the 2019-20 Ohio State Schedule

- · Ohio State played its first seven games of the season, plus an exhibition, at home with six at Value City Arena and one at St. John Arena. Three of the four non-Big Ten games in December are outside Columbus (vs. North Carolina in Big Ten/ACC Challenge (W, 74-49), vs. Kentucky in CBSSports Classic (Las Vegas, W, 71-65) and vs. West Virginia (L, 67-59) in Cleveland Classic).
- Now in its sixth year, Ohio State again played in the CBSSports Classic. The event took place in

- Las Vegas Dec. 21. The Buckeyes defeated then-No. 6 Kentucky (71-65) while North Carolina defeated UCLA.
- Villanova traveled to Ohio State Nov. 13. The game was part of The Gavitt Games, which pits members of the Big Ten vs. Big East opponents. The Buckeyes downed the No. 10 Wildcats 76-
- Two Big Ten Conference games were played in December after the league expanding to a 20-game, regular-season slate in 2018-19. Ohio State played Penn State in Columbus Dec. 7 (W, 106-74) and traveled to Minnesota Dec. 15 (L, 84-71).
- The Buckeyes are 5-1 in December conference games the last three years with wins at Wisconsin and vs. Michigan in 2017 and victories over Minnesota in Columbus and Illinois in Chicago in 2018. The Buckeyes knocked off Penn State 106-74 this year in Columbus Dec. 7 and fell at Minnesota, 84-71, Dec. 15.
- The annual Big Ten Tournament will be contested in Indianapolis in 2020, Chicago in 2021 and then back to Indianapolis in 2022.
- The Buckeyes will have 18 home games in 2018-19 plus an exhibition contest vs. Cedarville Oct.
- · Seven Big Ten teams (Minnesota, Indiana, Michigan, Penn State, Maryland, Wisconsin

*-1999-2000	6-0	2-1	8-1
*-2000-01	0-0	0-0	0-0
*-2001-02	0-0	0-0	0-0
2002-03	7-1	4-4	11-5
2003-04	5-2	3-5	8-7
2004-05	8-0	6-2	14-2
2005-06	9-0	7-1	16-1
2006-07	9-0	8-0	17-0
2007-08	8-1	7-2	15-3
2008-09	7-1	7-2	14-3
2009-10	9-0	8-1	17-1
2010-11	10-0	9-0	19-0
2011-12	10-0	7-2	17-2
2012-13	8-1	8-1	16-2
2013-14	11-0	6-3	17-3
2014-15	10-0	7-2	17-2
2015-16	8-4	7-2	15-6
2016-17	9-1	4-5	13-6
2017-18	8-1	8-1	16-2
2018-19	6-1	5-5	11-6
2019-20	7-0	2-1	9-1
Totals	155-13	116-40	
	(.923)	(.744)	(.836)
*-Records reflect N			
	CAA vacated game	s from 1998-99 throu	gh 2001-02
OCIL ve the F			-
OSU vs. the E	3ig Ten0	SU at VCA	Overall
Illinois	3ig Ten0	SU at VCA	<b>Overall</b> 73-103
Illinois Indiana	3ig Ten 0	SU at VCA 11-39-4	<b>Overall</b> 73-103 81-106
Illinois Indiana *lowa	3ig Ten 0:	SU at VCA 11-3 9-4	<b>Overall</b> 73-103 81-106 76-78
Illinois Indiana* *lowa Maryland%	3ig Ten0	SU at VCA 11-39-410-5	<b>Overall</b> 73-103 81-106 76-78 6-9
Illinois Indiana* *lowa Maryland% Michigan	3ig Ten0	SU at VCA 11-39-4 10-53-3 13-2	<b>Overall</b> 73-103 81-106 76-78 6-9 97-78
Illinois	3ig Ten 0	SU at VCA	<b>Overall</b> 73-103 81-106 76-78 6-9 97-78 57-71
Illinois	Big Ten 0:	SU at VCA	<b>Overall</b> 73-10381-10676-786-96-977-7857-71
Illinois	3ig Ten 0:	SU at VCA	<b>0verall</b> 73-10381-10676-786-997-7857-7187-5817-4
Illinois	3ig Ten 0:	SU at VCA	<b>0verall</b> 73-10381-10676-786-997-7857-7187-5817-4119-47
Illinois	3ig Ten 0:	SU at VCA	<b>0verall</b> 73-10381-1066-96-957-7187-5817-4119-47

**Ohio State at Value City Arena** vs. Non-Conf.

\*-1998-99

vs. Big Ten

Total

1-0

and Nebraska) battle the Buckeyes twice during the regular season with three (Illinois, Purdue, Rutgers) traveling only to Columbus. Ohio State hits the road to face Iowa, Michigan State and Northwestern this year.

%Maryland played at VCA once as an ACC member

Wisconsin.....

\* Does not play at VCA in 2019-20

4-0..

..7-8...

.....117-40......

.88-72

.828-732

- Ohio State will play 19 regular-season games against 13 teams that advanced to postseason play in 2019. Fifteen games are scheduled vs. 2019 NCAA Tournament teams (Maryland-2, Minnesota-2, Michigan State-1, Michigan-2, Wisconsin-2, Villanova-1, Purdue-1, Cincinnati-1, Iowa-1, Kentucky-1, North Carolina-1) while four contests pit the Buckeyes vs. 2019 NIT squads (Indiana-2, Nebraska-2).
- · Every Ohio State game will be televised or streamed. CBS will feature the Buckeyes five times, FOX/FS1 will carry eight OSU games, ESPN Networks will broadcast nine games with BTN showing 10 games, which includes two BTN+ (Cedarville and Purdue Fort Wayne) games.

# **Holtmann Era in Columbus**

June 9, 2017 marked the first day of the Chris Holtmann era at Ohio State. After six seasons as a head coach, including three at Butler, Holtmann

# Roster Grows for 2020-21 Buckeyes

Chris Holtmann, now in his third year as the head coach of the Ohio State men's basketball team, announced the addition of two student-athletes to the program's roster for the 2020-21 season.

Eugene Brown III, a 6-6, 185-pound guard from Southwest Dekalb (Georgia) High School, and Zed Key, a 6-8, 230-pound forward from Long Island (New York) Lutheran High School, signed NCAA National Letters of Intent in early November.

Brown III was the first player from the class of 2020 to commit. Brown, a native of Decatur, Georgia, averaged 9.1 points, 4.6 rebounds and 1.3 assists over his first three years of his high school career, despite a leg injury sidelining him for most of his junior season. In five games as a junior he averaged 13.4 points, 5.4 rebounds and 2.8 assists.

"We are really excited about Eugene," Holtmann said. "He is a gifted perimeter player who has developed a great skill set thanks to many hours in the gym as a coach's son. He plays the game with the energy and competitiveness we want in our student-athletes."

Key, who hails from Brookville, New York, averaged 15.9 points and 8.5 rebounds his junior season. He also was a part of the 2019 New York State Federation Class AA State Championship team (25-2), who defeated Chris The King, 51-31, last March. Key played in four games at the 2019 National Basketball Players Association Top 100 camp, averaging 13.5 points, 6.5 rebounds and 2.5 blocks per game.

"Zed is a great addition to our university and program," Holtmann said. "He plays the game with a high level of physicality and understanding of the game. He has been a part of championship teams in New York and it became clear early on in the recruiting process how important winning is to him."

became the 14th head coach in Ohio State men's basketball history. In his young career to date, Holtmann already has earned coach-of-the-year honors in the Big South Conference (2013), where he spent three seasons coaching Gardner-Webb (2001-13), and in the Big East (2017) in the final of three seasons with the Bulldogs. His first game in Columbus, a win over Robert Morris, was the 200th of his head coaching career. Holtmann was named the 2018 Big Ten Coach of the Year, has won at least 20 games in each of his two seasons in Columbus, has taken the Buckeyes to back-to-back NCAA Tournament appearances and has won an NCAA game each season.

# Holtmann Reaches 50 Wins as a Buckeye

Chris Holtmann is working on 300 games as a head coach (285/171-114) and is off to an 12-5 start this year at Ohio State. He won game No. 50 as a Buckeye Nov. 22, 2019 in an 85-46 win over Purdue Fort Wayne at Value City Arena. Holtmann needed 74 games to reach 50 wins at

Ohio	State's All-Time Leading Scorers	
1.	Dennis Hopson	2 096
2.	Herb Williams	2 N1
3.	William Buford	
0.	Jerry Lucas	
5.	Kelvin Ransey	
5. 6.	Michael Redd	
7.		
7. 8.	Jim Jackson	
	Jay Burson	
9.	Deshaun Thomas	
10.	Dave Sorenson	
11.	Perry Carter	
12.	Robin Freeman	
13.	Allan Hornyak	
14.	Terence Dials	
15.	Jon Diebler	1,536
16.	Gary Bradds	
17.	Tony Campbell	1,529
18.	Evan Turner	1,517
19.	Jae'Sean Tate	1,512
20.	Troy Taylor	1,497
21.	Jerry Francis	
22.	David Lighty	1.458
23.	Bill Hosket	
24.	Paul Ebert	
25.	Larry Bolden	
26.	Brian Brown	
27.	Brent Darby	
28.	Marc Loving	1 220
29.	Jim Cleamons	
30.	Aaron Craft	
31	Jamar Butler	
32.	Clark Kellogg	
33.	Jared Sullinger	
34.	Keita Bates-Diop	
35.	Ronnie Stokes	
36.	Larry Siegfried	
37.	John Havlicek	
38.	Luke Witte	
39.	Lawrence Funderburke	
40.	Frank Howard	
41.	Jamaal Brown	1,139
42.	Richard Schnittker	
43.	Brad Sellers	1,122
44.	Curtis Wilson	1,120
45.	Ron Sepic	
46.	Mel Nowell	
47.	Scoonie Penn	
48.	Carter Scott	
50	Kam Williams	
51.	Jamie Skelton	
J.,	Ken Johnson	
53.	Kaleb Wesson	
54.	Bill Andreas	
55.		
56.	Jason Singleton	1,022
50. 57.		
57. 58.	Lenzelle Smith Jr	
59.	Sam Thompson	1,00

# Ohio State's All-Time Leading Rebounders

00	Otato o 7 tili Tillio	=ouding mosoumus	
1.	Jerry Lucas	1960-62	1,411
2.	Herb Williams	1978-81	1,111
3.	Perry Carter	1988-91	989
4.	Bill Hosket Jr.	1966-68	910
5.	Terence Dials	2002-06	876
6.	Clark Kellogg	1980-82	872
7.	Luke Witte	1971-73	819
8.	Jae'Sean Tate	2015-18	771
9.	Dave Sorenson	1968-70	761
10.	Ken Johnson	1998-2001	739
11.	John Havlicek	1960-62	720
12.	Jared Sullinger	2011-12	717
13.	Dennis Hopson	1984-87	712
14.	Gary Bradds	1962-64	706
15.	Evan Turner	2008-10	682
16.	Brad Sellers	1985-86	680
17.	William Buford	2009-12	666
18.	Frank Howard	1956-58	635
19.	Tony Campbell	1981-84	628
20.	Keita Bates-Diop	2015-18	621
21.	Jim Smith	1978-81	614
22.	Larry Huston	1957-59	593
23.	Michael Redd	1998-00	593

24.	Craig Taylor	1973-76	580
25.	David Lighty	2007-11	577
26.	Jerry Francis	1986-89	576
27.	Amir Williams	2012-15	562
28.	Deshaun Thomas	2011-13	560
29.	Jim Jackson	1990-92	552
30.	Lenzelle Smith Jr.	2011-14	551
04	1/ 1 1 14/		
31.	Kaleb Wesson	2018	547
<b>31.</b> 32.	Raleb Wesson Ron Sepic	1965-67	
			543
32.	Ron Sepic	1965-67	543
32. 33.	Ron Sepic J.J. Sullinger	1965-67 2004-06	543 535 529
32. 33. 34.	Ron Sepic J.J. Sullinger Lawrence Funderburke	1965-67 2004-06 1992-94	543 535 529 522
32. 33. 34. 35.	Ron Sepic J.J. Sullinger Lawrence Funderburke Jimmy Cleamons	1965-67	543 535 529 522

# **OSU Career 1,000 Points, 500 Rebounds**

1.	Dennis Hopson (1984-87)		
2.	Herb Williams (1978-81)	2.011	1.111
3.	Jerry Lucas (1960-62)		
4.	Michael Redd (1998-2000)		
5.	William Buford (2009-12)		
6.	Jim Jackson (1990-92)	1,785	552
7	Deshaun Thomas (2011-13)	1,630	560
8.	Dave Sorenson (1968-70)		
9.	Perry Carter (1988-91)	1,613	989
10.	Terence Dials (2002-06)	1,566	876
11.	Gary Bradds (1962-64)	1,530	706
12.	Tony Campbell (1981-84)	1,529	628
13.	Evan Turner (2008-10)	1,517	683
14.	Jae'Sean Tate (2015-18)	1,512	771
15.	Jerry Francis (1986-89)	1,486	576
16.	David Lighty (2007-11)	1,458	577
17.	Bill Hosket (1966-68)	1,441	910
18.	Marc Loving (2014-17)	1,338	511
19.	Jim Cleamons (1969-71)	1,335	522
20.	Clark Kellogg (1980-82)	1,285	872
21.	Keita Bates-Diop (2015-18)	1,272	621
22.	John Havlicek (1960-62)	1,223	720
23.	Lawrence Funderburke (1992-94)	1,179	529
24.	Frank Howard (1956-58)		
25.	Brad Sellers (1985-86)	1,122	680
26.	Ron Sepic (1965-67)	1,107	543
27.	Jared Sullinger (2011-12)	1,081	717
28.	Ken Johnson (1998-2001)		
29.	Kaleb Wesson (2018-present)	1,051	547



Kaleb Wesson

Ohio State, the fourth fasted among the 14 head coaches in OSU history.

Coach	Date gn	ıs to 50	50th win, Score
Fred Taylor	1/28/1961	64	Purdue, 92-62
Randy Ayers	12/18/1991	67 @Sa	anta Barbara, 82-75
Thad Matta	11/17/2006	68	Eastern Ky., 74-45
Chris Holtmann	11/22/2019	74	Purdue FW, 85-46
Eldon Miller	12/2/1979	76	Tennessee, 91-65
Gary Williams	1/7/1989	79	Wisconsin, 73-70
Harold Olsen	2/22/1927	80	@Indiana, 27-18
William Dye	2/27/1950	83	@Michigan, 69-58
Lynn St. John	1/1/1917	92	@ Elyria, 33-25

# Holtmann vs. the Ranked

In nine seasons as a head coach, three at Gardner Webb (2011-13), three at Butler (2015-17) and now in Year Three at Ohio State, Chris Holtmann is 19-30 overall against opponents ranked among the Associated Press Top 25. He was 0-2 at Gardner-Webb and 13-13 at Butler. His teams were 6-9 vs. Top 10 foes at Butler and 3-4 vs. Top 5 opponents. He is 7-15 at Ohio State.

Holtmann's 5 wins vs. Top 5 Opponents

Date	Opponent	AP Rank	Score
11/26/14	1-North Carolina	No. 5	74-66
1/4/17	Villanova	No. 1	66-58
2/22/17	at Villanova	No. 2	74-66
1/9/18	Michigan State	No. 1	80-64
2/7/18		No. 3	
1-Imperial Are	na, Atlantis Resort, Nas	sau, Bahamas	

# Ohio State vs. The Ranked

The Buckeyes have an all-time record of 171-274 (3-2 in 2019-20) vs. ranked opponents in the Associated Press Top 25. That includes a mark of 74-135 vs. Top 10 foes. As a ranked team, Ohio State is 523-157 all-time. In games when both teams enter with a Top 25 ranking, Ohio State is 80-79. When ranked among the Top 10 nationally, Ohio State is 344-80

State is 344-80.	
	All-Time (2019-20)
Ohio State in Top 25	523-157 (12-5)
Ohio State in Top 10	
Ohio State vs. Top 25	171-274 (3-2)
Ohio State vs. Top 10	74-135 (3-0)
Ohio State as No. 1 (AP)	72-6 (0-0)
Ohio State as No. 1 (ESPN)	24-4 (0-0)
Both Teams Ranked in Top 25	80-79 (3-2)
As the No. 2 Team Nationally	41-11 (0-1)
As the No. 3 Team Nationally	42-10 (0-1)
As the No. 5 Team Nationally	41-7 (2-1)
As the No. 6 Team Nationally	22-9 (2-0)
As the No. 10 Team Nationally	24-9 (4-0)
As the No. 11 Team Nationally	
As the No. 16 Team Nationally	
As the No. 18 Team Nationally	16-3 (2-0)
As the No. 21 Team Nationally	7-2 (1-0)
Ohio State vs.	
Teams ranked No. 6 Nationally	
Teams ranked No. 7 Nationally	8-15 (1-0)
Teams ranked No. 10 Nationally	7-11 (1-0)
Teams ranked No. 12 Nationally	
Teams ranked No. 22 Nationally	9-5 (0-1)

• The Buckeyes are 40-70 vs. Top 5 opponents all-time. The Buckeyes knocked off No. 1 Michigan State 80-64 in Columbus and No. 3 Purdue 64-63 in West Lafayette in 2018. Ohio State's last nonconference game vs. a Top 5 opponent was in New Orleans vs. No. 5 North Carolina in the CBSSports Classic (L, 86-72, 12/23/17). Ohio State's last win vs.

a non-conference Top 5 opponent was 74-67 in the CBS event over No. 4 Kentucky in Brooklyn, New York, Dec. 19, 2015. Ohio State was unranked vs. Michigan State, the Tar Heels and Wildcats. Against the nation's No. 1 team, Ohio State is 9-11 all-time, including a 6-5 record in Columbus. At Value City Arena, Ohio State is 29-27 vs. ranked opponents, 25-22 vs. ranked Big Ten foes, 6-3 vs. Top 5 teams and 3-2 against No. 1 ranked competition.

# Ohio Mr. Basketball at Ohio State

Junior Kaleb Wesson, a 6-9 center from nearby Westerville, Ohio, was named Mr. Basketball in the state of Ohio following his senior year at Westerville South High School in 2017. Wesson earned the 12th Ohio Mr. Basketball award among nine players to sign with the Buckeyes out of high school and the 13th among those to ultimately play for Ohio State. Tony Stockman earned the honor in 2000 but elected to start his career at Clemson. He later transferred to Ohio State and played in Columbus in 2004 and 2005.

Year	Mr. Basketball
2017	Kaleb Wesson
2013	Marc Loving
2009, 2010	Jared Sullinger
2008	William Buford
2007	Jon Diebler
2004	Jamar Butler
2000	Tony Stockman (Clemson/Ohio State)
1995	Damon Stringer
1991, 1992	Greg Simpson
1988, 1989	Iimmy Jackson

# Six Seasons with 20 Wins for Holtmann

Holtmann teams have won 20 or more games in each of his last six full years as a head coach. Ohio State finished 20-15 overall after the win vs. Iowa State and the loss to Houston in the 2019 NCAA Tournament. Gardner-Webb won 21 games in 2013 with Holtmann at the helm. Butler reached 23, 22 and 25 wins over the three seasons before Holtmann took over at Ohio State in 2017-18. Of Ohio State's 14 head coaches in the history of men's basketball, only Gary Williams and Thad Matta won 20 games in their first season in Columbus. The Buckeyes were 25-9 in 2017-18. Williams was 20-13 in 1987 and took the Buckeyes to the NCAA Tournament, where the team defeated Kentucky for its 20th win of the season before losing to Georgetown. Matta was 20-12 in 2005 but the Buckeyes were ineligible for postseason competition that year. The Buckeyes won their 20th game in the Big Ten Tournament over Penn State before ending the season with a loss to Wisconsin. Holtmann is the first Ohio State coach in history to win 20 regular-season games in his first year in Columbus. The 25 wins in 2017-18 is an Ohio State record for most wins by a first-year coach.

# Ohio State's 29 20-Win Seasons

The win over Iowa State in the opening round of the 2019 NCAA Tournament gave the Buckeyes win No. 20 for the 2018-19 season. The feat marked the 29th time in Ohio State men's basketball history the Buckeyes reached 20 victories in a season. The first was in 1950 when William H.H. Dye led the Buckeyes to a 22-4 record in his final of four seasons on the Ohio State sidelines. Fred Taylor was

the next coach in Columbus to guide Ohio State to the 20-win plateau with a 25-3 season in 1960, the year the Buckeyes reached and won the NCAA title game. Taylor led Ohio State to six 20-win seasons in his career, including a streak of four-consecutive from 1960-1963. Taylor's last 20-win campaign was in 1971. Eldon Miller led Ohio State to four 20-win campaigns from 1980-85 before Gary Williams coached two seasons with 20-13 records in 1987 and 1988. Randy Ayers's 1991 and 1992 seasons both ended with 20 or more wins with 27 and 26 respectively. The Thad Matta era (2005-2017) included 12-consecutive 20-win seasons from 2005-2016. Chris Holtmann has reached 20-plus wins in each of his seasons in Columbus to give the Buckeyes a total of 29 in Ohio State history.

# The Cincinnati Opener

Ohio State opened the 2018-19 season officially Nov. 7, 2018 at Cincinnati, the first meeting against the Bearcats on either team's campus since 1921 (Columbus/L, 33-17/Dec. 10, 1921) and the first time at Cincinnati since the 1920 season (Cincinnati/W, 35-13/Jan. 3, 1920). Ohio State earned a 64-56 win in the first game at renovated Fifth-Third Arena last year and is 8-4 all-time vs. the Bearcats after winning by the identical score, 64-56, Nov. 6 in Columbus. Three of the last sixmeetings have come in the NCAA Tournament. Cincinnati defeated the Buckeyes for the national championship in both 1961 and 1962. Ohio State defeated UC in the 2006 Wooden Tradition in Indianapolis (72-50) and then most recently in the 2012 NCAA East Regional Semifinals in Boston (81-66).

# Throwback Game at St. John Arena

Ohio State played Kent State as part of the 2019 Ohio State Classic at historic St. John Arena Nov. 25.

# A few notes on the venue:

- Ohio State first played at St. John Arena during the 1956-57 season. The last season the Buckeyes called SJA their home was 1997-98. Ohio State began playing at its current home, Value City Arena, in 1998-99.
- Ohio State has an overall record of 433-151 (.741) at SJA, which includes a 7-0 record in games played at SJA since the end of the 1998 season.
- Ohio State defeated Cleveland State 89-62 Nov. 23, 2018. The Buckeyes had last played at SJA in 2010, an 85-60 win over Western Carolina (12/12/2010).
- The facility is named after former Ohio State director of athletics and men's basketball coach L.W. St. John.
- The first game played at SJA was against Butler (12/1/1956), a 98-82 win for the Buckeyes.
- Capacity is 13,276. The CSU game was a sellout.
- · Since the Ohio State men's and women's basketball teams moved to Value City Arena, St. John has been the competition home for the men's and women's volleyball, wrestling, fencing and men's and women's gymnastics teams. Those teams moved out of SJA and into the Covelli Center on Ohio State's campus following the 2018-19 season.

# **OHIO STATE VS. PENN STATE**

# SERIES INFORMATION WITH PENN STATE Series ...... Ohio State leads 36-17 Games at Ohio State ......Ohio State leads 19-5 Games at Penn State ...... Ohio State leads 13-9 Neutral Site Games ...... Ohio State leads 4-3 Big Ten Tournament Games ...... Ohio State leads 4-2 Last Ohio State Win ......106-74 (12/7/19, Columbus) Last Penn State Win ...... 69-68 (3/2/18, New York) Longest Ohio State win streak ............................... 18 (2004-2014) Longest OSU home win streak ...... 9 (2000-2013) Longest OSU away win streak ...... 6 (2005-2013) Longest PSU win streak ....... 4 (1995-96)

Longest PSU home win streak ...... 5 (1995-99)

Longest PSU away win streak ................................. 2 (1995-96) Current Series Streak ......Ohio State W-2 Ranked OSU teams vs. Penn State ......19-7 OSU vs. ranked Penn State teams ...... 0-2 OSU record when both teams are ranked ......None

# WHEN OSU SCORES...

	U.	JU N	ecolu		U.	JU K	ecolu
	W	L	Pct.		W	L	Pct.
100+	2	0	1.000				
90-99	2	0	1.000	90+	4	0	1.000
80-89	2		0.400	80+			0.667
70-79	22		0.815	70+	28	8	0.778
60-69			0.647	60+	39	14	0.736
50-59	0		0.000	50+	39	17	0.696
40-49	0		0.000	40+	39	18	0.684
39 or fewer	0	0	0.000				
Total (57)	39	18	0.684				

OSII Pecord

# PENN STATE SERIES SCORING ANALYSIS

Points (Gms.)	OSU	PSU	Mar.	OSU Rcc
All Games (57)	4,143	3,821	322	39-18
Avg.	72.7	67.0	5.6	
OSU Wins (39)	2,916	2,457	459	
Avg.	74.8	63.0	11.8	
OSU Losses (18)	1,227	1,364	-137	
Avg.	18.0	75.8	-7.6	
In Columbus (27)	2,051	1,760	291	21-6
Avg.	76.0	65.2	10.8	
Home Wins (21)	1,609	1,290	319	
Avg.	76.6	61.4	15.2	
Home Losses (6)	442	470	-28	
Avg.	73.7	78.3	-4.7	
In Univ. Park (23)	1,615	1,594	21	14-9
Avg.	70.2	69.3	0.9	
Away Wins (14)	1,022	907	115	
Avg.	73.0	64.8	8.2	
Away Losses (9)	593	687	-94	
Avg.	65.9	76.3	-10	
Neutral Site (7)	477.0	467.0	10	4-3
Avg.	68.1	66.7		
Neutral Wins (4)	285.0	260.0	25	
Avg.	71.3	65.0		
Neutral Losses (3)	192.0	207.0	-15	
Avg.	64.0	69.0	-5.0	
Note: Includes statistics fro	m four (3-1) va	cated games f	from 1999	-2002

Saturday, Dec. 7 // Value City Arena (19,049) Columbus // W, 106-74

Satuday, Jan. 18 // Bryce Jordan Center (15,261) // University Park, Pennsylvania // Noon, ESPNU

# **GENERAL INFORMATION**

Location (Enrollment)	. University Park, Pa. (46,848)
Colors	Blue and White
Conference	Big Ten
Nickname	Nittany Lions
Arena (capacity)	Bryce Jordan Center (15,261)
Athletic Director	Sandy Barbour

# **BASKETBALL INFORMATION**

Head Coach	Patrick Chambers
Alma Mater	. Philadelphia University, 1994
Record at Penn State (Yrs.).	127-140 (8 Years)
Career Record (Yrs.)	169-168 (10 Years)



# **OSU VS. RANKED PENN STATE TEAMS**

Date	W/L	Site	OSU(#)-PSU(#)
1/3/96	L	Penn State	69-72(25)
3/9/96	L	@Penn State	70-86(16)

# **RANKED OSU TEAMS VS. PENN STATE**

MAINED	030	TEAMS VS. I ENIN STATE	-
Date	W/L	Site	OSU(#)-PSU(#)
12/23/61	W	Penn State	92(1)-49
1/2/92	W	Penn State	73(7)-63
2/27/99	L	@Penn State	85(10)-98
2/12/00	W	Penn State	88(5)-75
3/1/00	W	@Penn State	79(6)-73
3/10/00	L	vs. Penn State	66(4)-73
1/5/06	W	Penn State	104(18)-69
1/21/06	W	@Penn State	75(19)-65
3/10/06	W	vs. Penn State	63(7)-56
2/14/07	W	@Penn State	64(2)-62
2/21/07	W	Penn State	68(2)-60
2/3/10	W	Penn State	75(13)-62
2/24/10	W	@Penn State	75(9)-67
1/15/11	W	Penn State	69(2)-66
3/1/11	W	@Penn State	82(1)-61
3/13/11	W	vs. Penn State	71(1)-60
1/25/12	W	Penn State	79(4)-58
1/26/13	W	@Penn State	65(14)-51
1/29/14	L	Penn State-ot	70(24)-71
2/27/14	L	@Penn State	63(22)-65
2/11/15	W	Penn State	75(23)-55
3/4/15	W	@Penn State	77(23)-67
1/25/18	L	Penn State	79(13)-82
2/15/18	L	@Penn State	56(8)-79
3/2/18	L	vs. Penn State	68(13)-69
12/7/19	W	Penn State	106(6)-74
(#) indica	tes AF	ranking	

(#) indicates AP ranking

No.	Player	Gms	.Mins.	Avg.	FG	FGA	FG%	3FG	FGA	3FG%	FT	FTA	FT%	Pts.	Avg.	Rebs.	Avg
0	Alonzo Gaffney	1	4	4.0	0	0	0.000	0	0	0.000	0	0	0.000	0	0.0	0	0.0
1	L. Muhammad	2	64	32.0	9	17	0.529	6	9	0.667	10	10	1.000	34	17.0	7	3.5
2	Musa Jallow	3	26	8.7	1	8	0.125	0	4	0.000	3	4	0.750	5	1.7	1	0.7
3	D.J. Carton	1	20	20.0	1	3	0.333	0	0	0.000	6	7	0.857	8	8.0	0	0.0
4	D. Washington Jr	. 2	42	21.0	8	12	0.667	6	8	0.750	1	2	0.500	23	11.5	3	1.5
10	Justin Ahrens	1	4	4.0	1	2	0.500	1	2	0.500	0	0	0.000	3	3.0	0	0.0
13	CJ Walker	1	24	24.0	2	5	0.400	0	2	0.000	5	6	0.833	9	9.0	2	2.0
24	Andre Wesson	6	157	26.2	15	26	0.577	5	11	0.455	13	18	0.722	48	8.0	21	3.5
25	Kyle Young	3	59	19.7	8	9	0.889	0	0	0.000	3	6	0.500	19	6.3	14	4.7
32	E.J. Liddell	1	11	11.0	1	3	0.333	0	2	0.000	3	4	0.750	5	5.0	4	4.0
34	Kaleb Wesson	5	106	21.2	19	36	0.528	5	8	0.625	13	17	0.765	56	11.2	23	4.6
40	Danny Hummer	1	3	3.0	0	0	0.000	0	0	0.000	1	2	0.500	1	1.0	0	0.0

- SJA also is filled to capacity prior to each home football game during "Skull Session" where the Ohio State Marching Band practices and briefly welcomes the football Buckeyes on their way to Ohio Stadium.
- Between 1960 and 1964, the Buckeyes won 50-consecutive games on their home floor.

# Noting Ohio State vs. Ohio teams

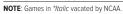
- Ohio State improved its record to 237-79 versus teams from Ohio with the 71-52 win over Kent State Nov. 25 in Columbus.
- Chris Holtmann has an 11-5 career record versus teams from Ohio.
- Ohio State is 29-1 vs. Ohio teams since the 1995-96 season. The loss was to Dayton in the 2014 NCAA Tournament. The Buckeyes fell 60-59 (3/20/2014) to the No. 22 Flyers.
- Ohio State is 179-30 in Columbus vs. Ohio teams, 50-41 in road games and 8-8 at neutral sites all-time.

# **OHIO STATE VS. PENN STATE**

SERIES HISTORY WITH PENN STATE

Date	W/L	osu	PSU	Site
12/30/50	L	58	67	N
12/23/61	W	92	49	<u>H</u>
12/8/73	W	72	65	<u>H</u>
12/7/75	L	68	74	Α
1/2/92	W	73	63	Н
1/5/93	W	71	68	Α
2/5/93	W	62	59	Н
1/19/94	W	79	57	<u>H</u>
2/19/94	W	60	57	Α
1/14/95	L	64	78	Н
3/1/95	L	68	75	Α
1/3/96	L	69	72	Н
3/9/96	L	70	86	Α
1/8/97	W	70	62	Н
3/1/97	L	55	56	Α
2/16/98	L	81	90	Α
2/28/98	L	85	89	<u>H</u>
<u>*11/20/98</u>	R W	70	62	<u>H</u>
2/27/99	L	85	98 (ot)	<u>A</u>
2/12/00	W	88	75	<u>H</u>
3/1/00	W	79	73	<u>A</u>
3/10/00	L	66	71	N
*1/10/01	L	<i>7</i> 5	78	<u>H</u>
*3/3/01	W	93	87	<u>A</u>
*1/16/02	W	76	57	<u>H</u>
2/12/03	W	76	67	<u>A</u>
1/10/04	L	47	64	Α
3/3/04	W	71	64	<u>H</u>
1/26/05	W	68	62	Н
2/12/05	W	66	56	<u>A</u>
3/10/05	W	72	69	N
1/5/06	W	104	69	<u>H</u>

1/21/06	W	75	65	Α
3/10/06	W	63	56	N
2/14/07	W	64	62	Α
2/21/07	W	68	60	<u>H</u>
1/29/08	W	68	56	Α
2/24/09	W	73	59	Н
2/3/10	W	75	62	<u>H</u>
2/24/10	W	75	67	Α
1/15/11	W	69	66	Н
3/1/11	W	82	61	Α
3/13/11	W	71	60	N
1/25/12	W	78	54	<u>H</u>
1/26/13	W	65	51	Α
1/29/14	L	70	71 (ot)	<u>H</u>
2/27/14	L	63	65	Α
2/8/15	W	75	55	Н
3/4/15	W	77	67	Α
1/21/16	W	66	46	Н
3/10/16	W	79	75	N
2/28/17	W	71	70	Α
1/25/18	L	79	82	Н
2/15/18	L	56	79	Α
3/2/18	L	68	69	N
2/7/19	W	74	70	Н
12/7/19	W	106	74	Н
MOTE C				





Penn State Series Records									
Ohio Sta	ate Team vs. F	Penn State	OSU W/L	Score	Penn St	ate Team vs.	Ohio State	OSU W/L	. Score
FG	43 (68)	Penn State (1/5/06)	W	104-69	FG	31 (61)	@Penn State (2/27/99)		98-85
FGA	83 (21)	Penn State (12/30/50)		67-58	FGA	72 (25)	Penn State (12/30/50)		67-58
FG %	63.2 (43-68)	Penn State (1/5/06)	W	104-69	FG %	55.8 (24-43)	Penn State (1/3/96)		72-69
3 FG	14 (26)	Penn State (12/7/19)	W	106-74	3 FG	11 (14)*	Penn State (1/25/18)		82-79
3 FGA	31 (11)	Penn State (3/10/05)	W	72-69	3 FGA	32 (9)	@ Penn State (1/29/08)	W	68-56
3 FG %	60.0 (6-10)	Penn State (1/19/94)	W	79-57	3 FG %	78.6 (11-14)	Penn State (1/25/18)		82-79
FT	30 (37)	Penn State (12/7/19)	W	106-74	FT	28 (36)	Penn State (2/28/98)		89-85
FTA	39 (26)	vs. Penn State (3/10/16)	W	79-75	FTA	36 (28)	Penn State (2/28/98)		89-85
FT %	1.00 (16-16)	Penn State (1/25/18)		82-79	FT %	92.3 (12-13)	Penn State (1/15/11)	W	69-66
OR	21	Penn State (3/10/00)		71-66	OR	20	@ Penn State (1/5/93)	W	71-68
DR	35	Penn State (1/25/12)	W	78-54	DR	34	Penn State (1/14/95)		78-64
Rebs.	66	Penn State (12/23/61)	W	92-49	Rebs.	44	Penn State (1/14/95)		78-64
PF	26	@ Penn State (2/27/99)		98-85	PF	28	Penn State (2/21/07)	W	68-60
Pts.	106	Penn State (12/7/19)	W	106-74	Pts.	98	@ Penn State (2/27/99)		98-85 -ot
Assists	28	Penn State (1/5/06)	W	104-69	Assists	22	@ Penn State (2/16/98)		90-81
Blocks		Penn State (2/12/00)	W	88-75	Blocks		@ Penn State (1/26/13)	W	65-51
Steals		Penn State (3/3/04)	W	71-64	Steals	10	@ Penn State (1/10/04)		64-47
		vs. Penn State					l vs. Ohio State		
FG	13 (22)	Doug Etzler (3/1/95)		75-68	FG	10 (14)*	Tony Carr (1/25/19)		82-79
FGA	23 (11)	Michael Redd (2/28/98)		89-85	FGA	25 (9)	Joe Crispin (3/3/01)	W	93-87
3 FG	10 (12)	Jon Diebler (3/1/11)	W	82-61	3 FG	7 (14)	Joe Crispin (2/27/99)		98-85
3 FGA	14 (2)	Scoonie Penn (3/10/00)		71-66	3 FGA	14 (5)	Shep Garner (2/28/17)	W	71-70
FT	13 (15)	Marc Loving (3/10/16)	W	79-75	FT	11 (16)	Marlon Smith (1/10/04)		64-47
FTA	16 (8)*	D'Angelo Russell (3/4/15		77-67	FTA	16 (11)	Marlon Smith (1/10/04)		64-47
OR	8	Jermaine Tate (1/3/96)		72-69	OR	7	Geary Claxton (1/26/05)	W	68-62
DR	14	Shun Jenkins (2/12/03)	W	76-67	DR	10	John Amaechi (2/19/94)	W	60-57
Rebs.	17	Shun Jenkins (2/12/03)	W	76-67	Rebs.	14	John Amaechi (2/19/94)	W	60-57
Pts.	32	Michael Redd (2/28/98)		89-85	Pts.	30	Tony Carr (2/15/18)		56-79
Assists	8	Evan Turner (2/24/09)	W	73-59	Assists		Ben Luber (3/10/06)	W	63-56
Blocks	8	Ken Johnson (2/12/00)	W	88-75	Blocks		Calvin Booth (2/16/98)		90-81
Steals		Carlos Davis (2/16/98)		90-81	Steals	4	Geary Claxton (1/21/06)	W	75-64

# **HEAD COACH CHRIS HOLTMANN**

Chris Holtmann took over the Ohio State men's basketball head coaching position June 12, 2017 after a successful three-year stint as head coach at Butler (2015-2017). He was an assistant at Butler during the 2013-14 season after a three-year run as head coach Gardner-Webb (2011-13).



Holtmann was named conference coach of the year at both his previous stops earning the honor in 2013 in the Big South and then in 2017 in the Big East following a 25-9 campaing with the Bulldogs. He earned the 2018 Big Ten Coach of the Year Award as well after a 25-9 overall record and a 15-3 campaign and second-place finish in the Big Ten regular season.

The 14th head coach in Ohio State history, Holtmann is a 1994 graduate of Taylor University, where he majored in Psychology. He also has a master's degree in Athletics Administration from Ball State (2000). He was elected to the Taylor University Athletics Hall of Fame in October of 2018.

As a player at Taylor, he earned NAIA All-America status in 1994 under the direction of Paul Patterson.

Prior to becoming a head coach, Holtmann was an assistant for John Groce (Ohio U.) and Brandon Miller (Butler). Both Groce and Miller were former Ohio State assistant coaches.

HOLTMANN'S CAREER RECORD BY YEAR									
AS AN ASSISTANT									
Year	School	Record	Conference	Postseason					
1998-99	Geneva	11-20							
1999-2000	Taylor	19-14	6-8						
2000-01	Taylor	17-16	7-7						
2001-02	Taylor	25-7	11-3						
2002-03	Taylor	25-9	10-4	NAIA First Round					
2003-04	Gardner-Webb	9-20	6-14						
2004-05	Gardner-Webb	18-12	13-7						
2005-06	Gardner-Webb	9-20	6-14						
2006-07	Gardner-Webb	9-21	7-11						
2007-08	Gardner-Webb	16-16	9-7						
2008-09	Ohio University	15-17	7-9						
2009-10	Ohio University	22-15	7-9						
2013-14	Butler	14-17	4-14						
AS A HEAD COACH									
Year	School	Record	Conf/Place	Postseason					
2010-11	Gardner-Webb	11-21	6-12/9th						
2011-12	Gardner-Webb	12-20	6-12/9th						
2012-13	Gardner-Webb	21-13	11-5/2nd (South)	CIT First Round					
3-Year Gardner-Webb	Record	44-54	23-29						
2014-15	Butler	23-11	12-6/3rd	NCAA Third Round					
2015-16	Butler	22-11	10-8/4th	NCAA Third Round					
2016-17	Butler	25-9	12-6/2nd	NCAA Sweet 16					
3-Year Butler Record		70-31	34-20						
2017-18	Ohio State	25-9	15-3/2nd	NCAA Second Round					
2018-19	Ohio State	20-15	8-12/8th	NCAA Second Round					

# **HOLTMANN VS. ALL OPPONENTS**

OpponentV	V L
Alice Lloyd College1	0
Appalachian State1	
Arizona1	0
Arizona State	
Austin Peay1	0
Belmont1	0
Bucknell2	2 0
Butler	) 2
Campbell2	2 2
Central Arkansas1	0
Charleston2	2 0
Charleston Southern4	2
Chattanooga2	2 0
Cincinnati4	. 0
Citadel	3 0
Clemson	) 2
Cleveland State1	0
Coastal Carolina3	3 4
Covenant 1	
Creighton4	3
Delaware State1	
DePaul	0
East Carolina	) 2
Eastern Kentucky	) 1
Elon	) 1
Florida State	) 1
Georgetown4	1 3
Gonzaga	) 2

High Point3	4
Houston0	1
Howard1	n
Illinois2	2
Indiana5	3
Indiana State2	1
IUPUI1	0
lowa3	2
	_
Iowa State1	0
Kennesaw State1	0
Kent State1	0
Kentucky1	0
Lees-McRae1	0
Liberty1	4
Lipscomb 1	1
Longwood1	0
Louisville0	1
Loyola Maryland1	0
Maine 1	0
Marquette5	1
Maryland1	3
Mary Washington 1	0
Massachusettes Lowell1	0
Mercer1	0
Miami, Florida0	1
Miami, Ohio1	Ô
Michigan1	3
•	3
Michigan State1	•
Middle Tennessee1	0

2019-20

3-Year Ohio State Rcd.

Nine-Year Collegiate Record

Minnesota2
Missouri State1
Morgan State1
Nebraska3
Norfolk State1
North Carolina1
North Carolina Asheville2
Northern Colorado1
Northeastern1
Northwestern4
Notre Dame0
Oklahoma0
Penn State2
Presbyterian2
Providence2
Purdue2
Purdue Fort Wayne2
Radford4
Radford
Radford       4         Robert Morris       1         Rutgers       2         Samford       1
Radford
Radford       4         Robert Morris       1         Rutgers       2         Samford       1         Savannah State       0         Seton Hall       5
Radford       4         Robert Morris       1         Rutgers       2         Samford       1         Savannah State       0         Seton Hall       5         South Carolina State       2
Radford       4         Robert Morris       1         Rutgers       2         Samford       1         Savannah State       0         Seton Hall       5         South Carolina State       2         South Dakota State       1
Radford       4         Robert Morris       1         Rutgers       2         Samford       1         Savannah State       0         Seton Hall       5         South Carolina State       2
Radford       4         Robert Morris       1         Rutgers       2         Samford       1         Savannah State       0         Seton Hall       5         South Carolina State       2         South Dakota State       1         Southeast Missouri       1         Southern III. Edwardsville       1
Radford       4         Robert Morris       1         Rutgers       2         Samford       1         Savannah State       0         Seton Hall       5         South Carolina State       2         South Dakota State       1         Southeast Missouri       1
Radford       4         Robert Morris       1         Rutgers       2         Samford       1         Savannah State       0         Seton Hall       5         South Carolina State       2         South Dakota State       1         Southeast Missouri       1         Southern III. Edwardsville       1         Southern Utah       1         Spalding       1
Radford       4         Robert Morris       1         Rutgers       2         Samford       1         Savannah State       0         Seton Hall       5         South Carolina State       2         South Dakota State       1         Southeast Missouri       1         Southern III. Edwardsville       1         Southern Utah       1

12-5

57-29

171-114 (.600)

2-4

0 0

25-19

Ohio State

Stetson1	0
Syracuse0	1
Temple1	0
Tennessee1	1
Tennessee Martin 1	0
Tennessee Tech1	1
Texas1	0
Texas Southern1	0
Texas Tech1	0
UCLA1	0
Utah1	0
Vanderbilt1	0
Vermont1	0
Villanova3	4
Virginia0	1
Virginia Intermount1	0
Virginia-Wise Highland1	0
VMI3	3
Wake Forest 0	1
West Virginia0	1
Western Carolina 1	0
William and Mary1	1
Winthrop 3	4
Wisconsin1	2
Wofford 0	1
Xavier3	5
Youngstown State1	0
Totals (.600)171	114

5 NCAA/1 CIT

# THE LAST TIME OHIO STATE...

# SCORING

100 Points Scored in OT vs. Big Ten 120 Points Scored 50 or Fewer Points Scored

vs. Big Ten

50 Points Scored at Halftime

vs. Big Ten 50+ Points Scored in Both Halves

60 Points Scored at Halftime 50 Points Scored in Either Half

vs. Big Ten

60 Points Scored in Either Half

vs. Big Ten

10 or Fewer Pts Scored before Half 15 or Fewer Pts Scored before Half

20 or Fewer Pts Scored during a Half vs. Bia Ten

30+ point improvement 1st to 2nd half/W 30+ point improvement 1st to 2nd half/L

106, vs. Penn State (12/7/19) 121, vs. George Mason (1/8/95) 50. at Northwestern (3/6/19) 50, at Northwestern (3/6/19)

106, vs. Penn State (12/7/19)

101, vs. LSU (2-0T) (1/15/10)

60, vs. Marshall (11/25/16) 58, vs. Penn State (1/5/06)

52/50 vs. North Carolina A&T (11/12/10)

60, vs. Marshall (11/25/16) 60 (2), vs. Penn State (12/7/19) 60 (2), vs. Penn State (12/7/19) 60 (2), vs. Penn State (12/7/19)

60 (2) vs. Penn State (12/7/19) 9, vs. Michigan State (2/7/96) 9, vs. Michigan State (2/7/96)

20 (2) at Indiana (1/11/20) 20 (2) at Indiana (1/11/20)

+31 (22/53 W, 75-56) vs. Youngstown State (12/18/18) +31 (16/47 L, 73-67 OT) vs. Wisconsin (3/10/19)

# Individual

40 Points by a Player vs. Big Ten 30 Points by a Player

vs. Big Ten Double-Double in 1st Half Double-Double in 1st Half (Big Ten) Triple-Double (Pts./Rebs./Asts.)

Double-Double (Pts./Reb.) vs. Big Ten

Double-Double (Pts./Asts.) vs. Big Ten 2+ Double-Doubles, game

Double-Double off the bench

2+ Double-Doubles off bench-Season Two Players with 20+ Points

Two Freshmen with 20+ Points

Three Players with 20 Points

Two Players with 25 Points

25 points in 1st half 25 points in either half

vs. Big Ten 25+ pts in back to back games

25+ pts in 3 consecutive games

Player scored 20+ off the Bench

Player had 20+pts, 15+ Rebounds 5-Consecutive 20 pt. Games

Scored 15+ consecutive pts in a game

# Double Figures

Five Players in Double Figures

vs. Big Ten

Six Players in Double Figures

vs. Big Ten

Seven Players in Double Figures

Zero Players in Double Figures Five Starters in Double Figures

Zero Starters in Double Figures

# FIELD GOALS

40 Field Goals 30 Field Goals

40, Jared Sullinger, vs. IUPUI (12/19/10)

42, Clark Kellogg, vs. Northwestern (1/15/81)

31, Kaleb Wesson vs. Youngstown State (12/19/18)

35, Keita Bates-Diop vs. Illinois (2/4/18)

Kaleb Wesson (11p/11r) vs. UMass Lowell (11/10/19) Jae'Sean Tate (13p/10r) vs. Wisconsin (2/23/17) JaQuan Lyle vs Rutgers (16p/12r/11a on 1/13/16) Kaleb Wesson (13p/14r) vs. Nebraska (1/14/20) Kaleb Wesson (13p/14r) vs. Nebraska (1/14/20) JaQuan Lyle (10p/11a) vs. Jackson St. (11/23/16) JaQuan Lyle (16p/12r/11a) vs. Rutgers (1/13/16) Keita Bates Diop (35/13); Kaleb Wesson (10/10)

vs. Illinois (2/4/18, W 75-67) Trebor Thompson (17p/17r) vs. Connecticut (12/10/16) Trevor Thompson (10p/13r), vs. FDU (12/3/16);

(17p/17r) vs. Connecticut (12/10/16) C.J. Jackson (20), Kaleb Wesson (27) vs. Rutgers (2/2/19)

D'Angelo Russell (23), Jae'Sean Tate (20) at Rutgers (2/8/15)

Back to Back Gms Two Players with 20 Pts J. Sullinger (30), D. Thomas (22) vs. Purdue (3/9/12), J. Sullinger (24), D. Thomas (22) vs. Michigan (3/10/12) Keita Bates-Diop (24), Kam Williams (20), C.J. Jackson (20) SDSU (3/15/18)

> D. Lighty (26) and J. Sullinger (26), vs. Florida (11/16/10)

D. Russell (25) at Minnesota (1/6/15)

Justin Ahrens (25-2nd/29 for game) vs. Iowa (2/26/19) Justin Ahrens (25-2nd/29 for game) vs. lowa (2/26/19) Keita Bates-Diop (27) at Iowa 1/4/18,

(32) vs. MSU 1/7/18, (26) vs. Maryland 1/11/18 Keita Bates-Diop (27) at Iowa 1/4/18,

(32) vs. MSU 1/7/18, (26) vs. Maryland 1/11/18 20, Duane Washington Jr. (20) vs.

Purdue Fort Wayne (11/11/18) 20/15, Jae'Sean Tate at Michigan (2/18/18) Deshaun Thomas (1/2-13/2013)

16 (half 2), JaQuan Lyle at Illinois (1/1/17)

vs. Nebraska (1/14/20); A. Wesson (11), Young (10), K. Wesson (13), D.J. Carton (13), CJ Walker (18), E.J. Liddell (10)

vs. Nebraska (1/14/20); A. Wesson (11), Young (10), K. Wesson (13), D.J. Carton (13), CJ Walker (18), F.J. Liddell (10)

vs. Nebraska (1/14/20); A. Wesson (11), Young (10), K. Wesson (13), D.J. Carton (13), CJ Walker (18), E.J. Liddell (10)

vs. Nebraska (1/14/20); A. Wesson (11), Young (10), K. Wesson (13), D.J. Carton (13), CJ Walker (18), F.I. Liddell (10)

Bethune-Cookman (11/25/89) Jackson, Lee, Carter, Brown, Baker, Jent, Skelton

vs. Illinois (1/24/96)

vs. Nebraska (1/14/20); A. Wesson (11), Young (10), K. Wesson (13), D.J. Carton (13), CJ Walker (18) at Creighton (11/15/16)

40 (67), vs. Robert Morris (11/10/17) 30 (55) vs. Nebraska (1/14/20)

30 FGs in Back to Back games

in Overtime

20 or Fewer Field Goals

vs. Big Ten

15 or Fewer Field Goals

Starters Made 1st 15 Field Goals Att.

Team made 10-Consecutive FGs

#### Individual

Made 10+ consecutive 2 pt FGs Made 15+ consecutive 2 pt. FGs

10 Field Goals Made

10 Field Goals and Free Throws Made

#### **Field Goal Attempts**

40 or Fewer Attempts 70 Attempts

80 Attempts

# **Field Goal Percentage**

70+ Percent Shooting 60+ Percent Shooting

vs. Big Ten

Back to Back Games 60+ Pct. Shooting

Five-Consecuive gms 50+ FG Pct.

50+ Percent Shooting

vs. Big Ten

30 Percent Shooting or Less

70+ Percent Shooting (half).

vs. Big Ten Individual

Perfect from the field (min. 10 made)

# THREE-POINTERS

10 3-Pointers

vs. Big Ten 10 3-pointers in a half

15 3-Pointers

Zero 3-Pointers

Eight Players with a Made 3-pointer Three Players with 4 Made 3s in a game

Equal 3s and 2s More 3s than 2s

# Three-Point Attempts

35 or More Attempts 30 or More Attempts

25 or More Attempts 10 or Fewer Attempts

# **FREE THROWS**

# Team

25 Made Free Throws

vs. Big Ten 30 Made Free Throws

Five or Fewer Made Free Throws

vs. Big Ten

15 Consecutive Made Free Throws Final 15 points scored from FT line Perfect from FT line (min 15 made)

# Attempts

10 or Fewer Free Throws Attempted 30 Free Throws Attempted 40 Free Throws Attempted

#### 50 Free Throws Attempted Individual

10 Made Free Throws

# REBOUNDS

# Team

50 Rebounds 60 Rebounds 50 vs. Big Ten

# Individual

10+ Rebounds 15 Rebounds 20 Rebounds 25 Rebounds

Three Players with 10 Rebounds 12+ Rebounds before halftime

# ASSISTS

# Team

30 or More Assists 25 or More Assists vs. Big Ten Five or Fewer Assists 30 (50) Villanova (11/13/19); 30 (66) Stetson (11/18/19);

31 (58) vs. Purdue Fort Wayne (11/22/19)

33 (69), Indiana (2/23/18 2ot) 17 (52), at Indiana (1/11/20)

17 (52), at Indiana (1/11/20)

15 (48), vs. West Virginia (12/29/19) vs. N. Florida (11/29/13): Scott (3-3), A. Williams (4-4), Smith Jr. (2-2), Craft (3-3), Ross (3-3)

vs. William&Mary (12/9/17); (6 2s/4 3s) 19:18-12:24 (2nd)

10, K. Wesson vs Youngstown State (12/18/18)

17, Deshaun Thomas vs. SC Upstate (6, 12/14/11) and South Carolina (11, 12/17/11)

10 (14), Kaleb Wesson vs. Youngstown State (12/18/18) 10/11, Kaleb Wesson vs. Youngstown State (12/18/18)

37 (21), vs. Northwestern (1/29/11) 72 (27), vs. South Dakota State (3/15/18)

.714 (35-49), vs. Presbyterian (12/15/07) .607 (34-56), vs. Purdue Fort Wayne (11/11/18)

.660 (31-47), at Wisconsin (12/2/17) .653 (32-49), vs. Marguette (11/18/14)

82 (45), vs. Marshall (11/25/16)

.617 (37-60), UMass-Lowell (11/14/14) (11/29-12/14/13 vs. UNF (.692), vs. Maryland (.521),

vs. CCSU (.527), vs. Bryant (.525), vs. NDSU (.529) .545 (30-55) vs. Nebraska (1/14/20) .545 (30-55) vs. Nebraska (1/14/20) .266 (17-64), at Northwestern (3/6/19) .708 (17-24/2nd) vs. High Point (12/29/18)

.783 (18-23/1st) at Wisconsin (12/2/17)

10 (10), Jae'Sean Tate vs. Northeastern (11/19/17)

10/22, vs. Nebraska (1/14/20) 10/22, vs. Nebraska (1/14/20) 12/18 (2) vs. Penn State (12/7/19) 15/28, vs. Purdue Fort Wayne (11/11/18)

0/11, at Indiana (3/2/14) 8, vs. Maryland (1/11/18) K. Wesson (4-6), Muhammad (4-5), Washington Jr. (4-6)

vs. Penn State (W, 106-74) 12/12 vs. Michigan State (3/15/19) 8/7 vs. West Virginia (12/29/19)

40 (12), vs. South Dakota State (3/15/18)

30 (13), vs. Purdue Fort Wayne (11/22/19) 26 (9), at Indiana (1/11/20) 9 (5), at Wisconsin (2/1/14)

30 (37) vs. Penn State (12/7/19) 30 (37) vs. Penn State (12/7/19) 30 (37), vs. Penn State (12/7/19) 5 (7), at Maryland (2/23/19) 5 (7), at Maryland (2/23/19) 16 (16-16) vs. Penn State (1/25/18) vs. Stanford (11/24/17) W 79-71 16-16 vs. Penn State (1/25/18)

10 (10), vs. Michigan State (3/15/19) 37 (30) vs. Penn State (12/7/19) 42 (31), vs. Syracuse (3/24/12) 51 (38) vs. Ohio (11/12/13)

10 (15), Kaleb Wesson vs. West Virginia (12/29/19)

51, vs. Robert Morris (11/10/17) 61, vs. Marshall (11/25/16) 51, at Illinois (1/28/16)

14, Kaleb Wesson (13p/14r) vs. Nebraska (1/14/20) 15, Jae'Sean Tate (20p/15r) at Michigan (2/18/18) 22, Herb Williams vs. Marshall (11/28/77)

30, Jerry Lucas (3/9/62) Carter, Jent, Robinson, vs. Tenn. State (12/17/90) 12, Trevor Thompson vs. Youngstown St. (12/20/16)

30, vs. VMI (11/23/11) 26, vs. UCLA (12/22/18) 25, vs. Maryland (1/11/18) 4, Michigan State (2/23/16) Individual

10 Assists

15 Assists

Consecutive games with 10 or more

3 consecutive games with 10 or more

Most assists in back to back games

Most assists in 3 consecutive games

**TURNOVERS** 

Five or Fewer Turnovers

vs. Big Ten

STEALS

10 or More vs. Big Ten

10+ in consecutive games

10+ in 3 consecutive games

15 or More 0 steals

Individual

5 Steals 3 Players 3 or more

BLOCKS

10+ Blocks Team

vs. Big Ten

0 Blocked Shots

vs. Big Ten 6 players with at least 1 block

7 players with at least 1 block 3 players with at least 3 blocks

Individual

5 Blocks

10 Blocks PLAYER USAGE

Six Players Used

Seven Players Used

Playing 40 Minutes (non-OT) Playing 45 Minutes (OT)

**FOULS** 

Three Players Fouled Out

vs. Big Ten

MARGIN OF VICTORY

40-Point Victory

vs. Big Ten 30-Point Victory

30+ Pt. Wins, Back-to-Back Home Games

3 30-point Big Ten wins, season

50-Point Victory

60-Point Victory

70-Point Victory

80-Point Victory

Halftime/Deficits

20+ Point Lead at Halftime

vs. Big Ten 30-Point Lead at Halftime

30+ Deficit at Halftime

20+ Deficit at Halftime 10-Point Halftime Deficit Overcome

10-Point Deficit Overcome (any point)

20-Point Halftime Deficit Overcome

20-Point Deficit Overcome

15-19 Point Deficit Overcome

10, Keyshawn Woods vs. UCLA (12/22/18)

16, Shannon Scott vs. Sacred Heart (11/23/14)

Shannon Scott: 14 vs. Marquette (11/18/14); 16 vs. Sacred Heart (11/23/14)

Shannon Scott: 11 vs UMass-Lowell (11/14/14); 14 vs.

Marquette (11/18/14); 16 vs. Sacred Heart (11/23/14) 30, Shannon Scott: 14 vs. Marquette (11/18/14); 16 vs. Sacred Heart (11/23/14)

41, Shannon Scott: 11 vs UMass-Lowell (11/14/14); 14 vs. Marquette (11/18/14); 16 vs. Sacred Heart (11/23/14)

5 vs. Michigan State (1/5/19) 5 vs. Michigan State (1/5/19)

12, vs. Indiana (3/14/19)

12, vs. Indiana (3/14/19)

10 vs. Illinois (1/3/15); 10 at Minnesota (1/6/15) 10 vs High Point (12/10/14); 10 vs. Morehead St.

(12/13/14); 18 vs. NC A&T (12/17/14) 18, vs. NC A&T (12/17/14)

vs. Michigan (2/16/16)

5, Musa Jallow vs. Purdue (1/23/19) Scott (3), Craft (3), Ravenel (3) vs. Minnesota (2/20/13)

10, at Wisconsin (1/12/17)

10. at Wisconsin (1/12/17)

vs. Houston (3/24/19)

vs. Maryland (1/18/19)

vs. Nebraska (1/14/20)

vs. North Carolina (12/20/14)

Thompson (3), Bell (3), Bates-Diop (3)

vs. Youngstown St. (12/20/16)

5, Keita Bates-Diop at Rutgers (1/14/18) 11, Ken Johnson, vs. lowa (2/9/00)

vs. Michigan State (2/21/10)

vs. Akron (3/15/16)

Andre Wesson vs. Iowa (2/26/19) Keita Bates-Diop at Indiana-OT (2/23/18)

A. Wesson, K. Wesson, Muhammad, vs.

Michigan State (1/5/19)

A. Wesson, K. Wesson, Muhammad, vs.

Michigan State (1/5/19)

107-61 (+46) vs. Purdue Fort Wayne (11/11/18) 102-62 (+40), vs. Northwestern (1/10/91)

80-48 (+32) vs. SEMO (12/17/19)

106-74 (+32) vs. Penn State (12/7/19) 80-48 (+32) vs. SEMO (12/17/19)

106-74 (+32) vs. Penn State (12/7/19)

vs. Northwestern (87-54), Nebraska (71-40),

at Nebraska (79-45) in 2012 97-43 (+54) vs. High Point (12/10/14)

100-40, vs. UT Martin (12/27/10) 116-44, vs. Chicago State (11/30/91)

88-2, vs. Ohio (2/6/1903)

45-18 (+27), vs. Morgan State (11/29/19)

49-26 (+23), at Wisconsin (12/2/17)

47-17 (+30), vs. Northeastern (11/19/17)

48-18 (-30) at Indiana (1/10/16)

45-21 (-24) at Penn State (2/15/18)

-13, Michigan (12/4/17), down 43-30, W 71-62

-10 vs. YSU (12/18/18), down 14-4 12:53-1st W 75-56 -20, vs. Penn State (3/3/01)

-20, Michigan (12/4/17), down 43-23 1:31-1st W 71-62

-15, vs. Illinois (2/4/18), 30-15 (1st), W 75-67

# VS. RANKED OPPONENTS

**Ohio State Played a Ranked Opponent** 

71-65 vs. No. 6 Kentucky (12/21/19) Ohio State Win Ohio State Loss 67-55, at No. 12 Maryland (1/7/20)

80-64, vs. No. 1 Michigan State (1/7/18)

81-68, vs. No. 1 Indiana (2/10/13)

64-63, at No. 3 Purdue (2/7/18)

No. 1, vs. Kentucky (3/25/11)

No. 5, vs. Wisconsin (1/3/20)

72-63. Akron (3/16/16) 73-67, Wisconsin (3/10/19)

67-66, vs. Butler (11/26/17)

80-78, at Indiana (2/23/18 2ot)

80-78, at Indiana (2/23/18 2ot)

74-72, vs. Siena (3/20/09)

93-92, vs. Purdue (3/5/81)

97-96, vs. Rutgers (12/30/78)

49-48, Wisconsin (2/25/07)

58-57, Nebraska (2/18/17)

69-68, vs. Michigan (3/22/07)

69-68 vs. Penn State (3/2/18)

71-70, at Penn State (2/28/17)

55-56, at Penn State (3/1/97)

64-56, vs. Cincinnati (11/6/19)

73-53, vs. Georgia Tech (12/16/03)

55-75, at Connecticut (12/12/15)

United Center, Chicago

86-59, vs. No. 17 Gonzaga (11/23/17)

Veterans Coliseum, Portland, Oregon

77-67, vs. Illinois (12/5/18)

74-49, at No. 7 North Carolina (12/4/19)

at Big Ten Tournament, Indianapolis

Big Ten Tournament, MSG in New York

72-68, at Michigan State (1/7/14)

65-49, at No. 5 Michigan (1/29/19)

65-49, at No. 5 Michigan (1/29/19)

71-65, vs. No. 6 Kentucky (12/21/19)

77-70, vs. No. 6 Michigan St. (3/15/19)

75-72, vs. Virginia Commonwealth (3/19/15)

Ohio State Played an AP No. 1-Ranked Team

Ohio State Win

Ohio State Loss

Ohio State Played an AP Top 5 Team Ohio State Win

Ohio State Loss vs. Big Ten

Ohio State Played an AP Top 10 Team

Ohio State Win

Ohio State Loss

**Ohio State was Ranked** 

AP Nn 1

AP Top 10

OVERTIME **Overtime Game** 

Ohio State Home Win

Ohio State Home Loss

Ohio State Neutral Win Ohio State Neutral Loss

Ohio State Away Win

Ohio State Away Loss

**Double Overtime Game** Ohio State Win

Ohio State Loss **Triple Overtime Game** 

Ohio State Win Ohio State Loss

**One-Point Games** 

Ohio State Home Win Ohio State Home Loss

Ohio State Neutral Win

Ohio State Neutral Loss

Ohio State Away Win

Ohio State Away Loss

**OPENERS** 

**Home Openers** Ohio State Win

Ohio State Loss **Road Opener** 

Ohio State Win

Ohio State Loss

**Neutral Opener** 

Ohio State Win Ohio State Loss

What a Decade for the Buckeyes With the start of a new year and decade in 2020, here is a look at what Ohio State men's basketball accomplished over the last 10 years.

# Ohio State Men's Basketball (2010 to 2019)

256-Total Wins

162-Home Wins

135-Wins vs. Big Ten Opponents

14-NCAA Tournament Wins

9-20-win seasons (2010, 11, 12, 13, 14, 15, 16, 18, 19)

8-NCAA Tournament Appearances (2010, 11, 12, 13, 14, 15, 18, 19)

7-NCAA Tournaments with at least 1 win (2010, 11, 12, 13, 15, 18, 19) 4-Top 2 Finishes in the Big Ten Regular season (2010, 2011, 2012, 2013-2nd)

4-NCAA Sweet 16 Appearances (2010, 11, 12, 13)

5-B1G Tournament Championship Game Appearances (2010, 11, 12, 13, 14)

3-Big Ten Tournament Titles (2010, 11, 13)

3-Big Ten Regular Season Titles (2010, 11, 12)

2-Elite Eight Appearances (2012, 2013) 2-30-win seasons (34-2011, 31-2012)

1-Final Four (2012)

# THE LAST TIME AN OPPONENT...

# Team

Scored 100 Points Scored 120 Points Scored 50 or Fewer Points Big Ten Opponent

#### Half

50 Points Scored at Halftime 60 Points Scored at Halftime 50 Points Scored in Fither Half By a Big Ten Opponent 60 Points Scored in Either Half 15 or Fewer Pts Scored before Half By a Big Ten Opponent 20 or Fewer Points Scored during a Half By a Big Ten Opponent

## Individual

40+ Points by a Player 30+ Points by a Player Double-Double (Pts./Reb.) Triple-Double (Pts./Reb./Asts.) Two Players with 20 Points Three Players with 20 Points

Two Players with 25 Points

Player scored 20+ Points off the Bench

# **Double Figures**

Five Players in Double Figures

By Big Ten Opponent

Six Players in Double Figures

Zero Players in Double Figures

# FIELD GOALS

30 Field Goals By Big Ten Opponent in OT

20 or Fewer Field Goals By Big Ten Opponent

20 or Fewer FGs in back to back games

# By Big Ten Opponents

15 or Fewer Field Goals By Big Ten Opponent 1-5 2-pt FGs made in a half

# Field Goal Attempts

40 or Fewer Attempts 70+ Attempts By Big Ten Opponent 80 Attempts 90 Attempts 70 Percent Shooting

# Field Goal Percentage

60 Percent Shooting by Big Ten Opponent 50 Percent Shooting by Big Ten Opponent Under 30 Pct. Shooting by Big Ten Opponent

Under 20 Pct. Shooting

Under 20 Pct. Shooting/Half

# THREE-POINTERS

10 3-Pointers By Big Ten Opponent 17 3-Pointers Most By Big Ten Opponent Zero 3-Pointers By Big Ten Opponent More 3s than 2s

Back to Back teams with more 3s than 2s

Equal 3s and 2s

Back to Back to Back with 10+ 3-Pointers

100, at Maryland (1/16/15) 113, LSU (2-0T) (1/15/10) 122, Indiana (2/2/59) 40, Youngstown St. (12/20/16) 46, vs. Penn State (1/26/16)

54, Indiana (3/4/17) 61, Illinois (2/17/88)

50 (2), Michigan State (1/5/19) 50 (2), Michigan State (1/5/19) 63 (2), Penn State (2/16/98) 14, Stetson (11/18/19) 15, at Rutgers (1/14/18)

18 (1), Morgan State (11/29/19) 18 (2), Minnesota (1/20/18)

43, Brandon Paul, Illinois (1/10/12) 35, Marcus Carr, Minnesota (12/15/19) Daniel Oturu (14p/13r), Minnesota (12/15/19) Zavier Simpson (11p/10r/12a), Michigan (1/29/19) Lamar Stevens (20), Josh Reaves (20), Penn State (2/7/19) Victor Oladipo (26), Cody Zeller (24),

Christian Watford(20), Indiana (2/10/13) Jarrett Stephens (25) and Joe Crispin (25),

Penn State (2/12/00)

23, Zach Morley, Wisconsin (3/11/05)

Maryland (1/18/19); Fernando (13), Smith (10), Cowan (20), Morsell (11), Wiggins (11).

Maryland (1/18/19); Fernando (13), Smith (10), Cowan (20), Morsell (11), Wiggins (11).

lowa (2/14/98); Davis (13), Galloway (13), Bowen (15), Oliver (12), McCausland (16), Luehrsmann (10)

Louisiana-Monroe (12/27/13)

31 (57), Minnesota (12/15/19) 31 (57), Minnesota (12/15/19) 31 (75), Illinois (2-OT) (3/13/10) 20 (49), at Indiana (1/11/20) 20 (49), at Indiana (1/11/20) 19 (57), Cincinnati (11/6/19) 20 (61), UMass Lowell (11/10/19)

19 (62), Villanova (11/13/19);16(57), Stetson (11/18/19)

17 (54), Purdue Fort Wayne (11/22/19) 20 (51), Minnesota (12/2/18) 19 (58), Illinois (12/5/18) 14 (51), W. Carolina (11/21/16) 15 (53), at Illinois (2/15/14)

40 (18), Delaware State (12/19/09) 71 (23), Citadel (11/19/17) 73 (36), Wisconsin (1/12/17)

2 (17)-1st, at Cincinnati (11/7/18)

91 (36), George Mason (12/9/95) 91 (36), George Mason (12/9/95)

.733 (33-45), Michigan State (2/7/04) .667 (34-51), at Michigan State (3/5/16) .667 (34-51), at Michigan State (3/5/16) .517 (31-57), Minnesota (12/15/19) .517 (31-57), Minnesota (12/15/19) .267 (17-62), vs. SEMO (12/17/19) .288 (17-59), at Rutgers (1/14/18) Consecutive Opps. Under 30 Pct. Shooting .275 (14-51) Western Carolina (11/21/16); .295 (18-61) Jackson State (11/23/16)

.185 (10-54) vs. La.-Monroe (12/27/13) .172 (5-29/2nd) Michigan (12/4/17) OSU W 71-62

10 (29), Penn State (12/7/19) 10 (29), Penn State (12/7/19) 17 (35), UMBC (12/29/07) 16 (26), Purdue (2/7/98) 0/13, Minnesota (12/2/18) 0/13, Minnesota (12/2/18) 10/9, Villanova (11/13/19) 10/9 at No. 5 Louisville (12/2/14); 11/7 vs. Colgate (12/6/14) 8 each, Stetson (11/18/19) 13 (43) The Citadel (12/19/17);

13 (25) North Carolina (12/23/17)

Three-Point Attempts

40 or More Attempts 43 (13) Citadel (11/19/17) 30 or More Attempts 30 (10) Villanova (11/13/19) 31 (11) Penn State (2/18/17) By Big Ten Opponent 29 (10) Penn State (12/7/19) 25 or More Attempts By Big Ten Opponent 29 (10), Penn State (12/7/19) 10 or Fewer Attempts 9, Jackson State (11/18/11) By Big Ten Opponent 5, Michigan State (2/15/11)

# **FREE THROWS**

By Big Ten Opponent 30 Free Throws 5 or Fewer Made Free Throws By Big Ten Opponent Perfect from Foul Line (at least 10 made)

25 Free Throws Made

O Free Throws

Attempts

5 or Fewer Free Throws Attempted By Big Ten Opponent 10 or Fewer Free Throws Attempted By Big Ten Opponent 30 Free Throws Attempted

By Big Ten Opponent 40 Free Throws Attempted By Big Ten Opponent 0 free throws attempted

#### Individual

Perfect From Foul Line (min. 10 FTA) 20 Free Throws 15 Free Throws

REBOUNDS

# Team

50 Rebounds 15 or Fewer Individual 10+ Rebounds 15+ Rebounds

ASSISTS Team

Five or Fewer Assists

Individual 10 Assists By Big Ten Opponent

15 Assists

# TURNOVERS

# Team

Five or Fewer Turnovers By Big Ten Opponent 25 Turnovers By Big Ten Opponent 30 Turnovers

Individual

10 Turnovers

# STEALS

# Team

10 or More By Big Ten Opponent

Individual

5 Steals by a Player 5 Steals by 2 players

# BLOCKS

10+ Team By Big Ten Opponent Zero Blocked Shots By Big Ten Opponent 3 Consecutive Games O Blocks 4 Consecutive Games 0 Blocks Back-to-Back Big Ten games 0 blocks

Individual 5 Blocks

# PLAYER USAGE

Six Players Used Seven Players Used Playing 40 Minutes (non-OT)

# **FOULS**

Three Players Fouled Out Four Players Fouled Out Five Players Fouled Out MARGIN OF VICTORY 30-Point Victory

40-Point Victory

By Big Ten Opponent

30 (37), Michigan State (1/5/19) 30 (37), Michigan State (1/5/19) 30 (37), Michigan State (1/5/19) 3 (5), vs. Nebraska (1/14/20) 3 (5), vs. Nebraska (1/14/20) 15/15, Towson (11/15/04) 0 (0) Wisconsin (1/29/13)

5 (3), vs. Nebraska (1/14/20) 5 (3), vs. Nebraska (1/14/20) 5 (3), vs. Nebraska (1/14/20) 5 (3), vs. Nebraska (1/14/20) 36 (20), at Indiana (1/11/20) 36 (20), at Indiana (1/11/20) 46, Wisconsin (2/6/02) 46, Wisconsin (2/6/02) Wisconsin (1/29/13)

10-10, Theo Pinson, North Carolina (12/23/17) 20 (22), Glenn Robinson, Purdue (2/23/94) 16 (18), Devin Harris, Wisconsin (2/14/04)

53, vs. North Carolina (12/20/14) 14, Presbyterian (12/15/07)

10, Derek Culver, West Virginia (12/29/19) 15, Bruno Fernando, Maryland (1/18/19)

5, vs. SEMO (12/17/19)

12, Zavier Simpson, Michigan (1/29/19) 10, Zavier Simpson, Michigan (1/29/19) 15, Tony Miller, Marquette (12/12/93)

5, at Northwestern (3/6/19) 5, at Northwestern (3/6/19) 25, Mercer (12/22/15) 27. Nebraska (1/21/12) 33, Denver (12/7/00)

10, Corey Hemphill, Tennessee Tech (11/24/98)

11 at Indiana (1/11/20) 11, at Indiana (1/11/20)

6, Galen Robinson Jr., Houston (3/24/19)

5, Jamari Wheeler, Josh Reaves, Penn State (2/7/19)

12, Minnesota (1/8/17) 12, Minnesota (1/8/17) Wisconsin (1/3/20) Wisconsin (1/3/20)

Mercer, SCSU, Minnesota (2015-16) Mercer, SCSU, Minnesota, Illinois (2015-16) Minnesota (12/30/15), Illinois (1/3/16)

7, A.J. Hammons, at Purdue (2/4/15)

Villanova (2/18/04) Northwestern (1/29/11)

Nike Sibande, Jake Wright, Miami, Ohio (12/30/17)

F. Howard, D. Marek, S. Bourama-Syracuse (11/28/18) Ndour, J. Smith, R. Johnson, Setty, Hall-Ohio (11/12/13) Ndour, J. Smith, R. Johnson, Setty, Hall-Ohio (11/12/13)

86-51 (+35), at Purdue (3/2/19) 112-71 (+41), BYU (12/22/65) 111-64 (+47), Illinois (2/10/56)

# Halftime/Deficits

30-Point Lead at Halftime 20-Point Lead at Halftime By Big Ten Opponent Comback Win down 10+ at half Comeback Win After Trailing by 10+ Trailed OSU by 10+ (any point) Tailed OSU by 15+ (any point) Trailed OSU by 25+ (any point) Trailed OSU by 35+ (any point) Trailed OSU by 40+ (any point)

Trailed OSU by 45+ (any point)

48-18, Indiana (1/10/16) 48-20, at Purdue (3/2/19)

48-20, at Purdue (3/2/19)

12 (36-24) at Virginia (11/30/16) W 63-61 15 (54-39), 2nd 3:51, Butler (11/26/17) W 67-66-ot 12 (W 80-68), Final, vs. Nebraska (1/14/20)

24 (W 80-68), 6:33(2), vs. Nebraska (1/14/20) 32 (W 80-48), Final, vs. SEMO (12/17/19) 38 (W 80-48), 3:17(2) 78-40, vs. SEMO (12/17/19)

47 (W 86-51), 8:19(2) 77-30, Stetson (11/18/19)

41 (W 85-46), 1:05(2) 85-44, 39 (W 85-46), Purdue Fort Wayne (11/22/19) 46 (W 85-46), 3:56(2) 84-38, Purdue FW (11/22/19)

#### MISCELLANEOUS-Ohio State

30+ Ohio State Bench Points by Opponent 40+ Bench Points

by Opponent 50+ Bench Points 60+ Points in the Paint

50+ Points in the Paint

10+ Players Score 10+ Offensive Rebounds-Ind.

10 Steals and 10 Blocks 10 Assists and 10 Blocks

vs. Big Ten

10 Assists and 10 Steals

vs. Big Ten

10 Asts., 10 Steals, 10 Blocks 20 Assists and 10 Blocks

20 Assists and 10 Steals

vs. Big Ten

20 Asts., 10 Steals, 10 Blocks

vs. Big Ten

25+ Rebound Margin

25+Point Differential 1st to 2nd half

30+ FGs, 10+ 3s, 30 FTs in a game 10 Players with 10+ mins in a game 10 Players with 2+ Rebs in a game

OSU more FT pts than 2-pt basket pts.

OSU player more assists than opponent OSU player with assists equal to opponent D.J. Carton (5) vs. SEMO (5) (12/17/19) OSU player made 1st career FGA

OSU player 1st made career FGA (3 ptr) OSU player outscores opp. in a half OSU player ties opp in total rebounds

OSU 0 bench points OSU More TOs than FGs OSU Win when trailing at 5:00 (2nd half) OSU Loss when leading at 5:00 (2nd half) Wisconsin (1/3/20), +2 (49-47), L 61-57 OSU started each half with a 12-0 run 2 OSU players outscore opponent

Back-to-Back Road wins vs. AP Top 25

Back-to-Back Home wins vs. AP Top 25

Two 25-pt wins vs. Top 10 in a season

Player with 15+ pts, 6 asts, 6 stls OSU went on 20-0 run Held Opponent Scoreless for 10+ Mins vs. Big Ten OSU with 0 Fast Break Points

OSU with 0 pts. off opp. Turnovers OSU Bench outscores Starters OSU Player was B1G POW OSU Player was B1G FOW

OSU Player was both B1G POW and FOW D'Angelo Russell (1/26/15)

32 vs. No. 6 Kentucky (12/21/19)

45, West Virginia (12/29/19) 41 Penn State (12/7/19)

45, West Virginia (12/29/19)

53 vs. Purdue Fort Wayne (11/11/18) 66 vs. Robert Morris (11/10/17)

66 vs. Robert Morris (11/10/17) 10 vs. Penn State (12/7/19)

11 (18 total rebs.), Jared Sullinger at NW (2/29/12)

13/10 vs. Bryant (12/11/13) 17/11 vs. North Carolina (12/20/14) 13/13 vs. Michigan (2/6/07)

17/11 vs. Cleveland State (11/23/18) 19/10 at Wisconsin (12/2/17) 16/13/10 vs. Bryant (12/11/13) 22/11 vs. St. Francis, Pa. (11/28/09) 22/12 vs. Indiana (3/14/19)

22/12 vs. Indiana (3/14/19) 22/12/11 vs. St. Francis, Pa. (11/28/09) 35 (63-28) 15:31 (2) at Wisconsin (12/2/17) 28, (51-23) vs. Robert Morris (11/10/17)

+28, vs. Minnesota (2/22/14) 18 pts 1st, 46 pts 2nd

31/14/30 vs. Penn State (12/7/19) 10, vs. Morgan State (11/29/19) 10 vs. Purdue Fort Wayne (11/22/19) 38 FTs (38-51), 13 2-pters (26 pts) vs. Ohio (11/12/13)

CJ Walker (6) vs. SEMO (5) (12/17/19)

D.J. Carton vs. Cincinnait (11/6/19); Alonzo Gaffney (3) vs UMass Lowell (11/10/19);

Ibrahima Diallo vs. Stetson (11/18/19) Alonzo Gaffney (3) vs UMass Lowell (11/10/19)

D. Thomas (18 pts) vs. Nebraska (17) (1/2/13) (1st) Jared Sulligner (18 rebs.), NW 18 rebs. at NW (2/29/12)

at Maryland (2/11/17)

vs. Michigan State (2/11/12), 15 TOs, 14 FGs at Creighton (11/5/18), -1 (55-54), W 69-60

vs. La.-Monroe (12/27/13), 1st 12-0, 2nd 15-0

vs. La.-Monroe (12/27/13), 32 (Smith Jr.-17, Ross-15), ULM 31 (OSU W 71-31)

at No. 14 Wisconsin (W, 59-58, 2/1/14), at No. 17 Iowa (W, 76-69, 2/4/14)

vs. No. 23 Indiana (W, 82-70, 1/25/15), vs. No. 16 Maryland (W, 80-56), 1/30/15)

vs. No. 10 Villanova (W, 76-5, 11/13/19); at No. 7 North Carolina (W, 74-49, 12/4/19) Aaron Craft at Iowa (2/4/14): 17 pts, 6 asts, 6 stls vs. Stetson (11/18/19) (20-0 in 1st half over 8:32)

10:41 vs. Stetson (11/18/19) 16:37-5:57 of 1st half) 11:31 vs. Illinois (2/4/18), last 10:11 (1st), 1st 1:20 (2nd)

vs. West Virginia (12/29/19) vs. Providence (11/17/16) 46/22 at Wisconsin (2/4/16) Kaleb Wesson (11/18/19) Kaleb Wesson (1/22/18)

MISCELLANEOUS-Opponent

0 Pts off Turnovers Bia Ten More TOs than FGs Big Ten 2X more TOs than FGs

Both Teams 0 bench points Both Teams 0 blocks O Fast Break Pts.

Both Teams O Fast Break Pts.

0 Bench Points

More Bench Points than Starters 2nd half with 1/2 of 1st half points

No player with more than 2 FGs 10 Players with 10+ mins in a game

Both an OSU an OPP player with 10+ assists

vs. La.-Monroe (12/27/13) vs. Michigan State (3/16/13) Stetson (11/18/19), 17 TOs, 16 FGs Minnesota (2/20/13), 24 TOs, 14 FGs Nebraska (1/21/12) 27 TOs, 13 FGs Ohio State at Illinois (1/10/12) Ohio State vs. Illinois (2/4/18)

Purdue Fort Wayne (11/22/19); Kent State (11/25/19)

Ohio State vs. Rutgers (3/8/17)

Purdue (2/7/18)

Penn State (12/7/19), 41 bench/33 starters) Wyoming (11/25/13, 34 1st half pts, 16 in 2nd half)

La.-Monroe (12/27/13) 12, La.-Monroe (12/27/13)

12, Shannon Scott (OSU); 10, Austin Williams,

NC A&T (12/17/14)

# 2019-20 OVERALL STATISTICS



# 2019-20 Ohio State Men's Basketball Ohio St. Combined Team Statistics (as of Jan 14, 2020) All games



RECORD:	OVERALL	HOME	AWAY	NEUTRAL
ALL GAMES	12-5	10-1	1-3	1-1
CONFERENCE	2-4	2-1	0-3	0-0
NON-CONFERENCE	10-1	8-0	1-0	1-1

					Total		3-Poir	nt	F-Thro	w		Rebou	ınds									
##	Player	gp-gs	min	avg	fg-fga	fg%	3fg-fga	3fg%	ft-fta	ft%	off	def	tot	avg	pf	dq	а	to	blk	stl	pts	avg
34	Wesson, Kaleb	17-17	476	28.0	72-159	.453	24-56	.429	77-103	.748	40	123	163	9.6	51	1	36	47	21	6	245	14.4
04	Washington Jr, Duane	14-11	312	22.3	50-116	.431	29-66	.439	21-25	.840	3	33	36	2.6	17	0	18	17	1	3	150	10.7
03	Carton, D.J.	17-2	411	24.2	60-128	.469	20-51	.392	33-46	.717	7	38	45	2.6	30	0	49	47	6	11	173	10.2
24	Wesson, Andre	15-9	421	28.1	44-94	.468	25-55	.455	22-27	.815	21	38	59	3.9	37	2	31	19	6	5	135	9.0
25	Young, Kyle	15-15	342	22.8	47-74	.635	2-8	.250	23-37	.622	29	68	97	6.5	24	0	13	6	10	7	119	7.9
13	Walker, CJ	17-16	449	26.4	49-110	.445	16-44	.364	19-24	.792	6	45	51	3.0	39	1	54	30	1	23	133	7.8
32	Liddell, E.J.	17-0	279	16.4	39-78	.500	3-17	.176	35-50	.700	14	47	61	3.6	33	0	10	12	18	8	116	6.8
01	Muhammad, Luther	16-15	384	24.0	32-86	.372	18-52	.346	22-30	.733	4	22	26	1.6	26	1	22	20	1	11	104	6.5
10	Ahrens, Justin	13-0	129	9.9	12-34	.353	10-31	.323	1-2	.500	5	11	16	1.2	12	0	4	6	1	1	35	2.7
00	Gaffney, Alonzo	13-0	106	8.2	12-22	.545	1-6	.167	3-8	.375	5	19	24	1.8	20	1	2	12	3	0	28	2.2
15	Diallo, Ibrahima	5-0	36	7.2	4-11	.364	0-0	.000	0-2	.000	7	6	13	2.6	6	0	0	4	2	0	8	1.6
40	Hummer, Danny	9-0	34	3.8	2-8	.250	2-6	.333	1-2	.500	1	2	3	0.3	4	0	5	3	0	4	7	0.8
42	Hookfin, Harrison	6-0	21	3.5	1-5	.200	0-1	.000	0-0	.000	3	2	5	8.0	0	0	0	5	0	1	2	0.3
	Team										36	29	65					7				
	Total	17	3400		424-925	.458	150-393	.382	257-356	.722	181	483	664	39.1	299	6	244	235	70	80	1255	73.8
	Opponents	17	3400		359-972	.369	115-361	.319	185-288	.642	180	369	549	32.3	328	7	168	225	43	82	1018	59.9

TEAN OTATIOTICS	0011	ODD
TEAM STATISTICS	OSU	<u>OPP</u>
SCORING	1255	1018
Points per game	73.8	59.9
Scoring margin	+13.9	
FIELD GOALS-ATT	424-925	359-972
Field goal pct	.458	.369
3 POINT FG-ATT	150-393	115-361
3-point FG pct	.382	.319
3-pt FG made per game	8.8	6.8
FREE THROWS-ATT	257-356	185-288
Free throw pct	.722	.642
F-Throws made per game	15.1	10.9
REBOUNDS	664	549
Rebounds per game	39.1	32.3
Rebounding margin	+6.8	_
ASSISTS	244	168
Assists per game	14.4	9.9
TURNOVERŠ	235	225
Turnovers per game	13.8	13.2
Turnover margin	-0.6	-
Assist/turnover ratio	1.0	0.7
STEALS	80	82
Steals per game	4.7	4.8
BLOCKS	70	43
Blocks per game	4.1	2.5
ATTENDANCE	141157	92138
– – –	11-12832	4-15654
Home games-Avg/Game	11-12032	2-14760
Neutral site-Avg/Game	-	2-14/00

Score by Periods	1st	2nd	Totals
Ohio St.	593	662	1255
Opponents	459	559	1018

	Date	Opponent		Score	Att.
	11/06/19	CINCINNATI	W	64-56	13845
	11/10/19	UMASS LOWELL	W	76-56	11632
	11/13/19	VILLANOVA	W	76-51	16419
	11/18/19	STETSON	W	86-51	9774
	11/22/19	PURDUE FORT WAYNE	W	85-46	11609
	11/25/19	KENT ST.	W	71-52	8850
	11/29/19	MORGAN ST.	W	90-57	10947
	12/04/19	at North Carolina	W	74-49	21115
*	12/07/19	PENN ST.	W	106-74	12901
*	12/15/19	at Minnesota	L	71-84	9854
	12/17/19	SOUTHEAST MO. ST.	W	80-48	13177
	12/21/19	vs Kentucky	W	71-65	12740
	12/29/19	vs WEST VIRGINIA	L	59-67	16781
*	01/03/20	WISCONSIN	L	57-61	19049
*	01/07/20	at Maryland	L	55-67	16192
*	01/11/20	at Indiana	L	54-66	15456
*	01/14/20	NEBRASKA	W	80-68	12954

<sup>\* -</sup> Conference game

# Countdown to 6,000,000 at VCA

Value City Arena at the Jerome Schottenstein Center has been the home of the Buckeyes for the last 22 years (1998-99 to present). The Buckeyes have played 380 games at the facility and have averaged 15,481 fans a game for a total of 5,882,780 fans. To reach 6,000,000 in attendance all-time, Ohio State needs to average 16,746 (117,220 total) over the seven games in 2020. Four remaining games are sold out (Indiana, Purdue, Maryland, Michigan) at 18,809 (games where students are in attendance). The Buckeyes need to average 13,995 over the three games that currently have tickets available (Minnesota, Rutgers and Illinois) to reach 6,000,000 in total attendance at Value City Arena all-time.

# **2019-20 BIG TEN STATISTICS**



# 2019-20 Ohio State Men's Basketball Ohio St. Combined Team Statistics (as of Jan 14, 2020) Conference games



RECORD:	OVERALL	HOME	AWAY	NEUTRAL
ALL GAMES	2-4	2-1	0-3	0-0
CONFERENCE	2-4	2-1	0-3	0-0
NON-CONFERENCE	0-0	0-0	0-0	0-0

					Total		3-Poi	nt	F-Thro	ow	ı	Rebou	ınds									
##	Player	gp-gs	min	avg	fg-fga	fg%	3fg-fga	3fg%	ft-fta	ft%	off	def	tot	avg	pf	dq	а	to	blk	stl	pts	avg
34	Wesson, Kaleb	6-6	187	31.2	33-70	.471	10-23	.435	25-34	.735	15	47	62	10.3	22	0	15	20	5	4	101	16.8
24	Wesson, Andre	6-5	194	32.3	25-47	.532	11-22	.500	9-12	.750	10	15	25	4.2	15	0	12	6	3	2	70	11.7
03	Carton, D.J.	6-2	163	27.2	20-52	.385	8-19	.421	16-21	.762	2	6	8	1.3	11	0	16	25	3	3	64	10.7
04	Washington Jr, Duane	4-4	101	25.3	13-37	.351	8-21	.381	7-7	1.000	1	9	10	2.5	4	0	1	5	0	0	41	10.3
13	Walker, CJ	6-5	181	30.2	17-49	.347	4-19	.211	8-10	.800	2	20	22	3.7	18	1	17	5	1	9	46	7.7
25	Young, Kyle	4-4	91	22.8	10-18	.556	0-2	.000	6-9	.667	6	14	20	5.0	7	0	2	2	3	0	26	6.5
32	Liddell, E.J.	6-0	91	15.2	10-21	.476	1-5	.200	15-22	.682	7	10	17	2.8	14	0	1	3	5	3	36	6.0
01	Muhammad, Luther	5-4	131	26.2	8-29	.276	7-21	.333	3-4	.750	1	7	8	1.6	12	1	7	6	0	5	26	5.2
10	Ahrens, Justin	6-0	37	6.2	4-11	.364	2-9	.222	0-0	.000	2	2	4	0.7	5	0	0	3	0	1	10	1.7
40	Hummer, Danny	2-0	5	2.5	0-0	.000	0-0	.000	1-2	.500	0	0	0	0.0	1	0	0	0	0	1	1	0.5
00	Gaffney, Alonzo	5-0	19	3.8	1-1	1.000	0-0	.000	0-0	.000	0	0	0	0.0	5	0	0	2	2	0	2	0.4
	Team										17	14	31					2				
	Total	6	1200		141-335	.421	51-141	.362	90-121	.744	63	144	207	34.5	114	2	71	79	22	28	423	70.5
	Opponents	6	1200		146-333	.438	46-123	.374	82-121	.678	60	142	202	33.7	108	1	69	73	19	34	420	70.0

TEAM STATISTICS	OSU	OPP
SCORING	423	420
Points per game	70.5	70.0
Scoring margin	+0.5	-
FIELD GOALS-ATT	141-335	146-333
Field goal pct	.421	.438
3 POINT FG-ATT	51-141	46-123
3-point FG pct	.362	.374
3-pt FG made per game	8.5	7.7
FREE THROWS-ATT	90-121	82-121
Free throw pct	.744	.678
F-Throws made per game	15.0	13.7
REBOUNDS	207	202
Rebounds per game	34.5	33.7
Rebounding margin	+0.8	-
ASSISTS	71	69
Assists per game	11.8	11.5
TURNOVERS	79	73
Turnovers per game	13.2	12.2
Turnover margin	-1.0	-
Assist/turnover ratio	0.9	0.9
STEALS	28	34
Steals per game	4.7	5.7
BLOCKS	22	19
Blocks per game	3.7	3.2
ATTENDANCE	44904	41502
Home games-Avg/Game	3-14968	3-13834
Neutral site-Avg/Game	-	0-0

Score by Periods	1st	2nd	Totals
Ohio St.	194	229	423
Opponents	186	234	420

Date	Opponent		Score	Att.
12/07/19	PENN ST.	W	106-74	12901
12/15/19	at Minnesota	L	71-84	9854
01/03/20	WISCONSIN	L	57-61	19049
01/07/20	at Maryland	L	55-67	16192
01/11/20	at Indiana	L	54-66	15456
01/14/20	NEBRASKA	W	80-68	12954
	12/07/19 12/15/19 01/03/20 01/07/20 01/11/20	12/07/19 PENN ST. 12/15/19 at Minnesota 01/03/20 WISCONSIN 01/07/20 at Maryland 01/11/20 at Indiana	12/07/19       PENN ST.       W         12/15/19       at Minnesota       L         01/03/20       WISCONSIN       L         01/07/20       at Maryland       L         01/11/20       at Indiana       L	12/07/19       PENN ST.       W       106-74         12/15/19       at Minnesota       L       71-84         01/03/20       WISCONSIN       L       57-61         01/07/20       at Maryland       L       55-67         01/11/20       at Indiana       L       54-66

<sup>\* -</sup> Conference game

# **2019-20 COMPARISON STATISTICS**



# 2019-20 Ohio State Men's Basketball Ohio St. Team Game-by-Game Comparison (as of Jan 14, 2020) All games

Opponent	1st	2nd	Score	Mar	Total FG	FG Pct	3-Pointers	3FG Pct	Free Throws	FT Pct	Rebounds	spu	Assist	T/Over	Block	Steal	Fouls
CINCINNATI	19/26	45/30	64-56	8+	20-49/19-57	.408/.333	5-16/4-21	.313/.190	19-29/14-23	609'/99'	41/37	+4	6/6	15/14	2/1	2/6	18/27
UMASS LOWELL	38/25	38/31	76-56	+20	28-57/20-61	.491/.328	9-23/5-23	.391/.217	11-22/11-20	.500/.550	44/37	<b>2</b> +	19/11	14/12	4/1	2/7	19/20
VILLANOVA	40/22	36/29	76-51	+25	30-50/19-62	908'/009'	9-16/10-30	.563/.333	7-12/3-7	.583/.429	35/35	,	18/10	10/12	6/4	0/9	11/16
STETSON	42/14	44/37	86-51	+35	30-66/16-57	.455/.281	10-27/8-22	.370/.364	16-19/11-19	.842/.579	48/37	+	19/5	9/17	9/1	5/4	18/15
PURDUE FORT WAYNE	42/25	43/21	85-46	+39	31-58/17-54	.534/.315	13-30/8-21	.433/.381	10-14/4-6	.714/.667	39/27	+12	20/10	11/19	5/1	9/2	11/15
KENT ST.	35/23	36/29	71-52	+19	21-48/21-57	.438/.368	7-19/6-25	.368/.240	22-30/4-7	.733/.571	41/27	+14	11/8	15/13	1/2	4/5	18/24
MORGAN ST.	45/18	45/39	90-57	+33	30-63/21-56	.476/.375	9-25/2-11	.360/.182	21-26/13-20	.808/.650	43/31	+12	12/6	10/15	2/1	1/4	15/22
North Carolina	29/27	45/22	74-49	+25	26-56/17-62	.464/.274	10-26/7-23	.385/.304	12-15/8-13	.800/.615	48/32	+16	17/10	15/10	4/5	9/9	18/15
PENN ST.		60/39	106-74	+32	31-54/25-59	.574/.424	14-26/10-29	.538/.345	30-37/14-20	.811/.700	37/25	+12	15/7	9/11	2/3	2/2	18/25
Minnesota		42/46	71-84	(13)	23-60/31-57	.383/.544	7-20/7-19	.350/.368	18-23/15-20	.783/.750	28/40	(12)	11/16	14/16	3/4	8/8	20/17
SOUTHEAST MO. ST.	35/26	45/22	80-48	+32	30-51/16-60	.588/.267	13-27/4-19	.481/.211	7-12/12-14	.583/.857	44/25	+19	23/5	21/12	0/9	4/3	16/17
Kentucky	37/36	34/29	71-65	9+	22-44/25-59	.500/.424	6-19/7-23	.316/.304	21-27/8-13	.778/.615	33/25	φ	15/17	14/11	7/3	2/2	16/25
WEST VIRGINIA	37/31	22/36	29-62	(8)	15-48/22-54	.313/.407	8-24/8-20	.333/.400	21-29/15-25	.724/.600	41/34	-7	10/8	22/17	2/2	2/9	25/24
WISCONSIN	25/29	32/32	57-61	4	19-47/21-56	.404/.375	6-20/6-23	.300/.261	13-17/13-16	.765/.813	32/34	(2)	8/8	14/10	1/0	4/5	17/16
Maryland	22/28	33/39	25-67	(12)	21-67/21-46	.313/.457	5-27/8-18	.185/.444	8-10/17-24	800/.708	39/36	<del>د</del>	12/13	14/16	4/5	6/3	22/16
Indiana		20/35	54-66	(12)	17-52/20-49	.327/.408	9-26/6-12	.346/.500	11-19/20-36	.579/.556	36/32	+	8/10	16/11	3/4	3/11	24/19
NEBRASKA	38/25	42/43	80-08	+12	30-55/28-66	.545/.424	10-22/9-22	.455/.409	10-15/3-5	0097/299	35/32	ర్గ	17/15	12/9	9/3	2/2	13/15

Note: Game totals are displayed in the format TEAM/OPPONENT for each category

# **2019-20 HIGHS AND LOWS**



2019-20 Ohio State Buckeyes Ohio St. Team High/Low Analysis (as of Jan 14, 2020) All games



# Ohio St. - TEAM GAME HIGHS

POINTS	106		PENN ST. (12/07/19)
	90		MORGAN ST. (11/29/19)
FIELD GOALS MADE	31		PENN ST. (12/07/19)
	31		PURDUE FORT WAYNE (11/22/19)
FIELD GOAL ATTEMPTS	67		at Maryland (01/07/20)
FIELD GOAL PERCENTAGE	.600	(30-50)	VILLANOVA (11/13/19)
3 PT FIELD GOALS MADE	14		PENN ST. (12/07/19)
3 PT FG ATTEMPTS	30		PURDUE FORT WAYNE (11/22/19)
3 PT FG PERCENTAGE	.563	(9-16)	VILLANOVA (11/13/19)
FREE THROWS MADE	30		PENN ST. (12/07/19)
FREE THROW ATTEMPTS	37		PENN ST. (12/07/19)
FREE THROW PERCENTAGE	.842	(16-19)	
REBOUNDS	48		at North Carolina (12/04/19)
	48		STETSON (11/18/19)
ASSISTS	23		SOUTHEAST MO. ST. (12/17/19)
STEALS	9		PURDUE FORT WAYNE (11/22/19)
BLOCKED SHOTS	9		NEBRASKA (01/14/20)
	9		STETSON (11/18/19)
TURNOVERS	22		vs WEST VIRGINIA (12/29/19)
FOULS	25		vs WEST VIRGINIA (12/29/19)

# Opponent - GAME HIGHS

POINTS	84		at Minnesota (12/15/19)
	74		PENN ST. (12/07/19)
FIELD GOALS MADE	31		at Minnesota (12/15/19)
FIELD GOAL ATTEMPTS	66		NEBRASKA (01/14/20)
FIELD GOAL PERCENTAGE	.544	(31-57)	at Minnesota (12/15/19)
3 PT FIELD GOALS MADE	10		PENN ST. (12/07/19)
	10		VILLANOVA (11/13/19)
3 PT FG ATTEMPTS	30		VILLANOVA (11/13/19)
3 PT FG PERCENTAGE	.500	(6-12)	at Indiana (01/11/20)
FREE THROWS MADE	20		at Indiana (01/11/20)
FREE THROW ATTEMPTS	36		at Indiana (01/11/20)
FREE THROW PERCENTAGE	.857	(12-14)	SOUTHEAST MO. ST. (12/17/19)
REBOUNDS	40		at Minnesota (12/15/19)
ASSISTS	17		vs Kentucky (12/21/19)
STEALS	11		at Indiana (01/11/20)
BLOCKED SHOTS	5		at Maryland (01/07/20)
	5		vs WEST VIRGINIA (12/29/19)
	5		at North Carolina (12/04/19)
TURNOVERS	19		PURDUE FORT WAYNE (11/22/19)
FOULS	27		CINCINNATI (11/06/19)

#### Ohio St. - GAME LOWS

POINTS	54		at Indiana (01/11/20)
	55		at Maryland (01/07/20)
FIELD GOALS MADE	15		vs WEST VIRGINIA (12/29/19)
FIELD GOAL ATTEMPTS	44		vs Kentucky (12/21/19)
FIELD GOAL PERCENTAGE	.313	(15-48)	vs WEST VIRGINIA (12/29/19)
3 PT FIELD GOALS MADE	5		CINCINNATI (11/06/19)
	5		at Maryland (01/07/20)
3 PT FG ATTEMPTS	16		CINCINNATI (11/06/19)
	16		VILLANOVA (11/13/19)
3 PT FG PERCENTAGE	.185	(5-27)	at Maryland (01/07/20)
FREE THROWS MADE	7		VILLANOVA (11/13/19)
	7		SOUTHEAST MO. ST. (12/17/19)
FREE THROW ATTEMPTS	10		at Maryland (01/07/20)
FREE THROW PERCENTAGE	.500	(11-22)	UMASS LOWELL (11/10/19)
REBOUNDS	28		at Minnesota (12/15/19)
ASSISTS	8		WISCONSIN (01/03/20)
	8		at Indiana (01/11/20)
STEALS	2		CINCINNATI (11/06/19)
	2		UMASS LOWELL (11/10/19)
	2		NEBRASKA (01/14/20)
BLOCKED SHOTS	1		KENT ST. (11/25/19)
	1		WISCONSIN (01/03/20)
TURNOVERS	9		STETSON (11/18/19)
	9		PENN ST. (12/07/19)
FOULS	11		VILLANOVA (11/13/19)
	11		PURDUE FORT WAYNE (11/22/19)

# Opponent - GAME LOWS

POINTS	46		PURDUE FORT WAYNE (11/22/19)
	48		SOUTHEAST MO. ST. (12/17/19)
FIELD GOALS MADE	16		STETSON (11/18/19)
	16		SOUTHEAST MO. ST. (12/17/19)
FIELD GOAL ATTEMPTS	46		at Maryland (01/07/20)
FIELD GOAL PERCENTAGE	.267	(16-60)	SOUTHEAST MO. ST. (12/17/19)
3 PT FIELD GOALS MADE	2		MORGAN ST. (11/29/19)
3 PT FG ATTEMPTS	11		MORGAN ST. (11/29/19)
3 PT FG PERCENTAGE	.182	(2-11)	MORGAN ST. (11/29/19)
FREE THROWS MADE	3		VILLANOVA (11/13/19)
	3		NEBRASKA (01/14/20)
FREE THROW ATTEMPTS	5		NEBRASKA (01/14/20)
FREE THROW PERCENTAGE	.429	(3-7)	VILLANOVA (11/13/19)
REBOUNDS	25		PENN ST. (12/07/19)
	25		SOUTHEAST MO. ST. (12/17/19)
	25		vs Kentucky (12/21/19)
ASSISTS	5		STETSON (11/18/19)
	5		SOUTHEAST MO. ST. (12/17/19)
STEALS	0		VILLANOVA (11/13/19)
BLOCKED SHOTS	0		SOUTHEAST MO. ST. (12/17/19)
	0		WISCONSIN (01/03/20)
TURNOVERS	9		NEBRASKA (01/14/20)
FOULS	15		STETSON (11/18/19)
	15		PURDUE FORT WAYNE (11/22/19)
	15		at North Carolina (12/04/19)
	15		NEBRASKA (01/14/20)

# Ohio St. - INDIVIDUAL GAME HIGHS

Points	28		Wesson, Kaleb vs Penn St. (12/07/19)
	22		Wesson, Kaleb vs Wisconsin (01/03/20)
Field Goals Made	9		Wesson, Kaleb vs Penn St. (12/07/19)
Field Goal Att.	19		Washington Jr, Duane vs Wisconsin (01/03/20)
FG Pct (min 5 made)	1.000	(5-5)	Young, Kyle vs Stetson (11/18/19)
3-Point FG Made	4		Washington Jr, Duane vs Wisconsin (01/03/20)
	4		Muhammad, Luther vs Penn St. (12/07/19)
	4		Wesson, Kaleb vs Penn St. (12/07/19)
	4		Washington Jr, Duane vs Penn St. (12/07/19)
	4		Washington Jr, Duane at North Carolina (12/04/19)
	4		Wesson, Andre vs Morgan St. (11/29/19)
	4		Washington Jr, Duane vs Villanova (11/13/19)
3-Point FG Att.	10		Washington Jr, Duane vs Wisconsin (01/03/20)
3-Pt FG Pct (min 2 made)	1.000	(4-4)	Wesson, Andre vs Morgan St. (11/29/19)
	1.000	(3-3)	Ahrens, Justin vs Purdue Fort Wayne (11/22/19)
	1.000	(2-2)	Liddell, E.J. vs Villanova (11/13/19)
	1.000	(2-2)	Muhammad, Luther vs Villanova (11/13/19)
Free Throws Made	10		Wesson, Kaleb vs WEST VIRGINIA (12/29/19)
Free Throw Att.	15		Wesson, Kaleb vs WEST VIRGINIA (12/29/19)
FT Pct (min 3 made)	1.000	(7-7)	Wesson, Andre vs Morgan St. (11/29/19)
	1.000	(7-7)	Muhammad, Luther vs Kent St. (11/25/19)
	1.000	(6-6)	Liddell, E.J. at Minnesota (12/15/19)
	1.000	(6-6)	Wesson, Kaleb vs Penn St. (12/07/19)
	1.000	(6-6)	Wesson, Kaleb vs Morgan St. (11/29/19)
	1.000	(6-6)	Walker, CJ vs Cincinnati (11/06/19)
	1.000	(4-4)	Washington Jr, Duane vs WEST VIRGINIA (12/29/19)
	1.000	(4-4)	Young, Kyle vs Kentucky (12/21/19)
	1.000	(4-4)	Carton, D.J. vs Kentucky (12/21/19)
	1.000	(4-4)	Liddell, E.J. at North Carolina (12/04/19)
	1.000	(4-4)	Wesson, Kaleb vs Purdue Fort Wayne (11/22/19)
	1.000	(3-3)	Washington Jr, Duane at Maryland (01/07/20)
	1.000	(3-3)	Liddell, E.J. vs Kentucky (12/21/19)
	1.000	(3-3)	Liddell, E.J. vs Morgan St. (11/29/19)
Rebounds	14		Wesson, Kaleb vs Nebraska (01/14/20)
Assists	7		Walker, CJ vs Penn St. (12/07/19)
	7		Walker, CJ vs Villanova (11/13/19)
Steals	4		Walker, CJ vs Purdue Fort Wayne (11/22/19)
Blocked Shots	4		Liddell, E.J. vs Stetson (11/18/19)
	4		Wesson, Kaleb vs Villanova (11/13/19)
Turnovers	7		Carton, D.J. at Indiana (01/11/20)
Fouls	5		Muhammad, Luther at Indiana (01/11/20)
	5		Walker, CJ at Maryland (01/07/20)
	5		Wesson, Andre vs WEST VIRGINIA (12/29/19)
	5		Wesson, Kaleb vs Kentucky (12/21/19)
	5		Wesson, Andre vs Kent St. (11/25/19)

# OPPONENT INDIVIDUAL GAME HIGHS

Points	35		Marcus Carr at Minnesota (12/15/19)
	21		McBride, Miles vs WEST VIRGINIA (12/29/19)
Field Goals Made	12		Marcus Carr at Minnesota (12/15/19)
Field Goal Att.	17		Marcus Carr at Minnesota (12/15/19)
FG Pct (min 5 made)	.857	(6-7)	Kobe King vs Wisconsin (01/03/20)
	.857	(6-7)	Marcus DeBerry vs Purdue Fort Wayne (11/22/19)
3-Point FG Made	5	` '	Thorir Thorbjarnarso vs Nebraska (01/14/20)
	5		Nate Sestina vs Kentucky (12/21/19)
3-Point FG Att.	10		Danny Pippen vs Kent St. (11/25/19)
3-Pt FG Pct (min 2 made)	1.000	(2-2)	Jalen Smith at Maryland (01/07/20)
,	1.000	(2-2)	Antonio Williams vs Kent St. (11/25/19)
Free Throws Made	10		Anthony Cowan at Maryland (01/07/20)
	10		Nate Reuvers vs Wisconsin (01/03/20)
Free Throw Att.	12		Anthony Cowan at Maryland (01/07/20)
	12		Nate Reuvers vs Wisconsin (01/03/20)
FT Pct (min 3 made)	1.000	(4-4)	McCabe, Jordan vs WEST VIRGINIA (12/29/19)
	1.000	(4-4)	Connor Withers vs UMass Lowell (11/10/19)
	1.000	(3-3)	Quatarrius Wilson vs Southeast Mo. St. (12/17/19)
	1.000	(3-3)	Kyson Rawls vs Morgan St. (11/29/19)
	1.000	(3-3)	Jeremiah Davenport vs Cincinnati (11/06/19)
Rebounds	13		Daniel Oturu at Minnesota (12/15/19)
Assists	9		Ashton Hagans vs Kentucky (12/21/19)
Steals	4		Rob Phinisee at Indiana (01/11/20)
	4		Connor Withers vs UMass Lowell (11/10/19)
	4		Chris McNeal vs Cincinnati (11/06/19)
Blocked Shots	3		Jermaine Samuels vs Villanova (11/13/19)
Turnovers	5		Marcus Carr at Minnesota (12/15/19)
	5		Philip Whittington vs Kent St. (11/25/19)
	5		Matt Holba vs Purdue Fort Wayne (11/22/19)
	5		Luka Maziashvili vs UMass Lowell (11/10/19)
Fouls	5		Routt,Logan vs WEST VIRGINIA (12/29/19)
	5		Tyrese Maxey vs Kentucky (12/21/19)
	5		Lamar Stevens vs Penn St. (12/07/19)
	5		Philip Whittington vs Kent St. (11/25/19)
	5		Tervell Beck vs Kent St. (11/25/19)
	5		Mahamadou Diawara vs Stetson (11/18/19)
	5		Chris Vogt vs Cincinnati (11/06/19)

# **CHARTING THE 2019-20 BUCKEYES**

			i	
Halftime Leads:	OSU	12	OSU Record	11-1
	Орр.	5	OSU Record	1-4
	Ties		OSU Record	
Rebound Advantage:	OSU	14	OSU Record	11-3
	Орр.	2	OSU Record	0-2
	Ties	1	OSU Record	1-0
Bench Scoring Advantage	OSU	11	OSU Record	10-1
	Орр.	5	OSU Record	1-4
	Ties	1	OSU Record	1-0
Bench Scoring Totals	OSU	432		
	Орр.	316		
	OSU Margin	116		

Ohio	State in the 2019-2	0 Polls
Date	Associated Press	ESPN/ USA Today
Preseason	18	16
Nov. 11	16	
Nov. 18	10	9
Nov. 25	10	9
Dec. 2	6	6
Dec. 9	3	2
Dec. 16	5	4
Dec. 23	2	2
Dec. 30	5	5
Jan. 6	11	12
Jan. 14	21	19

Starting Combinations (G, G, C, F, F) and Records	All Games	Big Ten
Walker, Muhammad, K. Wesson, Young, A. Wesson	3-2	0-1
Walker, Muhammad, K. Wesson, Young, Washington Jr.	8-0	1-0
Walker, Muhammad, K. Wesson, A. Wesson, Washington Jr.	0-1	0-1
Carton, Muhammad, K. Wesson, A. Wesson, Washington Jr.	0-1	0-1
Walker, Washington Jr., K. Wesson, Young, A. Wesson	0-1	0-1
Walker, Carton, K. Wesson, Young, A. Wesson	1-0	1-0

Point Differe	entia	ı										
Margin	4	6	8	12	13	19	20	25	32	33	35	39
Wins	0	1	1	1	0	1	1	2	2	1	1	1
Losses	1	0	1	2	1	0	0	0	0	0	0	0

Scoring	Muhammad	Carton	K. Wesson	Walker	Young	A. Wesson	Jallow	Washington Jr.	Liddell	Ahrens	Gaffney	Totals
Double-Figure Games	5	11	16	6	6	6		6	3		1	60
20-29-Point Games			2									2
30-Point Games												
Game-High Honors			4	1	1	1		2				9
Team-High Honors		3	9	1	2	1		2				18
Rebounding	Muhammad	Carton	K. Wesson	Walker	Young	A. Wesson	Jallow	Washington Jr.	Liddell	Ahrens	Gafney	Totals
Double-Figure Games			7		3							10
Game-High Honors			13		3	1						17
Team-High Honors			14		3	1		1				19
Assists	Muhammad	Carton	K. Wesson	Walker	Young	A. Wesson	Jallow	Washington Jr.	Liddell	Ahrens	Gafney	Totals
Game-High Honors	1	2	1	5		3		2				14
Team-High Honors	2	4	3	7		3		2				21
Double-Doubles (Pts/Rebs)			7		2							7
Triple-Doubles (Pts/Reb/Ast)												

# **2019-20 BOX SCORES**

# Game 1 No. 18 Ohio State 64, Cincinnati 56 Nov. 6, 2019, Columbus

COLUMBUS -- The No. 18 Ohio State men's basketball team opened its 2019-20 season with a 64-56 victory over Cincinnati at Value City Arena. The Buckeyes also opened the 2018-19 season with a 64-56 win over the Bearcats. Kyle Young notched his firstcareer double-double, going for 14 points and 13 boards, to pace the Buckeyes while D.J. Carton added nine points and Kaleb Wesson. went for eight points and 11 boards, Jarron Cumberland and Keith Williams led Cincinnati with 13 points apiece while Chris McNeal chipped in with 10. The Buckeyes struggled out of the gate, falling behind 6-0 before a Young dunk on the fast break made it 6-2 at the 12:20 mark of the opening half. A guick 5-0 Ohio State spurt gave the Buckeyes their first lead at 10-11 but, after the contest was knotted at 15-all, the Bearcats closed the half on an 11-4 run to take a 26-19 lead into the half. Ohio State came out of the break on a roll, opening the half with a 14-3 run spurred on by a pair of Kaleb Wesson 3-pointers, to take a 33-29 lead with 13:17 left to play. The Buckeye lead grew to nine at 52-43 on a Luther Muhammad 3-pointer with 7:12 remaining but Cincinnati answered with an 8-1 run over the next 3:32 to cut their deficit to 53-31 with 4:40 to go. After the teams exchanged baskets, Ohio State scored the next five points to put the contest out of reach at 60-53 with less than a minute remaining.

#### Notes:

- Ohio State improved to 8-4 all-time against the Bearcats.
- Eight players scored for the Buckeyes: Kyle Young (14), D.J. Carton (9), Kaleb Wesson (8), CJ Walker (8), Duane Washington Jr. (7), Andre Wesson (7), Luther Muhammad (6), and E.J. Liddell.
- Ohio State shot 9-29 (.310) then improved to 11-20 (.550) in the second half.
- Ohio State opened the season against Cincinnati last season at Fifth-Third Arena. The final score of 64-56 exactly matched the score of the game last year.
- Ohio State is 28-1 vs. Ohio teams since the 1995-96 season.
- Ohio State is 28-15 all-time vs. teams representing the American Athletic Conference.
- In season-opening games, Ohio State is 99-21 all-time and 102-17 in the first home game of the season.
- The game vs. UC was the second earliest opener in Ohio State history (Nov. 6), second only to the Nov. 5 season starter vs. Towson State in 2005.
- Ohio State observed a moment of silence pregame in honor of Buckeyes great John Haylicek, who died at age 79 in April.
- Jerry Lucas, who led the Buckeyes to the 1960 NCAA title, three-consecutive NCAA title game appearances (1960-62) and was a three-time first team All-American and two-time national player of the year, was on hand for the game vs. the Bearcats.
- With Kyle Young's first career double double (14 pts /13 rebs.) Ohio State has 915 D-Ds all-time and own a record of 641-274 in those games.



Last FG - UC 2nd-00:52, OSU 2nd-03:39. Largest lead - UC by 8 1st-01:05, OSU by 9 2nd-07:12. UC led for 22:01. OSU led for 17:22. Game was tied for 00:37

# Game 2 No. 18 Ohio State 76, **UMass Lowell 56** Nov. 10, 2019, Columbus

COLUMBUS -- The No. 18 Ohio State men's basketball team defeated UMass Lowell, 76-56, at Value City Arena. Kaleb Wesson led five Buckeyes in double figures with his seventh career doubledouble, going for 13 points, 13 rebounds and five assists. D.J. Carton added 13 points and four assists while Luther Muhammad poured in 11. Obadiah Noel led UMass Lowell with 15 points while Connor Withers came off the bench to tally a double-double with 10 points and 11 boards. UMass Lowell scored the first six points of the game but the Buckeyes responded to score the next seven, taking a 7-6 lead on a Muhammad layup with 15:43 to play in the opening half. A Christian Lutete layup gave the River Hawks a 10-9 advantage with 14:30 remaining but Alonzo Gaffney responded with a 3-pointer for the Buckeyes, who connected on 10 of their 18 shots from the field the rest of the half to take a 38-25 lead into the break. Kaleb Wesson led the Buckeyes with 11 points, 11 rebounds and four assists while Carton scored seven points in the opening half. Withers led the River Hawks with six points in the first 20 minutes.

#### Notes:

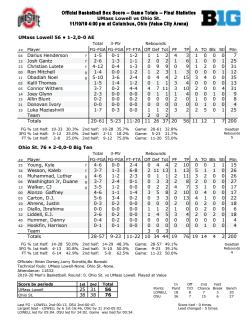
- Five players scored in double digits for the Buckeyes: Alonzo Gaffney (10), Kyle Young (10), Luther Muhammad (11) D.J. Carton (13), and Kaleb Wesson (13).
- The last time Ohio State placed five in double figures was vs. Iowa (2/26/19); Andre Wesson (11), Kaleb Wesson (18), Justin Ahrens (29), Keyshawn Woods (13) and Duane Washington, Jr. (10)
- Ohio State has alllowed 20 or fewer field goals in each of the first two games. Cincinnati made 19 buckets, UMass Lowell 20.
- The last time the Buckeyes allowed 20 or fewer field goals in back to back games was in 2018: 20(51), vs. Minnesota (12/2/18) and 19(58) vs. Illinois (12/5/18)
- Freshman Alonzo Gaffney made his first appearance as a Buckeye vs. the River Hawks. He sank his first career field goal attempt, a 3-pointer from the left corner. Duane Washington Jr. was the last to knock down his first shot from 3-pont range, last year in the opener at Cincinnati.
- With Kaleb Wesson's double-double (13 pts./13 rebs.). Ohio State has 916 D-Ds all-time and own a record of 642-274 in those
- Wesson's D-D was his seventh of his career and first this season. Ohio State is 7-0 when he records a D-D.
- Kaleb Wesson had a double-double in the first half with 11 points and 11 rehounds. Jae'Sean Tate was the last Buckeye with a first half double-double vs. Wisconsin (2/23/17) with 13 points and
- Wesson surpassed 400 career rebounds with his 13 total rebounds and now has 408 in his career.

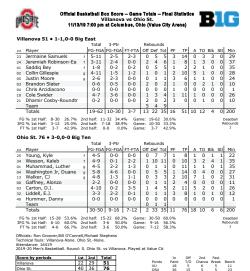
# Game 3 No. 16 Ohio State 76, No. 10 Villanova 51 Nov. 13, 2019, Columbus

COLUMBUS -- The No. 16 Ohio State men's basketball raced out to an early 16-point lead and never looked back on its way to a 76-51 win over No. 20 Villanova in a Gavitt Tipoff Games matchup at Value City Arena. Duane Washington Jr. led five Buckeyes in double figures with 14 points to go along with five rebounds while Luther Muhammad added 11 points and D.J. Carton went for 11 points, five boards and five assists. Kaleb Wesson recorded his secondconsecutive double-double with 10 points and 11 rebounds while CJ Walker scored 10 points and dished out a game-high seven assists. Jermaine Samuels led Villanova with 14 points while Cole Swider added 11 and Collin Gillespie scored 10. The Ohio State onslaught started early as the Buckeyes connected on their first six shots, including three 3-pointers from Washington Jr. and another from Walker, to take a 19-3 lead after an E.J. Liddell layup at the 15:41 mark of the opening half. The Buckeyes held a 21-7 lead with 14:16 left to play, then held Villanova to two for its next 18 from the field in building a 40-13 lead with 2:26 remaining before halftime

#### Notes:

- Five players scored in double figures for Ohio State: Duane Washington Jr. (14), Luther Muhammad (11), D.J. Carton (11), Kaleb Wesson (10) and CJ Walker (10).
- It's the second time this season the Buckeyes have placed five in double-figures offensively (UMass Lowell)
- The game was part of the Gavitt Tipoff Games. With the win, the Buckeyes are now 3-0 in the event.
- Ohio State's all-time record against Villanova improves to 3-1.
- The Buckeyes shot 30-for-50 (.600), while holding Villanova to 19-for-62 (.306).
- The last time Ohio State connected on 60% of its shots was vs. Purdue Fort Wayne (11/11/18). OSU went 34-56 (.607).
- The last time Ohio State beat an AP Top 10 team was 2/7/18 against No. 3 Purdue when the Buckeyes won 64-63 in West Lafayette.
- The last time Ohio State beat an AP Top 10 team at home was 1/7/18 against No. 1 Michigan State. The Buckeyes won 80-64.
- The 25-point margin of victory over an AP Top 10 team is the largest since 3/6/11 when Ohio State beat No. 10 Wisconsin 93-65. This is the Buckeyes' second largest margin of victory over a Top 10 team.
- Duane Washington Jr. scored 14 points to record a season high.
- Washington went 4-for-6 (.667) on 3FGs for a season-high four made 3-pointers. He went 3-for-5 (.600) on 3-pointers in the first half.





Last FG - VU 2nd-01:36, OSU 2nd-00:36. Largest lead - VU None, OSU by 30 2nd-08:34. VU led for 00:00. OSU led for 39:39. Game was tied for 00:21.

# Game 4 No. 10 Ohio State 86, Stetson 51 Nov. 18, 2019, Columbus

COLUMBUS -- The No. 10 Ohio State men's basketball team picked up an 86-51 victory over Stetson at Value City Arena. Kyle Young paced Ohio State with his second-career double-double with 15 points and 10 rebounds while Kaleb Wesson went for 13 points and eight boards and D.J. Carton scored 10 points and dished out five assists. Eleven Buckeyes scored in the win. Rob Perry led Stetson with 17 points and eight rebounds. The Buckeye defense was the story of the opening half as Ohio State held a 42-14 lead after 20 minutes. After Ohio State scored the first eight points of the game, a Christiaan Jones 3-pointer got the Hatters on the board at the 16:37 mark of the opening half. The Buckeyes would then go on to score the next 20 points, holding Stetson scoreless over the next 10:40 before a Rob Perry free throw made it 28-4 with 5:57 remaining. Ohio State went on another run, this time a 14-4 spurt, to extend the lead to 42-8 with 1:21 left to play before Jones connected on a pair of 3-pointers late in the half to make it a 28-point game at the break. Nine Buckeyes scored in the opening 20 minutes, led by Kaleb Wesson with nine points, while Ohio State held the Hatters to 14.3 percent (4-for-28) shooting. Perry paced Stetson with seven points at the half.

#### Notes:

- Ohio State had three players in double figures: Kyle Young (15), Kaleb Wesson (13) and D.J. Carton (10).
- The last time an opponent scored 15 or fewer points before half was 15 at Rutgers (1/14/18). Stetson was held to 14 at the half.
- With Ibrahima Diallo's bucket, three of Ohio State's freshmen this season have made their first field goal attempts, Carton a two vs. Cincinnati, Gaffney a three vs. UMass Lowell and Diallo a two vs. Stetson
- The last 40-point lead in a game was against Purdue Fort Wayne (11/11/18) with a 46-point lead and a final score of 107-61.
- The last time the OSU bench scored more than 40 points was 43 against Indiana on 3/14/19. Buckeye players scored 41 points off the bench against Stetson.
- The last time Ohio State had a 20-point lead at half was 43-21 (+22) against South Carolina State (11/18/18). Buckeyes led Stetson 42-14 (+26) at the half.
- Andre Wesson had six points in his first game back since being injured (right eye vs. Cincinnati 11/6/19)
- Kyle Young recorded a double-double with 15 points and 10 rebounds, his second of the season and for his career.
- Kaleb Wesson put up 13 points, tying his season high.
- Ibrahima Diallo scored his first points on his first field goal attempt. Diallo ended the game with six points.
- Diallo pulled down a season high five rebounds.
- E.J. Liddell's eight points and five rebounds tied his previous season highs from the game against Villanova (11/13/19).
- Harrison Hookfin scored his first career points, a two, in the career-high six minutes he played.

# Game 5 No. 10 Ohio State 85, **Purdue Fort Wavne 46** Nov. 22, 2019, Columbus

COLUMBUS -- The No. 10 Ohio State men's basketball team topped Purdue Fort Wayne, 85-46, at Value City Arena. With the win, which was head coach Chris Holtmann's 50th at the helm, the Buckeyes move to 5-0 on the year while the Mastodons drop to 2-5. Kaleb Wesson led Ohio State with 15 points and seven boards while D.J. Carton added 13 and CJ Walker chipped in with 11 points and a game-high four steals as 11 Buckeyes found the scoring column. Marcus DeBerry scored 16 for Purdue Fort Wayne while Brian Patrick added 13. Ohio State scored the first five points of the game and held a 9-7 lead at the 16:36 mark of the first half after a DeBerry 3-pointer for the Mastodons. The Buckeyes followed with a 16-0 run over a 6:46 spurt to take a 25-7 advantage on a Duane Washington Jr. 3-pointer with 9:25 remaining. Ohio State extended its lead to as many as 21 twice in the final three minutes of the first half before Purdue Fort Wayne scored the final four points of the half as the Buckeyes held a 42-25 lead at the break. Ohio State connected on 10 of its first 14 attempts from the field in the second half on its way to a 27-7 run and a 69-32 advantage with 9:27 remaining. The 3-point ball, including three in a three-minute spurt from Justin Ahrens, then pushed the Buckeye lead to a game-high 46 at 84-38 with 3:56 left to play as Ohio State came away with the convincing victory

# Notes:

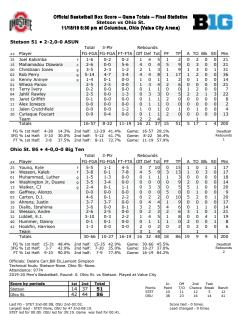
- Three players scored in double-digits for the Buckeyes: Kaleb Wesson (15), D.J. Carton (13) and CJ Walker (11).
- Ohio State's bench outscored Purdue Fort Wayne's bench 40-7. This is back-to-back games with 40-plus bench points.
- Ohio State held the Mastodons to 17 made field goals, marking the first time since at least 1996 that Ohio State limited five consecutive opponents to 20 or fewer made field goals.
- Ohio State shot 10-for-14 (.714) 3FG in the second half.
- This was Holtmann's second matchup against Purdue Fort Wayne. His record improves to 2-0.
- Luther Muhammad passed 100 career rebounds with four, giving him a total of 103.
- C.J. Walker had three 3-pointers, going 3-for-4 (.750) from be-
- Duane Washington Jr. had a season- and career-high five assists, surpassing his four at Maryland (2/23/19).
- Kaleb Wesson had a season-high three three-pointers.
- Kyle Young had four assists, tying his previous career high vs. Michigan State (3/15/19).
- Justin Ahrens was perfect from the floor, shooting 3-3 in threepointers. His nine points tie his season high.
- E.J. Liddell's eight points and five rebounds tied his previous season high from the games against Stetson (11/18/19) and Villanova (11/13/19).

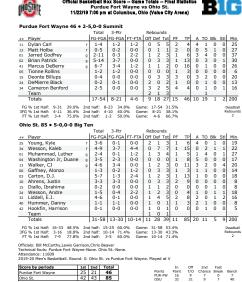
# Game 6 No. 10 Ohio State 71, Kent State 52 Nov. 25, 2019, Columbus

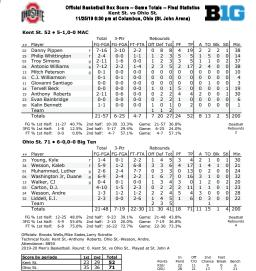
COLUMBUS -- The No. 10 Ohio State men's basketball team used a 17-0 second-half run to pull away from Kent State on its way to a 71-52 victory at St. John Arena. The Buckeyes' Kaleb Wesson totaled 17 points and six rebounds while Duane Washington Jr. went for 16 points, a team-high seven boards and three assists. Danny Pippen scored a game-high 19 points and eight rebounds while Antonio Williams scored 17 for the Golden Flashes. Kent State scored the first five points in a physical first half but the Buckeyes, up 14-13 with 9:37 remaining in the half, took control with a 19-6 run, capped by a D.J. Carton 3-pointer, over the next 7:36, to take a 33-19 lead with just over two minutes left to play. After an Williams jumper for the Golden Flashes and two free throws from Carton, an Anthony Roberts layup with four seconds remaining in the half trimmed the Buckeye lead to 35-23 at the break. A dunk by Wesson and a 3-pointer from Luther Muhammad pushed the Ohio State lead to a game-high 17 at 40-23 with 17:33 left to play but the Golden Flashes responded with a 3-pointer from Pippen and a three-point play from Philip Whittington to make it a 40-29 game with 16:44 remaining. Washington Jr. followed with a layup to push the lead back to 13 but Kent State connected on four of its next six attempts from deep as the Golden Flashes battled back to tie it at 48-all with 10:30 left to play. However, Muhammad scored the next five points and Carton followed with a highlight-reel layup as the Buckeyes took control with a 17-0 run spanning 6:35 for a 65-58 lead with 3:55 remaining. The Golden Flashes would get no closer than 15 the rest of the way.

#### Notes:

- Ohio State improves its record to 237-79 versus teams from Ohio with a 71-52 win over Kent State.
- Four players scored in double-digits for Ohio State: Kaleb Wesson (17), Duane Washington Jr. (16), Luther Muhammad (13) and D.J. Carton (11).
- The Buckeyes improved to 7-0 at St. John Arena since the end of the 1998 season
- Since trailing Cincinnati by seven (26-19) at the half in the season opener, the Buckeyes have led by at least 12 in each of the last five games (35-23 vs. Kent State).
- Ohio State's bench has outscored the opponents' bench every game this season. The Buckeye bench put up 21 to Kent State's six.
- After being tied at 48-all 10:30 into the second half. Ohio State went on a 17-0 run. The run ended with a Kent State free throw with 3:38 left in the game.
- The game marked the first time Chris Holtmann coached against Kent State.
- Holtmann improved to 11-5 when facing teams from Ohio.
- Kaleb Wesson had a season-high 17 points.
- Luther Muhammad surpassed the 300-career points milestone with 13 in the game. His 13 points are also a season high.
- He went 7-for-7 from the free throw line.
- Duane Washington Jr. reached two career milestones in the contest. With his three rebounds, he reached the 100-career rebound mark. He also surpassed 300 career points.
- His 16 points are a season high and his seven rebounds are a career high.







Last FG - KSU 2nd-01:02, OSU 2nd-00:38. Largest lead - KSU by 5 1st-19:00, OSU by 19 2nd-01:19. KSU led for 06:50. OSU led for 32:07. Game was tied for 01:03.

Score tied - 2 times.

# Game 7 No. 10 Ohio State 90, Morgan State 57 Nov. 29, 2019, Columbus

COLUMBUS -- The No. 10 Ohio State men's basketball team topped Morgan State, 90-57, at Value City Arena. Andre Wesson led Ohio State with 19 points and seven rebounds while Kaleb Wesson totaled 13 points and eight boards. Stanley Davis Jr. paced Morgan State with 13 points. Morgan State scored the first four points of the contest and held a 6-5 lead a little over two minutes into the game but Ohio State responded with a 14-2 run over 6:25 to take a 19-8 advantage with 11:31 remaining after three free throws from Andre Wesson. The Buckeyes then outscored the Bears 26-10 the remainder of the half, holding a 14-0 lead in points off turnovers, to take a 45-18 lead into the break. Ohio State held Morgan State at a distance after the break, with the Bears getting no closer than 24 at 55-31 with 15:50 left to play. Eleven Buckeyes scored in the final 20 minutes as Ohio State came away with the 33-point win. For the game, the Buckeyes held a 43-31 advantage on the boards, a 22-1 lead in points off turnovers and a 46-18 edge in bench points.

#### Notes:

- Three Ohio State players scored in double digits: Andre Wesson (19), Kaleb Wesson (13) and CJ Walker (10).
- The Buckeyes scored 46 bench points.
- The last time Ohio State scored 90 points was in a 90-70 win over Iowa (2/26/19).
- Ohio State held Morgan State to 18 points in the first half. The last time the Buckeyes held their opponent to 20 or fewer points in a half was 14 (1) against Stetson (11/18/19). This is the second time the Buckeyes have accomplished the feat this season.
- Both Wesson brothers were perfect from the free throw line, combining to go 13-for-13.
- Ohio State improved to 3-0 in the all-time series with the Bears.
- The Buckeyes led 25-1 in points off turnovers.
- Ohio State will be competing in the 2020 Bad Boy Mowers Battle 4 Atlantis along with Creighton, Duke, Memphis, Texas A&M, Utah, West Virginia, and Wichita State. The tournament will take place Nov. 25-27, 2020 on Paradise Island, Bahamas.
- Andre Wesson was perfect from the floor and the free throw line, shooting 4-for-4 on 3FG and 3-for-3 for free throws
- Wesson's 19 points and seven rebounds are season highs.
- Since joining the starting lineup, Washington has scored a 3-pointer in each of the last six games.

# Game 8 No. 6 Ohio State 74, No. 7 North Carolina 49 Dec. 4, 2019, Chapel Hill

CHAPEL HILL, N.C. -- The No. 6 Ohio State men's basketball team used a dominant second half to go on the road to defeat No. 7 North Carolina 74-49 in the Big Ten/ACC Challenge at the Dean Smith Center. Duane Washington Jr. led four Buckeyes in double figures with 18 points while F.J. Liddell came off the bench for a career-best 12 points. Kaleb Wesson went for 10 points and nine boards while CJ Walker added 10 points. Cole Anthony paced North Carolina with 15 points while Brandon Robinson chipped in with nine. Ohio State struggled with turnovers in the opening half but took a 29-27 lead into the break. The Buckeyes came out of the half using a 10-3 spurt, capped by layups from Washington Jr. and Kyle Young, to take a 39-30 lead at the 16:49 mark but Anthony responded with a pair of 3-pointers to make it a three-point contest at 39-36 with 15:57 left to play. This time, Ohio State answered with a 15-4 run over the next 4:09, finished by a fast-break dunk by E.J. Liddell, to push its lead to 14 at 52-38 with 11:48 remaining. The Buckeyes then used another 14-0 run over 3:11 to put the game out of reach at 71-47 on a Young layup with 3:40 left in the contest. Ohio State shot 53.6 percent (15for-28) from the field in the second half and held the Tar Heels to 17-for-62 (27.4 percent) from the field for the game.

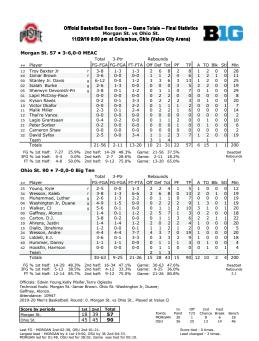
#### Notes:

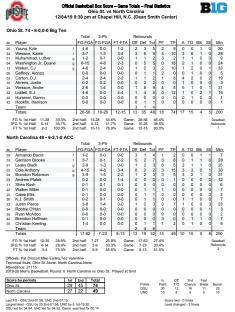
- The 8-0 start for the Buckeyes is the best for Ohio State since the 2013-14 season when Ohio State opened the season 15-0.
- The 25-point margin of victory was the second-largest by an opponent at the Dean Smith Center. The largest margin of victory by an opponent over North Carolina at the Dean Smith Center was a 29-point margin by Duke in an 87-58 win in 2002.
- The 27.4 field goal percentage was the lowest by the Tar Heels in the Dean Smith Center.
- The 49 points were the third-fewest points by North Carolina at the Dean Smith Center
- Ohio State outscored the Tar Heels by 23 points (45-22) in the second half. The figure is the largest margin by which an opponent has outscored North Carolina in a half at the venue. The previoushighest mark was 22 set by Maryland in 1997 and Temple in 1988.
- Ohio State held a 48-32 advantage on the boards, a 25-10 lead in bench points and 30-10 stronghold in points in the paint in the contest
- For the season, Ohio State's bench is outscoring its opponents' bench 244-97.
- Ohio State came in limiting its opponents' leading scorers to 10.0 points per game, despite them averaging 15.1 points per game for the season. The Buckeyes continued the trend, limiting Cole Anthony to 15 points on 4-for-15 from the field. Anthony came in averaging 20.7 points per game, the most of any freshman nationally. For the year, Ohio State is holding these opponents to 30.3 percent (30-for-99) from the field and 27.0 percent (10-for-37) from 3-point
- Four Buckeyes scored in double figures: Duane Washington Jr. (19), E.J. Liddell (12), CJ Walker (10) and Kaleb Wesson (10).

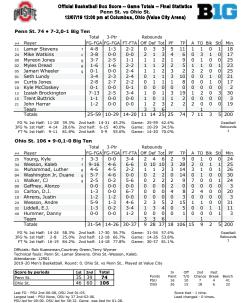
# Game 9 No. 6 Ohio State 106, Penn State 74 Dec. 7, 2019, Columbus

COLUMBUS -- The No. 6 Ohio State men's basketball team ran past Penn State, 106-74, in its Big Ten opener at Value City Arena. The Buckeyes eclipsed the 100-point mark against a Big Ten opponent for the first time since 2006. Kaleb Wesson notched his third doubledouble of the season with 28 points and 10 rebounds while Andre Wesson totaled 15 points and five boards and Luther Muhammad and Duane Washington Jr. scored 14 apiece. Izaiah Brockington paced Penn State with 19 points, while Lamar Stevens, who fouled out with 13:26 remaining, scored 11. Ohio State held an 11-9 lead after a Mike Watkins jumper with 13:55 left to play in the opening half but the Buckeyes went on a 9-0 run over the next 5:01 to push the advantage to 20-9 with 8:54 remaining. Brockington hit a pair of shots later in the half to cut the deficit to seven but a pair of D.J. Carton free throws in the waning seconds of the half gave Ohio State a 46-35 lead at the break. The Buckeyes then caught fire from long distance in the second half. With the Buckeyes up 60-50 with 13:26 remaining, Lamar Stevens, the Nittany Lions' leading scorer, fouled Ohio State's CJ Walker on a shot and then picked up a technical for his fifth foul and the disqualification. Walker followed by making 3-of-4 from the line but Penn State answered right back with a 5-0 spurt of their own to make it a 63-55 game with 12:45 left to play.

- The 9-0 start for the Buckeyes is the best for Ohio State since the 2013-14 season when Ohio State opened the season 15-0.
- The Buckeyes eclipsed the 100-point mark in a Big Ten game for the first time since a 104-69 victory over Penn State Jan. 5, 2006.
- The 106 points are the most since Ohio State scored 107 against Purdue Fort Wayne Nov. 11, 2018.
- Ohio State's 14 made 3-pointers and 30 made free throws are both season highs.
- Ohio State has outscored its last two opponents by at least 20 points in the second half. The Buckeyes outscored Penn State by 21 points (60-39) after outscoring No. 7 North Carolina by 23 points (45-
- Ohio State came in limiting its opponents' leading scorers to 10.7 points per game, despite them averaging 15.6 points per game for the season. The Buckeyes continued the trend, limiting Lamar Stevens to 11 points on 4-for-8 shooting. For the year, Ohio State is limiting these opponents to 31.7 percent (34-for-107) from the field and 27.5 percent (11-for-40) from 3-point range.
- Four Buckeyes scored in double figures: Kaleb Wesson (28), Andre Wesson (15), Luther Muhammad (14) and Duane Washington Jr. (14).
- Ohio State improved to 36-17 all-time against Penn State and 19-5 against the Nittany Lions in Columbus.
- Luther Muhammad scored a season-best 14 points against the Nittany Lions.
- Walker's seven assists tied his career high set three times, most recently against Villanova Nov. 13.
- Kaleb Wesson notched his third double-double of the season, going for a season-high 28 points to go along with 10 boards.
- Wesson made a career-high four 3-pointers.







# Game 10 Minnesota 84, No. 3 Ohio State 71 Dec. 15, 2019, Minneapolis

MINNEAPOLIS -- The No. 3 Ohio State men's basketball team suffered its first loss of the season, an 84-71 decision at Minnesota. D.J. Carton led Ohio State, which was playing without second-leading scorer Duane Washington Jr., with a career-high 19 points while E.J. Liddell scored a career-best 14 and Kaleb Wesson scored 12. Minnesota's Marcus Carr scored a game-high 35, including 28 in the second half, to go along with seven assists while Gabe Kalscheur scored 15 and Daniel Oturu went for 14 points and 13 boards. The contest was back-and-forth early with Ohio State using a Liddell jumper to take a 14-11 lead with 13:15 remaining in the first half. However, Minnesota responded with a 13-2 run over the next 6:00 to pull ahead 24-16 with 7:15 left to play. The Buckeyes cut the deficit to four at 27-23 on a Kaleb Wesson 3-pointer at the 3:49 mark but the Golden Gophers again answered with a run of their own, this time a 9-2 spurt, to go up 36-25 with 1:10 remaining before taking a 38-29 lead into the break. A Luther Muhammad made 3-pointer made it an eight-point game in the opening minute of the second half but Minnesota hit six of its next seven shots from the field, going on a 15-5 run to push the lead to a game-high 18 at 55-37 with 12:29 remaining. Ohio State scored the next six points to trim the deficit to 12 at 55-43 at the 10:15 mark but the Buckeyes would get no closer than nine the remainder of the way.

# Notes:

- Three Buckeyes scored in double figures: D.J. Carton (19), E.J. Liddell (14) and Kaleb Wesson (12).
- With the loss, Ohio State drops to 87-58 all-time against the Golden Gophers. The Buckeyes are 39-32 in games played against the Golden Gophers in Minneapolis and 30-5 when ranked in the Associated Press Top 25 against Minnesota.
- Ohio State falls to 520-153 all-time when ranked in the Associated Press Top 25. The Buckeyes are 342-78 when ranked in the Top 10 and 42-10 when ranked No. 3 nationally.
- The Buckeyes fall to 39-67 all-time in Big Ten road openers.
- Ohio State was playing the game without second-leading scorer Duane Washington Jr. (rib soreness), who was averaging 11.4 points per game.
- Minnesota's 84 points, 31 made field goals and 15 made free throws were opponent season highs against the Buckeyes.
- The Golden Gophers' Marcus Carr scored a game-high 35 points, marking the first time an opponent eclipsed the 30-point mark against the Buckeyes since Penn State's Tony Carr scored 30 Feb. 15, 2018.
- Chris Holtmann falls to 2-1 all-time against Minnesota.
- Holtmann dropped his first December Big Ten contest and now sits 5-1 in such games.
- D.J. Carton scored a career-high 19 points on 6-for-12 shooting.
- E.J. Liddell went for a career-best 14 points while tying his career-high five rebounds.
- Also blocked two shots and recorded two steals.
- Andre Wesson made the start against the Golden Gophers, his first since the season-opener against Cincinnati. Wesson suffered an eye injury in that contest and was forced to miss the following two games
- Kaleb Wesson scored 12 points, marking his ninth-consecutive game scoring in double figures

# Official Basketball Box Score -- Game Totals -- Final Statistics Ohio St. vs Minnesota 12/15/19 5:30 pm at Minneapolis, Minn. (Williams Arena)

er son, Andre ng, Kyle son, Kaleb son, Kaleb son, Kaleb son, Kaleb son, Kaleb son, Kaleb son, Ed. Con, D.J. ens, Justin elli, E.J. ns talf: 10-29 34.5 thalf: 3-9 33.5 thalf: 3-9 33.5 thalf: 3-9 33.5 thalf: 3-9 33.5	r r r g g	Total	3-31 41.9	1-2 2-2 3-5 1-2 0-0 0-0 5-6 0-0 6-6	0 0 0 1 0 4 3	0 3 6 0 1 0 1 1 1 4	ot PF 0 4 5 1 6 4 0 2 2 3 0 0 0 2 1 1 2 5 3 7	TP 6 6 12 7 5 2 19 0 14	A 1 1 3 2 2 0 2 0 0 0	TO 1 0 6 1 0 0 5 0 1	Blk 0 0 1 0 0 0 0 0	Sti 0 0 0 1 3 0 1 1 1 2	Min 29 20 28 29 34 3 26 11 20
son, Andre ng, Kyle son, Kaleb ammad, Luther ker, CJ ney, Alonzo on, D.J. sns, Justin ell, E.J. n ils t Half: 10-29 34.5 t Half: 3-9 33.3	f f g g	FG-FGA 2-5 2-4 4-13 2-7 2-10 1-1 6-12 0-1 4-7 23-60	FG-FGA 1-3 0-0 1-4 2-3 1-4 0-0 2-4 0-1 0-1 7-20	1-2 2-2 3-5 1-2 0-0 0-0 5-6 0-0 6-6	Off I 0 2 0 0 1 0 1 0 4 3	Def To 0 3 6 0 1 0 1 1 1 4 17 2	ot PF 0 4 5 1 6 4 0 2 2 3 0 0 0 2 1 1 2 5 3 7	6 6 12 7 5 2 19 0 14	1 1 3 2 2 0 2 0 0	1 0 6 1 0 0 5 0	0 0 1 0 0 0 0 0	0 0 0 1 3 0 1	29 20 28 29 34 3 26
son, Andre ng, Kyle son, Kaleb ammad, Luther ker, CJ ney, Alonzo on, D.J. sns, Justin ell, E.J. n ils t Half: 10-29 34.5 t Half: 3-9 33.3	f f g g	2-5 2-4 4-13 2-7 2-10 1-1 6-12 0-1 4-7 23-60 half: 13	1-3 0-0 1-4 2-3 1-4 0-0 2-4 0-1 0-1 7-20	1-2 2-2 3-5 1-2 0-0 0-0 5-6 0-0 6-6	0 2 0 0 1 0 1 0 4 3	0 3 6 0 1 0 1 1 1 4	0 4 5 1 6 4 0 2 2 3 0 0 2 1 1 2 5 3 7	6 6 12 7 5 2 19 0 14	1 1 3 2 2 0 2 0 0	1 0 6 1 0 0 5 0	0 0 1 0 0 0 0 0	0 0 0 1 3 0 1	29 28 29 34 3 26
ng, Kyle son, Kaleb ammad, Luther ker, CJ iney, Alonzo on, D.J. ens, Justin ell, E.J. m lls k Half: 10-29 34.5 k Half: 3-9 33.3	f f g g	2-4 4-13 2-7 2-10 1-1 6-12 0-1 4-7 23-60 half: 13	0-0 1-4 2-3 1-4 0-0 2-4 0-1 0-1 7-20	2-2 3-5 1-2 0-0 0-0 5-6 0-0 6-6	2 0 0 1 0 1 0 4 3	3 6 0 1 0 1 1 1 1 4	5 1 6 4 0 2 2 3 0 0 0 2 1 1 2 5 3 7	6 12 7 5 2 19 0 14	1 3 2 2 0 2 0 0	0 6 1 0 0 5 0	0 1 0 0 0 0 0	0 0 1 3 0 1	20 28 29 34 3 26
son, Kaleb ammad, Luther ker, CJ ney, Alonzo on, D.J. ens, Justin ell, E.J. m ils k Half: 10-29 34.5 k Half: 3-9 33.3	f 9 9	4-13 2-7 2-10 1-1 6-12 0-1 4-7 23-60 half: 13	1-4 2-3 1-4 0-0 2-4 0-1 0-1 7-20	3-5 1-2 0-0 0-0 5-6 0-0 6-6	0 0 1 0 1 0 4 3	6 0 1 0 1 1 1 4	6 4 0 2 2 3 0 0 0 2 1 1 2 5 3 7	12 7 5 2 19 0 14	3 2 2 0 2 0 0	6 1 0 0 5 0	1 0 0 0 0 0 0	0 1 3 0 1	28 29 34 3 26 11
ammad, Luther ker, CJ ney, Alonzo oon, D.J. ens, Justin ell, E.J. n ils t Half: 10-29 34.5 t Half: 3-9 33.3	9 9	2-7 2-10 1-1 6-12 0-1 4-7 23-60 half: 13	2-3 1-4 0-0 2-4 0-1 0-1 7-20	1-2 0-0 0-0 5-6 0-0 6-6 18-23	0 1 0 1 0 4 3	0 1 0 1 1 1 4	0 2 2 3 0 0 0 2 1 1 2 5 3 7	7 5 2 19 0 14	2 0 2 0 0	1 0 0 5 0	0 0 0 0 0 2	1 3 0 1	29 34 3 26 11
ker, CJ ney, Alonzo ion, D.J. ens, Justin ell, E.J. n ils t Half: 10-29 34.5 t Half: 3-9 33.3	9 % 2no	2-10 1-1 6-12 0-1 4-7 23-60 half: 13	1-4 0-0 2-4 0-1 0-1 7-20	0-0 0-0 5-6 0-0 6-6 18-23	1 0 1 0 4 3	1 0 1 1 4 17 2	2 3 0 0 2 1 1 2 5 3 7	5 19 0 14	2 0 2 0 0	0 0 5 0 1	0 0 0 0 2	3 0 1	34 26 11
ney, Alonzo on, D.J. ens, Justin ell, E.J. n uls t Half: 10-29 34.5 t Half: 3-9 33.3	% 2nd	1-1 6-12 0-1 4-7 23-60	0-0 2-4 0-1 0-1 7-20	0-0 5-6 0-0 6-6 18-23	0 1 0 4 3	0 1 1 4 17 2	0 0 2 1 1 2 5 3 7	19 0 14	0 2 0 0	0 5 0 1	0 0 0 2	1	26 11
on, D.J. ens, Justin ell, E.J. n ils t Half: 10-29 34.5 t Half: 3-9 33.3		6-12 0-1 4-7 23-60 half: 13	2-4 0-1 0-1 7-20	5-6 0-0 6-6 18-23	1 0 4 3	1 1 4 17 2	2 1 1 2 5 3 7	19 0 14	0 0	5 0 1	0 0 2	1	26
ens, Justin ell, E.J. n ils t Half: 10-29 34.5 t Half: 3-9 33.3		0-1 4-7 23-60 half: 13	0-1 0-1 7-20	0-0 6-6 18-23	0 4 3	1 4 17 2	1 2 5 3 7 8 20	0 14	0	0	0	1	11
ell, E.J. n ils t Half: 10-29 34.5 t Half: 3-9 33.3		4-7 23-60 half: 13	0-1 7-20	6-6 18-23 % Gan	4 3 11	1 4 17 2	5 3 7 8 20	14	ō	1	2		
n ils t Half: 10-29 34.5 t Half: 3-9 33.3		23-60 half: 13	7-20 3-31 41.9	18-23 % Gan	3	4 17 2	8 20		-		_	2	20
lls t Half: 10-29 34.5 t Half: 3-9 33.3		half: 13	3-31 41.9	1% Gan	11	17 2	8 20	71	11	14	3		
t Half: 10-29 34.5 t Half: 3-9 33.3		half: 13	3-31 41.9	1% Gan				71	11	14	3		
t Half: 3-9 33.3					2							8	200
ota 84 • 5-5,1-	1 Big												
er													
an Demir	r					3	3 3		2	1			23
													38
										1			19
						3	3 1						38
	9					2	3 3						35
							3 4						27
													19
		0-0	0-0	0-0				0	0	0	0	0	1
											-	_	
	er an Demir iel Oturu con Willis cus Carr e Kalscheur Williams is Omersa anael Hurt	er an Demir r iel Öturu c on Willis 9 cus Carr 9 c Kalscheur 9 Williams is Omersa lael Hurt II	an Demir	Total 3-Ptr er F6-F6A F6-F6A an Demir r 2-4 1-1 iel Oturu c 6-12 0-1 on Willis 9 2-4 2-4 usc Carr 9 12-17 3-7 is Carr 9 12-17 1-7 williams 2-5 0-0 0-0 is Omersa 0-0 0-0 is Gmersa 0-0 0-0 is Gmersa 0-1 is 31-57 7-19	Total   3-Pt   3-Pt	Total 3-Ptr   Ref	Total 3-Ptr Rebounds of For-Fair Fro-Fair Fritan Property of Ptr 1	Total 3-Ptr   Rebounds   Total 3-Ptr   Rebounds   Total 3-Ptr   Rebounds   Total 4-Ptr   Repounds   Total 4-Ptr   Total 4-Ptr   Repounds   Total 4-Ptr   Total 4-Ptr   Repounds   Total 4-Ptr   Repounds   Total 4-Ptr   Repounds   Total 4-Ptr   Total 4-Ptr   Repounds   Total 4-Ptr   Total 4-Ptr	FF - FGA   3-Ptr   Rebounds   FF-FGA   FF-FGA	Total 3-PT   Rebounds   Total 3-PT   Rebounds   Total 3-PT   Rebounds   Total 3-PT   Rebounds   Total 3-PT   Ref   Total 3-PT   Total	Total 3-Ptr Rebounds FG-FGATE-FGATE-FTF-10 PT-T0 PT PT A TO BIO Denir	Facility 1 - 1 - 1 - 1 - 1 - 1 - 1 - 1 - 1 - 1	Total 3-Ptr   Rebounds   Total 3-Ptr   Rebounds   Total 3-Ptr   Rebounds   Total 3-Ptr   Total 3-P

Score tied - 2 times.

Game 11 No. 5 Ohio State 80, SEMO 48 Dec. 17, 2019, Columbus

COLUMBUS -- The No. 5 Ohio State men's basketball team topped Southeast Missouri, 80-48 Value City Arena. Kaleb Wesson notched his fourth double-double of the season with 18 points and 10 rebounds while Andre Wesson scored 14, Kyle Young went for 10 points and nine boards and D.J. Carton totaled 10 points, five boards and five assists. DQ Nicholas and Isaiah Gable each scored 10 for the Redhawks. The Buckeyes battled back from a sluggish start to take a 35-26 lead at the break. Southeast Missouri held a 16-12 lead after an Isaiah Gable 3-pointer with 9:39 remaining in the half before Ohio State went on a 13-1 spurt over the next 4:01 to take a 25-17 lead on a Kaleb Wesson layup at the 4:58 mark. The Redhawks cut the lead to five twice in the final two minutes but the Buckeyes' CJ Walker scored the final four points of the half as Ohio State took a nine-point advantage into the break. The Buckeyes' lead stood at 45-30 after a pair of Nicholas free throws with 14:47 remaining before Ohio State went on a 14-0 run, spurred on by a 3-point play from Andre Wesson, a 3-pointer from Kaleb Wesson and a pair of 3s from D.J. Carton, to take a commanding 59-30 advantage with 11:40 left to play. Ohio State then pushed its lead to a game-high 38 at 78-40 with 3:17 remaining after a pair of Andre Wesson 3-pointers as the Buckeyes picked up their 10th win of the season.

#### Notes:

- Four Ohio State players scored in double figures: Kaleb Wesson (18), Andre Wesson (14), Kyle Young (10) and D.J. Carton (10).
- Ohio State shot 14-for-22 (.636) in the first half, while holding the Redhawks to 8-for-28 (.286).
- Ohio State has defeated its opponent by 30+ points five times this season
- The Buckeyes outrebounded Southeast Missouri 44-25.
- Ohio State shot 8-for-16 (.500) from the 3-point line in the second half and 13-for-27 (.481) for the game.
- Seven different Buckeyes made at least one 3-pointer.
- Ohio State improves to 520-153 all-time when ranked in the Associated Press Top 25.
- The Buckeyes improve to 16-0 against teams currently representing the Ohio Valley Conference.
- Ohio State has now held its opponent to 20 or fewer made field goals seven times this season.
- With 16 points and 10 rebounds. Kaleb Wesson recorded his 10th career double-double. Wesson has now scored in double-digits in 10 consecutive
- D.J. Carton put up 10 points, marking his seventh game scoring
- in double-digits this season.
- Andre Wesson went 6-for-8 (.750) from the floor and 3-for-4 (.750) from 3-point range.
- Kyle Young was perfect from the floor (4-for-4).

# Official Basketball Box Score -- Game Totals -- Final Statistics Southeast Mo. St. vs Ohio St. 12/17/19 7:00 pm at Columbus, Ohio (Value City Arena)

# Southeast Mo. St. 48 • 3-8,0-0 OVC Player Sage Tolbert Darrious Agnew Alex Caldwell Skyler Hogan DQ Nicholas Jordan Love Oscar Kao Quatarrius Wilson Evan Morrison Isaiah Gable Nygal Russell Team G-FGA | 1-7 | 2-4 | 1-9 | 0-8 | 3-6 | 0-1 | 3-13 | 1-3 | 1-1 | 4-8 | 0-0 | 22 15 24 32 32 5 24 19 3 21 0-0 0-0 2-2 4-5 0-0 2-2 3-3 0-0 0-0 0-1 0-4 0-4 0-1 0-0 1-4 0-0 1-1 2-4 0-0 16-60 4-19 12-14 8 17 25 17 3 200 FG % 1st Half: 8-28 28.6% 2nd half: 8-32 25.0% Game: 16-60 26.7% 3FG % 1st Half: 2-6 33.3% 2nd half: 2-13 15.4% Game: 4-19 21.1% FT % 1st Half: 8-9 88.9% 2nd half: 4-5 80.0% Game: 12-14 85.7%

Ohio St. 80 • 10-1,1-1 Big Ten 5-7 4-4 6-8 1-3 2-3 3-6 4-9 1-3 0-1 4-6 0-1 0-0 1-1 1-2 3-4 0-0 1-2 0-0 0-0 0-0 1-3 0-0 3-5 1-1 3-4 1-3 2-3 0-2 2-5 1-3 0-0 0-0 0-1 0-0 80 23 21 30-51 13-27 7-12 6 4 200 FG % 1st Half: 14-22 63.6% 2nd half: 16-29 55.2% Game: 30-51 58.8% 3FG % 1st Half: 5-11 45.5% 2nd half: 8-16 50.0% Game: 13-27 48.1% FT % 1st Half: 2-6 33.3% 2nd half: 5-6 83.3% Game: 7-12 58.3%

Steve McJunkins,Rob Riley east Mo. St.-None. Ohio St.-None. etball. Round: 0. Ohio St. vs Southeas

Off 2nd T/O Chance 3 8 Paint 20 32 Points SEMO OSU Last FG - SEMO 2nd-00:22, OSU 2nd-01:18. Largest lead - SEMO by 4 1st-09:39, OSU by 38 2nd-03:17. SEMO led for 03:50. OSU led for 32:43. Game was tied for 03:27.

# Game 12 No. 5 Ohio State 71, No. 6 Kentucky 65 Dec. 21, 2019, Las Vegas

LAS VEGAS -- The No. 5 Ohio State men's basketball team held off No. 6 Kentucky for a 71-65 victory in the CBSSports Classic at T-Mobile Arena in Las Vegas. D.J. Carton led a balanced Buckeye attack with 15 points while Kaleb Wesson went for 10 points and eight rebounds and Kyle Young totaled 10 points and six boards. Nate Sestina paced Kentucky with 17 points while Tyrese Maxey went for 15 points and six rebounds. Ashton Hagans scored 14 points while dishing out a game-high nine assists for the Wildcats. Both teams shot at least 50 percent from the field in a back-and-forth opening half as neither team held a lead of more than four points. A hookshot from Wesson followed by a pair of free throws from Young gave the Buckeyes a 6-2 advantage at the 16:34 mark but the Wildcats battled back, taking a 19-15 lead on a 3-pointer by Sestina with 10:32 remaining in the half. However, Ohio State regained its advantage at 22-21 on a Carton layup with 8:30 left to play, pushing it to four twice in the final minutes of the half before another Sestina 3-pointer cut the Buckeye lead to 37-36 at the break. Sestina hit his first three from deep in the second half, moving to 5-for-8 from 3-point range for the game, to keep the Wildcats in it at 45-44 with 14:11 left to play, but the Buckeyes scored the next six points over the next 3:24 to push their lead a game-high seven at 51-44 with 10:47 left to play.

#### Notes:

- With the victory against the Wildcats, Ohio State earned its third victory against an Associated Press Top 10 team this season, marking the first time Ohio State had won three such games since the 2012-13 season. The Buckeyes defeated Michigan State twice and Indiana once in that campaign.
- With Andre and Kaleb Wesson each appearing in the game against the Wildcats, members of the Wesson family have combined to appear in 300 career games for Ohio State. Andre has appeared in 108 career games while Kaleb has played in 77 contests. Their father, Keith, played in 115 career games for the Buckeyes from 1983-87
- Three Buckeyes scored in double figures while seven scored at least seven points against the Wildcats.
- Ohio State held a 33-25 lead on the boards in the contest.
- The Buckeyes connected on 22-of-44 attempts from the field against the Wildcats. The contest marked the fifth time this season Ohio State shot at least 50 percent from the field.
- The Buckeyes finished 21-for-27 from the free throw line while Kentucky went 8-for-13 from the charity stripe. The game marked the sixth time this season Ohio State made at least as many free throws as its opponents attempted.
- Ohio State improves to 10-11 all-time against Kentucky and 39-35 all-time against current members of the Southeastern Conference.
- The game marked head coach Chris Holtmann's first against the Wildcats.
- D.J. Carton scored 15 points on 5-for-6 from the field.
- Duane Washington Jr. has connected on at least one 3-pointer in each of his last nine games.
- Kaleb Wesson went for 10 points and eight rebounds, scoring in double figures for his 11th-consecutive game.

# Ohio St. vs Kentucky 12/21/19 5:15 pm at Las Vegas, Nev. (T-Mobile Arena)

#### Ohio St. 71 • 11-1,1-1 Big Ten ee Player 24 Wesson, Andre 25 Young, Kyle 34 Wesson, Kaleb 01 Muhammad, Luther 13 Walker, CI 03 Carton, D.J. 04 Washington Jr, Duane 12 Liddell, E.J. Total 3-Ptr Rebounds FS-FGA FS-FGA FS-FGA PT-FTA Off Def Tot 1 1-4 1-2 0-1 1 1 2 3-4 0-1 4-4 1 5 6 2-6 1-2 5-7 26 6 8 3-6 1-4 0-0 0 1 1 3-4 1-2 2-4 1 1 2 5-6 1-2 2-4 1 1 1 2 5-6 1-2 3-4 0 1 1 3-7 0-1 3-3 1 4 5 3-7 0-1 3-3 1 4 5 10 10 7 9 15 8 33 23 27 28 28 14 17 6-19 21-27 200 FG % 1st Half: 12-23 52.2% 2nd half: 10-21 47.6% Game: 22-44 50.0% 3FG % 1st Half: 3-13 23.1% 2nd half: 3-6 50.0% Game: 6-19 31.6% FT % 1st Half: 10-12 83.3% 2nd half: 11-15 73.3% Game: 21-27 77.8%

	ntucky 65 • 8-3,0-0 SE		Total	3-Ptr		Re	bour	ıds							
	Player		FG-FGA	FG-FGA	FT-FTA	Off	Def	Tot	PF	TP	A	то	Blk	Sti	Min
02	Kahlil Whitney	f	1-3	0-1	0-1	1	0	1	1	2	0	1	0	0	10
04	Nick Richards	f	1-1	0-0	0-0	0	0	0	4	2	0	2	1	2	12
23	E3 Montgomery	f	2-4	0-0	0-0	2	3	5	3	4	1	0	0	0	28
00	Ashton Hagans	g	5-10	0-2	4-6	0	1	1	2	14	9	2	0	3	37
03	Tyrese Maxey	g	5-13	1-6	4-6	0	6	6	5	15	3	3	0	1	34
01	Nate Sestina		6-11	5-8	0-0	3	1	4	4	17	1	0	0	0	32
05	Immanuel Quickley		4-11	1-5	0-0	1	2	3	3	9	2	1	0	1	30
10	Johnny Juzang		1-3	0-1	0-0	0	3	3	3	2	0	0	0	0	8
12	Keion Brooks Jr.		0-3	0-0	0-0	1	0	1	0	0	1	1	2	0	9
	Team					1	0	1				1			
	Totals		25-59	7-23	8-13	9	16	25	25	65	17	11	3	7	200
3FG	% 1st Half: 3-13 23.1%	2nc		-29 34.5 10 40.0 -9 55.6	1% Gan	ne:	25-59 7-23 8-13	30	.4% .4% .5%						Deadbal ebound 3,2

2019-20 Men's Basketball. Rou	nd: 0.	Kentu	icky vs Oh	St Played at .						
Score by periods	1st	2nd	Total		In	Off	2nd	Fast		
Ohio St.	37	34	71	Points OSU	Paint 26	T/O	Chance	Break	Bench 32	
Kentucky	36	29	65	UK	24	16	7	3	28	
ast FG - OSU 2nd-00:28, UK 2nd- arnest lead - OSI by 8 2nd-00:28			-10-32				- 5 times			

Last FG - OSU 2nd-00:16, MINN 2nd-00:32. Largest lead - OSU by 3 1st-13:15, MINN by 18 2nd-12:29. OSU led for 03:27. MINN led for 33:11. Game was tied for 03:22

# Game 13 No. 22 West Virginia 67, No. 2 Ohio State 59 Dec. 29, 2019, Cleveland

CLEVELAND -- The No. 2 Ohio State men's basketball team fell to No. 22 West Virginia, 67-59, Rocket Mortgage Fieldhouse in Cleveland. Kaleb Wesson led Ohio State with 17 points to go along with nine boards while Duane Washington Jr. scored 12 and Luther Muhammad and CJ Walker scored 10 apiece. Miles McBride went for a game-high 21 points for the Mountaineers while Chase Harler poured in 10. The Buckeyes got out to an early lead in a tightly-contested first half but were never able to push the advantage to more than four before a Harler 3-pointer gave the Mountaineers their second lead of the contest with 7:38 remaining in the opening period. With the game tied at 24-all with 6:19 left to play, Ohio State went on a 13-4 spurt over the next 5:17 to regain the lead at 37-28 with 1:02 remaining before a Sean McNeil 3-pointer trimmed the Buckeye advantage to 37-31 at the break. The Mountaineers came out of the break on a 10-3 run, using a 3-pointer and a jumper from McBride, to take a 41-40 lead with 13:28 remaining. West Virginia then pushed its lead to 52-47 on a 3-point play by Jermaine Haley with 8:38 left to play but the Buckeyes answered right back, using four free throws from Kaleb Wesson and a 3-pointer from Andre Wesson to regain the lead at 54-53 at the 4:40 mark. However, the Buckeyes missed five of their next six shots as West Virginia went on an 8-0 run over the next 4:43 to take a 61-54 lead with 57 seconds left to play. Kaleb Wesson followed with a 3-pointer to trim the deficit to 61-57 and the Buckeyes forced a turnover on the ensuing inbounds play but a Washington Jr. 3-pointer rimmed out and Kaleb Wesson's follow-up layup was blocked as the Mountaineers came away with the win.

#### Notes:

- Four players scored in double figures for Ohio State: Kaleb Wesson (17), Duane Washington Jr. (12), CJ Walker (10) and Luther Muhammad (10).
- The Buckeyes fall to 9-8 all-time against the Mountaineers. They also drop to 28-24 all-time against teams currently representing the Big 12 Conference.
- The Buckeyes and Mountaineers had 10 lead changes during the game.
- The loss to West Virginia was Ohio State's first loss to a ranked team this season (3-1).
- The game marked head coach Chris Holtmann's first against the Mountaineers.
- Duane Washington Jr. has made at least one 3-pointer in each of his last 10 games
- He went 4-for-4 from the free throw line.
- Kaleb Wesson has scored 10 or more points in the past 12 games
- Wesson reached the career milestone of 500 rebounds with his nine boards. He now has a total of 501.
- He went 10-for-15 from the free throw line. The last time a player made 10 or more free throws was also Kaleb Wesson vs. Youngstown State (12/18/18).
- Kyle Young led the team with 11 rebounds.
- CJ Walker put up 10 points, all coming in the first half.

# Game 14 Wisconsin 61, No. 5 Ohio State 57 Jan. 3, 2020, Columbus

COLUMBUS -- The No. 5 Ohio State men's basketball team dropped a 61-57 decision to Wisconsin at Value City Arena, Kaleb Wesson notched his fifth double-double of the season with 22 points and 13 boards while Duane Washington Jr. added 18. Nate Reuvers led Wisconsin with 17 points and nine rebounds while Kobe King poured in 13. Ohio State raced out to an early 7-0 lead on a Kaleb Wesson layup with 16:33 remaining but the Buckeyes missed six of their next seven shots as Wisconsin trimmed the deficit to 9-8 on a King jumper with 11:22 remaining in the half. The Buckeyes held a 23-19 advantage after a pair of Andre Wesson free throws with 2:06 left to play but the Badgers went on a 10-2 run the rest of the way, capped by 3-pointers from Trevor Anderson and Aleem Ford, to take 29-25 lead into the break. Ohio State trailed 31-28 less than a minute into the second half before going on a 10-0 run over a 2:21 spurt to take a 38-31 lead with 16:58 left to play. The Buckeye lead remained at six at 45-39 with 9:19 left to play but the Badgers pulled back even with an 8-2 run over 2:28 to knot the score at 47-all with 6:51 remaining. The Buckeyes held a 51-49 advantage at the under-4 timeout with 3:47 to go but Wisconsin scored 12 of the next 15 points over the next 3:44 to gain a commanding 61-54 lead in the final seconds before a Washington Jr. 3-pointer made it a four-point game.

- The game between the Buckeyes and Badgers was the first sold out home game of the 2019-20 season.
- The Buckeyes drop to 88-72 all-time against the Badgers.
- Ohio State led 49-47 with 5:00 remaining in the game vs. the Badgers...wth the loss, the Buckyees lost for just the third time in the Holtmann era when leading at the 5-minute mark (51-3).
- The Buckeyes shot 40.4% (19-47) while Wisconsin connected on 37.5% (21-56)...Ohio State lost for just the fourth time in the Holtmann era when shooting better than its opponent (52-4).
- Two Buckeyes scored in double figures for Ohio State: Kaleb Wesson (22) and Duane Washington Jr. (18).
- The last time the Buckeyes lost at home was also against Wisconsin with a 73-67 overtime loss (3/8/2019).
- Ohio State went on a 13-2 run in the first three minutes to open the second half.
- Duane Washington Jr. has made at least one 3-pointer in each of his last 11 games.
- He tied his season-high 18 points. The last time Washington Jr.
- scored 18 was at North Carolina (12/4/19). He has made four 3-pointers in a game four times this season.
- Kaleb Wesson reached the 1,000 mark for career points. He is the 59th Buckeye to record 1,000 career points, 37th with 500 rebounds and 29th with both 1,000 points and 500 rebounds.
- With 22 points and 13 rebounds, Kaleb Wesson records his fifth double-double of season and the 11th for his career.
- Wesson went 7-for-10 (.700) from the field.

# Game 15 No. 12 Maryland 67. No. 11 Ohio State 55 Jan. 7, 2020, College Park

COLLEGE PARK, Md. -- The No. 11 Ohio State men's basketball team fell to No. 12 Maryland, 67-55, at XFINITY Center in College Park. Kaleb Wesson led the Buckeyes with 15 points while Andre Wesson and D.J. Carton scored 14 apiece. Anthony Cowan Jr. poured in 20 for the Terrapins while Jalen Smith went for 11 points and seven rebounds and Darryl Morsell scored 10. Ohio State ran out to an 8-0 lead, limiting Maryland to 0-for-5 from the field with three turnovers before Eric Ayala hit a free throw at the 14:33 mark to make it an 8-1 contest. The Terrapins scored 11 of the next 14 points on their way to their first lead of the game at 12-11 after a Serrel Smith Jr. 3-pointer with 9:57 remaining in the half. After holding a 19-17 advantage with 4:17 left to play, Maryland went on a 9-3 spurt to increase the advantage to 28-20 with 2:39 remaining before a CJ Walker jumper in the final minute made it a 28-22 contest at the half. A 3-pointer and a layup by Andre Wesson trimmed the Maryland lead to 31-29 with 18:15 left to play but the Buckeyes missed their next 12 shots from the field as the Terrapins went on a 10-2 run to extend their advantage to 41-31 after a Cowan Jr. 3-pointer with 12:58 remaining. Maryland pushed its lead to a game-high 12 at 51-39 at the 8:49 mark and the Buckeyes were unable to narrow the deficit to fewer than seven the remainder of the way. Ohio State held a 17-6 advantage on the offensive boards but were unable to overcome a difficult shooting night, finishing 21-for-67 (31.3 percent) from the field and 5-for-27 (18.5 percent) from long distance. The Terrapins shot 45.7 percent (21-for-46) from the field and 44.4 percent (8-for-18) from 3-point range.

#### Notes:

- Ohio State falls to 6-9 all-time against Maryland and 1-6 in games played in College Park.
- Three Buckeyes scored in double figures: Kaleb Wesson (15), Andre Wesson (14) and D.J. Carton (14). The Wesson brothers combined for 29 points after scoring 31 last Friday against Wisconsin.
- The contest was the second-consecutive game Ohio State played without junior forward Kyle Young (illness).
- D.J. Carton made his first-career start after appearing off the bench in his first 14 contests.
- Carton scored 14 points, marking his ninth double-figure scoring contest as a freshman.
- Carton tied a season high with six made field goals.
- Andre Wesson went for 14 points, marking his fourth contest in double figures this season.
- Wesson played a season-high 35 minutes and made a seasonhigh six shots from the field.
- · Kaleb Wesson scored 15 points for his 14th game scoring in double figures in 15 contests this season

# Official Basketball Box Score -- Game Totals -- Final Statistic WEST VIRGINIA vs Ohio St. 12/29/19 12 p.m. at Cleveland, Ohio (Rocket Mortgage FH)

WE	ST VIRGINIA 67 • 11-	1													
			Total	3-Ptr		Rel	ooun	ds							
	Player		FG-FGA	FG-FGA	FT-FTA	Off	Def	Tot	PF	TP	Α	TO	Blk	StI	Mir
01	Culver,Derek	*	3-5	0-0	1-2	1	9	10	4	7	0	3	1	0	24
05	McCabe, Jordan	*	0-2	0-2	4-4	0	1	1	0	4	0	0	0	0	9
10	Haley,Jermaine	*	2-4	0-1	1-4	2	3	5	2	5	3	4	0	1	17
11	Matthews Jr., Emmitt	*	2-8	0-3	2-3	1	3	4	3	6	0	1	1	0	28
34	Tshiebwe,Oscar	*	0-1	0-0	0-0	1	2	3	4	0	0	1	1	1	8
02	Knapper, Brandon		2-4	1-1	0-0	0	1	1	1	5	0	2	0	1	8
03	Osabuohien, Gabe		1-7	0-0	1-3	1	1	2	3	3	3	1	1	3	3:
04	McBride, Miles		6-12	3-4	6-8	1	1	2	1	21	2	2	0	1	25
12	Sherman,Taz		0-1	0-1	0-0	0	0	0	1	0	0	1	0	0	
14	Harler,Chase		4-6	2-4	0-0	0	0	0	0	10	0	0	1	0	24
22	McNeil,Sean		2-4	2-4	0-0	0	0	0	0	6	0	0	0	0	12
31	Routt,Logan		0-0	0-0	0-1	0	2	2	5	0	0	1	0	0	11
	Team					1	3	4				1			
	Totals		22-54	8-20	15-25	8	26	34	24	67	8	17	5	7	200
3FC FT	% 1st Half: 5-11 45.5%	2nc	I half: 11 I half: 3 I half: 11	-9 33.3	3% Gan	ne: 2 ne: 1	8-20	40	1.7% 1.0% 1.0%						Deadt ebou 5
			Total	3-Ptr		Rel	ooun	ds							
	Player		FG-FGA	FG-FGA	FT-FTA	Off	Def	Tot	PF	TP	Α	то	Blk	Stl	Mir
01	Muhammad, Luther	×	2-9	1-5	5-6	0	1	1	1	10	3	0	1	1	28
13	Walker, CJ	*	4-7	2-3	0-0	0	4	4		10	1	4	0	2	32
24	Wesson, Andre	*	1-3	1-3	0-0	1	2	3	5	3	0	4	0	0	20
25	Young, Kyle	*	1-4	0-1	0-2	5	6	11	3	2	0	1	0	0	22
74	Wasses Kalab	-	2 11	1.4	10 15	2	7		2	17	4	- 4	0	0	24

**	Player		FG-FGA	FG-FGA	FT-FTA	Off	Def	Tot	PF	TP	A	TO	Blk	StI	Min
01	Muhammad, Luther	×	2-9	1-5	5-6	0	1	1	1	10	3	0	1	1	28
13	Walker, CJ	×	4-7	2-3	0-0	0	4	4	3	10	1	4	0	2	32
24	Wesson, Andre	×	1-3	1-3	0-0	1	2	3	5	3	0	4	0	0	20
25	Young, Kyle	×	1-4	0-1	0-2	5	6	11	3	2	0	1	0	0	22
34	Wesson, Kaleb	*	3-11	1-4	10-15	2	7	9	3	17	1	4	0	0	36
00	Gaffney, Alonzo		0-0	0-0	0-0	0	1	1	0	0	0	0	0	0	1
03	Carton, D.J.		1-5	1-2	0-0	1	3	4	3	3	2	5	0	1	22
04	Washington Jr, Duane		3-8	2-5	4-4	1	0	1	4	12	1	1	0	2	21
32	Liddell, E.J.		0-1	0-1	2-2	1	3	4	3	2	2	2	1	0	18
	Team					1	2	3				1			
	Totals		15-48	8-24	21-29	12	29	41	25	59	10	22	2	6	200
3F	G % 1st Half: 5-13 38.5%	2no		-24 20.8 -11 27.3 -13 69.2	% Gan	ne:	15-41 8-24 21-2	33	.3%						Deadball sebounds 3

Last FG - WVU 2nd-00:12, OSU 2nd-00:05. Largest lead - WVU by 8 2nd-00:12, OSU by 9 1st-01:02. WVU led for 11:29. OSU led for 24:20. Game was tied for 03:54.

In Off Paint T/O 16 22 6 10

Official Basketball Box Score -- Game Totals -- Final Statistics Wisconsin vs Ohio St. 01/03/20 7:00 pm at Columbus, Ohio (Value City Arena)

			Total	3-Ptr		Ret	ooun	ds							
	Player		FG-FGA	FG-FGA	FT-FTA	Off	Def	Tot	PF	TP	A	TO	Blk	Stl	Min
02	Aleem Ford	f	2-4	1-3	0-0	0	1	1	1	5	1	0	0	0	17
35	Nate Reuvers	f	3-12	1-4	10-12	4	5	9	3	17	1	2	0	0	27
00	D'Mitrik Trice	g	2-10	0-4	2-2	0	3	3	3	6	2	1	0	0	31
23	Kobe King	g	6-7	1-1	0-0	0	0	0	0	13	0	1	0	0	22
34	Brad Davison	g	0-4	0-2	0-0	0	5	5	2	0	1	1	0	1	28
01	Brevin Pritzl		3-8	2-5	1-2	1	2	3	3	9	0	0	0	1	29
05	Tyler Wahl		2-5	0-1	0-0	5	2	7	2	4	2	1	0	3	25
11	Micah Potter		2-4	0-1	0-0	0	3	3	2	4	0	2	0	0	11
12	Trevor Anderson		1-2	1-2	0-0	0	1	1	0	3	1	0	0	0	10
	Team					2	0	2				2			
	Totals		21-56	6-23	13-16	12	22	34	16	61	8	10	0	5	200
3FC	6 % 1st Half: 4-11 36.4%	2nc		-30 36.7 -12 16.7 -10 80.0	№ Gan	ne: 2 ne: 1	6-23	26	.5% .1% .3%						Deadba ebound 2

1-3 0-3 4-10 0-0 0-0 0-1 0-1 22 2 18 4 0 0 7-10 1-4 6-19 2-5 0-1 0-1 7-9 0-0 2-2 0-0 0-2 0-0 2-2 19-47 6-20 13-17 4 200 FG % 1st Half: 9-25 36.0% 2nd half: 10-22 45.5% Game: 19-47 40.4% 3FG % 1st Half: 1-10 10.0% 2nd half: 5-10 50.0% Game: 6-20 30.0% FT % 1st Half: 6-9 66.7% 2nd half: 7-8 87.5% Game: 13-17 76.5%

ball. Round: 0. Ohio St. vs Wisc

Last FG - WIS 2nd-01:08, OSU 2nd-00:00. Largest lead - WIS by 7 2nd-00:03, OSU by 7 1st-16:33. WIS led for 03:17. OSU led for 33:41. Game was tied for 03:02

Off 2nd T/O Chance 16 8 6 9 Paint 22 24

Official Basketball Box Score -- Game Totals -- Final Statistics Ohio St. vs Maryland 01/07/20 7:00 pm at College Park, Md. (XFINITY Center) Ohio St. 55 • 11-4,1-3 Big Ten

FG-FG 6-11 5-13 0-6 6-15 2-11 0-0 0-1 1-6 1-4 35 31 24 29 30 5 5 25 16 2 2 1 0 0 0 0 Wesson, Andre Wesson, Kaleb Muhammad, Luther Carton, D.J. Washington Jr, Duane Gaffney, Alonzo Ahrens, Justin Walker, CJ Liddell, E.J. Team Totals 21-67 5-27 8-10 6 200 FG % 1st Half: 9-31 29.0% 2nd half: 12-36 33.3% Game: 21-67 31.3% 3FG % 1st Half: 3-13 23.1% 2nd half: 2-14 14.3% Game: 5-27 18.5% FT % 1st Half: 1-2 50.0% 2nd half: 7-8 87.5% Game: 8-10 80.0%

Maryland 67 • 13-2,3-1 Big Ten A TO Blk Sul 2 1 0 0 0 1 2 0 2 3 0 0 2 3 0 1 3 2 0 2 0 0 0 0 0 1 1 0 4 3 0 0 0 0 0 0 0 2 2 0 3-5 4-9 4-9 3-6 4-7 0-0 0-0 2-7 1-3 0-0 0-0 1-2 10-12 1-3 1-2 0-0 0-0 4-5 0-0 0-0 2-2 2-5 0-1 1-1 0-0 0-0 1-6 1-2 0-0 1 3 0 3 0 0 0 0 1 3 0 1 21-46 8-18 17-24 FG % 1st Half: 8-20 40.0% 2nd half: 13-26 50.0% Game: 21-46 45.7% 3FG % 1st Half: 7-11 63.6% 2nd half: 1-7 14.3% Game: 8-18 44.4% FT % 1st Half: 5-6 83.3% 2nd half: 12-18 66.7% Game: 17-24 70.8%

Attendance: 16192 2019-20 Men's Bask 1st 2nd Total 22 33 55 28 39 67 Paint 32 24 2nd Chance 12 4 Last FG - OSU 2nd-00:42, MD 2nd-01:16. Largest lead - OSU by 8 1st-15:37, MD by 12 2nd-08:49. OSU led for 10:03. MD led for 29:16. Game was tied for 00:41

# Game 16 Indiana 66, No. 11 Ohio State 54 Jan. 11, 2020, Bloomington

BLOOMINGTON, Ind. -- The No. 11 Ohio State men's basketball team dropped a 66-54 decision to Indiana at Assembly Hall. Andre Wesson led Ohio State with 15 points to go along with seven boards while Kaleh Wesson tallied a double-double with 11 points and 10. rebounds and D.J. Carton scored 10. Devonte Green poured in 19 for the Hoosiers while Rob Phinisee chipped in with 13 points and seven rebounds. Indiana raced out to an early 13-5 lead on a Phinisee 3-pointer at the 16:40 mark but Andre Wesson scored the next five to make it 13-10 contest with 15:52 remaining. The Hoosiers then pushed their lead to nine at 25-16 on a Green layup with 9:57 left to play in the half but Ohio State would hold Indiana without a field goal the rest of the way (9:57), going on an 18-6 run to take a 34-31 lead into the break. The Hoosiers scored the first eight points of the second half, taking a 39-34 lead with 16:44 remaining but the Buckeyes battled back to knot the score at 40-all on an E.J. Liddell layup at the 12:21 mark. However, after Ohio State took a 45-43 lead on a Carton 3-pointer with 10:24 left to play, Indiana went on a 10-0 run to regain a 53-45 advantage with 7:57 remaining before coming away with the 12-point win.

#### Notes:

- Three Buckeyes scored in double figures: Kaleb Wesson (11), Andre Wesson (15) and D.J. Carton (10).
- The Buckeyes' all-time record against the Hoosiers falls to 81-105 and 27-64 when playing in Bloomington.
- · Ohio State drops to 22-16 vs. Indiana when ranked among the Associated Press Top 25.
- The Buckeyes and Hoosiers had six lead changes throughout
- Chris Holtmann's record against Indiana drops to 5-3 overall.
- With his 15 points, Andre Wesson has put up double digits for the fifth time this season
- Wesson went 5-for-9 from the floor
- Kaleb Wesson recorded his sixth double-double of the season and 12th of his career with 11 points and 10 rebounds.
- Wesson has scored in double figures for 15 consecutive games. Kyle Young made his first start after returning from an appen-
- dectomy
- E.J. Liddell recorded a block against the Hoosiers bringing the freshman up to 17 for the season.

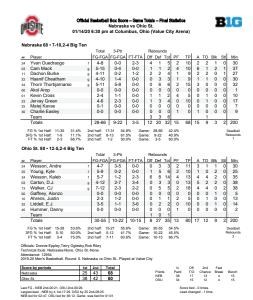
# Game 17 No. 21 Ohio State 80, Nebraska 68 Jan. 14, 2020, Columbus

COLUMBUS -- The No. 21 Ohio State men's basketball team picked up an 80-68 victory over Nebraska at Value City Arena, C.J. Walker led a season-high six Buckeves in double figures with 18 points to go along with five boards and four assists while Kaleb Wesson posted his seventh double-double of the year with 13 points and a career-high 14 rebounds. D.J. Carton went for 13 points and five assists while Andre Wesson scored 11 and Kyle Young and E.J. Liddell chinned in the 10 aniece. Thorir Thorhiamarson led Nebraska with 15 points and six boards while Cam Mack, Yvan Ouedraogo and Jervay Green each scored 10. After Nebraska scored the first four points of the game, Ohio State responded with a 9-0 run on three 3-pointers by Andre Wesson, to take a 9-4 advantage with 15:51 to play in the half. Ohio State extended its lead to 16 when a Justin Ahrens 3-pointer made it 36-20 with under two minutes left in the half before taking a 38-25 lead into the break. Ohio State pushed the lead to 46-28 on a 3-pointer from Carton with 18:17 left to play but the Huskers were able to come back, trimming the Buckeye advantage to 56-43 on a Thorbjarnarson 3-pointer with 11:54 remaining. However, the Buckeyes connected on four of their next six shots from the field, including a pair of Walker 3-pointers, to use a 12-0 spurt take a commanding 68-43 lead to put the contest out of reach with 8:25 left to play.

### Notes:

- The win over Nebraska gave the Buckeyes win number 1,700 over 121 seasons.
- With the win over Nebraska, Chris Holtmann has defeated each Big Ten coach, including former Michigan coach John Beilein and Nebraska's Tim Miles, he has faced at least once during his Ohio State career. The only coach Holtmann has yet to face is first-year Michigan coach Juwan Howard.
- Six Buckeyes scored in double figures: CJ Walker (18), D.J. Carton (13), Kaleb Wesson (13), Andre Wesson (11), E.J. Liddell (10) and Kyle Young (10). The last time six Buckeyes scored in double figures was against Minnesota (12/2/18).
- All five starters scored in double digits. The last time five starters scored in double figures was at Indiana (2/23/18 2ot).
- The 38 points scored in the first half by the Buckeyes are the most since Ohio State tallied 45 in the second half vs. Southeast Missouri State Dec. 17.
- Six Buckeyes rejected at least one shot vs. the Huskers. The last time six Buckeyes recorded a block in the game was at Nebraska Feb. 20, 2016.
- Nebraska went the FT line just five times, hitting 3. The last time the Buckeyes sent an opponent to the foul line five or fewer times was against Samford Nov. 20, 2018 (4-5).
- With Andre and Kaleb Wesson's combined 24 points, the entire Wesson family, including Keith Wesson (1983-87), surpassed a collective 2,000 points (2,001). The trio have plahed in 310 games for the Buckeyes.
- The Buckeyes shot 30-for-55 (0.545) from the field, their highest since the game against SEMO (12/17/2019).
- Andre Wesson went 3-for-3 from the 3-point line in the first five minutes in the game to score the Buckeyes first nine points.
- With his 18 points, CJ Walker surpassed his previous season high of 11 against Purdue Fort Wayne (11/22/19).

Oh	ilo St. 54 • 11-5,1-4 Big Ten														
			Total	3-Ptr		Rel	oun	ds .							
٠	Player		FG-FGA	FG-FGA	FT-FTA	Off	Def	Tot	PF	TP	Α	TO	Blk	StI	Min
4	Wesson, Andre	f	5-9	3-6	2-2	2	5	7	1	15	2	- 1	1	0	37
15	Young, Kyle	f	0-2	0-0	1-3	- 1	2	3	2	- 1	0	1	- 1	0	22
14	Wesson, Kaleb	f	3-11	2-4	3-6	3	7	10	3	11	- 1	4	0	0	35
34	Washington Jr, Duane	9	0-0	0-0	2-2	0	1	- 1	0	2	0	0	0	0	7
13	Walker, CJ	9	3-11	1-6	0-0	0	4	4	4	7	2	0	0	2	28
00	Gaffney, Alonzo		0-0	0-0	0-0	0	0	0	0	0	0	0	0	0	3
1	Muhammad, Luther		1-6	1-4	0-0	0	1	- 1	5	3	0	1	0	0	19
3	Carton, D.J.		3-9	2-4	2-2	-1	0	- 1	4	10	3	7	0	- 1	29
10	Ahrens, Justin		1-3	0-2	0-0	-1	0	- 1	1	2	0	0	0	0	3
32	Liddell, E.J.		1-1	0-0	1-4	0	2	2	4	3	0	1	- 1	0	17
	Team					2	4	6		_		1		_	
	Totals		17-52	9-26	11-19	10	26	36	24	54	8	16	3	3	200
nc	FT % 1st Half: 5-6 83.3% liana 66 • 13-3,3-2 Big Ten	2r	nd half: 2 nd half: 6	-13 46. 3-Ptr		ne: ne: 1		5	1.6% 1.9%					F	6
		2r	nd half: 6		2% Ga	ne: 1	1-19	ds .		теІ	A	то	Bik	sul	
	liana 66 • 13-3,3-2 Big Ten	2r	nd half: 6	3-Ptr	2% Ga	ne: 1	1-19 count Def	ds Tot	PF 1	6	3	0	0	Stl 2	Min 30
33	liana 66 • 13-3,3-2 Big Ten		Total	3-Ptr FG-FGA	2% Ga	Rel	1-19 count Def 1	ds Tot 2 3	PF 1 4	6			0	Sti	Min 30 28
33	Player Justin Smith	f	Total FG-FGA 2-11 1-3 3-5	3-Ptr FG-FGA 0-2 0-0 0-0	2% Ga FT-FTA 2-4 4-6 1-2	Rel Off	1-19 count Def 1 2 4	ds Tot 2 3 5	PF 1 4 4	6 6 7	3 2 1	0 2 1	0 2 0	Stl 2 1 1 1	Min 30 28 26
33 34 50	Player Justin Smith Trayce Jackson-Davis Joey Brunk Aljami Durham	f	Total FG-FGA 2-11 1-3	3-Ptr FG-FGA 0-2 0-0	FT-FTA 2-4 4-6 1-2 1-4	Rel Off	nouni Def 1 2 4 3	ds Tot 2 3 5	PF 1 4 4 3	6 6 7 3	3 2	0	0	Stl 2 1 1 2 2	Min 30 28 26 17
03 04 50	liana 66 • 13-3,3-2 Big Ten Player Justin Smith Trayce Jackson-Davis Joey Brunk Aljami Durham Rob Phinisee	f f	Total FG-FGA 2-11 1-3 3-5 1-2 5-12	3-Ptr FG-FGA 0-2 0-0 0-0 0-0 3-4	2% Ga FT-FTA 2-4 4-6 1-2 1-4 0-2	Rei Off 1 1 1 0 0	1-19 Def 1 2 4 3 7	ds Tot 2 3 5 3 7	PF 1 4 4 3 3 3	6 7 3 13	3 2 1 1	0 2 1 4	0 2 0 0	Stl 2 1 1 2 4	Min 30 28 26 17 29
33 34 50 31	Iliana 66 • 13-3,3-2 Big Ten  Player  Justin Smith  Trayce Jackson-Davis  Joey Brunk  Aljami Durham  Rob Phinisee  Armaan Franklin	f f c	Total FG-FGA 2-11 1-3 3-5 1-2 5-12 1-3	3-Ptr FG-FGA 0-2 0-0 0-0 0-0 3-4 0-1	FT-FTA  2-4  4-6  1-2  1-4  0-2  0-1	Rei Off 1 1 1 0 0	1-19 Def 1 2 4 3 7	ds Tot 2 3 5 3 7	PF 1 4 4 3 3 1 1	6 7 3 13	3 2 1 1 1 0	0 2 1 4 1	0 2 0 0 1	Stl 2 1 1 2 4 0	Min 30 28 26 17 29
03 04 50 01 10 02	liana 66 - 13-3,3-2 Big Ten  Player  Justin Smith  Trayce Jackson-Davis  Joey Brunk  Aljami Durham  Rob Phinisee  Armaan Franklin  Devonte Green	f f c	Total FG-FGA 2-11 1-3 3-5 1-2 5-12 1-3 5-8	3-Ptr FG-FGA 0-2 0-0 0-0 0-0 3-4 0-1 2-3	FT-FTA  2-4  4-6  1-2  1-4  0-2  0-1  7-11	Rei Off 1 1 1 0 0 0	1-19 Def 1 2 4 3 7 0 4	5 ds Tot 2 3 5 3 7 0 5	PF 1 4 4 3 3 1 0	6 7 3 13 2	3 2 1 1 1 0	0 2 1 4 1 0	0 2 0 0 1 0	Stl 2 1 1 2 4 0 0 0	Min 30 28 26 17 29 5
33 34 50 31 10 32 11	Iliana 66 • 13-3,3-2 Big Ten  Player Justin Smith Trayce Jackson-Davis Joey Brunk Aljami Durham Rob Phinisee Armaan Franklin Devonte Green De/Ron Davis	f f c	Total FG-FGA 2-11 1-3 3-5 1-2 5-12 1-3 5-8 1-3	3-Ptr FG-FGA 0-2 0-0 0-0 0-0 3-4 0-1 2-3 0-0	2% Ga FT-FTA 2-4 4-6 1-2 1-4 0-2 0-1 7-11 0-0	Rei Off 1 1 1 0 0 0 1	1-19 Def 1 2 4 3 7 0 4 3	5 Tot 2 3 5 3 7 0 5 3	PF 1 4 4 3 3 1 0 1	6 7 3 13 2 19 2	3 2 1 1 1 0 1 0	0 2 1 4 1 0 0	0 2 0 0 1 0 0	Stl 2 1 1 2 4 0 0 1 1	Min 30 28 26 17 29 5 30
33 34 50 31 10 32 11 20 21	Ilana 66 + 13-3,3-2 Big Ten Player Justin Smith Trayce Jackson-Davis Joey Brunk Aljami Durham Rob Phinisee Armaan Franklin Devonte Green De'Ron Davis Jerome Hunter	f f c	Total FG-FGA 2-11 1-3 3-5 1-2 5-12 1-3 5-8 1-3 0-1	3-Ptr FG-FGA 0-2 0-0 0-0 0-0 3-4 0-1 2-3 0-0 0-1	2% Ga FT-FTA 2-4 4-6 1-2 1-4 0-2 0-1 7-11 0-0 5-6	Rei Off 1 1 1 0 0 0 1 0 0	1-19 Def 1 2 4 3 7 0 4 3 1	ds Tot 2 3 5 3 7 0 5 3 1	PF 1 4 4 3 3 1 0 1 1 1	6 7 3 13 2 19 2 5	3 2 1 1 1 0 1 0	0 2 1 4 1 0 0 2	0 2 0 0 1 0 0 0	Stl 2 1 1 2 4 0 0 1 1 0	Min 30 28 26 17 29 5 30 11
13 14 10 11 10 12 11	Iliana 66 • 13-3,3-2 Big Ten  Player  Justin Smith Trayce Jackson-Davis Joey Brunk Aljami Durham Rob Phinisee Armaan Franklin Devonte Green De/Ron Davis Jerome Hunter Race Thompson	f f c	Total FG-FGA 2-11 1-3 3-5 1-2 5-12 1-3 5-8 1-3	3-Ptr FG-FGA 0-2 0-0 0-0 0-0 3-4 0-1 2-3 0-0	2% Ga FT-FTA 2-4 4-6 1-2 1-4 0-2 0-1 7-11 0-0	Rel Off 1 1 1 0 0 0 0 0 0	1-19 Def 1 2 4 3 7 0 4 3 1 2	5 ds Tot 2 3 5 3 7 0 5 3 1 2	PF 1 4 4 3 3 1 0 1	6 7 3 13 2 19 2	3 2 1 1 1 0 1 0	0 2 1 4 1 0 0 2 0	0 2 0 0 1 0 0	Stl 2 1 1 2 4 0 0 1 1	Min 30 28 26 17 29 5 30
13 14 10 11 10 12 11	Ilana 66 • 13-3,3-2 Big Ten Player Justin Smith Trayee Jackson-Davis Joey Brunk Aljami Durham Rob Phinisele Armaan Franklin Devonte Green Derkon Davis Jerome Hunter Race Thompson Team	f f c	Total FG-FGA 2-11 1-3 3-5 1-2 5-12 1-3 5-8 1-3 0-1 1-1	3-Ptr FG-FGA 0-2 0-0 0-0 0-0 3-4 0-1 2-3 0-0 0-1 1-1	FT-FTA  2-4  4-6  1-2  1-4  0-2  0-1  7-11  0-0  5-6  0-0	Rel Off 1 1 1 0 0 0 0 1 0 0 4	1-19 pount Def 1 2 4 3 7 0 4 3 1 2 0	5 ds Tot 2 3 5 3 7 0 5 3 1 2 4	PF 1 4 4 3 3 1 0 1 1 1 1	6 7 3 13 2 19 2 5 3	3 2 1 1 1 0 1 0 1	0 2 1 4 1 0 0 2 0 0	0 2 0 0 1 0 0 0 0	Stil 2 1 1 2 4 0 0 1 1 0 0 0	Min 30 28 26 17 29 5 30 11 19
13 14 10 11 10 12 11	Iliana 66 • 13-3,3-2 Big Ten  Player  Justin Smith Trayce Jackson-Davis Joey Brunk Aljami Durham Rob Phinisee Armaan Franklin Devonte Green De/Ron Davis Jerome Hunter Race Thompson	f f c	Total FG-FGA 2-11 1-3 3-5 1-2 5-12 1-3 5-8 1-3 0-1	3-Ptr FG-FGA 0-2 0-0 0-0 0-0 3-4 0-1 2-3 0-0 0-1	FT-FTA 2-4 4-6 1-2 0-1 7-11 0-0 5-6 0-0 20-36	Rel Off 1 1 1 1 0 0 0 0 1 0 0 0 4 8	1-19 countreposition of the countreposition o	5 ds Tot 2 3 5 3 7 0 5 3 1 2	PF 1 4 4 3 3 1 0 1 1 1	6 7 3 13 2 19 2 5	3 2 1 1 1 0 1 0	0 2 1 4 1 0 0 2 0	0 2 0 0 1 0 0 0	Stl 2 1 1 2 4 0 0 1 1 0	Min 30 28 26 17 29 5 30 11 19
13 14 10 11 10 11 15	Ilana 66 - 13-3,3-2 Big Ten Player Justin Smith Trayce Jackson-Davis Joey Brunk Adjam Dunhae Adman Franklin Devonte Green De Kon Davis Jerome Hunter Race Thompson Team Totals	f f c g g g	Total FG-FGA 2-11 1-3 3-5 1-2 1-3 5-8 1-3 0-1 1-1 20-49 and half: 11	3-Ptr FG-FGA 0-2 0-0 0-0 0-0 3-4 0-1 2-3 0-0 0-1 1-1 6-12	FT-FTA 2-4 4-6 1-2 1-4 0-2 0-1 7-11 0-0 5-6 0-0 20-36	Rel Off 1 1 1 0 0 0 0 1 0 0 0 4 8 8 me: 3	1-19 Def 1 2 4 3 7 0 4 3 1 2 0 27	5 ds Tot 2 3 5 3 7 0 5 3 1 2 4 35 4	PF 1 4 4 3 3 1 1 0 1 1 1 1 1 1 1 1 1 1 1 1 1 1 1	6 7 3 13 2 19 2 5 3	3 2 1 1 1 0 1 0 1	0 2 1 4 1 0 0 2 0 0	0 2 0 0 1 0 0 0 0	Still 2 1 1 2 4 0 0 1 1 0 0 0 11	Min 300 288 266 177 299 5 300 111 199 5 5 2000 Deadbit
13 14 10 11 10 11 15	Ilana 66 - 13-3,3-2 Big Ten Player Justin Smith Trayce Jackson-Davis Joey Brunk Aljami Durham Rob Phinisee Armaan Franklin Devonte Green DerRon Davis Jerome Huntler Race Thompson Team	f f c g g g	Total FG-FGA 2-11 1-3 3-5 1-2 1-3 5-8 1-3 0-1 1-1 20-49 and half: 11	3-Ptr FG-FGA 0-2 0-0 0-0 0-0 3-4 0-1 2-3 0-0 0-1 1-1	2% Ga  FT-FTA  2-4  4-6  1-2  0-1  7-11  0-0  5-6  0-0  20-36  4% Ga 0% Ga	Rel Off 1 1 1 1 0 0 0 0 1 0 0 0 4 8	00uni Def 1 2 4 3 7 0 4 3 1 2 0 27 00-49 5-12	ds Tot 2 3 5 5 3 7 0 5 3 1 1 2 4 3 5 5	PF 1 4 4 3 3 1 0 1 1 1 1 1 1 1 1 1 1 1 1 1 1 1 1	6 7 3 13 2 19 2 5 3	3 2 1 1 1 0 1 0 1	0 2 1 4 1 0 0 2 0 0	0 2 0 0 1 0 0 0 0	Still 2 1 1 2 4 0 0 1 1 0 0 0 11	Min 30 28 26 17 29 5 30 11 19
33 34 50 31 10 32 11 20 21 25	Ilana 66 - 13-3,3-2 Big Ten Player Justin Smith Trayce Jackson-Davis Joey Brunk Aglam Doumn Aglam Doumn Aglam Doumn Aglam Doumn Devonte Green DerKon Davis Jerome Hunter Race Thompson Team Totals Totals 12-14 Sept. 12-24 Se	f f c g g g	Total FG-FGA 2-11 1-3 3-5 1-2 5-12 1-3 5-8 1-3 0-1 1-1 20-49 dd half: 11 dd half: 2 dd half: 11	3-Ptr FG-FGA 0-2 0-0 0-0 0-0 3-4 0-1 2-3 0-0 0-1 1-1	2% Ga  FT-FTA  2-4  4-6  1-2  0-1  7-11  0-0  5-6  0-0  20-36  4% Ga 0% Ga	Rel Off 1 1 1 0 0 0 0 1 1 0 0 0 4 8 me: 1 me:	00uni Def 1 2 4 3 7 0 4 3 1 2 0 27 00-49 5-12	ds Tot 2 3 5 5 3 7 0 5 3 1 1 2 4 3 5 5	PF 1 4 4 3 3 3 1 1 0 1 1 1 1 1 1 1 1 1 1 1 1 1 1	6 7 3 13 2 19 2 5 3	3 2 1 1 1 0 1 0 1	0 2 1 4 1 0 0 2 0 0	0 2 0 0 1 0 0 0 0	Still 2 1 1 2 4 0 0 1 1 0 0 0 11	Minn 300 288 266 177 299 5 300 111 199 5 5 2000 Deadbit Reboun
33 34 50 31 10 32 11 20 21 25	Ilana 66 - 13-3,3-2 Big Ten Player Justin Smith Thomas Smith Thomas Smith Thomas Smith Thomas Smith Thomas Smith Aljamid Burham Rob Phinisee Armaan Franklin Devonte Green De Rob Davis Jerome Hunter Jerome Hunter Team Team Totals F0 % 1st Half # 46 50 0% F1 % 1st Half # 46 50 0% F1 % 1st Half # 45 50 0%	f f c g g g	Total FG-FGA 2-11 1-3 3-5 1-2 1-3 5-8 1-3 0-1 1-1 20-49 dd half: 11 dd half: 12 dd half: 15 Geirotto	3-Ptr FG-FGA 0-2 0-0 0-0 0-0 3-4 0-1 2-3 0-0 0-1 1-1	2% Ga  FT-FTA  2-4  4-6  1-2  0-1  7-11  0-0  5-6  0-0  20-36  4% Ga 0% Ga	Rel Off 1 1 1 0 0 0 0 1 1 0 0 0 4 8 me: 1 me:	00uni Def 1 2 4 3 7 0 4 3 1 2 0 27 00-49 5-12	ds Tot 2 3 5 5 3 7 0 5 3 1 1 2 4 3 5 5	PF 1 4 4 3 3 3 1 1 0 1 1 1 1 1 1 1 1 1 1 1 1 1 1	6 7 3 13 2 19 2 5 3	3 2 1 1 1 0 1 0 1	0 2 1 4 1 0 0 2 0 0	0 2 0 0 1 0 0 0 0	Still 2 1 1 2 4 0 0 1 1 0 0 0 11	Minn 300 288 266 177 299 5 300 111 199 5 5 2000 Deadbit Reboun
33 34 50 50 50 11 10 22 11 25	Ilana 66 - 13-3,3-2 Big Ten Player Jastin Smith Trayon Jackson-Davis Joey Brunk Aljami Durham Rob Phinisele Armann Franklin Der Rob Davis Jerome Hunter Race Thompson Teath Totalis CG % 154 Had 9-2-9 Totalis CG % 154 Had 9-2-9 Size Size Size Size Size Size Size Size	f f c g g g	Total FG-FGA 2-11 1-3 3-5 1-2 1-3 5-8 1-3 0-1 1-1 20-49 dd half: 11 dd half: 12 dd half: 15 Geirotto	3-Ptr FG-FGA 0-2 0-0 0-0 0-0 3-4 0-1 2-3 0-0 0-1 1-1	2% Ga  FT-FTA  2-4  4-6  1-2  0-1  7-11  0-0  5-6  0-0  20-36  4% Ga 0% Ga	Rel Off 1 1 1 0 0 0 0 1 1 0 0 0 4 8 me: 1 me:	00uni Def 1 2 4 3 7 0 4 3 1 2 0 27 00-49 5-12	ds Tot 2 3 5 5 3 7 0 5 3 1 1 2 4 3 5 5	PF 1 4 4 3 3 3 1 1 0 1 1 1 1 1 1 1 1 1 1 1 1 1 1	6 7 3 13 2 19 2 5 3	3 2 1 1 1 0 1 0 1	0 2 1 4 1 0 0 2 0 0	0 2 0 0 1 0 0 0 0	Still 2 1 1 2 4 0 0 1 1 0 0 0 11	Minn 300 288 266 177 299 5 300 111 199 5 5 2000 Deadbit Reboun
33 34 50 50 50 11 12 11 25 30 31 31 31 31 31 31 31 31 31 31 31 31 31	Ilana 66 - 13-3,3-2 Big Ten Player Justin Smith Thomas Smith Thomas Smith Thomas Smith Thomas Smith Thomas Smith Aljamid Burham Rob Phinisee Armaan Franklin Devonte Green De Rob Davis Jerome Hunter Jerome Hunter Team Team Totals F0 % 1st Half # 46 50 0% F1 % 1st Half # 46 50 0% F1 % 1st Half # 45 50 0%	f f c g g g	Total FG-FGA 2-11 1-3 3-5 1-2 5-12 1-3 5-8 1-3 0-1 1-1 20-49 ad half: 11 dd half: 12 dd half: 11 Scirotto ne.	3-Ptr FG-FGA 0-2 0-0 0-0 0-0 3-4 0-1 2-3 0-0 0-1 1-1 6-12 1-21 52,24 50,1-19 57:	FT-FTA 2-4 4-6 1-2 1-4 0-2 0-1 7-11 0-0 5-6 0-0 20-36 4% Ga 9% Ga	Rel Off 1 1 1 0 0 0 0 1 0 0 0 4 8 8 me: 2	00uni Def 1 2 4 3 7 0 4 3 1 2 0 27 00-49 5-12	ds Tot 2 3 5 5 3 7 0 5 3 1 1 2 4 3 5 5	PF 1 4 4 3 3 3 1 1 0 1 1 1 1 1 1 1 1 1 1 1 1 1 1	6 7 3 13 2 19 2 5 3	3 2 1 1 1 0 1 0 1	0 2 1 4 1 0 0 2 0 0	0 2 0 0 1 0 0 0 0	Still 2 1 1 2 4 0 0 1 1 0 0 0 11	Minn 300 288 266 177 299 5 300 111 199 5 5 2000 Deadbit Reboun
33 34 50 01 10 02 11 20 21 25	Ilana 66 - 13-3,3-2 Big Ten Flaver Jassin Smith Trayon Jackson-Davis Joey Brunk Aljami Durham Rob Phinisee Armaan Franklin Der Rob Phinisee Armaan Franklin Der Rob Davis Jerome Hunter Race Thompson Team Totalis Co % 1s14-bid 9-28 32 1% CO % 1s14-bid 9-28 32 1% control to the control of the	f f c g g g	Total FG-FGA 2-11 1-3 3-5 1-2 5-12 1-3 0-1 1-1 20-49 ad half: 11 dd half: 15 Scirotto ne.	3-Ptr FG-FGA 0-2 0-0 0-0 0-0 3-4 0-1 2-3 0-0 0-1 1-1 1-1 52-2 4 50 1-19 57:	FT-FTA 2-4 4-6 1-2 1-4 0-2 0-1 7-11 0-0 5-6 0-0 20-36 4% Ga 9% Ga	Rel Off 1 1 1 0 0 0 0 1 0 0 0 4 8 8 me: 2	00uni Def 1 2 4 3 7 0 4 3 1 2 0 27 00-49 5-12	ds Tot 2 3 5 5 3 7 0 5 3 1 1 2 4 3 5 5	PF 1 4 4 3 3 1 0 0 1 1 1 1 1 1 1 1 1 1 1 1 1 1 1	66 67 73 13 22 19 22 55 3	3 2 1 1 1 0 1 0 1 0	0 2 1 4 1 0 0 2 0 0 1 1 1 1	0 2 0 0 1 0 0 0 0 1 1	Stl 2 1 1 2 4 0 0 0 1 1 0 0 0 11	Minn 300 288 266 177 299 5 300 111 199 5 5 2000 Deadbit Reboun
33 34 50 31 10 32 21 20 21 25 30 60 60 60 60 60 60 60 60 60 60 60 60 60	Riana 66 - 13-3,3-2 Big Ten Player Justin Smith Trayce Jackson-Davis Joey Brunk Aljam Durham Roman Fedin Devonte Green DerRon Davis Jerome Hunter Rose Thompson Totals Totals Totals Totals Totals Totals Totals Totals ComyCourtey Greent, Devontey	f f c g g g	Total FG-FGA 2-11 1-3 3-5 1-2 5-12 1-3 5-8 1-3 0-1 1-1 20-49 ad half: 11 ad ha	3-Ptr FG-FGA 0-2 0-0 0-0 0-0 3-4 0-1 2-3 0-0 0-1 1-1 6-12 1-21 52,24 50,1-19 57:	FT-FTA 2-4 4-6 1-2 1-4 0-2 0-1 7-11 0-0 5-6 0-0 20-36 4% Ga 9% Ga	Rel Off 1 1 1 0 0 0 0 1 0 0 0 4 8 8 me: 2	00uni Def 1 2 4 3 7 0 4 3 1 2 0 27 00-49 5-12	5 ds Tot 2 3 5 3 7 0 5 3 1 1 2 4 4 35 5 5	PF 1 4 4 3 3 3 1 1 0 1 1 1 1 1 1 1 1 1 1 1 1 1 1	6 7 3 13 2 19 2 5 3	3 2 1 1 1 0 1 0 1 0 1 0	0 2 1 4 1 0 0 2 0 0	0 2 0 0 1 0 0 0 0 1 4	Stll 2 1 1 2 4 4 0 0 1 1 0 0 0 1 1 1 F	Minn 300 288 266 177 299 5 300 111 199 5 5 2000 Deadbit Reboun



# **BY CLASS**

# Seniors (2)

Danny Hummer Andre Wesson

# Juniors (5)

Musa Jallow Justice Sueing CJ Walker Kaleb Wesson Kyle Young

# Sophomores (4)

Justin Ahrens Harrison Hookfin Luther Muhammad Duane Washington Jr.

# Freshmen (4)

D.J. Carton Ibrahima Diallo Alonzo Gaffney E.J. Liddell

# BY STATE/ COUNTRY

# Ohio (7)

Justin Ahrens Alonzo Gaffney Harrison Hookfin Danny Hummer Andre Wesson Kaleb Wesson Kyle Young

# California (1)

Duane Washington Jr.

# Hawaii (1)

**Justice Sueing** 

# Illinois (1)

E.J. Liddell

# Indiana (2)

Musa Jallow CJ Walker

# Iowa (1)

D.J. Carton

# New Jersey (1)

Luther Muhammad

# Senegal (1)

Ibrahima Diallo

# **NUMERICAL ROSTER**

No.	Name	Pos.	Ht.	Wt.	CI.	Hometown	H.S./Last School
0	Alonzo Gaffney	. F	6-9	198	Fr.	Cleveland, Ohio	Brewster Academy
1	Luther Muhammad*	. G	6-3	185	So.	Newark, N.J.	Hudson Catholic
2	Musa Jallow**	. G	6-5	200	Jr.	Bloomington, Ind.	North
3	D.J. Carton	. G	6-2	190	Fr.	Bettendorf, Iowa	Bettendorf
4	Duane Washington Jr.*	G	6-3	190	So.	Grand Rapids, Mich.	Sierra Canyon
10	Justin Ahrens*	. F	6-5	180	So.	Versailles, Ohio	Versailles
13	CJ Walker	. G	6-1	195	R-Jr.	Indianapolis, Ind.	Florida State
14	Justice Sueing	. F	6-6	210	Jr.	Honolulu, Hawaii	California
15	Ibrahima Diallo	. C	6-10	220	Fr.	Senegal	Prolific Prep
24	Andre Wesson***	. F	6-6	220	Sr.	Westerville, Ohio	South
25	Kyle Young**	. F	6-8	205	Jr.	Canton, Ohio	Jackson
32	E.J. Liddell		6-6	236	Fr.	Belleville, III.	West
34	Kaleb Wesson**	. C	6-9	270	Jr.	Westerville, Ohio	South
40	Danny Hummer*	. G	6-0	175	R-Sr.	Upper Arlington, Ohio	Air Force Academy
42	Harrison Hookfin*	. F	6-5	220	So.	Lebanon, Ohio	Lebanon

# ALPHABETICAL ROSTER

	HADEIIOALII	$\mathbf{c}$					
No.	Name	Pos.	Ht.	Wt.	CI.	Hometown	H.S./Last School
10	Justin Ahrens*	. F	6-5	180	So.	Versailles, Ohio	Versailles
3	D.J. Carton	. G	6-2	190	Fr.	Bettendorf, Iowa	Bettendorf
15	Ibrahima Diallo	. C	6-10	220	Fr.	Senegal	Prolific Prep
0	Alonzo Gaffney	. F	6-9	198	Fr.	Cleveland, Ohio	Brewster Academy
42	Harrison Hookfin*	. F	6-5	220	So.	Lebanon, Ohio	Lebanon
40	Danny Hummer*	. G	6-0	175	R-Sr.	Upper Arlington, Ohio	Air Force Academy
2	Musa Jallow**	. G	6-5	200	Jr.	Bloomington, Ind.	North
32	E.J. Liddell	. F	6-6	236	Fr.	Belleville, III.	West
1	Luther Muhammad*	. G	6-3	185	So.	Newark, N.J.	Hudson Catholic
14	Justice Sueing	. F	6-6	210	Jr.	Honolulu, Hawaii	California
13	CJ Walker	. G	6-1	195	R-Jr.	Indianapolis, Ind.	Florida State
4	Duane Washington Jr.*	G	6-3	190	So.	Grand Rapids, Mich.	Sierra Canyon
24	Andre Wesson***	. F	6-6	220	Sr.	Westerville, Ohio	South
34	Kaleb Wesson**	. C	6-9	270	Jr.	Westerville, Ohio	South
25	Kyle Young**	. F	6-8	205	Jr.	Canton, Ohio	Jackson

<sup>\*</sup>Letters earned

# **COACHES AND STAFF**

Chris Holtmann, Head Coach
Ryan Pedon, Assistant Coach
Terry Johnson, Assistant Coach
Jake Diebler, Assistant Coach
David Egelhoff, Director of Basketball Operations
Mike Netti, Special Assistant to the Head Coach
Quadrian Banks, Strength and Conditioning Coach
Brad Watson, Athletic Trainer
Terence Dials, Director of Professional Development
Kyle Davis, Video Coordinator
Andrew Dakich, Program Assistant
Robbie Rucki, Program Assistant

# **PRONUNCIATION GUIDE**

# **Plavers**

uyo.o	
Justin Ahrens	ARNS
Ibrahima Diallo	. EE-bruh-he-muh dee-AHL-lo
Musa Jallow	M00SE-uh JAHL-oh
E.J. Liddell	lih-DELL

# Coaches

Quadrian Banks ......KWAY-dree-un

# **MAJORS**

Justin Ahrens	Exploration
D.J. Carton	Communication
Ibrahima Diallo	Sport Industry
Alonzo Gaffney	Sport Industry
Harrison Hookfin	Biology
Danny Hummer	Master's of Public Administration
Musa Jallow	Exercise Science
E.J. Liddell	Communication
Luther Muhammad	Exploration
Justice Sueing	Psychology
CJ Walker	Sport Industry
Duane Washington Jr	Sport Industry
Andre Wesson	Economics
Kaleb Wesson	Sport Industry
Kyle Young	Sport Industry

# **PLAYERS BY HEIGHT**

Ibrahima Diallo	G 10
Alonzo Gaffney, Kaleb Wesson	6-9
Kyle Young	6-8
E.J. Liddell, Justice Sueing, Andre Wesson	6-6
Justin Ahrens, Harrison Hookfin, Musa Jallow	6-5
Luther Muhammad, Duane Washington Jr	6-3
D.J. Carton	6-2
CJ Walker	6-1
Danny Hummer	6-0

# **RADIO-TV ROSTER**



**Chris Holtmann** Head Coach Taylor, 1994 Third Year



Ryan Pedon Assistant Coach Wooster, 2000 Third Year



**Terry Johnson** Assistant Coach IPFW, 1998 Third Year



Jake Diebler Assistant Coach Valparaiso, 2009 First Year



**Terence Dials**Dir. of Professional Dev.
Ohio State, 2006
First Year



**David Egelhoff**Dir. of Basketball Operations
Ohio State, 2001
18th Year



O Alonzo Gaffney F, 6-9, 198, Fr. Cleveland, Ohio Brewster Academy



**1 Luther Muhammad** G, 6-3, 185, So. Newark, N.J. Hudson Catholic



**2 Musa Jallow** G, 6-5, 200, Jr. Bloomington, Ind. North



**3 D.J. Carton** G, 6-2, 190, Fr. Bettendorf, Iowa Bettendorf



**4 Duane Washington Jr.** G, 6-3, 190, So. Grand Rapids, Mich. Sierra Canyon (Calif.)



**10 Justin Ahrens** F, 6-5, 180, So. Versailles, Ohio Versailles



**13 CJ Walker** G, 6-1, 195, R-Jr. Indianapolis, Ind. Florida State



**14 Justice Sueing** F, 6-6, 210, Fr. Honolulu, Hawaii California



**15 Ibrahima Diallo** C, 6-10, 220, Fr. Saly, Senegal Prolific Prep



**24 Andre Wesson** F, 6-6, 220, Sr. Westerville, Ohio South



**25 Kyle Young** F, 6-8, 205, Jr. Canton, Ohio Jackson



**32 E.J. Liddell** F, 6-6, 236, So. Belleville, III. West



**34 Kaleb Wesson** C, 6-9, 270, Jr. Westerville, Ohio South



**40 Danny Hummer** G, 6-0, 175, R-Sr. Upper Arlington, Ohio Air Force Academy



**42 Harrison Hookfin** F, 6-5, 220, So. Lebanon, Ohio Lebanon



**Quadrian Banks** Strength & Conditioning Texas, 2003 Third Year



Mike Netti Special Asst. to HC Syracuse, 2002 Third Year



**Brad Watson**Athletic Trainer
Ohio State, 2011
First Year



**Dr. Grant Jones**Team Orthopedist
Denison, 1988
23rd Year



**Kyle Davis**Video Coordinator
Ohio State, 2013
Fourth Year



# **#40 DANNY HUMMER**

Guard • 6-0 • 175 • Redshirt Senior

Upper Arlington, Ohio (Air Force Academy) • Master's of Public Administration

# **AS A SENIOR (2019-20)**

- Came off the bench to record a steal in four minutes against Opponent Min FG 3FG FT O-D-R PF A TO B S Pts Umass Lowell (11/10)
- Dished out two assists in eight minutes vs. Stetson (11/18)
- Connected on a 3-pointer vs. Purdue Fort Wayne (11/22)
- Scored three points against Morgan State (11/29)

# 2019-20 GAME-BY-GAME STATS

Opponent	MIN	FG	316	FI	0-D-K	PF	Α	10	В	<u> </u>	Pts
Cincinnati	DNP										
UMass Lowell	4	0-4	0-2	0-0	0-0-0	0	0	0	0	1	0
Villanova	1	0-0	0-0	0-0	0-0-0	0	0	0	0	0	0
Stetson	8	0-1	0-1	0-0	0-1-1	1	2	0	0	1	0
Purdue Ft. Wayne	8	1-1	1-1	0-0	1-0-1	1	2	1	0	0	3
Kent State	DNP										
Morgan State	4	1-1	1-1	0-0	0-1-1	1	0	1	0	0	3
at UNC	1	0-0	0-0	0-0	0-0-0	0	0	1	0	0	0
Penn State	3	0-0	0-0	1-2	0-0-0	0	0	0	0	1	1
at Minnesota	DNP										
SEMO	3	0-1	0-1	0-0	0-0-0	0	1	0	0	1	0
vs. Kentucky	DNP										
vs. WVU	DNP										
Wisconsin	DNP										
at Maryland	DNP										
at Indiana	DNP										
Nebraska	2	0-0	0-0	0-0	0-0-0	1	0	0	0	0	0



Points	3 (2x), last vs. Morgan State (11/29/19)
Rebounds	1 (3x), last vs. Morgan State (11/29/19)
Assists 2 (2	2x), last vs. Purdue Fort Wayne (11/22/19)
Blocks	
Minutes 8 (2	2x), last vs. Purdue Fort Wayne (11/22/19)
FGs	1 (2x), last vs. Morgan State (11/29/19)
	4, vs. UMass Lowell (11/10/19)
3FGs	1 (2x), last vs. Morgan State (11/29/19)
	2, vs. UMass Lowell (11/10/19)
FTs	
FTA	
Off. Reb	
Def. Reb	1 (2x), last vs. Morgan State (11/29/19)



CARE	ER	ST	ATIS	STIC	s *	AT A	AIR F	OR	CE																
								3-I	Point		F	-Throv	v		Rebo	ounds									
Year	GP	GS	Min	Avg	FG	FGA	Pct	FG	FGA	Pct	FT	FTA	Pct	Off	Def	Tot	Avg	PF	F0	Ast	T0	Blk	Stl	Pts	Avg
2015-16*	10	0	38	3.8	2	9	.222	2	8	.250	2	2	1.000	1	1	2	0.2	9	1	4	3	0	2	8	0.8
2016-17*	1	0	2	2.0	0	0	.000	0	0	.000	0	0	.000	0	0	0	0.0	0	0	0	0	0	0	0	0.0
2018-19	9	0	21	2.3	1	3	.333	0	1	.000	0	2	.000	0	1	1	0.1	4	0	1	4	0	2	2	0.2
2019-20	9	0	34	3.8	2	8	.250	2	6	.333	1	2	.500	1	2	3	0.3	4	0	5	3	0	4	7	0.8
TOTAL	29	0	95	3.3	5	20	.250	4	15	.267	3	6	.500	2	4	6	0.2	17	1	10	10	0	8	17	0.6

# **BIG TEN CAREER STATISTICS**

								3-I	Point		F	-Throv	v		Rebo	unds									
Year	GP	GS	Min	Avg	FG	FGA	Pct	FG	FGA	Pct	FT	FTA	Pct	Off	Def	Tot	Avg	PF	F0	Ast	T0	Blk	Stl	Pts	Avg
2018-19	4	0	5	1.3	1	1	1.000	0	0	.000	0	0	.000	0	1	1	0.3	0	0	0	1	0	0	2	0.5
2019-20	2	0	5	2.5	0	0	.000	0	0	.000	1	2	.500	0	0	0	0.0	1	0	0	0	0	1	1	0.5
TOTAL	6	0	10	1.7	1	1	1.000	0	0	.000	1	2	.500	0	1	1	0.2	1	0	0	1	0	1	3	0.5



# **#24 ANDRE WESSON**

Forward • 6-6 • 220 • Senior Westerville, Ohio (South) • Economics

# **AS A SENIOR (2019-20)**

- Scored seven points vs. Cincinnati (11/6)
- Went for six points vs. Stetson (11/18)
- Totaled 19 points and seven boards vs. Morgan State (11/29)
- Went for five points, nine rebounds and five assists at North Carolina (12/4)
- Totaled 15 points and five boards vs. Penn State (12/7)
- Scored 14 points vs. Southeast Missouri (12/17)
- Went for nine points and five rebounds vs. Wisconsin (1/3)
- Totaled 14 points and five boards at Maryland (1/7)
- Went for 15 points and seven rebounds at Indiana (1/11)
- Scored 11 points against Nebraska (1/14)



TOTAL

236

29.5 14 37

.378

22

.364 11

# 2019-20 GAME-BY-GAME STATS

Opponent	Min	FG	3FG	FT	O-D-R	PF	Α	TO	В	S	Pts
Cincinnati	32	2-9	1-4	2-2	1-1-2	2	0	1	0	0	7
UMass Lowell	DNP										
Villanova	DNP										
Stetson	21	2-6	2-5	0-0	0-2-2	2	3	1	0	1	6
Purdue Ft. Wayne	18	1-5	0-4	2-2	1-2-3	0	1	0	1	1	4
Kent State	28	1-3	1-2	1-2	2-2-4	5	3	0	0	0	4
Morgan State	20	4-4	4-4	7-7	4-3-7	0	1	0	0	0	19
at UNC	31	2-6	1-4	0-0	1-8-9	4	5	1	0	1	5
Penn State	31	5-9	1-3	4-6	2-3-5	2	1	1	0	0	15
at Minnesota	29	2-5	1-3	1-2	0-0-0	4	1	1	0	0	6
SEMO	27	5-7	3-5	1-1	0-2-2	0	3	3	0	0	14
vs. Kentucky	30	1-4	1-2	0-1	1-1-2	4	3	3	2	0	3
vs. WVU	20	1-3	1-3	0-0	1-2-3	5	0	4	0	0	5
Wisconsin	32	3-6	1-2	2-2	2-3-5	4	3	2	0	0	9
at Maryland	35	6-11	2-3	0-0	4-1-5	2	2	0	1	2	14
at Indiana	37	5-9	3-5	2-2	2-5-7	1	2	1	1	0	15
Nebraska	30	4-7	3-5	0-0	0-3-3	2	3	1	1	0	11

CAREER HI	GHS
Points	22, vs. Purdue (1/23/19)
Rebounds	10, vs. Penn State (2/7/19)
Assists	5, at North Carolina (12/4/19)
Blocks	5, vs. UCLA (12/22/18)
Steals	
Minutes	40, vs. Iowa (2/26/19)
FGs	
FGA	11 (3x), last at Maryland (1/7/20)
3FGs	4 (3x), last vs. Morgan State (11/29/19)
3FGA	6 (4x), last at Indiana (1/11/20)
FTs	
FTA	8, vs. Penn State (2/7/19)
Off. Reb	5, vs. High Point (12/29/18)
Def. Reb	8 (2x), last at North Carolina (12/4/19)

<b>SEASON HIGHS</b>
Points

Points	19, vs. Morgan State (11/29/19)
Rebounds	9, at North Carolina (12/4/19)
Assists	5, at North Carolina (12/4/19)
Blocks	2, vs. Kentucky (12/21/19)
Steals	2, at Maryland (1/7/20)
Minutes	37, at Indiana (1/11/20)
FGs	6, at Maryland (1/7/20)
FGA	11, at Maryland (1/7/20)
3FGs	4, vs. Morgan State (11/29/19)
3FGA	6, at Indiana (1/11/20)
FTs	7, vs. Morgan State (11/29/19)
FTA	7, vs. Morgan State (11/29/19)
Off. Reb.	4 (2x), last at Maryland (1/7/20)
Def. Reb	8, at North Carolina (12/4/19)

# **DOUBLE-DOUBLES**

Date	Opponent	Pt./Reb.	W/LScore
2/7/19	vs. PSU	15/10	W74-70

12 3

5.9

CAR	EER	ST	ATIS	STIC	S																				
								3-	Point		F	-Throv	v		Rebo	ounds									
Year	GP	GS	Min	Avg	FG	FGA	Pct	FG	FGA	Pct	FT	FTA	Pct	Off	Def	Tot	Avg	PF	F0	Ast	TO	Blk	Stl	Pts	Avg
2016-17	29	0	336	11.6	19	52	.365	13	37	.351	15	28	.536	15	21	36	1.2	33	0	9	18	5	6	66	2.3
2017-18	34	5	629	18.5	33	87	.379	16	56	.286	15	20	.750	21	41	62	1.8	79	3	37	37	5	11	97	2.9
2018-19	35	34	1049	30.0	102	237	.430	37	110	.336	59	79	.747	45	97	142	4.1	101	3	62	62	15	20	300	8.6
2019-20	15	9	421	28.1	44	94	.468	25	55	.455	22	27	.815	21	38	59	3.9	37	2	31	19	6	5	135	9.0
TOTAL	113	48	2435	21.5	198	470	.421	91	258	.353	111	154	.721	102	197	299	2.6	250	8	139	136	31	42	598	5.3
BIG 1	CENI	<u> </u>	DEE	.D 6.	ТАТ	ICTL	Ce																		
DIG	I EIV	CA	AREE	:n 3	IAI	1911	ငၥ																		
								3-	Point		F	-Throv	v		Rebo	ounds									
Year	GP	GS	Min	Avg	FG	FGA	Pct	FG	FGA	Pct	FT	FTA	Pct	Off	Def	Tot	Avq	PF	F0	A a t	TO	Blk	Stl	Pts	Aure
2016-17									,		• • •	1 1/1	1 61	UII	DCI	101	Avy	FF	FU	Ast	10	DIK	งแ	ı tə	Avg
2010-17	17	0	222	13.1	11	30	.367	10	23	.435	13	18	.722	7	11	18	1.1	28	0	5	7	5 5	5	45	2.6
2010-17	17 18	<u>0</u> 5	222 373	13.1	11 19	30 41								7							7 20				
							.367	10	23	.435	13		.722	7	11	18	1.1	28	0	5	7		5	45	2.6
2017-18	18	5	373	20.7	19	41	.367 .463	10	23 29	.435	13	18	.722	7	11 20	18 26	1.1	28 52	0	5 26	7 20	5	5	45 54	2.6 3.0
2017-18 2018-19	18	5 20	373 599	20.7 30.0	19 64	41 152	.367 .463 .421	10	23 29 71	.435 .379 .310	13 5 37	18 7 48	.722 .714 .771	7 6 29	11 20 50	18 26 79	1.1 1.4 4.0	28 52 62	0	5 26 33	7 20 31	5	5 8 13	45 54 187	2.6 3.0 9.4
2017-18 2018-19 2019-20	18 20 6 <b>61</b>	5 20 5 <b>30</b>	373 599 194 <b>1388</b>	20.7 30.0 32.3 <b>22.8</b>	19 64 25 <b>119</b>	41 152 47 <b>270</b>	.367 .463 .421 .532 .441	10 11 22 11 <b>54</b>	23 29 71 22 <b>145</b>	.435 .379 .310 .500	13 5 37 9	18 7 48 12	.722 .714 .771 .750	7 6 29 10	11 20 50 15	18 26 79 25	1.1 1.4 4.0 4.2	28 52 62 15	0 3 3 0	5 26 33 12	7 20 31 6	5 2 5 3	5 8 13 2	45 54 187 70	2.6 3.0 9.4 11.7
2017-18 2018-19 2019-20 <b>TOTAL</b>	18 20 6 <b>61</b>	5 20 5 <b>30</b>	373 599 194 <b>1388</b>	20.7 30.0 32.3 <b>22.8</b>	19 64 25 <b>119</b>	41 152 47 <b>270</b>	.367 .463 .421 .532 .441	10 11 22 11 <b>54</b>	23 29 71 22 <b>145</b>	.435 .379 .310 .500	13 5 37 9 <b>64</b>	18 7 48 12 <b>85</b>	.722 .714 .771 .750 . <b>753</b>	7 6 29 10	11 20 50 15 <b>96</b>	18 26 79 25 <b>148</b>	1.1 1.4 4.0 4.2	28 52 62 15	0 3 3 0	5 26 33 12	7 20 31 6	5 2 5 3	5 8 13 2	45 54 187 70	2.6 3.0 9.4 11.7
2017-18 2018-19 2019-20 <b>TOTAL</b>	18 20 6 <b>61</b> <b>TSE</b>	5 20 5 <b>30</b>	373 599 194 <b>1388</b>	20.7 30.0 32.3 <b>22.8</b>	19 64 25 <b>119</b>	41 152 47 <b>270</b> STA	.367 .463 .421 .532 .441	10 11 22 11 <b>54</b> <b>TIC</b> 3-	23 29 71 22 <b>145</b> S	.435 .379 .310 .500	13 5 37 9 <b>64</b>	18 7 48 12 <b>85</b> - <b>Throv</b>	.722 .714 .771 .750 . <b>753</b>	7 6 29 10 <b>52</b>	11 20 50 15 <b>96</b>	18 26 79 25 <b>148</b> <b>Dunds</b>	1.1 1.4 4.0 4.2 <b>2.4</b>	28 52 62 15 <b>157</b>	0 3 3 0 <b>6</b>	5 26 33 12 <b>76</b>	7 20 31 6 <b>64</b>	5 2 5 3 <b>15</b>	5 8 13 2 <b>28</b>	45 54 187 70 <b>356</b>	2.6 3.0 9.4 11.7 <b>5.8</b>
2017-18 2018-19 2019-20 <b>TOTAL</b> <b>POS</b>	18 20 6 <b>61</b>	5 20 5 <b>30</b>	373 599 194 <b>1388</b> ON C	20.7 30.0 32.3 22.8 CAR	19 64 25 119 EER	41 152 47 <b>270</b> STA	.367 .463 .421 .532 .441 ATIS	10 11 22 11 <b>54</b>	23 29 71 22 <b>145</b> S Point FGA	.435 .379 .310 .500 .372	13 5 37 9 64	18 7 48 12 <b>85</b>	.722 .714 .771 .750 . <b>753</b>	7 6 29 10 <b>52</b>	11 20 50 15 <b>96</b> Rebo	18 26 79 25 <b>148</b>	1.1 1.4 4.0 4.2 <b>2.4</b>	28 52 62 15 <b>157</b>	0 3 3 0 6	5 26 33 12 <b>76</b>	7 20 31 6	5 2 5 3	5 8 13 2 28 Stl	45 54 187 70 <b>356</b> Pts	2.6 3.0 9.4 11.7 <b>5.8</b>
2017-18 2018-19 2019-20 <b>TOTAL</b>	18 20 6 <b>61</b> <b>TSE</b>	5 20 5 <b>30</b>	373 599 194 <b>1388</b>	20.7 30.0 32.3 <b>22.8</b>	19 64 25 <b>119</b>	41 152 47 <b>270</b> STA	.367 .463 .421 .532 .441	10 11 22 11 <b>54</b> <b>TIC</b> 3-	23 29 71 22 <b>145</b> S	.435 .379 .310 .500	13 5 37 9 <b>64</b>	18 7 48 12 <b>85</b> - <b>Throv</b>	.722 .714 .771 .750 . <b>753</b>	7 6 29 10 <b>52</b>	11 20 50 15 <b>96</b>	18 26 79 25 <b>148</b> <b>Dunds</b>	1.1 1.4 4.0 4.2 <b>2.4</b>	28 52 62 15 <b>157</b>	0 3 3 0 <b>6</b>	5 26 33 12 <b>76</b>	7 20 31 6 <b>64</b>	5 2 5 3 <b>15</b>	5 8 13 2 <b>28</b>	45 54 187 70 <b>356</b>	2.6 3.0 9.4 11.7 <b>5.8</b>

13

.846

16

24

3.0 20 0 10



# **#2 MUSA JALLOW**

Guard • 6-5 • 200 • Junior Bloomington, Ind. (North) • Exercise Science


# **AS A JUNIOR (2019-20)**

Out indefinitely after right ankle surgery

# 2019-20 GAME-BY-GAME STATS

Opponent	Min FG	3FG FT	O-D-R	PF A	то в	S	Pts
Cincinnati	DNP						
UMass Lowell	DNP						
Villanova	DNP						
Stetson	DNP						
Purdue Ft. Wayne	DNP						
Kent State	DNP						
Morgan State	DNP						
at UNC	DNP						
Penn State	DNP						
at Minnesota	DNP						
SEMO	DNP						
vs. Kentucky	DNP						
vs. WVU	DNP						
Wisconsin	DNP						
at Maryland	DNP						
at Indiana	DNP						
Nebraska	DNP						

CAREER HIGHS
Points
Rebounds
Assists4 (2x), last vs. Indiana (3/14/19)
Blocks 2 (3x), last vs. South Carolina State (11/18/18)
Steals
Minutes
FGs 5 (4x), last vs. Iowa State (3/22/19)
FGA
3FGs3 (2x), last at Purdue (2/7/18)
3FGA6 (2x), last vs. Gonzaga (11/23/17)
FTs
FTA6, vs. Illinois (12/5/18)
Off. Reb4, vs. Texas Southern (11/16/17)
Def. Reb
SEASON HIGHS





								3-	Point		ı	-Throv	v		Reb	ounds									
Year	GP	GS	Min	Avg	FG	FGA	Pct	FG	FGA	Pct	FT	FTA	Pct	Off	Def	Tot	Avg	PF	F0	Ast	T0	Blk	Stl	Pts	Avg
2017-18	33	10	462	14.0	31	79	.392	11	44	.250	9	14	.643	15	33	48	1.5	50	0	27	29	4	17	82	2.5
2018-19	35	13	525	15.0	36	85	.424	12	36	.333	18	26	.692	31	70	101	2.9	42	1	23	29	9	17	102	2.9
TOTAL	68	23	987	14.5	67	164	.409	23	80	.288	27	40	.675	46	103	149	2.2	92	1	50	58	13	34	184	2.7
BIG 1	ΓEN	CA	REE	R S	TAT	ISTI	cs																		
								3-	Point			-Throv	v		Reb	ounds									
Year	GP	GS	Min	Avq	FG	FGA	Pct	FG	FGA	Pct	FT	FTA	Pct	Off	Def	Tot	Avq	PF	F0	Ast	T0	Blk	Stl	Pts	Avg
2017-18	18	2	183	10.2	9	23	.391	3	14	.214	7	10	.700	4	19	23	1.3	18	0	13	14	2	5	28	1.6
2018-19	20	8	305	15.3	22	52	.423	8	24	.333	6	12	.500	16	45	61	3.1	21	1	12	16	3	12	58	2.9
TOTAL	38	10	488	12.8	31	75	.413	11	38	.289	13	22	.591	20	64	84	2.2	39	1	25	30	5	17	86	2.3
POST	ΓSE	AS	ON (	CAR	EEF	STA	ATIS	TIC	s S																
								3-	Point		ı	-Throv	v		Reb	ounds									
Year	GP	GS	Min	Avg	FG	FGA	Pct	FG	FGA	Pct	FT	FTA	Pct	Off	Def	Tot	Avg	PF	F0	Ast	T0	Blk	Stl	Pts	Avg
BIG TEN	2	2	53	26.5	2	7	.286	1	3	.333	4	4	1.000	3	4	7	3.5	4	0	5	2	0	0	9	4.5
NCAA	4	2	56	14.0	7	9	.778	2	4	.500	1	2	.500	3	10	13	3.3	6	0	2	7	1	4	17	4.3
	6		109	18.2	9	16	.563	3		.429		6	.833	6	14	20	3.3	12			9			26	4.3



# **#13 CJ WALKER**

Guard • 6-1 • 195 • Redshirt Junior Indianapolis, Ind. (Florida State) • Sport Industry

# **AS A REDSHIRT JUNIOR (2019-20)**

- Made first start in a Buckeye uniform, scoring eight poins vs. Cincinnati (11/6)
- Scored seven points vs. UMass Lowell (11/10)
- Totaled 10 points and tied his career-high seven assists vs. Villanova (11/13)
- Went for five points and five assists vs. Stetson (11/18)
- Tallied 11 points, four steals, three rebounds and three assists vs. Purdue Fort Wayne (11/22)
- Scored 10 points against Morgan State (11/29)
- Poured in 10 points at North Carolina (12/4)
- Went for nine points and seven helpers vs. Penn State (12/7)
- Totaled seven points and six assists against Southeast Missouri (12/17)
- Went for nine points and five helpers vs. Kentucky (12/21)
- Scored 10 points against West Virginia (12/29)
- Totaled a season-high 18 points to go along with five boards and four assists in a career-high 38 minutes against Nebraska (1/14)



# 2019-20 GAME-BY-GAME STATS

Opponent	Min	FG	3FG	FT	O-D-R	PF	Α	то	В	S	Pts
Cincinnati	21	1-6	0-1	6-6	0-2-2	2	2	4	0	0	8
UMass Lowell	17	3-5	1-2	0-0	0-2-2	4	3	1	0	0	7
Villanova	31	4-8	1-3	1-1	0-3-3	2	7	1	0	2	10
Stetson	20	2-4	0-1	1-1	0-3-3	0	5	1	0	0	5
Purdue Ft. Wayne	20	4-6	3-4	0-0	1-2-3	0	3	2	0	4	11
Kent State	20	0-4	0-1	0-0	1-3-4	3	1	2	0	2	0
Morgan State	20	5-6	0-1	0-0	0-1-1	2	3	1	0	1	10
at UNC	33	4-8	2-4	0-0	1-2-3	2	1	2	0	1	10
Penn State	24	2-5	0-2	5-6	0-2-2	2	7	0	0	1	9
at Minnesota	34	2-10	1-4	0-0	1-1-2	3	2	0	0	3	5
SEMO	26	2-3	2-3	1-2	0-2-2	1	6	5	0	1	7
vs. Kentucky	28	3-4	1-2	2-4	1-1-2	2	5	2	0	1	9
vs. WVU	32	4-7	2-3	0-0	0-4-4	3	1	4	0	2	10
Wisconsin	32	2-5	0-0	0-0	0-4-4	2	1	1	0	0	4
at Maryland	25	1-6	0-4	1-2	1-4-5	5	1	0	1	1	3
at Indiana	28	3-11	1-6	0-0	0-4-4	4	2	0	0	2	7
Nebraska	38	7-12	2-3	2-2	0-5-5	2	4	4	0	2	18

CAREER HIGHS	
Points	24, at Rutgers (11/28/17)
Rebounds	6, at Louisville (2/3/18)
Assists 7 (2	2x), last vs. Villanova (11/13/19)
Blocks1	(8x), last at Maryland (1/7/20)
Steals4 (2x), last vs.	Purdue Fort Wayne (11/22/19)
Minutes	38, vs. Nebraska (1/14/20)
FGs7 (2	2x), last vs. Nebraska (1/14/20)
FGA	13, at Boston College (1/15/18)
3FGs	4, at Notre Dame (2/10/18)
3FGA7	, vs. Loyola Maryland (12/6/17)
FTs	10, at Rutgers (11/28/17)
FTA	11, at Rutgers (11/28/17)
Off. Reb	. 2, vs. Wake Forest (12/28/16)
Def. Reb 5 (2	2x), last vs. Nebraska (1/14/20)
SEASON HIGHS	

# Points. 18, vs. Nebraska (1/14/20) Rebounds 5 (2x), last vs. Nebraska (1/14/20) Assists 7 (2x), last vs. Penn State (12/7/19) Blocks 1, at Maryland (1/7/20) Steals 4, vs. Purdue Fort Wayne (11/22/19) Minutes 38, vs. Nebraska (1/14/20) FGs 7, vs. Nebraska (1/14/20) FGA 12, vs. Nebraska (1/14/20) 3FGS 3, vs. Purdue Fort Wayne (11/22/19) 3FGA 6, at Indiana (1/11/20) FTS 6, vs. Cincinnati (11/6/19) FTA 6 (2x), last vs. Penn State (12/7/19) Off. Reb 1 (6x), last at Maryland (1/7/20) Def. Reb 5, vs. Nebraska (1/14/20)

CARI	EER	ST	ATIS	STIC	S */	AT FL	ORI	DA	STA	TE															
								3-	Point		F	-Throv	v		Rebo	ounds									
Year	GP	GS	Min	Avg	FG	FGA	Pct	FG	FGA	Pct	FT	FTA	Pct	Off	Def	Tot	Avg	PF	F0	Ast	TO	Blk	Stl	Pts	Avg
2016-17*	33	0	414	12.5	54	136	.397	17	56	.304	36	55	.655	13	33	46	1.4	55	0	44	25	2	20	161	4.9
2017-18*	35	34	813	23.2	94	228	.412	39	110	.355	52	71	.732	8	81	89	2.5	84	3	85	61	5	35	279	8.0
2019-20	17	16	449	26.4	49	110	.445	16	44	.364	19	24	.792	6	45	51	3.0	39	1	54	30	1	23	133	7.8
TOTAL	85	50	1676	19.7	197	474	.416	72	210	.343	107	150	.713	27	159	186	2.2	178	4	183	116	8	78	573	6.7
BIG 1	ΓEN	CA	REE	R S	TAT	ISTI	cs																		
								3-1	Point		F	-Throv	v		Rebo	ounds									
Year	GP	GS	Min	Avg	FG	FGA	Pct	FG	FGA	Pct	FT	FTA	Pct	Off	Def	Tot	Avg	PF	F0	Ast	TO	Blk	Stl	Pts	Avg
2019-20	6	5	181	30.2	17	49	.347	4	19	.211	8	10	.800	2	20	22	3.7	18	1	17	5	1	9	46	7.7
TOTAL	6	5	181	30.2	17	49	.347	4	19	.211	8	10	.800	2	20	22	3.7	18	1	17	5	1	9	46	7.7
POST	ΓSE	AS	ON (	CAR	EEF	R STA	ATIS	TIC	s																
								3-	Point		F	-Throv	v		Rebo	ounds									
Year	GP	GS	Min	Avg	FG	FGA	Pct	FG	FGA	Pct	FT	FTA	Pct	Off	Def	Tot	Avg	PF	F0	Ast	TO	Blk	Stl	Pts	Avg
ACC	3	1	30	10.0	2	7	.286	0	2	.000	1	2	.500	0	3	3	1.0	4	0	4	2	0	1	5	1.7
NCAA	6	4	86	14.3	7	23	.304	3	8	.375	4	6	.667	2	3	5	0.8	9	0	3	10	2	3	21	3.5
TOTAL	a	5	116	12 0	a	30	300	2	10	300	5	Ω	625	2	6	0	nα	12	n	7	12	2	1	26	2 0



# **#34 KALEB WESSON**

Center • 6-9 • 270 • Junior Westerville, Ohio (South) • Sport Industry

# **AS A JUNIOR (2019-20)**

- Preseason Top 50 watch list for Wooden Award and Oscar Robertson Trophy watch list
- Preseason candidate for Karl Malone Award
- · Preseason All-Big Ten
- Wooden Award Midseason Top 25 watch list
- Big Ten Player of the Week (11/18/19)
- Went for eight points and 11 rebounds vs. Cincinnati (11/6)
- Tallied double-double with 13 points and 13 rebounds while tying his career-high five assists vs. UMass Lowell (11/10)
- Recorded second consecutive double-double with 10 points and 11 boards to go along with a career-best four blocks vs. Villanova (11/13)
- Totaled 13 points, nine rebounds and three blocks against Stetson (11/18)
- Went for 15 points and seven boards against Purdue Fort Wayne (11/22)
- Totaled 17 points and six boards vs. Kent State (11/25)
- Went for 13 points and eight boards vs. Morgan State (11/29)
- Totaled 10 points and nine rebounds at North Carolina (12/4)
- Scored season-high 28 points while pulling down 10 boards against Penn State (12/7)
- Went for 12 points and six boards at Minnesota (12/15)
- · Posted double-double with 18 points and 10 rebounds against Southeast Missouri (12/17)
- Totaled 10 points and eight boards vs. Kentucky (12/21)
- Went for 17 points and nine rebounds against West Virginia (12/29)
- Posted double-double with 22 points and 13 rebounds against Wisconsin (1/3)
- Went for 15 points and nine rebounds at Maryland (1/7)
- Tallied double-double with 11 points and 10 rebounds at Indiana (1/11)
- Posted second-consecutive double-double with 13 points and a career-high 14 boards vs. Nebraska (1/14)

# 2019-20 GAME-BY-GAME STATS

Opponent	Min	FG	3FG	FT	O-D-R	PF	Α	то	В	S	Pts
Cincinnati	35	3-7	2-3	0-3	4-7-11	4	2	1	1	0	8
UMass Lowell	26	3-7	1-3	6-8	2-11-13	1	5	1	1	0	13
Villanova	35	4-9	0-1	2-2	1-10-11	0	3	2	3	1	10
Stetson	17	3-8	0-1	7-8	4-5-9	3	1	0	3	0	13
Purdue Ft. Wayne	22	4-9	3-7	4-4	0-7-7	1	0	2	1	1	15
Kent State	21	5-9	1-2	6-8	3-3-6	4	1	4	1	0	17
Morgan State	19	3-8	1-3	6-6	2-6-8	0	2	0	1	0	13
at UNC	28	3-7	1-3	3-4	3-6-9	4	2	6	1	0	10
Penn State	25	9-16	4-6	6-6	0-10-10	3	2	0	1	1	28
at Minnesota	28	4-13	1-4	3-5	0-6-6	4	3	6	1	0	12
SEMO	27	6-8	3-4	3-4	2-8-10	4	2	5	2	0	18
vs. Kentucky	23	2-6	1-2	5-7	2-6-8	5	2	2	1	0	10
vs. WVU	36	3-11	1-4	10-15	52-7-9	3	1	4	0	0	17
Wisconsin	33	7-10	1-3	7-9	3-10-13	4	2	2	1	1	22
at Maryland	31	5-13	1-4	4-5	3-6-9	4	3	4	0	2	15
at Indiana	35	3-11	2-4	3-6	3-7-10	3	1	4	0	0	11
Nebraska	35	5-7	1-2	2-3	6-8-14	4	4	4	2	0	13



CAREER III	опо
Points	31, vs. Youngstown State (12/18/18)
Rebounds	14, vs. Nebraska (1/14/20)
Assists	5 (3x), last vs. UMass Lowell (11/10/19)
Blocks	4, vs. Villanova (11/13/19)
Steals	4, vs. Cleveland State (11/23/18)
Minutes	
FGs	
FGA	16, vs. Penn State (12/7/19)
3FGs	4, vs. Penn State (12/7/19)
3FGA	
FTs11 (	(2x), last vs. Youngstown State (12/18/18)
FTA	15, vs. West Virginia (12/29/19)
Off. Reb	8, vs. UCLA (12/22/18)
Def. Reb	11, vs. UMass Lowell (11/10/19)

#### **SEASON HIGHS**

CAPEER HIGHS

Points
Assists
Blocks4, vs. Villanova (11/13/19)
,
Steals
Minutes
FGs
FGA
3FGs4, vs. Penn State (12/7/19)
3FGA7, vs. Purdue Fort Wayne (11/22/19)
FTs
FTA15, vs. West Virginia (12/29/19)
Off. Reb
Def. Reb11, vs. UMass Lowell (11/10/19)

# **DOUBLE-DOUBLES**

Date	Opponent	Pt./Reb.	W/L	Score
2/4/18	vs. Illinois	10/10	W	75-67
12/15/18	vs. Bucknell	22/10	W	73-71
12/22/18	vs. UCLA	15/12	W	80-66
2/26/19	vs. Iowa	18/11	W	90-70
3/14/19	vs. Indiana	17/13	W	79-75
3/22/19	vs. Iowa St.	21/12	W	62-59
11/10/19	vs. UML	13/13	W	76-56
11/13/19	vs. Villanova	10/11	W	76-51
12/7/19	vs. PSU	28/10	W	106-74
12/17/19	vs. SEMO	18/10	W	80-48
1/3/20	vs. Wisconsin	22/13	L	61-57
1/11/20	at Indiana	11/10	L	66-54
1/14/20	Nebraska	13/14	W	80-68

# **HONORS AND AWARDS**

- 2019 Honorable Mention All-Big Ten
  2018 Big Ten All-Freshman Team
  Big Ten Player of the Week (12/24/18, 11/18/19)

CAR	EER	ST	ATIS	STIC	s																				
								3-1	Point		F	-Throv	v		Rebo	ounds									
Year	GP	GS	Min	Avg	FG	FGA	Pct	FG	FGA	Pct	FT	FTA	Pct	Off	Def	Tot	Avg	PF	F0	Ast	TO	Blk	Stl	Pts	Avg
2017-18	33	30	682	20.7	118	210	.562	4	14	.286	98	136	.721	76	87	163	4.9	93	5	36	34	21	18	338	10.2
2018-19	32	31	829	25.9	156	312	.500	26	75	.347	130	177	.734	77	144	221	6.9	103	5	59	73	21	33	468	14.6
2019-20	17	17	476	28.0	72	159	.453	24	56	.429	77	103	.748	40	123	163	9.6	51	1	36	47	21	6	245	14.4
TOTAL	82	78	1987	24.2	346	681	.508	54	145	.372	305	416	.733	193	354	547	6.7	247	11	131	154	63	57	1051	12.8
BIG 1	ΓΕΝ	CA	REE	R S	TAT	ISTI	cs																		
								3-1	Point		F	-Throv	v		Rebo	ounds									
Year	GP	GS	Min	Avg	FG	FGA	Pct	FG	FGA	Pct	FT	FTA	Pct	Off	Def	Tot	Avg	PF	F0	Ast	T0	Blk	Stl	Pts	Avg
2017-18	18	18	376	20.9	71	119	.597	2	6	.333	47	66	.712	43	53	96	5.3	48	2	21	19	14	8	191	10.6
2018-19	17	17	445	26.2	79	161	.491	13	36	.361	51	73	.699	38	73	111	6.5	56	4	32	35	12	16	222	13.1
2019-20	6	6	187	31.2	33	70	.471	10	23	.435	25	34	.735	15	47	62	10.3	22	0	15	20	5	4	101	16.8
TOTAL	41	41	1008	24.6	183	350	.523	25	65	.385	123	173	.711	96	173	269	6.6	126	6	68	74	31	28	514	12.5
POST	ГSE	AS	ON (	CAR	EER	STA	ATIS	TIC	S																
								3-	Point		F	-Throv	v		Rebo	ounds									
Year	GP	GS	Min	Avg	FG	FGA	Pct	FG	FGA	Pct	FT	FTA	Pct	Off	Def	Tot	Avg	PF	F0	Ast	T0	Blk	Stl	Pts	Avg
. ou.								_					700	7	10	10	6.3	11	1	0	_	<u> </u>	2	29	0.7
BIG TEN	3	3	70	23.3	10	28	.357	2	6	.333	/	10	.700	/	12	19	0.3	11		8	6	3	2	29	9.7
	3	3	70 79	23.3 19.7	10 12	28 26	.357	2	8	.333	13	10 17	.700	8	13	21	5.3	11	0	5	9	0	5	39	9.8



# **#25 KYLE YOUNG**

Forward • 6-8 • 205 • Junior Canton, Ohio (Jackson) • Sport Industry

# **AS A JUNIOR (2019-20)**

- Posted first-career double-double with a career-best 14 points and 13 rebounds vs. Cincinnati (11/6)
- Scored 10 points vs. UMass Lowell (11/10)
- Went for eight points and seven boards vs. Villanova (11/13)
- Tallied a double-double with career-high 15 points to go along with 10 rebounds against Stetson (11/18)
- Went for nine points and five boards at North Carolina (12/4)
- Totaled nine points and six rebounds vs. Penn State (12/7)
- Went for 10 points and nine rebounds against Southeast Missouri (12/17)
- Totaled 10 points and six rebounds vs. Kentucky (12/21)
- Pulled down 11 boards against West Virginia (12/29)
- Went for 10 points and six rebounds vs. Nebraska (1/14)



# 2019-20 GAME-BY-GAME STATS

Opponent	Min	FG	3FG	FT	O-D-R	PF	Α	то	В	S	Pts
Cincinnati	30	6-7	0-0	2-4	7-6-13	2	0	0	1	1	14
UMass Lowell	15	4-6	0-0	2-4	0-4-4	2	0	0	1	1	10
Villanova	22	4-5	0-0	0-0	0-7-7	1	1	0	1	1	8
Stetson	17	5-5	1-1	4-5	3-7-10	0	1	0	1	1	15
Purdue Ft. Wayne	19	3-6	0-1	0-0	2-1-3	1	4	0	1	0	6
Kent State	30	1-4	0-1	2-2	1-4-5	3	2	1	0	1	4
Morgan State	12	2-5	0-0	1-3	2-2-4	1	1	0	0	0	5
at UNC	30	4-6	0-0	1-2	2-3-5	2	0	0	1	0	9
Penn State	24	3-3	0-0	3-4	2-4-6	2	0	1	0	0	9
at Minnesota	20	2-4	0-0	2-2	2-3-5	1	1	0	0	0	6
SEMO	21	4-4	1-1	1-2	0-9-9	1	1	1	0	1	10
vs. Kentucky	33	3-4	0-1	4-4	1-5-6	1	1	1	1	1	10
vs. WVU	22	1-4	0-1	0-2	5-6-11	3	0	1	0	0	2
Wisconsin	DNP										
at Maryland	DNP										
at Indiana	22	0-2	0-0	1-3	1-2-3	2	0	1	1	0	1
Nebraska	25	5-9	0-2	0-0	1-5-6	2	1	0	2	0	10

CAREER HIGHS
Points
Rebounds
Assists4 (2x), last vs. Purdue Fort Wayne (11/22/19
Blocks
Steals
Minutes35 (2x), last vs. Syracuse (11/28/18
FGs6, vs. Cincinnati (11/6/19
FGA
3FGs
3FGA3, vs. Clemson (11/29/17
FTs 6 (2x), last vs. Syracuse (11/28/18
FTA9, vs. Syracuse (11/28/18
Off. Reb
Def. Reb

SEASON HIG	eH5
Points	15, vs. Stetson (11/18/19)
Rebounds	13, vs. Cincinnati (11/6/19)
Assists	4, vs. Purdue Fort Wayne (11/22/19)
Blocks	2, vs. Nebraska (1/14/20)
Steals	
Minutes	33, vs. Kentucky (12/21/19)
FGs	6, vs. Cincinnati (11/6/19)
FGA	
3FGs	
3FGA	2, vs. Nebraska (1/14/20)
FTs	4 (2x), last vs. Kentucky (12/21/19)
FTA	5, vs. Stetson (11/18/19)
Off. Reb	

# **DOUBLE-DOUBLES**

CEACON LICUS

Date	Opponent	Pt./Reb.	w/LScore
11/6/19	vs. Cincy	14/13	W 64-56
11/18/19	vs. Stetson	15/10	W 86-51

CAR	EER	ST	ATIS	STIC	S																				
								3-	Point		F	-Throv	v		Rebo	ounds									
Year	GP	GS	Min	Avg	FG	FGA	Pct	FG	FGA	Pct	FT	FTA	Pct	Off	Def	Tot	Avg	PF	F0	Ast	TO	Blk	Stl	Pts	Avg
2017-18	25	0	216	8.6	19	43	.442	1	10	.100	5	11	.455	19	21	40	1.6	19	0	4	9	3	7	44	1.8
2018-19	31	14	636	20.5	78	116	.672	1	6	.167	28	48	.583	48	88	136	4.4	65	1	28	23	16	17	185	6.0
2019-20	15	15	342	22.8	47	74	.635	2	8	.250	23	37	.622	29	68	97	6.5	24	0	13	6	10	7	119	7.9
TOTAL	71	29	1194	16.8	144	233	.618	4	24	.167	56	96	.583	96	177	273	3.8	108	1	45	38	29	31	348	4.9
BIG 1	ΓEΝ	CA	REF	R S	TAT	ISTI	cs																		
								3-1	Point		F	-Throv	v		Rebo	ounds									
Year	GP	GS	Min	Avg	FG	FGA	Pct	FG	FGA	Pct	FT	FTA	Pct	Off	Def	Tot	Avg	PF	F0	Ast	T0	Blk	Stl	Pts	Avg
2017-18	14	0	119	8.5	11	24	.458	0	4	.000	4	7	.571	9	11	20	1.4	14	0	3	4	1	6	26	1.9
2018-19	16	6	336	21.0	43	61	.705	0	1	.000	9	19	.474	26	45	71	4.4	44	1	16	17	10	10	95	5.9
2019-20	4	4	91	22.8	10	18	.556	0	2	.000	6	9	.667	6	14	20	5.0	7	0	2	2	3	0	26	6.5
TOTAL	34	10	546	16.1	64	103	.621	0	7	.000	19	35	.543	41	70	111	3.3	65	1	21	23	14	16	147	4.3
POST	ГSE	AS	ON (	CAR	EEF	STA	ATIS	TIC	s																
								3-	Point		F	-Throv	v		Rebo	ounds									
Year	GP	GS	Min	Avg	FG	FGA	Pct	FG	FGA	Pct	FT	FTA	Pct	Off	Def	Tot	Avg	PF	F0	Ast	T0	Blk	Stl	Pts	Avg
BIG TEN	2	0	34	17.0	3	6	.500	0	1	.000	2	2	1.000	2	4	6	3.0	3	0	4	0	1	1	8	4.0
NCAA	2	0	27	13.5	0	2	.000	0	0	.000	0	0	.000	2	2	4	2.0	2	0	0	1	0	0	0	0.0
TOTAL	4	0	61	16.3	3	8	.375	0	1	.000	2	2	1.000	4	6	10	2.5	5	0	4	1	1	1	8	2.0



# **#10 JUSTIN AHRENS**

Forward • 6-5 • 180 • Sophomore Versailles, Ohio (Versailles) • Exploration

# **AS A SOPHOMORE (2019-20)**

- Played seven minutes off the bench vs. Cincinnati (11/6)
- · Went for nine points and four rebounds vs. Stetson (11/18)
- Totaled nine points and three boards against Purdue Fort Wayne (11/22)

# 2019-20 GAME-BY-GAME STATS

Opponent	Min	FG	3FG	FT	O-D-R	PF	Α	TO	В	S	Pts
Cincinnati	7	0-1	0-1	0-0	0-0-0	0	0	1	0	0	0
UMass Lowell	18	0-3	0-2	0-0	0-0-0	2	0	2	0	0	0
Villanova	DNP										
Stetson	17	3-7	3-7	0-0	0-4-4	1	0	0	0	0	9
Purdue Ft. Wayne	8	3-3	3-3	0-0	0-3-3	2	0	0	0	0	9
Kent State	DNP										
Morgan State	20	1-4	1-4	1-2	2-0-2	2	1	0	0	0	4
at UNC	3	0-2	0-2	0-0	0-2-2	0	1	0	0	0	0
Penn State	3	1-2	1-2	0-0	0-0-0	0	0	0	0	0	3
at Minnesota	11	0-1	0-1	0-0	0-1-1	2	0	0	0	1	0
SEMO	19	1-3	1-3	0-0	1-0-1	0	2	0	1	0	3
vs. Kentucky	DNP										
vs. WVU	DNP										
Wisconsin	2	0-1	0-1	0-0	1-0-1	0	0	1	0	0	0
at Maryland	5	0-1	0-1	0-0	0-0-0	0	0	1	0	0	0
at Indiana	3	1-3	0-2	0-0	1-0-1	1	0	0	0	0	2
Nebraska	13	2-3	1-2	0-0	0-1-1	2	0	1	0	0	5

<b>CAREER HIGHS</b>	
Points	29, vs. lowa (2/26/19)
Rebounds	7 (2x), last vs. Wisconsin (3/10/19)
Assists	2, vs. lowa (2/26/19)
Blocks	2 (2x), last vs. SEMO (12/17/19)
Minutes	30, vs. lowa (2/26/19)
FGs	7, vs. lowa (2/26/19)
FGA	11, vs. lowa (2/26/19)
3FGs	6, vs. lowa (2/26/19)
3FGA	10, vs. Iowa (2/26/19)
FTs	
FTA	
Off. Reb	2, vs. Morgan State (11/29/19)
Def. Reb	
SEASON HIGHS	

# SEASON HIGHS

due Fort Wayne (11/22/19)
4, vs. Stetson (11/18/19)
2, vs. SEMO (12/17/19)
1, vs. SEMO (12/17/19)
1, at Minnesota (12/15/19)
rs. Morgan State (11/29/19)
due Fort Wayne (11/22/19)
7, vs. Stetson (11/18/19)
due Fort Wayne (11/22/19)
7, vs. Stetson (11/18/19)
rs. Morgan State (11/29/19)
rs. Morgan State (11/29/19)
s. Morgan State (11/29/19)
4, vs. Stetson (11/18/19)



**BIG TEN** 

NCAA

**TOTAL** 

19

20

0

9.5 0

1.0 0

.000 0

.000

.000 0 2

0

0

3

.000 0

.000

.000 0

0

0

CARI	EER	ST	ATIS	STIC	S																				
								3-	Point		F	-Throv	v		Rebo	unds									
Year	GP	GS	Min	Avg	FG	FGA	Pct	FG	FGA	Pct	FT	FTA	Pct	Off	Def	Tot	Avg	PF	F0	Ast	T0	Blk	Stl	Pts	Avg
2018-19	25	4	239	9.6	25	61	.410	19	49	.388	10	11	.909	4	40	44	1.8	23	0	8	14	5	6	79	3.2
2019-20	13	0	129	9.9	12	34	.353	10	31	.323	1	2	.500	5	11	16	1.2	12	0	4	6	1	1	35	2.7
TOTAL	38	4	368	9.7	37	95	.389	29	80	.363	11	13	.846	9	51	60	1.6	35	0	12	20	6	7	114	3.0
BIG 1	EN	CA	AREE	R S	TAT	ISTI	cs																		
								3-	Point		F	-Throv	V		Rebo	unds									
Year	GP	GS	Min	Ava	FG	FGA	Pct	FG	FGA	D-4	гт	FTA		~~	D-4	T-4	Α	PF	FΛ					Dia	A
			141111	rvy					FUA	Pct	FT	FTA	Pct	Off	Def	Tot	Avg	ГГ	F0	Ast	T0	Blk	Stl	Pts	Avg
2018-19	16	4	197	12.3	22	51	.431	17	41	.415	10	11	.909	4	39	43	2.7	19	0	Ast 6	11	Blk 4	StI 5	71	4.4
2018-19 2019-20	16 6	4												•								4 0	_	71 10	
			197	12.3		51	.431	17	41	.415	10	11	.909	4	39	43	2.7	19	0		11	4 0 4	_	71	4.4
2019-20	6 <b>22</b>	0	197 37 <b>234</b>	12.3 6.2 <b>10.6</b>	22 4 <b>26</b>	51 11 <b>62</b>	.431 .364 . <b>419</b>	17 2 <b>19</b>	41 9 <b>50</b>	.415	10	11	.909	4 2	39 2	43 4	2.7 0.7	19 5	0	6	11	0	5 1	71 10	4.4 1.7
2019-20 <b>TOTAL</b>	6 <b>22</b>	0	197 37 <b>234</b>	12.3 6.2 <b>10.6</b>	22 4 <b>26</b>	51 11 <b>62</b>	.431 .364 . <b>419</b>	17 2 19	41 9 <b>50</b>	.415	10 0 10	11	.909 .000 <b>.909</b>	4 2	39 2 <b>41</b>	43 4	2.7 0.7	19 5	0	6	11	0	5 1	71 10	4.4 1.7

0

0

0

.000 0

.000 0

.000

0

0

0

0

0.0

0.0

0.0

0

0

0

0

0 0 0 0

0

0 0 0

0

0 0

0.0

0.0

0.0



# **#42 HARRISON HOOKFIN**

Forwrd • 6-5 • 220 • Sophomore Lebanon, Ohio (Lebanon) • Biology

# AS A SOPHOMORE (2019-20)

- Played four minutes off the bench vs. UMass Lowell (11/10)
- Scored first career points in six minutes vs. Stetson (11/18)

# 2019-20 GAME-BY-GAME STATS

Opponent	Min	FG	3FG	FT	O-D-R	PF	Α	TO	В	S	Pts
Cincinnati	DNP										
UMass Lowell	4	0-1	0-1	0-0	0-0-0	0	0	1	0	0	0
Villanova	DNP										
Stetson	6	1-3	0-0	0-0	2-0-2	0	0	2	0	0	2
Purdue Ft. Wayne	5	0-1	0-0	0-0	1-0-1	0	0	1	0	0	0
Kent State	DNP										
Morgan State	4	0-0	0-0	0-0	0-1-1	0	0	1	0	1	0
at UNC	1	0-0	0-0	0-0	0-1-1	0	0	0	0	0	0
Penn State	DNP										
at Minnesota	DNP										
SEMO	1	0-0	0-0	0-0	0-0-0	0	0	0	0	0	0
vs. Kentucky	DNP										
vs. WVU	DNP										
Wisconsin	DNP										
at Maryland	DNP										
at Indiana	DNP										
Nebraska	DNP										

CAREER HI	GHS
Points	
Rebounds	
Assists	
Blocks	
Steals	
Minutes	
FGs	1, vs. Stetson (11/18/19)
FGA	3, vs. Stetson (11/18/19)
3FGs	
3FGA	
	2, vs. Stetson (11/18/19)
Def. Reb	1 (3x), last at North Carolina (12/4/19)
2011 110011111111	(0,7), 1400 40 1101011 041011114 (12) 1/10)
SEASON HI	GHS
SEASON HI	
Points	2, vs. Stetson (11/18/19)
Points	
Points Rebounds Assists	
Points Rebounds Assists Blocks	2, vs. Stetson (11/18/19) 2, vs. Stetson (11/18/19) 
Points	2, vs. Stetson (11/18/19) 2, vs. Stetson (11/18/19) 
Points	2, vs. Stetson (11/18/19) 2, vs. Stetson (11/18/19) 1, vs. Morgan State (11/29/19) 6, vs. Stetson (11/18/19)
Points	2, vs. Stetson (11/18/19) 2, vs. Stetson (11/18/19) 1, vs. Morgan State (11/29/19) 6, vs. Stetson (11/18/19) 1, vs. Stetson (11/18/19)
Points	2, vs. Stetson (11/18/19) 2, vs. Stetson (11/18/19) 1, vs. Morgan State (11/29/19) 6, vs. Stetson (11/18/19) 1, vs. Stetson (11/18/19) 3, vs. Stetson (11/18/19)
Points	
Points	
Points	
Points	2, vs. Stetson (11/18/19) 2, vs. Stetson (11/18/19) 1, vs. Morgan State (11/29/19) 6, vs. Stetson (11/18/19) 1, vs. Stetson (11/18/19) 3, vs. Stetson (11/18/19) 1, vs. UMass Lowell (11/10/19)
Points	



CAR	EER	ST	ATIS	STIC	s																				
								3-	Point		ı	-Throv	v		Rebo	ounds									
Year	GP	GS	Min	Avg	FG	FGA	Pct	FG	FGA	Pct	FT	FTA	Pct	Off	Def	Tot	Avg	PF	F0	Ast	T0	Blk	Stl	Pts	Avg
2018-19	1	0	1	1.0	0	0	.000	0	0	.000	0	0	.000	0	1	1	1.0	0	0	0	0	0	0	0	0.0
2019-20	6	0	21	3.5	1	5	.200	0	1	.000	0	0	.000	3	2	5	0.8	0	0	0	5	0	1	2	0.3
TOTAL	7	0	22	3.1	1	5	.200	0	1	.000	0	0	.000	3	3	6	0.9	0	0	0	5	0	1	2	0.3
BIG T	FN	CA	ARFE	R S	ΤΔΤ	ISTI	CS																		

								3-I	Point		F	-Throv	N		Rebo	unds									
Year	GP	GS	Min	Avg	FG	FGA	Pct	FG	FGA	Pct	FT	FTA	Pct	Off	Def	Tot	Avg	PF	F0	Ast	T0	Blk	Stl	Pts	Avg
2018-19	1	0	1	1.0	0	0	.000	0	0	.000	0	0	.000	0	1	1	1.0	0	0	0	0	0	0	0	0.0
TOTAL	1	0	1	1.0	0	0	.000	0	0	.000	0	0	.000	0	1	1	1.0	0	0	0	0	0	0	0	0.0



# **#1 LUTHER MUHAMMAD**

Guard • 6-3 • 185 • Sophomore Newark, N.J. (Hudson Catholic) • Exploration

# **AS A SOPHOMORE (2019-20)**

- Scored six points against Cincinnati (11/6)
- Went for 11 points and three assists vs. UMass Lowell (11/10)
- Scored 11 points against Villanova (11/13)
  Went for 13 points against Kent State (11/25)

- Scored 14 points against Penn State (12/7)
  Totaled 10 points and three assists vs. West Virginia (12/29)

# 2019-20 GAME-BY-GAME STATS

Opponent	Min	FG	3FG	FT	O-D-R	PF	Α	TO	В	S	Pts
Cincinnati	23	2-5	1-3	1-3	1-2-3	2	2	1	0	1	6
UMass Lowell	26	4-6	1-2	2-3	0-1-1	2	3	2	0	0	11
Villanova	35	4-5	2-2	1-3	0-1-1	0	1	1	0	1	11
Stetson	18	1-5	1-3	0-0	0-1-1	1	0	0	0	0	3
Purdue Ft. Wayne	27	2-4	0-1	1-2	1-3-4	1	1	4	0	1	5
Kent State	24	2-6	2-4	7-7	0-3-3	0	0	2	0	0	13
Morgan State	19	2-6	1-3	2-2	0-1-1	0	0	0	0	0	7
at UNC	9	1-2	0-1	0-0	1-1-2	3	1	1	0	0	2
Penn State	26	4-6	4-5	2-2	1-1-2	3	3	1	0	1	14
at Minnesota	29	2-7	2-3	1-2	0-0-0	2	2	1	0	1	7
SEMO	17	1-3	1-3	0-0	0-0-0	3	2	1	0	0	3
vs. Kentucky	27	3-6	1-4	0-0	0-1-1	1	2	2	0	2	7
vs. WVU	28	2-9	1-5	5-6	0-1-1	1	3	0	1	1	10
Wisconsin	33	1-4	0-3	0-0	0-2-2	1	0	2	0	2	2
at Maryland	24	0-6	0-6	0-0	0-3-3	1	2	1	0	1	0
at Indiana	19	1-6	1-4	0-0	0-1-1	5	0	1	0	0	3
Nebraska	DNP										

CAREER	HIGHS
Points	24, at Nebraska (1/26/19)
Rebounds.	6 (2x), last at Nebraska (1/26/19)
Assists	6, vs. Syracuse (11/28/18)
Blocks	
Steals	3, at Nebraska (1/26/19)
Minutes	38, vs. Penn State (2/7/19)
FGs	7, at Nebraska (1/26/19)
FGA	12, at Nebraska (1/26/19)
3FGs	4 (2x), last vs. Penn State (12/7/19)
3FGA	6 (3x), last at Maryland (1/7/20)
FTs	8, vs. Penn State (2/7/19)
FTA	
Off. Reb	2 (4x), last vs. Michigan State (1/5/19)
Def. Reb	6 (2x), last at Nebraska (1/26/19)

# **SEASON HIGHS**

Points	14, vs. Penn State (12/7/19)
Rebounds	4, vs. Purdue Fort Wayne (11/22/19)
Assists	3 (3x), last vs. West Virginia (12/29/19)
Blocks	1, vs. West Virginia (12/29/19)
Steals	
Minutes	
FGs	4 (3x), last vs. Penn State (12/7/19)
FGA	
3FGs	4, vs. Penn State (12/7/19)
3FGA	6, at Maryland (1/7/20)
FTs	
FTA	
Off. Reb	
Def. Reb	

1.5

4.0

0



NCAA

**TOTAL** 

23

0

11.5

15.0

.200

5

.500

.500

0

CAR	EER	ST	ATIS	STIC	S																				
								3-I	Point		ı	-Throv	v		Rebo	unds									
Year	GP	GS	Min	Avg	FG	FGA	Pct	FG	FGA	Pct	FT	FTA	Pct	Off	Def	Tot	Avg	PF	F0	Ast	TO	Blk	Stl	Pts	Avg
2018-19	34	28	905	26.6	83	222	.374	36	96	.375	56	74	.757	16	76	92	2.7	67	1	59	49	2	32	258	7.6
2019-20	16	15	384	24.0	32	86	.372	18	52	.346	22	30	.733	4	22	26	1.6	26	1	22	20	1	11	104	6.5
TOTAL	50	43	1289	25.8	115	308	.373	54	148	.365	78	104	.750	20	98	118	2.4	93	2	81	69	3	43	362	7.2
BIG 1	ΓEN	CA	REE	R S	TAT	ISTI	cs																		
	3-Point F-Throw Rebounds																								
Year	GP	GS	Min	Avg	FG	FGA	Pct	FG	FGA	Pct	FT	FTA	Pct	Off	Def	Tot	Avg	PF	F0	Ast	TO	Blk	Stl	Pts	Avg
2018-19	19	18	536	28.2	38	129	.295	20	60	.333	41	51	.804	8	46	54	2.8	35	1	28	29	0	18	137	7.2
2019-20	5	4	131	26.2	8	29	.276	7	21	.333	3	4	.750	1	7	8	1.6	12	1	7	6	0	5	26	5.2
TOTAL	24	22	667	27.8	46	158	.291	27	81	.333	44	55	.800	9	53	62	2.6	47	2	35	35	0	23	163	6.8
TOTAL POST										.333	44	55	.800	9	53	62	2.6	47	2	35	35	0	23	163	6.8
								TIC		.333		55 Throv		9		62 ounds	2.6	47	2	35	35	0	23	163	6.8
								TIC	S	.333 Pct				9 Off			2.6 Avg	47 PF	2 FO	35 Ast	35 T0	0 Blk	23 Stl	163 Pts	6.8 Avg

0

.000 0 2.0

2.0

4 0



# **#4 DUANE WASHINGTON JR.**


Guard • 6-3 • 190 • Sophomore Grand Rapids, Mich. (Sierra Canyon) • Sport Industry

# **AS A SOPHOMORE (2019-20)**

- Scored 14 points, including 4-for-6 from 3-point range, to go along with five boards against Villanova (11/13)
- Scored nine points vs. Stetson (11/18)
- Totaled eight points and five assists against Purdue Fort Wayne (11/22)
- Went for 16 points and a career-high seven boards against Kent State (11/25)
- Scored nine points against Morgan State (11/29)
- Went for 18 points and five rebounds at North Carolina (12/4)
- Scored 14 points against Penn State (12/7)
- Poured in 12 points vs. West Virginia (12/29)
- Scored 18 points against Wisconsin (1/3)

# 2019-20 GAME-BY-GAME STATS

Opponent	Min	FG	3FG	FT	O-D-R	PF	Α	TO	В	S	Pts
Cincinnati	16	2-6	0-1	3-4	0-2-2	2	1	0	0	0	7
UMass Lowell	27	3-7	2-4	0-1	0-3-3	2	2	0	0	0	8
Villanova	27	5-8	4-6	0-0	0-5-5	1	0	4	0	0	14
Stetson	14	3-5	3-4	0-0	0-0-0	0	2	0	0	0	9
Purdue Ft. Wayne	17	3-5	2-3	0-0	0-0-0	1	5	0	0	0	8
Kent State	32	6-9	2-4	2-2	1-6-7	0	3	1	0	0	16
Morgan State	19	4-9	1-5	0-0	0-2-2	2	1	3	0	1	9
at UNC	24	6-15	4-8	2-3	0-5-5	0	2	1	0	0	18
Penn State	30	5-7	4-6	0-0	0-2-2	0	0	1	0	0	14
at Minnesota	DNP										
SEMO	DNP										
vs. Kentucky	14	2-7	1-5	3-4	0-1-1	1	0	2	1	0	8
vs. WVU	21	3-8	2-5	4-4	1-0-1	4	1	1	0	2	12
Wisconsin	34	6-19	4-10	2-2	0-3-3	2	0	1	0	0	18
at Maryland	30	2-11	0-5	3-3	1-3-4	2	1	3	0	0	7
at Indiana	7	0-0	0-0	2-2	0-1-1	0	0	0	0	0	2
Nebraska	DNP										



# **SEASON HIGHS**

Points	
Rebounds	
Assists	5, vs. Purdue Fort Wayne (11/22/19)
Blocks	1, vs. Kentucky (12/21/19)
Steals	
Minutes	34, vs. Wisconsin (1/3/20)
FGs	
FGA	
3FGs	
3FGA	
FTs	
FTA	4 (3x), last vs. West Virgnia (12/29/19)
Off. Reb	1 (3x), last at Maryland (1/7/20)
Def. Reb	6, vs. Kent State (11/25/19)



**BIG TEN** 

**NCAA** 

TOTAL

23

N

0 44

11.5

10.5

11.0 5

4

10

18

400

125

.278

250 0

333

.286

CARI	EER	ST	ATIS	STIC	S																				
								3-I	Point		F	-Throv	v		Rebo	unds									
Year	GP	GS	Min	Avg	FG	FGA	Pct	FG	FGA	Pct	FT	FTA	Pct	Off	Def	Tot	Avg	PF	F0	Ast	T0	Blk	Stl	Pts	Avg
2018-19	35	2	603	17.2	91	246	.370	41	134	.306	22	34	.647	9	78	87	2.5	45	0	37	37	0	10	245	7.0
2019-20	14	11	312	22.3	50	116	.431	29	66	.439	21	25	.840	3	33	36	2.6	17	0	18	17	1	3	150	10.7
TOTAL	49	13	915	18.7	141	362	.390	70	200	.350	43	59	.729	12	111	123	2.5	62	0	55	54	1	13	395	8.1
BIG 1	EN	CA	REF	R S	ΤΔΤ	ISTI	CS																		
					.,			2 1	Point			-Throv	,		Dobo	unds									
.,													-	0"			_					ъ	0.1	ъ.	
<u>Year</u>	GP	GS	Min	Avq	FG	FGA	Pct	FG	FGA	Pct										Ast			Stl	Pts	Avg
2010 10									IUA	1 61	FT	FTA	Pct	Off	Def	Tot	Avg	PF	F0	not	T0	Blk	งแ		Avy
2018-19	20	1	358	17.9	56	151	.371	22	84	.262	11	16	.688	<b>011</b>	<b>Det</b> 50	56	2.8	30	0	21	21	0	7	145	7.3
2018-19	20 4	4	358 101		56 13	151 37	.371 .351				11											0 0	7		
	20 4 <b>24</b>	1 4 <b>5</b>		17.9				22	84	.262	11 7 18		.688		50	56	2.8				21	0 0 0	7	145	7.3
2019-20 <b>TOTAL</b>	4 24		101 <b>459</b>	17.9 25.3 <b>19.1</b>	13 <b>69</b>	37 <b>188</b>	.351 .367	22 8 <b>30</b>	84 21 <b>105</b>	.262	11	16 7	.688 1.000		50 9	56 10	2.8 2.5	30 4	0	21	21	0	7	145 41	7.3 10.3
2019-20	4 24		101 <b>459</b>	17.9 25.3 <b>19.1</b>	13 <b>69</b>	37 <b>188</b>	.351 .367	22 8 <b>30</b> TIC:	84 21 <b>105</b>	.262	11 7 <b>18</b>	16 7 <b>23</b>	.688 1.000 . <b>783</b>		50 9 <b>59</b>	56 10 <b>66</b>	2.8 2.5	30 4	0	21	21	0	7	145 41	7.3 10.3
2019-20 <b>TOTAL</b>	4 24		101 <b>459</b>	17.9 25.3 <b>19.1</b>	13 <b>69</b>	37 <b>188</b>	.351 .367	22 8 <b>30</b> TIC:	84 21 <b>105</b>	.262	11 7 <b>18</b>	16 7	.688 1.000 . <b>783</b>		50 9 <b>59</b>	56 10	2.8 2.5	30 4	0	21	21	0	7	145 41	7.3 10.3

0

4

.000 0

750

.750

4

6

2.0

1.5

1.8

0

0

5 0

6 0

0

4.5

3.0

3.8



# #3 D.J. CARTON

Guard • 6-2 • 190 • Freshman Bettendorf, Iowa (Bettendorf) • Communication

# **AS A FRESHMAN (2019-20)**

- Big Ten Freshman of the Week (12/23/19)
- Went for nine points and five rebounds off the bench against Cincinnati (11/6)
- Totaled 13 points and four assists vs. UMass Lowell (11/10)
- Went for 11 points, five rebounds and five assists against Villanova (11/13)
- Tallied 10 points and five assists vs. Stetson (11/18)
- Scored 13 points vs. Purdue Fort Wayne (11/22)
- Went for 11 points vs. Kent State (11/25)
- Totaled eight points and four assists at North Carolina (12/4)
- Scored a career-high 19 points at Minnesota (12/15)
- Went for 10 points, five boards and five assists vs. Southeast Missouri (12/17)
- Totaled 15 points and five rebounds vs. Kentucky (12/21)
- Scored 14 points in first-career start at Maryland (1/7)
- Poured in 10 points at Indiana (1/11)
- Went for 13 points and five assists against Nebraska (1/14)

# 2019-20 GAME-BY-GAME STATS

Opponent	Min	FG	3FG	FT	O-D-R	PF	Α	то	В	s	Pts
Cincinnati	25	3-5	1-2	2-3	0-5-5	2	2	4	0	0	9
UMass Lowell	22	5-6	3-4	0-2	0-3-3	0	4	1	0	0	13
Villanova	26	4-10	0-2	3-5	1-4-5	2	5	2	0	1	11
Stetson	20	4-6	0-1	2-2	0-2-2	0	5	2	0	1	10
Purdue Ft. Wayne	18	5-7	1-3	2-4	1-2-3	1	1	0	0	0	13
Kent State	23	4-10	1-5	2-3	0-2-2	2	1	1	0	1	11
Morgan State	22	3-8	0-2	0-0	0-1-1	3	2	2	1	1	6
at UNC	19	2-4	2-4	2-2	1-1-2	1	4	2	0	2	8
Penn State	20	1-3	0-0	6-7	0-0-0	4	2	4	0	0	8
at Minnesota	26	6-12	2-4	5-6	1-1-2	1	2	5	0	1	19
SEMO	23	4-9	2-5	0-0	1-4-5	4	5	2	0	0	10
vs. Kentucky	28	5-6	1-2	4-4	0-5-5	1	2	1	2	1	15
vs. WVU	22	1-5	1-2	0-0	1-3-4	3	2	5	0	1	3
Wisconsin	21	0-1	0-0	0-2	0-1-1	0	1	4	0	1	0
at Maryland	29	6-15	2-4	0-0	0-1-1	2	3	3	1	0	14
at Indiana	29	3-9	2-4	2-2	1-0-1	4	3	7	0	1	10
Nebraska	38	4-12	2-7	3-4	0-3-3	0	5	2	2	0	13

SEASON/CAR	EER HIGHS
Points	19, at Minnesota (12/15/19)
Rebounds	5 (4x), last vs. Kentucky (12/21/19)
Assists	5 (4x), last vs. Nebraska (1/14/20)
Blocks	2 (2x), last vs. Nebraska (1/14/20)
Steals	2, at North Carolina (12/4/19)
Minutes	38, vs. Nebraska (1/14/20)
FGs	
FGA	15, at Maryland (1/7/20)
3FGs	3, vs. UMass Lowell (11/10/19)
3FGA	7, vs. Nebraska (1/14/20)
FTs	
FTA	7, vs. Penn State (12/7/19)
Off. Reb	
Def. Reb	5 (2x), last vs. Kentucky (12/21/19)

# **HONORS AND AWARDS**

• Big Ten Freshman of the Week (12/23/19)



CAR	EER	ST	ATIS	STIC	S																				
								3-I	Point		F	-Throv	v		Rebo	unds									
Year	GP	GS	Min	Avg	FG	FGA	Pct	FG	FGA	Pct	FT	FTA	Pct	Off	Def	Tot	Avg	PF	F0	Ast	T0	Blk	Stl	Pts	Avg
2019-20	17	2	411	24.2	60	128	.469	20	51	.392	33	46	.717	7	38	45	2.6	30	0	49	47	6	11	173	10.2
TOTAL	17	2	411	24.2	60	128	.469	20	51	.392	33	46	.717	7	38	45	2.6	30	0	49	47	6	11	173	10.2
PIC 1	CEN	C	DEE	D G	ΤΔΤ	ISTI	CS																		
ו טום	BIG TEN CAREER STATISTICS																								
ыс	IEIN		VI E	n o		1011		3-I	Point		F	-Throv	v		Rebo	unds									
Year	GP	GS	Min	Avg	FG	FGA	Pct	3-I FG	Point FGA	Pct	FT FT	-Throv FTA	v Pct	Off	Rebo Def	unds Tot	Avg	PF	FO	Ast	то	Blk	Stl	Pts	Avg
										<b>Pct</b> .421			-	<b>Off</b> 2			<b>Avg</b> 1.3	<b>PF</b> 11	<b>FO</b>	<b>Ast</b> 16	<b>TO</b> 25	Blk 3	Stl 3	<b>Pts</b> 64	<b>Avg</b> 10.7



# **#15 IBRAHIMA DIALLO**

Center • 6-10 • 220 • Freshman Saly, Senegal (Prolific Prep) • Sport Industry

# **AS A FRESHMAN (2019-20)**

- Pulled down two boards in six minutes off the bench against UMass Lowell (11/10)
- Went for six points and five rebounds vs. Stetson (11/18)

# 2019-20 GAME-BY-GAME STATS

Opponent	Min	FG	3FG	FT	O-D-R	PF	Α	TO	В	S	Pts
Cincinnati	DNP										
UMass Lowell	6	0-0	0-0	0-0	1-1-2	1	0	2	0	0	0
Villanova	DNP										
Stetson	14	3-6	0-0	0-1	3-2-5	4	0	1	1	0	6
Purdue Ft. Wayne	8	0-2	0-0	0-0	1-1-2	0	0	0	1	0	0
Kent State	DNP										
Morgan State	5	1-2	0-0	0-1	1-1-2	1	0	0	0	0	2
at UNC	DNP										
Penn State	DNP										
at Minnesota	DNP										
SEMO	3	0-1	0-0	0-0	1-1-2	0	0	1	0	0	0
vs. Kentucky	DNP										
vs. WVU	DNP										
Wisconsin	DNP										
at Maryland	DNP										
at Indiana	DNP										
Nebraska	DNP										

SEASON/CA	REER HIGHS
Points	6, vs. Stetson (11/18/19)
Rebounds	5, vs. Stetson (11/18/19)
Assists	
	), last vs. Purdue Fort Wayne (11/22/19)
Steals	
Minutes	14, vs. Stetson (11/18/19)
FGs	3, vs. Stetson (11/18/19)
FGA	6, vs. Stetson (11/18/19)
3FGs	
3FGA	
FTs	
	1 (2x), last vs. Morgan State (11/29/19)
Off. Reb	3, vs. Stetson (11/18/19)
Def. Reb	2, vs. Stetson (11/18/19)



CAR	EER	ST	ATIS	STIC	s																				
								3-I	Point		F	-Throv	V		Rebo	ounds									
Year	GP	GS	Min	Avg	FG	FGA	Pct	FG	FGA	Pct	FT	FTA	Pct	Off	Def	Tot	Avg	PF	F0	Ast	T0	Blk	Stl	Pts	Avg
2019-20	5	0	36	7.2	4	11	.364	0	0	.000	0	2	.000	7	6	13	2.6	6	0	0	4	2	0	8	1.6
TOTAL	5	0	36	7.2	4	11	.364	0	0	.000	0	2	.000	7	6	13	2.6	6	0	0	4	2	0	8	1.6



# **#0 ALONZO GAFFNEY**

Forward • 6-9 • 198 • Freshman Cleveland, Ohio (Brewster Academy) • Sport Industry

# **AS A FRESHMAN (2019-20)**

- Went for 10 points and eight rebounds in 17 minutes off the bench against UMass Lowell (11/10)
- Scored four points off the bench vs. Villanova (11/13)
- Totaled three points and seven rebounds against Morgan State (11/29)
- Went for six points and three boards against Southeast Missouri (12/17)

# 2019-20 GAME-BY-GAME STATS

Opponent	Min	FG	3FG	FT	O-D-R	PF	Α	то	В	S	Pts
Cincinnati	DNP										
UMass Lowell	17	4-6	1-1	1-4	3-5-8	2	0	4	0	0	10
Villanova	11	2-2	0-0	0-0	0-1-1	2	0	0	0	0	4
Stetson	9	0-0	0-0	0-0	0-0-0	5	0	1	0	0	0
Purdue Ft. Wayne	14	1-3	0-2	1-2	0-3-3	1	1	1	0	0	3
Kent State	DNP										
Morgan State	18	1-4	0-1	1-2	2-5-7	1	0	2	0	0	3
at UNC	5	0-0	0-0	0-0	0-1-1	2	0	1	0	0	0
Penn State	3	0-0	0-0	0-0	0-0-0	2	0	0	0	0	0
at Minnesota	3	1-1	0-0	0-0	0-0-0	0	0	0	0	0	2
SEMO	12	3-6	0-2	0-0	0-3-3	2	1	1	1	0	6
vs. Kentucky	DNP										
vs. WVU	1	0-0	0-0	0-0	0-1-1	0	0	0	0	0	0
Wisconsin	DNP										
at Maryland	5	0-0	0-0	0-0	0-0-0	3	0	2	1	0	0
at Indiana	3	0-0	0-0	0-0	0-0-0	0	0	0	0	0	0
Nebraska	5	0-0	0-0	0-0	0-0-0	0	0	0	1	0	0

SEASON/CAREER HIGHS
Points
Rebounds
Assists1 (2x), last vs. SEMO (12/17/19)
Blocks 1 (3x), last vs. Nebraska (1/14/20)
Steals
Minutes18, vs. Morgan State (11/29/19)
FGs4, vs. UMass Lowell (11/10/19)
FGA 6 (2x), last vs. SEMO (12/17/19)
3FGs
3FGA
FTs1 (3x), last vs. Morgan State (11/29/19)
FTA4, vs. UMass Lowell (11/10/19)
Off. Reb
Def. Reb



TOTAL 5

19

3.8

1.000 0

CARI	EER	ST	ATIS	STIC	S																				
								3-I	oint		ı	-Throv	v		Rebo	ounds									
Year	GP	GS	Min	Avg	FG	FGA	Pct	FG	FGA	Pct	FT	FTA	Pct	Off	Def	Tot	Avg	PF	F0	Ast	T0	Blk	Stl	Pts	Avg
2019-20	13	0	106	8.2	12	22	.545	1	6	.167	3	8	.375	5	19	24	1.8	20	1	2	12	3	0	28	2.2
TOTAL																2.2									
BIG 1	ΈN	CA	REE	R S	TAT	ISTI	cs																		
								3-I	oint		ı	-Throv	v		Rebo	ounds									
Year	GP	GS	Min	Avg	FG	FGA	Pct	FG	FGA	Pct	FT	FTA	Pct	Off	Def	Tot	Avg	PF	F0	Ast	T0	Blk	Stl	Pts	Avg

0

.000

0

0.0 5

0

0

2 2

0 2

0.4

.000 0



# #32 E.J. LIDDELL

Forward • 6-6 • 236 • Freshman Belleville, Ill. (West) • Communication

# **AS A FRESHMAN (2019-20)**

- Scored five points vs. Cincinnati (11/6)
- Totaled four points and five boards vs. UMass Lowell (11/10)
- Scored eight points against Villanova (11/13)
- Went for eight points, five rebounds and four blocks against Stetson (11/18)
- Totaled eight points and five boards against Purdue Fort Wayne (11/22)
- Went for six points and five rebounds vs. Kent State (11/25)
- Scored nine points against Morgan State (11/29)
- Went for 12 points and five rebounds at North Carolina (12/4)
- Scored a career-high 14 points and pulled down five boards at Minnesota (12/15)
- Totaled nine points and five rebounds against Southeast Missouri (12/17)
- Went for nine points and five boards vs. Kentucky (12/21)
- Scored 10 points against Nebraska (1/14)

# 2019-20 GAME-BY-GAME STATS

Opponent	Min	FG	3FG	FT	O-D-R	PF	Α	то	В	s	Pts
Cincinnati	11	1-3	0-1	3-4	0-1-1	2	0	2	0	0	5
UMass Lowell	18	2-6	0-2	0-0	1-4-5	3	2	0	2	0	4
Villanova	12	3-3	2-2	0-1	0-1-1	3	1	0	1	0	8
Stetson	19	3-10	0-3	2-2	1-4-5	1	0	0	4	1	8
Purdue Ft. Wayne	16	4-6	0-1	0-0	1-4-5	2	2	0	1	2	8
Kent State	22	2-3	0-0	2-6	1-4-5	1	0	3	0	0	6
Morgan State	18	3-6	0-1	3-3	0-3-3	2	1	0	0	0	9
at UNC	16	4-6	0-0	4-4	1-4-5	0	1	0	2	1	12
Penn State	11	1-3	0-2	3-4	1-3-4	0	0	0	1	1	5
at Minnesota	20	4-7	0-1	6-6	4-1-5	3	0	1	2	2	14
SEMO	21	4-6	0-0	1-3	0-5-5	1	0	1	2	1	9
vs. Kentucky	17	3-7	0-1	3-3	1-4-5	1	0	1	0	0	9
vs. WVU	18	0-1	0-1	2-2	1-3-4	3	2	2	1	0	2
Wisconsin	13	0-1	0-1	2-2	0-0-0	4	1	1	0	0	2
at Maryland	16	1-4	0-0	0-0	2-2-4	3	0	0	0	0	2
at Indiana	17	1-1	0-0	1-4	0-2-2	4	0	1	1	0	3
Nebraska	14	3-5	1-1	3-6	0-2-2	0	0	0	1	0	10

SEASON/CA	AREER HIGHS
Points	14, at Minnesota (12/15/19)
Rebounds	5 (8x), last vs. Kentucky (12/21/19)
Assists	2 (3x), last vs. West Virgnia (12/29/19)
Blocks	
Steals	2 (2x), last at Minnesota (12/15/19)
Minutes	
FGs	4 (4x), last vs. SEMO (12/17/19)
FGA	10, vs. Stetson (11/18/19)
3FGs	2, vs. Villanova (11/13/19)
3FGA	3, vs. Stetson (11/18/19)
FTs	6, at Minnesota (12/15/19)
FTA	
Off. Reb	4, at Minnesota (12/15/19)
Def. Reb	5, vs. SEMO (12/17/19)



CAR	EER	ST	ATIS	STIC	S																				
								3-F	Point		F	-Throv	v		Rebo	unds									
Year	GP	GS	Min	Avg	FG	FGA	Pct	FG	FGA	Pct	FT	FTA	Pct	Off	Def	Tot	Avg	PF	F0	Ast	T0	Blk	Stl	Pts	Avg
2019-20	17	0	279	16.4	39	78	.500	3	17	.176	35	50	.700	14	47	61	3.6	33	0	10	12	18	8	116	6.8
TOTAL	17	0	279	16.4	39	78	.500	3	17	.176	35	50	.700	14	47	61	3.6	33	0	10	12	18	8	116	6.8
BIG 1	CEN	$C^{A}$	DEE	D G	ΤΔΤ	ISTI	cs																		
	BIG TEN CAREER STATISTICS																								
	EIN		INEL	.n J	IAI	1011		3-F	Point		F	-Throv	v		Rebo	unds									
Year	GP	GS	Min	Avg	FG	FGA	Pct	3-F FG	Point FGA	Pct	FT	-Throv FTA	v Pct	Off	Rebo Def	unds Tot	Avg	PF	F0	Ast	то	Blk	Stl	Pts	Avg
<b>Year</b> 2019-20										<b>Pct</b> .200			_	<b>Off</b> 7		_	<b>Avg</b> 2.8	<b>PF</b> 14	<b>FO</b>	<b>Ast</b>	<b>TO</b>	<b>Blk</b> 5	<b>Stl</b>	<b>Pts</b> 36	<b>Avg</b> 6.0