ENN STATE 🍘 BASEBAL 5 College World Series Appearances 19 NCAA Tournament Appearances 1 Big Ten Championship

2019 GAME NOTES/#28-29

PENNSTATEBASEBALL/@PENNSTATEBASE/GOPSUSPORTS.COM

		SCHEDULE/	DCCIII TC	
		-		•
		16-11 OVERALL/	1-7 BIG TEN	
DATE	_			TV/CTD
DATE		OPPONENT	TIME/RES.	TV/STR.
FEBF	RUA	RY (6-0)		
Fri.	15	vs. Monmouth ¹	W, 1-0	W1
Sat.	16	vs. Monmouth ¹	W, 7-0	W2
Sun.	17	vs. Monmouth ¹	W, 6-4	W3
Sat.	23	vs. Fairfield ¹	Canceled	-
Sun.	24	vs. Fairfield ¹	W, 5-4 (11)	W4
		vs. Fairfield ¹	W, 6-5	W5
Mon.	25	vs. Fairfield ¹	W. 4-2	W6
I*I0∏.	20	vs. Fairneiu	VV, 4-Z	000
MAR	CH ((8-8)		
Fri.	1	vs. No. 21 Duke ²	L, 0-14	L1
Sat.	2	vs. No. 21 Duke ²	W, 8-7	W1
Sun.	3	vs. No. 21 Duke ²	L, 2-9	L1
Fri.	8	at UCF	W, 5-2	W1
Sat.	9	at UCF	L, 3-5	L1
Sun.	10	at UCF	W, 11-5	W1
Tue.	12	at Pittsburgh	W, 7-3	W2
FRI.	15	UMASS LOWELL	W, 3-1	W3
SAT.	16	UMASS LOWELL	W, 7-6	W4
		UMASS LOWELL	CANCELED	-
C1111				
SUN.	17	UMASS LOWELL	W, 3-2 (10)	W5
SAT.	23	MINNESOTA *	L, 1-5	L1
SUN.	24	MINNESOTA *	L, 5-7	L2
		MINNESOTA *	L, 6-8	L3
TUE.	26	BINGHAMTON		W1
-			W, 5-3	
Fri.	29	at Purdue *	L, O-1	L1
Sun.	31	at Purdue *	L, 1-2 (10)	L2
		at Purdue *	Canceled	
400				
APRI				
TUE.	2	BUCKNELL	W, 9-3	W1
WED.	3	ST. BONAVENTURE	L, 6-18	L1
Fri.	5	at Indiana *	W, 3-0	W1
			VV, J U	
Sat.	6	at Indiana *	L, 3-5	L1
Sun.	7	at Indiana *	L, 2-3	L2
TUE.	9	YOUNGSTOWN STATE	6:30 P.M.	
WED.	10	PITTSBURGH	6:30 P.M.	
FRI.	12	NEBRASKA *	6:30 P.M.	
SAT.	13	NEBRASKA *	6 P.M.	
SUN.	14	NEBRASKA *	NOON	
WED.	17	WEST VIRGINIA	6:30 P.M.	
Fri.	19	at Illinois *	8:30 p.m.	BTN
				DIN
Sat.	20	at Illinois *	4 p.m.	
Sun.	21	at Illinois *	2 p.m.	
Tue.	23	at West Virginia	7 p.m.	
WED.	24	LAFAYETTE	6:30 P.M.	
	26	MARYLAND *	6:30 P.M.	
SAT.	27	MARYLAND *	2 P.M.	
SUN.	28	MARYLAND *	1 P.M.	
ΜΑΥ	10-1	าง		
			C.70 D.M	
FRI.	3	RUTGERS *	6:30 P.M.	
SAT.	4	RUTGERS *	2 P.M.	
SUN.	5	RUTGERS *	1 P.M.	
WED.		TOWSON	6:30 P.M.	
Fri.	10			
		at Ohio State *	6:35 p.m.	
Sat.	11	at Ohio State *	3:05 p.m.	
Sun.	12	at Ohio State *	1:05 p.m.	
TUE.	14	MOUNT ST. MARY'S	6:30 P.M.	
THUR		ARIZONA	6:30 P.M.	
FRI.	17	ARIZONA	6:30 P.M.	
SAT.	18	ARIZONA	2 P.M.	
WedSu	n.22-26	Big Ten Tournamer	nt ³ TBD	

All times Eastern and subject to change

HOME GAMES | * Big Ten game

- 1 USA Baseball National Training Center Cary, N.C. 2 - IMG Academy - Bradenton, Fla.
 - 3 TD Ameritrade Park Omaha, Neb

PENN STATE (16-11, 1-7 B1G) VS. YOUNGSTOWN STATE (7-24, 4-8 HL)

VS. PITTSBURGH (8-22, 2-13 ACC) Tuesday, Apr. 9 - 6:30 p.m. Wednesday, Apr. 10 - 6:30 p.m.



UNIVERSITY PARK, PA. MEDLAR FIELD AT LUBRANO PARK (5.406)

CO	MPAF	RISON		ESSENTIAL	5
	PSU	YSU	PITT	Live Video:	BTN P
Overall	16-11	7-24	8-22	Live Audio:	SUsports.co
Conference	1-7	4-8	2-13	Live Stats:	SUsports.co
				TV:	N
Avg.	.236	.214	.245	Radio: State College's ESI	PN Radio 14
ОВР	.338	.322	.369		
Runs	119	108	137	Series History:	enn State,
Hits	208	215	245	Last Game: Penn S	
2B	38	38	49	Streak:	١
3B	7	3	9		
HR	15	13	18	Series History:	enn State,
RBI	107	93	119	Last Game: Penn S	State, 6-1, 20
SB-ATT	29-45	60-74	19-29	Streak:	\
Errors	44	45	52	Tuesday Probables	
Fielding Pct.	.956	.959	.954	YSU RHP John Snyder ()-2, 15.12 EF
-				PSU LHP Tyler Shingledecker	(1-1, 4.12 EF
ERA	3.75	7.91	5.56	,,,,,,,,,,,,,,,,,,,,,,,,,,,,,,,,,,,,,,,	• •
к	278	179	278	Wednesday Probables	
BB	109	171	138	PITT	T
Орр ВА	.221	.314	.285	PSU	

STORYLINES

Up to Bat

Penn State opens a six-game homestand with a pair of midweek contests, hosting regional foes Youngstown State Tuesday and Pittsburgh Wednesday at Medlar Field at Lubrano Park. First pitch for both games is set for 6:30 p.m.

Biasi Named Big Ten Pitcher of the Week

- Dante Biasi was named the Big Ten Pitcher of the Week Monday after a leading the Nittany Lions to shutout win over Indiana this past Friday.
- Biasi struck out nine and allowed just two hits and a walk in 6.1 innings against the Hoosiers, the nation's top home run hitting team, earning his second combined shutout of the season. It was his seventh effort in eight starts on the year in which he allowed one or less earned run, and his fourth in which he struck out nine or more batters.
- The shutout win was Penn State's first in a Big Ten game since defeating Maryland, 2-0, on April 30, 2016, and first shutout win over Indiana since April 30, 2006
- Biasi leads the Big Ten and ranks 17th in the nation with 66 strikeouts for the season, and also leads the conference and ranks 23rd in the nation with a miniscule 5.24 hits allowed per nine innings. He boasts a 1.75 ERA for the season that ranks seventh in the conference, and he's been even better in conference play with a 0.49 FRA and 27 strikeouts in three starts and 181 innings pitched
- Biasi is Penn State's first Big Ten Pitcher of the Week since Steven Hill earned the honor on April 23, 2012 following a no-hitter against lowa

Shingledecker Set for First Career Start

- Penn State freshman LHP Tyler Shingledecker will make his first career start Tuesday against Youngstown State
- Shingledecker is second on the team in appearances with 11 and is 1-1 with a save and 4.12 ERA. He has also struck out 26 batters in 19.2 innings pitched.
- Shingledecker's .167 opponent batting average is the lowest on the amongst pitchers with double-digit innings pitched.

Mellott Leads the 'Pen

- Sophomore Mason Mellott has emerged as Penn State's relief ace. He is 4-1 and has four saves, factoring in on eight of Penn State's 16 wins.
 - Mellott leads the team with a 1.18 ERA that leads the Big Ten and ranks 11th in the NCAA.
 - Mellott is third on the team in innings pitched with 38.0 and leads the team with 12 appearances.
- Mellott's four saves this season match his season total from 2018.
- Mellott's four wins rank fourth in the Big Ten. They are the most by a Penn State reliever since Nick Distasio and Dakota Forsyth both won four games each in 2017.
- In part by virtue of Penn State matching last season's win total, Mellott's four wins are the most by a Penn State pitcher since Sal Biasi won five games in 2017.
- Mellott's save at Indiana was the eighth of his career, moving him up to a three-way tie for seventh in program history with Kevin Damiano (2000-03) and Josh Palm (2002-05). Next on the list is Jeff Emerlich with 9 (1993-96)

See Record Watch on Page 7

NUMERICAL ROSTER

	NUMERICAL ROSTER							ALPHABETICAL	
No.	Name	Pos.	B/T	Yr.	Ht.	Wt.	Hometown/High School/Last College	3	Cole Bartels
2	Conlin Hughes	IF	R/R	Sr.	5-10	185	Holly Springs, N.C. / Holly Springs	38	Dante Biasi
3	Cole Bartels	RHP	R/R	R-So.	6-3	195	Belmont, Mass. / Belmont		
4	Connor Klemann	IF	Ŕ/R	R-Jr.	5-10	185	Roversford, Pa. / Spring-Ford	13	Jordan Bowersox
5	Tommy Gibson	IF	R/R	So.	5-10	175	Williamstown, N.J. / Williamstown	44	Bailey Dees
6	Ralph Gambino	RHP	R/R	R-Fr.	5-10	185	Freehold, N.J. / Freehold Township	34	Ryan Ford
7	Isaiah Payton	IF	R/R	Fr.	6-1	195	Newark, Del. / The Episcopal Academy	49	Jared Freilich
9	Parker Hendershot	IF	R/R	So.	6-2	210	Barton, N.Y. / Tioga Central	28	Hutch Gagnon
10	Brendan Mullins	RHP	R/R	Fr.	6-4	180	Myrtle Beach, S.C. / Toms River North		0
11	Ryan Sloniger	C/IF	L/R	Sr.	5-11	200	Punxsutawney, Pa. / Punxsutawney Area	6	Ralph Gambino
12	Eric Mock	RHP	R/R	R-Jr.	6-2	220	Shillington, Pa. / Governor Mifflin	31	Dylan Gargas
13	Jordan Bowersox	OF	R/R	Sr.	5-10	180	Winter Springs, Fla. / Winter Springs	5	Tommy Gibson
14	Mac Hippenhammer	OF	S/R	So.	5-11	177	Fort Wayne, Ind. / R. Nelson Snider	24	Joe Gunn
15	Austin Riggins	OF	R/R	Sr.	6-0	180	Greer, S.C. / Riverside		
17	Curtis Robison	OF/IF	L/L	So.	6-2	225	Dillsburg, Pa. / Northern York	9	Parker Hendershot
18 20	Mason Mellott Mason Nadeau	RHP OF	R/R	So.	6-0 5-10	190 175	State College, Pa. / State College Area	14	Mac Hippenhammer
20 21	Jeff Taylor	LHP	L/R L/L	Jr. So.	5-10 6-2	1/5	Lansdale, Pa. / North Penn Lancaster, Pa. / Penn Manor	41	Blake Hodgens
22	Derek Orndorff	UTIL	R/R	30. So.	6-2 6-0	200	Mill Run, Pa. / Connellsville Area	40	Gavin Homer
23	Kris Kremer	IF	R/R	30. So.	5-10	166	Hin Kull, Pa. / Contensione Area Hershey, Pa. / Hershey	2	Conlin Hughes
24	Joe Gunn	OF	L/L	Jr.	5-11		New Castle, Pa. / Union Area / St. Johns River State		0
25	Conor Larkin	RHP	R/R	So.	6-1	215	Royersford, Pa. / Spring-Ford Area	4	Connor Klemann
27	Shea Sbranti	C/IF	L/R	Sr.	6-0	210	Oakley, Calif. / Freedom / San Joaquin Delta	23	Kris Kremer
28	Hutch Gagnon	LHP	L/L	Fr.	6-2	200	Downingtown, Pa. / Downingtown East	25	Conor Larkin
31	Dylan Gargas	RHP	R/R	So.	6-5		San Diego, Calif. / Canyon Crest Academy / Grossmont College	18	Mason Mellott
33	Justin Williams	IF	R/R	Fr.	6-2	200	Mechanicsburg, Pa. / Cumberland Valley	37	Steven Miller
34	Ryan Ford	IF	L/R	Fr.	6-2	190	Freehold, N.J. / Freehold Township		
36	Tyler Shingledecker	LHP	R/L	Fr.	6-3	175	Huntersville, N.C. / Hough	12	Eric Mock
37	Steven Miller	RHP	R/R	Fr.	6-1	185	Pittsburgh, Pa. / North Hills	10	Brendan Mullins
38	Dante Biasi	LHP	L/L	R-So.	6-0	205	Hazle Township, Pa. / Hazleton Area	20	Mason Nadeau
39	Jacob Padilla	C/IF	R/R	Jr.	5-11	223	Wylie, Texas / Wylie East / Murray State College	22	Derek Orndorff
40	Gavin Homer	IF	R/R	Jr.	5-9	180	Battle Creek, Mich. / Lakeview / Kellogg C.C.		
41	Blake Hodgens	LHP	L/L	Sr.	6-1	190	Tampa, Fla. / Gaither	39	Jacob Padilla
42	Kyle Virbitsky	RHP	R/R	So.	6-6	235	Media, Pa. / Episcopal Academy	7	Isaiah Payton
44	Bailey Dees	RHP	R/R	So.	6-7	240	Charlotte, N.C. / Hough	15	Austin Riggins
49	Jared Freilich	RHP	R/R	R-So.	6-6	235	Worcester, Mass. / Williston Northhampton / Polk State College	17	Curtis Robison
6 I	/ Ch-ff							27	Shea Sbranti
Loach	es/ Staff	Lload C	1.				Sinth Cases (Mismi [Els] 1004)	2/	

16 Rob Cooper 45 Josh Newman 1 Andre Butler 26 Dallas Burke Austin Urban Jason Bradford Sean Moore Ben Kmetz

Dante **Biasi**

Jared Freilich

Hutch Gagnon

Connor Klemann

Dylan Gargas

Kris Kremer

Mason Mellott

Mason Nadeau

Curtis Robison

Shea **Sbranti**

Ryan Sloniger

38

49 28

31

4

37

18

20

17

28

11

2

Head Coach Assistant Coach, Pitching Assistant Coach, Hitting Volunteer Assistant Coach Student Assistant Coach Performance Enhancement Coach Director of Operations/Player Development Athletic Trainer

bee-AH-zee

FRY-lick

GAG-nun

GAR-gus KLEE-mun

Cramer

MEL-lot

Nay-doh

ROB-i-son

Seh-branti

SLON-i-gur

Sixth Season (Miami [Fla.], 1994) Second Season (Ohio State, 2004) Fourth Season (Eastern, 2012) First Season (Missouri Southern State, 2013) First Season (Penn State, 2021) Third Season (Auburn, 2002) First Season (Iowa, 2015) Second Season (Northern Arizona, 2015)

Tyler Shingledecker 36 11 **Ryan Sloniger** Jeff Taylor 21 42 Kyle Virbitsky 33 Justin Williams

ROSTER BREAKDOWN BY STATE/PROVINCES

California -2	New Jersey - 3
Delaware - 1	New York - 1
Florida - 2	North Carolina - 3
Michigan - 1	Texas-1
Indiana -1	Pennsylvania - 16
Massachusetts - 2	South Carolina - 2

ROSTER BREAKDOWN BY POSITION

Catchers - 3	Utility - 1
Infielders - 11	Left-Handed Pitchers - 5
Outfielders - 6	Right-Handed Pitchers -11

ROSTER		KDOWN	DV (
KUSIEK	DKEA	NDOMU	DI U	LLASS

PRONUNCIATION GUIDE

Freshmen - 8 Sophomores - 15 Juniors - 6 Seniors - 6

. University Park, Pa.
Blue and White
Big Ten
Nittany Lions
Eric J. Barron
Sandy Barbour

TEAM INFORMATION

2018 Record	15-34
2018 Big Ten Record/Finish	3-21/13th
Postseason	None
Letterwinners Returning/Lost	
Starting Batters Returning/Lost	7/2
Starting Pitchers Returning/Lost	
Newcomers	
All-Time Record (Years)	. 2039-1470-21 (131)
All-Time Big Ten Record (Years)	710 /1/ (20)
All-Time big territecolu (Tears)	
NCAA Tournament Appearances	
S ()	
NCAA Tournament Appearances	
NCAA Tournament Appearances NCAA Tournament Record	
NCAA Tournament Appearances NCAA Tournament Record NCAA Super Regional Appearances	

BASEBALL STAFF

Head Coach	Rob Cooper
PSU Record (Years)	
Career Record (Years)	
Assistant Coaches	Josh Newman (Pitching)
	Andre Butler (Hitting/Outfield)
Volunteer Asst. Coach	Dallas Burke (Hitting/Catchers)
Student Asst. Coach	Austin Urban (Pitching)
Director of Operations	Sean Moore
Performance Enhancement	Jason Bradford
Athletic Trainer	Ben Kmetz

STADIUM INFORMATION

Home Stadium	. Medlar Field at Lubrano Park
First Season	
All-Time Record	
Capacity	
Dimensions	
Press Box Phone	(814) 441-9145

MEDIA RELATIONS INFORMATION

Baseball Contact	Mark Brumbaugh
Office Phone	
Cell Phone	
Fax	
Email	mgb28@psu.edu
Website	GoPSUsports.com
Twitter, Instagram	@PennStateBASE
Facebook Page fac	ebook.com/pennstatebaseball

BIG TE	N STZ	ANDI	NGS (as	of Ap	or. 7)
	B1G	%	Overall	%	Stk
Michigan	4-1	.800	22-8	.733	W2
Nebraska	7-2	.778	17-9	.654	W4
Indiana	7-2	.778	19-12	.613	W2
Minnesota	6-3	.667	13-16	.448	L2
Northwestern	4-2	.667	14-14	.500	W3
lowa	5-4	.556	18-12	.600	L1
Purdue	4-4	.500	10-20	.333	L4
Maryland	3-3	.500	15-15	.500	W1
Ohio State	2-4	.333	16-16	.500	8 L5
Rutgers	2-4	.333	9-19	.321	W1
Illinois	1-5	.167	20-10	.667	L1
PENN STATE	1-7	.125	16-11	.593	L2
Michigan State	0-5	.000	7-22	.241	W1
Top eight teams q	ualify for	Big Ten	Tournament		

First Varsity Sport

Baseball was Penn State's first varsity sport, playing its first games in 1875.

Five College World Series Appearances

Penn State has made five trips to the College World Series, placing as high as second in 1957. The Nittany Lions reached the CWS in 1952, 1957, 1959, 1963 and 1973. Penn State has reached the NCAA Tournament 19 times.

1996 Big Ten Champions

The 2016 season marked the 20th anniversary of Penn State's first Big Ten Championship.

Nittany Lions in Cuba

Penn State participated in a weeklong, fourgame tour of Cuba, Nov. 21-28, 2015. The Nittany Lions went 1-3 in the "Cuba Baseball Friendship Tournament." The Lions played against teams from Cuba's top "professional" league, the National Series, becoming the first United States team to play multiple teams from the league and the first to earn a victory.

The team also participated in lectures about Cuban baseball, Jose Marti and the history of Cuban sports and U.S. relations.

Penn State first played Industriales in Havana's Estadio Latinamericano, falling 2-1. With the game, Penn State became the first NCAA Division I team to compete against a Cuban National Series team, the first U.S. baseball team to play in Cuba since restoration of diplomatic ties with Cuba, the second NCAA team to play in Cuba since restoration of diplomatic ties (Coastal Carolina men's basketball, August 2015) and the fifth NCAA Division I baseball team to compete in postrevolutionary Cuba.

Penn State next played Ciego de Avila, the league's defending champion. Starting pitcher Victor Garcia had pitched for Cuba in the 2009 World Baseball Classic, and the Lions were defeated, 2-0.

Penn State earned the first victory for a United States team at any level over a Cuban National Series team in game three, defeating Mayabeque, 9-3.

Nittany Lions in the Pros

According to Baseball-Almanac.com, 27 Nittany Lions have gone on to play Major League Baseball. A total of 76 have been drafted.

Five Nittany Lions are in Major League organizations. Two 2016 draft picks are entering their fourth pro seasons: Pitcher Jack Anderson is in the Seattle Mariners organization and infielder Jim Haley is in the Tampa Bay Rays organization. A 2017 draft pick, pitcher Sal Biasi, is entering his third season and is with the Milwaukee Brewers organization. Justin Hagenman, who was tabbed by the Los Angeles Dodgers last June, enters his second season, while free agent signee pitcher Taylor Lehman does the same with the Philadelphia Phillies.

PROGRAM NOTES

Did you know?

O.J. McDuffie is mostly known for his stellar career on the gridiron for Penn State and in the NFL, but he also played baseball in 1990. He stole 20 bases (t-3rd, single season-school history) on 21 attempts (96 percent clip), hit .336 and had a .969 fielding percentage. He was drafted by the California Angels in the 41st round of the 1991 MLB June Amateur Draft.

Medlar Field at Lubrano Park

Situated in the shadow of Beaver Stadium, the facility -- completed in June of 2006 -- is arguably one of the premier collegiate stadiums in the country.

The ballpark's signature is the breathtaking view of legendary Mt. Nittany, a local landmark that is near and dear to the heart of every Penn Stater. With the stadium opening to the east, spectators can peer unencumbered down the Nittany Valley for miles and on a clear day Tussey Mountain Ski Resort can be seen from 10 miles away.

Seating capacity for Medlar Field is 5,406 and 20 luxury suites allow area companies to treat clients and friends to an unmatched baseball experience. A party deck along the right field line provides a good place for friends to gather and the picnic pavilion beyond the left field fence is perfect for birthday parties and group outings.

Much like the rest of the park, the dimensions of the playing field are unique as well. A relatively short 325 feet to the left field pole stretches out to the deepest part of the park, the 410 foot nook in left center field. Straightaway center is 399 feet and the 320 foot right field fence is made more daunting with an 18.55 feet high wall, which commemorates the year Penn State was founded.

A 2,500 square foot press box can accommodate traveling and local media and has private broadcast booths for up to three radio teams. A large video scoreboard towers above the left field wall capable of providing up to the minute stats and video replays.

The stadium is named for 1982 Penn State graduate Anthony Lubrano and former Nittany Lion Head Coach Charles "Chuck" Medlar. Lubrano chose to honor Coach Medlar with a generous financial gift toward the realization of the long-discussed project. Coach Medlar served at the helm of the Penn State program for 19 years and guided the Lions to two College World Series appearances.

Team No. 131

Penn State is playing its 131st baseball season in program history.

SERIES NOTES

All-Time vs. Youngstown State

Penn State leads Youngstown State, 7-2, in the overall series. The teams are meeting for the first time since 2016, which was also in University Park. Penn State won the last game played, 6-1. The alltime series dates back to 1988.

Head Coach Dan Bertolini

Dan Bertolini, a Youngstown native, was named the ninth head coach of the Penguins baseball program prior to the 2017 season. Bertolini brought new life to the program in 2017 winning more games that season than in five of the previous six years before. In his second season at the helm, Youngstown State won its first Horizon League Tournament game in four years. Prior to taking the Youngstown State job Bertolini coached at his alma mater, Mercyhurst University. He lead Mercyhurst to two Region III titles in 2012 and 2014. As a player at Mercyhurst, he was a North Central Region Rawlings Gold Glove Winner at shortstop and was also a three-time selection to the GLIAC All-Academic Team.

Scouting Youngstown State

Youngstown State is currently 7-24 and 4-8 in Horizon conference play. The Penguins have won four of their last six games, most recently winning two of thee against conference rival UIC. The Penguins have been very aggressive on the base paths averaging 2.04 stolen bases per game, which is tied for 21st most in the country.

All-Time vs. Pitt

Penn State leads the all-time series against Pitt, 88-45-1 and has won 12 of the last 18 games. The team's are completing their annual home-and-home series, which Penn State holds the upper hand in after 7-3 win at Pitt in March. The Panthers are visiting Medlar Field. at Lubrano Park for the first time since 2017 after last season's game in Happy Valley was canceled due to weather. Pitt is Penn State's second-most frequent opponent with 134 all-time meetings since 1912

Head Coach Mike Bell

Mike Bell is in his inaugural season as head coach of the Panthers. He joined Pitt after a seven-year stint as the associate head coach and pitching coach at Florida State. Since 2005, Bell has helped lead three teams to four College World Series appearances - Tennessee (2005), Oklahoma (2010) and Florida State (2012 & 2017). In 2012, he was named the Perfect Game Assistant Coach of the Year. A lefthanded pitcher and first baseman for the Seminoles, Bell reached the College World Series as a player in both 1994 and 1995. He earned a bachelor's degree in physical education at Florida State. Selected in the 20th round of the 1995 draft by the Montreal Expos, Bell spent six years in the minors, including the final three with the Baltimore Orioles' organization where he reached the Double-A level.

Scouting Pitt

Pittsburgh is 8-22 this season and 2-13 in ACC play. Connor Perry leads the team with a .303 batting average and eight home runs, with the latter figure ranking seventh in the ACC and 44th in the NCAA. Ron Washington, Jr. is batting .301 and among the ACC doubles leaders with 13.

SERIES HISTORY

VS. YOUNG Penn State		STATE	
At Youngst At Penn St At Neutral	own Sta ate Site	te 1-1 6-1 0-0	
Game-By-(3/29/16 4/1/14 4/23/08 4/6/91 4/6/91 4/11/89 4/11/89 3/29/88 3/29/88	Game H H H H A A H H	W, 6-1 W, 15-2 W, 5-4 (13) W, 6-4 L, 0-3 W, 6-5 L, 0-3 W, 4-3 W, 1-0	
VS. PITT Penn State At Pittsbur At Penn St At Neutral N/A	gh ate Site	3	-18-1 6-15 3-2 9-10
Game-By-I 3/12/19 5/8/18 4/18/17 4/4/17 5/11/16 4/29/15 3/17/15 3/27/13 4/11/12 3/21/12 5/11/11 4/13/11 3/24/10 4/9/08 4/5/06 4/6/05 5/12/94 5/12/94 5/12/94 5/12/94 5/12/94 5/12/94 5/12/94 5/14/85 5/14/85 5/14/85 5/14/85 5/11/84 5/15/83 5/3/81 5/3/80	Game (S A A H A A H A A A A A A A A A A A A A	W, L L V, W, W, 6-1 L, L, V, W, V, V, L, L, L, L, L, V, V, V, V, L, L, L, V, V, V, L, L, L, L, L, L, L, L, L, L, L, L, L,	, 7-3 , 1-9 , 2-3 , 3-5 , 3-5 , 5-4 , 3-7 , 5-2 , 2-4 , 3-7 , 5-2 , 2-4 , 3-7 , 5-2 , 5-

L. 2-3

	NATIONAL RANKING							G٩	6 (AS OF	' AI	RI	L	B)										
	BASEBALL AM	ERICA			COLLEGIATE BA	SEBALL	_		D1BASEBALL	.COM			NCBWA				PERFECT GA	ME			USA TODA	Y	
1	. UCLA	23-6	1	1.	UCLA	23-6	3	1.	UCLA	23-6	1	1.	UCLA	23-6	1	1.	UCLA	23-6	1	1.	UCLA	23-6	1
2	2. Stanford	20-5	2	2.	N.C. State	29-4	1	2.	Georgia	27-6	4	2.	Oregon State	23-6-1	4	2.	Georgia	27-6	7	2.	Georgia	27-6	7
2		27-6	6	3.	Stanford	20-5	4	3.	NC State	29-4	3	3.	Georgia	27-6	7	3.	Oregon State	23-6-1	3	3.	Oregon State	23-6-1	6
2		29-4	4	4.	Georgia	27-6	7	4.	Oregon State	23-6-1	6	4.	Stanford	20-5	2	4.	NC State	29-4	5	4.	NC State	29-4	3
5	and the part of the second sec	27-6	5	5.	Oregon St.	23-6-1	6	5.	Stanford	20-5	2	5.	Mississippi State	27-6	9	5.	Mississippi State	27-6	6	5.	Stanford	20-5	2
6		24-8	3	6.	Vanderbilt	24-8	5	6.	Mississippi State	27-6	8	6.	NC State	29-4	5	6.	Stanford	20-5	2	6.	Mississippi State	27-6	8
7	. Oregon State	23-6-1	7	7.	Arkansas	24-8	8	7.	Vanderbilt	24-8	5	7.	Vanderbilt	24-8	3	7.	Vanderbilt	24-8	4	7.	Vanderbilt	24-8	4
8		24-8	12	8.	Louisiana St.	23-10	9	8.	East Carolina	24-7	11	8.	LSU	23-10	11	8.	Louisiana State	23-10	16	8.	Louisiana State	23-10	12
g		21-13	8	9.	Arizona St.	26-4	2	9.	LSU	23-10	13	9.	Arkansas	24-8	10	9.	East Carolina	24-7	13	9.	Arizona State	26-4	5
	0. East Carolina	24-7	13	10.	Mississippi St.	27-6	10	10.	Texas A&M	25-8-1	9	10.	East Carolina	24-7	15	10.	Mississippi	23-10	19	10.	Arkansas	24-8	9
	1. Texas Tech	21-9	11	11.	East Carolina	24-7	12	11.	Ole Miss	23-10	18	10	Texas Tech	21-9	12	11.	Arkansas	24-8	17	10	East Carolina	24-7	16
1	2. Louisiana State	23-10	15	12.	Texas A&M	25-8-1	11	12.	Arkansas	24-8	14	12.	Louisville	24-8	8	12.	Texas Tech	21-9	15	12.	Texas A&M	25-8-1	11
1	3. Arizona State	26-4 25-8-1	10 14	13.	Clemson	24-8 23-5	13 19	13.	Arizona State	26-4 21-13	10	14	Texas A&M Arizona State	25-8-1 26-4	16	13.	Texas A&M	25-8-1 21-13	11 14	13.	Texas Tech	21-9 24-8	14
1	4. Texas A&M	23-10	20		U.C. Santa Barbara U.C. Irvine	23-5 21-5	19 21	14. 15.	Texas Texas	21-15	12 17		Ole Miss	20-4 23-10	ю 19	14.	Texas UC Irvine	21-15	20	14.	Louisville	24-8 23-10	10 18
	5. Mississippi 6. UC Irvine	23-10	20 19	15.	Mississippi	21-5	ZI _	15.	Texas Tech Clemson	21-9 24-8	23		UC Irvine	23-10	21	15. 16.	UC Irvine UC Santa Barbara	21-5 23-5	20	15. 16.	Mississippi Clemson	23-10 24-8	18 19
1	7. Clemson	21-5	21	10.	Bavlor	22-8	22	10.	Georgia Tech	24-0	NR	10.	Clemson	21-5	20	10.	Arizona State	23-5 26-4	8	10.	Texas	24-0	19
1	8. Georgia Tech	22-10	NR	17.	Georgia Tech.	22-10	22	17.	UC Irvine	22-10	20	17.	Texas	24-0	13	17.	Auburn	23-9	10	17.	North Carolina	23-9	13
1	9. UC Santa Barbara	23-5	24	10.		21-9	15	10.	TCU	20-10	20		North Carolina	23-9	13	10.	Clemson	23-9	24	10.	Auburn	23-9	15
	20. Louisville	23-5	17		l ouisville	24-8	16		Louisville	24-8	10		UC Santa Barbara	23-5	24	20.		21-10	NR		UC Irvine	21-5	22
2	1. North Carolina	23-9	9		North Carolina	23-9	17		North Carolina	23-9	16		TCU	20-10	23	20.		23-9	9	20.	UC Santa Barbara	23-5	24
2	2. Auburn	23-9	18		Texas Christian	20-10	25		Auburn	23-9	15		Auburn	23-9	17	22.	Louisville	24-8	12		Georgia Tech	22-10	NR
2	23. Texas Christian	20-10	NR		Auburn	23-9	14		UC Santa Barbara	23-5	NR		Baylor	22-8	26	23.		20-10	25		Texas Christian	20-10	25
2	4. Michigan*	22-8	NR		Florida Atlantic	23-9	30		Baylor	22-8	NR		Georgia Tech	22-10	NR	24.		22-11-1	23		Baylor	22-8	NR
	25. Baylor	22-8	NR	25.	Coastal Carolina	22-11-1	18		Coastal Carolina	22-11-1	19		Michigan*	22-8	29		Connecticut	19-12	21		Coastal Carolina	22-11-1	20
				26.		21-13	26					26.	~	22-11-1	22								
				27.	Michigan*	22-8	_					27.	Florida Atlantic	23-9	NR								
				28.	Central Michigan	23-8	_					28.	Florida	21-13	18								
				29.	Sam Houston St.	20-9	-					29.	Tennessee	23-10	28					Bo	d indicates 2019	oppor	nent
				30.	Southern Mississip	oi20-9	-					30.	Southern Miss	20-9	NR						* indicates Big Te	en tean	n

4

5/3/80

А

Sit Down

- Penn State is averaging 10.3 strikeouts per nine innings to lead the Big Ten and rank 11th in the nation.
 Penn State has struck out nine or more batters in 21
- out of 27 games this season.
 Dante Biasi leads the Big Ten with 66 strikeouts and 12.82 strikeouts per nine innings, which ranks 17th and 21st, respectively, in the categories nationally.
- Biasi and Conor Larkin combined for 17 strikeouts against Minnesota (3/23), marking the most strikeouts in a game for Penn State since at least 2004.

Pitching Prowess

- Penn State ranks among the Big Ten leaders in pitching with a WHIP of 1.27 (3rd) and hits allowed per nine innings rate of 7.32 (3rd Big Ten, 23rd NCAA).
- Penn State's strikeout-to-walk ratio of 2.55 ranks second in the Big Ten, and its 4.04 walks allowed per nine innings ranks fourth.
- PSU's 3.75 ERA ranks fourth in the Big Ten and 49th in the NCAA; and it is an improvement over last season's 5.53 ERA for the year.
- Penn State's three shutouts this season are its most since earning three shutouts in 2016.
- Penn State's bullpen has seen four different pitchers earn seven saves, led by Mason Mellott (4) and Kyle Virbitsky (2).

Milestones

- Head coach Rob Cooper is one wins shy of 400 for his career.
- Senior Ryan Sloniger is one home run shy of 10 for his career.
- Senior Jordan Bowersox tallied his team-best 150th career hit against Minnesota and played in his 150th game in the season finale at Indiana, while Sloniger is three games shy of reaching the same milestone. Fellow senior Conlin Hughes leads the team with 170 games played.
- Sloniger hit his 25th career double at Indiana, while Bowersox (24) is one double away from reaching the same.
- Sophomore Dante Biasi surpassed 100 career strikeouts with his 12-strikeout effort against Minnesota and now has 117. Of those 117 career strikeouts in 108.2 career innings pitched and 21 starts, 25 of them came in back-to-back starts against UMass Lowell (3/15) and Minnesota (3/23) (13,0 IP).
- Redshirt junior Eric Mock is Penn State's career leader for strikeouts with 122. He surpassed 100 with a six-strikeout effort against No. 21 Duke on Mar. 3.

Good Start

- Penn State's 16-11 start is its best since starting the 2011 season 18-9.
- Six of Penn State's seven conference losses have been by two runs or less, with half of those one-run losses
- Penn State is 6-3 in games decided by one run this season after going 5-13 in one-run games last season.

Low ERAs

- Both Mason Mellott and Dante Biasi currently boast season ERAs that rank among the top 10 all-time at Penn State for a minimum of 25 innings pitched.
- Mellott's 1.18 ERA ranks sixth, while Biasi's 1.75 ranks eighth.
- In the Big Ten, the figures rank first and seventh, respectively. Mellott's ERA also ranks 11th nationally.
 See Record Watch on Page 7

The Train is Chugging

- LHP Dante Biasi leads the Big Ten and is 17th in the NCAA with 66 strikeouts, and his 12.82 strikeouts per nine innings leads the Big Ten and ranks 21st in the country.
- Biasi's 13 strikeouts against UMass Lowell (3/15) were the most strikeouts by a Penn State pitcher since Alan Stidfole stuck out 13 against Northwestern on April 10, 2005.
- Biasi followed that performance with 12 strikeouts against Minnesota, becoming the first Penn State pitcher to strikeout 10 or more batters in back-toback appearances since at least 2004.
- Biasi's 25 strikeouts in consecutive appearances are the most by a Penn State pitcher since at least 2004.
- Biasi has held opponents to one earned run or less in seven out of eight starts this season.

Freshman Bats Spark 4-0 Week

- Ryan Ford and Justin Williams combined to go 9-for-21 with two doubles, a triple and home run in games against Pitt and UMass Lowell. The pair were making their first career starts.
- Williams went 3-for-5 with a two-run double and four total RBIs at Pitt. He hit his first career home run with one on against UMass Lowell (3/16), helping Penn State to a one-run win.
 Ford drove in two of Penn State's three runs,
- Ford drove in two of Penn State's three runs, including the game-winner in the bottom of the 10th Sunday.

HONORS & AWARDS

DANTE BIASI Big Ten Pitcher of the Week (4/8) Big Ten Players to Watch List D1Baseball No. 26 Big Ten Prospect - 2019 Draft

BAILEY DEES

D1Baseball No. 15 Big Ten Prospect - 2020 Draft

PARKER HENDERSHOT

Big Ten Players to Watch List

KRIS KREMER

Collegiate Baseball National Player of the Week (3/4) USA Baseball Golden Spikes Award Performance of the Week Nominee (3/4) Daily Collegian Athlete of the Week (3/6)

CONOR LARKIN

D1Baseball No. 23 Big Ten Prospect - 2020 Draft

RYAN SLONIGER

Big Ten Players to Watch List

		U	лvн	s Rui	N IR	A	L	Α.	-1	1	
#	Player	Gm	Date	Opponent	Pitcher	On	Inn	Out	Ct	Score	Final
1.	Robison	3	Feb 17	vs Monmouth	Houghton, N	* 0	4	0	1-0	3-1	W, 6-4
2.	Homer	4	Feb 24	vs Fairfield	Halpin	0	11	2	0-1	4-4	W, 5-4
3.	Bowersox	6	Feb 25	vs Fairfield	Sansone	2.	1	2	1-1	0-0	W, 4-2
4.	Kremer	8	Mar 02	vs Duke	Jarvis, B	.1	1	2	1-0	1-0	W, 8-7
5.	Kremer	8	Mar 02	vs Duke	Chillari, B.	* 0	6	0	0-0	4-7	W, 8-7
6.	Kremer	8	Mar 02	vs Duke	Davis, H.	.1	7	0	1-0	6-7	W, 8-7
7.	Homer	9	Mar 03	vs Duke	Stinson, C.	* 0	. 1	0	1-0	0-0	L, 2-9
8.	Nadeau	12	Mar 10	at UCF	Holloway, T.	* 0	6	0	1-1	1-2	W, 11-5
9.	Homer	12	Mar 10	at UCF	Hakanson, J.	3	7	2	3-2	4-3	W, 11-5
10.	Bowersox	12	Mar 10	at UCF	Whitehead, J	0	7	2	3-1	8-3	W, 11-5
11.	Sloniger	14	Mar 15	UMass Lowell	Metelski	* 0	7	0	0-0	1-1	W, 3-1
12.	Williams	15	Mar 16	UMass Lowell	Rand	.1	3	0	1-2	0-0	W, 7-6
13.	Sloniger	19	Mar 24	Minnesota	Culliver	.1	6	2	0-0	1-7	L, 6-8
14.	Hughes	25	Apr 05	at Indiana	Bierman	0	7	1	1-2	1-0	W, 3-0
15.	Homer	27	Apr 06	at Indiana	Saalfrank	0	3	1	2-0	1-0	L, 2-3

μομε στη το τογεο

* - leadoff homerun

STARTERS SUMMARY

						Ро	sitior	ı								Batti	ng Or	der			
Player	GS	р	С	1b	2b	3b	SS	lf	cf	rf	of	dh	1st	2nd	3rd	4th	5th	6th	7th	8th	9th
23 Kremer, Kris	27				9			16		2			7		7	5	4	4			
13 Bowersox, Jorda	27								27				1	17	2		6	1			
9 Hendershot, Park	27			23								4			10	15	2				
2 Hughes, Conlin	26						26												8	8	10
40 Homer, Gavin	26				18			7				1	17		1			1		2	5
11 Sloniger, Ryan	22		13	3								6		3		4	9	4	2		
4 Klemann, Connor	17					16						1		1	6	3		5	2		
14 Hippenhammer,	15							1		12		2							4	2	9
39 Padilla, Jacob	14		12									2					3	6	3	2	
33 Williams, Justin	11					11												2	3	4	2
17 Robison, Curtis	10									10								2	4	4	
34 Ford, Ryan	9							1		3		5	2	1	1		1	1	1	2	
44 Dees, Bailey	8	8																			
27 Sbranti, Shea	8		2	1								5		5			1			2	
38 Biasi, Dante	8	8																			
12 Mock, Eric	6	6																			
20 Nadeau, Mason	3							2				1					1	1		1	
3 Bartels, Cole	3	3																			
25 Larkin, Conor	2	2																			
7 Payton, Isaiah	1						1														1

5

MULTIPLES & STREAKS

MULTIPLE HIT GAMES					
	2	3	4	5+	Tot
Hendershot, Parker	8	1	-	-	9
Bowersox, Jordan	5	3	-	-	8
Homer, Gavin	4	1	-	-	5
Kremer, Kris	2	-	2	-	4
Sloniger, Ryan	3	1	-	-	4
Hippenhammer, Mac	2	2	-	-	4
Hughes, Conlin	4	-	-	-	4
Klemann, Connor	2	1	-	-	3
Padilla, Jacob	2	-	-	-	2
Ford, Ryan	1	-	-	-	1
Williams, Justin	-	1	-	-	1
Robison, Curtis	1	-	-	-	1
TEAM	34	10	2	0	46

MULTIPLE RBI GAMES

	2	3	4	5+	To
Kremer, Kris	4	1	-	1	6
Williams, Justin	1	-	1	-	2
Homer, Gavin	1	-	1	-	2
Hughes, Conlin	1	1	-	-	2
Sloniger, Ryan	1	-	-	-	1
Hendershot, Parker	1	-	-	-	1
Robison, Curtis	1	-	-	-	1
Hippenhammer, Mac	1	-	-	-	1
Ford, Ryan	1	-	-	-	1
Bowersox, Jordan	-	1	-	-	1
Klemann, Connor	1	-	-	-	1
TEAM	13	3	2	1	19

HITTING STREAKS

L	.ongest	Current
13 Bowersox, Jordan	8	8
40 Homer, Gavin	7	4
23 Kremer, Kris	7	2
11 Sloniger, Ryan	5	5
14 Hippenhammer, Mac	5	-
34 Ford, Ryan	4	-
9 Hendershot, Parke	4	1
33 Williams, Justin	4	-
2 Hughes, Conlin	3	-
4 Klemann, Connor	3	-
39 Padilla, Jacob	2	2
20 Nadeau, Mason	1	-
27 Sbranti, Shea	1	-
17 Robison, Curtis	1	-
7 Payton, Isaiah	1	1

REACHED BASE STREAKS

	Longest	Curren
23 Kremer, Kris	16	16
39 Padilla, Jacob	13	2
9 Hendershot, Parke	10	2
13 Bowersox, Jordan	8	8
40 Homer, Gavin	7	7
2 Hughes, Conlin	6	4
4 Klemann, Connor	5	-
34 Ford, Ryan	5	-
14 Hippenhammer, Ma	с 5	-
11 Sloniger, Ryan	5	5
33 Williams, Justin	4	-
17 Robison, Curtis	4	-
27 Sbranti, Shea	3	-
20 Nadeau, Mason	2	-
7 Payton, Isaiah	1	1
22 Orndorff, Derek	1	1

Double Duty

- OF Mac Hippenhammer is one of four FBS football players also playing baseball this season, according to a national survey of baseball SIDs.
- At Indiana, Hippenhammer played baseball against a team he previously played football against for the first time, as he played in Penn State football's game at Indiana on Oct. 20, 2018
- Hippenhammer is the only one of the four to play in more than four games, appearing in 12.
- Hippenhammer had one start and caught six passes for 103 yards and a touchdown during the 2018 football season.
- Hippenhammer made his first baseball start of the season against No. 21 Duke (3/3). He led the team with his first-career multi-hit game, tallying a careerhigh three.

 Name
 Team
 BB
 FB
 B/P
 F/P
 FGP

 Mac Hippenhammer
 Penn State
 So.
 R-Fr.
 OF
 12

 Brad Cumbest
 Mississippi St.
 Fr.
 Fr.
 OF
 TE
 3

 Trey Lowe III
 West Virginia
 RFr.
 Fr.
 OF
 QB
 1

 Connor Noland
 Arkansas
 Fr.
 Fr.
 RH
 QB
 4

Wright State Reunion

t

- Twice this season, head coach Rob Cooper faced a former Wright State Raider who is now a head coach.
- Cooper went 3-3 against his former Raiders, going 1-2 against Indiana and 2-1 against UCF.
- Current Indiana head coach Jeff Mercer played for Cooper at Wright State (2008-09) and was the head coach at Wright State from 2016-18.
- Additionally, Indiana pitching coach Justin Parker also played for (2007-08) and coached under (2011-13) Cooper at Wright State.
- Mercer took the Wright State job when Greg Lovelady left to take the same position at UCF following the 2015 season.
- Penn State played UCF in a three-game series on its spring break trip, taking two of three games.
- Lovelady was Cooper's successor following the 2013 season when Cooper took the Penn State job.

Spring Break Success

- The Nittany Lions took two of three at UCF. The Knights entered the series with two wins over ranked opponents and were one of the first four team's left out of last season's NCAA Tournament.
- Penn State snapped a four-game losing streak against nationally-ranked teams against No. 21 Duke earning its first top-25 win since defeating No. 22 Nebraska, 8-7, May 18, 2017.
- Penn State earned its first win over a nationallyranked opponent away from home since defeating No. 19 Purdue, 16-6, April 1, 2012.

Kremer Has A Day

- OF Kris Kremer was named as one of Collegiate Baseball's National Players of the Week and was a nominee for USA Baseball's Golden Spikes Award Performance of the Week after hitting the first three home runs of his career, tying the team record, to lead the Nittany Lions past No. 21 Duke, 8-7, Saturday, Mar. 2.
- Kremer also set career bests going 4-for-4 with six RBIs.
- Kremer was one of 19 honorees by Collegiate Baseball and one of four nominees for the USA Baseball Award. In fan balloting, Kremer finished second for the USA Baseball honor.
- Kremer is the third Nittany Lion to ever hit three home runs in a game, joining Adam Beers (1998) and John Schreiner (1990).
- Kremer's six RBIs were the most by a Nittany Lion in a game since Aaron Novak drove in eight runs at Charleston Southern on March 8, 2015.
- Kremer has a tendency for extra base hits—as a freshman, he had five doubles and one triple to go along with five singles.

Three-Homer Games

- After going six seasons without hitting three or more home runs in a game, Penn State accomplished the feat twice in a span of five games.
- Kris Kremer single-handedly hit three home runs for Penn State against No. 21 Duke (3/2), and then Mason Nadeau, Gavin Homer and Jordan Bowersox each hit home runs at UCF (3/10).
- Prior to Penn State's spring break trip, the last time it totaled three or more home runs in a game was May

MEDLAR FIELD AT LUBRANO PARK

	w	L	GP	%
2007	17	6	23	.739
2008	15	9	24	.625
2009	10	11	21	.476
2010	13	9	22	.591
2011	14	7	21	.667
2012	18	5	23	.783
2013	9	11	20	.450
2014	8	9	17	.471
2015	13	7	20	.650
2016	15	11	26	.577
2017	10	13	23	.435
2018	8	13	21	.381
2019	5	4	0	.000
TOTAL	155	115	270	.595

TOP MEDLAR CROWDS

	Date	Opponent	Result	Total
1.	Apr. 21, 2007	N'western* (DH)	W, 1-0; W, 11-5	3,946
2.	Apr. 19, 2008	Indiana* (DH)	W, 8-1; W, 3-2	3,739
3.	Apr. 24, 2009	Illinois*	L, 3-7	3,279
4.	Apr. 25, 2009	Illinois*	L, 5-11	2,749
5.	Apr. 18, 2008	Indiana*	W, 7-3	2,596
6.	Apr. 20, 2007	Northwestern*	W, 7-6	2,232
7.	May 7, 2016	#10 TCU (DH)	L, 2-6; L, 4-5	2,185
8.	Apr. 22, 2017	Northwestern	L, 4-7	2,074
9.	May 1, 2010	Michigan State*	W, 22-5	2,061
10.	Apr. 5, 2008	#22 Michigan* (DH)	L, 0-1; L, 3-6	2,026

12, 2000 against Illinois. It also totaled four home runs April 1, 2012 at Purdue.

Dominant Start

- Penn State's 13-3 start was its best since 1980.
- Penn State held Monmouth scoreless for 21.1 innings to open the season. The eight hits allowed to Monmouth were Penn State's fewest in a three-game span since at least 2004.
- Penn State earned its first Opening Day shutout since 1977 and first back-to-back season-opening shutouts in program history.
- Overall, the shutout was Penn State's first since April 30, 2016, when it blanked Maryland, 2-0.
- Penn State went undefeated in February for the first time in program history.
- Penn State's 10 wins before playing a home game since winning 12 of 18 games before the 2011 home opener.
- In terms of winning percentage, Penn State's .769 start prior to playing a home game ranks as the best in the current scheduling era. In 1983, Penn State first started playing games in late February/early March, and enjoyed its best road/neutral start in 2000 (13-5; .722).
- Junior college transfer **Jacob Padilla** reached base in his first 12 games as a Nittany Lion.

The Team

- Penn State is carrying the NCAA maximum 35 student-athletes on its roster, which includes 23 returners and 12 newcomers.
- Returning starting position players include: C Ryan Sloniger, C/IF Shea Sbranti, IF Conlin Hughes, IF Parker Hendershot, IF Connor Klemann, OF Jordan Bowersox and OF Curtis Robison.
- LHP Dante Biasi returns to the weekend rotation after starting last season as a redshirt freshman, while RHP Bailey Dees and RHP Eric Mock both made four starts each last season.
- Newcomers include five transfers and seven freshmen.
- Penn State is a sophomore heavy team with 15 student-athletes in their second year of eligibility.

6

RECORD WATCH

TR	TRIPLES (Season)											
1.	6	Kevin Billotte										
2.	5	Sean Deegan										
		Jordan Steranka										

-					
	Kevin Billotte	1995	1.	1903 Cory Wine	2006-09
	Sean Deegan	2011	2.	1193 Phil Bertolotti	1993-96
	Jordan Steranka	2011	3.	1119 Clint Eury	2002-05
	Sean Deegan	2010	4.	1058 Joey DeBernardis	2009-12
	Joe Blackburn	2007	5.	1041 J.J. White	2012-15
	Russ Mushinsky	1990	6.	1015 Chris Netwall 19	998-200
	Michael Campo	2000	7.	914 Ryan Sloniger 20	016-pres
	14 times, most recer	ntly	8.	907 Matt Harter	2001-04
	Jim Haley	2015	9.	871 Todd Stoner	1986-89
	Kris Kremer	2019	10.	634 Jared Sadlowski	1994-97

HIT BY PITCHES

8. 4

2

		THOMES	
1.	40	Michael Campo	1997-2000
2.	25	Scott Gummo	2004-06
		Chris Netwall	1998-2001
4.	22	Jim Haley	2014-16
5.	20	Joey DeBernardis	2009-12
6.	20	James Coates	2013-16
7.	18	Luis Montesinos	2010-13
		Louie Picconi	2007-10
		Aaron Greenfield	2003-06
		Chris Franks	1987-89
	15	Jordan Bowersox	2016-pres.
н		PITCHES (Sease	
1.	16	Scott Gummo	2006
2	14	Michael Campo	1999

	1 D1	PIICHES (SedSOII)	
1.	16	Scott Gummo	2006
2.	14	Michael Campo	1999
		Chris Franks	1984
4.	12	Shea Sbranti	2018
5.	11	Michael Campo	1998
6.	10	Michael Campo	2000
		James Coates	2016
8.	9	Joey DeBernardis	2012
		Michael Milliron	2005
		Jim Haley	2014
	5	Jordan Bowersox	2019
	5	Gavin Homer	2019
	5	Jacob Padilla	2019

STOLEN BASES (Career)

	25	Jordan Bowerso	c 2016-pres.
		Greg Guers	2013-16
		Blake Lynd	2009-11
		Steve Snyder	2010-14
8.	35	Derek Bochna	1992-95
7.	36	Greg Vogel	1973-76
6.	37	Dave Hall	1990-94
5.	39	Kevin Billotte	1995-98
4.	41	Sean Deegan	2009-12
3.	50	Doug Keener	1984-87
2.	57	Michael Campo	1997-2000
1.	62	Zack Smithlin	2000-03

PUTOUTS (Career) 2006-09 1993-96 2002-05 2009-12 2012-15 998-2001 16-pres 2001-04 1986-89

)9 96 95 12 15 01 S. 94 89 97	5 1. 2. 3. 4. 5. 6. 7. 8. 9.	135 116 108 105 99 97 96 91 88 66	Nate Bump Ed Drapcho Mitch Lukevics Bob Fenton Ed Drapcho Pete Yodis Cal Emery T.J. Macy Mike Watson Sal Biasi Dante Biasi	1998 1957 1975 1963 1965 2000 1957 2009 2002 2017 2019
	SA 1. 2. 4. 6. 8.	VES 13 11 7 6 5	(Season) Jack Anderson Drew O'Neil Drew O'Neil Dave Walkling Shawn Fagan Scott Russo Clint Eury Jeff Emerich Mike Watson Clint Eury Josh Palm Ryan Ignas Ryan Ignas Jack Anderson Mason Mellott	2016 2008 2007 2012 1998 2000 2004 1995 2000 2005 2005 2005 2005 2005 2005 2
	SA 1. 2. 3. 4. 5. 6. 7. 9.	25 22 15 11 10 9 8 7	(Career) Jack Anderson Drew O'Neil Clint Eury Shawn Fagan Ryan Ignas Jeff Emerich Kevin Damiano Josh Palm Mason Mellott Dave Walkling Scott Russo	2013-16 2007-08 1997-2000 2009-11 1993-96 2000-03 2002-05 2018-pres. 2011-13 1998-2000
	-	DNIE		Concert

STRIKEOUTS (Season)

2002-03 2018-pres. 2011-13 1998-2000 EARNED RUN AVG. (Season) (Min. 25 IP) 1. 0.72 Rick Sherkel 1971

2.	0.95	Bob Fenton	1961
3.	1.02	Rick Sherkel	1972
4.	1.07	Denny Lingenfelter	1966
5.	1.16	Mitch Lukevics	1975
6.	1.18	Mason Mellott	2019
7.	1.34	Drew O'Neil	2007
		Drew O'Neil Dante Biasi	2007 2019
8.	1.75		
8. 9.	1.75 1.88	Dante Biasi	2019

RECORD WHEN

			RÞ	CC	DRI) N	/:+	EN			
2											
							•••••				
Scor	ring '	10+ r	uns.							1-	0
Scor	ed i	n 1st	innir	າວ າດ						0-	-2
			0								
Inning		inning		-			_	_		_	
DCLL	1	2	3 17	4	5 10	6 16	7 15	8	9 12		Total 110
PSU OPP	19 10	12 6	13 18	7 21	18 9	16 5	15 28	4 11	12 14	3 2	119 124
νrΡ	10	0	10	ZT	J	J	20	П	14	Ζ	124
Recor	rd wh	en tea	am sco	ores:							
Runs	0	1	2	3	4	5	6	7	8	9	10+
N-L	0-2		0-2	3-2	1-0	3-1	2-2	3-0	1-0	1-0	10
		1-2									
	مارید اور	. –									
		en op	•			5	6	7	8	q	1-0
Runs		en op	2	3	ores: 4 2-0	5 2-3	6 1-0	7 1-1	8 0-1	9 0-1	1-0 10+
Runs	0	en op	2	3	4					9 0-1	1-0 10+
Runs W-L Recoi	0 3-0 rd wh	en op 1 1-1 en lea	2 3-1 ding a	3 3-1 after:	4 2-0	2-3	1-0	1-1			1-0 10+
Runs W-L Recoi nn.	0 3-0 r d wh 1	en op 1 1-1 en lea 2	2 3-1 ding a 3	3 3-1 after: 4	4 2-0	2-3 6	1-0 7	1-1 8			1-0 10+
Runs W-L Recoi nn.	0 3-0 r d wh 1	en op 1 1-1 en lea 2	2 3-1 ding a 3	3 3-1 after: 4	4 2-0	2-3 6	1-0	1-1 8			1-0 10+
Runs W-L Recoi nn. W-L	0 3-0 r d wh 1 5-3	en op 1 1-1 en lea 2 6-5	2 3-1 ading a 3 8-3	3 3-1 after 4 7-2	4 2-0 5 10-2	2-3 6	1-0 7	1-1 8			1-0 10+
Runs N-L Recoi nn. N-L Recoi	0 3-0 r d wh 1 5-3	en op 1 1-1 en lea 2	2 3-1 ading a 3 8-3	3 3-1 after 4 7-2	4 2-0 5 10-2	2-3 6	1-0 7	1-1 8			1-0 10+
Runs V-L Recoi nn. V-L Recoi nn.	0 3-0 rd wh 1 5-3 rd wh 1	en op 1 1-1 en lea 2 6-5 en tra 2	2 3-1 ading a 8-3 illing a	3 3-1 after: 4 7-2 after: 4	4 2-0 5 10-2 5	2-3 6 10-2 6	1-0 7 14-0	1-1 8 13-0 8			1-0 10+
Runs V-L Nn. V-L Recoi nn. V-L	0 3-0 rd wh 1 5-3 rd wh 1 2-4	en op 1 1-1 en lea 2 6-5 en tra 2 4-3	2 3-1 ading a 8-3 illing a 3 5-6	3 3-1 after: 4 7-2 after: 4 4-8	4 2-0 5 10-2 5	2-3 6 10-2 6	1-0 7 14-0 7	1-1 8 13-0 8			1-0 10+
Runs W-L Recoi nn. W-L Recoi N-L Recoi	0 3-0 rd wh 1 5-3 rd wh 1 2-4 rd wh	en op 1 1-1 en lea 2 6-5 en tra 2 4-3 en tie	2 3-1 ading a 8-3 illing a 3 5-6 d afte	3 3-1 after: 4 7-2 after: 4 4-8	4 2-0 5 10-2 5 3-7	2-3 6 10-2 6 3-7	1-0 7 14-0 7 0-8	1-1 8 13-0 8 1-9			1-0 10+
Runs W-L Recon nn. W-L Recon NV-L Recon nn.	0 3-0 rd wh 1 5-3 rd wh 1 2-4 rd wh 1	en op 1 1-1 en lea 2 6-5 en tra 2 4-3	2 3-1 ading a 8-3 illing a 3 5-6 d afte 3	3 3-1 after: 4 7-2 after: 4 4-8	4 2-0 5 10-2 5	2-3 6 10-2 6 3-7 6	1-0 7 14-0 7 0-8 7	1-1 8 13-0 8 1-9 8			1-0 10+



ixth Year 1iami (Fla.), 1994	

Head Coach

The 2019 baseball season will be Rob Cooper's sixth as head coach of the Nittany Lion baseball program. Cooper was selected as the 14th head baseball coach in Penn State history on August 9, 2013. Not shy about stating his ultimate goal of returning Penn State to Omaha in June, the Lions have made significant strides under his leadership.

Program highlights under his guidance include four players drafted and five total signed by MLB teams in the last three seasons, ending a three-year drought, and the winningest season since 2012. However, his strong belief in the first part of the term "student-athlete" is perhaps the top reason he has proven to be an excellent fit at Penn State. Even with state-ofthe-art facilities, the chance to take on elite competition and a program history that includes five trips to the College World Series, Cooper cites the value of a Penn State degree as one of the top reasons to play baseball at Penn State.

In 2018, Justin Hagenman joined Sal Biasi, Jim Haley and Jack Anderson as recent Nittany Lion draft selections, while fellow pitcher and Cooper's first Penn State signee, Taylor Lehman, signed as a free agent with the Phillies. Hagenman was selected by the Dodgers in the 23rd round with the 704th overall pick, becoming the third Penn State pitcher to be drafted in the past three years, joining Royals' 2017 selection Biasi (11th round) and Mariners' 2016 selection Anderson (23rd round). Before Anderson's selection in 2016, just one Penn State pitcher had been taken in the previous six years (Joe Kurrasch, 2012, 8th round, Giants). Biasi was also the highest Nittany Lion pick overall in five years. A member of Cooper's first full recruiting class, Biasi led Penn State during the 2017 season, earning All-Big Ten second team honors following a career year with 88 strikeouts - the most by a Nittany Lion pitcher since 2009 and tied for the ninth-most in a single season at Penn State.

Hagenman is the 11th player to be drafted during Cooper's career as a head coach and the fourth in his tenure at Penn State. During a successful nine-year stint as the head coach at Wright State, seven of the players were drafted, including eventual Major Leaguer Joe Smith, and 12 more signed professional free agent contracts. Haley played all three seasons at Penn State under Cooper, while Anderson dramatically improved over his final three seasons to become Penn State's all-time leader in appearances and saves.

Penn State baseball's trip to Cuba prior to the 2016 season is perhaps the best example of Cooper's commitment to the first part of the "student-athlete" term. The Nittany Lions attended academic lectures and toured Havana, becoming the first NCAA Division I team to compete against a Cuban National Series team, the first U.S. team at any level to defeat a Cuban National Series team, the first U.S. baseball team to play in Cuba since restoration of diplomatic ties with Cuba, the second NCAA team to play in Cuba since restoration of diplomatic ties (Coastal Carolina men's basketball, August 2015) and the fifth NCAA Division I baseball team to compete in post-revolutionary Cuba. The harmony between academics and athletics was on full display, as multiple Penn State professors and a group of journalism students also joined the travel party.

The rare, once-in-a-lifetime experience helped bring a young Penn State team together, and the Lions went on to earn their first winning record (overall and conference) since 2012. The starting lineup included at least three freshmen in all but six games and five to six freshmen in 19 games, and took on nine eventual NCAA Tournament teams, including a threegame series at home against College World Series participant TCU. The Lions' 28 wins were a 10-win improvement over the previous season, and its 12 Big Ten wins doubled the 2015 total The season ended with a 12-inning, walk-off victory. Haley and Anderson were the first drafted out of Penn State since 2012. and Anderson and senior outfielder Greg Guers became the program's first All-Big Ten picks also since 2012. Hagenman became Penn State's first Louisville Slugger Freshman All-American since 1997.

In his five seasons at Penn State, Cooper's student-athletes have earned Academic All-Big Ten honors 49 times, including

Anderson, who in 2016 became the first Nittany Lion in six years to be named to the CoSIDA Academic All-District team. As a military history buff, Cooper's speeches to the team often include historical references. arranged to He even have the team visit the headquarters of the Navy

SEAL Team VI headquarters and speak with a pair of Navy SEALs - one a Penn State alum - during a travel day on the team's 2015 spring break trip.

The Lions started making gains during his second season in Happy Valley in 2015. Penn State totaled 18 wins against a schedule ranking in the bottom third nationally during his inaugural campaign in 2014, but rose to the challenge the following season, matching the previous season's 18 wins despite playing a schedule that ranked in the upper third in difficulty and involved 10 games against Top 25 opponents. The Nittany Lions rallied from a 7-0 deficit against No. 21 Indiana for their first win over a ranked opponent in three seasons and gave eighth-ranked Illinois its biggest scare during its record winning streak, battling for 15 innings. Penn State ultimately won one more conference game than the year before, despite the Big Ten enjoying arguably its most competitive season to date with a league-record five teams earning NCAA Tournament bids.

Shortly after Cooper accepted the PSU head coaching position in 2014, the California native traveled to Taichung. Taiwan to serve as the head coach of USA Baseball's 18U National Team at the IBAF U18 World Cup. Cooper steered Team USA to an 8-1 record in World Cup play, including seven consecutive victories to win the gold medal.

Not long after the triumph in Taiwan, Cooper received one of the highest honors bestowed in the profession, as he was announced as the Rod Dedeaux USA Baseball Coach of the Year. With the honor, Cooper became just the 16th individual in the award's history to receive the accolade, joining the likes of Scott Brosius, Davey Johnson and Tommy Lasorda.

Cooper was also a member of the coaching staff for the 2007 and 2009 USA College National teams. The 2007 team earned a silver medal at the Pan Am Games in Rio de Janeiro, Brazil. Fourteen of the 20 players on the 2007 team reached the Major Leagues, including 2013 All-Star Pedro Alvarez. Fourteen of the 22 members of the 2009 team also reached the Major Leagues, including 2015 All-Stars Gerrit Cole and Yasmani Grandall.

Cooper brought an accomplished resume to Penn State that included three NCAA Tournament appearances as a head coach at Wright State and five more at various stops as an assistant coach, including two trips to the College World Series with Miami (Florida). Cooper was twice named the Horizon League Coach of the Year and guided Wright State to three league tournament championships and two regular-season championships after the team suffered six losing seasons in the seven years before his arrival.

Cooper methodically built Wright State into a perennial contender in the Horizon League with seven 30-win seasons, two Horizon League regular-season titles, three Horizon League Tournament crowns and six Horizon League Championship game appearances. In nine seasons starting in 2005, Cooper accumulated a 286-230 record, including a pair of wins over No. 1-ranked opponents Virginia (3/5/10) and Georgia (3/24/09). He was named the Horizon League Coach of the Year in 2010 and 2011.

Cooper guided 47 players to all-conference accolades and 18 to all-newcomer honors. He also produced five Horizon League Players of the Year, one Pitcher of the Year, three Relief Pitchers of the Year and two Newcomers of the Year.

The 2011 season saw Cooper record his 200th coaching victory and earn the Horizon League Coach of the Year award

THE COOPER FILE

B.A. Miami University In Sixth Season as Penn State's Head Coach In 13th Season as a Head Coach at the Collegiate Level Three NCAA Tournament Appearances Four Horizon League Championships One Gold Medal with USA Baseball Rod Dedeaux USA Baseball Coach of the Year

School	Year	Overall	Win%	Conference	Win%
Wright State	2005	26-33	.441	11-9 Horizon	.550
Wright State	2006	32-27	.593	17-13 Horizon	.567
Wright State	2007	36-22	.621	21-9 Horizon	.700
Wright State	2008	30-23	.566	16-6 Horizon	.727
Wright State	2009	33-30	.524	14-12 Horizon	.538
Wright State	2010	31-25	.554	17-6 Horizon	.739
Wright State	2011	36-19	.655	16-7 Horizon	.696
Wright State	2012	37-21	.638	20-10 Horizon	.667
Wright State	2013	25-30	.455	9-12 Horizon	.429
Penn State	2014	18-32	.360	5-18 Big Ten	.217
Penn State	2015	18-30	.375	6-16 Big Ten	.273
Penn State	2016	28-27	.599	12-12 Big Ten	.500
Penn State	2017	18-37	.327	4-20 Big Ten	.167
Penn State	2018	15-34	.306	3-21 BigTen	.125
Penn State	2019	16-11	.593	1-7 Big Ten	.000
Penn State	5 Seasons	113-171	.398	31-94 Big Ten	.248
Career	14 Seasons	399-401	.499	172-178	.491

for the second consecutive year. The Raiders won their secondstraight Horizon League regular season title with a 16-7 record, claimed the league tournament crown by winning threestraight games and advanced to the NCAA Regionals in College Station, Texas. In 2010, the Raiders won the Horizon League regular-season title with a mark of 17-6, the first regular-season conference crown for the program since the 1997 squad won the Midwestern Collegiate Conference title. The 2009 Wright State Raiders compiled a 33-30 overall record and returned to the NCAA Tournament following a Horizon League Tournament championship.

At season's end in 2008, Cooper watched as a school and Horizon League-record three players were drafted during the 2008 Major League Baseball First Year Player Draft. In 2007, Wright State enjoyed one of the most prolific offensive seasons in school history as it broke three career records and 11 singleseason school records. Ross Oeder, a former assistant coach on Cooper's staff, was named the Horizon League Player of the Year and garnered second-team All-America Honors. The 2006 edition of the Raiders set six school records and posted the most season wins in five years. Cooper's squad defeated nationallyranked TCU on the road, topped national-powerhouse Notre Dame in South Bend and was on the brink of an upset against eventual National Champion Oregon State in the NCAA Corvallis Regional.

Before arriving at Wright State, Cooper served as the hitting coach, recruiting coordinator and bench coach at Oral Roberts University. A perennial power of the Mid-Continent Conference (now Summit League), ORU advanced to the finals of the NCAA Austin Regional in 2004, beating TCU twice before falling to Texas, 7-3 and 7-5. The Golden Eagles finished with an overall mark of 50-11 in 2004 and had five players selected in the Major League Baseball draft, two honored as All-Americans by the ABCA and three named All-Americans by the College Baseball Insiders website.

Cooper began his coaching career at national power Miami, spending two seasons (1994-95) as a student/graduate assistant on the Hurricanes' staff. While at Miami, Cooper helped the Hurricanes to College World Series berths in 1994 and 1995. Cooper spent the 1996 season as an assistant and team academic coordinator at Wake Forest, then moved on to Tulane for the next two seasons, serving as the Green Wave's hitting coach. In 1997, the Green Wave won the Conference USA regular-season crown, and in 1998, they advanced to the NCAA Tournament. Cooper left Tulane following the 1998 season and returned to Sacramento City College, where he starred in the early 1990's before lettering at Miami in 1993.

Along with his college coaching experience, Cooper also was an associate scout for the Los Angeles Dodgers from 1990-92 and has been selected to four coaching stints with USA Baseball in 2000, 2007, 2009 and 2013.

Cooper earned his bachelor's degree in psychology from Miami in 1994 and a master's in sports sciences/administration from Miami in 1996. He is married to his wife, Maureen, and has two sons, Jake and Tyson.

8

STARTING PITCHERS

5	Jante BIASI	IF H R E K B
	Hazle Township, Pa. Hazleton Area Communications Arts & Sciences	
	R-So. • LHP • L/L • 6-0 • 205	
ERA W-L G/GS CG	AREER VS. PITT SV IP H R ER BB K B/avg	Da
	Has not appeared	Da Fe Fe Ma

SEASON NOTES

vs. Monmouth (2/15): Threw five shutout innings, allowing three hits and two walks with four strikeouts in a no-decision ... Combined with Mason Mellott (4.0 IP) for a shutout. vs. Fairfield (2/24): Allowed one run on two hits and three walks with six strikeouts in 5.1 innings in a no-decision. vs. No. 21 Duke (3/1): Struck out seven over 4.2 innings. at UCF (3/1): Struck out nine and allowed two runs (one earned) on two hits and three walks over six innings... Earned first win over the season. UMass Lowell (3/12): Struck out a career-high 13 over 7.0 innings, allowing three hits to earn the win ... Most strikeouts by a Penn State pitcher since Alan Stidfole stuck out 13 against Northwestern on April 10, 2005. Minnesota (3/23): Struck out 12 in 6.0 innings, not allowing an earned run and yielding just three hits and a walk ... First Penn State pitcher to strikeout 10 or more batters in back-to-back appearances since at least 2004. ... 25 strikeouts in consecutive appearances are the most by a Penn State pitcher since at least 2004. at Purdue (3/29): Held the Boilermakers to one run and struck out six.

SEASON BESTS	CAREER BESTS
UMass Lowell, 3/15	IP: 7.0 3x; last UMass Lowell, 3/15
2x; last at UCF, 3/8	H:1
2x; last at Indiana, 4/5 3x: last at Indiana, 4/5	R:03x, last vs. Monmouth, 4/5/19 ER:05x: last at Indiana. 4/5/19
	K: 13
	BB:0at Rutgers, 3/25/18
	DD 0

NOTABLE

Reigning Big Ten Pitcher of the Week.

Has held opponents to one earned run or less in seven out of eight starts this season. Leads the Big Ten with 66 strikeouts.

Drafted by the Chicago Cubs in the 22nd round, 674th overall in 2016.

Younger brother of three-year Penn State and current Milwaukee Brewers organization pitcher Sal Biasi.

. Medical redshirt as a true freshman in 2017.

	2019 SEASON																			
Date	Opponent	GŞ	IP	Н	R	ER	BB	SQ	2B	3B	HR	WP	ΒK	HBP	IBB	Score	W-L	Sy	ERA	NP
Feb 15	vs Monmouth	*	5.0	3	0	0	2	4	0	0	0	0	0	1	0	1-0	0-0	0	0.00	80
Feb 24	vs Fairfield-1	*	5.1	2	1	1	3	6	1	0	0	0	0	1	0	5-4	0-0	0	0.87	97
Mar 01	vs Duke	*	4.2	5	5	5	3	7	0	1	1	0	1	0	0	0-14	0-1	0	3.60	89
Mar 08	at UCF	*	6.0	2	2	1	3	9	0	0	0	0	0	1	0	5-2	1-1	0	3.00	105
Mar 15	UMASS LOWELL	*	7.0	3	1	1	2	13	1	0	0	0	0	0	0	3-1	2-1	0	2.57	107
Mar 23	MINNESOTA	*	6.0	3	4	0	1	12	1	0	0	0	0	1	0	1-5	2-2	0	2.12	95
Mar 29	at Purdue	*	6.0	7	1	1	2	6	1	0	0	0	0	1	0	0-1	2-3	0	2.03	95
Apr 05	at Indiana		6.1	2	Ó	Ó	1	9	1	Õ	Ō	Õ	Ō	1	Õ	3-0	3-3	Õ	1.75	93
Totals		8	46.1	27	14	9	17	66	5	1	1	Ō	1	6	Ō	18-27	3-3	Ō	1.75	

	CAREER																						
Year	era	W-	app	gs	cg	sho	SV	ip	h	r	er	bb	SO	2b	3b	hr	bf	bavg	wp	hbp	bk	sfa	sha
2018	5.20	3-6	14	13	1	0/0	0	62.1	51	40	36	36	51	10	1	4	279	.219	4	5	0	3	2
2019	1.75	3-3	8	8	0	0/2	0	46.1	27	14	9	17	66	5	1	1	190	.169	0	6	1	3	4
TOTAL	3.73	6-9	22	21	1	0/2	0	108.2	78	54	45	53	117	15	2	5	469	.198	4	11	1	6	6



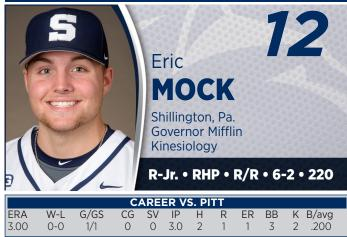
vs. Monmouth (2/16): Threw first six innings of a combined shutout, allowing just two hits and a walk and striking out five to earn the win ... Combined for the shutout with former high school teammate Tyler Shingledecker. vs. Fairfield (2/24): Struck out seven in six innings and allowed two runs (one earned) on five hits and two walks to earn win. at UCF (3/9): Struck out seven in five innings. UMass Lowell (3/16): Struck out a career-high 10 in a career-high 6.2 innings in a no-decision ... Charged with three runs allowed on five hits and two walks.

Mar 24 Apr 02 Apr 06 Totals	MINNESOTA-1 BUCKNELL at Indiana		8	4. 2. <u>4.</u> 39.	2 0 1	7 4 1 0 <u>2 2</u> 36 21	3 0 2 19	2 2 2 12	4 3 6 46	1 0 0 5	0000	0)) 	0000	0000	0 0 2 4	0 9	5-7 9-3 2 <u>-3</u> 7-36	2-1 2-1 <u>2-1</u> 2-1			.68 .41 .38 .38	74 34 88
								CA	١R	E	R												
Year	era	w-l	app	gs	cg	sho	SV	ip	h	r	er	bb	SO	2b	3b	hr	bf	bavg	wp	hbp	bk	sfa	sha
2018	5.14	1-2	12	4	0	0/0	0	28.0	31	18	16	16	36	6	1	1	134	.279	2	3	0	3	1
2019	4.38	2-1	8	8	0	0/1	0	39.0	36	21	19	12	46	5	2	4	168	.243	0	4	0	1	3
TOTAL	4.70	3-3	20	12	0	0/1	0	67.0	67	39	35	28	82	11	3	5	302	.259	2	7	0	4	4

9

STARTING PITCHERS

•



SEASON BESTS	CAREER BESTS
IP:8.2vs. Fairfield, 2/25	IP:8.2vs. Fairfield, 2/25/19
H:1	H: 0
R:0	R:0
ER: 0 2x; last at Purdue, 3/31	ER: 0
K:9vs. Monmouth, 2/17	K: 9vs Monmouth, 2/17/19
BB:1	BB:07x; last vs. Lafayette, 4/25/18

NOTABLE

Has allowed two earned runs or leass in four of six starts this season.

Missed two starts as a precaution.

Finished one out shy of a complete game against Fairfield (2/25).

Two-time Academic All-Big Ten.

ERA W-L G/GS CG SV IP H R	ER BB K	B/avg
3.00 0-0 1/1 0 0 3.0 2 1	1 3 2	.200

vs. Monmouth (2/17): Struck out a career-high nine and allowed just one run on one hit and two walks to earn win. vs. Fairfield (2/25): Finished one out shy of a complete game, throwing a career-high 8.2 innings in the win ... Allowed two runs on four hits and a walk with six strikeouts. vs. No. 21 Duke: Left with the lead after striking out six and yielding just two hits and a walk in six shutout innings.

					20	19	SE	AS	0	N									
Date Opponent Feb 17 vs Monimouth Feb 25 vs Fairfield Mar 24 with MINNESOTA-2 Mar 31 at Purdue Apr 06 at Indiana-1 Totals	GS * * * *	6.0 8.2 6.0 3.1 5.0 6.0 35.0	H 4 2 8 1 6 22	R 1 2 0 5 0 3 11	ER 1 2 0 5 0 3 11	BB 2 1 2 3 2 11	SO 9 6 5 7 8 41	2B 0 0 1 0 0	3B 0 2 0 0 0 0 0 2	HR 0 0 2 0 1 3	WP 3 1 0 2 0 6	BK 0 0 0 0 0	HBP 0 2 0 1 1	IBB 0 0 0 0 0 0 0	Score 6-4 4-2 2-9 6-8 1-2 3-5 22-30	W-L 1-0 2-0 2-1 2-1 2-1 2-1	SV 000000000000000000000000000000000000	ERA 1.50 1.84 1.31 3.00 2.48 2.83 2.83	81

								C	٩R	Εl	ER												
Year	avg	gp-gs	ab	r	h	2b	3b	hr	rbi	tb	slg%	bb	hbp	SO	gdp	ob%	sf	sh	sb-att	ро	а	е	fld%
2017	.000	0-0	0	0	0	0	0	0	0	0	.000	0	0	0	0	.000	0	0	0-0	4	7	5	.688
2018	.000	0-0	0	0	0	0	0	0	0	0	.000	0	0	0	0	.000	0	0	0-0	1	3	1	.800
2019	.000	0-0	0	0	0	0	0	0	0	0	.000	0	0	0	0	.000	0	0	0-0	0	3	1	.750
TOTAL	.000	0-0	0	0	0	0	0	0	0	0	.000	0	0	0	0	.000	0	0	0-0	5	13	7	.720



S	EAS	ON	NO	TES

vs. Fairfield (2/24): Entered in the ninth inning with runners on the corners and one out and preserved the one-run lead with two strikeouts to end the game ... Earned first career save. at Pitt (3/12): Started and pitched 2.1 innings, striking out three. Binghamton (3/26): Struck out a career-high four in 2.2 innings.

2		
	SEASON BESTS	CAREER BESTS
	IP: 2.1at Pitt, 3/12	IP: 4.1at Delaware, 3/17/17
	H:0vs. Fairfield, 2/24	H:06x; last vs. Fairfield, 2/24/19
	R:0vs. Fairfield, 2/24	R:06x; last vs. Fairfield, 2/24/19
	ER: 0 vs. Fairfield, 2/24	ER:07x; last vs. Fairfield, 2/24/19
	K: 4Binghamton, 3/26	K: 4Binghamton, 3/26/19
	BB:0 vs. Fairfield, 2/24	BB:06x; last vs. Fairfield, 2/24/19

NOTABLE

Has made three starts in 2019. Earned first career save in first appearance of 2019, striking out two batters with .

runners on the corners and 1 out in the 9th for a 6-5 win.

• Missed end of 2017 and all of 2018 season due to injury.

٠ One of two pitchers on the team from Massachusetts.

					20	19	SE	AS	0	Ν										
Date Feb 24 Mar 03 Mar 12 Mar 26 <u>Apr 03</u> Totals	Opponent vs Fairfield-2 vs Duke at Pittsburgh BINGHAMTON ST. BONAVENTURE	GS * * 3	0.2 0.1 2.1 2.0 1.0 6.1	H 0 4 2 3 10	R ER 0 0 2 2 2 2 1 1 4 4 9 9	BB 0 1 5 2 9	SO 2 0 3 4 9	2B 0 0 1 1 2	3B 0 0 0 0 0	HR 0 0 0 0		P B) D (D (D (D (D (D (D (D (HBP 0 0 0 0 0 1	IBB 0 0 0 0 0	Score 6-5 2-9 7-3 5-3 <u>6-18</u> 26-38	W-L 0-0 0-0 0-0 0-0 0-0 0-0	Sv 1 1 1 1	0 18 10 8	.80 .44 .79	NP 9 56 53 35
	CAREER																			
Year	era w-	l app	gs	cg sho	SV	ip	h	r	er	bb	SO	2b	3b	hr	bf bavg	wp	hbp	bk	sfa	sha
2017	7.09 0-2	2 17	3	0 0/0	0	26.2	32	24	21	27	17	4	1	1 13	39 .305	9	2	0	1	4
2019	12.79 04	0 5	3	0 0/0	1	6.1	10	9	9	9	9	2	0	1 3	.345 .345	0	1	0	0	0
TOTAL	8.18 0-3	2 22	6	0 0/0	1	33.0	42	33	30	36	26	6	1	2 1	78 .313	9	3	0	1	4



SEASON BESTS		CAREER BESTS
IP:2.2vs. Binghan	nton, 3/26 IP: 2.	2vs. Binghamton, 3/
H: 0	cknell, 4/2 H:	03x; last Bucknell, 4
R:OMinne	sota, 3/24 R:)Minnesota, 3/
ER:02x; last Bud	cknell, 4/2 ER:(02x; last Bucknell, 4
K:32x; last St. Bonave	nture, 4/3 K:	32x; last St. Bonaventure, 4
BB:02x; last Minne	sota, 3/24 BB:(0 2x; last Minnesota, 3/

NOTABLE

/3/10 24/19

- Made Penn State debut Feb. 17 vs. Monmouth
- Transferred to Penn State after attending Kentucky as a freshman and Polk State in Palataka, Florida, as a redshirt freshman.
- At Polk State in 2018, pitched 38.1 innings over 27 appearances and two starts. Posted an O-2 record and 3.99 ERA, struck out 38 and tallied three saves

	CAREER VS. PITT									
ERA W-L G/GS CG SV IP H R ER BB K B/avg										
	Has not appeared									
SEASON NOTES										

vs. Monmouth (2/17): Made Penn State and NCAA Division I debut ... Worked 0.2 innings, striking out one and allowing one run on a walk. Minnesota (3/24, G2): Worked through a scoreless inning on just four pitches. Bucknell (4/2):

							20	19	SE	AS		N											
Date Feb 17 Mar 10 Mar 24 Mar 26 Apr 02 Apr 03 Totals	Opponent vs Monmouth at UCF MINNESOTA-2 BINGHAMTON BUCKNELL ST. BONAVENTUR	E	GS 0	0.2 0.1 1.0 2.2 1.0 1.2 7.1	H 0 3 0 5 0 2 10	R 1 2 0 2 1 7	ER 1 2 0 2 0 1 6	BB 1 0 1 3 1 7	SO 1 0 3 2 3 9	2B 0 0 0 0 0 0	3B 0 0 0 0 2 2		WP 1 0 0 0 1 2	BK 0 0 0 0 0 0	HBP 1 0 0 0 0 1	IBB 0 0 0 0 0 0 0	Sco 6-4 11- 6-5 5-3 9-3 6-1 43-4	4 5 3 3 3 8	W-L 0-0 0-0 1-0 1-0 1-0 1-0	SV 0 0 0 0 0 0 0	13.5 27.0 13.5 9.6 7.5 7.5	50 50 54 54 56	NP 25 20 4 37 29 33
	CAREER																						
Year	Year era w-l app gs cg sho sv ip h r er bb so 2b 3b hr bf bavg wp hbp bk sfa sha																						
2019 TOTAL	7.36 7.36	1-0 1-0	6 6	0 0		0/0 0/0	0 0	7.1 7.1	10 10	7 7	6 6	7 7	-	0 0	-		39 39	.323 .323	2 2	1 1	0 0	0 0	0 0



SEASON BESTS	CAREER BESTS
2.0Bucknell, 4/2	IP:2.0Bucknell, 4/2/19
0	H:03x; last at Indiana, 4/6/19 R:05x: last at Indiana, 4/6/19
R:05x; last at Indiana, 4/6	ER: 05x; last at Indiana, 4/6/19
3	K:3St. Bonaventure, 4/2/19 BB:04x; last at Indiana, 4/6/19

NOTABLE

Second among freshman pitchers with seven appearances.

• Has not allowed a base runner in first 2.1 innings pitched in Big Ten play.

	(a)										1947 S. 200
			C/	ARE	ER V	S. Pl	ТΤ				
RA	W-L	G/GS	CG	SV	IP	Н	R	ER	BB	ΚB	/avg
			ŀ	las no	ot app	beare	d				
			S	EAS		IOTE	S				
e Mo	nmouth	(2/17)	Mada	ollagi	ato do	hut n	itchin	a a thi	rd of a	n innir	ha wit

vs. Monmouth (2/17): Made collegiate debut, pitching a third of an inning with a strikeout and allowing a hit, walk and run. vs. No. 21 Duke (3/3): Pitched a scoreless inning, allowing just a walk and hit and striking out one. **at UCF (3/10)**: Finished off a win, getting the final two outs and striking out one, allowing just one hit. **Minnesota** (3/24, G2): Pitched a perfect inning of relief. Bucknell (4/2): Struck out two and walked one in 2.0 innings.

	2019 SEASON																			
Date Feb 17 Mar 03 Mar 10 Mar 24 Apr 02 Apr 03 <u>Apr 06</u> Totals	Opponent vs Monmouth vs Duke at UCF MINNESOTA-2 BUCKNELL ST. BONAVENTURE at Indiana	GS 0	0.1 1.0 0.2 1.0 2.0 1.2 1.1 8.0	H 1 1 0 5 0 8	R 0 0 0 3 0 4	ER 1 0 0 0 3 0 4	BB 1 0 0 1 0 0 3	SO 1 1 0 2 3 2 10	2B 0 0 0 0 0 0 0	3B 0 0 0 0 0 0 0		WP 0 1 0 0 0 0 0	BK 0 0 0 0 0 0 0	HBP 1 0 0 1 0 2		Score 6-4 2-9 11-5 6-8 9-3 6-18 2-3 42-50	W-L 0-0 0-0 0-0 0-0 0-0 0-0 0-0 0-0 0-0	SV 0 0 0 0 0 0 0	ERA 27.00 6.75 4.50 3.00 1.80 5.40 4.50 4.50	NP 14 16 9 5 36 35 10

	CAREER																						
Year	era	w-l	app	gs	cg	sho	SV	ip	h	r	er	bb	SO	2b	3b	hr	bf	bavg	wp	hbp	bk	sfa	sha
2019	4.50	0-0	7	0	0	0/0	0	8.0	8	4	4	3	10	0	0	0	38	.242	1	2	0	0	0
TOTAL	4.50	0-0	7	0	0	0/0	0	8.0	8	4	4	3	10	0	0	0	38	.242	1	2	0	0	0

11

S	6 Ralph GAMBINO Freehold, N.J. Freehold Township Communication Arts & Sciences	IP:1.0 H:1 R:0 ER:0 K:1 BB:0
BIF -	R-Fr. • RHP • R/R • 5-10 • 185	
	CAREER VS. PITT	
ERA W-L G/GS CG	G SV IP H R ER BB K B/avg Has not appeared	Date Op Mar 01 vs Apr 03 ST Totals
	SEASON NOTES	
vs. No. 21 Duke (3/1): Made	collegiate debut.	Year 2019

SEASON BESTS	CAREER BESTS
IP:1.02x; last St. Bonaventure, 4/2	IP:1.02x; last St. Bonaventure 4/2/19
H:1	H:1
R:0	R: 0
ER: 0	ER:02x; last at UCF, 3/10/19
K:1	K:1
BB:0at UCF, 3/10	BB: 0 at UCF, 3/10/19

18 20

NOTABLE

Made debut vs. No. 21 Duke on Mar. 1.
Medical redshirt during freshman season in 2018.

- One of three on the team from the state of New Jersey.
- one of three of the team from the state of New Sersey.

CAREER VS. PITT	2019 SEASON	ſ
G/GS CG SV IP H R ER BB K B/avg Has not appeared	Date Opponent GS IP H R ER BB SO 28 BH R MP BK HEP IBS Score WL SV EPA N Mar 01 vs Duke 0.0 1 4 1 2 0 1 0 </th <th>1820</th>	1820
SEASON NOTES	CAREER	ļ
3/1): Made collegiate debut.	Year era w-l app qs cq sho sv ip h r er bb so 2b 3b hr bf bavq wp hbp bk sfa st	sh
•	2019 36.00 0.0 2 0 0.00 0 1.0 3 7 4 3 1 2 0 0 0 0 1 TOTAL 36.00 0.0 2 0 0 10 1 3 7 4 3 1 2 0 0 10 0 1	



vs. No. 21 Duke (3/1): Pitching near hometown of Tampa, allowed a hit and two walks, but struck out three for a scoreless inning.

SEASON BESTS	CAREER BESTS
IP:1.0	IP: 1.1Minnesota, 5/7/17
H:12x; last St. Bonaventure, 4/3	H: 0 6x; last vs. #21 Duke, 3/1/19
R: 0 vs. #21 Duke, 3/1	R: 0 4x; last vs. #21 Duke, 3/1/19
ER: 0 vs. #21 Duke, 3/1	ER: 0 4x; vs. #21 Duke, 3/1/19
K:3vs. #21 Duke, 3/1	K:3vs. #21 Duke, 3/1/19
BB:12x; last St. Bonaventure, 4/3	BB:0

NOTABLE

Pitched near hometown of Tampa against No. 21 Duke, striking out a career-high three batters.

• Big Ten Distinguished Scholar and Academic All-Big Ten in 2018 and 2018.

Made seven appearances in 2017.

• Plans on attending medical school after graduation.

						20	19	SE	AS	0	Ν										
Date Mar 01 Apr 03 Totals	Opponent vs Duke ST. BONAVENTUR	E	GS O	₽ 1.0 0.1 1.1	H 1 2	R ER 0 0 1 1 1 1	BB 2 1 3	SO 3 1 4	2B 0 1	3B 0 0	HR 0 0	WP 0 0	BK	HBP 0 0	IBB 0 0	Score 0-14 6-18 6-32	W-L 0-0 0-0 0-0		0	RA .00 .75 .75	NP 33 15
	CAREER																				
Year 2017	era 14.73	w-l 0-0	app 7	gs 0	cg sho		ip 3.2	h 5	r 6	er 6	bb	SO	2b		hr	bf bav		hbp	bk 0	sfa 0	sha 0
											8	2	0	0	0	25 .31					



SEASON BESTS	CAREER BESTS
IP:5.0UMass Lowell, 3/16	IP:5.0UMass Lowell, 3/16/19
H:2	H: 04x; last vs. Lafayette, 4/25/18
R:1	R: 0
ER:16x; last at Indiana, 4/6	ER:011x; last UML, 3/16/19
K:5	K:5
BB:04x; last at Indiana, 4/6	BB: 0 10x; last at Indiana, 4/6/19

NOTABLE

- Has made five relief appearances and two starts. Struck out a career-high five in 3.0 innings of relief against Minnesota.
- Pitched a career-high 5.0 innings against UMass Lowell (3/17).

	CAREER VS. PITT														
ERA	W-L	G/GS	CG	SV	IP	Н	R	ER	BB	Κ	B/avg				
13.50	0-1	1/0	0	0	1.1	2	2	2	2	2	.400				
			S	EAS			S								

vs. Fairfield (2/24): Earned win in relief, pitching one inning with a run and two hits allowed and one strikeout. at UCF (3/10): Started and pitched four innings, allowing two runs (one earned) on two hits with no walks and three strikeouts. UMass Lowell (3/10): Started and pitched a career-high five innings, allowing just one run on four hits and four walks and striking out three. Minnesota (3/23): Pitched the final 3.0 innings and struck out a career-high five ... Allowed one run on two hits and a walk. Bucknell (4/2): Earned the win in relief, working 2.2 innings and allowing just one run on three hits with three strikeouts.

					2	20'	19	SE	AS	0	N									
Date Feb 24	Opponent vs Fairfield-1	GS	⊪ 1.0	H 2	R 1	ER 1	BB	so 1	2B 1	3B 0	HR Q	WP 1	BK	HBP Q	IBB Q	Score 5-4	W-L 1-0	SV	ERA 9.00	NP 18
Mar 03 Mar 10	vs Duke at UCF		0.2	4	3	3	1	1	1	0	1	0	0	2	0	2-9 11-5	1-0 1-0	0	21.60	29 70
Mar 17	UMASS LOWELL		5.0	4	1	1	4	3	2	Ő	Ő	Ŏ	Ŏ	Õ	Ŏ	3-2	1-0	Ő	5.06	86
Mar 23 Apr 02	MINNESOTA BUCKNELL		3.0 2.2	3	1	1	0	3	0	0	0	Ö	0	1	0	1-5 9-3	1-0 2-0	Ö	4.61 4.41	53 52
Apr 06 Totals	at Indiana	2	2.1	19	10	9	0	18	6	0	0	1	0	1	0	2-3 33-31	2-1	0	4.34	43
1 otalo		-	10.2	10	10		Ŭ	10	Ū	•		-	Ū		Ŭ	00 01	~ ·	Ŭ	1.01	

CAREER																							
Year	era	W-	app	gs	cg	sho	SV	ip	h	r	er	bb	SO	2b	3b	hr	bf	bavg	wp	hbp	bk	sfa	sha
2018	5.79	1-2	20	2	0	0/0	0	37.1	43	24	24	17	38	10	0	2	171	.297	5	3	0	3	1
2019	4.34	2-1	7	2	0	0/0	0	18.2	19	10	9	6	18	6	0	1	81	.268	2	4	0	0	(
TOTAL	5.30	3-3	27	4	0	0/0	0	56.0	62	34	33	23	56	16	0	3	252	.287	7	7	0	3	3



Entered the season opener with no score (0-0) in the sixth inning and worked around a pair of errors in an otherwise perfect effort, allowing the Nittany Lions to walk off in the bottom of the ninth ... Earned first career win ... Earned a two-inning save in the series finale, striking out two and allowing just an unearned run. vs. Fairfield (2/24): Kept Penn State in contention in an eventual 11-inning game, pitching a career-high 4.2 innings and striking out a career-high five, allowing two runs (one earned) on four hits with no walks. vs. No. 21 Duke (3/2): Matched career highs of 4.2 innings and five strikeouts, earning the win after limiting Duke to one run on four hits and a walk. at UCF (3/8, 10): Factored in both of Penn State's wins ... Saved series-opening win with three scoreless, one-hit innings ... Earned win in series finale, holding UCF to one run on three hits over 2.2 innings. UMass Lowell (3/15, 17): Earned save in opener, finishing the game with two scoreless innings, striking out two ... Earned win in relief in finale, pitching 2.2 scoreless innings with three strikeouts.

SEASON BESTS	CAREER BESTS
IP:4.22x; last vs. #21 Duke, 3/2	IP:4.22x; last vs. #21 Duke, 3/2/19
H: 0	H: 06x; last at Indiana, 4/5/19
R: 0	R:0
ER: 0	ER:0
K:5	K:54x; last Minnesota, 3/24/19
BB 0	BB:0

NOTABLE

- Leads team with 12 appearances and third in innings pitched with 38.0
- Is 4-1 with four saves, factoring in on eight of Penn State's 16 victories.
- Fourth in the Big Ten with four wins.
- Leads the team with a 1.18 ERA that ranks first in the Big Ten and 11th in the NCAA.
- A local State College product. Was born at the hospital now visible from Penn State's Medlar Field at Lubrano Park

	2019 SEASON																			
Date Feb 15 Feb 17 Feb 24 Mar 02 Mar 02 Mar 10 Mar 15 Mar 17 Mar 24 Mar 29 Mar 31 Apr 05	Opponent vs Monmouth vs Monmouth vs Tairfield-1 vs Duke at UCF UMASS LOWELL UMASS LOWELL UMASS LOWELL MINNESOTA-1 at Purdue at Purdue at Indiana	GS	4.0 2.0 4.2 3.0 2.2 2.0 2.2 4.0 2.0 3.2 2.2	H014413145130	R 0 1 2 1 0 1 0 3 0 0 0 0 0	ER 0 1 1 0 1 0 0 2 0 0 0 0	BB 0 0 1 1 0 1 1 1 1 1 0	SO 125510235113	28 0 1 3 0 1 0 0 1 0 0 0	3B 0 0 0 0 0 0 0 0 0 0 0 0 0 0 0 0 0 0 0	HR 0 0 0 0 0 0 0 0 0 0 0 0 0 0 0 0 0 0 0	WP 0 0 0 0 0 0 0 0 0 0 0 0 0 0 0	BK 0 0 0 0 0 0 0 0 0 0 0 0 0 0 0 0 0	HBP 0 0 0 0 0 0 0 0 0 0 0 0	IBB 0 0 0 0 0 0 0 0 0 0 0 0 0 0 0 0 0 0	Score 1-0 6-4 5-4 8-7 5-2 11-5 3-1 3-2 5-7 0-1 1-2 3-0	W-L 1-0 1-0 2-0 2-0 3-0 3-0 4-0 4-1 4-1 4-1	SV 0111223333334	ERA 0.00 0.84 1.17 0.98 1.29 1.17 1.05 1.52 1.42 1.27 1.18	NP 41 27 65 67 36 38 33 42 80 24 46 33
Totals		0	38.0	27	8	5	7	29	7	0	1	1	0	2	1	51-35	4-1	4	1.18	

								CA	RI	Н	R												
Year	era	w-l	app	gs	cg	sho	SV	ip	h	r	er	bb	SO	2b	3b	hr	bf	bavg	wp	hbp	bk	sfa	sha
2018	3.18		24																				
2019	1.18	4-1	12	0	0	0/2	4	38.0	27	8	5	7	29	7	0	1	152	.193	1	2	0	0	2
TOTAL	2.12	4-2	36	0	0	0/2	8	72.0	65	24	17	21	57	11	1	1	307	.242	5	7	2	3	6



SEASON NOTES vs. No. 21 Duke (3/1): Made collegiate debut, striking out one and allowing only a

hit in one inning of work.

CAREER BESTS
P:1.0vs. #21 Duke, 3/1/19
I:1vs. #21 Duke, 3/1/19
R:0vs. #21 Duke, 3/1/19
B 0vs. #21 Duke, 3/1/19

NOTABLE

Made debut vs. No. 21 Duke, pitching a scoreless inning.

								20	19 :	SE	AS	0	Ν											
	Date Mar 01 Apr 03 Totals	Opponent vs Duke ST. BONAVENTUR	E	GS 0	1.0 0.1 1.1	H 1 3 4	R 0 1	ER 0 1	BB 0 0	SO 1 0 1	2B 1 2 3	3B 0 0	HR 0 0	WP 1 0 1	BK 0 0	HBP 0 0	IBB 0 0	Sco 0-1 6-1 6-3	4 8	W-L 0-0 0-0 0-0	SV 0 0	0. 6.		NP 20 15
									CA	RE	E	२												
а	Year	era	w-l	app	gs	cg	sho	SV	ip	h	r	er	bb	SO	2b 3	ib i	hr	bf	bavg	wp	hbp	bk	sfa	sha
	2019 TOTAL	6.75 6.75	0-0 0-0	2 2	0 0	-	0/0 0/0	0 0	1.1 1.1	4 4	1 1	1 1	0 0	1 1	•	0	0 0	8 8	.500 .500	1 1	0 0	0 0	0 0	0 0

S	To Brendan MULLINS Myrtle Beach, S.C. Toms River North Division of Undergraduate Studies Fr. • RHP • R/R • 6-4 • 180
	AREER VS. PITT
ERA W-L G/GS CG	SV IP H R ER BB K B/avg

Has not appeared SEASON NOTES vs. No. 21 Duke (3/1): Made collegiate debut, allowing one run in one inning of work

	CAREER BESTS
IP:1.0vs. #21 Duke, 3/1	IP:1.0vs. #21 Duke, 3
H:0vs. #21 Duke, 3/1	H: 0vs. #21 Duke, 3
R:1vs. #21 Duke, 3/1	R:1vs. #21 Duke, 3
ER:0vs. #21 Duke, 3/1	ER: 0vs. #21 Duke, 3
Kvs. #21 Duke, 3/1	K1vs. #21 Duke, 3
BB 0 vs. #21 Duke, 3/1	BB 0vs. #21 Duke, 3

NOTABLE

Made debut vs. No. 21 Duke, pitching a scoreless inning.

2019 SEASON																							
ponent Duke			GS	⊪ 1.0	H 0	R 1	er 0	BB 0	so 1	2B 0	3B 0	HR 0	WP 0	BK 0	HBP 2	IBB 0			W-L 0-0	Sv 0	0.0	00	NP 26
			0	1.0	0	1	0	0	1	0	0	0	0	0	2	0	0-1	14	0-0	0	0.0	00	-
CAPEED																							
	era	w-l	app	as	са	sho	SV	ip	h	ſ	er	bb	so	2b	3b 1	ır	bf	bavo	WD	hbo	bk	sfa	sha
			1	0	-		0	1.0	0	1	0	0	1	0	-	-	6	.000	0	2	0	2	0
	Duke	Duke era 0.00	Duke era w-l 0.00 0-0	Duke 0 era w-l app 0.00 0-0 1	Duke 1.0 0 1.0 era w-l app qs 0.00 0-0 1 0	Duke 1.0 0 0 1.0 0 ara w-l app qs cq 0.00 0-0 1 0 0	paniprit GS IP H R Duke 10 0 1 0 1.0 0 1 era vr.1 app ps cg sho 0.00 0-0 1 0 0 00	ponent GS IP H R ER Duke 1.0 0 1 0 era v-1 app qs cg sv 0.00 0-0 1 0 ov sv	CS IP H R ER BB Duke 1.0 0 1 0 0 0 0 0 1.0 0 1 0 0 0 0 era will app app	ponent GS IP H R ER BB SO Duke 10 1 0 1 0 1 0 1 Duke 0 1.0 1 0 1 0 1 0 1 0 1 0 1 0 1 0 1 0 1 0 1 0 1 0 1 0 1 0 1 0 1 0 0 1 0 1 0 1 0 1 0 1 0 0 0 1 0	gammant GS IP H R ER BB SO 2B Duke 1.0 0 1 1 <th1< th=""> <th1< th=""> <th1< th=""></th1<></th1<></th1<>	Content CS IP H R ER B8 SO 28 38 Duke 1.0 0 1 0 0 1 0	operate GS IP H R ER BB SO 2B 3B HR Duke 0 1 0 1 0 0 1 0	Content CS IP H R ER BB SO 2B 3B HR WP Duke 0 1 0 1 0	Content GS IP H R ER B8 SO 28 38 HR WP BK Duke 0 1 0 1 0 1 0	Constrict GS IP H R ER BB SO 2B 3B HR WP DK HBP Duke 0 1 0 0 1 0 1 0 <th>GS IP H R ER BB SO 28 38 HR WP BK HP IBB Duke 0 0 0 0 0 0 0 0 2 0 Duke 0 1.0 0 0 0 0 0 2 0 Duke 0 1.0 0 0 0 0 0 0 2 0 Duke 0 1.0 <</th> <th>CARREER GS IP H R ER BB SO 28 3B HR WP BK HBP IBB SO Duke 10 0 10 0 10 0 0 0 2 0 0 UN 0 1 0 0 0 0 0 2 0 0 CAREER es with app gp gp gp h r er bb so 20 3D 1F H 0.00 0</th> <th>gonarnit GS IP H R ER BB SO 28 3B HR WP BK HBP IBB Socya Duke 10 0 10 0 10 0 0 0 2 0 0-14 Duke 0 1.0 0 1 0 0 0 0 2 0 0-14 CAREER #3 wit app qp cg sho sv ip h r or 0 0 2 0 0-14 0 0 1 0 1 0</th> <th>CARREER GS IP H R R BB SO 28 38 HR WP DX HP HB Score WL Duke 10 0 10 0 10 0 0 0 2 0 0-14 0-0 Duke 0 10 0 0 0 0 0 2 0 0-14 0-0 CAREER <th>CARREER GS IP H R ER BB SO 28 3B HR WP BK HBP BB Source WL Source Source<</th><th>CARREER approximation approximation<</th><th>Constrict GS IP H R ER BS SO 2B 3B HR WP BK HBP IEB Source WI Syr FBA Duke 0 1 0 0 1 0</th></th>	GS IP H R ER BB SO 28 38 HR WP BK HP IBB Duke 0 0 0 0 0 0 0 0 2 0 Duke 0 1.0 0 0 0 0 0 2 0 Duke 0 1.0 0 0 0 0 0 0 2 0 Duke 0 1.0 <	CARREER GS IP H R ER BB SO 28 3B HR WP BK HBP IBB SO Duke 10 0 10 0 10 0 0 0 2 0 0 UN 0 1 0 0 0 0 0 2 0 0 CAREER es with app gp gp gp h r er bb so 20 3D 1F H 0.00 0	gonarnit GS IP H R ER BB SO 28 3B HR WP BK HBP IBB Socya Duke 10 0 10 0 10 0 0 0 2 0 0-14 Duke 0 1.0 0 1 0 0 0 0 2 0 0-14 CAREER #3 wit app qp cg sho sv ip h r or 0 0 2 0 0-14 0 0 1 0 1 0	CARREER GS IP H R R BB SO 28 38 HR WP DX HP HB Score WL Duke 10 0 10 0 10 0 0 0 2 0 0-14 0-0 Duke 0 10 0 0 0 0 0 2 0 0-14 0-0 CAREER <th>CARREER GS IP H R ER BB SO 28 3B HR WP BK HBP BB Source WL Source Source<</th> <th>CARREER approximation approximation<</th> <th>Constrict GS IP H R ER BS SO 2B 3B HR WP BK HBP IEB Source WI Syr FBA Duke 0 1 0 0 1 0</th>	CARREER GS IP H R ER BB SO 28 3B HR WP BK HBP BB Source WL Source Source<	CARREER approximation approximation<	Constrict GS IP H R ER BS SO 2B 3B HR WP BK HBP IEB Source WI Syr FBA Duke 0 1 0 0 1 0

S	36 Tyler SHINGLEDECKER Huntersville, N.C. Hough Business
- BIG	Fr. • LHP • R/L • 6-3 • 175
CA	AREER VS. PITT
ERA W-L G/GS CG	SV IP H R ER BB K B/avg

			<u> </u>								
ERA	W-L	G/GS	CG	SV	IP	Н	R	ER	BB	K B/av	g
2.25	1-0	1	0	0	4.0	4	1	1	1	4 .286	,
			S	FAS			s				

vs. Monmouth (2/16): Earned three-inning save of a combined shutout in collegiate debut ... Did not allow a hit or run, walking two and striking out four ... Finished game for former high school teammate Bailey Dees. **at UCF (3/10)**: Pitched a scoreless and hitless 1.1 innings, striking out one. **at Pitt (3/12)**: Pitched a career-high four innings in relief to earn first career win, striking out four and allowing just one run on four hits and a walk. Binghamton (3/26): Struck out a career-high seven in a career-high 4.1 innings, allowing just two hits and two walks.

SEASON BESTS	CAREER BESTS
IP: 4.1 Binghamton, 3/26	IP: 4.1 Binghamton, 3/26/19
H: 06x; last St. Bonaventure, 4/3	H: 0 6x; last St. Bonaventure, 4/3/19
R:04x; last Minnesota, 3/24	R:04x; last Minnesota, 3/24/19
ER:06x; last at Purdue, 3/31	ER:06x; last at Purdue, 3/31/19
K7	K7Binghamton, 3/26/19
BB15x; last Minnesota, 3/24	BB15x; last Minnesota, 3/24/19


NOTABLE

- Second on the team with 11 appearances
- Tied for second on the team in innings pitched out of the bullpen (19.2). .
- Leads freshman pitchers on the team in innings pitched.
- One of three players from North Carolina on the roster. •
- One of two players from Hough H.S. in Cornelius, N.C. on the roster

	2019 SEASON																						
Date Feb 16 Feb 24 Mar 03 Mar 10 Mar 12 Mar 16 Mar 17 Mar 24 Mar 26 Mar 31 <u>Apr 02</u> Totals	Opponent vs Monmouth vs Fairfield-2 vs Duke at UCF at Pittsburgh UMASS LOWELL UMASS LOWELL MINNESOTA-1 BINGHAMTON at Purdue BUCKNELL		GS 0	3.0 2.1 0.1 1.1 4.0 0.0 2.1 0.1 4.1 0.1 1.1 1.1	H 2 2 0 4 0 1 0 2 0 0 11	R 0 3 0 1 0 1 0 1 0 1 1 0	ER 033010100019	BB 2 1 1 1 1 1 2 1 2 1 3 16	SO 4 1 1 4 0 4 0 7 1 0 26	2B 0 1 0 1 0 0 0 1 0 0 0 3	38 0 0 0 0 0 0 0 0 0 0 0 0 0 0 0 0 0 0 0	HR 0 1 0 0 0 0 0 0 0 0 0 0 0 0 0 0 0 0 0	WP 0 0 0 0 0 0 0 0 0 0 0 0 0 0 0 0 0 0 0	BK 0 0 0 0 0 0 0 0 0 0 0 0 0 0 0 0 0 0 0	HBP 0 1 0 0 1 0 0 0 1 0 0 3	IBB 0 0 0 0 0 0 0 0 0 0 0 0 0 0 0 0	Son 7-1 6- 2- 11- 7- 7- 3- 5- 5- 1- 9- 63- 63-	0 5 9 5 5 7 3 6 2 7 3 2 2 3	W-L D-0 D-1 D-1 1-1 1-1 1-1 1-1 1-1 1-1	SV 1 1 1 1 1 1 1 1	ER 0.0 9.5 7.7 5.7 5.7 5.4 5.2 4.0 3.9 4.1	0 6 3 1 3 0 7 0 3 0 7 0 3 2	NP 51 49 17 22 56 56 12 27
								CA	RE	Eŀ	2												
Year	era	W-	app	gs	cg	sho	SV	ip	h	r	er	bb	SO	2b	3b	hr	bf	bavg	wp	hbp	bk	sfa	sha
2019	4.12	1-1	11	0		0/1	1	19.2	11	10	9	16	26	3	0	1	85	.167	1	3	0	0	0
TOTAL	4.12	1-1	11	0	0	0/1	1	19.2	11	10	9	16	26	3	0	1	85	.167	1	3	0	0	0

DIIII I DEN DITCUEDE

	BULLPE	N PIICHERS	
S	21 Jeff TAYLOR Lancaster, Pa. Penn Manor Recreation, Park, and Tourism Management	Has made one appearance this season.	CAREER BESTS IP:21 at Michigan, 3/20/18 H:0 4x; last Xavier, 5/10/18 R:0 6x; last Xavier, 5/10/18 ER:0 6x; last Xavier, 5/10/18 K:2. 4x; last Minnesota 4/7/18 BB:0 5x; last Xavier, 5/10/18
ERA W-L G/GS 0.00 0-0 1/0 vs. No. 21 Duke (3/1): Ma	So. • LHP • L/L • 6-2 • 195 CAREER VS. PITT CG SV IP H R ER BB K B/avg 0 0 0.1 0 0 0 0 0.000 SEASON NOTES	2019 2 Date Opponent GS IP H R ER BB Mar O1 vs Duke 0 0 4 4 3 Totals 0 0.0 4 4 3	SEASON BK HBP IBB Scores W1 Sire FFA MP 0



vs. Fairfield (2/25): Earned first career save after getting the final out. vs. No. 21 Duke (3/1, 3): Pitched two innings over two appearances ... Pitched scoreless 1.1 innings in series opener. at UCF (3/9): Struck out a career-high three over three It finings in series openet, at over (c) (c) the data data data data and the season, keeping innings, allowing one run. **at Pitt (3/12):** Earned second save of the season, keeping Pitt off the board over the last 2.2 innings, striking out three and allowing just two hits. UMass Lowell (3/16): Earned the win in relief, battling through 2.1 innings and striking out three ... Faced bases-loaded situations three times ... Charged with three unearned runs on two errors.

SEASON BESTS	CAREER BESTS												
P:3.2													
NOT	ABLE												
 Earned a save at Pitt (3/12) and a w 	in against LIMass Lowell (3/15)												

Earned a save at Pitt (3/12) and a win against UMass Lowell (3/15).

. Tied for second on the team in innings pitched in relief (19.2).

• Earned first career save by picking up the final out against Fairfield (2/25).

						2	20	19 :	SE.	AS	0	N											
Date Feb 25 Mar 01 Mar 03 Mar 09 Mar 12 Mar 16 Mar 24 Mar 31 Apr 03 <u>Apr 06</u> Totals	Opponent vs Fairfield vs Duke at UCF at Pittsburgh UMASS LOWELL MINNESOTA-2 at Purdue ST. BONAVENTURE at Indiana-1		GS 0	IP 0.1 1.1 0.2 3.0 2.2 2.1 3.2 0.2 3.0 2.0 19.2	H 0 2 1 2 2 3 1 5 5 21	R 0 1 1 0 3 3 1 5 2 16	ER 0 1 1 0 3 1 2 2 10	BB 1 0 3 0 3 3 0 1 0 12	SO 023343020 17	2B 0 0 0 1 1 1 0 3 6	38 0 1 0 0 0 0 0 0 0 0 0 0 0 0 0 0	HR 0 0 0 0 0 0 0 0 0 0 0 0 0 0	WP 0 0 1 0 0 0 0 0 2	BK 0 0 0 0 0 0 0 0 0 0 0	HBP 0 0 1 0 0 0 0 0 0 0 0 0 0 0 2	IBB 0 0 0 0 0 0 0 0 0 0 0 0	Sco 4- 0-1 2- 3- 7- 6- 1- 6-1 39-	2 9 5 3 6 8 2 18 5	W-L 0-0 0-0 0-0 0-0 1-0 1-1 1-1 1-2 1-3	Sv 1 1 1 1 2 2 2 2 2 2 2 2 2 2 2 2 2 2 2	0. 0. 3. 2. 1. 3. 3. 4. 4.	RA 00 86 38 25 74 21 68 08 58 58	NP 7 16 12 54 41 73 57 15 54 35
								CA	RE	EF	2												
Year	era	w-	app	gs	cg	sho	SV	ip	h	r	er	bb	S0	2b	3b	hr	bf	bavg	wp	hbp	bk	sfa	sha
2018		1-2	15	1		0/0	0	21.2	25	13	13	14	15	6	2	1	104	.294	2	2	0	2	1
2019	4.58	1-3	10	0		0/0	2	19.2	21	16	10	12	17	6	1	1	96	.266	2	2	0	1	2
TOTAL	5.01	2-5	25	1	0	0/0	2	41.1	46	29	23	26	32	12	3	2	200	.280	4	4	0	3	3

2 3 H S



SEASON NOTES

vs. Monmouth (2/15-17): Went 3-for-7 with a run each and an RBI in final two games of the series to start a five-game hitting streak. vs. Fairfield (2/24-2/25) Went 4-11 (.364) for the weekend with three runs scored and a three-run home run in the first inning of the series finale. vs. No. 21 Duke (3/1-3): After having hitting streak snapped in the series opener, went 3-for-9 with a run scored in each of the two remaining games. at UCF (3/8-10): Went 7-for-13 with four runs scored in the threegame series ... Had three-hit games in Penn State's wins in the opener and finale . Scored three runs, including a solo home run, in the finale ... Home run was a part of back-to-back Penn State home runs in the seventh inning, as Gavin Homer hit a grand slam before Bowersox stepped to the plate. at Pitt (3/12): Doubled to lead off the fifth inning and scored the go-ahead run. Minnesota (3/24): Doubled and scored twice as part of a 3-for-5 effort in the first game of a doubleheader ... Had seven-game hitting streak snapped in the second. Bucknell (4/2): Reached base five times on two hits and three walks with one RBI and two runs.

t, 3/12
-, 3/10
, 3/24
, 2/24
, 3/24
na 4/6
=, 3/10
ell, 4/2

CAREER BESTS AB 4x: last at Pitt 2x; last at UCF, 3/10/19 R: ...at Pacific, 3/5/17 3x; last vs. Fairfield, 2/24/19 **RBI** 24x; last Minnesota 3/24/19 2B. 3B .3x; last at Indiana, 4/6/19 HR: ...6x; last at UCF, 3/10/19 2x; last Ohio State, 4/13/18 SB

					20	019) S	ΕA	\S(ON											
Date Feb 15	Opponent vs Monmouth	Pos *of	AB 3	R 0	H 0	RBI 0	2B	3B 0	HR 0	BB 1	SB 0	CS 0	HBP S	AC 0	SF 0	GDP	K 0	PO 3	Â	Ē	Avg .000
Feb 16	vs Monmouth	*of/of	3	ĭ	ĭ	ŏ	ŏ	ŏ	ŏ	Ó	ŏ	ŏ	ĭ	ŏ	ŏ	ŏ	ŏ	4	ŏ	ŏ	.167
Feb 17	vs Monmouth	*of	4	1	ż	ĭ	ŏ	ŏ	ŏ	ŏ	ŏ	ŏ	ó	ŏ	ŏ	ŏ	ŏ	ż	ŏ	ŏ	.300
Feb 24	vs Fairfield-1	*of	5	Ó	1	Ó	Õ	Õ	Ō	Õ	1	Õ	Õ	Õ	Ō	Õ	1	2	Õ	Õ	.267
Feb 24	vs Fairfield-2	*of	3	2	ź	Õ	õ	Õ	Õ	õ	Ó	õ	1	õ	Õ	Õ	1	2	Õ	õ	.333
Feb 25	vs Fairfield	*of	3	1	1	3	Ō	Ō	1	Ō	Ō	Ō	Ó	Ō	Õ	Õ	Ó	3	Õ	Ő	.333
Mar 01	vs Duke	*of	ž	Ó	Ó	Õ	Ō	Õ	Ó	Õ	Õ	Õ	Õ	Õ	Õ	Õ	1	3	Õ	1	.304
Mar 02	vs Duke	*of	5	1	2	0	1	0	0	0	1	1	0	0	0	0	2	1	0	0	.321
Mar 03	vs Duke	*of	4	1	1	0	0	0	0	1	0	0	0	0	0	0	2	4	0	0	.312
Mar 08	at UCF	*of	5	1	3	0	0	0	0	0	0	0	0	0	0	0	0	2	0	0	.351
Mar 09	at UCF	*of	3	0	1	0	0	0	0	0	1	0	1	0	0	0	1	2	1	0	.350
Mar 10	at UCF	*of	5	3	3	1	0	0	1	0	0	0	1	0	0	0	1	4	0	0	.378
Mar 12	at Pittsburgh	*of	6	1	1	0	1	0	0	0	0	0	0	0	0	0	2	4	0	0	.353
Mar 15	UMASS LÖWELL	*of	2	Q	Q	Q	Q	Q	0	0	Q	Q	1	1	Q	Q	1	3	0	0	.340
Mar 16	UMASS LOWELL	*of	1	0	0	Q	Q	Q	Q	0	Q	Q	Q	Õ	Q	0	Q	0	Q	Q	.333
Mar 17	UMASS LOWELL	*of	3	1	0	Q	0	Q	0	2	0	Q	Q	0	Q	Q	0	1	0	0	.316
Mar 23	MINNESOTA	*of	4	0	1	0	0	0	0	0	0	0	0	0	0	0	0	1	0	0	.311
Mar 24	MINNESOTA-1	*of	5	2	3	Ŭ,	1	Q	0	0	1	Ŭ	Ŭ,	0	Q	Q	2	2	0	Ŭ,	.333
Mar 24	MINNESOTA-2	*of	5	Q	Ū,	Ū,	0	Ŭ	0	0	Q	0	Ŭ,	Q	Q	Ŭ,	1	5	Ŭ,	0	.310
Mar 26	BINGHAMTON	*of/of	3	0	1	1	1	Ŭ,	0	0	0	Ŭ,	0 0	0	1	0	2	- 2	0	0 0	.311
Mar 29	at Purdue	*of	4	0	1	0	0	Ŭ,	0	0	0	0	0	0	0	0	0	1	0	0	.308
Mar 31	at Purdue	*of	4	2	1	ų	0	Ŭ	0	1	Ų	U U	0	0	0	Ŭ,	0	1	0	0	.305
Apr 02	BUCKNELL	*of	ž	Ž	2	1	Ŭ,	Ŭ	Ŭ,	3	1	Ŭ,	Ŭ,	Ŭ,	Ŭ,	Ŭ,	0	ž	Ŭ,	ų	.321
Apr 03 Apr 05	ST. BONAVENTURE	*of *of	5	Ŭ	1	U I	0	Ŭ	0	0	0	Ŭ	0	0	0	U U	0	3	0	1	.315 .319
Apr 05	at Indiana	*of	2	ő	4		0	Ŭ	ő	ő	ő	0	0	0	0	U U		6	0	v v	.319
Apr 06	at Indiana-1		4	U			0	U	U	U U	U	0	U	U U	0	U		0	U	U	.310
Apr 06	at Indiana	*of	101	18	-1-	9	4	1	2	9	5	0	5	0	0	0	20	62	0	2	.317 .317
Totals		27gs	101	ıŏ	32	Э	4	1	2	9	5	1	5	1	1	0	20	02	1	2	.317

Н

On base pct. .397 • Slugging pct. .436

								C/	٩R	E	R												
Year	avg	gp-gs	ab	r	h	2b	3b	hr	rbi	tb	slg%	bb	hbp	so	gdp	ob%	sf	sh	sb-att	po	а	е	fld%
2016	.244	42-34	131	19	32	4	0	0	12	36	.275	10	3	24	3	.310	1	2	4-5	79	1	1	.988
2017	.333	33-33	123	16	41	7	1	3	18	59	.480	14	4	34	0	.418	0	0	9-13	70	0	5	.933
2018	.276	48-48	199	29	55	9	4	1	24	75	.377	11	3	50	1	.319	3	3	7-9	113	1	3	.974
2019	.317	27-27	101	18	32	4	1	2	9	44	.436	9	5	20	0	.397	1	1	5-6	62	1	2	.969
TOTAL	.289	150-142	554	82	160	24	6	6	63	214	.386	44	15	128	4	.354	5	6	25-33	324	3	11	.967



vs. No. 21 Duke (3/1, 3): Made collegiate debut with one at-bat in each game of the bench. at UCF (3/10): Reached base and scored for the first time after drawing a walk. at Pitt (3/12): Made first career start ... Reached base safely four times, walking three times, and scoring three times ... First career hit was a double. UMass Lowell (3/16-17): Went 3-for-6 with two walks in final two games of the series, scoring two runs and driving in three ... Drove in two of Penn State's three runs scored and hit a walkoff, RBI-single sweep in the 10th inning

	SEASC	N BESTS	5					C	ARE	ER	BE	STS	5		
AB:	5	Minne	sota,	3/24	ŀ	AB:	5			M	inn	esot	a, 3	/24	/19
	2														
	2													· · . ·	· . ·
	1														
	1													6/16	/19
HR:															
SB:	1	UMass Lo	owell	, 3/16	5	SB:	1			UMa	ss l	_OW6	ell, 3	/16	/19
				2019	SE	AS	ON								
Date Mar 01 Mar 03 Mar 12 Mar 12 Mar 14 Mar 12 Mar 23 Mar 24 Mar 24 Mar 24 Mar 26 Apr 02 Apr 05 Apr 06 <u>Apr 06</u> Totals	Opponent vs Duke vs Duke at UCF at Pittburgh uMASS LOWELL UMASS LOWELL UMASS LOWELL UMASS LOWELL MINNESOTA-1 MINNESOTA-1 MINNESOTA-2 BINGHAMTON at Purdue BUCKNELL at Indiana-1 at Indiana	Pvs AB 1b 1 ph 1 ph 2 "dh 2 "dh 3 "of 3 "of 3 "of 3 "dh 4 "dh 4 ph 4 ph 4 ph 2 2 mh 2 3 "dh 3 "of 3 "dh 3 "of 3 "dh 4 "dh 4 ph	0 1 3 2 0 1 0 0 1 0 1 0	H RBI 0 0 0 0 1 0 1 2 1 2 1 0 0 0 1 0 0 0 0 0 0 0 0 0 0 0 0 0 0 0	2B 3 0 0 1 0 0 0 0 0 0 0 0 0 0 0 0 0 0 0 0	HR O	BB 0 1 3 1 1 0 0 1 0 0 0 9	SB CS O	000000000000000000000000000000000000000	C SF 000000000000000000000000000000000000	GDP 0 0 0 0 0 0 0 0 0 0 0 0 0 0 0 0 0 0 0	0 (A D <t< th=""><th>E0000001000000000000000000000000000000</th><th>Avg .000 .000 .250 .429 .385 .278 .227 .240 .231 .201 .194 .182 .176</th></t<>	E0000001000000000000000000000000000000	Avg .000 .000 .250 .429 .385 .278 .227 .240 .231 .201 .194 .182 .176


On base pct. .333 • Slugging pct. .265

								C/	٩R	E	R												
Year	avg	gp-gs	ab	r	h	2b	3b	hr	rbi	tb	slg%	bb	hbp	SO	gdp	ob%	sf	sh	sb-att	ро	а	е	fld%
2019 TOTAL		15-9 15-9			6 6						.265 .265									-	0 0	1	.667 .667

	S			W W		BS nsto	50 own, own					
BIG		12	1	So	.•1	F•F	R/R	• 5	-10 •	17	5	
			C	ARE	ER V	S. PI	TT					
G-GS 1-0	AVG .000	AB 1	R 0	Н 0	2B 0	3B 0	HR 0	RBI 0	BB 0	K 1	SB-A 0-0	
No. No.	21 Duke	(7/1)				NOT	S					

SEASON BESTS CAREER BESTS AB: 1 2x; last at Pitt 3/12 AB:4 (6x; last Minnesota, 4/6/ R: 4	8)
R:	8)
R:	
H:	
RBI: RBI:	
2B: 2B: 2B: (at Elon, 2/18/ 3B: 3B: 3B: HR: HR: SB: SB: SB: (Northwestern, 4/29/ Corporation of the second	
3B: 3B: 3B: HR: HR: HR: SB: SB: SB: Value Value Value	8)
3B: 3B: HR: HR: SB: SB: SB: SB: Corponent Pos AB R HR: No Corponent Pos AB R HR: No Mar O1 Vs Duke Optice 2bit 1 0 0 0 0 0 Ogs 2 0 0	8)
HR: HR: SB: S	
SB:	
2019 SEASON Date Opponent Pos AB R H Rei 28 38 HR BB S5 CS HBP S4C SF GDP K PO A E Mar 01 vs Duke 2b 1 0	
Date Opponent Pos AB R H RB 2B B HR BB SB CS HBD SAC SF GDP K PO A E Mar 01 vs Duke 2b 1 0	8)
Date Opponent Pos AB R H RB 2B B HR BB SB CS HBD SAC SF GDP K PO A E Mar 01 vs Duke 2b 1 0	
Mar O1 vs Duke 2b 1 0 <	
Mar 12 at Pittsburgh ph 1 0 0 0 0 0 0 0 0 0 0 0 0 0 0 0 1 0 0 0 Totals 0gs 2 0 0 0 0 0 0 0 0 0 0 0 0 0 0 0 0 0 0	Avg.
Totals 0gs 2 0 0 0 0 0 0 0 0 0 0 0 0 0 0 0 0 0 0	.000
On base pct000 • Slugging pct .000	<u>.000</u> .000
on date per 1000 - Ongging per 1000	
CADEED	
CAREER	
Year avq gp-qs ab r h 2b 3b hr rbi tb slq% bb hbp so qdp ob% si sh sb-att po a e	
2018	fid%
2019	fid% .897 000

vs. No. 21 Duke (3/1): Made season debut.



Vs. Monmouth (2/15-17): Went 3-12 (.416) for the weekend and 4-10-8 with three RB is and two runs in the final two games. vs. No. 21 Duke (3/1-3): Went 4-for-8 in final two games of the series, scoring twice and driving in a run in an 8-7 win in the second game and doubling, tripling and driving in a run in the second game ... Started streak of four games with a hit and RBI. at UCF (3/8-10): Went 3-for-5 with a run, RBI and stolen base in series opener ... Drove in a run in the second game. at Pitt (3/12): Walked and scored. UMass Lowell (3/15-17): Went 3-for-8 with a double and run scored in the first two games. Minnesota (3/24, G2): Went 2-for-3 with two runs scored and a walk. at Purdue (3/29, 31): Went 3-for-8 with an RBI. St. Bonaventure (4/3): Went 2-for-5 with two runs scored.

SEASO AB: 55x; last \$ R: 4x; last \$ H: 4x; last \$ B: 2 2B: 1 AB: 2 H: 2 SB: 1 HR:	St. Bonave a vs. Monm x; last vs. L vs. #21	nture, 4 nture, 4 t UCF, 3 outh, 2 JMW, 3 Duke, 3	4/3 3/8 /16 /16 3/3	R:2 H:3 RBI:4 2B:1 3B:1 HR:1	58x; las 29x; las 4	REER B st St. Bon st St. Bon 4x; las 7x; last v. 7x; last v. st UMass	aventur aventur t at UCI Xavier s. UMW 21 Duke Xavier	e, 4/3/19 F, 3/8/19 , 5/10/18 , 3/16/19 e, 3/3/19 , 5/10/18
Date Occonent Feb 15 vs Monmouth Feb 15 vs Monmouth Feb 17 vs Monmouth Feb 26 vs Epifield-1 Feb 27 vs Epifield-1 Mar 03 vs Duke Mar 04 vs Duke Mar 05 at UCF Mar 16 UMASS LOWELL Mar 24 MINESOTA-1 Mar 25 Mar 24 Mar 34 MINESOTA-1 Mar 34 Mar 34 Mar 34 Mar 34 Mar 34 Mar 34 Mar 34 MARSONAN Mar 34 Mar 40 Mar	Poss AB 'dh 4 'bh 3 'bh 3 'bh 3 'bh 3 'bh 4 'bh 3 'bh 4 'bh 3 'bh 4 'bh 4 'bh 4	20 R H 2 2 0 1 0 2 0 1 0 2 1 1 1 1 1 1 0 1 0 1 1 1 0 2 0 1 1 1 1 1 0 2 0 1 1 2 0 1 1 2 1 1 1 2 1 1 1 2 1 2 1 2 1 2 1 2 1 2 1 2 1 2 1 2 1 2 1 2 <td>19 SI 281 28 0 0 2 0 1 0 0 0 0 0 0 0 0 0 1 0 0 0</td> <td>EASON 38 HR BB 0<</td> <td>SR CS HAP 0 0 0 0 0 0 0 0 0 0 0 0<td></td><td></td><td>$\begin{array}{cccccccccccccccccccccccccccccccccccc$</td></td>	19 SI 281 28 0 0 2 0 1 0 0 0 0 0 0 0 0 0 1 0 0 0	EASON 38 HR BB 0<	SR CS HAP 0 0 0 0 0 0 0 0 0 0 0 0 <td></td> <td></td> <td>$\begin{array}{cccccccccccccccccccccccccccccccccccc$</td>			$ \begin{array}{cccccccccccccccccccccccccccccccccccc$

								C	٩R	E	R												
Year	avg.	gp-gs	ab	r	h	2b	3b	hr	rbi	tb	slg%	bb	hbp	SO	gdp	ob%	sf	sh	sb-att	po	а	е	fld%
2018	.283	35-30	113	16	32	6	0	1	23	41	.363	16	2	35	2	.379	1	1	1-1	60	5	4	.942
2019	.262	27-27	103	12	27	2	1	0	10	31	.301	6	2	27	1	.313	1	1	3-4	154	12	3	.982
TOTAL	.273	62-57	216	28	59	8	1	1	33	72	.333	22	4	62	3	.348	2	2	4-5	214	17	7	.971



	SEASO	N BES	TS				_	С	ARE	ER	BE	STS	_		٦
R: H: RBI: 2B: 3B: HR: .	42x; last 5	at St. Bona Mir last Mir	: India aventu inesot inesot	na, 4 ure, 4 a, 3/ a, 3/	/6 /3 24 24	R:. H: 2E 3E HF	31:2 31:2	2 3.2x; 2 1	last S 2x; la	t. Bo M st M	at Ir nav inne inne	ndiar entu esota esota	na, 2 re, 2 a, 3/ a, 3/	4/6/19 4/3/19 24/19 24/19	9 9 9 9 9 9 9 9 9 9
SB:	1	VS. 4	421 DL		·	SE EAS		1		VS.	. #ZI	I Duł	ke, s	5/ 5/ 15	1
Date Mar 01 Mar 03 Mar 08 Mar 10 Mar 15 Mar 16 Mar 16 Mar 24 Mar 24 Mar 24 Mar 29 Mar 31 Apr 03 Apr 03 Apr 06 Apr 06 Apr 06 Apr 06	Opconent vs Duke at UCF at UCF at UCF dt UCF dt UCF dt UCF dt UCF dt UCF at UCF dt UCF	Pos ph/of *dh *of *of *of *of *of *of *of *of *of *of	AB R 1 0 4 0 3 1 4 0 3 1 1 0 4 0 4 0 3 1 1 0 4 0 1 0 4 0 1 0 1 0 1 0 1 0 1 0 1 0 1 0 1	H RE	_		BB 0 0 1 0 1 0 1 0 0 0 1 0 0 0 0 0 0 0 0 0 0 0 0 0 0 0 0 0 0 0 0 0 0 0 0 0 0	SB CS 0 0 0 0 0 0 0 0 0 0 0 0 0 0 0 0 0 0 0 0 0 0 0 1 1 1 0 0 0 1 0 0 0 1 0 0 0 1 0 0 0 1 0 0 0 1 0 0 0 1 0 2	HBP SAC 0		GDP 0 0 0 0 0 0 0 0 0 0 0 0 0 0 0 0 0 0 0	K PO 0 1 2 1 0 0 0 3 1 0 0 0 0 0 1 1 0 0 0 1 1 0 1 1 0 0 1 1 2 1 2 1 2 1 2 3 3 4 21	A 0 0 0 0 0 0 0 0 0 0 0 0 0 0 0 0 0 0 0	E A0 0 .60 0 .50 0 .33 0 .33 0 .34 0 .34 0 .33 0 .34 0 .33 0 .33 0 .33 0 .33 0 .33 0 .33 0 .35 0 .35 0 0 .35	

vs. No. 21 Duke (3/3): Drew first start of the season and went a career-high 3-for-4. at UCF (3/8-10): Doubled, walked and scored in the series opener ... Singled, drew a bases-loaded walk in a full count and scored as part of a seven-run seventh inning in the series finale. Minnesota (3/24): Went 3-for-7 in a doubleheader ... hit a two-run double in the finale. Bucknell (4/2): Went 3-for-4 with an RBI and run scored.

On base pct.	.393	٠	Slugging pct.	.364	

Year avay appans ab r h 20 3b hr nti the sian% bob hop so addo ob% si sh sbeatt po a e fid%.																							
Year	avq	qp-qs	ab	r	h	2b	3b	hr	rbi	tb	slg%	bb	hbp	SO	qdp	ob%	sf	sh	sb-att	po	а	е	fld9
2018	.100	7-3	10	1	1	0	0	0	0	1	.100	0	0	4	0	.100	0	0	0-0	7	0	0	1.000
2019	.327	17-15	55	7	18	2	0	0	4	20	.364	5	1	14	1	.393	0	0	2-6	21	0	1	.955
TOTAL	.292	24-18	65	8	19	2	0	0	4	21	.323	5	1	18	1	.352	0	0	2-6	28	0	1	.96



vs. Monmouth (2/15-17): Went 4-8 (.500) with three walks, a double and an RBI in Penn State debut and series sweep. vs. Fairfield (2/24): Hit a walk-off home run in the series opener in the bottom of the 11th, finishing the game 2-for-4. vs. No. 21 Duke (3/3): First hit since the walk-off homer was a lead-off home run. at UCF (3/8-10): Went 4-for-13 for the weekend with hits in all three games ... Doubled, drove in a run, scored and was hit by a pitch twice in series opener ... Went 2-for-4 with two doubles, two runs, a walk and stolen base in second game ... Hit a grand slam in the seventh inning to put the game out of reach. at Pitt (3/12): Hit an RBI-double. UMass Lowell (3/15): Reached base three times and scored once. Minnesota (3/23-24): Drove in a run each in the series opener and finale ... Walked and scored twice in the second game. at Purdue (3/29, 31): Went 5-for-8 over the weekend series ... Doubled in both games. St. Bonaventure (4/3): Drove in two on a groundrule double.

SE	ASON BE	STS					CAR	EER	BES	TS		
AB: 6 R:2 H:3 RBI: . 4 2B:2 3B:1 SB:1	3x; last ai ai atx; last a	: Bucki t Purd at U at L : Purdi at India	nell, 4 ue, 3 CF, 3 JCF, 1 JCF, 1 Je, 3, ana, 4	4/3 /31 /10 3/9 /29 4/6	R: H: . RB 2B: 3B: HR	2 3 I:4 :2 :1 :1.		3x; last 	t Buc at Pur at at F at F ast at	knel due UCF, UCF Purd Indi	l, 4/3 , 3/3 , 3/10 =, 3/9 ue, 3 ana,	3/19 1/19 0/19 9/19 3/29 4/6
			20	19 S	EAS	ON						
Tate Cepennert Feb 15 vs Mormouth Feb 16 vs Mormouth Feb 27 vs Mormouth Feb 24 vs Fairfield-2 Feb 25 vs Fairfield-2 Feb 25 vs Fairfield-2 Vs	ELL *2b ELL *2b 1 *2b 2 *dh *of *of	AB R 00 4 1 1 1 0 0 0 0 1 1 2 2 5 4 3 1 1 2 2 5 5 4 3 3 3 3 5 1 2 5 4 3 3 4 5 1 5 4 3 3 0 1 1 2 5 4 3 3 4 1 5 5 5 4 3 3 3 3 5 1 2 5 4 3 3 0 1 1 5 4 3 0 0 1 1 5 4 5 5 5 5 5 5 5 5 5 5 5 5 5 5 5 5	1 1 2 2 0 0 0 0 0 1 1 2 1 1 1 1 0 0 2 3 0 0 1 1 1	$ \begin{array}{cccccccccccccccccccccccccccccccccccc$	3B HR 0	BB SB 1 1 2 0 0 0 11 5	CS HBP 6 0 0 0 1 0 0 0 0 0 1 0 0 0 0 0 0	SAC SF G 0	DP K 0 0 0 1 1 0 0 1 2 1 0 0 0 1 2 1 0 0 0 1 2 1 0 0 0 1 1 1 1 1 1 24	1313121411421120200112231	A 2 0 1 0 0 0 0 0 0 0 1 1 0 1 0 2 0 2 2 2 0 0 0 0	Avg 5000 5000 3500 3273 2676 2460 2467 2466 2466 2467 2679 2669 2669 2669 2669 2669 2669 26

On base pct. .364 • Slugging pct. .511

								C	AR	H	ER												
Year	avg	gp-gs	ab	r	h	2b	3b	hr	rbi	tb	slg%	bb	hbp	SO	gdp	ob%	sf	sh	sb-att	po	а	е	fld%
2019 TOTAL	.261 .261	26-26 26-26		14 14		9 9	1 1				.511 .511						2 2		5-7 5-7				.897 .897

					olly solly s	Sprin Sprin mics	ngs, ngs S		10 •	185	5	
G-GS	AVG	AB	C/ R	AREI H	ER V 2B	S. Pl 3B	TT HR	RBI	BB	K	SB-A	
6-6	.150	ав 20	к 4	3	0	зв 1	0	1	ББ 5	к 3	о-0	
			S	EAS			S					

vs. Monmouth (2/15-17): Went 2-for-4 with a double and two RBIs in second game of the series and singled and drove in a run in the finale. vs. Fairfield (2/24): Went 2-for-4 with three RBIs in the second game of a doubleheader. vs. No. 21 Duke (3/3): First hit since the walk-off homer was a lead-off home run. at UCF (3/8-10): Drove in a run each in the final two games of the series ... Doubled in the second game ... Was hit by a pitch in a full count with the bases loaded in the finale, contributing to a seven-run seventh inning. UMass Lowell (3/16): Hit an RBI-single, stole second and scored. Minnesota (3/24, G1): Hit an RBI-single. Binghamton (3/26): Went 2-for-4 with two runs scored.

SEASON BESTS	CAREER BESTS
AB:5at UCF, 3/8 R:22x, last Bucknell, 4/3 H:23x, last at Indiana, 4/5 RBI:3vs. Fairfield, 2/24	AB: 6 5x; last at Michigan, 4/21 R:3 Northwestern, 4/28/18 H:4 Niagara, 3/18/16 RBI:32x; last vs. Fairfield, 2/24/19
28:1	2B:2vs. Lafayette, 4/25/18 3B:16x; last at UCSB, 3/5/18 HR:14x; last at Indiana 5/12/17
SB:1	SB:20x; last UMass Lowell, 3/16/19 EASON 38 HR BB SB CS HBP SAC SF COP K PQ A E Avg

Date	opponent	103	~ <u>~</u>	15	- U	INDI	20	20	1115	00			101	JAC		ODI -	15	10	~		my	
Feb 15	vs Monmouth	*ss	3	Q	Q	Q	0	Q	Q	Q	Q	Q	Q	Q	Q	Q	1	0	3	1	.000	
Feb 16	vs Monmouth	*SS	4	Q	2	2	1	Q	Q	Q	Q	0	Q	Q	Q	Q	1	1	2	0	.286	
Feb 17	vs Monmouth	*ss	4	0	1	1	0	0	0	0	0	0	0	0	0	0	2	1	0	0	.273	
Feb 24	vs Fairfield-1	*ss	3	1	0	0	0	0	0	1	0	0	0	1	0	0	1	1	2	0	.214	
Feb 24	vs Eairfield-2	*SS	4	1	2	3	Q	Q	Q	Q	1	0	Q	Q	Q	Q	2	1	1	1	.278	
Feb 25	vs Fairfield	*ss	3	0	1	0	0	0	0	0	0	1	0	0	0	0	1	2	1	0	.286	
Mar 01	vs Duke	*ss	2	0	0	0	0	0	0	0	0	0	0	0	0	0	0	2	1	0	.261	
Mar 02	vs Duke	*ss	3	0	0	0	0	0	0	1	0	0	0	0	0	0	0	- 3	1	0	.231	
Mar 03	vs Duke	*ss	2	0	0	0	0	0	0	1	1	0	0	0	0	1	1	3	0	0	.214	
Mar 08	at UCF	*ss	5	0	0	0	0	0	0	0	0	0	0	0	0	0	3	4	2	0	.182	
Mar 09	at UCF	*ss	4	0	1	1	1	0	0	0	0	0	0	0	0	0	2	1	0	1	.189	
Mar 10	at UCF	*ss	4	1	1	1	0	0	0	0	0	0	1	0	0	0	0	2	2	0	.195	
Mar 12	at Pittsburgh	*ss	2	1	0	0	0	0	0	3	0	0	0	0	0	0	1	3	2	0	.186	
Mar 15	UMASS LÖWELL	*ss	2	0	0	0	0	0	0	0	0	1	1	0	0	0	1	1	2	0	.178	
Mar 16	UMASS LOWELL	*ss	4	1	1	1	0	0	0	0	1	0	0	0	0	0	1	3	1	2	.184	
Mar 17	UMASS LOWELL	*ss	3	0	0	0	0	0	0	1	0	0	0	0	0	0	2	2	3	0	.173	
Mar 23	MINNESOTA	*ss	3	0	0	0	0	0	0	0	0	0	0	0	0	0	3	0	1	0	.164	
Mar 24	MINNESOTA-1	*ss	3	0	1	1	0	0	0	1	0	0	0	0	0	0	0	0	1	0	.172	
Mar 24	MINNESOTA-2	*ss	3	0	0	0	0	0	0	0	0	0	0	0	0	0	1	1	1	0	.164	
Mar 26	BINGHAMTON	*ss	4	2	2	0	0	0	0	0	0	0	0	0	0	0	0	2	3	0	.185	
Mar 29	at Purdue	*ss	3	0	0	0	0	0	0	0	0	0	0	0	0	0	1	2	3	0	.176	
Mar 31	at Purdue	*ss	4	0	0	0	0	0	0	0	0	0	0	0	0	0	2	2	2	0	.167	
Apr 02	BUCKNELL	*ss	2	2	1	0	0	0	0	1	0	0	0	1	0	0	0	0	2	1	.176	
Apr 05	at Indiana	*ss	3	1	2	1	0	0	1	1	0	0	0	0	0	0	1	2	0	0	.195	
Apr 06	at Indiana-1	*ss	3	1	1	0	0	0	0	1	0	0	0	0	0	1	0	2	2	0	.200	
Apr 06	at Indiana	*ss	2	0	0	0	0	0	0	1	0	0	0	0	0	0	2	1	1	0	.195	
Totals		26gs	82	11	16	11	2	0	1	12	3	2	2	2	0	2	29	42	39	6	.195	
		-																				

On base pct. .312 • Slugging pct. .256

CAREER																							
Year	avg	qp-qs	ab	r	h	2b	3b	hr	rbi	tb	slg%	bb	hbp	SO	qdp	ob%	sf	sh	sb-att	po	а	е	fldS
2016	.213	53-52	202	24	43	4	2	0	11	51	.252	11	2	39	0	.257	3	8	6-8	74	144	18	.92
2017	.255	49-49	196	29	50	9	3	4	19	77	.393	15	2	34	4	.315	0	1	7-11	91	127	10	.95
2018	.189	42-37	122	17	23	6	1	0	8	31	.254	21	1	26	0	.308	2	2	4-6	66	80	5	.96
2019	.195	26-26	82	11	16	2	0	1	11	21	.256	12	2	29	2	.313	0	2	3-5	42	39	6	.93
TOTAL	.219	170-164	602	81	132	21	6	5	49	180	.299	59	7	128	6	.294	5	13	20-30	273	390	39	.94



vs. Monmouth (2/15-17): Went 3-for-8 with a double, RBI and two runs scored in final two games of the weekend. vs. Fairfield (2/24-25): Opened series going 2-for-5 for second-straight two-hit game ... Scored run in each of the two remaining games. vs. No. 21 Duke (3/2): Doubled, walked and scored in 8-7 win. UMass Lowell (3/16): Came in as a pinch hitter and drove in one run off an infield single. Binghamton (3/26): Drove in two runs and went 3-for-4 with a double.

SE	ASON BE	STS					C/	AREE	R B	ES.	ΓS			
AB:5	.2x; last vs. F	airfield	, 2/24		AB:	6			at	Mich	niga	n, 4	/21,	/18
R:1	7x; last Mir	nnesota	, 3/24		R:	2			3x; las	st vs.	NJI	IT, 3	/18,	/18
Н:З	Bing	namton	, 3/26		H:	3		3x; la	ist Bir	ighai	mto	n, 3,	/26,	/19
RBI:2	Bing	namton	, 3/26		RBI:	3				.at E	Elor	n, 2/	/17/	′18
2B:1	4x; last Bing	namton	. 3/26		2B: .	1	13x;	last E	Bingh	amt	ton,	3/	26/	'19
					3B:	1		Mou	nt Št.	Ма	rv's	. 4/	′18́/	′18
HR:								x; las						
SB:1	. 4x: last vs.	#21 Duk	e. 3/3					, last						
	,							.,				-, -	, -,	
			2019	SE/	ASC	DN								
Date Opporent Feb 16 vs Monmou Feb 16 vs Monmou Feb 24 vs Fairfield- Feb 24 vs Fairfield- Feb 25 vs Fairfield- Feb 25 vs Fairfield- Mar 03 vs Duke Mar 04 uCF Mar 09 at UCF Mar 15 UMASSLO Mar 15 UMASSLO Mar 24 MINNESOT Mar 26 BINGHAM Mar 31 at Purdue Apr 06_ at Indiana-1 Totals On base pct. 338 · S	hh *3b hh *3b 2 *3b 3b *3b *3b *3b *3b *3b *3b *	AB R 4 0 5 0 2 1 3 0 4 0 4 0 61 7	H R81 0 0 0 1 0 2 1 2 0 0 0 1 0 0 0 1 0 0 0 1 0 0 0 1 0 0 0 0	2B 3E 0 0 0 0 0 0 0 0 0 0 0 0 0 0 0 0 0 0 0		1 0 0 0 1 1 2 0 0 0 1 0 0 0 1 0 0 0 1	B CS F 0 0 10 0 0 0 1 0 0 0 1 0 0 0 0 0 0 0 0	HBP SAC 0 0 0 0 1 0 0 0 0 0 0 0 0 0 0 0 0 0 0 <td>SF GD0 0 0 0 0 0 0 0 0 0 0 0 0 0 0 0 0 0 0 0</td> <td></td> <td>PO 1 1 0 1 0 1 0 0 0 0 0 0 1 1 1 3 0 0 1 2 1 1 2</td> <td>A 2 0 2 3 0 1 0 1 3 0 2 2 0 0 0 2 3</td> <td></td> <td>Avg .000 .143 .250 .294 .263 .261 .231 .231 .241 .226 .216 .182 .206 .195 .182 .200 .195 .182 .200 .195 .184 .226 .214 .226 .195 .182 .201 .195 .195 .195 .195 .195 .294 .201 .231 .231 .241 .241 .256 .294 .241 .241 .256 .294 .241 .241 .226 .216 .241 .241 .226 .216 .241 .241 .226 .216 .241 .241 .226 .216 .241 .241 .226 .216 .241 .226 .216 .241 .226 .216 .241 .226 .216 .241 .226 .216 .241 .226 .216 .241 .226 .216 .241 .226 .216 .241 .226 .216 .241 .226 .216 .241 .226 .216 .241 .226 .216 .241 .241 .226 .216 .241 .241 .226 .216 .241 .226 .216 .241 .226 .241 .241 .226 .246 .246 .216 .246 .246 .246 .246 .246 .246 .246 .24</td>	SF GD0 0 0 0 0 0 0 0 0 0 0 0 0 0 0 0 0 0 0 0		PO 1 1 0 1 0 1 0 0 0 0 0 0 1 1 1 3 0 0 1 2 1 1 2	A 2 0 2 3 0 1 0 1 3 0 2 2 0 0 0 2 3		Avg .000 .143 .250 .294 .263 .261 .231 .231 .241 .226 .216 .182 .206 .195 .182 .200 .195 .182 .200 .195 .184 .226 .214 .226 .195 .182 .201 .195 .195 .195 .195 .195 .294 .201 .231 .231 .241 .241 .256 .294 .241 .241 .256 .294 .241 .241 .226 .216 .241 .241 .226 .216 .241 .241 .226 .216 .241 .241 .226 .216 .241 .241 .226 .216 .241 .226 .216 .241 .226 .216 .241 .226 .216 .241 .226 .216 .241 .226 .216 .241 .226 .216 .241 .226 .216 .241 .226 .216 .241 .226 .216 .241 .226 .216 .241 .226 .216 .241 .241 .226 .216 .241 .241 .226 .216 .241 .226 .216 .241 .226 .241 .241 .226 .246 .246 .216 .246 .246 .246 .246 .246 .246 .246 .24
0110000 poi: 1000 0	rugging pot202			_										
				\ RE	ъÞ									

								C	AF	SE	ER												
Year	a/d	qp-qs	ab	ſ	h	2b	3b	hr	rbi	tb	slq%	bb	hbp	SO	qdp	ob%	sf	sh	sb-att	po	а	е	fld%
2016	.260	28-23	77	5	20	2	0	0	8	22	.286	6	4	17	0	.345	0	2	1-1	44	51	1	.990
2017	.129	10-8	31	3	4	2	0	0	2	6	.194	4	1	10	1	.250	0	0	1-1	0	0	0	.000
2018	.234	47-47	171	22	40	5	1	4	22	59	.345	27	3	39	7	.343	3	0	5-6	37	44	9	.900
2019	.197	20-17	61	7	12	4	0	0	4	16	.262	11	2	21	1	.338	0	1	4-5	12	23	3	.921
TOTAL	.224	105-95	340	37	76	13	1	4	36	103	.303	48	10	87	9	.334	3	3	11-13	93	118	13	.942

1				K	ris (R ershe	0190	МЕ а.	R	2	2	3
				He	ershe	ey		ns A	rts &	Sc	iences
~			IG	So	. • 1	F • 1	R/R	• 5	-10 •	16	6
					ER V	-					
G-GS 2-2	AVG .250	AB 8	R O	Н 2	2B 1	3B 0	HR 0	RBI 1	BB 1	K 3	SB-A 1-1

SEASON NOTES

vs. Monmouth (2/15-17): Walked five times and tallied one hit in the final two games, leading to three runs scored. vs. No. 21 Duke (3/2): Hit three home runs and went 4-for-4 with six RBIs ... Became third to tie team record for home runs in a game. at UCF (3/8-10): Went 2-for-5 with two RBIs in win in series opener and went 4-for-6 with a run scored in the finale. at Pitt (3/12): Doubled, walked and drove in the goahead run in the fifth inning off a fielder's choice ... Finished the day 2-for-4 with a walk and stolen base. UMass Lowell (3/15-17): Drove in two runs in the series opener ... Hit a triple in the bottom in the ninth and scored the game-winning run ... Reached base twice and scored in a 3-2 win the series finale. Minnesota (3/23-24): Reached base five times over the weekend, doubling twice and scoring twice. Bucknell (4/2): Drove in three runs on a double and scored.

SEASO	N BESTS			CARE	ER BE	STS		
AB:6	at UCF,	3/10	AB:6		ē	at UCF	, 3/10)/19
R:3	vs. #21 Duke	e, 3/2	R:3		vs. #2	21 Duk	e, 3/2	2/19
H:4	2x; last at UCF,	3/10	H:4		k; last a	at UCF	, 3/10)/19
RBI:6	vs. #21 Duke	e, 3/2	RBI:6		vs. #2	21 Duk	e, 3/2	2/19
2B:3x,	last Minnesota,	3/24	2B:2		.Michig	ian Sta	te, 5/4	4/18
3B:1 2x; las	t UMass Lowell,			3x				
HR:3	vs. #21 Duke	e, 3/2	HR:3	· · · · · · · · · · · · · · · · · · ·	vs. #2	21 Duk	e, 3/2	2/19
SB:15×	, last at Indiana	a, 4/6	SB:1	5x, I	ast at I	ndiana	a, 4/6	5/19
	2	2019 SE	ASON					
Date Opponent Feb 15 vs Monmouth	Pos AB R H *of 4 0 0	H RBI 2B 3B		SB CS HBP SAC	SF GDP	K PO 1 2	A E 0 0	Avg .000

Feb 15	vs Monmouth	*of	4	0	0	0	0	0	0	0	0	0	0	0	0	0	1	2	0	0	.000
Feb 16	vs Monmouth	*of	3	1	0	0	0	0	0	23	Q	1	0	0	0	0	1	2	0	0	.000
eb 17	vs Monmouth	*of		2	- 1	0	0		0	3	1	0	0		Q	0	0	4	0		.111
eb 24	vs Fairfield-1	*of	4	0	1	1	1	0	0	1	0	0	0	0	Q	0	- 1	4	0	0	.154
eb 24	vs Fairfield-2	*of/2b	4	0	1	0	0	1	0	0	0	0	0	0	0	0	2	0	1	0	.176
eb 25	vs Fairfield	*of	3	2	0	0	0	0	0	0	1	0	1	0	0	0	1	4	0	0	.150
Aar 01	vs Duke	*of	2	0	0	0	0	0	0	1	0	0	0	0	0	0	1	1	0	0	.136
1ar 02	vs Duke	*of	4	3	4	6	0	0	3	0	1	0	0	0	0	0	0	- 3	0	0	.269
Aar 03	vs Duke	*of	3	0	0	0	0	0	0	1	0	0	0	0	0	0	2	0	0	0	.241
Aar 08	at UCF	*of	5	0	2	2	0	0	0	0	0	0	0	0	0	0	1	3	0	0	.265
lar 09	at UCF	*of	4	0	0	0	0	0	0	0	0	0	0		0	0	- 1	0	1		.237
1ar 10	at UCF	*of/of	6	1	4	0	0	0	0	0	0	0	0	0	0	0	2	4	0	0	.295
lar 12	at Pittsburgh	*of/of	4	0	2	1	1	0	0	1	1	0	0	0	0	0	1	1	0	0	.312
Aar 15	UMASS LÖWELL	*of	3	0	1	2	0	0	0	0	0	0	0	0	1	0	0	1	0	0	.314
Aar 16	UMASS LOWELL	*of	5	1	1	0	0	1	0	0	0	0	0	0	0	0	3	2	0	0	.304
Aar 17	UMASS LOWELL	*of	4	1	1	0	0	0	0	1	0	0	0	0	0	0	2	4	1	0	.300
Aar 23	MINNESOTA	*of	4	0	1	0	1	0	0	0	0	0	0	0	0	0	1	3	0	0	.297
lar 24	MINNESOTA-1	*of	3	1	1	2	1	0	0	1	0	0	0	0	0	0	1	6	0	0	.299
Aar 24	MINNESOTA-2	*2b *2b	23	1	0	0	0	0	0	2	0	0	0	0	0	0	1	2	3	0	.290
Aar 26	BINGHAMTON	*2b	3	0	1	2	0	0	0	1	0	0	0	0	0	0	1	2	4	0	.292
Aar 29	at Purdue	*2b	3	0	0	0	0	0	0	1	0	0	0	0	0	0	2	1	0	0	.280
Aar 31	at Purdue	*2b	4	0	1	0	0	0	0	1	0	0	0	0	0	1	1	0	4	0	.278
pr 02	BUCKNELL	*2b	4	1	1	3	1	0	0	1	0	0	0	Õ	0	0	1	3	3	1	.277
br 03	ST. BONAVENTURE	*2b	5	0	1	0	0	0	0	0	0	0	0	0	0	0	1	2	0	0	.273
lor 05	at Indiana	*2b	4	0	0	0	0	0	0	1	0	0	0	0	0	0	2	0	2	0	.261
or 06	at Indiana-1	*2b	4	0	1	0	0	0	0	0	0	0	0	0	0	0	2	2	3	0	.260
otals	at Indiana	*2b 27gs	4	0	1	0	0	0	0	0	1	0	0	0	0	1	0	2	1	0	.260
		27as	100	14	26	19	5	2	- 3	18	5	1	1	0	1	2	32	58	23	-1	260

							C	٩R	E	ER												
avg	gp-gs	ab	ſ	h	2b	3b	hr	rbi	tb	slg%	bb	hbp	50	gdp	ob%	sf	sh	sb-att	po	а	е	fld%
.224	21-12	49	6	11	5	1	0	5	18	.367	3	1	11	1	.283	0	0	0-0	28	17	3	.938
.260	27-27	100	14	26	5	2	3	19	44	.440	18	1	32	2	.375	1	0	5-6	58	23	1	.988
.248	48-39	149	20	37	10	3	3	24	62	.416	21	2	43	3	.347	1	0	5-6	86	40	4	.969
	.224 .260	avg gp-gs .224 21-12 .260 27-27 .248 48-39	.224 21-12 49 .260 27-27 100	.224 21-12 49 6 .260 27-27 100 14	.224 21-12 49 6 11 .260 27-27 100 14 26	.224 21-12 49 6 11 5 .260 27-27 100 14 26 5	avg gp-gs ab r h 2b 3b .224 21-12 49 6 11 5 1 .260 27-27 100 14 26 5 2	avg gp-gs ab r h 2b 3b hr .224 21-12 49 6 11 5 1 0 .260 27-27 100 14 26 5 2 3	avg gp-gs ab r h 2b 3b hr rbi .224 21-12 49 6 11 5 1 0 5 .260 27-27 100 14 26 5 2 3 19	avg gp-gs ab r h 2b 3b hr rbit tb .224 21-12 49 6 11 5 1 0 5 18 .260 27-27 100 14 26 5 2 3 19 44	.224 21-12 49 6 11 5 1 0 5 18 .367 .260 27-27 100 14 26 5 2 3 19 44 .440	avg gp-gs ab r h 2b 3b hr rbi 1b slg% bb .224 21-12 49 6 11 5 1 0 5 18 .367 3 .260 27-27 100 14 26 5 2 3 19 44 .440 18	avg gp-gs ab r h 2b 3b hr rbl tb slq% bb hbp 224 21-12 49 6 11 5 1 0 5 18 .367 3 1 .260 27-27 100 14 26 5 2 3 19 44 .440 18 1	avg gp-gs ab r h 2b 3b hr rbi tb slg% bb hbp so .224 21-12 49 6 11 5 1 0 5 18 .367 3 1 11 .260 27-27 100 14 26 5 2 3 19 44 .440 18 1 32	avg gp-gs ab r h 2b 3b hr rbi tb slq% bb hbp so gdp .224 21-12 49 6 11 5 1 0 5 18 .367 3 1 11 1 .260 27-27 100 14 26 5 2 3 19 44 .440 18 1 32 2	avg go go ab r h 2b 2b h r bit tight bit stage stage	micity constraints right h	ang ap gs ab r h 2b 3b hr nd 1b signs bb hop so gdp cb% sf sh 224 21-12 49 6 11 5 1 0 5 18 367 3 1 11 1 283 0 0 260 27-27 100 14 26 5 2 3 19 44 440 18 1 3 2 3.375 1 0	ang ga-gat ab r h 20 26 hr rb 16 signs bb https so gats cb% of sh sbatt 224 21-12 49 6 11 5 1 0 5 18 367 3 1 11 1 283 0 0 0-0 260 27-27 100 14 26 5 2 3 19 44 440 18 1 32 2 375 1 0 5-6	ang ga-ga: 26 r h 26 20 hr rt3 15 start po 224 21-12 49 6 11 5 1 0 5 18 367 3 1 11 1 283 0 0 0-0 28 260 27-27 100 14 26 5 2 3 19 44 .440 18 1 32 2 .375 1 0 56 58	and docat eld i h 26 35 hr for 10 14 for signification of the second of	ang apaga ako r h 26 26 hr dd 15 signi bi higo so gab dolli si sh sbahi po a s 224 21-12 49 6 11 5 1 0 5 18 367 3 1 11 1 283 0 0 0-0 28 17 3 260 27-27 100 14 26 5 2 3 19 44 A40 18 1 32 2 375 1 0 5-6 58 23 1

S Mason NADEAU	SEASON BESTS AB:		
Lansdale, Pa. North Penn Supply Chain & Information Systems Jr. • OF • L/R • 5-10 • 175	2019 SEASON Date Opponent Pos AB R H R SEASON Date Opponent Pos AB R H R SEASON Feb 15 SAC SF COP K PO A A Feb 24 vs Fairfield-2 of 2 0 <th 2"2"2"2"2"2"2"2"2"2"2"2"2"<="" colspan="2" th=""></th>		
CAREER VS. PITT G-GS AVG AB R H 2B 3B HR RBI BB K SB-A 3-2 .143 7 0 1 0 0 2 0 1 0-0	On base pct. 211 • Slugging pct467		

vs. Fairfield (2/24): Drove in a run on a sacrifice fly. at UCF (3/10): Hit a pinchhit home run and walked and scored. at Pitt (3/12): Drove in a run on a sacrifice fly. UMass Lowell (3/16): Drove in a run on a triple in the sixth inning and hit into an error in the bottom of the ninth to allow the game-winning run to score. Minnesota (3/24, G2): Drove in a run in the ninth.

								C/	٩R	EE	R												
Year	avg	gp-gs	ab	r	h	2b	3b	hr	rbi	tb	slg%	bb	hbp	SO	gdp	ob%	sf	sh	sb-att	po	а	е	fid%
2017	.308	35-34	130	24	40	4	1	2	14	52	.400	11	1	28	0	.366	0	1	10-11	103	3	3	.972
2018	.202	42-29	104	15	21	3	1	1	13	29	.279	18	1	30	0	.325	0	1	7-7	50	0	5	.909
2019	.133	8-3	15	4	2	0	1	1	5	7	.467	2	0	5	1	.211	2	0	0-0	2	0	0	1.000
TOTAL	.253	85-66	249	43	63	7	3	4	32	88	.353	31	2	63	1	.338	2	2	17-18	155	3	8	.952

Ĩ				C	90.9	N	2202	DR		F	2	AB: R: H: 2B: 3B: HR: SB:
2			10	Co Ki	ill Ru onne nesio	llsvi olog	lle A y		6-0	•	200	Date O Feb 16 vs Feb 24 vs Feb 25 vs Mar 10 ai Mar 10 ai Mar 15 U Mar 16 U Mar 26 B Apr 02 B Apr 02 S
			C,	ARE	ER V	S. PI	TT					Totals
G-GS 1-1	AVG .333	AB 3	R O	H 1	2B 0	3B 0	HR 0	RBI 0	BB 0	K 1	SB-A 0-0	
Has ent	ered prim	arily as ar			ON N ensive			t.				Year 2018 2019 TOTAL

	SEASO	N BES	STS						(CAF	REE	R	BE	STS			
AB: .	1 2x; las [.]	t UMas	s Low	ell, I	3/16	/	AB:	4			St. E	Sona	ave	ntur	e, 5,	/14/	/18
R:						F	₹:	1				6x;	last	: Xav	ier, !	5/11,	/18
H:						ł	┨:	1				4x;	last	t Xav	ier,	5/11,	/18
RBI:						F	RBI:	2						Xavi	er, 5	5/11/	/18
2B:						4	2B:	1						Xavi	er, 5	5/11/	/18
3B:						-	3B:.	1					at	t Eloi	n, 2	/18/	/18
HR:						ł	HR:										
SB:						0	SB:	1			M	lt. S	t. M	1ary'	s, 4	/18/	/18
				20	019	-											
eb 16	Opponent vs Monmouth	Pos of	AB F	0	RBI 21	0 0	HR 0	0	SB (CS HBP	SAC 0	0	DP 0	K PO 0 1	A 0	E O	Avg .000.
eb 24 eb 25	vs Fairfield-2 vs Fairfield	of	0 0	0	0		0	0	0	0 0	0	0 0	0	0 0	0	0	.000
Aar 01 Aar 10	vs Duke at UCF	of	1 0	Ő	0	ÖÖ ÖÖ	0 0	Ő	Õ	0 0	Ő	0 0	Ő	0 1	Ő	Ő	.000
Aar 15	UMASS LOWELL	of	0 0	Ŏ	Ŏ		Ö	Ŏ	ŏ		ŏ	Ö	Ő	ŏ ŏ	Ő	Ő	.000
Aar 16 Aar 26	UMASS LOWELL BINGHAMTON	of	ÓČ	0	Õ I	0 0	0	Ó	Ŏ	0 0	Ŏ	ŏ	Ō	0 0	ŏ	Ő	.000
pr 02 pr 05 otals	BUCKNELL at Indiana	of of	0 0	0	0		0	0	0	0 0	0	0	0	0 0	0	0	.000
otals		Ogs	2 0	0	0 1	0 0	0	1	0	0 0	0	0	0	1 4	0	0	.000
) n haaa	not 200 - Olivanina not	000															

 CAREER

 and
 and

92 7 1 .990 4 0 0 1.000 96 7 1 990

	F			P W Mu Co	ylie, urray omm	D Texa Sta unic	as. te C atio	ns A	ge/W	Sci	e East iences 23	
			C/	ARE	ER V	S. PI	тт					٦
G-GS 1-1	AVG .400	AB 5	R 1	H 2	2B 1	3B 0	HR 0	RBI 0	BB 0	K 1	SB-A 0-0	
			S	EAS			s					

 SEASON NOTES
 On be

 vs. Monmouth (2/16): Made Penn State debut as a pinch-hitter. vs. Fairfield
 On be

 (2/24): Made first Penn State start as a catcher. at Pitt (3/12): Hit a double in second inning and scored off a Justin Williams' double two batters later.
 UMass Lowell (3/15-17): Doubled twice and scored a run in game two of the series.

 Minnesota (3/24, G1): Drew a bases-loaded walk.
 Image: Content of the series in the se

R: H: RBI: . 2B: 3B: HR:	SEASC 52x; las 14x; la: 22x; las	t UMass st Bingh t UMass Mir UMass	s Lov namt s Lov nneso s Lov	on, 3 vell, ota, 3 vell,	3/26 3/16 3/24 3/16	R: H: RBI	1 2 :1 2	4x	2x; ; las 2x;	ast l t Bin ast l N	JMa gha JMa 1inr JMa	ass amt ass neso ass	Lov Lov ota Lov	, 3/ wel , 3/ wel	(26, I, 3, (24, I, 3,	/19 /16 /19 /16
Date Feb 16 Feb 25 Mar 01 Mar 02 Mar 02 Mar 09 Mar 10 Mar 12 Mar 16 Mar 17 Mar 24 Mar 16 Mar 26 Mar 26 Mar 26 Mar 02 Apr 06 Totals	Copponent vs Monmouth vs Fairlield vs Duke vs Duke st UCF at UCF	Pos ph/c *c *dh *c *c *c *c *c *c *c *c *c *c *dh *c *c *c *c *c *c *c *c *c *c *c *c *c	AB 322222331555333443224444	2 (R H 0 1 0 0 0 0 0 1 0 0 0 1 1 1 0 0 0 0 1 1 1 2 1 2 0 0 0 0 1 1 1 0 0 1 1 1 0 0 0 0 1 1 1 0 1 0 1 0 1 1 1 0 1				B CS 0 0 0 0 0 0 0 0 0 0 0 0 0 0 0 0 0 0 0 0 0 0 0 0 0 0 0 0 0 0 0 0 0 0 0 0 0 0	HBP S 1 1 0 1 0 1 0 1 0 0 0 0 0 5 5	AC SF 0	GDP 0 0 0 0 0 0 0 0 0 0 0 0 0 0 0 0 0 0 0	K 0 1 1 1 0 0 0 0 1 2 2 0 1 2 0 3 14	PO 2 13 6 0 8 10 11 1 9 13 0 10 11 124	A 1 3 1 0 1 1 0 0 1 0 4 0 2 0 0 0 1 4	E 0 0 0 0 0 0 0 0 0 0 0 0 0 0 0 0 0 0 0	Avg .000 .333 .200 .143 .222 .182 .210 .250 .250 .250 .250 .250 .226 .229 .211 .225 .227 .227

								C/	٩R	E	R												
(ear	avq	qp-qs	ab	r	h	2b	3b	hr	rbi	tb	slq%	bb	hbp	SO	qdp	ob%	sf	sh	sb-att	po	а	е	fld%
2019 FOTAL		16-14 16-14									.318 .318									124 124			

S Isaiah PAYTON Newark, Del	SEASON BESTS CAREER BESTS AB:3 St. Bonaventure, 4/4 AB:3 St. Bonaventure, 4/4 R:1 St. Bonaventure, 4/4 AB:3 St. Bonaventure, 4/4 H:1 St. Bonaventure, 4/4 RBI:1 St. Bonaventure, 4/4 RBI:1 St. Bonaventure, 4/4 RBI:1 St. Bonaventure, 4/4 2B:1 St. Bonaventure, 4/4 RBI:1 St. Bonaventure, 4/4/19 2B:1 St. Bonaventure, 4/4 RBI:1 St. Bonaventure, 4/4/19 3B: HR: SB: SB:
Newark, Del. The Episcopal Academy Division of Undergraduate Studies	2019 SEASON Date: Construction Construction<
Fr. • IF • R/R • 6-1 • 195	On base pct333 • Slugging pct400
CAREER VS. PITT G-GS AVG AB R H 2B 3B HR RBI BB K SB-A Has not appeared H H AB AB H AB AB <th></th>	
SEASON NOTES vs. No. 21 Duke (3/1): Made collegiate debut. St. Bonaventure (4/3): Made first career start and hit an RBI-double and scored.	Year and r h 20 3L f h 1 1 0 1 2 400 1 0 3 2 400 1 0 3 1 2 3 0 0 0 1 2 2 600 TOTAL 200 3.1 5 1 1 1 0 0 1 2 3 0 0 0 1 2 2 600



SEAS	ON BESTS	CAREER BESTS
AB:1	vs. #21 Duke, 2/24	AB: 45x; last Pitt, 4/18/17
R:1	2x; last at UCF, 3/10	R:2vs. Army, 2/20/16
Н:		H:2 3x; last Rhode Island, 3/23/16
RBI:		RBI:2vs. New York Tech, 3/11/16
2B:		2B:1at UC Davis, 3/8/17
3B:		3B:1
HR:		HR:1vs. New York Tech, 3/11/16
SB:		SB:1vs. Army, 2/20/16
	2019 S	EASON
Date Opponent Feb 24 vs Fairfield-1	Pos AB R H RBI 2B	3B HR BB SB CS HBP SAC SF GDP K PO A E Avg
Mar 01 vs Duke	pr 0 1 0 0 0 ph 1 0 0 0 0	
Mar 10 at UCF Mar 26 BINGHAMTON	pr 0 1 0 0 0 pr 0 0 0 0 0	
Totals	0gs 1 2 0 0 0	0 0 0 0 1 0 0 0 1 0 0 .000

On base pct. .000 • Slugging pct. .000

Runs scored: 1, St. Bonaventure, Apr 03, 2019 Walks: 1, St. Bonaventure, Apr 03, 2019 Struck out: 2, St. Bonaventure, Apr 03, 2019 At bats: 3, St. Bonaventure, Apr 03, 2019 Field chances: 5, St. Bonaventure, Apr 03, 2019 Putouts: 1, St. Bonaventure, Apr 03, 2019

CAREER

.250 4 1 3 0-0 SEASON NOTES vs. Fairfield (2/24): Scored game-winning run as a pinch-runner. at UCF (3/10): Pinch-ran and scored.

5	Curtis ROBISON Dillsburg, Pa.	SEASON BESTS CAREER BESTS AB:44x; last vs. #21 Duke, 3/2 AB:54x; last Michigan State, 5/4 R:13x; last vs. Fairfield, 2/24 AB:54x; last Michigan State, 5/4 H:2vs. Fairfield, 2/24 H:26x; last Fairfield, 2/24/19 PBI:2vs. Fairfield, 2/24 RBI:22x; last vs. Fairfield, 2/24/19 BB:1vs. Fairfield, 2/24 BBI:22x; last vs. Fairfield, 2/24/19 BB:1vs. Monmouth, 2/17 BB:19x; vs. Fairfield, 2/24/19 BB:1sx; last vs. Monmouth, 2/17 BB:16x; last Xavier, 5/10/18 VBI SEASON 2019 SEASON
	Northern York Communication Arts & Sciences So. • OF/IF • L/L • 6-2 • 225	Date Opponent Pos AB R H RB 2B 3B HR BB SB CS HBP SAC SF GDP K PO A E Avg Feb16 vs Monmouth "of 3 0 1 0 1 1 0 0 0 0 0 0 0 0 0 1 1 0 0 </td
	AREER VS. PITT	Mar10 at UCF *of 2 0 <t< th=""></t<>
G-GS AVG AB R 2-1 .000 2 0	H 2B 3B HR RBI BB K SB-A 0 0 0 0 0 0 1 0-0	On base pct. 216 • Slugging pct. 273
	SEASON NOTES	CAREER Ver and mods alt r b 20 3h br this single bh bho so onto oblik si sh shatt on a e liftik
	solo home run. vs. Fairfield (2/24): Went 2-for-4	term and dp dp an time and time tim time time tim

F			Shea SB Dakley	R	AN if	TI	2	7	SEASON BESTS CAREER BESTS AB:. 42x; last vs. Fairfield, 2/24 AB:6 at GCU R:13x; last St. Bonaventure, 4/4 RB:15x; last St. Bonaventure, 4/4 RB:30hio State 2B: 3x; last St. Bonaventure, 4/4 RBI:30hio State 3B: 3x; last St. Bonaventure, 4/4 RBI:30hio State 2B: 3x; last Michigan Stat NJIT HR:	re, 4/4/19 er, 5/11/18 4/14/18 re, 5/5/18 r, 3/17/18
].	F	reed	om/S nunic	San Jo	Arts	& So	iences	2019 SEASON Season bit Coponent Pos AB R H RB 28 28 HR BB SB CS HB SE CS HB SB CS HB HB LB LB LB LB LB LB LB LB LB	A E Avg 1 0 .333 0 1 .143 0 0 .0100 0 0 .071 0 0 .062 0 0 .050 0 0 .048 0 0 .083 0 0 .071 1 1 .071
		CAR	EER V	'S. Pl	ТΤ				On base pct222 • Slugging pct071	
G-GS AVG 1-1 .000	AB 2	R H 1 0	2B 0	3B 0	HR R 0 (BI BB	K 0	SB-A 0-0		
vs. Monmouth finale. vs. Fairf		ngled in s		opener	and hit				CAREER Nor ang gp.gs ab r h 2b %r fill th bit fill bit fill bit fill bit fill fi	a e fid% 15 2 .991 1 1 .966

SEASON BESTS



vs. Monmouth (2/15-17): Was hit by a pitch with the bases loaded in the bottom of the ninth to give Penn State a 1-0, walk-off victory ... Singled, scored and drove in a run in the second game. vs. Fairfield (2/24): Singled, walked and scored in the first game of a doubleheader. vs. No. 21 Duke (2/24): Singled and scored in the third inning, then hit into a fielder's choice with the bases loaded in the seventh on which everyone was safe, driving in a crucial run in an eventual 8-7 win. at UCF (3/8-10): Went 2-for-5 with an RBI in the series opener and went 2-for-4 with an RBI in the series finale. UMass Lowell (3/15-17): Hit a go-ahead solo home run in the series opener ... Walked three times, recorded one RBI from a bases loaded walk in the series finale and scored the game-winning run in the 10th inning. **Minnesota (3/24, G2):** Hit a two-run home run as part of a 3-for-4 day at the plate. **St. Bonaventure (4/3):** Went 2-for-4 with an RBI and double.

JEAJO	N DESIS			CAREER	DESIS
AB:56x, I R:26x, I H:3 RBI:2 2B:2x 3B:2x; I SB:	ast Minneso Minneso Minneso ; last at India	ta, 3/24 ta, 3/24 ta, 3/24 ana, 4/5	R:3 H:4 RBI:4 2B:1 3B:1 HR:1	ata 	Michigan, 4/21/18 Lafayette, 4/6/16 t Rutgers, 3/25/18 ; last NJIT, 3/18/18 at Indiana, 4/5/19 Michigan, 4/21/18 linnesota, 3/24/19 naventure, 5/14/18
		2019 S	EASON		
Date Croonert Feb 15 vs Monmouth Feb 16 vs Monmouth Feb 17 vs Monmouth Feb 24 vs Fairfield Mar 01 vs Duke Mar 08 at UCF Mar 08 at UCF Mar 10 at UCF Mar 10 at UCF Mar 10 at UCF Mar 13 UMASS LOWELL Mar 14 UMASS LOWELL Mar 14 UMASS LOWELL Mar 14 UMASS LOWELL Mar 15 UMASS LOWELL Mar 12 MINNESOTA Mar 26 at UCF Mar 26 at UNESOTA Mar 26 at UNESOTA Mar 26 at Indiana Apr 06 at Indiana	Pros AB I "tb 3 " "tb 3 " "tb 3 " "tb 3 " "tb 4 " "cd 4 " "dt 4 " "dt 4 " "dt 5 " "dt 4 " "c 3 " "dt 4 " "dt 4 "	$\begin{array}{cccccccccccccccccccccccccccccccccccc$	38 HR 88 58 0 0 0 0 0 0 0 0 0 0 0 0 0 0 0 0 0 0 0 <th>$\begin{smallmatrix} 0 & 0 & 0 & 0 \\ 0 & 0 & 0 & 0 & 0 \\ 0 & 0 &$</th> <th>$\begin{array}{cccccccccccccccccccccccccccccccccccc$</th>	$ \begin{smallmatrix} 0 & 0 & 0 & 0 \\ 0 & 0 & 0 & 0 & 0 \\ 0 & 0 &$	$ \begin{array}{cccccccccccccccccccccccccccccccccccc$

CAREER BESTS

On base pct. .323 · Slugging pct. .321

								C/	٩R	E	R												
Year	avg	gp-gs	ab	r	h	2b	36	hr	rbi	tb	slg%	bb	hbp	SO	gdp	ob%	sf	sh	sb-att	po	а	е	fld%
2016	.224	32-32	98	9	22	6	0	1	17	31	.316	7	0	26	1	.274	1	2	3-4	164	19	6	.968
2017	.215	46-43	144	14	31	4	2	1	7	42	.292	19	4	46	4	.321	1	3	1-1	297	24	3	.991
2018	.306	47-47	170	27	52	13	2	5	31	84	.494	25	3	38	1	.404	0	0	5-7	304	29	1	.997
2019	.222	22-22	81	7	18	2	0	2	10	26	.321	10	2	21	4	.323	0	0	0-0	149	16	1	.994
TOTAL	.249	147-144	493	57	123	25	4	9	65	183	.371	61	9	131	10	.342	2	5	9-12	914	88	11	.989

				Ma Cu Di	echa umb visic	inics erlar	burg nd Va Und	g, Pa alley dergi		ate	3 Studie	25
			C/	ARE	R V	S. PI	TT					
G-GS 1-1	AVG .600	AB 5	R 0	Н 3	2B 1	3B 0	HR 0	RBI 4	BB 0	K 1	SB-A 0-1	
		(= /a =	S	EAS		ΙΟΙ			1			

	SEASO	N BES	TS								C	AR	E	R	BE	S	٢S			
AB:	5		at	Pit	t, 3,	/12		AB:		5						at	Pit	t, 3	/12,	/19
R:	2	Min	ines	ota	, 3/	24	- 1	R:		2				M	inr	neso	ota	, 3/	24	/19
H:			at	Pit	t, 3	/12		Н:	-	3						at	Pit	t, 3	/12	/19
	. 4							RBI												
	1							2B:												
								3B:											,,	
	1							HR:											/16	/10
	1							SB:												
JD		01/1033	S LU	wei	n, J	/ 1/		50.		1			C	1.10	133	LU	we	II, J	γ I <i>I</i> ,	13
					20	19 9	SE/	٩S	ЭN											
Date Feb 16	Opponent vs Monmouth	Pos 3b	AB Q	R	H R Q	BI 2B	3B 0	HR Q	BB	SB Q	0	HBP Q	SAC Q	0	GDP Q	Ķ	PO	Å	ē	Avg .000
Mar 01 Mar 03	vs Duke vs Duke	3b ph	1	0	0	0 0	0	0	0	0	Ő	0	0	0	0	1	0	0	0	.000
Mar 10 Mar 12	at UCF at Pittsburgh	pr/3b *3b	Ó	Ő	0	0 0 4 1	Ő	Ő	Ő	Ő	0 1	Ő	Ő	Õ	Ő	Ó	0 1	0 1	Ő	.000
Mar 15	UMASS LÖWELL	*3b	0 5 2 3	ŏ	ő	0 0 2 0	ŏ	Ŏ	Ŏ	Ő	Ó	1	0	Ő	0	1	Ó	3	ŏ	.333
Mar 16 Mar 17	UMASS LOWELL UMASS LOWELL	*3b *3b	3	1 0 0	1	2 0 0 0 0 0	0	0	1	0	0	0	0	0	0	0	1	3	0	.333
Mar 23 Mar 24	MINNESOTA MINNESOTA-1	*3b *3b	4	0	0		0	Ö	0	0	0	0	Ő	0	0	1	0	1	1	.263
Mar 26	BINGHAMTON	pr/3b *3b	ő	0	ŏ	0 0	ŏ	0	ŏ	0	0	Ő	0	Õ	0	3	Ő	0	Ó	.217
Apr 02 Apr 03	BUCKNELL ST. BONAVENTURE	*3b *3b	5	0	1	0 0	0	0	0	0	0	0	0	0	0	1	1	2	0	.214
Apr 05	at Indiana	*3b	3	Ó	1	õ õ	ŏ	Ō	1	ŏ	Ő	Ŏ	0	ŏ	Ō	ŏ	Ŏ	Ó	Ŏ	.229
Apr 06 Apr 06	at Indiana-1 at Indiana	*3b *3b	4	1	1	1 0	0	0	0	0	0	0	0	0	0	1	0	0	0	.231
Totals		11gs	4Ž	3	9	7 Ĭ	Ŏ	Ĭ	4	Ĭ	Ĭ	Ĭ	Ŏ	Ő	Ŏ	13	3	14	Ž	. <u>214</u> .214
0	ant 200 Charling ant	210																		

vs. No. 21 Duke (3/1, 3): Made collegiate debut off the bench in the series opener and finale. at Pitt (3/12): Made first Penn State start at third base ... First career hit came in the second inning with a two-run double ... Finished the game going 3-5 at the plate with four RBI's. **UMass Lowell (3/15-17):** Reached base in all three games of the series ... Hit an opposite field, two-run home run in the second game, helping Penn State to a one-run win.

On base pct. .298 • Slugging pct. .310

								C	AF	١E	ER												
Year	avg	gp-gs	ab	r	h	2b	3b	hr	rbi	tb	slg%	bb	hbp	SO	gdp	ob%	sf	sh	sb-att	po	а	е	fld%
2019	.214	16-11	42	3	9	1	0	1	7	13	.310	4	1	13	0	.298	0	0	1-2	3	14	2	.895
TOTAL	.214	16-11	42	3	9	1	0	1	7	13	.310	4	1	13	0	.298	0	0	1-2	3	14	2	.895

					DEFEN	SIVE LI	NEUPS				
Date	Opponent	Pitcher	Catcher	First	Second	Third	Short	Left	Center	Right	DH
2/15	vs. Monmouth	Biasi	Sbranti	Sloniger	Homer	Klemann	Hughes	Kremer	Bowersox	Robison	Hendershot
2/16	vs. Monmouth	Dees	Sloniger	Sbranti	Homer	Klemann	Hughes	Kremer	Bowersox	Robison	Hendershot
2/17	vs. Monmouth	Mock	Sbranti	Sloniger	Homer	Klemann	Hughes	Kremer	Bowersox	Robison	Hendershotl
2/24	vs. Fairfield	Biasi	Sloniger	Hendershot	Homer	Klemann	Hughes	Kremer	Bowersox	Robison	Sbranti
2/24	vs. Fairfield	Dees	Padilla	Hendershot	Homer	Klemann	Hughes	Kremer	Bowersox	Robison	Sbranti
2/25	vs. Fairfield	Mock	Padilla	Hendershot	Homer	Klemann	Hughes	Kremer	Bowersox	Robison	Sloniger
3/1	vs. #21 Duke	Biasi	Sloniger	Hendershot	Homer	Klemann	Hughes	Kremer	Bowersox	Robison	Padilla
3/2	vs. #21 Duke	Dees	Padilla	Hendershot	Homer	Klemann	Hughes	Kremer	Bowersox	Robison	Sloniger
3/3	vs. #21 Duke	Mock	Padilla	Hendershot	Homer	Klemann	Hughes	Kremer	Bowersox	Hippenhammer	Sloniger
3/8	at UCF	Biasi	Slonige	Hendershotr	Homer	Klemann	Hughes	Kremer	Bowersox	Robison	Hippenhammer
3/9	at UCF	Dees	Padilla	Hendershot	Homer	Klemann	Hughes	Kremer	Bowersox	Hippenhammer	Padilla
3/10	at UCF	Larkin	Sloniger	Hendershot	Homer	Klemann	Hughes	Kremer	Bowersox	Robison	Hippenhammer
3.12	at Pitt	Bartles	Padilla	Hendershot	Homer	Williams	Hughes	Nadeau	Bowersox	Kremer	Ford
3/15	UMass Lowell	Biasi	Sloniger	Hendershot	Homer	Williams	Hughes	Kremer	Bowersox	Hippenhammer	Klemann
3/16	UMass Lowell	Dees	Padilla	Hendershot	Homer	Williams	Hughes	Nadeau	Bowersox	Kremer	Ford
3/17	UMass Lowell	Larkin	Padilla	Hendershot	Homer	Williams	Hughes	Kremer	Bowersox	Ford	Hendershot
3/23	Minnesota	Biasi	Sloniger	Hendershot	Homer	Williams	Hughes	Kremer	Bowersox	Ford	Nadeau
3/24	Minnesota	Dees	Padilla	Hendershot	Homer	Williams	Hughes	Kremer	Bowersox	Hippenhammer	Ford
3/24	Minnesota	Mock	Sloniger	Hendershot	Kremer	Klemann	Hughes	Hippenhamme	r Bowersox	Ford	Homer
3/26	Binghamton	Bartels	Padilla	Hendershot	Kremer	Klemann	Hughes	Ford	Bowersox	Hippenhammer	Sloniger
3/29	at Purdue	Biasi	Sloniger	Hendershot	Kremer	Klemann	Hughes	Homer	Bowersox	Hippenhammer	Padilla
3/31	at Purdue	Mock	Sloniger	Hendershot	Kremer	Klemann	Hughes	Homer	Bowersox	Hippenhammer	Sbranti
4/2	Bucknell	Dees	Padilla	Hendershot	Kremer	Williams	Hughes	Homer	Bowersox	Hippenhammer	Ford
4/3	St. Bonaventure	Bartels	Sloniger	Hendershot	Kremer	Williams	Payton	Homer	Bowersox	Hippenhammer	Sbranti
4/5	at Indiana	Biasi	Sloniger	Hendershot	Kremer	Williams	Hughes	Homer	Bowersox	Hippenhammer	Sbranti
4/6	at Indiana	Mock	Sloniger	Hendershot	Kremer	Williams	Hughes	Homer	Bowersox	Hippenhammer	Ford
4/6	at Indiana	Dees	Padilla	Hendershot	Kremer	Williams	Hughes	Homer	Bowersox	Hippenhammer	Sloniger

			F	RESU	LTS				
Date	Opponent		Score	Inns	Overall	Big Ten	Pitcher of record	Attend	Time
Feb 15, 2019	vs Monmouth	w	1-0	9	1-0-0	0-0-0	Mellott (W 1-0)	211	2:21
Feb 16, 2019	vs Monmouth	w	7-0	9	2-0-0	0-0-0	Dees (W 1-0)	192	2:43
Feb 17, 2019	vs Monmouth	w	6-4	9	3-0-0	0-0-0	Mock (W 1-0)	178	3:03
Feb 24, 2019	vs Fairfield-1	W	5-4	(11)	4-0-0	0-0-0	Larkin (W 1-0)	-	3:23
Feb 24, 2019	vs Fairfield-2	w	6-5	9	5-0-0	0-0-0	Dees (W 2-0)	240	2:50
Feb 25, 2019	vs Fairfield	W	4-2	9	6-0-0	0-0-0	Mock (W 2-0)	125	2:15
Mar 01, 2019	vs #21 Duke	L	0-14	9	6-1-0	0-0-0	Biasi (L 0-1)	287	3:25
Mar 02, 2019	vs #21 Duke	w	8-7	9	7-1-0	0-0-0	Mellott (W 2-0)	289	2:49
Mar 03, 2019	vs #21 Duke	L	2-9	9	7-2-0	0-0-0	Shingledecke (L 0-1)	269	3:57
Mar 08, 2019	at UCF	w	5-2	9	8-2-0	0-0-0	Biasi (W 1-1)	1123	3:00
Mar 09, 2019	at UCF	L	3-5	9	8-3-0	0-0-0	Dees (L 2-1)	1581	2:51
Mar 10, 2019	at UCF	w	11-5	9	9-3-0	0-0-0	Mellott (W 3-0)	1317	3:59
Mar 12, 2019	at Pittsburgh	w	7-3	9	10-3-0	0-0-0	Shingledecke (W 1-1)	253	3:30
Mar 15, 2019	UMASS LOWELL	w	3-1	9	11-3-0	0-0-0	Biasi (W 2-1)	751	2:19
Mar 16, 2019	UMASS LOWELL	w	7-6	9	12-3-0	0-0-0	Virbitsky (W 1-0)	451	3:23
Mar 17, 2019	UMASS LOWELL	w	3-2	(10)	13-3-0	0-0-0	Mellott (W 4-0)	318	3:18
* Mar 23, 2019	MINNESOTA	L	1-5	9	13-4-0	0-1-0	Biasi (L 2-2)	468	2:43
* Mar 24, 2019	MINNESOTA-1	L	5-7	9	13-5-0	0-2-0	Mellott (L 4-1)	-	3:05
* Mar 24, 2019	MINNESOTA-2	L	6-8	9	13-6-0	0-3-0	Mock (L 2-1)	545	2:36
Mar 26, 2019	BINGHAMTON	w	5-3	9	14-6-0	0-3-0	Freilich (W 1-0)	260	2:57
* Mar 29, 2019	at Purdue	L	0-1	9	14-7-0	0-4-0	Biasi (L 2-3)	961	2:43
* Mar 31, 2019	at Purdue	L	1-2	(10)	14-8-0	0-5-0	Virbitsky (L 1-1)	949	3:31
Apr 02, 2019	BUCKNELL	w	9-3	9	15-8-0	0-5-0	Larkin (W 2-0)	290	3:20
Apr 03, 2019	ST. BONAVENTURE	L	6-18	9	15-9-0	0-5-0	Virbitsky (L 1-2)	333	3:27
* Apr 05, 2019	at Indiana	w	3-0	9	16-9-0	1-5-0	Biasi (W 3-3)	1784	2:30
* Apr 06, 2019	at Indiana-1	L	3-5	9	16-10-0	1-6-0	Virbitsky (L 1-3)	-	2:34
* Apr 06, 2019	at Indiana-2	L	2-3	9	16-11-0	1-7-0	Larkin (L 2-1)	2969	2:39

* = Conference game

() extra inning game

LINE SCORES

Feb 15, 2019 at Cary, N.C. Monmouth... 000 000 000 - 0 3 2 (0-1) Penn State. 000 000 001 - 1 4 2 (1-0) WP-Mellott, Mason (1-0) LP-Lillie, Ryan (0-1) T-2:21 A-211

Feb 16, 2019 at Cary, N.C.

Monmouth... 000 000 000 - 0 2 1 (0-2) Penn State. 520 000 00X - 7 8 1 (2-0) WP-Dees, Bailey (1-0) Save-Shingledecker, Tyl(1) LP-Kelly, James (0-1) T-2:43 A-192

 Feb 17, 2019 at Cary, N.C.

 Monmouth... 000 100 111 - 4 3 1 (0-3)

 Penn State. 102 111 00X - 6 11 1 (3-0)
 WP-Mock, Eric (1-0) Save-Mellott, Mason(1) LP-Steckline, Ryan (0-1) T-3:03 A-178 HR PSU - Robison, Curtis (1)

 Feb 24, 2019 at Cary, N.C.

 Fairfield... 000 001 110 01 - 4 8 1 (0-1)

 Penn State. 000 000 201 02 - 5 8 3 (4-0)
 WP-Larkin, Conor (1-0) LP-Halpin, Ian (0-1) T-3:23 A-0 HR PSU - Homer, Gavin (1)

Feb 24, 2019 at Cary, N.C. Fairfield... 100 100 300 - 5 7 0 (0-2) Penn State. 000 033 00X - 6 8 2 (5-0) WP-Dees, Bailey (2-0) Save-Bartels, Cole(1) LP-McLoughlin, Trey (0-1) T-2:50 A-240 HR FFD - Zeng, Tim (1), Brancato, Giacomo

Feb 25, 2019 at Cary, N.C.

Fairfield... 000 100 001 - 2 4 3 (0-3) Penn State. 300 000 01X - 4 4 0 (6-0) WP-Mock, Eric (2-0) Save-Virbitsky, Kyle(1) LP-Sansone, Michael (0-1) T-2:15 A-125 HR PSU - Bowersox, Jordan (1)

Mar 01, 2019 at Bradenton, Fla.

Duke..... 104 000 900 - 14 8 3 (8-1) Penn State. 000 000 000 - 0 0 4 (6-1) WP-Graeme Stinson (2-0) Save-Jack Carey(1) LP-Biasi, Dante (0-1) T-3:25 A-287 HR DU - Kennie Taylor (1)

Mar 02, 2019 at Bradenton, Fla.

Duke...... 002 230 000 - 7 11 0 (8-2) Penn State. 301 002 20X - 8 11 1 (7-1) WP-Mellott, Mason (2-0) LP-Hunter Davis (0-1) T-2:49 A-289 HR DU - Kyle Gallagher (2), Ethan Murray (1) HR PSU - Kremer, Kris 3 (3) Mar 03, 2019 at Bradenton, Fla.

Duke..... 000 000 540 - 9 12 1 (9-2) Penn State. 100 001 000 - 2 7 2 (7-2) WP-Ben Gross (2-0) LP-Shingledecker, Tyl (0-1) T-3:57 A-269 HR DU - Kennie Taylor 2 (3) HR PSU - Homer, Gavin (2)

Mar 15, 2019 at University Park, Pa.

UM Lowell...010 000 000 - 1 4 0 (2-14) Penn State. 000 100 11X - 3 4 0 (11-3) WP-Biasi, Dante (2-1) Save-Mellott, Mason(3) LP-METELSKI, CONNOR (0-4) T-2:19 A-751 HR PSU - Sloniger, Ryan (1)

Mar 16, 2019 at University Park, Pa. UM Lowell.. 000 020 103 - 6 7 1 (2-15) Penn State. 002 013 001 - 7 13 4 (12-3) WP-Virbitsky, Kyle (1-0) LP-BECKER, JOSHUA (1-1) T-3:23 A-451 HR PSU - Williams, Justin (1)

Mar 17, 2019 at University Park, Pa.

UM Lowell.. 100 000 010 0 - 2 9 2 (2-16) Penn State. 000 001 100 1 - 3 4 0 (13-3) WP-Mellott, Mason (4-0) LP-POMEROY, KENDALL (0-1) T-3:18 A-318

Mar 08, 2019 at Orlando, Fla. Penn State. 004 000 001 - 5 13 1 (8-2) UCF...... 002 000 000 - 2 3 0 (9-4) WP-Biasi, Dante (1-1) Save-Mellott, Mason(2) LP-Williams, Chris (1-1) T-3:00 A-1123

Mar 09, 2019 at Orlando, Fla.

Penn State. 011 010 000 - 3 7 3 (8-3) UCF..... 210 100 10X - 5 8 0 (10-4) WP-Schuermann, Grant (1-2) Save-Westberg, Garrett(1) LP-Dees, Bailey (2-1) T-2 A-1581 A-1581 HR UCF - Alejo, Ray (3), Osik, Tyler (2)

Mar 10, 2019 at Orlando, Fla.

Penn State.000011702-11131(9-3)UCF......010101002-592(10-5) WP-Mellott, Mason (3-0) LP-Westberg, Garrett (2-1) T-3:59 A-1317 HR PSU - Homer, Gavin (3), Bowersox, Jordan (2), Nadeau, Mason (1)

Mar 12, 2019 at Pittsburgh, Pa.

Penn State. 020 021 002 - 7 10 0 (10-3) Pittsburgh. 011 001 000 - 3 10 4 (6-8) WP-Shingledecker, Tyl (1-1) Save-Virbitsky, Kyle(2) LP-Chris Gomez (0-1) T-3:3 A-253 A-253

Mar 23, 2019 at University Park, Pa.

Minnesota.. 000 400 100 - 5 5 2 (6-13) Penn State. 010 000 000 - 1 5 4 (13-4) WP-Meyer, Max (2-1) Save-Lackney, Nick(2) LP-Biasi, Dante (2-2) T-2:43 A-468

Mar 24, 2019 at University Park, Pa.

Minnesóta.. 022 000 102 - 7 12 2 (7-13) Penn State. 300 020 000 - 5 7 4 (13-5) WP-Stevenson, Jake (1-1) Save-Schulze, Brett(2) LP-Mellott, Mason (4-1) T-3:05 A-0 A-0 HR MINN - Bertrand, Easton (3)

Mar 24, 2019 at University Park, Pa.

Minnesota.. 101 500 100 - 8 11 0 (8-13) Penn State. 000 102 003 - 6 6 0 (13-6) WP-Culliver, Joshua (2-1) Save-Schulze, Brett(3) LP-Mock, Eric (2-1) T-2:36 A-545 HR MINN - Wassel, Jack (1), Hmielewski, Drew (1)ĤR´PSU - Sloniger, Ryan (2)

Mar 26, 2019 at University Park, Pa.

Binghamton. 001 000 020 - 3 9 2 (8-10) Penn State. 000 020 12X - 5 10 0 (14-6) WP-Freilich, Jared (1-0) LP-Bryggman, Ryan (0-2) T-2:57 A-260

Mar 29, 2019 at West Lafayette, Ind.

Penn State. 000 000 000 - 0 4 2 (14-7) Purdue.... 000 100 00X - 1 8 0 (9-16) WP-SMITH, Patrick J. (3-1) Save-HOFSTRA, Bo(3) LP-Biasi, Dante (2-3) T-2:43 A-961

Mar 31, 2019 at West Lafayette, Ind.

Penn State. 000 001 000 0 - 1 10 1 (14-8) Purdue.... 000 001 000 1 - 2 5 0 (10-16) WP-HOFSTRA, Bo (2-1) LP-Virbitsky, Kyle (1-1) T-3:31 A-949

Apr 02, 2019 at University Park, Pa.

Bucknell... 000 110 001 - 3 4 4 (8-21) Penn State. 211 410 00X - 9 9 4 (15-8) WP-Larkin, Conor (2-0) LP-Sadd, Nicholas (1-1) T-3:20 A-290

Apr 03, 2019 at University Park, Pa.

St. Bona... 402 301 404 - 18 21 1 (6-13) Penn State. 050 010 000 - 6 11 4 (15-9) WP-O'BRIEN, Murphy (2-1) LP-Virbitsky, Kyle (1-2) T-3:27 A-333

Apr 05, 2019 at Bloomington, Ind. Penn State. 001 000 101 - 3 8 0 (16-9) Indiana.... 000 000 000 - 0 2 0 (17-12) WP-Biasi, Dante (3-3) Save-Mellott, Mason(4) LP-Milto, Pauly (4-3) T-2:30 A-1784 HR PSU - Hughes, Conlin (1)

Apr 06, 2019 at Bloomington, Ind. Penn State. 000 030 000 - 3 7 0 (16-10) Indiana.... 003 000 02X - 5 11 1 (18-12) WP-Sommer, Tommy (2-1) Save-Lloyd, Matt(3) LP-Virbitsky, Kyle (1-3) T-2:34 A-0 HR IND - Llóýd, Matt (10)

Apr 06, 2019 at Bloomington Ind.

Penn State. 101 000 000 - 2 6 0 (16-11) Indiana.... 000 030 00X - 3 4 1 (19-12) MP-Saalfrank, Andrew (3-1) Save-Lloyd, Matt(4) LP-Larkin, Conor (2-1) T-2:39 A-2969 HR PSU - Homer, Gavin (4)

OPPONENT TEAM GAME HIGHS

Л GAN	

OFFOM		I LAW GAML MONS
Batting		
At bats:	47	vs St. Bonaventure (Apr 03, 2019)
Runs scored:	18	vs St. Bonaventure (Apr 03, 2019)
Hits:	21	vs St. Bonaventure (Apr 03, 2019)
RBIs:	14	vs St. Bonaventure (Apr 03, 2019)
Doubles:	5	vs Duke (Mar 02, 2019 at Bradenton, Fla.)
	5	vs St. Bonaventure (Apr 03, 2019)
Triples:	2	vs Fairfield (Feb 25, 2019 at Cary, N.C.)
	5 2 2 2	vs St. Bonaventure (Apr 03, 2019)
Home runs:	2	(5 games)
Total bases:	30	vs St. Bonaventure (Apr 03, 2019)
Walks:	11	vs Duke (Mar 01, 2019 at Bradenton, Fla.)
Strikeouts:	17	vs Minnesota (Mar 23, 2019)
Sac hits:	3	at Purdue (Mar 29, 2019)
Sac flies:	4	vs Duke (Mar 01, 2019 at Bradenton, Fla.)
Stolen bases:	5	vs Bucknell (Apr 02, 2019)
Hit by pitch:	5	vs Duke (Mar 01, 2019 at Bradenton, Fla.)
Courset staalings	4 3 3 2	at UCF (Mar 10, 2019)
Caught stealing: Runners I OB:	2 14	vs Fairfield (Feb 24, 2019 at Cary, N.C.) vs Bucknell (Apr 02, 2019)
Hit into DP:	3	vs Binghamton (Mar 26, 2019)
	2	VS DITIGHTILUTI (Midi 20, 2019)
Fielding	70	us Fainfald (Fab 24, 2010 at Care N.C.)
Putouts: Assists:	32 13	vs Fairfield (Feb 24, 2019 at Cary, N.C.) vs Fairfield (Feb 24, 2019 at Cary, N.C.)
Frors:	4	at Pittsburgh (Mar 12, 2019)
EITOIS.	4	vs Bucknell (Apr 02, 2019)
Passed balls:	1	(8 games)
DPs turned:	3	vs Duke (Mar 03, 2019 at Bradenton, Fla.)
Pitching	5	V3 Dake (11d) 03, 2013 dt Diddenton, 11d.)
Innings pitched:	10.2	vs Fairfield (Feb 24, 2019 at Cary, N.C.)
Runs allowed:	10.2 11	at UCF (Mar 10, 2019)
Earned runs:	9	at UCF (Mar 10, 2019)
Walks allowed:	10	vs UMass Lowell (Mar 17, 2019)
Walks allowed.	10	vs Bucknell (Apr 02, 2019)
Strikeouts:	15	at Purdue (Mar 31, 2019)
Hits allowed:	13	at UCF (Mar 08, 2019)
rinto unovieu.	13	at UCF (Mar 10, 2019)
	13	vs UMass Lowell (Mar 16, 2019)
Doubles allowed:	6	at Pittsburgh (Mar 12, 2019)
Triples allowed:		vs UMass Lowell (Mar 16, 2019)
Homers allowed:	3	vs Duke (Mar 02, 2019 at Bradenton, Fla.)
	3	at UCF (Mar 10, 2019)
Wild pitches:	3 3 3 4	vs Bucknell (Apr 02, 2019)
Hit batters:	4	vs UMass Lowell (Mar 15, 2019)

OPPONENT INDIV. GAME HIGHS

OI I OMI		
Batting		
At bats:	6	(5 games)
Runs scored:	6	Henshaw vs St. Bonaventure (Apr 03, 2019)
Hits:	5	Higgins vs St. Bonaventure (Apr 03, 2019)
RBIs:	6	Taylor, K. vs Duke (Mar 03, 2019 at Bradenton, Fla.)
	6	Higgins vs St. Bonaventure (Apr 03, 2019)
Doubles:	1	(36 games)
Triples:	2 2	Gethings vs Fairfield (Feb 25, 2019 at Cary, N.C.)
Home runs:	2	Taylor, K. vs Duke (Mar 03, 2019 at Bradenton, Fla.)
Total bases:	9 3 3 4	Alejo, R. at UCF (Mar 09, 2019)
Walks:	5	Koniencki, C vs Monmouth (Feb 17, 2019 at Cary, NC)
CL :1	5	Trenholm vs Binghamton (Mar 26, 2019)
Strikeouts:		Zeng vs Fairfield (Feb 24, 2019 at Cary, N.C.)
	4 4	Gethings vs Fairfield (Feb 24, 2019 at Cary, N.C.)
Sac hits:	4	Gsell vs Binghamton (Mar 26, 2019)
Sac flies:	1	(12 games) (9 games)
Stolen bases:	2	Drizin vs Bucknell (Apr 02, 2019)
Hit by pitch:	2	Marren vs Bucknell (Apr 02, 2019)
Caught stealing:	1	(8 games)
Runners LOB:		Rvan, T. vs Fairfield (Feb 24, 2019 at Carv, N.C.)
tunners EOD.	5 5	Stanke vs Minnesota (Mar 24, 2019)
	5	POWERS at Purdue (Mar 29, 2019)
Fielding		· · · · · ·
Putouts:	14	Boselli vs Fairfield (Feb 24, 2019 at Carv, N.C.)
	14	FASCIA at Purdue (Mar 31, 2019)
Assists:	6	Gethings vs Fairfield (Feb 24, 2019 at Cary, N.C.)
Errors:	2	(5 games)
Passed balls:	1	(8 games)
Pitching		
Innings pitched:	7.0	
	7.0	SMITH, PAT-J at Purdue (Mar 29, 2019)
Runs allowed:	6	Rand vs UMass Lowell (Mar 16, 2019)
	6	Sadd vs Bucknell (Apr 02, 2019)
Earned runs:	6	Rand vs UMass Lowell (Mar 16, 2019)
Walks allowed:	7	Fusco vs UMass Lowell (Mar 17, 2019)
Strikeouts:	9	SMITH, PAT-J at Purdue (Mar 29, 2019)
Hits allowed:	10	Williams, C. at UCF (Mar 08, 2019)
Daublaa allawadu	10	Rand vs UMass Lowell (Mar 16, 2019)
Doubles allowed: Triples allowed:	4 2	Schuermann G at UCF (Mar 09, 2019) Rand vs UMass Lowell (Mar 16, 2019)
Homers allowed:	2	(13 games) (13 games)
Wild pitches:		arvis. B vs Duke (Mar 02, 2019 at Bradenton, Fla.
with pitches.	2 J	Becker vs UMass Lowell (Mar 16, 2019)
Hit batters:	4	Metelski vs UMass Lowell (Mar 15, 2019)
ine baccord.		

Batting		
At bats:	42	at UCF (Mar 10, 2019)
Runs scored:	11	at UCF (Mar 10, 2019)
Hits:	13	at UCF (Mar 08, 2019)
	13 13	at UCF (Mar 10, 2019)
RBIs:		vs UMass Lowell (Mar 16, 2019) at UCF (Mar 10, 2019)
Doubles:	6	at Pittsburgh (Mar 12, 2019)
Triples:	9 6 3 3 3	vs UMass Lowell (Mar 16, 2019)
Home runs:	3	vs Duke (Mar 02, 2019 at Bradenton, Fla.)
	3	at UCF (Mar 10, 2019)
Total bases:	25	vs UMass Lowell (Mar 16, 2019)
Walks:	10	vs UMass Lowell (Mar 17, 2019)
Strikeouts:	10 15	vs Bucknell (Apr 02, 2019) at Purdue (Mar 31, 2019)
Sac hits:		vs UMass Lowell (Mar 15, 2019)
Sac flies:	2 2 3 3 4 2	vs Fairfield (Feb 24, 2019 at Cary, N.C.)
	2	vs Bucknell (Apr 02, 2019)
Stolen bases:	3	vs Fairfield (Feb 25, 2019 at Cary, N.C.)
	3	vs Duke (Mar 03, 2019 at Bradenton, Fla.)
1011 0.1	3	vs Bucknell (Apr 02, 2019)
Hit by pitch: Caught stealing:	4	vs UMass Lowell (Mar 15, 2019)
Runners I OB:	13	(5 games) at UCF (Mar 10, 2019)
Runners LOD.	13	at Pittsburgh (Mar 12, 2019)
	13	vs UMass Lowell (Mar 17, 2019)
Hit into DP:	3	vs Duke (Mar 03, 2019 at Bradenton, Fla.)
Fielding		
Putouts:	33	vs Fairfield (Feb 24, 2019 at Cary, N.C.)
Assists:	16	vs UMass Lowell (Mar 17, 2019)
Errors: Passed balls:	4 1	(6 games)
DPs turned:	3	(7 games) vs Binghamton (Mar 26, 2019)
Pitching	J	V3 Diriginaritori (11ai 20, 2013)
Innings pitched:	11.0	vs Fairfield (Feb 24, 2019 at Cary, N.C.)
Runs allowed:	18	vs St. Bonaventure (Apr 03, 2019)
Earned runs:	15	vs St. Bonaventure (Apr 03, 2019)
Walks allowed:	11	vs Duke (Mar 01, 2019 at Bradenton, Fla.)
Strikeouts:	17	vs Minnesota (Mar 23, 2019)
Hits allowed:	21	vs St. Bonaventure (Apr 03, 2019)
Doubles allowed:	5 E	vs Duke (Mar 02, 2019 at Bradenton, Fla.) vs St. Bonaventure (Apr 03, 2019)
Triples allowed:	2	vs St. Bonaventure (Apr 05, 2019) vs Fairfield (Feb 25, 2019 at Carv, N.C.)
mpies unowed.	2	vs St. Bonaventure (Apr 03, 2019)
Homers allowed:	2	(5 games)
Wild pitches:	4	vs Monmouth (Feb 17, 2019 at Cary, NC)
	5 2 2 2 4 4 3 3	at Purdue (Mar 31, 2019)
Hit batters:	5	vs Duke (Mar 01, 2019 at Bradenton, Fla.)
	5	at UCF (Mar 10, 2019)

INDIVIDUAL GAME HIGHS

Batting		
At bats:	6	(4 games)
Runs scored:		Kremer, Kris vs Duke (Mar 02, 2019 at Bradenton, Fla.)
	3 3 3 4	Bowersox, Jordan at UCF (Mar 10, 2019)
	3	Ford, Ryan at Pittsburgh (Mar 12, 2019)
Hits:	4	Kremer, Kris vs Duke (Mar 02, 2019 at Bradenton, Fla.)
DDIa	4	Kremer, Kris at UCF (Mar 10, 2019)
RBIs: Doubles:		Kremer, Kris vs Duke (Mar 02, 2019 at Bradenton, Fla.) Homer, Gavin at UCF (Mar 09, 2019)
Doubles.	2	Padilla, Jacob vs UMass Lowell (Mar 16, 2019)
Triples:	2 2 1	(6 games)
Home runs:	3	Kremer, Kris vs Duke (Mar 02, 2019 at Bradenton, Fla.)
Total bases:	13	Kremer, Kris vs Duke (Mar 02, 2019 at Bradenton, Fla.)
Walks:	3	(5 games)
Strikeouts:	4	Homer, Gavin vs Duke (Mar 02, 2019 at Bradenton, Fla.)
Sac hits:	4	Sbranti, Shea at Purdue (Mar 31, 2019)
Sac flies:	1	(6 games) (11 games)
Stolen bases:	1	(19 games) (28 games)
Hit by pitch:	2	Homer, Gavin at UCF (Mar 08, 2019)
Caught stealing:	1	(15 games)
Runners LOB:	7	Kremer, Kris vs UMass Lowell (Mar 16, 2019)
Fielding		
Putouts:	16	Sloniger, Ryan vs Minnesota (Mar 23, 2019)
Assists:	5	Biasi, Dante at Purdue (Mar 29, 2019)
Errors: Passed balls:	2 1	(6 games)
	I	(7 games)
Pitching Innings pitched:	8.2	Mock. Eric vs Fairfield (Feb 25, 2019 at Carv. N.C.)
Runs allowed:	6	Dees, Bailey vs Duke (Mar 02, 2019 at Bradenton, Fla.)
Farned runs:	6	Dees, Bailey vs Duke (Mar 02, 2019 at Bradenton, Fla.)
Walks allowed:	5	Bartels, Cole vs Binghamton (Mar 26, 2019)
Strikeouts:	13	Biasi, Dante vs UMass Lowell (Mar 15, 2019)
Hits allowed:	8	Mock, Eric vs Minnesota (Mar 24, 2019)
Doubles allowed:	3	Mellott, Mason vs Duke (Mar 02, 2019 at Bradenton, Fla.)
Triples allowed:	2	Mock, Eric vs Fairfield (Feb 25, 2019 at Cary, N.C.) Freilich, Jared vs St. Bonaventure (Apr 03, 2019)
Homers allowed:	2 2 2 3 2 2 2 2 2 2	Dees, Bailey vs Duke (Mar 02, 2019 at Bradenton, Fla.)
nomers anowed.	2	Mock, Eric vs Minnesota (Mar 24, 2019)
Wild pitches:	3	Mock, Eric vs Monmouth (Feb 17, 2019 at Cary, NC)
Hit batters:	2	Mullins, Brendan vs Duke (Mar 01, 2019 at Bradenton, Fla.)
	2	Mock, Eric vs Duke (Mar 03, 2019 at Bradenton, Fla.)
	2	Larkin, Conor at UCF (Mar 10, 2019)

Hits:	
RBIs: Doubles:	
Triples: Home runs: Total bases: Walks: Strikeouts:	
Sac hits: Sac flies: Stolen bases: Hit by pitch: Caught stealing: Runners LOB:	
Fielding Putouts: Assists: Errors: Passed balls:	
Pitching Innings pitched: Runs allowed: Earned runs: Walks allowed: Strikeouts: Hits allowed:	
Doubles allowed: Triples allowed:	

Hit bat

LAST TIME

	NGLI	

	J.C. Coban (5); at Houston Baptist, Mar. 8, 2013 Novak (7), James Coates (7), Greg Guers (7); Illinois, Apr. 25, 2015
4 Runs in a Game	
	Ben Heath (5); Michigan State, May 1, 2010 Derek Bochna (6); vs. Chicago State, Mar. 9, 1993
	Lance Thompson (2); Illinois, May 1, 2005
3 Home Runs in a Game Back-to-Back Home Runs Lead Off Home Run Walk Off Home RunGavin	Kris Kremer (3); vs. No. 21 Duke, Mar. 2, 2019 Kris Kremer (3); vs. No. 21 Duke, Mar. 2, 2019 Gavin Homer & Jordan Bowersox; at UCF, Mar. 10, 2019 Gavin Homer; vs. No. 21 Duke, Mar. 2, 2019 Homer (2 outs, Bot 11, None on, Tied); Fairfield, Feb. 24, 2019 (G1) Gavin Homer; at UCF, Mar. 10, 2019
7 RBIs in a Game	Kris Kremer (6); vs. No. 21 Duke, Mar. 2, 2019 Aaron Novak (8); at Charleston Southern, Mar. 8, 2015 Aaron Novak (8); at Charleston Southern, Mar. 8, 2015
10+ Bases in a Game	Kris Kremer (13); vs. No. 21 Duke, Mar. 2, 2019
4 Strikeouts in a Game	Derek Orndorff (4); Cornell, Mar. 29, 2018 Shea Sbranti (4); at Indiana, Apr. 5, 2019 Ryan Clark (5); at Iowa, May 7, 2011
4 Stolen Bases in a Game	
2 Hit By Pitch in a Game 3+ Hit By Pitch in a Game	Gavin Homer (2); at UCF, Mar. 10, 2019 J.J. White (3); vs. Stephen F. Austin, Mar. 1, 2013
Complete Game Win Complete Game Shutout. Complete Game in a Big Ten Game Complete Game by a Freshman Individual No Hitter 9 innings	Dante Biasi (7.0 IP); Xavier, May 11, 2018 Dante Biasi (7.0 IP); Xavier, May 11, 2018 Greg Welsh (9.0 IP); Michigan State, May 17, 2013 Justin Hagenman (8.0 IP); at Indiana, May 13, 2017 Dante Biasi (7.0 IP); Xavier, May 11, 2018 Stephen Hill (9.0 IP); Iowa, Apr. 21, 2012 Bailey Dees & Tyler Shingledecker; vs. Monmouth, Feb, 16, 2019
Designated Hitter Came into the Field .	Ryan Sloniger; vs. Pittsburgh, May 8, 2018 Schuyler Bates; at Pittsburgh, Apr. 5, 2017
6+ Doubles 2+ Triples	
7+ Stolen Bases	
Shut Out - At home Shut Out - Away/Neutral	at Indiana, Apr. 5, 2019at Indiana, Apr. 5, 2019
Was Shut Out - At home	at Purdue, Mar. 29, 2019 Ohio State, Apr. 13, 2018 at Purdue, Mar. 29, 2019
	at Northwestern, Apr. 15-17, 2016 at Purdue, Mar. 29, 31, 2019
Were Swept in a Non-Conference Serie	UMass Lowell, Mar. 15-17, 2019 sat GCU, Mar. 8-10, 2018
Walked 10+	Northwestern, Apr. 27, 2018 11; vs. No. 21 Duke, Mar. 1, 2019 15; at Texas State, Mar. 12, 2010
	10; at Indiana, Apr. 6, 2019 15; UMass Lowell, Mar. 15, 2019
Turned a Triple Play	
Won Both Games in a Doubleheader	vs. Fairfield, Feb. 24, 2019 at Indiana, Apr. 6, 2019
Game Shortened Due to Weather Game Shortened Due to Weather - At I	

		ARIINU
BY POSITION (Team V	V-L record	d when starter)
PITCHER:		
44 Dees, Bailey		(5-3)
38 Biasi, Dante		
12 Mock, Eric		
3 Bartels, Cole		
25 Larkin, Conor	2	(2-0)
CATCHER:		(2 0)
11 Sloniger, Ryan	13	(6-7)
39 Padilla, Jacob		
27 Sbranti, Shea		
FIRST BASE:	2	(2 0)
9 Hendershot, Parke	23	(12-11)
11 Sloniger, Ryan		
27 Sbranti, Shea	1	(1-0)
SECOND BASE:		(/
40 Homer, Gavin	18	(13-5)
23 Kremer, Kris		
THIRD BASE:		
4 Klemann, Connor		(10-6)
33 Williams, Justin		
SHORTSTOP:		
2 Hughes, Conlin		(16-10)
7 Payton, Isaiah		
LEFT FIELD:		
23 Kremer, Kris		
40 Homer, Gavin	7	(2-5)
20 Nadeau, Mason		(2-0)
34 Ford, Ryan	1	(1-0)
14 Hippenhammer, Mac	1	
CENTER FIELD:		
13 Bowersox, Jordan		(16-11)
RIGHT FIELD:		
14 Hippenhammer, Mac		
17 Robison, Curtis		
34 Ford, Ryan		
23 Kremer, Kris		(2-0)
DESIGNATED HITTER:		
11 Sloniger, Ryan		
34 Ford, Ryan		
27 Sbranti, Shea		
9 Hendershot, Parke		
14 Hippenhammer, Mac		
39 Padilla, Jacob		
40 Homer, Gavin		
20 Nadeau, Mason		
4 Klemann, Connor		(I-U)

BY LINEUP SPOT (Team W LEADOFF:	/-L record whe	n starter)
40 Homer, Gavin	17	(9-8)
23 Kremer, Kris		
34 Ford, Ryan		
13 Bowersox, Jordan		
2ND SPOT:		
13 Bowersox, Jordan	17	(9-8)
27 Sbranti, Shea		
11 Sloniger, Ryan		
34 Ford, Ryan	1	(0-1)
4 Klemann, Connor	1	(0-1)
3RD SPOT:		
9 Hendershot, Parke		
23 Kremer, Kris	/	(3-4)
4 Klemann, Connor	b	(6-0)
13 Bowersox, Jordan		(-)
34 Ford, Ryan 40 Homer, Gavin	I	(0-1)
CLEANUP:		(0-1)
9 Hendershot, Parke	15	(9-6)
23 Kremer, Kris		
11 Sloniger, Ryan	4	(1-3)
4 Klemann, Connor		(2-1)
5TH SPOT:		
11 Sloniger, Ryan	9	(5-4)
13 Bowersox, Jordan		
23 Kremer, Kris		
39 Padilla, Jacob		
9 Hendershot, Parke	2	(1-1)
20 Nadeau, Mason	1	(1-0)
34 Ford, Ryan		
27 Sbranti, Shea	1	(0-1)
6TH SPOT:		(1.0)
39 Padilla, Jacob		
4 Klemann, Connor		
23 Kremer, Kris 11 Sloniger, Ryan		
17 Robison, Curtis		
33 Williams, Justin	∠	(1_1)
20 Nadeau, Mason	1	(1-0)
13 Bowersox, Jordan		
34 Ford, Ryan		
40 Homer, Gavin	1	
7TH SPOT:		
2 Hughes, Conlin	8	(8-0)
17 Robison, Curtis	4	(3-1)
14 Hippenhammer, Mac		
33 Williams, Justin		
39 Padilla, Jacob		
11 Sloniger, Ryan	2	(0-2)
4 Klemann, Connor	2	(1-1)
34 Ford, Ryan		(1-0)
8TH SPOT:	0	(2, 0)
2 Hughes, Conlin		
33 Williams, Justin 17 Robison, Curtis		
40 Homer, Gavin		
39 Padilla, Jacob		
34 Ford, Ryan		
14 Hippenhammer, Mac	2	(2-0)
27 Sbranti, Shea		
20 Nadeau, Mason		
9TH SPOT:		
2 Hughes, Conlin	10	(6-4)
14 Hippenhammer, Mac		
40 Homer, Gavin		(5-0)
33 Williams, Justin		
7 Payton, Isaiah	1	(0-1)

TEAM GAME-BY-GAME Batting (All games)

Date	Opponent	ab	r	h	rbi	2b	3b	hr	tb	bb	ibb	sb	CS	hbp :	sac	sf	gdp	k	ро	а	е	lob	avg
Feb 15	vs Monmouth	29	1	4	1	0	0	0	4	2	0	1	0	2	0	0	0	7	27	9	2	7	.138
Feb 16	vs Monmouth	30	7	8	6	1	0	0	9	7	0	1	1	1	1	0	1	8	27	6	1	8	.203
Feb 17	vs Monmouth	33	6	11	6	2	0	1	16	4	0	1	2	1	0	1	0	8	27	4	1	9	.250
Feb 24	vs Fairfield	36	5	8	4	1	0	1	12	5	1	1	0	1	1	2	1	6	33	12	3	8	.242
Feb 24	vs Fairfield	29	6	8	6	1	1	0	11	3	1	2	0	3	0	1	2	11	27	9	2	6	.248
Feb 25	vs Fairfield	27	4	4	3	0	0	1	7	0	0	3	2	3	1	0	0	7	27	7	0	3	.234
Mar 01	vs Duke	30	0	0	0	0	0	0	0	2	0	0	0	0	0	0	0	11	27	3	4	5	.201
Mar 02	vs Duke	35	8	11	8	2	0	3	22	4	0	2	1	0	0	0	0	13	27	9	1	7	.217
Mar 03	vs Duke	32	2	7	2	1	1	1	13	5	0	3	0	2	0	0	3	13	27	5	2	10	.217
Mar 08	at UCF	39	5	13	5	2	0	0	15	3	0	1	0	2	0	0	0	12	27	6	1	12	.231
Mar 09	at UCF	33	3	7	2	4	0	0	11	3	0	2	0	1	0	0	1	13	24	9	3	7	.229
Mar 10	at UCF	42	11	13	9	0	0	3	22	6	0	1	0	3	0	0	0	9	27	12	1	13	.238
Mar 12	at Pittsburgh	38	7	10	7	6	0	0	16	8	0	1	2	0	0	1	0	10	27	12	0	13	.240
Mar 15	UMASS LOWELL	23	3	4	3	0	0	1	7	2	0	1	2	4	2	1	0	5	27	10	0	5	.237
Mar 16	UMASS LOWELL	39	7	13	5	3	3	1	25	3	0	2	0	0	0	0	0	10	27	7	4	9	.244
Mar 17	UMASS LOWELL	29	3	4	3	0	0	0	4	10	0	1	0	1	0	1	1	9	30	16	0	13	.239
*Mar 23	MINNESOTA	31	1	5	1	1	0	0	6	3	0	0	0	0	0	0	1	9	27	6	4	7	.234
*Mar 24	MINNESOTA	34	5	7	5	2	0	0	9	5	0	2	1	0	0	0	0	10	27	9	4	7	.233
*Mar 24	MINNESOTA	31	6	6	6	1	0	1	10	5	0	0	0	0	0	1	1	5	27	9	0	4	.231
Mar 26	BINGHAMTON	31	5	10	5	2	0	0	12	3	0	0	2	1	0	1	0	10	27	11	0	7	.235
*Mar 29	at Purdue	31	0	4	0	1	1	0	7	2	0	0	0	1	0	0	0	13	24	14	2	7	.230
*Mar 31	at Purdue	36	1	10	1	1	0	0	11	3	0	0	1	0	0	0	2	15	29	11	1	8	.233
Apr 02	BUCKNELL	28	9	9	7	1	0	0	10	10	0	3	1	2	1	2	2	4	27	9	4	12	.236
Apr 03	ST. BONAVENTURE	38	6	11	5	3	0	0	14	4	0	0	0	0	0	0	0	6	27	8	4	9	.239
*Apr 05	at Indiana	34	3	8	3	2	0	1	13	5	0	0	0	0	0	0	0	11	27	6	0	9	.238
*Apr 06	at Indiana	30	3	7	3	0	0	0	7	3	0	0	1	2	0	1	2	7	24	8	0	6	.238
*Apr 06	at Indiana	33	2	6	1	1	1	1	12	2	0	1	0	0	0	0	1	16	24	3	0	6	.236
Totals		881	119	208	107	38	7	15	305	112	2	29	16	30	6	12	18	258	728	230	44	217	.236

TEAM GAME-BY-GAME

Pitching (All games)

Date	Opponent	ip	h	r	er	bb	SO	2b	3b	hr	wp	bk	hbp	dp	ibb	score	w-l	SV	era
Feb 15	vs Monmouth	9.0	3	0	0	2	5	0	0	0	0	0	1	0	0	1-0	1-0	0	0.00
Feb 16	vs Monmouth	9.0	2	0	0	3	9	0	1	0	0	0	0	0	0	7-0	2-0	1	0.00
Feb 17	vs Monmouth	9.0	3	4	3	4	13	1	0	0	4	0	2	0	0	6-4	3-0	2	1.00
Feb 24	vs Fairfield	11.0	8	4	3	3	12	3	0	0	1	0	1	1	0	5-4	4-0	2	1.42
Feb 24	vs Fairfield	9.0	7	5	4	4	13	0	0	2	0	0	1	0	0	6-5	5-0	3	1.91
Feb 25	vs Fairfield	9.0	4	2	2	2	6	0	2	0	1	0	0	0	0	4-2	6-0	4	1.93
Mar 01	vs Duke	9.0	8	14	10	11	12	2	1	1	1	1	3	0	0	0-14	6-1	4	3.05
Mar 02	vs Duke	9.0	11	7	7	1	9	5	0	2	0	0	1	2	0	8-7	7-1	4	3.53
Mar 03	vs Duke	9.0	12	9	9	5	11	2	1	2	1	0	2	0	0	2-9	7-2	4	4.12
Mar 08	at UCF	9.0	3	2	1	4	10	0	0	0	0	0	1	0	0	5-2	8-2	5	3.82
Mar 09	at UCF	8.0	8	5	5	4	10	1	1	2	1	0	2	1	0	3-5	8-3	5	3.96
Mar 10	at UCF	9.0	9	5	4	2	5	1	0	0	0	0	3	0	0	11-5	9-3	5	3.96
Mar 12	at Pittsburgh	9.0	10	3	3	2	10	1	0	0	0	0	1	1	0	7-3	10-3	6	3.89
Mar 15	UMASS LOWELL	9.0	4	1	1	3	15	1	0	0	0	0	0	0	0	3-1	11-3	7	3.69
Mar 16	UMASS LOWELL	9.0	7	6	3	6	14	2	0	0	0	0	0	0	1	7-6	12-3	7	3.64
Mar 17	UMASS LOWELL	10.0	9	2	2	6	10	2	0	0	0	0	0	1	0	3-2	13-3	7	3.51
*Mar 23	MINNESOTA	9.0	5	5	1	2	17	2	0	0	0	0	1	0	0	1-5	13-4	7	3.37
*Mar 24	MINNESOTA	9.0	12	7	5	4	9	2	0	1	0	0	0	0	0	5-7	13-5	7	3.46
*Mar 24	MINNESOTA	9.0	11	8	8	5	8	2	0	2	0	0	0	1	0	6-8	13-6	7	3.69
Mar 26	BINGHAMTON	9.0	9	3	3	8	14	2	0	0	0	0	1	3	0	5-3	14-6	7	3.66
*Mar 29	at Purdue	8.0	8	1	1	3	7	1	0	0	0	0	1	2	1	0-1	14-7	7	3.55
*Mar 31	at Purdue	9.2	5	2	1	5	9	1	0	0	4	0	1	0	0	1-2	14-8	7	3.43
Apr 02	BUCKNELL	9.0	4	3	2	9	10	0	0	0	1	0	2	1	0	9-3	15-8	7	3.36
Apr 03	ST. BONAVENTURE	9.0	21	18	15	6	10	5	2	0	1	0	2	0	0	6-18	15-9	7	3.85
*Apr 05	at Indiana	9.0	2	0	0	1	12	1	0	0	0	0	2	0	0	3-0	16-9	8	3.69
*Apr 06	at Indiana	8.0	11	5	5	2	8	3	0	1	0	0	1	1	0	3-5	16-10	8	3.76
*Apr 06	at Indiana	8.0	4	3	3	2	10	1	0	0	1	0	3	0	0	2-3	16-11	8	3.75
Totals		242.2	200	124	101	109	278	41	8	13	16	1	32	14	2	119-124	16-11	8	3.75

LAST 10 STATS

Record: 3-7 Home: 2-3 Away: 1-4 Big Ten: 1-6

Player	avg	gp-gs	ab	r	h	2b	3b	hr	rbi	tb	slg%	bb	hp	so	gdp	ob%	sf	sh	sb-att	ро	а	е	fld%
14 Hippenhammer, Mac	.333	10-10	36	5	12	1	0	0	3	13	.361	3	1	9	1	.400	0	0	1-5	18	0	1	.947
13 Bowersox, Jordan	.325	10-10	40	5	13	2	1	0	4	17	.425	5	0	8	0	.391	1	0	2-2	21	0	1	.955
11 Sloniger, Ryan	.321	8-8	28	2	9	2	0	1	3	14	.500	5	0	8	0	.424	0	0	0-0	52	10	1	.984
40 Homer, Gavin	.290	9-9	31	6	9	4	1	1	6	18	.581	5	2	5	0	.400	2	0	2-2	12	4	2	.889
2 Hughes, Conlin	.259	9-9	27	6	7	0	0	1	2	10	.370	5	0	7	1	.375	0	1	0-0	12	15	1	.964
9 Hendershot, Parker	.222	10-10	36	5	8	0	0	0	3	8	.222	2	2	8	0	.293	1	0	0-0	72	3	0	1.000
23 Kremer, Kris	.194	10-10	36	3	7	2	0	0	7	9	.250	8	0	12	2	.341	0	0	1-1	20	20	1	.976
7 Payton, Isaiah	.250	2-1	4	1	1	1	0	0	1	2	.500	1	0	3	0	.400	0	0	0-0	1	2	2	.600
4 Klemann, Connor	.200	5-4	15	1	3	1	0	0	2	4	.267	1	1	8	1	.294	0	0	0-1	5	7	0	1.000
39 Padilla, Jacob	.188	5-5	16	1	3	1	0	0	1	4	.250	2	0	6	0	.278	0	0	0-0	43	2	2	.957
33 Williams, Justin	.174	7-6	23	2	4	0	0	0	1	4	.174	2	0	8	0	.240	0	0	0-0	1	3	1	.800
27 Sbranti, Shea	.083	4-3	12	1	1	0	0	0	1	1	.083	1	0	9	1	.154	0	0	0-0	1	0	0	1.000
34 Ford, Ryan	.048	8-5	21	2	1	0	0	0	1	1	.048	2	0	6	2	.125	1	0	0-0	1	0	0	1.000
20 Nadeau, Mason	.000	1-0	1	0	0	0	0	0	1	0	.000	0	0	0	0	.000	0	0	0-0	0	0	0	.000
22 Orndorff, Derek	.000	3-0	0	0	0	0	0	0	0	0	.000	0	0	0	0	.000	0	0	0-0	1	0	0	1.000
15 Riggins, Austin	.000	1-0	0	0	0	0	0	0	0	0	.000	0	0	0	0	.000	0	0	0-1	0	0	0	.000
Totals	.239	10	326	40	78	14	2	3	36	105	.322	42	6	97	8	.332	5	1	6-12	263	88	15	.959
Opponents	.260	10	334	50	87	18	2	4	43	121	.362	45	13	97	5	.368	2	7	9-13	267	84	11	.970

LOB - Team (75), Opp (89). DPs turned - Team (8), Opp (8). CI - Team (1), Sloniger 1, Opp (2). IBB - Team (0), Opp (1). Picked off - Kremer 1.

Player	era	w-l	app	gs	cg	sho	sv	ір	h	r	er	bb	so	2b	3b	hr	b/avg	wp	hp	bk s	sfa	sha
38 Biasi, Dante	0.73	1-1	2	2	0	0/1	0	12.1	9	1	1	3	15	2	0	0	.214	0	2	0	0	2
18 Mellott, Mason	1.46	0-1	4	0	0	0/1	1	12.1	9	3	2	3	10	1	0	1	.205	1	1	0	0	1
44 Dees, Bailey	4.09	0-0	3	3	0	0/0	0	11.0	10	6	5	6	13	1	0	0	.238	0	2	0	1	2
12 Mock, Eric	5.02	0-1	3	3	0	0/0	0	14.1	15	8	8	7	20	1	0	3	.268	2	2	0	0	0
36 Shingledecker, Tyler	1.42	0-0	4	0	0	0/0	0	6.1	2	2	1	7	8	1	0	0	.105	1	1	0	0	0
25 Larkin, Conor	3.60	1-1	2	0	0	0/0	0	5.0	5	2	2	0	5	1	0	0	.263	1	2	0	0	0
49 Freilich, Jared	4.26	1-0	4	0	0	0/0	0	6.1	7	4	3	5	8	0	2	0	.280	1	0	0	0	0
28 Gagnon, Hutch	4.50	0-0	4	0	0	0/0	0	6.0	5	3	3	1	7	0	0	0	.208	0	1	0	0	0
42 Virbitsky, Kyle	7.71	0-3	4	0	0	0/0	0	9.1	14	11	8	4	5	5	0	0	.359	1	1	0	1	1
3 Bartels, Cole	15.00	0-0	2	2	0	0/0	0	3.0	5	5	5	7	4	2	0	0	.357	0	1	0	0	0
6 Gambino, Ralph	27.00	0-0	1	0	0	0/0	0	1.0	2	3	3	1	1	1	0	0	.500	0	0	0	0	1
37 Miller, Steven	27.00	0-0	1	0	0	0/0	0	0.1	3	1	1	0	0	2	0	0	.750	0	0	0	0	0
41 Hodgens, Blake	27.00	0-0	1	0	0	0/0	0	0.1	1	1	1	1	1	1	0	0	.500	0	0	0	0	0
Totals	4.41	3-7	10	10	0	1/1	1	87.2	87	50	43	45	97	18	2	4	.260	7	13	0	2	7
Opponents	3.54	7-3	10	10	0	1/1	5	89.0	78	40	35	42	97	14	2	3	.239	12	6	6	5	1

(Last 10 Sorted by Earned run avg)

PB - Team (1), Sloniger 1, Opp (6). Pickoffs - Team (2), Virbitsky 1, Shingledecke 1, Opp (1). SBA/ATT - Sloniger (3-7), Padilla (6-6), Mellott (2-3), Dees (3-3), Shingledecke (2-2), Mock (0-2), Bartels (1-1), Biasi (0-1), Virbitsky (1-1).

BIG TEN STATS

Record: 1-7 Home: 0-3 Away: 1-4 Big Ten: 1-7

Player	avg	gp-gs	ab	r	h	2b	3b	hr	rbi	tb	slg%	bb	hp	so	gdp	ob%	sf	sh	sb-att	ро	а	е	fld%
40 Homer, Gavin	.310	8-8	29	4	9	3	1	1	4	17	.586	3	1	5	0	.382	1	0	1-1	9	6	4	.789
13 Bowersox, Jordan	.294	8-8	34	3	10	1	1	0	2	13	.382	2	0	6	0	.333	0	0	1-1	15	0	0	1.000
14 Hippenhammer, Mac	.292	7-7	24	3	7	1	0	0	2	8	.333	3	0	7	1	.370	0	0	0-3	14	0	0	1.000
11 Sloniger, Ryan	.280	7-7	25	2	7	1	0	1	2	11	.440	3	0	6	1	.357	0	0	0-0	60	9	1	.986
9 Hendershot, Parker	.250	8-8	28	2	7	0	0	0	2	7	.250	2	1	6	0	.323	0	0	0-0	57	2	0	1.000
23 Kremer, Kris	.179	8-8	28	2	5	2	0	0	2	7	.250	6	0	10	2	.324	0	0	1-1	16	13	0	1.000
2 Hughes, Conlin	.167	8-8	24	2	4	0	0	1	2	7	.292	4	0	10	1	.286	0	0	0-0	10	11	0	1.000
33 Williams, Justin	.111	5-5	18	1	2	0	0	0	1	2	.111	1	0	8	0	.158	0	0	0-0	0	1	2	.333
39 Padilla, Jacob	.100	3-3	10	0	1	1	0	0	1	2	.200	1	0	5	0	.182	0	0	0-0	20	0	1	.952
34 Ford, Ryan	.059	7-4	17	1	1	0	0	0	1	1	.059	1	0	6	1	.105	1	0	0-0	2	0	1	.667
4 Klemann, Connor	.000	5-3	12	1	0	0	0	0	0	0	.000	1	1	8	1	.143	0	0	0-0	4	7	0	1.000
27 Sbranti, Shea	.000	2-2	8	0	0	0	0	0	0	0	.000	0	0	8	0	.000	0	0	0-0	0	0	0	.000
20 Nadeau, Mason	.000	2-1	3	0	0	0	0	0	1	0	.000	1	0	1	0	.250	0	0	0-0	0	0	0	.000
22 Orndorff, Derek	.000	1-0	0	0	0	0	0	0	0	0	.000	0	0	0	0	.000	0	0	0-0	1	0	0	1.000
Totals	.204	8	260	21	53	9	2	3	20	75	.288	28	3	86	7	.287	2	0	3-6	209	66	11	.962
Opponents	.228	8	254	31	58	13	0	4	29	83	.327	24	9	80	2	.314	3	7	5-9	219	72	6	.980

LOB - Team (54), Opp (58). DPs turned - Team (4), Opp (7). Cl - Team (1), Sloniger 1, Opp (1). IBB - Team (0), Opp (1). Picked off - Kremer 1.

(Big Ten games only Sorted by Earned run avg)

Player	era	w-l	app	gs	cg	sho	sv	ip	h	r	er	bb	so	2b	3b	hr	b/avg	wp	hp	bk :	sfa	sha
38 Biasi, Dante	0.49	1-2	3	3	0	0/1	0	18.1	12	5	1	4	27	3	0	0	.188	0	3	0	1	4
18 Mellott, Mason	1.46	0-1	4	0	0	0/1	1	12.1	9	3	2	3	10	1	0	1	.205	1	1	0	0	1
44 Dees, Bailey	5.00	0-0	2	2	0	0/0	0	9.0	9	6	5	4	10	1	0	0	.265	0	2	0	1	2
12 Mock, Eric	5.02	0-1	3	3	0	0/0	0	14.1	15	8	8	7	20	1	0	3	.268	2	2	0	0	0
28 Gagnon, Hutch	0.00	0-0	2	0	0	0/0	0	2.1	0	0	0	0	2	0	0	0	.000	0	0	0	0	0
49 Freilich, Jared	0.00	0-0	1	0	0	0/0	0	1.0	0	0	0	0	0	0	0	0	.000	0	0	0	0	0
36 Shingledecker, Tyler	0.00	0-0	2	0	0	0/0	0	0.2	0	1	0	2	1	0	0	0	.000	0	0	0	0	0
25 Larkin, Conor	3.38	0-1	2	0	0	0/0	0	5.1	4	2	2	1	7	2	0	0	.200	1	1	0	0	0
42 Virbitsky, Kyle	8.53	0-2	3	0	0	0/0	0	6.1	9	6	6	3	3	5	0	0	.360	1	0	0	1	0
Totals	3.10	1-7	8	8	0	1/1	1	69.2	58	31	24	24	80	13	0	4	.228	5	9	0	3	7
Opponents	2.34	7-1	8	8	0	1/1	6	73.0	53	21	19	28	86	9	2	3	.204	7	3	2	2	0

PB - Team (1), Sloniger 1, Opp (4). Pickoffs - Team (1), Shingledecke 1, Opp (1). SBA/ATT - Sloniger (2-6), Mellott (2-3), Padilla (3-3), Mock (0-2), Dees (2-2), Biasi (0-1), Virbitsky (1-1).

SEASON STATS

Record: 16-11 Home: 5-4 Away: 4-5 Neutral: 7-2 Big Ten: 1-7

Player	avg	gp-gs	ab	r	h	2b	3b	hr	rbi	tb	slg%	bb	hp	so	gdp	ob%	sf	sh	sb-att	ро	а	е	fld%
13 Bowersox, Jordan	.317	27-27	101	18	32	4	1	2	9	44	.436	9	5	20	0	.397	1	1	5-6	62	1	2	.969
9 Hendershot, Parker	.262	27-27	103	12	27	2	1	0	10	31	.301	6	2	27	1	.313	1	1	3-4	154	12	3	.982
40 Homer, Gavin	.261	26-26	92	14	24	9	1	4	16	47	.511	11	5	24	1	.364	2	1	5-7	42	36	9	.897
23 Kremer, Kris	.260	27-27	100	14	26	5	2	3	19	44	.440	18	1	32	2	.375	1	0	5-6	58	23	1	.988
11 Sloniger, Ryan	.222	22-22	81	7	18	2	0	2	10	26	.321	10	2	21	4	.323	0	0	0-0	149	16	1	.994
2 Hughes, Conlin	.195	26-26	82	11	16	2	0	1	11	21	.256	12	2	29	2	.313	0	2	3-5	42	39	6	.931
14 Hippenhammer, Mac	.327	17-15	55	7	18	2	0	0	4	20	.364	5	1	14	1	.393	0	0	2-6	21	0	1	.955
39 Padilla, Jacob	.227	16-14	44	4	10	4	0	0	1	14	.318	8	5	14	1	.404	0	0	0-0	124	14	2	.986
33 Williams, Justin	.214	16-11	42	3	9	1	0	1	7	13	.310	4	1	13	0	.298	0	0	1-2	3	14	2	.895
7 Payton, Isaiah	.200	3-1	5	1	1	1	0	0	1	2	.400	1	0	3	0	.333	0	0	0-0	1	2	2	.600
4 Klemann, Connor	.197	20-17	61	7	12	4	0	0	4	16	.262	11	2	21	1	.338	0	1	4-5	12	23	3	.921
34 Ford, Ryan	.176	15-9	34	9	6	1	1	0	3	9	.265	9	0	7	2	.333	2	0	1-1	2	0	1	.667
17 Robison, Curtis	.152	11-10	33	3	5	1	0	1	4	9	.273	1	2	11	1	.216	1	0	0-1	20	1	3	.875
20 Nadeau, Mason	.133	8-3	15	4	2	0	1	1	5	7	.467	2	0	5	1	.211	2	0	0-0	2	0	0	1.000
27 Sbranti, Shea	.071	9-8	28	3	2	0	0	0	3	2	.071	4	2	14	1	.222	2	0	0-1	27	1	1	.966
5 Gibson, Tommy	.000	2-0	2	0	0	0	0	0	0	0	.000	0	0	1	0	.000	0	0	0-0	0	0	0	.000
22 Orndorff, Derek	.000	10-0	2	0	0	0	0	0	0	0	.000	1	0	1	0	.333	0	0	0-0	4	0	0	1.000
15 Riggins, Austin	.000	4-0	1	2	0	0	0	0	0	0	.000	0	0	1	0	.000	0	0	0-1	0	0	0	.000
Totals	.236	27	881	119	208	38	7	15	107	305	.346	112	30	258	18	.338	12	6	29-45	728	230	44	.956
Opponents	.221	27	903	124	200	41	8	13	107	296	.328	109	32	278	9	.324	9	12	20-30	710	213	34	.964

LOB - Team (217), Opp (214). DPs turned - Team (14), Opp (19). CI - Team (1), Sloniger 1, Opp (5). IBB - Team (2), Kremer 1, Klemann 1, Opp (2). Picked off - Kremer 1, Homer 1, Padilla 1.

(All games Sorted by Earned run avg)

Player	era	w-l	app	gs	cg	sho	sv	ip	h	r	er	bb	so	2b	3b	hr	b/avg	wp	hp	bk :	sfa	sha
18 Mellott, Mason	1.18	4-1	12	0	0	0/2	4	38.0	27	8	5	7	29	7	0	1	.193	1	2	0	0	2
38 Biasi, Dante	1.75	3-3	8	8	0	0/2	0	46.1	27	14	9	17	66	5	1	1	.169	0	6	1	3	4
12 Mock, Eric	2.83	2-1	6	6	0	0/0	0	35.0	22	11	11	11	41	1	2	3	.176	6	4	0	1	0
44 Dees, Bailey	4.38	2-1	8	8	0	0/1	0	39.0	36	21	19	12	46	5	2	4	.243	0	4	0	1	3
10 Mullins, Brendan	0.00	0-0	1	0	0	0/0	0	1.0	0	1	0	0	1	0	0	0	.000	0	2	0	2	0
36 Shingledecker, Tyler	4.12	1-1	11	0	0	0/1	1	19.2	11	10	9	16	26	3	0	1	.167	1	3	0	0	0
25 Larkin, Conor	4.34	2-1	7	2	0	0/0	0	18.2	19	10	9	6	18	6	0	1	.268	2	4	0	0	0
28 Gagnon, Hutch	4.50	0-0	7	0	0	0/0	0	8.0	8	4	4	3	10	0	0	0	.242	1	2	0	0	0
42 Virbitsky, Kyle	4.58	1-3	10	0	0	0/0	2	19.2	21	16	10	12	17	6	1	1	.266	2	2	0	1	2
41 Hodgens, Blake	6.75	0-0	2	0	0	0/0	0	1.1	2	1	1	3	4	1	0	0	.333	0	0	0	0	0
37 Miller, Steven	6.75	0-0	2	0	0	0/0	0	1.1	4	1	1	0	1	3	0	0	.500	1	0	0	0	0
49 Freilich, Jared	7.36	1-0	6	0	0	0/0	0	7.1	10	7	6	7	9	0	2	0	.323	2	1	0	0	0
3 Bartels, Cole	12.79	0-0	5	3	0	0/0	1	6.1	10	9	9	9	9	2	0	1	.345	0	1	0	0	0
6 Gambino, Ralph	36.00	0-0	2	0	0	0/0	0	1.0	3	7	4	3	1	2	0	0	.600	0	0	0	1	1
21 Taylor, Jeff	99.00	0-0	1	0	0	0/0	0	0.0	0	4	4	3	0	0	0	0		0	1	0	0	0
Totals	3.75	16-11	27	27	0	3/3	8	242.2	200	124	101	109	278	41	8	13	.221	16	32	1	9	12
Opponents	3.92	11-16	27	27	0	2/2	8	236.2	208	119	103	112	258	38	7	15	.236	24	30	12	12	6

PB - Team (7), Sloniger 4, Padilla 2, Sbranti 1, Opp (11). Pickoffs - Team (7), Virbitsky 2, Shingledecke 2, Mellott 1, Biasi 1, Larkin 1, Opp (3). SBA/ATT - Padilla (12-14), Sloniger (6-10), Dees (4-7), Biasi (3-6), Mock (2-4), Shingledecke (3-4), Bartels (3-3), Mellott (2-3), Larkin (2-2), Sbranti (2-2), Virbitsky (1-1).