PENN STATE 🕝 BASEBALL

5 College World Series Appearances 19 NCAA Tournament Appearances 1 Big Ten Championship

2019 GAME NOTES/#37-39

vs. Fairfield

vs. Fairfield

PENNSTATEBASEBALL/@PENNSTATEBASE/GOPSUSPORTS.COM

SCHEDULE/RESULTS

	18-18 OVERALL/1-13 BIG TEN						
DATI	Ε	OPPONENT	TIME/RES.	TV/STR.			
FEBI	RUAF	RY (6-0)					
Fri.	15	vs. Monmouth 1	W, 1-0	W1			
Sat.	16	vs. Monmouth ¹	W, 7-0	W2			
Sun.	17	vs. Monmouth 1	W, 6-4	W3			
Sat.	23	vs. Fairfield ¹	Canceled	-			
Cun	24	va Fairfield 1	\A/ E / /11\	14/4			

W. 6-5

W 4-2

W5

W6

		70.7 0.770.0	**, * =	****
MAR	сн (·8-8)		
Fri.	1	vs. No. 21 Duke ²	L, 0-14	L1
Sat.	2	vs. No. 21 Duke ²	W, 8-7	W1
Sun.	3	vs. No. 21 Duke ²	L, 2-9	L1
Fri.	8	at UCF	W, 5-2	W1
Sat.	9	at UCF	L, 3-5	L1
Sun.	10	at UCF	W, 11-5	W1
Tue.	12	at Pittsburgh	W, 7-3	W2
FRI.	15	UMASS LOWELL	W, 3-1	W3
SAT.	16	UMASS LOWELL	W, 7-6	W4
		UMASS LOWELL	CANCELED	-
SUN.	17	UMASS LOWELL	W, 3-2 (10)	W5
SAT.	23	MINNESOTA *	L, 1-5	L1
SUN.	24	MINNESOTA *	L, 5-7	L2
		MINNESOTA *	L, 6-8	L3
TUE.	26	BINGHAMTON	W, 5-3	W1
Fri.	29	at Purdue *	L, 0-1	L1
Sun.	31	at Purdue *	L, 1-2 (10)	L2
		at Purdue *	Canceled	-

APRIL (4-10)

TUE.	2	BUCKNELL	W, 9-3	W1
WED.	3	ST. BONAVENTURE	L, 6-18	Li
Fri.	5	at Indiana *	W, 3-0	W
Sat.	6	at Indiana *	L, 3-5	L
Sun.	7	at Indiana *	L, 2-3	L2
TUE.	9	YOUNGSTOWN STATE	W, 16-15	W1
WED.	10	PITTSBURGH	L, 2-7	Li
FRI.	12	NEBRASKA *	L, 2-3	L2
SAT.	13	NEBRASKA *	L, 2-4	L3
		NEBRASKA *	L, 1-3	L4
WED.	17	WEST VIRGINIA	CANCELED	
Fri.	19	at Illinois *	L, 1-2 (10)	L5
Sat.	20	at Illinois *	L, 6-7	Le
Sun.	21	at Illinois *	L, 3-4	L7
Tue.	23	at West Virginia	Canceled	
WED.	24	LAFAYETTE	W, 3-2	W1
FRI.	26	MARYLAND *	6:30 P.M.	
SAT.	27	MARYLAND *	2 P.M.	
SUN.	28	MARYLAND *	1 P.M.	

MAY (0-0)

FRI.	3	RUTGERS *	6:30 P.M.
SAT.	4	RUTGERS *	2 P.M.
SUN.	5	RUTGERS *	1 P.M.
WED.	8	TOWSON	6:30 P.M.
Fri.	10	at Ohio State *	6:35 p.m.
Sat.	11	at Ohio State *	3:05 p.m.
Sun.	12	at Ohio State *	1:05 p.m.
TUE.	14	MOUNT ST. MARY'S	6:30 P.M.
THUR.	16	ARIZONA	6:30 P.M.
FRI.	17	ARIZONA	6:30 P.M.
SAT.	18	ARIZONA	2 P.M.
WedSun.	.22-26	Big Ten Tournament ³	TBD

All times Eastern and subject to change

HOME GAMES | * Big Ten game

1 - USA Baseball National Training Center - Carv. N.C. 2 - IMG Academy - Bradenton, Fla. 3 - TD Ameritrade Park - Omaha, Neb.

PENN STATE (18-18, 1-13 B1G) VS. MARYLAND (19-21, 6-6 BIG TEN)



Friday, Apr. 26 - 6:30 p.m. Saturday, Apr. 27 - 2 p.m. Sunday, Apr. 28 - 1 p.m.

UNIVERSITY PARK, PA.

MEDLAR FIELD AT LUBRANO PARK (5.406)

CC)MPARIS	SON
Overall Conference	PSU 18-18 1-13	UMD 20-21 6-6
Avg. OBP Runs Hits 2B 3B HR RBI SB-ATT	.229 .325 155 270 48 11 20 140 36-53	.249 .364 236 348 87 8 42 220 41-56
Errors Fielding Pct. ERA K	59 .955 3.88 369	56 .965 5.43 333
BB Opp BA	154 .229	209 .253

	SSENTIALS
Live Video:	BTN Plus
Live Audio:	GoPSUsports.com
Live Stats:	GoPSUsports.com
TV:	N/A
Radio:	State College's ESPN Radio 1450
Series History	/:Tied, 15-15
	Maryland, 3-0; 2017
	L4
Friday Probal	hla-
riiday Piobai	oies
-	
UMD	RHP Hunter Parsons (7-2, 3.60 ERA)
UMD	RHP Hunter Parsons (7-2, 3.60 ERA) LHP Dante Biasi (3-3, 1.75 ERA)
UMDPSU	.RHP Hunter Parsons (7-2, 3.60 ERA) LHP Dante Biasi (3-3, 1.75 ERA) bables
PSUSaturday Prol	.RHP Hunter Parsons (7-2, 3.60 ERA) LHP Dante Biasi (3-3, 1.75 ERA) bables RHP Zach Thompson (1-4, 5.28 ERA)
PSUSaturday Prol	RHP Hunter Parsons (7-2, 3.60 ERA)LHP Dante Biasi (3-3, 1.75 ERA) bables RHP Zach Thompson (1-4, 5.28 ERA)RHP Eric Mock (2-2, 3.55 ERA)
Saturday ProlumbPSUPSUPSU	RHP Hunter Parsons (7-2, 3.60 ERA)LHP Dante Biasi (3-3, 1.75 ERA) bables RHP Zach Thompson (1-4, 5.28 ERA)RHP Eric Mock (2-2, 3.55 ERA)

STORYLINES

Penn State opens the first of two consecutive weekends at home with a three-game Big Ten baseball series against Maryland opening Friday at 6:30 p.m. at Medlar Field at Lubrano Park. The series continues Saturday at 2 p.m. and Sunday at 1 p.m.

Statistical Improvement

- Through 36 games, Penn State is well ahead of last season's pace in many areas, most notably totaling 18 wins as opposed to starting 2018 with just nine wins.
- Penn State has four wins against RPI Top-100 teams this season after having none last year.
- Penn State has been more competitive overall in close games, going 8-7 in one-run games after starting 2018 4-12 in one-run contests.
- Penn State has maintained its late leads this season, going 11-3 when leading after the sixth inning and posting undefeated marks when leading after the seventh and eighth innings. At the same point last season, Penn State had dropped seven games when leading after six innings.
- Penn State has done a better job of rebounding so far this season, earning three wins when trailing after the sixth inning and two when trailing after the eighth inning. At the same point last season, Penn State did not have any wins when trailing after any inning.
- Penn State's pitching has seen a dramatic improvement compared to a year ago, dropping its ERA from 6.03 in the first 36 games of 2018 to 3.83 this season. The unit has allowed 71-less hits, 74-less earned runs and 17-less walks. Strikeouts are up 75 from 94 at this point last year to 369 this year.

Pitching Prowess

- Penn State ranks among the Big Ten leaders in pitching with a 3.83 ERA and 1.35 WHIP, which rank fourth and fifth, respectively, in the conference, and 43rd and 58th, respectively, nationally.
- Penn State is even better in conference play, posting a 3.09 team ERA in 14 conference games to rank fourth.
- Overall, Penn State's 10.3 strikeouts per nine innings leads the Big Ten and ranks eighth nationally.
- Penn State's hits allowed per nine innings rate of 7.85 ranks fourth in the Big Ten and 33rd nationally. Penn State's strikeout-to-walk ratio of 2.40 ranks fourth in the Big Ten and 51st nationally, while its 4.30 walks
- allowed per nine innings ranks sixth in the conference. Penn State's three shutouts this season are its most since earning three shutouts in 2016.
- Penn State is 17-7 when scoring three or more runs this season.

The Train is Chugging

- LHP Dante Biasi leads the Big Ten and is 20th in the NCAA with 79 strikeouts, and his 12.55 strikeouts per nine innings also leads the Big Ten and ranks 23rd in the country.
- Biasi has held opponents to one earned run or less in eight out of 10 starts this season.
- Biasi's 5.24 hits allowed per nine innings leads the Big Ten and ranks 18th in the NCAA.
- Biasi's WHIP of 1.04 ranks seventh in the Big Ten.
- Biasi's 13 strikeouts against UMass Lowell (3/15) were the most strikeouts by a Penn State pitcher since Alan Stidfole stuck out 13 against Northwestern on April 10, 2005.
- Biasi followed that performance with 12 strikeouts against Minnesota, becoming the first Penn State pitcher to strikeout 10 or more batters in back-to-back appearances since at least 2004.
- Biasi's 25 strikeouts in consecutive appearances are the most by a Penn State pitcher since at least 2004.

Close Ones

- 12 of Penn State's 13 conference losses have been by two runs or less, with seven of those one-run losses.
- Penn State is 8-7 in games decided by one run this season after going 5-13 in one-run games last season.

NUMERICAL ROSTER

No.	Name	Pos.	B/T	Yr.	Ht.	Wt.	Hometown/High School/Last College
2	Conlin Hughes	IF	R/R	Sr.	5-10	185	Holly Springs, N.C. / Holly Springs
3	Cole Bartels	RHP	R/R	R-So.	6-3	195	Belmont, Mass. / Belmont
4	Connor Klemann	IF	R/R	R-Jr.	5-10	185	Royersford, Pa. / Spring-Ford
5	Tommy Gibson	IF	R/R	So.	5-10	175	Williamstown, N.J. / Williamstown
6	Ralph Gambino	RHP	R/R	R-Fr.	5-10	185	Freehold, N.J. / Freehold Township
7	Isaiah Payton	IF	R/R	Fr.	6-1	195	Newark, Del. / The Episcopal Academy
9	Parker Hendershot	IF	R/R	So.	6-2	210	Barton, N.Y. / Tioga Central
10	Brendan Mullins	RHP	R/R	Fr.	6-4	180	Myrtle Beach, S.C. / Toms River North
11	Ryan Sloniger	C/IF	L/R	Sr.	5-11	200	Punxsutawney, Pa. / Punxsutawney Area
12	Eric Mock	RHP	R/R	R-Jr.	6-2	220	Shillington, Pa. / Governor Mifflin
13	Jordan Bowersox	OF	R/R	Sr.	5-10	180	Winter Springs, Fla. / Winter Springs
14	Mac Hippenhammer	OF	S/R	So.	5-11	177	Fort Wayne, Ind. / R. Nelson Snider
15	Austin Riggins	OF	R/R	Sr.	6-0	180	Greer, S.C. / Riverside
17	Curtis Robison	OF/IF	L/L	So.	6-2	225	Dillsburg, Pa. / Northern York
18	Mason Mellott	RHP	R/R	So.	6-0	190	State College, Pa. / State College Area
20	Mason Nadeau	OF	L/R	Jr.	5-10	175	Lansdale, Pa. / North Penn
21	Jeff Taylor	LHP	L/L	So.	6-2	195	Lancaster, Pa. / Penn Manor
22	Derek Orndorff	UTIL	R/R	So.	6-0	200	Mill Run, Pa. / Connellsville Area
23	Kris Kremer	IF	R/R	So.	5-10	166	Hershey, Pa. / Hershey
24	Joe Gunn	OF	L/L	Jr.	5-11	205	New Castle, Pa. / Union Area / St. Johns River State
25	Conor Larkin	RHP	R/R	So.	6-1	215	Royersford, Pa. / Spring-Ford Area
27	Shea Sbranti	C/IF	L/R	Sr.	6-0	210	Oakley, Calif. / Freedom / San Joaquin Delta
28	Hutch Gagnon	LHP	L/L	Fr.	6-2	200	Downingtown, Pa. / Downingtown East
31	Dylan Gargas	RHP	R/R	So.	6-5	220	San Diego, Calif. / Canyon Crest Academy / Grossmont College
33	Justin Williams	IF	R/R	Fr.	6-2	200	Mechanicsburg, Pa. / Cumberland Valley
34	Ryan Ford	IF	L/R	Fr.	6-2	190	Freehold, N.J. / Freehold Township
36	Tyler Shingledecker	LHP	R/L	Fr.	6-3	175	Huntersville, N.C. / Hough
37	Steven Miller	RHP	R/R	Fr.	6-1	185	Pittsburgh, Pa. / North Hills
38	Dante Biasi	LHP	L/L	R-So.	6-0	205	Hazle Township, Pa. / Hazleton Area
39	Jacob Padilla	C/IF	R/R	Jr.	5-11	223	Wylie, Texas / Wylie East / Murray State College
40	Gavin Homer	IF	R/R	Jr.	5-9	180	Battle Creek, Mich. / Lakeview / Kellogg C.C.
41	Blake Hodgens	LHP	L/L	Sr.	6-1	190	Tampa, Fla. / Gaither
42	Kyle Virbitsky	RHP	R/R	So.	6-6	235	Media, Pa. / Episcopal Academy
44	Bailey Dees	RHP	R/R	So.	6-7	240	Charlotte, N.C. / Hough
49	Jared Freilich	RHP	R/R	R-So.	6-6	235	Worcester, Mass. / Williston Northhampton / Polk State College

Coach	es/	Sta	aff
10) - I-	C

16	Rob Cooper	Head Coach	Sixth Season (Miami [Fla.], 1994)
45	Josh Newman	Assistant Coach, Pitching	Second Season (Ohio State, 2004)
1	Andre Butler	Assistant Coach, Hitting	Fourth Season (Eastern, 2012)
26	Dallas Burke	Volunteer Assistant Coach	First Season (Missouri Southern State, 2013)
	Austin Urban	Student Assistant Coach	First Season (Penn State, 2021)
	Jason Bradford	Performance Enhancement Coach	Third Season (Auburn, 2002)
	Sean Moore	Director of Operations/Player Develop	oment First Season (Iowa, 2015)
	Ben Kmetz	Athletic Trainer	Second Season (Northern Arizona, 2015)

ALPHABETICAL

- 3 Cole Bartels
- 38 Dante Biasi
- 13 Jordan Bowersox
- 44 Bailey Dees
- 34 Ryan Ford
- 49 Jared Freilich
- 28 Hutch Gagnon
- Ralph Gambino
- 31 Dylan Gargas
- 5 Tommy Gibson
- 24 Joe Gunn
- 9 Parker Hendershot
- 14 Mac Hippenhammer
- 41 Blake Hodgens
- 40 Gavin Homer
- 2 Conlin Hughes
- Connor Klemann
- 23 Kris Kremer
- 25 Conor Larkin
- 18 Mason Mellott
- 37 Steven Miller
- 12 Eric Mock
- 10 Brendan Mullins
- 20 Mason Nadeau
- 22 Derek Orndorff
- 39 Jacob Padilla
- 7 Isaiah Payton15 Austin Riggins
- 17 Curtis Robison
- 27 Shea Sbranti
- 36 Tyler Shingledecker
- 11 Ryan Sloniger
- 21 Jeff Taylor
- 42 Kyle Virbitsky
- 33 Justin Williams

PRO	NUN	CIAT	ION	GUI	DE

38	Dante Biasi	bee-AH-zee
49	Jared Freilich	FRY-lick
28	Hutch Gagnon	GAG-nun
31	Dylan Gargas	GAR-gus
4	Connor Klemann	KLEE-mun
37	Kris Kremer	Cramer
18	Mason Mellott	MEL-lot
20	Mason Nadeau	Nay-doh
17	Curtis Robison	ROB-i-son
28	Shea Sbranti	Seh-branti
11	Ryan Sloniger	SLON-i-gur

ROSTER BREAKDOWN BY STATE/PROVINCES

California -2 New Jersey - 3

Delaware - 1 New York - 1

Florida - 2 North Carolina - 3

Michigan - 1 Texas- 1

Indiana -1 Pennsylvania - 16

Massachusetts - 2 South Carolina - 2

ROSTER BREAKDOWN BY CLASS

Freshmen - 8 Sophomores - 15 Juniors - 6

Seniors - 6

ROSTER BREAKDOWN BY POSITION

Catchers - 3 Utility - 1

Infielders - 11 Left-Handed Pitchers - 5
Outfielders - 6 Right-Handed Pitchers -11

OUICK FACTS

GENERAL INFORMATION	
Location	University Park, Pa.
Founded	1855
Enrollment	46,270
Colors	Blue and White
Conference	Big Ten
Nickname	Nittany Lions
President	Eric J. Barron
Director of Athletics	Sandy Barbour

TEAM INFORMATION

2018 Record	15-34
2018 Big Ten Record/Finish	3-21/13th
Postseason	None
Letterwinners Returning/Lost	20/8
Starting Batters Returning/Lost	
Starting Pitchers Returning/Lost	1/2
Newcomers	
All-Time Record (Years)	2041-1477-21 (131)
All-Time Big Ten Record (Years)	319-420 (28)
NCAA Tournament Appearances	19
NCAA Tournament Record	25-24
NCAA Super Regional Appearances	
College World Series Appearances	5
(1952, 19	57, 1959, 1963, 1973)
Best CWS Finish	Second (1957)
Last NCAA Tournament Appearance	

BASEBALL STAFF

Head Coach	Rob Cooper
PSU Record (Years)	115-178 (6)
Career Record (Years)	401-408 (15)
Assistant Coaches	Josh Newman (Pitching)
	Andre Butler (Hitting/Outfield)
Volunteer Asst. Coach	Dallas Burke (Hitting/Catchers)
Student Asst. Coach	Austin Urban (Pitching)
Director of Operations	Sean Moore
Performance Enhancement	Jason Bradford
Athletic Trainer	Ben Kmetz

STADIUM INFORMATION

Home Stadium	Medlar Field at Lubrano Park
First Season	2007
All-Time Record	157-119 (.569)
Capacity	5,406
Dimensions	325-399-320
Press Box Phone	(814) 441-9145

MEDIA RELATIONS INFORMATION

Baseball Contact	Mark Brumbaugh
Office Phone	(814) 863-1377
Cell Phone	(814) 441-9145
Fax	(814) 863-3165
Email	. mgb28@psu.edu
Website	GoPSUsports.com
Twitter, Instagram	@PennStateBASE
Facebook Page facebook.com/	pennstatebaseball

BIG TE	N STA	NDI	NGS (as	of Ap	r. 24)
	B1G	%	Overall	%	Stk
Indiana	9-3-0	.750	28-13-0	.683	W2
Nebraska	11-4-0	.733	22-14-0	.611	L1
Michigan	8-3-0	.727	28-11-0	.718	W5
lowa	9-6-0	.600	24-15-0	.615	W1
Minnesota	7-5-0	.583	17-20-0	.459	L2
Rutgers	7-5-0	.583	17-21-0	.447	W3
Illinois	6-6-0	.500	26-13-0	.667	W4
Ohio State	6-6-0	.500	23-18-0	.561	W2
Maryland	6-6-0	.500	20-21-0	.488	® W1
Purdue	6-8-0	.429	15-25-0	.375	W2
Northwestern	5-7-0	.417	17-20-0	.459	W1
Michigan State	1-10-0	.091	12-27-0	.308	W2
PENN STATE	1-13-0	.071	18-18-0	.500	W1
Top eight teams	s qualify for	Big Ten	Tournament	-	

PROGRAM NOTES

First Varsity Sport

Baseball was Penn State's first varsity sport, playing its first games in 1875.

Five College World Series Appearances

Penn State has made five trips to the College World Series, placing as high as second in 1957. The Nittany Lions reached the CWS in 1952, 1957, 1959, 1963 and 1973. Penn State has reached the NCAA Tournament 19 times.

1996 Big Ten Champions

The 2016 season marked the 20th anniversary of Penn State's first Big Ten Championship.

Nittany Lions in Cuba

Penn State participated in a weeklong, fourgame tour of Cuba, Nov. 21-28, 2015. The Nittany Lions went 1-3 in the "Cuba Baseball Friendship Tournament." The Lions played against teams from Cuba's top "professional" league, the National Series, becoming the first United States team to play multiple teams from the league and the first to earn a victory.

The team also participated in lectures about Cuban baseball, Jose Marti and the history of Cuban sports and U.S. relations.

Penn State first played Industriales in Havana's Estadio Latinamericano, falling 2-1. With the game, Penn State became the first NCAA Division I team to compete against a Cuban National Series team, the first U.S. baseball team to play in Cuba since restoration of diplomatic ties with Cuba, the second NCAA team to play in Cuba since restoration of diplomatic ties (Coastal Carolina men's basketball, August 2015) and the fifth NCAA Division I baseball team to compete in post-revolutionary Cuba.

Penn State next played Ciego de Avila, the league's defending champion. Starting pitcher Victor Garcia had pitched for Cuba in the 2009 World Baseball Classic, and the Lions were defeated, 2-0.

Penn State earned the first victory for a United States team at any level over a Cuban National Series team in game three, defeating Mayabeque, 9-3.

Nittany Lions in the Pros

According to Baseball-Almanac.com, 27 Nittany Lions have gone on to play Major League Baseball. A total of 76 have been drafted.

Five Nittany Lions are in Major League organizations. Two 2016 draft picks are entering their fourth pro seasons: Pitcher Jack Anderson is in the Seattle Mariners organization and infielder Jim Haley is in the Tampa Bay Rays organization. A 2017 draft pick, pitcher Sal Biasi, is entering his third season and is with the Milwaukee Brewers organization. Justin Hagenman, who was tabbed by the Los Angeles Dodgers last June, enters his second season, while free agent signee pitcher Taylor Lehman does the same with the Philadelphia Phillies.

Did you know?

O.J. McDuffie is mostly known for his stellar career on the gridiron for Penn State and in the NFL, but he also played baseball in 1990. He stole 20 bases (t-3rd, single season-school history) on 21 attempts (96 percent clip), hit .336 and had a .969 fielding percentage. He was drafted by the California Angels in the 41st round of the 1991 MLB June Amateur Draft.

Medlar Field at Lubrano Park

Situated in the shadow of Beaver Stadium, the facility -- completed in June of 2006 -- is arguably one of the premier collegiate stadiums in the country.

The ballpark's signature is the breathtaking view of legendary Mt. Nittany, a local landmark that is near and dear to the heart of every Penn Stater. With the stadium opening to the east, spectators can peer unencumbered down the Nittany Valley for miles and on a clear day Tussey Mountain Ski Resort can be seen from 10 miles away.

Seating capacity for Medlar Field is 5,406 and 20 luxury suites allow area companies to treat clients and friends to an unmatched baseball experience. A party deck along the right field line provides a good place for friends to gather and the picnic pavilion beyond the left field fence is perfect for birthday parties and group outings.

Much like the rest of the park, the dimensions of the playing field are unique as well. A relatively short 325 feet to the left field pole stretches out to the deepest part of the park, the 410 foot nook in left center field. Straightaway center is 399 feet and the 320 foot right field fence is made more daunting with an 18.55 feet high wall, which commemorates the year Penn State was founded.

A 2,500 square foot press box can accommodate traveling and local media and has private broadcast booths for up to three radio teams. A large video scoreboard towers above the left field wall capable of providing up to the minute stats and video replays.

The stadium is named for 1982 Penn State graduate Anthony Lubrano and former Nittany Lion Head Coach Charles "Chuck" Medlar. Lubrano chose to honor Coach Medlar with a generous financial gift toward the realization of the long-discussed project. Coach Medlar served at the helm of the Penn State program for 19 years and guided the Lions to two College World Series appearances.

Team No. 131

Penn State is playing its 131st baseball season in program history.

SERIES NOTES

All-Time vs. Maryland

Penn State and Maryland are tied in the all-time series at 15-15. This will be just the third Big Ten series between the teams and the second time Maryland has visited University Park since joining the Big Ten. Penn State and Maryland first faced-off on the diamond in 1919, and the bulk of the meetings between the teams took place from 1960-70 with the Lions going 9-3..

Head Coach Rob Vaughn

Rob Vaughn is in his second season as Maryland's head coach after being named to the post in June of 2017. Vaughn, the eighth head coach in school history, is in his seventh season overall at Maryland after five years as an assistant, most recently as associate head coach. Before coming to Maryland, Vaughn spent the 2011-2012 seasons as a volunteer assistant coach at Kansas State. Vaughn began his coaching career in 2010 after spending two seasons in the Chicago White Sox organization. He helped Kansas State reach the NCAA tournament for the first time in school history in 2009 as a player and was drafted in the 30th round in the 2009 MLB Draft.

Scouting Maryland

Maryland is 20-21 overall and 6-6 in Big Ten play. The Terps own Big Ten series wins over Illinois and Northwestern and came up short against Indiana and Ohio State. The Terps are the top doubles hitting team in the Big Ten with 87 this season. Taylor Wright (17), Randy Bednar (15) and Maxwell Costes (12) rank first, second and fifth, respectively in the conference, with Wright also ranking 13th nationally. Bednar also ranks second in the Big Ten with 39 RBIs. Friday night starter Hunter Parsons leads the Big Ten and ranks 11th in the NCAA with seven victories on the mound.

SERIES HISTORY

Tied, 15-15

1920

1920

1919

At Marylan At Penn St At Neutral N/A	ate	5-7 8-7 0-0 2-1
Game-By-		. 0.15
4/16/17	A	L, 2-15
4/15/17	Α	L, 3-8
4/14/17	A	L, 1-2
4/30/16	Н	L, 3-8
4/30/16	Н	W, 2-0
4/29/16	Н	L, 1-7
5/9/12	Α	L, 3-7 (5)
4/20/11	Н	W, 4-2
4/15/03	H	L, 2-3
4/16/02	Α	L, 7-10
2/29/92	Н	W, 5-1
5/1/85	Н	W, 13-1
5/1/85	Н	L, 6-10
5/18/70	Н	W, 9-6
5/19/68	Н	W, 2-1
5/14/66	Н	L, 1-3
5/15/65	Α	W, 8-2
5/15/65	Α	W, 5-1
5/16/64	Н	W, 8-2
5/16/64	Н	L, 6-12
4/29/63	Α	W, 5-1
4/29/63	Α	W, 3-2
5/1/62	Н	W, 6-5
4/24/61	Α	W, 5-3
5/7/60	Н	L, 6-10
4/14/38	Α	L, 4-7
4/14/33	Α	L, 8-13

N/A

N/A

N/A

W, 6-1

L, 1-7

W, 17-10

	NATIONAL RANKINGS (AS OF APRIL 22)																						
BASEBALL AMERICA COLLEGIATE BASEBALL								D1BASEBALL.COM NCBW						VA PERFECT GAME USA TODAY								Υ	
1.	UCLA	30-7	1	1.	UCLA	30-7	1	1.	UCLA	30-7	1	1.	UCLA	30-7	1	1.	UCLA	30-7	1	1.	UCLA	30-7	_
2.	Stanford	27-6	2	2.	Stanford	27-6	2	2.	Oregon State	28-8-1	2	2.	Stanford	27-6	2	2.	Oregon State	28-8-1	3	2.	Oregon State	28-8-1	2
3.	Georgia	33-8	4	3.	Oregon State	28-8-1	4	3.	Stanford	27-6	4	3.	Oregon State	28-8-1	4	3.	Stanford	27-6	4	3.	Stanford	27-6	_
4.	Oregon State	28-8-1	5	4.	Georgia	33-8	5	4.	Georgia	33-8	5	4.	Vanderbilt	31-9	5	4.	Georgia	33-8	5	4.	Vanderbilt	31-9	1
5.	Vanderbilt	31-9	6	5.	Vanderbilt	31-9	6	5.	Vanderbilt	31-9	6	5.	Georgia	33-8	6	5.	Vanderbilt	31-9	6	5.	Georgia	33-8	1
6.	Arkansas	30-10	10	6.	U.C. Santa Barbara	30-5	7	6.	Texas A&M	29-12-1	7	6.	Louisville	31-9	7	6.	Arkansas	30-10	12	6.	Louisville	31-9	1
7.	Louisville	31-9	7	7.	Louisville	31-9	8	7.	Louisville	31-9	8	7.	Arkansas	30-10	8	7.	UC Santa Barbara	30-5	9	7.	Arkansas	30-10	3
8.	UC Santa Barbara	30-5	8	8.	Arkansas	30-10	9	8.	Arkansas	30-10	12	8.	UC Santa Barbara	30-5	10	8.	Texas A&M	29-12-1	8	8.	Mississippi State	32-9	-6
9.	Mississippi State	32-9	3	9.	Mississippi State	32-9	3	9.	Mississippi State	32-9	3	9.	Texas A&M	29-12-1	9	9.	Louisiana State	26-15	10	9.	UC Santa Barbara	30-5	2
10	. Texas A&M	29-12-1	11	10.	Arizona State	30-8	12	10.	UC Santa Barbara	30-5	10	10.	Mississippi State	32-9	3	10.	Louisville	31-9	13	10.	Texas A&M	29-12-1	-1
11.	East Carolina	29-10	12	11.	East Carolina	29-10	13	11.	Georgia Tech	27-13	11	11.	East Carolina	29-10	14	11.	Mississippi State	32-9	2	11.	Arizona State	30-8	1
12	Georgia Tech	27-13	13	12.	North Carolina	30-11	14	12.	East Carolina	29-10	13	12.	North Carolina	30-11	12	12.	East Carolina	29-10	15	12.	East Carolina	29-10	3
13	Arizona State	30-8	14	13.	Texas A&M	29-12-1	10	13.	LSU	26-15	14	13.	Arizona State	30-8	15	13.	NC State	31-10	7	13.	Georgia Tech	27-13	3
14	Louisiana State	26-15	15	14.	N.C. State	31-10	11	14.	NC State	31-10	9	14.	LSU	26-15	13	14.	North Carolina	30-11	14	14.	North Carolina Sta	ate31-10	-6
15	Texas Tech	25-13	16	15.	Louisiana State	26-15	15	15.	Arizona State	30-8	16	15.	NC State	31-10	11	15.	Texas Tech	25-13	16	15.	North Carolina	30-11	-2
16	NC State	31-10	9	16.	Oklahoma State	23-15	NR	16.	North Carolina	30-11	17	16.	Georgia Tech	27-13	18	16.	Georgia Tech	27-13	17	16.	Louisiana State	26-15	-2
17.	North Carolina	30-11	17	17.	Georgia Tech	27-13	19	17.	West Virginia	24-14	20	17.	Texas Tech	25-13	16	17.	Mississippi	27-14	11	17.	Texas Tech	25-13	1
18	. West Virginia	25-13	26	18.	Louisiana Tech	27-12	21	18.	Texas Tech	25-13	22	18.	Baylor	26-12	19	18.	Arizona State	30-8	20	18.	Tennessee	30-11	4
19	UC Irvine	25-9	21	19.	U.C. Irvine	25-9	24	19.	Ole Miss	27-14	15	19.	Ole Miss	27-14	17	19.	Auburn	26-14	22	19.	Mississippi	27-14	-2
20). Auburn	26-14	24	20	. Texas-Arlington	28-13	29	20.	Tennessee	30-11	25	20.	West Virginia	24-14	23	20.	Tennessee	30-11	25	20.	West Virginia	24-14	4
21	Tennessee	30-11	NR	21.		25-13	23			2 6-12	18	21.	Tennessee	30-11	22	21.	UC Irvine	25-9	23	21.	Auburn	26-14	2
22	. Oklahoma State	25-13	NR	22.	Mississippi	27-14	17	22.	Oklahoma State	25-13	NR	22.	Miami (FL)	27-14	24	22.	West Virginia	24-13	24	22.	Baylor	26-12	-3
23		27-14	18	23.	Baylor	26-12	18	23.	Indiana *	27-13	NR		Auburn	26-14	26	23.	Oklahoma State		NR		Oklahoma State	25-13	22
	. Baylor	26-12	19		. Indiana *		NR	24.	Miami	27-14	23		UC Irvine	25-9	29	24.	. Indiana *	27-13	NR	24.	Miami	27-14	2
25	. Indiana *	27-13	NR		. Duke	24-16	NR	25.	Auburn	26-14	NR		Oklahoma State	25-13	RV	25.	Louisiana Tech	27-12	NR	25.	Indiana *	27-13	11
				26	. Miami (Fl.)	27-14	22						Indiana *		RV								
				27.	Florida State	24-14	26					27.	TCU	23-15	20								
				28	. Florida Atlantic	27-12	27					28.		22-8	RV								
					. Brigham Young		NR					29.	BYU		RV					Во	ld indicates 2019	oppor	nent
				30	. West Virginia	24-14	NR					30.	Michigan	28-11	RV						* indicates Big T	en team	n

Sit Down

- Penn State is averaging 10.3 strikeouts per nine innings to lead the Big Ten and rank eighth in the nation.
- Penn State has struck out nine or more batters in 29 out of 36 games this season.
- Penn State is on record pace for team strikeouts with 369 (434; 2017 - average of 7.89 strikeouts over 55 games).
- Dante Biasi leads the Big Ten with 79 strikeouts and ranks second with 12.55 strikeouts per nine innings, which ranks 20th and 23rd, respectively, nationally.
- Fellow weekend starters Eric Mock (6th; 10.64) and Bailey Dees (7th; 10.60) also rank among the Big Ten leaders in strikeouts per nine innings.
- Biasi and Conor Larkin combined for 17 strikeouts against Minnesota (3/23), marking the most strikeouts in a game for Penn State since at least 2004.

Low ERAs

- Both Mason Mellott and Dante Biasi currently boast season ERAs that rank among the top 10 all-time at Penn State for a minimum of 25 innings pitched.
- Biasi's 1.75 ERA ranks seventh and Mellott's 1.94 ERA ranks ninth.
- In the Big Ten, the figures rank first and fifth, respectively.

See Record Watch on Page 7

Mellott Leads the 'Pen

- Sophomore Mason Mellott has emerged as Penn State's relief ace. He is 4-3 and has five saves, factoring in on nine of Penn State's 18 wins.
- Mellott leads the bullpen with a 1.94 ERA that ranks fifth in the Big Ten.
- Mellott is second on the team in innings pitched with 51.0 and leads the team with 16 appearances.
- Mellott's five saves this season area career high after saving four games as a freshman.
- Mellott's four wins are the most by a PSU reliever since Nick Distasio and Dakota Forsyth both won four games each in 2017.
- In part by virtue of Penn State surpassing last season's win total, Mellott's four wins are the most by a Penn State pitcher since Sal Biasi won five games in 2017.
- Mellott's save against Lafayette was the ninth of his career, tying him with Jeff Emerlich (1993-96) for sixth all-time at Penn State. Next on the list is Ryan Ignas with 10 (2009-11).

See Record Watch on Page 7

- Senior Jordan Bowersox had a career-best 16-game hitting streak halted with an 0-for-4 game against Lafayette (4/24).
- Bowersox ranks eighth in the Big Ten with a .336 batting average.
- Bowersox's streak ranks as the longest hitting streak by a Nittany Lion since Greg Guers had a 16-game hitting streak in 2015, which is part of a six-way tie for the 11th-longest single-season streak in school history and the 14th longest overall.
- Bowersox is batted .387 (24-for-62) with four doubles, a triple, nine runs and seven RBIs. He also had nine walks for a .458 on-base percentage.
- The streak started Mar. 26 against Binghamton.
- He had six multi-hit games during the streak, tallying two hits against Bucknell (4/2), Indiana (4/5), Nebraska (4/12) and Illinois (4/21), and three against Youngstown State (4/9) and Nebraska (4/13).

See Multiples and Streaks on Page 6 See Record Watch on Page 7

Milestones

- Head coach Rob Cooper earned his 400th career win against Youngstown State (4/9).
- Senior Ryan Sloniger is one home run shy of 10 for his career.
- Senior **Jordan Bowersox** tallied his team-best 150th career hit against Minnesota and played in his 150th game in the series finale at Indiana, while Sloniger reached the same milestone in the first game of a doubleheader against Nebraska. Fellow senior **Conlin Hughes** leads the team with 178 games played.
- Sophomore **Dante Biasi** surpassed 100 career strikeouts with his 12-strikeout effort against Minnesota and now has 130. Of those 130 career strikeouts in 119.0 career innings pitched and 23 starts, 25 of them came in back-to-back starts against UMass Lowell (3/15) and Minnesota (3/23) (13.0 IP)
- Redshirt junior Eric Mock is Penn State's career leader for strikeouts with 135. He surpassed 100 with a six-strikeout effort against No. 21 Duke on Mar. 3.

HONORS & AWARDS

DANTE BIASI

Big Ten Pitcher of the Week (4/8) Big Ten Players to Watch List D1Baseball No. 26 Big Ten Prospect - 2019 Draft

BAILEY DEES

D1Baseball No. 15 Big Ten Prospect - 2020 Draft

PARKER HENDERSHOT

Big Ten Players to Watch List

KRIS KREMER

Collegiate Baseball National Player of the Week (3/4)
USA Baseball Golden Spikes Award Performance of the Week Nominee (3/4)
Daily Collegian Athlete of the Week (3/6)

CONOR LARKIN

D1Baseball No. 23 Big Ten Prospect - 2020 Draft

RYAN SLONIGER

Big Ten Players to Watch List

HOME RUN TRACKER

Player	Gm	Date	Opponent	Pitcher	On	Inn	Out	Ct	Score Fina
Robison	3	Feb 17	vs Monmouth	Houghton, N.	* 0	4	0	1-0	3-1 W, 6-
Homer	4	Feb 24	vs Fairfield	Halpin	0	11	2	0-1	4-4 W, 5-
Bowersox	6	Feb 25	vs Fairfield	Sansone	2.	1	2	1-1	0-0 W, 4-
Kremer	8	Mar 02	vs Duke	Jarvis, B	.1	1	2	1-0	1-0 W, 8-
Kremer	8	Mar 02	vs Duke	Chillari, B.	* 0	6	0	0-0	4-7 W, 8-
Kremer	8	Mar 02	vs Duke	Davis, H.	.1	7	0	1-0	6-7 W, 8-
Homer	9	Mar 03	vs Duke	Stinson, C.	* 0	1	0	1-0	0-0 L, 2-
Nadeau	12	Mar 10	at UCF	Holloway, T.	* 0	6	0	1-1	1-2 W, 11-
Homer	12	Mar 10	at UCF	Hakanson, J.	3	7	2	3-2	4-3 W, 11-
Bowersox	12	Mar 10	at UCF	Whitehead, J	0	7	2	3-1	8-3 W, 11-
Sloniger	14	Mar 15	UMass Lowell	Metelski	* 0	7	0	0-0	1-1 W, 3-
Williams	15	Mar 16	UMass Lowell	Rand	.1	3	0	1-2	0-0 W, 7-
Sloniger	19	Mar 24	Minnesota	Culliver	.1	6	2	0-0	1-7 L, 6-
Hughes	25	Apr 05	at Indiana	Bierman	0	7	1	1-2	1-0 W, 3-
Homer	27	Apr 06	at Indiana	Saalfrank	0	3	1	2-0	1-0 L, 2-
Williams	28	Apr 09	Youngstown St	. Matthews	2.	2	2	3-2	7-3 W, 16-1
Kremer	29	Apr 10	Pittsburgh	Cappas	0	2	1	2-1	0-0 L, 2-
Ford	34	Apr 20	at Illinois	Weber	2.	2	2	1-1	0-5 L, 6-
Sbranti	35	Apr 21	at Illinois	Acton	0	9	1	1-0	2-4 L, 3-
Williams	36	Apr 24	Lafayette	O'Connor, E.	* 0	2	0	0-0	0-0 W, 3-
eadoff hom	erun								
	Robison Homer Bowersox Kremer Kremer Homer Nadeau Homer Sloniger Williams Sloniger Hughes Homer Williams Kremer Ford Sbranti Williams	Robison 3 Homer 4 Bowersox 6 Kremer 8 Kremer 8 Homer 9 Nadeau 12 Bowersox 12 Sloniger 14 Williams 15 Sloniger 27 Homer 27 Williams 28 Kremer 29 Ford 34 Storati 35 Willialms 35	Robison	Robison	Robison	Robison	Robison 3 Feb 17 vs Monmouth Houghton, N.* 0 4 Homer 4 Feb 24 vs Fairfield Halipin 0 1 New Year 1 New Year Ne	Robison 3 Feb 17 vs Monmouth Houghton, N.* 0 4 0	Robison 3 Feb 17 vs Monmouth Houghton, N.* 0 4 0 1-0

STARTERS SUMMARY

			Position										Batting Order								
Player	GS	р	С	1b	2b	3b	SS	lf	cf	rf	of	dh	1st	2nd	3rd	4th	5th	6th	7th	8th	9th
13 Bowersox, Jorda	36								36				1	26	2		6	1			
9 Hendershot, Park	36			32								4			17	17	2				
23 Kremer, Kris	35				15		1	17		2			8		7	5	7	7	1		
40 Homer, Gavin	34				18			12				4	20		1		4	2		2	5
2 Hughes, Conlin	34						34						1						8	9	16
11 Sloniger, Ryan	29		19	3								7		3	2	6	10	5	2	1	
14 Hippenhammer,	23							1		20		2						1	9	3	10
4 Klemann, Connor	21				3	17						1		1	6	3		5	3	1	2
33 Williams, Justin	19					19										3		3	5	6	2
39 Padilla, Jacob	17		15									2				1	3	7	3	3	
34 Ford, Ryan	13							1		3		9	3	1	1	1	1	2	1	3	
38 Biasi, Dante	10	10																			
17 Robison, Curtis	10									10								2	4	4	
27 Sbranti, Shea	9		2	1								6		5			2			2	
44 Dees, Bailey	9	9																			
12 Mock, Eric	8	8																			
20 Nadeau, Mason	7							5		1		1	3				1	1		2	
25 Larkin, Conor	4	4																			
3 Bartels, Cole	3	3																			
42 Virbitsky, Kyle	1	1																			
36 Shingledecker, T	1	1																			
7 Payton, Isaiah	1						1														1

MULTIPLES & STREAKS

Bowersox, Jordan Hendershot, Parker Homer, Gavin Kremer, Kris Hughes, Conlin Williams, Justin Hippenhammer, Mac Sloniger, Ryan Klemann, Connor Ford, Ryan Padilla, Jacob Robison, Curtis TEAM	2 7 10 5 3 5 2 2 2 2 2 1	3 5 1 1 - - 2 2 1 1 - -	4 - - 2 - - - - - - 2	5+ - - - - - - - - - - - - - - - - - - -	Tot 12 11 6 5 5 4 4 4 7 7 7 7 7 7 7 7 7 7 7 7 7 7 7
Kremer, Kris Ford, Ryan Williams, Justin Hendershot, Parker Homer, Gavin Hughes, Conlin Bowersox, Jordan Sloniger, Ryan Klemann, Connor Robison, Curtis Hippenhammer, Mac TEAM	2 4 1 1 1 1 1 1 2 1 1 1 1 1 1 1 1 1 1 1	3 1 1 1 1 - - 1 1 1 - - - 5	4 - 1 1 1 1 - - - - -	5+ 1 - - - - - - - - - - - - - - - - - -	Tot 6 3 3 2 2 2 2 1 1 1 1 25

HITTING STREAKS

	Longest	Current
Bowersox, Jordan	16	-
Kremer, Kris	7	1
Homer, Gavin	7	-
Sloniger, Ryan	6	-
Hippenhammer, Mac	5	3
Ford, Ryan	4	2
Hendershot, Parker	4	1
Williams, Justin	4	4
Hughes, Conlin	3	1
Klemann, Connor	3	-
Sbranti, Shea	2	2
Padilla, Jacob	2	-
Nadeau, Mason	2	-
Robison, Curtis	1	-
Payton, Isaiah	1	1

REACHED BASE STREAKS

	Longest	Current
Kremer, Kris	18	1
Bowersox, Jordan	16	-
Padilla, Jacob	13	-
Hendershot, Parker	10	5
Homer, Gavin	8	6
Hughes, Conlin	8	2
Sloniger, Ryan	6	-
Ford, Ryan	5	2
Hippenhammer, Mac	5	3
Klemann, Connor	5	-
Robison, Curtis	4	-
Williams, Justin	4	4
Sbranti, Shea	3	2
Nadeau, Mason	2	-
Orndorff, Derek	1	1
Payton, Isaiah	1	1

The Smallest Swinging the Biggest Bats

- Gavin Homer is Penn State's shortest player at 5-9 and Kris Kremer is the lightest at 166 pounds, but the two are the teams leading sluggers.
- Homer and Kremer lead the team with four home runs each.
- Homer most recently hit a home run at Indiana (4/6).
 Kremer hit his fourth of the season against Pitt
- (4/10), taking a favorable bounce off the center field wall for an inside-the-park home run.
- All four of Kremer's home runs have come against ACC teams, as he hit three in a game against No. 21 Duke (3/1).
- Homer leads the team with 14 extra-base hits (9 doubles, 1 triple, 4 home runs), while Kremer is second with 11 extra-base hits (5 doubles, 2 triples, 4 home runs)

Double Duty

- OF Mac Hippenhammer is one of four FBS football players also playing baseball this season, according to a national survey of baseball SIDs.
- At Indiana, Hippenhammer played baseball against a team he previously played football against for the first time, as he played in Penn State football's game at Indiana on Oct. 20, 2018.
- Hippenhammer also saw action against Pitt and Illinois on the gridiron and baseball diamond in 2018-19
- Hippenhammer is the only one of the four to play in more than four games, appearing in 12.
- Hippenhammer had one start and caught six passes for 103 yards and a touchdown during the 2018 football season.
- Hippenhammer made his first baseball start of the season against No. 21 Duke (3/3). He led the team with his first-career multi-hit game, tallying a careerhigh three.

Name	Team	BB	FB	B/P	F/P	FGP
Mac Hippenhammer	Penn State	So.	R-Fr	. OF	WR	12
Brad Cumbest	Mississippi St.	Fr.	Fr.	OF	TE	3
Trey Lowe III	West Virginia	RFr.	Fr.	OF	QB	1
Connor Noland	Arkansas	Fr.	Fr.	RHP	QB	4

Biasi Named Big Ten Pitcher of the Week

- **Dante Biasi** was named the Big Ten Pitcher of the Week Apr. 8 after a leading the Nittany Lions to shutout win over Indiana (4/5).
- Biasi struck out nine and allowed just two hits and a walk in 6.1 innings against the Hoosiers, the nation's top home run hitting team, earning his second combined shutout of the season.
- The shutout win was Penn State's first in a Big Ten game since defeating Maryland, 2-0, on April 30, 2016, and first shutout win over Indiana since April 30, 2006.
- Biasi is Penn State's first Big Ten Pitcher of the Week since Steven Hill earned the honor on April 23, 2012 following a no-hitter against Iowa.

Walk-Off Win

- Penn State earned a wild walk-off win over Youngstown State (4/9).
- It was Penn State's fifth walk-off win of the season.
- The Penguins erased an early eight-run deficit, but Penn State rallied back with three runs in the bottom of the ninth inning for a 16-15 win.
- Penn State led 11-3 after a 10-run second inning, but Youngstown State scored in five-straight innings, starting in the fourth, to take a 15-13 lead into the ninth inning. However, a sacrifice fly by designated hitter Ryan Ford capped a three-run inning for the walk-off win.
- Penn State's 16 runs were a season high and the most in a game since a 20-12 win at Lafayette on April 6, 2016, and the 31 combined runs were the most in a Penn State game since the 32 runs were scored in that Lafayette game.
- The Nittany Lions totaled 13 hits and drew nine walks and three hit by pitches with four posting multi-games and five driving in multiple runs. All nine batters reached base at least once and eight reached at least twice, while eight of nine scored at least one run.
- Penn State's 10 runs in the second inning were its most in a single frame since at least 2004. The Nittany Lions sent 13 batters to the plate with Ford tallying two of Penn State's six hits in the inning.
- Penn State's other walk-off wins came against Monmouth (2/15), Fairfield (2/24) and UMass Lowell (3/16, 17).

MEDLAR FIELD AT LUBRANO PARK

	W	L	GP	%
2007	17	6	23	.739
2008	15	9	24	.625
2009	10	11	21	.476
2010	13	9	22	.591
2011	14	7	21	.667
2012	18	5	23	.783
2013	9	11	20	.450
2014	8	9	17	.471
2015	13	7	20	.650
2016	15	11	26	.577
2017	10	13	23	.435
2018	8	13	21	.381
2019	7	8	15	.467
TOTAL	157	119	276	.569

TOP MEDLAR CROWDS Date Opponent Apr. 21, 2007 N'western* (DH) W, 1-0; W, 11-5 3,946 Apr. 19, 2008 Indiana* (DH) W, 8-1; W, 3-2 3,739 3. Apr. 24, 2009 Illinois* L, 3-7 3,279 Apr. 25, 2009 Illinois* L, 5-11 2,749 5 Apr. 18, 2008 Indiana* W 7-3 2 5 9 6 Apr. 20, 2007 Northwestern* W, 7-6 2,232 #10 TCU (DH) L, 2-6; L, 4-5 May 7, 2016 2.185 Apr. 22, 2017 Northwestern 1.4-7

Michigan State*

Wright State Reunion

9. May 1, 2010

10. Apr. 5, 2008

 Twice this season, head coach Rob Cooper faced a former Wright State Raider who is now a head coach.

#22 Michigan* (DH) L, O-1; L, 3-6

W, 22-5

2,061

2,026

- Cooper went 3-3 against his former Raiders, going 1-2 against Indiana and 2-1 against UCF.
- Current Indiana head coach Jeff Mercer played for Cooper at Wright State (2008-09) and was the head coach at Wright State from 2016-18.
- Additionally, Indiana pitching coach Justin Parker also played for (2007-08) and coached under (2011-13) Cooper at Wright State.
- Mercer took the Wright State job when Greg Lovelady left to take the same position at UCF following the 2015 season.
- Penn State played UCF in a three-game series on its spring break trip, taking two of three games.
- Lovelady was Cooper's successor following the 2013 season when Cooper took the Penn State job.

Spring Break Success

- The Nittany Lions took two of three at UCF. The Knights entered the series with two wins over ranked opponents and were one of the first four team's left out of last season's NCAA Tournament.
- Penn State snapped a four-game losing streak against nationally-ranked teams against No. 21 Duke earning its first top-25 win since defeating No. 22 Nebraska, 8-7, May 18, 2017.
- Penn State earned its first win over a nationallyranked opponent away from home since defeating No. 19 Purdue, 16-6, April 1, 2012.

Kremer Has A Day

- OF Kris Kremer was named as one of Collegiate Baseball's National Players of the Week and was a nominee for USA Baseball's Golden Spikes Award Performance of the Week after hitting the first three home runs of his career, tying the team record, to lead the Nittany Lions past No. 21 Duke, 8-7, Saturday, Mar. 2.
- Kremer also set career bests going 4-for-4 with six RBIs.
- Kremer was one of 19 honorees by Collegiate Baseball and one of four nominees for the USA Baseball Award. In fan balloting, Kremer finished second for the USA Baseball honor.
- Kremer is the third Nittany Lion to ever hit three home runs in a game, joining Adam Beers (1998) and John Schreiner (1990).
- Kremer's six RBIs were the most by a Nittany Lion in a game since Aaron Novak drove in eight runs at Charleston Southern on March 8, 2015.

Three-Homer Games

- After going six seasons without hitting three or more home runs in a game, Penn State accomplished the feat twice in a span of five games.
- Kris Kremer single-handedly hit three home runs for Penn State against No. 21 Duke (3/2), and then Mason Nadeau, Gavin Homer and Jordan Bowersox each hit home runs at UCF (3/10).
- Prior to Penn State's spring break trip, the last time it totaled three or more home runs in a game was May 12, 2012 against Illinois. It also totaled four home runs April 1, 2012 at Purdue.

Dominant Start

- Penn State's 13-3 start was its best since 1980.
- Penn State held Monmouth scoreless for 21.1 innings to open the season. The eight hits allowed to Monmouth were Penn State's fewest in a threegame span since at least 2004.
- Penn State earned its first Opening Day shutout since 1977 and first back-to-back season-opening shutouts in program history.
- Overall, the shutout was Penn State's first since April 30, 2016, when it blanked Maryland, 2-0.
- Penn State went undefeated in February for the first time in program history.
- Penn State's 10 wins before playing a home game since winning 12 of 18 games before the 2011 home opener.
- In terms of winning percentage, Penn State's .769 start prior to playing a home game ranks as the best in the current scheduling era. In 1983, Penn State first started playing games in late February/early March, and enjoyed its best road/neutral start in 2000 (13-5:.722).
- Junior college transfer Jacob Padilla reached base in his first 12 games as a Nittany Lion.

The Team

- Penn State is carrying the NCAA maximum 35 studentathletes on its roster, which includes 23 returners and 12 newcomers.
- Returning starting position players include: C **Ryan** Sloniger, C/IF Shea Sbranti, IF Conlin Hughes, IF Parker Hendershot, IF Connor ΟF Klemann, Jordan Bowersox and OF Curtis Robison.
- LHP Dante Biasi returns to the weekend rotation after starting last season as a redshirt freshman, while RHP Bailey Dees and RHP Eric Mock both made four starts each last season.
- Newcomers include transfers and seven freshmen.
- Penn State is a sophomore heavy team with 15 studentathletes in their second year of eligibility.

RECORD WATCH HITTING STREAKS 2000 41 Michael Campo 23 22 Mike DeRenzo 2002 Jeff Rumberger 1978-79 20 19 Michael Campo 1997 1995-96 5. Kevin Billotte John Schreiner 1989-90 Jordan Steranka Paul Komorowski 18 18 2009 1988 O.J. McDuffie 1990 18 17 17 17 17 10. Elliot Searer Jeremy Deitrick 2010 1997 Jeff Rumberger 1979 John Schreiner Greg Guers 1990 16 2015 1995 16 16 Kevin Billotte Michael Milliron 2004 16 16 16 Russ Mushinsky 1990 Zack Smithlin Jordan Bowersox 2019 TRIPLES (Season) 1995 Kevin Billotte Sean Deegan 2011 Jordan Steranka

14 times, most recently lim Haley Kris Kremer 2019 Parker Hendershot

Sean Deegan

Joe Blackburn

Russ Mushinsky

Michael Campo

HIT BY PITCHES (Career)

	15	Jordan Bowersox	2016-pres.
		Chris Franks	1987-89
		Aaron Greenfield	2003-06
		Louie Picconi	2007-10
7.	18	Luis Montesinos	2010-13
6.	20	James Coates	2013-16
5.	20	Joey DeBernardis	2009-12
4.	22	Jim Haley	2014-16
		Chris Netwall	1998-2001
2.	25	Scott Gummo	2004-06
١.	40	Michael Campo	1997-2000

Hľ	T BY	PITCHES (Season)	
1.	16	Scott Gummo	2006
2.	14	Michael Campo	1999
		Chris Franks	1984
4.	12	Shea Sbranti	2018
5.	11	Michael Campo	1998
6.	10	Michael Campo	2000
		James Coates	2016
8.	9	Joey DeBernardis	2012
		Michael Milliron	2005
		Jim Haley	2014
	8	Gavin Homer	2019
	5	Jordan Bowersox	2019
	5	Jacob Padilla	2019

STOLEN BASES (Career)

	27	Jordan Bowerson	c 2016-pres.
		Greg Guers	2013-16
		Blake Lynd	2009-11
		Steve Snyder	2010-14
8.	35	Derek Bochna	1992-95
7.	36	Greg Vogel	1973-76
6.	37	Dave Hall	1990-94
5.	39	Kevin Billotte	1995-98
4.	41	Sean Deegan	2009-12
3.	50	Doug Keener	1984-87
2.	57	Michael Campo	1997-2000
1.	62	Zack Smithlin	2000-03

PUTOUTS (Career)

I.	1903 COLY WILLE	2000-09
2.	1193 Phil Bertolotti	1993-96
3.	1119 Clint Eury	2002-05
4.	1058 Joey DeBernar	dis 2009-12
5.	1041 J.J. White	2012-15
6.	1015 Chris Netwall	1998-2001
7.	980 Ryan Sloniger	2016-pres.
8.		2001-04
9.	871 Todd Stoner	1986-89
10.	634 Jared Sadlowsl	ki 1994-97

Total

2006.00

ST	RIKE	OUTS (Season)	
1.	135	Nate Bump	1998
2.	116	Ed Drapcho	1957
3.	108	Mitch Lukevics	1975
4.	105	Bob Fenton	1963
5.	99	Ed Drapcho	1955
6.	97	Pete Yodis	2000
7.	96	Cal Emery	1957
8.	91	T.J. Macy	2009
9.	88	Mike Watson	2002
		Sal Biasi	2017
	79	Dante Biasi	2019

2010

2000

SA	VES	(Season)	
l. 2.	13	Jack Anderson	2016
2.	11	Drew O'Neil	2008
		Drew O'Neil	2007
4.	7	Dave Walkling	2012
		Shawn Fagan	1998
ŝ.	6	Scott Russo	2000
		Clint Eury	2004
3.	5	Jeff Emerich	1995
		Mike Watson	2000
		Clint Eury	2005
		Josh Palm	2005
		Ryan Ignas	2009
		Ryan Ignas	2011
		Jack Anderson	2014
		Jack Anderson	2015
		Mason Mellott	2019

SAVES (Career)

١.	25	Jack Anderson	2015-16
2.	22	Drew O'Neil	2007-08
3.	15	Clint Eury	2002-05
4.	11	Shawn Fagan	1997-2000
5.	10	Ryan Ignas	2009-11
ŝ.	9	Jeff Emerich	1993-96
		Mason Mellott	2018-pres.
3.	8	Kevin Damiano	2000-03
		Josh Palm	2002-05
10.	7	Dave Walkling	2011-13
		Scott Russo	1998-2000

	RNE n. 25	D RUN AVG. (Sea	son)
1.	0.72	Rick Sherkel	197
2.	0.95	Bob Fenton	1961
3.	1.02	Rick Sherkel	1972
		Denny Lingenfelter	1966
		Mitch Lukevics	1975
6.	1.34	Drew O'Neil	2007
7.	1.75	Dante Biasi	2019
8.	1.88	Drew O'Neil	2008
9.	1.94	Mason Mellott	2019
10.	2.05	Joe Kurrasch	2012

RECORD WHEN

18-18

lotal	18-18
Conference	1-13
Non-Conf	17-5
Home	7-8
Away	4-8
Neutral	7-2
Day	
Night	8-5
vs Left	
vs Right	16-10
I-Run games	8-7
2-Run games	
5+Run games	
Extra inns	
Shutouts	
Scoring 0-2 runs	1 11
Scoring 3-5 runs	
Scoring 6-9 runs	
Scoring 10+ runs	
Opponent 0-2 runs	8-3
Opponent 3-5 runs	
Opponent 6-9 runs	
Opponent 10+ runs	1-2
Scored in 1st inning	5-6
Scores first	11-11
Opp. scores first	7-7
After 6 leading	11-3
After 6 trailing	
After 6 tied	4-4
After 7 leading	
After 7 trailing	0-13
After 7 tied	
After 8 leading	14-0
After 8 trailing	2-15
After 8 tied	
Hit 0 home runs	
Hit 1 home run	
Hit 2+ home runs	
Opponent 0 home runs	
Opponent 1 home run	
Opponent 2+ HRs	2-5
Made 0 errors	
Made 1 error	5-1
Made 2+ errors	/-10
Opp. made 0 errors	/-7
Opp. made 1 error	4-7
Opp. made 2+ errors	7-4
Out-hit opponent	10-5
Out-hit by opponent	
Hits are tied	5-1

Inning-by-inning summary

	1	2	3	4	5	6	7	8	9	Ex	Tota
PSU	23	28	16	9	21	17	17	5	16	3	155
OPP	15	9	21	27	11	17	35	18	15	3	17

Record when team scores:

Runs 0 1 2 3 6 8 W-L 0-2 1-4 0-5 4-3 1-0 3-1 2-3 3-0 1-0 1-0 2-0

Record when opponent scores:

2 3 4 6 W-L 3-0 1-1 4-2 3-3 2-2 2-3 1-0 1-3 0-1 0-1 1-2

Record when leading after:

Inn. 1 2 3 4 5 6 7 W-L 5-6 8-9 10-7 9-5 12-5 11-3 15-0 14-0

Record when trailing after:

Inn. 1 2 3 4 5 W-L 2-5 4-4 5-8 4-10 3-8 3-11 0-13 2-15

Record when tied after:

Inn. 1 2 3 4 5 6 7 W-L 11-7 6-5 3-3 5-3 3-5 4-4 3-5 2-3



The 2019 baseball season will be Rob Cooper's sixth as head coach of the Nittany Lion baseball program. Cooper was selected as the 14th head baseball coach in Penn State history on August 9, 2013. Not shy about stating his ultimate goal of returning Penn State to Omaha in June, the Lions have made significant strides under his leadership.

Program highlights under his guidance include four players drafted and five total signed by MLB teams in the last three seasons, ending a three-year drought, and the winningest season since 2012. However, his strong belief in the first part of the term "student-athlete" is perhaps the top reason he has proven to be an excellent fit at Penn State. Even with state-of-the-art facilities, the chance to take on elite competition and a program history that includes five trips to the College World Series, Cooper cites the value of a Penn State degree as one of the top reasons to play baseball at Penn State.

In 2018, Justin Hagenman joined Sal Biasi, Jim Haley and Jack Anderson as recent Nittany Lion draft selections, while fellow pitcher and Cooper's first Penn State signee, Taylor Lehman, signed as a free agent with the Phillies. Hagenman was selected by the Dodgers in the 23rd round with the 704th overall pick, becoming the third Penn State pitcher to be drafted in the past three years, joining Royals' 2017 selection Biasi (11th round) and Mariners' 2016 selection Anderson (23rd round). Before Anderson's selection in 2016, just one Penn State pitcher had been taken in the previous six years (Joe Kurrasch, 2012, 8th round, Giants). Biasi was also the highest Nittany Lion pick overall in five years. A member of Cooper's first full recruiting class, Biasi led Penn State during the 2017 season, earning All-Big Ten second team honors following a career year with 8s strikeouts - the most by a Nittany Lion pitcher since 2009 and tied for the ninth-most in a single season at Penn State.

Hagenman is the 11th player to be drafted during Cooper's career as a head coach and the fourth in his tenure at Penn State. During a successful nine-year stint as the head coach at Wright State, seven of the players were drafted, including eventual Major Leaguer Joe Smith, and 12 more signed professional free agent contracts. Haley played all three seasons at Penn State under Cooper, while Anderson dramatically improved over his final three seasons to become Penn State's all-time leader in appearances and saves.

Penn State baseball's trip to Cuba prior to the 2016 season is perhaps the best example of Cooper's commitment to the first part of the "student-athlete" term. The Nittany Lions attended academic lectures and toured Havana, becoming the first NCAA Division I team to compete against a Cuban National Series team, the first U.S. team at any level to defeat a Cuban National Series team, the first U.S. baseball team to play in Cuba since restoration of diplomatic ties with Cuba, the second NCAA team to play in Cuba since restoration of diplomatic ties (Coastal Carolina men's basketball, August 2015) and the fifth NCAA Division I baseball team to compete in post-revolutionary Cuba. The harmony between academics and athletics was on full display, as multiple Penn State professors and a group of journalism students also joined the travel party.

The rare, once-in-a-lifetime experience helped bring a young Penn State team together, and the Lions went on to earn their first winning record (overall and conference) since 2012. The starting lineup included at least three freshmen in all but six games and five to six freshmen in 19 games, and took on nine eventual NCAA Tournament teams, including a three-game series at home against College World Series participant TCU. The Lions' 28 wins were a 10-win improvement over the previous season, and its 12 Big Ten wins doubled the 2015 total. The season ended with a 12-inning, walk-off victory. Haley and Anderson were the first drafted out of Penn State since 2012, and Anderson and senior outfielder Greg Guers became the program's first All-Big Ten picks also since 2012. Hagenman became Penn State's first Louisville Slugger Freshman All-American since 1997.

In his five seasons at Penn State, Cooper's student-athletes have earned Academic All-Big Ten honors 49 times, including

Anderson, who in 2016 became the first Nittany Lion in six years to be named to the CoSIDA Academic All-District team. As a military history buff, Cooper's speeches to the team often include historical references. arranged to He even have the team visit the headquarters of the Navy

SEAL Team VI headquarters and speak with a pair of Navy SEALs - one a Penn State alum - during a travel day on the team's 2015 spring break trip.

The Lions started making gains during his second season in Happy Valley in 2015. Penn State totaled 18 wins against a schedule ranking in the bottom third nationally during his inaugural campaign in 2014, but rose to the challenge the following season, matching the previous season's 18 wins despite playing a schedule that ranked in the upper third in difficulty and involved 10 games against Top 25 opponents. The Nittany Lions rallied from a 7-0 deficit against No. 21 Indiana for their first win over a ranked opponent in three seasons and gave eighth-ranked Illinois its biggest scare during its record winning streak, battling for 15 innings. Penn State ultimately won one more conference game than the year before, despite the Big Ten enjoying arguably its most competitive season to date with a league-record five teams earning NCAA Tournament bids.

Shortly after Cooper accepted the PSU head coaching position in 2014, the California native traveled to Taichung, Taiwan to serve as the head coach of USA Baseball's 18U National Team at the IBAF U18 World Cup. Cooper steered Team USA to an 8-1 record in World Cup play, including seven consecutive victories to win the gold medal.

Not long after the triumph in Taiwan, Cooper received one of the highest honors bestowed in the profession, as he was announced as the Rod Dedeaux USA Baseball Coach of the Year. With the honor, Cooper became just the 16th individual in the award's history to receive the accolade, joining the likes of Scott Brosius, Davey Johnson and Tommy Lasorda.

Cooper was also a member of the coaching staff for the 2007 and 2009 USA College National teams. The 2007 team earned a silver medal at the Pan Am Games in Rio de Janeiro, Brazil. Fourteen of the 20 players on the 2007 team reached the Major Leagues, including 2013 All-Star Pedro Alvarez. Fourteen of the 22 members of the 2009 team also reached the Major Leagues, including 2015 All-Stars Gerrit Cole and Yasmani Grandall.

Cooper brought an accomplished resume to Penn State that included three NCAA Tournament appearances as a head coach at Wright State and five more at various stops as an assistant coach, including two trips to the College World Series with Miami (Florida). Cooper was twice named the Horizon League Coach of the Year and guided Wright State to three league tournament championships and two regular-season championships after the team suffered six losing seasons in the seven years before his arrival.

Cooper methodically built Wright State into a perennial contender in the Horizon League with seven 30-win seasons, two Horizon League regular-season titles, three Horizon League Tournament crowns and six Horizon League Championship game appearances. In nine seasons starting in 2005, Cooper accumulated a 286-230 record, including a pair of wins over No. 1-ranked opponents Virginia (3/5/10) and Georgia (3/24/09). He was named the Horizon League Coach of the Year in 2010 and 2011.

Cooper guided 47 players to all-conference accolades and 18 to all-newcomer honors. He also produced five Horizon League Players of the Year, one Pitcher of the Year, three Relief Pitchers of the Year and two Newcomers of the Year.

The 2011 season saw Cooper record his 200th coaching victory and earn the Horizon League Coach of the Year award

THE COOPER FILE

B.A. Miami University
In Sixth Season as Penn State's Head Coach
In 13th Season as a Head Coach at the Collegiate Level
Three NCAA Tournament Appearances
Four Horizon League Championships
One Gold Medal with USA Baseball
Rod Dedeaux USA Baseball Coach of the Year

School	Year	Overall	Win%	Conference	Win%
Wright State	2005	26-33	.441	11-9 Horizon	.550
Wright State	2006	32-27	.593	17-13 Horizon	.567
Wright State	2007	36-22	.621	21-9 Horizon	.700
Wright State	2008	30-23	.566	16-6 Horizon	.727
Wright State	2009	33-30	.524	14-12 Horizon	.538
Wright State	2010	31-25	.554	17-6 Horizon	.739
Wright State	2011	36-19	.655	16-7 Horizon	.696
Wright State	2012	37-21	.638	20-10 Horizon	.667
Wright State	2013	25-30	.455	9-12 Horizon	.429
Penn State	2014	18-32	.360	5-18 Big Ten	.217
Penn State	2015	18-30	.375	6-16 Big Ten	.273
Penn State	2016	28-27	.599	12-12 Big Ten	.500
Penn State	2017	18-37	.327	4-20 Big Ten	.167
Penn State	2018	15-34	.306	3-21 BigTen	.125
Penn State	2019	18-18	.500	1-13 Big Ten	.000
Penn State	6 Seasons	115-178	.392	31-100 Big Ten	.237
Career	15 Seasons	401-408	.496	172-184	.483

for the second consecutive year. The Raiders won their secondstraight Horizon League regular season title with a 16-7 record, claimed the league tournament crown by winning threestraight games and advanced to the NCAA Regionals in Colleg-Station, Texas. In 2010, the Raiders won the Horizon League regular-season title with a mark of 17-6, the first regular-season conference crown for the program since the 1997 squad won the Midwestern Collegiate Conference title. The 2009 Wright State Raiders compiled a 33-30 overall record and returned to the NCAA Tournament following a Horizon League Tournament chamoionship.

At season's end in 2008, Cooper watched as a school and Horizon League-record three players were drafted during the 2008 Major League Baseball First Year Player Draft. In 2007, Wright State enjoyed one of the most prolific offensive seasons in school history as it broke three career records and 11 single-season school records. Ross Oeder, a former assistant coach on Cooper's staff, was named the Horizon League Player of the Year and garnered second-team All-America Honors. The 2006 edition of the Raiders set six school records and posted the most season wins in five years. Cooper's squad defeated nationally-ranked TCU on the road, topped national-powerhouse Notre Dame in South Bend and was on the brink of an upset against eventual National Champion Oregon State in the NCAA Corvallis Regional.

Before arriving at Wright State, Cooper served as the hitting coach, recruiting coordinator and bench coach at Oral Roberts University. A perennial power of the Mid-Continent Conference (now Summit League), ORU advanced to the finals of the NCAA Austin Regional in 2004, beating TCU twice before falling to Texas, 7-3 and 7-5. The Golden Eagles finished with an overall mark of 50-11 in 2004 and had five players selected in the Major League Baseball draft, two honored as All-Americans by the ABCA and three named All-Americans by the College Baseball Insiders website.

Cooper began his coaching career at national power Miami, spending two seasons (1994-95) as a student/graduate assistant on the Hurricanes' staff. While at Miami, Cooper helped the Hurricanes to College World Series berths in 1994 and 1995. Cooper spent the 1996 season as an assistant and team academic coordinator at Wake Forest, then moved on to Tulane for the next two seasons, serving as the Green Wave's hitting coach. In 1997, the Green Wave won the Conference USA regular-season crown, and in 1998, they advanced to the NCAA Tournament. Cooper left Tulane following the 1998 season and returned to Sacramento City College, where he starred in the early 1990's before lettering at Miami in 1993.

Ålong with his college coaching experience, Cooper also was an associate scout for the Los Angeles Dodgers from 1990-92 and has been selected to four coaching stints with USA Baseball in 2000, 2007, 2009 and 2013.

Cooper earned his bachelor's degree in psychology from Miami in 1994 and a master's in sports sciences/administration from Miami in 1996. He is married to his wife, Maureen, and has two sons, Jake and Tyson.



			CARE	ER V	S. M	ARY	LAN	ID		
ERA	W-L	G/GS	CG	SV	ΙP	Н	R	ER	BB	K B/avg
			H	las no	ot app	beare	d			

SEASON NOTES vs. Monmouth (2/15): Threw five shutout innings, allowing three hits and two walks with four strikeouts in a no-decision ... Combined with Mason Mellott (4.0 IP) for a shutout. vs. Fairfield (2/24): Allowed one run on two hits and three walks with six strikeouts in 5.1 innings in a no-decision. vs. No. 21 Duke (3/1): Struck out seven over 4.2 innings. at UCF (3/1): Struck out nine and allowed two runs (one earned) on two hits and three walks over six innings ... Earned first win over the season. UMass Lowell (3/12): Struck out a career-high 13 over 7.0 innings, allowing three hits to earn the win ... Most strikeouts by a Penn State pitcher since Alan Stidfole stuck out 13 against Northwestern on April 10, 2005. Minnesota (3/23): Struck out 12 in 6.0 innings, not allowing an earned run and yielding just three hits and a walk ... First Penn State pitcher to strikeout 10 or more batters in back-to-back appearances since at least 2004 ... 25 strikeouts in consecutive appearances are the most by a Penn State pitcher since at least 2004. at Purdue (3/29): Held the Boilermakers to one run and struck out six. at Indiana (4/5): Struck out nine and allowed just two hits and a walk in 6.1 innings to lead a combined shutout. Nebraska (4/12): Went five innings, surrendered only two hits and two runs while walking six and striking out four. at Illinois (4/19): didnot allow a run, working 5.1 innings and striking out nine, with just four hits and three walks allowed

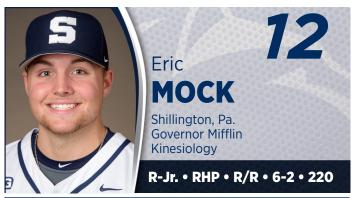
SEASON BESTS	CAREER BESTS
IP 7.0UMass Lowell, 3/15	IP: 7.0 3x; last UMass Lowell, 3/15
H:24x; last vs Nebraska, 4/12	H:12x; last NJIT, 3/18/18
R: 02x; last at Indiana, 4/5	R: 0 3x, last vs. Monmouth, 4/5/19
ER: 0	ER:05x; last at Indiana, 4/5/19
K:13UMass Lowell, 3/15	K: 13 UMass Lowell, 3/15/19
BB:12x; last at Indiana, 4/5	BB: 0at Rutgers, 3/25/18

NOTABLE

- Big Ten Pitcher of the Week (4/8)
- Has held opponents to one earned run or less in eight out of 10 starts this season.
- Leads the Big Ten with 79 strikeouts.
- Drafted by the Chicago Cubs in the 22nd round, 674th overall in 2016.
- Younger brother of three-year Penn State and current Milwaukee Brewers organization pitcher Sal Biasi.
- Medical redshirt as a true freshman in 2017.

					- 2	20	19	SE	AS	10	V	,								
Pate 15 Feb 24 Mar 01 Mar 08 Mar 15 Mar 23 Mar 29 Apr 05 Apr 12 Apr 19 Totals	Opponent vs Monmouth vs Fairfield-1 vs Duke at UCF UMASS LOWELL MINNESOTA at Purdue at Indiana NEBRASKA at Illinois	GS * * * * * * * * * * * * * * * * * * *	5.0 5.1 4.2 6.0 7.0 6.0 6.1 5.0 5.1	3 2 5 2 3 3 7 2 4 33	R 0 1 5 2 1 4 1 0 2 0	ER 0 1 5 1 1 0 1 0 2 0 1 1 1	BB 2 3 3 3 2 1 2 1 6 3 26	\$0 4 6 7 9 13 12 6 9 4 9	2B 0 1 0 0 1 1 1 1 1 0	3B 0 0 1 0 0 0 0 0	HR 0 0 1 0 0 0 1 0 2	WP 0 0 0 0 0 0 0 0 1 1 0 1	BK 0 0 1 0 0 0 0 1 0 2	HBP 1 0 1 0 1 1 1 1 7	IBB 0 0 0 0 0 0 0 0	Score 1-0 5-4 0-14 5-2 3-1 1-5 0-1 3-0 2-3 1-2 21-32	W-L 0-0 0-1 1-1 2-1 2-2 2-3 3-3 3-3 3-3	Sv 0 0 0 0 0 0 0 0 0 0 0 0 0 0 0 0 0 0 0	0.00 0.87 3.60 3.00 2.57 2.12 2.03 1.75 1.93 1.75	80 97 89 105 107 95 95 93 102 104

								CA	RI	33	R												
Year	era	w-l	app	qs	cq	sho	SV	ip	h	Г	er	bb	SO	2b	3b	hr	bf	bavq	WD	hbp	bk	sfa	sha
2018	5.20	3-6	14	13	1	0/0	0	62.1	51	40	36	36	51	10	1	4	279	.219	4	5	0	3	2
2019	1.75	3-3	10	10	0	0/2	0	56.2	33	16	11	26	79	6	2	2	237	.168	1	7	2	3	4
TOTAL	3.55	6-9	24	23	1	0/2	0	119.0	84	56	47	62	130	16	3	6	516	.195	5	12	2	6	6



		(CARE	ER \	/S. M	ARY	LAN	ID			
ERA	W-L	G/GS	CG	SV	ΙP	Н	R	ER	BB	K	B/avg
13.50	0-0	1-0	0	0	2.2	4	4	4	2	6	.308

SEASON NOTES

vs. Monmouth (2/17): Struck out a career-high nine one hit and two walks to earn win. vs. Fairfield (2/25): Finished one out shy of a complete game, throwing a career-high 8.2 innings in the win ... Allowed two runs on four hits and a walk with six strikeouts. vs. No. 21 Duke: Left with the lead after striking out six and yielding just two hits and a walk in six shutout innings. at Purdue (5/31): Struck out seven in five scoreless innings, allowing just one hit and three walks. at Indiana (4/6, G1): Struck out eight in six innings. Nebraska (4/13): Struck out eight and allowed just one earned run on five hits and three walks in 5.2 innings. at Illinois (4/20): Gave up five runs in the first, but settled in, allowing only one more run and just three more hits as he worked through the fifth inning.

SE	EASON BESTS
IP:8.2	vs. Fairfield, 2/25
H:1	2x; last at Purdue, 3/31
R:0	2x; last at Purdue, 3/31
ER:0	2x; last at Purdue, 3/31
K: 9	vs. Monmouth, 2/17
BB:1.	.2x; last vs. #21 Duke, 2/17

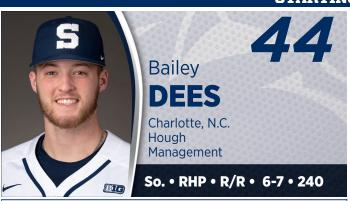
CAREER BESTS
D: 8.2 vs. Fairfield, 2/25/19
1: 0
R: 0
R: 0
C 9vs Monmouth, 2/17/19
BB:07x; last vs. Lafayette, 4/25/18

- Has allowed two earned runs or less in five of seven starts this season.
- Missed two starts as a potential injury precaution.
- Finished one out shy of a complete game against Fairfield (2/25).
- Two-time Academic All-Big Ten.

					- 2	20	19	SE	AS	OI	N									
Pate Feb 17 Feb 25 Mar 03 Mar 24 Mar 31 Apr 06 Apr 13	Opponent vs Monmouth vs Fairfield vs Duke MINNESOTA-2 at Purdue at Indiana-1 NEBRASKA-1	GS	6.0 8.2 6.0 3.1 5.0 6.0 5.2	1 4 2 8 1 6 5	1 2 0 5 0 3	ER 1 2 0 5 0 3	BB 2 1 1 2 3 2 3	SO 9 6 6 5 7 8 8	2B 0 0 0 1 0	3B 0 2 0 0 0	HR 0 0 0 2 0 1	WP 3 1 0 0 2 0	0 0 0 0 0	HBP 0 0 2 0 1 1	0 0 0 0 0 0	Score 6-4 4-2 2-9 6-8 1-2 3-5 2-4	W-L 1-0 2-0 2-0 2-1 2-1 2-1 2-2	0 0 0 0 0	1.50 1.84 1.31 3.00 2.48 2.83 2.66	NP 81 105 104 61 80 95 117
Apr 20 Totals	at Illinois	* 8	5.0 45.2	35	20	6 18	5 19	5 54	4	3	3	6	0	5	0	6-7 30-41	2-2 2-2	0	3.55 3.55	103

								C	ΑR	ΕĿ	ER												
Year	avg	gp-gs	ab	r	h	2b	3b	hr	rbi	tb	slg%	bb	hbp	SO	gdp	ob%	sf	sh	sb-att	ро	а	е	fld%
2017	.000	0-0	0	0	0	0	0	0	0	0	.000	0	0	0	0	.000	0	0	0-0	4	7	5	.688
2018	.000	0-0	0	0	0	0	0	0	0	0	.000	0	0	0	0	.000	0	0	0-0	1	3	1	.800
2019	.000	0-0	0	0	0	0	0	0	0	0	.000	0	0	0	0	.000	0	0	0-0	1	3	1	.800
TOTAL	.000	0-0	0	0	0	0	0	0	0	0	.000	0	0	0	0	.000	0	0	0-0	6	13	7	.731

TARTING PITCHERS



			CARE	ER \	/S. M	IARY	LAN	ID		
ERA	W-L	G/GS	CG	SV	ΙP	Н	R	ER	BB	K B/avg
			H	las no	ot app	oeare	d.			

SEASON NOTES vs. Monmouth (2/16): Threw first six innings of a combined shutout, allowing just two hits and a walk and striking out five to earn the win ... Combined for the shutout with former high school teammate Tyler Shingledecker. vs. Fairfield (2/24): Struck out seven in six innings and allowed two runs (one earned) on five hits and two walks to earn win. at UCF (3/9): Struck out seven in five innings. UMass Lowell (3/16): Struck out a career-high 10 in a career-high 6.2 innings in a no-decision ... Charged with three runs allowed on five hits and two walks. Nebraska (4/13): Completed six innings of work, allowing only four hits, one earned run, walking three, and striking out seven.

SEASON BESTS	CAREER BESTS
IP:6.2UMass Lowell, 3/16 H:1Bucknell, 4/2	IP:6.2UMass Lowell, 3/16/19 H: 0.2x; last vs. West Virginia, 4/10/18
R:02x Last Bucknell, 4/2 ER:02x Last Bucknell, 4/2 K:10UMass Lowell, 3/16 BB:0vs. #21 Duke, 3/2	R: 0

NOTABLE

- Earned wins in first two starts and a no decision in the third.
- Started four games as a freshman.
- One of three players from North Carolina on the roster.
- One of two players from Hough H.S. in Cornelius, N.C. on the roster

					2	20'	19	SE	AS	OI	V									
Date Feb 16	Opponent vs Monmouth	GS	6.0	Н	R	ER	BB	SQ	2B	3B	HR	WP	BK	HBP	IBB	Score 7-0	W-L 1-0	Sv	0.00	NP 76
Feb 24	vs Fairfield-2		6.0	5	2	1	2	7	ŏ	Ó	1	Ö	0	0	0	6-5	2-0	ŏ	0.75	106
Mar 02	vs Duke	:	4.1	7	6	6	0	4	2	0	2	Õ	0	- 1	0	8-7	2-0	0	3.86	67
Mar 09 Mar 16	at UCF UMASS LOWELL		5.0 6.2	5	3	3	2	10	1	0	0	0	0	0	0	3-5 7-6	2-1 2-1	0	4.64	100
Mar 16 Mar 24	MINNESOTA-1		4.2	7	4	3	2	4	1	Ŏ	Ŏ	Ŏ	Ŏ	Ŏ	Ŏ	5-7	2-1	Ŏ	4.68	74
Apr 02 Apr 06	BUCKNELL at Indiana-2	- :	2.0	1	0	0	2	3	0	0	0	0	0	0	0	9-3 2-3	2-1 2-1	0	4.41	34 88
Apr 13	NEBRASKA-2		6.0	4	1	1	3	7	1	ŏ	ŏ	ŏ	ő	ő	Ö	1-3	2-1	ŏ	4.00	97
Totals		9	45.0	40	22	20	15	53	6	- 2	4	0	0	4	0	48-39	2-1	0	4.00	

	CAREER																						
Year	era	w-l	app	gs	cg	sho	SV	ip	h	r	er	bb	SO	2b	3b	hr	bf	bavg	wp	hbp	bk	sfa	sha
2018	5.14	1-2	12	4	0	0/0	0	28.0	31	18	16	16	36	6	1	1	134	.279	2	3	0	3	1
2019	4.00	2-1	9	9	0	0/1	0	45.0	40	22	20	15	53	6	2	4	193	.235	0	4	0	- 1	3
TOTAL	4.44	3-3	21	13	0	0/1	0	73.0	71	40	36	31	89	12	3	5	327	.253	2	7	0	4	4

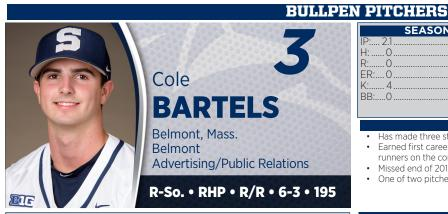
CAREER BESTS

H: 0 6x; last vs. Fairfield, 2/24/190.....6x; last vs. Fairfield, 2/24/19 ER:.... 0 7x; last vs. Fairfield, 2/24/19

BB:....0.....6x; last vs. Fairfield, 2/24/19

.....at Delaware, 3/17/17

.....Binghamton, 3/26/19



			CARE	ER \	/S. M	ARY	LAN	ID			
ERA	W-L	G/GS	CG	SV	ΙP	Н	R	ER	BB	K	B/avg
9.00	0-0	2-0	0	0	1.0	1	2	1	1	0	.333
			S	EAS	ONI	TOP	ES				

vs. Fairfield (2/24): Entered in the ninth inning with runners on the corners and one out and preserved the one-run lead with two strikeouts to end the game ... Earned first career save. at Pitt (3/12): Started and pitched 2.1 innings, striking out three. Binghamton (3/26): Struck out a career-high four in 2.2 innings.

SEA	SON BESTS
	at Pitt, 3/12
H:0	vs. Fairfield, 2/24
R:0	vs. Fairfield, 2/24
ER:0	vs. Fairfield, 2/24
K: 4	Binghamton, 3/26
BB:0	vs. Fairfield, 2/24 Binghamton, 3/26 vs. Fairfield, 2/24

	TΑ	

- Has made three starts in 2019.
- Earned first career save in first appearance of 2019, striking out two batters with runners on the corners and 1 out in the 9th for a 6-5 win.
- Missed end of 2017 and all of 2018 season due to injury.
- One of two pitchers on the team from Massachusetts.

					2	20.	19	SE	AS	50	Ν											
Date Feb 24	Opponent vs Fairfield-2	GS	0.2	0	R 0	ER 0	BB 0	SO 2	2B 0	3B 0	HR 0	W	P E	O HE	0	0	core 6-5	0-0	Sy 1	0	.00	NP 9
Mar 03 Mar 12 Mar 26	vs Duke at Pittsburgh BINGHAMTON	:	0.1 2.1 2.0	4	2	2	1 5	3	0	0	0		0	0	0	0 :	2-9 7-3 5-3	0-0 0-0 0-0	1	10	1.00 1.80 1.44	9 56 53
Apr 03 Totals	ST. BONAVENTURE	3	1.0 6.1	10	9	9	9	9	2	Ŏ O	<u>0</u>		<u>ŏ</u>	<u>0</u>	1	0 6	6-18 6-38	0-0		12	.79 .79	35
							CA	ιRΙ	11	R												
Year	era w-l	app	gs	cg sh	0	SV	ip	h	r	er	bb	SO	2b	3b	hr	bf	bavg	wp	hbp	bk	sfa	sha
2017	7.09 0-2	17	3	0 0/	0	0	26.2	32	24	21	27	17	4	1	1	139	.305	9	2	0	1	4
2019	12.79 0-0	5	3	0 0/	0	1	6.1	10	9	9	9	9	2	0	1	39	.345	0	1	0	0	0
TOTAL	8.18 0-2	22	6	0 0/	0	1	33.0	42	33	30	36	26	6	- 1	2	178	.313	9	3	0	- 1	4



		(CARE	ER V	/S. M	ARY	LAN	ID		
ERA	W-L	G/GS	CG	SV	ΙP	Н	R	ER	BB	K B/avg
			ŀ	Has no	ot apı	oeare	d			
				EAC	ONLA	IOTE				

vs. Monmouth (2/17): Made Penn State and NCAA Division I debut ... Worked 0.2 innings, striking out one and allowing one run on a walk. Minnesota (3/24, G2): Worked through a scoreless inning on just four pitches.

SEASON BESTS	CAREER BESTS
2.2.2vs. Binghamton, 3/26	IP: 2.2vs. Binghamton, 3/26,
:03x; last Bucknell, 4/2	H: 03x; last Bucknell, 4/2,
: 0 Minnesota, 3/24	R: 0
R:02x; last Bucknell, 4/2	ER:02x; last Bucknell, 4/2
:32x; last St. Bonaventure, 4/3	K:32x; last St. Bonaventure, 4/3
B: 02x; last Minnesota, 3/24	BB: 0 2x; last Minnesota, 3/24

NOTABLE

- · Made Penn State debut Feb. 17 vs. Monmouth
- Transferred to Penn State after attending Kentucky as a freshman and Polk State in Palataka, Florida, as a redshirt freshman.
- At Polk State in 2018, pitched 38.1 innings over 27 appearances and two starts. Posted an 0-2 record and 3.99 ERA, struck out 38 and tallied three saves

					- 2	201	19	SE.	AS	OI	N											
Pate Feb 17 Mar 10 Mar 24 Mar 26 Apr 02 Apr 03 Apr 03 Apr 09 Apr 10 Totals	Opponent vs Monmouth at UCF MINNESOTA-2 BINGHAMTON BUCKNELL ST. BONAVENTURE YOUNGSTOWN STAT PITTSBURGH	GS 0	0.2 0.1 1.0 2.2 1.0 1.2 1.0 9.1	H 0 3 0 5 0 2 3 2	1 2 0 2 1 1 3 3	ER 1 2 0 2 0 1 3 2	BB 1 1 0 1 3 1 0 1	SO 1 0 0 3 2 3 0 1	2B 0 0 0 0 0 0	3B 0 0 0 0 0 2 0	HR 0 0 0 0 0 0 0 0 0 0 0 0 0 0 0 0 0 0 0	WP 1 0 0 0 1 0 2	BK 0 0 0 0 0 0	HBP 1 0 0 0 0 0 0	0 0 0 0 0 0 0	6- 11 6- 5- 9- 6- 16- 2- 61-	4 -5 -8 -3 -3 18 -15 -7	W-L 0-0 0-0 0-0 1-0 1-0 1-0 1-0	Sv 0 0 0 0 0 0	13. 27. 13. 9.	50 50 64 94 36 72	25 20 4 37 29 33 16 24
							CA	RE	E	₹												
Year 2019	era w-l 10.61 1-0	app 8	gs 0	cg st	/0	sv 0	ір 9.1	h 15	13	er 11	bb 8	so 10	2b 0	3b	hr O	bf 52	bavg .357	wp 2	hbp 2	bk 0	sfa 0	sha 0
TOTAL	10.61 1.0	8	n	n n	/n	Λ	9 1	15	13	11	R	10	Λ	2	Λ	52	357	2	2	Λ	Π	Λ



			CARE	ER V	/S. M	IARY	LAN	D		
ERA	W-L	G/GS	CG	SV	ΙP	Н	R	ER	BB	K B/avg
			H	las no	ot ap	oeare	d			

SEASON NOTES

vs. Monmouth (2/17): Made collegiate debut, pitching a third of an inning with a strikeout and allowing a hit, walk and run. vs. No. 21 Duke (3/3): Pitched a scoreless inning, allowing just a walk and hit and striking out one. at UCF (3/10): Finished off a win, getting the final two outs and striking out one, allowing just one hit. Minnesota (3/24, G2): Pitched a perfect inning of relief. Bucknell (4/2): Struck out two and walked one in 2.0 innings. at Indiana (4/6, G2): Struck out two and walked one in 3.0 innings. at Illinois (4/21, 22): Appeared twice, striking out the lone batter he faced in the series' second game and pitching a scoreless inning in the finale.

	SEASON BESTS	CAREER BESTS
	Bucknell, 4/2	IP:2.0 Bucknell, 4/2/19
	4x; last at Illinois, 4/20	H: 0 4x; last at Illinois, 4/20/19
	7x; last at Illinois, 4/21	R: 0
		ER: 0 7x; last at Illinois, 4/21/19
	St. Bonaventure, 4/2	K:3St. Bonaventure, 4/2/19
BB: 0	6x; last at Illinois, 4/20	BB: 0 6x; last at Illinois, 4/20/19

NOTABLE

Second among freshman pitchers with 11 appearances.

						201	19	SE	AS	O	N									
Pate Feb 17 Mar 03 Mar 10 Mar 24 Apr 02	Opponent vs Monmouth vs Duke at UCF MINNESOTA-2 BUCKNELL	GS	0.1 1.0 0.2 1.0 2.0	H 1 1 1 0	R 1 0 0	ER 1 0 0	BB 1 1 0 0	SO 1 1 1 0 2	2B 0 0 0 0	3B 0 0 0	HR 0 0 0	WP 0 1 0 0	BK 0 0 0 0 0 0 0 0 0 0 0 0 0 0 0 0 0 0	HBP 1 0 0 0	IBB 0 0 0 0	Score 6-4 2-9 11-5 6-8 9-3	W-L 0-0 0-0 0-0 0-0 0-0	Sv 0 0 0	27.00 6.75 4.50 3.00 1.80	NP 14 16 9 5
Apr 03 Apr 06 Apr 09 Apr 10 Apr 20 Apr 21	ST. BONAVENTURE at Indiana-2 YOUNGSTOWN STAT PITTSBURGH at Illinois at Illinois		1.2 1.1 0.0 0.2 0.1 1.0	5 0 1 2 0	3 0 1 2 0 0	3 0 1 2 0	0 0 0 1 0 2	3 2 0 0 1	0 0 0 1 0 1	0 0 1 0 0 0	0 0 0 0	0 0 0 0 0	0 0 0 0 0 0	0 0 0 1 0 0	0 0 0 0 0	6-18 2-3 16-15 2-7 6-7 3-4	0-0 0-0 0-0 0-0 0-0 0-0	0 0 0 0 0	5.40 4.50 5.62 7.27 7.00 6.30	35 10 1 17 4 22
Totals		0	10.0	12	7	7	6	11	2	1	0	1	0	3	0	69-83	0-0	0	6.30	-

								CA	RΕ	ш	₹												
Year	era	w-l	app	gs	cg	sho	SV	ip	h	г	er	bb	SO	2b	3b	hr	bf	bavg	wp	hbp	bk	sfa	sha
2019	6.30	0-0	11	0	0	0/0	0	10.0	12	7	7	6	11	2	1	0	52	.286	- 1	3	0	0	1
TOTAL	6.30	0-0	11	0	0	0/0	0	10.0	12	7	7	6	11	2	1	0	52	.286	1	3	0	0	1



SEASON BESTS	CAREER BESTS
IP:1.03x; last Pittsburgh, 4/10	IP:1.03x; last Pittsburgh 4/10/19
H: 0 Pittsburgh, 4/10	H: 0
R: 0	R: 0
ER: 0	ER: 0
K:1	K:1
BB: 0at UCF, 3/10	BB: 0 at UCF, 3/10/19

- NOTABLE
- Made collegiate debut vs. No. 21 Duke on Mar. 1.
- · Medical redshirt during freshman season in 2018.
- · One of three on the team from the state of New Jersey.

			CARE	ER ۱	/S. №	1ARY	LAN	1D		
ERA	W-L	G/GS	CG	SV	ΙP	Н	R	ER	BB	K B/avg
			ŀ	las n	ot ap	peare	d			

SEASON NOTES

vs. No. 21 Duke (3/1): Made collegiate debut.

					4	20	19	3E	AS	U	N										
Date Mar 01 Apr 03 Apr 10 Totals	Opponent vs Duke ST. BONAVENTURE PITTSBURGH	GS 0	0.0 1.0 1.0 2.0	1	8 8	1 3 1 5	BB 2 1 1	SO 0 1 0	2B 1 1 0 2	3B 0 0 0	HR 0 0 0	WP 0 0 3	0 0 0 0	0 0 1	0 0	icore 0-14 6-18 2-7 3-39	0-0 0-0 0-0 0-0	S	999 0 36 0 22	9.00 6.00 2.50 2.50	18 20 21
							CA	١RE	H	₹											
Year	era w-l	app	gs	cg	sho	SV	ip	h	г	er	bb	S0 2	2b 3b	o hr	bf	bavg	wp	hbp	bk	sfa	sha
2019	22.50 0-0	3	0	0	0/0	0	2.0	3	8	5	4	1	2 (0 0	15	.429	3	1	0	2	1
TOTAL	22.50 0.0	3	0	0	n/n	0	2.0	3	8	5	4	1	2 (0	15	429	3	- 1	0	2	1



		(CARE	ER V	S. M	IARY	LAN	D			
ERA	W-L	G/GS	CG	SV	ΙP	Н	R	ER	BB	K B/avg	
			H	las no	ot ap	peare	d				

SEASON NOTES

vs. No. 21 Duke (3/1): Pitching near hometown of Tampa, allowed a hit and two walks, but struck out three for a scoreless inning.

SEASON BESTS
IP:1.0vs. #21 Duke, 3/1
H:12x; last St. Bonaventure, 4/3
R: 0vs. #21 Duke, 3/1
ER: 0vs. #21 Duke, 3/1
K:vs. #21 Duke, 3/1
BB:12x; last St. Bonaventure, 4/3

	EER BESTS
ĪP: 1.1	Minnesota, 5/7/17
H: 0 6x; I	ast vs. #21 Duke, 3/1/19
R: 0 4x; I	ast vs. #21 Duke, 3/1/19
ER:0	4x; vs. #21 Duke, 3/1/19
K:3	vs. #21 Duke, 3/1/19
BB:0	2x; last at TCU, 2/18/17

NOTABLE

- Pitched near hometown of Tampa against No. 21 Duke, striking out a career-high three batters.
- Big Ten Distinguished Scholar and Academic All-Big Ten in 2018 and 2018.
- Made seven appearances in 2017.
- Plans on attending medical school after graduation.

Mar 01 Apr 03 Totals	Opponent vs Duke ST. BONAVENTUR	E	GS	1.0) 1	0	0 ER	2 1	SO 3	2B 0	3B 0	HR 0	WF) HBI	P IB 0 0	0 6		0-0 0-0	Sv 0 0	0	.00 .75	33 15
Totals			U	1.1	-	١ ٢		3	4	- 1	U	U		, ,	, ,	U	0 0-	-32	0-0	U	0	./5	-
								CA	١RE	11	₹												
Year	era	W-l	app	gs	cg	sho	SV	ip	h	r	er	bb	SO	2b	3b	hr	bf	bavg	wp	hbp	bk	sfa	sha
2017	14.73	0-0	7	0	0	0/0	0	3.2	5	6	6	8	2	0	0	0	25	.313	7	1	0	0	0
2018	0.00	0-0	1	0	0	0/0	0	0.0	0	0	0	1	0	0	0	0	1	.000	0	0	0	0	0
2019	6.75	0-0	2	0	0	0/0	0	1.1	2	1	1	3	4	1	0	0	9	.333	0	0	0	0	0
TOTAL	12.60	0-0	10	0	0	0/0	0	5.0	7	7	7	12	6	1	0	0	35	.318	7	1	0	0	0

2019 SEASON



		(CARE	ER V	S. M	IARY	LAN	D			
ERA	W-L	G/GS	CG	SV	ΙP	Н	R	ER	BB	K B/avg	
			ŀ	Has no	ot apı	peare	d				

SEASON NOTES

vs. Fairfield (2/24): Earned win in relief, pitching one inning with a run and two hits allowed and one strikeout. at UCF (3/10): Started and pitched four innings, allowing two runs (one earned) on two hits with no walks and three strikeouts. UMass Lowell (3/10): Started and pitched a career-high five innings, allowing just one run on four

hits and four walks and striking out three. **Minnesota** (3/23): Pitched the final 3.0 innings and struck out a career-high five ... Allowed one run on two hits and a walk. **Bucknell (4/2):** Earned the win in relief, working 2.2 innings and allowing just one run on three hits with three strikeouts. **Pittsburgh (4/10):** Struck out a career-high eight in 4.2 innings, allowing just five hits and two walks. **Lafayette (4/24):** Started

and pitched a career-high six innings allowing no runs or walks and striking out seven.

	EASON BESTS
IP:6.0	Lafayette, 4/24
H:2	4x; last at Indiana, 4/6
R:0	2x; last Lafayette, 4/24
ER: 0	2x; last Lafayette, 4/24
K:8	Pittsburgh, 4/10
BB: 0	5x; last Lafayette, 4/25

CA	REER BESTS
	Lafayette, 4/24/19
H:04x; I	ast vs. Lafayette, 4/25/18
	3x; last Lafayette, 4/24/19
ER: 0 13	3x; last Lafayette, 4/24/19
BB: 0 1	1x; last Lafayette, 4/25/19

NOTABLE

- Has made six relief appearances and four starts
- Threw a career-high 6.0 shutout innings and struck out seven without allowing a walk in most recent start against Lafayette (4/24).
- Struck out a career-high eight in 4.2 inning start against Pitt (4/10).
- Pitched a career-high 5.0 innings against UMass Lowell (3/17).

	2019 SEASON																			
Date Feb 24	Opponent vs Fairfield-1	GS	IP 1.0	H 2	R 1	ER 1	BB 0	SO 1	2B 1	3B 0	HR 0	WP 1	BK 0	HBP 0	IBB 0	Score 5-4	W-L 1-0	Sv 0	ERA 9.00	NP 18
Mar 03 Mar 10	vs Duke at UCF		0.2 4.0	4	3	3	1	1	1	Ō	1	Ó	0	0	0	2-9 11-5	1-0	0	21.60 7.94	29 70
Mar 17	UMASS LOWELL		5.0	4	1	1	4	3	2	0	Ŏ	ŏ	0	0	0	3-2	1-0	Ö	5.06	86
Mar 23 Apr 02 Apr 06	MINNESOTA BUCKNELL		3.0 2.2	3	1	1	0	3	0	0	0	0	0	1	0	1-5 9-3	1-0 2-0	0	4.61 4.41	53 52
Apr 06 Apr 10	at Indiana-2 PITTSBURGH		2.1 4.2	2	1	1	0	2	1	0	0	1	0	1	0	2-3 2-7	2-1 2-1	0	4.34 3.47	43 95
Apr 20	at Illinois		2.2	3	1	1	1	4	- 1	1	Ŏ	ŏ	Ŏ	- 1	Ŏ	6-7	2-2	Ŏ	3.46	51
Apr 24	LAFAYETTE	*	6.0	6	11	10	0	7	1	0	0	0	0	1	0	3-2	3-2	0	2.81	85

								CA	RE	Ħ	R												
Year	era	W-I	app	gs	cg	sho	SV	ip	h	r	er	bb	SO	2b	3b	hr	bf	bavg	wp	hbp	bk	sfa	sha
2018	5.79	1-2	20	2	0	0/0	0	37.1	43	24	24	17	38	10	0	2	171	.297	5	3	0	3	3
2019	2.81	3-2	10	4	0	0/0	0	32.0	33	11	10	9	37	9	1	1	144	.266	2	7	0	0	2
TOTAL	4.41	4-4	30	6	0	0/0	0	69.1	76	35	34	26	75	19	1	3	315	.283	7	10	0	3	5



		(CARE	ER V	/S. M	IARY	LAN	ID		
ERA	W-L	G/GS	CG	SV	ΙP	Н	R	ER	BB	K B/avg
			H	las no	ot apı	peare	d			

SEASON NOTES

vs. Monmouth (2/15, 17): Factored in two of three wins for Penn State in the opening weekend ... Allowed just one hit and an unearned run over six relief innings . Entered the season opener with no score (0-0) in the sixth inning and worked around a pair of errors in an otherwise perfect effort, allowing the Nittany Lions to walk off in the bottom of the ninth ... Earned first career win ... Earned a two-inning save in the series finale, striking out two and allowing just an unearned run. ${\it vs. Fairfield (2/24):}$ Kept Penn State in contention in an eventual 11-inning game, pitching a career-high 4.2 innings and striking out a career-high five, allowing two runs (one earned) on four hits with no walks. vs. No. 21 Duke (3/2): Matched career highs of 4.2 innings and five strikeouts, earning the win after limiting Duke to one run on four hits and a walk. at UCF (3/8, 10): Factored in both of Penn State's wins ... Saved series-opening win with three scoreless, one-hit innings \dots Earned win in series finale, holding UCF to one run on three hits over 2.2 innings. UMass Lowell (3/15, 17): Earned save in opener, finishing the game with two scoreless innings, striking out two ... Earned win in relief in finale, pitching 2.2 scoreless innings with three strikeouts. at Purdue (3/29, 31): Pitched 5.2 scoreless innings over two games, allowing just four hits and two walks and striking out two. at Indiana (4/5): Completed second combined shutout of the year, striking out three and only yielding a hit batter in the final 2.2 innings for fourth save. Nebraska (4/12): Came in for four innings of relief, striking out five and only gave up two hits and an earned run. Lafayette (4/24): Completed 2.0 innings for the save allowing zero walks and no runs with three strikeouts.

SEASON BESTS
IP:4.22x; last vs. #21 Duke, 3/2
H: 0 2x; last at Indiana, 4/5
R: 08x; last Lafayette, 4/25
ER: 0
K:5 4x; last Nebraska, 4/12
BB 06x, last Lafayette, 4/25

CAREER BESTS
IP:4.2 2x; last vs. #21 Duke, 3/2/19
H: 0 6x; last at Indiana, 4/5/19
R: 0 22x; last Lafayette 4/25/19
ER: 0 23x; last Lafayette, 4/25/19
K:5 5x; last Nebraska, 4/12/19
BB:017x; last Lafayette, 4/25/19

- Leads team with 16 appearances and second in innings pitched with 51.0.
- Is 4-3 with five saves, factoring in on nine of Penn State's 18 victories.
- Second on the team with a 1.94 ERA that ranks fifth in the Big Ten.
- A local State College product. Was born at the hospital now visible from Penn State's Medlar Field at Lubrano Park.

					2	50.	19	SE	AS	10	١									
Date Feb 15	Opponent vs Monmouth	GS	4.0	H	R	ER 0	BB	SO 1	2B 0	3B	HR	WP	BK	HBP	IBB	Score 1-0	W-L 1-0	Sv	ERA 0.00	NP 41
Feb 17	vs Monmouth		2.0	1	1	ň	ñ	2	1	ň	ñ	ŏ	ŏ	ň	ŏ	6-4	1-0	ĭ	0.00	27
Feb 24	vs Fairfield-1		4.2	4	ż	1	Õ	5	i .	Õ	ŏ	ŏ	Õ	ŏ	ŏ	5-4	1-0	i	0.84	65
Mar 02	vs Duke		4.2	4	- 1	- 1	1	5	3	Ō	Ō	Ō	Ō	Ō	Ō	8-7	2-0	1	1.17	67
Mar 08	at UCF		3.0	1	0	0	- 1	1	0	0	0	0	0	0	0	5-2	2-0	2	0.98	36
Mar 10	at UCF		2.2	3	1	- 1	0	0	1	0	0	0	0	1	0	11-5	3-0	2	1.29	38
Mar 15	UMASS LOWELL		2.0	1	0	0	- 1	2	0	0	0	0	0	0	0	3-1	3-0	3	1.17	33
Mar 17	UMASS LOWELL		2.2	4	0	0	- 1	3	0	0	0	0	0	0	0	3-2	4-0	3	1.05	42
Mar 24	MINNESOTA-1		4.0	5	3	2	- 1	5	1	0	1	0	0	0	0	5-7	4-1	3	1.52	80
Mar 29	at Purdue		2.0	1	Ũ	Ü	- 1	1	0	Ü	Ü	Ü	0	Ü	1	0-1	4-1	3	1.42	24
Mar 31	at Purdue at Indiana		3.2 2.2	3	Ŏ	Ŏ	1	1	Ŏ	Ŏ	Ŏ	1	Ų	Q	Ŏ	1-2 3-0	4-1 4-1	3	1.27	46 33
Apr 05 Apr 09	YOUNGSTOWN STAT		2.2	V	ŭ	ų,	0	્ર	Ņ.	1	V	Ŭ,	Ų	Ó	Ų	16-15	4-1	4	1.10	60
Apr 12	NEBRASKA		4.0	2	1	- 4	6	5	Ň	,	Ů	Ň	0	0	Ŭ	2-3	4-2	4	2.01	51
Apr 19	at Illinois		4.1	5	2	- 1	4	3	ň	1	ň	ň	ň	ň	1	1-2	4-3	7	2.02	74
Apr 24	LAFAYETTE		2.0	3	ő	Ó	Õ	3	ő	Ó	ő	Õ	ő	Õ	ó	3-2	4-3	5	1.94	29
Totals		0	51.0	45	16	11	13	43	7	2	1	Ť	ŏ	2	2	73-57	4-3	5	1.94	

								CA	RE	Ħ	R												
Year	era	w-l	app	gs	cg	sho	SV	ip	h	ř	er	bb	SO	2b	3b	hr	bf	bavg	wp	hbp	bk	sfa	sha
2018	3.18	0-1	24	0	0	0/0	4	34.0	38	16	12	14	28	4	1	0	155	.295	4	5	2	3	4
2019	1.94	4-3	16	0	0	0/2	5	51.0	45	16	11	13	43	7	2	1	214	.233	1	2	0	1	4
TOTAL	2.44	4-4	40	0	0	0/2	9	85.0	83	32	23	27	71	11	3	1	369	.258	5	7	2	4	8



	SEASON BESTS	CAREER BESTS
	TP:1.0vs. #21 Duke, 3/1	IP:1.0vs. #21 Duke, 3/1/19
	H:vs. #21 Duke, 3/1	H:1 Duke, 3/1/19
	R: 0vs. #21 Duke, 3/1	R: 0vs. #21 Duke, 3/1/19
	ER: 0vs. #21 Duke, 3/1	ER: 0vs. #21 Duke, 3/1/19
	Kvs. #21 Duke, 3/1	Kvs. #21 Duke, 3/1/19
	BB 0 2x; last St. Bonaventure, 4/3	BB O 2x; last St. Bonaventure, 4/3/19
1		

NOTABLE

Made debut vs. No. 21 Duke, pitching a scoreless inning.

		,	CARE	EKV	'S. I'	IART	LAN	שו		
ERA	W-L	G/GS	CG	SV	IΡ	Н	R	ER	BB	K B/avg
			ŀ	Has no	ot ap	peare	d			

SEASON NOTES

vs. No. 21 Duke (3/1): Made collegiate debut, striking out one and allowing only a hit in one inning of work.

							20	19	SE	AS	0	N											
Mar 01 Apr 03 Totals	Opponent vs Duke ST. BONAVENTUR	E	GS	1.0 0.1	- 3	0 1	ER 0	BB 0 0	SO 1 0	2B 1 2	3B 0	HR 0	WF 1	ВК 0	HBI	IBB 0	0- 6-	14 18	W-L 0-0 0-0	Sv 0 0	0. 6.	RA 00 75	NP 20 15
lotais			U	1.1	- 4	1	1	CA	1 [-]:	3 3 3 3))	U	1	U		0	b-	32	0-0	0	ь.	.75	
								<u></u>	171	-	`												
Year	era	W-I	app	gs	cg	sho	SV	ip	h	r	er	bb	SO	2b	3b	hr	bf	bavg	wp	hbp	bk	sfa	sha
2019 TOTAL	6.75 6.75	0-0 0-0	2	0	0	0/0	0	1.1 1.1	4	1	1	0	1	3	0	0	8	.500 .500	1	0	0	0	0



CARE	ER VS. MARYLAND
BIC	Fr. • RHP • R/R • 6-4 • 180
	Toms River North Division of Undergraduate Studies

ERA G/GS CG SV IP H R ER BB K B/avg Has not appeared **SEASON NOTES**

vs. No. 21 Duke (3/1): Made collegiate debut, allowing one run in one inning of work

SEA	SON BESTS	CAREER BESTS
H:0	vs. #21 Duke, 3/1 vs. #21 Duke, 3/1 vs. #21 Duke, 3/1	P:10vs. #21 Duke, 3/1/19 H:0vs. #21 Duke, 3/1/19 R:1vs. #21 Duke, 3/1/19
ER:0 K1	vs. #21 Duke, 3/1 vs. #21 Duke, 3/1	ER:0vs. #21 Duke, 3/1/19 K1 Duke, 3/1/19
BB 0	vs. #21 Duke, 3/1	BB 0vs. #21 Duke, 3/1/19
	NOT	ABLE

Made debut vs. No. 21 Duke, pitching a scoreless inning

								20	19 :	SE	AS	0	N											
Date Mar 01	Opponent vs Duke			GS	1.0		H F	R ER	BB 0	SO 1	2B 0	3B 0	HR 0	WP 0	BK 0	HBP 2	IBB 0			W-L 0-0	Sv 0	0	.00	NP 26
Totals				0	1.0	(0 1	0	0	1	0	0	0	0	0	2	0	0-	14	0-0	0	0	1.00	-
									CA	RE	П	₹												
Year		era	w-l	app	gs	cg	sho	SV	ip	h	г	er	bb	SO	2b	3b	hr	bf	bavg	wp	hbp	bk	sfa	sha
2019		0.00	0-0	1	0	0	0/0	0	1.0	0	1	0	0	1	0	0	0	6	.000	0	2	0	2	(
TOTAL		0.00	0-0	1	0	0	0/0	0	1.0	0	1	0	0	1	0	0	0	6	.000	0	2	0	2	0



		(CARE	ER V	CAREER VS. MARYLAND														
ERA	W-L	G/GS	CG	SV	ΙP	Н	R	ER	BB	K B/avg									
	ERA W-L G/GS CG SV IP H R ER BB K B/avg Has not appeared																		

SEASON NOTES vs. Monmouth (2/16): Earned three-inning save of a combined shutout in collegiate $\mbox{debut} \dots \mbox{Did}$ not allow a hit or run, walking two and striking out four \dots Finished game for former high school teammate Bailey Dees. at UCF (3/10): Pitched a scoreless and hitless 1.1 innings, striking out one. at Pitt (3/12): Pitched a career-high four innings in relief to earn first career win, striking out four and allowing just one run on four hits and a walk. Binghamton (3/26): Struck out a career-high seven in a career-high 4.1 innings, allowing just two hits and two walks. Youngstown State (4/9): Struck out a career-high eight in first career start, pitching 4.1 innings. Nebraska (4/13): Allowed only an unearned run on a hit and three walks with two strikeouts over 3.1 innings. at Illinois (4/21): Struck out two and allowed just one hit over 3.2 innings of relief.

SEASON BESTS	CAREER BESTS
IP: 4.1.2x; last vs Youngstown St, 4/9	IP: 4.1. 2x; last vs Youngstown St, 4/9/19
H: 0 6x; last St. Bonaventure, 4/3	H: 0.6x; last St. Bonaventure, 4/3/19
R: 0 5x; last at Illinois, 4/21	R: 0 5x; last at Illinois, 4/21/19
ER: 0 7x; last at Illinois, 4/21	ER: 0 7x;last at Illinois, 4/21/19
K8	K8
BB 0at Illinois, 4/21	BB 0 at Illinois, 4/21/19

- Tied for second on the team with 15 appearances.
- Leads freshman pitchers on the team with 32.0 innings pitched.
- One of three players from North Carolina on the roster.
- One of two players from Hough H.S. in Cornelius, N.C. on the roster

			2019 SEASON Date Ondonent GS IP H R FR PR SO 28 28 HR WP RK HRP IRB Score W41 SV FRA NP															
Date Preb 16 s Monmor Feb 24 s Fairfield war 12 s Duke Mar 10 at UCF Mar 14 t UCF Mar 15 t UCF M	h WELL WELL A-1 ON	3.0 2.1 0.1 1.1 4.0 0.0 2.1 0.1 4.1 1.1 4.1 3.1 3.2 1.0	H 0 0 0 0 0 0 0 0 0 0 0 0 0 0 0 0 0 0 0	0 0 0 3 3 3 3 3 0 0 1 1 1 1 1 1 1 1 1 1	BB 2 2 1 1 1 1 1 1 1 1 2 2 3 0 1 1 22	SO 4 4 1 1 1 4 0 0 4 0 7 7 1 0 8 2 2 0 38	2B 0 1 0 1 0 0 1 0 0 1 0 0 1 0 0 1 0 0 1 0 0 1 0 0 0 1 0	38 0 0 0 0 0 0 0 0 0 0 0 0 1	HR 0 1 0 0 0 0 0 0 0 0 0 0 0 0 0 0 1	WP 0 0 0 0 0 0 0 0 0 1 0 1 0 0 0 0 0 0 0	BK 000000000000000000000000000000000000	HBP 0 1 0 0 1 0 0 1 0 0 1 0 0 1 0 0 0 1 0	1BB 0 0 0 0 0 0 0 0 0 0 0 0 0 0 0 0 0 0	7-0 6-5 2-9 11-5 7-6 3-2 5-7 5-3 1-2 9-3 16-15 2-4 3-4 3-2 87-70	W-L 0-0 0-0 0-1 1-1 1-1 1-1 1-1 1-1 1-1 1-1	Sv 1 1 1 1 1 1 1 1 1 1 1 1 1 1 1 1 1 1 1	5.06 9.53 7.71 5.73 5.40 5.27 4.00 3.93 4.12 4.50 3.95 3.66	51 49 17 22 52 6 26 6 56 12 27 87 59 40 29

								CA	ΚE	44	₹ .												
Year	era	W-l	app	qs	cq	sho	SV	ip	h	г	er	bb	SO	2b	3b	hr	bf	bavg	WP	hbp	bk	sfa	sha
2019	3.66	1-1	15	1	0	0/1	1	32.0	20	19	13	22	38	5	1	1	141	.177	2	5	0	- 1	0
TOTAL	3.66	1-1	15	- 1	0	0/1	1	32.0	20	19	13	22	38	5	- 1	- 1	141	.177	2	5	0	- 1	0



			CARE	ER V	/S. M	ARY	LAN	D		
ERA	W-L	G/GS	CG	SV	ΙP	Н	R	ER	BB	K B/avg
			ŀ	las no	ot app	oeare	d			

SEASON NOTES vs. No. 21 Duke (3/1): Made season debut.

SEASON BESTS	CAREER BESTS
IP: 0.0vs. #21 Duke, 3/1	IP: 2.1at Michigan, 3/20/18
H: 0vs. #21 Duke, 3/1	H: 0 4x; last Xavier, 5/10/18
R: 4vs. #21 Duke, 3/1	R: 0 6x; last Xavier, 5/10/18
ER: 4vs. #21 Duke, 3/1	ER: 0 6x; last Xavier, 5/10/18
K: 0vs. #21 Duke, 3/1	K:4x; last Minnesota 4/7/18
BB:3vs. #21 Duke, 3/1	BB: 0 5x; last Xavier, 5/10/18

NOTABLE

Has made one appearance this season

								_				_												
Date Mar 01 Totals	Opponent vs Duke			GS	0.0	0	R 4	ER 4	BB 3	SO 0	2B 0	3B 0	HR 0	WF C	BK	HBP	IBB 0		ore 14	W-L 0-0	Sv O	999	.00	NP 19
Totals				0	0.0	0	- 4	4	3	0	0	0	0	0	(1	0	0-	14	0-0	0	999.	.00	-
									_	_		_												
	CAREER																							
Year		era	W-I	app	gs	cg	sho	SV	ip	h	Г	er	bb	SO	2b	3b	hr	bf	bavg	wp	hbp	bk	sfa	sha
2018		8.10	0-1	12	1	0	0/0	0	13.1	22	17	12	8	11	3	0	1	72	.379	3	2	0	3	1
2019		99.00	0-0	1	0	0	0/0	0	0.0	0	4	4	3	0	0	0	0	4	.000	0	1	0	0	0
TOTAL		10.80	0-1	13	1	0	0/0	0	13.1	22	21	16	11	11	3	0	1	76	.379	3	3	0	3	- 1

2019 SEASON



		(CARE	ER V	S. M	IARY	LAN	D.			
ERA	W-L	G/GS	CG	SV	ΙP	Н	R	ER	BB	K	B/avg
			H	Has no	ot apı	oeare	d				

SEASON NOTES

vs. Fairfield (2/25): Earned first career save after getting the final out. vs. No. 21 Duke (3/1, 3): Pitched two innings over two appearances ... Pitched scoreless 1.1 innings in series opener. at UCF (3/9): Struck out a career-high three over three innings, allowing one run. at Pitt (3/12): Earned second save of the season, keeping Pitt off the board over the last 2.2 innings, striking out three and allowing just two hits. UMass Lowell (3/16): Earned the win in relief, battling through 2.1 innings and striking out three ... Faced bases-loaded situations three times ... Charged with three unearned runs on two errors. Youngstown State (4/9): Struck out two in a perfect inning for second win of the season.

SEASON BESTS	CAREER BESTS
IP: 3.2 Minnesota, 3/24	IP: 4.1at Villanova, 5/15/18
H: 03x;last Nebraska, 4/12	H: O 6x; last vs. Youngstown St., 4/9/19
R: 0 3x; last vs. Youngstown St, 4/9	R: O 11x; last vs. Youngstown St., 4/9/19
ER: 0 3x; last UMass Lowell, 3/16	ER: 0 11x; last Youngstown St, 4/9/19
K: Nebraska, 4/12	K: 4vs. UMass Lowell, 3/16/19
BB: 0 5x; last vs. Youngstown St, 4/9	BB: O 10x; last vs. Youngstown St., 4/9/19

- Tied for second on the team with 14 appearances
- Made emergency start at Illinois (4/21)
- Earned a save at Pitt (3/12) and a win against UMass Lowell (3/15).
- Earned first career save by picking up the final out against Fairfield (2/25).

					2	20	19	SE	AS	10	V									
Peb 25 Mar 01 Mar 03 Mar 09 Mar 12 Mar 16 Mar 24 Mar 31 Apr 03 Apr 06 Apr 09	Opponent vs Fairfield vs Duke vs Duke at UCF at Pittsburgh UMASS LOWELL MINNESOTA-2 at Purdue ST. BONAVENTURE at Indiana-1	GS	0.1 1.1 0.2 3.0 2.2 2.1 3.2 0.2 3.0 2.2	H 0 0 2 1 2 2 3 1 5 5	R 0 0 1 1 0 3 3 1 5 2	ER 0 0 1 1 0 0 3 1 2 2	BB 1 1 0 3 0 3 3 0 1 0	SO 0 0 2 3 3 4 3 0 2 0	2B 0 0 0 0 1 1 1	38 0 0 1 0 0 0 0	HR 0 0 0 0 0 0 0 0 0 0 0 0 0 0 0 0 0 0 0	WP 0 0 0 1 0 0 0 1 0 0 0 0 0 0 0 0 0 0 0	BK 0 0 0 0 0 0 0 0 0 0 0 0 0 0 0 0 0 0 0	HBP 0 0 0 1 0 0 0	0 0 0 0 0 1 0 0	Score 4-2 0-14 2-9 3-5 7-3 7-6 6-8 1-2 6-18 3-5	W-L 0-0 0-0 0-0 0-0 1-0 1-0 1-1 1-2 1-3	Sv 1 1 1 1 1 2 2 2 2 2 2 2 2 2 2 2 2 2 2	0.00 0.00 3.86 3.38 2.25 1.74 3.21 3.68 4.08 4.58	NP 7 16 12 54 41 73 57 15 54 35
Apr 06 Apr 09 Apr 10 Apr 13 Apr 21 Totals	YOUNGSTOWN STAT PITTSBURGH NEBRASKA-2 at Illinois	* 1	1.0 1.2 3.0 3.1 28.2	0 1 3 4 29	0 1 2 4 23	0 1 1 4 16	0 2 2 1	2 3 5 1 28	0 0 0	0 0 0	0 0 0 1 2	0 0 0 0 0	0	0 1 0 2	0 1 0 0 2 0	16-15 2-7 1-3 3-4 61-101	2-3 2-4 2-5 2-6 2-6	2 2 2 2 2 2	4.35 4.43 4.26 5.02 5.02	10 29 49 61

								CAI	RE	ΕF	₹												
ear era wl app gs cg sho sv ip h r er bb so 2b 3b hr bf bavg wp hbp bk sfa sha															sha								
2018	5.40	1-2	15	1	0	0/0	0	21.2	25	13	13	14	15	6	2	1	104	.294	2	2	0	2	1
2019	5.02	2-6	14	1	0	0/0	2	28.2	29	23	16	17	28	6	1	2	138	.261	2	5	0	3	2
TOTAL	5.19	3-8	29	2	0	0/0	2	50.1	54	36	29	31	43	12	3	3	242	.276	4	7	0	5	3



			CARE	ER \	/S. M	IARY	LAN	D			
G-GS	AVG	AB	R	Н	2B	3B	HR	RBI	BB	K	SB-A
1-1	.500	2	0	1	0	0	0	0	0	1	1-1
			S	EAS	ON I	OTE	S				

vs. Monmouth (2/15-17): Went 3-for-7 with a run each and an RBI in final two games of the series to start a five-game hitting streak. vs. Fairfield (2/24-2/25) Went 4-11 (.364) for the weekend with three runs scored and a three-run home run in the first inning of the series finale. vs. No. 21 Duke (3/1-3): After having hitting streak snapped in the series opener, went 3-for-9 with a run scored in each of the two remaining games. at UCF (3/8-10): Went 7-for-13 with four runs scored in the three-game series ... Had three-hit games in Penn State's wins in the opener and finale ... Scored three runs, including a solo home run, in the finale ... Home run was a part of back-to-back Penn State home runs in the seventh inning, as Gavin Homer hit a grand slam before Bowersox stepped to the plate. at Pitt (3/12): Doubled to lead off the fifth inning and scored the go-ahead run. Minnesota (3/24): Doubled and scored twice as part of a 3-for-5 effort in the first game of a doubleheader ... Had seven-game hitting streak snapped in the second. Bucknell (4/2): Reached base five times on two hits and three walks with one RBI and two runs. Youngstown State (4/9): Went 3-for-4 with a double, scored three runs and driving in two. Nebraska (4/12-13): Went 6-for-12 scoring one run and extending hitting streak to 13 games ... Had two hits

in the series opener and three in the second game. **at Illinois (4/19-21):** Had hits in all three games going 4-for-11 with two doubles ... Reached base three times in series

opener with a double and two walks.

SEASON BESTS	
AB: 6 at Pitt, 3/12	AB: 6 4x; last at Pitt, 3/12/19
R:2x; vs Youngstown St., 4/9	R:33x; last Youngstown St., 4/9/19
H: 4x; last Nebraska, 4/13	H: 4at Pacific, 3/5/17
RBI:3vs. Fairfield, 2/24	RBI:33x; last vs. Fairfield, 2/24/19
2B:17x; last at Illinois, 4/20/19	2B:1 27x; last at Illinois, 4/20/19
3B:1 Indiana 4/6	3B:16x; last at Indiana, 4/6/19
HR:1 2x; last at UCF, 3/10	HR:16x; last at UCF, 3/10/19
SB:16x; last Pittsburgh, 4/10	SB:2 x; last Ohio State, 4/13/18

2019 SEASON

					4	O I S	,		15	σ_{Γ}	•										
Peb 15 Feb 16 Feb 16 Feb 24 Feb 24 Feb 24 Mar 03 Mar 08 Mar 09 Mar 10 Mar 12 Mar 15 Mar 13 Mar 24 Mar 26 Apr 06 Apr 08 Apr 06 Apr 06 Apr 06 Apr 106 Apr 107	Coconeni vs Monmouth vs Monmouth vs Monmouth vs Monmouth vs Monmouth vs Fairfield-1 vs Fairfield-1 vs Fairfield-1 vs Fairfield vs Duke st UCF at UCF	Pos of of off off of of of of of of of of o	AB 3 3 3 4 5 3 3 2 5 4 5 3 5 6 2 1 3 4 5 5 5 3 4 4 2 5 5 4 3 4 5	R011102100110200000200001130	H 0 1 2 1 2 1 2 1 3 1 3 1 0 0 0 1 1 1 1 2 1 2 1 1 3 1	RBI 0 0 1 0 0 0 0 0 0 0 0 0 0 0 1 1 0 0 0 0 1 1 1 1 0 0 2	28 0 0 0 0 0 0 0 0 0 0 0 0 0 0 0 0 0 0 0	3B 0 0 0 0 0 0 0 0 0 0 0 0 0 0 0 0 0 0 0	HR 0 0 0 0 0 0 0 0 0 0 0 0 0 0 0 0 0 0 0	BB 1 0 0 0 0 0 0 0 0 0 0 0 0 0 0 0 0 0 0	SB 0 0 0 0 1 1 0 0 0 0 0 0 1 1 0 0 0 0 0	CS 0 0 0 0 0 0 0 0 0 0 0 0 0 0 0 0 0 0 0	010001000001100000000000000000000000000	SAC 0 0 0 0 0 0 0 0 0 0 0 0 0 0 0 0 0 0 0	SF000000000000000000000000000000000000	GDP 000000000000000000000000000000000000	K000011101122000001111001	PO 3 4 2 2 2 2 3 3 1 1 4 2 2 4 4 3 3 0 1 1 2 5 2 1 1 2 3 2 0 3 3 2 2	A 0 0 0 0 0 0 0 0 0 0 0 0 0 0 0 0 0 0 0	00000000000000000000000000000000000000	Avg 0000 167 3300 267 333 333 334 351 351 350 351 351 351 351 351 351 351 351 351 351
Apr 02 Apr 03 Apr 05 Apr 06 Apr 06	BUCKNELL ST. BONAVENTURE at Indiana at Indiana-1 at Indiana-2	*of *of *of *of *of		0 0 0 1	1 2 1 1 3 1 2 3 1 1 1 2 3 1 1 2 4 6	1 0 1 1 0	0	0 0 0 0 1 0	0 0 0 0	0 0 0	Ō	0 0 0 0 0	0	0	0	0	0 0 1 1 1 1	3 2 0 3	0 0 0 0	0 1 0 0 0 0	.315 .319 .316 .317

On base pct. .410 • Slugging pct. .445

SEASON BESTS

								C	٩R	13:	R												
Year	avg	gp-gs	ab	ŕ	h	2b	3b	hr	rbi	tb	slg%	bb	hbp	SO	gdp	ob%	sf	sh	sb-att	ро	а	е	fld%
2016	.244	42-34	131	19	32	4	0	0	12	36	.275	10	3	24	3	.310	1	2	4-5	79	1	1	.988
2017	.333	33-33	123	16	41	7	1	3	18	59	.480	14	4	34	0	.418	0	0	9-13	70	0	5	.933
2018	.276	48-48	199	29	55	9	4	- 1	24	75	.377	11	3	50	1	.319	3	3	7-9	113	1	3	.974
2019	.336	36-36	137	24	46	7	1	2	12	61	.445	13	5	25	0	.410	1	1	7-8	86	1	3	.967
TOTAL	.295	159-151	590	88	174	27	6	6	66	231	.392	48	15	133	4	.360	5	6	27-35	348	3	12	.967



		(CARE	ER۱	/S. M	ARY	LAN	D			
G-GS	AVG	AB	R	Н	2B	3B	HR	RBI	BB	K	SB-A
			ŀ	las n	ot app	oeare	d				

SEASON NOTES

vs. No. 21 Duke (3/1, 3): Made collegiate debut with one at-bat in each game off the bench. at UCF (3/10): Reached base and scored for the first time after drawing a walk. at Pitt (3/12): Made first career start ... Reached base safely four times, walking three times, and scoring three times ... First career hit was a double. UMass Lowell (3/16-17): Went 3-for-6 with two walks in final two games of the series, scoring two runs and driving in three ... Drove in two of Penn State's three runs scored and hit a walk-off, RBI-single sweep in the 10th inning. Youngstown State (4/9): Hit a walk-off sacrifice fly to cap a three-run ninth inning ... Went 2-for-5 with three RBIs and two runs scored. at Illinois (4/20-21): Hit a three-run home run and drove in four total after a bases loaded walk (4/20) ... Doubled and scored to open the series finale.

R: H: RBI: 2B: 3B: HR:	.5	oungs at I UMass at	. at Pi town Ilinois . at Pi Lowe Illinoi	tt, 3/ St, 4, s., 4/2 tt, 3/ ell, 3/ s, 4/2	12 /9 20 12 16 20	R: H: . RB 2B: 3B: HR SB	3 I: 4 I:1 I:1 I:1	. 2x;	3x; last Yo	oung at at JMas:	at stow : Illin at s Lov : Illin	Pitt vn S ois, Pitt well ois,	t, 3/ St, 4/2 t, 3/ l, 3/	/12, 1/9, 20, /12, /16, 20,	/19 /19 /19 /19 /19 /19
Date Mar 01 Mar 01 Mar 10 Mar 10 Mar 12 Mar 12 Mar 12 Mar 14 Mar 24 Mar 24 Apr 05 Apr 10 Apr 10 Apr 11 Apr 13 Apr 14 Apr 14 Apr 14 Apr 15 Apr	Cronnerl vs Duke vs Du	Pos 1b ph year and the second of the second of the second of the second of the second of the second of the second	AB R 1 0 0 0 1 1 2 3 3 2 2 3 3 1 5 0 0 4 4 1 1 0 0 5 2 2 4 0 1 1 0 0 1 1 0 0 1 5 1 1 5 4 1 3	H RB 0 0 0 0 0 0 0 0 0 0 0 0 0 0 0 0 0 0	2B 0 0 0 1 1 0 0 0 0 0 0 0 0 0 0 0 0 0 0	38 HR 0 0 0 0 0 0 0 0 0 0 0 0 0 0 0 0 0 0		SB CS 0 0 0 0 0 0 0 0 0 0 0 0 0 0 0 0 0 0	HBP SAC 0 0 0 0 0 0 0 0 0 0 0 0 0 0 0 0 0 0 0	0 0 0 0 0 0 0 0 0 0 0 0 0 0 0 0 0 0 0 0	P	PO 0 0 0 0 0 0 0 0 0 0 0 0 0 0 0 0 0 0 0	A O O O O O O O O O O O O O O O O O O O	E0000000000000000000000000000000000000	Avg .000 .000 .000 .250 .429 .440 .385 .278 .227 .240 .231 .200 .194 .182 .176 .205 .182 .178 .178 .178 .178 .184 .185

On base pct. .299 • Slugging pct. .315

								C	٩R	Е	₽R												
'ear	avg	gp-gs	ab	г	h	2b	3b	hr	rbi	tb	slg%	bb	hbp	SO	gdp	ob%	sf	sh	sb-att	ро	а	е	fld%
019 OTAL		22-13 22-13																		2			

CAREER BESTS



vs. No. 21 Duke (3/1): Made season debut.


_	11110	
	SEASON BESTS	CAREER BESTS
	AB:12x; last at Pitt 3/12	AB: 4(6x; last Minnesota, 4/6/18)
	R:	R: 4 (Xavier, 5/11/18)
	H:	H:3(Xavier, 5/11/18)
	RBI:	RBI:2(2x: last Xavier, 5/11/18)
	2B:	2B:1 (at Elon, 2/18/18)
	3B:	3B:
	HR:	HR:
	SB·	SB:2(Northwestern, 4/29/18)
	02.	
	2019 9	SEASON
	Date Opponent Pos AB R H RBI 2B Mar 01 vs Duke 2b 1 0 0 0 0	3B HR BB SB CS HBP SAC SF GDP K PO A E AVG
	Mar 12 at Pittsburgh ph 1 0 0 0 0 Totals 0s 2 0 0 0 0	0 0 0 0 0 0 0 0 0 0 0 0 0 0 0 0 0 0 0 0
	Totals Ugs 2 0 0 0 0	0 0 0 0 0 0 0 0 1 0 0 0 .000

On base pct. .000 • Slugging pct. .000

SEASON BESTS

								C	٩R	13:	ER												
Year	100 019 gp gs 00 1 11 20 00 111 101 10 3000 00 110p 30 gpp 0010 31 31 30 01 ps 0 0 0 110															fld%							
2018	.203	27-20	69	13	14	2	0	0	8	16	.232	6	5	29	0	.305	2	0	3-4	30	40	8	.897
2019	.000	2-0	2	0	0	0	0	0	0	0	.000	0	0	- 1	0	.000	0	0	0-0	0	0	0	.000
TOTAL	.197	29-20	71	13	14	2	0	0	8	16	.225	6	5	30	0	.298	2	0	3-4	30	40	8	.897

CAREER BESTS



CAREER VS. MARYLAND
G-GS AVG AB R H 2B 3B HR RBI BB K SB-A
Has not appeared

SEASON NOTES

vs. Monmouth (2/15-17): Went 5-12 (.416) for the weekend and 4-for-8 with three RBis and two runs in the final two games. vs. No. 21 Duke (3/1-3): Went 4-for-8 in final two games of the series, scoring twice and driving in a run in an 8-7 win in the second game and doubling, tripling and driving in a run in the second game ... Started streak of four games with a hit and RBI. at UCF (3/8-10): Went 3-for-5 with a run, RBI and stolen base in series opener ... Drove in a run in the second game. at Pitt (3/12): Walked and scored. UMass Lowell (3/15-17): Went 3-for-8 with a double and run scored in the first two games. Minnesota (3/24, G2): Went 2-for-3 with two runs scored and a walk. at Purdue (3/29, 31): Went 3-for-8 with an RBI. St. Bonaventure (4/3): Went 2-for-5 with two runs scored. Youngstown State (4/9): Hit a bases clearing triple during a 10-run second inning ... Went 2-for-6 with four RBIs and a run scored. Nebraska (4/12): Went 2-for-4 with an RBI in the series opener.

2B:1 3B:1 HR:	Y 2x; last 2x, last Y 3x; last	UMas: oungs	s Lo tow	wel n S	I, 3/´ t., 4/ 	16 ′9 	2B 3B HR	:	1 1.2> 1	 K, VS	st Yo 7x; I s. Yo ast U	ast ung	vs. sto)	UM wn Xav	1W, St. ier,	, 3/ ., 4 , 5/	/16, ./9, /10,	/19 /19 /18
					201	9 S	EAS	ON										
Feb 16 vs MMFeb 17 vs Feb 124 vs Feb	inmouth inmouth inmouth inmouth inmouth inmouth infield: 1 infield: 2 infield: 2 infield: 4 infield: 4 infield: 4 infield: 4 infield: 5 infield	Pos 'dh 'dh 'dh '1b '1b '1b '1b '1b '1b '1b '1b	AB4444544435455435324333442554334644444333449	R02000000011100000200010000000000000000	H RBIG RBIG RBIG RBIG RBIG RBIG RBIG RBIG	000000100000000000000000000000000000000	38 HIGH	000000000000000000000000000000000000000	SB 0000011000110000000000000000000000000	000000000001100000000000000000000000000	R SAC 0 0 0 0 0 0 0 0 0 0 0 0 0 0 0 0 0 0 0	SF C O O O O O O O O O O O O O O O O O O	00000000000000000000000000000000000000	2111021112201111000221001022220220010	PO 0 0 0 1 2 6 8 1 8 4 3 7 6 7 7 7 0 6 7 9 6 9 10 6 9 7 7 2 8 6 6 5 5 9 3 11 5 12	A000001002011112100001011000000000110000011	000210000000000000000000000000000000000	255 288 255 288 255 288 255 288 255 288 277 278 277 288 277 278 277 278 277 278 277 278 277 278 277 278 277 278 278

On base pct. .305 • Slugging pct. .295

								C	ΑR	Ħ	ΞR												
Year	avq	qp-qs	ab	г	h	2b	3b	hr	rbi	tb	slg%	bb	hbp	SO	qdp	ob%	sf	sh	sb-att	ро	а	е	fld%
2018	.283	35-30	113	16	32	6	0	- 1	23	41	.363	16	2	35	2	.379	1	1	1-1	60	5	4	.942
2019	.252	36-36	139	13	35	2	2	0	16	41	.295	8	3	36	4	.305	1	1	3-4	212	14	3	.987
TOTAL	.266	71-66	252	29	67	8	2	- 1	39	82	.325	24	5	71	6	.339	2	2	4-5	272	19	7	.977



CAREER VS. MARYLAND G-GS **AVG** AB H 2B 3B HR RBI BB Has not appeared

SEASON NOTES

vs. No. 21 Duke (3/3): Drew first start of the season and went a career-high 3-for-4. at UCF (3/8-10): Doubled, walked and scored in the series opener ... Singled, drew a bases-loaded walk in a full count and scored as part of a seven-run seventh inning in the series finale. Minnesota (3/24): Went 3-for-7 in a doubleheader ... hit a tworun double in the finale. **Bucknell (4/2):** Went 3-for-4 with an RBI and run scored. Lafayette (4/25): Hit first career triple and scored a crucial run in a 3-2 win.

SEASON BESTS	CAREER BESTS
AB:5	AB:5
R:2 at Indiana, 4/6	R:2 at Indiana, 4/6/19
H:32x; last St. Bonaventure, 4/3	H:3.2x; last St. Bonaventure, 4/3/19
RBI:2 Minnesota, 3/24	RBI:2 Minnesota, 3/24/19
2B:12x; last Minnesota, 3/24	2B:12x; last Minnesota, 3/24/19
3B:1 Lafayette, 4/24	3B:1Lafayette, 4/24/19
HR:	HR:
SB:1 Duke. 3/3	SB:1vs. #21 Duke, 3/3/19
2019 SI	FASON

					~	,13	2		\mathbf{c}	21											
Date	Opponent	Pos	AB	R	Н	RBI	2B	3B	HR	BB	SB	CS		SAC		GDP	K	PO	A	Е	Avq
Mar 01	vs Duke	ph/of	1	0	0	0	0	0	0	0	0	0	0	0	0	0	0	0	0	0	.000
Mar 03	vs Duke	*of	4	0	3	0	0	0	0	0	- 1	0	0	0	0	0	1	2	0	0	.600
Mar 08	at UCF	*dh	3	- 1	- 1	0	1	0	0	- 1	0	0	0	0	0	0	- 1	0	0	0	.500
Mar 09	at UCF	*of	4	0	0	0	0	0	0	0	0	0	0	0	0	0	3	- 1	0	0	.333
Mar 10	at UCF	*dh	3	- 1	- 1	1	0	0	0	- 1	0	0	0	0	0	0	0	0	0	0	.333
Mar 15	UMASS LOWELL	*of	3	0	0	0	0	0	0	0	0	0	0	0	0	0	0	0	0	0	.278
Mar 16	UMASS LOWELL	ph/of	- 1	0	1	0	0	0	0	0	0	0	0	0	0	0	0	0	0	0	.316
Mar 24	MINNESOTA-1	*of	4	0	2	0	0	0	0	0	0	- 1	0	0	0	0	1	- 1	0	0	.348
Mar 24	MINNESOTA-2	*of	3	0	- 1	2	1	Ō	Ō	1	0	0	0	0	0	Ō	1	Ō	Ō	0	.346
Mar 26	BINGHAMTON	*of	4	0	- 1	0	Ō	0	0	0	0	0	0	0	0	0	Ō	0	0	0	.333
Mar 29	at Purdue	*of	3	0	0	0	Ō	Ō	Ō	0	0	0	0	0	0	0	Ō	1	Ō	0	.303
Mar 31	at Purdue	*of	4	0	2	0	Ō	0	0	0	0	- 1	0	0	0	- 1	- 1	3	0	0	.324
Apr 02	BUCKNELL	*of	4	- 1	3	1	Ō	Ō	Ō	0	1	- 1	1	0	0	Ō	- 1	2	Ō	1	.366
Apr 03	ST. BONAVENTURE	*of	4	1	- 1	0	0	0	0	Ō	0	0	0	0	0	0	- 1	2	0	0	.356
Apr 05	at Indiana	*of	3	2	- 1	Ü	Ũ	Ü	Ũ	- 1	Ü	Ų	Ü	Ũ	Ũ	Ü	1	2	0	0	.354
Apr 06	at Indiana-1	*of	3	1	1	Ü	Ü	Ü	Ũ	1	Ü	1	Ü	Ü	Ü	Ü	Ü	3	Ü	0	.353
Apr 06	at Indiana-2	*of	4	Ų	Ų	Ü	Ũ	Ü	Ũ	Ũ	Ü	Ũ	Ü	Ũ	Ũ	Ü	3	4	0	Ų	.327
Apr 09	YOUNGSTOWN STAT	*of	5	1	1	Ü	Ü	Ü	Ũ	Ü	Ü	Ü	Ü	0	Ü	Ü	2	2	Ü	1	.317
Apr 10	PITTSBURGH	*of	4	Ũ	Ũ	Ü	Ũ	Ü	Ũ	Ũ	Ü	Ũ	Ü	Ũ	Ũ	Ü	3	1	0	0	.297
Apr 12	NEBRASKA	*of	3	Ü	Ü	Ŏ	Ŭ	Ŭ.	0	Ü	0	Ü	0	Ü	0	Ŏ	-]	Ų	Ŏ	Ü	.284
Apr 13	NEBRASKA-1	*of	3	Ŭ	Ŭ	Ŭ	Ŏ	Ŭ	Ŏ	Ŭ	Ŏ	Ŭ	Ŏ	Ŭ	Ŭ	Ŭ	-]	1	Ŏ	Ŏ	.271
Apr 13	NEBRASKA-2	*of	2	Ŭ	Ŭ	Ŭ	Ň	Ŭ	0	Ŭ	Ŭ	Ŭ	Ŭ	0	Ň	ŭ	1	Ü	0	0	.264
Apr 19	at Illinois at Illinois	of *of	Ų	Ň	Ų	Ņ	Ņ	Ň	Ų	Ň	Ņ	Ų	Ņ	Ö	Ų	Ņ	Ų	Ď	Ņ.	Ņ	.264
Apr 20 Apr 21	at Illinois	*of	4	Ų	- 1	Ų.	Ų	Ų	Ų	Ų	Ü	U	Ü	U	Ų	Ņ.	- 1	2	Ņ.	ŭ	.262
Apr 24	LAFAYETTE	*of	4	Ų	- 1	V		Ų	Ų	Ų	Ų	0	Ų	U	Ų	V	- 1	Ų	V	Ŭ	.265
Totals	LAFATETTE	2200	83	9	22	4	2	+	0	5	2	4	1	0	0	- 1	25	33	V	2	.265
roidis		23gs	03	9	22	4	3	- 1	U	э	2	4	- 1	U	U	- 1	20	JJ	U	2	.200

On base pct. .315 • Slugging pct. .325

								C	ΑF	Œ	ER												
Year	avg	gp-gs	ab	г	h	2b	3b	hr	rbi	tb	slg%	bb	hbp	SO	gdp	ob%	sf	sh	sb-att	ро	а	е	fld%
2018	.100	7-3	10	1	1	0	0	0	0	- 1	.100	0	0	4	0	.100	0	0	0-0	7	0	0	1.000
2019	.265	26-23	83	9	22	3	1	0	4	27	.325	5	1	25	1	.315	0	0	2-6	33	0	2	.943
TOTAL	.247	33-26	93	10	23	3	1	0	4	28	.301	5	1	29	1	.293	0	0	2-6	40	0	2	.952



CAREER VS. MARYLAND AB H 2B 3B HR RBI BB K SB-A G-GS AVG Has not appeared

SEASON NOTES
vs. Monmouth (2/15-17): Went 4-8 (.500) with three walks, a double and an RBI in Penn State debut and series sweep. vs. Fairfield (2/24): Hit a walk-off home run in the series opener in the bottom of the 11th, finishing the game 2-for-4. vs. No. 21 Duke (3/3): First hit since the walk-off homer was a lead-off home run. at UCF (3/8-10): Went 4-for-13 for the weekend with hits in all three games ... Doubled, drove in a run, scored and was hit by a pitch twice in series opener ... Went 2-for-4 with two doubles, two runs, a walk and stolen base in second game ... Hit a grand slam in the seventh inning to put the game out of reach. at Pitt (3/12): Hit an RBI-double. UMass Lowell (3/15): Reached base three times and scored once. Minnesota (3/23-24): Drove in a run each in the series opener and finale ... Walked and scored twice in the second game. at Purdue (3/29, 31): Went 5-for-8 over the weekend series ... Doubled in both games. St. Bonaventure (4/3): Drove in two on a groundrule double. at Indiana (4/6): Hit a solo home run. Nebraska (4/12-13): Went 3-for-8 in the first two games of the series with an RBI in each game. at Illinois (4/19-21): Tallied an RBI and scored a run in the series. Lafayette (4/24): Reached base twice and stole a career high two bases.

		SEASON BESTS
AB:	6	2x; last at Pitt, 3/12
R:	2	4x; last Youngstown St., 4/9
H:	3	at Purdue, 3/31
RBI:.	4	at UCF, 3/10
2B:	2	at UCF, 3/9
3B:	1	at Purdue, 3/29
HR:	1	4x; last at Indiana, 4/6
		Lafavette 4/24

	CAREER	BE212
AB	62x; l	last at Pitt, 3/12/19
R:	24x; last vs Your	ngstown St., 4/9/19
H:.	3	at Purdue, 3/31/19
RB	: 4	at UCF, 3/10/19
2B:	2	at UCF, 3/9/19
3B:	1	at Purdue, 3/29/19
HR	14x; last	at Indiana, 4/6/19
SB	2L	afavette, 4/24/19

					2	O18	<i>y</i> S	E	45	OI	١.										
Date	Opponent	Pos	AB	R	Н	RBI	2B	3B	HR	BB	SB	CS		SAC		GDP	K	PO	Α	Е	Avg
Feb 15	vs Monmouth	*2b	2	0	1	0	0	0	0	1	1	0	0	0	0	0	0	2	2	1	.500
Feb 16	vs Monmouth	*2b	2	0	1	1	0	0	0	2	0	0	0	0	0	0	0	1	0	0	.500 .500 .500 .462 .400
Feb 17	vs Monmouth	*2b	4	- 1	2	0	- 1	0	0	0	0	- 1	0	0	0	0	- 1	3	- 1	0	.500
Feb 24	vs Fairfield-1	*2b	4	- 1	2	1	0	0	1	1	0	0	0	0	0	0	0	1	3	0	.500
Feb 24 Feb 25	vs Fairfield-2	*2b *2b	1	0	Ō	0	0	0	0	0	0	0	0	0	0	0	- 1	3	Q	0	.462
Feb 25	vs Fairfield	*2b	2	0	Ō	0	0	0	0	0	0	0	0	- 1	0	0	1	1	4	0	.400
Mar 01	vs Duke	*2b	2	0	0	0	0	0	0	0	0	0	0	0	0	0	2	2	0	0	.353
Mar 02	vs Duke	*2b	5	0	0	0	0	0	0	0	0	0	0	0	0	0	4	- 1	4	0	.273
Mar 03	vs Duke	*2b	4	- 1	_ 1	- 1	0	0	1	0	0	0	0	0	0	0	2	4	0	1	.269
Mar 08	at UCF	*2b	3	- 1	- 1	1	1	0	0	0	0	0	2	0	0	0	- 1	- 1	0	0	.276
Mar 09	at UCF	*2b	4	2	2	0	2	0	0	1	- 1	0	0	0	0	0	0	- 1	2	1	.303
Mar 10	at UCF	*2b	6	- 1	- 1	4	Ó	0	1	0	1	0	0	0	0	0	1	4	4	0	.282
Mar 12	at Pittsburgh UMASS LOWELL UMASS LOWELL	*2b	6	Ų	- 1	1	1	Ü	Ü	0	Ũ	Ų	Ų	0	0	Ü	2	- 2	4	0	.267
Mar 15	UMASS LOWELL	*2b	2	- 1	- 1	Ü	0	Ü	0	1	0	- 1	1	0	0	Ü	0	- 1	1	0	.277
Mar 16	UMASS LOWELL	*2b	5	0	1	Ü	0	Ü	Ü	0	Ũ	Ü	Ü	0	0	Ų	1	1	2	2	.269
Mar 17	UMASS LOWELL	*2b	5	0	0	Ų	0	Ü	0	0	0	0	Ü	0	0	1	- 2	2	3	0	.246
Mar 23	MINNESOTA	*2b	4	0	1	1	0	Ü	Ü	0	Ų	0	Ü	0	0	Ü	1	Ü	- 2	2	.246
Mar 24	MINNESOTA-1	*2b	3	2	0	Ų	Ü	Ü	Ü	2	1	Ü	Ü	0	0	Ü	0	2	4	2	.234
Mar 24 Mar 29	MINNESOTA-2	*dh	3	Ŏ	0	1	Ų	Ų	Ŏ	Ų	Ŏ	Ŏ	Ŏ	Õ	1	Ŏ	Ŏ	Ŏ	Ŏ	0	.224
Mar 29 Mar 31	at Purdue	*of	3	Ų	3	Ŭ.	-]	1	0	1	0	0	0	0	0	Ŭ	0	Ų	0	0	.243
Mar 31	at Purdue BUCKNELL	*of	5	2	3	Ų	1	Ü	0	0	Ų	Ü	Ų	0	Ų	Ų	1	- 1	Ü	0	.267
Apr U2	ST. BONAVENTURE	*of	1	2	Ų	1	Ų	Ü	Ų	2	1	Ü	1	0	0	Ų	Ų	1	Ü	0	.263
Apr US		*of	2	Ų	- 1	4	- 1	Ų	0		ő	Ų	Ŭ		0	0	- 1	2	0		.259
Apr 02 Apr 03 Apr 05 Apr 06	at Indiana at Indiana-1	*of *of	4	Ų	- 1	,	1	U	U	0	U	0	Ų	0	0	U	- 1	2	Ų	0	.267 .263 .259 .259
Apr 06	at Indiana-1 at Indiana-2	*of	3	Ų	- 1	4	Ų	Ų	Ų	0	ő	0		0	0	Ų	- 1	3	0	Ö	.201
Apr 06 Apr 09	YOUNGSTOWN STAT	*of	4	2	- 1	,	Ų	U	1	2	U	0	Ų	0	0	U	- 1		Ų	0	.261
Apr 09	PITTSBURGH	*of	2	0	0	V	Ų	Ų	0	0	ő	0		0	0	0	- 1	2	0	Ų	.203
Apr 10 Apr 12	NEBRASKA	*dh	3	Ų	Ų	4	Ų	U	U	0	U	U	V	0	0	U	4	2	0	ó	.255
Apr 12	NEBRASKA-1	*dh	4	Ų	1	- 1	Ų	Ų	0		ő	Ų	Ŭ		0	Ų	Ų	Ų	0		.200
Apr 13 Apr 19	at Illinois	*dh	4	Ų	2	,	Ų	U	U	0	U	0	Ų	0	Ü	U	Ų	Ų	Ų	0	.264
Apr 19 Apr 20	at Illinois at Illinois	*of	2	Ų	Ų	V	Ų	Ų	0	0	Ų	Ų		0	0	Ų	- 1	Ų	U	0	.257
Apr 20 Apr 21	at Illinois at Illinois	*of	3	4	- 1	1	ď	ň	ŏ	ň	N.	N.	Ň	ő	ň	N.		3	Ų	ŏ	.259
Apr 24	LAFAYETTE	*of	2	1	0		0	ň	ő	1	2	0	1	0	0	ő	ű	3	0	0	254
Totals	LAIAILIIE	34as	118	18	30	19	9	1	4	14	- 4	- 5	8	- 1	- 5	- 1	29	51	36	10	.254

On base pct. .366 • Slugging pct. .449

								C	ΑR	Ħ	R												
/ear	avg	gp-gs	ab	г	h	2b	3b	hr	rbi	tb	slg%	bb	hbp	SO	gdp	ob%	sf	sh	sb-att	po	а	е	fld%
019 TOTAL		34-34 34-34																					



			CARE	ER \	/S. M	IARY	LAN	D			
G-GS	AVG	AB	R	Н	2B	3B	HR	RBI	BB	K	SB-A
6-6	.091	22	0	2	0	0	0	0	0	4	0-0

SEASON NOTES

vs. Monmouth (2/15-17): Went 2-for-4 with a double and two RBIs in second game of the series and singled and drove in a run in the finale. vs. Fairfield (2/24): Went 2-for-4 with three RBIs in the second game of a doubleheader. vs. No. 21 Duke (3/3): First hit since the walk-off homer was a lead-off home run. at UCF (3/8-10): Drove in a run each in the final two games of the series ... Doubled in the second game ... Was hit by a pitch in a full count with the bases loaded in the finale, contributing to a seven-run seventh inning. UMass Lowell (3/16): Hit an RBI-single, stole second and scored. Minnesota (3/24, G1): Hit an RBI-single. Binghamton (3/26): Went 2-for-4 with two runs scored. at Indiana (4/5): Went 2-for-3 with a solo home run and walk. Youngstown State (4/9): Reached base three times and scored all three times, including in the ninth inning, in a 16-15 walk-off win. at Illinois (4/19-20): Tallied an RBI in back-to-back games.

SEASON BESTS	CAREER BESTS
AB:52x; last at Illinois, 4/19	AB: 6 5x; last at Michigan, 4/21/18
R:3	R:3.3x; last Youngstown St., 4/9/19
H:24x, last Nebraska, 4/13	H: 4
RBI:3vs. Fairfield, 2/24	RBI:32x; last vs. Fairfield, 2/24/19
2B:14x; last Lafayette, 4/24	2B:2vs. Lafayette, 4/25/18
3B:	3B:1
HR:1	HR:14x; last at Indiana 5/12/17
SB:13x; last UMass Lowell 3/16	SB:1.20x; last UMass Lowell, 3/16/19

					20	019	S	E٨	S	ИC											
Date	Opponent	Pos	AB 3	R	Н	RBI	2B	3B	HR	BB	SB	CS		SAC	SF	GDP	K	PO	A	E 1	Avg
Feb 15 Feb 16	vs Monmouth vs Monmouth	*ss *ss	3	0	0	0	0	0	0	0	0	0	0	0	0	0	- 1	0	3	0	.000
Feb 16	vs Monmouth	*SS	4	Ų	4	4	0	0	0	Ü	0	0	0	Ů	0	0	2	- 1	0	0	.273
Feb 24	vs Monmouth vs Fairfield-1	*SS	4	Ų	0	Ó	Ų	0	0	Ų	0	0	0	Ų	0	0	4	- 1	2	0	.213
Feb 24	vs Fairfield-1	*SS	3	1	2	3	Ü	0	0	1	Ų	Ų	0	1	0	0	2	- 1	4	ų.	.214
Feb 25	vs Fairfield	*SS	3	Ó	4	0	Ň	ŏ	ő	ň	0	Ų	ŏ	ň	ŏ	ő	1	2	- 1	Ó	.278 .286
Mar 01	vs Duke	*SS	2	ő	ó	ő	0	Õ	ő	ň	0	ó	ŏ	ň	ŏ	ň	ó	2	- 1	ő	.261
Mar 02	vs Duke	*SS	3	0	Õ	0	0	0	0	1	0	0	ő	0	ő	0	ő	3	- 1	0	.231
Mar 03	vs Duke	*SS	2	ő	Ŏ	0	0	Õ	0	- 1	1	0	ŏ	0	ŏ	1	1	3	ó	0	.214
Mar 08	at UCF	*SS	5	Ö	Õ	0	0	ŏ	Ö	Ó	0	ő	ő	0	Ö	Ó	3	3	2	0	.182
Mar 09	at UCF	*SS	3	V	1	1	1	Õ	0	ő	0	0	ŏ	ő	ŏ	0	2	4	0	1	.189
Mar 10	at UCF	*SS	4	1	- 1	- 1	0	ŏ	Ö	0	0	ő	1	0	Ö	Ö	0	2	2	ó	.195
Mar 12	at Pittsburgh	*SS	2	- 1	ó	ó	0	Õ	0	3	0	0	ó	0	ŏ	0	1	3	2	0	.186
Mar 15	UMASS LÖWELL	*SS	2	ó	Õ	0	Õ	Õ	ő	ő	ő	1	1	Õ	ő	Õ	- 1	1	2	ő	.178
Mar 16	UMASS LOWELL	*88	7	1	1	1	ň	Õ	0	0	1		ó	0	ŏ	0	- 1	3	1	2	.184
Mar 17	UMASS LOWELL	*SS	3	Ó	Ó	Ó	Õ	ŏ	ő	1	Ó	ő	ŏ	Õ	ŏ	Ö	2	2	3	ő	.173
Mar 23	MINNESOTA	*SS	3	ŏ	ň	ñ	ñ	Õ	Õ	'n	ň	Õ	ŏ	ñ	ŏ	ŏ	3	ń	1	ň	.164
Mar 24	MINNESOTA-1	*SS	3	ŏ	1	1	ñ	Õ	ő	1	ő	Õ	ŏ	ñ	ő	Õ	ő	Õ	- 1	ő	.172
Mar 24	MINNESOTA-2	*SS	3	ŏ	ó	ó	ñ	Õ	ñ	ó	ň	ñ	ŏ	ñ	ŏ	ň	1	1	- 1	ň	.164
Mar 26	BINGHAMTON	*SS	1	2	2	0	ñ	Õ	ő	ñ	ő	Õ	ŏ	ñ	ő	Õ	ó	2	3	ő	.185
Mar 29	at Purdue	*SS	3	ő	ñ	ő	Õ	Õ	Õ	ñ	ő	Õ	ŏ	ñ	ŏ	ŏ	1	2	3	ő	.176
Mar 31	at Purdue	*SS	1	ŏ	Õ	0	Õ	ŏ	ő	ň	ő	Õ	ŏ	Õ	ŏ	Õ	2	2	2	ő	.167
Apr 02	BUCKNELL	*SS	2	2	1	ñ	Õ	ŏ	ñ	1	ň	Õ	ŏ	1	ŏ	ŏ	ń	ő	2	1	.176
Apr 02 Apr 05	at Indiana	*SS	3	1	2	1	Õ	ŏ	1	- 1	ő	ő	ŏ	Ó	ŏ	Õ	1	2	ő	Ó	.195
Apr 06	at Indiana-1	*SS	3	- 1	1	ó	Õ	Õ	ó	- 1	ő	Õ	ŏ	ŏ	ŏ	1	'n	5	2	ő	.200
Apr 06	at Indiana-2	*SS	2	Ó	'n	0	Õ	ŏ	ő	- 1	ő	ő	ň	Õ	ŏ	Ó	2	1	1	ő	.195
Apr 06 Apr 09	YOUNGSTOWN STAT	*SS	3	3	1	ŏ	ň	ŏ	ŏ	- i	ň	ň	1	ň	ŏ	ŏ	1	- 1	3	2	.200
Apr 12	NEBRASKA	*SS	3	ŏ	- 1	Õ	Õ	Õ	ő	Ó	Õ	Õ	Ó	ő	ő	Õ	Ó	- 1	2	ō	.205
Apr 13	NEBRASKA-1	*SS	Ã	1	2	ñ	ñ	1	ñ	ň	ň	ñ	ŏ	ñ	ŏ	ŏ	ŏ	'n	1	1	.217
Apr 13	NEBRASKA-2	*SS	2	- 1	ō	Õ	Õ	Ó	ő	1	Õ	ŏ	ŏ	ň	ő	ŏ	ő	Õ	Ó	Ó	.213
Apr 19	at Illinois	*SS	- 5	ó	ñ	1	ň	Õ	Õ	ó	ň	Õ	ŏ	ň	ŏ	ŏ	4	ñ	4	ő	.202
Apr 20	at Illinois	*SS	2	ŏ	Õ	- 1	ñ	Õ	ő	ñ	ŏ	Õ	ŏ	ñ	1	Õ	Õ	1	2	ő	.198
Apr 21	at Illinois	*SS	3	ň	ň	ó	ň	ň	ñ	1	1	ñ	ň	ñ	ó	ň	1	2	2	ň	.192
Apr 24	LAFAYETTE	*SS	3	ŏ	1	ő	1	ŏ	ň	ó	ó	ŏ	ŏ	ň	ŏ	ň	Ó	5	3	ŏ	.196
Totals		34gs	107	16	21	13	3	Ť	Ť	15	4	- 5	3	- 5	Ť	- 5	35	49	56	9	.196
. 0.010		0.90					5				7	-	٠	-		-	-		50	,	

On base pct. .310 • Slugging pct. .271

								C	AF	ŒΙ	ER												
Year	avg	gp-gs	ab	r	h	2b	3b	hr	rbi	tb	slg%	bb	hbp	SO	gdp	ob%	sf	sh	sb-att	po	а	е	fld%
2016	.213	53-52	202	24	43	4	2	0	11	51	.252	11	2	39	0	.257	3	8	6-8	74	144	18	.924
2017	.255	49-49	196	29	50	9	3	4	19	77	.393	15	2	34	4	.315	0	1	7-11	91	127	10	.956
2018	.189	42-37	122	17	23	6	- 1	0	8	31	.254	21	- 1	26	0	.308	2	2	4-6	66	80	5	.967
2019	.196	34-34	107	16	21	3	1	1	13	29	.271	15	3	35	2	.310	1	2	4-6	49	56	9	.921
TOTAL	.219	178-172	627	86	137	22	7	5	51	188	.300	62	8	134	6	.294	6	13	21-31	280	407	42	.942



			CARE	ER ۱	/S. M	IARY	LAN	D			
G-GS	AVG	AB	R	Н	2B	3B	HR	RBI	BB	K	SB-A
3-3	.273	11	0	3	1	0	0	0	0	3	0-0

vs. Monmouth (2/15-17): Went 3-for-8 with a double, RBI and two runs scored in final two games of the weekend. vs. Fairfield (2/24-25): Opened series going 2-for-5 for second-straight two-hit game ... Scored run in each of the two remaining games. vs. No. 21 Duke (3/2): Doubled, walked and scored in 8-7 win. UMass Lowell (3/16): Came in as a pinch hitter and drove in one run off an infield single. Binghamton (3/26): Drove in two runs and went 3-for-4 with a double. at Illinois (4/19): Tripled and scored.

	SEASON BESTS
AB:5	2x; last vs. Fairfield, 2/24
R:1	7x; last Minnesota, 3/24
H:3	Binghamton, 3/26
RBI:2	Binghamton, 3/26
2B:1	4x; last Binghamton, 3/26
3B:1	at Illinois, 4/19
HR:	
SB· 1	4x: last vs. #21 Duke. 3/3

		CAREER BESTS
AB:	6.	at Michigan, 4/21/18
R:	2.	3x; last vs. NJIT, 3/18/18
H:	3.	3x; last Binghamton, 3/26/19
RBI:	.3.	at Elon, 2/17/18
2B:	1.	13x; last Binghamton, 3/26/19
3B:	1.	2x; last at Illinois, 4/19/19
HR:	1.	4x; last at Rutgers; 3/25/18
SB:	1.	10x, last vs. #21 Duke, 3/3/19

					20)19 S	SEA	150	NC											
Date	Opponent	Pos	AB	R	Н	RBI 2B		HR	BB	SB			SAC		GDP	K	PO	Α	Е	Avç
Feb 15	vs Monmouth	*3b	4	0	0	0 0	0	0	0	0	0	0	0	0	0	2	1	2	0	.000
Feb 16	vs Monmouth	*3b	3	1	1	0 0	0	0	1	- 1	0	0	1	0	0	2	- 1	0	0	.143
Feb 17	vs Monmouth	*3b	5	-1	2	1 1	0	0	0	0	0	0	0	0	0	1	0	2	1	.250
Feb 24	vs Fairfield-1	*3b	5	0	2	0 0	0	0	0	0	0	0	0	0	0	1	- 1	3	1	.294
Feb 24	vs Fairfield-2	*3b	2	1	0	0 0	0	0	2	- 1	0	0	0	0	0	0	0	0	0	.263
Feb 25	vs Fairfield	*3b	4	1	1	0 0	0	0	0	- 1	0	0	0	0	0	1	- 1	1	0	.261
Mar 01	vs Duke	*3b	3	0	0	0 0	0	0	0	0	0	0	0	0	0	0	0	0	1	.23
Mar 02	vs Duke	*3b	3	1	1	0 1	0	0	1	0	0	0	0	0	0	0	0	1	0	.241
Mar 03	vs Duke	*3b	2	0	0	0 0	0	0	- 1	- 1	0	- 1	0	0	0	2	0	3	0	.226
Mar 08	at UCF	*3b *3b	3	1	0	0 0	0	0	2	0	0	0	0	0	0	1	2	0	0	.206
Mar 09	at UCF	*3b	3	0	1	0 1	0	0	1	0	0	0	0	0	0	2	1	2	0	.216
Mar 10	at UCF	*3b	4	0	Ō	0 0	0	0	2	0	Ō	Ō	0	0	0	0	0	2	0	.195
Mar 15	UMASS LOWELL	*dh	3	0	O,	0 0	0	0	Ō	0	Ō	Ō	Ō	0	0	0	0	0	Ō	.182
Mar 16	UMASS LOWELL	ph	1	0	1	1 0	0	0	Ō	0	0	Ō	0	0	0	Ō	0	0	0	.200
Mar 23	MINNESOTA	ph	1	0	Ō	0 0	0	0	Ō	0	Ō	Ō	Ō	0	0	1	0	0	Ō	.196
Mar 24	MINNESOTA-2	*3b	3	- 1	0	0 0	0	0	1	0	0	0	0	0	1	0	0	2	0	.184
Mar 26	BINGHAMTON	*3b	4	0	3	2 1	0	0	Ō	0	1	Ō	Ō	0	0	1	- 1	0	Ō	.226
Mar 29	at Purdue	*3b	3	0	Ō	0 0	0	0	Ō	0	Ō	- 1	0	0	0	3	- 1	2	0	.214
Mar 31	at Purdue	*3b	4	0	Ō	0 0	0	0	Ō	0	Ō	Ō	Ō	0	0	3	3	3	0	.200
Apr 06	at Indiana-1	ph *2b	- 1	0	Ō	0 0	0	0	Ō	0	0	0	0	0	0	1	0	0	0	.197
Apr 10	PITTSBURGH	*2b	4	0	Ō	0 0	0	0	Ō	0	Ō	Ō	0	0	0	2	- 1	2	Ō	.185
Apr 12	NEBRASKA	*3b *2b	3	Ō	Ò	Ŏ Ö	, Ó	Õ	Ŏ	Ŏ	Õ	Ŏ	Ŏ	Ŏ	Ŏ	Ō	- 1	1	Ō	.176
Apr 19	at Illinois	*2b	3	1	1	0 0	1	Ü	Ü	Ũ	0	Ũ	Ũ	Ü	Ü	- 1	- 1	Ų	- 1	.183
Apr 24	LAFAYETTE	*2b	3	U	.0	0 0	0	0	.0	Ų	Ų	0	Ų	0	Ų	_1	_1	_1_	_1_	.176
Totals		21gs	74	8	13	4 4	- 1	0	11	4	1	2	1	0	1	25	16	27	5	.176

On base pct. .299 • Slugging pct. .257

								U,	Αŀ	(E	EK												
Year	a/g	gp-gs	ab	1	h	2b	3b	hr	rbi	tb	slg%	bb	hbp	50	gdp	ob%	sf	sh	sb-att	ро	а	е	fld%
2016	.260	28-23	77	5	20	2	0	0	8	22	.286	6	4	17	0	.345	0	2	1-1	44	51	1	.990
2017	.129	10-8	31	3	4	2	0	0	2	6	.194	4	- 1	10	- 1	.250	0	0	1-1	0	0	0	.000
2018	.234	47-47	171	22	40	5	1	4	22	59	.345	27	3	39	7	.343	3	0	5-6	37	44	9	.900
2019	.176	24-21	74	8	13	4	1	0	4	19	.257	11	2	25	- 1	.299	0	1	4-5	16	27	5	.896
TOTAL	.218	109-99	353	38	77	13	2	4	36	106	.300	48	10	91	9	.326	3	3	11-13	97	122	15	.936



			CARE	ER \	/S. M	IARY	LAN	D			
G-GS	AVG	AB	R	Н	2B	3B	HR	RBI	BB	Κ	SB-A
			-	las n	ot ani	neare	h				

SEASON NOTES

vs. Monmouth (2/15-17): Walked five times and tallied one hit in the final two games, leading to three runs scored. vs. No. 21 Duke (3/2): Hit three home runs and went 4-for-4 with six RBIs ... Became third to tie team record for home runs in a game. at UCF (3/8-10): Went 2-for-5 with two RBIs in win in series opener and went 4-for-6 with a run scored in the finale. at Pitt (3/12): Doubled, walked and drove in the goahead run in the fifth inning off a fielder's choice ... Finished the day 2-for-4 with a walk and stolen base. UMass Lowell (3/15-17): Drove in two runs in the series opener ... Hit a triple in the bottom in the ninth and scored the game-winning run ... Reached base twice and scored in a 3-2 win the series finale. Minnesota (3/23-24): Reached base five times over the weekend, doubling twice and scoring twice. Bucknell (4/2): Drove in three runs on a double and scored. Pittsburgh (4/10): Hit an inside the park home run. Lafayette (4/24): Entered as a late-inning defensive replacement and ended the game with a throw home from shallow right field to nab the potential game-tying run.

SEA	SON BESTS		CAREER BESTS
	at UCF, 3/10		at UCF, 3/10/19
	vs. #21 Duke, 3/2 2x; last at UCF, 3/10		2x: last at UCF. 3/10/19
	vs. #21 Duke, 3/2		vs. #21 Duke, 3/2/19
2B:1	3x, last Minnesota, 3/24	2B:2	Michigan State, 5/4/18
	last UMass Lowell, 3/16		3x; last vs UML, 3/16/19
	vs. #21 Duke, 3/2 5x, last at Indiana, 4/6		vs. #21 Duke, 3/2/19 5x, last at Indiana, 4/6/19

					20	219	S	ΕA	S	Ν٥	ı										
Date	Opponent	Pos	AB	R	Ĥ	RBI	2B	3B	HR	BB	SB	CS		SAÇ	SF	GDP	Ķ	PQ	A	Ē	Avg
Feb 15	vs Monmouth	*of	4	0	0	0	0	0	0	0	0	0	0	0	0	0	- 1	2	0	0	.000
Feb 16	vs Monmouth	*of	3	1	Q	0	0	0	0	2	Q	1	0	0	0	0	1	2	0	0	.000
Feb 17	vs Monmouth	*of	- 2	2	-1	Ų	Ų			3	1	Ŏ					0	4			.1111
Feb 24	vs Fairfield-1	*of	4	0	-]	1	1	0	0	1	0	Ŭ	0	0	0	0	1	4	0	0	.154
Feb 24	vs Fairfield-2	*of/2b	4	0	1	Ŭ	0	1	0	0	Ų	Ŏ	0	0	0	0	2	Ų	1	0	.176
Feb 25	vs Fairfield	*of	3	2	Ŭ	0	0	0	0	0	1	0	1	0	0	0	- 1	4	0	0	.150
Mar 01	vs Duke	*of	- 2	Ŭ	Ų	Ŭ	Ŭ	0	Ŭ	1	Ų	Ŏ	0	Ŭ	Ň	Ŭ	1	1		0	.136
Mar 02	vs Duke	*of	4	3	4	6	0	0	3	0	1	Ŭ	0	0	0	0	0	3	0	0	.269
Mar 03	vs Duke	*of	3	Ŏ	Ŭ					1	Ŭ	Ŏ	0				- 2	Ŭ		0	.241
Mar 08 Mar 09	at UCF at UCF	of of	5	Ų	2	2	0	0	0	Ŏ	Ų	Ų	0	0	0	0	1	ð	0	0	.265
Mar 10	at UCF	*of/of	4	Ų	Ų	0	0	0	0	0	U	Ų	0		Ŭ	0	2	Ų	0	0	.237
Mar 10	at Pittsburgh	*of/of	9	1	4	Ų	4	Ų	Ų	Ų	U	U	0	0	U	U	4	4	Ü	0	.295
Mar 12	UMASS LOWELL	*of	3	Ų	4	2	0	0	0	0	1	Ų	0	0	Ų	0	0	- 1	0	0	.314
Mar 16	UMASS LOWELL UMASS LOWELL	*of	5	1	- 1	2	0	1	Ü	Ü	0	Ü	0	0		ŏ	3	2	Ü	0	.304
Mar 17	UMASS LOWELL	*of	3	- 1	- 1	0	0	0	0	1	0	0	ő	0	0	ő	2	4	1	0	200
Mar 23	MINNESOTA	*of	4		- 1	0	1	0	0	ó	0	0	ŏ	0	ő	ŏ	4	3	ó	0	.300
Mar 24	MINNESOTA-1	*of	2	1	- 1	2	- 1	ŏ	0	1	ő	0	Ö	0	0	Ö	- 1	6	ŏ	ő	.299
Mar 24	MINNESOTA-1	*2h	3	- 1		6		0	0		0	0	ŏ	0	ň	ŏ	- 1	0	3	0	.299
Mar 26	BINGHAMTON	*2b *2b	3	Ó	1	2	ő	ő	ő	1	ő	ň	ŏ	ő	ő	ŏ	- 1	5	4	ő	.290
Mar 29	at Purdue	*2b	3	ň	ń	ñ	ň	ŏ	ň	- 1	ň	ň	ŏ	ň	ň	ň	2	1	ň	ň	.280
Mar 31	at Purdue	*2b	Ă	ň	1	Õ	ň	ŏ	ő	- 1	ň	ň	ŏ	ő	Õ	1	- 1	'n	4	ñ	278
Apr 02	BUCKNELL	*2b	4	1	- 1	3	1	ŏ	ň	- 1	ň	ň	ŏ	ň	ň	ó	- 1	3	3	1	.278
Apr 03	ST. BONAVENTURE	*2b	5	Ó	- 1	ő	Ó	ŏ	ő	Ó	ŏ	ň	ŏ	ő	Õ	ő	- 1	2	ŏ	Ó	.273
Apr 03 Apr 05	at Indiana	*2b	ă	ň	ó	ŏ	ň	ŏ	ŏ	1	ň	ň	ŏ	ŏ	ň	ŏ	2	ō	2	ŏ	261
Apr 06	at Indiana-1	*2b	į.	ň	1	Õ	Õ	Õ	Õ	Ó	ň	ň	Ŏ	Õ	ň	ň	2	2	3	Õ	.260 .260 .250 .250
Apr 06	at Indiana-2	*2b	4	Õ	- 1	ŏ	ŏ	ŏ	Õ	ŏ	1	ŏ	ŏ	Õ	Õ	1	ō	2	1	Õ	260
Apr 06 Apr 09	YOUNGSTOWN STAT	*2b *2b	4	Ĭ	Ó	Ŏ	Ŏ	Ŏ	Ŏ	2	- 1	Ŏ	Ŏ	Ŏ	Ŏ	Ó	2	2	1	Ŏ	.250
Apr 10	PITTSBURGH	*ss	4	- 1	1	1	0	0	- 1	0	0	0	0	0	0	0	2	0	2	0	.250
Apr 12	NEBRASKA	*2b	4	0	0	0	0	0	0	0	0	0	0	0	0	0	2	2	2	0	.241
Apr 13	NEBRASKA-1	*2b	4	0	2	0	0	0	0	0	0	0	0	0	0	0	0	2	4	0	.250
Apr 13	NEBRASKA-2	*2b	3	0	0	0	0	0	0	0	0	0	0	0	0	0	0	0	2	0	.244
Apr 19	at Illinois	*of/2b	3	0	0	0	0	0	0	1	0	0	0	0	0	0	2	- 1	3	0	.238
Apr 20	at Illinois	*2b	4	0	0	0	0	0	0	0	0	0	0	0	0	0	0	3	0	0	.230
Apr 21	at Illinois	*2b	4	0	1	0	0	0	0	0	0	0	0	0	0	0	2	0	2	0	.231
Apr 24 Totals	LAFAYETTE	2b	0	0	0	0	0	0	0	0	0	0	0	0	0	0	0	_1	1_	0	.231
Iotals		35gs	130	16	30	20	5	2	4	21	6	1	1	0	1	2	42	69	40	1	.231

On base pct. .340 • Slugging pct. .392

								U,	٩ĸ	Н.	:K												
Year	avg	gp-gs	ab	Г	h	2b	3b	hr	rbi	tb	slg%	bb	hbp	SO	gdp	ob%	sf	sh	sb-att	po	а	е	fld%
2018	.224	21-12	49	6	11	5	1	0	5	18	.367	3	1	11	1	.283	0	0	0-0	28	17	3	.938
2019	.231	36-35	130	16	30	5	2	4	20	51	.392	21	1	42	2	.340	1	0	6-7	69	40	1	.991
TOTAL	.229	57-47	179	22	41	10	3	4	25	69	.385	24	2	53	3	.325	1	0	6-7	97	57	4	.975



			CARE	ER ۱	/S. M	IARY	LAN	D				
G-GS	AVG	AB	R	Н	2B	3B	HR	RBI	BB	K	SB-A	
			ŀ	las n	ot apı	oeare	d					

SEASON NOTES

vs. Fairfield (2/24): Drove in a run on a sacrifice fly. at UCF (3/10): Hit a pinchhit home run and walked and scored. at Pitt (3/12): Drove in a run on a sacrifice fly. UMass Lowell (3/16): Drove in a run on a triple in the sixth inning and hit into an error in the bottom of the ninth to allow the game-winning run to score. Minnesota (3/24, G2): Drove in a run in the ninth.

	SEAS	ON BE	STS				П					C	AR	व	ĒR	BE	S	TS			
AB:	5	2x: last N	Vebr	ask	۲a -	4/1	2	7	AB:		5		11x;	las	t U	Mas	s L	OW(ell, i	3/16	6/19
R:	2		at	UC	F, :	3/1	0	-	R:		3				2x	; la:	st a	t G	CU,	3/9	9/18
H:	1	4x last N	lebra	ask	а,	4/1	2	- 1	H:		3		2x;	last	No	orth	we	ster	n, 4	1/22	2/17
RBI:.	16	3x; last N	lebra	ask	а,	4/1	3	F	RBI:		3							Xav	ier,	5/1	1/18
																					1/18
	1								3B:.		.1		3x	: las	st U	Ма	ss L	_OW	ell .	3/16	5/19
HR:	1		at	UC.	F. :	3/1	0)/19
					-	- /															5/18
																		-5-		,	-,
					20	219	S	EΑ	SC	N											
Date Feb 15	Opponent vs Monmouth	Pos pr	AB 0	R 1	H 0	RBI 0	2B 0	3B 0	HR 0	BB 0	SB 0	CS 0	HBP S	SAC 0	SF 0	GDP 0	K 0	PO 0	A 0	E 0	Avg .000

Feb 15	vs Monmouth	pr	0	1	0	0	0	0	0	0	U	0	0	0	U	0	0	U	U	U	.000
Feb 24	vs Fairfield-2	of	2	0	0	1	0	0	0	0	0	0	0	0	1	1	1	0	0	0	.000
Mar 01	vs Duke	ph/of	- 1	0	0	0	0	0	0	0	0	0	0	0	0	0	1	0	0	0	.000
Mar 10	at UCF	ph/of	2	2	1	1	0	0	1	1	0	0	0	0	0	0	0	2	0	0	.200
Mar 12	at Pittsburgh	*of	2	0	0	1	0	0	0	0	0	0	0	0	1	0	1	0	0	0	.143
Mar 16	UMASS LÖWELL	*of	5	1	1	1	0	1	0	0	0	0	0	0	0	0	1	0	0	0	.167
Mar 23	MINNESOTA	*dh	2	0	0	0	0	0	0	-1	0	0	0	0	0	0	- 1	0	0	0	.143
Mar 24	MINNESOTA-2	ph	- 1	0	0	1	0	0	0	0	0	0	0	0	0	0	0	0	0	0	.133
Apr 10	PITTSBURGH	of	2	0	1	0	0	0	0	0	0	0	0	0	0	0	- 1	2	0	- 1	.176
Apr 12	NEBRASKA	*of	3	1	1	0	0	0	0	1	1	0	0	0	0	0	0	4	0	0	.200
Apr 13	NEBRASKA-1	*of	5	1	0	1	0	0	0	0	0	0	0	0	0	0	- 1	4	0	0	.160
Apr 13	NEBRASKA-2	*of	2	0	0	0	0	0	0	2	0	0	0	0	0	0	1	3	0	0	.148
Apr 19	at Illinois	*of	4	0	0	0	0	0	0	0	0	0	0	0	0	0	3	1	0	0	.129
Apr 20	at Illinois	ph	1	0	0	0	0	0	0	0	0	0	0	0	0	0	0	0	0	0	.125
Totals		7gs	32	6	4	6	0	1	1	5	-1	0	0	0	2	1	11	16	0	1	.125

On base pct. .231 • Slugging pct. .281

								C	٩R	E	R												
Year	avg	gp-gs	ab	r	h	2b	3b	hr	rbi	tb	slg%	bb	hbp	SO	gdp	ob%	sf	sh	sb-att	po	а	е	fld%
2017	.308	35-34	130	24	40	4	1	2	14	52	.400	11	1	28	0	.366	0	1	10-11	103	3	3	.972
2018	.202	42-29	104	15	21	3	1	1	13	29	.279	18	1	30	0	.325	0	1	7-7	50	0	5	.909
2019	.125	14-7	32	6	4	0	- 1	1	6	9	.281	5	0	11	1	.231	2	0	1-1	16	0	1	.941
TOTAL	.244	91-70	266	45	65	7	3	4	33	90	.338	34	2	69	1	.332	2	2	18-19	169	3	9	.950



Has not appeared

SEASON NOTES Has entered primarily as an outfield defensive replacement.

SEASON BESTS	CAREER BESTS														
AB:1 2x; last UMass Lowell, 3/16	AB: 4St. Bonaventure, 5/14/18														
R:	R:1														
H:	H:														
RBI:Xavier, 5/11/18															
2B:1															
3B:	3B:1 at Elon, 2/18/18														
HR:	HR:														
SB:	SB:1														
2019 S	EASON														

					~`	7110	_			21											
Date	Opponent	Pos	AB	R	Н	RBI	2B	3B	HR	BB	SB	CS	HBP	SAC	SF	GDP	K	PO	Α	Е	Avo
Feb 16	vs Monmouth	of	0	0	0	0	0	0	0	0	0	0	0	0	0	0	0	1	0	0	.000
Feb 24	vs Fairfield-2	of	0	0	0	0	0	0	0	0	0	0	0	0	0	0	0	0	0	0	.000
Feb 25	vs Fairfield	of	0	0	0	0	0	0	0	0	0	0	0	0	0	0	0	- 1	0	0	.000
Mar 01	vs Duke	of	1	0	0	0	0	0	0	0	0	0	0	0	0	0	0	1	0	0	.000
Mar 10	at UCF	of	0	0	0	0	0	0	0	0	0	0	0	0	0	0	0	0	0	0	.000
Mar 15	UMASS LOWELL	of	0	0	0	0	0	0	0	0	0	0	0	0	0	0	0	0	0	0	.000
Mar 16	ÚMASS LÓWELL	of	1	0	0	0	0	0	0	- 1	0	0	0	0	0	0	- 1	0	0	0	.000
Mar 26	BINGHAMTON	of	0	0	0	0	0	0	0	0	0	0	0	0	0	0	0	0	0	0	.000
Apr 02	BUCKNELL	of	0	0	0	0	0	0	0	0	0	0	0	0	0	0	0	0	0	0	.000
Apr 05	at Indiana	of	0	0	0	0	0	0	0	0	0	0	0	0	0	0	0	1	0	0	.000
Apr 19	at Illinois	of	0	0	0	0	0	0	0	0	0	0	0	0	0	0	0	- 1	0	0	.000
Apr 20	at Illinois	of	0	0	0	0	0	0	0	0	0	0	0	0	0	0	0	0	0	0	.000
Apr 24	LAFAYETTE	of	0	0	0	0	0	0	0	0	0	0	0	0	0	0	0	0	0	0	.000
Totals		0gs	2	0	0	0	0	0	0	1	0	0	0	0	0	0	1	5	0	0	.000

On base pct. .333 • Slugging pct. .000

								C	٩ĸ	EE	:R												
Year	avg	gp-gs	ab	Г	h	2b	3b	hr	rbi	tb	slg%	bb	hbp	SO	qdp	ob%	sf	sh	sb-att	po	а	е	fld%
2018	.132	26-10	38	7	5	1	1	0	4	8	.211	11	7	20	0	.404	1	0	1-1	92	7	1	.990
2019	.000	13-0	2	0	0	0	0	0	0	0	.000	- 1	0	1	0	.333	0	0	0-0	5	0	0	1.000
TOTAL	.125	39-10	40	7	5	1	1	0	4	8	.200	12	7	21	0	.400	1	0	1-1	97	7	1	.990



		(CARE	ER \	/S. M	IARY	LAN	D				
G-GS	AVG	AB	R	Н	2B	3B	HR	RBI	BB	K	SB-A	
			-	las n	ot ani	neare	Н					

SEASON NOTES

vs. Monmouth (2/16): Made Penn State debut as a pinch-hitter. vs. Fairfield (2/24): Made first Penn State start as a catcher. at Pitt (3/12): Hit a double in second inning and scored off a Justin Williams' double two batters later.

UMass Lowell (3/15-17): Doubled twice and scored a run in game two of the series. Minnesota (3/24, G1): Drew a bases-loaded walk.

	CAREER BESTS
AB:5 2x; last UMass Lowell, 3/16	AB:5 2x; last UMass Lowell, 3/16
R:1	R:15x; last Pittsburgh, 4/10/19
H:2 2x; last UMass Lowell, 3/16	H:2 x; last UMass Lowell, 3/16
RBI:1 Minnesota, 3/24	RBI:1 Minnesota, 3/24/19
2B:2UMass Lowell, 3/16	2B:2UMass Lowell, 3/16
3B:	3B:
HR:	
	SB:
2019 9	SEASON

Date	Opponent	Pos	AB	R	Н	RBI	2B	3B	HR	BB	SB	CS	HBP :	SAC	SF (GDP	K	PO	A	Ε	Avg
Feb 16	vs Monmouth	ph/c	0	0	0	0	0	0	0	1	0	0	0	0	0	0	0	2	- 1	0	.000
Feb 24	vs Fairfield-2	*c	3	0	1	0	0	0	0	0	0	0	1	0	0	0	1	13	3	0	.333
Feb 25	vs Fairfield	*c	2	0	0	0	0	0	0	0	0	0	1	0	0	0	1	6	- 1	0	.200
Mar 01	vs Duke	*dh	2	0	0	0	0	0	0	1	0	0	0	0	0	0	1	0	0	0	.143
Mar 02	vs Duke	*c	2	0	- 1	0	0	0	0	2	0	0	0	0	0	0	0	8	- 1	0	.222
Mar 03	vs Duke	*c	2	0	0	0	0	0	0	1	0	0	1	0	0	1	0	10	1	0	.182
Mar 09	at UCF	*c	3	1	1	0	0	0	0	- 1	0	0	0	0	0	0	0	11	0	0	.214
Mar 10	at UCF	C	- 1	0	0	0	0	0	0	0	0	0	- 1	0	0	0	0	1	0	0	.200
Mar 12	at Pittsburgh	*c	5	1	2	0	- 1	0	0	0	0	0	0	0	0	0	1	9	- 1	0	.250
Mar 16	UMASS LÖWELL	*c	5	1	2	0	2	0	0	0	0	0	0	0	0	0	2	14	0	0	.280
Mar 17	ÚMASS LÓWELL	*c	3	0	0	0	0	0	0	0	0	0	1	0	0	0	2	7	4	0	.250
Mar 24	MINNESOTA-1	*c	3	0	0	1	0	0	0	1	0	0	0	0	0	0	0	9	0	1	.226
Mar 26	BINGHAMTON	*c	4	1	1	0	0	0	0	0	0	0	0	0	0	0	1	13	2	0	.229
Mar 29	at Purdue	*dh	3	0	0	0	0	0	0	0	0	0	0	0	0	0	2	0	0	0	.211
Apr 02	BUCKNELL	*c	2	0	1	0	0	0	0	1	0	0	0	0	0	0	0	10	0	1	.225
Apr 06	at Indiana-2	*c	4	0	- 1	0	1	0	0	0	0	0	0	0	0	0	3	11	0	0	.227
Apr 10	PITTSBURGH	*c	2	1	0	0	0	0	0	2	0	0	0	0	0	0	0	12	0	1	.217
Apr 13	NEBRASKA-2	*c	4	0	0	0	0	0	0	0	0	0	0	0	0	0	1	10	2	0	.200
Apr 21	at Illinois	*c	3	0	0	0	0	0	0	0	0	0	0	0	0	0	1	3	0	0	.189
Totals		17gs	53	5	10	1	4	0	0	10	0	0	5	0	0	1	16	149	16	3	.189
		-																			

On base pct. .368 • Slugging pct. .264

								C	٩R	Н	ΞR												
Year	avq	qp-qs	ab	Г	h	2b	3b	hr	rbi	tb	slg%	bb	hbp	SO	qdp	ob%	sf	sh	sb-att	po	а	е	fld%
2019		19-17		5		4													0-0				.982
TOTAL	.189	19-17	53	5	10	4	0	0	1	14	.264	10	5	16	1	.368	0	0	0-0	149	16	3	.982



			CARE	ER \	/S. M	ARY	LAN	D				
G-GS	AVG	AB	R	Н	2B	3B	HR	RBI	BB	K	SB-A	
			ŀ	Has n	ot apı	oeare	d					
			S	EAS	1 NO	NOTE	S					

vs. No. 21 Duke (3/1): Made collegiate debut. St. Bonaventure (4/3): Made first career start and hit an RBI-double and scored.

SEASON BESTS	CAREER BESTS
AB:3 St. Bonaventure, 4/4	AB:3 St. Bonaventure, 4/4/19
R:1	R:1
H:1	H:1 St. Bonaventure, 4/4/19
RBI:1	RBI:1 St. Bonaventure, 4/4/19
2B:1	2B:1
3B:	3B:
HR:	HR:
SB:	SB:
2019 S	EASON

BUCKNELL ST. BONAVENTURE On base pct. .333 • Slugging pct. .400

								C	٩R	E	R												
Year	avg	gp-gs	ab	r	h	2b	3b	hr	rbi	tb	slg%	bb	hbp	SO	gdp	ob%	sf	sh	sb-att	ро	а	е	fld%
2019 TOTAL	.200 .200																		0-0 0-0				



			CARE	ER \	/S. M	IARY	LAN	D			
G-GS	AVG	AB	R	Н	2B	3B	HR	RBI	BB	K	SB-A
2-0	.000	2	0	0	0	0	0	0	0	1	0-0

SEASON NOTES
vs. Fairfield (2/24): Scored game-winning run as a pinch-runner. at UCF (3/10): Pinch-ran and scored.

SEASON BESTS	CAREER BESTS
AB:1vs. #21 Duke, 2/24	AB: 45x; last Pitt, 4/18/17
R:12x; last at UCF, 3/10	R:2vs. Army, 2/20/16
H:	H:2 3x; last Rhode Island, 3/23/16
RBI:	RBI:2vs. New York Tech, 3/11/16
2B:	2B:1 at UC Davis, 3/8/17
3B:	3B:1.2x; last Xavier, 5/11/18
HR:	HR:1vs. New York Tech, 3/11/16
SB:	SB:1 vs. Army, 2/20/16

					2	201	9 :	SE	AS	0	N										
Feb 24 Mar 01 Mar 10 Mar 26	Opponent vs Fairfield-1 vs Duke at UCF BINGHAMTON	Pos pr ph pr pr	AB 0 1 0	R 1 0 1	H 0 0 0	RBI 0 0 0	2B 0 0 0	3B 0 0	HR 0 0 0	BB 0 0 0	SB 0 0 0	CS 0 0	HBP 5	SAC 0 0 0	SF 0 0 0	GDP 0 0 0	0 1 0 0	PO 0 0 0 0 0 0 0 0 0 0 0 0 0 0 0 0 0 0 0	A 0 0 0 0 0 0 0 0 0 0 0 0 0 0 0 0 0 0 0	0	.000 .000 .000 .000
Totals		0gs	- 1	2	U	U	U	U	U	U	U	- 1	U	U	U	U	- 1	U	U	U	.000

On base pct. .000 • Slugging pct. .000

								C	٩R	13	:R												
Year	avg	gp-gs	ab	Г	h	2b	3b	hr	rbi	tb	slg%	bb	hbp	SO	gdp	ob%	sf	sh	sb-att	po	а	е	fld%
2016	.159	25-11	44	6	7	0	- 1	- 1	4	12	.273	5	- 1	21	0	.260	0	0	1-1	36	1	0	1.000
2017	.150	20-3	20	3	3	1	0	0	2	4	.200	6	2	10	0	.393	0	0	0-0	12	0	- 1	.923
2018	.167	4-0	6	- 1	1	0	1	0	0	3	.500	0	0	4	0	.167	0	0	0-0	1	0	0	1.000
2019	.000	4-0	1	2	0	0	0	0	0	0	.000	0	0	- 1	0	.000	0	0	0-1	0	0	0	.000
TOTAL	.155	53-14	71	12	11	1	2	1	6	19	.268	11	3	36	0	.294	0	0	1-2	49	1	1	.980



CAREER VS. MARYLAND G-GS AVG AB R H 2B 3B HR RBI BB K SB-A Has not appeared

SEASON NOTES

vs. Monmouth (2/17): Hit a solo home run. vs. Fairfield (2/24): Went 2-for-4 with a double, two RBIs and a run scored.

SEASON BESTS	CAREER BESTS
AB: 4 4x; last vs. #21 Duke, 3/2	AB:5 4x; last Michigan State, 5/4
R:13x; last vs. Fairfield, 2/24	R:2 Xavier, 5/11/18
H:2vs. Fairfield, 2/24	H:26x; last Fairfield, 2/24/19
RBI:2vs. Fairfield, 2/24	RBI:22x; last vs. Fairfield, 2/24/19
2B:1vs. Fairfield, 2/24	2B:19x; vs. Fairfield, 2/24/19
3B:	3B:1Northwestern, 4/27/18
HR:1vs. Monmouth, 2/17	HR:13x; last vs. Monmouth, 2/17/19
SB:	SB:6x; last Xavier, 5/10/18

					20	D19	S	E/	S	ИC										
Date Feb 15 Feb 16 Feb 17 Feb 24 Feb 25 Mar 01 Mar 02 Mar 08	Opponent vs Monmouth vs Monmouth vs Fairfield-1 vs Fairfield vs Duke vs Duke at UCF	Pos *of *of *of *of *of *of *of *of	AB 3 4 4 2 4 2 2 4 5	R 0 0 1 1 1 0 0 0 0	H 1 0 1 0 2 0 0 0	RBI 0 0 1 1 1 2 0 0 0 0 0 0 0	2B 0 0 0 0 1 0 0	3B 0 0 0 0 0	HR 0 0 1 0 0 0 0 0 0 0 0 0	BB 0 0 0 1 0 0 0 0 0 0 0 0 0	SB 0 0 0 0 0 0 0 0 0 0 0 0 0 0 0 0 0 0 0	CS 0 0 0 0 0 1	0 1 0 1 0	SR S	0 0 0 0 0 1 1 0 0	0 2 1 0 0 0 1 3 2	PO 3 3 1 0 2 1 5 2 2	A 0 0 0 0 0 0 0	E 0 0 0 0 0 0 1	Avc .333 .143 .182 .154 .235 .211 .190 .160
Mar 10	at UCF	*of	2	Õ	Ó	Ö	Ō	Õ	Ö	Ō	Ō	Ö) (Ō	2	1	1	1	.156
Mar 12 Totals	at Pittsburgh	of 10gs	33	3	5	4	1	0	1	1	0	1	2) (1	11	20	1	3	.152

On base pct. .216 • Slugging pct. .273

								C	ΑR	旦	ER												
Year	avg	gp-gs	ab	r	h	2b	3b	hr	rbi	tb	slg%	bb	hbp	SO	gdp	ob%	sf	sh	sb-att	po	а	е	fld%
2018	.179	42-35	123	17	22	8	1	2	12	38	.309	21	2	33	- 1	.302	3	1	6-7	116	6	2	.984
2019	.152	11-10	33	3	5	- 1	0	1	4	9	.273	- 1	2	11	- 1	.216	1	0	0-1	20	1	3	.875
TOTAL	.173	53-45	156	20	27	9	1	3	16	47	.301	22	4	44	2	.285	4	1	6-8	136	7	5	.966



SEASON NOTES

vs. Monmouth (2/15): Singled in season-opener and hit a sacrifice fly in the series finale. vs. Fairfield (2/24): Had a sacrifice fly in the first game of the doubleheader and scored a run in the second. St. Bonaventure (4/24): Hit an RBI-single. at

ı		SEASO	N BES	S					CAR	EER	BES	IS		
	AB:	. 43x;	last Lafa	yette	e, 4/24									
	R:	14x	; last at I	llinoi	s, 4/2	1	R:	1	19x	; last	at III	inois	, 4/	21/19
	H:	14x;	last Lafa	vette	. 4/24	1	H:	.2		6x	: last	Xavi	er. 5	/11/18
		:14x												
ı	2B.		,		o, ., <u>-</u>				5x; la					
l	3B								JA, IU					
	00.	1							3x					
	SB:				3, 4/ 2	1	SB:			, last	at III	111013	o, 4/	21/13
	SD.					•	3D							
					201	9 SE	ASC	N						
ı	Date Feb 15	Opponent vs Monmouth	Pos A	B R 3 0	H RBI	2B 3B	HR BE		CS HBP S	AC SF	GDP K	PO 7	A 1	E Avg 0 .333
l	Feb 16 Feb 17	vs Monmouth	*1b	4 1	0 0	Ŏ Ċ	0 1	Ŏ	0 0	0 0	0 1	7	Ó	1 .143
l	Feb 24	vs Fairfield-1	*dh	4 0	0 1	0 0		0	0 0	0 1	0 2	7 12 0	0	0 .071
ı	Feb 24 Mar 31	vs Fairfield-2 at Purdue	*dh *dh	2 1	0 0	0 0	0 0 1	0	0 1	0 0	0 1	0	0	0 .062 0 .050
ı	Apr 02 Apr 03	BUCKNELL ST. BONAVENTURE	ph/1b *dh	1 0	0 0	0 0	0 (0	0 0 0 0 0 0	0 0	1 (1	0	0 .048
4							, ,		0 0	0 0	· ·		0	
1	Apr 05	at Indiana	*dḥ	4 0	0 0	0 0	0 (0	0 0	0 0	0 4	0		
	Apr 05 Apr 20 Apr 21	at Illinois at Illinois	ph	4 0 1 0 1 1	0 0 0 0 1 1	0 0		0 0	0 0	0 0	0 0	0	0	0 .069 0 .100
	Apr 05 Apr 20 Apr 21 Apr 24	at Illinois	ph ph *dh	4 0 1 0 1 1 4 0	0 0 0 0 1 1 1 0	0 0	0 0 0 0 0 0 0 1 0 0 0 0	0 0 0 0 0 0	0 0 0 0 0 0 0 0	0 0 0 0 0 0	0 4 0 0 0 0	0 0 0 0 0		0 .069 0 .100 0 .118
	Apr 05 Apr 20 Apr 21 Apr 24 Totals	at Illinois at Illinois	ph ph *dh 9gs 3	4 0 1 0 1 1 4 0 4 4	0 0 0 0 1 1 1 0 4 4	0 0 0 0 0 0	0 0 0 0 0 0 0 1 0 0 0 0	0 0 0	0 0 0 0 0 0 0 0	0 0 0 0 0 0 0 0 0 2	0 0 0 0 0 0 1 14	0 0 0 0 0 27		0 .069 0 .100

								C	٩R	ΕĿ	ER												
Year	avq	qp-qs	ab	г	h	2b	3b	hr	rbi	tb	slq%	bb	hbp	SO	qdp	ob%	sf	sh	sb-att	po	а	е	fld%
2018	.222	39-38	126	15	28	6	- 1	2	19	42	.333	19	12	39	1	.373	1	2	0-0	207	15	2	.991
2019	.118	12-9	34	4	4	0	0	- 1	4	7	.206	4	2	14	- 1	.238	2	0	0-1	27	1	1	.966
TOTAL	.200	51-47	160	19	32	6	1	3	23	49	.306	23	14	53	2	.345	3	2	0-1	234	16	3	.988

Illinois (4/21): Hit a pinch-hit home run in the ninth inning.



			CARE	ER \	/S. M	IARY	LAN	D			
G-GS	AVG	AB	R	Н	2B	3B	HR	RBI	BB	K	SB-A
5-5	.235	17	1	4	1	0	0	1	1	3	1-1

SEASON NOTES

vs. Monmouth (2/15-17): Was hit by a pitch with the bases loaded in the bottom of the ninth to give Penn State a 1-0, walk-off victory ... Singled, scored and drove in a run in the second game. vs. Fairfield (2/24): Singled, walked and scored in the first game of a doubleheader. vs. No. 21 Duke (2/24): Singled and scored in the third inning, then hit into a fielder's choice with the bases loaded in the seventh on which everyone was safe, driving in a crucial run in an eventual 8-7 win. at UCF (3/8-10): Went 2-for-5 with an RBI in the series opener and went 2-for-4 with an RBI in the series finale. UMass Lowell (3/15-17): Hit a go-ahead solo home run in the series opener ... Walked three times, recorded one RBI from a bases loaded walk in the series finale and scored the game-winning run in the 10th inning. Minnesota (3/24, G2): Hit a two-run home run as part of a 3-for-4 day at the plate. St. Bonaventure (4/3):

Went 2-for-4 with an RBI and double. Youngstown State (4/9): Doubled and drove

in two runs.

SEASON BESTS	CAREER BESTS
AB:5	AB: 6 2x; last at Michigan, 4/21/18
R:26x, last Minnesota, 3/24	R:3 at Lafayette, 4/6/16
H:3	H: 4at Rutgers, 3/25/18
RBI:2 2x; last Youngstown St., 4/9	RBI: 44x; last NJIT, 3/18/18
2B:1 3x; last Youngstown St., 4/9	2B:124x;last Youngstown St., 4/9/19
3B:	3B:14x; last at Michigan, 4/21/18
HR:12x; last Minnesota, 3/24	HR:1 9x; last Minnesota, 3/24/19
SB:	SB:2St. Bonaventure, 5/14/18

2019 SEASON

					_	_	_		_	4.0											
Date	Opponent	Pos	AB	R	Н	RBI	2B	3B	HR	BB	SB	CS	HBP	SAC	SF	GDP	Ķ	PO	Α	E	Avg
Feb 15	vs Monmouth	*1b	3	0	Ų	1	0	0	0	0	0	0	1	0	0	0	1	9	0	0	.000
Feb 16	vs Monmouth	*c	3	- 1	1	1	Ū	Ū	0	0	Ū	Ū	Ų	Ū	Ū	1	Ų	5	2	0	.167
Feb 17	vs Monmouth	*1b	3	0	Ō	0	0	Ō	0	0	0	0	- 1	0	0	0	1	.4	Ō	0	.111
Feb 24	vs Fairfield-1	*c.	4	- 1	1	0	0	Ō	0	1	0	0	0	Ō.	0	- 1	0	11	1	0	.154
Feb 25	vs Fairfield	*dh	4	0	0	0	0	0	0	0	0	0	0	0	0	0	- 1	0	0	0	.118
Mar 01	vs Duke	*c	4	0	0	0	0	0	0	0	0	0	0	0	0	0	- 1	12	1	0	.095
Mar 02	vs Duke	*dh	5	- 1	- 1	1	0	0	0	0	0	0	0	0	0	0	2	0	0	0	.115
Mar 03	vs Duke	*dh	5	0	0	0	0	0	0	0	0	0	0	0	0	0	- 1	0	0	0	.097
Mar 08	at UCF	*c	5	0	2	1	0	0	0	0	0	0	0	0	0	0	2	10	0	0	.139
Mar 09	at UCF	*dh	4	0	0	0	0	0	0	0	0	0	0	0	0	- 1	2	0	0	0	.125
Mar 10	at UCF	*c	4	0	2	1	0	0	0	0	0	0	0	0	0	0	- 1	3	0	0	.159
Mar 15	UMASS LOWELL	*c	3	1	1	1	0	0	1	1	0	0	0	0	0	0	- 1	14	1	0	.170
Mar 17	UMASS LOWELL	*1b	2	- 1	1	1	0	0	0	3	0	0	0	0	0	0	0	13	0	0	.184
Mar 23	MINNESOTA	*c	4	0	0	0	0	0	0	0	0	0	0	0	0	- 1	0	16	1	0	.170
Mar 24	MINNESOTA-2	*c	4	2	3	2	0	0	- 1	0	0	0	0	0	0	0	- 1	9	- 1	0	.211
Mar 26	BINGHAMTON	*dh	3	0	0	0	0	0	0	1	0	0	0	0	0	0	2	0	0	0	.200
Mar 29	at Purdue	*c	4	0	0	0	0	0	0	0	0	0	0	0	0	0	2	8	2	1	.188
Mar 31	at Purdue	*c	3	0	1	0	0	0	0	1	0	0	0	0	0	0	2	9	1	0	.194
Apr 03	ST. BONAVENTURE	*c	4	0	2	1	1	0	0	1	0	0	0	0	0	0	0	8	2	0	.211
Abr 05	at Indiana	*c	3	0	1	0	1	0	0	- 1	0	0	0	0	0	0	0	- 11	2	0	.216
Apr 06	at Indiana-1	*c	3	0	1	0	0	0	0	- 1	0	0	0	0	0	0	- 1	7	2	0	.221
Apr 06	at Indiana-2	*dh	4	0	1	0	0	0	0	0	0	0	0	0	0	0	0	0	0	0	.222
Apr 09	YOUNGSTOWN STAT	*c	3	0	1	2	1	0	0	2	0	0	0	0	- 1	0	- 1	12	- 1	0	.226
Apr 12	NEBRASKA	*c	4	0	0	0	0	0	0	0	0	0	0	0	0	0	0	10	0	0	.216
Apr 13	NEBRASKA-1	*c	4	0	0	0	0	0	0	0	0	0	0	0	0	1	0	10	0	0	.207
Apr 13	NEBRASKA-2	*dh	3	0	0	0	0	0	0	1	0	0	0	0	0	1	- 1	0	0	0	.200
Apr 19	at Illinois	*c	3	0	0	0	0	0	0	1	0	0	0	0	0	0	2	13	0	0	.194
Apr 20	at Illinois	*c	3	1	0	0	0	0	0	- 1	0	0	0	0	0	0	- 1	10	0	0	.188
Apr 24	LAFAYETTE	*c	3	0	0	1	0	0	0	0	0	1	0	0	0	0	1	11	0	1	.183
Totals		29gs	104	8	19	13	3	0	2	15	0	1	2	0	1	6	27	215	17	2	.183
		9.																			

On base pct. .295 • Slugging pct. .269

								C	٩R	H	R												
Year .	avg	gp-gs	ab	г	h	2b	3b	hr	rbi	tb	slg%	bb	hbp	SO	gdp	ob%	sf	sh	sb-att	ро	а	е	fld%
2016	.224	32-32	98	9	22	6	0	1	17	31	.316	7	0	26	1	.274	1	2	3-4	164	19	6	.968
2017	.215	46-43	144	14	31	4	2	1	7	42	.292	19	4	46	4	.321	1	3	1-1	297	24	3	.991
2018	.306	47-47	170	27	52	13	2	5	31	84	.494	25	3	38	1	.404	0	0	5-7	304	29	1	.997
2019	.183	29-29	104	8	19	3	0	2	13	28	.269	15	2	27	6	.295	1	0	0-1	215	17	2	.991
TOTAL	.240	154-151	516	58	124	26	4	9	68	185	.359	66	9	137	12	.335	3	5	9-13	980	89	12	.989



			CARE	ER ۱	/S. M	IARY	LAN	D			
G-GS	AVG	AB	R	Н	2B	3B	HR	RBI	BB	K	SB-A
			H	las n	ot apı	oeare	d				

SEASON NOTES

vs. No. 21 Duke (3/1, 3): Made collegiate debut off the bench in the series opener and finale. at Pitt (3/12): Made first Penn State start at third base ... First career hit came in the second inning with a two-run double ... Finished the game going 3-5 at the plate with four RBI's. UMass Lowell (3/15-17): Reached base in all three games of the series ... Hit an opposite field, two-run home run in the second game, helping Penn State to a one-run win. Youngstown State (4/9): Went 2-for-4 with a three-run home run, double and three runs scored. Pitt (4/10): Went 3-for-4 with an RBI-double. at Illinois (4/19-21): Went 4-for-11 with hits in all three games ... Doubled, drove in a run and scored twice as part of a 2-for-3 effort in second game. Lafayette (4/24): Hit an estimated 445-foot home run to lead-off the second inning.

SEASO	N BESTS			C.	AREEF	R BES	STS	,	
AB:5	at Pit Youngstown S ast Pittsburgh	st., 4/9 n, 4/10	R: H:	.5 .32 .42	Your	a ngstov Pittsb	t Pitt wn St urgh,	., 4/9 , 4/10	9/19
2B:13x; l 3B: HR:13x; SB:1	ast Pittsburgh	n, 4/10 e, 4/24	2B: 3B: HR:	13	x; last .3x; las	Pittsb t Lafay	urgh, yette,	, 4/10 , 4/24)/19 1/19
		2019 S	EASON	N					
Date	Pos	H RBI 28 0 0 0 0 0 0 0 0 0 0 0 0 0 0 0 0 0 0	38 HR BB 0 0 0 0 0 0 0 0 0 0 0 0 0 0 0 0 0 0			GDP GDP	K PO 0 0 1 1 1 0 0 0 1 1 1 0 0 0 1 1 1 0 0 0 1 1 1 0 0 0 1 1 1 0 0 0 1 1 1 0 0 0 1 1 1 0 0 0 1 1 1 0 0 0 1 1 1 0 0 0 1	A 0 0 0 0 0 0 0 0 0 0 0 0 0 0 0 0 0 0 0	Avg .000 .000 .000 .000 .333 .333 .263 .217 .217 .219 .229 .231 .239 .280 .275 .278 .263 .263 .263 .275 .278 .281

								C	AR	Œ	ER												
/ear	avg	gp-gs	ab	r	h	2b	3b	hr	rbi	tb	slg%	bb	hbp	SO	gdp	ob%	sf	sh	sb-att	ро	а	е	fld%
019 TOTAL		25-19 25-19																					

	DEFENSIVE LINEUPS ate Opponent Pitcher Catcher First Second Third Short Left Center Right DH													
Date	Opponent	Pitcher	Catcher	First	Second	Third	Short	Left	Center	Right	DH			
2/15	vs. Monmouth	Biasi	Sbranti	Sloniger	Homer	Klemann	Hughes	Kremer	Bowersox	Robison	Hendershot			
2/16	vs. Monmouth	Dees	Sloniger	Sbranti	Homer	Klemann	Hughes	Kremer	Bowersox	Robison	Hendershot			
2/17	vs. Monmouth	Mock	Sbranti	Sloniger	Homer	Klemann	Hughes	Kremer	Bowersox	Robison	Hendershotl			
2/24	vs. Fairfield	Biasi	Sloniger	Hendershot	Homer	Klemann	Hughes	Kremer	Bowersox	Robison	Sbranti			
2/24	vs. Fairfield	Dees	Padilla	Hendershot	Homer	Klemann	Hughes	Kremer	Bowersox	Robison	Sbranti			
2/25	vs. Fairfield	Mock	Padilla	Hendershot	Homer	Klemann	Hughes	Kremer	Bowersox	Robison	Sloniger			
3/1	vs. #21 Duke	Biasi	Sloniger	Hendershot	Homer	Klemann	Hughes	Kremer	Bowersox	Robison	Padilla			
3/2	vs. #21 Duke	Dees	Padilla	Hendershot	Homer	Klemann	Hughes	Kremer	Bowersox	Robison	Sloniger			
3/3	vs. #21 Duke	Mock	Padilla	Hendershot	Homer	Klemann	Hughes	Kremer	Bowersox	Hippenhammer	Sloniger			
3/8	at UCF	Biasi	Slonige	Hendershot	Homer	Klemann	Hughes	Kremer	Bowersox	Robison	Hippenhammer			
3/9	at UCF	Dees	Padilla	Hendershot	Homer	Klemann	Hughes	Kremer	Bowersox	Hippenhammer	Padilla			
3/10	at UCF	Larkin	Sloniger	Hendershot	Homer	Klemann	Hughes	Kremer	Bowersox	Robison	Hippenhammer			
3.12	at Pitt	Bartles	Padilla	Hendershot	Homer	Williams	Hughes	Nadeau	Bowersox	Kremer	Ford			
3/15	UMass Lowell	Biasi	Sloniger	Hendershot	Homer	Williams	Hughes	Kremer	Bowersox	Hippenhammer	Klemann			
3/16	UMass Lowell	Dees	Padilla	Hendershot	Homer	Williams	Hughes	Nadeau	Bowersox	Kremer	Ford			
3/17	UMass Lowell	Larkin	Padilla	Hendershot	Homer	Williams	Hughes	Kremer	Bowersox	Ford	Hendershot			
3/23	Minnesota *	Biasi	Sloniger	Hendershot	Homer	Williams	Hughes	Kremer	Bowersox	Ford	Nadeau			
3/24	Minnesota *	Dees	Padilla	Hendershot	Homer	Williams	Hughes	Kremer	Bowersox	Hippenhammer	Ford			
3/24	Minnesota *	Mock	Sloniger	Hendershot	Kremer	Klemann	Hughes	Hippenhamme	er Bowersox	Ford	Homer			
3/26	Binghamton	Bartels	Padilla	Hendershot	Kremer	Klemann	Hughes	Ford	Bowersox	Hippenhammer	Sloniger			
3/29	at Purdue *	Biasi	Sloniger	Hendershot	Kremer	Klemann	Hughes	Homer	Bowersox	Hippenhammer	Padilla			
3/31	at Purdue *	Mock	Sloniger	Hendershot	Kremer	Klemann	Hughes	Homer	Bowersox	Hippenhammer	Sbranti			
4/2	Bucknell	Dees	Padilla	Hendershot	Kremer	Williams	Hughes	Homer	Bowersox	Hippenhammer	Ford			
4/3	St. Bonaventure	Bartels	Sloniger	Hendershot	Kremer	Williams	Payton	Homer	Bowersox	Hippenhammer	Sbranti			
4/5	at Indiana *	Biasi	Sloniger	Hendershot	Kremer	Williams	Hughes	Homer	Bowersox	Hippenhammer	Sbranti			
4/6	at Indiana *	Mock	Sloniger	Hendershot	Kremer	Williams	Hughes	Homer	Bowersox	Hippenhammer	Ford			
4/6	at Indiana *	Dees	Padilla	Hendershot	Kremer	Williams	Hughes	Homer	Bowersox	Hippenhammer	Sloniger			
4/9	Youngstown St. S	hingledecke	erSloniger	Hendershot	Kremer	Williams	Hughes	Homer	Bowersox	Hippenhammer	Ford			
4/10	Pittsburgh	Larkin	Padilla	Hendershot	Klemann	Williams	Kremer	Homer	Bowersox	Hippenhammer	Ford			
4/12	Nebraska *	Biasi	Sloniger	Hendershot	Kremer	Klemann	Hughes	Nadeau	Bowersox	Hippenhammer	Homer			
4/13	Nebraska *	Mock	Sloniger	Hendershot	Kremer	Williams	Hughes	Nadeau	Bowersox	Hippenhammer	Homer			
4/13	Nebraska *	Dees	Padilla	Hendershot	Kremer	Williams	Hughes	Nadeau	Bowersox	Hippenhammer	Sloniger			
4/19	at Illinois *	Biasi	Sloniger	Hendershot	Klemann	Williams	Hughes	Kremer	Bowersox	Nadeau	Homer			
4/20	at Illinois *	Mock	Sloniger	Hendershot	Kremer	Williams	Hughes	Homer	Bowersox	Hippenhammer	Ford			
4/21	at Illinois	Virbitsky	Padilla	Hendershot	Kremer	Williams	Hughes	Homer	Bowersox	Hippenhammer	Ford			
4/24	Lafayette	Larkin	Sloniger	Hendershot	Klemann	Williams	Hughes	Homer	Boswesox	Hippenhammer	Sbranti			

RESULTS													
Date	Opponent		Score	Inns	Overall	Big Ten	Pitcher of record	Attend	Time				
Feb 15, 2019	vs Monmouth	W	1-0	9	1-0-0	0-0-0	Mellott (W 1-0)	211	2:21				
Feb 16, 2019	vs Monmouth	W	7-0	9	2-0-0	0-0-0	Dees (W 1-0)	192	2:43				
Feb 17, 2019	vs Monmouth	W	6-4	9	3-0-0	0-0-0	Mock (W 1-0)	178	3:03				
Feb 24, 2019	vs Fairfield-1	W	5-4	(11)	4-0-0	0-0-0	Larkin (W 1-0)	-	3:23				
Feb 24, 2019	vs Fairfield-2	W	6-5	9	5-0-0	0-0-0	Dees (W 2-0)	240	2:50				
Feb 25, 2019	vs Fairfield	W	4-2	9	6-0-0	0-0-0	Mock (W 2-0)	125	2:15				
Mar 01, 2019	vs #21 Duke	L	0-14	9	6-1-0	0-0-0	Biasi (L 0-1)	287	3:25				
Mar 02, 2019	vs #21 Duke	W	8-7	9	7-1-0	0-0-0	Mellott (W 2-0)	289	2:49				
Mar 03, 2019	vs #21 Duke	L	2-9	9	7-2-0	0-0-0	Shingledecke (L 0-1)	269	3:57				
Mar 08, 2019	at UCF	W	5-2	9	8-2-0	0-0-0	Biasi (W 1-1)	1123	3:00				
Mar 09, 2019	at UCF	L	3-5	9	8-3-0	0-0-0	Dees (L 2-1)	1581	2:51				
Mar 10, 2019	at UCF	W	11-5	9	9-3-0	0-0-0	Mellott (W 3-0)	1317	3:59				
Mar 12, 2019	at Pittsburgh	W	7-3	9	10-3-0	0-0-0	Shingledecke (W 1-1)	253	3:30				
Mar 15, 2019	UMASS LOWELL	W	3-1	9	11-3-0	0-0-0	Biasi (W 2-1)	751	2:19				
Mar 16, 2019	UMASS LOWELL	W	7-6	9	12-3-0	0-0-0	Virbitsky (W 1-0)	451	3:23				
Mar 17, 2019	UMASS LOWELL	W	3-2	(10)	13-3-0	0-0-0	Mellott (W 4-0)	318	3:18				
* Mar 23, 2019	MINNESOTA	L	1-5	9	13-4-0	0-1-0	Biasi (L 2-2)	468	2:43				
* Mar 24, 2019	MINNESOTA-1	L	5-7	9	13-5-0	0-2-0	Mellott (L 4-1)	-	3:05				
* Mar 24, 2019	MINNESOTA-2	L	6-8	9	13-6-0	0-3-0	Mock (L 2-1)	545	2:36				
Mar 26, 2019	BINGHAMTON	W	5-3	9	14-6-0	0-3-0	Freilich (W 1-0)	260	2:57				
* Mar 29, 2019	at Purdue	L	0-1	9	14-7-0	0-4-0	Biasi (L 2-3)	961	2:43				
* Mar 31, 2019	at Purdue	L	1-2	(10)	14-8-0	0-5-0	Virbitsky (L 1-1)	949	3:31				
Apr 02, 2019	BUCKNELL	W	9-3	9	15-8-0	0-5-0	Larkin (W 2-0)	290	3:20				
Apr 03, 2019	ST. BONAVENTURE	L	6-18	9	15-9-0	0-5-0	Virbitsky (L 1-2)	333	3:27				
* Apr 05, 2019	at Indiana	W	3-0	9	16-9-0	1-5-0	Biasi (W 3-3)	1784	2:30				
* Apr 06, 2019	at Indiana-1	L	3-5	9	16-10-0	1-6-0	Virbitsky (L 1-3)	-	2:34				
* Apr 06, 2019	at Indiana-2	L	2-3	9	16-11-0	1-7-0	Larkin (L 2-1)	2969	2:39				
Apr 09, 2019	YOUNGSTOWN STATE	W	16-15	9	17-11-0	1-7-0	Virbitsky (W 2-3)	423	3:47				
Apr 10, 2019	PITTSBURGH	L	2-7	9	17-12-0	1-7-0	Virbitsky (L 2-4)	449	3;26				
* Apr 12, 2019	NEBRASKA	L	2-3	9	17-13-0	1-8-0	Mellott (L 4-2)	334	2:33				
* Apr 13, 2019	NEBRASKA-1	L	2-4	9	17-14-0	1-9-0	Mock (L 2-2)	-	3:01				
* Apr 13, 2019	NEBRASKA-2	L	1-3	9	17-15-0	1-10-0	Virbitsky (L 2-5)	1351	2:55				
* Apr 19, 2019	at Illinois	L	1-2	(10)	17-16-0	1-11-0	Mellott (L 4-3)	516	3:10				
* Apr 20, 2019	at Illinois	L	6-7	9	17-17-0	1-12-0	Larkin (L 2-2)	1279	3:02				
* Apr 21, 2019	at Illinois	L	3-4	9	17-18-0	1-13-0	Virbitsky (L 2-6)	1113	2:33				
Apr 24, 2019	LAFAYETTE	W	3-2	9	18-18-0	1-13-0	Larkin (W 3-2)	616	2:33				

^{* =} Conference game

⁽⁾ extra inning game

LINE SCORES

Feb 15, 2019 at Cary, N.C.

Monmouth... 000 000 000 - 0 3 2 (0-1)

Penn State. 000 000 01 - 1 4 2 (1-0)

WP-Mellott, Mason (1-0) LP-Lillie, Ryan (0-1)

T-2:21 A-211

Feb 16, 2019 at Cary, N.C.

Mommouth... 000 000 000 - 0 2 1 (0-2)

Penn State. 520 000 00X - 7 8 1 (2-0)

WP-Dees, Bailey (1-0) Save-Shingledecker,

Tyl(1) LP-Kelly, James (0-1) T-2:43 A-192

Feb 17, 2019 at Cary, N.C.

Monmouth... 000 100 111 - 4 3 1 (0-3)

Penn State. 102 111 00X - 6 11 1 (3-0)

WP-Mock, Eric (1-0) Save-Mellott, Mason(1)

LP-Steckline, Ryan (0-1) T-3:03 A-178

HR PSU - Robison, Curtis (1)

Feb 24, 2019 at Cary, N.C.
Fairfield... 000 001 110 01 - 4 8 1 (0-1)
Penn State. 000 000 201 02 - 5 8 3 (4-0)
WP-Larkin, Conor (1-0) LP-Halpin, Ian (0-1)
T-3:23 A-0
HR PSU - Homer, Gavin (1)

Feb 24, 2019 at Cary, N.C.
Fairfield... 100 100 300 - 5 7 0 (0-2)
Penn State. 000 033 00X - 6 8 2 (5-0)
WP-Dees, Bailey (2-0) Save-Bartels, Cole(1)
LP-McLoughlin, Trey (0-1) T-2:50 A-240
HR FFD - Zeng, Tim (1), Brancato, Giacomo

Feb 25, 2019 at Cary, N.C.
Fairfield... 000 100 001 - 2 4 3 (0-3)
Penn State. 300 000 01X - 4 4 0 (6-0)
WP-Mock, Eric (2-0) Save-Virbitsky, Kyle(1)
LP-Sansone, Michael (0-1) T-2:15 A-125
HR PSU - Bowersox, Jordan (1)

Mar 01, 2019 at Bradenton, Fla.

Duke..... 104 000 900 - 14 8 3 (8-1)

Penn State. 000 000 000 - 0 0 4 (6-1)

WP-Graeme Stinson (2-0) Save-Jack Carey(1)

LP-Biasi, Dante (0-1) T-3:25 A-287

HR DU - Kennie Taylor (1)

Mar 02, 2019 at Bradenton, Fla.

Duke...... 002 230 000 - 7 11 0 (8-2)

Penn State. 301 002 20X - 8 11 1 (7-1)

WP-Mellott, Mason (2-0) LP-Hunter Davis (0-1) T-2:49 A-289

HR DU - Kyle Gallagher (2), Ethan Murray (1)

HR PSU - Kremer, Kris 3 (3)

Mar 03, 2019 at Bradenton, Fla.

Mar 03, 2019 at Bradenton, Fla.

Duke...... 000 000 540 - 9 12 1 (9-2)

Penn State. 100 001 000 - 2 7 2 (7-2)

WP-Ben Gross (2-0) LP-Shingledecker, Tyl

(0-1) T-3:57 A-269

HR DU - Kennie Taylor 2 (3)

HR PSU - Homer, Gavin (2)

Mar 15, 2019 at University Park, Pa.

UM Lowell...010 000 000 - 1 4 0 (2-14)
Penn State. 000 100 11X - 3 4 0 (11-3)
WP-Biasi, Dante (2-1) Save-Mellott,
Mason(3) LP-METELSKI, CONNOR (0-4) T-2:19
A-751
HR PSU - Sloniger, Ryan (1)

Mar 16, 2019 at University Park, Pa.

UM Lowell.. 000 020 103 - 6 7 1 (2-15)
Penn State. 002 013 001 - 7 13 4 (12-3)
WP-Virbitsky, Kyle (1-0) LP-BECKER, JOSHUA (1-1) T-3:23 A-451
HR PSU - Williams, Justin (1)

Mar 17, 2019 at University Park, Pa.

UM Lowell.. 100 000 010 0 - 2 9 2 (2-16)

Penn State. 000 001 100 1 - 3 4 0 (13-3)

WP-Mellott, Mason (4-0) LP-POMEROY, KENDALL
(0-1) T-3:18 A-318

Mar 08, 2019 at Orlando, Fla.
Penn State. 004 000 001 - 5 13 1 (8-2)
UCF...... 002 000 000 - 2 3 0 (9-4)
WP-Biasi, Dante (1-1) Save-Mellott,
Mason(2) LP-Williams, Chris (1-1) T-3:00
A-1123

Mar 10, 2019 at Orlando, Fla.

Penn State. 000 011 702 - 11 13 1 (9-3)

UCF.......010 101 002 - 5 9 2 (10-5)

WP-Mellott, Mason (3-0) LP-Westberg,

Garrett (2-1) T-3:59 A-1317

HR PSU - Homer, Gavin (3), Bowersox, Jordan (2), Nadeau, Mason (1)

Mar 12, 2019 at Pittsburgh, Pa.
Penn State. 020 021 002 - 7 10 0 (10-3)
Pittsburgh. 011 001 000 - 3 10 4 (6-8)
WP-Shing Ledecker, Tyl (1-1) Save-Virbitsky,
Kyle(2) LP-Chris Gomez (0-1) T-3:3 A-253
A-253

Mar 23, 2019 at University Park, Pa. Minnesota. 000 400 100 - 5 5 2 (6-13) Penn State. 010 000 000 - 1 5 4 (13-4) WP-Meyer, Max (2-1) Save-Lackney, Nick(2) LP-Biasi, Dante (2-2) T-2:43 A-468

Mar 24, 2019 at University Park, Pa. Minnesota.. 022 000 102 - 7 12 2 (7-13) Penn State. 300 020 000 - 5 7 4 (13-5) WP-Stevenson, Jake (1-1) Save-Schulze, Brett(2) LP-Mellott, Mason (4-1) T-3:05 A-0 A-0 HR MINN - Bertrand, Easton (3)

Mar 24, 2019 at University Park, Pa.
Minnesota.. 101 500 100 - 8 11 0 (8-13)
Penn State. 000 102 003 - 6 6 0 (13-6)
WP-Culliver, Joshua (2-1) Save-Schulze,
Brett(3) LP-Mock, Eric (2-1) T-2:36 A-545
HR MINN - Wassel, Jack (1), Hmielewski, Drew (1)
HR PSU - Sloniger, Ryan (2)

Mar 26, 2019 at University Park, Pa.
Binghamton. 001 000 020 - 3 9 2 (8-10)
Penn State. 000 020 12X - 5 10 0 (14-6)
WP-Freilich, Jared (1-0) LP-Bryggman, Ryan
(0-2) T-2:57 A-260

Mar 29, 2019 at West Lafayette, Ind.
Penn State. 000 000 000 - 0 4 2 (14-7)
Purdue..... 000 100 00X - 1 8 0 (9-16)
WP-SMITH, Patrick J. (3-1) Save-HOFSTRA,
Bo(3) LP-Biasi, Dante (2-3) T-2:43 A-961

Mar 31, 2019 at West Lafayette, Ind.

Penn State. 000 001 000 0 - 1 10 1 (14-8)

Purdue.... 000 001 000 1 - 2 5 0 (10-16)

WP-HOFSTRA, Bo (2-1) LP-Virbitsky, Kyle (11) T-3:31 A-949

Apr 02, 2019 at University Park, Pa.
Bucknell... 000 110 001 - 3 4 4 (8-21)
Penn State. 211 410 00X - 9 9 4 (15-8)
WP-Larkin, Conor (2-0) LP-Sadd, Nicholas
(1-1) T-3:20 A-290

Apr 03, 2019 at University Park, Pa.
St. Bona... 402 301 404 - 18 21 1 (6-13)
Penn State. 050 010 000 - 6 11 4 (15-9)
WP-O'BRIEN, Murphy (2-1) LP-Virbitsky, Kyle
(1-2) T-3:27 A-333

Apr 05, 2019 at Bloomington, Ind.
Penn State. 001 000 101 - 3 8 0 (16-9)
Indiana.... 000 000 000 - 0 2 0 (17-12)
WP-Biasi, Dante (3-3) Save-Mellott,
Mason(4) LP-Milto, Pauly (4-3) T-2:30
A-1784 HR PSU - Hughes, Conlin (1)

Apr 06, 2019 at Bloomington, Ind.
Penn State. 000 030 000 - 3 7 0 (16-10)
Indiana... 003 000 02X - 5 11 1 (18-12)
WP-Sommer, Tommy (2-1) Save-Lloyd, Matt(3)
LP-Virbitsky, Kyle (1-3) T-2:34 A-0
HR IND - Lloyd, Matt (10)

Apr 06, 2019 at Bloomington Ind.
Penn State. 101 000 000 - 2 6 0 (16-11)
Indiana... 000 030 00X - 3 4 1 (19-12)
WP-Saalfrank, Andrew (3-1) Save-Lloyd,
Matt(4) LP-Larkin, Conor (2-1) T-2:39
A-2969 HR PSU - Homer, Gavin (4)

Apr 09, 2019 at University Park, Pa. Y'stown St. 03 0 215 220 - 15 17 0 (7-25) Penn State. 0(10)1 000 203 - 16 13 4 (17-11) WP-Virbitsky, Kyle (2-3) LP-DeSHIELDS, Kip (2-2) T-3:47 A-423 HR PSU - Williams, Justin (2)

Apr 10, 2019 at University Park, Pa.
Pittsburgh. 000 002 131 - 7 10 2 (9-22)
Penn State. 020 000 000 - 2 7 3 (17-12)
WP-Brady Devereux (2-0) Save-Chase Smith(3)
LP-Virbitsky, Kyle (2-4) T-3;26 A-449
HR PSU - Kremer, Kris (4)

Apr 12, 2019 at University Park, Pa. Nebraska... 000 003 000 - 3 4 1 (18-10) Penn State. 200 000 000 - 2 7 0 (17-13) WP-Waldron, Matt (5-0) Save-Gomes, Colby(5) LP-Mellott, Mason (4-2) T-2:33 A-334 HR NEB - Watson, Keegan (3)

Apr 13, 2019 at University Park, Pa.
Nebraska... 002 001 100 - 4 6 1 (19-10)
Penn State. 100 010 000 - 2 10 4 (17-14)
WP-Eddins, Reece (3-2) Save-Gomes, Colby(6)
LP-Mock, Eric (2-2) T-3:01 A-0

Apr 13, 2019 at University Park, Pa. Nebraska... 000 100 020 - 3 7 0 (20-10) Penn State. 001 000 000 - 1 2 0 (17-15) WP-Waldron, Mike (2-0) Save-Schanaman, Shay(2) LP-Virbitsky, Kyle (2-5) T-2:55 A-1351 A-1351

Apr 19, 2019 at Champaign, Ill.Penn State. 001 000 000 0 - 1 4 2 (17-16) **Illinois... 000 000 100 1 - 2 9 0 (23-13)**WP-Leland, Sean (4-2) LP-Mellott, Mason (4-3) T-3:10 A-516

Apr 20, 2019 at Champaign, Ill.
Penn State. 030 210 000 - 6 6 0 (17-17)
Illinois... 500 011 00X - 7 11 0 (24-13)
WP-Harris, Josh (3-2) Save-Acton,
Garrett(12) LP-Larkin, Conor (2-2) T-3:02
A-1279 HR PSU - Ford, Ryan (1)

Apr 21, 2019 at Champaign, Ill.
Penn State. 100 000 011 - 3 8 0 (17-18)
Illinois... 001 300 00X - 4 6 1 (25-13)
WP-Watson, Cyrillo (4-1) Save-Acton,
Garrett(13) LP-Virbitsky, Kyle (2-6) T-2:
A-1113 A-1113 e
HR PSU - Sbranti, Shea (1)
HR ILL - Taylor, Zac (6)

Apr 24, 2019 at University Park, Pa. Lafayette.. 000 000 200 - 2 11 0 (14-25) Penn State. 010 011 00X - 3 5 2 (18-18) WP-Larkin, Conor (3-2) Save-Mellott, Mason(5) LP-O'Connor, Ethan (0-3) T-2:33 A-616 HR PSU - Williams, Justin (3)

TEAM GAME HIGHS

Batting		
At bats:	42	at UCF (Mar 10, 2019)
Runs scored:	16	vs Youngstown State (Apr 09, 2019)
Hits:	13	(4 games)
RBIs:	14	vs Youngstown State (Apr 09, 2019)
Doubles:	6	at Pittsburgh (Mar 12, 2019)
Triples:	3	vs UMass Lowell (Mar 16, 2019)
Home runs:	3	vs Duke (Mar 02, 2019 at Bradenton, Fla.)
	3 3 3	at UCF (Mar 10, 2019)
Total bases:	25	vs UMass Lowell (Mar 16, 2019)
Walks:	10	vs UMass Lowell (Mar 17, 2019)
	10	vs Bucknell (Apr 02, 2019)
Strikeouts:	16	at Indiana (Apr 06, 2019)
Sac hits:	2	vs UMass Lowell (Mar 15, 2019)
Sac flies:	2 2 3 3 3 4	(4 games)
Stolen bases:	3	vs Fairfield (Feb 25, 2019 at Cary, N.C.)
	3	vs Duke (Mar 03, 2019 at Bradenton, Fla.)
	3	vs Bucknell (Apr 02, 2019)
Hit by pitch:	4	vs UMass Lowell (Mar 15, 2019)
Caught stealing:	2	(5 games)
Runners LOB:	13	at UCF (Mar 10, 2019)
	13	at Pittsburgh (Mar 12, 2019)
	13	vs UMass Lowell (Mar 17, 2019)
Hit into DP:	3	vs Duke (Mar 03, 2019 at Bradenton, Fla.)
Fielding		
Putouts:	33	vs Fairfield (Feb 24, 2019 at Cary, N.C.)
Assists:	16	vs UMass Lowell (Mar 17, 2019)
Errors:	4	(8 games)
Passed balls:	1	(9 games)
DPs turned:	3	vs Binghamton (Mar 26, 2019)
Pitching		
Innings pitched:	11.0	vs Fairfield (Feb 24, 2019 at Cary, N.C.)
Runs allowed:	18	vs St. Bonaventure (Apr 03, 2019)
Earned runs:	15	vs St. Bonaventure (Apr 03, 2019)
Walks allowed:	11	vs Duke (Mar 01, 2019 at Bradenton, Fla.)
Strikeouts:	17	vs Minnesota (Mar 23, 2019)
Hits allowed:	21	vs St. Bonaventure (Apr 03, 2019)
Doubles allowed:	5	vs Duke (Mar 02, 2019 at Bradenton, Fla.)
	5	vs St. Bonaventure (Apr 03, 2019)
Triples allowed:	3	vs Youngstown State (Apr 09, 2019)
Homers allowed:	2	(5 games)
Wild pitches:	4	vs Monmouth (Feb 17, 2019 at Cary, NC)
	5 5 2 4 4 5	at Purdue (Mar 31, 2019)
Hit batters:	5	vs Pittsburgh (Apr 10, 2019)

OPPONENT TEAM GAME HIGHS

Batting

Dutting		
At bats: Runs scored: Hits: RBIs: Doubles: Triples: Home runs: Total bases: Walks: Strikeouts: Sac hits:	47 18 21 14 5 5 3 2 30 11 17 3	vs St. Bonaventure (Apr 03, 2019) vs Duke (Mar 02, 2019 at Bradenton, Fla.) vs St. Bonaventure (Apr 03, 2019) vs Youngstown State (Apr 09, 2019) vs St. Bonaventure (Apr 03, 2019) vs Duke (Mar 01, 2019 at Bradenton, Fla.) vs Minnesota (Mar 23, 2019) at Purdue (Mar 29, 2019)
Sac flies: Stolen bases:	3 4 3 3 5 2	vs Duke (Mar 01, 2019 at Bradenton, Fla.) vs Bucknell (Apr 02, 2019) vs Youngstown State (Apr 09, 2019) at Illinois (Apr 21, 2019)
Hit by pitch: Caught stealing: Runners LOB: Hit into DP:	5 2 17 3	vs Pittsburgh (Apr 10, 2019) vs Fairfield (Feb 24, 2019 at Cary, N.C.) vs Pittsburgh (Apr 10, 2019) vs Binghamton (Mar 26, 2019)
Fielding		
Putouts: Assists: Errors:	32 13 4 4	vs Fairfield (Feb 24, 2019 at Cary, N.C.) vs Fairfield (Feb 24, 2019 at Cary, N.C.) at Pittsburgh (Mar 12, 2019) vs Bucknell (Apr 02, 2019)
Passed balls:	2	at Indiana (Apr 06, 2019)
DPs turned:	3	vs Duke (Mar 03, 2019 at Bradenton, Fla.)
Pitching Innings pitched: Runs allowed: Earned runs: Walks allowed: Strikeouts: Hits allowed: Doubles allowed: Homers allowed: Homers allowed: Wild pitches: Hit batters:	10.2 16 16 10 10 10 16 13 6 3 3 3 3 4	vs Fairfield (Feb 24, 2019 at Cary, N.C.) vs Youngstown State (Apr 09, 2019) vs Youngstown State (Apr 09, 2019) vs UMass Lowell (Mar 17, 2019) vs Bucknell (Apr 02, 2019) at Indiana (Apr 06, 2019) (4 games) at Pittsburgh (Mar 16, 2019) vs UMass Lowell (Mar 16, 2019) vs Duke (Mar 02, 2019 at Bradenton, Fla.) at UCF (Mar 10, 2019) vs Bucknell (Apr 02, 2019) at Indiana (Apr 06, 2019) vs UMass Lowell (Mar 15, 2019)

INDIVIDUAL GAME HIGHS

TUUL	VIL	JUAL GAME HIGHS
Batting		
At bats:	6	(5 games)
Runs scored:	3	(6 games)
Hits:	4	Kremer, Kris vs Duke (Mar 02, 2019 at Bradenton, Fla.)
DDI	4	Kremer, Kris at UCF (Mar 10, 2019)
RBIs: Doubles:		Kremer, Kris vs Duke (Mar 02, 2019 at Bradenton, Fla.) Homer, Gavin at UCF (Mar 09, 2019)
Joubles.	2	Padilla, Jacob vs UMass Lowell (Mar 16, 2019)
Triples:	1	(11 games)
Home runs:	3	Kremer, Kris vs Duke (Mar O2, 2019 at Bradenton, Fla.)
Total bases:	13	Kremer, Kris vs Duke (Mar 02, 2019 at Bradenton, Fla.)
Walks:	3	(5 games)
Strikeouts:	4	(4 games)
Sac hits:	1	(6 games)
Sac flies: Stolen bases:	1	(16 games) Homer, Gavin vs Lafayette (Apr 24, 2019)
Hit by pitch:	2	Homer, Gavin vs Lalayette (Apr 24, 2019)
Caught stealing:	1	(17 games)
Runners LOB:	7	Kremer, Kris vs UMass Lowell (Mar 16, 2019)
ielding		
outouts:	16	Sloniger, Ryan vs Minnesota (Mar 23, 2019)
Assists:	5	Biasi, Dante at Purdue (Mar 29, 2019)
rrors:	2	(8 games)
Passed balls:	1	(9 games)
Pitching		
nnings pitched:	8.2	Mock, Eric vs Fairfield (Feb 25, 2019 at Cary, N.C.
Runs allowed:	6 6	Dees, Bailey vs Duke (Mar 02, 2019 at Bradenton, Fla.
	6	Shingledecker, Tyl vs Youngstown State (Apr 09, 2019) Mock, Eric at Illinois (Apr 20, 2019)
arned runs:	6	Dees, Bailey vs Duke (Mar 02, 2019 at Bradenton, Fla.
dirica rans.	6	Mock, Eric at Illinois (Apr 20, 2019
Walks allowed:	6	Biasi, Dante vs Nebraska (Apr 12, 2019
Strikeouts:	13	Biasi, Dante vs UMass Lowell (Mar 15, 2019
lits allowed:	8	Mock, Eric vs Minnesota (Mar 24, 2019
	8	Mellott, Mason vs Youngstown State (Apr 09, 2019
	8	Mock, Eric at Illinois (Apr 20, 2019
Doubles allowed:	3	Mellott, Mason vs Duke (Mar 02, 2019 at Bradenton, Fla. Virbitsky, Kyle at Indiana (Apr 06, 2019
Friples allowed:	2	Mock, Eric vs Fairfield (Feb 25, 2019 at Cary, N.C.
ripies alloweu.	2	Freilich, Jared vs St. Bonaventure (Apr 03, 2019
Homers allowed:	2	Dees, Bailey vs Duke (Mar 02, 2019 at Bradenton, Fla.
	2	Mock, Eric vs Minnesota (Mar 24, 2019)
Wild pitches:	3	Mock, Eric vs Monmouth (Feb 17, 2019 at Cary, NC
	3 2 2 2 2 2 3 3	Gambino, Ralph vs Pittsburgh (Apr 10, 2019)
Hit batters:	2	(5 games)

OPPONENT INDIV. GAME HIGHS

OLLOWI	7.	IT HADIA' OUMT HIGH
Batting		
At bats:	6	(8 games)
Runs scored:	6	Henshaw vs St. Bonaventure (Apr 03, 2019)
Hits:		Higgins vs St. Bonaventure (Apr 03, 2019)
	5	SWARMER, D. vs Youngstown State (Apr 09, 2019)
RBIs:	5 5 6	Taylor, K. vs Duke (Mar 03, 2019 at Bradenton, Fla.)
115101	6	Higgins vs St. Bonaventure (Apr 03, 2019)
Doubles:	1	(53 games)
Triples:		Gethings vs Fairfield (Feb 25, 2019 at Carv. N.C.)
	2	DICKERSON, D vs Youngstown State (Apr 09, 2019)
Home runs:	2 2 9 3 5	Taylor, K. vs Duke (Mar 03, 2019 at Bradenton, Fla.)
Total bases:	9	Alejo, R. at UCF (Mar 09, 2019)
Walks:	3	(4 games)
Strikeouts:	5	FARRAR, Z. vs Youngstown State (Apr 09, 2019)
Sac hits:	2	NASONTI, L. vs Youngstown State (Apr 09, 2019)
Sac flies:	1	(14 games)
Stolen bases:	3	GLENN, B. vs Youngstown State (Apr 09, 2019)
Hit by pitch:	3 2 2 2	Marren vs Bucknell (Apr 02, 2019)
	2	Ashley at Indiana (Apr 06, 2019)
	2	O'Farrell vs Pittsburgh (Apr 10, 2019)
Caught stealing:	1	(10 games)
Runners LOB:	6	Yalowitz at Illinois (Apr 20, 2019)
Fieldina		
Putouts:	16	Cross at Indiana (Apr 06, 2019)
Assists:	6	Gethings vs Fairfield (Feb 24, 2019 at Cary, N.C.)
	6	Walker at Indiana (Apr 06, 2019)
Errors:		(6 games)
Passed balls:	2	Cross at Indiana (Apr 06, 2019)
Pitching		
Innings pitched:	7.0	(6 games)
Runs allowed:	8	SNYDER, J. vs Youngstown State (Apr 09, 2019)
Farned runs:	8	SNYDER, J. vs Youngstown State (Apr 09, 2019)
Walks allowed:	7	Fusco vs UMass Lowell (Mar 17, 2019)
Strikeouts:	13	Saalfrank at Indiana (Apr 06, 2019)
Hits allowed:	10	Williams, C. at UCF (Mar 08, 2019)
	10	Rand vs UMass Lowell (Mar 16, 2019)
Doubles allowed:	4	Schuermann G at UCF (Mar 09, 2019)
Triples allowed:	2	Rand vs UMass Lowell (Mar 16, 2019)
Homers allowed:	1	(20 games)
Wild pitches:	3	Saalfrank at Indiana (Apr 06, 2019)
Hit batters:	4	Metelski vs UMass Lowell (Mar 15, 2019)
		,

LAST TIME

	LAST TIME
INDIVIDUAL	V: V
4 Hits in a Game 5 Hits in a Game	Kris Kremer (4); at UCF, Mar. 10, 2019 J.C. Coban (5); at Houston Baptist, Mar. 8, 2013
7 At Bats in a GameAaron N	Novak (7), James Coates (7), Greg Guers (7); Illinois, Apr. 25, 2015
5 Runs in a Game	Tommy Gibson (4); Xavier, May 11, 2018 Ben Heath (5); Michigan State, May 1, 2010 Derek Bochna (6); vs. Chicago State, Mar. 9, 1993
2 Doubles in a Game3 Doubles in a Game	
2 Triples in a Game	Lance Thompson (2); Illinois, May 1, 2005
3 Home Runs in a Game Back-to-Back Home Runs Lead Off Home Run Walk Off Home RunGavin I Grand Slam Inside the Park Home Run	Kris Kremer (3); vs. No. 21 Duke, Mar. 2, 2019 Kris Kremer (3); vs. No. 21 Duke, Mar. 2, 2019 Gavin Homer & Jordan Bowersox; at UCF, Mar. 10, 2019 Gavin Homer; vs. No. 21 Duke, Mar. 2, 2019 Homer (2 outs, Bot 1), None on, Tied); Fairfield, Feb. 24, 2019 (G1) Gavin Homer; at UCF, Mar. 10, 2019 Kris Kremer; Pitt, Apr. 10, 2019
7 RBIs in a Game	Kris Kremer (6); vs. No. 21 Duke, Mar. 2, 2019
10+ Bases in a Game	Kris Kremer (13); vs. No. 21 Duke, Mar. 2, 2019
4 Strikeouts in a Game	Derek Orndorff (4); Cornell, Mar. 29, 2018 Conlin Hughes (4); at Illinois, Apr. 19, 2019 Ryan Clark (5); at Iowa, May 7, 201
4 Stolen Bases in a Game	Mason Nadeau (3); at Rutgers, Mar. 25, 2018 Ray Lopez (4); Lock Haven, Apr. 4, 1991
3+ Hit By Pitch in a Game	
Complete Game Win	
10+ Strikeouts in a Game12+ Strikeouts in a Game	Dante Biasi (12); Minnesota, Mar. 23, 2019 Dante Biasi (12); Minnesota, Mar. 23, 2019
Designated Hitter Came into the Field	Ryan Sloniger; vs. Pittsburgh, May 8, 2018 Schuyler Bates; at Pittsburgh, Apr. 5, 2017
Scored 30+ Runs Scored 10+ Runs in an Inning	
Totaled 15+ Hits in a Game Totaled 20+ Hits in a Game	
2+ Triples	6; at Pittsburgh, Mar. 12, 2019 3; UMass Lowell, Mar. 16, 2019 4; Illinois, May 12, 2012
	8; NYIT, Mar. 19, 2014
Shut Out - At home	at Indiana, Apr. 5, 2015
Was Shut Out - At home	at Purdue, Mar. 29, 2019 Ohio State, Apr. 13, 2018 at Purdue, Mar. 29, 2019
	at Northwestern, Apr. 15-17, 2016
	UMass Lowell, Mar. 15-17, 2019 sat GCU, Mar. 8-10, 2018
Walked 10+	
Struck Out 15+	10; Lafayette, Apr. 24, 2019 15; UMass Lowell, Mar. 15, 2019
Walk Off Win Walk Off Loss	UMass Lowell (10th - Single - Ryan Ford), Mar. 17, 2019 at Illinois (10th - Single - Ben Troike), Apr. 19, 2019
Turned a Triple Play Turned 2 Triple Plays in a Game	Michigan State, May 6, 2014 Michigan State, May 6, 2014 Michigan State, May 6, 2014
	vs. Fairfield, Feb. 24, 2019
	vs. NYIT, Mar. 11, 2016
Lost in Extra Innings	UMass Lowell, Mar. 17, 2019 (10) at Purdue, Mar. 31, 2019 (10)
Game Shortened Due to Weather - At h Game Shortened Due to Weather - Awa	

STARTING LINEUPS

BY POSITION (Team W-	L record when	starter)
PITCHER:		
38 Biasi, Dante	10	(5-5)
44 Dees, Bailey	9	(5-4)
12 Mock, Eric		
25 Larkin, Conor		
3 Bartels, Cole	3	(2-1)
36 Shingledecker, Ty		
42 Virbitsky, Kyle	1	(0-1)
CATCHER:		
11 Sloniger, Ryan	19	(8-11)
39 Padilla, Jacob	15	(8-7)
27 Sbranti, Shea	2	(2-0)
FIRST BASE:		
9 Hendershot, Parke	32	(14-18)
11 Sloniger, Ryan	3	(3-0)
27 Sbranti, Shea	1	(1-0)
SECOND BASE:		
40 Homer, Gavin	18	(13-5)
23 Kremer, Kris	15	(4-11)
4 Klemann, Connor		
THIRD BASE:		` ′
33 Williams, Justin	19	(8-11)
4 Klemann, Connor		
SHORTSTOP:		(10 //
2 Hughes, Conlin	34	(18-16)
7 Payton Isaiah	1	(0-1)
7 Payton, Isaiah 23 Kremer, Kris	1	(0-1)
LEFT FIELD:		(0 1)
23 Kremer, Kris	17	(11-6)
40 Homer, Gavin		
20 Nadeau, Mason	5	(2-3)
34 Ford, Ryan	1	(1-0)
14 Hippenhammer, Mac	1	(n-1)
CENTER FIELD:	/	(0 1)
13 Bowersox, Jordan	36	(18-18)
RIGHT FIELD:		(10 10)
14 Hippenhammer, Mac	20	(6-14)
17 Robison, Curtis		
34 Ford, Ryan		
23 Kremer, Kris		
20 Nadeau, Mason	2	(O-1)
DESIGNATED HITTER:		(0 1)
34 Ford, Ryan	Q	(1-5)
11 Sloniger, Ryan	J	(7_1)
27 Sbranti, Shea	/	(4.2)
9 Hendershot, Parke		
40 Homer, Gavin		
14 Hippenhammer, Mac	4 າ	(2.0)
39 Padilla, Jacob	∠	(Z-U)
4 Klemann, Connor		
20 Nadeau, Mason	[(U-I)

HINEOI O		
BY LINEUP SPOT (Team \ LEADOFF:	W-L record when	starter)
40 Homer, Gavin	20	(11-9)
23 Kremer, Kris		
20 Nadeau, Mason	3	(0-3)
34 Ford, Ryan		
13 Bowersox, Jordan	1	(0-1)
2 Hughes, Conlin	1	(0-1)
2ND SPOT: 13 Bowersox, Jordan	26	/11 1E\
27 Sbranti, Shea		
11 Sloniger, Ryan		
4 Klemann, Connor	1	(0-1)
34 Ford, Ryan	1	(0-1)
3RD SPOT:		
9 Hendershot, Parke		
23 Kremer, Kris 4 Klemann, Connor		
11 Sloniger, Ryan	0	(b-U)
13 Bowersox, Jordan	2	(U-Z) (1-1)
34 Ford, Ryan	1	(0-1)
40 Homer, Gavin	1	(0-1)
CLEANUP:		
9 Hendershot, Parke	17	(9-8)
11 Sloniger, Ryan		
23 Kremer, Kris		
4 Klemann, Connor	5	(2-1)
33 Williams, Justin 39 Padilla, Jacob	5	(1-2)
34 Ford, Ryan	1	(U-I)
5TH SPOT:		(0-1)
11 Sloniger, Ryan	10	(5-5)
23 Kremer, Kris		
13 Bowersox, Jordan		
40 Homer, Gavin	4	(0-4)
39 Padilla, Jacob		
27 Sbranti, Shea		
9 Hendershot, Parke	2	(1-1)
20 Nadeau, Mason]	(1-0)
34 Ford, Ryan		(1-0)
6TH SPOT: 23 Kremer, Kris	7	(2.5)
39 Padilla, Jacob		
11 Sloniger, Ryan		
4 Klemann, Connor		
33 Williams, Justin		
40 Homer, Gavin	2	(0-2)
34 Ford, Ryan		
17 Robison, Curtis		
13 Bowersox, Jordan		
20 Nadeau, Mason		
14 Hippenhammer, Mac 7TH SPOT:		(1-0)
14 Hippenhammer, Mac	q	(2-7)
2 Hughes, Conlin	8	(8-0)
33 Williams, Justin		
17 Robison, Curtis		
39 Padilla, Jacob	3	(1-2)
4 Klemann, Connor		
11 Sloniger, Ryan		
34 Ford, Ryan		
23 Kremer, Kris	1	(0-1)
8TH SPOT: 2 Hughes, Conlin	0	(2.7)
33 Williams, Justin		
17 Robison, Curtis		
14 Hippenhammer, Mac		
39 Padilla, Jacob		
34 Ford, Ryan		
20 Nadeau, Mason	2	(0-2)
40 Homer, Gavin		
27 Sbranti, Shea	2	(1-1)
11 Sloniger, Ryan	1	(1-0)
4 Klemann, Connor	1	(0-1)
9TH SPOT:	10	(0.0)
2 Hughes, Conlin14 Hippenhammer, Mac	ai	(ठ-ठ) (७-४)
40 Homer, Gavin		
4 Klemann, Connor		
33 Williams, Justin		
7 Payton, Isaiah		
-		. /

TEAM GAME-BY-GAME

Batting (All games)

Date	Opponent	ab	r	h	rbi	2b	3b	hr	tb	bb	ibb	sb	CS	hbp	sac	sf	gdp	k	ро	а	е	lob	avg
Feb 15	vs Monmouth	29	1	4	1	0	0	0	4	2	0	1	0	2	0	0	0	7	27	9	2	7	.138
Feb 16	vs Monmouth	30	7	8	6	1	0	0	9	7	0	1	1	1	1	0	1	8	27	6	1	8	.203
Feb 17	vs Monmouth	33	6	11	6	2	0	1	16	4	0	1	2	1	0	1	0	8	27	4	1	9	.250
Feb 24	vs Fairfield	36	5	8	4	1	0	1	12	5	1	1	0	1	1	2	1	6	33	12	3	8	.242
Feb 24	vs Fairfield	29	6	8	6	1	1	0	11	3	1	2	0	3	0	1	2	11	27	9	2	6	.248
Feb 25	vs Fairfield	27	4	4	3	0	0	1	7	0	0	3	2	3	1	0	0	7	27	7	0	3	.234
Mar 01	vs Duke	30	0	0	0	0	0	0	0	2	0	0	0	0	0	0	0	11	27	3	4	5	.201
Mar 02	vs Duke	35	8	11	8	2	0	3	22	4	0	2	1	0	0	0	0	13	27	9	1	7	.217
Mar 03	vs Duke	32	2	7	2	1	1	1	13	5	0	3	0	2	0	0	3	13	27	5	2	10	.217
Mar 08	at UCF	39	5	13	5	2	0	0	15	3	0	1	0	2	0	0	0	12	27	6	1	12	.231
Mar 09	at UCF	33	3	7	2	4	0	0	11	3	0	2	0	1	0	0	1	13	24	9	3	7	.229
Mar 10	at UCF	42	11	13	9	0	0	3	22	6	0	1	0	3	0	0	0	9	27	12	1	13	.238
Mar 12	at Pittsburgh	38	7	10	7	6	0	0	16	8	0	1	2	0	0	1	0	10	27	12	0	13	.240
Mar 15	UMASS LOWELL	23	3	4	3	0	0	1	7	2	0	1	2	4	2	1	0	5	27	10	0	5	.237
Mar 16	UMASS LOWELL	39	7	13	5	3	3	1	25	3	0	2	0	0	0	0	0	10	27	7	4	9	.244
Mar 17	UMASS LOWELL	29	3	4	3	0	0	0	4	10	0	1	0	1	0	1	1	9	30	16	0	13	.239
*Mar 23	MINNESOTA	31	1	5	1	1	0	0	6	3	0	0	0	0	0	0	1	9	27	6	4	7	.234
*Mar 24	MINNESOTA	34	5	7	5	2	0	0	9	5	0	2	1	0	0	0	0	10	27	9	4	7	.233
*Mar 24	MINNESOTA	31	6	6	6	1	0	1	10	5	0	0	0	0	0	1	1	5	27	9	0	4	.231
Mar 26	BINGHAMTON	31	5	10	5	2	0	0	12	3	0	0	2	1	0	1	0	10	27	11	0	7	.235
*Mar 29	at Purdue	31	0	4	0	1	1	0	7	2	0	0	0	1	0	0	0	13	24	14	2	7	.230
*Mar 31	at Purdue	36	1	10	1	1	0	0	11	3	0	0	1	0	0	0	2	15	29	11	1	8	.233
Apr 02	BUCKNELL	28	9	9	7	1	0	0	10	10	0	3	1	2	1	2	2	4	27	9	4	12	.236
Apr 03	ST. BONAVENTURE	38	6	11	5	3	0	0	14	4	0	0	0	0	0	0	0	6	27	8	4	9	.239
*Apr 05	at Indiana	34	3	8	3	2	0	1	13	5	0	0	0	0	0	0	0	11	27	6	0	9	.238
*Apr 06	at Indiana	30	3	7	3	0	0	0	7	3	0	0	1	2	0	1	2	7	24	8	0	6	.238
*Apr 06	at Indiana	33	2	6	1	1	1	1	12	2	0	1	0	0	0	0	1	16	24	3	0	6	.236
Apr 09	YOUNGSTOWN STATE	37	16	13	14	3	1	1	21	9	1	2	0	3	0	2	0	9	27	10	4	9	.241
Apr 10	PITTSBURGH	36	2	7	2	1	0	1	11	3	0	1	0	0	0	0	0	14	27	7	3	10	.239
*Apr 12	NEBRASKA	33	2	7	2	0	0	0	7	1	0	1	0	0	0	0	1	4	27	5	0	5	.238
*Apr 13	NEBRASKA	36	2	10	2	0	1	0	12	1	0	0	0	0	0	0	1	7	27	6	4	8	.239
*Apr 13	NEBRASKA	28	1	2	1	0	0	0	2	4	0	0	0	0	0	0	1	8	27	5	0	4	.235
*Apr 19	at Illinois	33	1	4	1	1	1	0	7	4	0	0	0	1	0	0	1	15	29	10	2	7	.232
*Apr 20	at Illinois	31	6	6	6	2	0	1	11	3	0	0	0	0	0	2	0	5	24	4	0	3	.230
*Apr 21	at Illinois	35	3	8	2	2	0	1	13	1	0	1	0	1	0	0	1	9	24	10	0	7	.230
Apr 24	LAFAYETTE	29	3	5	3	1	1	1	11	2	0	2	1	1	0	0	0	3	27	6	2	5	.229
Totals		1179	155	270	140	48	11	20	400	140	3	36	17	36	6	16	23	332	967	293	59	275	.229

TEAM GAME-BY-GAME

Pitching (All games)

Date	Opponent	ip	h	r	er	bb	S0	2b	3b	hr	wp	bk	hbp	dp	ibb	score	W-l	SV	era
Feb 15	vs Monmouth	9.0	3	0	0	2	5	0	0	0	0	0	1	0	0	1-0	1-0	0	0.00
Feb 16	vs Monmouth	9.0	2	0	0	3	9	0	1	0	0	0	0	0	0	7-0	2-0	1	0.00
Feb 17	vs Monmouth	9.0	3	4	3	4	13	1	0	0	4	0	2	0	0	6-4	3-0	2	1.00
Feb 24	vs Fairfield	11.0	8	4	3	3	12	3	0	0	1	0	1	1	0	5-4	4-0	2	1.42
Feb 24	vs Fairfield	9.0	7	5	4	4	13	0	0	2	0	0	1	0	0	6-5	5-0	3	1.91
Feb 25	vs Fairfield	9.0	4	2	2	2	6	0	2	0	1	0	0	0	0	4-2	6-0	4	1.93
Mar 01	vs Duke	9.0	8	14	10	11	12	2	1	1	1	1	3	0	0	0-14	6-1	4	3.05
Mar 02	vs Duke	9.0	11	7	7	1	9	5	0	2	0	0	1	2	0	8-7	7-1	4	3.53
Mar 03	vs Duke	9.0	12	9	9	5	11	2	1	2	1	0	2	0	0	2-9	7-2	4	4.12
Mar 08	at UCF	9.0	3	2	1	4	10	0	0	0	0	0	1	0	0	5-2	8-2	5	3.82
Mar 09	at UCF	8.0	8	5	5	4	10	1	1	2	1	0	2	1	0	3-5	8-3	5	3.96
Mar 10	at UCF	9.0	9	5	4	2	5	1	0	0	0	0	3	0	0	11-5	9-3	5	3.96
Mar 12	at Pittsburgh	9.0	10	3	3	2	10	1	0	0	0	0	1	1	0	7-3	10-3	6	3.89
Mar 15	UMASS LOWELL	9.0	4	1	1	3	15	1	0	0	0	0	0	0	0	3-1	11-3	7	3.69
Mar 16	UMASS LOWELL	9.0	7	6	3	6	14	2	0	0	0	0	0	0	1	7-6	12-3	7	3.64
Mar 17	UMASS LOWELL	10.0	9	2	2	6	10	2	0	0	0	0	0	1	0	3-2	13-3	7	3.51
*Mar 23	MINNESOTA	9.0	5	5	1	2	17	2	0	0	0	0	1	0	0	1-5	13-4	7	3.37
*Mar 24	MINNESOTA	9.0	12	7	5	4	9	2	0	1	0	0	0	0	0	5-7	13-5	7	3.46
*Mar 24	MINNESOTA	9.0	11	8	8	5	8	2	0	2	0	0	0	1	0	6-8	13-6	7	3.69
Mar 26	BINGHAMTON	9.0	9	3	3	8	14	2	0	0	0	0	1	3	0	5-3	14-6	7	3.66
*Mar 29	at Purdue	8.0	8	1	1	3	7	1	0	0	0	0	1	2	1	0-1	14-7	7	3.55
*Mar 31	at Purdue	9.2	5	2	1	5	9	1	0	0	4	0	1	0	0	1-2	14-8	7	3.43
Apr 02	BUCKNELL	9.0	4	3	2	9	10	0	0	0	1	0	2	1	0	9-3	15-8	7	3.36
Apr 03	ST. BONAVENTURE	9.0	21	18	15	6	10	5	2	0	1	0	2	0	0	6-18	15-9	7	3.85
*Apr 05	at Indiana	9.0	2	0	0	1	12	1	0	0	0	0	2	0	0	3-0	16-9	8	3.69
*Apr 06	at Indiana	8.0	11	5	5	2	8	3	0	1	0	0	1	1	0	3-5	16-10	8	3.76
*Apr 06	at Indiana	8.0	4	3	3	2	10	1	0	0	1	0	3	0	0	2-3	16-11	8	3.75
Apr 09	YOUNGSTOWN STATE	9.0	17	15	11	4	13	1	3	0	0	0	1	0	0	16-15	17-11	8	4.01
Apr 10	PITTSBURGH	9.0	10	7	6	7	12	2	0	0	3	0	5	0	1	2-7	17-12	8	4.07
*Apr 12	NEBRASKA	9.0	4	3	3	6	9	0	0	1	1	1	0	0	0	2-3	17-13	8	4.04
*Apr 13	NEBRASKA	9.0	6	4	1	6	10	1	0	0	1	0	2	0	0	2-4	17-14	8	3.94
*Apr 13	NEBRASKA	9.0	7	3	2	5	12	1	0	0	0	0	0	0	0	1-3	17-15	8	3.88
*Apr 19	at Illinois	9.2	9	2	1	7	12	1	2	0	0	0	1	1	1	1-2	17-16	8	3.78
*Apr 20	at Illinois	8.0	11	7	7	6	10	3	2	0	0	0	1	0	0	6-7	17-17	8	3.89
*Apr 21	at Illinois	8.0	6	4	4	3	3	2	0	1	0	0	2	0	0	3-4	17-18	8	3.91
Apr 24	LAFAYETTE	9.0	11	2	1	1	10	1	0	0	0	0	1	0	0	3-2	18-18	9	3.83
Totals		322.1	281	171	137	154	369	53	15	15	21	2	45	15	4	155-171	18-18	9	3.83

LAST 10 STATS

Record: 2-8 Home: 2-4 Away: 0-4 Big Ten: 0-7

Player	avg	gp-gs	ab	r	h	2b	3b	hr	rbi	tb	slg%	bb	hp	so	gdp	ob%	sf	sh	sb-att	ро	а	е	fld%
13 Bowersox, Jordan	.385	10-10	39	7	15	3	1	0	3	20	.513	5	0	6	0	.455	0	0	2-2	27	0	1	.964
33 Williams, Justin	.344	10-9	32	6	11	3	0	2	6	20	.625	2	1	8	0	.389	1	0	0-0	6	8	2	.875
40 Homer, Gavin	.233	9-9	30	5	7	0	0	1	4	10	.333	3	3	6	0	.361	0	0	2-2	10	0	1	.909
9 Hendershot, Parker	.225	10-10	40	1	9	0	1	0	6	11	.275	2	1	11	3	.279	0	0	0-0	60	2	0	1.000
2 Hughes, Conlin	.185	9-9	27	5	5	1	1	0	2	8	.296	4	1	8	0	.303	1	0	1-1	8	18	3	.897
23 Kremer, Kris	.147	10-9	34	2	5	0	0	1	1	8	.235	3	0	10	1	.216	0	0	2-2	13	18	0	1.000
14 Hippenhammer, Mac	.125	10-9	32	2	4	1	1	0	0	7	.219	0	0	14	0	.125	0	0	0-0	16	0	1	.941
11 Sloniger, Ryan	.074	8-8	27	1	2	1	0	0	3	3	.111	5	0	6	2	.212	1	0	0-1	66	1	1	.985
27 Sbranti, Shea	.333	3-1	6	1	2	0	0	1	1	5	.833	0	0	0	0	.333	0	0	0-0	0	0	0	.000
34 Ford, Ryan	.190	8-4	21	4	4	1	0	1	7	8	.381	1	0	6	0	.217	1	0	0-0	0	0	0	.000
20 Nadeau, Mason	.118	6-4	17	2	2	0	0	0	1	2	.118	3	0	6	0	.250	0	0	1-1	14	0	1	.933
39 Padilla, Jacob	.077	4-4	13	1	1	1	0	0	0	2	.154	2	0	5	0	.200	0	0	0-0	36	2	1	.974
4 Klemann, Connor	.077	4-4	13	1	1	0	1	0	0	3	.231	0	0	4	0	.077	0	0	0-0	4	4	2	.800
22 Orndorff, Derek	.000	3-0	0	0	0	0	0	0	0	0	.000	0	0	0	0	.000	0	0	0-0	1	0	0	1.000
Totals	.205	10	331	38	68	11	5	6	34	107	.323	30	6	90	6	.280	4	0	8-9	263	66	15	.956
Opponents	.250	10	340	50	85	13	7	2	44	118	.347	47	16	101	1	.363	5	6	11-11	269	81	6	.983

LOB - Team (64), Opp (103). DPs turned - Team (1), Opp (6). CI - Team (2), Sloniger 1, Padilla 1. IBB - Team (1), Sloniger 1, Opp (2).

(Last 10 Sorted by Earned run avg)

Player	era	w-l	app gs	cg	sho	sv	ip	h	r	er	bb	so	2b	3b	hr	b/avg	wp	hp	bk	sfa	sha
25 Larkin, Conor	1.15	1-2	4 2	C	0/0	0	15.2	16	2	2	3	21	4	1	0	.258	1	4	0	0	2
38 Biasi, Dante	1.74	0-0	2 2	C	0/0	0	10.1	6	2	2	9	13	1	1	1	.162	1	1	1	0	0
44 Dees, Bailey	2.61	0-0	2 2	C	0/0	0	10.1	6	3	3	5	13	1	0	0	.162	0	2	0	0	0
36 Shingledecker, Tyler	2.92	0-0	4 1	C	0/0	0	12.1	9	9	4	6	12	2	1	0	.191	1	2	0	1	0
18 Mellott, Mason	4.15	0-2	4 0	C	0/0	1	13.0	18	8	6	6	14	0	2	0	.340	0	0	0	1	2
12 Mock, Eric	5.91	0-1	2 2	C	0/0	0	10.2	13	9	7	8	13	3	1	0	.283	0	1	0	0	1
42 Virbitsky, Kyle	6.00	1-3	4 1	C	0/0	0	9.0	8	7	6	5	11	0	0	1	.250	0	3	0	2	0
28 Gagnon, Hutch	8.10	0-0	5 0	C	0/0	0	3.1	4	3	3	3	3	2	1	0	.308	0	1	0	0	1
6 Gambino, Ralph	9.00	0-0	1 0	C	0/0	0	1.0	0	1	1	1	0	0	0	0	.000	3	1	0	1	0
49 Freilich, Jared	22.50	0-0	2 0	0	0/0	0	2.0	5	6	5	1	1	0	0	0	.455	0	1	0	0	0
Totals	4.00	2-8	10 10	C	0/0	1	87.2	85	50	39	47	101	13	7	2	.250	6	16	1	5	6
Opponents	3.71	8-2	10 10	C	0/0	7	89.2	68	38	37	30	90	11	5	6	.205	7	6	2	4	0

PB - Team (2), Sloniger 1, Padilla 1, Opp (3). Pickoffs - Team (2), Shingledecke 1, Virbitsky 1. SBA/ATT - Padilla (7-7), Sloniger (4-4), Virbitsky (4-4), Mellott (3-3), Gagnon (2-2), Mock (1-1), Dees (1-1).

BIG TEN STATS

Record: 1-13 Home: 0-6 Away: 1-7 Big Ten: 1-13

Player	avg	gp-gs	ab	r	h	2b	3b	hr	rbi	tb	slg%	bb	hp	so	gdp	ob%	sf	sh	sb-att	ро	а	е	fld%
13 Bowersox, Jordan	.351	14-14	57	6	20	3	1	0	3	25	.439	4	0	10	0	.393	0	0	1-1	34	0	0	1.000
40 Homer, Gavin	.298	13-13	47	5	14	3	1	1	7	22	.468	3	2	7	0	.358	1	0	1-1	13	6	4	.826
14 Hippenhammer, Mac	.225	13-12	40	3	9	2	0	0	2	11	.275	3	0	12	1	.279	0	0	0-3	20	0	0	1.000
9 Hendershot, Parker	.220	14-14	50	2	11	0	0	0	3	11	.220	3	2	11	3	.291	0	0	0-0	96	4	0	1.000
11 Sloniger, Ryan	.167	12-12	42	3	7	1	0	1	2	11	.262	6	0	10	3	.271	0	0	0-0	103	9	1	.991
2 Hughes, Conlin	.163	14-14	43	4	7	0	1	1	4	12	.279	6	0	15	1	.260	1	0	1-1	14	22	1	.973
23 Kremer, Kris	.160	14-14	50	2	8	2	0	0	2	10	.200	7	0	16	2	.263	0	0	1-1	24	26	0	1.000
	•																						
33 Williams, Justin	.194	11-10	36	3	7	1	0	0	2	8	.222	2	0	13	0	.231	1	0	0-0	5	5	4	.714
34 Ford, Ryan	.107	12-6	28	3	3	1	0	1	5	7	.250	2	0	10	1	.161	1	0	0-0	2	0	1	.667
27 Sbranti, Shea	.100	4-2	10	1	1	0	0	1	1	4	.400	0	0	8	0	.100	0	0	0-0	0	0	0	.000
39 Padilla, Jacob	.059	5-5	17	0	1	1	0	0	1	2	.118	1	0	7	0	.111	0	0	0-0	33	2	1	.972
20 Nadeau, Mason	.056	7-5	18	2	1	0	0	0	2	1	.056	4	0	6	0	.227	0	0	1-1	12	0	0	1.000
4 Klemann, Connor	.056	7-5	18	2	1	0	1	0	0	3	.167	1	1	9	1	.150	0	0	0-0	6	8	1	.933
22 Orndorff, Derek	.000	3-0	0	0	0	0	0	0	0	0	.000	0	0	0	0	.000	0	0	0-0	2	0	0	1.000
Totals	.197	14	456	36	90	14	4	5	34	127	.279	42	5	134	12	.270	4	0	5-8	367	106	17	.965
Opponents	.225	14	449	54	101	21	4	6	50	148	.330	57	15	136	3	.328	7	10	11-15	384	125	9	.983

LOB - Team (88), Opp (118). DPs turned - Team (5), Opp (12). CI - Team (1), Sloniger 1, Opp (1). IBB - Team (0), Opp (2). Picked off - Kremer 1.

(Big Ten games only Sorted by Earned run avg)

Player	era	w-l	арр	gs	cg	sho	sv	ip	h	r	er	bb	so	2b	3b	hr	b/avg	wp	hp	bk	sfa	sha
38 Biasi, Dante	0.94	1-2	5	5	0	0/1	0	28.2	18	7	3	13	40	4	1	1	.178	1	4	1	1	4
18 Mellott, Mason	1.74	0-3	6	0	0	0/1	1	20.2	16	6	4	7	18	1	1	1	.213	1	1	0	1	1
44 Dees, Bailey	3.60	0-0	3	3	0	0/0	0	15.0	13	7	6	7	17	2	0	0	.232	0	2	0	1	2
12 Mock, Eric	5.40	0-2	5	5	0	0/0	0	25.0	28	17	15	15	33	4	1	3	.275	2	3	0	0	1
36 Shingledecker, Tyler	0.00	0-0	4	0	0	0/0	0	7.2	2	2	0	5	5	1	0	0	.087	1	1	0	1	0
28 Gagnon, Hutch	0.00	0-0	4	0	0	0/0	0	3.2	1	0	0	2	3	1	0	0	.091	0	0	0	0	1
49 Freilich, Jared	0.00	0-0	1	0	0	0/0	0	1.0	0	0	0	0	0	0	0	0	.000	0	0	0	0	0
25 Larkin, Conor	3.38	0-2	3	0	0	0/0	0	8.0	7	3	3	2	11	3	1	0	.233	1	2	0	0	1
42 Virbitsky, Kyle	7.82	0-4	5	1	0	0/0	0	12.2	16	12	11	6	9	5	0	1	.333	1	2	0	3	0
Totals	3.09	1-13	14	14	0	1/1	1	122.1	101	54	42	57	136	21	4	6	.225	7	15	1	7	10
Opponents	2.32	13-1	14	14	0	1/1	11	128.0	90	36	33	42	134	14	4	5	.197	8	5	2	4	0

PB - Team (3), Sloniger 2, Padilla 1, Opp (4). Pickoffs - Team (2), Shingledecke 1, Virbitsky 1, Opp (1). SBA/ATT - Padilla (8-8), Sloniger (3-7), Virbitsky (4-4), Mellott (2-3), Mock (1-3), Dees (2-2), Gagnon (2-2), Biasi (0-1).

SEASON STATS

Record: 18-18 Home: 7-8 Away: 4-8 Neutral: 7-2 Big Ten: 1-13

Player	avg	gp-gs	ab	r	h	2b	3b	hr	rbi	tb	slg%	bb	hp	so	gdp	ob%	sf	sh	sb-att	ро	а	е	fld%
13 Bowersox, Jordan	.336	36-36	137	24	46	7	1	2	12	61	.445	13	5	25	0	.410	1	1	7-8	86	1	3	.967
40 Homer, Gavin	.254	34-34	118	18	30	9	1	4	19	53	.449	14	8	29	1	.366	2	1	7-9	51	36	10	.897
9 Hendershot, Parker	.252	36-36	139	13	35	2	2	0	16	41	.295	8	3	36	4	.305	1	1	3-4	212	14	3	.987
23 Kremer, Kris	.231	36-35	130	16	30	5	2	4	20	51	.392	21	1	42	2	.340	1	0	6-7	69	40	1	.991
2 Hughes, Conlin	.196	34-34	107	16	21	3	1	1	13	29	.271	15	3	35	2	.310	1	2	4-6	49	56	9	.921
11 Sloniger, Ryan	.183	29-29	104	8	19	3	0	2	13	28	.269	15	2	27	6	.295	1	0	0-1	215	17	2	.991
33 Williams, Justin	.282	25-19	71	9	20	4	0	3	13	33	.465	6	2	18	0	.350	1	0	1-2	9	22	4	.886
14 Hippenhammer, Mac	.265	26-23	83	9	22	3	1	0	4	27	.325	5	1	25	1	.315	0	0	2-6	33	0	2	.943
7 Payton, Isaiah	.200	3-1	5	1	1	1	0	0	1	2	.400	1	0	3	0	.333	0	0	0-0	1	2	2	.600
39 Padilla, Jacob	.189	19-17	53	5	10	4	0	0	1	14	.264	10	5	16	1	.368	0	0	0-0	149	16	3	.982
34 Ford, Ryan	.185	22-13	54	13	10	2	1	1	10	17	.315	10	0	12	2	.299	3	0	1-1	2	0	1	.667
4 Klemann, Connor	.176	24-21	74	8	13	4	1	0	4	19	.257	11	2	25	1	.299	0	1	4-5	16	27	5	.896
17 Robison, Curtis	.152	11-10	33	3	5	1	0	1	4	9	.273	1	2	11	1	.216	1	0	0-1	20	1	3	.875
20 Nadeau, Mason	.125	14-7	32	6	4	0	1	1	6	9	.281	5	0	11	1	.231	2	0	1-1	16	0	1	.941
27 Sbranti, Shea	.118	12-9	34	4	4	0	0	1	4	7	.206	4	2	14	1	.238	2	0	0-1	27	1	1	.966
5 Gibson, Tommy	.000	2-0	2	0	0	0	0	0	0	0	.000	0	0	1	0	.000	0	0	0-0	0	0	0	.000
22 Orndorff, Derek	.000	13-0	2	0	0	0	0	0	0	0	.000	1	0	1	0	.333	0	0	0-0	5	0	0	1.000
15 Riggins, Austin	.000	4-0	1	2	0	0	0	0	0	0	.000	0	0	1	0	.000	0	0	0-1	0	0	0	.000
Totals	.229	36	1179	155	270	48	11	20	140	400	.339	140	36	332	23	.325	16	6	36-53	967	293	59	.955
Opponents	.231	36	1215	171	281	53	15	15	148	409	.337	154	45	369	10	.336	14	18	30-40	952	289	39	.970

LOB - Team (275), Opp (311). DPs turned - Team (15), Opp (24). CI - Team (3), Sloniger 2, Padilla 1, Opp (5). IBB - Team (3), Sloniger 1, Kremer 1, Klemann 1, Opp (4). Picked off - Padilla 1, Kremer 1, Homer 1.

(All games Sorted by Earned run avg)

Player	era	w-l	арр	gs	cg	sho	sv	ip	h	r	er	bb	so	2b	3b	hr	b/avg	wp	hp	bk :	sfa	sha
38 Biasi, Dante	1.75	3-3	10	10	0	0/2	0	56.2	33	16	11	26	79	6	2	2	.168	1	7	2	3	4
18 Mellott, Mason	1.94	4-3	16	0	0	0/2	5	51.0	45	16	11	13	43	7	2	1	.233	1	2	0	1	4
12 Mock, Eric	3.55	2-2	8	8	0	0/0	0	45.2	35	20	18	19	54	4	3	3	.205	6	5	0	1	1
44 Dees, Bailey	4.00	2-1	9	9	0	0/1	0	45.0	40	22	20	15	53	6	2	4	.235	0	4	0	1	3
10 Mullins, Brendan	0.00	0-0	1	0	0	0/0	0	1.0	0	1	0	0	1	0	0	0	.000	0	2	0	2	0
25 Larkin, Conor	2.81	3-2	10	4	0	0/0	0	32.0	33	11	10	9	37	9	1	1	.266	2	7	0	0	2
36 Shingledecker, Tyler	3.66	1-1	15	1	0	0/1	1	32.0	20	19	13	22	38	5	1	1	.177	2	5	0	1	0
42 Virbitsky, Kyle	5.02	2-6	14	1	0	0/0	2	28.2	29	23	16	17	28	6	1	2	.261	2	5	0	3	2
28 Gagnon, Hutch	6.30	0-0	11	0	0	0/0	0	10.0	12	7	7	6	11	2	1	0	.286	1	3	0	0	1
41 Hodgens, Blake	6.75	0-0	2	0	0	0/0	0	1.1	2	1	1	3	4	1	0	0	.333	0	0	0	0	0
37 Miller, Steven	6.75	0-0	2	0	0	0/0	0	1.1	4	1	1	0	1	3	0	0	.500	1	0	0	0	0
49 Freilich, Jared	10.61	1-0	8	0	0	0/0	0	9.1	15	13	11	8	10	0	2	0	.357	2	2	0	0	0
3 Bartels, Cole	12.79	0-0	5	3	0	0/0	1	6.1	10	9	9	9	9	2	0	1	.345	0	1	0	0	0
6 Gambino, Ralph	22.50	0-0	3	0	0	0/0	0	2.0	3	8	5	4	1	2	0	0	.429	3	1	0	2	1
21 Taylor, Jeff	99.00	0-0	1	0	0	0/0	0	0.0	0	4	4	3	0	0	0	0		0	1	0	0	0
Totals	3.83	18-18	36	36	0	3/3	9	322.1	281	171	137	154	369	53	15	15	.231	21	45	2	14	18
Opponents	3.91	18-18	36	36	0	2/2	14	317.1	270	155	138	140	332	48	11	20	.229	28	36	14	16	6

PB - Team (9), Sloniger 5, Padilla 3, Sbranti 1, Opp (12). Pickoffs - Team (9), Virbitsky 3, Shingledecke 3, Mellott 1, Biasi 1, Larkin 1, Opp (3). SBA/ATT - Padilla (18-20), Sloniger (10-14), Dees (4-7), Biasi (3-6), Mellott (5-6), Mock (3-5), Virbitsky (5-5), Shingledecke (3-4), Bartels (3-3), Gagnon (2-2), Larkin (2-2), Sbranti (2-2).