# PENN STATE 🍘 BASEBALL

5 College World Series Appearances 19 NCAA Tournament Appearances 1 Big Ten Championship

2019 GAME NOTES/#36-37

PENNSTATEBASEBALL/@PENNSTATEBASE/GOPSUSPORTS.COM

#### SCHEDULE/RESULTS

DATI		17-18 OVERALL/1- OPPONENT RY (6-0)	L3 BIG TEN TIME/RES.	TV/STR
Fri.		vs. Monmouth <sup>1</sup>	W, 1-0	W
		vs. Monmouth <sup>1</sup>	W, 7-0	W2
Sun. Sat.	17	vs. Monmouth <sup>1</sup>	W, 6-4	W3
Sat.	23	vs. Fairfield <sup>1</sup>	Canceled	
Sun.	24		W, 5-4 (11)	WZ
		vs. Fairfield <sup>1</sup>	W, 6-5	W5
Mon.	25	vs. Fairfield <sup>1</sup>	W, 4-2	We
MAR				
Fri.	1	vs. No. 21 Duke <sup>2</sup>	L, 0-14	L
Sat.	2	vs. No. 21 Duke <sup>2</sup>	W, 8-7	W
Sat. Sun. Fri	3	vs. No. 21 Duke <sup>2</sup>	L, 2-9	L
1 1 11	0	ut o ci	W, 5-2	W
		at UCF	L, 3-5	L
		at UCF	W, 11-5	W
Tue.	15		W, 7-3 <b>W, 3-1</b>	W2 <b>W3</b>
FRI. SAT.	16	UMASS LOWELL UMASS LOWELL	w, 3-1 W, 7-6	W4
SAI.	10	UMASS LOWELL	CANCELED	W 4
SUN.	17		W, 3-2 (10)	WS
SAT.			L, 1-5	L
SUN.			L, 5-7	L2
		MINNESOTA *	L, 6-8	L3
TUE.	26	BINGHAMTON	W, 5-3	W
Fri.	29	at Purdue *	L, O-1	Ľ
Sun.	31	at Purdue *	L, 1-2 (10)	L2
		at Purdue *	Canceled	
APR	IL (3	-10)		
TUE.	2	BUCKNELL	W, 9-3	W
WED.	3	ST. BONAVENTURE	L, 6-18	Li
Fri.	5	at Indiana *	W, 3-0	W
Sat.	6	at Indiana *	L, 3-5	L'
Sun.	7	at Indiana *	L, 2-3	L2
TUE.	9	YOUNGSTOWN STATE	W, 16-15	W
		PITTSBURGH	L, 2-7	Li
FRI.	12	NEBRASKA *	L, 2-3	L2

# SUN. 28

13

**WED. 17** 

WED. 24

FRI. 26

SAT. 27

Sat. 20

Sun.

Tue

**NEBRASKA**\*

NEBRASKA 1

at Illinois \*

at Illinois \*

at Illinois \*

**WEST VIRGINIA** 

at West Virginia

LAFAYETTE

MARYLAND \*

**MARYLAND** \*

**MARYLAND**\*

MAY (0-0)					
3	RUTGERS *	6:30 P.M.			
4	RUTGERS *	2 P.M.			
5	RUTGERS *	1 P.M.			
8	TOWSON	6:30 P.M.			
10	at Ohio State *	6:35 p.m.			
11	at Ohio State *	3:05 p.m.			
12	at Ohio State *	1:05 p.m.			
14	MOUNT ST. MARY'S	6:30 P.M.			
. 16	ARIZONA	6:30 P.M.			
17	ARIZONA	6:30 P.M.			
18	ARIZONA	2 P.M.			
1.22-26	Big Ten Tournament <sup>3</sup>	TBD			
	3 4 5 8 10 11 12 14 . 16 17 18	3 RUTGERS * 4 RUTGERS * 5 RUTGERS * 8 TOWSON 10 at Ohio State * 11 at Ohio State * 12 at Ohio State * 14 MOUNT ST. MARY'S 16 ARIZONA 17 ARIZONA 18 ARIZONA			

All times Eastern and subject to change

HOME GAMES | \* Big Ten game 1 - USA Baseball National Training Center - Carv. N.C. 2 - IMG Academy - Bradenton, Fla.

3 - TD Ameritrade Park - Omaha, Neb.

# PENN STATE (17-18, 1-13 B1G) AT WEST <u>VIRGINIA (24-14, 8-7 BIG 12)</u> **VS. LAFAYETTE (13-24, 8-9 PL)**

Tuesday, Apr. 23 - 7 p.m. Wednesday, Apr. 24 - 6:30 p.m.

#### MORGANTOWN, W.VA./UNIVERSITY PARK, PA. MONONGALIA CO. BALLPARK/MEDLAR FIELD AT LUBRANO PARK

CO	MPAF	RISON		_
	PSU	WVU	LAF	
Overall	17-18	24-14	13-23	
Conference	1-13	8-7	8-8	
Avg.	.230	.248	.243	
OBP	.327	.347	.329	
Runs	152	210	188	
Hits	265	309	288	
2B	47	66	63	
3B	10	7	1	
HR	19	32	24	
RBI	137	189	158	
SB-ATT	34-50	73-101	42-57	
Errors	57	39	26	
Fielding Pct.	.956	.971	.979	
ERA	3.91	3.22	7.66	
K	359	374	235	
ВВ	153	157	222	
Орр ВА	.229	.212	.36	

	ESSENTIALS
	Mountaineer TV (Tue.)/BTN Plus (Wed.)
	GoPSUsports.com
	GoPSUsports.com
	N/A
Radio:	State College's ESPN Radio 1450
WVU Series	History:Penn State, 71-42
Last Game:	West Virginia, 3-2 (10), 2018
Streak:	L2
Lafayette Se	ries History:Penn State, 26-23-2
Last Game:	Penn State, 8-1, 2018
Streak:	W3
Tuesday Pro	bables
WVU	LHP Nick Snyder (5-1, 2.18 ERA)
PSU	RHP Conor Larkin (2-2, 3.46 ERA)
	(= =, = = = = ,
Wednesday	Probables
	TBD
PSU	RHP Bailey Dees (2-1, 4.00 ERA)

#### **STORYLINES**

L3

L4

L5

L6

L, 2-4

L, 1-3

**CANCELED** 

L, 1-2 (10)

L, 6-7

L. 3-4

7 p.m.

6:30 P.M.

6:30 P.M.

2 P.M.

1 P.M.

Penn State looks to return to the win column with a pair of midweek contests, traveling to West Virginia Tuesday for a 7 p.m. first pitch in Monongolia County Ballpark before returning to Mediar Field at Lubrano Park for a 6:30 p.m. first pitch against Lafayette.

#### **Statistical Improvement**

- Through 35 games, Penn State is well ahead of last season's pace in many areas, most notably totaling a 17 wins as opposed to starting 2018 with just nine wins.
- Penn State has four wins against RPI Top-100 teams this season after having none last year.
- Penn State has been more competitive overall in close games, going 7-7 in one-run games after starting 2018 4-10 in one-run contests.
- Penn State has maintained its late leads this season, going 10-3 when leading after the sixth inning and posting undefeated marks when leading after the seventh and eighth innings. At the same point last season, Penn State had dropped six games when leading after six innings.
- Penn State has done a better job of rebounding so far this season, earning three wins when trailing after the sixth inning and two when trailing after the eighth inning. At the same point last season, Penn State did not have any wins when trailing after any inning.
- Penn State's pitching has seen a dramatic improvement compared to a year ago, dropping its ERA from 6.04 in the first 35 games of 2018 to 3.91 this season. The unit has allowed 69-less hits, 88-less runs and 15-less walks. Strikeouts are up 74 from 285 at this point last year to 359 this year.

#### **Pitching Prowess**

- Penn State ranks among the Big Ten leaders in pitching with a 3.91 ERA and 1.35 WHIP, which rank fourth and fifth, respectively, in the conference and just outside the Top 50 nationally.
- Penn State is even better in conference play, posting a 3.09 team ERA in 14 conference games to rank fourth.
- Overall, Penn State's 10.3 strikeouts per nine innings leads the Big Ten and ranks sixth nationally.
- Penn State's hits allowed per nine innings rate of 7.76 ranks fourth in the Big Ten and 30th nationally.
- Penn State's strikeout-to-walk ratio of 2.35 ranks fourth in the Big Ten and 60th nationally, while its 4.39 walks allowed per nine innings ranks sixth in the conference.
- Penn State's three shutouts this season are its most since earning three shutouts in 2016.
- Penn State is 16-7 when scoring three or more runs this season.

#### Bowersoxxxxxxxxxxxxx Streaking

- Senior Jordan Bowersox is on a career-best 16-game hitting streak and ranks sixth in the Big Ten with a .346
- Bowersox is on the longest hitting streak by a Nittany Lion since Greg Guers had a 16-game hitting streak in 2015, which is part of a six-way tie for the 11th-longest single-season streak in school history and the 14th
- Bowersox is batting .387 (24-for-62) with four doubles, a triple, nine runs and seven RBIs. He also has nine walks for a .458 on-base percentage.
- The streak started Mar. 26 against Binghamton.
- He has six multi-hit games during the streak, tallying two hits against Bucknell (4/2), Indiana (4/5), Nebraska (4/12) and Illinois (4/21), and three against Youngstown State (4/9) and Nebraska (4/13).

See Multiples and Streaks on Page 6 See Record Watch on Page 7

#### **NUMERICAL ROSTER**

No.	Name	Pos.	B/T	Yr.	Ht.	Wt.	Hometown/High School/Last College
2	Conlin Hughes	IF	R/R	Sr.	5-10	185	Holly Springs, N.C. / Holly Springs
3	Cole Bartels	RHP	R/R	R-So.	6-3	195	Belmont, Mass. / Belmont
4	Connor Klemann	IF	R/R	R-Jr.	5-10	185	Royersford, Pa. / Spring-Ford
5	Tommy Gibson	IF	R/R	So.	5-10	175	Williamstown, N.J. / Williamstown
6	Ralph Gambino	RHP	R/R	R-Fr.	5-10	185	Freehold, N.J. / Freehold Township
7	Isaiah Payton	IF	R/R	Fr.	6-1	195	Newark, Del. / The Episcopal Academy
9	Parker Hendershot	IF	R/R	So.	6-2	210	Barton, N.Y. / Tioga Central
10	Brendan Mullins	RHP	R/R	Fr.	6-4	180	Myrtle Beach, S.C. / Toms River North
11	Ryan Sloniger	C/IF	L/R	Sr.	5-11	200	Punxsutawney, Pa. / Punxsutawney Area
12	Eric Mock	RHP	R/R	R-Jr.	6-2	220	Shillington, Pa. / Governor Mifflin
13	Jordan Bowersox	OF	R/R	Sr.	5-10	180	Winter Springs, Fla. / Winter Springs
14	Mac Hippenhammer	OF	S/R	So.	5-11	177	Fort Wayne, Ind. / R. Nelson Snider
15	Austin Riggins	OF	R/R	Sr.	6-0	180	Greer, S.C. / Riverside
17	Curtis Robison	OF/IF	L/L	So.	6-2	225	Dillsburg, Pa. / Northern York
18	Mason Mellott	RHP	R/R	So.	6-0	190	State College, Pa. / State College Area
20	Mason Nadeau	OF	L/R	Jr.	5-10	175	Lansdale, Pa. / North Penn
21	Jeff Taylor	LHP	L/L	So.	6-2	195	Lancaster, Pa. / Penn Manor
22	Derek Orndorff	UTIL	R/R	So.	6-0	200	Mill Run, Pa. / Connellsville Area
23	Kris Kremer	IF	R/R	So.	5-10	166	Hershey, Pa. / Hershey
24	Joe Gunn	OF	L/L	Jr.	5-11	205	New Castle, Pa. / Union Area / St. Johns River State
25	Conor Larkin	RHP	R/R	So.	6-1	215	Royersford, Pa. / Spring-Ford Area
27	Shea Sbranti	C/IF	L/R	Sr.	6-0	210	Oakley, Calif. / Freedom / San Joaquin Delta
28	Hutch Gagnon	LHP	L/L	Fr.	6-2	200	Downingtown, Pa. / Downingtown East
31	Dylan Gargas	RHP	R/R	So.	6-5	220	San Diego, Calif. / Canyon Crest Academy / Grossmont College
33	Justin Williams	IF	R/R	Fr.	6-2	200	Mechanicsburg, Pa. / Cumberland Valley
34	Ryan Ford	IF	L/R	Fr.	6-2	190	Freehold, N.J. / Freehold Township
36	Tyler Shingledecker	LHP	R/L	Fr.	6-3	175	Huntersville, N.C. / Hough
37	Steven Miller	RHP	R/R	Fr.	6-1	185	Pittsburgh, Pa. / North Hills
38	Dante Biasi	LHP	L/L	R-So.	6-0	205	Hazle Township, Pa. / Hazleton Area
39	Jacob Padilla	C/IF	R/R	Jr.	5-11	223	Wylie, Texas / Wylie East / Murray State College
40	Gavin Homer	IF	R/R	Jr.	5-9	180	Battle Creek, Mich. / Lakeview / Kellogg C.C.
41	Blake Hodgens	LHP	L/L	Sr.	6-1	190	Tampa, Fla. / Gaither
42	Kyle Virbitsky	RHP	R/R	So.	6-6	235	Media, Pa. / Episcopal Academy
44	Bailey Dees	RHP	R/R	So.	6-7	240	Charlotte, N.C. / Hough
49	Jared Freilich	RHP	R/R	R-So.	6-6	235	Worcester, Mass. / Williston Northhampton / Polk State College

Coach	es/	Sta	aff
10		) - I-	C

16	Rob Cooper	Head Coach	Sixth Season (Miami [Fla.], 1994)
45	Josh Newman	Assistant Coach, Pitching	Second Season (Ohio State, 2004)
1	Andre Butler	Assistant Coach, Hitting	Fourth Season (Eastern, 2012)
26	Dallas Burke	Volunteer Assistant Coach	First Season (Missouri Southern State, 2013)
	Austin Urban	Student Assistant Coach	First Season (Penn State, 2021)
	Jason Bradford	Performance Enhancement Coach	Third Season (Auburn, 2002)
	Sean Moore	Director of Operations/Player Develop	oment First Season (Iowa, 2015)
	Ben Kmetz	Athletic Trainer	Second Season (Northern Arizona, 2015)

# ALPHABETICAL

- 3 Cole Bartels
- 38 Dante Biasi
- 13 Jordan Bowersox
- 44 Bailey Dees
- 34 Ryan Ford
- 49 Jared Freilich
- 28 Hutch Gagnon
- Ralph Gambino
- 31 Dylan Gargas
- 5 Tommy Gibson
- 24 Joe Gunn
- 9 Parker Hendershot
- 14 Mac Hippenhammer
- 41 Blake Hodgens
- 40 Gavin Homer
- 2 Conlin Hughes
- Connor Klemann
- 23 Kris Kremer
- 25 Conor Larkin
- 18 Mason Mellott
- 37 Steven Miller
- 12 Eric Mock
- 10 Brendan Mullins
- 20 Mason Nadeau
- 22 Derek Orndorff
- 39 Jacob Padilla
- 7 Isaiah Payton15 Austin Riggins
- 17 Curtis Robison
- 27 Shea Sbranti
- 36 Tyler Shingledecker
- 11 Ryan Sloniger
- 21 Jeff Taylor
- 42 Kyle Virbitsky
- 33 Justin Williams

PRO	NUN	CIAT	ION	GUI	DE

38	Dante <b>Biasi</b>	bee-AH-zee
49	Jared Freilich	FRY-lick
28	Hutch <b>Gagnon</b>	GAG-nun
31	Dylan Gargas	GAR-gus
4	Connor <b>Klemann</b>	KLEE-mun
37	Kris <b>Kremer</b>	Cramer
18	Mason <b>Mellott</b>	MEL-lot
20	Mason <b>Nadeau</b>	Nay-doh
17	Curtis <b>Robison</b>	ROB-i-son
28	Shea <b>Sbranti</b>	Seh-branti
11	Ryan <b>Sloniger</b>	SLON-i-gur

# **ROSTER BREAKDOWN BY STATE/PROVINCES**

California -2 New Jersey - 3

Delaware - 1 New York - 1

Florida - 2 North Carolina - 3

Michigan - 1 Texas- 1

Indiana -1 Pennsylvania - 16

Massachusetts - 2 South Carolina - 2

### **ROSTER BREAKDOWN BY CLASS**

Freshmen - 8 Sophomores - 15 Juniors - 6

Seniors - 6

### **ROSTER BREAKDOWN BY POSITION**

Catchers - 3 Utility - 1

Infielders - 11 Left-Handed Pitchers - 5
Outfielders - 6 Right-Handed Pitchers -11

#### **OUICK FACTS**

GENERAL INFORM	1ATION
Location	University Park, Pa.
Founded	1855
Enrollment	
Colors	Blue and White
Conference	Big Ten
Nickname	Nittany Lions
President	Eric J. Barron
Director of Athletics .	Sandy Barbour

#### **TEAM INFORMATION**

12,	
2018 Record	15-34
2018 Big Ten Record/Finish	3-21/13th
Postseason	None
Letterwinners Returning/Lost	20/8
Starting Batters Returning/Lost	
Starting Pitchers Returning/Lost	
Newcomers	
All-Time Record (Years)	2040-1477-21 (131)
All-Time Big Ten Record (Years)	
NCAA Tournament Appearances	
NCAA Tournament Record	
NCAA Super Regional Appearances	1
College World Series Appearances	5
(1952, 19	
Best CWS Finish	
Last NCAA Tournament Appearance	
· ·	

#### **BASEBALL STAFF**

Head Coach	Rob Cooper
PSU Record (Years)	114-178 (6)
Career Record (Years)	400-408 (15)
Assistant Coaches	Josh Newman (Pitching)
	Andre Butler (Hitting/Outfield)
Volunteer Asst. Coach	Dallas Burke (Hitting/Catchers)
Student Asst. Coach	Austin Urban (Pitching)
Director of Operations	Sean Moore
Performance Enhancement	Jason Bradford
Athletic Trainer	Ben Kmetz

#### STADIUM INFORMATION

HOTTIE Stauluiti	Mediai Field at Lubiai lo Faik
First Season	2007
All-Time Record	156-119 (.567)
Capacity	5,406
Dimensions	
Press Box Phone	(814) 441-9145

Modlar Field at Lubrana Dark

#### MEDIA RELATIONS INFORMATION

Baseball Contact	Mark Brumbaugh
Office Phone	(814) 863-1377
Cell Phone	(814) 441-9145
Fax	(814) 863-3165
Email	. mgb28@psu.edu
Website	GoPSUsports.com
Twitter, Instagram	@PennStateBASE
Facebook Page facebook.com/	pennstatebaseball

DIC T	ем ели		MCC .		201
BIG I	EN STA				
	B1G	%	Overall	%	Stk
Indiana	9-3-0	.750	27-13-0	.675	W1
Nebraska	11-4-0	.733	22-13-0	.629	W1
Michigan	8-3-0	.727	28-11-0	.718	W5
lowa	9-6-0	.600	23-15-0	.605	L1
Minnesota	7-5-0	.583	17-20-0	.459	L2
Rutgers	7-5-0	.583	15-21-0	.417	W1
Illinois	6-6-0	.500	25-13-0	.658	W3
Ohio State	6-6-0	.500	23-18-0	.561	W2
Maryland	6-6-0	.500	19-21-0	.475	® L2
Purdue	6-8-0	.429	13-25-0	.342	L1
Northwestern	5-7-0	.417	16-20-0	.444	L5
Michigan State	e 1-10-0	.091	10-27-0	.270	L1
PENN STATE	1-13-0	.071	17-18-0	.486	L7
Top eight tean	ns qualify for	Big Ten	Tournament		

## PROGRAM NOTES

#### **First Varsity Sport**

Baseball was Penn State's first varsity sport, playing its first games in 1875.

#### **Five College World Series Appearances**

Penn State has made five trips to the College World Series, placing as high as second in 1957. The Nittany Lions reached the CWS in 1952, 1957, 1959, 1963 and 1973. Penn State has reached the NCAA Tournament 19 times.

#### 1996 Big Ten Champions

The 2016 season marked the 20th anniversary of Penn State's first Big Ten Championship.

#### **Nittany Lions in Cuba**

Penn State participated in a weeklong, fourgame tour of Cuba, Nov. 21-28, 2015. The Nittany Lions went 1-3 in the "Cuba Baseball Friendship Tournament." The Lions played against teams from Cuba's top "professional" league, the National Series, becoming the first United States team to play multiple teams from the league and the first to earn a victory.

The team also participated in lectures about Cuban baseball, Jose Marti and the history of Cuban sports and U.S. relations.

Penn State first played Industriales in Havana's Estadio Latinamericano, falling 2-1. With the game, Penn State became the first NCAA Division I team to compete against a Cuban National Series team, the first U.S. baseball team to play in Cuba since restoration of diplomatic ties with Cuba, the second NCAA team to play in Cuba since restoration of diplomatic ties (Coastal Carolina men's basketball, August 2015) and the fifth NCAA Division I baseball team to compete in post-revolutionary Cuba.

Penn State next played Ciego de Avila, the league's defending champion. Starting pitcher Victor Garcia had pitched for Cuba in the 2009 World Baseball Classic, and the Lions were defeated, 2-0.

Penn State earned the first victory for a United States team at any level over a Cuban National Series team in game three, defeating Mayabeque, 9-3.

### **Nittany Lions in the Pros**

According to Baseball-Almanac.com, 27 Nittany Lions have gone on to play Major League Baseball. A total of 76 have been drafted.

Five Nittany Lions are in Major League organizations. Two 2016 draft picks are entering their fourth pro seasons: Pitcher Jack Anderson is in the Seattle Mariners organization and infielder Jim Haley is in the Tampa Bay Rays organization. A 2017 draft pick, pitcher Sal Biasi, is entering his third season and is with the Milwaukee Brewers organization. Justin Hagenman, who was tabbed by the Los Angeles Dodgers last June, enters his second season, while free agent signee pitcher Taylor Lehman does the same with the Philadelphia Phillies.

#### Did you know?

O.J. McDuffie is mostly known for his stellar career on the gridiron for Penn State and in the NFL, but he also played baseball in 1990. He stole 20 bases (t-3rd, single season-school history) on 21 attempts (96 percent clip), hit .336 and had a .969 fielding percentage. He was drafted by the California Angels in the 41st round of the 1991 MLB June Amateur Draft.

#### **Medlar Field at Lubrano Park**

Situated in the shadow of Beaver Stadium, the facility -- completed in June of 2006 -- is arguably one of the premier collegiate stadiums in the country.

The ballpark's signature is the breathtaking view of legendary Mt. Nittany, a local landmark that is near and dear to the heart of every Penn Stater. With the stadium opening to the east, spectators can peer unencumbered down the Nittany Valley for miles and on a clear day Tussey Mountain Ski Resort can be seen from 10 miles away.

Seating capacity for Medlar Field is 5,406 and 20 luxury suites allow area companies to treat clients and friends to an unmatched baseball experience. A party deck along the right field line provides a good place for friends to gather and the picnic pavilion beyond the left field fence is perfect for birthday parties and group outings.

Much like the rest of the park, the dimensions of the playing field are unique as well. A relatively short 325 feet to the left field pole stretches out to the deepest part of the park, the 410 foot nook in left center field. Straightaway center is 399 feet and the 320 foot right field fence is made more daunting with an 18.55 feet high wall, which commemorates the year Penn State was founded.

A 2,500 square foot press box can accommodate traveling and local media and has private broadcast booths for up to three radio teams. A large video scoreboard towers above the left field wall capable of providing up to the minute stats and video replays.

The stadium is named for 1982 Penn State graduate Anthony Lubrano and former Nittany Lion Head Coach Charles "Chuck" Medlar. Lubrano chose to honor Coach Medlar with a generous financial gift toward the realization of the long-discussed project. Coach Medlar served at the helm of the Penn State program for 19 years and guided the Lions to two College World Series appearances.

#### Team No. 131

Penn State is playing its 131st baseball season in program history.

#### **SERIES NOTES**

#### All-Time vs. West Virginia

The Nittany Lions and Mountaineers will face each other on the diamond for the 114th time. Penn State holds a 29-game advantage in the all-time series with a record of 71-42 and has won nine of the last 13 games. This year marks the sixth consecutive in which the teams have met. Last season, West Virginia edged Penn State in the 10th inning, 3-2. The last five games have been decided by two runs or less. The teams are meeting for the first time this season after last week's game at Penn State was canceled due to forecasted rain.

#### **Head Coach Randy Mazey**

Randy Mazey is in his seventh season at West Virginia. Accomplishments include an NCAA Tournament appearance in 2017 and three consecutive Big 12 Championship semifinal appearances from 2016-18. A native of Johnstown, Pa., Mazey was an assistant coach at TCU (2007-12) and head coach at East Carolina (2003-05) prior to coming to West Virginia. As a student-athlete, Mazey played for Clemson, where he was a three-time All-ACC selection as an outfielder/pitcher, won two ACC titles and helped the Tigers advance to two NCAA Regional games.

#### **Scouting West Virginia**

West Virginia is 24-14 overall and 8-7 in Big 12 play, and is ranked in all of the major polls with a high ranking of No. 17 according to D1Baseball.com. The Mountaineers have won 11 of their last 15 games, including series wins over then-No. 19 Oklahoma, then-No. 23 Oklahoma State and Texas Tech, and single-game wins over common opponents Pitt and Maryland. Pitching is among West Virginia's strong suits, boasting a 3.22 ERA to rank 14th nationally, as well as a 6.92 hits allowed per nine innings rate to rank sixth and 10.0 strikeouts per nine innings to rank 13th. The Mountaineers are also strong on the base paths with 73 stolen bases to rank 25th nationally.

#### All-Time vs. Lafayette

After 25 years, Penn State and Lafayette finally met again in 2016 with the Nittany Lions earning a 20-12 victory. That marked the first time Penn State won at Lafayette since 1976. After wins in 2017 and 2018, Penn State leads the overall series, which goes back to 1899, 26-23-2 with two ties.

#### **Head Coach Joe Kinney**

The 2019 campaign marks Joe Kinney's 20th season as the head coach at Lafayette. He led his team to the NCAA Regional back in 2007 and was awarded Patriot League Coach of the Year. Kinney graduated from Lehigh in 1988 with a degree in Economics. He enjoyed a four-year collegiate playing career with the Mountain Hawks, serving as captain of the 1987 and 1988 squads.

#### **Scouting Lafayette**

Lafayette is 13-24 overall entering the week, and will play Delaware Tuesday in Citizens Bank Park for the Liberty Bell Classic Championship. Justin Johnson leads the team with a .294 average, while Ethan Stern and Richard Villa lead the team with five home runs each.

#### **SERIES HISTORY**

vs. West Virginia	
Penn State, 71-42	
At West Virginia	21-18
At Penn State At Neutral Site	38-17
At Neutral Site	1-4
N/A	11-3

# **Game-By-Game (Since 1990)** 4/10/18 N L, 2-3 (10)

5/10/17

5/9/17	Α	W, 6-5
3/22/16	Н	W, 5-4
4/14/15	Α	W, 5-3
4/8/14	Н	W, 8-4
2/18/12	N	L, 1-4
2/19/11	N	W, 3-2
2/26/06	N	L, 4-5
4/13/93	Α	W, 7-4
4/13/93	Α	W, 15-6
4/14/92	Н	W, 4-3
4/14/92	Н	W, 6-5
3/31/91	Α	L, 4-5
3/31/91	Α	L, 5-9
3/30/91	Α	W, 6-2
3/30/91	Α	L, 2-6
4/22/90	Н	W, 10-6
4/22/90	Н	W, 6-3
4/21/90	Н	L, 3-6
4/21/90	Н	L, 6-7

# vs. Lafayette Penn State, 26-23-2 At Lafayette At Penn State 11-7 At Neutral Site 0-0

7-6

#### Game-By-Game (Since 1976)

N/A

4/25/18	Α	W, 8-1
4/26/17	Н	W, 9-2
4/6/16	Α	W, 20-12
4/8/90	Н	L, 5-7
4/8/90	Н	W, 12-8
3/27/89	Α	L, 7-10
3/27/89	Α	L, 3-4
3/29/87	Α	L, 7-18
3/29/87	Α	W, 18-2
3/27/86	Н	W, 6-5
3/27/86	Н	L, 2-7
5/1/81	Н	W, 7-3
4/2/80	Н	W, 10-1
4/22/79	Н	W, 12-11
4/5/78	Α	T, 1-1
4/7/76	Α	W, 6-4

I	NATIONAL RANKINGS (AS OF APRIL 22)																						
	BASEBALL AM	ERICA			COLLEGIATE BA	SEBAL	L		D1BASEBALL	.COM			NCBWA				PERFECT G	AME			USA TODA	AY	
1.	UCLA	30-7	1	1.	UCLA	30-7	1	1.	UCLA	30-7	1	1.	UCLA	30-7	1	1.	UCLA	30-7	1	1.	UCLA	30-7	-
2	. Stanford	27-6	2	2.	Stanford	27-6	2	2.	Oregon State	28-8-1	2	2.	Stanford	27-6	2	2.	Oregon State	28-8-1	3	2.	Oregon State	28-8-1	2
3	i. Georgia	33-8	4	3.	Oregon State	28-8-1	4	3.	Stanford	27-6	4	3.	Oregon State	28-8-1	4	3.	Stanford	27-6	4	3.	Stanford	27-6	-
4	. Oregon State	28-8-1	5	4.	Georgia	33-8	5	4.	Georgia	33-8	5	4.	Vanderbilt	31-9	5	4.	Georgia	33-8	5	4.	Vanderbilt	31-9	1
5	. Vanderbilt	31-9	6	5.	Vanderbilt	31-9	6	5.	Vanderbilt	31-9	6	5.	Georgia	33-8	6	5.	Vanderbilt	31-9	6	5.	Georgia	33-8	1
6	i. Arkansas	30-10	10	6.	U.C. Santa Barbara	a 30-5	7	6.	Texas A&M	29-12-1	7	6.	Louisville	31-9	7	6.	Arkansas	30-10	12	6.	Louisville	31-9	1
7	. Louisville	31-9	7	7.	Louisville	31-9	8	7.	Louisville	31-9	8	7.	Arkansas	30-10	8	7.	UC Santa Barbara	30-5	9	7.	Arkansas	30-10	3
8	I. UC Santa Barbara	30-5	8	8.	Arkansas	30-10	9	8.	Arkansas	30-10	12	8.	UC Santa Barbara	30-5	10	8.	Texas A&M	29-12-1	8	8.	Mississippi State	32-9	-6
S		32-9	3	9.	Mississippi State	32-9	3	9.	Mississippi State	32-9	3	9.	Texas A&M	29-12-1	9	9.	Louisiana State	26-15	10	9.	UC Santa Barbara		2
1	O. Texas A&M	29-12-1	11	10.		30-8	12	10.	UC Santa Barbara	30-5	10	10.	Mississippi State	32-9	3	10.	Louisville	31-9	13	10.	Texas A&M	29-12-1	-1
1	I. East Carolina	29-10	12	11.	East Carolina	29-10	13	11.	Georgia Tech	27-13	11	11.	East Carolina	29-10	14	11.	Mississippi State	32-9	2	11.	Arizona State	30-8	1
1:	2. Georgia Tech	27-13	13		North Carolina	30-11	14	12.		29-10	13	12.	North Carolina	30-11	12	12.	East Carolina	29-10	15	12.	East Carolina	29-10	3
1.	<ol><li>Arizona State</li></ol>	30-8	14	13.	Texas A&M	29-12-1	10	13.	LSU	26-15	14	13.		30-8	15	13.	NC State	31-10	7		Georgia Tech	27-13	3
1.	4. Louisiana State	26-15	15	14.	N.C. State	31-10	11	14.	NC State	31-10	9	14.	LSU	26-15	13	14.	North Carolina	30-11	14	14.	North Carolina Sta		-6
	5. Texas Tech	25-13	16	15.	Louisiana State	26-15	15	15.	Arizona State	30-8	16		NC State	31-10	11	15.	Texas Tech	25-13	16	15.	North Carolina	30-11	-2
1	6. NC State	31-10	9		Oklahoma State	23-15	NR	16.	North Carolina	30-11	17	16.		27-13	18	16.	Georgia Tech	27-13	17	16.	Louisiana State	26-15	-2
1	7. North Carolina	30-11	17	17.		27-13	19	17.		24-14	20	17.	10/100 10011	25-13	16	17.	Mississippi	27-14	11	17.	Texas Tech	25-13	1
	8. West Virginia	25-13	26	18.		27-12	21	18.	Texas Tech	25-13	22	18.	Baylor	26-12	19	18.	Arizona State	30-8	20	18.	Tennessee	30-11	4
	9. UC Irvine	25-9	21		U.C. Irvine	25-9	24	19.	Ole Miss	27-14	15	19.	Ole Miss	27-14	17	19.	Auburn	26-14	22	19.	Mississippi	27-14	-2
2	0. Auburn	26-14	24		. Texas-Arlington	28-13	29	20.		30-11	25		. West Virginia	24-14	23	20.	Tennessee	30-11	25		West Virginia	24-14	4
2	1. Tennessee	30-11	NR		Texas Tech	25-13	23		Baylor	26-12	18		Tennessee	30-11	22		UC Irvine	25-9	23		Auburn	26-14	2
2	2. Oklahoma State	25-13	NR		Mississippi	27-14	17		Oklahoma State	25-13	NR		Miami (FL)	27-14	24		West Virginia	24-13	24		Baylor	26-12	-3
	3. Mississippi	27-14	18		Baylor	26-12	18		Indiana *	27-13	NR		Auburn	26-14	26	23.		25-13	NR		Oklahoma State	25-13	22
	4. Baylor	26-12	19		. Indiana *		NR		Miami	27-14	23		UC Irvine	25-9	29		Indiana *	27-13	NR		Miami	27-14	2
2	5. Indiana *	27-13	NR		. Duke	24-16	NR	25.	Auburn	26-14	NR		Oklahoma State	25-13	RV	25.	Louisiana Tech	27-12	NR	25.	Indiana *	27-13	11
					. Miami (Fl.)	27-14	22						. Indiana *		RV								
					Florida State	24-14	26					27.		23-15	20								
					. Florida Atlantic	27-12	27					28.		22-8	RV						1.1. /. / 201/	_	
					. Brigham Young		NR						BYU	26-10	RV					Во	old indicates 2019		
				30	. West Virginia	24-14	NR					30.	Michigan	28-11	RV						* indicates Big T	en tean	1

#### **Close Ones**

- 12 of Penn State's 13 conference losses have been by two runs or less, with seven of those one-run losses.
- Penn State was swept in three one-run games at Illinois this past weekend.
- Penn State is 7-7 in games decided by one run this season after going 5-13 in one-run games last season.

#### Sit Down

- Penn State is averaging 10.3 strikeouts per nine innings to lead the Big Ten and rank sixth in the nation.
- Penn State has struck out nine or more batters in 28 out of 35 games this season.
- Penn State is on record pace for team strikeouts with 359 (434; 2017 - average of 7.89 strikeouts over 55 games)
- Dante Biasi leads the Big Ten with 79 strikeouts and ranks second with 12.55 strikeouts per nine innings, which ranks 20th and 23rd, respectively, nationally.
- Fellow weekend starters Eric Mock (6th; 10.64) and Bailey Dees (7th; 10.60) also rank among the Big Ten leaders in strikeouts per nine innings.
- Biasi and Conor Larkin combined for 17 strikeouts against Minnesota (3/23), marking the most strikeouts in a game for Penn State since at least 2004.

#### Low ERAs

- Both Mason Mellott and Dante Biasi currently boast season ERAs that rank among the top 10 all-time at Penn State for a minimum of 25 innings pitched.
- Biasi's 1.93 ERA ranks seventh and Mellott's 2.02 ERA ranks ninth.
- In the Big Ten, the figures rank first and fifth, respectively.

See Record Watch on Page 7

#### Mellott Leads the 'Pen

- Sophomore Mason Mellott has emerged as Penn State's relief ace. He is 4-3 and has four saves, factoring in on eight of Penn State's 17 wins.
- Mellott leads the bullpen with a 2.02 ERA that ranks fifth in the Big Ten.
- Mellott is second on the team in innings pitched with 49.0 and leads the team with 15 appearances.
- Mellott's four saves this season match his season total from 2018.
- Mellott's four wins are the most by a PSU reliever since Nick Distasio and Dakota Forsyth both won four games each in 2017.
- In part by virtue of Penn State surpassing last season's win total, Mellott's four wins are the most

- by a Penn State pitcher since Sal Biasi won five games in 2017.
- Mellott's save at Indiana was the eighth of his career, moving him up to a three-way tie for seventh in program history. Next on the list is Jeff Emerlich with 9 (1993-96)

#### See Record Watch on Page 7

#### The Train is Chugging

- LHP Dante Biasi leads the Big Ten and is 20th in the NCAA with 79 strikeouts, and his 12.55 strikeouts per nine innings also leads the Big Ten and ranks 23rd in the country.
- Biasi has held opponents to one earned run or less in eight out of 10 starts this season.
- Biasi's 5.24 hits allowed per nine innings leads the Big Ten and ranks 18th in the NCAA.
- · Biasi's WHIP of 1.04 ranks seventh in the Big Ten.
- Biasi's 13 strikeouts against UMass Lowell (3/15) were the most strikeouts by a Penn State pitcher since Alan Stidfole stuck out 13 against Northwestern on April 10, 2005.
- Biasi followed that performance with 12 strikeouts against Minnesota, becoming the first Penn State pitcher to strikeout 10 or more batters in back-toback appearances since at least 2004.
- Biasi's 25 strikeouts in consecutive appearances are the most by a Penn State pitcher since at least 2004.

#### Milestones

- Head coach Rob Cooper earned his 400th career win against Youngstown State (4/9).
- Senior Ryan Sloniger is one home run shy of 10 for his career
- Senior Jordan Bowersox tallied his team-best 150th career hit against Minnesota and played in his 150th game in the series finale at Indiana, while Sloniger reached the same milestone in the first game of a doubleheader against Nebraska. Fellow senior Conlin Hughes leads the team with 177 games played.
- Sophomore **Dante Biasi** surpassed 100 career strikeouts with his 12-strikeout effort against Minnesota and now has 130. Of those 130 career strikeouts in 119.0 career innings pitched and 23 starts, 25 of them came in back-to-back starts against UMass Lowell (3/15) and Minnesota (3/23) (13.0 IP).
- Redshirt junior Eric Mock is Penn State's career leader for strikeouts with 135. He surpassed 100 with a six-strikeout effort against No. 21 Duke on Mar. 3.

#### **HONORS & AWARDS**

#### DANTE BIASI

Big Ten Pitcher of the Week (4/8) Big Ten Players to Watch List D1Baseball No. 26 Big Ten Prospect - 2019 Draft

#### **BAILEY DEES**

D1Baseball No. 15 Big Ten Prospect - 2020 Draft

#### PARKER HENDERSHOT

Big Ten Players to Watch List

#### **KRIS KREMER**

Collegiate Baseball National Player of the Week (3/4) USA Baseball Golden Spikes Award Performance of the Week Nominee (3/4) Daily Collegian Athlete of the Week (3/6)

#### **CONOR LARKIN**

D1Baseball No. 23 Big Ten Prospect - 2020 Draft

#### **RYAN SLONIGER**

Big Ten Players to Watch List

# HOVE RUN TRACKER or Gm Date Opponent Pitcher On Inn Out Ct Sc on 3 Feb 17 vs Monmouth Houghton, N.\*O., 4 0 1-0 3

77	i iujei	•	Dute	opponent	i itelici	•		out	••	ocoic i iliui
1.	Robison	3	Feb 17	vs Monmouth	Houghton, N.	* 0	4	0	1-0	3-1 W, 6-4
2.	Homer	4	Feb 24	vs Fairfield	Halpin	0	11	2	0-1	4-4 W, 5-4
3.	Bowersox	6	Feb 25	vs Fairfield	Sansone	2.	1	2	1-1	0-0 W, 4-2
4.	Kremer	8	Mar 02	vs Duke	Jarvis, B	.1	1	2	1-0	1-0 W, 8-7
5.	Kremer	8	Mar 02	vs Duke	Chillari, B.	* 0	6	0	0-0	4-7 W, 8-7
6.	Kremer	8	Mar 02	vs Duke	Davis, H.	.1	7	0	1-0	6-7 W, 8-7
7.	Homer	9	Mar 03	vs Duke	Stinson, C.	* 0	1	0	1-0	0-0 L, 2-9
8.	Nadeau	12	Mar 10	at UCF	Holloway, T.	* 0	6	0	1-1	1-2 W, 11-5
9.	Homer	12	Mar 10	at UCF	Hakanson, J.	3	7	2	3-2	4-3 W, 11-5
10.	Bowersox	12	Mar 10	at UCF	Whitehead, J	0	7	2	3-1	8-3 W, 11-5
11.	Sloniger	14	Mar 15	UMass Lowell	Metelski	* 0	7	0	0-0	1-1 W, 3-1
12.	Williams	15	Mar 16	UMass Lowell	Rand	.1	3	0	1-2	0-0 W, 7-6
13.	Sloniger	19	Mar 24	Minnesota	Culliver	.1	6	2	0-0	1-7 L, 6-8
14.	Hughes	25	Apr 05	at Indiana	Bierman	0	7	1	1-2	1-0 W, 3-0
15.	Homer	27	Apr 06	at Indiana	Saalfrank	0	3	1	2-0	1-0 L, 2-3
16.	Williams	28	Apr 09	Youngstown St	. Matthews	2.	2	2	3-2	7-3 W, 16-15
17.	Kremer	29	Apr 10	Pittsburgh	Cappas	0	2	1	2-1	0-0 L, 2-7
18.	Ford	34	Apr 20	at Illinois	Weber	2.	2	2	1-1	0-5 L, 6-7
19.	Sbranti	35	Apr 21	at Illinois	Acton	0	9	1	1-0	2-4 L, 3-4

\* - leadoff homerun

						Po	sitior	1								Batti	ng Or	der			
Player	GS	р	С	1b	2b	3b	SS	lf	cf	rf	of	dh	1st	2nd	3rd	4th	5th	6th	7th	8th	9th
23 Kremer, Kris	35				15		1	17		2			8		7	5	7	7	1		
9 Hendershot, Park	35			31								4			16	17	2				
13 Bowersox, Jorda	35								35				1	25	2		6	1			
40 Homer, Gavin	33				18			11				4	19		1		4	2		2	5
2 Hughes, Conlin	33						33						1						8	9	15
11 Sloniger, Ryan	28		18	3								7		3	2	6	10	5	2		
14 Hippenhammer,	22							1		19		2							9	3	10
4 Klemann, Connor	20				2	17						1		1	6	3		5	2	1	2
33 Williams, Justin	18					18										2		3	5	6	2
39 Padilla, Jacob	17		15									2				1	3	7	3	3	
34 Ford, Ryan	13							1		3		9	3	1	1	1	1	2	1	3	
17 Robison, Curtis	10									10								2	4	4	
38 Biasi, Dante	10	10																			
44 Dees, Bailey	9	9																			
12 Mock, Eric	8	8																			
27 Sbranti, Shea	8		2	1								5		5			1			2	
20 Nadeau, Mason	7							5		1		1	3				1	1		2	
25 Larkin, Conor	3	3																			
3 Bartels, Cole	3	3																			
42 Virbitsky, Kyle	1	1																			
7 Payton, Isaiah	1						1														1

#### **MULTIPLES & STREAKS**

MULTIPLE HIT GAMES		_			
Bowersox, Jordan	<b>2</b> 7	<b>3</b> 5	4	5+	<b>Tot</b> 12
Hendershot, Parker	10	1	_	_	11
Homer, Gavin	5	1	_	_	6
Kremer, Kris	3	_	2	_	5
Hughes, Conlin	5	-	-	-	5
Williams, Justin	2	2	-	-	4
Hippenhammer, Mac	2 2 3	2	-	-	4
Sloniger, Ryan	3	1	-	-	4
Klemann, Connor	2	1	-	-	3
Ford, Ryan	2	-	-	-	2
Padilla, Jacob	2	-	-	-	2 1
Robison, Curtis	1 <b>44</b>	13	2	0	597
IEAM	44	13	2	U	397
MULTIPLE RBI GAMES					
MULTIPLE RBI GAMES	2	3	4	5+	Tot
MULTIPLE RBI GAMES  Kremer, Kris	<b>2</b> 4	<b>3</b>	4	<b>5+</b>	<b>Tot</b> 6
	_	_	<b>4</b> - 1	_	6
Kremer, Kris	4	1	-	_	6 3 3
Kremer, Kris Ford, Ryan	4	1	- 1	_	6 3 3
Kremer, Kris Ford, Ryan Williams, Justin Hendershot, Parker Homer, Gavin	4	1 1 1	- 1 1	_	6 3 3 2 2
Kremer, Kris Ford, Ryan Williams, Justin Hendershot, Parker Homer, Gavin Hughes, Conlin	1 1 1 1 1	1 1 1 - - 1	- 1 1	_	6 3 3 2 2 2
Kremer, Kris Ford, Ryan Williams, Justin Hendershot, Parker Homer, Gavin Hughes, Conlin Bowersox, Jordan	1 1 1 1 1 1	1 1 1	- 1 1	_	6 3 2 2 2 2
Kremer, Kris Ford, Ryan Williams, Justin Hendershot, Parker Homer, Gavin Hughes, Conlin Bowersox, Jordan Sloniger, Ryan	4 1 1 1 1 1 1 1 2	1 1 1 - - 1	- 1 1	_	6 3 2 2 2 2 2
Kremer, Kris Ford, Ryan Williams, Justin Hendershot, Parker Homer, Gavin Hughes, Conlin Bowersox, Jordan Sloniger, Ryan Klemann, Connor	1 1 1 1 1 1	1 1 1 - - 1	- 1 1	_	6 3 2 2 2 2 2 2
Kremer, Kris Ford, Ryan Williams, Justin Hendershot, Parker Homer, Gavin Hughes, Conlin Bowersox, Jordan Sloniger, Ryan Klemann, Connor Robison, Curtis	4 1 1 1 1 1 1 1 2	1 1 1 - - 1	- 1 1	_	6 3 2 2 2 2 2 2
Kremer, Kris Ford, Ryan Williams, Justin Hendershot, Parker Homer, Gavin Hughes, Conlin Bowersox, Jordan Sloniger, Ryan Klemann, Connor	4 1 1 1 1 1 1 1 2	1 1 1 - - 1	- 1 1	_	6 3 3 2 2 2 2 2 2

#### **HITTING STREAKS**

	Longest	Current
Bowersox, Jordan	16	16
Kremer, Kris	7	1
Homer, Gavin	7	2
Sloniger, Ryan	6	-
Hippenhammer, Mac	5	2
Ford, Ryan	4	2
Hendershot, Parker	4	-
Williams, Justin	4	3
Klemann, Connor	3	1
Hughes, Conlin	3	-
Padilla, Jacob	2	-
Nadeau, Mason	2	-
Robison, Curtis	1	-
Sbranti, Shea	1	1
Payton, Isaiah	1	1

#### **REACHED BASE STREAKS**

KEACHED DASE SIK	EARJ	
	Longest	Current
Kremer, Kris	18	1
Bowersox, Jordan	16	16
Padilla, Jacob	13	-
Hendershot, Parker	10	4
Homer, Gavin	8	5
Hughes, Conlin	8	1
Sloniger, Ryan	6	3
Klemann, Connor	5	1
Hippenhammer, Mac	5	2
Ford, Ryan	5	2
Robison, Curtis	4	-
Williams, Justin	4	3
Sbranti, Shea	3	1
Nadeau, Mason	2	-
Orndorff, Derek	1	1
Payton, Isaiah	1	1

#### The Smallest Swinging the Biggest Bats

- Gavin Homer is Penn State's shortest player at 5-9 and Kris Kremer is the lightest at 166 pounds, but the two are the teams leading sluggers.
- Homer and Kremer lead the team with four home runs each.
- Homer most recently hit a home run at Indiana (4/6).
  Kremer hit his fourth of the season against Pitt
- Kremer hit his fourth of the season against Pitt (4/10), taking a favorable bounce off the center field wall for an inside-the-park home run.
- All four of Kremer's home runs have come against ACC teams, as he hit three in a game against No. 21 Duke (3/1).
- Homer leads the team with 14 extra-base hits (9 doubles, 1 triple, 4 home runs), while Kremer is second with 11 extra-base hits (5 doubles, 2 triples, 4 home runs)

# Biasi Named Big Ten Pitcher of the Week

- **Dante Biasi** was named the Big Ten Pitcher of the Week Apr. 8 after a leading the Nittany Lions to shutout win over Indiana (4/5).
- Biasi struck out nine and allowed just two hits and a walk in 6.1 innings against the Hoosiers, the nation's top home run hitting team, earning his second combined shutout of the season.
- The shutout win was Penn State's first in a Big Ten game since defeating Maryland, 2-0, on April 30, 2016, and first shutout win over Indiana since April 30, 2006.
- Biasi is Penn State's first Big Ten Pitcher of the Week since Steven Hill earned the honor on April 23, 2012 following a no-hitter against Iowa.

#### **Double Duty**

- OF Mac Hippenhammer is one of four FBS football players also playing baseball this season, according to a national survey of baseball SIDs.
- At Indiana, Hippenhammer played baseball against a team he previously played football against for the first time, as he played in Penn State football's game at Indiana on Oct. 20, 2018.
- Hippenhammer also saw action against Pitt and Illinois on the gridiron and baseball diamond in 2018-19
- Hippenhammer is the only one of the four to play in more than four games, appearing in 12.
- Hippenhammer had one start and caught six passes for 103 yards and a touchdown during the 2018 football season
- Hippenhammer made his first baseball start of the season against No. 21 Duke (3/3). He led the team with his first-career multi-hit game, tallying a careerhigh three.

Name	Team	BB	FB	B/P	F/P	<b>FGP</b>
Mac Hippenhammer	Penn State	So.	R-Fr.	OF	WR	12
Brad Cumbest	Mississippi St.	Fr.	Fr.	OF	TE	3
Trey Lowe III	West Virginia	RFr.	Fr.	OF	QB	1
Connor Noland	Arkansas	Fr.	Fr.	RHP	QB	4

#### Walk-Off Win

- Penn State earned a wild walk-off win over Youngstown State (4/9).
- · It was Penn State's fifth walk-off win of the season.
- The Penguins erased an early eight-run deficit, but Penn State rallied back with three runs in the bottom of the ninth inning for a 16-15 win.
- Penn State led 11-3 after a 10-run second inning, but Youngstown State scored in five-straight innings, starting in the fourth, to take a 15-13 lead into the ninth inning. However, a sacrifice fly by designated hitter Ryan Ford capped a three-run inning for the walk-off win.
- Penn State's 16 runs were a season high and the most in a game since a 20-12 win at Lafayette on April 6, 2016, and the 31 combined runs were the most in a Penn State game since the 32 runs were scored in that I afayette game.
- The Nittany Lions totaled 13 hits and drew nine walks and three hit by pitches with four posting multi-games and five driving in multiple runs. All nine batters reached base at least once and eight reached at least twice, while eight of nine scored at least one run.
- Penn State's 10 runs in the second inning were its most in a single frame since at least 2004. The Nittany Lions sent 13 batters to the plate with Ford tallying two of Penn State's six hits in the inning.
- Penn State's other walk-off wins came against Monmouth (2/15), Fairfield (2/24) and UMass Lowell (3/16, 17).

## MEDLAR FIELD AT LUBRANO PARK

	W	L	GP	%
2007	17	6	23	.739
2008	15	9	24	.625
2009	10	11	21	.476
2010	13	9	22	.591
2011	14	7	21	.667
2012	18	5	23	.783
2013	9	11	20	.450
2014	8	9	17	.471
2015	13	7	20	.650
2016	15	11	26	.577
2017	10	13	23	.435
2018	8	13	21	.381
2019	6	8	14	.429
TOTAL	156	119	275	.567

	TOP MEDLAR CROWDS								
	Date	Opponent	Result	Total					
1.	Apr. 21, 2007	N'western* (DH)	W, 1-0; W, 11-5	3,946					
2.	Apr. 19, 2008	Indiana* (DH)	W, 8-1; W, 3-2	3,739					
3.	Apr. 24, 2009	Illinois*	L, 3-7	3,279					
4.	Apr. 25, 2009	Illinois*	L, 5-11	2,749					
5.	Apr. 18, 2008	Indiana*	W, 7-3	2,596					
6.	Apr. 20, 2007	Northwestern*	W, 7-6	2,232					
7.	May 7, 2016	#10 TCU (DH)	L, 2-6; L, 4-5	2,185					
8.	Apr. 22, 2017	Northwestern	L, 4-7	2,074					
9.	May 1, 2010	Michigan State*	W, 22-5	2,061					
10.	Apr. 5, 2008	#22 Michigan* (DH)	L, 0-1; L, 3-6	2,026					

#### Wright State Reunion

- Twice this season, head coach Rob Cooper faced a former Wright State Raider who is now a head coach.
- Cooper went 3-3 against his former Raiders, going 1-2 against Indiana and 2-1 against UCF.
- Current Indiana head coach Jeff Mercer played for Cooper at Wright State (2008-09) and was the head coach at Wright State from 2016-18.
- Additionally, Indiana pitching coach Justin Parker also played for (2007-08) and coached under (2011-13) Cooper at Wright State.
- Mercer took the Wright State job when Greg Lovelady left to take the same position at UCF following the 2015 season.
- Penn State played UCF in a three-game series on its spring break trip, taking two of three games.
- Lovelady was Cooper's successor following the 2013 season when Cooper took the Penn State job.

#### **Spring Break Success**

- The Nittany Lions took two of three at UCF. The Knights entered the series with two wins over ranked opponents and were one of the first four team's left out of last season's NCAA Tournament.
- Penn State snapped a four-game losing streak against nationally-ranked teams against No. 21 Duke earning its first top-25 win since defeating No. 22 Nebraska, 8-7, May 18, 2017.
- Penn State earned its first win over a nationallyranked opponent away from home since defeating No. 19 Purdue, 16-6, April 1, 2012.

#### Kremer Has A Day

- OF Kris Kremer was named as one of Collegiate Baseball's National Players of the Week and was a nominee for USA Baseball's Golden Spikes Award Performance of the Week after hitting the first three home runs of his career, tying the team record, to lead the Nittany Lions past No. 21 Duke, 8-7, Saturday, Mar. 2.
- Kremer also set career bests going 4-for-4 with six RBIs.
- Kremer was one of 19 honorees by Collegiate Baseball and one of four nominees for the USA Baseball Award. In fan balloting, Kremer finished second for the USA Baseball honor.
- Kremer is the third Nittany Lion to ever hit three home runs in a game, joining Adam Beers (1998) and John Schreiner (1990).
- Kremer's six RBIs were the most by a Nittany Lion in a game since Aaron Novak drove in eight runs at Charleston Southern on March 8, 2015.

#### **Three-Homer Games**

- After going six seasons without hitting three or more home runs in a game, Penn State accomplished the feat twice in a span of five games.
- Kris Kremer single-handedly hit three home runs for Penn State against No. 21 Duke (3/2), and then Mason Nadeau, Gavin Homer and Jordan Bowersox each hit home runs at UCF (3/10).
- Prior to Penn State's spring break trip, the last time it totaled three or more home runs in a game was May 12, 2012 against Illinois. It also totaled four home runs April 1, 2012 at Purdue.

#### **Dominant Start**

- Penn State's 13-3 start was its best since 1980.
- Penn State held Monmouth scoreless for 21.1 innings to open the season. The eight hits allowed to Monmouth were Penn State's fewest in a threegame span since at least 2004.
- Penn State earned its first Opening Day shutout since 1977 and first back-to-back season-opening shutouts in program history.
- Overall, the shutout was Penn State's first since April 30, 2016, when it blanked Maryland, 2-0.
- Penn State went undefeated in February for the first time in program history.
- Penn State's 10 wins before playing a home game since winning 12 of 18 games before the 2011 home opener.
- In terms of winning percentage, Penn State's .769 start prior to playing a home game ranks as the best in the current scheduling era. In 1983, Penn State first started playing games in late February/early March, and enjoyed its best road/neutral start in 2000 (13-5:.722).
- Junior college transfer Jacob Padilla reached base in his first 12 games as a Nittany Lion.

#### The Team

- Penn State is carrying the NCAA maximum 35 studentathletes on its roster, which includes 23 returners and 12 newcomers.
- Returning starting position players include: C **Ryan** Sloniger, C/IF Shea Sbranti, IF Conlin Hughes, IF Parker Hendershot, IF Connor ΟF Klemann, Jordan Bowersox and OF Curtis Robison.
- LHP Dante Biasi returns to the weekend rotation after starting last season as a redshirt freshman, while RHP Bailey Dees and RHP Eric Mock both made four starts each last season.
- Newcomers include transfers and seven freshmen.
- Penn State is a sophomore heavy team with 15 studentathletes in their second year of eligibility.

#### RECORD WATCH HITTING STREAKS 2000 41 Michael Campo 23 22 Mike DeRenzo 2002 Jeff Rumberger 1978-79 20 19 Michael Campo 1997 1995-96 5. Kevin Billotte John Schreiner 1989-90 Jordan Steranka Paul Komorowski 18 18 2009 1988 O.J. McDuffie 1990 18 17 17 17 17 10. Elliot Searer Jeremy Deitrick 2010 1997 Jeff Rumberger 1979 John Schreiner Greg Guers 1990 16 2015 1995 16 16 Kevin Billotte Michael Milliron 2004 16 16 16 Russ Mushinsky 1990 **Jordan Bowersox** 2019 TRIPLES (Season) 1995 Kevin Billotte Sean Deegan 2011 2010 2010 Jordan Steranka Sean Deegan Joe Blackburn Russ Mushinsky

#### Kris Kremer Parker Hendershot HIT BY PITCHES (Career)

lim Haley

Michael Campo

14 times, most recently

1.	40	Michael Campo	1997-2000
2.	25	Scott Gummo	2004-06
		Chris Netwall	1998-2001
4.	22	Jim Haley	2014-16
5.	20	Joey DeBernardis	2009-12
6.	20	James Coates	2013-16
7.	18	Luis Montesinos	2010-13
		Louie Picconi	2007-10
		Aaron Greenfield	2003-06
		Chris Franks	1987-89

#### Jordan Bowersox 2016-pres.

НΠ	г вү	PITCHES (Season)	
1.	16	Scott Gummo	2006
2.	14	Michael Campo	1999
		Chris Franks	1984
4.	12	Shea Sbranti	2018
5.	11	Michael Campo	1998
6.	10	Michael Campo	2000
		James Coates	2016
8.	9	Joey DeBernardis	2012
		Michael Milliron	2005
		Jim Haley	2014
	7	Gavin Homer	2019
	5	Jordan Bowersox	2019
	5	Jacob Padilla	2019

#### STOLEN BASES (Career)

	27	Jordan Bowerson	x 2016-pres.
		Greg Guers	2013-16
		Blake Lynd	2009-11
		Steve Snyder	2010-14
8.	35	Derek Bochna	1992-95
7.	36	Greg Vogel	1973-76
6.	37	Dave Hall	1990-94
5.	39	Kevin Billotte	1995-98
4.	41	Sean Deegan	2009-12
3.	50	Doug Keener	1984-87
2.	57	Michael Campo	1997-2000
1.	62	Zack Smithlin	2000-03

# **PUTOUTS (Career)**

1. 2.		Cory Wine Phil Bertolotti	2006-09 1993-96
3.	1119	Clint Eury	2002-05
4.		Joey DeBernardis	
5.		J.J. White	2012-15
6.	1015	Chris Netwall 1	998-2001
7.	969	Ryan Sloniger 20	016-pres.
8.	907	Matt Harter	2001-04
9.	871	Todd Stoner	1986-89
10.	634	Jared Sadlowski	1994-97
СТІ		OUTC (C)	

KINE	OUTS (Season)	
135	Nate Bump	1998
116	Ed Drapcho	1957
108	Mitch Lukevics	1975
105	Bob Fenton	1963
99	Ed Drapcho	1955
97	Pete Yodis	2000
96	Cal Emery	1957
91	T.J. Macy	2009
88	Mike Watson	2002
	Sal Biasi	2017
79	Dante Biasi	2019
	135 116 108 105 99 97 96 91 88	116 Ed Drapcho 108 Mitch Lukevics 105 Bob Fenton 99 Ed Drapcho 97 Pete Yodis 96 Cal Emery 91 T.J. Macy 88 Mike Watson Sal Biasi

2000

2019

SA	VES	(Season)	
l. 2.	13 11	Jack Anderson Drew O'Neil Drew O'Neil	2016 2008 2007
4.	7	Dave Walkling Shawn Fagan	2012 1998
6.	6	Scott Russo Clint Eury	2000
8.	5	Jeff Emerich Mike Watson Clint Eury Josh Palm Ryan Ignas Ryan Ignas Jack Anderson Jack Anderson	1995 2000 2005 2005 2009 2011 2014 2015
	4	Mason Mellott	2019
~ A	VEC	/C	

$\mathcal{I}$	AFO	(Career)	
l	25	Jack Anderson	2013-16
2.	22	Drew O'Neil	2007-08
3.	15	Clint Eury	2002-05
4.	11	Shawn Fagan	1997-2000
5.	10	Ryan Ignas	2009-11
ŝ.	9	Jeff Emerich	1993-96
7.	8	Kevin Damiano	2000-03
		Josh Palm	2002-05
		<b>Mason Mellott</b>	2018-pres.
9.	7	Dave Walkling	2011-13
		Scott Russo	1998-2000

EARNED RUN AVG. (Season)					
(M	in. 25	IP)			
1.	0.72	Rick Sherkel	1971		
		Bob Fenton	1961		
3.	1.02	Rick Sherkel	1972		
4.	1.07	Denny Lingenfelter	1966		
5.	1.16	Mitch Lukevics	1975		
6.	1.34	Drew O'Neil	2007		
7.	1.75	Dante Biasi	2019		
8.	1.88	Drew O'Neil	2008		
		Mason Mellott	2019		
		Joe Kurrasch	2012		

# RECORD WHEN

Total	17-18
Conference	1-13
Non-Conf	16-5
Home	6-8
Away	
Neutral	
Day	
Night	
vs Left	
vs Right	
1-Run games	
2-Run games	
5+Run games	
Extra inns	
Shutouts	
Scoring 0-2 runs	
Scoring 3-5 runs	
Scoring C O runs	7-4 7 7
Scoring 6-9 runs	
Scoring 10+ runs	
Opponent 0-2 runs	
Opponent 3-5 runs	
Opponent 6-9 runs	
Opponent 10+ runs	
Scored in 1st inning	
Scores first	
Opp. scores first	
After 6 leading	
After 6 trailing	
After 6 tied	
After 7 leading	
After 7 trailing	0-13
After 7 tied	3-5
After 8 leading	13-0
After 8 trailing	2-15
After 8 tied	2-3
Hit O home runs	8-12
Hit 1 home run	7-6
Hit 2+ home runs	2-0
Opponent 0 home runs	15-10
Opponent 1 home run	0-5
Opponent 2+ HRs	
Made 0 errors	6-7
Made 1 error	
Made 2+ errors	
Opp. made 0 errors	
Opp. made 1 error	
Opp. made 2+ errors	7-4
Out-hit opponent	10-5
Out-hit by opponent	
Hits are tied	
THE GIVE COMMISSION OF THE COM	
Inning by inning cummany	

#### **Inning-by-inning summary**

	1	2	3	4	5	6	7	8	9	Ex	Tota
PSU	23	27	16	9	20	16	17	5	16	3	152
OPP	15	9	21	27	11	17	33	18	15	3	169

#### Record when team scores:

Runs 0 1 2 3 6 8 W-L 0-2 1-4 0-5 3-3 1-0 3-1 2-3 3-0 1-0 1-0 2-0

#### Record when opponent scores:

2 3 4 6 W-L 3-0 1-1 3-2 3-3 2-2 2-3 1-0 1-3 0-1 0-1 1-2

### Record when leading after:

3 4 5 6 7 W-L 2-5 4-4 5-8 4-10 3-8 3-11 0-13 2-15

#### Record when trailing after:

Inn. 1 2 3 4 5 W-L 2-4 4-3 5-7 4-9 3-7 3-9 0-11 2-13

#### Record when tied after:

Inn. 1 2 3 4 5 6 W-L 10-7 6-5 3-3 5-3 3-5 4-4 3-5 2-3



The 2019 baseball season will be Rob Cooper's sixth as head coach of the Nittany Lion baseball program. Cooper was selected as the 14th head baseball coach in Penn State history on August 9, 2013. Not shy about stating his ultimate goal of returning Penn State to Omaha in June, the Lions have made significant strides under his leadership.

Program highlights under his guidance include four players drafted and five total signed by MLB teams in the last three seasons, ending a three-year drought, and the winningest season since 2012. However, his strong belief in the first part of the term "student-athlete" is perhaps the top reason he has proven to be an excellent fit at Penn State. Even with state-of-the-art facilities, the chance to take on elite competition and a program history that includes five trips to the College World Series, Cooper cites the value of a Penn State degree as one of the top reasons to play baseball at Penn State.

In 2018, Justin Hagenman joined Sal Biasi, Jim Haley and Jack Anderson as recent Nittany Lion draft selections, while fellow pitcher and Cooper's first Penn State signee, Taylor Lehman, signed as a free agent with the Phillies. Hagenman was selected by the Dodgers in the 23rd round with the 704th overall pick, becoming the third Penn State pitcher to be drafted in the past three years, joining Royals' 2017 selection Biasi (11th round) and Mariners' 2016 selection Anderson (23rd round). Before Anderson's selection in 2016, just one Penn State pitcher had been taken in the previous six years (Joe Kurrasch, 2012, 8th round, Giants). Biasi was also the highest Nittany Lion pick overall in five years. A member of Cooper's first full recruiting class, Biasi led Penn State during the 2017 season, earning All-Big Ten second team honors following a career year with 8s strikeouts - the most by a Nittany Lion pitcher since 2009 and tied for the ninth-most in a single season at Penn State.

Hagenman is the 11th player to be drafted during Cooper's career as a head coach and the fourth in his tenure at Penn State. During a successful nine-year stint as the head coach at Wright State, seven of the players were drafted, including eventual Major Leaguer Joe Smith, and 12 more signed professional free agent contracts. Haley played all three seasons at Penn State under Cooper, while Anderson dramatically improved over his final three seasons to become Penn State's all-time leader in appearances and saves.

Penn State baseball's trip to Cuba prior to the 2016 season is perhaps the best example of Cooper's commitment to the first part of the "student-athlete" term. The Nittany Lions attended academic lectures and toured Havana, becoming the first NCAA Division I team to compete against a Cuban National Series team, the first U.S. team at any level to defeat a Cuban National Series team, the first U.S. baseball team to play in Cuba since restoration of diplomatic ties with Cuba, the second NCAA team to play in Cuba since restoration of diplomatic ties (Coastal Carolina men's basketball, August 2015) and the fifth NCAA Division I baseball team to compete in post-revolutionary Cuba. The harmony between academics and athletics was on full display, as multiple Penn State professors and a group of journalism students also joined the travel party.

The rare, once-in-a-lifetime experience helped bring a young Penn State team together, and the Lions went on to earn their first winning record (overall and conference) since 2012. The starting lineup included at least three freshmen in all but six games and five to six freshmen in 19 games, and took on nine eventual NCAA Tournament teams, including a three-game series at home against College World Series participant TCU. The Lions' 28 wins were a 10-win improvement over the previous season, and its 12 Big Ten wins doubled the 2015 total. The season ended with a 12-inning, walk-off victory. Haley and Anderson were the first drafted out of Penn State since 2012, and Anderson and senior outfielder Greg Guers became the program's first All-Big Ten picks also since 2012. Hagenman became Penn State's first Louisville Slugger Freshman All-American since 1997.

In his five seasons at Penn State, Cooper's student-athletes have earned Academic All-Big Ten honors 49 times, including

Anderson, who in 2016 became the first Nittany Lion in six years to be named to the CoSIDA Academic All-District team. As a military history buff, Cooper's speeches to the team often include historical references. arranged to He even have the team visit the headquarters of the Navy

SEAL Team VI headquarters and speak with a pair of Navy SEALs - one a Penn State alum - during a travel day on the team's 2015 spring break trip.

The Lions started making gains during his second season in Happy Valley in 2015. Penn State totaled 18 wins against a schedule ranking in the bottom third nationally during his inaugural campaign in 2014, but rose to the challenge the following season, matching the previous season's 18 wins despite playing a schedule that ranked in the upper third in difficulty and involved 10 games against Top 25 opponents. The Nittany Lions rallied from a 7-0 deficit against No. 21 Indiana for their first win over a ranked opponent in three seasons and gave eighth-ranked Illinois its biggest scare during its record winning streak, battling for 15 innings. Penn State ultimately won one more conference game than the year before, despite the Big Ten enjoying arguably its most competitive season to date with a league-record five teams earning NCAA Tournament bids.

Shortly after Cooper accepted the PSU head coaching position in 2014, the California native traveled to Taichung, Taiwan to serve as the head coach of USA Baseball's 18U National Team at the IBAF U18 World Cup. Cooper steered Team USA to an 8-1 record in World Cup play, including seven consecutive victories to win the gold medal.

Not long after the triumph in Taiwan, Cooper received one of the highest honors bestowed in the profession, as he was announced as the Rod Dedeaux USA Baseball Coach of the Year. With the honor, Cooper became just the 16th individual in the award's history to receive the accolade, joining the likes of Scott Brosius, Davey Johnson and Tommy Lasorda.

Cooper was also a member of the coaching staff for the 2007 and 2009 USA College National teams. The 2007 team earned a silver medal at the Pan Am Games in Rio de Janeiro, Brazil. Fourteen of the 20 players on the 2007 team reached the Major Leagues, including 2013 All-Star Pedro Alvarez. Fourteen of the 22 members of the 2009 team also reached the Major Leagues, including 2015 All-Stars Gerrit Cole and Yasmani Grandall.

Cooper brought an accomplished resume to Penn State that included three NCAA Tournament appearances as a head coach at Wright State and five more at various stops as an assistant coach, including two trips to the College World Series with Miami (Florida). Cooper was twice named the Horizon League Coach of the Year and guided Wright State to three league tournament championships and two regular-season championships after the team suffered six losing seasons in the seven years before his arrival.

Cooper methodically built Wright State into a perennial contender in the Horizon League with seven 30-win seasons, two Horizon League regular-season titles, three Horizon League Tournament crowns and six Horizon League Championship game appearances. In nine seasons starting in 2005, Cooper accumulated a 286-230 record, including a pair of wins over No. 1-ranked opponents Virginia (3/5/10) and Georgia (3/24/09). He was named the Horizon League Coach of the Year in 2010 and 2011.

Cooper guided 47 players to all-conference accolades and 18 to all-newcomer honors. He also produced five Horizon League Players of the Year, one Pitcher of the Year, three Relief Pitchers of the Year and two Newcomers of the Year.

The 2011 season saw Cooper record his 200th coaching victory and earn the Horizon League Coach of the Year award

#### THE COOPER FILE

B.A. Miami University
In Sixth Season as Penn State's Head Coach
In 13th Season as a Head Coach at the Collegiate Level
Three NCAA Tournament Appearances
Four Horizon League Championships
One Gold Medal with USA Baseball
Rod Dedeaux USA Baseball Coach of the Year

School	Year	Overall	Win%	Conference	Win%
Wright State	2005	26-33	.441	11-9 Horizon	.550
Wright State	2006	32-27	.593	17-13 Horizon	.567
Wright State	2007	36-22	.621	21-9 Horizon	.700
Wright State	2008	30-23	.566	16-6 Horizon	.727
Wright State	2009	33-30	.524	14-12 Horizon	.538
Wright State	2010	31-25	.554	17-6 Horizon	.739
Wright State	2011	36-19	.655	16-7 Horizon	.696
Wright State	2012	37-21	.638	20-10 Horizon	.667
Wright State	2013	25-30	.455	9-12 Horizon	.429
Penn State	2014	18-32	.360	5-18 Big Ten	.217
Penn State	2015	18-30	.375	6-16 Big Ten	.273
Penn State	2016	28-27	.599	12-12 Big Ten	.500
Penn State	2017	18-37	.327	4-20 Big Ten	.167
Penn State	2018	15-34	.306	3-21 BigTen	.125
Penn State	2019	17-18	.486	1-13 Big Ten	.000
Penn State	6 Seasons	114-178	.390	31-100 Big Ten	.237
Career	15 Seasons	400-408	.495	172-184	.483

for the second consecutive year. The Raiders won their secondstraight Horizon League regular season title with a 16-7 record, claimed the league tournament crown by winning threestraight games and advanced to the NCAA Regionals in College Station, Texas. In 2010, the Raiders won the Horizon League regular-season title with a mark of 17-6, the first regular-season conference crown for the program since the 1997 squad won the Midwestern Collegiate Conference title. The 2009 Wright State Raiders compiled a 33-30 overall record and returned to the NCAA Tournament following a Horizon League Tournament chamoionship.

At season's end in 2008, Cooper watched as a school and Horizon League-record three players were drafted during the 2008 Major League Baseball First Year Player Draft. In 2007, Wright State enjoyed one of the most prolific offensive seasons in school history as it broke three career records and 11 single-season school records. Ross Oeder, a former assistant coach on Cooper's staff, was named the Horizon League Player of the Year and garnered second-team All-America Honors. The 2006 edition of the Raiders set six school records and posted the most season wins in five years. Cooper's squad defeated nationally-ranked TCU on the road, topped national-powerhouse Notre Dame in South Bend and was on the brink of an upset against eventual National Champion Oregon State in the NCAA Corvallis Regional.

Before arriving at Wright State, Cooper served as the hitting coach, recruiting coordinator and bench coach at Oral Roberts University. A perennial power of the Mid-Continent Conference (now Summit League), ORU advanced to the finals of the NCAA Austin Regional in 2004, beating TCU twice before falling to Texas, 7-3 and 7-5. The Golden Eagles finished with an overall mark of 50-11 in 2004 and had five players selected in the Major League Baseball draft, two honored as All-Americans by the ABCA and three named All-Americans by the College Baseball Insiders website.

Cooper began his coaching career at national power Miami, spending two seasons (1994-95) as a student/graduate assistant on the Hurricanes' staff. While at Miami, Cooper helped the Hurricanes to College World Series berths in 1994 and 1995. Cooper spent the 1996 season as an assistant and team academic coordinator at Wake Forest, then moved on to Tulane for the next two seasons, serving as the Green Wave's hitting coach. In 1997, the Green Wave won the Conference USA regular-season crown, and in 1998, they advanced to the NCAA Tournament. Cooper left Tulane following the 1998 season and returned to Sacramento City College, where he starred in the early 1990's before lettering at Miami in 1993.

Álong with his college coaching experience, Cooper also was an associate scout for the Los Angeles Dodgers from 1990-92 and has been selected to four coaching stints with USA Baseball in 2000, 2007, 2009 and 2013.

Cooper earned his bachelor's degree in psychology from Miami in 1994 and a master's in sports sciences/administration from Miami in 1996. He is married to his wife, Maureen, and has two sons, Jake and Tyson.



			CARE	ER V	/S. L	AFA)	YET1	Ē						
ERA	W-L	G/GS	CG	SV	ΙP	Н	R	ER	BB	K B/avg	3			
	RA W-L G/GS CG SV IP H R ER BB K B/avg Has not appeared													

**SEASON NOTES** vs. Monmouth (2/15): Threw five shutout innings, allowing three hits and two walks with four strikeouts in a no-decision ... Combined with Mason Mellott (4.0 IP) for a shutout. vs. Fairfield (2/24): Allowed one run on two hits and three walks with six strikeouts in 5.1 innings in a no-decision. vs. No. 21 Duke (3/1): Struck out seven over 4.2 innings. at UCF (3/1): Struck out nine and allowed two runs (one earned) on two hits and three walks over six innings ... Earned first win over the season. UMass Lowell (3/12): Struck out a career-high 13 over 7.0 innings, allowing three hits to earn the win ... Most strikeouts by a Penn State pitcher since Alan Stidfole stuck out 13 against Northwestern on April 10, 2005. Minnesota (3/23): Struck out 12 in 6.0 innings, not allowing an earned run and yielding just three hits and a walk ... First Penn State pitcher to strikeout 10 or more batters in back-to-back appearances since at least 2004 ... 25 strikeouts in consecutive appearances are the most by a Penn State pitcher since at least 2004. at Purdue (3/29): Held the Boilermakers to one run and struck out six. at Indiana (4/5): Struck out nine and allowed just two hits and a walk in 6.1 innings to lead a combined shutout. Nebraska (4/12): Went five innings, surrendered only two hits and two runs while walking six and striking out four. at Illinois (4/19): didnot allow a run, working 5.1 innings and striking out nine, with just four hits and three walks allowed

SEASON BESTS	CAREER BESTS
IP 7.0UMass Lowell, 3/15	IP: 7.0 3x; last UMass Lowell, 3/15
H:24x; last vs Nebraska, 4/12	H:12x; last NJIT, 3/18/18
R: 02x; last at Indiana, 4/5	R: 0 3x, last vs. Monmouth, 4/5/19
ER: 03x; last at Indiana, 4/5	ER: 0 5x; last at Indiana, 4/5/19
K:13UMass Lowell, 3/15	K: 13 UMass Lowell, 3/15/19
BB:12x; last at Indiana, 4/5	BB: 0at Rutgers, 3/25/18
	<u> </u>

#### **NOTABLE**

- Big Ten Pitcher of the Week (4/8)
- Has held opponents to one earned run or less in eight out of 10 starts this season.
- Leads the Big Ten with 79 strikeouts.
- Drafted by the Chicago Cubs in the 22nd round, 674th overall in 2016.
- Younger brother of three-year Penn State and current Milwaukee Brewers organization pitcher Sal Biasi.
- Medical redshirt as a true freshman in 2017.

	2019 SEASON																		
Feb 15 Feb 24 Mar 01 Mar 08 Mar 15 Mar 29 Apr 05 Apr 12 Apr 19 Totals	Opponent vs Monmouth vs Fairfield-1 vs Duke at UCF UMASS LOWELL MINNESOTA at Purdue at Indiana NEBRASKA at Illinois	GS * * * * * * * * * * * * * * * * * * *	5.0 5.1 4.2 6.0 7.0 6.0 6.0 6.1 5.0 5.1	3 2 5 2 3 3 7 2 4 33	R 0 1 5 2 1 4 1 0 2 0	ER 0 1 5 1 1 0 1 0 2 0	BB 2 3 3 3 2 1 2 1 6 3 26	\$0 4 6 7 9 13 12 6 9 4 9	2B 0 1 0 0 1 1 1 1 1 0 0	3B 0 0 1 0 0 0 0 0	HR 0 0 0 1 0 0 0 0 1 0 2	WP 0 0 0 0 0 0 0 0 0 0 1 0 0 1 1	BK HB 0 0 1 1 0 0 0 0 0 0 0 0 0 0 0 0 0 0 0	BBB 1 00 00 1 00 1 00 1 00 1 00 1 00 1	Score 1-0 5-4 0-14 5-2 3-1 1-5 0-1 3-0 2-3 1-2 21-32	W-L 0-0 0-0 0-1 1-1 2-1 2-2 2-3 3-3 3-3 3-3	Sv 0 0 0 0 0 0 0 0 0 0 0 0 0 0 0 0 0 0 0	0.00 0.87 3.60 3.00 2.57 2.12 2.03 1.75 1.75	NP 80 97 89 105 107 95 95 93 102 104

	CAREER																						
Year	era	w-l	app	qs	cq	sho	SV	ip	h	Г	er	bb	SO	2b	3b	hr	bf	bavq	WD	hbp	bk	sfa	sha
2018	5.20	3-6	14	13	1	0/0	0	62.1	51	40	36	36	51	10	1	4	279	.219	4	5	0	3	2
2019	1.75	3-3	10	10	0	0/2	0	56.2	33	16	11	26	79	6	2	2	237	.168	1	7	2	3	4
TOTAL	3.55	6-9	24	23	1	0/2	0	119.0	84	56	47	62	130	16	3	6	516	.195	5	12	2	6	6



	CAREER VS. LAFAYETTE													
ERA	W-L	G/GS	CG	SV	ΙP	Н	R	ER	BB	K	B/avg			
0.00	1-0	1/1	0	0	2	1	0	0	0	3	.143			

#### **SEASON NOTES**

vs. Monmouth (2/17): Struck out a career-high nine one hit and two walks to earn win. vs. Fairfield (2/25): Finished one out shy of a complete game, throwing a career-high 8.2 innings in the win ... Allowed two runs on four hits and a walk with six strikeouts. vs. No. 21 Duke: Left with the lead after striking out six and yielding just two hits and a walk in six shutout innings. at Purdue (5/31): Struck out seven in five scoreless innings, allowing just one hit and three walks. at Indiana (4/6, G1): Struck out eight in six innings. Nebraska (4/13): Struck out eight and allowed just one earned run on five hits and three walks in 5.2 innings. at Illinois (4/20): Gave up five runs in the first, but settled in, allowing only one more run and just three more hits as he worked through the fifth inning.

	ASON BESTS
IP:8.2	vs. Fairfield, 2/25
H:1	2x; last at Purdue, 3/31
R:0	2x; last at Purdue, 3/31
ER:0	2x; last at Purdue, 3/31
K: 9	vs. Monmouth, 2/17
BB:1.	2x; last vs. #21 Duke, 2/17

CAREER BESTS
D: 8.2 vs. Fairfield, 2/25/19
1: 04x; last at Elon, 2/18/18
R: 0
R: 0
C 9vs Monmouth, 2/17/19
BB:07x; last vs. Lafayette, 4/25/18

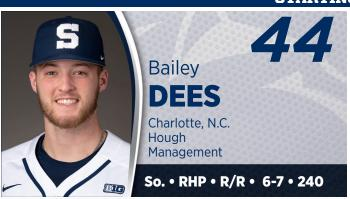
## NOTABLE

- Has allowed two earned runs or less in five of seven starts this season.
- Missed two starts as a potential injury precaution.
- Finished one out shy of a complete game against Fairfield (2/25).
- Two-time Academic All-Big Ten.

						20	19	SE	AS	O	N									
Pate Feb 17 Feb 25 Mar 03 Mar 24 Mar 31 Apr 06 Apr 13 Apr 20 Totals	Opponent vs Monmouth vs Fairfield vs Duke MINNESOTA-2 at Purdue at Indiana-1 NEBRASKA-1 at Illinois	GS * * * * * * * * * * * * * * * * * * *	6.0 8.2 6.0 3.1 5.0 6.0 5.2 5.0	H 1 4 2 8 1 6 5 8 35	R 1 2 0 5 0 3 3 6 20	ER 1 2 0 5 0 3 1 6	BB 2 1 1 2 3 2 3 5 19	SO 9 6 6 5 7 8 8 5 54	2B 0 0 0 1 0 0 1 2	3B 0 2 0 0 0 0 0	HR 0 0 0 2 0 1 0 0 0 3	3 1 0 0 2 0 0 0	0 0 0 0 0 0 0	HBP 0 0 2 0 1 1 1 0	0 0 0 0 0 0 0 0	Score 6-4 4-2 2-9 6-8 1-2 3-5 2-4 6-7 30-41	W-L 1-0 2-0 2-0 2-1 2-1 2-1 2-2 2-2	0 0 0 0 0 0	1.50 1.84 1.31 3.00 2.48 2.66 3.55 3.55	81 105 104 61 80 95 117 103

								C	ΑR	ΕĿ	ER												
Year	avg	gp-gs	ab	r	h	2b	3b	hr	rbi	tb	slg%	bb	hbp	SO	gdp	ob%	sf	sh	sb-att	ро	а	е	fld%
2017	.000	0-0	0	0	0	0	0	0	0	0	.000	0	0	0	0	.000	0	0	0-0	4	7	5	.688
2018	.000	0-0	0	0	0	0	0	0	0	0	.000	0	0	0	0	.000	0	0	0-0	1	3	1	.800
2019	.000	0-0	0	0	0	0	0	0	0	0	.000	0	0	0	0	.000	0	0	0-0	1	3	1	.800
TOTAL	.000	0-0	0	0	0	0	0	0	0	0	.000	0	0	0	0	.000	0	0	0-0	6	13	7	.731

#### TARTING PITCHERS



	(10)								KI 11 1 K		_	
	CAREER VS. LAFAYETTE											
ERA	W-L	G/GS	CG	SV	IP	Н	R	ER	BB	K B/avg		
0.00	0-0	1/0	0	0	1.0	1	0	0	0	3 .250		
	SEASON NOTES											

vs. Monmouth (2/16): Threw first six innings of a combined shutout, allowing just two hits and a walk and striking out five to earn the win ... Combined for the shutout with former high school teammate Tyler Shingledecker. vs. Fairfield (2/24): Struck out seven in six innings and allowed two runs (one earned) on five hits and two walks to earn win. at UCF (3/9): Struck out seven in five innings. UMass Lowell (3/16): Struck out a career-high 10 in a career-high 6.2 innings in a no-decision ... Charged with three runs allowed on five hits and two walks. Nebraska (4/13): Completed six innings of work, allowing only four hits, one earned run, walking three, and striking out seven.

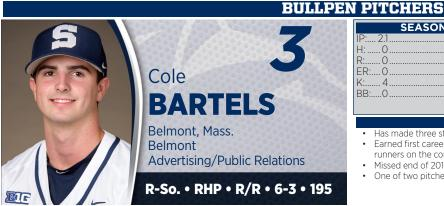
SEASON BESTS		CAREER BESTS
IP:6.2UMass Lowel	, 3/16	IP:6.2UMass Lowell, 3/16/19
H:Buckne	II, 4/2	H: 0 . 2x; last vs. West Virginia, 4/10/18
R: 02x Last Buckne	II, 4/2	R: 0 6x; last Bucknell, 4/2/19
ER: 02x Last Buckne	II, 4/2	ER: 06x; last Bucknell, 4/2/19
K:10UMass Lowel	3/16	K:10UMass Lowell, 3/16/19
BB: 0vs. #21 Duk	e, 3/2	BB: 04x; last vs. #21 Duke, 3/2/19

#### **NOTABLE**

- Earned wins in first two starts and a no decision in the third.
- Started four games as a freshman.
- One of three players from North Carolina on the roster.
- One of two players from Hough H.S. in Cornelius, N.C. on the roster

2019 SEASON																				
Date Feb 16	Opponent vs Monmouth	GS *	6.0	2	R 0	ER 0	BB 1	SO 5	2B 0	3B 1	HR 0	WP 0	BK 0	HBP 0	IBB 0	Score 7-0	W-L 1-0	Sv 0	0.00	76
Feb 24 Mar 02	vs Fairfield-2 vs Duke		6.0 4.1	5 7	6	6	0	7	2	0	2	0	0	1	0	6-5 8-7	2-0 2-0	0	0.75 3.86	106 67
Mar 09 Mar 16 Mar 24	at UCF UMASS LOWELL	- :	5.0 6.2	7 5	3	3	2	7 10	1	0	0	0	0	0	0	3-5 7-6	2-1 2-1 2-1	0	4.64 4.50	100 108
Apr 02	MINNESOTA-1 BUCKNELL		2.0	1	0	0	2	3	0	0	0	0	0	0	0	5-7 9-3	2-1	0	4.68 4.41	74 34
Apr 06 Apr 13	at Indiana-2 NEBRASKA-2	:	4.1 6.0	4	1	1	3	6 7	1	0	0	0	0	0	0	2-3 1-3	2-1 2-1	0	4.38 4.00	88 97
Totals		9	45.0	40	22	20	15	53	6	2	4	0	0	4	0	48-39	2-1	0	4.00	-

								CA	ĸ	33	ĸ												
Year	era	w-l	app	gs	cg	sho	SV	ip	h	r	er	bb	SO	2b	3b	hr	bf	bavg	wp	hbp	bk	sfa	sha
2018	5.14	1-2	12	4	0	0/0	0	28.0	31	18	16	16	36	6	1	1	134	.279	2	3	0	3	1
2019	4.00	2-1	9	9	0	0/1	0	45.0	40	22	20	15	53	6	2	4	193	.235	0	4	0	- 1	3
TOTAL	4.44	3-3	21	13	0	0/1	0	73.0	71	40	36	31	89	12	3	5	327	.253	2	7	0	4	4



		(	CARE	ER V	/S. L	AFA`	/ETT	Έ			
ERA	W-L	G/GS	CG	SV	ΙP	Н	R	ER	BB	K B/avg	
	Has not appeared										

vs. Fairfield (2/24): Entered in the ninth inning with runners on the corners and one out and preserved the one-run lead with two strikeouts to end the game ... Earned first career save. at Pitt (3/12): Started and pitched 2.1 innings, striking out three. Binghamton (3/26): Struck out a career-high four in 2.2 innings.

**SEASON NOTES** 

SE	ASON BESTS	CAREER BESTS
ĪP: 2.1	at Pitt, 3/12	ĪP: 4.1at Delaware, 3
H:0	vs. Fairfield, 2/24	H: 06x; last vs. Fairfield, 2/
R:0	vs. Fairfield, 2/24	R: 0 6x; last vs. Fairfield, 2/
ER: 0	vs. Fairfield, 2/24	ER: 0 7x; last vs. Fairfield, 2/
K: 4	Binghamton, 3/26	K: 4
BB:0	vs. Fairfield, 2/24	BB:06x; last vs. Fairfield, 2/

/24/19

/26/19 /24/19

- Has made three starts in 2019.
- Earned first career save in first appearance of 2019, striking out two batters with runners on the corners and 1 out in the 9th for a 6-5 win.

NOTABLE

- Missed end of 2017 and all of 2018 season due to injury.
- One of two pitchers on the team from Massachusetts.

7						20	19	SE	AS	0	N										
	Peb 24 Mar 03 Mar 12 Mar 26 Apr 03 Totals	Opponent vs Fairfield-2 vs Duke at Pittsburgh BINGHAMTON ST. BONAVENTURE	GS * * * * * 3	0.2 0.1 2.1 2.0 1.0	H 0 1 4 2 3	R ER 0 0 2 2 2 2 1 1 4 4 9 9	BB 0 1 1 1 1 5 2 9	SO 2 0 3 4 0	2B 0 0 0 1 1	3B 0 0 0 0	HR 0 1 0 0 0	WP 0 0 0 0	BK 0 0 0 0	HBP 0 0 0 0 1	0 0 0 0 0	Score 6-5 2-9 7-3 5-3 6-18 26-38	W-L 0-0 0-0 0-0 0-0 0-0 0-0	Sy 1 1 1 1	0. 18. 10. 8. 12.		NP 9 56 53 35
							CA	ιRI	11	R											
ed	Year	era w-l	app	gs	cg sho	SV	ip	h	r	er	bb	SO	2b :	3b h	r I	of bavg	wp	hbp	bk	sfa	sha
	2017	7.09 0-2	17	3	0 0/0	0	26.2	32	24	21	27	17	4	1 1	1 13	9 .305	9	2	0	1	4
	2019	12.79 0-0	5	3	0 0/0	1	6.1	10	9	9	9	9	2	0 '	1 3	9 .345	0	1	0	0	0
	TOTAL	8.18 0-2	22	6	0 0/0	1	33.0	42	33	30	36	26	6	1 2	2 17	8 .313	9	3	0	1	4



CAREER VS. LAFAYETTE											
ERA	W-L	G/GS						ER	BB	K B,	/avg
			ŀ	las no	ot apı	peare	d				

**SEASON NOTES** vs. Monmouth (2/17): Made Penn State and NCAA Division I debut ... Worked 0.2 innings, striking out one and allowing one run on a walk. Minnesota (3/24, G2): Worked through a scoreless inning on just four pitches.

	SEASON BESTS	CAREER BESTS
P:2.2	vs. Binghamton, 3/26	IP:2.2vs. Binghamton,
H: O	3x; last Bucknell, 4/2	H: 03x; last Bucknel
R:0	Minnesota, 3/24	R: OMinnesota,
R:0	2x; last Bucknell, 4/2	ER: 02x; last Bucknel
<:3	2x; last St. Bonaventure, 4/3	K:32x; last St. Bonaventure
3B:0	2x; last Minnesota, 3/24	BB: 0 2x; last Minnesota,

#### NOTABLE

- Made Penn State debut Feb. 17 vs. Monmouth
- Transferred to Penn State after attending Kentucky as a freshman and Polk State in Palataka, Florida, as a redshirt freshman.
- At Polk State in 2018, pitched 38.1 innings over 27 appearances and two starts. Posted an 0-2 record and 3.99 ERA, struck out 38 and tallied three saves

2010 SEASON

					20	19 :	3E	43	UI	ч										
Pate Feb 17 Mar 10 Mar 24 Mar 26 Apr 02 Apr 03 Apr 09 Apr 10 Totals	Opponent vs Monmouth at UCF MINNESOTA-2 BINGHAMTON BUCKNELL ST. BONAVENTURE YOUNGSTOWN STAT PITTSBURGH	GS 0	0.2 0.1 1.0 2.2 1.0 1.2 1.0 9.1	H R 0 1 3 2 0 0 0 5 2 0 1 2 1 3 3 2 3 15 13	1 2 0 2 0 1 3 2	BB 1 1 0 1 3 1 0 1	SO 1 0 0 3 2 3 0 1	2B 0 0 0 0 0	3B 0 0 0 0 0 2 0 0	HR 0 0 0 0 0 0	WP 1 0 0 0 0 1 0 0 0 2	0 0 0 0 0 0	1 0 0 0 0 0 0 0 0 1 2	0 6 0 1 0 6 0 5 0 9 0 6- 0 16	-4  -5 -8 -3 -3 18 -15	W-L 0-0 0-0 0-0 1-0 1-0 1-0 1-0	Sv 0 0 0 0 0 0	13.5 27.0 13.5 9.6 7.9 7.3 9.7 10.6	0 0 4 4 6	25 20 4 37 29 33 16 24
						CA	RE	Ш	₹											
Year 2019 TOTAL	era w-l 10.61 1-0 10.61 1-0	арр 8 я	gs 0 0 n	g sho 0 0/0 n n/n	SV 0	9.1 9.1	15 15	13 13	er 11	bb 8 8	10		2 0	52 52	.357 357	wp 2 2	hbp 2 9	0 n	sfa 0 n	sha 0 n



Hutch GAGNON	ER: 0
Downingtown, Pa. Downingtown East Division of Undergraduate Studies	• Second among freshman pitchers with 11 ap

CAREER VS. LAFAYETTE										
ERA	W-L	G/GS	CG	SV	ΙP	Н	R	ER	BB	K B/avg
	Has not appeared									
SEASON NOTES										

vs. Monmouth (2/17): Made collegiate debut, pitching a third of an inning with a strikeout and allowing a hit, walk and run. vs. No. 21 Duke (3/3): Pitched a scoreless inning, allowing just a walk and hit and striking out one. at UCF (3/10): Finished off a win, getting the final two outs and striking out one, allowing just one hit. Minnesota (3/24, G2): Pitched a perfect inning of relief. Bucknell (4/2): Struck out two and walked one in 2.0 innings. at Indiana (4/6, G2): Struck out two and walked one in 1.1 innings. at Illinois (4/21, 22): Appeared twice, striking out the lone batter he faced in the series' second game and pitching a scoreless inning in the finale.

SEAS	ON BESTS	CAREER BESTS
IP:2.0	Bucknell, 4/2	IP:2.0 Bucknell, 4/2/19
H:4	x; last at Illinois, 4/20	H: 0 4x; last at Illinois, 4/20/19
R: 0	7x; last at Illinois, 4/21	R: 0 7x; last at Illinois, 4/21/19
ER:0	7x; last at Illinois, 4/21	ER: 0 7x; last at Illinois, 4/21/19
K:3	. St. Bonaventure, 4/2	K:3
BB: 0 6	x; last at Illinois, 4/20	BB: 0 6x; last at Illinois, 4/20/19
	NOTA	ABLE

ppearances.

	2019 SEASON																			
Feb 17 Mar 03 Mar 10 Mar 24 Apr 02 Apr 03 Apr 06 Apr 09 Apr 10 Apr 20 Apr 21 Totals	Opponent vs Monmouth vs Duke at UCF MINNESOTA-2 BUCKNELL ST. BONAVENTURE at Indiana-2 YOUNGSTOWN STAT PITTSBURGH at Illinois at Illinois	GS 0	0.1 1.0 0.2 1.0 2.0 1.2 1.1 0.0 0.2 0.1 1.0	H 1 1 1 0 0 5 0 1 2 0 1	R 1 0 0 0 0 3 0 1 2 0 0	ER 1 0 0 0 0 3 0 1 2 0 0	BB 1 1 0 0 1 0 0 1 0 2 6	SO 1 1 1 0 2 3 2 0 0 1 1 0 1 1	2B 0 0 0 0 0 0 0 0 1	3B 0 0 0 0 0 0 0 0	HR 0 0 0 0 0 0 0 0 0 0 0 0 0 0 0 0 0 0 0	WP 0 1 0 0 0 0 0 0 0 0 0 0 0 0 1	BK F 0 0 0 0 0 0 0 0	1 0 0 0 1 0 0 0 1 0 0 0	00000000000000000000000000000000000000	Score 6-4 2-9 11-5 6-8 9-3 6-18 2-3 16-15 2-7 6-7 3-4 69-83	W-L 0-0 0-0 0-0 0-0 0-0 0-0 0-0 0-0 0-0	Sv 0 0 0 0 0 0 0 0 0 0 0 0 0 0 0 0 0 0 0	27.00 6.75 4.50 3.00 1.80 5.40 4.50 7.27 7.00 6.30 6.30	NP 14 16 9 5 36 35 10 1 17 4 22

								CA	RE	Ħ	₹												
Year	era	w-l	app	gs	cg	sho	SV	ip	h	r	er	bb	SO	2b	3b	hr	bf	bavg	wp	hbp	bk	sfa	sha
2019	6.30	0-0	11	0	0	0/0	0	10.0	12	7	7	6	11	2	1	0	52	.286	1	3	0	0	1
TOTAL	6.30	0-0	11	0	0	0/0	0	10.0	12	7	7	6	11	2	1	0	52	.286	1	3	0	0	1



CAREER BESTS
IP:1.03x; last Pittsburgh 4/10/19
H: 0 Pittsburgh, 4/10/19
R: 0 2x; last at UCF, 3/10/19
ER: 0
K:
BB: 0 at UCF, 3/10/19

- NOTABLE
- Made collegiate debut vs. No. 21 Duke on Mar. 1.
- · Medical redshirt during freshman season in 2018.
- · One of three on the team from the state of New Jersey.

		(	CARE	ER \	/S. L	.AFA`	/ETI	ſΕ		
ERA	W-L	G/GS	CG	SV	ΙP	Н	R	ER	BB	K B/avg
			ŀ	Has no	ot ap	peare	d			

**SEASON NOTES** 

vs. No. 21 Duke (3/1): Made collegiate debut.

							20'	19 :	SE.	AS	0	N											
Date Mar 01 Apr 03 Apr 10 Totals	Opponent vs Duke ST. BONAVENTURI PITTSBURGH		0	0.0 1.0 1.0 2.0	-	R 1 4 2 3 0 1 3 8	ER 1 3 1	2 1 1 4	SO 0 1 0	2B 1 1 0	3B 0 0 0	HR 0 0 0	WP 0 0 3	BK 0 0 0	HBP 0 0 1	0 0 0 0	Scor 0-1 6-1 2-7 8-3	4 8 7	W-L 0-0 0-0 0-0 0-0	S\ 0 0 0	999 36 22 22	.00	NP 18 20 21
								CA	RE	П	₹												
Year	era	w-l	app	gs	cg	sho	SV	ip	h	г	er	bb	SO	2b	3b 1	hr	bf I	bavg	wp	hbp	bk	sfa	sha
2019	22.50	0-0	3	0	0	0/0	0	2.0	3	8	5	4	1	2	0	0 .	15	.429	3	1	0	2	1



		(	CARE	ER V	/S. L	AFA'	/ETI	E		
ERA	W-L	G/GS	CG	SV	ΙP	Н	R	ER	BB	K B/avg
	Has not appeared									

SEASON NOTES
vs. No. 21 Duke (3/1): Pitching near hometown of Tampa, allowed a hit and two walks, but struck out three for a scoreless inning..

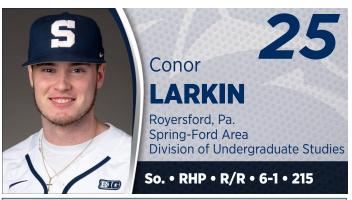
	SEASON BESTS
IP:1.0	vs. #21 Duke, 3/1
H:1	2x; last St. Bonaventure, 4/3
R:0	vs. #21 Duke, 3/1
ER: 0	vs. #21 Duke, 3/1
K:3	vs. #21 Duke, 3/1
	2x; last St. Bonaventure, 4/3

	AREER BESTS
ĪP: 1.1	Minnesota, 5/7/17
H: 0 6:	x; last vs. #21 Duke, 3/1/19
R: 0 4:	x; last vs. #21 Duke, 3/1/19
ER: 0	4x; vs. #21 Duke, 3/1/19
K:3	vs. #21 Duke, 3/1/19
BB: 0	2x; last at TCU, 2/18/17

#### NOTABLE

- Pitched near hometown of Tampa against No. 21 Duke, striking out a career-high three batters.
- Big Ten Distinguished Scholar and Academic All-Big Ten in 2018 and 2018.
- Made seven appearances in 2017.
- Plans on attending medical school after graduation.

						20	19	SE	AS	0	N											
Mar 01 Apr 03 Totals	Opponent vs Duke ST. BONAVENTUR	E	GS	1.0 0.1	H 1	R ER 0 0 1 1	BB 2	SO 3	2B 0	3B 0	HR 0 0	W	) I	K HBF 0 0	IBE	0-	-14 -18	W-L 0-0 0-0	Sv 0 0	6	.00 .75	NP 33 15
lotals			0	1.1	2	1 1	CA	4	ा वन	0	0		)	0 0		) 6-	-32	0-0	0	6	.75	-
Year	era	w-l	app	qs	cq sho	SV	ip	h	14	er	bb	SO	2b	3b	hr	bf	bavq	wp	hbp	bk	sfa	sha
2017 2018	14.73 0.00	0-0 0-0	7	0	0 0/0	0	3.2	5	6	6	8	2	0	0	0	25	.313	7	1	0	0	0
2019 TOTAL	6.75 12.60	0-0	2	0	0 0/0	0	1.1 5.0	2	1 7	1 7	3	4	1	0	0	9	.333	0	0	0	0	0



	IP:5.0UMass Lowell, 3/16	Ī	P:5.0UMass Lowell, 3/16/19										
	H:24x; last at Indiana, 4/6	F	1: 0 4x; last vs. Lafayette, 4/25/18										
	R: 0 Pittsburgh, 4/10	F	R: 012x; last Pittsburgh, 4/10/19										
	ER: 0												
	K:8 Pittsburgh, 4/10	k	(:8										
	BB: 0												
П													
	NOTABLE												

Has made nine relief appearances and three starts.

SEASON BESTS

- Struck out a career-high eight in 4.2 inning start against Pitt (4/10).
- Pitched a career-high 5.0 innings against UMass Lowell (3/17).

	CAREER VS. LAFAYETTE										
ERA	W-L	G/GS	CG	SV	ΙP	Н	R	ER	BB	K B/avg	
0.00	0-0	1/0	0	0	1.0	0	0	0	1	2 .000	

	OTES

vs. Fairfield (2/24): Earned win in relief, pitching one inning with a run and two hits allowed and one strikeout. at UCF (3/10): Started and pitched four innings, allowing two runs (one earned) on two hits with no walks and three strikeouts. UMass Lowell (3/10): Started and pitched a career-high five innings, allowing just one run on four hits and four walks and striking out three. Minnesota (3/23): Pitched the final 3.0 innings and struck out a career-high five ... Allowed one run on two hits and a walk. Bucknell (4/2): Earned the win in relief, working 2.2 innings and allowing just one run on three hits with three strikeouts. Pittsburgh (4/10): Struck out a career-high eight in 4.2 innings, allowing just five hits and two walks.

						20	19	SE	AS	Ol	N									
Date Feb 24	Opponent vs Fairfield-1	GS	1P	H	R	ER	BB	SO	2B	3B	HR	WP	BK I	HBP	IBB	Score 5-4	W-L	Sv	9.00	NP 40
Mar 03	vs Duke		1.0	4	3	3	1	1	1	0	1	0	0	0	0	2-9	1-0 1-0	0	21.60	18 29
Mar 10	at UCF	- :	4.0	2	2	1	Ó	3	Ó	Õ	Ó	Õ	Ō	2	Ō	11-5	1-0	Õ	7.94	70
Mar 17 Mar 23	UMASS LOWELL MINNESOTA	•	5.0 3.0	4	1	1	4	3	2	0	0	0	0	0	0	3-2 1-5	1-0 1-0	0	5.06 4.61	86 53
Apr 02	BUCKNELL		2.2	3	- 1	1	Ó	3	Ó	Ö	ő	ŏ	Ö	1	Ö	9-3	2-0	Ö	4.41	52
Apr 06	at Indiana-2		2.1	2	1	1	0	2	- 1	0	0	1	0	- 1	0	2-3	2-1	Õ	4.34	43
Apr 10 Apr 20	PITTSBURGH at Illinois	-	4.2	3	1	1	1	4	1	1	0	Ü	0	1	0	2-7 6-7	2-1	0	3.47 3.46	95 51
Totals	at minolo	3	26.0	27	11	10	9	30	8	1	1	2	Ŏ	6	Ŏ	41-45	2-2	Ŏ	3.46	-

								CA	RE	Ħ	₹												
Year	era	W-I	app	gs	cg	sho	SV	ip	h	r	er	bb	SO	2b	3b	hr	bf	bavg	wp	hbp	bk	sfa	sha
2018	5.79	1-2	20	2	0	0/0	0	37.1	43	24	24	17	38	10	0	2	171	.297	5	3	0	3	3
2019	3.46	2-2	9	3	0	0/0	0	26.0	27	11	10	9	30	8	1	1	118	.270	2	6	0	0	2
TOTAL	4.83	3-4	29	5	0	0/0	0	63.1	70	35	34	26	68	18	1	3	289	.286	7	9	0	3	5



			CARE	ER \	/S. L	AFA'	YETI	ſΕ		
ERA	W-L	G/GS	CG	SV	ΙP	Н	R	ER	BB	K B/avg
0.00	0-0	1/0	0	0	1.0	1	0	0	1	0 .333

#### **SEASON NOTES**

vs. Monmouth (2/15, 17): Factored in two of three wins for Penn State in the opening weekend ... Allowed just one hit and an unearned run over six relief innings . Entered the season opener with no score (0-0) in the sixth inning and worked around a pair of errors in an otherwise perfect effort, allowing the Nittany Lions to walk off in the bottom of the ninth ... Earned first career win ... Earned a two-inning save in the series finale, striking out two and allowing just an unearned run.  ${\it vs. Fairfield (2/24):}$ Kept Penn State in contention in an eventual 11-inning game, pitching a career-high 4.2 innings and striking out a career-high five, allowing two runs (one earned) on four hits with no walks. vs. No. 21 Duke (3/2): Matched career highs of 4.2 innings and five strikeouts, earning the win after limiting Duke to one run on four hits and a walk. at UCF (3/8, 10): Factored in both of Penn State's wins ... Saved series-opening win with three scoreless, one-hit innings  $\dots$  Earned win in series finale, holding UCF to one run on three hits over 2.2 innings. UMass Lowell (3/15, 17): Earned save in opener, finishing the game with two scoreless innings, striking out two ... Earned win in relief in finale, pitching 2.2 scoreless innings with three strikeouts. at Purdue (3/29, 31): Pitched 5.2 scoreless innings over two games, allowing just four hits and two walks and striking out two. at Indiana (4/5): Completed second combined shutout of the year, striking out three and only yielding a hit batter in the final 2.2 innings for fourth save. Nebraska (4/12): Came in for four innings of relief, striking out five and only gave up two hits and an earned run.

	SEASON BESTS
IP:4.2	2x; last vs. #21 Duke, 3/2
H:0	2x; last at Indiana, 4/5
R:0	7x; last at Indiana, 4/5
ER: 0	8x; last at Indiana, 4/5
K:5	4x; last Nebraska, 4/12
BB 0	5x, last Nebraska, 4/12

CAREER BESTS
IP:4.2 2x; last vs. #21 Duke, 3/2/19
H: 0 6x; last at Indiana, 4/5/19
R: 0 21x; last at Indiana, 4/5/19
ER: 0 22x; last at Indiana, 4/5/19
K:5 5x; last Nebraska, 4/12/19
BB:016x; last Nebraska, 4/12/19

- Leads team with 15 appearances and second in innings pitched with 49.0.
- Is 4-3 with four saves, factoring in on eight of Penn State's 17 victories.
- Second on the team with a 2.02 ERA that ranks seventh in the Big Ten.
- A local State College product. Was born at the hospital now visible from Penn State's Medlar Field at Lubrano Park.

									AS											
	<u> </u>								opou.		,	94								
Date	Opponent	GS	IP	Н	R	ER	BB	SO	2B	3B	HR	WP	BK	HBP	IBB	Score	W-L	Sv	ERA	N
Feb 15	vs Monmouth		4.0	0	0	0	0	1	0	0	0	0	0	0	0	1-0	1-0	0	0.00	4
Feb 17	vs Monmouth		2.0	1	1	0	0	2	1	0	0	0	0	0	0	6-4	1-0	1	0.00	2
Feb 24	vs Fairfield-1		4.2	4	2	1	0	5	1	0	0	0	0	0	0	5-4	1-0	1	0.84	6
Mar 02	vs Duke		4.2	4	1	1	1	5	3	0	0	0	0	0	0	8-7	2-0	1	1.17	6
Mar 08	at UCF		3.0	1	0	0	1	1	0	0	0	0	0	0	0	5-2	2-0	2	0.98	36
Mar 10	at UCF		2.2	3	1	1	0	0	1	0	0	0	0	- 1	0	11-5	3-0	2	1.29	38
Mar 15	UMASS LOWELL		2.0	1	0	0	1	2	0	0	0	0	0	0	0	3-1	3-0	3	1.17	3
Mar 17	UMASS LOWELL		2.2	4	0	0	- 1	3	0	0	0	0	0	0	0	3-2	4-0	3	1.05	4
Mar 24	MINNESOTA-1		4.0	5	3	2	1	5	1	0	1	0	0	0	0	5-7	4-1	3	1.52	8
Mar 29	at Purdue		2.0	1	0	0	- 1	1	0	0	0	0	0	0	1	0-1	4-1	3	1.42	24
Mar 31	at Purdue		3.2	3	0	0	1	1	0	0	0	1	0	0	0	1-2	4-1	3	1.27	46
Apr 05	at Indiana		2.2	0	0	0	0	3	0	0	0	0	0	- 1	0	3-0	4-1	4	1.18	33
Apr 09	YOUNGSTOWN STAT		2.2	8	5	4	2	3	Ō	- 1	Õ	Ō	Ō	0	0	16-15	4-1	4	1.99	60
Apr 12	NEBRASKA		4.0	2	1	1	ō	5	Ō	Ó	Ō	Ō	Ō	Ō	Ō	2-3	4-2	4	2.01	5
Apr 19	at Illinois		4.1	5	2	1	4	3	0	1	Ō	Ō	0	0	1	1-2	4-3	4	2.02	74
Totals		Λ	40.0	42	16	11	13	40	7	2	- 1	- 1	ñ	2	2	70.55	13	À	2.02	

								CA	RE	1	₹												
Year	era	w-l	app	qs	cg	sho	SV	ip	h	r	er	bb	SO	2b	3b	hr	bf	bavg	wp	hbp	bk	sfa	sha
2018	3.18	0-1	24	0	0	0/0	4	34.0	38	16	12	14	28	4	1	0	155	.295	4	5	2	3	4
2019	2.02	4-3	15	0	0	0/2	4	49.0	42	16	11	13	40	7	2	1	206	.227	1	2	0	- 1	4
TOTAL	2.49	4-4	39	0	0	0/2	8	83.0	80	32	23	27	68	11	3	1	361	.255	5	7	2	4	8



IP:1.0vs. #21 Duke, 3/1	IP:1.0vs. #21 Duke, 3/1/19
H:1 Duke, 3/1	H:1 Duke, 3/1/19
R: 0vs. #21 Duke, 3/1	R: 0vs. #21 Duke, 3/1/19
ER: 0vs. #21 Duke, 3/1	ER: 0vs. #21 Duke, 3/1/19
Kvs. #21 Duke, 3/1	K1vs. #21 Duke, 3/1/19
BB 0 2x; last St. Bonaventure, 4/3	BB O2x; last St. Bonaventure, 4/3/19
NOT	ARIE

**CAREER BESTS** 

Made debut vs. No. 21 Duke, pitching a scoreless inning.

**SEASON BESTS** 

**CAREER VS. LAFAYETTE** G/GS SV IP H Has not appeared

**SEASON NOTES** 

vs. No. 21 Duke (3/1): Made collegiate debut, striking out one and allowing only a hit in one inning of work.

								20	19	SE	AS	Ol	N											
Date Mar 01 Apr 03 Totals	Opponent vs Duke ST. BONAVEN	TURI		GS	1.0 0.1	1	0 1	ER 0	BB 0 0	SO 1 0	2B 1 2	3B 0 0	HR 0 0	WP 1 0	BK 0 0	HBP 0 0	IBB 0 0	Sc. 0-	14 18	W-L 0-0 0-0	Sv 0 0	0. 6.	00 75	NP 20 15
Totals				0	1.1	4	- 1	1	0	1	3	0	0	1	0	0	0	6-3	32	0-0	0	6.	75	-
									CA	RE	П	5												
Year		era	w-l	app	gs	cg	sho	SV	ip	h	г	er	bb	SO	2b	3b	hr	bf	bavg	wp	hbp	bk	sfa	sha
2019 TOTAL		6.75 6.75	0-0 0-0	2	0	0	0/0	0	1.1 1.1	4	1	1	0	1	3	0	0	8	.500 .500	1	0	0	0	0



SE/	ASON BESTS	CAREER BESTS
IP:1.0	vs. #21 Duke, 3/1	IP:1.0vs. #21 Duke, 3/1/19
H: 0	vs. #21 Duke, 3/1	H: 0vs. #21 Duke, 3/1/19
R:1	vs. #21 Duke, 3/1	R:1 Duke, 3/1/19
ER: 0	vs. #21 Duke, 3/1	ER: 0vs. #21 Duke, 3/1/19
K1	vs. #21 Duke, 3/1	K1 vs. #21 Duke, 3/1/19
BB 0	vs. #21 Duke, 3/1	BB 0vs. #21 Duke, 3/1/19
	NOT	ABLE

Made debut vs. No. 21 Duke, pitching a scoreless inning

		(	CARE	ER \	/S. L	AFA`	/ETI	ſΕ		
ERA	W-L	G/GS				H peare		ER	BB	K B/avg
			S	EAS	N NC	OTE	S			

vs. No. 21 Duke (3/1): Made collegiate debut, allowing one run in one inning of work

								20	19	SE	AS	0	N											
Mar 01 Totals	Opponent vs Duke			GS 0	1.0 1.0		H 0 0	R ER 1 0 1 0	BB 0	SO 1	2B 0	3B 0	HR 0	(VF	Bk	HBI	P IBE	0-	ore 14 14	0-0 0-0	Sv 0 0	(	ERA 0.00 0.00	NP 26
									CA	\RI	П	₹												
Year		era	w-l	app	gs	cg	sho	SV	C/	\RI	<b>1</b> 3:	er er	bb	SO	2b	3b	hr	bf	bavg	wp	hbp	bk	sfa	sha



Tyler SHINGLEDECKER
Huntersville, N.C. Hough Business
Fr. • LHP • R/L • 6-3 • 175

		(	CARE	ER V	/S. L	AFA'	YETT	E		
ERA	W-L	G/GS	CG	SV	ΙP	Н	R	ER	BB	K B/avg
			ŀ	las no	ot ap	peare	d			

**SEASON NOTES** 

vs. Monmouth (2/16): Earned three-inning save of a combined shutout in collegiate  $\mbox{debut} \dots \mbox{Did}$  not allow a hit or run, walking two and striking out four  $\dots$  Finished game for former high school teammate Bailey Dees. at UCF (3/10): Pitched a scoreless and hitless 1.1 innings, striking out one. at Pitt (3/12): Pitched a career-high four innings in relief to earn first career win, striking out four and allowing just one run on four hits and a walk. Binghamton (3/26): Struck out a career-high seven in a career-high 4.1 innings, allowing just two hits and two walks. Youngstown State (4/9): Struck out a career-high eight in first career start, pitching 4.1 innings. Nebraska (4/13): Allowed only an unearned run on a hit and three walks with two strikeouts over 3.1 innings. at Illinois (4/21): Struck out two and allowed just one hit over 3.2 innings

SEASON BESTS	CAREER BESTS
IP: 4.1.2x; last vs Youngstown St, 4/9 H: 06x; last St. Bonaventure, 4/3 R: 5x; last at Illinois, 4/21	IP: 4.1. 2x; last vs Youngstown St, 4/9/19 H: 0.6x; last St. Bonaventure, 4/3/19 R: 05x; last at Illinois, 4/21/19
ER: 0	ER: 0

#### **NOTABLE**

- Tied for second on the team with 14appearances.
- Leads freshman pitchers on the team with 31.0 innings pitched.
- One of three players from North Carolina on the roster.
- One of two players from Hough H.S. in Cornelius, N.C. on the roster

	2019 SEASON																			
Peb 16 Feb 24 Mar 03 Mar 10 Mar 12 Mar 16 Mar 17 Mar 24 Mar 26 Mar 31 Apr 02 Apr 09 Apr 13 Apr 21 Totals	Opponent vs Monmouth vs Monmouth vs Fairfield-2 vs Dulke at USE-burgh under St. OWELL MINNESOTR-1 BINGHAMTON at Purdue BUCKNELL YOUNGSTOWN STAT NEBRASKA-1 at Illinois	GS *	3.0 2.1 0.1 1.1 4.0 0.0 2.1 0.1 4.1 0.1 1.1 4.1 3.1 3.2 31.0	H 0 2 2 0 4 0 1 0 2 0 0 5 1 1	R 0 3 3 0 1 0 1 0 0 1 1 6 1 0 1 7	ER 0 3 3 0 1 0 0 0 1 3 0 0 1 2	BB 2 2 1 1 1 1 1 1 1 2 1 3 2 3 0 21	SO 4 4 1 1 1 4 0 0 4 0 7 7 1 0 8 2 2 2 38	2B 0 0 1 0 1 0 0 0 1 0 0 1 0 0 1 0	38 0 0 0 0 0 0 0 0 0 0 0	HR 0 1 0 0 0 0 0 0 0 0 0 0 0 0 0 1	WP 0 0 0 0 0 0 0 0 0 1 0 1	BK F 0 0 0 0 0 0 0 0 0	BP 0 1 0 0 0 1 1 0 0 0 1 1 0 0 5	00000000000000000000000000000000000000	7-0 6-5 2-9 11-5 7-3 7-6 3-2 5-7 5-3 1-2 9-3 16-15 2-4 3-4 84-68	W-L 0-0 0-0 0-1 1-1 1-1 1-1 1-1 1-1 1-1 1-1	Sv 1 1 1 1 1 1 1 1 1 1 1 1 1 1 1 1 1 1 1	ERA 0.00 5.06 9.53 7.71 5.73 5.73 5.40 5.27 4.00 3.93 4.12 4.50 3.94 3.48	NP 51 49 17 22 52 6 26 6 56 12 27 87 59 40

	CAREER																						
Year	era	W-I	app	qs	cq	sho	SV	ip	h	r	er	bb	SO	2b	3b	hr	bf	bavq	WD	hbp	bk	sfa	sha
2019 TOTAL	3.48 3.48		14 14					31.0 31.0															

of relief.



vs. No. 21 Duke (3/1): Made season debut.

SEA	SON BESTS	CAREER BESTS
IP: 0.0	vs. #21 Duke, 3/1	IP: 2.1at Michigan, 3/20/18
H:0	vs. #21 Duke, 3/1	H: 0 4x; last Xavier, 5/10/18
R: 4	vs. #21 Duke, 3/1	R: 0 6x; last Xavier, 5/10/18
ER: 4	vs. #21 Duke, 3/1	ER: 0 6x; last Xavier, 5/10/18
K:0	vs. #21 Duke, 3/1	K:24x; last Minnesota 4/7/18
BB:3	vs. #21 Duke, 3/1	BB: 0 5x; last Xavier, 5/10/18

Has made one appearance this season

								20	19	5E.	AS	U	N											
Date Mar 01 Totals	Opponent vs Duke			GS	0.0		R ) 4	ER 4	BB <b>3</b>	SO 0	2B <b>0</b>	3B <b>0</b>	HR 0	WP 0	BK 0	НВР <b>1</b>	IBB 0	Scor 0-1	4	W-L 0-0		999		NP 19
Totals				0	0.0	(	) 4	4	3	0	0	0	0	0	0	1	0	0-1	4	0-0	0	999.	.00	-
	CAREER																							
Year		era	W-l	app	gs	cg	sho	SV	ip	h	Г	er	bb	SO	2b	3b	hr	bf	bavg	wp	hbp	bk	sfa	sha
2018		8.10	0-1	12	1	0	0/0	0	13.1	22	17	12	8	11	3	0	1	72	.379	3	2	0	3	1
2019		99.00	0-0	1	0	0	0/0	0	0.0	0	4	4	3	0	0	0	0	4	.000	0	- 1	0	0	0
TOTAL		10.80	0-1	13	- 1	0	0/0	0	13.1	22	21	16	11	11	3	0	1	76	.379	3	3	0	3	1



									Y MY		YUN MUN Y
			CARE	ER \	/S. L	AFA`	/ETI	Ē			
ERA	W-L	G/GS	CG	SV	ΙP	Н	R	ER	BB	K	B/avg
9.00	0-0	1/0	0	0	1.0	2	1	1	0	2	.400

## **SEASON NOTES**

vs. Fairfield (2/25): Earned first career save after getting the final out. vs. No. 21 Duke (3/1, 3): Pitched two innings over two appearances ... Pitched scoreless 1.1 innings in series opener. at UCF (3/9): Struck out a career-high three over three innings, allowing one run. at Pitt (3/12): Earned second save of the season, keeping Pitt off the board over the last 2.2 innings, striking out three and allowing just two hits. UMass Lowell (3/16): Earned the win in relief, battling through 2.1 innings and striking out three ... Faced bases-loaded situations three times ... Charged with three unearned runs on two errors. **Youngstown State (4/9):** Struck out two in a perfect inning for second win of the season.

SEASON BESTS	CAREER BESTS
IP:3.2	IP:4.1at Villanova, 5/15/18 H:06x; last vs. Youngstown St., 4/9/19 R:01x; last vs. Youngstown St., 4/9/19 ER:0 11x; last Youngstown St, 4/9/19 K:4vs. UMass Lowell, 3/16/19 BB:010x; last vs. Youngstown St., 4/9/19

#### NOTABLE

- Tied for second on the team with 14 appearances
- Made emergency start at Illinois (4/21)
- Earned a save at Pitt (3/12) and a win against UMass Lowell (3/15).
- Earned first career save by picking up the final out against Fairfield (2/25).

	2019 SEASON																			
Date	Opponent	GS	IP	Н	R	ER	BB	SO	2B	3B	HR	WP	BK	HBP	IBB	Score	W-L	Sv	ERA	NP
Feb 25	vs Fairfield		0.1	0	0	0	1	0	0	0	0	0	0	0	0	4-2	0-0	- 1	0.00	7
Mar 01	vs Duke		1.1	0	0	0	1	0	0	0	0	0	0	0	0	0-14	0-0	- 1	0.00	16
Mar 03	vs Duke		0.2	2	1	- 1	0	2	0	1	0	0	0	0	0	2-9	0-0	- 1	3.86	12
Mar 09	at UCF		3.0	1	1	- 1	3	3	0	0	- 1	1	0	- 1	0	3-5	0-0	1	3.38	54
Mar 12	at Pittsburgh		2.2	2	0	0	0	3	0	0	0	0	0	0	0	7-3	0-0	2	2.25	41
Mar 16	UMASS LÖWELL		2.1	2	3	0	3	4	1	0	0	0	0	0	- 1	7-6	1-0	2	1.74	73
Mar 24	MINNESOTA-2		3.2	3	3	3	3	3	- 1	0	0	0	0	0	0	6-8	1-0	2	3.21	57
Mar 31	at Purdue		0.2	1	1	- 1	0	0	1	0	0	1	0	0	0	1-2	1-1	2	3.68	15
Apr 03 Apr 06 Apr 09	ST. BONAVENTURE		3.0	5	5	2	- 1	2	0	0	0	0	0	- 1	0	6-18	1-2	2	4.08	54
Apr 06	at Indiana-1		2.0	5	2	2	0	0	3	0	0	0	0	0	0	3-5	1-3	2	4.58	35
Apr 09	YOUNGSTOWN STAT		1.0	0	0	0	0	2	0	0	0	0	0	0	0	16-15	2-3	2	4.35	10
Apr 10	PITTSBURGH		1.2	1	1	1	2	3	0	0	0	0	0	1	1	2-7	2-4	2	4.43	29
Apr 13	NEBRASKA-2		3.0	3	2	- 1	2	5	0	0	0	0	0	0	0	1-3	2-5	2	4.26	49
Apr 21	at Illinois	*	3.1	4_	4_	4	_1	_1_	0	0	_1_	0	0	2	0	3-4	2-6	2_	5.02	61
Totals		1	28.2	29	23	16	17	28	6	1	2	2	0	5	2	61-101	2-6	2	5.02	-

	CAREER																						
Year	era	w-l	app	gs	cg	sho	SV	ip	h	r	er	bb	SO	2b	3b	hr	bf	bavg	wp	hbp	bk	sfa	sha
2018	5.40	1-2	15	1	0	0/0	0	21.2	25	13	13	14	15	6	2	1	104	.294	2	2	0	2	1
2019	5.02	2-6	14	1	0	0/0	2	28.2	29	23	16	17	28	6	1	2	138	.261	2	5	0	3	2
TOTAL	5.19	3-8	29	2	0	0/0	2	50.1	54	36	29	31	43	12	3	3	242	.276	4	7	0	5	3



			CARE	ER ۱	/S. L	AFA'	YETT	E			
G-GS	AVG	AB	R	Н	2B	3B	HR	RBI	BB	K	SB-A
2-2	.375	8	4	3	0	0	0	1	2	2	0-0

**SEASON NOTES** vs. Monmouth (2/15-17): Went 3-for-7 with a run each and an RBI in final two games of the series to start a five-game hitting streak. vs. Fairfield (2/24-2/25) Went 4-11 (.364) for the weekend with three runs scored and a three-run home run in the first inning of the series finale. vs. No. 21 Duke (3/1-3): After having hitting streak snapped in the series opener, went 3-for-9 with a run scored in each of the two remaining games. at UCF (3/8-10): Went 7-for-13 with four runs scored in the threegame series ... Had three-hit games in Penn State's wins in the opener and finale .. Scored three runs, including a solo home run, in the finale ... Home run was a part of back-to-back Penn State home runs in the seventh inning, as Gavin Homer hit a grand slam before Bowersox stepped to the plate. at Pitt (3/12): Doubled to lead off the fifth inning and scored the go-ahead run. Minnesota (3/24): Doubled and scored On base pct. 421 • Slugging pct. 459 twice as part of a 3-for-5 effort in the first game of a doubleheader ... Had seven-game hitting streak snapped in the second. **Bucknell (4/2):** Reached base five times on two hits and three walks with one RBI and two runs. Youngstown State (4/9): Went 3-for-4 with a double, scored three runs and driving in two. **Nebraska (4/12-13):** Went 6-for-12 scoring one run and extending hitting streak to 13 games ... Had two hits in the series opener and three in the second game. at Illinois (4/19-21): Had hits in all three games going 4-for-11 with two doubles ... Reached base three times in series opener with a double and two walks.

SEASON BESTS	CAREER BESTS
AB: 6 at Pitt, 3/12	AB: 6 4x; last at Pitt, 3/12/19
R:2x; vs Youngstown St., 4/9	R:33x; last Youngstown St., 4/9/19
H: 4x; last Nebraska, 4/13	H: 4at Pacific, 3/5/17
RBI:3vs. Fairfield, 2/24	RBI:33x; last vs. Fairfield, 2/24/19
2B:17x; last at Illinois, 4/20/19	2B:1
3B:1 Indiana 4/6	3B:16x; last at Indiana, 4/6/19
HR:1 2x; last at UCF, 3/10	HR:16x; last at UCF, 3/10/19
SB:16x; last Pittsburgh, 4/10	SB:2 x; last Ohio State, 4/13/18
2019	SEASON

					-21	UIS	, 5		45	UN											
Date Peb 15 Feb 15 Feb 17 Feb 24 Feb 24 Feb 25 Mar 02 Mar 03 Mar 08 Mar 09 Mar 11 Mar 15 Mar 15 Mar 14 Mar 24 Mar 31 Apr 13	Concenti vs Monmouth vs Eartfield-1 vs Fartfield-1 vs Fartfield-1 vs Fartfield-2 vs Duke vs Duke vs Duke vs Duke at UCF	Pos of	AB 3 3 4 5 3 3 2 5 4 5 3 5 6 2 1 3 4 5 5 3 4 4 2 5 5 4 3 4 5 4 4 4	R01110221011110331000102000011301100	HO11211211211311311211113112311	RBI 0 0 1 1 0 0 0 0 0 0 0 1 0 0 0 0 1 1 0 0 0 0 0 1 1 0 0 0 0 0 1 1 0 0 0 0 0 1 1 0 0 0 0 0 0 1 1 0 0 0 0 0 0 0 0 1 1 0	2B 0 0 0 0 0 0 0 0 0 1 0 0 0 0 0 0 0 0 0 0	3B 00 00 00 00 00 00 00 00 00 00 00 00 00	HR 0 0 0 0 0 0 0 0 0 0 0 0 0 0 0 0 0 0 0	BB 1 0 0 0 0 0 0 0 0 0 0 0 0 0 0 0 0 0 0	SB 0 0 0 1 0 0 0 0 0 1 0 0 0 0 0 1 0 0 0 0 0 1 1 0 0 0 0 0 0 1 1 0 0 0 0 0 0 1 1 0 0 0 0 0 0 1 1 0	CS0000000100000000000000000000000000000	010000000000000000000000000000000000000	SAC 0 0 0 0 0 0 0 0 0 0 0 0 0 0 0 0 0 0 0		GDP 0 0 0 0 0 0 0 0 0 0 0 0 0 0 0 0 0 0 0	K00001110122011210002120000111101011	PO 3 4 2 2 2 2 3 3 3 1 4 2 2 2 4 4 4 3 0 1 1 2 5 2 1 1 1 2 3 2 0 3 2 2 3 3 3 6	A0000000010000000000000000000000000000	E 0 0 0 0 0 0 0 0 0 0 0 0 0 0 0 0 0 0 0	Avg 0000 167 3300 267 333 3321 351 352 353 340 331 333 331 331 331 331 331 331 331 33
Apr 13 Apr 19 Apr 20 Apr 21		*of *of *of *of	4 3 4 4	0 0 1 1	1 1 1 2	1 0 0	0 1 1 0	0	0	0 2 0 0	0	0	0 0 0	0	0	0	1 1 0 1	3 0 4	0	0	
Totals		35gs	133	24	46	12	7	1	2	13	7	1	5	1	1	0	25	85	1	3	.346

**SEASON BESTS** 

								C	٩R	Ħ	R												
Year	avg	gp-gs	ab	ŕ	h	2b	3b	hr	rbi	tb	slg%	bb	hbp	SO	gdp	ob%	sf	sh	sb-att	ро	а	е	fld%
2016	.244	42-34	131	19	32	4	0	0	12	36	.275	10	3	24	3	.310	1	2	4-5	79	1	1	.988
2017	.333	33-33	123	16	41	7	1	3	18	59	.480	14	4	34	0	.418	0	0	9-13	70	0	5	.933
2018	.276	48-48	199	29	55	9	4	1	24	75	.377	11	3	50	1	.319	3	3	7-9	113	1	3	.974
2019	.346	35-35	133	24	46	7	1	2	12	61	.459	13	5	25	0	.421	1	1	7-8	85	1	3	.966
TOTAL	.297	158-150	586	88	174	27	6	6	66	231	.394	48	15	133	4	.362	5	6	27-35	347	3	12	.967



			CARE	ER ۱	∕S. L	AFA'	YETI	Έ			
G-GS	AVG	AB	R	Н	2B	3B	HR	RBI	BB	K	SB-A
			ŀ	las n	ot apı	oeare	d				

#### **SEASON NOTES**

vs. No. 21 Duke (3/1, 3): Made collegiate debut with one at-bat in each game of the bench. at UCF (3/10): Reached base and scored for the first time after drawing a walk. at Pitt (3/12): Made first career start ... Reached base safely four times, walking three times, and scoring three times ... First career hit was a double. UMass Lowell (3/16-17): Went 3-for-6 with two walks in final two games of the series, scoring two runs and driving in three ... Drove in two of Penn State's three runs scored and hit a walkoff, RBI-single sweep in the 10th inning. Youngstown State (4/9): Hit a walk-off sacrifice fly to cap a three-run ninth inning ... Went 2-for-5 with three RBIs and two runs scored. at Illinois (4/20-21): Hit a three-run home run and drove in four total after a bases loaded walk (4/20) ... Doubled and scored to open the series finale.

H: RBI: 2B: . 3B: . HR:	32x; last \41	Youngs at   at   .UMass at	town Illinois at Pi Lowe Illinoi	St, 4/ s., 4/2 tt, 3/1 ell, 3/1 s, 4/2 ell, 3/1	9 0 2 6 0	H:. RB 2B: 3B: HR	2 l: 4 1 1 :1	. 2x;	last Yo	oung at  JMas: at	stow Illin at s Lov Illin	n S ois, Pitt well ois,	st, 4/ 4, 4/ t, 3, 1, 3, 4/	1/9, 20, /12, /16, 20,	/19 /19 /19 /19 /19
Date Mar 01 Mar 03 Mar 10 Mar 12 Mar 16 Mar 17 Mar 23 Mar 24 Mar 24 Mar 22 Apr 05 Apr 00 Apr 10 Apr 13 Apr 13 Apr 11 Apr 12 Apr 20	at UCF at Pittsburgh UMASS LÖWELL UMASS LOWELL UMASS LOWELL MINNESOTA MINNESOTA-1 MINNESOTA-2 BINGHAMTON at Purdue BUCKNELL at Indiana	Pos 1b ph ph dh dh of of of of of of of dh dh dh dh dh dh dh dh dh dh dh dh dh	AB R 1 0 0 1 1 0 0 1 2 3 3 2 2 3 3 0 1 5 0 0 4 1 1 0 0 1 1 0 0 1 1 0 0 1 1 0 0 1 1 0 1 5 1 1 5 4 13	H RBI 0 00 0 0 0 0 0 1 0 0 0 0 0 0 0 0 0 0 0	2B 00 01 10 00 00 00 00 00 00 00 00 00 01 22	3B HR 0 0 0 0 0 0 0 0 0 0 0 0 0 0 0 0 0 0		SB CS 0 0 0 0 0 0 0 0 0 0 0 0 0 0 0 0 0 0	HBP SAC 0 0 0 0 0 0 0 0 0 0 0 0 0 0 0 0 0 0 0	0 0 0 0 0 0 0 0 0 0 0 0 0 0 0 0 0 0 0 0	R K 0 0 0 0 0 0 0 0 0 0 0 0 0 1 1 0 0 0 0	PO 0 0 0 0 0 0 0 0 0 0 0 0 0 0 0 0 0 0 0	A 0 0 0 0 0 0 0 0 0 0 0 0 0 0 0 0 0 0 0	E 0 0 0 0 0 0 0 0 0 0 0 0 0 0 0 0 0 0 0	Avq .000 .000 .000 .250 .429 .400 .385 .278 .227 .240 .194 .182 .176 .205 .186 .182 .178 .178 .178 .184 .185 .185

On base pct. .299 • Slugging pct. .315

								C	٩R	ΕE	R												
Year	avg	gp-gs	ab	r	h	2b	3b	hr	rbi	tb	slg%	bb	hbp	SO	gdp	ob%	sf	sh	sb-att	po	а	е	fld%
2019 TOTAL		22-13 22-13				_							-		-		-	-		_	-		

**CAREER BESTS** 




vs. No. 21 Duke (3/1): Made season debut

SEAS	ON RE212	•					CAR	<del>133</del>	K RE	:5 I	5		
AB:1	2x; last a	t Pitt	3/12	7	\B:	4	(6)	x; las	t Min	nes	ota,	4/6/	/18)
R:				F	?:	4			(	Xav	ier, 5	5/11/	(18)
H:				H	<del> </del> :	3			(	Xav	ier, 5	5/11/	(18)
RBI:				F	RBI:	2		(2x;	last :	Xav	ier, 5	5/11/	<sup>(18)</sup>
2B:				2	B:	.1			(at	t Eld	on, 2	/18/	<sup>(18)</sup>
3B:				3	ß:				`				
HR:					HR:								
SB:					B:								
		2	2019	SEA	1OS	1							
Date Opponent Mar 01 vs Duke Mar 12 at Pittsburgh Totals	Pos AB 2b 1 ph 1 0gs 2	0 ( 0 (	RBI :	2B 3B 0 0 0 0 0 0 0 0	HR BB 0 0 0 0 0 0	SB 0 0	CS HBP 0 0 0 0	SAC S 0 0	GE GDP 0 0 0 0 0 0 0 0 0 0 0 0 0 0 0 0 0 0 0	0 1	PO A 0 0 0 0 0 0 0	0 0 0	.000 .000
On base pct000 • Slugging p	oct000												

								C	٩R	E	ER												
Year	avq.	gp-gs	ab	r	h	2b	3b	hr	rbi	tb	slg%	bb	hbp	50	gdp	ob%	sf	sh	sb-att	po	а	е	fld%
2018	.203	27-20	69	13	14	2	0	0	8	16	.232	6	5	29	0	.305	2	0	3-4	30	40	8	.897
2019	.000	2-0	2	0	0	0	0	0	0	0	.000	0	0	1	0	.000	0	0	0-0	0	0	0	.000
TOTAL	.197	29-20	71	13	14	2	0	0	8	16	.225	6	5	30	0	.298	2	0	3-4	30	40	8	.897

**CAREER BESTS** 



			CARE	ER ۱	/S. L	AFA'	YETT	Έ			
G-GS	AVG	AB	R	Н	2B	3B	HR	RBI	BB	K	SB-A
1-1	.250	4	0	1	0	0	0	2	0	2	0-0

vs. Monmouth (2/15-17): Went 5-12 (.416) for the weekend and 4-for-8 with three RBis and two runs in the final two games. vs. No. 21 Duke (3/1-3): Went 4-for-8 in final two games of the series, scoring twice and driving in a run in an 8-7 win in the second game and doubling, tripling and driving in a run in the second game ... Started streak of four games with a hit and RBI. at UCF (3/8-10): Went 3-for-5 with a run, RBI and stolen base in series opener ... Drove in a run in the second game. at Pitt (3/12): Walked and scored. UMass Lowell (3/15-17): Went 3-for-8 with a double and run scored in the first two games. Minnesota (3/24, G2): Went 2-for-3 with two runs scored and a walk. at Purdue (3/29, 31): Went 3-for-8 with an RBI. St. Bonaventure (4/3): Went 2-for-5 with two runs scored. Youngstown State (4/9): Hit a bases clearing triple during a 10-run second inning ... Went 2-for-6 with four RBIs and a run scored. Nebraska (4/12): Went 2-for-4 with an RBI in the series opener.

H: RBI: . 2B: 3B: HR:	24x; last S 3	oungs UMas oungs	at L town s Low town	JCF, 3/ St., 4/ ell, 3/1 St., 4/	8 9 6 9 	H: RBI: 2B:. 3B:. HR: SB:.	3 4.2 1 1.2 1	x; las x; last 7 x, vs. 4x; las	4x; Your x; las Youn	last angstongstongstongstongstongstongstongsto	at UC own S UMW own S Xavie	F, 3 t., 4 /, 3, t., 4 r, 5,	5/8, 1/9, 16, 1/9, 10,	/19 /19 /19 /19 /18
Guise Feb 15 6 Feb 16 6 Feb 17 7 Feb 24 Feb 24 Feb 24 Feb 24 Mar 01 Mar 08 Mar 09 Mar 15 Mar 24 Mar 12 Apr 13 Apr 10 Apr 10 Apr 10 Apr 10 Apr 10 Apr 11 Apr	Concent Vs Mormouth Vs Fairfield-1 Vs Fairfield-2 Vs Fairfield-2 Vs Duke Vs Duke Vs Duke Vs Duke Vs UKE V	Pos dh	AB C 4 4 4 4 5 5 4 6 7 7 7 7 8 7 8 7 8 7 8 7 8 7 8 7 8 7 8	H R881 0 2 1 1 1 0 0 0 0 0 0 1 1 1 0 0 0 0 0		B HR 00 0 0 0 0 0 0 0 0 0 0 0 0 0 0 0 0 0	BB SB S	CS HBP P P P P P P P P P P P P P P P P P P	SAC ST	000000000000000000000000000000000000000	\$\begin{array}{cccccccccccccccccccccccccccccccccccc	A 0 0 0 0 0 0 0 0 0 0 0 0 0 0 0 0 0 0 0	E 0 0 0 0 0 0 0 0 0 0 0 0 0 0 0 0 0 0 0	250 375 417 353 286 280 281 331 330 278 290 277 284 290 277 284 268 281 277 262 262 263 274 263 275 264 264 264 264 256 265 276 276 277 277 277 277 277 277 277 277

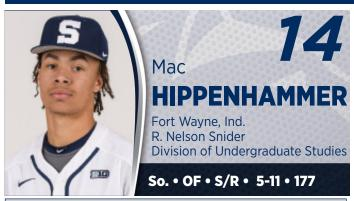
On base pct. .306 • Slugging pct. .296

**SEASON BESTS** 

Youngstown St. 4/9

								C	٩R	13	ΞR												
Year	avg	gp-gs	ab	г	h	2b	3b	hr	rbi	tb	slg%	bb	hbp	SO	gdp	ob%	sf	sh	sb-att	ро	а	е	fld%
2018	.283	35-30	113	16	32	6	0	1	23	41	.363	16	2	35	2	.379	1	1	1-1	60	5	4	.942
2019	.252	35-35	135	13	34	2	2	0	15	40	.296	8	3	36	4	.306	1	1	3-4	207	14	3	.987
TOTAL	.266	70-65	248	29	66	8	2	1	38	81	.327	24	5	71	6	.341	2	2	4-5	267	19	7	.976





		(	CARE	ER V	/S. L	<b>AFA</b>	/ETT	Ε				
G-GS	AVG	AB	R	Н	2B	3B	HR	RBI	BB	Κ	SB-A	
1-0	.000	0	0	0	0	0	0	0	0	0	0-0	

SEASON NOTES

vs. No. 21 Duke (3/3): Drew first start of the season and went a career-high 3-for-4.
at UCF (3/8-10): Doubled, walked and scored in the series opener ... Singled, drew
a bases-loaded walk in a full count and scored as part of a seven-run seventh inning in
the series finale. Minnesota (3/24): Went 3-for-7 in a doubleheader ... hit a two-run
double in the finale. Bucknell (4/2): Went 3-for-4 with an RBI and run scored.

SEASON BESTS	CAREER BESTS
AB:5	AB:5
R:2at Indiana, 4/6	R: at Indiana, 4/6/19
H:32x; last St. Bonaventure, 4/3	H:3.2x; last St. Bonaventure, 4/3/19
RBI:2 Minnesota, 3/24	RBI:2 Minnesota, 3/24/19
2B:12x; last Minnesota, 3/24	2B:12x; last Minnesota, 3/24/19
3B:	3B:
HR:	HR:
SB:1 Duke, 3/3	SB:1 Duke, 3/3/19

																				_	
					20	)19	S	EΑ	SC	NC											
Date	Opponent	Pos	AB	R	Н	RBI	2B	3B	HR	BB	SB	CS 0		SAC	SF	GDP	K	PO	A	E	Avg
Mar 01	vs Duke	ph/of	- 1	0	0	0	0	0	0	Õ	0	Ŭ	0	0	0	0	0	0	Ň	0	.000
Mar 03	vs Duke	*of	4	Ų	3	Ŭ	Ų	Ů.	Ŭ	Ų	1	Ŭ	Ŭ	0	Ų	Ŭ	- 1	2	Ŏ	0	.600
Mar 08	at UCF	*dh	3	1	1	Ŭ	1	ŭ	Ŏ	1	Ŏ	Ŭ	Ŭ	Ŭ	Ŏ	Ŭ	1	Ų	Ň	0	.500
Mar 09	at UCF	*of	4	Ų	Ų	Ų	Ŭ	Ů.	0	Ų	Ŭ	Ŭ	Ŭ	0	Ų	Ŭ	3	1	Ŏ	0	.333
Mar 10	at UCF	*dh *of	3	1	1	1	Ŭ	ŭ	Ŏ	1	Ŏ	Ŭ	0	Ŭ	Ŏ	Ŭ	Ŭ	ŭ	Ň	0	.333
Mar 15	UMASS LOWELL		3	Ň	Ų	Ň	0	Ů.	0	Ŭ	Ŭ	Ŭ	Ŭ	0	Ų	Ŭ	Ŭ	Ŭ	Ŏ	0	.278
Mar 16	ÚMASS LÓWELL	ph/of	- 1	Ų	1	Ŭ	Ŭ	ŭ	Ŏ	Ŭ	Ŏ	Ų	Ŭ	Ŭ	Ŏ	Ŭ	Ų	Ų	Ň	0	.316
Mar 24	MINNESOTA-1	*of	4	Ň	- 2	0	Ų	Ů.	0	Ų	Ŭ	1	Ŭ	0	Ų	0	- 1	1	Ŏ	0	.348
Mar 24 Mar 26	MINNESOTA-2 BINGHAMTON	*of *of	3	0	- 1	2	1	Ü	0	1	Ų	Ü	0	Ü	Ü	Ü	1	U	Ų	0	.346
Mar 26	BINGHAMTON		4	Ų	1	Ų	Ü	Ü	Ü	Ü	Ų	Ü	Ų	0	Ų	Ü	Ų	Ų	Ų	0	.333
Mar 29	at Purdue	*of *of	3	0	Ü	Ų	0	Ü	Ü	Ö	Ų	Ų	Ų	Ü	Ü	Ų	Ų	1	Ų	0	.303
Mar 31 Apr 02	at Purdue BUCKNFI I	*of	4	Ų	2	Ų	U	Ņ.	0	U	Ų	1	Ų	0	Ų	,	- 1	2	Ņ.	4	.366
Apr 02		*of	4	- 1	٥	1	0	V	0	Ų	- 1	_		U	Ų	U	- 1	- 4	Ņ		.356
Apr 03	ST. BONAVENTURE	*of	4		1	Ų	U	Ņ.	Ü	Ų	Ų	Ų	V	0	Ų	Ų	- 1	- 4	Ņ.	0	.320
Apr 05	at Indiana	*of	2	4	- 1	Ų	0	V	Ų	- 1	Ų	Ų	V	U	0	U	- 1	2	Ņ	0	.354
Apr 06	at Indiana-1	*of	ş		,	Ų	U	Ņ.	0	1	Ų	,	V	0	Ų	Ų	Ų	3	Ņ.	, v	.353
Apr 06	at Indiana-2 YOUNGSTOWN STAT	*of	4	Ų	Ų	Ų	U	V	Ų	Ų	Ų	U	V	0	Ų	U	3	4	Ņ	4	.317
Apr 09	PITTSBURGH	*of	2		,	Ų	U	Ņ.	Ü	U	Ų	Ų	V	U	U	Ų	2	4	Ņ.	Ó	.297
Apr 10	NEBRASKA	*of	4	Ų	U	Ų	U	V	0	Ų	Ų	U	V	0	0	0	٥		Ņ	0	.284
Apr 12 Apr 13	NEBRASKA-1	*of	3	Ų	Ų	Ų	U	Ņ.	Ü	U	Ų	Ų	V	U	U	Ų	- 1	Ų	Ņ.	0	.204
Apr 13	NEBRASKA-1	*of	ာ	Ü	U	V	U	U	Ü	U	Ü	U	Ü	0	U	U	- 1	1	V	0	.264
Apr 13	at Illinois		4	V	U	V	V	U	Ü	U	V	U	V	0	U	U		U	V	0	.204
Apr 19 Apr 20	at Illinois	of *of	ų,	V	1	V	Ň	V	ŏ	ŏ	Ň	Ŭ	Ň	ő	ŏ	Ŭ	1	Ų.	ŏ	ő	.204
Apr 21	at Illinois	*of	4	ň	- 1	ň	1	ň	ň	ň	ň	ň	ň	0	ň	ň	- 1	0	0	ň	.264 .263 .262
Totals	at IIIIIUis	22gs	80	- 8	21	4	3	ő	ő	5	2	4	- 1	ő	ő	1	24	30	ŏ	- 5	.262
IUlais		2295	00	U	21	4	J	U	U	J		4		U	U		24	30	U		.202

On base pct. .314 • Slugging pct. .300

								C	ΑF	łΕ	ER												
Year	aar avg gp-gs ab r h 26 31b hr nbi tb slg% bb hbp so gdp ob% sf sh sb-att po a e															fld%							
2018	.100	7-3	10	1	1	0	0	0	0	1	.100	0	0	4	0	.100	0	0	0-0	7	0	0	1.000
2019	.263	25-22	80	8	21	3	0	0	4	24	.300	5	- 1	24	- 1	.314	0	0	2-6	30	0	2	.938
TOTAL	.244	32-25	90	9	22	3	0	0	4	25	.278	5	1	28	- 1	.292	0	0	2-6	37	0	2	.949



			CARE	ER ۱	√S. L	AFA'	YETT	Έ				
G-GS	AVG	AB	R	Н	2B	3B	HR	RBI	BB	K	SB-A	
			-	las n	ot api	peare	d					

#### **SEASON NOTES**

vs. Monmouth (2/15-17): Went 4-8 (.500) with three walks, a double and an RBI in Penn State debut and series sweep. vs. Fairfield (2/24): Hit a walk-off home run in the series opener in the bottom of the 11th, finishing the game 2-for-4. vs. No. 21 Duke (3/3): First hit since the walk-off homer was a lead-off home run. at UCF (3/8-10): Went 4-for-13 for the weekend with hits in all three games ... Doubled, drove in a run, scored and was hit by a pitch twice in series opener ... Went 2-for-4 with two doubles, two runs, a walk and stolen base in second game ... Hit a grand slam in the seventh inning to put the game out of reach. at Pitt (3/12): Hit an RBI-double. UMass Lowell (3/15): Reached base three times and scored once. Minnesota (3/23-24): Drove in a run each in the series opener and finale ... Walked and scored twice in the second game. at Purdue (3/29, 31): Went 5-for-8 over the weekend series ... Doubled in both games. St. Bonaventure (4/3): Drove in two on a ground-rule double. at Indiana (4/6): Hit a solo home run. Nebraska (4/12-13): Went 3-for-8 in the first two games of the series with an RBI in each game. at Illinois (4/19-21): Tallied an RBI and scored a run in the series.

	SEASON BESTS
AB: 6	2x; last at Pitt, 3/12
R:2	4x; last Youngstown St., 4/9
	at Purdue, 3/31
RBI: 4	at UCF, 3/10
	at UCF, 3/9
3B:1	at Purdue, 3/29
	4x; last at Indiana, 4/6
SB:1	5x; last Bucknell, 4/3

CAREER BESTS
AB: 62x; last at Pitt, 3/12/19
R:24x; last vs Youngstown St., 4/9/19
H:3at Purdue, 3/31/19
RBI: 4at UCF, 3/10/19
2B:2 at UCF, 3/9/19
3B:1 Purdue, 3/29/19
HR:14x; last at Indiana, 4/6/19
SB:15x; last Bucknell, 4/3/19

					2	019	9 S	E	٩S	Ν0											
Date	Opponent	Pos	AB	R	H	RBI	2B	3B	HR	BB	SB 1	CS		SAC		GDP	K	PO	A	Ē	Avg
Feb 15	vs Monmouth	*2b	2	0	- 1	0	0	0	0	1		0	0	0	0	0	0	2	2	1	.500
Feb 16	vs Monmouth	*2b	2	0	1	1	Ų	Ü	0	2	0	Ų	Ü	0	0	0	0	1	Ų	0	.500
Feb 17	vs Monmouth	*2b	4	- 1	2	Ų	1	Ü	Ų	ņ	Ü	1	Ü	0	0	0	1	3	1	0	.500
Feb 24	vs Fairfield-1	*2b	4	1	2	1	Ü	Ü	1	1	0	Ü	Ü	0	0	Ü	Ų	1	3	0	.500
Feb 24 Feb 25	vs Fairfield-2	*2b *2b	1	Ŏ	Ŏ	Ŏ	Ŏ	Ŏ	Ŏ	Ŏ	Ŏ	Ŏ	Ŏ	Ų	Ŏ	Ŏ	- 1	3	Ų	Õ	.462
Feb 25	vs Fairfield	-20	2	Ŏ	Ň	ŭ	ŭ	Ŭ	Ŭ	0	Ň	Ŭ	Ň	1	0	Ŭ	1	1	4	0	.400
Mar 01	vs Duke	*2b	2	Ň	Ŭ	Ŭ	0	Ŭ	Ŭ	0	Ŭ	Ŭ	Ŏ	Ŭ	Ŏ	Ŭ	- 2	- 2	Ų	0	.462 .400 .353 .273
Mar 02	vs Duke	*2b	5	Ų	Ų	Ų	0	Ŭ	Ų	0	Ŭ	Ŭ	Ŏ	0	0	Ŭ	4	- 1	4	0	.2/3
Mar 03	vs Duke	*2b	4	_]	_1	- 1	Ų	Ŭ	1		Ŭ	Ŭ	Ŭ			Ŭ	- 2	4	Ŭ	1	.269
Mar 08	at UCF	*2b *2b	3	1	1	1	1	Ŭ	Ŭ	0	Ų	Ŭ	2	0	0	Ŭ	1	- ]	Ü	0	.276
Mar 09	at UCF at UCF	*2b	6	4	4	Ų	4	Ų	Ų		- 1	Ų	Ų	0		Ų	Ų	- 1	4	,	.303
Mar 10		*2b	Ö		- 1	4	Ų	0	1	0		U	0	0	0	U		4	4	0	.282
Mar 12 Mar 15	at Pittsburgh UMASS LOWELL	*2b	2	Ų	- 1		,	Ų	Ų	Ų	Ų	Ų	Ų	0	0	Ų	- 6	4	4	0	.267
Mar 16	UMASS LOWELL UMASS LOWELL	*2b	4		- 1	V	V.	U	U		Ų	,	,	Ų	Ų	U	Ų	- 1	1	2	.269
Mar 17	UMASS LOWELL UMASS LOWELL	*2b	5	0	1	Ü	U	U	V	0	V	U	V	0	0	1	- 1	- 1	2	0	.246
Mar 23	MINNESOTA	*2b	3	0	1	1	Ň	0	0	Ň	V	Ü	V	V	0		4	6	3	2	.246
Mar 24	MINNESOTA-1	*2b	3	2			Ŭ	ň	Ŭ	2	1	Ŭ	Ň	0	ň	Ŭ	,	2	4	2	.234
Mar 24	MINNESOTA-1	*dh	3	6	V	1	Ň	0	0	6		Ü	V	V	1	0	, o	6	4	6	224
Mar 29	at Purdue	*of	3	ň	2	'n	1	1	ň	1	ň	ň	Ŏ	ŏ	Ó	ň	ň	ň	ň	ŏ	.224
Mar 31	at Purdue	*of	5	1	3	ň	- 1	'n	ň	ń	ň	ň	ň	ň	ň	ň	1	1	ň	ň	.267
Apr 02	BUCKNELL	*of	1	2	ň	1	ó	ň	ň	2	1	ň	1	ő	1	ň	'n	- 1	ň	ő	.263
Apr 03	ST. BONAVENTURE	*of	5	ñ	1	2	1	ň	ň	ō	ó	ň	ó	ň	ó	ň	1	2	ň	ŏ	.259
Apr 05	at Indiana	*of	4	ň	- 1	ī	- 1	ň	ň	Õ	ŏ	Õ	ŏ	ŏ	Õ	Ŏ	- 1	2	ŏ	ŏ	.259
Apr 06	at Indiana-1	*of	3	ň	- i	ó	ó	ň	ň	ŏ	ň	ň	ĭ	ŏ	Õ	ň	- 1	3	ň	ŏ	261
Apr 06	at Indiana-2	*of	4	- 1	- 1	1	Ō	Ō	1	Ō	Ō	Ō	Ó	Ō	Ō	Ō	1	1	Ō	Ō	261
Apr 09	YOUNGSTOWN STAT	*of	3	2	1	Ó	ō	Õ	Ó	2	Õ	Õ	1	Õ	Õ	0	1	Ó	Õ	ō	.261
Apr 10	PITTSBURGH	*of	3	0	0	Õ	Ō	Ō	Ō	0	0	Ō	Ó	Ō	Ō	Ō	2	2	Ō	1	.255
Apr 12	NEBRASKA	*dh	4	Õ	- 1	- 1	Õ	Õ	Õ	Õ	Õ	Õ	Ō	Õ	Õ	Õ	ō	ō	Õ	Ó	.255
Apr 13	NEBRASKA-1	*dh	4	0	2	1	0	0	0	0	0	0	0	0	0	0	0	0	0	0	264
Apr 19	at Illinois	*dh	3	Ō	Ō	Ó	Ō	Ō	Ō	ō	Ō	Ō	1	Ō	Ō	Ō	1	Ō	Ō	ō	257
Apr 20 Apr 21	at Illinois	*of	3	1	1	0	0	0	0	0	0	0	0	0	0	0	1	1	0	0	.259
Apr 21	at Illinois	*of	4	0	1	- 1		0	0		0	0	0	0	0	0	0	3	0	0	.259
Totals		33gs	116	17	30	19	9	-1	4	13	5	2	7	-1	2	- 1	29	48	36	10	259

On base pct. .362 • Slugging pct. .457

	CAREER																						
'ear	r avg gp-gs ab r h 26 3b hr rbi tb slg% bb hbp so gdp ob% sf sh sb-att po a e fld															fld%							
2019 TOTAL		33-33 33-33	116 116																				.894 .894



			CARE	ER \	/S. L	AFA'	YETT	E			
G-GS	AVG	AB	R	Н	2B	3B	HR	RBI	BB	K	SB-A
3-3	.385	13	4	5	2	0	0	3	1	2	1-1

#### **SEASON NOTES**

vs. Monmouth (2/15-17): Went 2-for-4 with a double and two RBIs in second game of the series and singled and drove in a run in the finale. vs. Fairfield (2/24): Went 2-for-4 with three RBIs in the second game of a doubleheader. vs. No. 21 Duke (3/3): First hit since the walk-off homer was a lead-off home run. at UCF (3/8-10): Drove in a run each in the final two games of the series ... Doubled in the second game ... Was hit by a pitch in a full count with the bases loaded in the finale, contributing to a seven-run seventh inning. UMass Lowell (3/16): Hit an RBI-single, stole second and scored. Minnesota (3/24, G1): Hit an RBI-single. Binghamton (3/26): Went 2-for-4 with two runs scored. at Indiana (4/5): Went 2-for-3 with a solo home run and walk. Youngstown State (4/9): Reached base three times and scored all three times, including in the ninth inning, in a 16-15 walk-off win. at Illinois (4/19-20): Tallied an RBI in back-to-back games.

SEASON BESTS	CAREER BESTS
AB:52x; last at Illinois, 4/19	AB: 6 5x; last at Michigan, 4/21/18
R:3	R:3.3x; last Youngstown St., 4/9/19
H:24x, last Nebraska, 4/13	H: 4 Niagara, 3/18/16
RBI:3vs. Fairfield, 2/24	RBI:32x; last vs. Fairfield, 2/24/19
2B:13x; last Nebraska, 4/13	2B:2vs. Lafayette, 4/25/18
3B:	3B:1 6x; last at UCSB, 3/5/18
HR:1	HR:14x; last at Indiana 5/12/17
SB:1.3x; last UMass Lowell 3/16	SB:1.20x; last UMass Lowell, 3/16/19

					20	<u> </u>	S	EΑ	S	ON											
Date Feb 15	Opponent vs Monmouth	Pos	AB 3	R	H 0	RBI 0	2B 0	3B 0	HR 0	BB 0	SB 0	CS 0	HBP 0	SAC 0	SF 0	GDP 0	K	PO	A 3	E 1	Avg .000
Feb 15	vs Monmouth	*ss *ss	ş	0	2	2	Ų	0	Ü	0	0	0	0	0	0	0	- 1	Ų	2	ó	.286
Feb 16	vs Monmouth	*SS	4	Ö	4	4		0	0	0	0	Ů	0	U	0	0	2	- 1	6	0	.273
Feb 24	vs Fairfield-1	*SS	4	1	0	0	0	0	0	1	0	ő	0	1	ő	0	- 4	- 1	2	ñ	.213
Feb 24	vs Fairfield-2	*SS	3	- 1	2	3	0	0	0	ó	1	0	0	,	ŏ	0	2	- 1	4	1	270
Feb 24 Feb 25	vs Fairfield	*SS	3	۸.	4	ő	ň	ŏ	ŏ	ő	ó	1	ŏ	ň	ŏ	ő	- 4	2	- 1	ó	.278
Mar 01	vs Duke	*SS	ž	ň	'n	ő	ň	ő	ő	ň	ň	ó	ŏ	ň	ŏ	ő	'n	2	- 1	Õ	.261
Mar 02	vs Duke	*SS	2	ő	Õ	Ö	Õ	Ö	ő	1	ň	ő	ŏ	ő	ŏ	Õ	ň	3	- 1	ŏ	.231
Mar 03	vs Duke	*SS	2	ŏ	ő	ő	ň	ő	Õ	- 1	1	ŏ	ŏ	ň	ŏ	1	1	3	ó	Õ	.214
Mar 08	at UCF	*SS	- 5	ŏ	ŏ	Ö	ñ	Ö	ő	Ó	Ó	ŏ	ŏ	ő	ŏ	Ó	3	4	2	ő	.182
Mar 09	at UCF	*SS	4	ň	1	1	1	ő	Õ	ñ	Õ	ŏ	ŏ	ŏ	ŏ	ő	2	1	ő	1	.189
Mar 10	at UCF	*SS	7	1	- 1	-1	Ó	Ö	ő	Õ	ő	ŏ	1	ő	ŏ	Ŏ	ñ	2	2	ó	.195
Mar 12	at Pittsburgh	*SS	2	- 1	ó	ó	ň	ŏ	ŏ	3	ŏ	ŏ	ó	ŏ	ŏ	ŏ	1	3	2	ŏ	.186
Mar 15	UMASS LOWELL	*SS	2	Ó	ň	ň	ŏ	ŏ	ő	Õ	ő	1	1	Õ	ŏ	Õ	- 1	1	2	ő	.178
Mar 16	UMASS LOWELL	*SS	Ā	1	1	1	ň	ŏ	ŏ	ň	1	ó	ó	ň	ŏ	ŏ	- 1	3	1	2	.184
Mar 17	UMASS LOWELL	*SS	3	Ó	Ó	Ó	ŏ	ŏ	ő	1	Ó	ő	ŏ	Õ	ŏ	ŏ	2	2	3	ō	.173
Mar 23	MINNESOTA	*SS	3	ŏ	ň	ň	ň	ŏ	ŏ	ó	ŏ	ŏ	ŏ	ň	ŏ	ŏ	3	ñ	1	ň	.164
Mar 24	MINNESOTA-1	*SS	3	ŏ	ĭ	1	Õ	Ŏ	Õ	1	ŏ	Õ	Ŏ	Õ	Ŏ	Ŏ	ň	ň	- 1	ŏ	.172
Mar 24	MINNESOTA-2	*SS	3	ň	ó	ó	ň	Õ	Õ	ó	ň	ñ	ŏ	ň	ŏ	Õ	1	1	- i	ň	.164
Mar 26	BINGHAMTON	*SS	4	2	2	Õ	ň	Ŏ	Õ	ň	ŏ	Õ	Õ	ň	Ŏ	Ŏ	Ó	ż	3	ŏ	.185
Mar 29	at Purdue	*ss	3	0	0	Õ	Õ	Õ	Õ	Õ	Õ	0	Õ	Õ	0	Õ	1	2	3	Õ	.176
Mar 31	at Purdue	*ss	4	0	Ō	Ō	Ō	Ō	Ō	Ō	Ō	Ō	Õ	Ō	Ō	Ō	2	2	2	Ō	.167
Apr 02	BUCKNELL	*ss	2	2	- 1	Õ	Õ	Õ	Õ	1	Õ	0	Õ	1	0	Õ	0	0	2	1	.176
Apr 05	at Indiana	*SS	3	- 1	2	1	0	0	1	- 1	0	0	0	0	0	0	- 1	2	0	0	.195
Apr 06	at Indiana-1	*ss	3	1	1	0	0	0	0	- 1	0	0	0	0	0	1	0	2	2	0	.200
Apr 06	at Indiana-2	*SS	2	0	0	0	0	0	0	- 1	0	0	0	0	0	0	2	- 1	1	0	.195
Apr 09	YOUNGSTOWN STAT	*ss	3	3	1	0	0	0	0	- 1	0	0	1	0	0	0	1	- 1	3	2	.200
Apr 12	NEBRASKA	*SS	3	0	1	0	0	0	0	0	0	0	0	0	0	0	0	- 1	2	0	.205
Apr 13	NEBRASKA-1	*ss	4	1	2	0	0	1	0	0	0	0	0	0	0	0	0	0	1	1	.217
Apr 13	NEBRASKA-2	*ss	2	1	0	0	0	0	0	- 1	0	0	0	0	0	0	0	0	0	0	.213
Apr 19	at Illinois	*ss	5	0	0	1	0	0	0	0	0	0	0	0	0	0	4	0	4	0	.202
Apr 20	at Illinois	*ss	2	0	0	- 1	0	0	0	0	0	0	0	0	1	0	0	- 1	2	0	.198
Apr 21 Totals	at Illinois	*ss	3	0	0	0	0	0	0	_1	_1	0	0	0	0	0	_1	2	2	0	.192
Totals		33gs	104	16	20	13	2	1	1	15	4	2	3	2	- 1	2	35	47	53	9	.192

On base pct. .309 • Slugging pct. .260

	CAREER																						
Year	avg	gp-gs	ab	r	h	2b	3b	hr	rbi	tb	slg%	bb	hbp	SO	gdp	ob%	sf	sh	sb-att	ро	а	е	fld%
2016	.213	53-52	202	24	43	4	2	0	11	51	.252	11	2	39	0	.257	3	8	6-8	74	144	18	.924
2017	.255	49-49	196	29	50	9	3	4	19	77	.393	15	2	34	4	.315	0	1	7-11	91	127	10	.956
2018	.189	42-37	122	17	23	6	1	0	8	31	.254	21	- 1	26	0	.308	2	2	4-6	66	80	5	.967
2019	.192	33-33	104	16	20	2	1	- 1	13	27	.260	15	3	35	2	.309	1	2	4-6	47	53	9	.917
TOTAL	.218	177-171	624	86	136	21	7	5	51	186	.298	62	8	134	6	.294	6	13	21-31	278	404	42	.942



			CARE	ER \	/S. L	AFA'	YETT	Έ				
G-GS	AVG	AB	R	Н	2B	3B	HR	RBI	BB	K	SB-A	
2-2	.250	8	1	2	0	0	0	2	3	3	0-0	

vs. Monmouth (2/15-17): Went 3-for-8 with a double, RBI and two runs scored in final two games of the weekend. vs. Fairfield (2/24-25): Opened series going 2-for-5 for second-straight two-hit game ... Scored run in each of the two remaining games. vs. No. 21 Duke (3/2): Doubled, walked and scored in 8-7 win. UMass Lowell (3/16): Came in as a pinch hitter and drove in one run off an infield single. Binghamton (3/26): Drove in two runs and went 3-for-4 with a double. at Illinois (4/19): Tripled and scored.

	SEASON BESTS
AB:5	2x; last vs. Fairfield, 2/24
R:1	7x; last Minnesota, 3/24
H:3	Binghamton, 3/26
RBI:2	Binghamton, 3/26
2B:1	4x; last Binghamton, 3/26
3B:1	at Illinois, 4/19
HR:	
SB:1	4x: last vs. #21 Duke. 3/3

	CAREER BESTS
AB:6	at Michigan, 4/21/18
R:2	3x; last vs. NJIT, 3/18/18
H:3	3x; last Binghamton, 3/26/19
RBI:3	at Elon, 2/17/18
2B:1	13x; last Binghamton, 3/26/19
3B:1	2x; last at Illinois, 4/19/19
HR:1	4x; last at Rutgers; 3/25/18
SB:1	10x, last vs. #21 Duke, 3/3/19

Description						20	)19	S	EΑ	S	NC											
Feb 16 vs Monmouth			Pos		R	Н		2B						HBP	SAC			K	PO	Α	Е	Avo
Feb 17 vs Monmouth			*3b		0	0	0	0	0	0	0	0	0		0	0	0	2	1	2		.000
Feb 24 vs Fairfield-1			*3b	3	1	1	0	0	0	0	1	- 1	0	0	- 1	0	0	2	- 1	0	0	.143
Feb 24 vs Fairfield-2			*3b		- 1	2	- 1	- 1	0	0	0	0	0	0	0	0	0	- 1	0	2	1	.250
Feb 25 vs Fairfield			*3b	5	0	2	0	0	0	0	0	0	0	0	0	0	0	1	- 1	3	1	.294
Mar 01 vs Duke	Feb 24		*3b	2	1	0	0	Ō	0	0	2	- 1	Ō	0	0	0	0	Ō	0	0	Ō	.263
Mar 02 vs Duke		vs Fairfield	*3b	4	1	1	0	Ō	0	0	0	1	Ō	0	0	0	0	1	- 1	1	0	.261
Mar 03 vs Duke			*3b	3	0	0	0	Ō	0	0	0	0	Ō	0	0	0	0	Ō	0	0	1	.23
Mar 08 at UCF	Mar 02		*3b	3	1	1	0	1	0	0	- 1	0	Ō	Ō	0	0	0	0	0	1	0	.241
Mar 10         at UCF         *3b         4         0         0         0         0         2         0         <	Mar 03	vs Duke	*3b	2	0	0	0	Ō	0	0	1	1	Ō	- 1	0	0	0	2	0	3	Ō	.226
Mar 10         at UCF         *3b         4         0         0         0         0         2         0         <	Mar 08	at UCF	*3b	3	1	Q	Ŏ	Q	Ŏ	Ŏ	2	Ŏ	Ŏ	Ŏ	Ŏ	Ŏ	Ŏ	1	2	Ŏ	Ŏ	.206
Mar 15 UMASS LOWELL 'dh 3 0 0 0 0 0 0 0 0 0 0 0 0 0 0 0 0 0 0			-3D	3	Ŏ	1	Ŭ	1	Ŭ	Ŏ	1	Ŏ	Ŭ	Ŭ	Ŏ	Ŭ	Ŏ	2	1	2	Ŭ	.216
Mar 16 UMASSLOWELL ph 1 0 1 1 0 0 0 0 0 0 0 0 0 0 0 0 0 0 0		at UCF	-30	4	Ŭ	Ŭ	Ŭ	Ŭ	Ŭ	Ŏ	2	Ŭ	Ŭ	Ŭ	Ü	Ŭ	Ŭ	Ŭ	Ú	2	Ŭ.	.195
Mar 23 MINNESOTA ph 1 0 0 0 0 0 0 0 0 0 0 0 0 0 0 0 0 0 0		UMASS LOWELL		3	Ŏ	Ų	Ų	Ŭ	Ŭ	Ŏ	Ŭ	Ŏ	Ŭ	Ŭ	Ŏ	Ŭ	Ŏ	Ŭ	Ŭ	Ŭ	Ŭ	.182
Mar 24         MINNESOTA-2         *3b         3         1         0         0         0         1         0	Mar 16	UMASS LOWELL		- 1	Ŭ	1	1	Ŏ	Ŭ	Ŏ	Ŭ	Ŭ	Ŭ	Ŭ	Ü	Ŭ	Ŭ	Ų	Ú	Ŏ	Ŭ.	.200
Mar 26 BINGHAMTON	Mar 23		pn	1	Ų	Ŭ	Ŭ	Ŭ	Ŭ	Ŏ	Ų	Ŏ	Ŭ	Ŭ	Ŏ	Ŭ	Ų	1	Ŭ	Ŭ	Ŭ	
Mar 29 at Purdue	Mar 24	MINNESUTA-2	-30	3	1	Ų	Ų	Ų	U	Ü	1	Ü	Ų	Ų	Ü	Ų	1	Ų	Ų	2	Ü	.184
Mar 31 at Purdue	Mar 26		-30	4	Ü	3	2	1	Ü	Ų	Ü	Ü	1	Ų	Ü	Ų	Ü	1	- 1	Ų	Ų	.220
Apr 06         at Indiana-1         ph         1         0	Mar 29		30	Ş	Ų	U	Ų	U	U	Ų	U	U	Ų		V	Ü	Ü	3	1	2	Ų.	.214
Apr 10         PITTSBURGH         *2b         4         0	Mar 31		-30	4	Ų	U	Ų	Ų	U	Ų	U	Ų	Ų	U	V	Ų	Ų	3	٥	Š	Ŭ.	.200
Aor 12 NEBRASKA *3b 3 0 0 0 0 0 0 0 0 0 0 0 0 1 1 0 17/ Aor 19 at Illinois *2b 3 1 1 0 0 1 0 0 0 0 0 0 0 1 1 0 1 18	Apr U6	at indiana-i	pn *bL	- 1	Ų	U	Ų	Ų	U	Ų	U	U	Ų	Ų	V	Ü	Ü		Ų	Ň		.197
Apri 9 at llinois 20gs 71 8 13 4 4 1 0 11 4 1 2 1 0 1 24 15 26 4 .18	Apr 10	MEDDACKA	*2b	4	U	U	Ü	U	0	Ü	U	Ü	V	Ü	U	U	Ü	4	- 1	4	0	.100
Totals 20gs 71 8 13 4 4 1 0 11 4 1 2 1 0 1 24 15 26 4 .18	Apr 12	at Illinois	*26	3	1	1	Ň	N.	1	Ň	N.	Ň	N.	Ň	Ŭ	Ŋ	Ň	1	- 1	4	1	181
10tals 20g5 /1 0 10 4 4 1 0 11 4 1 2 1 0 1 24 10 20 4 .10.	Totals	at IIII iois	2000	71	8	13	7	7	+	ň	11	7	- 1	2	- 1	ň	- 1	24	15	26	-	183
	iolais		2095	1	0	10	4	*		0	- 11	4	- '		- '	U		24	10	20	-	.100

On base pct. .310 • Slugging pct. .268

								C	ΑF	₹EI	ER												
Year	avg	gp-gs	ab	r	h	2b	3b	hr	rbi	tb	slg%	bb	hbp	SO	gdp	ob%	sf	sh	sb-att	ро	а	е	fld%
2016	.260	28-23	77	5	20	2	0	0	8	22	.286	6	4	17	0	.345	0	2	1-1	44	51	1	.990
2017	.129	10-8	31	3	4	2	0	0	2	6	.194	4	- 1	10	- 1	.250	0	0	1-1	0	0	0	.000
2018	.234	47-47	171	22	40	5	1	4	22	59	.345	27	3	39	7	.343	3	0	5-6	37	44	9	.900
2019	.183	23-20	71	8	13	4	1	0	4	19	.268	11	2	24	- 1	.310	0	1	4-5	15	26	4	.911
TOTAL	.220	108-98	350	38	77	13	2	4	36	106	.303	48	10	90	9	.328	3	3	11-13	96	121	14	.939



	CAREER VS. LAFAYETTE G-GS AVG AB R H 2B 3B HR RBI BB K SB-A													
G-GS	AVG	AB	R	Н	2B	3B	HR	RBI	BB	K	SB-A			
1-1	.250	4	1	1	0	0	0	0	0	1	0-0			

**SEASON NOTES** 

vs. Monmouth (2/15-17): Walked five times and tallied one hit in the final two games, leading to three runs scored. vs. No. 21 Duke (3/2): Hit three home runs and went 4-for-4 with six RBIs ... Became third to tie team record for home runs in a game. at UCF (3/8-10): Went 2-for-5 with two RBIs in win in series opener and went 4-for-6 with a run scored in the finale. at Pitt (3/12): Doubled, walked and drove in the go-ahead run in the fifth inning off a fielder's choice ... Finished the day 2-for-4 with a walk and stolen base. UMass Lowell (3/15-17): Drove in two runs in the series opener ... Hit a triple in the bottom in the ninth and scored the game-winning run ... Reached base twice and scored in a 3-2 win the series finale. Minnesota (3/23-24): Reached base five times over the weekend, doubling twice and scoring twice. Bucknell (4/2): Drove in three runs on a double and scored. Pittsburgh (4/10): Hit an inside the park home run.

SEASON BESTS	CAREER BESTS
AB: 6at UCF, 3/10	AB: 6 at UCF, 3/10/19
R: vs. #21 Duke, 3/2	R:3vs. #21 Duke, 3/2/19
H: 42x; last at UCF, 3/10	H: 42x; last at UCF, 3/10/19
RBI: 6vs. #21 Duke, 3/2	RBI:6vs. #21 Duke, 3/2/19
2B:13x, last Minnesota, 3/24	2B:2Michigan State, 5/4/18
3B:1 2x; last UMass Lowell, 3/16	3B:13x; last vs UML, 3/16/19
HR:3vs. #21 Duke, 3/2	HR:3vs. #21 Duke, 3/2/19
SB:15x, last at Indiana, 4/6	SB:15x, last at Indiana, 4/6/19

					2	019	S	E/	S	ON											
Date	Opponent	Pos *of	AB	R	Н	RBI	2B	3B	HR	BB 0	SB 0	CS		SAC	SF	GDP	K	PO	A	E 0	Avg
Feb 15	vs Monmouth		4	0	0	0	0	0	0			0	0	0	0	0	- 1	2	0		.000
Feb 16 Feb 17	vs Monmouth vs Monmouth	*of *of	3	2	Ų	Ŋ.	Q	0	0	2	0	,	0	0	0	0		2	0	0	.000
Feb 24	vs Fairfield-1	*of	4	0	- 1	1	1	ő	0	3	Ó	0	ŏ	0	0	ŏ	1	4	0	0	.154
Feb 24	vs Fairfield-2	*of/2b	7	Õ	- 1	ó	ó	1	ñ	ó	0	0	ŏ	ő	ň	ő	2	ň	1	Õ	.176
Feb 25	vs Fairfield	*of	3	2	'n	ň	Õ	Ó	Õ	ŏ	1	ň	1	ő	Õ	ő	1	1	Ó	Õ	.150
Mar 01	vs Duke	*of	2	ń	ň	ň	ň	ŏ	ñ	1	'n	0	ó	ň	ň	ő	- 1	7	ŏ	Õ	.136
Mar 02	vs Duke	*of	4	3	4	6	Õ	ŏ	3	Ó	1	ň	ŏ	Ö	ő	ŏ	Ó	3	ŏ	Ö	.269
Mar 03	vs Duke	*of	3	ň	ō	ň	ñ	ŏ	ň	1	ó	ñ	ŏ	ň	ň	ň	2	ñ	ň	ŏ	.241
Mar 08	at UCF	*of	5	ň	2	2	ň		ň	Ó	ň	ň		ň	ň	ŏ	ī	3	Ŏ		265
Mar 09	at UCF	*of	4	ŏ	2	2	ŏ	0	0	0	ŏ	ŏ	0	0	0	ŏ	- 1	ŏ	ĭ	0	.265
Mar 10	at UCF	*of/of	6	1	4	0	0	0	0	0	0	0	0	0	0	0	2	4	0	0	.295
Mar 12	at Pittsburgh	*of/of	4	0	2	1	1	0	0	1	1	0	0	0	0	0	- 1	- 1	0	0	.312
Mar 15	UMASS LÖWELL	*of	3	0	1	2	0	0	0	0	0	0	0	0	1	0	0	- 1	0	0	.314
Mar 16	ÚMASS LÓWELL	*of	5	1	1	0	0	1	0	0	0	0	0	0	0	0	3	2	0	0	.304
Mar 17	UMASS LOWELL	*of	4	1	- 1	0	0	0	0	1	0	0	0	0	0	0	2	4	1	0	.300
Mar 23	MINNESOTA	*of	4	0	- 1	Ō	- 1	0	0	0	0	0	0	0	0	Ō	- 1	3	0	0	.297
Mar 24	MINNESOTA-1	*of	3	- 1	1	2	1	0	0	1	0	0	0	0	0	0	- 1	6	0	0	.299
Mar 24	MINNESOTA-2	*2b	2	1	Ų	Ŏ	Ŏ	Ŏ	0	- 2	Ŏ	Ŏ	Ŏ	Õ	Ŏ	0	_1_	2	3	Õ	.290
Mar 26	BINGHAMTON at Purdue	*2b *2b	3	0	1	2	0	0	0	- 1	0	U	0	0	0	0	1	2	0	0	.292
Mar 29 Mar 31	at Purdue	*2b	3	Ų	Ų	0	0	0	0	- 1	0	U	0	0	0	Ų	4	Ó	Ų	0	.280
Apr 02	BUCKNELL	*2b	4	1	- 1	3	1	ŏ	0	1	U	U	0	0	0	0	- 1	3	3	1	.277
Apr 03	ST. BONAVENTURE	*2b	4	0	- 1	0	Ó	ŏ	0	,	0	0	ŏ	0	0	0	- 1	2	0	0	.273
Apr 05	at Indiana	*2b	1	ň		0	ň	ŏ	0	1	0	Ŭ	0	0	0	ň	2	6	2	0	.261
Apr 06	at Indiana-1	*2b	7	ñ	1	ň	Õ	ŏ	Õ	Ó	ň	ň	ŏ	ő	ň	ň	2	2	3	Ö	.260
Apr 06	at Indiana-2	*2b	4	ň	- 1	ň	ň	ŏ	ñ	ŏ	1	ň	ŏ	ň	ň	1	ń		1	Õ	260
Apr 06 Apr 09	YOUNGSTOWN STAT	*2b *2b	4	ĭ	Ó	ŏ	ŏ	ŏ	ŏ	2	- 1	ŏ	ŏ	ŏ	ŏ	Ó	2	2	1	ŏ	.260
Apr 10	PITTSBURGH	*ss	4	1	1	- 1	Ō	Ō	- 1	ō	Ó	Õ	Õ	Õ	Õ	Õ	2	ō	2	Õ	.250
Apr 12	NEBRASKA	*2b	4	Ó	Ó	Ó	Ō	Ō	Ó	Ō	Ō	Ō	Ō	Ō	Ō	Ō	2	2	2	Ō	.241
Apr 13	NEBRASKA-1	*2b	4	0	2	0	0	0	0	0	0	0	0	0	0	0	0	2	4	0	.250
Apr 13	NEBRASKA-2	*2b	3	0	0	0	0	0	0	0	0	0	0	0	0	0	0	0	2	0	.244
Apr 19	at Illinois	*of/2b	3	0	0	0	0	0	0	1	0	0	0	0	0	0	2	- 1	3	0	.238
Apr 20	at Illinois	*2b	4	0	0	0	0	0	0	0	0	0	0	0	0	0	0	3	0	0	.230
Apr 21	at Illinois	*2b	4	0	1	0	0	0	0	0	0	0	0	0	0	0	2	0	2	0	.231
Totals		35gs	130	16	30	20	5	2	4	21	6	- 1	1	0	1	2	42	68	39	1	.231

On base pct. .340 • Slugging pct. .392

	CAREER																						
Year	avg	gp-gs	ab	Г	h	2b	3b	hr	rbi	tb	slg%	bb	hbp	SO	gdp	ob%	sf	sh	sb-att	po	а	е	fld%
2018	.224	21-12	49	6	11	5	1	0	5	18	.367	3	1	11	- 1	.283	0	0	0-0	28	17	3	.938
2019	.231	35-35	130	16	30	5	2	4	20	51	.392	21	1	42	2	.340	1	0	6-7	68	39	1	.991
TOTAL	.229	56-47	179	22	41	10	3	4	25	69	.385	24	2	53	3	.325	1	0	6-7	96	56	4	.974



			CARE	ER ۱	/S. L	AFA'	YETT	Έ				
G-GS	AVG	AB	R	Н	2B	3B	HR	RBI	BB	K	SB-A	
1-1	.500	4	2	2	0	0	1	2	1	1	0-0	

#### SEASON NOTES

vs. Fairfield (2/24): Drove in a run on a sacrifice fly. at UCF (3/10): Hit a pinchhit home run and walked and scored. at Pitt (3/12): Drove in a run on a sacrifice fly.

UMass Lowell (3/16): Drove in a run on a triple in the sixth inning and hit into an
error in the bottom of the ninth to allow the game-winning run to score. Minnesota
(3/24, G2): Drove in a run in the ninth.

SE	ASON BESTS	CAREER BESTS
AB:5	2x: last Nebraska 4/12	AB:5
R:2	at UCF, 3/10	R:2x; last at GCU, 3/9/18
	4x last Nebraska, 4/12	H:32x; last Northwestern, 4/22/17
	6x; last Nebraska, 4/13	RBI:3Xavier, 5/11/18
2B·	ox, last i testaska, i, is	2B:16x; last Xavier, 5/11/18
	UMass Lowell. 3/16	3B:13x; last UMass Lowell 3/16/19
	at UCF, 3/10	HR:1
SB·	at UCF, 3/10	
3B		SB:3at Rutgers 3/25/18
	2019.5	SEASON
Date Opponent	Pos AB R H RBI 2B	
Feb 15 vs Monmouth		3B HR BB SB CS HBP SAC SF GDP K PO A E AVQ
Feb 24 vs Fairfield-2 Mar 01 vs Duke	ph/of 1 0 0 0 0	0 0 0 0 0 0 0 0 0 0 0 0 0 0 0 0 0 0 0
Mar 10 at UCF	nh/of 2 2 1 1 0	

Feb 15	vs Monmouth	pr	0	1	0	0	0	0	0	0	0	0	0	0	0	0	0	0	0	0	.000
Feb 24	vs Fairfield-2	of	2	0	0	1	0	0	0	0	0	0	0	0	1	1	1	0	0	0	.000
Mar 01	vs Duke	ph/of	- 1	0	0	0	0	0	0	0	0	0	0	0	0	0	1	0	0	0	.000
Mar 10	at UCF	ph/of	2	2	1	1	0	0	1	1	0	0	0	0	0	0	0	2	0	0	.200
Mar 12	at Pittsburgh	*of	2	0	0	1	0	0	0	0	0	0	0	0	1	0	1	0	0	0	.143
Mar 16	UMASS LÖWELL	*of	5	1	1	1	0	1	0	0	0	0	0	0	0	0	1	0	0	0	.167
Mar 23	MINNESOTA	*dh	2	0	0	0	0	0	0	1	0	0	0	0	0	0	1	0	0	0	.143
Mar 24	MINNESOTA-2	рḥ	- 1	0	0	1	0	0	0	0	0	0	0	0	0	0	0	0	0	0	.133
Apr 10	PITTSBURGH	of	2	0	-1	0	0	0	0	0	0	0	0	0	0	0	1	2	0	-1	.176
Apr 12	NEBRASKA	*of	3	1	1	0	0	0	0	1	1	0	0	0	0	0	0	4	0	0	.200
Apr 13	NEBRASKA-1	*of	5	1	0	1	0	0	0	0	0	0	0	0	0	0	1	4	0	0	.160
Apr 13	NEBRASKA-2	*of	2	0	0	0	0	0	0	2	0	0	0	0	0	0	1	3	0	0	.148
Apr 19	at Illinois	*of	4	0	0	0	0	0	0	0	0	0	0	0	0	0	3	- 1	0	0	.129
Apr 20	at Illinois	ph	1	0	0	0	0	0	0	0	0	0	0	0	0	0	0	0	0	0	.125
Totals		7gs	32	6	4	6	0	-1	1	5	-1	0	0	0	2	-1	11	16	0	-1	.125

On base pct. .231 • Slugging pct. .281

								CA	١R	=	R												
Year	avg	gp-gs	ab	г	h	2b	3b	hr	rbi	tb	slg%	bb	hbp	SO	gdp	ob%	sf	sh	sb-att	ро	а	е	fld%
2017	.308	35-34	130	24	40	4	1	2	14	52	.400	11	1	28	0	.366	0	1	10-11	103	3	3	.972
2018	.202	42-29	104	15	21	3	1	1	13	29	.279	18	1	30	0	.325	0	1	7-7	50	0	5	.909
2019	.125	14-7	32	6	4	0	1	1	6	9	.281	5	0	11	1	.231	2	0	1-1	16	0	1	.941
TOTAL	.244	91-70	266	45	65	7	3	4	33	90	.338	34	2	69	1	.332	2	2	18-19	169	3	9	.950




SEASON NOTES
Has entered primarily as an outfield defensive replacement.

SEASON BESTS	CAREER BESTS
AB:1 2x; last UMass Lowell, 3/16	AB: 4St. Bonaventure, 5/14/18
R:	R: 1 6x; last Xavier, 5/11/18
H:	H:1 4x; last Xavier, 5/11/18
RBI:	RBI:2Xavier, 5/11/18
2B:	
3B:	3B:1 at Elon, 2/18/18
HR:	
SB:	

					20	<b>)19</b>	5	EΑ	S	NC											
Date Feb 16	Opponent vs Monmouth	Pos of	AB 0	R 0	0	RBI 0	2B 0	3B 0	HR 0	BB 0	SB 0	CS 0	HBP 1	SAC	SF 0	GDP 0	K 0	PO 1	A 0	E 0	Avc .000
Feb 24 Feb 25 Mar 01	vs Fairfield-2 vs Fairfield vs Duke	of of of	0	0	0	0	0	0	0	0	0	0	0	0	0	0	0	1	0	0	.000.
Mar 10 Mar 15	at UCF UMASS LOWELL	of of	Ó	0	0	Ŏ	0	0	0	ŏ	0	0	0	0	0	0	0	ó	0	0	.000
Mar 16 Mar 26	UMASS LOWELL BINGHAMTON	of of	1	Ŏ	Ŏ	Ŏ	Ŏ	Ŏ	0	1	Ŏ	ŏ	ŏ	Ŏ	0	ŏ	1	ŏ	Ŏ	Ŏ	.000
Apr 02 Apr 05	BUCKNELL at Indiana	of of	0	0	0	0	0	0	0	0	0	0	0	0	0	0	0	0	0	0	.000
Apr 19 Apr 20 Totals	at Illinois at Illinois	of of	0	0	0	0	0	0	0	0	0	0	0	0	0	0	0	1	0	0	.000
Totals		0gs	2	0	0	0	0	0	0	1	0	0	0	0	0	0	1	5	0	0	.000

On base pct. .333 • Slugging pct. .000

								CA	٩R	ΕE	R												
Year	avg	gp-gs	ab	Γ	h	2b	3b	hr	rbi	tb	slg%	bb	hbp	SO	qdp	ob%	sf	sh	sb-att	po	а	е	fld%
2018	.132	26-10	38	7	5	1	1	0	4	8	.211	11	7	20	0	.404	1	0	1-1	92	7	1	.990
2019	.000	12-0	2	0	0	0	0	0	0	0	.000	- 1	0	1	0	.333	0	0	0-0	5	0	0	1.000
TOTAL	.125	38-10	40	7	5	1	1	0	4	8	.200	12	7	21	0	.400	1	0	1-1	97	7	1	.990



			CARE	ER \	/S. L	AFA'	YETT	E				
G-GS	AVG	AB	R	Н	2B	3B	HR	RBI	BB	K	SB-A	
			-	las n	ot ani	neare	d					

SEASON NOTES

vs. Monmouth (2/16): Made Penn State debut as a pinch-hitter. vs. Fairfield (2/24): Made first Penn State start as a catcher. at Pitt (3/12): Hit a double in second inning and scored off a Justin Williams' double two batters later. UMass Lowell (3/15-17): Doubled twice and scored a run in game two of the series. Minnesota (3/24, G1): Drew a bases-loaded walk.

SEASON BESTS	CAREER BESTS
AB:5 2x; last UMass Lowell, 3/16	AB:5 2x; last UMass Lowell, 3/16
R:15x; last Pittsburgh, 4/10	R:15x; last Pittsburgh, 4/10/19
H:2 2x; last UMass Lowell, 3/16	H:2 2x; last UMass Lowell, 3/16
RBI:1 Minnesota, 3/24	RBI:1 Minnesota, 3/24/19
2B:2UMass Lowell, 3/16	2B:2UMass Lowell, 3/16
3B:	3B:
HR:	HR:
SB:	SB:
2019 9	SEASON

					_	-	_	_	_												
Date	Opponent	Pos	AB	R	Н	RBI	2B	3B	HR	BB	SB	CS	HBP :	SAC	SF I	GDP	K	PO	Ą	E	Avg
Feb 16	vs Monmouth	ph/c	Ū	Ũ	Ü	Ū	Ū	Ū	Ū	1	Ū	Ū	Ų	Ū	Ū	Ū	Ų	.2	1	Ū	.000
Feb 24	vs Fairfield-2	*c	3	0	- 1	0	0	0	0	0	0	0	1	0	0	0	- 1	13	3	0	.333
Feb 25	vs Fairfield	*c	2	0	0	0	0	0	0	0	0	0	1	0	0	0	- 1	6	1	0	.200
Mar 01	vs Duke	*dh	2	0	0	0	0	0	0	1	0	0	0	0	0	0	1	0	0	0	.143
Mar 02	vs Duke	*c	2	0	1	0	0	0	0	2	0	0	0	0	0	0	0	8	1	0	.222
Mar 03	vs Duke	*c	2	0	Ó	Ō	Ō	Ō	Ō	1	Ō	Ō	1	Õ	Ō	- 1	Ō	10	- 1	Ō	.182
Mar 09	at UCF	*c	3	1	- 1	ō	Õ	0	ñ	- 1	Õ	Ō	Ó	Õ	Ō	Ó	Ō	11	Ó	Õ	.214
Mar 10	at UCF	č	ĭ	Ó	Ò	Ŏ	Ŏ	Ŏ	Ŏ	Ó	Ŏ	Õ	ĭ	Ŏ	Ŏ	Ŏ	Ŏ	- 1	Ŏ	ŏ	.200
Mar 12	at Pittsburgh	*č	5	1	2	ō	- 1	Ō	ñ	ñ	ñ	Ō	Ó	ñ	ō	ñ	1	q	1	ñ	.250
Mar 16	UMASS LÖWELL	*c	5	1	2	Ō	2	Ō	Õ	Ō	Õ	Ō	Ō	Ō	Ō	Ō	2	14	Ó	Ō	.280
Mar 17	UMASS LOWELL	*č	3	ó	ō	ň	ñ	ň	ň	ň	ň	ñ	ĭ	ň	ŏ	ň	2	7	4	ň	.250
Mar 24	MINNESOTA-1	*c	3	ň	ň	ĭ	ň	ň	ň	ĭ	ň	ň	Ó	ň	ŏ	ň	ō	9	Ó	ĭ	.226
Mar 26	BINGHAMTON	*č	Ă	1	1	ń	ň	ň	ň	ń	ň	ň	ň	ň	ň	ň	1	13	ž	ó	.229
Mar 29	at Purdue	*dh	3	ń	'n	ň	ň	ň	ň	ň	ň	ň	ň	ň	ň	ň	2	'n	ñ	ň	.211
Apr 02	BUCKNELL	*c	ž	ň	1	ň	ň	ň	ň	1	ň	ň	ň	ň	ň	ň	ñ	10	ň	1	.225
Apr 06	at Indiana-2	*c	4	ň	- 1	Ň	1	ŏ	ŏ	,	ŏ	0	ŏ	Ŏ	Ň	ŏ	- 2	11	ŏ	- 6	.227
Apr 10	PITTSBURGH	*6	4	1		Ň		0	0	2	0	0	Ň	0	Ň	0	3	12	Ŭ,	1	.217
Apr 13	NEBRASKA-2		4		V	V	, v	V	V	- 4	, v	V	V	V	Ň	V	Ų		, v		.200
Apr 13		*c	4	Ň	Ŭ	Ň	Ŭ	Ň	Ň	Ü	Ŭ	Ų	Ň	Ň	Ų	Ü	- 1	10	2	Ŭ	.200
Apr 21	at Illinois	*c	3	0	.0	Ų	Ų	<u> 0</u>	0	.0	<u> 0</u>	0	<u> 0</u>	0	0	Ų	_1	. 3		<u>U</u>	.189
Totals		17gs	53	- 5	10	1	4	- 0	0	10	0	- 0	- 5	0	0	- 1	16	149	16	3	.189

On base pct. .368 • Slugging pct. .264

								C	ΑR	13	₽R												
Year	avg	gp-gs	ab	Г	h	2b	3b	hr	rbi	tb	slg%	bb	hbp	SO	gdp	ob%	sf	sh	sb-att	po	а	е	fld%
2019		19-17	53						1										0-0				.982
TOTAL	.189	19-17	53	5	10	4	0	0	1	14	.264	10	5	16	1	.368	0	0	0-0	149	16	3	.982



			CARE	ER \	/S. L	AFA`	<b>YETT</b>	Ē				
G-GS	AVG	AB	R	Н	2B	3B	HR	RBI	BB	Κ	SB-A	
			ŀ	las n	ot app	oeare	d					

SEASON NOTES

vs. No. 21 Duke (3/1): Made collegiate debut. St. Bonaventure (4/3): Made first career start and hit an RBI-double and scored.

SEASON BESTS	CAREER BESTS
AB:3 St. Bonaventure, 4/4	AB:3 St. Bonaventure, 4/4/19
R:1	R:1 St. Bonaventure, 4/4/19
H:1	H:1 St. Bonaventure, 4/4/19
RBI:1 St. Bonaventure, 4/4	RBI:1 St. Bonaventure, 4/4/19
2B:1	2B:1
3B:	3B:
HR:	HR:
SB:	SB:
2019 S	EASON
Date Opponent Pos AB R H RBI 2B	3B HR BB SB CS HBP SAC SF GDP K PO A E Ava

Date	Opponent	Pos	AB	R	Н	RBI	2B	3B	HR	BB	SB	CS	HBP	SAC	SF	GDP	K	PO	A	E	Avq
Mar 01	vs Duke	SS	1	0	0	0	0	0	0	0	0	0	0	0	0	0	0	0	0	0	.000
Apr 02	BUCKNELL	SS	1	0	0	0	0	0	0	0	0	0	0	0	0	0	- 1	0	0	0	.000
Apr 03	ST. BONAVENTURE	*ss	3	1	1	1	1	0	0	_ 1	0	0	0	0	0	0	2	1	2	2	.200
Totals		1as	5	1	1	1	1	0	0	- 1	0	0	0	0	0	0	3	1	2	- 2	.200

On base pct. .333 • Slugging pct. .400

								C	٩R	H:	ER												
Year	avg	gp-gs	ab	ř	h	2b	3b	hr	rbi	tb	slg%	bb	hbp	SO	gdp	ob%	sf	sh	sb-att	ро	а	е	fld%
2019	.200	3-1	5	1	1	1	0	0	1	2	.400	1	0	3	0	.333	0	0	0-0	1	2	2	.600
TOTAL	.200	3-1	5	1	1	1	0	0	- 1	2	.400	1	0	3	0	.333	0	0	0-0	1	2	2	.600



		(	CARE	ER \	/S. L	AFA'	/ETI	Έ				
G-GS	AVG	AB	R	Н	2B	3B	HR	RBI	BB	K	SB-A	
			ŀ	las n	ot app	oeare	d					

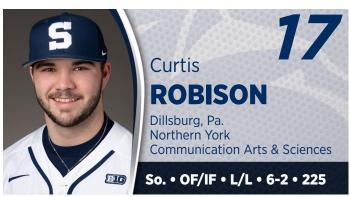
SEASON NOTES
vs. Fairfield (2/24): Scored game-winning run as a pinch-runner. at UCF (3/10):
Pinch-ran and scored.

SEASON BESTS	CAREER BESTS
AB:1vs. #21 Duke, 2/24	AB: 45x; last Pitt, 4/18/17
R:12x; last at UCF, 3/10	R:2 vs. Army, 2/20/16
H:	H:2 3x; last Rhode Island, 3/23/16
RBI:	RBI:2vs. New York Tech, 3/11/16
2B:	2B:1 at UC Davis, 3/8/17
3B:	3B:12x; last Xavier, 5/11/18
HR:	HR:1vs. New York Tech, 3/11/16
SB:	SB:1 vs. Army, 2/20/16

					- 2	201	9	SE	AS	0	Ν										
Pate Feb 24 Mar 01 Mar 10 Mar 26 Totals	Opponent vs Fairfield-1 vs Duke at UCF BINGHAMTON	Pos pr ph pr pr Ogs	AB 0 1 0 0	R 1 0 1 0	H 0 0 0	RBI 0 0 0 0	2B 0 0 0 0	3B 0 0 0 0	HR 0 0 0 0	BB 0 0 0 0	SB 0 0 0 0	0 0 0 1	HBP 0 0 0 0	SAC 0 0 0 0	SF 0 0 0	GDP 0 0 0 0	0 1 0 0	PO 0 0 0 0	0 0 0 0	0 0 0 0	.000 .000 .000 .000

On base pct. .000 • Slugging pct. .000

								C	ΑR	13	:R												
Year	avg	gp-gs	ab	Г	h	2b	3b	hr	rbi	tb	slg%	bb	hbp	SO	gdp	ob%	sf	sh	sb-att	po	а	е	fld%
2016	.159	25-11	44	6	7	0	1	- 1	4	12	.273	5	- 1	21	0	.260	0	0	1-1	36	1	0	1.000
2017	.150	20-3	20	3	3	1	0	0	2	4	.200	6	2	10	0	.393	0	0	0-0	12	0	- 1	.923
2018	.167	4-0	6	1	1	0	1	0	0	3	.500	0	0	4	0	.167	0	0	0-0	1	0	0	1.000
2019	.000	4-0	1	2	0	0	0	0	0	0	.000	0	0	- 1	0	.000	0	0	0-1	0	0	0	.000
TOTAL	.155	53-14	71	12	11	1	2	1	6	19	.268	11	3	36	0	.294	0	0	1-2	49	1	1	.980



			CARE	ER \	/S. L	AFA`	YETT	E			
G-GS	AVG	AB	R	Н	2B	3B	HR	RBI	BB	K	SB-A
1-1	.250	4	1	2	0	0	1	1	0	1	0-1

SEASON NOTES
vs. Monmouth (2/17): Hit a solo home run. vs. Fairfield (2/24): Went 2-for-4 with a double, two RBIs and a run scored.

SEASON BESTS	CAREER BESTS
AB:4 4x; last vs. #21 Duke, 3/2	AB:5 4x; last Michigan State, 5/4
R:	R:2Xavier, 5/11/18
H:2 vs. Fairfield, 2/24	H:2
RBI:2vs. Fairfield, 2/24	RBI:22x; last vs. Fairfield, 2/24/19
2B:1vs. Fairfield, 2/24	2B:19x; vs. Fairfield, 2/24/19
3B:	3B:1Northwestern, 4/27/18
HR:1vs. Monmouth, 2/17	HR:13x; last vs. Monmouth, 2/17/19
SB:	SB:16x; last Xavier, 5/10/18

ı						20	19 S	EA	150	NC										
	Pete 15 Feb 15 Feb 16 Feb 17 Feb 24 Feb 25 Mar 01 Mar 02 Mar 10 Mar 12 Totals	Opponent vs Monmouth vs Monmouth vs Monmouth vs Fairfield-1 vs Fairfield-2 vs Fairfield vs Duke vs Duke at UCF at UCF at Pittsburgh	Pos *of *of *of *of *of *of *of *of *of 10gs	AB 3 4 4 2 2 4 2 2 2 1 33	R 0 0 1 1 1 1 0 0 0 0 0 0	H F 1 0 1 0 0 0 0 0 0 0 0 0 0 0 0 0 0 0 0	RBI 2B 0 0 0 0 0 1 0 0 1 0 0 0 0 0 0 0 0 0 0	3B 0 0 0 0 0 0 0	HR 0 0 1 0 0 0 0 0 0 0 0 0 1	BB 0 0 0 1 0 0 0 0 0	SB 0 0 0 0 0 0 0 0 0 0 0 0 0 0 0 0 0 0 0	CS 0 0 0 0 0 0 0 0 0 0 0 0 0 0 0 0 0 0 0	HBP SAN 0 1 0 1 1 1 1 1 1 1 1 1 1 1 1 1 1 1 1	SF SF 0 0 0 0 0 0 0 0 0 0 0 0 0 0 0 0 0	GDP 0 0 0 0 0 0 0 0 0 0 0 0 0 0 0 0 0 0 0	0 2 1 0 0 0 1 3 2 2 0	PO 3 3 1 0 2 1 5 2 2 1 0 20	A 0 0 0 0 0 0 0 0 0	0 0 0 0 0 0 1 0 1 1 0	Avg .333 .143 .182 .154 .235 .211 .190 .160 .167 .156 .152
		ot i modulyli		33	ž	5	4 1	Ŏ	Ĭ	ĭ	Ŏ	ĭ	ž	1	Ĭ	11	20	ĭ	3	

On base pct. .216 • Slugging pct. .273

								C	٩R	旦	ER												
Year	avg	gp-gs	ab	Г	h	2b	3b	hr	rbi	tb	slg%	bb	hbp	SO	gdp	ob%	sf	sh	sb-att	po	а	е	fld%
2018	.179	42-35	123	17	22	8	1	2	12	38	.309	21	2	33	- 1	.302	3	1	6-7	116	6	2	.984
2019	.152	11-10	33	3	5	1	0	1	4	9	.273	- 1	2	11	- 1	.216	1	0	0-1	20	1	3	.875
TOTAL	.173	53-45	156	20	27	9	1	3	16	47	.301	22	4	44	2	.285	4	1	6-8	136	7	5	.966



SEASON NOTES
vs. Monmouth (2/15): Singled in season-opener and hit a sacrifice fly in the series
finale. vs. Fairfield (2/24): Had a sacrifice fly in the first game of the doubleheader
and scored a run in the second. St. Bonaventure (4/24): Hit an RBI-single. at
Illinois (4/21): Hit a ninch-hit home run in the ninth inning

Has not appeared.

R: H: RBI 2B: 3B:	:1	st vs. F ; last al ; last al ; last al	airfi Elllir Elllir Elllir	nois nois nois	, 4/2 , 4/2 , 4/2	21 21 21 	F F 2 3 F	l: l: lBl: B: B: lR:	1 2 3 1	5:	19x; I 19x; I x; last 3x; I	ast 6x O Mic	a at ; las hio hig	t G Illir st X St an 1	iCU nois (avi ate Sta NJI	, 4, er, ! , 4, te, Γ, 3	/21, 5/11 /14, 5/5 //17,	/18 /18 /18 /18
Date Feb 15 Feb 16 Feb 17 Feb 24 Feb 24 Mar 31 Apr 02 Apr 03 Apr 05 Apr 20 Apr 21 Totals	Coponent vs Monmouth vs Monmouth vs Monmouth vs Fairfield-1 vs Fairfield-2 at Purdue BUCKNELL ST. BONAVENTURE at Indiana at Illinois at Illinois	Pos *c *1b *c *dh *dh *dh *dh *dh ph/1b *dh *dh *dh ph 8gs	AB 3 4 3 4 2 4 1 1 1 30	R 0 1 0 0 1 0 0 1 0 0 1 0 0	201 H RBI 1 0 0 0 0 1 0 1 0 0 0 0 0 0 0 1 1 1 0 0 0 0 0	2B 0 0 0 0 0 0 0	3B 0 0 0 0 0 0 0 0		ON 38 S8 0 0 1 0 1 0 0 0 0 0 0 0 0 0 0 0	CS 0 0 1 0 0 0 0 0 0	HBP SAC 1 0 0 0 0 0 0 0 1 0 0 0 0 0 0 0 0 0 0 0	SF 0 0 1 1 1 0 0 0 0 0 0	GDP 0 0 0 0 0 0 1 0 0 0 0 1	K 0 1 1 2 1 4 0 1 4 0 0	PO 7 7 7 12 0 0 0 1 0 0 0 0 0 0 0 27	A 1 0 0 0 0 0 0 0 0	0 1 0 0 0 0 0 0 0	Avg .333 .143 .100 .071 .062 .050 .048 .083 .071 .069 .100

On base pct. .237 • Slugging pct. .200

								C	٩R	ΕĿ	R												
Year	avq	qp-qs	ab	г	h	2b	3b	hr	rbi	tb	slq%	bb	hbp	SO	qdp	ob%	sf	sh	sb-att	ро	а	е	fld%
2018	.222	39-38	126	15	28	6	1	2	19	42	.333	19	12	39	1	.373	1	2	0-0	207	15	2	.991
2019	.100	11-8	30	4	3	0	0	1	4	6	.200	4	2	14	1	.237	2	0	0-1	27	1	1	.966
TOTAL	.199	50-46	156	19	31	6	1	3	23	48	.308	23	14	53	2	.347	3	2	0-1	234	16	3	.988



	CAREER VS. LAFAYETTE											
G-GS	AVG	AB	R	Н	2B	3B	HR	RBI	BB	K	SB-A	
2-2	.200	5	3	1	1	0	0	4	1	0	1-1	

#### **SEASON NOTES**

vs. Monmouth (2/15-17): Was hit by a pitch with the bases loaded in the bottom of the ninth to give Penn State a 1-0, walk-off victory ... Singled, scored and drove in a run in the second game. vs. Fairfield (2/24): Singled, walked and scored in the first game of a doubleheader. vs. No. 21 Duke (2/24): Singled and scored in the third inning, then hit into a fielder's choice with the bases loaded in the seventh on which everyone was safe, driving in a crucial run in an eventual 8-7 win. at UCF (3/8-10): Went 2-for-5 with an RBI in the series opener and went 2-for-4 with an RBI in the series finale. UMass Lowell (3/15-17): Hit a go-ahead solo home run in the series opener ... Walked three times, recorded one RBI from a bases loaded walk in the series finale and scored the game-winning run in the 10th inning. Minnesota (3/24, G2): Hit a two-run home run as part of a 3-for-4 day at the plate. St. Bonaventure (4/3): Went 2-for-4 with an RBI and double. Youngstown State (4/9): Doubled and drove in two runs.

AB:53x, last at UCF, 3/8	AB: 6 2x; last at Michigan, 4/21/18
R:26x, last Minnesota, 3/24	R:3 at Lafayette, 4/6/16
H:3	H: 4at Rutgers, 3/25/18
RBI:2 2x; last Youngstown St., 4/9	RBI: 44x; last NJIT, 3/18/18
2B:1 3x; last Youngstown St., 4/9	2B:124x;last Youngstown St., 4/9/19
3B:	3B:14x; last at Michigan, 4/21/18
HR:12x; last Minnesota, 3/24	HR:19x; last Minnesota, 3/24/19
SB:	SB:2 St. Bonaventure, 5/14/18

On base pct. .303 • Slugging pct. .277

								C	٩R	Ħ	R												
Year	avg	gp-gs	ab	г	h	2b	3b	hr	rbi	tb	slg%	bb	hbp	SO	gdp	ob%	sf	sh	sb-att	ро	а	е	fld%
2016	.224	32-32	98	9	22	6	0	1	17	31	.316	7	0	26	1	.274	1	2	3-4	164	19	6	.968
2017	.215	46-43	144	14	31	4	2	1	7	42	.292	19	4	46	4	.321	1	3	1-1	297	24	3	.991
2018	.306	47-47	170	27	52	13	2	5	31	84	.494	25	3	38	1	.404	0	0	5-7	304	29	1	.997
2019	.188	28-28	101	8	19	3	0	2	12	28	.277	15	2	26	6	.303	1	0	0-0	204	17	- 1	.995
TOTAL	.242	153-150	513	58	124	26	4	9	67	185	.361	66	9	136	12	.337	3	5	9-12	969	89	11	.990



	CAREER VS. LAFAYETTE											
G-GS	AVG	AB	R	Н	2B	3B	HR	RBI	BB	K	SB-A	
Has not appeared												

#### **SEASON NOTES**

vs. No. 21 Duke (3/1, 3): Made collegiate debut off the bench in the series opener and finale. at Pitt (3/12): Made first Penn State start at third base ... First career hit came in the second inning with a two-run double ... Finished the game going 3-5 at the plate with four RBI's. UMass Lowell (3/15-17): Reached base in all three games of the series ... Hit an opposite field, two-run home run in the second game, helping Penn State to a one-run win. Youngstown State (4/9): Went 2-for-4 with a three-run home run, double and three runs scored. Pitt (4/10): Went 3-for-4 with an RBI-double. at Illinois (4/19-21): Went 4-for-11 with hits in all three games ... Doubled, drove in a run and scored twice as part of a 2-for-3 effort in second game.

	SEASON BE	STS				CAI	₹EE	R B	ES	TS			
R:3 H:3 RBI:4 2B:1	2x; last Pit	stown St tsburgh at Pitt tsburgh	., 4/9 , 4/10 :, 3/12 , 4/10	R: H: RBI: 2B: .	3 3 : 4 1	2x;	You las	ungst t Pitt t t Pitt	sbu at sbu	n St rgh Pitt rgh	i., 4, , 4/ i., 3/ , 4/	/9/ 10/ 12/	19 19 19
HR:1	2x; last Young UMas	stown St ss Lowell	., 4/9 I, 3/17	HR: SB:	1.2	2x; las	t Yo	ungs	tow	n S	t., 4		
			2019 S	EASC	N								
Date Opponen	Pos	AB R	H RBI 2B	3B HR	BB SB	CS HBP	SAC	SF GDP	K	PO	A	E	Avg

					_					_											
Date	Opponent	Pos 3b	AB	R 0	Н	RBI	2B 0	3B 0	HR 0	BB	SB 0	CS	HBP	SAC 0	SF 0	GDP	K	PO 0	A	E	.000
Feb 16	vs Monmouth	30	Ų	Ŭ	Ü	Ų	Ü	Ų	Ü	Ų	Ų	Ü	Ü	Ü	Ü	Ü	Ų	Ų	Ü	Ų	.000
Mar 01	vs Duke	3b	1	Ū	Ū	Ū	Ū	Ū	Ū	Ü	Ū	Ū	Ū	Ü	Ü	Ū	1	Ū	Ü	Ü	.000
Mar 03	vs Duke	ph	1	0	0	0	0	0	0	0	0	0	0	0	0	0	- 1	0	0	0	.000
Mar 10	at UCF	pr/3b	0	0	0	0	0	0	0	0	0	0	0	0	0	0	0	0	0	0	.000
Mar 12	at Pittsburgh	*3b	5	0	3	4	1	0	0	0	0	- 1	0	0	0	0	- 1	- 1	- 1	0	.429
Mar 15	UMASS LÖWELL	*3b	2	0	0	0	0	0	0	0	0	0	1	0	0	0	1	0	3	0	.333
Mar 16	ÚMASS LÓWELL	*3b	3	1	1	2	0	0	1	1	0	0	0	0	0	0	0	0	3	0	.333
Mar 17	UMASS LOWELL	*3b	3	0	- 1	0	0	0	0	1	- 1	0	0	0	0	0	0	1	3	0	.333
Mar 23	MINNESOTA	*3b	4	0	0	0	0	0	0	0	0	0	0	0	0	0	1	0	1	1	.263
Mar 24	MINNESOTA-1	*3b	4	0	0	0	0	0	0	0	0	0	0	0	0	0	3	0	0	- 1	.217
Mar 26	BINGHAMTON	pr/3b	0	0	0	0	0	0	0	0	0	0	0	0	0	0	0	0	0	0	.217
Apr 02	BUCKNELL	*3b	5	Ō	- 1	Ō	Ō	Ō	Ō	0	Ō	Ō	Ō	Ō	Ō	Ō	1	- 1	2	Õ	.214
Apr 03	ST. BONAVENTURE	*3b	4	1	1	Ō	Õ	0	Õ	1	Õ	Õ	Õ	Õ	Õ	Õ	Ó	Ó	- 1	Õ	.219
Apr 05	at Indiana	*3b	3	Ó	- 1	Ō	Ō	Ō	Ō	1	Ō	Ō	Ō	Ō	Ō	Ō	Ō	Ō	Ó	Õ	.229
Apr 06	at Indiana-1	*3b	4	1	1	1	Õ	0	Õ	Ó	Õ	Õ	Õ	Õ	Õ	Õ	1	Õ	Õ	Õ	.231
Apr 06	at Indiana-2	*3b	3	Ó	Ó	Ó	Ō	Ō	Ō	0	Ō	Ō	Ō	Ō	Ō	Ō	3	Ō	Õ	Õ	.214
Apr 09	YOUNGSTOWN STAT	*3b	4	3	2	3	1	0	1	Õ	Õ	Õ	1	Õ	Õ	Õ	Õ	Õ	2	Õ	.239
Apr 10	PITTSBURGH	*3b	4	Ō	3	1	- 1	Ō	Ó	Ō	Ō	Ō	Ó	Ō	Ō	ñ	Ō	1	2	Ō	.280
Apr 12	NEBRASKA		1	Ō	ñ	Ó	Ó	Ō	ñ	ō	ñ	ñ	ñ	ñ	Ō	ñ	1	Ó	0	ñ	.275
Apr 13	NEBRASKA-1	ph *3b	3	ň	1	ň	ň	ŏ	ň	1	ň	ň	ň	ň	ň	ň	ż	1	ŏ	2	.278
Apr 13	NEBRASKA-2	*3b	3	ň	ó	ň	ň	ň	ň	ó	ň	ň	ň	ň	ň	ň	ī	ż	ň	ñ	.263
Apr 19	at Illinois	*3b	4	ň	1	ň	ň	ŏ	ň	ň	Õ	ň	ň	ň	ň	ň	Ó	ñ	ŏ	ň	.262
Apr 20	at Illinois	*3b	ż	2	ż	1	1	ň	ň	ň	ň	ň	ň	ň	1	ň	1	1	1	ň	.281
Apr 21	at Illinois	*3b	ă	ñ	- 1	ó	'n	ň	ň	ň	ň	ň	ň	ň	ń	ň	ń	- 1	3	ň	.279
Totals	at IIIII1013	18gs	68	8	19	12	- <u>ă</u>	ŏ	- 5	5	- ĭ	- ĭ	ž	ŏ	- 1	ŏ	18	9	22	-ă	.279
Totals		1093	00	0	10	12	7	٠	-				-	0			10	9	22	-	.210

On base pct. .342 • Slugging pct. .426

								C	AR	Œ	ER												
Year	avg	gp-gs	ab	r	h	2b	3b	hr	rbi	tb	slg%	bb	hbp	SO	gdp	ob%	sf	sh	sb-att	po	а	е	fld%
2019 TOTAL		24-18 24-18																	1-2 1-2				

					DEFEN	SIVE LI	NEUPS				
Date	Opponent	Pitcher	Catcher	First	Second	Third	Short	Left	Center	Right	DH
2/15	vs. Monmouth	Biasi	Sbranti	Sloniger	Homer	Klemann	Hughes	Kremer	Bowersox	Robison	Hendershot
2/16	vs. Monmouth	Dees	Sloniger	Sbranti	Homer	Klemann	Hughes	Kremer	Bowersox	Robison	Hendershot
2/17	vs. Monmouth	Mock	Sbranti	Sloniger	Homer	Klemann	Hughes	Kremer	Bowersox	Robison	Hendershotl
2/24	vs. Fairfield	Biasi	Sloniger	Hendershot	Homer	Klemann	Hughes	Kremer	Bowersox	Robison	Sbranti
2/24	vs. Fairfield	Dees	Padilla	Hendershot	Homer	Klemann	Hughes	Kremer	Bowersox	Robison	Sbranti
2/25	vs. Fairfield	Mock	Padilla	Hendershot	Homer	Klemann	Hughes	Kremer	Bowersox	Robison	Sloniger
3/1	vs. #21 Duke	Biasi	Sloniger	Hendershot	Homer	Klemann	Hughes	Kremer	Bowersox	Robison	Padilla
3/2	vs. #21 Duke	Dees	Padilla	Hendershot	Homer	Klemann	Hughes	Kremer	Bowersox	Robison	Sloniger
3/3	vs. #21 Duke	Mock	Padilla	Hendershot	Homer	Klemann	Hughes	Kremer	Bowersox	Hippenhammer	Sloniger
3/8	at UCF	Biasi	Slonige	Hendershot	Homer	Klemann	Hughes	Kremer	Bowersox	Robison	Hippenhammer
3/9	at UCF	Dees	Padilla	Hendershot	Homer	Klemann	Hughes	Kremer	Bowersox	Hippenhammer	Padilla
3/10	at UCF	Larkin	Sloniger	Hendershot	Homer	Klemann	Hughes	Kremer	Bowersox	Robison	Hippenhammer
3.12	at Pitt	Bartles	Padilla	Hendershot	Homer	Williams	Hughes	Nadeau	Bowersox	Kremer	Ford
3/15	UMass Lowell	Biasi	Sloniger	Hendershot	Homer	Williams	Hughes	Kremer	Bowersox	Hippenhammer	Klemann
3/16	UMass Lowell	Dees	Padilla	Hendershot	Homer	Williams	Hughes	Nadeau	Bowersox	Kremer	Ford
3/17	UMass Lowell	Larkin	Padilla	Hendershot	Homer	Williams	Hughes	Kremer	Bowersox	Ford	Hendershot
3/23	Minnesota *	Biasi	Sloniger	Hendershot	Homer	Williams	Hughes	Kremer	Bowersox	Ford	Nadeau
3/24	Minnesota *	Dees	Padilla	Hendershot	Homer	Williams	Hughes	Kremer	Bowersox	Hippenhammer	Ford
3/24	Minnesota *	Mock	Sloniger	Hendershot	Kremer	Klemann	Hughes	Hippenhamme	r Bowersox	Ford	Homer
3/26	Binghamton	Bartels	Padilla	Hendershot	Kremer	Klemann	Hughes	Ford	Bowersox	Hippenhammer	Sloniger
3/29	at Purdue *	Biasi	Sloniger	Hendershot	Kremer	Klemann	Hughes	Homer	Bowersox	Hippenhammer	Padilla
3/31	at Purdue *	Mock	Sloniger	Hendershot	Kremer	Klemann	Hughes	Homer	Bowersox	Hippenhammer	Sbranti
4/2	Bucknell	Dees	Padilla	Hendershot	Kremer	Williams	Hughes	Homer	Bowersox	Hippenhammer	Ford
4/3	St. Bonaventure	e Bartels	Sloniger	Hendershot	Kremer	Williams	Payton	Homer	Bowersox	Hippenhammer	Sbranti
4/5	at Indiana *	Biasi	Sloniger	Hendershot	Kremer	Williams	Hughes	Homer	Bowersox	Hippenhammer	Sbranti
4/6	at Indiana *	Mock	Sloniger	Hendershot	Kremer	Williams	Hughes	Homer	Bowersox	Hippenhammer	Ford
4/6	at Indiana *	Dees	Padilla	Hendershot	Kremer	Williams	Hughes	Homer	Bowersox	Hippenhammer	Sloniger
4/9	Youngstown St. S	Shingledecke	erSloniger	Hendershot	Kremer	Williams	Hughes	Homer	Bowersox	Hippenhammer	Ford
4/10	Pittsburgh	Larkin	Padilla	Hendershot	Klemann	Williams	Kremer	Homer	Bowersox	Hippenhammer	Ford
4/12	Nebraska *	Biasi	Sloniger	Hendershot	Kremer	Klemann	Hughes	Nadeau	Bowersox	Hippenhammer	Homer
4/13	Nebraska *	Mock	Sloniger	Hendershot	Kremer	Williams	Hughes	Nadeau	Bowersox	Hippenhammer	Homer
4/13	Nebraska *	Dees	Padilla	Hendershot	Kremer	Williams	Hughes	Nadeau	Bowersox	Hippenhammer	Sloniger
4/19	at Illinois *	Biasi	Sloniger	Hendershot	Klemann	Williams	Hughes	Kremer	Bowersox	Nadeau	Homer
4/20	at Illinois *	Mock	Sloniger	Hendershot	Kremer	Williams	Hughes	Homer	Bowersox	Hippenhammer	Ford
4/21	at Illinois	Virbitsky	Padilla	Hendershot	Kremer	Williams	Hughes	Homer	Bowersox	Hippenhammer	Ford

RESULTS											
Date	Opponent		Score	Inns	Overall	Big Ten	Pitcher of record	Attend	Time		
Feb 15, 2019	vs Monmouth	W	1-0	9	1-0-0	0-0-0	Mellott (W 1-0)	211	2:21		
Feb 16, 2019	vs Monmouth	W	7-0	9	2-0-0	0-0-0	Dees (W 1-0)	192	2:43		
Feb 17, 2019	vs Monmouth	W	6-4	9	3-0-0	0-0-0	Mock (W 1-0)	178	3:03		
Feb 24, 2019	vs Fairfield-1	W	5-4	(11)	4-0-0	0-0-0	Larkin (W 1-0)	-	3:23		
Feb 24, 2019	vs Fairfield-2	W	6-5	9	5-0-0	0-0-0	Dees (W 2-0)	240	2:50		
Feb 25, 2019	vs Fairfield	W	4-2	9	6-0-0	0-0-0	Mock (W 2-0)	125	2:15		
Mar 01, 2019	vs #21 Duke	L	0-14	9	6-1-0	0-0-0	Biasi (L 0-1)	287	3:25		
Mar 02, 2019	vs #21 Duke	W	8-7	9	7-1-0	0-0-0	Mellott (W 2-0)	289	2:49		
Mar 03, 2019	vs #21 Duke	L	2-9	9	7-2-0	0-0-0	Shingledecke (L 0-1)	269	3:57		
Mar 08, 2019	at UCF	W	5-2	9	8-2-0	0-0-0	Biasi (W 1-1)	1123	3:00		
Mar 09, 2019	at UCF	L	3-5	9	8-3-0	0-0-0	Dees (L 2-1)	1581	2:51		
Mar 10, 2019	at UCF	W	11-5	9	9-3-0	0-0-0	Mellott (W 3-0)	1317	3:59		
Mar 12, 2019	at Pittsburgh	W	7-3	9	10-3-0	0-0-0	Shingledecke (W 1-1)	253	3:30		
Mar 15, 2019	UMASS LOWELL	W	3-1	9	11-3-0	0-0-0	Biasi (W 2-1)	751	2:19		
Mar 16, 2019	UMASS LOWELL	W	7-6	9	12-3-0	0-0-0	Virbitsky (W 1-0)	451	3:23		
Mar 17, 2019	UMASS LOWELL	W	3-2	(10)	13-3-0	0-0-0	Mellott (W 4-0)	318	3:18		
* Mar 23, 2019	MINNESOTA	L	1-5	9	13-4-0	0-1-0	Biasi (L 2-2)	468	2:43		
* Mar 24, 2019	MINNESOTA-1	L	5-7	9	13-5-0	0-2-0	Mellott (L 4-1)	-	3:05		
* Mar 24, 2019	MINNESOTA-2	L	6-8	9	13-6-0	0-3-0	Mock (L 2-1)	545	2:36		
Mar 26, 2019	BINGHAMTON	W	5-3	9	14-6-0	0-3-0	Freilich (W 1-0)	260	2:57		
* Mar 29, 2019	at Purdue	L	0-1	9	14-7-0	0-4-0	Biasi (L 2-3)	961	2:43		
* Mar 31, 2019	at Purdue	L	1-2	(10)	14-8-0	0-5-0	Virbitsky (L 1-1)	949	3:31		
Apr 02, 2019	BUCKNELL	W	9-3	9	15-8-0	0-5-0	Larkin (W 2-0)	290	3:20		
Apr 03, 2019	ST. BONAVENTURE	L	6-18	9	15-9-0	0-5-0	Virbitsky (L 1-2)	333	3:27		
* Apr 05, 2019	at Indiana	W	3-0	9	16-9-0	1-5-0	Biasi (W 3-3)	1784	2:30		
* Apr 06, 2019	at Indiana-1	L	3-5	9	16-10-0	1-6-0	Virbitsky (L 1-3)	-	2:34		
* Apr 06, 2019	at Indiana-2	L	2-3	9	16-11-0	1-7-0	Larkin (L 2-1)	2969	2:39		
Apr 09, 2019	YOUNGSTOWN STATE	W	16-15	9	17-11-0	1-7-0	Virbitsky (W 2-3)	423	3:47		
Apr 10, 2019	PITTSBURGH	L	2-7	9	17-12-0	1-7-0	Virbitsky (L 2-4)	449	3;26		
* Apr 12, 2019	NEBRASKA	L	2-3	9	17-13-0	1-8-0	Mellott (L 4-2)	334	2:33		
* Apr 13, 2019	NEBRASKA-1	L	2-4	9	17-14-0	1-9-0	Mock (L 2-2)	-	3:01		
* Apr 13, 2019	NEBRASKA-2	L	1-3	9	17-15-0	1-10-0	Virbitsky (L 2-5)	1351	2:55		
*Apr 19, 2019	at Illinois	L	1-2	(10)	17-16-0	1-11-0	Mellott (L 4-3)	516	3:10		
* Apr 20, 2019	at Illinois	L	6-7	9	17-17-0	1-12-0	Larkin (L 2-2)	1279	3:02		
* Apr 21, 2019	at Illinois	L	3-4	9	17-18-0	1-13-0	Virbitsky (L 2-6)	1113	2:33		

<sup>\* =</sup> Conference game

<sup>()</sup> extra inning game

#### **LINE SCORES**

Feb 15, 2019 at Cary, N.C.

Monmouth... 000 000 000 - 0 3 2 (0-1)

Penn State. 000 000 001 - 1 4 2 (1-0)

WP-Mellott, Mason (1-0) LP-Lillie, Ryan (0-1)

T-2:21 A-211

Feb 16, 2019 at Cary, N.C.

Monmouth... 000 000 000 - 0 2 1 (0-2)

Penn State. 520 000 00X - 7 8 1 (2-0)

WP-Dees, Bailey (1-0) Save-Shingledecker,

Tyl(1) LP-Kelly, James (0-1) T-2:43 A-192

Feb 17, 2019 at Cary, N.C.

Monmouth... 000 100 111 - 4 3 1 (0-3)

Penn State. 102 111 00X - 6 11 1 (3-0)

WP-Mock, Eric (1-0) Save-Mellott, Mason(1)

LP-Steckline, Ryan (0-1) T-3:03 A-178

HR PSU - Robison, Curtis (1)

Feb 24, 2019 at Cary, N.C.
Fairfield... 000 001 110 01 - 4 8 1 (0-1)
Penn State. 000 000 201 02 - 5 8 3 (4-0)
WP-Larkin, Conor (1-0) LP-Halpin, Ian (0-1)
T-3:23 A-0
HR PSU - Homer, Gavin (1)

Feb 24, 2019 at Cary, N.C.
Fairfield... 100 100 300 - 5 7 0 (0-2)
Penn State. 000 033 00X - 6 8 2 (5-0)
WP-Dees, Bailey (2-0) Save-Bartels, Cole(1)
LP-McLoughlin, Trey (0-1) T-2:50 A-240
HR FFD - Zeng, Tim (1), Brancato, Giacomo

Feb 25, 2019 at Cary, N.C.
Fairfield... 000 100 001 - 2 4 3 (0-3)
Penn State. 300 000 01X - 4 4 0 (6-0)
WP-Mock, Eric (2-0) Save-Virbitsky, Kyle(1)
LP-Sansone, Michael (0-1) T-2:15 A-125
HR PSU - Bowersox, Jordan (1)

Mar 01, 2019 at Bradenton, Fla.

Duke..... 104 000 900 - 14 8 3 (8-1)

Penn State. 000 000 000 - 0 0 4 (6-1)

WP-Graeme Stinson (2-0) Save-Jack Carey(1)

LP-Biasi, Dante (0-1) T-3:25 A-287

HR DU - Kennie Taylor (1)

Mar 02, 2019 at Bradenton, Fla.

Duke...... 002 230 000 - 7 11 0 (8-2)

Penn State. 301 002 20X - 8 11 1 (7-1)

WP-Mellott, Mason (2-0) LP-Hunter Davis (0-1) T-2:49 A-289

HR DU - Kyle Gallagher (2), Ethan Murray (1)

HR PSU - Kremer, Kris 3 (3)

Mar 03, 2019 at Bradenton, Fla.

Mar 03, 2019 at Bradenton, Fla.

Duke...... 000 000 540 - 9 12 1 (9-2)

Penn State. 100 001 000 - 2 7 2 (7-2)

WP-Ben Gross (2-0) LP-Shingledecker, Tyl

(0-1) T-3:57 A-269

HR DU - Kennie Taylor 2 (3)

HR PSU - Homer, Gavin (2)

Mar 15, 2019 at University Park, Pa.

UM Lowell...010 000 000 - 1 4 0 (2-14)
Penn State. 000 100 11X - 3 4 0 (11-3)
WP-Biasi, Dante (2-1) Save-Mellott,
Mason(3) LP-METELSKI, CONNOR (0-4) T-2:19
A-751
HR PSU - Sloniger, Ryan (1)

Mar 16, 2019 at University Park, Pa.

UM Lowell.. 000 020 103 - 6 7 1 (2-15)
Penn State. 002 013 001 - 7 13 4 (12-3)
WP-Virbitsky, Kyle (1-0) LP-BECKER, JOSHUA (1-1) T-3:23 A-451
HR PSU - Williams, Justin (1)

Mar 17, 2019 at University Park, Pa.

UM Lowell.. 100 000 010 0 - 2 9 2 (2-16)

Penn State. 000 001 100 1 - 3 4 0 (13-3)

WP-Mellott, Mason (4-0) LP-POMEROY, KENDALL

(0-1) T-3:18 A-318

Mar 08, 2019 at Orlando, Fla.
Penn State. 004 000 001 - 5 13 1 (8-2)
UCF...... 002 000 000 - 2 3 0 (9-4)
WP-Biasi, Dante (1-1) Save-Mellott,
Mason(2) LP-Williams, Chris (1-1) T-3:00
A-1123

Mar 10, 2019 at Orlando, Fla.

Penn State. 000 011 702 - 11 13 1 (9-3)

UCF.......010 101 002 - 5 9 2 (10-5)

WP-Mellott, Mason (3-0) LP-Westberg,

Garrett (2-1) T-3:59 A-1317

HR PSU - Homer, Gavin (3), Bowersox, Jordan (2), Nadeau, Mason (1)

Mar 12, 2019 at Pittsburgh, Pa.
Penn State. 020 021 002 - 7 10 0 (10-3)
Pittsburgh. 011 001 000 - 3 10 4 (6-8)
WP-Shingledecker, Tyl (1-1) Save-Virbitsky,
Kyle(2) LP-Chris Gomez (0-1) T-3:3 A-253
A-253

Mar 23, 2019 at University Park, Pa.
Minnesota.. 000 400 100 - 5 5 2 (6-13)
Penn State. 010 000 000 - 1 5 4 (13-4)
WP-Meyer, Max (2-1) Save-Lackney, Nick(2)
LP-Biasi, Dante (2-2) T-2:43 A-468

Mar 24, 2019 at University Park, Pa. Minnesota.. 022 000 102 - 7 12 2 (7-13) Penn State. 300 020 000 - 5 7 4 (13-5) WP-Stevenson, Jake (1-1) Save-Schulze, Brett(2) LP-Mellott, Mason (4-1) T-3:05 A-0 A-0 HR MINN - Bertrand, Easton (3)

Mar 24, 2019 at University Park, Pa.
Minnesota.. 101 500 100 - 8 11 0 (8-13)
Penn State. 000 102 003 - 6 6 0 (13-6)
WP-Culliver, Joshua (2-1) Save-Schulze,
Brett(3) LP-Mock, Eric (2-1) T-2:36 A-545
HR MINN - Wassel, Jack (1), Hmielewski, Drew (1)
HR PSU - Sloniger, Ryan (2)

Mar 26, 2019 at University Park, Pa.
Binghamton. 001 000 020 - 3 9 2 (8-10)
Penn State. 000 020 12X - 5 10 0 (14-6)
WP-Freilich, Jared (1-0) LP-Bryggman, Ryan
(0-2) T-2:57 A-260

Mar 29, 2019 at West Lafayette, Ind.
Penn State. 000 000 000 - 0 4 2 (14-7)
Purdue.... 000 100 00X - 1 8 0 (9-16)
WP-SMITH, Patrick J. (3-1) Save-HOFSTRA,
Bo(3) LP-Biasi, Dante (2-3) T-2:43 A-961

Mar 31, 2019 at West Lafayette, Ind.

Penn State. 000 001 000 0 - 1 10 1 (14-8)

Purdue.... 000 001 000 1 - 2 5 0 (10-16)

WP-HOFSTRA, Bo (2-1) LP-Virbitsky, Kyle (11) T-3:31 A-949

Apr 02, 2019 at University Park, Pa. Bucknell... 000 110 001 - 3 4 4 (8-21) Penn State. 211 410 00X - 9 9 4 (15-8) WP-Larkin, Conor (2-0) LP-Sadd, Nicholas (1-1) T-3:20 A-290

Apr 03, 2019 at University Park, Pa.
St. Bona... 402 301 404 - 18 21 1 (6-13)
Penn State. 050 010 000 - 6 11 4 (15-9)
WP-O'BRIEN, Murphy (2-1) LP-Virbitsky, Kyle (1-2) T-3:27 A-333

Apr 05, 2019 at Bloomington, Ind.
Penn State. 001 000 101 - 3 8 0 (16-9)
Indiana... 000 000 000 - 0 2 0 (17-12)
WP-Biasi, Dante (3-3) Save-Mellott,
Mason(4) LP-Milto, Pauly (4-3) T-2:30
A-1784 HR PSU - Hughes, Conlin (1)

Apr 06, 2019 at Bloomington, Ind.
Penn State. 000 030 000 - 3 7 0 (16-10)
Indiana... 003 000 02X - 5 11 1 (18-12)
WP-Sommer, Tommy (2-1) Save-Lloyd, Matt(3)
LP-Virbitsky, Kyle (1-3) T-2:34 A-0
HR IND - Lloyd, Matt (10)

Apr 06, 2019 at Bloomington Ind.
Penn State. 101 000 000 - 2 6 0 (16-11)
Indiana... 000 030 00X - 3 4 1 (19-12)
WP-Saalfrank, Andrew (3-1) Save-Lloyd,
Matt(4) LP-Larkin, Conor (2-1) T-2:39
A-2969 HR PSU - Homer, Gavin (4)

Apr 09, 2019 at University Park, Pa. Y'stown St. 03 0 215 220 - 15 17 0 (7-25) Penn State. 0(10)1 000 203 - 16 13 4 (17-11) WP-Virbitsky, Kyle (2-3) LP-DeSHIELDS, Kip (2-2) T-3:47 A-423 HR PSU - Williams, Justin (2)

Apr 10, 2019 at University Park, Pa.
Pittsburgh. 000 002 131 - 7 10 2 (9-22)
Penn State. 020 000 000 - 2 7 3 (17-12)
WP-Brady Devereux (2-0) Save-Chase Smith(3)
LP-Virbitsky, Kyle (2-4) T-3;26 A-449
HR PSU - Kremer, Kris (4)

Apr 12, 2019 at University Park, Pa.
Nebraska... 000 003 000 - 3 4 1 (18-10)
Penn State. 200 000 000 - 2 7 0 (17-13)
WP-Waldron, Matt (5-0) Save-Gomes, Colby(5)
LP-Mellott, Mason (4-2) T-2:33 A-334
HR NEB - Watson, Keegan (3)

Apr 13, 2019 at University Park, Pa.
Nebraska... 002 001 100 - 4 6 1 (19-10)
Penn State. 100 010 000 - 2 10 4 (17-14)
WP-Eddins, Reece (3-2) Save-Gomes, Colby(6)
LP-Mock, Eric (2-2) T-3:01 A-0

Apr 13, 2019 at University Park, Pa. Nebraska... 000 100 020 - 3 7 0 (20-10) Penn State. 001 000 000 - 1 2 0 (17-15) WP-Waldron, Mike (2-0) Save-Schanaman, Shay(2) LP-Virbitsky, Kyle (2-5) T-2:55 A-1351 A-1351

**Apr 19, 2019 at Champaign, Ill.**Penn State. 001 000 000 0 - 1 4 2 (17-16) **Illinois... 000 000 100 1 - 2 9 0 (23-13)**WP-Leland, Sean (4-2) LP-Mellott, Mason (4-3) T-3:10 A-516

Apr 20, 2019 at Champaign, Ill.
Penn State. 030 210 000 - 6 6 0 (17-17)
Illinois... 500 011 00X - 7 11 0 (24-13)
WP-Harris, Josh (3-2) Save-Acton,
Garrett(12) LP-Larkin, Conor (2-2) T-3:02
A-1279 HR PSU - Ford, Ryan (1)

Apr 21, 2019 at Champaign, Ill.

Penn State. 100 000 011 - 3 8 0 (17-18)

Illinois... 001 300 00X - 4 6 1 (25-13)

WP-Watson, Cyrillo (4-1) Save-Acton,
Garrett(13) LP-Virbitsky, Kyle (2-6) T-2:

A-1113 A-1113 e

HR PSU - Sbranti, Shea (1)

HR ILL - Taylor, Zac (6)

## TEAM GAME HIGHS

Batting		
At bats:	42	at UCF (Mar 10, 2019)
Runs scored:	16	vs Youngstown State (Apr 09, 2019)
Hits:	13	(4 games )
RBIs:	14	vs Youngstown State (Apr 09, 2019)
Doubles:	6	at Pittsburgh (Mar 12, 2019)
Triples:	6 3 3 3	vs UMass Lowell (Mar 16, 2019)
Home runs:	5	vs Duke (Mar 02, 2019 at Bradenton, Fla.)
Total bases:	3 25	at UCF (Mar 10, 2019) vs UMass Lowell (Mar 16, 2019)
Walks:	10	vs UMass Lowell (Mar 17, 2019)
waiks.	10	vs Bucknell (Apr 02, 2019)
Strikeouts:	16	at Indiana (Apr 06, 2019)
Sac hits:		vs UMass Lowell (Mar 15, 2019)
Sac flies:	2	(4 games )
Stolen bases:	2 2 3 3 4	vs Fairfield (Feb 25, 2019 at Cary, N.C.)
	3	vs Duke (Mar 03, 2019 at Bradenton, Fla.)
	3	vs Bucknell (Apr 02, 2019)
Hit by pitch:	4	vs UMass Lowell (Mar 15, 2019)
Caught stealing:	2	(5 games )
Runners LOB:	13	at UCF (Mar 10, 2019)
	13	at Pittsburgh (Mar 12, 2019)
Hitches DD.	13	vs UMass Lowell (Mar 17, 2019)
Hit into DP:	3	vs Duke (Mar 03, 2019 at Bradenton, Fla.)
Fielding		5 : C     (5   04 0000   0
Putouts:	33	vs Fairfield (Feb 24, 2019 at Cary, N.C.)
Assists:	16 4	vs UMass Lowell (Mar 17, 2019)
Errors: Passed balls:	1	(8 games ) (9 games )
DPs turned:	3	vs Binghamton (Mar 26, 2019)
Pitching	J	vs bilighanton (nai 20, 2015)
Innings pitched:	11.0	vs Fairfield (Feb 24, 2019 at Cary, N.C.)
Runs allowed:	18	vs St. Bonaventure (Apr 03, 2019)
Earned runs:	15	vs St. Bonaventure (Apr 03, 2019)
Walks allowed:	11	vs Duke (Mar 01, 2019 at Bradenton, Fla.)
Strikeouts:	17	vs Minnesota (Mar 23, 2019)
Hits allowed:	21	vs St. Bonaventure (Apr 03, 2019)
Doubles allowed:	5	vs Duke (Mar 02, 2019 at Bradenton, Fla.)
	5	vs St. Bonaventure (Apr 03, 2019)
Triples allowed:	3	vs Youngstown State (Apr 09, 2019)
Homers allowed:	5 5 3 2 4	(5 games )
Wild pitches:	4	vs Monmouth (Feb 17, 2019 at Cary, NC)
1001 0	4	at Purdue (Mar 31, 2019)
Hit hatters:	5	vs Pittsburgh (Apr 10, 2019).

# INDIVIDUAL GAME HIGHS

TMDI	A TT	OUR GUMP HIGHS
Batting		
At bats:	6	(5 games )
Runs scored: Hits:	3 4	(6 games ) Kremer. Kris vs Duke (Mar 02, 2019 at Bradenton, Fla.)
IIII.S.	4	Kremer, Kris at UCF (Mar 10, 2019)
RBIs:	6	Kremer, Kris vs Duke (Mar 02, 2019 at Bradenton, Fla.)
Doubles:	2	Homer, Gavin at UCF (Mar 09, 2019)
T: 1	2	Padilla, Jacob vs UMass Lowell (Mar 16, 2019)
Triples: Home runs:	1 3	(10 games ) Kremer, Kris vs Duke (Mar 02, 2019 at Bradenton, Fla.)
Total bases:	13	Kremer, Kris vs Duke (Mar 02, 2019 at Bradenton, Fla.) Kremer, Kris vs Duke (Mar 02, 2019 at Bradenton, Fla.)
Walks:	3	(5 games )
Strikeouts:	4	(4 games )
Sac hits:	1	(6 games )
Sac flies:	1	(16 games )
Stolen bases: Hit by pitch:	1 2	(34 games ) Homer, Gavin at UCF (Mar 08, 2019)
Caught stealing:	1	(16 games )
Runners LOB:	7	Kremer, Kris vs UMass Lowell (Mar 16, 2019)
Fielding		, , ,
Putouts:	16	Sloniger, Ryan vs Minnesota (Mar 23, 2019)
Assists:	5	Biasi, Dante at Purdue (Mar 29, 2019)
Errors: Passed balls:	2	(8 games )
	- 1	(8 games )
Pitching Innings pitched:	8.2	Mock, Eric vs Fairfield (Feb 25, 2019 at Cary, N.C.)
Runs allowed:	6	Dees, Bailey vs Duke (Mar 02, 2019 at Bradenton, Fla.)
	6	Shingledecker, Tyl vs Youngstown State (Apr 09, 2019)
	6	Mock, Eric at Illinois (Apr 20, 2019)
Earned runs:	6	Dees, Bailey vs Duke (Mar 02, 2019 at Bradenton, Fla.)
Walks allowed:	6 6	Mock, Eric at Illinois (Apr 20, 2019) Biasi, Dante vs Nebraska (Apr 12, 2019)
Strikeouts:	13	Biasi, Dante vs UMass Lowell (Mar 15, 2019)
Hits allowed:	8	Mock, Eric vs Minnesota (Mar 24, 2019)
	8	Mellott, Mason vs Youngstown State (Apr 09, 2019)
	8	Mock, Eric at Illinois (Apr 20, 2019)
Doubles allowed:	3	Mellott, Mason vs Duke (Mar 02, 2019 at Bradenton, Fla.)
Triples allowed:	5	Virbitsky, Kyle at Indiana (Apr 06, 2019) Mock, Eric vs Fairfield (Feb 25, 2019 at Cary, N.C.)
Imples allowed.	2	Freilich, Jared vs St. Bonaventure (Apr 03, 2019)
Homers allowed:	2	Dees, Bailey vs Duke (Mar 02, 2019 at Bradenton, Fla.)
	8 3 2 2 2 2 2 3 3	Mock, Eric vs Minnesota (Mar 24, 2019)
Wild pitches:	3	Mock, Eric vs Monmouth (Feb 17, 2019 at Cary, NC)
Hit batters:	5	Gambino, Ralph vs Pittsburgh (Apr 10, 2019) (5 games )
THE DULLETS.	Z	(5 garres )

# **OPPONENT TEAM GAME HIGHS**

Batting		
At bats:	47	vs St. Bonaventure (Apr 03, 2019)
Runs scored:	18	vs St. Bonaventure (Apr 03, 2019)
Hits:	21	vs St. Bonaventure (Apr 03, 2019)
RBIs:	14	vs St. Bonaventure (Apr 03, 2019)
Doubles:	5	vs Duke (Mar 02, 2019 at Bradenton, Fla.) vs St. Bonaventure (Apr 03, 2019)
Triples:	5 5 3	vs Youngstown State (Apr 09, 2019)
Home runs:	2	(5 games )
Total bases:	30	vs St. Bonaventure (Apr 03, 2019)
Walks:	11	vs Duke (Mar 01, 2019 at Bradenton, Fla.)
Strikeouts:	17	vs Minnesota (Mar 23, 2019)
Sac hits:	3	at Purdue (Mar 29, 2019)
Sac flies: Stolen bases:	4 3 3 3 5 2	vs Duke (Mar 01, 2019 at Bradenton, Fla.) vs Bucknell (Apr 02, 2019)
Stolen bases.	3	vs Youngstown State (Apr 09, 2019)
	3	at Illinois (Apr 21, 2019)
Hit by pitch:	5	vs Pittsburgh (Apr 10, 2019)
Caught stealing:		vs Fairfield (Feb 24, 2019 at Cary, N.C.)
Runners LOB:	17	vs Pittsburgh (Apr 10, 2019)
Hit into DP:	3	vs Binghamton (Mar 26, 2019)
Fielding	70	5 : 6   1 / 5   04 0000   0
Putouts: Assists:	32 13	vs Fairfield (Feb 24, 2019 at Cary, N.C.) vs Fairfield (Feb 24, 2019 at Cary, N.C.)
Assists. Frrors:	4	at Pittsburgh (Mar 12, 2019)
LITUIS.	4	vs Bucknell (Apr 02, 2019)
Passed balls:	2	at Indiana (Apr 06, 2019)
DPs turned:	3	vs Duke (Mar 03, 2019 at Bradenton, Fla.)
Pitching		
Innings pitched:	10.2	vs Fairfield (Feb 24, 2019 at Cary, N.C.)
Runs allowed:	16	vs Youngstown State (Apr 09, 2019)
Earned runs: Walks allowed:	16 10	vs Youngstown State (Apr 09, 2019)
walks allowed.	10	vs UMass Lowell (Mar 17, 2019) vs Bucknell (Apr 02, 2019)
Strikeouts:	16	at Indiana (Apr 06, 2019)
Hits allowed:	13	(4 games )
Doubles allowed:	6	at Pittsburgh (Mar 12, 2019)
Triples allowed:	3	vs UMass Lowell (Mar 16, 2019)
Homers allowed:	3	vs Duke (Mar 02, 2019 at Bradenton, Fla.)
Wild pitches:	5	at UCF (Mar 10, 2019) vs Bucknell (Apr 02, 2019)
wiiu pitties.	3 3 3 3 4	at Indiana (Apr 02, 2019)
Hit batters:	4	vs UMass Lowell (Mar 15, 2019)

# **OPPONENT INDIV. GAME HIGHS**

OFFUNI	-17	IT INDIA' RYME UIRUS
Batting		
At bats:	6	(8 games )
Runs scored:	6	Henshaw vs St. Bonaventure (Apr 03, 2019)
Hits:	5	Higgins vs St. Bonaventure (Apr 03, 2019)
	5	SWARMER, D. vs Youngstown State (Apr 09, 2019)
RBIs:	6	Taylor, K. vs Duke (Mar O3, 2019 at Bradenton, Fla.)
Sandalaa.	6	Higgins vs St. Bonaventure (Apr 03, 2019)
Doubles:	1	(52 games )
Triples:	2	Gethings vs Fairfield (Feb 25, 2019 at Cary, N.C.)
Home runs:		DICKERSON, D vs Youngstown State (Apr 09, 2019) Taylor, K, vs Duke (Mar 03, 2019 at Bradenton, Fla.)
Total bases:	Δ	Alejo, R. at UCF (Mar 09, 2019)
Walks:	3	Alejo, R. at OCF (Mai 09, 2019) (4 games )
Strikeouts:	2 9 3 5 2	FARRAR, Z. vs Youngstown State (Apr 09, 2019)
Sac hits:	2	NASONTI, L. vs Youngstown State (Apr 09, 2019)
Sac flies:	1	(14 games )
Stolen bases:		GLENN, B. vs Youngstown State (Apr 09, 2019)
lit by pitch:	2	Marren vs Bucknell (Apr 02, 2019)
, ,	3 2 2 2	Ashley at Indiana (Apr 06, 2019)
	2	O'Farrell vs Pittsburgh (Apr 10, 2019)
Caught stealing:	1	(10 games )
Runners LOB:	6	Yalowitz at Illinois (Apr 20, 2019)
Fieldina		
Putouts:	16	Cross at Indiana (Apr 06, 2019)
Assists:	6	Gethings vs Fairfield (Feb 24, 2019 at Cary, N.C.)
	6	Walker at Indiana (Apr 06, 2019)
Errors:	2	(6 games )
assed balls:	2	Cross at Indiana (Apr 06, 2019)
Pitching		
Innings pitched:	7.0	
Runs allowed:	8	SNYDER, J. vs Youngstown State (Apr 09, 2019)
Earned runs:	8	SNYDER, J. vs Youngstown State (Apr 09, 2019)
Walks allowed:	7	Fusco vs UMass Lowell (Mar 17, 2019)
Strikeouts:	13	Saalfrank at Indiana (Apr 06, 2019)
Hits allowed:	10	Williams, C. at UCF (Mar 08, 2019)
	10	Rand vs UMass Lowell (Mar 16, 2019)
Doubles allowed:	4	Schuermann G at UCF (Mar 09, 2019)
riples allowed:	2	Rand vs UMass Lowell (Mar 16, 2019)
Homers allowed: Wild pitches:	3	(19 games ) Saalfrank at Indiana (Apr 06, 2019)
wiid pitches: Hit batters:	5 4	Metelski vs UMass Lowell (Mar 15, 2019)
i iit nattel 5.	4	rieteiski vs Oridss Lowell (Mdl 13, 2019)

# LAST TIME

	LAST TIME
INDIVIDUAL	Kris Kramar (A) at LICE May 10, 2010
5 Hits in a Game	Kris Kremer (4); at UCF, Mar. 10, 2019 J.C. Coban (5); at Houston Baptist, Mar. 8, 2013
	lovak (7), James Coates (7), Greg Guers (7); Illinois, Apr. 25, 2015
5 Runs in a Game	Tommy Gibson (4); Xavier, May 11, 2018 Ben Heath (5); Michigan State, May 1, 2010 Derek Bochna (6); vs. Chicago State, Mar. 9, 1993
	Jacob Padilla (2); UMass Lowell, Mar. 16, 2019 Cory Wine (3); Bucknell, Apr. 25, 2006
	Lance Thompson (2); Illinois, May 1, 2005
3 Home Runs in a Game Back-to-Back Home Runs Lead Off Home Run Walk Off Home RunGavin I Grand Slam Inside the Park Home Run	Kris Kremer (3); vs. No. 21 Duke, Mar. 2, 2015 Kris Kremer (3); vs. No. 21 Duke, Mar. 2, 2015 Gavin Homer & Jordan Bowersox; at UCF, Mar. 10, 2015 Gavin Homer; vs. No. 21 Duke, Mar. 2, 2015 Homer (2 outs, Bot 11, None on, Tied); Fairfield, Feb. 24, 2019 (G1 Gavin Homer; at UCF, Mar. 10, 2015 Kris Kremer; Pitt, Apr. 10, 2015
7 RBIs in a Game	Kris Kremer (6); vs. No. 21 Duke, Mar. 2, 2015
10+ Bases in a Game	Kris Kremer (13); vs. No. 21 Duke, Mar. 2, 2019
4 Strikeouts in a Game5 Strikeouts in a Game	Derek Orndorff (4); Cornell, Mar. 29, 2018
4 Stolen Bases in a Game	
Complete Game Win	Dante Biasi (7.0 IP); Xavier, May 11, 2018 Dante Biasi (7.0 IP); Xavier, May 11, 2018 Greg Welsh (9.0 IP); Michigan State, May 17, 2013 Justin Hagenman (8.0 IP); at Indiana, May 13, 2017 Dante Biasi (7.0 IP); Xavier, May 11, 2018 Stephen Hill (9.0 IP); Iowa, Apr. 21, 2012 Bailey Dees & Tyler Shingledecker; vs. Monmouth, Feb, 16, 2019
10+ Strikeouts in a Game12+ Strikeouts in a Game	Dante Biasi (12); Minnesota, Mar. 23, 2019 Dante Biasi (12); Minnesota, Mar. 23, 2019
Designated Hitter Came into the Field	
Scored 30+ Runs	20; at Lafayette, Apr. 6, 2016 33; Army, May 5, 1966 10; Youngstown State; Apr. 9, 2019
6+ Doubles2+ Triples	6; at Pittsburgh, Mar. 12, 201 
	8; NYIT, Mar. 19, 201-
Shut Out - At home	at Indiana, Apr. 5, 201 Maryland, (G1) Apr. 30, 201 at Indiana, Apr. 5, 201
Was Shut Out - At home	at Purdue, Mar. 29, 201. Ohio State, Apr. 13, 201. at Purdue, Mar. 29, 201.
Swept a Conference Series Were Swept in a Conference Series	at Northwestern, Apr. 15-17, 2010
Swept a Non-Conference Series	
Walked 10+	
Walk Off WinWalk Off Loss	
Turned a Triple Play	Michigan State, May 6, 201 Michigan State, May 6, 201
Won Both Games in a Doubleheader	vs. Fairfield, Feb. 24, 201 Nebraska, Apr. 13, 201
	vs. NYIT, Mar. 11, 201
	UMass Lowell, Mar. 17, 2019 (10 at Purdue, Mar. 31, 2019 (10
Game Shortened Due to Weather Game Shortened Due to Weather - At h Game Shortened Due to Weather - Awa	8 (Thunderstorm), W, 7-4; at Villanova, May. 15, 2015 ome

## STARTING LINEUPS

BY POSITION (Team V	/-L record	when starter)
PITCHER:		
38 Biasi, Dante		
44 Dees, Bailey	9	(5-4)
12 Mock, Eric		
25 Larkin, Conor		
3 Bartels, Cole	3	(2-1)
36 Shingledecker, Ty	1	(1-0)
36 Shingledecker, Ty42 Virbitsky, Kyle	1	(0-1)
CATCHER:		
11 Sloniger, Ryan	18	(7-11)
39 Padilla, Jacob	15	(8-7)
27 Sbranti, Shea	2	(2-0)
FIRST BASE:		
9 Hendershot, Parke	31	(13-18)
11 Sloniger, Ryan	3	(3-0)
27 Sbranti, Shea	1	(1-0)
SECOND BASE:		
40 Homer, Gavin	18	(13-5)
23 Kremer, Kris	15	(4-11)
4 Klemann, Connor	2	(0-2)
THIRD BASE:		
33 Williams, Justin	18	(7-11)
4 Klemann, Connor	17	(10-7)
SHORTSTOP:		
2 Hughes, Conlin	33	(17-16)
7 Payton Isaiah	1	(0-1)
23 Kremer, Kris	1	(0-1)
LEFT FIELD:		
23 Kremer, Kris	17	(11-6)
40 Homer, Gavin	11	(3-8)
20 Nadeau, Mason		
14 Hippenhammer, Mac	1	(0-1)
34 Ford, Ryan	1	(1-0)
CENTER FIFI D:		
13 Bowersox, Jordan	35	(17-18)
RIGHT FIFI D:		,
14 Hippenhammer, Mac	19	(5-14)
17 Robison, Curtis		
34 Ford, Ryan		
23 Kremer, Kris	2	(2-0)
20 Nadeau, Mason	1	(0-1)
DESIGNATED HITTER:		
34 Ford, Ryan	9	(4-5)
11 Sloniger, Ryan	7	(3-4)
27 Sbranti, Shea		
9 Hendershot, Parke	4	(4-0)
40 Homer, Gavin	4	(0-4)
1/1 Hinnenhammer Mac	2	(2-0)
39 Padilla. Jacob	2	(0-2)
4 Klemann, Connor	1	(1-0)
20 Nadeau, Mason	1	(0-1)
20		(0 1)

HIMLOIO	
	W-L record when starte
LEADOFF:	
	19(10-9)
	8(6-2)
20 Nadeau, Mason	3(0-3)
	3(1-2)
	1(0-1) 1(0-1)
2ND SPOT:	(U-1)
	25(10-15)
27 Shranti Shoa	5(5-0)
11 Sloniger Ryan	3(2-1)
4 Klemann Connor	1 (0-1)
34 Ford. Rvan	1(0-1)
3RD SPOT:	
9 Hendershot, Parke	16(7-9)
23 Kremer Kris	7 (3-4)
4 Klemann, Connor	6(6-0)
11 Sloniger, Ryan	2(0-2)
13 Bowersox, Jordan	2(1-1)
34 Ford, Ryan	1(Ò-1)
40 Homer, Gavin	1(0-1)
CLEANUP:	
	17(9-8)
	6(2-4)
23 Kremer, Kris	5(4-1)
4 KIEFTIANN, CONNOR	
70 Dadilla Jacob	Z(U-Z)
39 PdUIIId, JdCOD	1(0-1)
5TH SPOT:	(U-1)
	10(5-5)
27 Kromor Kris	7(2-5)
	6
10 Homer Gavin	A (0-A)
39 Padilla, Jacob	3(1-2)
9 Hendershot, Parke	2(1-1)
20 Nadeau Mason	1(1-0)
27 Sbranti. Shea	1(0-1)
34 Ford. Rvan	1(1-0)
6TH SPOT:	
23 Kremer, Kris	7(2-5)
	7(4-3)
11 Sloniger, Ryan	5(4-1)
4 Klemann, Connor	5(2-3)
	3(1-2)
34 Ford, Ryan	2(1-1)
17 Robison, Curtis	2(2-0)
40 Homer, Gavin	2(0-2)
20 Nadeau, Mason	1(1-0)
	1(0-1)
7TH SPOT:	
14 Hippenhammer, Mac	9(2-7)
Z Hugnes, Conlin	8(8-0) 5(1-4)
	5(1-4) 4(3-1)
	3(1-2)
	2(0-2)
	2(0-2) 2(1-1)
	1(1-0)
	1(0-1)
8TH SPOT:	(0 1)
	9(2-7)
	6(3-3)
	4(4-0)
	3(2-1)
34 Ford, Ryan	3(2-1)
	3(2-1)
	2(1-1)
	2(0-2)
	2(1-1)
4 Klemann, Connor	1(0-1)
9TH SPOT:	
2 Hughes, Conlin	15(7-8)
14 Hippenhammer, Mac	10(3-7)
	5(5-0)
	2(0-2)
	2(2-0)
7 Payton, Isaiah	1(0-1)

# **TEAM GAME-BY-GAME**

# Batting (All games)

_ Date	Opponent	ab	r	h	rbi	2b	3b	hr	tb	bb	ibb	sb	CS	hbp	sac	sf	gdp	k	ро	а	е	lob	avg
Feb 15	vs Monmouth	29	1	4	1	0	0	0	4	2	0	1	0	2	0	0	0	7	27	9	2	7	.138
Feb 16	vs Monmouth	30	7	8	6	1	0	0	9	7	0	1	1	1	1	0	1	8	27	6	1	8	.203
Feb 17	vs Monmouth	33	6	11	6	2	0	1	16	4	0	1	2	1	0	1	0	8	27	4	1	9	.250
Feb 24	vs Fairfield	36	5	8	4	1	0	1	12	5	1	1	0	1	1	2	1	6	33	12	3	8	.242
Feb 24	vs Fairfield	29	6	8	6	1	1	0	11	3	1	2	0	3	0	1	2	11	27	9	2	6	.248
Feb 25	vs Fairfield	27	4	4	3	0	0	1	7	0	0	3	2	3	1	0	0	7	27	7	0	3	.234
Mar 01	vs Duke	30	0	0	0	0	0	0	0	2	0	0	0	0	0	0	0	11	27	3	4	5	.201
Mar 02	vs Duke	35	8	11	8	2	0	3	22	4	0	2	1	0	0	0	0	13	27	9	1	7	.217
Mar 03	vs Duke	32	2	7	2	1	1	1	13	5	0	3	0	2	0	0	3	13	27	5	2	10	.217
Mar 08	at UCF	39	5	13	5	2	0	0	15	3	0	1	0	2	0	0	0	12	27	6	1	12	.231
Mar 09	at UCF	33	3	7	2	4	0	0	11	3	0	2	0	1	0	0	1	13	24	9	3	7	.229
Mar 10	at UCF	42	11	13	9	0	0	3	22	6	0	1	0	3	0	0	0	9	27	12	1	13	.238
Mar 12	at Pittsburgh	38	7	10	7	6	0	0	16	8	0	1	2	0	0	1	0	10	27	12	0	13	.240
Mar 15	UMASS LOWELL	23	3	4	3	0	0	1	7	2	0	1	2	4	2	1	0	5	27	10	0	5	.237
Mar 16	UMASS LOWELL	39	7	13	5	3	3	1	25	3	0	2	0	0	0	0	0	10	27	7	4	9	.244
Mar 17	UMASS LOWELL	29	3	4	3	0	0	0	4	10	0	1	0	1	0	1	1	9	30	16	0	13	.239
*Mar 23	MINNESOTA	31	1	5	1	1	0	0	6	3	0	0	0	0	0	0	1	9	27	6	4	7	.234
*Mar 24	MINNESOTA	34	5	7	5	2	0	0	9	5	0	2	1	0	0	0	0	10	27	9	4	7	.233
*Mar 24	MINNESOTA	31	6	6	6	1	0	1	10	5	0	0	0	0	0	1	1	5	27	9	0	4	.231
Mar 26	BINGHAMTON	31	5	10	5	2	0	0	12	3	0	0	2	1	0	1	0	10	27	11	0	7	.235
*Mar 29	at Purdue	31	0	4	0	1	1	0	7	2	0	0	0	1	0	0	0	13	24	14	2	7	.230
*Mar 31	at Purdue	36	1	10	1	1	0	0	11	3	0	0	1	0	0	0	2	15	29	11	1	8	.233
Apr 02	BUCKNELL	28	9	9	7	1	0	0	10	10	0	3	1	2	1	2	2	4	27	9	4	12	.236
Apr 03	ST. BONAVENTURE	38	6	11	5	3	0	0	14	4	0	0	0	0	0	0	0	6	27	8	4	9	.239
*Apr 05	at Indiana	34	3	8	3	2	0	1	13	5	0	0	0	0	0	0	0	11	27	6	0	9	.238
*Apr 06	at Indiana	30	3	7	3	0	0	0	7	3	0	0	1	2	0	1	2	7	24	8	0	6	.238
*Apr 06	at Indiana	33	2	6	1	1	1	1	12	2	0	1	0	0	0	0	1	16	24	3	0	6	.236
Apr 09	YOUNGSTOWN STATE	37	16	13	14	3	1	1	21	9	1	2	0	3	0	2	0	9	27	10	4	9	.241
Apr 10	PITTSBURGH	36	2	7	2	1	0	1	11	3	0	1	0	0	0	0	0	14	27	7	3	10	.239
*Apr 12	NEBRASKA	33	2	7	2	0	0	0	7	1	0	1	0	0	0	0	1	4	27	5	0	5	.238
*Apr 13	NEBRASKA	36	2	10	2	0	1	0	12	1	0	0	0	0	0	0	1	7	27	6	4	8	.239
*Apr 13	NEBRASKA	28	1	2	1	0	0	0	2	4	0	0	0	0	0	0	1	8	27	5	0	4	.235
*Apr 19	at Illinois	33	1	4	1	1	1	0	7	4	0	0	0	1	0	0	1	15	29	10	2	7	.232
*Apr 20	at Illinois	31	6	6	6	2	0	1	11	3	0	0	0	0	0	2	0	5	24	4	0	3	.230
*Apr 21	at Illinois	35	3	8	2	2	0	1	13	1	0	1	0	1	0	0	1	9	24	10	0	7	.230
Totals		1150	152	265	137	47	10	19	389	138	3	34	16	35	6	16	23	329	940	287	57	270	.230

# **TEAM GAME-BY-GAME**

Pitching (All games)

Date	Opponent	ip	h	r	er	bb	SO	2b	3b	hr	wp	bk	hbp	dp	ibb	score	W-	SV	era
Feb 15	vs Monmouth	9.0	3	0	0	2	5	0	0	0	0	0	1	0	0	1-0	1-0	0	0.00
Feb 16	vs Monmouth	9.0	2	0	0	3	9	0	1	0	0	0	0	0	0	7-0	2-0	1	0.00
Feb 17	vs Monmouth	9.0	3	4	3	4	13	1	0	0	4	0	2	0	0	6-4	3-0	2	1.00
Feb 24	vs Fairfield	11.0	8	4	3	3	12	3	0	0	1	0	1	1	0	5-4	4-0	2	1.42
Feb 24	vs Fairfield	9.0	7	5	4	4	13	0	0	2	0	0	1	0	0	6-5	5-0	3	1.91
Feb 25	vs Fairfield	9.0	4	2	2	2	6	0	2	0	1	0	0	0	0	4-2	6-0	4	1.93
Mar 01	vs Duke	9.0	8	14	10	11	12	2	1	1	1	1	3	0	0	0-14	6-1	4	3.05
Mar 02	vs Duke	9.0	11	7	7	1	9	5	0	2	0	0	1	2	0	8-7	7-1	4	3.53
Mar 03	vs Duke	9.0	12	9	9	5	11	2	1	2	1	0	2	0	0	2-9	7-2	4	4.12
Mar 08	at UCF	9.0	3	2	1	4	10	0	0	0	0	0	1	0	0	5-2	8-2	5	3.82
Mar 09	at UCF	8.0	8	5	5	4	10	1	1	2	1	0	2	1	0	3-5	8-3	5	3.96
Mar 10	at UCF	9.0	9	5	4	2	5	1	0	0	0	0	3	0	0	11-5	9-3	5	3.96
Mar 12	at Pittsburgh	9.0	10	3	3	2	10	1	0	0	0	0	1	1	0	7-3	10-3	6	3.89
Mar 15	UMASS LOWELL	9.0	4	1	1	3	15	1	0	0	0	0	0	0	0	3-1	11-3	7	3.69
Mar 16	UMASS LOWELL	9.0	7	6	3	6	14	2	0	0	0	0	0	0	1	7-6	12-3	7	3.64
Mar 17	UMASS LOWELL	10.0	9	2	2	6	10	2	0	0	0	0	0	1	0	3-2	13-3	7	3.51
*Mar 23	MINNESOTA	9.0	5	5	1	2	17	2	0	0	0	0	1	0	0	1-5	13-4	7	3.37
*Mar 24	MINNESOTA	9.0	12	7	5	4	9	2	0	1	0	0	0	0	0	5-7	13-5	7	3.46
*Mar 24	MINNESOTA	9.0	11	8	8	5	8	2	0	2	0	0	0	1	0	6-8	13-6	7	3.69
Mar 26	BINGHAMTON	9.0	9	3	3	8	14	2	0	0	0	0	1	3	0	5-3	14-6	7	3.66
*Mar 29	at Purdue	8.0	8	1	1	3	7	1	0	0	0	0	1	2	1	0-1	14-7	7	3.55
*Mar 31	at Purdue	9.2	5	2	1	5	9	1	0	0	4	0	1	0	0	1-2	14-8	7	3.43
Apr 02	BUCKNELL	9.0	4	3	2	9	10	0	0	0	1	0	2	1	0	9-3	15-8	7	3.36
Apr 03	ST. BONAVENTURE	9.0	21	18	15	6	10	5	2	0	1	0	2	0	0	6-18	15-9	7	3.85
*Apr 05	at Indiana	9.0	2	0	0	1	12	1	0	0	0	0	2	0	0	3-0	16-9	8	3.69
*Apr 06	at Indiana	8.0	11	5	5	2	8	3	0	1	0	0	1	1	0	3-5	16-10	8	3.76
*Apr 06	at Indiana	8.0	4	3	3	2	10	1	0	0	1	0	3	0	0	2-3	16-11	8	3.75
Apr 09	YOUNGSTOWN STATE	9.0	17	15	11	4	13	1	3	0	0	0	1	0	0	16-15	17-11	8	4.01
Apr 10	PITTSBURGH	9.0	10	7	6	7	12	2	0	0	3	0	5	0	1	2-7	17-12	8	4.07
*Apr 12	NEBRASKA	9.0	4	3	3	6	9	0	0	1	1	1	0	0	0	2-3	17-13	8	4.04
*Apr 13	NEBRASKA	9.0	6	4	1	6	10	1	0	0	1	0	2	0	0	2-4	17-14	8	3.94
*Apr 13	NEBRASKA	9.0	7	3	2	5	12	1	0	0	0	0	0	0	0	1-3	17-15	8	3.88
*Apr 19	at Illinois	9.2	9	2	1	7	12	1	2	0	0	0	1	1	1	1-2	17-16	8	3.78
*Apr 20	at Illinois	8.0	11	7	7	6	10	3	2	0	0	0	1	0	0	6-7	17-17	8	3.89
*Apr 21	at Illinois	8.0	6	4	4	3	3	2	0	1	0	0	2	0	0	3-4	17-18	8	3.91
Totals		313.1	270	169	136	153	359	52	15	15	21	2	44	15	4	152-169	17-18	8	3.91

#### LAST 10 STATS

Record: 1-9 Home: 1-4 Away: 0-5 Big Ten: 0-8

Player	avg	gp-gs	ab	r	h	2b	3b	hr	rbi	tb	slg%	bb	hp	so	gdp	ob%	sf	sh	sb-att	ро	а	е	fld%
13 Bowersox, Jordan	.410	10-10	39	7	16	3	1	0	4	21	.538	5	0	7	0	.477	0	0	2-2	26	0	1	.963
33 Williams, Justin	.333	10-9	33	6	11	3	0	1	6	17	.515	1	1	9	0	.361	1	0	0-0	6	8	2	.875
40 Homer, Gavin	.258	9-9	31	4	8	0	0	1	4	11	.355	2	3	7	0	.361	0	0	0-0	10	0	1	.909
9 Hendershot, Parker	.205	10-10	39	1	8	0	1	0	5	10	.256	2	2	11	3	.279	0	0	0-0	62	2	0	1.000
2 Hughes, Conlin	.185	9-9	27	6	5	0	1	0	2	7	.259	5	1	8	1	.324	1	0	1-1	8	17	3	.893
23 Kremer, Kris	.158	10-10	38	2	6	0	0	1	1	9	.237	3	0	12	1	.220	0	0	2-2	14	20	0	1.000
14 Hippenhammer, Mac	.125	10-9	32	2	4	1	0	0	0	5	.156	1	0	13	0	.152	0	0	0-1	16	0	1	.941
11 Sloniger, Ryan	.111	8-8	27	1	3	1	0	0	2	4	.148	6	0	6	2	.265	1	0	0-0	62	3	0	1.000
27 Sbranti, Shea	.500	2-0	2	1	1	0	0	1	1	4	2.000	0	0	0	0	.500	0	0	0-0	0	0	0	.000
34 Ford, Ryan	.174	9-5	23	4	4	1	0	1	8	8	.348	1	0	6	1	.192	2	0	0-0	0	0	0	.000
20 Nadeau, Mason	.118	6-4	17	2	2	0	0	0	1	2	.118	3	0	6	0	.250	0	0	1-1	14	0	1	.933
4 Klemann, Connor	.091	4-3	11	1	1	0	1	0	0	3	.273	0	0	4	0	.091	0	0	0-0	3	3	1	.857
39 Padilla, Jacob	.077	4-4	13	1	1	1	0	0	0	2	.154	2	0	5	0	.200	0	0	0-0	36	2	1	.974
22 Orndorff, Derek	.000	2-0	0	0	0	0	0	0	0	0	.000	0	0	0	0	.000	0	0	0-0	1	0	0	1.000
Totals	.211	10	332	38	70	10	4	5	34	103	.310	31	7	94	8	.288	5	0	6-7	260	68	13	.962
Opponents	.254	10	335	53	85	15	7	3	48	123	.367	48	16	99	2	.369	5	6	11-12	272	86	7	.981

LOB - Team (65), Opp (98). DPs turned - Team (2), Opp (8). CI - Team (1), Padilla 1. IBB - Team (1), Sloniger 1, Opp (2).

# (Last 10 Sorted by Earned run avg)

Player	era	w-l	app g	s c	g	sho	sv	ip	h	r	er	bb	so	2b	3b	hr	b/avg	wp	hp	bk	sfa	sha
38 Biasi, Dante	1.74	0-0	2 2	2	0	0/0	0	10.1	6	2	2	9	13	1	1	1	.162	1	1	1	0	0
36 Shingledecker, Tyler	2.38	0-0	3	l	0	0/0	0	11.1	7	7	3	5	12	2	1	0	.171	1	2	0	1	0
44 Dees, Bailey	2.61	0-0	2 2	2	0	0/0	0	10.1	6	3	3	5	13	1	0	0	.162	0	2	0	0	0
18 Mellott, Mason	4.91	0-2	3 (	)	0	0/0	0	11.0	15	8	6	6	11	0	2	0	.333	0	0	0	1	2
12 Mock, Eric	5.40	0-1	3 3	3	0	0/0	0	16.2	19	12	10	10	21	3	1	1	.275	0	2	0	0	1
42 Virbitsky, Kyle	6.55	1-4	5	l	0	0/0	0	11.0	13	9	8	5	11	3	0	1	.310	0	3	0	2	0
25 Larkin, Conor	1.86	0-2	3	l	0	0/0	0	9.2	10	2	2	3	14	3	1	0	.263	1	3	0	0	2
28 Gagnon, Hutch	8.10	0-0	5 (	)	0	0/0	0	3.1	4	3	3	3	3	2	1	0	.308	0	1	0	0	1
6 Gambino, Ralph	9.00	0-0	1 (	)	0	0/0	0	1.0	0	1	1	1	0	0	0	0	.000	3	1	0	1	0
49 Freilich, Jared	22.50	0-0	2 (	)	0	0/0	0	2.0	5	6	5	1	1	0	0	0	.455	0	1	0	0	0
Totals	4.47	1-9	10 1	)	0	0/0	0	86.2	85	53	43	48	99	15	7	3	.254	6	16	1	5	6
Opponents	3.67	9-1	10 1	)	0	0/0	8	90.2	70	38	37	31	94	10	4	5	.211	8	7	1	5	0

PB - Team (2), Sloniger 1, Padilla 1, Opp (3). Pickoffs - Team (2), Shingledecke 1, Virbitsky 1. SBA/ATT - Padilla (7-7), Sloniger (4-5), Virbitsky (4-4), Mellott (3-3), Mock (1-2), Gagnon (2-2), Dees (1-1).

#### **BIG TEN STATS**

Record: 1-13 Home: 0-6 Away: 1-7 Big Ten: 1-13

Player	avg	gp-gs	ab	r	h	2b	3b	hr	rbi	tb	slg%	bb	hp	so	gdp	ob%	sf	sh	sb-att	ро	а	е	fld%
13 Bowersox, Jordan	.351	14-14	57	6	20	3	1	0	3	25	.439	4	0	10	0	.393	0	0	1-1	34	0	0	1.000
40 Homer, Gavin	.298	13-13	47	5	14	3	1	1	7	22	.468	3	2	7	0	.358	1	0	1-1	13	6	4	.826
14 Hippenhammer, Mac	.225	13-12	40	3	9	2	0	0	2	11	.275	3	0	12	1	.279	0	0	0-3	20	0	0	1.000
9 Hendershot, Parker	.220	14-14	50	2	11	0	0	0	3	11	.220	3	2	11	3	.291	0	0	0-0	96	4	0	1.000
11 Sloniger, Ryan	.167	12-12	42	3	7	1	0	1	2	11	.262	6	0	10	3	.271	0	0	0-0	103	9	1	.991
2 Hughes, Conlin	.163	14-14	43	4	7	0	1	1	4	12	.279	6	0	15	1	.260	1	0	1-1	14	22	1	.973
23 Kremer, Kris	.160	14-14	50	2	8	2	0	0	2	10	.200	7	0	16	2	.263	0	0	1-1	24	26	0	1.000
	•																						
33 Williams, Justin	.194	11-10	36	3	7	1	0	0	2	8	.222	2	0	13	0	.231	1	0	0-0	5	5	4	.714
34 Ford, Ryan	.107	12-6	28	3	3	1	0	1	5	7	.250	2	0	10	1	.161	1	0	0-0	2	0	1	.667
27 Sbranti, Shea	.100	4-2	10	1	1	0	0	1	1	4	.400	0	0	8	0	.100	0	0	0-0	0	0	0	.000
39 Padilla, Jacob	.059	5-5	17	0	1	1	0	0	1	2	.118	1	0	7	0	.111	0	0	0-0	33	2	1	.972
20 Nadeau, Mason	.056	7-5	18	2	1	0	0	0	2	1	.056	4	0	6	0	.227	0	0	1-1	12	0	0	1.000
4 Klemann, Connor	.056	7-5	18	2	1	0	1	0	0	3	.167	1	1	9	1	.150	0	0	0-0	6	8	1	.933
22 Orndorff, Derek	.000	3-0	0	0	0	0	0	0	0	0	.000	0	0	0	0	.000	0	0	0-0	2	0	0	1.000
Totals	.197	14	456	36	90	14	4	5	34	127	.279	42	5	134	12	.270	4	0	5-8	367	106	17	.965
Opponents	.225	14	449	54	101	21	4	6	50	148	.330	57	15	136	3	.328	7	10	11-15	384	125	9	.983

LOB - Team (88), Opp (118). DPs turned - Team (5), Opp (12). CI - Team (1), Sloniger 1, Opp (1). IBB - Team (0), Opp (2). Picked off - Kremer 1.

# (Big Ten games only Sorted by Earned run avg)

Player	era	w-l	арр	gs	cg	sho	sv	ip	h	r	er	bb	so	2b	3b	hr	b/avg	wp	hp	bk	sfa	sha
38 Biasi, Dante	0.94	1-2	5	5	0	0/1	0	28.2	18	7	3	13	40	4	1	1	.178	1	4	1	1	4
18 Mellott, Mason	1.74	0-3	6	0	0	0/1	1	20.2	16	6	4	7	18	1	1	1	.213	1	1	0	1	1
44 Dees, Bailey	3.60	0-0	3	3	0	0/0	0	15.0	13	7	6	7	17	2	0	0	.232	0	2	0	1	2
12 Mock, Eric	5.40	0-2	5	5	0	0/0	0	25.0	28	17	15	15	33	4	1	3	.275	2	3	0	0	1
36 Shingledecker, Tyler	0.00	0-0	4	0	0	0/0	0	7.2	2	2	0	5	5	1	0	0	.087	1	1	0	1	0
28 Gagnon, Hutch	0.00	0-0	4	0	0	0/0	0	3.2	1	0	0	2	3	1	0	0	.091	0	0	0	0	1
49 Freilich, Jared	0.00	0-0	1	0	0	0/0	0	1.0	0	0	0	0	0	0	0	0	.000	0	0	0	0	0
25 Larkin, Conor	3.38	0-2	3	0	0	0/0	0	8.0	7	3	3	2	11	3	1	0	.233	1	2	0	0	1
42 Virbitsky, Kyle	7.82	0-4	5	1	0	0/0	0	12.2	16	12	11	6	9	5	0	1	.333	1	2	0	3	0
Totals	3.09	1-13	14	14	0	1/1	1	122.1	101	54	42	57	136	21	4	6	.225	7	15	1	7	10
Opponents	2.32	13-1	14	14	0	1/1	11	128.0	90	36	33	42	134	14	4	5	.197	8	5	2	4	0

PB - Team (3), Sloniger 2, Padilla 1, Opp (4). Pickoffs - Team (2), Shingledecke 1, Virbitsky 1, Opp (1). SBA/ATT - Padilla (8-8), Sloniger (3-7), Virbitsky (4-4), Mellott (2-3), Mock (1-3), Dees (2-2), Gagnon (2-2), Biasi (0-1).

#### SEASON STATS

Record: 17-18 Home: 6-8 Away: 4-8 Neutral: 7-2 Big Ten: 1-13

Player	avg	gp-gs	ab	r	h	2b	3b	hr	rbi	tb	slg%	bb	hp	so	gdp	ob%	sf	sh	sb-att	ро	а	е	fld%
13 Bowersox, Jordan	.346	35-35	133	24	46	7	1	2	12	61	.459	13	5	25	0	.421	1	1	7-8	85	1	3	.966
40 Homer, Gavin	.259	33-33	116	17	30	9	1	4	19	53	.457	13	7	29	1	.362	2	1	5-7	48	36	10	.894
9 Hendershot, Parker	.252	35-35	135	13	34	2	2	0	15	40	.296	8	3	36	4	.306	1	1	3-4	207	14	3	.987
23 Kremer, Kris	.231	35-35	130	16	30	5	2	4	20	51	.392	21	1	42	2	.340	1	0	6-7	68	39	1	.991
2 Hughes, Conlin	.192	33-33	104	16	20	2	1	1	13	27	.260	15	3	35	2	.309	1	2	4-6	47	53	9	.917
11 Sloniger, Ryan	.188	28-28	101	8	19	3	0	2	12	28	.277	15	2	26	6	.303	1	0	0-0	204	17	1	.995
33 Williams, Justin	.279	24-18	68	8	19	4	0	2	12	29	.426	5	2	18	0	.342	1	0	1-2	9	22	4	.886
14 Hippenhammer, Mac	.263	25-22	80	8	21	3	0	0	4	24	.300	5	1	24	1	.314	0	0	2-6	30	0	2	.938
7 Payton, Isaiah	.200	3-1	5	1	1	1	0	0	1	2	.400	1	0	3	0	.333	0	0	0-0	1	2	2	.600
39 Padilla, Jacob	.189	19-17	53	5	10	4	0	0	1	14	.264	10	5	16	1	.368	0	0	0-0	149	16	3	.982
34 Ford, Ryan	.185	22-13	54	13	10	2	1	1	10	17	.315	10	0	12	2	.299	3	0	1-1	2	0	1	.667
4 Klemann, Connor	.183	23-20	71	8	13	4	1	0	4	19	.268	11	2	24	1	.310	0	1	4-5	15	26	4	.911
17 Robison, Curtis	.152	11-10	33	3	5	1	0	1	4	9	.273	1	2	11	1	.216	1	0	0-1	20	1	3	.875
20 Nadeau, Mason	.125	14-7	32	6	4	0	1	1	6	9	.281	5	0	11	1	.231	2	0	1-1	16	0	1	.941
27 Sbranti, Shea	.100	11-8	30	4	3	0	0	1	4	6	.200	4	2	14	1	.237	2	0	0-1	27	1	1	.966
5 Gibson, Tommy	.000	2-0	2	0	0	0	0	0	0	0	.000	0	0	1	0	.000	0	0	0-0	0	0	0	.000
22 Orndorff, Derek	.000	12-0	2	0	0	0	0	0	0	0	.000	1	0	1	0	.333	0	0	0-0	5	0	0	1.000
15 Riggins, Austin	.000	4-0	1	2	0	0	0	0	0	0	.000	0	0	1	0	.000	0	0	0-1	0	0	0	.000
Totals	.230	35	1150	152	265	47	10	19	137	389	.338	138	35	329	23	.327	16	6	34-50	940	287	57	.956
Opponents	.229	35	1177	169	270	52	15	15	147	397	.337	153	44	359	10	.336	14	18	30-40	928	282	39	.969

LOB - Team (270), Opp (299). DPs turned - Team (15), Opp (24). CI - Team (2), Sloniger 1, Padilla 1, Opp (5). IBB - Team (3), Sloniger 1, Kremer 1, Klemann 1, Opp (4). Picked off - Padilla 1, Kremer 1, Homer 1.

# (All games Sorted by Earned run avg)

Player	era	w-l	арр	gs	cg	sho	sv	ip	h	r	er	bb	so	2b	3b	hr	b/avg	wp	hp	bk	sfa	sha
38 Biasi, Dante	1.75	3-3	10	10	0	0/2	0	56.2	33	16	11	26	79	6	2	2	.168	1	7	2	3	4
18 Mellott, Mason	2.02	4-3	15	0	0	0/2	4	49.0	42	16	11	13	40	7	2	1	.227	1	2	0	1	4
12 Mock, Eric	3.55	2-2	8	8	0	0/0	0	45.2	35	20	18	19	54	4	3	3	.205	6	5	0	1	1
44 Dees, Bailey	4.00	2-1	9	9	0	0/1	0	45.0	40	22	20	15	53	6	2	4	.235	0	4	0	1	3
10 Mullins, Brendan	0.00	0-0	1	0	0	0/0	0	1.0	0	1	0	0	1	0	0	0	.000	0	2	0	2	0
25 Larkin, Conor	3.46	2-2	9	3	0	0/0	0	26.0	27	11	10	9	30	8	1	1	.270	2	6	0	0	2
36 Shingledecker, Tyler	3.48	1-1	14	1	0	0/1	1	31.0	18	17	12	21	38	5	1	1	.168	2	5	0	1	0
42 Virbitsky, Kyle	5.02	2-6	14	1	0	0/0	2	28.2	29	23	16	17	28	6	1	2	.261	2	5	0	3	2
28 Gagnon, Hutch	6.30	0-0	11	0	0	0/0	0	10.0	12	7	7	6	11	2	1	0	.286	1	3	0	0	1
41 Hodgens, Blake	6.75	0-0	2	0	0	0/0	0	1.1	2	1	1	3	4	1	0	0	.333	0	0	0	0	0
37 Miller, Steven	6.75	0-0	2	0	0	0/0	0	1.1	4	1	1	0	1	3	0	0	.500	1	0	0	0	0
49 Freilich, Jared	10.61	1-0	8	0	0	0/0	0	9.1	15	13	11	8	10	0	2	0	.357	2	2	0	0	0
3 Bartels, Cole	12.79	0-0	5	3	0	0/0	1	6.1	10	9	9	9	9	2	0	1	.345	0	1	0	0	0
6 Gambino, Ralph	22.50	0-0	3	0	0	0/0	0	2.0	3	8	5	4	1	2	0	0	.429	3	1	0	2	1
21 Taylor, Jeff	99.00	0-0	1	0	0	0/0	0	0.0	0	4	4	3	0	0	0	0		0	1	0	0	0
Totals	3.91	17-18	35	35	0	3/3	8	313.1	270	169	136	153	359	52	15	15	.229	21	44	2	14	18
Opponents	3.93	18-17	35	35	0	2/2	14	309.1	265	152	135	138	329	47	10	19	.230	28	35	12	16	6

PB - Team (9), Sloniger 5, Padilla 3, Sbranti 1, Opp (12). Pickoffs - Team (9), Virbitsky 3, Shingledecke 3, Mellott 1, Biasi 1, Larkin 1, Opp (3). SBA/ATT - Padilla (18-20), Sloniger (10-14), Dees (4-7), Biasi (3-6), Mellott (5-6), Mock (3-5), Virbitsky (5-5), Shingledecke (3-4), Bartels (3-3), Gagnon (2-2), Larkin (2-2), Sbranti (2-2).