PENN STATE 🍘 BASEBALL

5 College World Series Appearances 19 NCAA Tournament Appearances 1 Big Ten Championship

2019 GAME NOTES/#33-35

PENNSTATEBASEBALL/@PENNSTATEBASE/GOPSUSPORTS.COM

SCHEDULE/RESULTS

17-15 OVERALL/1-10 BIG TEN						
DATE		OPPONENT	TIME/RES.	TV/STR.		
		RY (6-0)				
Fri.	15	vs. Monmouth ¹	W, 1-0	W1		
Sat.	16	vs. Monmouth ¹	W, 7-0	W2		
Sun.	17	vs. Monmouth ¹	W, 6-4	W3		
Sat.	23	vs. Fairfield ¹	Canceled	-		
Sun.	24	vs. Fairfield ¹	W, 5-4 (11)	W4		
		vs. Fairfield ¹	W, 6-5	W5		
Mon.	25	vs. Fairfield ¹	W, 4-2	W6		
MARCH (8-8)						
Fri.	1	vs. No. 21 Duke ²	L, 0-14	L1		
Sat.	2	vs. No. 21 Duke ²	W, 8-7	W1		

Fri.	1	vs. No. 21 Duke ²	L, 0-14	L1
Sat.	2	vs. No. 21 Duke ²	W, 8-7	W1
Sun.	3	vs. No. 21 Duke ²	L, 2-9	L1
Fri.	8	at UCF	W, 5-2	W1
Sat.	9	at UCF	L, 3-5	L1
Sun.	10	at UCF	W, 11-5	W1
Tue.	12	at Pittsburgh	W, 7-3	W2
FRI.	15	UMASS LOWELL	W, 3-1	W3
SAT.	16	UMASS LOWELL	W, 7-6	W4
		UMASS LOWELL	CANCELED	-
SUN.	17	UMASS LOWELL	W, 3-2 (10)	W5
SAT.	23	MINNESOTA *	L, 1-5	L1
SUN.	24	MINNESOTA *	L, 5-7	L2
		MINNESOTA *	L, 6-8	L3
TUE.	26	BINGHAMTON	W, 5-3	W1
Fri.	29	at Purdue *	L, 0-1	L1
Sun.	31	at Purdue *	L, 1-2 (10)	L2

Canceled

1 P.M.

APRII	L (3·	-7)	
TUE.	2	BUCKNELL	W, 9-3
WED.	3	ST. BONAVENTURE	L, 6-18
Fri.	5	at Indiana *	W, 3-0
Sat.	6	at Indiana *	L, 3-5
Sun.	7	at Indiana *	L, 2-3
TUE.	9	YOUNGSTOWN STATE	W, 16-15

at Purdue *

Juli.	,	at irraiaria	L, Z J	
TUE.	9	YOUNGSTOWN STATE	W, 16-15	W1
WED.	10	PITTSBURGH	L, 2-7	L1
FRI.	12	NEBRASKA *	L, 2-3	L2
SAT.	13	NEBRASKA *	L, 2-4	L3
		NEBRASKA *	L, 1-3	L4
WED.	17	WEST VIRGINIA	CANCELED	-
Fri.	19	at Illinois *	8:30 p.m.	BTN
Sat.	20	at Illinois *	4 p.m.	
Sun.	21	at Illinois *	1 p.m.	
Tue.	23	at West Virginia	7 p.m.	
WED.	24	LAFAYETTE	6:30 P.M.	
FRI.	26	MARYLAND *	6:30 P.M.	
SAT.	27	MARYLAND *	2 P.M.	

SUN. 28 MAY (0-0)

FRI.	3	RUTGERS *	6:30 P.M.
SAT.	4	RUTGERS *	2 P.M.
SUN.	5	RUTGERS *	1 P.M.
WED.	8	TOWSON	6:30 P.M.
Fri.	10	at Ohio State *	6:35 p.m.
Sat.	11	at Ohio State *	3:05 p.m.
Sun.	12	at Ohio State *	1:05 p.m.
TUE.	14	MOUNT ST. MARY'S	6:30 P.M.
THUR.	16	ARIZONA	6:30 P.M.
FRI.	17	ARIZONA	6:30 P.M.
SAT.	18	ARIZONA	2 P.M.
WedSun	.22-26	Big Ten Tournament ³	TBD

MARYLAND *

All times Eastern and subject to change

HOME GAMES | * Big Ten game 1 - USA Baseball National Training Center - Carv. N.C.

2 - IMG Academy - Bradenton, Fla. 3 - TD Ameritrade Park - Omaha, Neb.

PENN STATE (17-15, 1-10 B1G) AT ILLINOIS (22-13, 3-6 BIG TEN)



Friday, Apr. 19 - 8:30 p.m. ET Saturday, Apr. 20 - 4 p.m. ET Sunday, Apr. 21 - 1 p.m. ET

CHAMPAIGN, ILL. **ILLINOIS FIELD (1,500)**

COMPARISON				
	PSU	ILL		
Overall	17-15	22-13		
Conference	1-10	3-6		
Avg.	.235	.286		
OBP	.334	.368		
Runs	142	198		
Hits	247	348		
2B	42	63		
3B	9	5		
HR	17	25		
RBI	128	176		
SB-ATT	33-49	40-49		
Errors	55	26		
Fielding Pct.	.953	.979		
ERA	3.88	3.63		
K	334	286		
ВВ	137	168		
Орр ВА	.226	.215		

E!	SSENTIALS
Live Video:	BTN2GO
Live Audio:	GoPSUsports.com
Live Stats:	GoPSUsports.com
	BTN (Friday only)
Radio:	State College's ESPN Radio 1450
Series History:	Illinois, 36-29
	Illinois, 2-1, 2016
	W1
Friday Probabl	es
ILL	LHP Andy Fisher (4-1, 3.31 ERA)
PSU	LHP Dante Biasi (3-3, 1.93 ERA)
Saturday Proba	ables
ILL	RHP Ty Weber (3-1, 1.90 ERA)
PSU	RHP Eric Mock (2-2, 2.66 ERA)
Sunday Probab	oles
ILL	RHP Cyrillo Watson (3-1, 3.59 ERA)
PSU	RHP Bailey Dees (2-1, 4.00 ERA)

STORYLINES

W1 L1

W1

L1

Penn State travels to Champaign for a Big Ten baseball series at Illinois opening Friday at 8:30 p.m. ET televised live on BTN. The series continues at Illinois Field Saturday at 4 p.m. ET and Sunday at 1 p.m. ET.

Statistical Improvement

- Through 32 games, Penn State is well ahead of last season's pace in many areas, most notably totaling a 17-15 record as opposed to starting 2018 at 8-24.
- Penn State has four wins against RPI Top-100 teams this season after having none last year.
- Penn State has been more competitive overall in close games, going 7-4 in one-run games after starting 2018 4-10 in one-run contests.
- Penn State has maintained its late leads this season, going 10-2 when leading after the sixth inning and posting undefeated marks when leading after the seventh and eighth innings. At the same point last season, Penn State had dropped five games when leading after six innings.
- Penn State has done a better job of rebounding so far this season, earning three wins when trailing after the sixth inning and two when trailing after the eighth inning. At the same point last season, Penn State did not have any wins when trailing after any inning.
- Offensively, Penn State is batting 14 points higher, has scored 13 more runs and has cut down on strikeouts slightly (-11) as compared to the first 32 games last season.
- Penn State's pitching has seen a dramatic improvement compared to a year ago, dropping its ERA 2.14 from 6.02 in the first 32 games of 2018 to 3.88 this season. The unit has allowed 62-less hits, 66-less runs and 22less walks. Strikeouts are up 78 from 256 at this point last year to 334 this year.

Close Ones

- Nine of Penn State's 10 conference losses have been by two runs or less, with four of those one-run losses.
- Penn State is 7-4 in games decided by one run this season after going 5-13 in one-run games last season.

Pitching Prowess

- $Penn \ State \ ranks \ among \ the \ Big \ Ten \ leaders \ in \ pitching \ with \ a \ 3.88 \ ERA \ and \ 1.32 \ WHIP, \ which \ both \ rank \ fifth$ in the conference and just outside the Top 50 nationally.
- Penn State is even better in conference play, posting a 2.79 team ERA in 11 conference games.
- Penn State's 10.4 strikeouts per nine innings leads the Big Ten and ranks sixth nationally.
- Penn State's hits allowed per nine innings rate of 7.63 ranks fourth in the Big Ten and 25th nationally.
- Penn State's strikeout-to-walk ratio of 2.44 ranks third in the Big Ten and 48th nationally, while its 4.29 walks allowed per nine innings ranks fifth in the conference
- Penn State's three shutouts this season are its most since earning three shutouts in 2016.
- Penn State is 16-5 when scoring three or more runs this season.

- Penn State is averaging 10.4 strikeouts per nine innings to lead the Big Ten and rank sixth in the nation.
- Penn State has struck out nine or more batters in 26 out of 32 games this season.
- Penn State is on record pace for team strikeouts (434; 2017 average of 7.89 strikeouts over 55 games).
- Dante Biasi leads the Big Ten with 70 strikeouts and ranks second with 12.27 strikeouts per nine innings, which ranks 23rd and 25th, respectively, nationally.
- Fellow weekend starters Eric Mock (4th; 10.84) and Bailey Dees (7th; 10.60) also rank among the Big Ten leaders in strikeouts per nine innings
- Biasi and Conor Larkin combined for 17 strikeouts against Minnesota (3/23), marking the most strikeouts in a game for Penn State since at least 2004.

NUMERICAL ROSTER

No.	Name	Pos.	B/T	Yr.	Ht.	Wt.	Hometown/High School/Last College
2	Conlin Hughes	IF	R/R	Sr.	5-10	185	Holly Springs, N.C. / Holly Springs
3	Cole Bartels	RHP	R/R	R-So.	6-3	195	Belmont, Mass. / Belmont
4	Connor Klemann	IF	R/R	R-Jr.	5-10	185	Royersford, Pa. / Spring-Ford
5	Tommy Gibson	IF	R/R	So.	5-10	175	Williamstown, N.J. / Williamstown
6	Ralph Gambino	RHP	R/R	R-Fr.	5-10	185	Freehold, N.J. / Freehold Township
7	Isaiah Payton	IF	R/R	Fr.	6-1	195	Newark, Del. / The Episcopal Academy
9	Parker Hendershot	IF	R/R	So.	6-2	210	Barton, N.Y. / Tioga Central
10	Brendan Mullins	RHP	R/R	Fr.	6-4	180	Myrtle Beach, S.C. / Toms River North
11	Ryan Sloniger	C/IF	L/R	Sr.	5-11	200	Punxsutawney, Pa. / Punxsutawney Area
12	Eric Mock	RHP	R/R	R-Jr.	6-2	220	Shillington, Pa. / Governor Mifflin
13	Jordan Bowersox	OF	R/R	Sr.	5-10	180	Winter Springs, Fla. / Winter Springs
14	Mac Hippenhammer	OF	S/R	So.	5-11	177	Fort Wayne, Ind. / R. Nelson Snider
15	Austin Riggins	OF	R/R	Sr.	6-0	180	Greer, S.C. / Riverside
17	Curtis Robison	OF/IF	L/L	So.	6-2	225	Dillsburg, Pa. / Northern York
18	Mason Mellott	RHP	R/R	So.	6-0	190	State College, Pa. / State College Area
20	Mason Nadeau	OF	L/R	Jr.	5-10	175	Lansdale, Pa. / North Penn
21	Jeff Taylor	LHP	L/L	So.	6-2	195	Lancaster, Pa. / Penn Manor
22	Derek Orndorff	UTIL	R/R	So.	6-0	200	Mill Run, Pa. / Connellsville Area
23	Kris Kremer	IF	R/R	So.	5-10	166	Hershey, Pa. / Hershey
24	Joe Gunn	OF	L/L	Jr.	5-11	205	New Castle, Pa. / Union Area / St. Johns River State
25	Conor Larkin	RHP	R/R	So.	6-1	215	Royersford, Pa. / Spring-Ford Area
27	Shea Sbranti	C/IF	L/R	Sr.	6-0	210	Oakley, Calif. / Freedom / San Joaquin Delta
28	Hutch Gagnon	LHP	L/L	Fr.	6-2	200	Downingtown, Pa. / Downingtown East
31	Dylan Gargas	RHP	R/R	So.	6-5	220	San Diego, Calif. / Canyon Crest Academy / Grossmont College
33	Justin Williams	IF	R/R	Fr.	6-2	200	Mechanicsburg, Pa. / Cumberland Valley
34	Ryan Ford	IF	L/R	Fr.	6-2	190	Freehold, N.J. / Freehold Township
36	Tyler Shingledecker	LHP	R/L	Fr.	6-3	175	Huntersville, N.C. / Hough
37	Steven Miller	RHP	R/R	Fr.	6-1	185	Pittsburgh, Pa. / North Hills
38	Dante Biasi	LHP	L/L	R-So.	6-0	205	Hazle Township, Pa. / Hazleton Area
39	Jacob Padilla	C/IF	R/R	Jr.	5-11	223	Wylie, Texas / Wylie East / Murray State College
40	Gavin Homer	IF	R/R	Jr.	5-9	180	Battle Creek, Mich. / Lakeview / Kellogg C.C.
41	Blake Hodgens	LHP	L/L	Sr.	6-1	190	Tampa, Fla. / Gaither
42	Kyle Virbitsky	RHP	R/R	So.	6-6	235	Media, Pa. / Episcopal Academy
44	Bailey Dees	RHP	R/R	So.	6-7	240	Charlotte, N.C. / Hough
49	Jared Freilich	RHP	R/R	R-So.	6-6	235	Worcester, Mass. / Williston Northhampton / Polk State College

Coach	es/	Sta	aff
10) - I-	C

16	Rob Cooper	Head Coach	Sixth Season (Miami [Fla.], 1994)
45	Josh Newman	Assistant Coach, Pitching	Second Season (Ohio State, 2004)
1	Andre Butler	Assistant Coach, Hitting	Fourth Season (Eastern, 2012)
26	Dallas Burke	Volunteer Assistant Coach	First Season (Missouri Southern State, 2013)
	Austin Urban	Student Assistant Coach	First Season (Penn State, 2021)
	Jason Bradford	Performance Enhancement Coach	Third Season (Auburn, 2002)
	Sean Moore	Director of Operations/Player Develop	oment First Season (Iowa, 2015)
	Ben Kmetz	Athletic Trainer	Second Season (Northern Arizona, 2015)

ALPHABETICAL

- 3 Cole Bartels
- 38 Dante Biasi
- 13 Jordan Bowersox
- 44 Bailey Dees
- 34 Ryan Ford
- 49 Jared Freilich
- 28 Hutch Gagnon
- Ralph Gambino
- 31 Dylan Gargas
- 5 Tommy Gibson
- 24 Joe Gunn
- 9 Parker Hendershot
- 14 Mac Hippenhammer
- 41 Blake Hodgens
- 40 Gavin Homer
- 2 Conlin Hughes
- Connor Klemann
- 23 Kris Kremer
- 25 Conor Larkin
- 18 Mason Mellott
- 37 Steven Miller
- 12 Eric Mock
- 10 Brendan Mullins
- 20 Mason Nadeau
- 22 Derek Orndorff
- 39 Jacob Padilla
- 7 Isaiah Payton15 Austin Riggins
- 17 Curtis Robison
- 27 Shea Sbranti
- 36 Tyler Shingledecker
- 11 Ryan Sloniger
- 21 Jeff Taylor
- 42 Kyle Virbitsky
- 33 Justin Williams

PRO	NUN	CIAT	ION	GUI	DE

38	Dante Biasi	bee-AH-zee
49	Jared Freilich	FRY-lick
28	Hutch Gagnon	GAG-nun
31	Dylan Gargas	GAR-gus
4	Connor Klemann	KLEE-mun
37	Kris Kremer	Cramer
18	Mason Mellott	MEL-lot
20	Mason Nadeau	Nay-doh
17	Curtis Robison	ROB-i-son
28	Shea Sbranti	Seh-branti
11	Ryan Sloniger	SLON-i-gur

ROSTER BREAKDOWN BY STATE/PROVINCES

California -2 New Jersey - 3

Delaware - 1 New York - 1

Florida - 2 North Carolina - 3

Michigan - 1 Texas- 1

Indiana -1 Pennsylvania - 16

Massachusetts - 2 South Carolina - 2

ROSTER BREAKDOWN BY CLASS

Freshmen - 8 Sophomores - 15 Juniors - 6

Seniors - 6

ROSTER BREAKDOWN BY POSITION

Catchers - 3 Utility - 1

Infielders - 11 Left-Handed Pitchers - 5
Outfielders - 6 Right-Handed Pitchers -11

QUICK FACTS

GENERAL INFORM	1ATION
Location	University Park, Pa.
Founded	1855
Enrollment	
Colors	Blue and White
Conference	Big Ten
Nickname	Nittany Lions
President	Eric J. Barron
Director of Athletics .	Sandy Barbour

TEAM INFORMATION

ı	2018 Record	15-34
	2018 Big Ten Record/Finish	3-21/13th
ı	Postseason	None
I	Letterwinners Returning/Lost	20/8
I	Starting Batters Returning/Lost	7/2
I	Starting Pitchers Returning/Lost	1/2
I	Newcomers	
	All-Time Record (Years)	2040-1474-21 (131)
I	All-Time Big Ten Record (Years)	319-417 (28)
ı	NCAA Tournament Appearances	19
ı	NCAA Tournament Record	25-24
ı	NCAA Super Regional Appearances	
ı	College World Series Appearances	5
ı	(1952	, 1957, 1959, 1963, 1973)
ı	Best CWS Finish	Second (1957)
	Last NCAA Tournament Appearance	
ı		

BASEBALL STAFF

Head Coach	Rob Cooper
PSU Record (Years)	114-175 (6)
Career Record (Years)	400-405 (15)
Assistant Coaches	Josh Newman (Pitching)
	Andre Butler (Hitting/Outfield)
Volunteer Asst. Coach	Dallas Burke (Hitting/Catchers)
Student Asst. Coach	Austin Urban (Pitching)
Director of Operations	Sean Moore
Performance Enhancement	Jason Bradford
Athletic Trainer	Ben Kmetz

STADIUM INFORMATION

Home Stadium	Medlar Field at Lubrano Park
First Season	2007
All-Time Record	156-119 (.567)
Capacity	5,406
Dimensions	325-399-320
Press Box Phone	(814) 441-9145

MEDIA RELATIONS INFORMATION

Baseball Contact	Mark Brumbaugh
Office Phone	(814) 863-1377
Cell Phone	(814) 441-9145
Fax	(814) 863-3165
Email	. mgb28@psu.edu
Website	GoPSUsports.com
Twitter, Instagram	@PennStateBASE
Facebook Page facebook.com/	pennstatebaseball

BIG TE	N STA	MDI	NGS (as	of Ap	r. 17)
	B1G	%	Overall	%	Stk
Nebraska	10-2-0	.833	21-11-0	.656	W1
Indiana	7-2-0	.778	25-12-0	.676	W8
Michigan	5-3-0	.625	25-11-0	.694	W2
lowa	7-5-0	.583	21-14-0	.600	W2
Minnesota	7-5-0	.583	16-18-0	.471	W2
Maryland	5-4-0	.556	18-19-0	.486	L2
Northwestern	5-4-0	.556	16-17-0	.485	L2
Rutgers	5-4-0	.556	13-20-0	.394	L1
Purdue	5-6-0	.455	12-23-0	.343	® W1
Ohio State	4-5-0	.444	21-17-0	.553	W1
Illinois	3-6-0	.333	22-13-0	.629	L2
PENN STATE	1-10-0	.091	17-15-0	.531	L4
Michigan State	0-8-0	.000	9-25-0	.265	W1
Top eight teams (qualify for	Big Ten	Tournament		

PROGRAM NOTES

First Varsity Sport

Baseball was Penn State's first varsity sport, playing its first games in 1875.

Five College World Series Appearances

Penn State has made five trips to the College World Series, placing as high as second in 1957. The Nittany Lions reached the CWS in 1952, 1957, 1959, 1963 and 1973. Penn State has reached the NCAA Tournament 19 times.

1996 Big Ten Champions

The 2016 season marked the 20th anniversary of Penn State's first Big Ten Championship.

Nittany Lions in Cuba

Penn State participated in a weeklong, fourgame tour of Cuba, Nov. 21-28, 2015. The Nittany Lions went 1-3 in the "Cuba Baseball Friendship Tournament." The Lions played against teams from Cuba's top "professional" league, the National Series, becoming the first United States team to play multiple teams from the league and the first to earn a victory.

The team also participated in lectures about Cuban baseball, Jose Marti and the history of Cuban sports and U.S. relations.

Penn State first played Industriales in Havana's Estadio Latinamericano, falling 2-1. With the game, Penn State became the first NCAA Division I team to compete against a Cuban National Series team, the first U.S. baseball team to play in Cuba since restoration of diplomatic ties with Cuba, the second NCAA team to play in Cuba since restoration of diplomatic ties (Coastal Carolina men's basketball, August 2015) and the fifth NCAA Division I baseball team to compete in post-revolutionary Cuba.

Penn State next played Ciego de Avila, the league's defending champion. Starting pitcher Victor Garcia had pitched for Cuba in the 2009 World Baseball Classic, and the Lions were defeated, 2-0.

Penn State earned the first victory for a United States team at any level over a Cuban National Series team in game three, defeating Mayabeque, 9-3.

Nittany Lions in the Pros

According to Baseball-Almanac.com, 27 Nittany Lions have gone on to play Major League Baseball. A total of 76 have been drafted.

Five Nittany Lions are in Major League organizations. Two 2016 draft picks are entering their fourth pro seasons: Pitcher Jack Anderson is in the Seattle Mariners organization and infielder Jim Haley is in the Tampa Bay Rays organization. A 2017 draft pick, pitcher Sal Biasi, is entering his third season and is with the Milwaukee Brewers organization. Justin Hagenman, who was tabbed by the Los Angeles Dodgers last June, enters his second season, while free agent signee pitcher Taylor Lehman does the same with the Philadelphia Phillies.

Did you know?

O.J. McDuffie is mostly known for his stellar career on the gridiron for Penn State and in the NFL, but he also played baseball in 1990. He stole 20 bases (t-3rd, single season-school history) on 21 attempts (96 percent clip), hit .336 and had a .969 fielding percentage. He was drafted by the California Angels in the 41st round of the 1991 MLB June Amateur Draft.

Medlar Field at Lubrano Park

Situated in the shadow of Beaver Stadium, the facility -- completed in June of 2006 -- is arguably one of the premier collegiate stadiums in the country.

The ballpark's signature is the breathtaking view of legendary Mt. Nittany, a local landmark that is near and dear to the heart of every Penn Stater. With the stadium opening to the east, spectators can peer unencumbered down the Nittany Valley for miles and on a clear day Tussey Mountain Ski Resort can be seen from 10 miles away.

Seating capacity for Medlar Field is 5,406 and 20 luxury suites allow area companies to treat clients and friends to an unmatched baseball experience. A party deck along the right field line provides a good place for friends to gather and the picnic pavilion beyond the left field fence is perfect for birthday parties and group outings.

Much like the rest of the park, the dimensions of the playing field are unique as well. A relatively short 325 feet to the left field pole stretches out to the deepest part of the park, the 410 foot nook in left center field. Straightaway center is 399 feet and the 320 foot right field fence is made more daunting with an 18.55 feet high wall, which commemorates the year Penn State was founded.

A 2,500 square foot press box can accommodate traveling and local media and has private broadcast booths for up to three radio teams. A large video scoreboard towers above the left field wall capable of providing up to the minute stats and video replays.

The stadium is named for 1982 Penn State graduate Anthony Lubrano and former Nittany Lion Head Coach Charles "Chuck" Medlar. Lubrano chose to honor Coach Medlar with a generous financial gift toward the realization of the long-discussed project. Coach Medlar served at the helm of the Penn State program for 19 years and guided the Lions to two College World Series appearances.

Team No. 131

Penn State is playing its 131st baseball season in program history.

SERIES NOTES

All-Time vs. Illinois

Penn State and Illinois have met 65 times, with Illinois holding a 36-29 lead all-time. The last meeting came in 2016, also in Champaign, with the Illini winning the first two before Penn State claimed the finale, snapping an 11-game losing streak against Illinois and Illinois' 22-game Big Ten regular season winning streak. Illinois last visited Happy Valley in 2015, earning a hard-fought sweep with the second game lasting 15 innings.

Head Coach Dan Hartleb

Dan Hartleb is in his 14th season as head coach at Illinois and 29th season on the Illini coaching staff. Hartleb ranks among the winningest coaches in school history. He has won a pair of Big Ten titles (2011, 2015). Hartleb began his coaching career as a graduate assistant coach at Southern Illinois University in 1989-90. A two-year letterwinner at SIU, Hartleb finished his playing career with a .305 batting average. As a senior, Hartleb appeared in 56 contests as a catcher. Hartleb transferred to Southern Illinois from John A. Logan Community College, where he was a junior college all-star catcher.

Scouting Illinois

Illinois is 22-13 overall and 3-6 in conference play. The Illini got off to a 6-0 start and cracked the DIBaseball.com Top 25 before dropping three of four games to start March, but they have won 12 out of their last 18 since. Illinois has played three Big Ten series so far, suffering a three-game sweep at lowa and dropping two of three against Maryland before taking two of three at Minnesota last weekend. Illinois ranks second in the Big Ten with .286 batting average, third with a 3.63 ERA and first with a .979 fielding percentage. Saturday starting RHP Ty Weber ranks second in the Big Ten with a 1.90 ERA, while junior LHP Garrett Acton leads the Big Ten and ranks second in the NCAA with 11 saves. Second baseman Michael Massey was a preseason All-American and is batting .333.

SERIES HISTORY

Illinois, 36-29
At Illinois 12-17
At Penn State 15-17
At Neutral Site 2-2
Big Ten Tournament 3-4

Game-By-Game (Since 2000)

Game-By-G	ame (Since 2000)
3/26/16	Α	W, 5-3
3/26/16	Α	L, 1-6
3/25/16	Α	L, 0-5
4/26/15	H	L, 3-6
4/25/15	H	L, 2-4 (15)
4/24/15	Н	L, 1-10
4/20/14	Н	L, 6-7
4/19/14	Н	L, 3-8
4/18/14	Н	L, 3-6
5/12/13	Α	L, 4-5
5/11/13	Α	L, 6-8
5/10/13	Α	L, 0-9
5/13/12	Н	W, 3-2
5/12/12	Н	W, 8-6
5/11/12	H	W, 3-2
4/3/11	H	W, 13-4
4/2/11	H	W, 3-1
4/1/11	H	L, 6-7
4/4/10	Α	L 3-15
4/3/10	Α	L 8-10
4/2/10	Α	W 16-9
4/26/09	Н	L, 2-9
4/25/09	Н	L, 5-11
4/24/09	Н	L, 3-7
4/27/08	Α	L, 6-17
4/26/08	Α	W, 16-5
4/26/08	Α	W, 10-7
4/25/08	A	L, 11-20
5/25/07	N	W, 6-2
' '	Н	W, 9-1
5/1/05		VV, 9-1
4/30/05	Н	L, 4-6
4/30/05	Н	L, 3-6
4/29/05	Н	W, 3-2
5/2/04	Α	W, 4-0
5/1/04	Α	W, 4-1
5/1/04	Α	W, 2-1
4/30/04	Α	W, 8-1
5/11/03	Н	W, 2-0
5/10/03	Н	L, 0-3
5/10/03	Н	W, 3-2
5/9/03	Н	W, 4-1
' . ' .	A	
5/11/02		L, 1-4
5/11/02	A	W, 2-1
5/10/02	Α	L, 1-3
5/21/00	N	L, 3-5
5/20/00	N	W, 6-0
5/19/00	N	L, 3-5

BASEBALL AMERICA COLLEGIATE BASEBALL DIBASEBALL ODE COLLEGIATE BASEBALL COLLEGIATE BASEBALL DIBASEBALL COM COLLEGIATE BASEBALL COLLEGIATE BASEBASE COLLEGIATE BASEBALL COLLEGI																			5/19	9/00		N	L, 3	3-5
COLLEGIATE BASEBALL COLLEGIATE BASEBALL COLLA 27-6 1 1 UCLA 27-6 3 UCLA 27-6 UCLA	Г						N	444	0	NAL RA	NK	IN	GS	(AS OF	AP	\mathbf{RI}	Ŧ.	.5)						
2. Stanford 24-5 2 2 . Stanford 24-5 3 2 . Oregon State 25-8-1 4 2 . Stanford 24-5 3 . Oregon State 25-8-1 3 . Stanford 24-5 5 . Georgia 29-8 3 4 . Oregon State 25-8-1 5 4 . Stanford 24-5 5 4 . Oregon State 25-8-1 2 4 . Stanford 24-5 5 . Georgia 29-8 3 4 . Oregon State 25-8-1 5 4 . Stanford 24-5 5 4 . Oregon State 25-8-1 2 4 . Stanford 24-5 6 . Oregon State 25-8-1 2 4 . Stanford 24-5 6 . Oregon State 25-8-1 2 4 . Stanford 24-5 6 . Oregon State 25-8-1 2 4 . Stanford 24-5 6 . Oregon State 25-8-1 2 4 . Stanford 24-5 6 . Oregon State 25-8-1 2 4 . Stanford 24-5 6 . Oregon State 25-8-1 3 . Oregon State 25-8-1 2 4 . Stanford 24-5 6 . Oregon State 25-8-1 3 . Oregon State 25-8-1 2 4 . Stanford 24-5 6 . Oregon State 25-8-1 3 . Oregon State 25-8-1 2 4 . Stanford 24-5 6 . Oregon State 25-8-1 2 4 . Stanford 24-5 6 . Oregon State 25-8-1 3 . Oregon State 25-8-1 2 4 . Stanford 24-5 6 . Oregon State 25-8-1 3 . Oregon State 25-8-1 2 4 . Stanford 24-5 6 . Oregon State 25-8-1 2 4 . Stanford 24-5 6 . Oregon State 25-8-1 2 4 . Stanford 24-5 6 . Oregon State 25-8-1 2 4 . Stanford 24-5 6 . Oregon State 25-8-1 3 . Oregon State 25-8-1 2 4 . Stanford 24-5 6 . Oregon State 25-8-1 3 . Oregon State 25-8-1 2 4 . Stanford 24-5 6 . Oregon State 25-8-1 3 . Oregon State 25-8-1 2 4 . Stanford 24-5 6 . Oregon State 25-8-1 3 . Oregon State 25-8-1 2 4 . Oregon State 25-8-1 3 . Oregon State 25-8-1 2 4 . Oregon State 25-8-1 3 . Oregon State 25-8-1 2 4 . Oregon State 25-8-1 3 . Oregon State 24-5 6 . Oregon State 25-8-1 2 4 . Oregon State 25-8-1 3 . Oregon State 25-8-1 2 4 . Oregon State 25-8-1 3 . Oregon State 25-8-1 2 4 . Oregon State 25-8-1 3 . Oregon State 25-8-1 2 4		BASEBALL AM	ERICA			COLLEGIATE BA													AME			USA TODA	Y	
3. Mississippi State 31-6 5 3. Mississippi State 4. Georgia 29-8 3 4. Oregon State 25-8-1 5 5. Vanderbilt 27-9 7 5. Georgia 29-8 2 5. Vanderbilt 27-9 7 6. Georgia 29-8 2 5. Vanderbilt 27-9 7 6. Georgia 29-8 2 7. Vanderbilt 27-9 7 6. Georgia 29-8 2 7. Vanderbilt 27-9 7 6. Georgia 29-8 2 7. Vanderbilt 27-9 7 7 6. Georgia 29-8 2 7. Vanderbilt 27-9 7 7 7 7 7 7 7 7 7 7 7 7 8 7 8 7 8 7 8	1.			1	1.			1	1.			1	1.			1	1.			1	1.			1
4. Georgia 29-8 3 4. Oregon State 25-8-1 7 5. Georgia 29-8 4 5. Georgia 29-8 2 5. Vanderbilt 27-9 7 6. Georgia 29-8 2 5. Vanderbilt 27-9 7 7 6. Georgia 29-8 2 7 7 7 7 6. Georgia 29-8 2 7 7 7 7 7 7 7 7 7 7 7 7 7 7 7 7 7 7	2.	Stanford	24-5	2	2.	Stanford	24-5	3	2.	Oregon State	25-8-1	4	2.	Stanford	24-5	4	2.	Mississippi State	31-6	5	2.	Mississippi State	31-6	6
S. Oregon State 25-8-1 7 5 5 Georgia 29-8 4 5 5 Georgia 29-8 2 5 5 Vanderbilt 27-9 7 6 Georgia 29-8 2 5 5 Vanderbilt 27-9 7 6 Georgia 29-8 2 7 Carbon State 27-5 14 1 Carbon State 27-5 14 7 Carbon State 27-5 14 1 Carbon State 27-5 14 1 Carbon State 27-5 14 1 Carbon State 27-7 14 Carbon State 27-1 Carbo	3.	Mississippi State	31-6	5	3.	Mississippi St.	31-6	10	3.	Mississippi State	31-6	6	3.	Mississippi State	31-6	5	3.	Oregon State	25-8-1	3	3.	Stanford	24-5	5
6. Vanderbilt 27-9 6 6 6. Vanderbilt 27-9 7 6 6. Georgia 29-8 3 6 6. Vanderbilt 27-9 7 6 6. Georgia 29-8 2 7 Louisville 28-8 12 7 N. CState 29-8 4 7. Louisville 28-8 12 7 N. CState 29-8 4 7. Louisville 28-8 12 7 N. CState 29-8 4 7. Louisville 28-8 12 7 N. CState 29-8 4 7. Louisville 28-8 12 7 N. CState 29-8 4 7. Louisville 28-8 12 7 N. CState 29-8 4 7. Louisville 28-8 12 7 N. CState 29-8 4 7. Louisville 28-8 12 7 N. CState 29-8 4 7. Louisville 28-8 12 7 N. CState 29-8 4 7. Louisville 28-8 12 N. CState 29-8 4 9. Arkansas 26-10 7 9 N. CState 29-8 3 9. Texas A&M 27-10-1 12 10. Louisville 28-8 12 N. CState 29-8 2 10. Louisville 28-8 12 N. CSt	4.	Georgia	29-8	3	4.	Oregon St.	25-8-1	5	4.	Stanford	24-5	5	4.	Oregon State	25-8-1	2	4.	Stanford	24-5	6	4.	Oregon State	25-8-1	3
7. Louisville 28-8 20 7. U.C. Santa Barbara 27-5 14 7. Texas A&M 27-10-1 10 7. Louisville 28-8 12 7. NC State 29-8 4 7. Louisville 28-8 14 8. Uotisville 28-8 20 8. Louisville 28-8 20 8. Arkansas 26-10 9 8. Texas A&M 27-10-1 13 8. North Carolina State29-8 4 9. Arkansas 26-10 8 10. Texas A&M 27-10-1 12 10. U.C Santa Barbara 27-5 23 10. U.C Santa Barbara 27-5 16 9. Texas A&M 27-10-1 12 10. U.C Santa Barbara 27-5 23 10. U.C Santa Barbara 27-5 16 9. Texas A&M 27-10-1 12 10. U.C Santa Barbara 27-5 23 10. U.C Santa Barbara 27-5 16 9. Texas A&M 27-10-1 12 10. U.C Santa Barbara 27-5 23 10. U.C Santa Barbara 27-5 16 10. Louisiana State 24-13 8 10. Arkansas 26-10 10 11. Texas A&M 27-10-1 12 10. U.C Santa Barbara 27-5 23 10. U.C Santa Barbara 27-5 20 10. Louisiana State 24-13 8 10. Arkansas 26-10 10 11. Texas A&M 27-10-1 12 11. U.C Santa Barbara 27-5 20 10. Louisiana State 24-13 8 10. Arkansas 26-10 10 11. State 29-8 2 11. Georgia Tech 24-12 17 11. N. C. State 29-8 5 11. Mississippi 25-12 10 11. U.C Santa Barbara 27-5 21 10. U.C Santa Barbara 27-5 20 10. Louisiana State 24-13 8 10. Arkansas 26-10 10 12. Arizona State 27-7 13 14. North Carolina 25-10 11 13. East Carolina 25-10 8 13. LSU 24-13 8 13. Louisiana State 24-13 8 13. Louisiana State 24-13 8 13. Louisiana State 24-13 8 15. Ole Miss 25-12 11 11 16. Clemson 25-10 11 13. East Carolina 25-10 21 14. LSU 24-13 9 14. East Carolina 25-10 10 14. North Carolina 27-10 21 14. Louisiana State 24-13 8 15. Ole Miss 25-12 11 11 16. Clemson 25-10 11 16. Georgia Tech 24-12 17. North Carolina 27-10 21 17. Mississippi 25-12 16 17. North Carolina 27-10 21 17. Mississippi 25-12 16 17. North Carolina 27-10 21 17. Ole Miss 25-12 15 17. Georgia Tech 24-12 20 17. Mississippi 25-12 16 17. North Carolina 27-10 21 17. Ole Miss 25-12 15 17. Georgia Tech 24-12 20 17. Mississippi 25-12 16 17. North Carolina 27-10 21 18. Baylor 24-10 24 18. Connocitut 23-13 25 18 18. Devas Tech 23-11 17 21. Clemson 25-11 17 21. Clemson 25-11 17 21. Clemson 25-11 17 22. Louisiana Tech 24-11 24 22. Louisiana Tech 24-	5.	Oregon State	25-8-1	7	5.	Georgia	29-8	4	5.	Georgia	29-8	2	5.	Vanderbilt	27-9	7	5.	Georgia	29-8	2	5.	Vanderbilt	27-9	7
8. UC Santa Barbara 27-5 9 8. Louisville 28-8 20 8. Louisville 28-8 20 8. Arkansas 26-10 7 9. NC State 29-8 3 9. Texas A&M 27-10-1 12 9. UC Santa Barbara 27-5 16 9. Texas A&M 27-10-1 17 18 19. Texas A&M 27-10-1 18 19. Texas A&M 27-10-1 19. UC Santa Barbara 27-5 16 9. Texas A&M 27-10-1 19. UC Santa Barbara 27-5 27-10 19. UC Santa Barbara 27-5 27-10 19. UC Santa Barbara 27-5 27-10 19. UC Santa Barbara 27-6 27-10 27-10 27-10 27-10 27-10 27-10 27-10 27-10 27-10	6.	Vanderbilt	27-9	6	6.	Vanderbilt	27-9	6	6.	Vanderbilt	27-9	7	6.	Georgia	29-8	3	6.	Vanderbilt	27-9	7	6.	Georgia	29-8	2
9. NC State 29-8 4 9. Arkansas 26-10 7 7 9. NC State 29-8 3 9. Texas A&M 27-10-1 12 10. Louisiana State 26-10 10 U. C Santa Barbara 27-5 20 10. U. C Santa Barbara 27-5 20 10. Louisiana State 24-13 8 10. Arkansas 26-10 10 11. Texas A&M 27-10-1 12 10. U. C Santa Barbara 27-5 20 10. Louisiana State 24-13 8 8 10. Arkansas 26-10 10 12. East Carolina 27-10 14 11. N. C. State 29-8 2 11. Georgia Tech 29-8 5 11. Mississippi 25-12 10 11. U. C Santa Barbara 27-5 20 10. Louisiana State 24-13 8 10. Louisiana State 27-7 13 13. East Carolina 27-10 12 12. North Carolina 27-10 19 12. Arkansas 26-10 11 12. Arizona State 27-7 13 13. East Carolina 27-10 11 13. East Carolina 27-10 18 14. Arizona State 27-7 13 14. North Carolina 27-10 11 15. Louisiana State 24-13 12 15. Louisiana State 27-7 13 14. North Carolina 27-10 21 14. LSU 24-13 15. Arizona State 27-7 14 15. East Carolina 25-10 11 16. Texas Tech 23-11 11 16. Clemson 25-11 13 16. Arizona State 27-7 13 16. Texas Tech 23-11 11 16. Texas Tech 23-11 11 16. Clemson 25-10 17. North Carolina 27-10 21 17. North Carolin	7.	Louisville	28-8	20	7.	U.C. Santa Barbara	27-5	14	7.		27-10-1	10	7.	Louisville	28-8	12	7.	NC State	29-8	4	7.	Louisville	28-8	14
10. Arkansas 26-10 8 10. Texas A&M 27-10-1 12 10. UC Santa Barbara 27-5 23 10. UC Santa Barbara 27-5 20 10. Louisiana State 24-13 8 10. Arkansas 26-10 10 11. Texas A&M 27-10-1 14 11. N.C. State 29-8 2 11. Georgia Tech 24-12 17 11. N.C State 29-8 5 11. Mississippi 25-12 10 11. UC Santa Barbara 27-5 21 12. Arkansas 26-10 13. Georgia Tech 24-12 18 13. East Carolina 25-10 11 13. East Carolina 25-10 18 13. Louisiana State 24-13 18 14. Arizona State 24-13 12 15. Louisiana State 24-13 8 15. Ole Miss 25-12 11 15. Arizona State 27-7 14 15. East Carolina 25-10 9 15. East Carolina 25-10 19 12. Arkansas 26-10 11 12. Arizona State 24-13 8 13. Louisiville 28-8 22 13. North Carolina 27-10 18 18. Louisiana State 24-13 18 19. Tour 24-13 19. Baylor 24-14 24 18. Georgia Tech 24-12 24 24 24 24 24 24 24	8.	UC Santa Barbara	27-5	19	8.	Louisville	28-8	20	8.	Louisville	28-8	20	8.	Arkansas	26-10	9	8.	Texas A&M	27-10-1	13	8.	North Carolina Sta	te29-8	4
11. Texas A&M	9.	NC State		4	9.	Arkansas		7	9.		29-8	3	9.	Texas A&M	27-10-1	12	9.	UC Santa Barbara	27-5	16	9.	Texas A&M		12
12. East Carolina 25-10 10 12. Arizona St. 27-7 9 12. Arkansas 26-10 12 12. North Carolina 27-10 19 12. Arkansas 26-10 11 12. Arizona State 27-7 9 13. Georgia Tech 24-12 18 13. East Carolina 25-10 11 13. East Carolina 25-10 8 13. LSU 24-13 8 13. Louisville 28-8 22 13. North Carolina 27-10 18 14. Arizona State 27-7 13 14. North Carolina 27-10 21 14. LSU 24-13 9 14. East Carolina 27-10 10 14. North Carolina 27-10 21 14. Louisiana State 24-13 8 15. Ole Miss 25-12 11 16. Glemson 25-11 13 16. Arizona State 27-7 13 16. Arizona State 27-7 13 16. Texas Tech 23-11 11 16. Georgia Tech 24-12 22 17. North Carolina 27-10 21 18. Baylor 24-10 24 18. Georgia Tech 24-12 20 17. Mississippi 25-12 15 18. Baylor 24-10	10	. Arkansas		8	10.	Texas A&M		12	10.			23	10.	UC Santa Barbara		20	10.	Louisiana State		8	10.	Arkansas		
13. Georgia Tech 24-12 18 13. East Carolina 25-10 11 13 East Carolina 25-10 8 13. LSU 24-13 8 13. Louisville 28-8 22 13. North Carolina 27-10 18 14. Arizona State 27-7 13 14. North Carolina 27-10 21 14. LSU 24-13 9 14. East Carolina 25-10 10 14. North Carolina 27-10 21 14. Louisiana State 24-13 8 15. Louisiana State 24-13 12 15. Louisiana St. 24-13 8 15. Ole Miss 25-12 11 15. Arizona State 24-13 11 16. Exast Each 23-11 11 16. Clemson 25-11 13 16. Arizona State 27-7 13 16. Texas Tech 23-11 11 16. Clemson 25-10 17. North Carolina 27-10 21 17. North Carolina	11.			14				2	11.	Georgia Tech						5	11.	Mississippi		10	11.			
14. Arizona State 27-7 13 14. North Carolina 27-10 21 14. LSU 24-13 9 14. East Carolina 25-10 10 14. North Carolina 27-10 21 14. Louisiana State 24-13 8 15. Louisiana State 24-13 12 15. Louisiana St. 24-13 8 15. Ole Miss 25-12 11 15. Arizona State 27-7 14 15. East Carolina 25-10 9 15. East Carolina 25-10 11 16. Texas Tech 23-11 11 16. Clemson 25-11 13 16. Arizona State 27-7 13 16. Texas Tech 23-11 11 16. Clemson 25-10 11 16. Texas Tech 23-11 12 16. Georgia Tech 24-12 22 17. North Carolina 27-10 21 17. North Carolina 27-10 21 17. Ole Miss 25-12 15 17. Georgia Tech 24-12 20 17. Mississippi 25-12 15 18. Baylor 24-10 17 18. Baylor 24-10 24 18. Georgia Tech 24-12 24 18. Connecticut 23-13 25 18. Texas Tech 23-11 13 19. TCU 22-12 19 19. Baylor 24-10 24 18. Connecticut 23-13 25 18. Texas Tech 23-11 13 19. TCU 22-12 19 19. Baylor 24-10 24 18. Connecticut 23-13 25 18. Texas Tech 23-11 16. Clemson 25-10 19. Baylor 24-10 24 18. Connecticut 23-13 25 18. Texas Tech 23-11 16. Clemson 25-10 19. Baylor 24-10 24 18. Connecticut 23-13 25 18. Texas Tech 23-11 16. Clemson 25-11 16. Texas Tech 23-12 15 17. Georgia Tech 24-12 20 18. Texas Tech 23-11 13 13 13. Georgia Tech 24-12 24 18. Connecticut 23-13 25 18. Texas Tech 23-11 13 13 13. Georgia Tech 24-12 24 18. Connecticut 23-13 25 18. Texas Tech 23-11 15 15 22. Texas Christian 22-12 23 21. Texas Christian 22-12 22 23. Texas Christian 22-12 23 22. Mismi, Fla. 25-12 42 22. Texas Tech 23-11 17 21. TCU 22-12 23 21. Texas Christian 24-12 20 22. Texas Christian 24-12 20 23. Mismi, Fla. 25-12 NR 24. Ulc Irvine 24-12 22 24. Ulc Irvine 24-13 NR 25. Texas 24-1	12			10	12.	Arizona St.		9	12.			12				19	12.	Arkansas			12.	Arizona State		_
15. Louisiana State	13								.0			_					13.				13.			
16. Texas Tech 23-11 11 16. Clemson 25-11 13 16. Arizona State 27-7 13 16. Texas Tech 23-11 11 16. Texas Tech 23-11 12 16. Georgia Tech 24-12 22 22 21. North Carolina 27-10 21 17. Mississippi 25-12 15 18. Baylor 24-10 24 18. Georgia Tech 24-12 24 18. Georgia	14	. Arizona State		13	14.	North Carolina		21	14.			9	14.	East Carolina		10	14.	North Carolina		21	14.			8
17. North Carolina 27-10 21 17. Mississippi 25-12 16 17. North Carolina 27-10 21 17. Ole Miss 25-12 15 17. Georgia Tech 24-12 20 17. Mississippi 25-12 15 18. Baylor 24-10 17 18. Baylor 24-10 24 18. Georgia Tech 24-12 24 18. Connecticut 23-13 25 18. Texas Tech 23-11 13 19. Baylor 24-10 25 19. Georgia Tech 24-12 18 19. TCU 22-12 19 19. Baylor 24-10 23 19. Texas 23-15 14 19. Baylor 24-10 24 20. Texas 23-15 14 19. Baylor 24-10 24 20. Texas 23-15 14 19. Baylor 24-10 24 20. Texas 23-15 14 19. Baylor 24-10 24 24 20. Texas 23-15 14 19. Baylor 24-10 24 24 20. Texas 23-15 14 19. Baylor 24-10 24 24 20. Texas 24-12 19 19. Baylor 24-10 24 25 20. Arizona State 27-7 17 20. Clemson 25-11 17 21. TCU 22-12 23 22. Texas 24-12 19 19. Baylor 24-10 24 24 25 24. Texas 24-12 19 24 25 25-12 18 25-12				12					15.				15.			14					15.	East Carolina		
18. Mississippi 25-12 15 18. Baylor 24-10 25 19. Georgia Tech. 24-12 18 19. TCU 22-12 19 19. Baylor 24-10 23 19. Texas 23-15 14 19. Baylor 24-10 24 22-12 19 19. Baylor 24-10 23 19. Texas 23-15 14 19. Baylor 24-10 24 22-12 19 19. Baylor 24-10 24 24 18. Connecticut 23-13 25 18. Texas Tech 23-11 13 13 13 19. Texas 23-15 14 19. Baylor 24-10 24 24 18. Connecticut 23-13 25 18. Texas Tech 23-11 13 13 13 19. Texas 23-15 14 19. Baylor 24-10 24 24 18. Connecticut 23-13 25 18. Texas Tech 24-10 24 24 18. Connecticut 23-13 25 18. Texas Tech 24-10 24 24 20. Texas 23-15 14 19. Baylor 24-10 24 24 20. Texas 24-10 24 24 20. Texas 24-10 24 24 20. TCU 22-12 21 20. Arizona State 27-7 17 20. Clemson 25-11 16 21. Uclivine 21-9 15 23. Mismi, Fla. 25-12 - 22. Texas 24-12 19 24. Auburn 24-12 22 24. U.C. Irvine 21-9 15 23. Auburn 24-12 19 24. Auburn 24-12 24 24. U.C. Irvine 21-9 15 24. Clemson 25-11 16 24. Mismi (FL) 25-12 RV 24. West Virginia 22-13 NR 25. Texas 23-15 17 24. Clemson 25-11 NR 25. Texas 25-15 NR 25. Texas 23-15 17 24. Clemson 25-11 NR 25. Texas 25-15 NR	16			11												11						•		
19. Baylor 24-10 25 19. Georgia Tech. 24-12 18 19. TCÚ 22-12 19 19. Baylor 24-10 23 19. Texas 23-15 14 19. Baylor 24-10 24 20. Texas 23-15 19 20. Texas Christian 22-12 22 20. West Virginia 22-13 NR 20. TCU 22-12 21 20. Arizona State 27-7 17 20. Clemson 25-11 16 21. Ucl rivine 21-9 16 21. Louisiana Tech. 24-11 — 21. Missouri 25-12-1 NR 21. Clemson 25-11 17 21. TCU 22-12 23 21. Texas Christian 22-12 23 22. Texas Christian 22-12 23 22. Miami, Fla. 25-12 — 22. Texas Tech 23-11 15 22. Texas Christian 25-12 NR 25. West Virginia 22-13 NR 25. West Virginia 22-13 NR 26. Aluburn 24-12 19 24. Aluburn 24-12 22 24. U.C. Irvine 21-9 15 24. Clemson 25-11 16 24. Miami (FL) 25-12 NR 25. Texas 23-15 18 25. Texas 23-15 NR 26. Aluburn 24-12 29. Texas 24-14 — 25. Texas 26-11 NR 25. Texas 23-15 17 25. Texas 26-11 NR 25. Texas 23-15 17 26. Aluburn 24-12 22 27. Missouri 25-12-1 NR 25. Texas 23-15 17 26. Aluburn 24-12 22 27. Missouri 25-12-1 NR 25. Texas 23-15 17 26. Aluburn 24-12 24-12 29. Texas-Arlington 24-13 — 24-13 — 24-14 — 25. Texas 26-11 NR 25. Texas 23-15 17 25. Texas 20-15 NR 25. Texas 20-15 NR 25. Texas 23-15 17 26. Aluburn 24-12 22 27. Missouri 25-12-1 NR 25. Texas 20-15 NR 25. Texas 20-15 NR 25. Texas 20-15 NR 25. Texas 20-15 NR 25. Texas 23-15 NR 26. Aluburn 24-12 22 27. Missouri 25-12-1 NR 25. Texas 20-15 NR 25. Texas 23-15 NR 26. Aluburn 24-12 22 27. Missouri 25-12-1 NR 25. Texas 20-15 NR 25. Texas 25-15 NR 25. Texas 20-15	17.	North Carolina											17.					•						
20. Texas Christian 22-12 22 22 20. West Virginia 22-13 NR 20. TCÚ 22-12 21 20. Arizona State 27-7 17 20. Clémson 25-11 16 21. UC Irvine 21-9 16 21. Louisiana Tech. 24-11 — 21. Missouri 25-12 NR 21. Clemson 25-11 17 21. TCU 22-12 23 21. Texas Christian 22-12 23 22. Texas Christian 22-12 23 22. Missouri 25-12 NR 21. Clemson 25-11 17 21. TCU 22-12 23 21. Texas Christian 22-12 23 22. Texas Christian 22-12 23 22. Texas Christian 22-12 23 23. Missouri 25-12 NR 23-11 15 22. Texas Christian 22-13 NR 24. Auburn 24-12 18 22. Texas Christian 22-13 NR 24. Uc. Irvine 21-9 15 23. Auburn 24-12 19 24. Clemson 25-11 NR 25. Texas 22-13 NR 24. West Virginia 22-13 NR 25. West Virginia 22-13 NR 25. Florida 24-14 — 25. Tennessee 26-11 NR 25. Texas 23-15 17 25. West Virginia 22-13 NR 25. Texas 26-11 NR 25. Texas 26-12 NR 24-12 22 27. Missouri 25-12 NR 25. Texas 26-11 NR 25. Texas																								
21. UC Irvine 21-9 16 21. Louisiana Tech. 24-11 — 21. Missouri 25-12-1 NR 21. Clemson 25-11 17 21. TCU 22-12 23 21. Texas Christian 22-12 23 22. Texas Christian 22-12 23 22. Miami, Fla. 25-12 — 22. Texas Tech 23-11 15 22. Tennessee 26-11 29 22. Auburn 24-12 18 22. Tennessee 26-11 NR 23. Clemson 25-11 17 23. Texas Tech. 23-11 19 23. Miami 25-12 NR 23. West Virginia 22-13 RV 23. UC Irvine 21-9 15 24. Clemson 25-11 16 24. Miami (FL) 25-12 RV 24. West Virginia 22-13 NR 24. West Virginia 22-13 NR 25. Florida 24-14 — 25. Tennessee 26-11 NR 25. Texas 23-15 18 25. Tennessee 26-11 NR 25. Texas 23-15 17 26. Auburn 24-12 22 27. Florida Atlantic 24-11 24 28. Miami, Ohio 29-6 — 28. Miami, Ohio 29-6 — 29. UC Irvine 21-9 16 Bold indicates 2019 opponent																								
22. Texas Christian								22		_														
23. Clemson 25-11 17 23. Texas Tech. 23-11 19 23. Miami 25-12 NR 23. West Virginia 22-13 NR 24. Auburn 24-12 19 24. Auburn 24-12 19 25. West Virginia 22-13 NR 25. Florida 24-14 — 25. Tennessee 26-11 NR 25. Texas 25-15 18 25. Tennessee 26-11 NR 25. Texas 25-15 NR								-																
24. Auburn 24-12 22 24. U.C. Irvine 21-9 15 24. Clemson 25-11 16 24. Miami (FL) 25-12 RV 24. West Virginia 22-13 NR 25. Florida 24-14 - 25. Tennessee 26-11 NR 25. Texas 23-15 18 25. Tennessee 26-11 NR 25. Texas 23-15 17 26. Auburn 24-12 22 27. Missouri 25-12-1 RV																								
25. West Virginia 22-13 NR 25. Florida 24-14 — 25. Tennessee 26-11 NR 25. Texas 23-15 18 25. Tennessee 26-11 NR 25. Texas 23-15 18 25. Tennessee 26-11 NR 25. Texas 23-15 17 26. Florida St. 22-13 — 24-11 24 24-11 24 25. Texas 25-12-1 RV 28. Florida St. 28. Miami, Ohio 29-6 — 28. Florida 24-14 28 28-11 28-12 28-12 29-	_													•										
26. Florida St. 22-13 — 26. Auburn 24-12 22 27. Florida Atlantic 24-11 24 27. Missouri 25-12-1 RV 28. Miami, Ohio 29-6 — 28. Florida 24-14 28 29. Texas-Arlington 24-13 — 29. UC Irvine 21-9 16 Bold indicates 2019 opponent																		•						
27. Florida Atlantic 24-11 24 27. Missouri 25-12-1 RV 28. Miami, Ohio 29-6 - 28. Florida 24-14 28 29. Texas-Arlington 24-13 - 29. UC Irvine 21-9 16 Bold indicates 2019 opponent	2	. West Virginia	22-13	NR				-	25.	Tennessee	26-11	NR					25.	Tennessee	26-11	NR	25.	Texas	23-15	17
28. Miami, Ohio 29-6 — 28. Florida 24-14 28 29. Texas-Arlington 24-13 — 29. UC Irvine 21-9 16 Bold indicates 2019 opponent																								
29. Texas-Arlington 24-13 — 29. UC Irvine 21-9 16 Bold <i>indicates 2019 opponent</i>								24																
					28.																			
30. Nebraska * 20-10 - 30. Coastal Carolina 23-13-1 26 * <i>indicates Big Ten team</i>					29			-													Вс			
					30	. Nebraska *	20-10	-					30.	Coastal Carolina	23-13-1	26						* indicates Big T	en team	n

Bowersox Streaking

- Senior Jordan Bowersox is on a career-best 13game hitting streak.
- Bowersox is batting .392 (20-for-51) with two doubles, a triple and seven RBIs. He also has seven walks for a .458 on-base percentage.
- · The streak started Mar. 26 against Binghamton.
- He has five multi-hit games during the streak, tallying two hits against Bucknell (4/2), Indiana (4/5) and Nebraska (4/12), and three against Youngstown State (4/9) and Nebraska (4/13).

See Multiples and Streaks on Page 6

Low ERAs

- Both Mason Mellott and Dante Biasi currently boast season ERAs that rank among the top 10 all-time at Penn State for a minimum of 25 innings pitched.
- Biasi's 1.93 ERA ranks eighth and Mellott's 2.01 ERA ranks ninth.
- In the Big Ten, the figures rank third and seventh, respectively.
- Eric Mock's 2.66 ERA ranks 11th in the Big Ten. See Record Watch on Page 7

Mellott Leads the 'Pen

- Sophomore Mason Mellott has emerged as Penn State's relief ace. He is 4-2 and has four saves, factoring in on eight of Penn State's 17 wins.
- Mellott leads the bullpen with a 2.01 ERA that ranks seventh in the Big Ten.
- Mellott is third on the team in innings pitched with 44.2 and leads the team with 14 appearances.
- Mellott's four saves this season match his season total from 2018.
- Mellott's four wins are the most by a PSU reliever since Nick Distasio and Dakota Forsyth both won four games each in 2017.
- In part by virtue of Penn State surpassing last season's win total, Mellott's four wins are the most by a Penn State pitcher since Sal Biasi won five games in 2017.
- Mellott's save at Indiana was the eighth of his career, moving him up to a three-way tie for seventh in program history. Next on the list is Jeff Emerlich with 9 (1993-96)

See Record Watch on Page 7

The Train is Chugging

- LHP Dante Biasi leads the Big Ten and is 23rd in the NCAA with 70 strikeouts, and his 12.27 strikeouts per nine innings also leads the Big Ten and ranks 25th in the country.
- Biasi has held opponents to one earned run or less in seven out of nine starts this season.

- Biasi's 5.08 hits allowed per nine innings leads the Big Ten and ranks 16th in the NCAA.
- Biasi's WHIP of 1.01 ranks ninth in the Big Ten.
- Biasi's 13 strikeouts against UMass Lowell (3/15) were the most strikeouts by a Penn State pitcher since Alan Stidfole stuck out 13 against Northwestern on April 10, 2005.
- Biasi followed that performance with 12 strikeouts against Minnesota, becoming the first Penn State pitcher to strikeout 10 or more batters in back-toback appearances since at least 2004.
- Biasi's 25 strikeouts in consecutive appearances are the most by a Penn State pitcher since at least 2004.

Milestones

- Head coach Rob Cooper earned his 400th career win against Youngstown State (4/9).
- Senior Ryan Sloniger is one home run shy of 10 for his career.
- Senior Jordan Bowersox tallied his team-best 150th career hit against Minnesota and played in his 150th game in the series finale at Indiana, while Sloniger reached the same milestone ni the first game of a doubleheader against Nebraska. Fellow senior Conlin Hughes leads the team with 174 games played.
- Sophomore Dante Biasi surpassed 100 career strikeouts with his 12-strikeout effort against Minnesota and now has 121. Of those 121 career strikeouts in 108.2 career innings pitched and 21 starts, 25 of them came in back-to-back starts against UMass Lowell (3/15) and Minnesota (3/23) (13.0 IP).
- Redshirt junior Eric Mock is Penn State's career leader for strikeouts with 130. He surpassed 100 with a six-strikeout effort against No. 21 Duke on Mar. 3.

The Smallest Swinging the Biggest Bats

- Gavin Homer is Penn State's shortest player at 5-9 and Kris Kremer is the lightest at 166 pounds, but the two are the teams leading sluggers.
- Homer and Kremer lead the team with four home runs each.
- Homer most recently hit a home run at Indiana (4/6).
- Kremer hit his fourth of the season against Pitt (4/10), taking a favorable bounce off the center field wall for an inside-the-park home run.
- All four of Kremer's home runs have come against ACC teams, as he hit three in a game against No. 21 Duke (3/1).
- Homer leads the team with 14 extra-base hits (9 doubles, 1 triple, 4 home runs), while Kremer is second with 11 extra-base hits (5 doubles, 2 triples, 4 home runs).

HONORS & AWARDS

DANTE BIASI

Big Ten Pitcher of the Week (4/8) Big Ten Players to Watch List D1Baseball No. 26 Big Ten Prospect - 2019 Draft

BAILEY DEES

D1Baseball No. 15 Big Ten Prospect - 2020 Draft

PARKER HENDERSHOT

Big Ten Players to Watch List

KRIS KREMER

Collegiate Baseball National Player of the Week (3/4) USA Baseball Golden Spikes Award Performance of the Week Nominee (3/4) Daily Collegian Athlete of the Week (3/6)

CONOR LARKIN

D1Baseball No. 23 Big Ten Prospect - 2020 Draft

RYAN SLONIGER

Big Ten Players to Watch List

HOME RUN TRACKER

ı								_				
	#	Player	Gm	Date	Opponent	Pitcher	On	Inn	Out	Ct	Score	Final
	1.	Robison	3	Feb 17	vs Monmouth	Houghton, N	.* 0	4	0	1-0	3-1	W, 6-4
	2.	Homer	4	Feb 24	vs Fairfield	Halpin	0	11	2	0-1	4-4	W, 5-4
	3.	Bowersox	6	Feb 25	vs Fairfield	Sansone	2.	1	2	1-1	0-0	W, 4-2
	4.	Kremer	8	Mar 02	vs Duke	Jarvis, B	.1	1	2	1-0	1-0	W, 8-7
	5.	Kremer	8	Mar 02	vs Duke	Chillari, B.	* 0	6	0	0-0	4-7	W, 8-7
	6.	Kremer	8	Mar 02	vs Duke	Davis, H.	.1	7	0	1-0	6-7	W, 8-7
	7.	Homer	9	Mar 03	vs Duke	Stinson, C.	* 0	. 1	0	1-0	0-0	L, 2-9
	8.	Nadeau	12	Mar 10	at UCF	Holloway, T.	* 0	6	0	1-1	1-2	W, 11-5
	9.	Homer	12	Mar 10	at UCF	Hakanson, J.	3	7	2	3-2	4-3	W, 11-5
	10.	Bowersox	12	Mar 10	at UCF	Whitehead, J	J 0	7	2	3-1	8-3	W, 11-5
	11.	Sloniger	14	Mar 15	UMass Lowell	Metelski	* 0	7	0	0-0	1-1	W, 3-1
	12.	Williams	15	Mar 16	UMass Lowell	Rand	.1	3	0	1-2	0-0	W, 7-6
	13.	Sloniger	19	Mar 24	Minnesota	Culliver	.1	6	2	0-0	1-7	L, 6-8
	14.	Hughes	25	Apr 05	at Indiana	Bierman	0	7	1	1-2	1-0	W, 3-0
	15.	Homer	27	Apr 06	at Indiana	Saalfrank	0	3	1	2-0	1-0	L, 2-3
	16.	Williams	28	Apr 09	Youngstown St	. Matthews	2.	2	2	3-2	7-3 \	N, 16-15
	17.	Kremer	29	Apr 10	Pittsburgh	Cappas	0	2	1	2-1	0-0	L, 2-7
	* -	leadoff hom	erun									

			Position								Batting Order										
Player	GS	р	С	1b	2b	3b	ss	lf	cf	rf	of	dh	1st	2nd	3rd	4th	5th	6th	7th	8th	9th
23 Kremer, Kris	32				13		1	16		2			7		7	5	7	6			
9 Hendershot, Park	32			28								4			13	17	2				
13 Bowersox, Jorda	32								32				1	22	2		6	1			
2 Hughes, Conlin	30						30												8	9	13
40 Homer, Gavin	30				18			9				3	19		1		1	2		2	5
11 Sloniger, Ryan	26		16	3								7		3	2	5	10	4	2		
14 Hippenhammer,	20							1		17		2							7	3	10
4 Klemann, Connor	19				1	17						1		1	6	3		5	2	1	1
39 Padilla, Jacob	16		14									2				1	3	7	3	2	
33 Williams, Justin	15					15												2	5	6	2
34 Ford, Ryan	11							1		3		7	2	1	1	1	1	2	1	2	
17 Robison, Curtis	10									10								2	4	4	
44 Dees, Bailey	9	9																			
38 Biasi, Dante	9	9																			
27 Sbranti, Shea	8		2	1								5		5			1			2	
12 Mock, Eric	7	7																			
20 Nadeau, Mason	6							5				1	3				1	1		1	
3 Bartels, Cole	3	3																			
25 Larkin, Conor	3	3																			
36 Shingledecker, T	1	1																			
7 Payton, Isaiah	1						1														1

MULTIPLES & STREAKS

MULTIPLE HIT GAMES	2	3	4	5+	Tot
Hendershot, Parker	10	1	-	-	11
Bowersox, Jordan	6	5	-	-	11
Homer, Gavin Kremer. Kris	5 3	1	2	-	6 5
Hughes, Conlin	5	_	_	_	5
Hippenhammer, Mac	2	2	-	-	4
Sloniger, Ryan	3	1	-	-	4
Williams, Justin	1	2	-	-	3
Klemann, Connor Ford, Ryan	2	1	-	-	3
Padilla, Jacob	2	_	_	_	2
Robison, Curtis	1	-	-	-	1
TEAM	42	13	2	0	57
MULTIPLE RBI GAMES					
MULTIPLE RDI GAMES	2	3	4	5+	Tot
Kremer, Kris	4	1	-	1	
		- 1	-	- 1	6
Williams, Justin	1	1	1	-	3
Hendershot, Parker	1	i -	1	- -	3 2
Hendershot, Parker Hughes, Conlin	1 1 1	1 - 1		- - -	3 2 2
Hendershot, Parker Hughes, Conlin Ford, Ryan	1 1 1 1	1 - 1 1			3 2 2 2
Hendershot, Parker Hughes, Conlin	1 1 1 1 1	1 - 1		- - - -	3 2 2 2 2 2
Hendershot, Parker Hughes, Conlin Ford, Ryan Bowersox, Jordan	1 1 1 1 1 1 2	1 - 1 1	i - -		3 2 2 2 2 2 2 2
Hendershot, Parker Hughes, Conlin Ford, Ryan Bowersox, Jordan Homer, Gavin Sloniger, Ryan Klemann, Connor	1 1 1 1 1	1 - 1 1	i - -	-	3 2 2 2 2 2 2
Hendershot, Parker Hughes, Conlin Ford, Ryan Bowersox, Jordan Homer, Gavin Sloniger, Ryan Klemann, Connor Robison, Curtis	1 1 1 1 1 1 2	1 - 1 1	i - -	-	3 2 2 2 2 2 2 2
Hendershot, Parker Hughes, Conlin Ford, Ryan Bowersox, Jordan Homer, Gavin Sloniger, Ryan Klemann, Connor	1 1 1 1 1 1 2	1 - 1 1	i - -	-	3 2 2 2 2 2 2 2

HITTING STREAKS

	Longest	Current
Bowersox, Jordan	13	13
Homer, Gavin	7	2
Kremer, Kris	7	-
Sloniger, Ryan	6	-
Hippenhammer, Mac	5	-
Williams, Justin	4	-
Ford, Ryan	4	-
Hendershot, Parke	4	1
Klemann, Connor	3	-
Hughes, Conlin	3	-
Nadeau, Mason	2	-
Padilla, Jacob	2	-
Payton, Isaiah	1	1
Sbranti, Shea	1	-
Robison Curtis	1	_

REACHED BASE STREAKS

	Longest	Current
Kremer, Kris	18	-
Bowersox, Jordan	13	13
Padilla, Jacob	13	-
Hendershot, Parker	10	1
Homer, Gavin	8	2
Hughes, Conlin	8	8
Sloniger, Ryan	6	1
Klemann, Connor	5	-
Hippenhammer, Mac	5	-
Ford, Ryan	5	-
Williams, Justin	4	-
Robison, Curtis	4	-
Sbranti, Shea	3	-
Nadeau, Mason	2	1
Orndorff, Derek	1	1
Payton, Isaiah	1	1

Biasi Named Big Ten Pitcher of the Week

- **Dante Biasi** was named the Big Ten Pitcher of the Week Apr. 8 after a leading the Nittany Lions to shutout win over Indiana (4/5).
- Biasi struck out nine and allowed just two hits and a walk in 6.1 innings against the Hoosiers, the nation's top home run hitting team, earning his second combined shutout of the season.
- The shutout win was Penn State's first in a Big Ten game since defeating Maryland, 2-0, on April 30, 2016, and first shutout win over Indiana since April 30, 2006.
- Biasi is Penn State's first Big Ten Pitcher of the Week since Steven Hill earned the honor on April 23, 2012 following a no-hitter against lowa.

Williams Dominant Against Pitt

- Freshman infielder Justin Williams was dominant against Pitt with a pair of three-hit games.
- He went a combined 6-for-9 with five RBIs and two doubles over the two-game, home-and-home series with the Panthers.
- Williams went 3-for-5 with a two-run double and four total RBIs at Pitt (3/12) in his first career start
- In the second game (4/10), he went 3-for-4 with an RBI-double.

Double Duty

- OF Mac Hippenhammer is one of four FBS football players also playing baseball this season, according to a national survey of baseball SIDs.
- At Indiana, Hippenhammer played baseball against a team he previously played football against for the first time, as he played in Penn State football's game at Indiana on Oct. 20, 2018.
- Hippenhammer also saw action against Pitt on the gridiron and baseball diamond in 2018-19.
- Hippenhammer is the only one of the four to play in more than four games, appearing in 12.
- Hippenhammer had one start and caught six passes for 103 yards and a touchdown during the 2018 football season.
- Hippenhammer made his first baseball start of the season against No. 21 Duke (3/3). He led the team with his first-career multi-hit game, tallying a careerhigh three.

Name	Team	BB	FB	B/P	F/P	FGP
Mac Hippenhammer	Penn State	So.	R-Fr.	OF	WR	12
Brad Cumbest	Mississippi St.	Fr.	Fr.	OF	TE	3
Trey Lowe III	West Virginia	RFr.	Fr.	OF	QB	1
Connor Noland	Arkansas	Fr.	Fr.	RHP	QB	4

Walk-Off Win

- Penn State earned a wild walk-off win over Youngstown State (4/9).
- It was Penn State's fifth walk-off win of the season.The Penguins erased an early eight-run deficit, but
- The Penguins erased an early eight-run deficit, but Penn State rallied back with three runs in the bottom of the ninth inning for a 16-15 win.
- Penn State led 11-3 after a 10-run second inning, but Youngstown State scored in five-straight innings, starting in the fourth, to take a 15-13 lead into the ninth inning. However, a sacrifice fly by designated hitter Ryan Ford capped a three-run inning for the walk-off win.
- Penn State's 16 runs were a season high and the most in a game since a 20-12 win at Lafayette on April 6, 2016, and the 31 combined runs were the most in a Penn State game since the 32 runs were scored in that Lafayette game.
- The Nittany Lions totaled 13 hits and drew nine walks and three hit by pitches with four posting multi-games and five driving in multiple runs. All nine batters reached base at least once and eight reached at least twice, while eight of nine scored at least one run.
- Penn State's 10 runs in the second inning were its most in a single frame since at least 2004. The Nittany Lions sent 13 batters to the plate with Ford tallying two of Penn State's six hits in the inning.
- Penn State's other walk-off wins came against Monmouth (2/15), Fairfield (2/24) and UMass Lowell (3/16, 17).

MEDLAR FIELD AT LUBRANO PARK

	W	L	GP	%
2007	17	6	23	.739
2008	15	9	24	.625
2009	10	11	21	.476
2010	13	9	22	.591
2011	14	7	21	.667
2012	18	5	23	.783
2013	9	11	20	.450
2014	8	9	17	.471
2015	13	7	20	.650
2016	15	11	26	.577
2017	10	13	23	.435
2018	8	13	21	.381
2019	6	8	14	429
TOTAL	156	119	275	.567

	TOP N	IEDLAR C	ROWDS	3
	Date	Opponent	Result	Total
1.	Apr. 21, 2007	N'western* (DH)	W, 1-0; W, 11-5	3,946
2.	Apr. 19, 2008	Indiana* (DH)	W, 8-1; W, 3-2	3,739
3.	Apr. 24, 2009	Illinois*	L, 3-7	3,279
4.	Apr. 25, 2009	Illinois*	L, 5-11	2,749
5.	Apr. 18, 2008	Indiana*	W, 7-3	2,596
6.	Apr. 20, 2007	Northwestern*	W, 7-6	2,232
7.	May 7, 2016	#10 TCU (DH)	L, 2-6; L, 4-5	2,185
8.	Apr. 22, 2017	Northwestern	L, 4-7	2,074
9.	May 1, 2010	Michigan State*	W, 22-5	2,061
10.	Apr. 5, 2008	#22 Michigan* (DH)	L, 0-1; L, 3-6	2,026

Wright State Reunion

- Twice this season, head coach Rob Cooper faced a former Wright State Raider who is now a head coach.
- Cooper went 3-3 against his former Raiders, going 1-2 against Indiana and 2-1 against UCF.
- Current Indiana head coach Jeff Mercer played for Cooper at Wright State (2008-09) and was the head coach at Wright State from 2016-18.
- Additionally, Indiana pitching coach Justin Parker also played for (2007-08) and coached under (2011-13) Cooper at Wright State.
- Mercer took the Wright State job when Greg Lovelady left to take the same position at UCF following the 2015 season.
- Penn State played UCF in a three-game series on its spring break trip, taking two of three games.
- Lovelady was Cooper's successor following the 2013 season when Cooper took the Penn State job.

Spring Break Success

- The Nittany Lions took two of three at UCF. The Knights entered the series with two wins over ranked opponents and were one of the first four team's left out of last season's NCAA Tournament.
- Penn State snapped a four-game losing streak against nationally-ranked teams against No. 21 Duke earning its first top-25 win since defeating No. 22 Nebraska, 8-7, May 18, 2017.
- Penn State earned its first win over a nationallyranked opponent away from home since defeating No. 19 Purdue, 16-6, April 1, 2012.

Kremer Has A Day

- OF Kris Kremer was named as one of Collegiate Baseball's National Players of the Week and was a nominee for USA Baseball's Golden Spikes Award Performance of the Week after hitting the first three home runs of his career, tying the team record, to lead the Nittany Lions past No. 21 Duke, 8-7, Saturday, Mar. 2.
- Kremer also set career bests going 4-for-4 with six RBIs.
- Kremer was one of 19 honorees by Collegiate Baseball and one of four nominees for the USA Baseball Award. In fan balloting, Kremer finished second for the USA Baseball honor.
- Kremer is the third Nittany Lion to ever hit three home runs in a game, joining Adam Beers (1998) and John Schreiner (1990).
- Kremer's six RBIs were the most by a Nittany Lion in a game since Aaron Novak drove in eight runs at Charleston Southern on March 8, 2015.

Three-Homer Games

- After going six seasons without hitting three or more home runs in a game, Penn State accomplished the feat twice in a span of five games.
- Kris Kremer single-handedly hit three home runs for Penn State against No. 21 Duke (3/2), and then Mason Nadeau, Gavin Homer and Jordan Bowersox each hit home runs at UCF (3/10).
- Prior to Penn State's spring break trip, the last time it totaled three or more home runs in a game was May 12, 2012 against Illinois. It also totaled four home runs April 1, 2012 at Purdue.

Dominant Start

- Penn State's 13-3 start was its best since 1980.
- Penn State held Monmouth scoreless for 21.1 innings to open the season. The eight hits allowed to Monmouth were Penn State's fewest in a threegame span since at least 2004.
- Penn State earned its first Opening Day shutout since 1977 and first back-to-back season-opening shutouts in program history.
- Overall, the shutout was Penn State's first since April 30, 2016, when it blanked Maryland, 2-0.
- Penn State went undefeated in February for the first time in program history.
- Penn State's 10 wins before playing a home game since winning 12 of 18 games before the 2011 home opener.
- In terms of winning percentage, Penn State's .769 start prior to playing a home game ranks as the best in the current scheduling era. In 1983, Penn State first started playing games in late February/early March, and enjoyed its best road/neutral start in 2000 (13-5:.722).
- Junior college transfer Jacob Padilla reached base in his first 12 games as a Nittany Lion.

The Team

- Penn State is carrying the NCAA maximum 35 studentathletes on its roster, which includes 23 returners and 12 newcomers.
- Returning starting position players include: C **Ryan** Sloniger, C/IF Shea Sbranti, IF Conlin Hughes, IF Parker Hendershot, IF Connor ΟF Klemann, Jordan Bowersox and OF Curtis Robison
- LHP Dante Biasi returns to the weekend rotation after starting last season as a redshirt freshman, while RHP Bailey Dees and RHP Eric Mock both made four starts each last season.
- Newcomers include transfers and seven freshmen.
- Penn State is a sophomore heavy team with 15 studentathletes in their second year of eligibility.

RECORD TRIPLES (Season) Kevin Billotte Sean Deegan Jordan Steranka Sean Deegan 2010 2007 Joe Blackburn Russ Mushinsky Michael Campo 2000 8. 4 14 times, most recently Jim Haley 2015 -- 2 Kris Kremer 2019 Parker Hendershot 2019 HIT BY PITCHES (Career) Michael Campo 25 Scott Gummo 2004-06 1998-2001 Chris Netwall 22 20 20 Jim Haley Joey DeBernardis 2009-12 James Coates 2013-16 2010-13 2007-10 Luis Montesinos Louie Picconi 2007-10 Aaron Greenfield 2003-06 Chris Franks 15 Jordan Bowersox 2016-pres.

1995

2011 2011

HI	T BY	PITCHES (Season)	
1.	16	Scott Gummo	2006
2.	14	Michael Campo	1999
		Chris Franks	1984
4.	12	Shea Sbranti	2018
5.	11	Michael Campo	1998
6.	10	Michael Campo	2000
		James Coates	2016
8.	9	Joey DeBernardis	2012
		Michael Milliron	2005
		Jim Haley	2014
	6	Gavin Homer	2019
	5	Jordan Bowersox	2019
	5	Jacob Padilla	2019

ST	OLE	N BASES (Care	eer)
1.	62	Zack Smithlin	2000-03
2.	57	Michael Campo	1997-2000
3.	50	Doug Keener	1984-87
4.	41	Sean Deegan	2009-12
5.	39	Kevin Billotte	1995-98
6.	37	Dave Hall	1990-94
7.	36	Greg Vogel	1973-76
8.	35	Derek Bochna	1992-95
		Steve Snyder	2010-14
		Blake Lynd	2009-11
		Greg Guers	2013-16
	27	Jordan Bowerso	x 2016-pres.

W	ΑT	CH	
1. 2. 3. 4. 5. 6. 7. 8. 9. 10.	1903 1193 1119 1058 1041 1015 946 907 871	TS (Career) Cory Wine Phil Bertolotti Clint Eury Joey DeBernardis J.J. White Chris Netwall Ryan Sloniger Matt Harter Todd Stoner Jared Sadlowski	2006-09 1993-96 2002-05 2009-12 2012-15 998-2001 016-pres. 2001-04 1986-89 1994-97
1. 2. 3. 4. 5. 6. 7. 8	135 116 108 105 99 97 96 91	OUTS (Season) Nate Bump Ed Drapcho Mitch Lukevics Bob Fenton Ed Drapcho Pete Yodis Cal Emery T. I. Macy	1998 1957 1975 1963 1955 2000 1957 2009

	- 70	Sal Biasi Dante Biasi	2017 2019
9	SAVE	S (Season)	
1		Jack Anderson	2016
2	2. 11	Drew O'Neil	2008
		Drew O'Neil	2007
4	1. 7	Dave Walkling	2012
		Shawn Fagan	1998
6	5. 6	Scott Russo	2000
		Clint Eury	2004
8	3. 5	Jeff Emerich	1995
		Mike Watson	2000
		Clint Eury	2005
		Josh Palm	2005
		Ryan Ignas	2009
		Ryan Ignas	2011
		Jack Anderson	2014
		Jack Anderson	2015
-	- 4	Mason Mellott	2019

2002

9. 88 Mike Watson

	4	Mason Mellott	2019
SA	VES	(Career)	
1.	25	Jack Anderson	2013-16
2.	22	Drew O'Neil	2007-08
3.	15	Clint Eury	2002-05
4.	11	Shawn Fagan	1997-2000
5.	10	Ryan Ignas	2009-11
6.	9	Jeff Emerich	1993-96
7.	8	Kevin Damiano	2000-03
		Josh Palm	2002-05
		Mason Mellott	2018-pres.
9.	7	Dave Walkling	2011-13
		C ++ D	1000 2000

1998-2000

EARNED RUN AVG. (Season) 0.72 Rick Sherkel 1971 0.95 Bob Fenton 1.02 Rick Sherkel 1961 1.07 Denny Lingenfelter 1966 1.16 Mitch Lukevics 1.34 Drew O'Neil 1975 2007 1.88 Drew O'Neil 2008 1.93 Dante Biasi 2019 1.99 Mason Mellott 2.05 Joe Kurrasch 2012

Scott Russo

REC	DR	D W	// : :	IN:			
Total						.17-	15
Conference							
Non-Conf							
Home							
Away							
Neutral							
Day							
Night							
vs Left							
vs Right							
l-Run games							
2-Run games							
5+Run games							
Extra inns							
Shutouts							
Scoring 0-2 runs							
Scoring 3-5 runs							
Scoring 6-9 runs							
Scoring 10+ runs							
Opponent 0-2 runs.							
Opponent 3-5 runs							
Opponent 6-9 runs .							
Opponent 10+ runs .							
Scored in 1st inning.							
Scores first							
Opp. scores first							
After 6 leading							
After 6 trailing							
After 6 tied						4-	-4
After 7 leading							
After 7 trailing							
After 7 tied							
After 8 leading							
After 8 trailing							
After 8 tied							
Hit O home runs							
Hit 1 home run						7-	-4
Hit 2+ home runs						2-	0
Opponent 0 home r							
Opponent 1 home ru	ın					0-	-4
Opponent 2+ HRs						2	-3
Made 0 errors							
Made 1 error							
Made 2+ errors						6-	-9
Opp. made 0 errors.							
Opp. made 1 error						4-	-6
Opp. made 2+ errors	S					7-	-4
Out-hit opponent							
Out-hit by opponent	t					2-1	0
Hits are tied						5	-1
Inning-by-inning summar	У						
1 2 3 4	5	6		8		Ex	Tot
DSII 22 24 15 7	10	16	17	1	15	7	1/

							16 16					
Record when team scores: Runs 0 1 2 3 4 5 6 7 8 9 10-												
	W-L	0-2	1-3	0-5	3-2	1-0	3-1	2-2	3-0	1-0	1-0	2-0

Reco	rd wh	en op	poner	ıt sco	res:						
Runs	0	1	2	3	4	5	6	7	8	9	10
W-L	3-0	1-1	3-1	3-3	2-1	5 2-3	1-0	1-2	0-1	0-1	1-

Reco	rd wh	en lea	iding a	after:				
lnn.	1	2	3	4	5	6	7	8
W-L	5-5	7-8	9-6	8-4	11-4	6 10-2	14-0	13-0

VECO	IU WII	en ua	IIIIIY (men.				
Inn.	1	2	3	4	5	6	7	8
W-L	2-4	4-3	5-7	4-9	3-7	3-9	0-11	2-13

Reco	rd wh	en tie	d afte	r:				
Inn.	1	2	3	4	5	6	7	8
W-L	10-6	6-4	3-2	5-2	3-4	6 4-4	3-4	2-2



The 2019 baseball season will be Rob Cooper's sixth as head coach of the Nittany Lion baseball program. Cooper was selected as the 14th head baseball coach in Penn State history on August 9, 2013. Not shy about stating his ultimate goal of returning Penn State to Omaha in June, the Lions have made significant strides under his leadership.

Program highlights under his guidance include four players drafted and five total signed by MLB teams in the last three seasons, ending a three-year drought, and the winningest season since 2012. However, his strong belief in the first part of the term "student-athlete" is perhaps the top reason he has proven to be an excellent fit at Penn State. Even with state-of-the-art facilities, the chance to take on elite competition and a program history that includes five trips to the College World Series, Cooper cites the value of a Penn State degree as one of the top reasons to play baseball at Penn State.

In 2018, Justin Hagenman joined Sal Biasi, Jim Haley and Jack Anderson as recent Nittany Lion draft selections, while fellow pitcher and Cooper's first Penn State signee, Taylor Lehman, signed as a free agent with the Phillies. Hagenman was selected by the Dodgers in the 23rd round with the 704th overall pick, becoming the third Penn State pitcher to be drafted in the past three years, joining Royals' 2017 selection Biasi (11th round) and Mariners' 2016 selection Anderson (23rd round). Before Anderson's selection in 2016, just one Penn State pitcher had been taken in the previous six years (Joe Kurrasch, 2012, 8th round, Giants). Biasi was also the highest Nittany Lion pick overall in five years. A member of Cooper's first full recruiting class, Biasi led Penn State during the 2017 season, earning All-Big Ten second team honors following a career year with 8s strikeouts - the most by a Nittany Lion pitcher since 2009 and tied for the ninth-most in a single season at Penn State.

Hagenman is the 11th player to be drafted during Cooper's career as a head coach and the fourth in his tenure at Penn State. During a successful nine-year stint as the head coach at Wright State, seven of the players were drafted, including eventual Major Leaguer Joe Smith, and 12 more signed professional free agent contracts. Haley played all three seasons at Penn State under Cooper, while Anderson dramatically improved over his final three seasons to become Penn State's all-time leader in appearances and saves.

Penn State baseball's trip to Cuba prior to the 2016 season is perhaps the best example of Cooper's commitment to the first part of the "student-athlete" term. The Nittany Lions attended academic lectures and toured Havana, becoming the first NCAA Division I team to compete against a Cuban National Series team, the first U.S. beam at any level to defeat a Cuban National Series team, the first U.S. baseball team to play in Cuba since restoration of diplomatic ties with Cuba, the second NCAA team to play in Cuba since restoration of diplomatic ties (Coastal Carolina men's basketball, August 2015) and the fifth NCAA Division I baseball team to compete in post-revolutionary Cuba. The harmony between academics and athletics was on full display, as multiple Penn State professors and a group of iournalism students also joined the travel party.

The rare, once-in-a-lifetime experience helped bring a young Penn State team together, and the Lions went on to earn their first winning record (overall and conference) since 2012. The starting lineup included at least three freshmen in all but six games and five to six freshmen in 19 games, and took on nine eventual NCAA Tournament teams, including a three-game series at home against College World Series participant TCU. The Lions' 28 wins were a 10-win improvement over the previous season, and its 12 Big Ten wins doubled the 2015 total. The season ended with a 12-inning, walk-off victory. Haley and Anderson were the first drafted out of Penn State since 2012, and Anderson and senior outfielder Greg Guers became the program's first All-Big Ten picks also since 2012. Hagenman became Penn State's first Louisville Slugger Freshman All-American since 1997.

In his five seasons at Penn State, Cooper's student-athletes have earned Academic All-Big Ten honors 49 times, including

Anderson, who in 2016 became the first Nittany Lion in six years to be named to the CoSIDA Academic All-District team. As a military history buff, Cooper's speeches to the team often include historical references. arranged to He even have the team visit the headquarters of the Navy

SEAL Team VI headquarters and speak with a pair of Navy SEALs - one a Penn State alum - during a travel day on the team's 2015 spring break trip.

The Lions started making gains during his second season in Happy Valley in 2015. Penn State totaled 18 wins against a schedule ranking in the bottom third nationally during his inaugural campaign in 2014, but rose to the challenge the following season, matching the previous season's 18 wins despite playing a schedule that ranked in the upper third in difficulty and involved 10 games against Top 25 opponents. The Nittany Lions rallied from a 7-0 deficit against No. 21 Indiana for their first win over a ranked opponent in three seasons and gave eighth-ranked Illinois its biggest scare during its record winning streak, battling for 15 innings. Penn State ultimately won one more conference game than the year before, despite the Big Ten enjoying arguably its most competitive season to date with a league-record five teams earning NCAA Tournament bids.

Shortly after Cooper accepted the PSU head coaching position in 2014, the California native traveled to Taichung, Taiwan to serve as the head coach of USA Baseball's 18U National Team at the IBAF U18 World Cup. Cooper steered Team USA to an 8-1 record in World Cup play, including seven consecutive victories to win the gold medal.

Not long after the triumph in Taiwan, Cooper received one of the highest honors bestowed in the profession, as he was announced as the Rod Dedeaux USA Baseball Coach of the Year. With the honor, Cooper became just the 16th individual in the award's history to receive the accolade, joining the likes of Scott Brosius, Davey Johnson and Tommy Lasorda.

Cooper was also a member of the coaching staff for the 2007 and 2009 USA College National teams. The 2007 team earned a silver medal at the Pan Am Games in Rio de Janeiro, Brazil. Fourteen of the 20 players on the 2007 team reached the Major Leagues, including 2013 All-Star Pedro Alvarez. Fourteen of the 22 members of the 2009 team also reached the Major Leagues, including 2015 All-Stars Gerrit Cole and Yasmani Grandall.

Cooper brought an accomplished resume to Penn State that included three NCAA Tournament appearances as a head coach at Wright State and five more at various stops as an assistant coach, including two trips to the College World Series with Miami (Florida). Cooper was twice named the Horizon League Coach of the Year and guided Wright State to three league tournament championships and two regular-season championships after the team suffered six losing seasons in the seven years before his arrival.

Cooper methodically built Wright State into a perennial contender in the Horizon League with seven 30-win seasons, two Horizon League regular-season titles, three Horizon League Tournament crowns and six Horizon League Championship game appearances. In nine seasons starting in 2005, Cooper accumulated a 286-230 record, including a pair of wins over No. 1-ranked opponents Virginia (3/5/10) and Georgia (3/24/09). He was named the Horizon League Coach of the Year in 2010 and 2011.

Cooper guided 47 players to all-conference accolades and 18 to all-newcomer honors. He also produced five Horizon League Players of the Year, one Pitcher of the Year, three Relief Pitchers of the Year and two Newcomers of the Year.

The 2011 season saw Cooper record his 200th coaching victory and earn the Horizon League Coach of the Year award

THE COOPER FILE

B.A. Miami University
In Sixth Season as Penn State's Head Coach
In 13th Season as a Head Coach at the Collegiate Level
Three NCAA Tournament Appearances
Four Horizon League Championships
One Gold Medal with USA Baseball
Rod Dedeaux USA Baseball Coach of the Year

School	Year	Overall	Win%	Conference	Win%
Wright State	2005	26-33	.441	11-9 Horizon	.550
Wright State	2006	32-27	.593	17-13 Horizon	.567
Wright State	2007	36-22	.621	21-9 Horizon	.700
Wright State	2008	30-23	.566	16-6 Horizon	.727
Wright State	2009	33-30	.524	14-12 Horizon	.538
Wright State	2010	31-25	.554	17-6 Horizon	.739
Wright State	2011	36-19	.655	16-7 Horizon	.696
Wright State	2012	37-21	.638	20-10 Horizon	.667
Wright State	2013	25-30	.455	9-12 Horizon	.429
Penn State	2014	18-32	.360	5-18 Big Ten	.217
Penn State	2015	18-30	.375	6-16 Big Ten	.273
Penn State	2016	28-27	.599	12-12 Big Ten	.500
Penn State	2017	18-37	.327	4-20 Big Ten	.167
Penn State	2018	15-34	.306	3-21 BigTen	.125
Penn State	2019	17-15	.531	1-10 Big Ten	.000
Penn State	6 Seasons	114-175	.394	31-97 Big Ten	.242
Career	15 Seasons	400-405	.497	172-181	.487

for the second consecutive year. The Raiders won their secondstraight Horizon League regular season title with a 16-7 record, claimed the league tournament crown by winning threestraight games and advanced to the NCAA Regionals in Colleg-Station, Texas. In 2010, the Raiders won the Horizon League regular-season title with a mark of 17-6, the first regular-season conference crown for the program since the 1997 squad won the Midwestern Collegiate Conference title. The 2009 Wright State Raiders compiled a 33-30 overall record and returned to the NCAA Tournament following a Horizon League Tournament chamoionship.

At season's end in 2008, Cooper watched as a school and Horizon League-record three players were drafted during the 2008 Major League Baseball First Year Player Draft. In 2007, Wright State enjoyed one of the most prolific offensive seasons in school history as it broke three career records and 11 single-season school records. Ross Oeder, a former assistant coach on Cooper's staff, was named the Horizon League Player of the Year and garnered second-team All-America Honors. The 2006 edition of the Raiders set six school records and posted the most season wins in five years. Cooper's squad defeated nationally-ranked TCU on the road, topped national-powerhouse Notre Dame in South Bend and was on the brink of an upset against eventual National Champion Oregon State in the NCAA Corvallis Regional.

Before arriving at Wright State, Cooper served as the hitting coach, recruiting coordinator and bench coach at Oral Roberts University. A perennial power of the Mid-Continent Conference (now Summit League), ORU advanced to the finals of the NCAA Austin Regional in 2004, beating TCU twice before falling to Texas, 7-3 and 7-5. The Golden Eagles finished with an overall mark of 50-11 in 2004 and had five players selected in the Major League Baseball draft, two honored as All-Americans by the ABCA and three named All-Americans by the College Baseball Insiders website.

Cooper began his coaching career at national power Miami, spending two seasons (1994-95) as a student/graduate assistant on the Hurricanes' staff. While at Miami, Cooper helped the Hurricanes to College World Series berths in 1994 and 1995. Cooper spent the 1996 season as an assistant and team academic coordinator at Wake Forest, then moved on to Tulane for the next two seasons, serving as the Green Wave's hitting coach. In 1997, the Green Wave won the Conference USA regular-season crown, and in 1998, they advanced to the NCAA Tournament. Cooper left Tulane following the 1998 season and returned to Sacramento City College, where he starred in the early 1990's before lettering at Miami in 1993.

Álong with his college coaching experience, Cooper also was an associate scout for the Los Angeles Dodgers from 1990-92 and has been selected to four coaching stints with USA Baseball in 2000, 2007, 2009 and 2013.

Cooper earned his bachelor's degree in psychology from Miami in 1994 and a master's in sports sciences/administration from Miami in 1996. He is married to his wife, Maureen, and has two sons, Jake and Tyson.



	CAREER VS. ILLINOIS														
ERA	W-L	G/GS	CG	SV	ΙP	Н	R	ER	BB	K B/avg					
			ŀ	las no	ot app	beare	d								

SEASON NOTES vs. Monmouth (2/15): Threw five shutout innings, allowing three hits and two walks with four strikeouts in a no-decision ... Combined with Mason Mellott (4.0 IP) for a shutout. vs. Fairfield (2/24): Allowed one run on two hits and three walks with six strikeouts in 5.1 innings in a no-decision. vs. No. 21 Duke (3/1): Struck out seven over 4.2 innings. at UCF (3/1): Struck out nine and allowed two runs (one earned) on two hits and three walks over six innings ... Earned first win over the season. UMass Lowell (3/12): Struck out a career-high 13 over 7.0 innings, allowing three hits to earn the win ... Most strikeouts by a Penn State pitcher since Alan Stidfole stuck out 13 against Northwestern on April 10, 2005. Minnesota (3/23): Struck out 12 in 6.0 innings, not allowing an earned run and yielding just three hits and a walk ... First Penn State pitcher to strikeout 10 or more batters in back-to-back appearances since at least 2004 ... 25 strikeouts in consecutive appearances are the most by a Penn State pitcher since at least 2004. at Purdue (3/29): Held the Boilermakers to one run and struck out six. at Indiana (4/5): Struck out nine and allowed just two hits and a walk in 6.1 innings to lead a combined shutout. Nebraska (4/12): Went five innings, surrendered only two hits and two runs while walking six and striking out four.

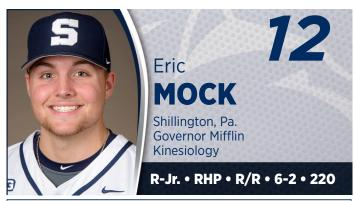
	CAREER BESTS
IP 7.0UMass Lowell, 3/15	IP: 7.0 3x; last UMass Lowell, 3/15
H:24x; last vs Nebraska, 4/12	H:12x; last NJIT, 3/18/18
R: 02x; last at Indiana, 4/5	R: 0 3x, last vs. Monmouth, 4/5/19
ER: 0	ER:05x; last at Indiana, 4/5/19
K:13UMass Lowell, 3/15	K: 13 UMass Lowell, 3/15/19
BB:12x; last at Indiana, 4/5	BB: 0at Rutgers, 3/25/18

NOTABLE

- Reigning Big Ten Pitcher of the Week. (4/8)
- Has held opponents to one earned run or less in seven out of nine starts this season.
- Leads the Big Ten with 70 strikeouts.
- Drafted by the Chicago Cubs in the 22nd round, 674th overall in 2016.
- Younger brother of three-year Penn State and current Milwaukee Brewers organization pitcher Sal Biasi.
- Medical redshirt as a true freshman in 2017.

	2019 SEASON																			
Feb 15 Feb 24 Mar 01 Mar 08 Mar 15 Mar 23 Mar 29 Apr 05 Apr 12 Totals	Opponent vs Monmouth vs Fairfield-1 vs Duke at UCF UMASS LOWELL MINNESOTA at Purdue at Indiana NEBRASKA	GS * * * * * * * * * * * * * * * * * * *	5.0 5.1 4.2 6.0 7.0 6.0 6.1 5.0	H 3 2 5 2 3 3 7 2 2 2 2	R 0 1 5 2 1 4 1 0 2	ER 0 1 5 1 1 0 1 0 2 11	BB 2 3 3 3 2 1 2 1 6 23	SO 4 6 7 9 13 12 6 9 4	2B 0 1 0 0 1 1 1 1	3B 0 0 1 0 0 0 0	HR 0 0 0 1 0 0 0 0 1 2	WP 0 0 0 0 0 0 0 0 0 1 1	BK 0 0 1 0 0 0 0	HBP 1 1 0 1 0 1 1 1 1 0	0 0 0 0 0 0 0 0	Score 1-0 5-4 0-14 5-2 3-1 1-5 0-1 3-0 2-3 20-30	W-L 0-0 0-0 0-1 1-1 2-1 2-2 2-3 3-3 3-3	Sv 0 0 0 0 0 0 0 0 0 0 0 0 0 0 0 0 0 0 0	0.00 0.87 3.60 3.00 2.57 2.12 2.03 1.75 1.93	NP 80 97 89 105 107 95 95 93 102
i otala		3	01.1	23	10	- 11	20	10	J	- 1				U	U	20 00	0.0	U	1.30	

CAREER																							
Year	era	w-l	app	qs	cq	sho	SV	ip	h	r	er	bb	SO	2b	3b	hr	bf	bavq	WD	hbp	bk	sfa	sha
2018	5.20	3-6	14	13	1	0/0	0	62.1	51	40	36	36	51	10	1	4	279	.219	4	5	0	3	2
2019	1.93	3-3	9	9	0	0/2	0	51.1	29	16	11	23	70	5	1	2	213	.164	- 1	6	2	3	4
TOTAL	3.72	6-9	23	22	1	0/2	0	113.2	80	56	47	59	121	15	2	6	492	.195	5	11	2	6	6



CAREER VS. ILLINOIS														
ERA	W-L	G/GS	CG	SV	ΙP	Н	R	ER	BB	K B/avg				
	Has not appeared													

SEASON NOTES

vs. Monmouth (2/17): Struck out a career-high nine one hit and two walks to earn win. vs. Fairfield (2/25): Finished one out shy of a complete game, throwing a career-high 8.2 innings in the win ... Allowed two runs on four hits and a walk with six strikeouts. vs. No. 21 Duke: Left with the lead after striking out six and yielding just two hits and a walk in six shutout innings. at Purdue (5/31): Struck out seven in five scoreless innings, allowing just one hit and three walks. at Indiana (4/6, G1): Struck out eight in six innings. Nebraska (4/13): Struck out eight and allowed just one earned run on five hits and three walks in 5.2 innings.

SEASON BESTS	
IP:8.2vs. Fairfield, 2/25	IP:
H:1	H:
R: 0 2x; last at Purdue, 3/31	R:.
ER: 0 2x; last at Purdue, 3/31	ER
K: 9vs. Monmouth, 2/17	K:.
BB:1 Duke, 2/17	BB


CAREER BESTS
IP:8.2vs. Fairfield, 2/25/19
H:04x; last at Elon, 2/18/18
R: 0
ER: 0
K: 9vs Monmouth, 2/17/19
BB:07x; last vs. Lafayette, 4/25/18

- Has allowed two earned runs or less in five of seven starts this season.
- Missed two starts as a potential injury precaution.
- Finished one out shy of a complete game against Fairfield (2/25).
- Two-time Academic All-Big Ten.

					_	_	_	_	_	_	_									
	2019 SEASON																			
Date Feb 17 Feb 25 Mar 03 Mar 24 Mar 31 Apr 06 Apr 13	Opponent vs Monmouth vs Fairfield vs Duke MINNESOTA-2 at Purdue at Indiana-1 NEBRASKA-1	GS * * * * * * * *	6.0 8.2 6.0 3.1 5.0 6.0 5.2	1 4 2 8 1 6 5	R 1 2 0 5 0 3 3	ER 1 2 0 5 0 3 1	BB 2 1 1 2 3 2 3	SO 96 6 5 7 8 8	2B 0 0 0 1 0	3B 0 2 0 0 0	HR 0 0 0 2 0 1 0	WP 3 1 0 0 2 0	BK H 0 0 0 0 0	BP 0 0 2 0 1 1 1 1	0 0 0 0 0 0	Score 6-4 4-2 2-9 6-8 1-2 3-5 2-4	W-L 1-0 2-0 2-0 2-1 2-1 2-1 2-1 2-2	Sv 0 0 0 0 0 0 0 0 0 0 0 0 0 0 0 0 0 0 0	ERA 1.50 1.84 1.31 3.00 2.48 2.83 2.66	NP 81 105 104 61 80 95
Totals		7	40.2	27	14	12	14	49	2	2	3	6	Ö	5	Ō	24-34	2-2	Ö	2.66	-

								C	٩R	E	ER												
Year	avg	gp-gs	ab	г	h	2b	3b	hr	rbi	tb	slg%	bb	hbp	SO	gdp	ob%	sf	sh	sb-att	po	а	е	fld%
2017	.000	0-0	0	0	0	0	0	0	0	0	.000	0	0	0	0	.000	0	0	0-0	4	7	5	.688
2018	.000	0-0	0	0	0	0	0	0	0	0	.000	0	0	0	0	.000	0	0	0-0	1	3	- 1	.800
2019	.000	0-0	0	0	0	0	0	0	0	0	.000	0	0	0	0	.000	0	0	0-0	1	3	1	.800
TOTAL	.000	0-0	0	0	0	0	0	0	0	0	.000	0	0	0	0	.000	0	0	0-0	6	13	7	.731

TARTING PITCHERS



			CAR	REER	VS.	ILLII	NOIS	5			
ERA	W-L	G/GS	CG	SV	ΙP	Н	R	ER	BB	K B/avg	
			ŀ	las no	ot app	oeare	d.				

SEASON NOTES

vs. Monmouth (2/16): Threw first six innings of a combined shutout, allowing just two hits and a walk and striking out five to earn the win ... Combined for the shutout with former high school teammate Tyler Shingledecker. vs. Fairfield (2/24): Struck out seven in six innings and allowed two runs (one earned) on five hits and two walks to earn win. at UCF (3/9): Struck out seven in five innings. UMass Lowell (3/16): Struck out a career-high 10 in a career-high 6.2 innings in a no-decision ... Charged with three runs allowed on five hits and two walks. Nebraska (4/13): Completed six innings of work, allowing only four hits, one earned run, walking three, and striking out seven.

SEASON BESTS	CAREER BESTS
IP:6.2UMass Lowell, 3/16	IP:6.2UMass Lowell, 3/16/19
H:1Bucknell, 4/2	H: 0.2x; last vs. West Virginia, 4/10/18
R:02x Last Bucknell, 4/2	R: 0 6x; last Bucknell, 4/2/19
ER: 02x Last Bucknell, 4/2	ER: 06x; last Bucknell, 4/2/19
K:10UMass Lowell, 3/16	K:10UMass Lowell, 3/16/19
BB: 0vs. #21 Duke, 3/2	BB: 04x; last vs. #21 Duke, 3/2/19

NOTABLE

- Started second game of each weekend series each until the Purdue series was shortened to two games.
- Earned wins in first two starts and a no decision in the third.
- Started four games as a freshman.
- One of three players from North Carolina on the roster.
- One of two players from Hough H.S. in Cornelius, N.C. on the roster

					2	201	19	SE	AS	10	1									
Date	Opponent	GŞ	, IP	H	R	ER	BB	SO	2B	3B	HR	WP	BK	HBP	IBB	Score	W-L	Sy	ERA	
Feb 16	vs Monmouth	*	6.0	2	0	0	- 1	5	0	1	0	0	0	0	0	7-0	1-0	0	0.00	76
Feb 24	vs Fairfield-2	*	6.0	5	2	- 1	2	7	0	0	1	0	0	0	0	6-5	2-0	0	0.75	106
Mar 02	vs Duke	*	4.1	7	6	6	0	4	2	0	2	0	0	1	0	8-7	2-0	0	3.86	67
Mar 09	at UCF	*	5.0	7	4	4	1	7	1	1	1	0	0	- 1	0	3-5	2-1	0	4.64	100
Mar 16 Mar 24	UMASS LOWELL	*	6.2	5	3	3	2	10	1	0	0	0	0	0	0	7-6	2-1 2-1	0	4.50	108
Mar 24	MINNESOTA-1	*	4.2	7	4	3	2	4	1	0	0	0	0	0	0	5-7	2-1	0	4.68	74
Apr 02	BUCKNELL	*	2.0	1	0	0	2	3	0	0	0	0	0	0	0	9-3	2-1	0	4.41	34
Apr 06	at Indiana-2	*	4.1	2	2	2	2	6	0	0	0	0	0	2	0	2-3	2-1	0	4.38	88
Abr 13	NEBRASKA-2	*	6.0	4	- 1	- 1	3	7	1	0	0	0	0	0	0	1-3	2-1	0	4.00	97
Totals		9	45.0	40	22	20	15	53	6	2	4	0	0	4	0	48-39	2-1	0	4.00	-

								CA	ĸ	38	ĸ												
Year	era	w-l	app	gs	cg	sho	SV	ip	h	r	er	bb	SO	2b	3b	hr	bf	bavg	wp	hbp	bk	sfa	sha
2018	5.14	1-2	12	4	0	0/0	0	28.0	31	18	16	16	36	6	1	1	134	.279	2	3	0	3	1
2019	4.00	2-1	9	9	0	0/1	0	45.0	40	22	20	15	53	6	2	4	193	.235	0	4	0	- 1	3
TOTAL	4.44	3-3	21	13	0	0/1	0	73.0	71	40	36	31	89	12	3	5	327	.253	2	7	0	4	4

BULLPEN PITCHERS Cole **BARTELS** Belmont, Mass. Belmont Advertising/Public Relations R-So. • RHP • R/R • 6-3 • 195

			CAR	EER	VS.	ILLII	NOIS	;		
ERA	W-L	G/GS	CG	SV	ΙP	Н	R	ER	BB	K B/avg
			ŀ	las no	ot apı	oeare	d			

vs. Fairfield (2/24): Entered in the ninth inning with runners on the corners and one out and preserved the one-run lead with two strikeouts to end the game ... Earned first career save. at Pitt (3/12): Started and pitched 2.1 innings, striking out three. Binghamton (3/26): Struck out a career-high four in 2.2 innings.

SEASON NOTES

SEASON BESTS	CAREER BESTS
IP: 2.1at Pitt, 3/12	IP: 4.1at Delaware, 3/17/17
H: 0vs. Fairfield, 2/24	H:06x; last vs. Fairfield, 2/24/19
R: 0 vs. Fairfield, 2/24	R: 0 6x; last vs. Fairfield, 2/24/19
ER: 0 vs. Fairfield, 2/24	ER: 0 7x; last vs. Fairfield, 2/24/19
K: 4 Binghamton, 3/26	K: 4
BB:0vs. Fairfield, 2/24	BB:06x; last vs. Fairfield, 2/24/19

K:4	

- Has made three starts in 2019.
- Earned first career save in first appearance of 2019, striking out two batters with runners on the corners and 1 out in the 9th for a 6-5 win.
- Missed end of 2017 and all of 2018 season due to injury.
- One of two pitchers on the team from Massachusetts.

1					20	19	SE	AS	0	N										
Pate Feb 24 Mar 03 Mar 12 Mar 26 Apr 03 Totals	Opponent vs Fairfield-2 vs Duke at Pittsburgh BINGHAMTON ST. BONAVENTURE	GS * * * * * * * 3	0.2 0.1 2.1 2.0 1.0 6.1	H 0 1 4 2 3	R EF 0 0 2 2 2 2 1 1 4 4 9 9	BB 0 0 1 1 1 5 1 5 1 2	SO 2 0 3 4 0	2B 0 0 0 1 1	3B 0 0 0 0	HR 0 1 0 0 0	WP 0 0 0 0 0	BK 0 0 0 0	HBP 0 0 0 0 1	0 0 0 0 0	Score 6-5 2-9 7-3 5-3 6-18 26-38	W-L 0-0 0-0 0-0 0-0 0-0	S ₁	1 18 1 10 1 8	1.00 1.00 1.80 1.44 1.79	56 53 35
						CA	١R١	11	R											
Year	era w-l	app	gs	cg sh	D SV	ip	h	r	er	bb	SO 2	2b :	3b h	r I	bf bavg	wp	hbp	bk	sfa	sh
2017	7.09 0-2	17	3	0 0/0	0 0	26.2	32	24	21	27	17	4	1 1	1 13	9 .305	9	2	0	1	
2019	12.79 0-0	5	3	0 0/0	1	6.1	10	9	9	9	9	2	0 '	1 3	.345	0	1	0	0	
TOTAL	8.18 0-2	22	6	0 0/0	1	33.0	42	33	30	36	26	6	1 2	2 17	8 .313	9	3	0	- 1	



			CAR	REER	VS.	ILLII	NOIS	;		
ERA	W-L	G/GS						ER	BB	K B/avg
			ŀ	Has no	ot apı	peare	d			
			S	EAS	1 NO	NOTE	S			

vs. Monmouth (2/17): Made Penn State and NCAA Division I debut ... Worked 0.2 innings, striking out one and allowing one run on a walk. Minnesota (3/24, G2): Worked through a scoreless inning on just four pitches.

	SEASON BESTS
	vs. Binghamton, 3/26
	3x; last Bucknell, 4/2
R:0	Minnesota, 3/24
	2x; last Bucknell, 4/2
K:3	2x; last St. Bonaventure, 4/3
BB:0	2x; last Minnesota, 3/24

CAREER BESTS
IP: 2.2vs. Binghamton, 3/26/19
H: 03x; last Bucknell, 4/2/19
R: 0
ER:02x; last Bucknell, 4/2/19
K:32x; last St. Bonaventure, 4/3/19
BB: 0 2x; last Minnesota, 3/24/19

NOTABLE

- Made Penn State debut Feb. 17 vs. Monmouth
- Transferred to Penn State after attending Kentucky as a freshman and Polk State in Palataka, Florida, as a redshirt freshman.
- At Polk State in 2018, pitched 38.1 innings over 27 appearances and two starts. Posted an 0-2 record and 3.99 ERA, struck out 38 and tallied three saves

					2	201	19	SE.	AS	10	N									
Date Feb 17 Mar 10 Mar 24 Mar 26 Apr 02 Apr 03 Apr 09 Apr 10 Totals	Opponent vs Monmouth at UCF MINNESOTA-2 BINGHAMTON BUCKNELL ST. BONAVENTURE YOUNGSTOWN STAT PITTSBURGH	GS 0	0.2 0.1 1.0 2.2 1.0 1.2 1.0 1.0	H 0 3 0 5 0 2 3 2	1 2 0 2 1 1 3 3	1 2 0 2 0 1 3 2	BB 1 0 1 3 1 0 1	0 0 0 3 2 3 0 1	2B 0 0 0 0 0 0	3B 0 0 0 0 0 2 0 0	HR 0 0 0 0 0 0 0 0 0 0 0 0 0 0 0 0 0 0 0	WP 1 0 0 0 0 1 0 0 0 2	0 0 0 0 0 0	HBP 1 0 0 0 0 0 0	0 0 0 0 0 0 0	6-4 11-5 6-8 5-3 9-3 6-18 16-15 2-7 61-63	0-0 0-0 0-0 1-0 1-0 1-0 1-0	Sv 0 0 0 0 0 0	13.50 27.00 13.50 9.64 7.94 7.36 9.72 10.61	25 20 4 37 29 33 16 24
							CA	RE	E	?										
Voor	ora w.l	ann	ras .	on sh	20	517	in	h	r	or	bb	so 3	2h 3	h h		hf hav	n wn	bbn	hk efs	sha

8 0 0 010 0 9.1 15 13 11 8 10 0 2 0 52 357 2 2 0 0 0 8 0 0 010 0 9.1 15 13 11 8 10 0 2 0 52 357 2 2 0 0 0



			CAR	REER	VS.	ILLIN	VOIS				
ERA	W-L	G/GS	CG	SV	IP	Н	R	ER	BB	K	B/avg
			ŀ	las no	ot apı	peare	d				

SEASON NOTES

vs. Monmouth (2/17): Made collegiate debut, pitching a third of an inning with a strikeout and allowing a hit, walk and run. vs. No. 21 Duke (3/3): Pitched a scoreless inning, allowing just a walk and hit and striking out one. at UCF (3/10): Finished off a win, getting the final two outs and striking out one, allowing just one hit. Minnesota (3/24, G2): Pitched a perfect inning of relief. Bucknell (4/2): Struck out two and walked one in 2.0 innings. at Indiana (4/6, G2): Struck out two and walked one in 1.1 innings.

SEASON BESTS	CAREER BESTS
IP:2.0Bucknell, 4/2	IP:2.0Bucknell, 4/2
H: 0 3x; last at Indiana, 4/6	H: 0 3x; last at Indiana, 4/6
R: 0 5x; last at Indiana, 4/6	R: 0 5x; last at Indiana, 4/6
ER: 0 5x; last at Indiana, 4/6	ER: 0 5x; last at Indiana, 4/6
K:3 St. Bonaventure, 4/2	K:3
BB: 0 5x; last Youngstown St., 4/9	BB: 0 5x; last Youngstown St., 4/9

- **NOTABLE**Second among freshman pitchers with nine appearances
- Has not allowed a base runner in first 2.1 innings pitched in Big Ten play.

						20	19	SE	AS	O	N									
Date Feb 17	Opponent vs Monmouth	GS	0.1	H 1	R 1	ER 1	BB 1	SO 1	2B 0	3B 0	HR 0	WP 0	BK F	HBP 1	IBB 0	Score 6-4	W-L 0-0	Sv 0	27.00	NP 14
Mar 03	vs Duke		1.0	- 1	0	0	1	- 1	0	0	0	1	0	0	0	2-9	0-0	0	6.75	16
Mar 10 Mar 24	at UCF MINNESOTA-2		0.2 1.0	0	0	0	0	0	0	0	0	0	0	0	0	11-5 6-8	0-0	0	4.50 3.00	5
Apr 02	BUCKNELL		2.0	ŏ	Ŏ	ŏ	1	2	ŏ	Ŏ	ŏ	ŏ	ŏ	1	Ŏ	9-3	0-0	Ŏ	1.80	36
Apr 03 Apr 06	ST. BONAVENTURE at Indiana-2		1.2	5	3	3	0	3	0	0	0	0	0	0	0	6-18 2-3	0-0 0-0	0	5.40 4.50	35
Apr 09	YOUNGSTOWN STAT		0.0	1	1	1	ŏ	ő	ő	1	ő	ő	Ö	Ŏ	Ö	16-15	0-0	ő	5.62	1
Apr 10	PITTSBURGH		0.2	.2	2	2	1_	0	1	Q	0	Ō	0	1	0	2-7	0-0	0	7.27	17
Totals		()	8.2	11	- /	- /	4	10	- 1	- 1	()	- 1	()	- 3	()	60-72	0-0	()	7.27	-

								CA	RE	11	₹												
Year	era	w-l	app	gs	cg	sho	SV	ip	h	г	er	bb	SO	2b	3b	hr	bf	bavg	wp	hbp	bk	sfa	sha
2019	7.27	0-0	9	0	0	0/0	0	8.2	11	7	7	4	10	1	1	0	45	.289	1	3	0	0	0
TOTAL	7.27	0-0	9	0	0	0/0	0	8.2	11	7	7	4	10	1	1	0	45	.289	1	3	0	0	0



											_
			CAR	REER	VS.	ILLII	NOIS	5			
ERA	W-L	G/GS	CG	SV	ΙP	Н	R	ER	BB	K B/avg	
			H	las no	ot ap	peare	d				

SEASON NOTES vs. No. 21 Duke (3/1): Made collegiate debut.

SEASON BESTS	CAREER BESTS
IP:1.0 3x; last Pittsburgh, 4/10	IP:1.03x; last Pittsburgh 4/10/19
H: 0 Pittsburgh, 4/10	H: 0 Pittsburgh, 4/10/19
R: 0	R: 0 2x; last at UCF, 3/10/19
ER: 0	ER: 0
K:	K:
BB: 0at UCF, 3/10	BB: 0 at UCF, 3/10/19

- NOTABLE
- Made collegiate debut vs. No. 21 Duke on Mar. 1.
- · Medical redshirt during freshman season in 2018.
- · One of three on the team from the state of New Jersey.

					20	19 :	SE.	AS	Oľ	N										
Mar 01 Apr 03 Apr 10 Totals	Opponent vs Duke ST. BONAVENTURE PITTSBURGH	GS 0	0.0 1.0 1.0 2.0	1 2 0 3	R ER 4 1 3 3 1 1 8 5	BB 2 1 1	SO 0 1 0	2B 1 1 0 2	3B 0 0 0	HR 0 0 0	WP 0 0 3	0 0 0 0	0 0 1	0 0	icore 0-14 5-18 2-7 3-39	0-0 0-0 0-0 0-0	Sv 0 0 0	999. 36. 22.	00 50	18 20 21
						CA	RE	EF	?											
Year	era	w-l app	gs c	g sho	D SV	ip	h	г	er	bb :	so 2t	3b	hr	bf	bavg	wp	hbp	bk	sfa	sha
2019 TOTAL		0-0 3 0-0 3	-	0/0		2.0 2.0	3	8	5 5	4	1 2	0	0	15 15	.429 .429	3	1	0	2	1



			CAR	REER	VS.	ILLII	NOIS	•		
ERA	W-L	G/GS	CG	SV	ΙP	Н	R	ER	BB	K B/avg
			H	Has no	ot ap	peare	d			

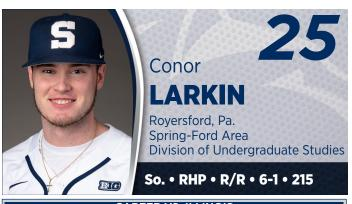
SEASON NOTES vs. No. 21 Duke (3/1): Pitching near hometown of Tampa, allowed a hit and two walks, but struck out three for a scoreless inning..

SEASON BESTS
IP:1.0vs. #21 Duke, 3/1
H:12x; last St. Bonaventure, 4/3
R: 0vs. #21 Duke, 3/1
ER: 0vs. #21 Duke, 3/1
K:vs. #21 Duke, 3/1
BB:12x; last St. Bonaventure, 4/3

	K BES15
ĪP: 1.1	Minnesota, 5/7/17
H: 0 6x; last	vs. #21 Duke, 3/1/19
R: 0 4x; last	vs. #21 Duke, 3/1/19
ER: 0 4x;	vs. #21 Duke, 3/1/19
K:3	.vs. #21 Duke, 3/1/19
BB: 0 2x	; last at TCU, 2/18/17

- Pitched near hometown of Tampa against No. 21 Duke, striking out a career-high three
- Big Ten Distinguished Scholar and Academic All-Big Ten in 2018 and 2018.
- Made seven appearances in 2017.
 Plans on attending medical school after graduation.

							20	19	SE	AS	0	Ν											
Date Mar 01 Apr 03 Totals	Opponent vs Duke ST. BONAVENTUR	E	GS 0	1.0 0.1 1.1		1 (1 :	R ER 0 0 1 1 1 1	BB 2 1 3	SO 3 1	2B 0 1	3B 0 0	HR 0 0	W))	K HB 0 0	D (0 0 (0 0 (0	0-	ore -14 -18 -32	W-L 0-0 0-0 0-0	Sv 0 0	6	.00 .75	33 15
	CAREER																						
Year	era	w-l	app	gs	cg	sho	SV	ip	h	r	er	bb	SO	2b	3b	hr	bf	bavg	wp	hbp	bk	sfa	sha
2017	14.73	0-0	7	0	0	0/0	0	3.2	5	6	6	8	2	0	0	0	25	.313	7	1	0	0	0
2018	0.00	0-0	1	0	0	0/0	0	0.0	0	0	0	1	0	0	0	0	- 1	.000	0	0	0	0	0
2019	6.75	0-0	2	0	0	0/0	0	1.1	2	- 1	1	3	4	-1	0	0	9	.333	0	0	0	0	0
TOTAL	12.60	0-0	10	0	0	0/0	0	5.0	7	7	7	12	6	-1	0	0	35	.318	7	1	0	0	0



											_
			CAR	EER	VS.	ILLIN	NOIS	-			
ERA	W-L	G/GS	CG	SV	ΙP	Н	R	ER	BB	K B/avg	
			ŀ	las no	ot api	peare	d				

SEASON NOTES

vs. Fairfield (2/24): Earned win in relief, pitching one inning with a run and two hits allowed and one strikeout. at UCF (3/10): Started and pitched four innings, allowing two runs (one earned) on two hits with no walks and three strikeouts. UMass Lowell (3/10): Started and pitched a career-high five innings, allowing just one run on four hits and four walks and striking out three. Minnesota (3/23): Pitched the final 3.0 innings and struck out a career-high five ... Allowed one run on two hits and a walk. Bucknell (4/2): Earned the win in relief, working 2.2 innings and allowing just one run on three hits with three strikeouts. Pittsburgh (4/10): Struck out a career-high eight in 4.2 innings, allowing just five hits and two walks.

SEASON BESTS	
IP:5.0UMass Lowell, 3	3/16 IP:5.0
H:24x; last at Indiana,	4/6 H:04
R: O Pittsburgh, 4	4/10 R:0
ER: O Pittsburgh, 4	4/10 ER: 0
K:8 Pittsburgh, 4	4/10 K:8
BB:04x; last at Indiana,	4/6 BB: 0

CAREER BESTS
IP:5.0UMass Lowell, 3/16/19
H: 0 4x; last vs. Lafayette, 4/25/18
R: 012x; last Pittsburgh, 4/10/19
ER: 0 12x; last Pittsburgh, 4/10/19
K:8
BB: 0 10x; last at Indiana, 4/6/19

NOTABLE

- Has made five relief appearances and three starts
- Struck out a career-high eight in 4.2 inning start against Pitt (4/10).
- Pitched a career-high 5.0 innings against UMass Lowell (3/17).

	2019 SEASON																			
Date Feb 24	Opponent vs Fairfield-1	GS	1.0	H 2	R 1	ER 1	BB 0	SO 1	2B 1	3B 0	HR 0	WP 1	BK 0	HBP 0	IBB 0	Score 5-4	W-L 1-0	Sv 0	9.00	NP 18
Mar 03	vs Duke		0.2	4	3	3	1	1	1	0	1	0	0	0	0	2-9	1-0	0	21.60	29
Mar 10	at UCF	*	4.0	2	2	1	0	3	0	0	0	0	0	2	0	11-5	1-0	0	7.94	70
Mar 17	UMASS LOWELL	*	5.0	4	1	1	4	3	2	0	0	0	0	0	0	3-2	1-0	0	5.06	86
Mar 23	MINNESOTA		3.0	2	- 1	1	1	5	1	0	0	0	0	0	0	1-5	1-0	0	4.61	53
Apr 02	BUCKNELL		2.2	3	1	1	0	3	0	0	0	0	0	- 1	0	9-3	2-0	0	4.41	52
Apr 06	at Indiana-2		2.1	2	- 1	1	0	2	1	0	0	1	0	1	0	2-3	2-1	0	4.34	43
Apr 10	PITTSBURGH	*	4.2	5	0	0	2	- 8	1_	0	0	0	0	_1_	0	2-7	2-1	0	3.47	95
Totals		3	23.1	24	10	9	8	26	7	0	1	2	0	5	0	35-38	2-1	0	3.47	

								CA	RE	11	R												
Year	era	w-l	app	gs	cg	sho	SV	ip	h	r	er	bb	SO	2b	3b	hr	bf	bavg	wp	hbp	bk	sfa	sha
2018	5.79	1-2	20	2	0	0/0	0	37.1	43	24	24	17	38	10	0	2	171	.297	5	3	0	3	3
2019	3.47	2-1	8	3	0	0/0	0	23.1	24	10	9	8	26	7	0	1	105	.267	2	5	0	0	1
TOTAL	4.90	3-3	28	5	0	0/0	0	60.2	67	34	33	25	64	17	0	3	276	.285	7	8	0	3	4



			CAR	EER	VS.	ILLII	NOIS	;			
ERA	W-L	G/GS	CG	SV	ΙP	Н	R	ER	BB	K B/avg	
			H	las no	ot apı	peare	d				

SEASON NOTES

vs. Monmouth (2/15, 17): Factored in two of three wins for Penn State in the opening weekend ... Allowed just one hit and an unearned run over six relief innings .. Entered the season opener with no score (0-0) in the sixth inning and worked around a pair of errors in an otherwise perfect effort, allowing the Nittany Lions to walk off in the bottom of the ninth ... Earned first career win ... Earned a two-inning save in the series finale, striking out two and allowing just an unearned run. ${\it vs. Fairfield (2/24):}$ Kept Penn State in contention in an eventual 11-inning game, pitching a career-high 4.2 innings and striking out a career-high five, allowing two runs (one earned) on four hits with no walks. vs. No. 21 Duke (3/2): Matched career highs of 4.2 innings and five strikeouts, earning the win after limiting Duke to one run on four hits and a walk. at UCF (3/8, 10): Factored in both of Penn State's wins ... Saved series-opening win with three scoreless, one-hit innings \dots Earned win in series finale, holding UCF to one run on three hits over 2.2 innings. UMass Lowell (3/15, 17): Earned save in opener, finishing the game with two scoreless innings, striking out two ... Earned win in relief in finale, pitching 2.2 scoreless innings with three strikeouts. at Purdue (3/29, 31): Pitched 5.2 scoreless innings over two games, allowing just four hits and two walks and striking out two. at Indiana (4/5): Completed second combined shutout of the year, striking out three and only yielding a hit batter in the final 2.2 innings for fourth save. Nebraska (4/12): Came in for four innings of relief, striking out five and only gave up two hits and an earned run.

SEASON BESTS
IP:4.22x; last vs. #21 Duke, 3/2
H: 0 2x; last at Indiana, 4/5
R: 0
ER: 0 8x; last at Indiana, 4/5
K:5 4x; last Nebraska, 4/12
BB 05x, last Nebraska, 4/12

CAREER BESTS
IP:4.2 2x; last vs. #21 Duke, 3/2/19
H: 0
R: 0 21x; last at Indiana, 4/5/19
ER: 0 22x; last at Indiana, 4/5/19
K:5 5x; last Nebraska, 4/12/19
BB: 0 16x; last Nebraska, 4/12/19

- Leads team with 14 appearances and fourth in innings pitched with 40.2
- Is 4-2 with four saves, factoring in on eight of Penn State's 17 victories.
- Second on the team with a 2.01 ERA that ranks seventh in the Big Ten. $\,$
- A local State College product. Was born at the hospital now visible from Penn State's Medlar Field at Lubrano Park.

					2	201	9	SE.	AS	10	1								
Pate Feb 15 Feb 17 Feb 24 Mar 02 Mar 08 Mar 10 Mar 15 Mar 17 Mar 24	Opponent vs Monmouth vs Monmouth vs Fairfield-1 vs Duke at UCF at UCF UMASS LOWELL UMASS LOWELL UMASS LOWELL MINNESOTA-1	GS	4.0 2.0 4.2 4.2 3.0 2.2 2.0 2.2 4.0	H 0 1 4 4 1 3 1 4 5	R 0 1 2 1 0 0 3 3	ER 0 0 1 1 0 0 2	BB 0 0 0 1 1 1 1 1 1 1 1	SO 1 2 5 5 1 0 2 3 5	2B 0 1 1 3 0 1 0	3B 0 0 0 0 0	HR 0 0 0 0 0 0 0 0 1	WP 0 0 0 0 0	BK HB 0 0 0 0 0 0 0) (BB) (O) (O) (O) (O) (O) (O) (O) (O) (O) (O	0 1-0 0 6-4 0 5-4 0 8-7 0 5-2 0 11-5 0 3-1 0 3-2 0 5-7	W-L 1-0 1-0 1-0 2-0 2-0 3-0 3-0 4-0 4-1	Sv 0 1 1 1 2 2 3 3 3 3	0.00 0.00 0.84 1.17 0.98 1.29 1.17 1.05 1.52	NP 41 27 65 67 36 38 33 42 80
Mar 29 Mar 31 Apr 05 Apr 09 Apr 12 Totals	at Purdue at Purdue at Indiana YOUNGSTOWN STAT NEBRASKA	0	2.0 3.2 2.2 2.2 4.0 44.2	1 3 0 8 2	0 0 5 1	0 0 4 1	1 0 2 0	1 1 3 3 5	0 0 0 0 0	0 0 1 0	0 0 0 0	0 1 0 0 0	0		1 0-1 0 1-2 0 3-0 0 16-15 0 2-3 1 69-53	4-1 4-1 4-1 4-1 4-2 4-2	3 3 4 4 4 4	1.42 1.27 1.18 1.99 2.01 2.01	24 46 33 60 51

	CAREER																						
Year	era	w-l	app	gs	cg	sho	SV	ip	h	r	er	bb	SO	2b	3b	hr	bf	bavg	WD	hbp	bk	sfa	sha
2018	3.18	0-1	24	0	0	0/0	4	34.0	38	16	12	14	28	4	1	0	155	.295	4	5	2	3	4
2019	2.01	4-2	14	0	0	0/2	4	44.2	37	14	10	9	37	7	1	1	184	.220	- 1	2	0	0	4
TOTAL	2.52	4-3	38	0	0	0/2	8	78.2	75	30	22	23	65	11	2	1	339	.253	5	7	2	3	8



SEASON BESTS	CAREER BESTS
TP:1.0vs. #21 Duke, 3/1	IP:1.0vs. #21 Duke, 3/1/19
H: vs. #21 Duke, 3/1	H:1 Duke, 3/1/19
R: 0vs. #21 Duke, 3/1	R: 0vs. #21 Duke, 3/1/19
ER: 0vs. #21 Duke, 3/1	ER: 0vs. #21 Duke, 3/1/19
Kvs. #21 Duke, 3/1	K1vs. #21 Duke, 3/1/19
BB 0 2x; last St. Bonaventure, 4/3	BB O2x; last St. Bonaventure, 4/3/19

NOTABLE

Made debut vs. No. 21 Duke, pitching a scoreless inning.

CAREER VS. ILLINOIS G/GS Н Has not appeared

SEASON NOTES

vs. No. 21 Duke (3/1): Made collegiate debut, striking out one and allowing only a hit in one inning of work.

							20	19	SE.	AS	O	N											
Date Mar 01 Apr 03 Totals	Opponent vs Duke ST. BONAVENTURE		0	1.0 0.1 1.1	1 3 4	0 1	0 1	0 0 0	SO 1 0	2B 1 2	3B 0 0	HR 0 0	WP 1 0	BK 0 0	HBP 0 0	0 0 0	Sco 0-1 6-1 6-3	8	W-L 0-0 0-0 0-0	Sv 0 0		75	NP 20 15
								CA	RE	П	₹												
Year	era	w-l	app	gs	cg	sho	SV	ip	h	r	er	bb	SO	2b	3b	hr	bf	bavg	wp	hbp	bk	sfa	sha
2019 TOTAL	6.75 6.75	0-0 0-0	2	0		0/0 0/0	0	1.1 1.1	4	1	1	0	1	3	0	0	8	.500 .500	1	0	0	0	0



CAREER BESTS
IP:1.0vs. #21 Duke, 3/1/19
H: 0vs. #21 Duke, 3/1/19
R:1 Duke, 3/1/19
ER: 0vs. #21 Duke, 3/1/19
K1vs. #21 Duke, 3/1/19
BB 0vs. #21 Duke, 3/1/19
ABI F

Made debut vs. No. 21 Duke, pitching a scoreless inning

	CAREER VS. ILLINOIS														
ERA	W-L	G/GS		SV				ER	BB	K B/avg					
			ŀ	Has no	ot ap	peare	d								
			S	EAS	1 NC	HOTE	S								

vs. No. 21 Duke (3/1): Made collegiate debut, allowing one run in one inning of work

	2019 SEASON																								
Date Mar 01 Totals	Opponent vs Duke			GS	1.0)	0	R 1	ER 0	BB 0	SO 1	2B 0	3B 0	HR 0	WE) B	HB	P IB	0 0	ore -14 -14	0-0 0-0	Sv 0) (ERA 0.00 0.00	NP 26
Totals				U	1.0	,	U		U	U		U	U	U	,	'	,	2	0 0	14	0-0	0	,	0.00	
											_		_												
									(CA	RE	H	?												
Year		era	w-l	арр	gs	cg	sho) 5	SV.	CA	RE	13:	?	bb	SO	2b	3b	hr	bf	bavg	wp	hbp	bk	sfa	sha



5	Tyler SHINGLEDECKER
	Huntersville, N.C. Hough Business
	Fr. • LHP • R/L • 6-3 • 175

	CAREER VS. ILLINOIS														
ERA	W-L	G/GS	CG	SV	ΙP	Н	R	ER	BB	K B/avg					
			ŀ	Has no	ot ap	peare	d								

SEASON NOTES vs. Monmouth (2/16): Earned three-inning save of a combined shutout in collegiate $\mbox{debut} \dots \mbox{Did}$ not allow a hit or run, walking two and striking out four \dots Finished game for former high school teammate Bailey Dees. **at UCF (3/10)**: Pitched a scoreless and hitless 1.1 innings, striking out one. **at Pitt (3/12)**: Pitched a career-high four innings in relief to earn first career win, striking out four and allowing just one run on four hits and a walk. Binghamton (3/26): Struck out a career-high seven in a career-high 4.1 innings, allowing just two hits and two walks. Youngstown State (4/9): Struck out a career-high eight in first career start, pitching 4.1 innings. Nebraska (4/13): Allowed only an unearned run on a hit and three walks with two strikeouts over 3.1

SEASON BESTS	CAREER BESTS
IP: 4.1.2x; last vs Youngstown St, 4/9	IP: 4.1. 2x; last vs Youngstown St, 4
H: 0 6x; last St. Bonaventure, 4/3	H: 0.6x; last St. Bonaventure, 4
R: 04x; last Minnesota, 3/24	R: 04x; last Minnesota, 3/
ER: 0	ER: 07x; last Nebraska, 4/
K8Youngstown St, 4/9	K8Youngstown St, 4
BB15x; last Minnesota, 3/24	BB15x; last Minnesota, 3/

- Tied for second on the team with 13 appearances
- Leads freshman pitchers on the team with 27.1 innings pitched.
- One of three players from North Carolina on the roster.
- One of two players from Hough H.S. in Cornelius, N.C. on the roster

2019 SEASON																			
pponent	GS	IP	H	R	ER	BB	SQ	2B	3B	HR	WP	BK I	HBP	IBB	Score	W-L	Sy	ERA	NP
			Ū	Ū			4	Ū	Ü	Ü		Ū	Ų	Ū			1		51
		2.1				2	4	0	0	- 1		0	- 1	0			1		49
		0.1	2	3	3	1	1	- 1	0	0	0	0	0	0			1		17
t UCF		1.1	0	0	0	1	1	0	0	0	0	0	0	0		0-1	1	7.71	22
t Pittsburah		4.0	4	-1	- 1	1	4	- 1	0	0	0	0	- 1	0	7-3	1-1	1	5.73	52
MASS I ÖWFI I		0.0	0	0	0	- 1	0	0	0	0	0	0	0	0	7-6	1-1	1	5.73	6
MASS LOWELL			1	1	1	1	4	Õ	Õ	Õ		Ō	0	Õ	3-2		1		26
IINNESOTA-1			Ó	Ó	Ó	- 1	Ó	Õ	0	Ō		Ō	0	Ō	5-7		1	5.27	-6
INGHAMTON			2	Ō		2	7	- 1	ñ	ñ		ñ	1	Ō			1	4.00	56
t Purdue			ō	1	ŏ	ī	1	Ó	ň	ň		ň	Ó	ň			1	3 93	12
			ň	- i	1	3	ó	ň	ň	ň	1	ň	ň	ň			- 1		27
			5	6	3	2	ă	1	1	ň	'n	ň	1	ň			- 1		87
EDDACKA 1		3.1	1	1	ň	3	ž	'n	ń	ň	1	ň	- 1	ň	2.4		- 1	3.05	59
LDIVIOIV-I	1		17	17	12	21	36	- 4	1	1	2	ň	- 5	ň			- 1	3 05	
SSST	Monmouth Fairfield-2 Duke UCF Pittsburgh MASS LOWELL MASS LOWELL INNESOTA-1 NGHAMTON	Monmouth Fairfield-2 Duke UCF Pittsburgh MASS LOWELL MASS LOWELL INNESOTA-1 NGHAMTON Purdue JCKNELL DUNGSTOWN STAT	Monmouth 3.0	Monmouth 3,0 0	Monmouth 3,0 0 0	Monmouth													

								CA	RΕ	Е	₹												
ar	era	w-l	app	gs	cg	sho	SV	ip	h	r	er	bb	SO	2b	3b	hr	bf	bavg	wp	hbp	bk	sfa	sha
19	3.95	1-1	13	1	0	0/1	1	27.1	17	17	12	21	36	4	1	1	122	.179	2	5	0	1	0
TAL	3.95	1-1	13	1	0	0/1	1	27.1	17	17	12	21	36	4	1	1	122	.179	2	5	0	1	0



Has not appeared

SEASON NOTES vs. No. 21 Duke (3/1): Made season debut.

SEASO	ON BESTS
IP: 0.0	vs. #21 Duke, 3/1
H:0	vs. #21 Duke, 3/1
R: 4	vs. #21 Duke, 3/1
ER: 4	vs. #21 Duke, 3/1
K:0	vs. #21 Duke, 3/1
BB:3	vs. #21 Duke, 3/1

C/	AREER BESTS
IP: 2.1	at Michigan, 3/20/18
H:0	4x; last Xavier, 5/10/18
R: 0	6x; last Xavier, 5/10/18
ER: 0	6x; last Xavier, 5/10/18
K:2	4x; last Minnesota 4/7/18
BB: 0	5x; last Xavier, 5/10/18

NOTABLE

Has made one appearance this season

					- 2	20.	19	SE	AS	OI	N								
Date Mar 01 Totals	Opponent vs Duke	GS	0.0	H 0	R 4	ER 4	BB 3	SO 0	2B 0	3B 0	HR 0	WP 0	BK 0	HBP 1	IBB 0	Score 0-14	W-L 0-0	Sv ERA 0 999.00	NP 19
Totals		0	0.0	0	4	4	3	0	0	0	0	0	0	- 1	0	0-14	0-0	0 999.00	-

								\boldsymbol{c}	L.	-	•												
Year	era	W-I	app	gs	cg	sho	SV	ip	h	Г	er	bb	SO	2b	3b	hr	bf	bavg	wp	hbp	bk	sfa	sha
2018	8.10	0-1	12	- 1	0	0/0	0	13.1	22	17	12	8	11	3	0	1	72	.379	3	2	0	3	1
2019	99.00	0-0	1	0	0	0/0	0	0.0	0	4	4	3	0	0	0	0	4	.000	0	1	0	0	0
TOTAL	10.80	0-1	13	1	0	0/0	0	13.1	22	21	16	11	11	3	0	1	76	.379	3	3	0	3	1



			CAR	EER	VS.	ILLII	NOIS	;			
ERA	W-L	G/GS	CG	SV	ΙP	Н	R	ER	BB	K	B/avg
			H	las no	ot ap	oeare	d				

SEASON NOTES

vs. Fairfield (2/25): Earned first career save after getting the final out. vs. No. 21 Duke (3/1, 3): Pitched two innings over two appearances ... Pitched scoreless 1.1 innings in series opener. at UCF (3/9): Struck out a career-high three over three innings, allowing one run. **at Pitt (3/12):** Earned second save of the season, keeping Pitt off the board over the last 2.2 innings, striking out three and allowing just two hits. UMass Lowell (3/16): Earned the win in relief, battling through 2.1 innings and striking out three ... Faced bases-loaded situations three times ... Charged with three unearned runs on two errors. **Youngstown State (4/9):** Struck out two in a perfect inning for second win of the season.

SEAS	SON BESTS
IP:3.2	Minnesota, 3/24
H:0	3x;last Nebraska, 4/12
R: 0 3x; last \	vs. Youngstown St, 4/9
ER: 0 3x; I	ast UMass Lowell, 3/16
K:5	Nebraska, 4/12
BB: 0 5x; last \	vs. Youngstown St, 4/9

CAREER BESTS	
IP: 4.1at Villanova, 5/15/1	
H: O 6x; last vs. Youngstown St., 4/9/1	9
R: 0 11x; last vs. Youngstown St., 4/9/1	9
ER: 0 11x; last Youngstown St, 4/9/1	
K: 4vs. UMass Lowell, 3/16/1	9
BB: 0 10x; last vs. Youngstown St., 4/9/1	9

- Tied for second on the team with 13 appearances
- Earned a save at Pitt (3/12) and a win against UMass Lowell (3/15).
- Earned first career save by picking up the final out against Fairfield (2/25).



								CA	RE	E	₹												
Year	era	w-l	app	gs	cg	sho	SV	ip	h	r	er	bb	SO	2b	3b	hr	bf	bavg	wp	hbp	bk	sfa	sha
2018	5.40	1-2	15	1	0	0/0	0	21.2	25	13	13	14	15	6	2	1	104	.294	2	2	0	2	1
2019	4.26	2-5	13	0	0	0/0	2	25.1	25	19	12	16	27	6	- 1	1	122	.253	2	3	0	2	2
TOTAL	4.79	3-7	28	1	0	0/0	2	47.0	50	32	25	30	42	12	3	2	226	.272	4	5	0	4	3

HITTERS



			CAR	EER	VS.	ILLII	NOIS				
G-GS	AVG	AB	R	Н	2B	3B	HR	RBI	BB	K	SB-A
3-3	.400	10	1	4	1	0	0	1	0	1	0-0

SEASON NOTES Went 3-for-7 with a rur

vs. Monmouth (2/15-17): Went 3-for-7 with a run each and an RBI in final two games of the series to start a five-game hitting streak. vs. Fairfield (2/24-2/25) Went 4-11 (.364) for the weekend with three runs scored and a three-run home run in the first inning of the series finale. vs. No. 21 Duke (3/1-3): After having hitting streak snapped in the series opener, went 3-for-9 with a run scored in each of the two remaining games. at UCF (3/8-10): Went 7-for-13 with four runs scored in the three-game series ... Had three-hit games in Penn State's wins in the opener and finale ... Scored three runs, including a solo home run, in the finale ... Home run was a part of back-to-back Penn State home runs in the seventh inning, as Gavin Homer hit a grand slam before Bowersox stepped to the plate. at Pitt (3/12): Doubled to lead off the fifth inning and scored the go-ahead run. Minnesota (3/24): Doubled and scored twice as part of a 3-for-5 effort in the first game of a doubleheader ... Had seven-game hitting streak snapped in the second. Bucknell (4/2): Reached base five times on two hits and three walks with one RBI and two runs. Youngstown State (4/9): Went 3-for-4 with a double, scored three runs and driving in two. Nebraska (4/12-13): Went 6-for-12 scoring one run and extending hitting streak to 13 games ... Had two hits in the series opener and three in the second game.

	SEASON BESTS	CAREER BESTS
4B:6	at Pitt, 3/12	AB: 6 4x; last at Pitt, 3/12/19
R:3	2x; vs Youngstown St., 4/9	R:33x; last Youngstown St., 4/9/19
H:3	4x; last Nebraska, 4/13	H: 4at Pacific, 3/5/17
RBI:3	vs. Fairfield, 2/24	RBI:33x; last vs. Fairfield, 2/24/19
2B:1	5x; last Youngstown St., 4/9	2B:125x; last Youngstown St., 4/9/19
3B:1	at Indiana 4/6	3B:16x; last at Indiana, 4/6/19
HR:1	2x; last at UCF, 3/10	HR:16x; last at UCF, 3/10/19
SB:1	6x; last Pittsburgh, 4/10	SB:2 2x; last Ohio State, 4/13/18
	, , , ,	, , , , , , , , , , , , , , , , , , , ,

					20	918) S	ΕÆ	12	ON											
Date Feb 15 Feb 16 Feb 17 Feb 24 Feb 25 Mar 01 Mar 02 Mar 03 Mar 08 Mar 09	Opponent vs Monmouth vs Monmouth vs Monmouth vs Fairfield-1 vs Fairfield-2 vs Fairfield vs Duke vs Duke vs Duke at UCF at UCF at UCF	Pos *of *of/of *of *of *of *of *of *of *of *of *of *	AB 33 4 5 3 3 2 5 4 5 3	R 0 1 1 0 2 1 0 1 1	H 0 1 2 1 2 1 0 2 1 3 1	RBI 0 0 1 0 0 0 0 0 0 0 0 0 0 0 0 0 0 0 0	2B 0 0 0 0 0 0 0 0	3B 0 0 0 0 0 0	HR 000000000000000000000000000000000000	BB 1 0 0 0 0 0 0 0 0 0 0 0 0 0 0 0 0 0 0	SB 0 0 0 1 0 0 1 0 0 1 1 0 0 1	CS 0 0 0 0 0 1 0 0 0 0 0 0 0 0 0 0 0 0 0	HBP S 0 1 0 0 0 0 0 0 0 0 0 1	SAC 0 0 0 0 0 0	SF 0 0 0 0 0 0 0 0 0 0 0 0 0 0 0 0 0 0 0	GDP 0 0 0 0 0 0 0 0 0 0 0 0 0 0 0 0 0 0 0	0 0 0 1 1 0 1 2 2 0	PO 3 4 2 2 2 3 3 1 4 2 2 2	A 0 0 0 0 0 0 0 0 0 1	0 0 0 0 0 0 0 0 0 0 0 0	Avg .000 .167 .300 .267 .333 .333 .304 .321 .312 .351
Mar 10 Mar 12 Mar 15 Mar 16 Mar 17 Mar 23 Mar 24 Mar 24 Mar 26 Mar 29 Mar 31	at UCF at Pittsburgh UMASS LOWELL UMASS LOWELL UMASS LOWELL MINNESOTA-1 MINNESOTA-1 MINNESOTA-2 BINGHAMTON at Purdue	*of *of *of *of *of *of *of *of *of/of *of	5 6 2 1 3 4 5 5 3 4 4	310011020000	3 0 0 0 1 3 0 1	100000000000000000000000000000000000000	0 1 0 0 0 1 0 1	000000000000000000000000000000000000000	100000000000000000000000000000000000000	000000000000000000000000000000000000000	000000000000000000000000000000000000000	000000000000000000000000000000000000000	1 0 0 0 0 0 0 0 0 0 0 0	0 0 0 0 0 0 0 0 0 0 0 0 0	000000000000000000000000000000000000000	000000000000000000000000000000000000000	1 2 1 0 0 2 1 2 0 0	4 4 3 0 1 1 2 5 2 1 1	000000000000000000000000000000000000000	000000000000000000000000000000000000000	.378 .353 .340 .333 .316 .311 .333 .310 .311 .308 .305
Apr 02 Apr 03 Apr 05 Apr 06 Apr 06 Apr 09 Apr 10 Apr 12 Apr 13 Apr 13 Totals	BUCKNELL ST. BONAVENTURE at Indiana at Indiana-1 at Indiana-2 YOUNGSTOWN STAT PITTSBURGH NEBRASKA NEBRASKA-1 NEBRASKA-2	*of *of *of *of *of *of *of *of *of *of	5 5 4 3 4 5 4 4 4 4 122	2 0 0 1 3 0 1 0 0	1 1 1 3 1 2 3 1 42	1 0 1 1 0 2 0 0 0 1 1 12	0 0 0 0 0 1 0 0 0	0 0 0 1 0 0 0 0	0 0 0 0 0 0 0 0 0 0 0 0 0 0 0 0 0 0 0 0	3 0 0 1 2 0 0 0	1 0 0 0 1 1 1 0 0	000000000000000000000000000000000000000	0 0 0 0 0 0 0 0	0 0 0 0 0 0 0 0	0 0 0 0 0 0 0	000000000000000000000000000000000000000	0 0 1 1 1 0 1 0 1 1 23	2 3 2 0 3 2 2 3 3 6	0 0 0 0 0 0 0 0 1	0 1 0 0 0 1 0 0 0 0	.321 .315 .319 .316 .317 .333 .327 .333 .347 .344

On base pct. .417 • Slugging pct. .451

								C	٩R	Œ	R												
Year	avg	gp-gs	ab	r	h	2b	3b	hr	rbi	tb	slg%	bb	hbp	SO	gdp	ob%	sf	sh	sb-att	ро	а	е	fld%
2016	.244	42-34	131	19	32	4	0	0	12	36	.275	10	3	24	3	.310	1	2	4-5	79	1	1	.988
2017	.333	33-33	123	16	41	7	1	3	18	59	.480	14	4	34	0	.418	0	0	9-13	70	0	5	.933
2018	.276	48-48	199	29	55	9	4	- 1	24	75	.377	11	3	50	1	.319	3	3	7-9	113	1	3	.974
2019	.344	32-32	122	22	42	5	1	2	12	55	.451	11	5	23	0	.417	1	1	7-8	78	1	3	.963
TOTAL	.296	155-147	575	86	170	25	6	6	66	225	.391	46	15	131	4	.360	5	6	27-35	340	3	12	.966



ı				CAR	<u> 1884</u>	V5.	ILLII	4015					
	G-GS	AVG	AB	R	Н	2B	3B	HR	RBI	BB	K	SB-A	
				F	las n	ot apı	oeare	d					

SEASON NOTES

vs. No. 21 Duke (3/1, 3): Made collegiate debut with one at-bat in each game off the bench. at UCF (3/10): Reached base and scored for the first time after drawing a walk. at Pitt (3/12): Made first career start ... Reached base safely four times, walking three times, and scoring three times ... First career hit was a double. UMass Lowell (3/16-17): Went 3-for-6 with two walks in final two games of the series, scoring two runs and driving in three ... Drove in two of Penn State's three runs scored and hit a walk-off, RBI-single sweep in the 10th inning. Youngstown State (4/9): Hit a walk-off sacrifice fly to cap a three-run ninth inning ... Went 2-for-5 with three RBIs and two runs scored.

		SEASO	N BES	TS					CA	REE	R BE	STS		
П	AB:	5 2x; last Y	oungs	town :	St., 4,	/9	AB	:5.	2x; la	ist Yo	ungst	own S	St., 4/	9/19
		3												
П	H:	2 2x; last \	oungs/	town	St, 4,	/9					ungst			
П	RBI:.	3Y	oungs	town :	St., 4,	/9	RB	l:3		You	ungsto	own S	t., 4/	9/19
	2B:	1		at Pi	tt, 3/	12	2B:	1				at Pit	t, 3/1	2/19
П	3B:	1	UMass	Lowe	ell. 3/	16	3B:	1		U	Mass	Lowe	II. 3/1	6/19
П	HR:				, -,								, -,	.,
		1	LIMass	Lowe	/ 3 الد	16					Mass	Lowe	II 3/	16/19
	OD		01 105	LOW	,,, 0,	10	JD.				1 1000	LOWE	11, 0,	10, 15
H					201	9 S	EAS	ON						
П	Date Mar 01	Opponent vs Duke	Pos 1b	AB R	H RB		3B HR 0 0	BB SE		BP SAC	SF GDP	K PO 0 0		E Avg
	Mar 03	vs Duke	ph	1 0	0 0	Ö		0 0	Ö	0 0	0 0	0 0	0 (.000
	Mar 10 Mar 12	at UCF at Pittsburgh	ph *dh	0 1 2 3 3 2	1 (0	0 0	3 (0	0 0	0 0	0 0		0 .000 0 .250
	Mar 16 Mar 17	UMASS LÖWELL UMASS LOWELL	*dh *of	2 3 3 2 3 0 3 1	2 (0	1 0	1 1	Õ	0 0	0 0	0 0	0 (0 .429
	Mar 23 Mar 24	MINNESOTA	*of *dh	3 0	1 5	Ŏ	ŏŏ	1 3	ŏ	Ŏ Ŏ	ģ ģ	1 1	0 .	1 .385 0 .278
	Mar 24	MINNESOTA-1 MINNESOTA-2	*of	4 0	0 (0	0 0	0 0	0	0 0	0 0	0 1	0 (0 .227
	Mar 26 Mar 29	BINGHAMTON at Purdue	*of	3 1	1 (0	0 0	1 0	0	0 0	0 0	1 0	0 (0 .240
	Apr 02 Apr 05	BUCKNELL at Indiana	ph *dh	4 1	Ŏ Ó	Ŏ	0 0	1 0	Ŏ	0 0	0 1	0 0	0 0	0 .200
	Apr 06	at Indiana-1	ph *dh	1 0	0 1	0	0 0	0 0	0	0 0	1 1	0 0	0 (0 .182
	Apr 06 Apr 09	at Indiana-2 YOUNGSTOWN STAT	ph *dh	1 0	0 (0	0 0	0 0	0	0 0	0 0	1 0	0 (0 .176
	Apr 10	PITTSBURGH	*dh	5 2 4 0	ō ò	Ŏ	ŏŏŏ	ŏ	ŏ	ŏŏŏ	o o	1 0	0 (.186
	Apr 13 Apr 13	NEBRASKA-1 NEBRASKA-2	ph ph/of	1 0	0 (0	0 0	0 0	0	0 0	0 0	0 0	0 (0 .182 0 .178
	Totals		11as	45 11	8 6	1	1 0	9 1	0	0 0	3 2	8 2	0 .	1 178

On base pct. .298 • Slugging pct. .244

								C	٩R	E	R												
Year	avg	gp-gs	ab	r	h	2b	3b	hr	rbi	tb	slg%	bb	hbp	SO	gdp	ob%	sf	sh	sb-att	po	а	е	fld%
2019 TOTAL		19-11 19-11			-			-	-			-	-	-	_		-	-		_	-		

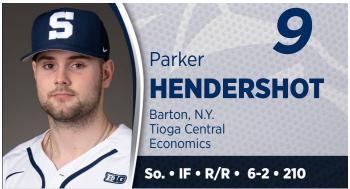


	SEASON NOTES
vs. No. 21 Duke	(3/1): Made season debut.

LILITO														
SEASOI	N BESTS						CA	REE	R	BE	STS	5		
AB:1	.2x; last at	Pitt	3/12	A	\Β:	4	(6	δx; la	ast N	Minr	neso	ta, 4	1/6/	(18)
R:				F		4				(X	(avi	er, 5	/11/	18)
H:				H	ł:	3				(X	(avi	er, 5	/11/	18)
RBI:				F	RBI:	2		.(2)	c; la	st X	(avi	er, 5	/11/	18)
2B:				2	B:	.1		`		(at	Elor	n. 2/	18/	18)
3B:					B:									
HR:														
SB:				S	B:	2		(No	rthv	ves:	tern	. 4/	29/	18)
								(, .,	,	,
		2	019	SEA	<u> 102.</u>	1								
Date Opponent Mar 01 vs Duke	Pos AB 2h 1	R H	RBI 2	B 3B 0 0	HR BB	SB 0	CS HBF	SAC	SF G	DP 0	K PC	A 0	Ē	.000
Mar 12 at Pittsburgh Totals	ph 1 0qs 2	0 0	Ŏ	Ŏ Ŏ	Ŏ Ŏ	Ŏ	ŏ ò	ŏ	Ŏ	Ŏ	1 0	Ŏ	Ŏ	.000
On bace not OOO • Stugging not	•	0 0	J		0 0	U			J	v		, 0	J	.000

On base pct. .000 . Slugging pct. .000

	CAREER er and goods ab r h 2b 3b hr rbi th slot% bb hbb so oddo ob% sf sh shatt po a e flot%																						
Year	avg	gp-gs	ab	г	h	2b	3b	hr	rbi	tb	slg%	bb	hbp	SO	gdp	ob%	sf	sh	sb-att	po	а	е	fld%
2018	.203	27-20	69	13	14	2	0	0	8	16	.232	6	5	29	0	.305	2	0	3-4	30	40	8	.897
2019	.000	2-0	2	0	0	0	0	0	0	0	.000	0	0	1	0	.000	0	0	0-0	0	0	0	.000
TOTAL	.197	29-20	71	13	14	2	0	0	8	16	.225	6	5	30	0	.298	2	0	3-4	30	40	8	.897



			CAR	EER	VS.	ILLII	NOIS				
G-GS	AVG	AB	R	Н	2B	3B	HR	RBI	BB	K	SB-A
			H	las n	ot apı	oeare	d				

SEASON NOTES

vs. Monmouth (2/15-17): Went 5-12 (.416) for the weekend and 4-for-8 with three RBis and two runs in the final two games. vs. No. 21 Duke (3/1-3): Went 4-for-8 in final two games of the series, scoring twice and driving in a run in an 8-7 win in the second game and doubling, tripling and driving in a run in the second game ... Started streak of four games with a hit and RBI. at UCF (3/8-10): Went 3-for-5 with a run, RBI and stolen base in series opener ... Drove in a run in the second game. at Pitt (3/12): Walked and scored. UMass Lowell (3/15-17): Went 3-for-8 with a double and run scored in the first two games. Minnesota (3/24, G2): Went 2-for-3 with two runs scored and a walk. at Purdue (3/29, 31): Went 3-for-8 with an RBI. St. Bonaventure (4/3): Went 2-for-5 with two runs scored. Youngstown State (4/9): Hit a bases clearing triple during a 10-run second inning ... Went 2-for-6 with four RBIs and a run scored. Nebraska (4/12): Went 2-for-4 with an RBI in the series opener.

	SEASO								ARE						
R: H: RBI: 2B: 3B: HR:.	6	t. Bona 'oungs UMass 'oungs	aventu at U town ! Lowe town !	ire, 4/ CF, 3/ St., 4/ ell, 3/ St., 4/	/3 /8 /9 16 /9	R: H:. RB 2B 3B HR	2. 3. l: 4. :1. :1.	.9x; l .2x; l .2x, \	ast St ast St ast Yo 7x; I /s. Yo last U	:. Bon x; las oungs ast v: ungs!	aver t at tow s. UI tow Xa	ntur UC 'n S MW n St vier	re, 4 F, 3 t., 4 /, 3, t., 4 r, 5,	4/3, 3/8, 1/9, /16, 1/9, /10,	/19 /19 /19 /19 /19 /18
				201	9 S	EAS	ON								
Date Feb 15 Feb 16 Feb 17 Feb 24 Feb 24 Feb 25 Mar 01 Mar 03 Mar 08 Mar 10 Mar 15 Mar 16 Mar 17 Mar 23 Mar 24 Mar 24 Mar 26 Mar 31 Apr 02 Apr 03	Opposent Vs Monmouth Vs Monmouth Vs Monmouth Vs Fairfield-1 Vs Fairfield-2 Vs Fairfield-2 Vs Fairfield-2 Vs Fairfield-2 Vs Fairfield-2 Vs Duke	Pos "dh "dh "1b	AB R 4 2 4 0 0 4 2 2 4 0 0 4 2 2 0 0 4 2 2 0 0 4 2 2 0 0 4 2 2 0 0 4 2 2 0 0 4 2 2 0 0 4 2 2 0 0 4 2 2 2 2	H 1 00 1 1 0 0 0 0 1 1 0 0 0 1 1 0 1 0 1 1 0 0 1 1 0 1 0 1 1 0 1 0 1 1 0 1 1 0 1 1 0 1 1 0 1 1 0 1 1 1 0 1 1 1 0 1		3B HR 0 0 0 0 0 0 0 0 0 0 0 0 0 0 0 0 0 0 0	0 0 0 0 0 0 0 0 0 0 0 0 0 0 1 1 1 0 0 0 0 0	B CS 00 00 00 00 00 00 00 00 00 00 00 00 00	HBP SAC 0 0 0 0 0 0 0 0 0 0 0 0 0 0 0 0 0 0 0	SF GDF GDF GDF GDF GDF GDF GDF GDF GDF GD	211002111220111100002211000	0000126818437767777066796910693	A 0 0 0 0 0 1 0 0 0 1 1 1 1 2 1 1 0 0 0 0	E 0 0 0 0 0 0 0 0 0 0 0 0 0 0 0 0 0 0 0	250 375 417 353 286 280 250 281 306 341 333 278 281 290 277 284 268 277 284 273 276 282 276 282 276 282 276

On base pct. .311 • Slugging pct. .312

	CAREER																						
Year	avg	gp-gs	ab	r	h	2b	3b	hr	rbi	tb	slg%	bb	hbp	SO	gdp	ob%	sf	sh	sb-att	po	а	е	fld%
2018	.283	35-30	113	16	32	6	0	1	23	41	.363	16	2	35	2	.379	1	1	1-1	60	5	4	.942
2019	.264	32-32	125	13	33	2	2	0	15	39	.312	7	2	35	2	.311	1	1	3-4	184	14	3	.985
TOTAL	.273	67-62	238	29	65	8	2	1	38	80	.336	23	4	70	4	.345	2	2	4-5	244	19	7	.974





H 2B 3B HR RBI BB G-GS **AVG** AB Has not appeared.

SEASON NOTES vs. No. 21 Duke (3/3): Drew first start of the season and went a career-high 3-for-4. at UCF (3/8-10): Doubled, walked and scored in the series opener ... Singled, drew a bases-loaded walk in a full count and scored as part of a seven-run seventh inning in the series finale. Minnesota (3/24): Went 3-for-7 in a doubleheader ... hit a two-run double in the finale. Bucknell (4/2): Went 3-for-4 with an RBI and run scored.

SEASON BESTS	CAREER BESTS
AB:5	AB:5
R:2 Indiana, 4/6	R:2 at Indiana, 4/6/19
H:32x; last St. Bonaventure, 4/3	H:3.2x; last St. Bonaventure, 4/3/19
RBI:2 Minnesota, 3/24	RBI:2
2B:12x; last Minnesota, 3/24	2B:12x; last Minnesota, 3/24/19
3B:	3B:
HR:	HR:
SB:1 Duke, 3/3	SB:1 Duke, 3/3/19

					20)19	S	EΑ	SC	NC											
Date	Opponent	Pos	AB	R	Ĥ	RBI	2B	3B	HR	BB	SB	CS	HBP S	ΑÇ	SF (SDP	Ķ	PO	A	Ē	Avg
Mar 01	vs Duke	ph/of	1	0	0	0	0	0	0	Ō	0	0	0	0	0	0	Ō	0	Ō	0	.000
Mar 03	vs Duke	*of	4	0	3	0	Ō	0	0	Ō	1	0	0	0	Ō	0	1	2	0	Ō	.600
Mar 08	at UCF	*dh	3	1	- 1	0	1	0	0	1	0	0	0	0	0	0	1	0	Ō	0	.500
Mar 09	at UCF	*of	4	0	0	0	0	0	0	Ō	0	0	0	0	Ō	0	3	1	0	Ō	.333
Mar 10	at UCF	*dh	3	- 1	- 1	1	0	0	0	- 1	0	0	0	0	0	0	0	0	0	0	.333
Mar 15	UMASS LOWELL	*of	3	0	0	0	0	0	0	0	0	0	0	0	0	0	0	0	0	0	.278
Mar 16	ÚMASS LÓWELL	ph/of	1	0	- 1	0	0	0	0	0	0	0	0	0	0	0	0	0	0	0	.316
Mar 24	MINNESOTA-1	*of	4	0	2	0	0	0	0	0	0	- 1	0	0	0	0	1	1	0	0	.348
Mar 24	MINNESOTA-2	*of	3	0	- 1	2	- 1	0	0	- 1	0	0	0	0	0	0	1	0	0	0	.346
Mar 26	BINGHAMTON	*of	4	0	1	0	0	0	0	0	0	0	0	0	0	0	0	0	0	0	.333
Mar 29	at Purdue	*of	3	0	0	0	0	0	0	0	0	0	0	0	0	0	0	1	0	0	.303
Mar 31	at Purdue	*of	4	0	2	0	0	0	0	0	0	1	0	0	0	- 1	1	3	0	0	.324
Apr 02	BUCKNELL	*of	4	- 1	3	1	0	0	0	0	- 1	- 1	1	0	0	0	1	2	0	- 1	.366
Apr 03	ST. BONAVENTURE	*of	4	1	- 1	0	0	0	0	0	0	0	0	0	0	0	1	2	0	0	.356
Apr 05	at Indiana	*of	3	2	- 1	0	0	0	0	1	0	0	0	0	0	0	1	2	0	0	.354
Apr 06 Apr 06	at Indiana-1	*of	3	1	- 1	0	0	0	0	1	0	1	0	0	0	0	0	3	0	0	.353
Apr 06	at Indiana-2	*of	4	0	0	0	0	0	0	0	0	0	0	0	0	0	3	4	0	0	.327
Apr 09	YOUNGSTOWN STAT	*of	5	1	- 1	0	0	0	0	0	0	0	0	0	0	0	2	2	0	1	.317
Apr 10	PITTSBURGH	*of	4	0	0	0	0	0	0	0	0	0	0	0	0	0	3	1	0	0	.297
Apr 12	NEBRASKA	*of	3	0	0	0	0	0	0	0	0	0	0	0	0	0	1	0	0	0	.284
Apr 13	NEBRASKA-1	*of	3	0	0	0	0	0	0	0	0	0	0	0	0	0	1	1	0	0	.271
Apr 13	NEBRASKA-2	*of	2	0	0	0	0	0	0	0	0	0	0	0	0	0	1_	0	0	0	.264
Totals		20gs	72	8	19	4	2	0	0	5	2	4	1	0	0	-1	22	25	0	2	.264

On base pct. .321 . Slugging pct. .292

	CAREER																						
Year avg gp-gs ab r h 25 3b hr rbi tb sig% bb hbp so gdp ob% sf sh sb-att po a e fid%.															fld%								
2018	.100	7-3	10	1	1	0	0	0	0	1	.100	0	0	4	0	.100	0	0	0-0	7	0	0	1.000
2019	.264	22-20	72	8	19	2	0	0	4	21	.292	5	- 1	22	1	.321	0	0	2-6	25	0	2	.926
TOTAL	.244	29-23	82	9	20	2	0	0	4	22	.268	5	1	26	1	.295	0	0	2-6	32	0	2	.941



CAREER VS. ILLINOIS G-GS AVG AΒ H 2B 3B HR RBI BB K SB-A Has not appeared

SEASON NOTES
vs. Monmouth (2/15-17): Went 4-8 (.500) with three walks, a double and an RBI in Penn State debut and series sweep. vs. Fairfield (2/24): Hit a walk-off home run in the series opener in the bottom of the 11th, finishing the game 2-for-4. vs. No. 21 Duke (3/3): First hit since the walk-off homer was a lead-off home run. at UCF (3/8-10): Went 4-for-13 for the weekend with hits in all three games ... Doubled, drove in a run, scored and was hit by a pitch twice in series opener ... Went 2-for-4 with two doubles, two runs, a walk and stolen base in second game ... Hit a grand slam in the seventh inning to put the game out of reach. at Pitt (3/12): Hit an RBI-double. UMass Lowell (3/15): Reached base three times and scored once. Minnesota (3/23-24): Drove in a run each in the series opener and finale ... Walked and scored twice in the second game. at Purdue (3/29, 31): Went 5-for-8 over the weekend series ... Doubled in both games. St. Bonaventure (4/3): Drove in two on a groundrule double. at Indiana (4/6): Hit a solo home run. Nebraska (4/12-13): Went 3-for-8 in the first two games of the series with an RBI in each game.

	SEASON BEST	TS
AB:	2x; last	at Pitt, 3/12
R:	4x; last Youngsto	own St., 4/9
H:	at F	Purdue, 3/31
RBI:		at UCF, 3/10
2B:		at UCF, 3/9
3B:	at P	urdue, 3/29
HR:	4x; last at	Indiana, 4/6
SR.	5x: last B	lucknell 4/3

	С	AREER BESTS
AB:	. 6	2x; last at Pitt, 3/12/19
R:	24x; la	ast vs Youngstown St., 4/9/19
H:	3	at Purdue, 3/31/19
RBI:	. 4	at UCF, 3/10/19
2B:	2	at UCF, 3/9/19
3B:	1	at Purdue, 3/29/19
HR:	1	4x; last at Indiana, 4/6/19
SB:	1	5x; last Bucknell, 4/3/19

					2	O I:	9 5	E	45	Or	4										
Date	Opponent	Pos	AB	R	H	RBI	2B	3B	HR	BB	SB	CS		SAÇ	SF	GDP	K	PO	A	Ę	Avg
Feb 15	vs Monmouth	*2b	2	0	- 1	0	0	0	0	1	1	0	0	0	0	0	0	2	2	1	.500
Feb 16	vs Monmouth	*2b	2	0	- 1	1	Ō	0	0	2	0	0	0	0	0	0	0	1	Ō	0	.500
Feb 17	vs Monmouth	*2b	4	- 1	2	0	1	0	0	0	0	- 1	0	0	0	0	1	3	_ 1	0	.500
Feb 24	vs Fairfield-1	*2b	4	- 1	2	1	0	0	1	- 1	0	0	0	0	0	0	0	1	3	0	.500
Feb 24 Feb 25	vs Fairfield-2	*2b *2b	1	Ŏ	Ŏ	Õ	Ŏ	Ŏ	Ŏ	Ŏ	Ŏ	Ŏ	Õ	Ō	Ŏ	Ŏ	- 1	3	Ō	Õ	.462
Feb 25	vs Fairfield	*2b	2	0	0	0	0	0	0	0	0	0	0	1	0	0	1	1	4	0	.400
Mar 01	vs Duke	*2b	2	0	0	0	0	0	0	0	0	0	0	0	0	0	2	2	0	0	.353
Mar 02	vs Duke	*2b	5	0	Ō	0	0	0	0	Ō	0	0	0	0	0	0	4	- 1	4	0	.273
Mar 03	vs Duke	*2b	4	- 1	- 1	- 1	0	0	1	Ō	0	0	0	0	0	0	2	4	0	1	.269
Mar 08	at UCF	*2b	3	- 1	1	1	1	0	0	0	0	0	2	0	0	0	- 1	1	0	0	.276
Mar 09	at UCF	*2b	4	2	2	0	2	0	0	- 1	- 1	0	0	0	0	0	0	- 1	2	- 1	.303
Mar 10	at UCF	*2b	6	- 1	1	4	0	0	- 1	0	- 1	0	0	0	0	0	- 1	4	4	0	.282
Mar 12	at Pittsburgh	*2b	6	0	- 1	- 1	1	0	0	0	0	0	0	0	0	0	2	2	4	0	.267
Mar 15	UMASS LÖWELL	*2b	2	- 1	1	0	0	0	0	1	0	1	1	0	0	0	0	1	1	0	.277
Mar 16	UMASS LOWELL	*2b	5	0	- 1	0	0	0	0	0	0	0	0	0	0	0	- 1	- 1	2	2	.269
Mar 17	ÚMASS LÓWELL	*2b	5	0	0	0	0	0	0	0	0	0	0	0	0	1	2	2	3	0	.246
Mar 23	MINNESOTA	*2b	4	0	- 1	- 1	0	0	0	0	0	0	0	0	0	0	- 1	0	2	2	.246
Mar 24	MINNESOTA-1	*2b	3	2	0	0	0	0	0	2	1	0	0	0	0	0	0	2	4	2	.234
Mar 24	MINNESOTA-2	*dh	3	0	0	- 1	0	0	0	0	0	0	0	0	1	0	0	0	0	0	.224
Mar 29	at Purdue	*of	3	0	2	0	1	- 1	0	1	0	0	0	0	0	0	0	0	0	0	.243
Mar 31	at Purdue	*of	5	- 1	3	0	1	0	0	0	0	0	0	0	0	0	- 1	- 1	0	0	.267
Apr 02	BUCKNELL	*of	1	2	0	1	0	0	0	2	- 1	0	1	0	1	0	0	1	0	0	.263
Apr 03	ST. BONAVENTURE	*of	5	0	- 1	2	1	0	0	0	0	0	0	0	0	0	- 1	2	0	0	.259
Apr 05	at Indiana	*of	4	0	1	1	1	0	0	0	0	0	0	0	0	0	1	2	0	0	.259
Apr 06	at Indiana-1	*of	3	0	- 1	0	0	0	0	0	0	0	- 1	0	0	0	- 1	3	0	0	.261
Apr 06	at Indiana-2	*of	4	1	1	- 1	0	0	- 1	0	0	0	0	0	0	0	1	1	0	0	.261
Apr 09	YOUNGSTOWN STAT	*of	3	2	- 1	0	0	0	0	2	0	0	1	0	0	0	1	0	0	0	.263
Apr 10	PITTSBURGH	*of	3	0	0	0	0	0	0	0	0	0	0	0	0	0	2	2	0	1	.255
Apr 12	NEBRASKA	*dh	4	0	1	1	0	0	0	0	0	0	0	0	0	0	0	0	0	0	.255
Apr 13	NEBRASKA-1	*dh	4	0	2	_ 1_	0	0	0	0	0	0	0	0	0	0	0	0	0	0	.264
Totals		30as	106	16	28	18	9	1	4	13	- 5	2	6	1	2	1	27	44	36	10	264

On base pct. .370 • Slugging pct. .481

								C	٩R	Ħ	ER												
ear	avg	gp-gs	ab	г	h	2b	3b	hr	rbi	tb	slg%	bb	hbp	SO	gdp	ob%	sf	sh	sb-att	po	а	е	fld%
019 OTAL		30-30 30-30																					



			CAR	EER	VS.	ILLII	NOIS	;				
G-GS	AVG	AB	R	Н	2B	3B	HR	RBI	BB	K	SB-A	
3-3	.000	11	0	0	0	0	0	0	0	3	0-0	

SEASON NOTES

vs. Monmouth (2/15-17): Went 2-for-4 with a double and two RBIs in second game of the series and singled and drove in a run in the finale. vs. Fairfield (2/24): Went 2-for-4 with three RBIs in the second game of a doubleheader. vs. No. 21 Duke (3/3): First hit since the walk-off homer was a lead-off home run. at UCF (3/8-10): Drove in a run each in the final two games of the series ... Doubled in the second game ... Was hit by a pitch in a full count with the bases loaded in the finale, contributing to a seven-run seventh inning. **UMass Lowell (3/16):** Hit an RBI-single, stole second and scored. **Minnesota (3/24, G1):** Hit an RBI-single. **Binghamton (3/26):** Went 2-for-4 with two runs scored. **at Indiana (4/5):** Went 2-for-3 with a solo home run and walk. Youngstown State (4/9): Reached base three times and scored all three times, including in the ninth inning, in a 16-15 walk-off win.

Delet	R: H: RBI: 2B: 3B: HR: .	SEASO .5 2 4x, 3 1 3x; las	Youngs last N vs. F last N	at U stown ebrask airfiel ebrask	St, 4/9 ka, 4/13 d, 2/24 ka, 4/13 ell 3/16		AB: R: H: RBI: 2B: 3B: HR: SB:	.3.3 4 .3 .2 .1 .1	5x; x; las 2x; l	last t You ast vs 6x; x; la	ungst N vs. Fa s. Laf last a st at	chiga liaga airfiel ayett at UC India	an, 4 St., 4 ra, 3 d, 2, e, 4, SB, 5	4/9/1: /18/1: /24/1: /25/1: 3/5/1: /12/1	9 6 9 8 7
	Feb 15 Feb 16 Feb 17 Feb 24 Feb 24 Feb 25 Mar 01 Mar 02 Mar 03 Mar 08 Mar 09 Mar 10 Mar 12 Mar 16 Mar 16 Mar 23 Mar 24 Mar 24 Mar 24 Mar 25 Apr 05 Apr 06 Apr 06 Apr 09 Apr 12 Apr 13 Apr 13	vs Monmouth vs Monmouth vs Monmouth vs Monmouth vs Monmouth vs Fairfield-1 vs Fairfield-1 vs Fairfield vs Duke vs Duke st UCF at	*\$ *\$ *\$ *\$ *\$ *\$ *\$ *\$ *\$ *\$ *\$ *\$ *\$ *	4 0 0 0 1 1 1 0 0 0 0 0 0 0 1 1 1 0 0 0 0 0 0 0 1 1 1 0 0 0 0 0 0 0 0 1 1 1 0	H RBD 2 2 2 2 2 2 2 2 2 2 2 2 2 2 2 2 2 2 2	8 38 38 38 38 38 38 38 38 38 38 38 38 38	HR BBB 0 0 0 0 0 0 0 0 0 0 0 0 0 0 0 0 0	SB SB SB O O O O O O O O O O O O O O O O	0 0 0 0 0 0 0 0 0 0 0 0 0 0 0 0 0 0 0	000000000000000000000000000000000000000		1 1 2 1 2 1 2 1 1 2 2 1 1 1 2 2 1 1 1 2 2 1 1 1 1 2 2 1 1 1 1 2 2 1 1 1 1 2 2 1 1 1 1 2 2 1 1 1 1 2 2 1 1 1 1 2 2 1 1 1 1 2 2 1 1 1 1 2 2 1 1 1 1 2 1	3202111113322213311113322201332100000000	1 00 0 22 0 22 0 22 0 22 0 22 0 22 0 22	00 00 00 00 00 00 00 00 00 00 00 00 00



			CAR	REER	VS.	ILLII	NOIS	;			
G-GS	AVG	AB	R	Н	2B	3B	HR	RBI	BB	K	SB-A
			H	las n	ot ani	peare	d				

SEASON NOTES vs. Monmouth (2/15-17): Went 3-for-8 with a do

in final two games of the weekend. vs. Fairfield (2/24-25): Opened series going 2-for-5 for second-straight two-hit game ... Scored run in each of the two remaining games. vs. No. 21 Duke (3/2): Doubled, walked and scored in 8-7 win. UMass **Lowell (3/16):** Came in as a pinch hitter and drove in one run off an infield single. Binghamton (3/26): Drove in two runs and went 3-for-4 with a double.

SEASON BESTS
AB:52x; last vs. Fairfield, 2/24
R:7x; last Minnesota, 3/24
H: Binghamton, 3/26
RBI:2 Binghamton, 3/26
2B:14x; last Binghamton, 3/26
3B:
HR:
SB:1 4x; last vs. #21 Duke, 3/3

		CAREER BESTS
AB:	6.	at Michigan, 4/21/18
R:	2.	3x; last vs. NJIT, 3/18/18
H:	3.	3x; last Binghamton, 3/26/19
RBI:	3.	at Elon, 2/17/18
2B:	1.	13x; last Binghamton, 3/26/19
3B:	1.	Mount St. Mary's, 4/18/18
HR:	1.	4x; last at Rutgers; 3/25/18
SB:	1.	10x, last vs. #21 Duke, 3/3/19

					20)19	S	EΑ	S	NC											
Date Feb 15	Opponent vs Monmouth	Pos *3b	AB 4	R O	0	RBI 0	2B 0	3B 0	HR 0	BB O	SB 0	CS 0	HBP :	SAC 0	SF 0	GDP 0	K 2	PO 1	A 2	E 0	Avg .000
Feb 16 Feb 17	vs Monmouth	*3b *3b	3 5	-1	1	0	0	Ŏ	0	1	1	Ŏ	0	1	Ü	0	2	1	0	0	.143
Feb 17	vs Monmouth vs Fairfield-1	*3b	5		2	,	,	U	Ų	U	Ų	Ų	Ų	Ų	U	Ų	- 1	Ų	2	- 1	.294
Feb 24	vs Fairfield-1	*3b	2	Ų	4	Ŭ	Ņ	Ų	Ų	U	Ų	Ų	Ų	Ü	U	Ü		1	2	0	.263
Feb 24 Feb 25	vs Fairfield	*3b	4	- 1	1	U	V	U	Ü	4	- 1	V	U	V	U	U	1	1	1	0	.261
Mar 01	vs Duke	*3b	3			0	ň	Ŭ	ň	0		ň	0	ň	0	0				1	.231
Mar 02	vs Duke	*3b	3	1	1	ň	1	ň	Õ	1	ň	ő	ñ	ň	ñ	ň	ő	ň	1	Ó	.241
Mar 03	vs Duke	*3b	2	ó	ó	ň	ó	ň	ň	- i	1	ň	1	ň	ň	ñ	2	ñ	3	ň	226
Mar 08	at UCF	*3b *3b	3	ĭ	Ŏ	Ŏ	Ŏ	Ŏ	ŏ	2	Ó	Ŏ	Ó	ŏ	Ŏ	Ŏ	ĩ	2	Ŏ	Ö	.206
Mar 09	at UCF	*3b	3	0	- 1	0	1	0		- 1	0	0	0	0	0	0	2	- 1	0		.216
Mar 10	at UCF	*3b	4	0	0	0	0	0	0	2	0	0	0	0	0	0	0	0	2	0	.195
Mar 15	UMASS LOWELL	*dh	3	0	0	0	0	0	0	0	0	0	0	0	0	0	0	0	0	0	.182
Mar 16	UMASS LOWELL	ph	1	0	1	1	0	0	0	0	0	0	0	0	0	0	0	0	0	0	.200
Mar 23	MINNESOTA	.ph	1	0	0	0	0	0	0	0	0	0	Ō	Ō	0	0	1	0	0	0	.196
Mar 24	MINNESOTA-2	*3b	3	1	0	0	Ō	0	0	1	0	Ō	0	0	0	1	Ō	0	2	0	.184
Mar 26	BINGHAMTON	*3b	4	Ü	3	2	1	Ü	Ũ	Ü	Ü	1	Ü	Ũ	Ü	Ü	1	- 1	0	Ũ	.226
Mar 29	at Purdue	*3b	3	Ŭ	0	Ŏ	Ů.	Ŏ	0	0	Ü	Ŏ	1	0	0	0	3	1	2	0	.214
Mar 31	at Purdue	*3b	4	Ŏ	Ŭ	Ŭ	Ŭ	Ŭ	Ŏ	Ŭ	Ŏ	Ŭ	ŭ	Ŏ	Ŭ	Ŏ	3	3	3	0	.200
Apr 06	at Indiana-1	ph *2b	1	Ü	Ü	Ü	Ų	Ü	0	Ü	Ü	Ų	U	Ų	Ü	Ü	1	Ų	Ų	0	.197
Apr 10	PITTSBURGH NEBRASKA	*3b	4	Ü	Ü	U	V	U	Ü	U	Ü	V	U	V	U	U	4	- 1	4	Ü	.176
Apr 12 Totals	NEDRASKA	19gs	68	7	12	- 4	- 4	ň	N	11	- 4	- 1	- 3	-4	- N	- 4	23	14	26	- \f	:176
iotais		1095	00	,	12	7	7	٠	٠		7		-		٠		20	17	20	٠	.170

On base pct. .309 • Slugging pct. .235

								C	ΑR	13	ER												
Year	avq.	qp-qs	ab	Г	h	2b	3b	hr	rbi	tb	slq%	bb	hbp	50	qdp	ob%	sf	sh	sb-att	po	а	е	fld%
2016	.260	28-23	77	5	20	2	0	0	8	22	.286	6	4	17	0	.345	0	2	1-1	44	51	- 1	.990
2017	.129	10-8	31	3		2	0		2	6	.194	4	- 1	10	- 1	.250	0	0	1-1	0	0	0	.000
2018	.234	47-47	171	22	40	5	1	4	22	59	.345	27	3	39	7	.343	3	0	5-6	37	44	9	.900
2019	.176	22-19	68	7	12	4	0	0	4	16	.235	11	2	23	- 1	.309	0	1	4-5	14	26	3	.930
TOTAL	.219	107-97	347	37	76	13	1	4	36	103	.297	48	10	89	9	.328	3	3	11-13	95	121	13	.943



			CAR	EER	VS.	ILLII	NOIS	;			
G-GS	AVG	AB	R	Н	2B	3B	HR	RBI	BB	K	SB-A
			F	las n	ot apı	oeare	d				

SEASON NOTES

vs. Monmouth (2/15-17): Walked five times and tallied one hit in the final two games, leading to three runs scored. vs. No. 21 Duke (3/2): Hit three home runs and went 4-for-4 with six RBIs ... Became third to tie team record for home runs in a game. at UCF (3/8-10): Went 2-for-5 with two RBIs in win in series opener and went 4-for-6 with a run scored in the finale. at Pitt (3/12): Doubled, walked and drove in the goahead run in the fifth inning off a fielder's choice ... Finished the day 2-for-4 with a walk and stolen base. UMass Lowell (3/15-17): Drove in two runs in the series opener ... Hit a triple in the bottom in the ninth and scored the game-winning run ... Reached base twice and scored in a 3-2 win the series finale. Minnesota (3/23-24): Reached base five times over the weekend, doubling twice and scoring twice. Bucknell (4/2): Drove in three runs on a double and scored. Pittsburgh (4/10): Hit an inside the park home run.

SEASON BESTS	CAREER BESTS
AB: 6at UCF, 3/10	AB: 6 at UCF, 3/10/19
R:3vs. #21 Duke, 3/2	R:3vs. #21 Duke, 3/2/19
H: 4	H: 42x; last at UCF, 3/10/19
RBI: 6vs. #21 Duke, 3/2	RBI:6vs. #21 Duke, 3/2/19
2B:13x, last Minnesota, 3/24	2B:2Michigan State, 5/4/18
3B:1 2x; last UMass Lowell, 3/16	3B:13x; last vs UML, 3/16/19
HR:3vs. #21 Duke, 3/2	HR:3vs. #21 Duke, 3/2/19
SB:15x, last at Indiana, 4/6	SB:15x, last at Indiana, 4/6/19

					20	019) S	E/	S	٥N	1										
Date	Opponent	Pos	AB	R	H	RBI	2B	3B	HR	BB	SB	CS		SAÇ	SF	GDP	Ķ	PO	A	Ē	Avg
Feb 15	vs Monmouth	*of	4	0	0	0	0	0	0	0	0	0	0	0	0	0	- 1	2	0	0	.000
Feb 16	vs Monmouth	*of	3	1	Ò	Õ	Õ	Õ	Õ	2	Ō	1	0	0	Ŏ	Õ	1	2	Õ	0	.000
Feb 17	vs Monmouth	*of	- 2	2	- 1	Ų	Ų	Ü	Ü	3	1	Ü			Ũ	Ü	Ü	4	Ü		.111
Feb 24	vs Fairfield-1	*of	4	0	1	1	1	Ų.	Ū	1	Ü	Ū	0	0	Ū	0	1	4	Ų	0	.154
Feb 24	vs Fairfield-2	*of/2b	4	0	1	Ō	0	1	0	0	Ō	0	0	0	0	0	2	0	1	0	.176
Feb 25	vs Fairfield	*of	3	2	0	0	0	0	0	0	- 1	0	1	0	0	0	- 1	4	0	0	.150
Mar 01	vs Duke	*of	2	0	Ō	0	0	0	0	1	Ō	0	0	0	0	0	- 1	- 1	0	0	.136
Mar 02	vs Duke	*of	4	3	4	6	0	0	3	0	- 1	0	0	0	0	0	0	3	0	0	.269
Mar 03	vs Duke	*of	3	0	0	0	0	0	0	- 1	0	0	0	0	0	0	2	0	0	0	.241
Mar 08	at UCF	*of	5	0	2	2	0	0	0	Ō	0	Q	0	0	0	0	- 1	3	Q	0	.265
Mar 09	at UCF	*of	4	0	0	0	0	0	0	0	0	0	0	0	0	0	- 1	0	1	ŏ	.237
Mar 10	at UCF	*of/of	6	- 1	4	0	0	0	0	0	Ō	0	0	0	0	0	2	4	0	0	.295
Mar 12	at Pittsburgh	*of/of	4	0	2	1	- 1	0	0	1	- 1	0	0	0	0	0	- 1	- 1	0	0	.312
Mar 15	UMASS LÖWELL	*of	3	0	- 1	2	0	0	0	Ō	0	0	0	0	- 1	0	0	- 1	0	0	.314
Mar 16	UMASS LOWELL	*of	5	- 1	- 1	Ō	0	1	0	Ō	0	0	0	0	0	Ō	3	2	0	0	.304
Mar 17	UMASS LOWELL	*of	4	- 1	- 1	0	0	0	0	1	0	0	0	0	0	0	2	4	1	0	.300
Mar 23	MINNESOTA	*of	4	0	- 1	Ō	- 1	0	0	0	0	0	0	0	0	0	- 1	3	0	0	.297
Mar 24	MINNESOTA-1	*of	3	- 1	1	2	- 1	0	0	1	0	0	0	0	0	0	- 1	6	0	0	.299
Mar 24	MINNESOTA-2	*2b *2b	2	1	Q	Q	Ŏ	Q	Õ	2	Ŏ	Õ	Õ	Ŏ	Q	Q	- 1	2	3	Õ	.290
Mar 26	BINGHAMTON	*2b	3	0	1	2	0	0	0	1	0	0	0	0	0	0	1	2	4	0	.292
Mar 29	at Purdue	*2b	3	Ũ	Ų	0	0	0	0	1	Ü	Ü	0	0	Ũ	Ų	- 2	1	0	0	.280
Mar 31	at Purdue	*2b	4	Ų	- 1	0	Ō	0	0	1	Ü	Ü	0	0	0	1	- 1	Ü	4	0	.278
Apr 02	BUCKNELL	*2b	4	1	_1	3	1	0	0	1	Ŭ	Ŭ	Ŏ	Ŭ	Ŭ	Ŭ	-1	3	3	1	.277
Apr 03	ST. BONAVENTURE	*2b	5	0	1	ŭ	0	0	Ŭ	Ų	Ŭ	Ü	0	0	Ŭ	0	1	2	0	0	.273
Apr 05	at Indiana	*2b	4	Ŭ	Ų	Ŭ	Ŭ	Ŭ	Ŭ	1	Ŭ	Ŭ	Ŏ	Ŭ	Ŭ	Ŭ	2	Ŭ	2	0	.261
Apr 06	at Indiana-1	*2b	4	Ŏ	-]	ŭ	Ň	0	Ŭ	Ů.	Ų	Ü	0	Ü	Ŭ	Ų	2	2	3	0	.260
Apr 06 Apr 09	at Indiana-2 YOUNGSTOWN STAT	*2b *2b	4	Ų	1	Ų.	Ų	Ų	Ų	Ň	-1	Ų	Ö	Ų	Ų	1	Ų	2	- 1	ő	.260
Apr 09	DITTORUDOU	*20	4	- 1	Ų	Ų	Ų	0	Ų	2		U	Ų.	0	Ų	Ų	4	4	1	Ų	.250
Apr 10	PITTSBURGH NEBRASKA	*ss *2b	4	1	1	1	Ü	Ü	1	Ü	Ü	Ų	Ŭ	Ú	Ü	Ų	2	Ü	2	0	.250
Apr 12	NEBRASKA	*2b	4	Ü	Ü	U	Ü	Ŏ	Ü	Ü	Ü	Ü	Ŏ	U	U	Ų	2	2	2	Ü	.241
Apr 13	NEBRASKA-1	*2b	3	Ü	2	Ü	Ü	Ü	0	Ü	Ü	Ų	0	Ú	Ü	Ų	Ü	2	4	0	.250
Apr 13 Totals	NEBRASKA-2		119	16	29	20	5	2	4	20	6	<u> </u>	Ų	0	Ų	2	38	64	34	- 0	.244
iotais		32gs	119	10	29	20	Э	2	4	20	О	- 1	- 1	U	- 1	2	30	04	34	- 1	.244

On base pct. .355 • Slugging pct. .420

SEASON BESTS

								C	٩R	E	R												
'ear	avg	gp-gs	ab	Г	h	2b	3b	hr	rbi	tb	slg%	bb	hbp	SO	gdp	ob%	sf	sh	sb-att	po	а	е	fld%
2018	.224	21-12	49	6	11	5	1	0	5	18	.367	3	1	11	1	.283	0	0	0-0	28	17	3	.938
2019	.244	32-32	119	16	29	5	2	4	20	50	.420	20	1	38	2	.355	1	0	6-7	64	34	1	.990
TOTAL	.238	53-44	168	22	40	10	3	4	25	68	.405	23	2	49	3	.335	1	0	6-7	92	51	4	.973

CAREER BESTS



			CAR	EER	VS.	ILLII	NOIS	;				
G-GS	AVG	AB	R	Н	2B	3B	HR	RBI	BB	K	SB-A	
			ŀ	las n	ot apı	oeare	d					

SEASON NOTES vs. Fairfield (2/24): Drove in a run on a sacrifice fly. at UCF (3/10): Hit a pinchhit home run and walked and scored. at Pitt (3/12): Drove in a run on a sacrifice fly. UMass Lowell (3/16): Drove in a run on a triple in the sixth inning and hit into an error in the bottom of the ninth to allow the game-winning run to score. Minnesota (3/24, G2): Drove in a run in the ninth.

R: H: RBI: 2B: 3B: HR: .		4x last N .6x; last N	at UC ebrask ebrask s Lowe	CF, 3/ (a, 4/ (a, 4/ ell, 3/	10 12 13 16	R: H: RBI: 2B: 3B: HR:	3 3 1 1	11x 2x; 3>	last 	2x; la: North 6x; la: UMa lx; las	st at wes X ast X ss Lo	GC terr avie avie bwe UCI	Ú, 3, 1, 4/2 er, 5, er, 5, ell 3/ =, 3/	/9/18 22/17 /11/18 /11/18 16/19 10/19
SB:					 9 SE	SB:.				at	Rut	ger	S 3/2	25/18
Pate Feb 15 Feb 24 Mar 01 Mar 10 Mar 12 Mar 16 Mar 23 Mar 24 Apr 10 Apr 12 Apr 13 Totals	Opponent vs Monmouth vs Fairfield-2 vs Duke at UCF at Pittsburgh UMASS LOWELL MINNESOTA MINNESOTA PITTSBURGH NEBRASKA NEBRASKA NEBRASKA NEBRASKA	Pas pr of ph/of ph/of of of of of of of of of	AB R 1 2 0 1 2 2 2 2 2 0 1 2 0 0 3 1 1 5 2 0 2 7 6	H RBI 0 0 0 0 1 0 0 1 1 1 0 1 1 0 0 0 0 1 1 0 0 0 1 1 0 0 0 4 6	Ō	B HR 0 0 0 0 0 0 0 0 1 0 0 0 0 0 0 0	BB SB O O O O O O O O O O O O O O O O O	CS HBP 0 0 0 0 0 0 0 0 0 0 0 0 0 0 0 0 0 0 0	0	F GDP 0 0 1 1 1 0 0 0 0 0 0 0 0 0 0 0 0 0 0	0 1 1 0 1 1 1 0 1 1 0 1 1 1 0 1 1 1 8	0 0 0 0 0 0 0 0 0 0 0 0 0 0 0 0 0 0 0 0	A E O O O O O O O O O O O O O O O O O O	0 .000 0 .000 0 .000 .000 .200 .143 .167 .143 .133 .176 .200

	CAREER ear avo opos ab r h 2b 3b hr rbi itb staff, bb hbb so odd obf, sf sh sh-atl co a e flatf.																						
Year	avg	gp-gs	ab	r	h	2b	3b	hr	rbi	tb	slg%	bb	hbp	SO	gdp	ob%	sf	sh	sb-att	po	а	е	fld%
2017	.308	35-34	130	24	40	4	1	2	14	52	.400	11	1	28	0	.366	0	1	10-11	103	3	3	.972
2018	.202	42-29	104	15	21	3	1	- 1	13	29	.279	18	1	30	0	.325	0	1	7-7	50	0	5	.909
2019	.148	12-6	27	6	4	0	1	- 1	6	9	.333	5	0	8	1	.265	2	0	1-1	15	0	1	.938
TOTAL	.249	89-69	261	45	65	7	3	4	33	90	.345	34	2	66	1	.338	2	2	18-19	168	3	9	.950

HITTERS



SEASON NOTES
Has entered primarily as an outfield defensive replacement.

SEASON BESTS	CAREER BESTS
AB:1 2x; last UMass Lowell, 3/16	AB: 4St. Bonaventure, 5/14/18
R:	R:1
H:	H:1
RBI:	RBI:2Xavier, 5/11/18
2B:	2B:1Xavier, 5/11/18
3B:	3B:1 at Elon, 2/18/18
HR:	
SB:	

					~	JIS	,		121	ЛN											
Date Feb 16	Opponent vs Monmouth	Pos of	AB 0	R 0	0	RBI 0	2B 0	3B 0	HR 0	BB 0	SB 0	CS 0	HBP :	SAC 0	SF 0	GDP 0	K 0	PO 1	A 0	E 0	Avg .000
Feb 24	vs Fairfield-2	of	0	0	0	0	0	0	0	0	0	0	0	0	0	0	0	Ó	0	0	.000
Feb 25	vs Fairfield	ot	Ų	Ū	Ū	Ū	Ū	Ū	Ū	Ü	Ū	Ū	Ū	Ü	Ū	Ū	Ū	1	Ū	Ū	.000
Mar 01	vs Duke	of	1	0	0	0	0	0	0	0	0	0	0	0	0	0	0	1	0	0	.000
Mar 10	at UCF	of	0	0	0	0	0	0	0	0	0	0	0	0	0	0	0	0	0	0	.000
Mar 15	UMASS LOWELL	of	0	0	0	0	0	0	0	0	0	0	0	0	0	0	0	0	0	0	.000
Mar 16	UMASS LOWELL	of	1	0	0	0	0	0	0	- 1	0	0	0	0	0	0	- 1	0	0	0	.000
Mar 26	BINGHAMTON	of	0	0	0	0	0	0	0	0	0	0	0	0	0	0	0	0	0	0	.000
Apr 02	BUCKNELL	of	0	0	0	0	0	0	0	0	0	0	0	0	0	0	0	0	0	0	.000
Apr 05	at Indiana	of	0	0	0	0	0	0	0	0	0	0	0	0	0	0	0	1	0	0	.000
Totals		0gs	2	0	0	0	0	0	0	1	0	0	0	0	0	0	1	4	0	0	.000

On base pct. .333 • Slugging pct. .000

								CA	٩R	ΕE	R												
Year	avg	gp-gs	ab	Г	h	2b	3b	hr	rbi	tb	slg%	bb	hbp	SO	gdp	ob%	sf	sh	sb-att	po	а	е	fld%
2018	.132	26-10	38	7	5	1	1	0	4	8	.211	11	7	20	0	.404	1	0	1-1	92	7	1	.990
2019	.000	10-0	2	0	0	0	0	0	0	0	.000	- 1	0	1	0	.333	0	0	0-0	4	0	0	1.000
TOTAL	.125	36-10	40	7	5	1	1	0	4	8	.200	12	7	21	0	.400	1	0	1-1	96	7	1	.990



			CAR	REER	VS.	ILLII	NOIS					
G-GS	AVG	AB	R	Н	2B	3B	HR	RBI	BB	K	SB-A	
				las n	ot ani	neare	d					

vs. Monmouth (2/16): Made Penn State debut as a pinch-hitter. vs. Fairfield (2/24): Made first Penn State start as a catcher. at Pitt (3/12): Hit a double in second inning and scored off a Justin Williams' double two batters later. UMass Lowell (3/15-17): Doubled twice and scored a run in game two of the series. Minnesota (3/24, G1): Drew a bases-loaded walk.

	CAREER BESTS								
AB:5 2x; last UMass Lowell, 3/16	AB:5 2x; last UMass Lowell, 3/16								
R:	R:15x; last Pittsburgh, 4/10/19								
H:2 2x; last UMass Lowell, 3/16	H:2 2x; last UMass Lowell, 3/16								
RBI:1 Minnesota, 3/24	RBI:1								
2B:2UMass Lowell, 3/16	2B:2UMass Lowell, 3/16								
3B:	3B:								
HR:	HR:								
SB:									
2019 9	EASON								

Date	Opponent	Pos	AB	R	Н	RBI	2B	3B	HR	BB	SB	CS	HBP	SAC	SF (GDP	K	PO	Α	Е	Avg
Feb 16	vs Monmouth	ph/c	0	0	0	0	0	0	0	1	0	0	0	0	0	0	0	2	1	0	.000
Feb 24	vs Fairfield-2	*c	3	0	- 1	0	0	0	0	0	0	0	1	0	0	0	1	13	3	0	.333
Feb 25	vs Fairfield	*c	2	0	0	0	0	0	0	0	0	0	1	0	0	0	- 1	6	- 1	0	.200
Mar 01	vs Duke	*dh	2	0	0	0	0	0	0	1	0	0	0	0	0	0	1	0	0	0	.143
Mar 02	vs Duke	*c	2	0	- 1	0	0	0	0	2	0	0	0	0	0	0	0	8	- 1	0	.222
Mar 03	vs Duke	*c	2	0	0	0	0	0	0	1	0	0	1	0	0	1	0	10	1	0	.182
Mar 09	at UCF	*c	3	1	1	0	0	0	0	1	0	0	0	0	0	0	0	- 11	0	0	.214
Mar 10	at UCF	_C	1	Ų	Ũ	Ü	Ų	Ŏ	Ŏ	ŭ	Ŏ	Ũ	1	ŭ	Ü	ŭ	ņ	1	Ų	ŭ	.200
Mar 12	at Pittsburgh	*c	5	1	2	Ü	1	Ũ	Ũ	Ü	Ũ	Ũ	Ü	Ü	Ü	Ũ	1	. 9	1	Ũ	.250
Mar 16	UMASS LÖWELL	*c	5	1	2	Ü	2	Ŏ	Ŏ	Ü	Ŭ	Ü	Ų	Ü	Ü	Ŭ	2	14	Ü	Ŭ	.280
Mar 17	UMASS LOWELL	*c	3	0	0	0	0	0	0	0	0	0	1	0	0	0	2	7	4	0	.250
Mar 24	MINNESOTA-1	*c	3	Ų	Ų	1	Ŭ	Ŏ	Ŏ	1	Ŭ	Ü	Ü	Ü	Ü	Ŭ	Ų	. 9	Ü	1	.226
Mar 26	BINGHAMTON	*c	4	1	1	Ü	Ũ	Ũ	Ũ	Ü	Ũ	Ũ	Ü	Ü	Ü	Ũ	1	13	2	Ũ	.229
Mar 29	at Purdue	*dh	3	Ü	Ų	Ü	Ŭ	Ŏ	Ŏ	Ų	Ŭ	Ü	0	Ü	Ü	Ŭ	2	.0	Ü	Ų	.211
Apr 02	BUCKNELL	*c	- 2	Ũ	- 1	Ü	Ų	Ũ	Ũ	1	Ũ	Ũ	Ü	Ü	Ü	Ũ	Ũ	10	Ü	1	.225
Apr 06	at Indiana-2	*c	4	Ų	1	Ü	1	Ŏ	Ŏ	Ü	Ŭ	Ü	Ü	Ü	Ü	Ŭ	3	11	Ü	Ų	.227
Apr 10	PITTSBURGH	*c	- 2	1	Ü	Ü	Ũ	Ũ	Ũ	- 2	Ũ	Ũ	Ü	Ü	Ü	Ũ	Ų	12	Ü	1	.217
Apr 13	NEBRASKA-2	*c	4	U	.0	Ų	- 0	0	0	- 0	- 0	- 0	0	0	0	Ų	1	10	_2	0	.200

On base pct. .385 • Slugging pct. .280

								C	٩R	ΕE	ER												
Year	avg	gp-gs	ab	г	h	2b	3b	hr	rbi	tb	slg%	bb	hbp	SO	gdp	ob%	sf	sh	sb-att	po	а	е	fld%
2019 TOTAL		18-16 18-16																		146 146			



			CAR	EER	VS.	ILLII	NOIS	;				
G-GS	AVG	AB	R	Н	2B	3B	HR	RBI	BB	Κ	SB-A	
			ŀ	las n	ot apı	oeare	d					

SEASON NOTES

vs. No. 21 Duke (3/1): Made collegiate debut. St. Bonaventure (4/3): Made first career start and hit an RBI-double and scored.

SEASON BESTS	CAREER BESTS
AB:3 St. Bonaventure, 4/4	AB:3 St. Bonaventure, 4/4/19
R:1	R:1 St. Bonaventure, 4/4/19
H:1. St. Bonaventure, 4/4	H:1 St. Bonaventure, 4/4/19
RBI:1	RBI:1 St. Bonaventure. 4/4/19
2B:1	2B:1
3B:	3B:
HR:	HR:
SB:	SB:
	93.
2019 S	EASON
Date Opponent Pos AB R H RBI 2B Mar 01 vs Duke ss 1 0 0 0 0	3B HR BB SB CS HBP SAC SF GDP K PO A E AVG

Apr 02 BUCKNELL
Apr 03 ST. BONAVENTURE *
Totals 1

On base pct. .333 • Slugging pct. .400

								C	٩R	H:	ER												
Year	avg	gp-gs	ab	ř	h	2b	3b	hr	rbi	tb	slg%	bb	hbp	SO	gdp	ob%	sf	sh	sb-att	ро	а	е	fld%
2019	.200	3-1	5	1	1	1	0	0	1	2	.400	1	0	3	0	.333	0	0	0-0	1	2	2	.600
TOTAL	.200	3-1	5	1	1	1	0	0	- 1	2	.400	1	0	3	0	.333	0	0	0-0	1	2	2	.600

HITTERS



			CAR	EER	VS.	ILLII	NOIS					
G-GS	AVG	AB	R	Н	2B	3B	HR	RBI	BB	K	SB-A	
1-0	.000	1	0	0	0	0	0	0	0	1	0-0	

SEASON NOTES
vs. Fairfield (2/24): Scored game-winning run as a pinch-runner. at UCF (3/10):
Pinch-ran and scored.

SEASON BESTS	CAREER BESTS
AB:1vs. #21 Duke, 2/24	AB: 45x; last Pitt, 4/18/17
R:12x; last at UCF, 3/10	R:2 vs. Army, 2/20/16
H:	H:2 3x; last Rhode Island, 3/23/16
RBI:	RBI:2vs. New York Tech, 3/11/16
2B:	2B:1at UC Davis, 3/8/17
3B:	3B:12x; last Xavier, 5/11/18
HR:	HR:1vs. New York Tech, 3/11/16
SB:	SB:1vs. Army, 2/20/16

					_2	:O1	9 :	SE	A٥	O	Ν										
Pate Feb 24 Mar 01 Mar 10 Mar 26 Totals	Opponent vs Fairfield-1 vs Duke at UCF BINGHAMTON	Pos pr ph pr pr Ogs	AB 0 1 0 0	R 1 0 1 0	H 0 0 0	RBI 0 0 0 0	2B 0 0 0 0	3B 0 0 0	HR 0 0 0 0	BB 0 0 0 0	SB 0 0 0 0	0 0 0 1	HBP 0 0 0 0	SAC 0 0 0 0	SF 0 0 0 0	GDP 0 0 0 0	0 1 0 0	PO 0 0 0 0	0 0 0 0	0 0 0 0	.000 .000 .000 .000

On base pct. .000 • Slugging pct. .000

								C	AR	旦	₽R												
Year	pvs	gp-gs	ab	Г	h	2b	3b	hr	rbi	tb	slg%	bb	hbp	SO	gdp	ob%	sf	sh	sb-att	po	а	е	fld%
2016	.159	25-11	44	6	7	0	- 1	- 1	4	12	.273	5	1	21	0	.260	0	0	1-1	36	1	0	1.000
2017	.150	20-3	20	3	3	1	0	0	2	4	.200	6	2	10	0	.393	0	0	0-0	12	0	1	.923
2018	.167	4-0	6	1	1	0	1	0	0	3	.500	0	0	4	0	.167	0	0	0-0	1	0	0	1.000
2019	.000	4-0	1	2	0	0	0	0	0	0	.000	0	0	- 1	0	.000	0	0	0-1	0	0	0	.000
TOTAL	.155	53-14	71	12	11	1	2	- 1	6	19	.268	11	3	36	0	.294	0	0	1-2	49	1	- 1	.980



			CAR	EER	VS.		NOIS					
G-GS	AVG	AB	R	Н	2B	3B	HR	RBI	BB	Κ	SB-A	
			F	las n	ot apı	peare	d					

SEASON NOTES
vs. Monmouth (2/17): Hit a solo home run. vs. Fairfield (2/24): Went 2-for-4 with a double, two RBIs and a run scored.

SEASON BESTS	CAREER BESTS
AB:4	AB:5 4x; last Michigan State, 5/4 R:2Xavier, 5/11/18 H:26x; last Fairfield, 2/24/19 RBI:22x; last vs. Fairfield, 2/24/19 2B:19x; vs. Fairfield, 2/24/19
3B:vs. Monmouth, 2/17 SB:	3B:1

					20)19) S	EΑ	S	ИC											
Date Feb 15 Feb 16 Feb 17 Feb 24 Feb 24 Feb 25 Mar 01 Mar 02	Opponent vs Monmouth vs Monmouth vs Monmouth vs Fairfield-1 vs Fairfield vs Duke vs Duke	Pos *of	AB 3 4 4 2 4 2 2 4 4 2 2 4 4 4 4 4 4 4 4 4	R 0 0 1 1 1 0 0 0 0	H 1 0 1 0 2 0 0 0 0	RBI 0 0 1 1 1 2 0 0 0 0 0	2B 0 0 0 0 1	3B 0 0 0 0	HR 0 0 1 0 0 0 0 0 0 0 0 0 0 0 0 0 0 0 0	BB 0 0 0 1 0 0 0 0 0 0 0 0 0 0 0 0 0 0 0	SB 0 0 0 0 0 0 0 0 0 0 0 0 0 0 0 0 0 0 0	CS 0 0 0 0 0	HBP Si 0 0 0 1 0 1	000000000000000000000000000000000000000	SF 0 0 0 0 1 0 0	0 0 0 0 1 0	0 2 1 0 0 1 3	PO 3 3 1 0 2 1 5 2	A 0 0 0 0 0 0 0 0 0 0 0 0 0 0 0 0 0 0 0	0 0 0 0 0 0	Avg .333 .143 .182 .154 .235 .211 .190 .160
Mar 08 Mar 10	at UCF at UCF	*of *of	2	0	0	0	0	0	0	0	0	0	0	0	0	0	2	1	1	1	.167
Mar 12 Totals	at Pittsburgh	of 10gs	33	3	5	4	1	0	1	1	0	1	2	0	1	1	11	20	1	3	.152 .152

On base pct. .216 • Slugging pct. .273

								C	٩R	Е	ER												
Year	avg	gp-gs	ab	Г	h	2b	3b	hr	rbi	tb	slg%	bb	hbp	SO	gdp	ob%	sf	sh	sb-att	po	а	е	fld%
2018	.179	42-35	123	17	22	8	1	2	12	38	.309	21	2	33	- 1	.302	3	1	6-7	116	6	2	.984
2019	.152	11-10	33	3	5	1	0	1	4	9	.273	1	2	11	1	.216	1	0	0-1	20	1	3	.875
TOTAL	.173	53-45	156	20	27	9	1	3	16	47	.301	22	4	44	2	.285	4	1	6-8	136	7	5	.966



			CAF	REER	≀VS.	ILLII	NOIS	5				
G-GS	AVG	AB	R	Н	2B	3B	HR	RBI	BB	K	SB-A	
			ŀ	las n	ot apı	oeare	d.					

SEASON NOTES

vs. Monmouth (2/15): Singled in season-opener and hit a sacrifice fly in the series
finale. vs. Fairfield (2/24): Had a sacrifice fly in the first game of the doubleheader
and scored a run in the second. St. Bonaventure (4/24): Hit an RBI-single.

	JLAJU	N BE	วเว								CA	KE	=ĸ	DE	3				
AB:	:. 42x; la:	st vs. F	airfi	eld	, 2/	24	/	AB:	6					a	t G	iCU	J, 3,	/10,	/18
R:	13x: last S	t. Bona	ven	itur	e. 4	1/4	F	₹:		1	15x:	last	St. F	3on	ave	entu	ıre.	4/4	/19
	12x: last S																		
	l:13x: last S																		
2B.					. ,	′						last							
3B:																			
HR.												2							
				•••••															/ 18
SB:							`	SR:								•••••		•••••	
					20)19	SE	AS	10	┰									
				-	H R	BI 2B	3B	LID	D.D.		00 115			GDP	V	00		г	A
Date	Opponent	Pos	AB	R	4			HR	BB	SB	CS HE	P SAC	SF	GDP	ò	PQ.	4	6	Avg
Feb 15 Feb 16	vs Monmouth vs Monmouth	*c *1b	3 4	0	1 0	0 0	0	0 0	0	0	0 0	P SAC 1 0 0 0	0	0	0	7	1 0	0	.333
Feb 15 Feb 16 Feb 17	vs Monmouth vs Monmouth vs Monmouth	*c *1b *c	3 4 3	1 0	1 0 0				0 1 1		0 0 1	P SAC 1 0 0 0 0 0	0	0	1 1 2	7 7 12	0 0	0	.333 .143 .100
Feb 15 Feb 16 Feb 17 Feb 24 Feb 24	vs Monmouth vs Monmouth vs Monmouth vs Fairfield-1 vs Fairfield-2	*c *1b *c *dh *dh	3 4 3 4 2	0 1 0 0	1 0 0 0 0	0 0 0 0 1 0 1 0 0 0		0	0 1 1 0		0 0 1 0	1 0 0 0 0 0 0 0 1 0	0 0 1 1 0	0 0 0	0 1 1 2 1	7 7 12 0 0	0 0 0	0	.333 .143 .100 .071 .062
Feb 15 Feb 16 Feb 17 Feb 24 Feb 24 Mar 31	vs Monmouth vs Monmouth vs Monmouth vs Fairfield-1 vs Fairfield-2 at Purdue	*c *1b *c *dh *dh *dh	3 4 3 4 2 4	0 1 0 0 1	1 0 0 0 0 0	0 0 0 0 1 0 1 0 0 0	0 0 0 0 0 0	0	0 1 1 0 1	0	0 0 1 0 0 0	1 0 0 0 0 0 0 0 1 0	0 0 1 1 0 0 0	0 0 0 0 0 1	0 1 1 2 1 4 0	7 7 12 0 0	0 0 0 0 0	0	.333 .143 .100 .071 .062 .050
Feb 15 Feb 16 Feb 17 Feb 24 Feb 24 Mar 31 Apr 02 Apr 03	vs Monmouth vs Monmouth vs Monmouth vs Fairfield-1 vs Fairfield-2 at Purdue BUCKNELL ST. BONAVENTURE	*c *1b *c *dh *dh *dh ph/1b *dh	AB 3 4 3 4 2 4 1	0 1 0 0 1 0 0	1 0 0 0 0 0 0				0 1 1 0 1 0 1		0 0 1 0	P SAC 1 0 0 0 0 0 0 0 0 0 0 0 0 0 0 0	0 1 1 0 0 0 0	0 0 0 0 0 0	0 1 1 2 1 4 0	7 7 12 0 0 0	0 0 0 0 0 0 0	0 1 0 0 0 0 0 0 0 0	.333 .143 .100 .071 .062 .050 .048 .083
Feb 15 Feb 16 Feb 17 Feb 24 Feb 24 Mar 31 Apr 02	vs Monmouth vs Monmouth vs Monmouth vs Fairfield-1 vs Fairfield-2 at Purdue BUCKNELL	*C *1b *c *dh *dh *dh ph/1b	3 4 3 4 2 4 1 3 4	0 1 0 0 1 0 0 1 0	1 0 0 0 0 0 0 0 1 0	0 0 0 0 1 0 1 0 0 0	0 0 0 0 0 0	0	0 1 1 0 1 0 0 1	000000	0 0 1 0 0 0	1 0 0 0 0 0 0 0 1 0 0 0	0 0 1 1 0 0	0 0 0 0 0 0 0	0 1 1 2 1 4 0 1 4	0 0 0 1	0 0 0 0 0 0 0 0 0 0	0 1 0 0 0 0 0 0 0 0 0 0 0 0 0 0 0 0 0 0	.333 .143 .100 .071 .062 .050 .048

On base pct. .222 • Slugging pct. .071

								C	٩R	E:	R												
Year	avq	qp-qs	ab	г	h	2b	3b	hr	rbi	tb	slq%	bb	hbp	SO	qdp	ob%	sf	sh	sb-att	po	а	е	fld%
2018	.222	39-38	126	15	28	6	1	2	19	42	.333	19	12	39	1	.373	1	2	0-0	207	15	2	.991
2019	.071	9-8	28	3	2	0	0	0	3	2	.071	4	2	14	1	.222	2	0	0-1	27	1	- 1	.966
TOTAL	.195	48-46	154	18	30	6	1	2	22	44	.286	23	14	53	2	.345	3	2	0-1	234	16	3	.988





			CAR	EER	VS.	ILLII	NOIS	5			
G-GS	AVG	AB	R	Н	2B	3B	HR	RBI	BB	K	SB-A
1-1	.000	3	0	0	0	0	0	0	0	1	0-0
			S	EAS	ои и	NOTE	S				

vs. Monmouth (2/15-17): Was hit by a pitch with the bases loaded in the bottom of the ninth to give Penn State a 1-0, walk-off victory ... Singled, scored and drove in a run in the second game. vs. Fairfield (2/24): Singled, walked and scored in the first game of a doubleheader. vs. No. 21 Duke (2/24): Singled and scored in the third inning, then hit into a fielder's choice with the bases loaded in the seventh on which everyone was safe, driving in a crucial run in an eventual 8-7 win. at UCF (3/8-10): Went 2-for-5 with an RBI in the series opener and went 2-for-4 with an RBI in the series finale. UMass Lowell (3/15-17): Hit a go-ahead solo home run in the series opener ... Walked three times, recorded one RBI from a base loaded walk in the series opinion and scored the game-winning run in the 10th inning. **Minnesota (3/24, G2):** Hit a two-run home run as part of a 3-for-4 day at the plate. St. Bonaventure (4/3): Went 2-for-4 with an RBI and double. Youngstown State (4/9): Doubled and drove in two runs.

SEASON BESTS	CAREER BESTS
AB:53x, last at UCF, 3/8	AB: 6 2x; last at Michigan, 4/21/18
R:26x, last Minnesota, 3/24	R:3 at Lafayette, 4/6/16
H:3	H: 4at Rutgers, 3/25/18
RBI:2 2x; last Youngstown St., 4/9	RBI: 44x; last NJIT, 3/18/18
2B:1 3x; last Youngstown St., 4/9	2B:124x;last Youngstown St., 4/9/19
3B:	3B:14x; last at Michigan, 4/21/18
HR:12x; last Minnesota, 3/24	HR:19x; last Minnesota, 3/24/19
SB:	SB:2

					20)19	S	EΑ	SC	NC											
Date	Opponent	Pos	AB	R	Н	RBI	2B	3B	HR	BB	SB	CS	HBP S	SAC	SF	GDP	K	PO	А	F	Ava
Feb 15	vs Monmouth	*1b	3	Ô	0	1	0	0	0	0	0	0	1	0	0	0	- î	. 9	0	Ö	.000
Feb 16	vs Monmouth	*c	3	1	1	- 1	Ō	Ō	Ō	Ō	Ō	Ō	Ó	Ō	Ō	- 1	Ó	5	2	Ō	.167
Feb 17	vs Monmouth	*1b	3	0	0	0	0	0	0	0	0	0	1	0	0	0	1	4	0	0	.111
Feb 24	vs Fairfield-1	*c	4	1	1	0	0	0	0	1	0	0	0	0	0	1	0	11	1	0	.154
Feb 25	vs Fairfield	*dh	4	0	0	0	0	0	0	0	0	0	0	0	0	0	- 1	0	0	0	.118
Mar 01	vs Duke	*c	4	0	0	0	0	0	0	0	0	0	0	0	0	0	- 1	12	1	0	.095
Mar 02	vs Duke	*dh	5	1	- 1	- 1	0	0	0	0	0	0	0	0	0	0	2	0	0	0	.115
Mar 03	vs Duke	*dh	5	0	0	0	0	0	0	0	0	0	0	0	0	0	- 1	0	0	0	.097
Mar 08	at UCF	*c	5	0	2	- 1	0	0	0	0	0	0	0	0	0	0	2	10	0	0	.139
Mar 09	at UCF	*dh	4	0	0	0	0	0	0	0	0	Ō	0	Ō	Ō	- 1	2	0	Ō	0	.125
Mar 10	at UCF	*c	4	0	2	- 1	0	0	0	0	0	0	0	0	0	0	- 1	.3	0	0	.159
Mar 15	UMASS LOWELL	*c	3	- 1	- 1	1	0	Ŭ	1	1	Ü	Ü	Ü	Ü	Ŭ	Ü	1	14	1	Ü	.170
Mar 17	ÚMASS LÓWELL	*1b	- 2	1	1	1	Ü	Ũ	Ü	3	Ũ	Ü	Ü	Ũ	Ũ	Ų	Ũ	13	Ų	Ü	.184
Mar 23	MINNESOTA	*c	4	Ü	Ŭ.	0	Ü	Ŏ	Ų	Ŏ	Ü	0	Ů.	Ŏ	Ŏ	1	Ų	16	- 1	Ü	.170
Mar 24	MINNESOTA-2	*c	4	2	3	2	ŭ	Ŏ	1	Ų	Ŭ	ŭ	Ŭ	Ŭ	Ŭ	Ŭ	1	9	1	Ŏ	.211
Mar 26	BINGHAMTON	*dh	3	Ŏ	Ŭ	Ü	Ŭ	Ŏ	Ŭ	1	Ŭ	Ů.	Ü	Ŭ	Ň	Ŭ	2	Ų	Ŭ.	Ų	.200
Mar 29 Mar 31	at Purdue	*c	4	Ü	Ų	Ü	Ü	Ų	Ü	Ų	Ü	Ü	Ü	Ü	Ų	Ų	2	ŏ	2	1	.188
Mar 31	at Purdue ST. BONAVENTURE	*c	ş	V	1	Ų	Ų	Ų	Ų	1	U	Ņ.	Ŭ	Ų	Ų	Ų	4	9		, v	.194
Apr 05	at Indiana	*c	4	Ņ	4	- 1	- 1	V	V	- 1	Ņ	Ŋ.	Ŋ	Ņ.	V	V	V	11	5	- X	.211
Apr 06	at Indiana-1	*0	3	ň	- 1	0		ň	ň	- 1	Ŭ	ň	ň	ň	ň	ň	1	7	5	ň	.221
Apr 06	at Indiana-2	*dh	J A	ň	- 1	ň	ň	ň	ň		ň	ň	ň	ň	ň	ň	'n	ń	ń	ň	.222
Apr 03 Apr 05 Apr 06 Apr 06 Apr 09 Apr 12	YOUNGSTOWN STAT	*C	3	ň	- 1	2	1	ň	ň	2	ň	ň	ň	ň	1	ň	1	12	1	ň	.226
Apr 12	NEBRASKA	*c	Ă	ň	ń	ñ	'n	ň	ň	ō	ň	ň	ň	ŏ	ń	ň	ń	10	ó	ň	.216
Apr 13	NEBRASKA-1	*c	4	ň	ŏ	ñ	ñ	ň	ň	ň	ň	ň	ň	ň	ň	1	ň	10	ň	ň	.207
Apr 13	NEBRASKA-2	*dh	3	ő	ő	ő	Õ	Õ	ŏ	ĭ	Õ	ő	Õ	ŏ	ő	- 1	1	.0	ő	ő	.200
Totals		26gs	95	7	19	12	3	Ŏ	2	13	ŏ	Ŏ	2	Ő	1	6	23	181	17	1	.200

On base pct. .306 . Slugging pct. .295

								C	٩R	Œ	R												
Year	avg	gp-gs	ab	г	h	2b	3b	hr	rbi	tb	slg%	bb	hbp	SO	gdp	ob%	sf	sh	sb-att	ро	а	е	fld%
2016	.224	32-32	98	9	22	6	0	1	17	31	.316	7	0	26	1	.274	1	2	3-4	164	19	6	.968
2017	.215	46-43	144	14	31	4	2	1	7	42	.292	19	4	46	4	.321	1	3	1-1	297	24	3	.991
2018	.306	47-47	170	27	52	13	2	5	31	84	.494	25	3	38	1	.404	0	0	5-7	304	29	1	.997
2019	.200	26-26	95	7	19	3	0	2	12	28	.295	13	2	23	6	.306	1	0	0-0	181	17	1	.995
TOTAL	.245	151-148	507	57	124	26	4	9	67	185	.365	64	9	133	12	.338	3	5	9-12	946	89	11	.989



			CAR	EER	VS.	ILLI	NOIS	;			
G-GS	AVG	AB	R	Н	2B	3B	HR	RBI	BB	K	SB-A
			H	las n	ot apı	peare	d				

SEASON NOTES

vs. No. 21 Duke (3/1, 3): Made collegiate debut off the bench in the series opener and finale. at Pitt (3/12): Made first Penn State start at third base ... First career hit came in the second inning with a two-run double \dots Finished the game going 3-5 at the plate with four RBI's. UMass Lowell (3/15-17): Reached base in all three games of the series ... Hit an opposite field, two-run home run in the second game, helping Penn State to a one-run win. Youngstown State (4/9): Went 2-for-4 with a three-run home run, double and three runs scored. Pitt (4/10): Went 3-for-4 with an RBIdouble.

					DEFEN	SIVE LI	NEUPS				
Date	Opponent	Pitcher	Catcher	First	Second	Third	Short	Left	Center	Right	DH
2/15	vs. Monmouth	Biasi	Sbranti	Sloniger	Homer	Klemann	Hughes	Kremer	Bowersox	Robison	Hendershot
2/16	vs. Monmouth	Dees	Sloniger	Sbranti	Homer	Klemann	Hughes	Kremer	Bowersox	Robison	Hendershot
2/17	vs. Monmouth	Mock	Sbranti	Sloniger	Homer	Klemann	Hughes	Kremer	Bowersox	Robison	Hendershotl
2/24	vs. Fairfield	Biasi	Sloniger	Hendershot	Homer	Klemann	Hughes	Kremer	Bowersox	Robison	Sbranti
2/24	vs. Fairfield	Dees	Padilla	Hendershot	Homer	Klemann	Hughes	Kremer	Bowersox	Robison	Sbranti
2/25	vs. Fairfield	Mock	Padilla	Hendershot	Homer	Klemann	Hughes	Kremer	Bowersox	Robison	Sloniger
3/1	vs. #21 Duke	Biasi	Sloniger	Hendershot	Homer	Klemann	Hughes	Kremer	Bowersox	Robison	Padilla
3/2	vs. #21 Duke	Dees	Padilla	Hendershot	Homer	Klemann	Hughes	Kremer	Bowersox	Robison	Sloniger
3/3	vs. #21 Duke	Mock	Padilla	Hendershot	Homer	Klemann	Hughes	Kremer	Bowersox	Hippenhammer	Sloniger
3/8	at UCF	Biasi	Slonige	Hendershot	Homer	Klemann	Hughes	Kremer	Bowersox	Robison	Hippenhammer
3/9	at UCF	Dees	Padilla	Hendershot	Homer	Klemann	Hughes	Kremer	Bowersox	Hippenhammer	Padilla
3/10	at UCF	Larkin	Sloniger	Hendershot	Homer	Klemann	Hughes	Kremer	Bowersox	Robison	Hippenhammer
3.12	at Pitt	Bartles	Padilla	Hendershot	Homer	Williams	Hughes	Nadeau	Bowersox	Kremer	Ford
3/15	UMass Lowell	Biasi	Sloniger	Hendershot	Homer	Williams	Hughes	Kremer	Bowersox	Hippenhammer	Klemann
3/16	UMass Lowell	Dees	Padilla	Hendershot	Homer	Williams	Hughes	Nadeau	Bowersox	Kremer	Ford
3/17	UMass Lowell	Larkin	Padilla	Hendershot	Homer	Williams	Hughes	Kremer	Bowersox	Ford	Hendershot
3/23	Minnesota *	Biasi	Sloniger	Hendershot	Homer	Williams	Hughes	Kremer	Bowersox	Ford	Nadeau
3/24	Minnesota *	Dees	Padilla	Hendershot	Homer	Williams	Hughes	Kremer	Bowersox	Hippenhammer	Ford
3/24	Minnesota *	Mock	Sloniger	Hendershot	Kremer	Klemann	Hughes	Hippenhamme	er Bowersox	Ford	Homer
3/26	Binghamton	Bartels	Padilla	Hendershot	Kremer	Klemann	Hughes	Ford	Bowersox	Hippenhammer	Sloniger
3/29	at Purdue *	Biasi	Sloniger	Hendershot	Kremer	Klemann	Hughes	Homer	Bowersox	Hippenhammer	Padilla
3/31	at Purdue *	Mock	Sloniger	Hendershot	Kremer	Klemann	Hughes	Homer	Bowersox	Hippenhammer	Sbranti
4/2	Bucknell	Dees	Padilla	Hendershot	Kremer	Williams	Hughes	Homer	Bowersox	Hippenhammer	Ford
4/3	St. Bonaventure	Bartels	Sloniger	Hendershot	Kremer	Williams	Payton	Homer	Bowersox	Hippenhammer	Sbranti
4/5	at Indiana *	Biasi	Sloniger	Hendershot	Kremer	Williams	Hughes	Homer	Bowersox	Hippenhammer	Sbranti
4/6	at Indiana *	Mock	Sloniger	Hendershot	Kremer	Williams	Hughes	Homer	Bowersox	Hippenhammer	Ford
4/6	at Indiana *	Dees	Padilla	Hendershot	Kremer	Williams	Hughes	Homer	Bowersox	Hippenhammer	Sloniger
4/9	Youngstown St. S	Shingledeck	erSloniger	Hendershot	Kremer	Williams	Hughes	Homer	Bowersox	Hippenhammer	Ford
4/10	Pittsburgh	Larkin	Padilla	Hendershot	Klemann	Williams	Kremer	Homer	Bowersox	Hippenhammer	Ford
4/12	Nebraska *	Biasi	Sloniger	Hendershot	Kremer	Klemann	Hughes	Nadeau	Bowersox	Hippenhammer	Homer
4/13	Nebraska *	Mock	Sloniger	Hendershot	Kremer	Williams	Hughes	Nadeau	Bowersox	Hippenhammer	Homer
4/13	Nebraska *	Dees	Padilla	Hendershot	Kremer	Williams	Hughes	Nadeau	Bowersox	Hippenhammer	Sloniger

	RESULTS RESULTS									
Date	Opponent		Score	Inns	Overall	Big Ten	Pitcher of record	Attend	Time	
Feb 15, 2019	vs Monmouth	W	1-0	9	1-0-0	0-0-0	Mellott (W 1-0)	211	2:21	
Feb 16, 2019	vs Monmouth	W	7-0	9	2-0-0	0-0-0	Dees (W 1-0)	192	2:43	
Feb 17, 2019	vs Monmouth	W	6-4	9	3-0-0	0-0-0	Mock (W 1-0)	178	3:03	
Feb 24, 2019	vs Fairfield-1	W	5-4	(11)	4-0-0	0-0-0	Larkin (W 1-0)	-	3:23	
Feb 24, 2019	vs Fairfield-2	W	6-5	9	5-0-0	0-0-0	Dees (W 2-0)	240	2:50	
Feb 25, 2019	vs Fairfield	W	4-2	9	6-0-0	0-0-0	Mock (W 2-0)	125	2:15	
Mar 01, 2019	vs #21 Duke	L	0-14	9	6-1-0	0-0-0	Biasi (L 0-1)	287	3:25	
Mar 02, 2019	vs #21 Duke	W	8-7	9	7-1-0	0-0-0	Mellott (W 2-0)	289	2:49	
Mar 03, 2019	vs #21 Duke	L	2-9	9	7-2-0	0-0-0	Shingledecke (L 0-1)	269	3:57	
Mar 08, 2019	at UCF	W	5-2	9	8-2-0	0-0-0	Biasi (W 1-1)	1123	3:00	
Mar 09, 2019	at UCF	L	3-5	9	8-3-0	0-0-0	Dees (L 2-1)	1581	2:51	
Mar 10, 2019	at UCF	W	11-5	9	9-3-0	0-0-0	Mellott (W 3-0)	1317	3:59	
Mar 12, 2019	at Pittsburgh	W	7-3	9	10-3-0	0-0-0	Shingledecke (W 1-1)	253	3:30	
Mar 15, 2019	UMASS LOWELL	W	3-1	9	11-3-0	0-0-0	Biasi (W 2-1)	751	2:19	
Mar 16, 2019	UMASS LOWELL	W	7-6	9	12-3-0	0-0-0	Virbitsky (W 1-0)	451	3:23	
Mar 17, 2019	UMASS LOWELL	W	3-2	(10)	13-3-0	0-0-0	Mellott (W 4-0)	318	3:18	
* Mar 23, 2019	MINNESOTA	L	1-5	9	13-4-0	0-1-0	Biasi (L 2-2)	468	2:43	
* Mar 24, 2019	MINNESOTA-1	L	5-7	9	13-5-0	0-2-0	Mellott (L 4-1)	-	3:05	
* Mar 24, 2019	MINNESOTA-2	L	6-8	9	13-6-0	0-3-0	Mock (L 2-1)	545	2:36	
Mar 26, 2019	BINGHAMTON	W	5-3	9	14-6-0	0-3-0	Freilich (W 1-0)	260	2:57	
* Mar 29, 2019	at Purdue	L	0-1	9	14-7-0	0-4-0	Biasi (L 2-3)	961	2:43	
* Mar 31, 2019	at Purdue	L	1-2	(10)	14-8-0	0-5-0	Virbitsky (L 1-1)	949	3:31	
Apr 02, 2019	BUCKNELL	W	9-3	9	15-8-0	0-5-0	Larkin (W 2-0)	290	3:20	
Apr 03, 2019	ST. BONAVENTURE	L	6-18	9	15-9-0	0-5-0	Virbitsky (L 1-2)	333	3:27	
* Apr 05, 2019	at Indiana	W	3-0	9	16-9-0	1-5-0	Biasi (W 3-3)	1784	2:30	
* Apr 06, 2019	at Indiana-1	L	3-5	9	16-10-0	1-6-0	Virbitsky (L 1-3)	-	2:34	
* Apr 06, 2019	at Indiana-2	L	2-3	9	16-11-0	1-7-0	Larkin (L 2-1)	2969	2:39	
Apr 09, 2019	YOUNGSTOWN STATE	W	16-15	9	17-11-0	1-7-0	Virbitsky (W 2-3)	423	3:47	
Apr 10, 2019	PITTSBURGH	L	2-7	9	17-12-0	1-7-0	Virbitsky (L 2-4)	449	3;26	
* Apr 12, 2019	NEBRASKA	L	2-3	9	17-13-0	1-8-0	Mellott (L 4-2)	334	2:33	
* Apr 13, 2019	NEBRASKA-1	L	2-4	9	17-14-0	1-9-0	Mock (L 2-2)	-	3:01	
* Apr 13, 2019	NEBRASKA-2	L	1-3	9	17-15-0	1-10-0	Virbitsky (L 2-5)	1351	2:55	

^{* =} Conference game

⁽⁾ extra inning game

LINE SCORES

Feb 15, 2019 at Cary, N.C.

Mommouth... 000 000 000 - 0 3 2 (0-1)

Penn State. 000 000 001 - 1 4 2 (1-0)

WP-Mellott, Mason (1-0) LP-Lillie, Ryan (0-1)

T-2:21 A-211

Feb 16, 2019 at Cary, N.C.

Mommouth... 000 000 000 - 0 2 1 (0-2)

Penn State. 520 000 00X - 7 8 1 (2-0)

WP-Dees, Bailey (1-0) Save-Shingledecker,

Tyl(1) LP-Kelly, James (0-1) T-2:43 A-192

Feb 17, 2019 at Cary, N.C.

Monmouth... 000 100 111 - 4 3 1 (0-3)

Penn State. 102 111 00X - 6 11 1 (3-0)

WP-Mock, Eric (1-0) Save-Mellott, Mason(1)

LP-Steckline, Ryan (0-1) T-3:03 A-178

HR PSU - Robison, Curtis (1)

Feb 24, 2019 at Cary, N.C.
Fairfield... 000 001 110 01 - 4 8 1 (0-1)
Penn State. 000 000 201 02 - 5 8 3 (4-0)
WP-Larkin, Conor (1-0) LP-Halpin, Ian (0-1)
T-3:23 A-0
HR PSU - Homer, Gavin (1)

Feb 24, 2019 at Cary, N.C.
Fairfield... 100 100 300 - 5 7 0 (0-2)
Penn State. 000 033 00X - 6 8 2 (5-0)
WP-Dees, Bailey (2-0) Save-Bartels, Cole(1)
LP-McLoughlin, Trey (0-1) T-2:50 A-240
HR FFD - Zeng, Tim (1), Brancato, Giacomo

Feb 25, 2019 at Cary, N.C.
Fairfield... 000 100 001 - 2 4 3 (0-3)
Penn State. 300 000 01X - 4 4 0 (6-0)
WP-Mock, Eric (2-0) Save-Virbitsky, Kyle(1)
LP-Sansone, Michael (0-1) T-2:15 A-125
HR PSU - Bowersox, Jordan (1)

Mar 01, 2019 at Bradenton, Fla.

Duke..... 104 000 900 - 14 8 3 (8-1)

Penn State. 000 000 000 - 0 0 4 (6-1)

WP-Graeme Stinson (2-0) Save-Jack Carey(1)

LP-Biasi, Dante (0-1) T-3:25 A-287

HR DU - Kennie Taylor (1)

Mar 02, 2019 at Bradenton, Fla.

Duke...... 002 230 000 - 7 11 0 (8-2)

Penn State. 301 002 20X - 8 11 1 (7-1)

WP-Mellott, Mason (2-0) LP-Hunter Davis (0-1)

T-2:49 A-289

HR DU - Kyle Gallagher (2), Ethan Murray (1)

HR PSU - Kremer, Kris 3 (3)

Mar 03, 2019 at Bradenton, Fla.

Duke..... 000 000 540 - 9 12 1 (9-2)

Duke..... 000 000 540 - 9 12 1 (9-2)
Penn State. 100 001 000 - 2 7 2 (7-2)
WP-Ben Gross (2-0) LP-Shingledecker, Tyl
(0-1) T-3:57 A-269
HR DU - Kennie Taylor 2 (3)
HR PSU - Homer, Gavin (2)

Mar 15, 2019 at University Park, Pa.

UM Lowell...010 000 000 - 1 4 0 (2-14)
Penn State. 000 100 11X - 3 4 0 (11-3)
WP-Biasi, Dante (2-1) Save-Mellott,
Mason(3) LP-METELSKI, CONNOR (0-4) T-2:19
A-751
HR PSU - Sloniger, Ryan (1)

Mar 16, 2019 at University Park, Pa.
UM Lowell.. 000 020 103 - 6 7 1 (2-15)
Penn State. 002 013 001 - 7 13 4 (12-3)
WP-Virbitsky, Kyle (1-0) LP-BECKER, JOSHUA
(1-1) T-3:23 A-451
HR PSU - Williams, Justin (1)

Mar 17, 2019 at University Park, Pa.

UM Lowell.. 100 000 010 0 - 2 9 2 (2-16)

Penn State. 000 001 100 1 - 3 4 0 (13-3)

WP-Mellott, Mason (4-0) LP-POMEROY, KENDALL

(0-1) T-3:18 A-318

Mar 08, 2019 at Orlando, Fla.
Penn State. 004 000 001 - 5 13 1 (8-2)
UCF...... 002 000 000 - 2 3 0 (9-4)
WP-Biasi, Dante (1-1) Save-Mellott,
Mason(2) LP-Williams, Chris (1-1) T-3:00
A-1123

Mar 09, 2019 at Orlando, Fla.

Penn State. 011 010 000 - 3 7 3 (8-3)

UCF....... 210 100 10X - 5 8 0 (10-4)

WP-Schuermann, Grant (1-2) Save-Westberg,
Garrett(1) LP-Dees, Bailey (2-1) T-2

A-1581 A-1581

HR UCF - Alejo, Ray (3), Osik, Tyler (2)

Mar 10, 2019 at Orlando, Fla.

Penn State. 000 011 702 - 11 13 1 (9-3)

UCF.......010 101 002 - 5 9 2 (10-5)

WP-Mellott, Mason (3-0) LP-Westberg,

Garrett (2-1) T-3:59 A-1317

HR PSU - Homer, Gavin (3), Bowersox, Jordan (2), Nadeau, Mason (1)

Mar 12, 2019 at Pittsburgh, Pa.
Penn State. 020 021 002 - 7 10 0 (10-3)
Pittsburgh. 011 001 000 - 3 10 4 (6-8)
WP-Shing Ledecker, Tyl (1-1) Save-Virbitsky,
Kyle(2) LP-Chris Gomez (0-1) T-3:3 A-253
A-253

Mar 23, 2019 at University Park, Pa.
Minnesota.. 000 400 100 - 5 5 2 (6-13)
Penn State. 010 000 000 - 1 5 4 (13-4)
WP-Meyer, Max (2-1) Save-Lackney, Nick(2)
LP-Biasi, Dante (2-2) T-2:43 A-468

Mar 24, 2019 at University Park, Pa. Minnesota.. 022 000 102 - 7 12 2 (7-13) Penn State. 300 020 000 - 5 7 4 (13-5) WP-Stevenson, Jake (1-1) Save-Schulze, Brett(2) LP-Mellott, Mason (4-1) T-3:05 A-0 A-0 HR MINN - Bertrand, Easton (3)

Mar 24, 2019 at University Park, Pa.
Minnesota.. 101 500 100 - 8 11 0 (8-13)
Penn State. 000 102 003 - 6 6 0 (13-6)
WP-Culliver, Joshua (2-1) Save-Schulze,
Brett(3) LP-Mock, Eric (2-1) T-2:36 A-545
HR MINN - Wassel, Jack (1), Hmielewski, Drew (1)
HR PSU - Sloniger, Ryan (2)

Mar 26, 2019 at University Park, Pa.
Binghamton. 001 000 020 - 3 9 2 (8-10)
Penn State. 000 020 12X - 5 10 0 (14-6)
WP-Freilich, Jared (1-0) LP-Bryggman, Ryan
(0-2) T-2:57 A-260

Mar 29, 2019 at West Lafayette, Ind.
Penn State. 000 000 000 - 0 4 2 (14-7)
Purdue.... 000 100 00X - 1 8 0 (9-16)
WP-SMITH, Patrick J. (3-1) Save-HOFSTRA,
Bo(3) LP-Biasi, Dante (2-3) T-2:43 A-961

Mar 31, 2019 at West Lafayette, Ind.

Penn State. 000 001 000 0 - 1 10 1 (14-8)

Purdue.... 000 001 000 1 - 2 5 0 (10-16)

WP-HOFSTRA, Bo (2-1) LP-Virbitsky, Kyle (1-1) T-3:31 A-949

Apr 02, 2019 at University Park, Pa. Bucknell... 000 110 001 - 3 4 4 (8-21) Penn State. 211 410 00X - 9 9 4 (15-8) WP-Larkin, Conor (2-0) LP-Sadd, Nicholas (1-1) T-3:20 A-290

Apr 03, 2019 at University Park, Pa.
St. Bona... 402 301 404 - 18 21 1 (6-13)
Penn State. 050 010 000 - 6 11 4 (15-9)
WP-O'BRIEN, Murphy (2-1) LP-Virbitsky, Kyle
(1-2) T-3:27 A-333

Apr 05, 2019 at Bloomington, Ind.
Penn State. 001 000 101 - 3 8 0 (16-9)
Indiana... 000 000 000 - 0 2 0 (17-12)
WP-Biasi, Dante (3-3) Save-Mellott,
Mason(4) LP-Milto, Pauly (4-3) T-2:30
A-1784 HR PSU - Hughes, Conlin (1)

Apr 06, 2019 at Bloomington, Ind.
Penn State. 000 030 000 - 3 7 0 (16-10)
Indiana... 003 000 02X - 5 11 1 (18-12)
WP-Sommer, Tommy (2-1) Save-Lloyd, Matt(3)
LP-Virbitsky, Kyle (1-3) T-2:34 A-0
HR IND - Lloyd, Matt (10)

Apr 06, 2019 at Bloomington Ind.
Penn State. 101 000 000 - 2 6 0 (16-11)
Indiana... 000 030 00X - 3 4 1 (19-12)
WP-Saalfrank, Andrew (3-1) Save-Lloyd,
Matt(4) LP-Larkin, Conor (2-1) T-2:39
A-2969 HR PSU - Homer, Gavin (4)

Apr 09, 2019 at University Park, Pa. Y'stown St. 03 0 215 220 - 15 17 0 (7-25) Penn State. 0(10)1 000 203 - 16 13 4 (17-11) WP-Virbitsky, Kyle (2-3) LP-DeSHIELDS, Kip (2-2) T-3:47 A-423 HR PSU - Williams, Justin (2)

Apr 10, 2019 at University Park, Pa.
Pittsburgh. 000 002 131 - 7 10 2 (9-22)
Penn State. 020 000 000 - 2 7 3 (17-12)
WP-Brady Devereux (2-0) Save-Chase Smith(3)
LP-Virbitsky, Kyle (2-4) T-3;26 A-449
HR PSU - Kremer, Kris (4)

Apr 12, 2019 at University Park, Pa.
Nebraska... 000 003 000 - 3 4 1 (18-10)
Penn State. 200 000 000 - 2 7 0 (17-13)
WP-Waldron, Matt (5-0) Save-Gomes, Colby(5)
LP-Mellott, Mason (4-2) T-2:33 A-334
HR NEB - Watson, Keegan (3)

Apr 13, 2019 at University Park, Pa.
Nebraska... 002 001 100 - 4 6 1 (19-10)
Penn State. 100 010 000 - 2 10 4 (17-14)
WP-Eddins, Reece (3-2) Save-Gomes, Colby(6)
LP-Mock, Eric (2-2) T-3:01 A-0

Apr 13, 2019 at University Park, Pa.
Nebraska... 000 100 020 - 3 7 0 (20-10)
Penn State. 001 000 000 - 1 2 0 (17-15)
WP-Waldron, Mike (2-0) Save-Schanaman,
Shay(2) LP-Virbitsky, Kyle (2-5) T-2:55
A-1351 A-1351

TEAM GAME HIGHS

Batting		
At bats:	42	at UCF (Mar 10, 2019)
Runs scored:	16	vs Youngstown State (Apr 09, 2019)
Hits:	13	(4 games)
RBIs:	14 6	vs Youngstown State (Apr 09, 2019)
Doubles: Triples:		at Pittsburgh (Mar 12, 2019) vs UMass Lowell (Mar 16, 2019)
Home runs:	3 3 3	vs Duke (Mar 02, 2019 at Bradenton, Fla.)
riome rans.	3	at UCF (Mar 10, 2019)
Total bases:	25	vs UMass Lowell (Mar 16, 2019)
Walks:	10	vs UMass Lowell (Mar 17, 2019)
0. 1	10	vs Bucknell (Apr 02, 2019)
Strikeouts: Sac hits:	16	at Indiana (Apr 06, 2019)
Sac flies:	2	vs UMass Lowell (Mar 15, 2019) vs Fairfield (Feb 24, 2019 at Cary, N.C.)
Jac IIIes.	2 2 2 3 3 4	vs Bucknell (Apr 02, 2019)
	2	vs Youngstown State (Apr 09, 2019)
Stolen bases:	3	vs Fairfield (Feb 25, 2019 at Cary, N.C.)
	3	vs Duke (Mar 03, 2019 at Bradenton, Fla.)
1001 0.1	3	vs Bucknell (Apr 02, 2019)
Hit by pitch: Caught stealing:	2	vs UMass Lowell (Mar 15, 2019)
Runners I OB:	13	(5 games) at UCF (Mar 10, 2019)
Numicia LOD.	13	at Pittsburgh (Mar 12, 2019)
	13	vs UMass Lowell (Mar 17, 2019)
Hit into DP:	3	vs Duke (Mar 03, 2019 at Bradenton, Fla.)
Fielding		
Putouts:	33	vs Fairfield (Feb 24, 2019 at Cary, N.C.)
Assists:	16	vs UMass Lowell (Mar 17, 2019)
Errors: Passed balls:	4 1	(8 games) (8 games)
DPs turned:	3	vs Binghamton (Mar 26, 2019)
Pitching	Ü	10 59.14(14. 20, 20.0)
Innings pitched:	11.0	vs Fairfield (Feb 24, 2019 at Cary, N.C.)
Runs allowed:	18	vs St. Bonaventure (Apr 03, 2019)
Earned runs:	15	vs St. Bonaventure (Apr 03, 2019)
Walks allowed:	11	vs Duke (Mar 01, 2019 at Bradenton, Fla.)
Strikeouts: Hits allowed:	17 21	vs Minnesota (Mar 23, 2019) vs St. Bonaventure (Apr 03, 2019)
Doubles allowed:	5	vs Duke (Mar O2, 2019 at Bradenton, Fla.)
Doubles allowed.	5	vs St. Bonaventure (Apr 03, 2019)
Triples allowed:	3	vs Youngstown State (Apr 09, 2019)
Homers allowed:	2	(5 games)
Wild pitches:	4	vs Monmouth (Feb 17, 2019 at Cary, NC)
Hit batters:	4 5	at Purdue (Mar 31, 2019)
mit Datters.)	vs Pittsburgh (Apr 10, 2019)

INDIVIDUAL GAME HIGHS

Batting		
At bats:	6	(5 games)
Runs scored:	3	(6 games)
Hits:	4	Kremer, Kris vs Duke (Mar 02, 2019 at Bradenton, Fla.) Kremer, Kris at UCF (Mar 10, 2019)
RBIs:	6	Kremer, Kris vs Duke (Mar 02, 2019 at Bradenton, Fla.)
Doubles:	2	Homer, Gavin at UCF (Mar 09, 2019)
Triples:	2	Padilla, Jacob vs UMass Lowell (Mar 16, 2019)
Home runs:	3	(9 games) Kremer. Kris vs Duke (Mar 02, 2019 at Bradenton, Fla.)
Total bases:	13	Kremer, Kris vs Duke (Mar 02, 2019 at Bradenton, Fla.)
Walks:	3	(5 games)
Strikeouts:	4	Homer, Gavin vs Duke (Mar 02, 2019 at Bradenton, Fla.)
	4	Sbranti, Shea at Purdue (Mar 31, 2019)
Sac hits:	4	Sbranti, Shea at Indiana (Apr 05, 2019) (6 games)
Sac flies:	1	(14 games)
Stolen bases:	i	(33 games)
Hit by pitch:	2	Homer, Gavin at UCF (Mar 08, 2019)
Caught stealing:	1	(16 games)
Runners LOB:	7	Kremer, Kris vs UMass Lowell (Mar 16, 2019)
Fielding Putouts:	16	Sloniger, Ryan vs Minnesota (Mar 23, 2019)
Assists:	5	Biasi, Dante at Purdue (Mar 29, 2019)
Errors:	2	(8 games)
Passed balls:	1	(8 games)
Pitching		
Innings pitched:	8.2	Mock, Eric vs Fairfield (Feb 25, 2019 at Cary, N.C.)
Runs allowed:	6 6	Dees, Bailey vs Duke (Mar 02, 2019 at Bradenton, Fla.) Shingledecker, Tyl vs Youngstown State (Apr 09, 2019)
Farned runs:	6	Dees, Bailey vs Duke (Mar 02, 2019 at Bradenton, Fla.)
Walks allowed:	6	Biasi, Dante vs Nebraska (Apr 12, 2019)
Strikeouts:	13	Biasi, Dante vs UMass Lowell (Mar 15, 2019)
Hits allowed:	8	Mock, Eric vs Minnesota (Mar 24, 2019)
Doubles allowed:	8	Mellott, Mason vs Youngstown State (Apr 09, 2019) Mellott, Mason vs Duke (Mar 02, 2019 at Bradenton, Fla.)
D Gabico anomoai	3	Virbitsky, Kyle at Indiana (Apr 06, 2019)
Triples allowed:	2	Mock, Eric vs Fairfield (Feb 25, 2019 at Cary, N.C.) Freilich, Jared vs St. Bonaventure (Apr 03, 2019)
Homers allowed:	8 3 2 2 2 2 2 3 3	Dees, Bailey vs Duke (Mar 02, 2019 at Bradenton, Fla.)
Wild pitches:	2	Mock, Eric vs Minnesota (Mar 24, 2019) Mock, Eric vs Monmouth (Feb 17, 2019 at Cary, NC)
wing bircues.	3	Gambino, Ralph vs Pittsburgh (Apr 10, 2019)
Hit batters:	2	(4 games)

OPPONENT TEAM GAME HIGHS

Batting		
At bats:	47	vs St. Bonaventure (Apr 03, 2019)
Runs scored:	18	vs St. Bonaventure (Apr 03, 2019)
Hits:	21	vs St. Bonaventure (Apr 03, 2019)
RBIs:	14	vs St. Bonaventure (Apr 03, 2019)
Doubles:	5	vs Duke (Mar 02, 2019 at Bradenton, Fla.)
	5	vs St. Bonaventure (Apr 03, 2019)
Triples:	5 5 3 2	vs Youngstown State (Apr 09, 2019)
Home runs:	2	(5 games)
Total bases:	30	vs St. Bonaventure (Apr 03, 2019)
Walks:	11	vs Duke (Mar 01, 2019 at Bradenton, Fla.)
Strikeouts:	17	vs Minnesota (Mar 23, 2019)
Sac hits:	3	at Purdue (Mar 29, 2019)
Sac flies:	4 3 3 5 2	vs Duke (Mar 01, 2019 at Bradenton, Fla.)
Stolen bases:	3	vs Bucknell (Apr 02, 2019)
	3	vs Youngstown State (Apr 09, 2019)
Hit by pitch:	5	vs Pittsburgh (Apr 10, 2019)
Caught stealing:		vs Fairfield (Feb 24, 2019 at Cary, N.C.)
Runners LOB:	17	vs Pittsburgh (Apr 10, 2019)
Hit into DP:	3	vs Binghamton (Mar 26, 2019)
Fielding		
Putouts:	32	vs Fairfield (Feb 24, 2019 at Cary, N.C.)
Assists:	13	vs Fairfield (Feb 24, 2019 at Cary, N.C.)
Errors:	4	at Pittsburgh (Mar 12, 2019)
	4	vs Bucknell (Apr 02, 2019)
Passed balls:	4 2 3	at Indiana (Apr 06, 2019)
DPs turned:	3	vs Duke (Mar 03, 2019 at Bradenton, Fla.)
Pitching		
Innings pitched:	10.2	vs Fairfield (Feb 24, 2019 at Cary, N.C.)
Runs allowed:	16	vs Youngstown State (Apr 09, 2019)
Earned runs:	16	vs Youngstown State (Apr 09, 2019)
Walks allowed:	10	vs UMass Lowell (Mar 17, 2019)
	10	vs Bucknell (Apr 02, 2019)
Strikeouts:	16	at Indiana (Apr 06, 2019)
Hits allowed:	13	(4 games)
Doubles allowed:	6	at Pittsburgh (Mar 12, 2019)
Triples allowed:	3	vs UMass Lowell (Mar 16, 2019)
Homers allowed:	3	vs Duke (Mar 02, 2019 at Bradenton, Fla.)
	3	at UCF (Mar 10, 2019)
Wild pitches:	3	vs Bucknell (Apr 02, 2019)
	3 3 3 3 4	at Indiana (Apr 06, 2019)
Hit batters:	4	vs UMass Lowell (Mar 15, 2019)

OPPONENT INDIV. GAME HIGHS

OPPONE	17	IT INDIV. GAME HIGHS
Batting		
At bats:	6	(8 games)
Runs scored:	6	Henshaw vs St. Bonaventure (Apr 03, 2019)
Hits:	5 5	Higgins vs St. Bonaventure (Apr 03, 2019)
RBIs:	6	SWARMER, D. vs Youngstown State (Apr 09, 2019) Taylor, K. vs Duke (Mar 03, 2019 at Bradenton, Fla.)
NDIS.	6	Higgins vs St. Bonaventure (Apr 03, 2019)
Doubles:	1	(46 games)
Triples:	2	Gethings vs Fairfield (Feb 25, 2019 at Cary, N.C.)
	2 9 3 5 2	DICKERSON, D vs Youngstown State (Apr 09, 2019)
Home runs:	2	Taylor, K. vs Duke (Mar 03, 2019 at Bradenton, Fla.)
Total bases: Walks:	7	Alejo, R. at UCF (Mar 09, 2019) (4 games)
Strikeouts:	5	FARRAR, Z. vs Youngstown State (Apr 09, 2019)
Sac hits:	2	NASONTI, L. vs Youngstown State (Apr 09, 2019)
Sac flies:	1	(12 games)
Stolen bases:	3 2 2 2	GLENN, B. vs Youngstown State (Apr 09, 2019)
Hit by pitch:	2	Marren vs Bucknell (Apr 02, 2019)
	2	Ashley at Indiana (Apr 06, 2019) O'Farrell vs Pittsburgh (Apr 10, 2019)
Caught stealing:		(10 games)
Runners LOB:	1 5	(4 games)
Fielding		,
Putouts:	16	Cross at Indiana (Apr 06, 2019)
Assists:	6	Gethings vs Fairfield (Feb 24, 2019 at Cary, N.C.)
Г	6	Walker at Indiana (Apr 06, 2019) (6 games)
Errors: Passed balls:	2	(6 garnes) Cross at Indiana (Apr 06, 2019)
Pitching	_	C1033 at Indiana (Apr 00, 2013)
Innings pitched:	7.0	(5 games)
Runs allowed:	8	SNYDER, J. vs Youngstown State (Apr 09, 2019)
Earned runs:	8	SNYDER, J. vs Youngstown State (Apr 09, 2019)
Walks allowed:	7	Fusco vs UMass Lowell (Mar 17, 2019)
Strikeouts: Hits allowed:	13	Saalfrank at Indiana (Apr 06, 2019)
HITS allowed:	10	Williams, C. at UCF (Mar 08, 2019) Rand vs UMass Lowell (Mar 16, 2019)
Doubles allowed:	4	Schuermann G at UCF (Mar 09, 2019)
Triples allowed:	2	Rand vs UMass Lowell (Mar 16, 2019)
Homers allowed:	1	(17 games)
Wild pitches:	3	Saalfrank at Indiana (Apr 06, 2019)
Hit batters:	4	Metelski vs UMass Lowell (Mar 15, 2019)

	LAST TIME
INDIVIDUAL	
4 Hits in a Game	Kris Kremer (4); at UCF, Mar. 10, 201 J.C. Coban (5); at Houston Baptist, Mar. 8, 201
	ovak (7), James Coates (7), Greg Guers (7); Illinois, Apr. 25, 201
5 Runs in a Game	Tommy Gibson (4); Xavier, May 11, 201 Ben Heath (5); Michigan State, May 1, 201
2 Doubles in a Game 3 Doubles in a Game	Jacob Padilla (2); UMass Lowell, Mar. 16, 201 Cory Wine (3); Bucknell, Apr. 25, 200
	Lance Thompson (2); Illinois, May 1, 200
3 Home Runs in a Game Back-to-Back Home Runs	Kris Kremer (3); vs. No. 21 Duke, Mar. 2, 201 Kris Kremer (3); vs. No. 21 Duke, Mar. 2, 201 Gavin Homer & Jordan Bowersox; at UCF, Mar. 10, 201 Gavin Homer; vs. No. 21 Duke, Mar. 2, 201 Homer (2 outs, Bot 11, None on, Tied); Fairfield, Feb. 24, 2019 (6 Gavin Homer; at UCF, Mar. 10, 201 Kris Kremer; Pitt, Apr. 10, 201
7 RBIs in a Game	Kris Kremer (6); vs. No. 21 Duke, Mar. 2, 201 ————Aaron Novak (8); at Charleston Southern, Mar. 8, 201 ————Aaron Novak (8); at Charleston Southern, Mar. 8, 201
10+ Bases in a Game	Kris Kremer (13); vs. No. 21 Duke, Mar. 2, 201
4 Strikeouts in a Game	Derek Orndorff (4); Cornell, Mar. 29, 20' Shea Sbranti (4); at Indiana, Apr. 5, 20' Ryan Clark (5); at Iowa, May 7, 20
	Mason Nadeau (3); at Rutgers, Mar. 25, 20 Ray Lopez (4); Lock Haven, Apr. 4, 19
2 Hit By Pitch in a Game3+ Hit By Pitch in a Game	Gavin Homer (2); at UCF, Mar. 10, 201
Complete Game Win Complete Game Shutout Complete Game in a Big Ten Game Complete Game by a Freshman Individual No Hitter 9 innings Combined Shutout	Dante Biasi (7.0 IP); Xavier, May 11, 20 Dante Biasi (7.0 IP); Xavier, May 11, 20 Dante Biasi (7.0 IP); Xavier, May 11, 20 Justin Hagenman (8.0 IP); at Indiana, May 13, 20 Dante Biasi (7.0 IP); Xavier, May 11, 20 Stephen Hill (9.0 IP); Iowa, Apr. 21, 20 Bailey Dees & Tyler Shingledecker; vs. Monmouth, Feb, 16, 20
Designated Hitter Came into the Field Pitcher Made a Plate Appearance	Ryan Sloniger; vs. Pittsburgh, May 8, 20' Schuyler Bates; at Pittsburgh, Apr. 5, 20'
Scored 30+ Runs	
Totaled 15+ Hits in a Game Totaled 20+ Hits in a Game	15; Michigan State, May 4, 20' 25; Michigan State, Apr. 30, 201
2+ Triples	
	8; NYIT, Mar. 19, 20
Shut Out - At home	at Indiana, Apr. 5, 20
Was Shut Out - At home	at Purdue, Mar. 29, 20 Ohio State, Apr. 13, 20 at Purdue, Mar. 29, 20
Swept a Conference Series Were Swept in a Conference Series	at Northwestern, Apr. 15-17, 20
	UMass Lowell, Mar. 15-17, 20 at GCU, Mar. 8-10, 20
Walked 10+	Northwestern, Apr. 27, 20
Struck Out 10+	12; Nebraska, Apr. 13, 20 15; UMass Lowell, Mar. 15, 20
Walk Off Win	UMass Lowell (10th - Single - Ryan Ford), Mar. 17, 20 at Purdue (10th - Sacrifice Fly - Cole McKenzie), Mar. 31, 20
Turned 2 Triple Plays in a Game	Michigan State, May 6, 20 Michigan State, May 6, 20
Was Dath Cassasia - Davidaharaha	F: (: 1.1 F 1. 0.4 0.0

STARTING LINEUPS

BY POSITION (Team V	V-L record	when starter)
PITCHER:	0	(F. 4)
38 Biasi, Dante		
44 Dees, Bailey	9	(5-4)
12 Mock, Eric	/	(2-5)
25 Larkin, Conor	5	(2-1)
3 Bartels, Cole		
36 Shingledecker, Ty	I	(I-U)
CATCHER:	10	(7.0)
11 Sloniger, Ryan	lb	(7-9)
39 Padilla, Jacob		
27 Sbranti, Shea	Z	(2-0)
FIRST BASE:	20	(17.15)
9 Hendershot, Parke	28	(15-15)
11 Sloniger, Ryan	5	(3-0)
27 Sbranti, Shea	I	(I-U)
SECOND BASE:	10	(17.5)
40 Homer, Gavin		
23 Kremer, Kris		
4 Klemann, Connor	I	(U-I)
THIRD BASE:		(10 T)
4 Klemann, Connor		
33 Williams, Justin	15	(/-8)
SHORTSTOP:	70	(47.47)
2 Hughes, Conlin	50	(1/-13)
7 Payton, Isaiah		(0-1)
23 Kremer, Kris	I	(U-I)
LEFT FIELD:	10	(11 E)
23 Kremer, Kris		
40 Homer, Gavin		
20 Nadeau, Mason	5	(2-3)
34 Ford, Ryan		(I-U)
14 Hippenhammer, Mac	I	(U-I)
CENTER FIELD: 13 Bowersox, Jordan	70	(17.15)
RIGHT FIELD:	32	(1/-15)
14 Hippenhammer, Mac	17	(F 12)
17 Robison, Curtis 34 Ford, Ryan		
23 Kremer, Kris	Z	(2-0)
DESIGNATED HITTER: 11 Sloniger, Ryan	7	(7.4)
34 Ford, Ryan		
27 Sbranti, Shea		
9 Hendershot, Parke	4	(4-0)
40 Homer, Gavin	5	(0-3)
39 Padilla, Jacob		(0-2)
14 Hippenhammer, Mac		
20 Nadeau, Mason]	(0-1)
4 Klemann, Connor		(1-0)

EADOFF:	L record when	starter)
10 Homer, Gavin	.19	(10-9)
73 Kremer Kris	7	(6-1)
20 Nadeau, Mason 34 Ford, Ryan	. 3	(0-3)
34 Ford, Ryan	. 2	(1-1)
3 Bowersox, Jordan	1	(0-1)
ND SPOT:		(10.10)
3 Bowersox, Jordan	22	(10-12)
27 Sbranti, Shea	.5	(5-0)
1 Sloniger, Ryan 4 Klemann, Connor 4 Ford, Ryan	. 3	(Z-I) (O-1)
4 Kierrarii, Corrior	1	(O-1) (O-1)
SRD SPOT:		
9 Hendershot, Parke	.13	(7-6)
23 Kremer, Kris	.7	(3-4)
4 Klemann Connor	6	(6-0)
1 Sloniger, Ryan	. 2	(0-2)
3 Bowersox, Jordan	. 2	(1-1)
34 Ford, Ryan]	(0-1)
10 Homer, Gavin		(U-I)
CLEANUP: 9 Hendershot, Parke	17	(0.0)
9 Heridershot, Parke 23 Kremer, Kris	.I/ 5	(9-0) (/L1)
1 Clonigor Dyon	E	(2.7)
4 Klemann. Connor	.3	(2-1)
4 Klemann, Connor 4 Ford, Ryan	1	(0-1)
89 Padilla, Jacob	1	(0-1)
TH SPOT:		
1 Sloniger, Ryan	10	(5-5)
23 Kremer, Kris	.7	(2-5)
3 Bowersox, Jordan	.6	(6-0)
39 Padilla, Jacob	. 3	(I-Z)
9 Hendershot, Parke 34 Ford, Ryan	. Z 1	(I-I) (1.0)
10 Homer, Gavin		(n-1)
7 Shranti Shea	1	(0-1)
20 Nadeau, Mason	.1	(1-0)
STH SPOT:		
39 Padilla, Jacob	.7	(4-3)
23 Kremer, Kris	.6	(2-4)
4 Klemann, Connor	. 5	(2-3)
1 Sloniger, Ryan	.4	(4-0)
33 Williams, Justin 40 Homer, Gavin	. Z	(I-I)
7 Robison, Curtis	2	(0-2) (2-0)
7 Robison, Curtis 34 Ford Rvan	2	(1-1)
34 Ford, Ryan3 3 Bowersox, Jordan	.1	(0-1)
20 Nadeau, Mason	1	(1-0)
TH SPOT:		
2 Hughes, Conlin	.88	(8-0)
4 Hippenhammer, Mac	. 7	(2-5)
33 Williams, Justin	.5	(1-4)
7 Robison, Curtis 39 Padilla, Jacob	.4	(1-2)
1 Sloniger, Ryan	. 3	(I-Z)
4 Klemann. Connor		
34 Ford, Ryan		
BTH SPOT:		()
2 Hughes, Conlin	.9	(2-7)
33 Williams, Justin	.6	(3-3)
7 Robison, Curtis		
4 Hippenhammer, Mac	. 3	(2-1)
34 Ford, Ryan		
10 Homer, Gavin		
39 Padilla, Jacob 27 Sbranti, Shea		
20 Nadeau, Mason		
4 Klemann, Connor		
TH SPOT:		. /
2 Hughes, Conlin		
4 Hippenhammer, Mac		
10 Homer, Gavin		
33 Williams, Justin	.2	(2-0)
7 Payton, Isaiah		
4 Klemann, Connor	1	(U-1)

BY LINEUP SPOT (Team W-L record when starter)

TEAM GAME-BY-GAME

Batting (All games)

Date	Opponent	ab	r	h	rbi	2b	3b	hr	tb	bb	ibb	sb	CS	hbp	sac	sf	gdp	k	ро	а	е	lob	avg
Feb 15	vs Monmouth	29	1	4	1	0	0	0	4	2	0	1	0	2	0	0	0	7	27	9	2	7	.138
Feb 16	vs Monmouth	30	7	8	6	1	0	0	9	7	0	1	1	1	1	0	1	8	27	6	1	8	.203
Feb 17	vs Monmouth	33	6	11	6	2	0	1	16	4	0	1	2	1	0	1	0	8	27	4	1	9	.250
Feb 24	vs Fairfield	36	5	8	4	1	0	1	12	5	1	1	0	1	1	2	1	6	33	12	3	8	.242
Feb 24	vs Fairfield	29	6	8	6	1	1	0	11	3	1	2	0	3	0	1	2	11	27	9	2	6	.248
Feb 25	vs Fairfield	27	4	4	3	0	0	1	7	0	0	3	2	3	1	0	0	7	27	7	0	3	.234
Mar 01	vs Duke	30	0	0	0	0	0	0	0	2	0	0	0	0	0	0	0	11	27	3	4	5	.201
Mar 02	vs Duke	35	8	11	8	2	0	3	22	4	0	2	1	0	0	0	0	13	27	9	1	7	.217
Mar 03	vs Duke	32	2	7	2	1	1	1	13	5	0	3	0	2	0	0	3	13	27	5	2	10	.217
Mar 08	at UCF	39	5	13	5	2	0	0	15	3	0	1	0	2	0	0	0	12	27	6	1	12	.231
Mar 09	at UCF	33	3	7	2	4	0	0	11	3	0	2	0	1	0	0	1	13	24	9	3	7	.229
Mar 10	at UCF	42	11	13	9	0	0	3	22	6	0	1	0	3	0	0	0	9	27	12	1	13	.238
Mar 12	at Pittsburgh	38	7	10	7	6	0	0	16	8	0	1	2	0	0	1	0	10	27	12	0	13	.240
Mar 15	UMASS LOWELL	23	3	4	3	0	0	1	7	2	0	1	2	4	2	1	0	5	27	10	0	5	.237
Mar 16	UMASS LOWELL	39	7	13	5	3	3	1	25	3	0	2	0	0	0	0	0	10	27	7	4	9	.244
Mar 17	UMASS LOWELL	29	3	4	3	0	0	0	4	10	0	1	0	1	0	1	1	9	30	16	0	13	.239
*Mar 23	MINNESOTA	31	1	5	1	1	0	0	6	3	0	0	0	0	0	0	1	9	27	6	4	7	.234
*Mar 24	MINNESOTA	34	5	7	5	2	0	0	9	5	0	2	1	0	0	0	0	10	27	9	4	7	.233
*Mar 24	MINNESOTA	31	6	6	6	1	0	1	10	5	0	0	0	0	0	1	1	5	27	9	0	4	.231
Mar 26	BINGHAMTON	31	5	10	5	2	0	0	12	3	0	0	2	1	0	1	0	10	27	11	0	7	.235
*Mar 29	at Purdue	31	0	4	0	1	1	0	7	2	0	0	0	1	0	0	0	13	24	14	2	7	.230
*Mar 31	at Purdue	36	1	10	1	1	0	0	11	3	0	0	1	0	0	0	2	15	29	11	1	8	.233
Apr 02	BUCKNELL	28	9	9	7	1	0	0	10	10	0	3	1	2	1	2	2	4	27	9	4	12	.236
Apr 03	ST. BONAVENTURE	38	6	11	5	3	0	0	14	4	0	0	0	0	0	0	0	6	27	8	4	9	.239
*Apr 05	at Indiana	34	3	8	3	2	0	1	13	5	0	0	0	0	0	0	0	11	27	6	0	9	.238
*Apr 06	at Indiana	30	3	7	3	0	0	0	7	3	0	0	1	2	0	1	2	7	24	8	0	6	.238
*Apr 06	at Indiana	33	2	6	1	1	1	1	12	2	0	1	0	0	0	0	1	16	24	3	0	6	.236
Apr 09	YOUNGSTOWN STATE	37	16	13	14	3	1	1	21	9	1	2	0	3	0	2	0	9	27	10	4	9	.241
Apr 10	PITTSBURGH	36	2	7	2	1	0	1	11	3	0	1	0	0	0	0	0	14	27	7	3	10	.239
*Apr 12	NEBRASKA	33	2	7	2	0	0	0	7	1	0	1	0	0	0	0	1	4	27	5	0	5	.238
*Apr 13	NEBRASKA	36	2	10	2	0	1	0	12	1	0	0	0	0	0	0	1	7	27	6	4	8	.239
*Apr 13	NEBRASKA	28	1	2	1	0	0	0	2	4	0	0	0	0	0	0	1	8	27	5	0	4	.235
Totals		1051	142	247	128	42	9	17	358	130	3	33	16	33	6	14	21	300	863	263	55	253	.235

TEAM GAME-BY-GAME

Pitching (All games)

Date	Opponent	ip	h	r	er	bb	SO	2b	3b	hr	wp	bk	hbp	dp	ibb	score	w-l	SV	era
Feb 15	vs Monmouth	9.0	3	0	0	2	5	0	0	0	0	0	1	0	0	1-0	1-0	0	0.00
Feb 16	vs Monmouth	9.0	2	0	0	3	9	0	1	0	0	0	0	0	0	7-0	2-0	1	0.00
Feb 17	vs Monmouth	9.0	3	4	3	4	13	1	0	0	4	0	2	0	0	6-4	3-0	2	1.00
Feb 24	vs Fairfield	11.0	8	4	3	3	12	3	0	0	1	0	1	1	0	5-4	4-0	2	1.42
Feb 24	vs Fairfield	9.0	7	5	4	4	13	0	0	2	0	0	1	0	0	6-5	5-0	3	1.91
Feb 25	vs Fairfield	9.0	4	2	2	2	6	0	2	0	1	0	0	0	0	4-2	6-0	4	1.93
Mar 01	vs Duke	9.0	8	14	10	11	12	2	1	1	1	1	3	0	0	0-14	6-1	4	3.05
Mar 02	vs Duke	9.0	11	7	7	1	9	5	0	2	0	0	1	2	0	8-7	7-1	4	3.53
Mar 03	vs Duke	9.0	12	9	9	5	11	2	1	2	1	0	2	0	0	2-9	7-2	4	4.12
Mar 08	at UCF	9.0	3	2	1	4	10	0	0	0	0	0	1	0	0	5-2	8-2	5	3.82
Mar 09	at UCF	8.0	8	5	5	4	10	1	1	2	1	0	2	1	0	3-5	8-3	5	3.96
Mar 10	at UCF	9.0	9	5	4	2	5	1	0	0	0	0	3	0	0	11-5	9-3	5	3.96
Mar 12	at Pittsburgh	9.0	10	3	3	2	10	1	0	0	0	0	1	1	0	7-3	10-3	6	3.89
Mar 15	UMASS LOWELL	9.0	4	1	1	3	15	1	0	0	0	0	0	0	0	3-1	11-3	7	3.69
Mar 16	UMASS LOWELL	9.0	7	6	3	6	14	2	0	0	0	0	0	0	1	7-6	12-3	7	3.64
Mar 17	UMASS LOWELL	10.0	9	2	2	6	10	2	0	0	0	0	0	1	0	3-2	13-3	7	3.51
*Mar 23	MINNESOTA	9.0	5	5	1	2	17	2	0	0	0	0	1	0	0	1-5	13-4	7	3.37
*Mar 24	MINNESOTA	9.0	12	7	5	4	9	2	0	1	0	0	0	0	0	5-7	13-5	7	3.46
*Mar 24	MINNESOTA	9.0	11	8	8	5	8	2	0	2	0	0	0	1	0	6-8	13-6	7	3.69
Mar 26	BINGHAMTON	9.0	9	3	3	8	14	2	0	0	0	0	1	3	0	5-3	14-6	7	3.66
*Mar 29	at Purdue	8.0	8	1	1	3	7	1	0	0	0	0	1	2	1	0-1	14-7	7	3.55
*Mar 31	at Purdue	9.2	5	2	1	5	9	1	0	0	4	0	1	0	0	1-2	14-8	7	3.43
Apr 02	BUCKNELL	9.0	4	3	2	9	10	0	0	0	1	0	2	1	0	9-3	15-8	7	3.36
Apr 03	ST. BONAVENTURE	9.0	21	18	15	6	10	5	2	0	1	0	2	0	0	6-18	15-9	7	3.85
*Apr 05	at Indiana	9.0	2	0	0	1	12	1	0	0	0	0	2	0	0	3-0	16-9	8	3.69
*Apr 06	at Indiana	8.0	11	5	5	2	8	3	0	1	0	0	1	1	0	3-5	16-10	8	3.76
*Apr 06	at Indiana	8.0	4	3	3	2	10	1	0	0	1	0	3	0	0	2-3	16-11	8	3.75
Apr 09	YOUNGSTOWN STATE	9.0	17	15	11	4	13	1	3	0	0	0	1	0	0	16-15	17-11	8	4.01
Apr 10	PITTSBURGH	9.0	10	7	6	7	12	2	0	0	3	0	5	0	1	2-7	17-12	8	4.07
*Apr 12	NEBRASKA	9.0	4	3	3	6	9	0	0	1	1	1	0	0	0	2-3	17-13	8	4.04
*Apr 13	NEBRASKA	9.0	6	4	1	6	10	1	0	0	1	0	2	0	0	2-4	17-14	8	3.94
*Apr 13	NEBRASKA	9.0	7	3	2	5	12	1	0	0	0	0	0	0	0	1-3	17-15	8	3.88
Totals		287.2	244	156	124	137	334	46	11	14	21	2	40	14	3	142-156	17-15	8	3.88

LAST 10 STATS

Record: 3-7 Home: 2-5 Away: 1-2 Big Ten: 1-5

Player	avg	gp-gs	ab	r	h	2b	3b	hr	rbi	tb	slg%	bb	hp	so	gdp	ob%	sf	sh	sb-att	ро	а	е	fld%
13 Bowersox, Jordan	.425	10-10	40	7	17	1	1	0	6	20	.500	6	0	6	0	.500	0	0	3-3	26	0	2	.929
2 Hughes, Conlin	.364	8-8	22	9	8	0	1	1	1	13	.591	6	1	4	1	.517	0	1	0-0	7	11	4	.818
33 Williams, Justin	.294	10-9	34	5	10	2	0	1	5	15	.441	3	1	9	0	.368	0	0	0-0	5	7	2	.857
40 Homer, Gavin	.258	9-9	31	5	8	2	0	1	7	13	.419	4	3	7	0	.385	1	0	1-1	11	0	1	.917
9 Hendershot, Parker	.225	10-10	40	3	9	0	1	0	6	11	.275	2	1	11	1	.273	1	0	0-0	61	2	0	1.000
11 Sloniger, Ryan	.214	8-8	28	0	6	3	0	0	3	9	.321	6	0	3	2	.343	1	0	0-0	58	7	0	1.000
14 Hippenhammer, Mac	.200	10-10	35	6	7	0	0	0	1	7	.200	2	1	14	0	.263	0	0	1-3	17	0	2	.895
23 Kremer, Kris	.175	10-10	40	3	7	1	0	1	4	11	.275	4	0	12	1	.250	0	0	2-2	15	20	1	.972
7 Payton, Isaiah	.250	2-1	4	1	1	1	0	0	1	2	.500	1	0	3	0	.400	0	0	0-0	1	2	2	.600
39 Padilla, Jacob	.167	4-4	12	1	2	1	0	0	0	3	.250	3	0	4	0	.333	0	0	0-0	43	2	2	.957
20 Nadeau, Mason	.167	4-3	12	2	2	0	0	0	1	2	.167	3	0	3	0	.333	0	0	1-1	13	0	1	.929
27 Sbranti, Shea	.125	3-2	8	1	1	0	0	0	1	1	.125	1	0	5	1	.222	0	0	0-0	1	0	0	1.000
34 Ford, Ryan	.105	8-4	19	3	2	0	0	0	4	2	.105	1	0	2	2	.136	2	0	0-0	0	0	0	.000
4 Klemann, Connor	.000	3-2	8	0	0	0	0	0	0	0	.000	0	0	3	0	.000	0	0	0-0	2	3	0	1.000
22 Orndorff, Derek	.000	2-0	0	0	0	0	0	0	0	0	.000	0	0	0	0	.000	0	0	0-0	1	0	0	1.000
Totals	.240	10	333	46	80	11	3	4	40	109	.327	42	7	86	8	.333	5	1	8-10	264	67	19	.946
Opponents	.249	10	346	61	86	15	5	2	50	117	.338	48	18	106	1	.366	3	5	11-13	266	84	11	.970

LOB - Team (78), Opp (96). DPs turned - Team (2), Opp (8). CI - Team (1), Padilla 1, Opp (2). IBB - Team (1), Sloniger 1, Opp (1).

(Last 10 Sorted by Earned run avg)

Player	era	w-l	app g	gs	cg	sho	sv	ip	h	r	er	bb	so	2b	3b	hr	b/avg	wp	hp	bk	sfa	sha
38 Biasi, Dante	1.59	1-0	2	2	0	0/1	0	11.1	4	2	2	7	13	1	0	1	.108	1	1	1	0	0
44 Dees, Bailey	2.19	0-0	3	3	0	0/0	0	12.1	7	3	3	7	16	1	0	0	.156	0	2	0	0	0
12 Mock, Eric	3.09	0-1	2	2	0	0/0	0	11.2	11	6	4	5	16	1	0	1	.234	0	2	0	0	0
42 Virbitsky, Kyle	5.06	1-4	5	0	0	0/0	0	10.2	14	10	6	5	12	3	0	0	.318	0	2	0	1	1
25 Larkin, Conor	1.86	1-1	3	1	0	0/0	0	9.2	10	2	2	2	13	2	0	0	.263	1	3	0	0	1
36 Shingledecker, Tyler	4.00	0-0	3	1	0	0/0	0	9.0	6	8	4	8	10	1	1	0	.182	2	2	0	1	0
18 Mellott, Mason	4.82	0-1	3	0	0	0/1	1	9.1	10	6	5	2	11	0	1	0	.278	0	1	0	0	2
28 Gagnon, Hutch	9.53	0-0	5	0	0	0/0	0	5.2	8	6	6	2	7	1	1	0	.308	0	2	0	0	0
49 Freilich, Jared	11.57	0-0	4	0	0	0/0	0	4.2	7	8	6	5	6	0	2	0	.318	1	1	0	0	0
6 Gambino, Ralph	18.00	0-0	2	0	0	0/0	0	2.0	2	4	4	2	1	1	0	0	.333	3	1	0	1	1
37 Miller, Steven	27.00	0-0	1	0	0	0/0	0	0.1	3	1	1	0	0	2	0	0	.750	0	0	0	0	0
41 Hodgens, Blake	27.00	0-0	1	0	0	0/0	0	0.1	1	1	1	1	1	1	0	0	.500	0	0	0	0	0
3 Bartels, Cole	36.00	0-0	1	1	0	0/0	0	1.0	3	4	4	2	0	1	0	0	.500	0	1	0	0	0
Totals	4.91	3-7	10	10	0	1/1	1	88.0	86	61	48	48	106	15	5	2	.249	8	18	1	3	5
Opponents	4.36	7-3	10	10	0	0/0	6	88.2	80	46	43	42	86	11	3	4	.240	13	7	3	5	1

PB - Team (1), Padilla 1, Opp (6). Pickoffs - Team (2), Virbitsky 1, Shingledecke 1. SBA/ATT - Padilla (7-7), Sloniger (4-6), Mellott (3-3), Virbitsky (3-3), Shingledecke (2-2), Dees (2-2), Bartels (1-1), Biasi (0-1), Mock (0-1).

BIG TEN STATS

Record: 1-10 Home: 0-6 Away: 1-4 Big Ten: 1-10

Player	avg	gp-gs	ab	r	h	2b	3b	hr	rbi	tb	slg%	bb	hp	so	gdp	ob%	sf	sh	sb-att	ро	а	е	fld%
13 Bowersox, Jordan	.348	11-11	46	4	16	1	1	0	3	19	.413	2	0	8	0	.375	0	0	1-1	27	0	0	1.000
40 Homer, Gavin	.324	10-10	37	4	12	3	1	1	6	20	.541	3	1	5	0	.381	1	0	1-1	9	6	4	.789
9 Hendershot, Parker	.250	11-11	40	2	10	0	0	0	3	10	.250	2	1	10	1	.302	0	0	0-0	73	4	0	1.000
14 Hippenhammer, Mac	.219	10-10	32	3	7	1	0	0	2	8	.250	3	0	10	1	.286	0	0	0-3	15	0	0	1.000
2 Hughes, Conlin	.212	11-11	33	4	7	0	1	1	2	12	.364	5	0	10	1	.316	0	0	0-0	11	14	1	.962
11 Sloniger, Ryan	.194	10-10	36	2	7	1	0	1	2	11	.306	4	0	7	3	.275	0	0	0-0	80	9	1	.989
23 Kremer, Kris	.179	11-11	39	2	7	2	0	0	2	9	.231	6	0	12	2	.289	0	0	1-1	20	21	0	1.000
33 Williams, Justin	.120	8-7	25	1	3	0	0	0	1	3	.120	2	0	12	0	.185	0	0	0-0	3	1	4	.500
20 Nadeau, Mason	.077	5-4	13	2	1	0	0	0	2	1	.077	4	0	3	0	.294	0	0	1-1	11	0	0	1.000
39 Padilla, Jacob	.071	4-4	14	0	1	1	0	0	1	2	.143	1	0	6	0	.133	0	0	0-0	30	2	1	.970
34 Ford, Ryan	.053	9-4	19	1	1	0	0	0	1	1	.053	1	0	6	1	.095	1	0	0-0	2	0	1	.667
4 Klemann, Connor	.000	6-4	15	1	0	0	0	0	0	0	.000	1	1	8	1	.118	0	0	0-0	5	8	0	1.000
27 Sbranti, Shea	.000	2-2	8	0	0	0	0	0	0	0	.000	0	0	8	0	.000	0	0	0-0	0	0	0	.000
22 Orndorff, Derek	.000	1-0	0	0	0	0	0	0	0	0	.000	0	0	0	0	.000	0	0	0-0	1	0	0	1.000
Totals	.202	11	357	26	72	9	3	3	25	96	.269	34	3	105	10	.275	2	0	4-7	290	82	15	.961
Opponents	.213	11	352	41	75	15	0	5	37	105	.298	41	11	111	2	.311	5	7	7-11	300	97	8	.980

LOB - Team (71), Opp (86). DPs turned - Team (4), Opp (10). CI - Team (1), Sloniger 1, Opp (1). IBB - Team (0), Opp (1). Picked off - Kremer 1.

(Big Ten games only Sorted by Earned run avg)

Player	era	w-l	арр	gs	cg	sho	sv	ip	h	r	er	bb	so	2b	3b	hr	b/avg	wp	hp	bk	sfa	sha
38 Biasi, Dante	1.16	1-2	4	4	0	0/1	0	23.1	14	7	3	10	31	3	0	1	.173	1	3	1	1	4
18 Mellott, Mason	1.65	0-2	5	0	0	0/1	1	16.1	11	4	3	3	15	1	0	1	.190	1	1	0	0	1
44 Dees, Bailey	3.60	0-0	3	3	0	0/0	0	15.0	13	7	6	7	17	2	0	0	.232	0	2	0	1	2
12 Mock, Eric	4.05	0-2	4	4	0	0/0	0	20.0	20	11	9	10	28	2	0	3	.250	2	3	0	0	0
36 Shingledecker, Tyler	0.00	0-0	3	0	0	0/0	0	4.0	1	2	0	5	3	0	0	0	.091	1	1	0	1	0
28 Gagnon, Hutch	0.00	0-0	2	0	0	0/0	0	2.1	0	0	0	0	2	0	0	0	.000	0	0	0	0	0
49 Freilich, Jared	0.00	0-0	1	0	0	0/0	0	1.0	0	0	0	0	0	0	0	0	.000	0	0	0	0	0
25 Larkin, Conor	3.38	0-1	2	0	0	0/0	0	5.1	4	2	2	1	7	2	0	0	.200	1	1	0	0	0
42 Virbitsky, Kyle	6.75	0-3	4	0	0	0/0	0	9.1	12	8	7	5	8	5	0	0	.333	1	0	0	2	0
Totals	2.79	1-10	11	11	0	1/1	1	96.2	75	41	30	41	111	15	0	5	.213	7	11	1	5	7
Opponents	2.07	10-1	11	11	0	1/1	9	100.0	72	26	23	34	105	9	3	3	.202	8	3	2	2	0

PB - Team (2), Sloniger 1, Padilla 1, Opp (4). Pickoffs - Team (1), Shingledecke 1, Opp (1). SBA/ATT - Sloniger (2-6), Padilla (5-5), Virbitsky (3-3), Mellott (2-3), Dees (2-2), Mock (0-2), Biasi (0-1).

SEASON STATS

Record: 17-15 Home: 6-8 Away: 4-5 Neutral: 7-2 Big Ten: 1-10

Player	avg	gp-gs	ab	r	h	2b	3b	hr	rbi	tb	slg%	bb	hp	so	gdp	ob%	sf	sh	sb-att	ро	а	е	fld%
13 Bowersox, Jordan	.344	32-32	122	22	42	5	1	2	12	55	.451	11	5	23	0	.417	1	1	7-8	78	1	3	.963
40 Homer, Gavin	.264	30-30	106	16	28	9	1	4	18	51	.481	13	6	27	1	.370	2	1	5-7	44	36	10	.889
9 Hendershot, Parker	.264	32-32	125	13	33	2	2	0	15	39	.312	7	2	35	2	.311	1	1	3-4	184	14	3	.985
23 Kremer, Kris	.244	32-32	119	16	29	5	2	4	20	50	.420	20	1	38	2	.355	1	0	6-7	64	34	1	.990
2 Hughes, Conlin	.213	30-30	94	16	20	2	1	1	11	27	.287	14	3	30	2	.333	0	2	3-5	44	45	9	.908
11 Sloniger, Ryan	.200	26-26	95	7	19	3	0	2	12	28	.295	13	2	23	6	.306	1	0	0-0	181	17	1	.995
14 Hippenhammer, Mac	.264	22-20	72	8	19	2	0	0	4	21	.292	5	1	22	1	.321	0	0	2-6	25	0	2	.926
33 Williams, Justin	.263	21-15	57	6	15	3	0	2	11	24	.421	5	2	17	0	.344	0	0	1-2	7	18	4	.862
39 Padilla, Jacob	.200	18-16	50	5	10	4	0	0	1	14	.280	10	5	15	1	.385	0	0	0-0	146	16	3	.982
7 Payton, Isaiah	.200	3-1	5	1	1	1	0	0	1	2	.400	1	0	3	0	.333	0	0	0-0	1	2	2	.600
34 Ford, Ryan	.178	19-11	45	11	8	1	1	0	6	11	.244	9	0	8	2	.298	3	0	1-1	2	0	1	.667
4 Klemann, Connor	.176	22-19	68	7	12	4	0	0	4	16	.235	11	2	23	1	.309	0	1	4-5	14	26	3	.930
17 Robison, Curtis	.152	11-10	33	3	5	1	0	1	4	9	.273	1	2	11	1	.216	1	0	0-1	20	1	3	.875
20 Nadeau, Mason	.148	12-6	27	6	4	0	1	1	6	9	.333	5	0	8	1	.265	2	0	1-1	15	0	1	.938
27 Sbranti, Shea	.071	9-8	28	3	2	0	0	0	3	2	.071	4	2	14	1	.222	2	0	0-1	27	1	1	.966
22 Orndorff, Derek	.000	10-0	2	0	0	0	0	0	0	0	.000	1	0	1	0	.333	0	0	0-0	4	0	0	1.000
5 Gibson, Tommy	.000	2-0	2	0	0	0	0	0	0	0	.000	0	0	1	0	.000	0	0	0-0	0	0	0	.000
15 Riggins, Austin	.000	4-0	1	2	0	0	0	0	0	0	.000	0	0	1	0	.000	0	0	0-1	0	0	0	.000
Totals	.235	32	1051	142	247	42	9	17	128	358	.341	130	33	300	21	.334	14	6	33-49	863	263	55	.953
Opponents	.226	32	1080	156	244	46	11	14	134	354	.328	137	40	334	9	.332	12	15	26-36	844	254	38	.967

LOB - Team (253), Opp (267). DPs turned - Team (14), Opp (22). CI - Team (2), Sloniger 1, Padilla 1, Opp (5). IBB - Team (3), Sloniger 1, Kremer 1, Klemann 1, Opp (3). Picked off - Padilla 1, Kremer 1, Homer 1.

(All games Sorted by Earned run avg)

Player	era	w-l	арр	gs	cg	sho	sv	ip	h	r	er	bb	so	2b	3b	hr	b/avg	wp	hp	bk	sfa	sha
38 Biasi, Dante	1.93	3-3	9	9	0	0/2	0	51.1	29	16	11	23	70	5	1	2	.164	1	6	2	3	4
18 Mellott, Mason	2.01	4-2	14	0	0	0/2	4	44.2	37	14	10	9	37	7	1	1	.220	1	2	0	0	4
12 Mock, Eric	2.66	2-2	7	7	0	0/0	0	40.2	27	14	12	14	49	2	2	3	.181	6	5	0	1	0
44 Dees, Bailey	4.00	2-1	9	9	0	0/1	0	45.0	40	22	20	15	53	6	2	4	.235	0	4	0	1	3
10 Mullins, Brendan	0.00	0-0	1	0	0	0/0	0	1.0	0	1	0	0	1	0	0	0	.000	0	2	0	2	0
25 Larkin, Conor	3.47	2-1	8	3	0	0/0	0	23.1	24	10	9	8	26	7	0	1	.267	2	5	0	0	1
36 Shingledecker, Tyler	3.95	1-1	13	1	0	0/1	1	27.1	17	17	12	21	36	4	1	1	.179	2	5	0	1	0
42 Virbitsky, Kyle	4.26	2-5	13	0	0	0/0	2	25.1	25	19	12	16	27	6	1	1	.253	2	3	0	2	2
37 Miller, Steven	6.75	0-0	2	0	0	0/0	0	1.1	4	1	1	0	1	3	0	0	.500	1	0	0	0	0
41 Hodgens, Blake	6.75	0-0	2	0	0	0/0	0	1.1	2	1	1	3	4	1	0	0	.333	0	0	0	0	0
28 Gagnon, Hutch	7.27	0-0	9	0	0	0/0	0	8.2	11	7	7	4	10	1	1	0	.289	1	3	0	0	0
49 Freilich, Jared	10.61	1-0	8	0	0	0/0	0	9.1	15	13	11	8	10	0	2	0	.357	2	2	0	0	0
3 Bartels, Cole	12.79	0-0	5	3	0	0/0	1	6.1	10	9	9	9	9	2	0	1	.345	0	1	0	0	0
6 Gambino, Ralph	22.50	0-0	3	0	0	0/0	0	2.0	3	8	5	4	1	2	0	0	.429	3	1	0	2	1
21 Taylor, Jeff	99.00	0-0	1	0	0	0/0	0	0.0	0	4	4	3	0	0	0	0		0	1	0	0	0
Totals	3.88	17-15	32	32	0	3/3	8	287.2	244	156	124	137	334	46	11	14	.226	21	40	2	12	15
Opponents	4.00	15-17	32	32	0	2/2	12	281.1	247	142	125	130	300	42	9	17	.235	28	33	12	14	6

PB - Team (8), Sloniger 4, Padilla 3, Sbranti 1, Opp (12). Pickoffs - Team (8), Shingledecke 3, Virbitsky 2, Mellott 1, Biasi 1, Larkin 1, Opp (3). SBA/ATT - Padilla (15-17), Sloniger (9-13), Dees (4-7), Mellott (5-6), Biasi (3-6), Mock (2-4), Virbitsky (4-4), Shingledecke (3-4), Bartels (3-3), Larkin (2-2), Sbranti (2-2).