# PENN STATE 🍘 BASEBALL

5 College World Series Appearances 19 NCAA Tournament Appearances 1 Big Ten Championship

2019 GAME NOTES/#30-32

vs. Fairfield 1

vs. Fairfield

PENNSTATEBASEBALL/@PENNSTATEBASE/GOPSUSPORTS.COM

### SCHEDULE/RESULTS

#### 17-12 OVERALL/1-7 BIG TEN DATE OPPONENT TIME/RES. TV/STR. FEBRUARY (6-0) vs. Monmouth W. 1-0 W1 15 vs. Monmouth<sup>1</sup> W. 7-0 Sat. 16 W2 17 vs. Monmouth 1 W. 6-4 W3 Sun. Sat. 23 vs. Fairfield 1 Canceled

W. 5-4 (11)

W, 6-5

W4

W5

Mon.	1on. 25 vs. Fairfield <sup>1</sup>		W, 4-2	We
MAR	сн (	8-8)		
Fri.	1	vs. No. 21 Duke <sup>2</sup>	L, 0-14	Ľ
Sat.		vs. No. 21 Duke <sup>2</sup>	W, 8-7	W
Sun.	3	vs. No. 21 Duke <sup>2</sup>	L, 2-9	L
Fri.	8	at UCF	W, 5-2	W
Sat.	9	at UCF	L, 3-5	L'
Sun.	10	at UCF	W, 11-5	W
Tue.	12	at Pittsburgh	W, 7-3	W2
FRI.	15	UMASS LOWELL	W, 3-1	W3
SAT.	16	UMASS LOWELL	W, 7-6	W4
		UMASS LOWELL	CANCELED	
SUN.	17	UMASS LOWELL	W, 3-2 (10)	W5
SAT.	23		L, 1-5	L1
SUN.	24		L, 5-7	L2
		MINNESOTA *	L, 6-8	L3
TUE.			W, 5-3	W1
Fri.			L, 0-1	L.
Sun.	31	at Purdue *	L, 1-2 (10)	L2
		at Purdue *	Canceled	

#### APRIL (3-4)

IUE.		BUCKNELL	vv, 9-3	VV I
WED.	3	ST. BONAVENTURE	L, 6-18	L1
Fri.	5	at Indiana *	W, 3-0	W1
Sat.	6	at Indiana *	L, 3-5	L1
Sun.	7	at Indiana *	L, 2-3	L2
TUE.	9	YOUNGSTOWN STATE	W, 16-15	W1
WED.	10	PITTSBURGH	L, 2-7	L2
FRI.	12	NEBRASKA *	1 P.M.	
SAT.	13	NEBRASKA *	3 P.M.	
		NEBRASKA *	45 MIN AFTER	
WED.	17	WEST VIRGINIA	6:30 P.M.	
Fri.	19	at Illinois *	8:30 p.m.	BTN
Sat.	20	at Illinois *	4 p.m.	
Sun.	21	at Illinois *	2 p.m.	
Tue.	23	at West Virginia	7 p.m.	
WED.	24	LAFAYETTE	6:30 P.M.	
FRI.	26	MARYLAND *	6:30 P.M.	
SAT.	27	MARYLAND *	2 P.M.	
SUN.	28	MARYLAND *	1 P.M.	

#### MAY (O-O)

MAI	(0-0,	,	
FRI.	3	RUTGERS *	6:30 P.M.
SAT.	4	RUTGERS *	2 P.M.
SUN.	5	RUTGERS *	1 P.M.
WED.	8	TOWSON	6:30 P.M.
Fri.	10	at Ohio State *	6:35 p.m.
Sat.	11	at Ohio State *	3:05 p.m.
Sun.	12	at Ohio State *	1:05 p.m.
TUE.	14	MOUNT ST. MARY'S	6:30 P.M.
THUR.	. 16	ARIZONA	6:30 P.M.
FRI.	17	ARIZONA	6:30 P.M.
SAT.	18	ARIZONA	2 P.M.
WedSur	1.22-26	Big Ten Tournament <sup>3</sup>	TBD

All times Eastern and subject to change

HOME GAMES | \* Big Ten game

1 - USA Baseball National Training Center - Carv. N.C. 2 - IMG Academy - Bradenton, Fla. 3 - TD Ameritrade Park - Omaha, Neb.

### PENN STATE (17-12, 1-7 B1G) VS. NEBRASKA (17-10, 7-2 B1G)



Friday, Apr. 12 - 1 p.m. Saturday, Apr. 13 - 3 p.m. (DH)



### **UNIVERSITY PARK, PA. MEDLAR FIELD AT LUBRANO PARK (5,406)**

COMPARISON							
	PSU	NEB					
Overall	17-12	17-10					
Conference	1-7	7-2					
Avg.	.239	.281					
OBP	.342	.391					
Runs	137	187					
Hits	228	264					
2B	42	51					
3B	8	4					
HR	17	14					
RBI	123	168					
SB-ATT	32-48	31-44					
Errors	51	33					
Fielding Pct.	.953	.967					
ERA	4.07	4.07					
K	303	217					
ВВ	120	81					
Орр ВА	.231	.248					

E9	SENTIALS
Live Video:	BTN Plus/LionVision
Live Audio:	GoPSUsports.com
Live Stats:	GoPSUsports.com
	N/A
Radio: State Col	lege's ESPN Radio 1450/1390 WRSC
Series History:	Nebraska, 8-2
	Nebraska, 2-1, 2017
	L2
Friday Probable	es
-	RHP Matt Waldron (4-0, 1.64 ERA)
	LHP Dante Biasi (3-3, 1.75 ERA)
	2 2
Saturday Game	
	LHP Nate Fisher (4-1, 2.35 ERA)
PSU	RHP Eric Mock (2-1, 2.83 ERA)
Saturday Game	2 Probables
-	.RHP Reece Eddins (2-2, 5.14 ERA)
	RHP Bailey Dees (2-1, 4.38 ERA)

### **STORYLINES**

Penn State and Nebraska will dodge raindrops to play a three-game Big Ten baseball series over two days. The series opens earlier than originally scheduled on Friday afternoon at 1 p.m., and will then continue Saturday with a doubleheader starting at 3 p.m. with the Blue-White Game kicking-off at the same time across the street.

#### Biasi Named Big Ten Pitcher of the Week

- Dante Biasi was named the Big Ten Pitcher of the Week Monday after a leading the Nittany Lions to shutout win over Indiana this past Friday.
- Biasi struck out nine and allowed just two hits and a walk in 6.1 innings against the Hoosiers, the nation's top home run hitting team, earning his second combined shutout of the season. It was his seventh effort in eight starts on the year in which he allowed one or less earned run, and his fourth in which he struck out nine or more batters.
- The shutout win was Penn State's first in a Big Ten game since defeating Maryland, 2-0, on April 30, 2016, and first shutout win over Indiana since April 30, 2006.
- Biasi leads the Big Ten and ranks 17th in the nation with 66 strikeouts for the season, and also leads the conference and ranks 25th in the nation with a minuscule 5.24 hits allowed per nine innings. He boasts a 1.75 ERA for the season that ranks sixth in the conference, and he's been even better in conference play with a 0.49 FRA and 27 strikeouts in three starts and 181 innings pitched
- Biasi is Penn State's first Big Ten Pitcher of the Week since Steven Hill earned the honor on April 23, 2012 following a no-hitter against lowa.

#### **B1G Pitching Match Up**

- Friday afternoon will feature two of the top pitchers in the Big Ten.
- Dante Biasi ranks sixth in the conference in ERA at 1.75, and will be facing Nebraska's Matt Waldron, who is tied for the Big Ten lead with a 1.64 ERA.
- Strikeouts are Biasi's specialty, as he leads the Big Ten and ranks 17th in the nation.
- Waldron has 48 strikeouts on the season, but leads the Big Ten and ranks third in the country with a 16.00 strikeout-to-walk ratio. He's yielded just three walks in 44.0 innings pitched.

- Penn State is averaging 10.5 strikeouts per nine innings to lead the Big Ten and rank sixth in the nation.
- Penn State has struck out nine or more batters in 23 out of 29 games this season.
- Dante Biasi leads the Big Ten with 66 strikeouts and 12.82 strikeouts per nine innings, which ranks 17th and 22nd, respectively, in the categories nationally.
- Biasi and Conor Larkin combined for 17 strikeouts against Minnesota (3/23), marking the most strikeouts in a game for Penn State since at least 2004.

#### **Pitching Prowess**

- Penn State ranks among the Big Ten leaders in pitching with a WHIP of 1.33 (5th) and hits allowed per nine innings rate of 7.84 (4th Big Ten, 37th NCAA).
- Penn State's strikeout-to-walk ratio of 2.53 ranks second in the Big Ten, and its 4.14 walks allowed per nine innings ranks fourth.
- PSU's 4.07 ERA ranks fourth in the Big Ten, tied with Nebraska, and 49th in the NCAA. It is an improvement over last season's 5.53 ERA for the year.
- Penn State's three shutouts this season are its most since earning three shutouts in 2016.
- Penn State is 16-5 when scoring three or more runs this season.

### **NUMERICAL ROSTER**

No.	Name	Pos.	B/T	Yr.	Ht.	Wt.	Hometown/High School/Last College
2	Conlin Hughes	IF	R/R	Sr.	5-10	185	Holly Springs, N.C. / Holly Springs
3	Cole Bartels	RHP	R/R	R-So.	6-3	195	Belmont, Mass. / Belmont
4	Connor Klemann	IF	R/R	R-Jr.	5-10	185	Royersford, Pa. / Spring-Ford
5	Tommy Gibson	IF	R/R	So.	5-10	175	Williamstown, N.J. / Williamstown
6	Ralph Gambino	RHP	R/R	R-Fr.	5-10	185	Freehold, N.J. / Freehold Township
7	Isaiah Payton	IF	R/R	Fr.	6-1	195	Newark, Del. / The Episcopal Academy
9	Parker Hendershot	IF	R/R	So.	6-2	210	Barton, N.Y. / Tioga Central
10	Brendan Mullins	RHP	R/R	Fr.	6-4	180	Myrtle Beach, S.C. / Toms River North
11	Ryan Sloniger	C/IF	L/R	Sr.	5-11	200	Punxsutawney, Pa. / Punxsutawney Area
12	Eric Mock	RHP	R/R	R-Jr.	6-2	220	Shillington, Pa. / Governor Mifflin
13	Jordan Bowersox	OF	R/R	Sr.	5-10	180	Winter Springs, Fla. / Winter Springs
14	Mac Hippenhammer	OF	S/R	So.	5-11	177	Fort Wayne, Ind. / R. Nelson Snider
15	Austin Riggins	OF	R/R	Sr.	6-0	180	Greer, S.C. / Riverside
17	Curtis Robison	OF/IF	L/L	So.	6-2	225	Dillsburg, Pa. / Northern York
18	Mason Mellott	RHP	R/R	So.	6-0	190	State College, Pa. / State College Area
20	Mason Nadeau	OF	L/R	Jr.	5-10	175	Lansdale, Pa. / North Penn
21	Jeff Taylor	LHP	L/L	So.	6-2	195	Lancaster, Pa. / Penn Manor
22	Derek Orndorff	UTIL	R/R	So.	6-0	200	Mill Run, Pa. / Connellsville Area
23	Kris Kremer	IF	R/R	So.	5-10	166	Hershey, Pa. / Hershey
24	Joe Gunn	OF	L/L	Jr.	5-11	205	New Castle, Pa. / Union Area / St. Johns River State
25	Conor Larkin	RHP	R/R	So.	6-1	215	Royersford, Pa. / Spring-Ford Area
27	Shea Sbranti	C/IF	L/R	Sr.	6-0	210	Oakley, Calif. / Freedom / San Joaquin Delta
28	Hutch Gagnon	LHP	L/L	Fr.	6-2	200	Downingtown, Pa. / Downingtown East
31	Dylan Gargas	RHP	R/R	So.	6-5	220	San Diego, Calif. / Canyon Crest Academy / Grossmont College
33	Justin Williams	IF	R/R	Fr.	6-2	200	Mechanicsburg, Pa. / Cumberland Valley
34	Ryan Ford	IF	L/R	Fr.	6-2	190	Freehold, N.J. / Freehold Township
36	Tyler Shingledecker	LHP	R/L	Fr.	6-3	175	Huntersville, N.C. / Hough
37	Steven Miller	RHP	R/R	Fr.	6-1	185	Pittsburgh, Pa. / North Hills
38	Dante Biasi	LHP	L/L	R-So.	6-0	205	Hazle Township, Pa. / Hazleton Area
39	Jacob Padilla	C/IF	R/R	Jr.	5-11	223	Wylie, Texas / Wylie East / Murray State College
40	Gavin Homer	IF	R/R	Jr.	5-9	180	Battle Creek, Mich. / Lakeview / Kellogg C.C.
41	Blake Hodgens	LHP	L/L	Sr.	6-1	190	Tampa, Fla. / Gaither
42	Kyle Virbitsky	RHP	R/R	So.	6-6	235	Media, Pa. / Episcopal Academy
44	Bailey Dees	RHP	R/R	So.	6-7	240	Charlotte, N.C. / Hough
49	Jared Freilich	RHP	R/R	R-So.	6-6	235	Worcester, Mass. / Williston Northhampton / Polk State College

Coach	es/	Sta	aff
10		) - I-	C

16	Rob Cooper	Head Coach	Sixth Season (Miami [Fla.], 1994)
45	Josh Newman	Assistant Coach, Pitching	Second Season (Ohio State, 2004)
1	Andre Butler	Assistant Coach, Hitting	Fourth Season (Eastern, 2012)
26	Dallas Burke	Volunteer Assistant Coach	First Season (Missouri Southern State, 2013)
	Austin Urban	Student Assistant Coach	First Season (Penn State, 2021)
	Jason Bradford	Performance Enhancement Coach	Third Season (Auburn, 2002)
	Sean Moore	Director of Operations/Player Develop	oment First Season (Iowa, 2015)
	Ben Kmetz	Athletic Trainer	Second Season (Northern Arizona, 2015)

### ALPHABETICAL

- 3 Cole Bartels
- 38 Dante Biasi
- 13 Jordan Bowersox
- 44 Bailey Dees
- 34 Ryan Ford
- 49 Jared Freilich
- 28 Hutch Gagnon
- Ralph Gambino
- 31 Dylan Gargas
- 5 Tommy Gibson
- 24 Joe Gunn
- 9 Parker Hendershot
- 14 Mac Hippenhammer
- 41 Blake Hodgens
- 40 Gavin Homer
- 2 Conlin Hughes
- Connor Klemann
- 23 Kris Kremer
- 25 Conor Larkin
- 18 Mason Mellott
- 37 Steven Miller
- 12 Eric Mock
- 10 Brendan Mullins
- 20 Mason Nadeau
- 22 Derek Orndorff
- 39 Jacob Padilla
- 7 Isaiah Payton15 Austin Riggins
- 17 Curtis Robison
- 27 Shea Sbranti
- 36 Tyler Shingledecker
- 11 Ryan Sloniger
- 21 Jeff Taylor
- 42 Kyle Virbitsky
- 33 Justin Williams

PRO	NUN	CIAT	ION	GUI	DE

38	Dante <b>Biasi</b>	bee-AH-zee
49	Jared Freilich	FRY-lick
28	Hutch <b>Gagnon</b>	GAG-nun
31	Dylan Gargas	GAR-gus
4	Connor <b>Klemann</b>	KLEE-mun
37	Kris <b>Kremer</b>	Cramer
18	Mason <b>Mellott</b>	MEL-lot
20	Mason <b>Nadeau</b>	Nay-doh
17	Curtis <b>Robison</b>	ROB-i-son
28	Shea <b>Sbranti</b>	Seh-branti
11	Ryan <b>Sloniger</b>	SLON-i-gur

### **ROSTER BREAKDOWN BY STATE/PROVINCES**

California -2 New Jersey - 3

Delaware - 1 New York - 1

Florida - 2 North Carolina - 3

Michigan - 1 Texas- 1

Indiana -1 Pennsylvania - 16

Massachusetts - 2 South Carolina - 2

### **ROSTER BREAKDOWN BY CLASS**

Freshmen - 8 Sophomores - 15 Juniors - 6

Seniors - 6

### **ROSTER BREAKDOWN BY POSITION**

Catchers - 3 Utility - 1

Infielders - 11 Left-Handed Pitchers - 5
Outfielders - 6 Right-Handed Pitchers -11

#### **QUICK FACTS**

GENERAL INFORM	1ATION
Location	University Park, Pa.
Founded	1855
Enrollment	
Colors	Blue and White
Conference	Big Ten
Nickname	Nittany Lions
President	Eric J. Barron
Director of Athletics .	Sandy Barbour

# TEAM INFORMATION 2018 Record

2010 Necord	
2018 Big Ten Record/Finish	3-21/13th
Postseason	None
Letterwinners Returning/Lost	20/8
Starting Batters Returning/Lost	7/2
Starting Pitchers Returning/Lost	1/2
Newcomers	
All-Time Record (Years)	. 2040-1471-21 (131)
All-Time Big Ten Record (Years)	319-414 (28)
NCAA Tournament Appearances	19
NCAA Tournament Record	
NCAA Super Regional Appearances	1
College World Series Appearances	
(1952, 195	57, 1959, 1963, 1973)
Best CWS Finish	Second (1957)
Last NCAA Tournament Appearance	2000

#### **BASEBALL STAFF**

Head Coach	Rob Cooper
PSU Record (Years)	
Career Record (Years)	400-402 (15)
Assistant Coaches	Josh Newman (Pitching)
	Andre Butler (Hitting/Outfield)
Volunteer Asst. Coach	Dallas Burke (Hitting/Catchers)
Student Asst. Coach	Austin Urban (Pitching)
Director of Operations	Sean Moore
Performance Enhancement	Jason Bradford
Athletic Trainer	Ben Kmetz

#### **STADIUM INFORMATION**

Home Stadium	Medlar Field at Lubrano Park
First Season	2007
All-Time Record	156-116 (.574)
Capacity	5,406
Dimensions	325-399-320
Press Box Phone	(814) 441-9145

#### MEDIA RELATIONS INFORMATION

Baseball Contact	Mark Brumbaugh
Office Phone	(814) 863-1377
Cell Phone	(814) 441-9145
Fax	(814) 863-3165
Email	. mgb28@psu.edu
Website	GoPSUsports.com
Twitter, Instagram	@PennStateBASE
Facebook Page facebook.com/	pennstatebaseball

BIG TE	N STA	MD)	NGS (as	of Ap	r. 10)
	B1G	%	Overall	%	Stk
Michigan	4-1-0	.800	23-9-0	.719	W1
Nebraska	7-2-0	.778	17-10-0	.630	L1
Indiana	7-2-0	.778	20-12-0	.625	W3
Minnesota	6-3-0	.667	14-16-0	.467	W1
Northwestern	4-2-0	.667	15-14-0	.517	W4
lowa	5-4-0	.556	18-13-0	.581	L2
Purdue	4-4-0	.500	10-21-0	.323	L5
Maryland	3-3-0	.500	16-16-0	.500	L1
Ohio State	2-4-0	.333	18-16-0	.529	® W2
Rutgers	2-4-0	.333	10-19-0	.345	W2
Illinois	1-5-0	.167	20-11-0	.645	L2
PENN STATE	1-7-0	.125	17-12-0	.586	L1
Michigan State	0-5-0	.000	8-22-0	.267	W2
Top eight teams	qualify for	Big Ten	Tournament		

### PROGRAM NOTES

#### **First Varsity Sport**

Baseball was Penn State's first varsity sport, playing its first games in 1875.

#### **Five College World Series Appearances**

Penn State has made five trips to the College World Series, placing as high as second in 1957. The Nittany Lions reached the CWS in 1952, 1957, 1959, 1963 and 1973. Penn State has reached the NCAA Tournament 19 times.

#### 1996 Big Ten Champions

15-3/

The 2016 season marked the 20th anniversary of Penn State's first Big Ten Championship.

#### **Nittany Lions in Cuba**

Penn State participated in a weeklong, fourgame tour of Cuba, Nov. 21-28, 2015. The Nittany Lions went 1-3 in the "Cuba Baseball Friendship Tournament." The Lions played against teams from Cuba's top "professional" league, the National Series, becoming the first United States team to play multiple teams from the league and the first to earn a victory.

The team also participated in lectures about Cuban baseball, Jose Marti and the history of Cuban sports and U.S. relations.

Penn State first played Industriales in Havana's Estadio Latinamericano, falling 2-1. With the game, Penn State became the first NCAA Division I team to compete against a Cuban National Series team, the first U.S. baseball team to play in Cuba since restoration of diplomatic ties with Cuba, the second NCAA team to play in Cuba since restoration of diplomatic ties (Coastal Carolina men's basketball, August 2015) and the fifth NCAA Division I baseball team to compete in post-revolutionary Cuba.

Penn State next played Ciego de Avila, the league's defending champion. Starting pitcher Victor Garcia had pitched for Cuba in the 2009 World Baseball Classic, and the Lions were defeated, 2-0.

Penn State earned the first victory for a United States team at any level over a Cuban National Series team in game three, defeating Mayabeque, 9-3.

### Nittany Lions in the Pros

According to Baseball-Almanac.com, 27 Nittany Lions have gone on to play Major League Baseball. A total of 76 have been drafted.

Five Nittany Lions are in Major League organizations. Two 2016 draft picks are entering their fourth pro seasons: Pitcher Jack Anderson is in the Seattle Mariners organization and infielder Jim Haley is in the Tampa Bay Rays organization. A 2017 draft pick, pitcher Sal Biasi, is entering his third season and is with the Milwaukee Brewers organization. Justin Hagenman, who was tabbed by the Los Angeles Dodgers last June, enters his second season, while free agent signee pitcher Taylor Lehman does the same with the Philadelphia Phillies.

#### Did you know?

O.J. McDuffie is mostly known for his stellar career on the gridiron for Penn State and in the NFL, but he also played baseball in 1990. He stole 20 bases (t-3rd, single season-school history) on 21 attempts (96 percent clip), hit .336 and had a .969 fielding percentage. He was drafted by the California Angels in the 41st round of the 1991 MLB June Amateur Draft.

#### **Medlar Field at Lubrano Park**

Situated in the shadow of Beaver Stadium, the facility -- completed in June of 2006 -- is arguably one of the premier collegiate stadiums in the country.

The ballpark's signature is the breathtaking view of legendary Mt. Nittany, a local landmark that is near and dear to the heart of every Penn Stater. With the stadium opening to the east, spectators can peer unencumbered down the Nittany Valley for miles and on a clear day Tussey Mountain Ski Resort can be seen from 10 miles away.

Seating capacity for Medlar Field is 5,406 and 20 luxury suites allow area companies to treat clients and friends to an unmatched baseball experience. A party deck along the right field line provides a good place for friends to gather and the picnic pavilion beyond the left field fence is perfect for birthday parties and group outings.

Much like the rest of the park, the dimensions of the playing field are unique as well. A relatively short 325 feet to the left field pole stretches out to the deepest part of the park, the 410 foot nook in left center field. Straightaway center is 399 feet and the 320 foot right field fence is made more daunting with an 18.55 feet high wall, which commemorates the year Penn State was founded.

A 2,500 square foot press box can accommodate traveling and local media and has private broadcast booths for up to three radio teams. A large video scoreboard towers above the left field wall capable of providing up to the minute stats and video replays.

The stadium is named for 1982 Penn State graduate Anthony Lubrano and former Nittany Lion Head Coach Charles "Chuck" Medlar. Lubrano chose to honor Coach Medlar with a generous financial gift toward the realization of the long-discussed project. Coach Medlar served at the helm of the Penn State program for 19 years and guided the Lions to two College World Series appearances.

### **Team No. 131**

Penn State is playing its 131st baseball season in program history.

#### **SERIES NOTES**

#### All-Time vs. Nebraska

Penn State and Nebraska have met only 10 times, with Nebraska holding a 8-2 lead all-time. The first meeting came in 2012 in the Big Ten tournament, and the Nittany Lions visited Lincoln in 2014 and 2016, before hosting them during the 2017 season. This will be Nebraska's second baseball trip to Happy Valley.

#### **Head Coach Darin Erstad**

Darin Erstad was named the 23rd head coach of the Nebraska baseball program - and the fifth since 1947 - on June 2, 2011. The Huskers have played in a conference tournament six of Erstad's first seven seasons, including a pair of runner-up finishes, and the NCAA tournament three times. A two-time Major League All-Star and three-time Gold Glove winner, Erstad was also one of the most decorated players in Nebraska baseball history, Erstad was a first-team All-American in 1995, before embarking on a 14-year career in Major League Baseball. Erstad wrapped up his professional career in the fall of 2009, after playing for the Los Angeles Angels of Anaheim (1996-06), Chicago White Sox (2007) and Houston Astros (2008-09). He was the No. 1 overall pick in the 1995 Major League Baseball First-Year Player Draft.

#### Scouting Nebraska

Nebraska is 17-10 on the season and 7-2 in Big Ten play, winning 11 of its last 14 games. Four of the team's 10 losses were against defending College World Series Champion Oregon State. In Big Ten play, the Huskers have swept Michigan State and Purdue at home in Lincoln, but only took two of three at Minnesota. Aaron Palensky leads the team offensively, ranking fourth in the Big Ten with a .355 batting average and second with 11 doubles. RHP Matt Waldron is tied for the Big Ten lead with a 1.64 ERA and ranks third in the nation with a 16.00 strikeout-to-walk ratio as he has 48 strikeouts and just three walks.

#### **SERIES HISTORY** Nebraska, 8-2 At Nebraska 1-5 At Penn State 1-2 At Neutral Site 0-0 Big Ten Tournament 0-1 Game-By-Game 5/20/17 L 3-21 5/19/17 L 1-3 5/18/17 Н W 8-7 5/15/16 Α L, 1-8 5/14/16 Α L, 0-6 5/13/16 Α W, 7-4 5/4/14 Α L, 4-8 5/3/14 Α L, 2-9 5/2/14 L, 3-13 5/24/12 L, 3-12

	NATIONAL RANKINGS (AS OF APRIL 8)																						
BASEBAL	L AMER	RICA			COLLEGIATE BA				D1BASEBALL				NCBWA				PERFECT GA	ME			USA TODA	Y	
1. UCLA	2	23-6	1	1.	UCLA	23-6	3	1.	UCLA	23-6	1	1.	UCLA	23-6	1	1.	UCLA	23-6	1	1.	UCLA	23-6	1
2. Stanford	2	20-5	2	2.	N.C. State	29-4	1	2.	Georgia	27-6	4	2.	Oregon State	23-6-1	4	2.	Georgia	27-6	7	2.	Georgia	27-6	7
<ol><li>Georgia</li></ol>	2	27-6	6	3.	Stanford	20-5	4	3.	NC State	29-4	3	3.	Georgia	27-6	7	3.	Oregon State	23-6-1	3	3.	Oregon State	23-6-1	6
4. NC State	2	29-4	4	4.	Georgia	27-6	7	4.	Oregon State	23-6-1	6	4.	Stanford	20-5	2	4.	NC State	29-4	5	4.	NC State	29-4	3
<ol><li>Mississippi S</li></ol>	tate 2	27-6	5	5.	Oregon St.	23-6-1	6	5.	Stanford	20-5	2	5.	Mississippi State	27-6	9	5.	Mississippi State	27-6	6	5.	Stanford	20-5	2
6. Vanderbilt	2	24-8	3	6.	Vanderbilt	24-8	5	6.	Mississippi State	27-6	8	6.	NC State	29-4	5	6.	Stanford	20-5	2	6.	Mississippi State	27-6	8
7. Oregon Stat	e 23	3-6-1	7	7.	Arkansas	24-8	8	7.	Vanderbilt	24-8	5	7.	Vanderbilt	24-8	3	7.	Vanderbilt	24-8	4	7.	Vanderbilt	24-8	4
8. Arkansas	2	24-8	12	8.	Louisiana St.	23-10	9	8.	East Carolina	24-7	11	8.	LSU	23-10	11	8.	Louisiana State	23-10	16	8.	Louisiana State	23-10	12
9. Texas	2	21-13	8	9.	Arizona St.	26-4	2	9.	LSU	23-10	13	9.	Arkansas	24-8	10	9.	East Carolina	24-7	13	9.	Arizona State	26-4	5
10. East Carolina	a 2	24-7	13	10.	Mississippi St.	27-6	10	10.	Texas A&M	25-8-1	9	10.	East Carolina	24-7	15	10.	Mississippi	23-10	19	10.	Arkansas	24-8	9
11. Texas Tech	2	21-9	11	11.	East Carolina	24-7	12	11.	Ole Miss	23-10	18	11.	Texas Tech	21-9	12	11.	Arkansas	24-8	17	11.	East Carolina	24-7	16
12. Louisiana St	ate 2	23-10	15	12.	Texas A&M	25-8-1	11	12.	Arkansas	24-8	14	12.	Louisville	24-8	8	12.	Texas Tech	21-9	15	12.	Texas A&M	25-8-1	11
13. Arizona Stat	e 2	26-4	10	13.	Clemson	24-8	13	13.	Arizona State	26-4	7		Texas A&M	25-8-1	16	13.	Texas A&M	25-8-1	11	13.	Texas Tech	21-9	14
14. Texas A&M	25	5-8-1	14	14.	U.C. Santa Barbara	23-5	19	14.	Texas	21-13	12	14.	Arizona State	26-4	6	14.	Texas	21-13	14	14.	Louisville	24-8	10
15. Mississippi	2	23-10	20	15.	U.C. Irvine	21-5	21	15.	Texas Tech	21-9	17	15.	Ole Miss	23-10	19	15.	UC Irvine	21-5	20	15.	Mississippi	23-10	18
16. UC Irvine	2	21-5	19	16.	Mississippi	23-10	-	16.	Clemson	24-8	23	16.	UC Irvine	21-5	21	16.	UC Santa Barbara	23-5	22	16.	Clemson	24-8	19
17. Clemson	2	24-8	21	17.	Baylor	22-8	22	17.	Georgia Tech	22-10	NR	17.	Clemson	24-8	20	17.	Arizona State	26-4	8	17.	Texas	21-13	17
18. Georgia Tecl	n 2	22-10	NR	18.	Georgia Tech.	22-10	27	18.	UC Irvine	21-5	20	18.	Texas	21-13	13	18.	Auburn	23-9	10	18.	North Carolina	23-9	13
19. UC Santa Ba	rbara 2	23-5	24	19.	Texas Tech.	21-9	15	19.	TCU	20-10	25	19.	North Carolina	23-9	14	19.	Clemson	24-8	24	19.	Auburn	23-9	15
20. Louisville	2	24-8	17	20.	Louisville	24-8	16	20.	Louisville	24-8	10	20.	UC Santa Barbara	23-5	24	20.	Georgia Tech	21-10	NR	20.	UC Irvine	21-5	22
21. North Caroli	na 2	23-9	9	21.	North Carolina	23-9	17	21.	North Carolina	23-9	16	21.	TCU	20-10	23	21.	North Carolina	23-9	9	21.	UC Santa Barbara	23-5	24
22. Auburn	2	23-9	18	22.	Texas Christian	20-10	25	22.	Auburn	23-9	15	22.	Auburn	23-9	17	22.	Louisville	24-8	12	22.	Georgia Tech	22-10	NR
23. Texas Christi	an 2	0-10	NR	23.	Auburn	23-9	14	23.	UC Santa Barbara	23-5	NR	23.	Baylor	22-8	26	23.	Texas Christian	20-10	25	23.	Texas Christian	20-10	25
24. Michigan*	2	22-8	NR	24.	Florida Atlantic	23-9	30	24.	Baylor	22-8	NR	24.	Georgia Tech	22-10	NR	24.	Coastal Carolina	22-11-1	23	24.	Baylor	22-8	NR
25. Baylor	2	22-8	NR	25.	Coastal Carolina	22-11-1	18	25.	Coastal Carolina	22-11-1	19	25.	Michigan*	22-8	29	25.	Connecticut	19-12	21	25.	Coastal Carolina	22-11-1	20
				26.	Texas	21-13	26					26.	Coastal Carolina	22-11-1	22								
				27.	Michigan*	22-8	-					27.	Florida Atlantic	23-9	NR								
				28.	Central Michigan	23-8	-					28.	Florida	21-13	18								
				29.	Sam Houston St.	20-9	-					29.	Tennessee	23-10	28					Во	Id indicates 2019	oppor	ient
				30.	Southern Mississip	pi20-9	_					30.	Southern Miss	20-9	NR						* indicates Big Te	en tean	1

#### **Bowersox Streaking**

- Senior Jordan Bowersox is on a career-best 10game hitting streak.
- Bowersox is batting .359 (14-for-39) with two doubles, a triple and six RBIs. He also has seven walks for a .447 on-base percentage.
- The streak started Mar. 26 against Binghamton.
- He has three multi-hit games during the streak, talling two hits against Bucknell (4/2) and Indiana (4/5), and three against Youngstown State (4/9).

#### See Multiples and Streaks on Page 6

#### Kremer Streaking

- Sophomore Kris Kremer is on a career-best 18game reached base streak.
- Kremer started the streak with a 4-for-6 effort at UCF (3/10).
- Kremer has hits in all but four of the games, and has totaled 18 hits and 12 walks during the span for a .361 on-base percentage.
- Kremer is batting .257 during the streak.

#### See Multiples and Streaks on Page 6

#### Low ERAs

- Both Mason Mellott and Dante Biasi currently boast season ERAs that rank among the top 10 all-time at Penn State for a minimum of 25 innings pitched.
- Mellott's 1.99 ERA ranks ninth, while Biasi's 1.75 ranks
- In the Big Ten, the figures rank seventh and sixth, respectively

#### See Record Watch on Page 7

#### Mellott Leads the 'Pen

- Sophomore Mason Mellott has emerged as Penn State's relief ace. He is 4-1 and has four saves, factoring in on eight of Penn State's 17 wins.
- Mellott leads the bullpen with a 1.99 ERA that ranks seventh in the Big Ten.
- Mellott is second on the team in innings pitched with 40.2 and leads the team with 13 appearances.
- Mellott's four saves this season match his season total from 2018.
- Mellott's four wins rank fifth in the Big Ten. They are the most by a PSU reliever since Nick Distasio and Dakota Forsyth both won four games each in 2017.
- In part by virtue of Penn State matching last season's win total. Mellott's four wins are the most by a Penn State pitcher since Sal Biasi won five games in 2017.
- Mellott's save at Indiana was the eighth of his career, moving him up to a three-way tie for seventh in program history. Next on the list is Jeff Emerlich with 9 (1993-96)

#### See Record Watch on Page 7

#### The Train is Chugging

- LHP Dante Biasi leads the Big Ten and is 17th in the NCAA with 66 strikeouts, and his 12.82 strikeouts per nine innings leads the Big Ten and ranks 22nd in the country.
- Biasi's 13 strikeouts against UMass Lowell (3/15) were the most strikeouts by a Penn State pitcher since Alan Stidfole stuck out 13 against Northwestern on April 10, 2005.
- Biasi followed that performance with 12 strikeouts against Minnesota, becoming the first Penn State pitcher to strikeout 10 or more batters in back-toback appearances since at least 2004.
- Biasi's 25 strikeouts in consecutive appearances are the most by a Penn State pitcher since at least 2004.
- Biasi has held opponents to one earned run or less in seven out of eight starts this season.

#### Milestones

- Head coach Rob Cooper earned his 400th career win against Youngstown State (4/9).
- Senior Ryan Sloniger is one home run shy of 10 for his career
- Senior Jordan Bowersox tallied his team-best 150th career hit against Minnesota and played in his 150th game in the season finale at Indiana, while Sloniger is two games shy of reaching the same milestone. Fellow senior Conlin Hughes leads the team with 171 games played.
- Sloniger hit his 25th career double at Indiana, while Bowersox did the same against Youngstown State.
- Sophomore Dante Biasi surpassed 100 career strikeouts with his 12-strikeout effort against Minnesota and now has 117. Of those 117 career strikeouts in 108.2 career innings pitched and 21 starts, 25 of them came in back-to-back starts against UMass Lowell (3/15) and Minnesota (3/23)
- Redshirt junior Eric Mock is Penn State's career leader for strikeouts with 122. He surpassed 100 with a six-strikeout effort against No. 21 Duke on Mar. 3.

#### **Good Start**

- Penn State's 17-12 start is its best since starting the 2011 season 19-10.
- Six of Penn State's seven conference losses have been by two runs or less, with half of those one-run losses.
- Penn State is 7-3 in games decided by one run this season after going 5-13 in one-run games last season
- Penn State is 16-5 in non-conference play for its most non-conference wins since also winning 16 in all of 2016.

### **HONORS & AWARDS**

#### DANTE BIASI

Big Ten Pitcher of the Week (4/8) Big Ten Players to Watch List D1Baseball No. 26 Big Ten Prospect - 2019 Draft

#### **BAILEY DEES**

D1Baseball No. 15 Big Ten Prospect - 2020 Draft

#### PARKER HENDERSHOT

Big Ten Players to Watch List

#### **KRIS KREMER**

Collegiate Baseball National Player of the Week (3/4) USA Baseball Golden Spikes Award Performance of the Week Nominee (3/4) Daily Collegian Athlete of the Week (3/6)

#### **CONOR LARKIN**

D1Baseball No. 23 Big Ten Prospect - 2020 Draft

#### **RYAN SLONIGER**

Big Ten Players to Watch List

ı	1U	IVI.	E RUI	N TR	A	C,	K	7	ť
yer	Gm	Date	Opponent	Pitcher	On	Inn	Out	Ct	Sc
oison	3	Feb 17	vs Monmouth	Houghton, N	* 0	. 4	0	1-0	3

**	riayei	OIII	Date	Opponent	PILCITEI	VII		Out	CL	Score Fillar
1.	Robison	3	Feb 17	vs Monmouth	Houghton, N.	* 0			1-0	3-1 W, 6-4
2.	Homer	4	Feb 24	vs Fairfield	Halpin	0	11	2	0-1	4-4 W, 5-4
3.	Bowersox	6	Feb 25	vs Fairfield	Sansone	2.	1	2	1-1	0-0 W, 4-2
4.	Kremer	8	Mar 02	vs Duke	Jarvis, B	.1	1	2	1-0	1-0 W, 8-7
5.	Kremer	8	Mar 02	vs Duke	Chillari, B.	* 0	6	0	0-0	4-7 W, 8-7
6.	Kremer	8	Mar 02	vs Duke	Davis, H.	.1	7	0	1-0	6-7 W, 8-7
7.	Homer	9	Mar 03	vs Duke	Stinson, C.	* 0	1	0	1-0	0-0 L, 2-9
8.	Nadeau	12	Mar 10	at UCF	Holloway, T.	* 0		0	1-1	1-2 W, 11-5
9.	Homer	12	Mar 10	at UCF	Hakanson, J.	3	7	2	3-2	4-3 W, 11-5
10.	Bowersox	12	Mar 10	at UCF	Whitehead, J	0	7	2	3-1	8-3 W, 11-5
11.	Sloniger	14	Mar 15	UMass Lowell	Metelski	* 0	7	0	0-0	1-1 W, 3-1
12.	Williams	15	Mar 16	UMass Lowell	Rand	.1	3	0	1-2	0-0 W, 7-6
13.	Sloniger	19	Mar 24	Minnesota	Culliver	.1	6	2	0-0	1-7 L, 6-8
14.	Hughes	25	Apr 05	at Indiana	Bierman	0	7	1	1-2	1-0 W, 3-0
15.	Homer	27	Apr 06	at Indiana	Saalfrank	0	3	1	2-0	1-0 L, 2-3
16.	Williams	28	Apr 09	Youngstown St	. Matthews	2.	2	2	3-2	7-3 W, 16-15
17.	Kremer	29	Apr 10	Pittsburgh	Cappas	0	2	1	2-1	0-0 L, 2-7
* _	leadoff hom	eriin								

						Po	sitior	ı								Batti	ng Oı	der			
Player	GS	р	С	1b	2b	3b	SS	lf	cf	rf	of	dh	1st	2nd	3rd	4th	5th	6th	7th	8th	9th
23 Kremer, Kris	29				10		1	16		2			7		7	5	6	4			
13 Bowersox, Jorda	29								29				1	19	2		6	1			
9 Hendershot, Park	29			25								4			12	15	2				
40 Homer, Gavin	28				18			9				1	19		1			1		2	5
2 Hughes, Conlin	27						27												8	8	11
11 Sloniger, Ryan	23		14	3								6		3		5	9	4	2		
4 Klemann, Connor	18				1	16						1		1	6	3		5	2		1
14 Hippenhammer,	17							1		14		2							6	2	9
39 Padilla, Jacob	15		13									2					3	7	3	2	
33 Williams, Justin	13					13												2	3	6	2
34 Ford, Ryan	11							1		3		7	2	1	1	1	1	2	1	2	
17 Robison, Curtis	10									10								2	4	4	
27 Sbranti, Shea	8		2	1								5		5			1			2	
38 Biasi, Dante	8	8																			
44 Dees, Bailey	8	8																			
12 Mock, Eric	6	6																			
25 Larkin, Conor	3	3																			
20 Nadeau, Mason	3							2				1					1	1		1	
3 Bartels, Cole	3	3																			
36 Shingledecker, T	1	1																			
7 Payton, Isaiah	1						1														1

### **MULTIPLES & STREAKS**

MULTIPLE HIT GAMES  Hendershot, Parker Bowersox, Jordan	<b>2</b> 9 5	<b>3</b> 1 4	4	5+	<b>Tot</b> 10 9
Homer, Gavin Kremer, Kris	4 2	1	- 2	-	5 4
Sloniger, Ryan Hippenhammer, Mac	3 2	1 2	-	-	4 4
Hughes, Conlin Klemann, Connor	4 2	- 1	-	-	4 3
Williams, Justin Padilla, Jacob	1 2	2	-	-	3 2
Ford, Ryan Robison, Curtis	2	-	- -	-	2
TEAM	37	12	2	0	51
MULTIPLE RBI GAMES	2	3	4	5+	Tot
Kremer, Kris Williams, Justin	4 1	1 1	- 1	1 -	6 3
Sloniger, Ryan Homer, Gavin	2 1	-	- 1	-	2
Bowersox, Jordan Ford, Ryan	1 1	1 1	-	-	2
Hendershot, Parker Hughes, Conlin	1 1	- 1	1	-	2
Hippenhammer, Mac Robison, Curtis	1	-	-	-	1
Klemann, Connor	1	-	-	-	1

#### **HITTING STREAKS**

	Longest	Current
Bowersox, Jordan	10	10
Homer, Gavin	7	-
Kremer, Kris	7	1
Sloniger, Ryan	6	6
Hippenhammer, Mac	5	-
Hendershot, Parker	4	3
Ford, Ryan	4	-
Williams, Justin	4	2
Klemann, Connor	3	-
Hughes, Conlin	3	1
Padilla, Jacob	2	-
Payton, Isaiah	1	1
Sbranti, Shea	1	-
Nadeau, Mason	1	1
Robison, Curtis	1	-

#### **REACHED BASE STREAKS**

KEAGIIED DAGE SIK		
	Longest	Current
Kremer, Kris	18	18
Padilla, Jacob	13	3
Hendershot, Parker	10	4
Bowersox, Jordan	10	10
Homer, Gavin	8	-
Hughes, Conlin	6	5
Sloniger, Ryan	6	6
Klemann, Connor	5	-
Hippenhammer, Mac	5	-
Ford, Ryan	5	-
Robison, Curtis	4	-
Williams, Justin	4	2
Sbranti, Shea	3	-
Nadeau, Mason	2	1
Orndorff, Derek	1	1
Payton, Isaiah	1	1

#### The Smallest Swinging the Biggest Bats

- Gavin Homer is Penn State's shortest player at 5-9 and Kris Kremer is the lightest at 166 pounds, but the two are the teams leading sluggers.
- Homer and Kremer lead the team with four home runs each.
- Homer most recently hit a home run at Indiana (4/6).
  Kremer hit his fourth of the season against Pitt
- (4/10), taking a favorable bounce off the center field wall for an inside-the-park home run.
- All four of Kremer's home runs have come against ACC teams, as he hit three in a game against No. 21 Duke (3/1).
- Homer leads the team with 14 extra-base hits (9 doubles, 1 triple, 4 home runs), while Kremer is second with 11 extra-base hits (5 doubles, 2 triples, 4 home runs).

#### **Williams Dominant Against Pitt**

- Freshman infielder Justin Williams was dominant against Pitt with a pair of three-hit games.
- He went a combined 6-for-9 with five RBIs and two doubles over the two-game, home-and-home series with the Panthers.
- Williams went 3-for-5 with a two-run double and four total RBIs at Pitt (3/12) in his first career start
- In the second game (4/10), he went 3-for-4 with an RBI-double.

#### **Double Duty**

- OF Mac Hippenhammer is one of four FBS football players also playing baseball this season, according to a national survey of baseball SIDs.
- At Indiana, Hippenhammer played baseball against a team he previously played football against for the first time, as he played in Penn State football's game at Indiana on Oct. 20, 2018.
- Hippenhammer also saw action against Pitt on the gridiron and baseball diamond.
- Hippenhammer is the only one of the four to play in more than four games, appearing in 12.
- Hippenhammer had one start and caught six passes for 103 yards and a touchdown during the 2018 football season.
- Hippenhammer made his first baseball start of the season against No. 21 Duke (3/3). He led the team with his first-career multi-hit game, tallying a careerhigh three.

Name	Team	BB	FB	B/P	F/P	FGP
Mac Hippenhammer	Penn State	So.	R-Fr.	OF	WR	12
Brad Cumbest	Mississippi St.	Fr.	Fr.	OF	TE	3
Trey Lowe III	West Virginia	RFr.	Fr.	OF	QB	1
Connor Noland	Arkansas	Fr.	Fr.	RHP	QB	4

#### Walk-Off Win

- Penn State earned a wild walk-off win over Youngstown State (4/9).
- It was Penn State's fifth walk-off win of the season.
- The Penguins erased an early eight-run deficit, but Penn State rallied back with three runs in the bottom of the ninth inning for a 16-15 win.
- Penn State led 11-3 after a 10-run second inning, but Youngstown State scored in five-straight innings, starting in the fourth, to take a 15-13 lead into the ninth inning. However, a sacrifice fly by designated hitter Ryan Ford capped a three-run inning for the walk-off win.
- Penn State's 16 runs were a season high and the most in a game since a 20-12 win at Lafayette on April 6, 2016, and the 31 combined runs were the most in a Penn State game since the 32 runs were scored in that Lafayette game.
- The Nittany Lions totaled 13 hits and drew nine walks and three hit by pitches with four posting multi-games and five driving in multiple runs. All nine batters reached base at least once and eight reached at least twice, while eight of nine scored at least one run.
- Penn State's 10 runs in the second inning were its most in a single frame since at least 2004. The Nittany Lions sent 13 batters to the plate with Ford tallying two of Penn State's six hits in the inning.
- Penn State has five walk-off wins this season and 7-3 in games decided by one run after going 5-13 in one-run games last season ... Penn State improved to 16-4 in non-conference play this season.

### MEDLAR FIELD AT LUBRANO PARK

	W	L	GP	%
2007	17	6	23	.739
2008	15	9	24	.625
2009	10	11	21	.476
2010	13	9	22	.591
2011	14	7	21	.667
2012	18	5	23	.783
2013	9	11	20	.450
2014	8	9	17	.471
2015	13	7	20	.650
2016	15	11	26	.577
2017	10	13	23	.435
2018	8	13	21	.381
2019	6	5	11	.574
TOTAL	156	116	272	.574

	TOP N	/IEDLAR C	ROWDS	3
	Date	Opponent	Result	Total
1.	Apr. 21, 2007	N'western* (DH)	W, 1-0; W, 11-5	3,946
2.	Apr. 19, 2008	Indiana* (DH)	W, 8-1; W, 3-2	3,739
3.	Apr. 24, 2009	Illinois*	L, 3-7	3,279
4.	Apr. 25, 2009	Illinois*	L, 5-11	2,749
5.	Apr. 18, 2008	Indiana*	W, 7-3	2,596
6.	Apr. 20, 2007	Northwestern*	W, 7-6	2,232
7.	May 7, 2016	#10 TCU (DH)	L, 2-6; L, 4-5	2,185
8.	Apr. 22, 2017	Northwestern	L, 4-7	2,074
9.	May 1, 2010	Michigan State*	W, 22-5	2,061
10.	Apr. 5, 2008	#22 Michigan* (DH)	L, 0-1; L, 3-6	2,026

#### Wright State Reunion

- Twice this season, head coach Rob Cooper faced a former Wright State Raider who is now a head coach.
- Cooper went 3-3 against his former Raiders, going 1-2 against Indiana and 2-1 against UCF.
- Current Indiana head coach Jeff Mercer played for Cooper at Wright State (2008-09) and was the head coach at Wright State from 2016-18.
- Additionally, Indiana pitching coach Justin Parker also played for (2007-08) and coached under (2011-13) Cooper at Wright State.
- Mercer took the Wright State job when Greg Lovelady left to take the same position at UCF following the 2015 season.
- Penn State played UCF in a three-game series on its spring break trip, taking two of three games.
- Lovelady was Cooper's successor following the 2013 season when Cooper took the Penn State job.

#### **Spring Break Success**

- The Nittany Lions took two of three at UCF. The Knights entered the series with two wins over ranked opponents and were one of the first four team's left out of last season's NCAA Tournament.
- Penn State snapped a four-game losing streak against nationally-ranked teams against No. 21 Duke earning its first top-25 win since defeating No. 22 Nebraska, 8-7, May 18, 2017.
- Penn State earned its first win over a nationallyranked opponent away from home since defeating No. 19 Purdue, 16-6, April 1, 2012.

#### Kremer Has A Day

- OF Kris Kremer was named as one of Collegiate Baseball's National Players of the Week and was a nominee for USA Baseball's Golden Spikes Award Performance of the Week after hitting the first three home runs of his career, tying the team record, to lead the Nittany Lions past No. 21 Duke, 8-7, Saturday, Mar. 2.
- Kremer also set career bests going 4-for-4 with six RBIs.
- Kremer was one of 19 honorees by Collegiate Baseball and one of four nominees for the USA Baseball Award. In fan balloting, Kremer finished second for the USA Baseball honor.
- Kremer is the third Nittany Lion to ever hit three home runs in a game, joining Adam Beers (1998) and John Schreiner (1990).
- Kremer's six RBIs were the most by a Nittany Lion in a game since Aaron Novak drove in eight runs at Charleston Southern on March 8, 2015.

#### **Three-Homer Games**

- After going six seasons without hitting three or more home runs in a game, Penn State accomplished the feat twice in a span of five games.
- Kris Kremer single-handedly hit three home runs for Penn State against No. 21 Duke (3/2), and then Mason Nadeau, Gavin Homer and Jordan Bowersox each hit home runs at UCF (3/10).
- Prior to Penn State's spring break trip, the last time it totaled three or more home runs in a game was May 12, 2012 against Illinois. It also totaled four home runs April 1, 2012 at Purdue.

#### **Dominant Start**

- Penn State's 13-3 start was its best since 1980.
- Penn State held Monmouth scoreless for 21.1 innings to open the season. The eight hits allowed to Monmouth were Penn State's fewest in a threegame span since at least 2004.
- Penn State earned its first Opening Day shutout since 1977 and first back-to-back season-opening shutouts in program history.
- Overall, the shutout was Penn State's first since April 30, 2016, when it blanked Maryland, 2-0.
- Penn State went undefeated in February for the first time in program history.
- Penn State's 10 wins before playing a home game since winning 12 of 18 games before the 2011 home opener.
- In terms of winning percentage, Penn State's .769 start prior to playing a home game ranks as the best in the current scheduling era. In 1983, Penn State first started playing games in late February/early March, and enjoyed its best road/neutral start in 2000 (13-5:.722).
- Junior college transfer Jacob Padilla reached base in his first 12 games as a Nittany Lion.

#### The Team

- Penn State is carrying the NCAA maximum 35 studentathletes on its roster, which includes 23 returners and 12 newcomers.
- Returning starting position players include: C **Ryan** Sloniger, C/IF Shea Sbranti, IF Conlin Hughes, IF Parker Hendershot, IF Connor ΩF Klemann, Jordan Bowersox and OF Curtis Robison
- LHP Dante Biasi returns to the weekend rotation after starting last season as a redshirt freshman, while RHP Bailey Dees and RHP Eric Mock both made four starts each last season.
- Newcomers include transfers and seven freshmen.
- Penn State is a sophomore heavy team with 15 studentathletes in their second year of eliaibility.

#### RECORD WATCH TRIPLES (Season) Kevin Billotte 1995 Sean Deegan Jordan Steranka 2011 2011 5 Sean Deegan 2010 2007 Joe Blackburn Russ Mushinsky Michael Campo 2000 14 times, most recently 2015 2 2019 Kris Kremer HIT BY PITCHES 1997-2000 Michael Campo Scott Gummo 25 2004-06 Chris Netwall 1998-2001 22 Jim Haley 2014-16 20 20 18 Joey DeBernardis 2009-12 James Coates 2013-16 2010-13 Luis Montesinos Louie Picconi 2007-10 2003-06 Aaron Greenfield Chris Franks 15 Jordan Bowersox 2016-pres. HIT BY PITCHES (Season) Scott Gummo Michael Campo 2. 14 1999 1984 Chris Franks Shea Sbranti 2018 1998 11 5. 6. Michael Campo 10 Michael Campo 2000 James Coates 2016 8. 9 Joey DeBernardis 2012 Michael Milliron 2005 Jim Haley 2014 **2019** 6 Gavin Homer Jordan Bowersox 2019 5 5 Jacob Padilla 2019 STOLEN BASES (Career) Zack Smithlin 2000-03 Michael Campo 1997-2000 62 57 50 Doug Keener 41 39 37 Sean Deegan Kevin Billotte 2009-12 1995-98

1990-94

1973-76 1992-95

2010-14

2009-11 2013-16

4. 5. 6.

Dave Hall

Greg Vogel Derek Bochna

Steve Snyder

Jordan Bowersox 2016-pres.

Blake Lynd

Greg Guers

36 35

27

		TS (Career)	
1. 2. 3. 4. 5. 6. 7. 8. 9.	1193 1119 1058 1041 1015 <b>926</b>	Chris Netwall  Ryan Sloniger  Matt Harter Todd Stoner	2006-09 1993-96 2002-05 is 2009-12 2012-15 1998-2001 <b>2016-pres.</b> 2001-04 1986-89 1994-97
<b>ST</b>	<b>RIKE</b> 135	OUTS (Season) Nate Bump	1998
1. 2. 3. 4. 5. 6. 7. 8. 9.	116 108 105 99 97 96 91 88	Pad Drapcho Mitch Lukevics Bob Fenton Ed Drapcho Pete Yodis Cal Emery T.J. Macy Mike Watson Sal Biasi	1956 1957 1963 1955 2000 1957 2009 2002 2017
	66	Dante Biasi	2019
		(Season)	
<b>SA</b> 1. 2.	13 11	Jack Anderson Drew O'Neil	2016 2008 2007
1.	13	Jack Anderson Drew O'Neil Drew O'Neil Dave Walkling	2008 2007 2012
1. 2.	13 11	Jack Anderson Drew O'Neil Drew O'Neil Dave Walkling Shawn Fagan Scott Russo	2008 2007 2012 1998 2000
1. 2. 4.	13 11 7	Jack Anderson Drew O'Neil Drew O'Neil Dave Walkling Shawn Fagan	2008 2007 2012 1998
1. 2. 4. 6. 8.	13 11 7 6 5	Jack Anderson Drew O'Neil Drew O'Neil Dave Walkling Shawn Fagan Scott Russo Clint Eury Jeff Emerich Mike Watson Clint Eury Josh Palm Ryan Ignas Ryan Ignas Jack Anderson Jack Anderson Mason Mellott	2008 2007 2012 1998 2000 2004 1995 2000 2005 2005 2009 2011 2014 2015

/.	8	Josh Palm	2000-03	
9.	7	Mason Mellott Dave Walkling Scott Russo	<b>2018-pres.</b> 2011-13 1998-2000	
	<b>RNE</b> in. 25	D RUN AVG. (	Season)	
Ì. 2.	0.72	Rick Sherkel Bob Fenton Rick Sherkel	1971 1961 1972	
4. 5.		Denny Lingenfe Mitch Lukevics	elter 1966 1975	
6. <b>7.</b>		Drew O'Neil  Dante Biasi	2007 <b>2019</b>	
8.	1.88	Drew O'Neil	2008	

Jeff Emerich

1.99 Mason Mellott

2.05 Joe Kurrasch

2012

					<u> </u>	J W	7.1.1	-1/			
Tota	al									.17-1	12
Con	ferer	nce								1-	-7
Vigl	ht									7-	-3
Jpr Dft	). SCC ar 6 la	ores i Sadir	irst							/- 1∩-	.2
Δfte	er 6 t	railin	a							-3-	-7
4fte	er 6 t	ied								4-	.3
4fte	er 7 le	eadir	ıg							. 14-	0
4ft€	er 7 t	railin	g							0-	.9
Δfte	21 O L 21 8 t	i aiiii i ied	9							۱-۷ -2	.2
Hit 1	l hon	ne ru	n							7-	4
Hit 2	2+ hc	ome i	runs							2-	0
Эpr	one	nt O I	hom	o ri ii	าด					1 🗆	
~ ' '			110111	c i ui	13				• • • • • • • • • • • • • • • • • • • •	15-	6
Dpp	one	nt 1 h	iome	run						0-	-3
Opp Opp	onei onei	nt 1 h nt 2+	ome HRs	run						0- 2-	·3 ·3
Opp Opp Mac	onei onei de 0 e	nt 1 h nt 2+ error	iome · HRs s	run						0- 2- 6-	.3 .3 .3
Opp Opp Mac Mac	oonei oonei de 0 e de 1 e	nt 1 h nt 2+ error rror	iome HRs s	run 						0- 2- 6-	·3 ·3 ·3 -1
Opp Opp Mac Mac Mac	ooner de 0 e de 1 e de 2+	nt 1 h nt 2+ error rror erro	ome HRs s	run						0- 2- 6- 5 6-	.3 .3 .3 -1 .8
Opp Opp Mac Mac Mac Opp Opp	ooner de 0 e de 1 e de 2+ o. ma o. ma	nt 1 h nt 2+ error rror erro de 0 de 1	ome HRs s rs erro error	run 5 9rs						0- 6- 5 6- 6-	-3 -3 -1 -8 -4
Opp Opp Mac Mac Opp Opp Opp	ooner ooner de 0 de de 1 e de 2+ o. ma o. ma	nt 1 h nt 2+ error rror erro de 0 de 1 de 2	s rs erro error error	run 5 ors ors						0- 6- 6- 6- 4-	-3 -3 -1 -8 -4 -4
Opp Mac Mac Mac Opp Opp Opt Out	ooner de 0 e de 1 e de 2+ o. ma o. ma -hit c	nt 1 h nt 2+ error rror erro de 0 de 1 de 2	ome HRs s ers erro error error	erun						0- 6- 6- 6- 4- 7-	-3 -3 -1 -8 -4 -4 -4
Opr Opr Mac Mac Opr Opr Out Out	oone de 0 e de 1 e de 2+ o. ma o. ma -hit d -hit b	nt 1 h nt 2+ error rror erro de 0 de 1 de 2 oppo	ome HRs s ers error error error nent	erun						0- 6- 6- 6- 7- 10- 2-	-3 -3 -1 -8 -4 -4 -4 -2
Opr Opr Mac Mac Opr Opr Out Out	oone de 0 e de 1 e de 2+ o. ma o. ma -hit d -hit b	nt 1 h nt 2+ error rror erro de 0 de 1 de 2 oppo	ome HRs s ers error error error nent	erun						0- 6- 6- 6- 7- 10- 2-	-3 -3 -1 -8 -4 -4 -4 -2
Opr Opr Mac Mac Opr Opr Opr Out Hits	ooner de 0 e de 1 e de 2+ o. ma o. ma -hit d are f	nt 1 h nt 2+ error rror erro de 0 de 1 de 2 oppo	ome HRs s erro error error error nent	erun						0- 6- 6- 6- 7- 10- 2-	-3 -3 -1 -8 -4 -4 -4 -2
Opk Opk Mac Mac Mac Opk Opk Opk Out Hits	ooner de 0 e de 1 e de 2+ b. ma b. ma -hit d are f	nt 1 h nt 2+ error rror erro de 0 de 1 de 2 oppo by op tied  inning	error error error entopon	ent.	5	6	7	8	9	0- 6- 6- 4- 7- 10- 2- 5	-3 -3 -1 -8 -4 -4 -4 -2 -9 -1
Opk Opk Mac Mac Opk Opk Opk Out Hits	de 0 ed le 2+de 2+de 2+de 2. made 2. made 2. made 2. made 2. made 2. made 3. m	nt 1 h nt 2+ error rror erro de 0 de 1 de 2 oppo by op tied  inning 2 24	rs errc error erronent ppon	ent	5 18	6 16	7 17	8 4	9	0- 6- 6- 4- 10- 2- 5	-3 -3 -1 -8 -4 -4 -4 -2 -9 -1
Opk Opk Mac Mac Opk Opk Opk Out Hits	de 0 ed le 2+ de 2+ de 2 made	nt 1 h nt 2+ error rror erro de 0 de 1 de 2 oppo by op tied  inning	error error error entopon	ent	5	6	7 17	8	9	0- 6- 6- 4- 10- 2- 5	-3 -3 -1 -8 -4 -4 -4 -2 -9 -1
Opk Opk Mac Mac Opk Opk Opk Out Hits nnin	ooner ooner de 0 e de 1 e de 2+ de 2, ma o. ma -hit c -hit k are f 19	nt 1 h nt 2+	error error error erronent ppon 3 14 18	erun (5	5 18	6 16	7 17	8 4	9	0- 6- 6- 4- 10- 2- 5	-3 -3 -1 -8 -4 -4 -4 -2 -9 -1
Opk Opk Mac Mac Opk Opk Opk Out Hits nnin PSU OPP	ooner ooner de 0 e de 1 e de 2+ de 2,5 ma o. 1 1 1 1 1 1 1 1 1 1 1 1 1 1 1 1 1 1 1	nt 1 h nt 2+	error error error error error error error error error error 1 sumi 3 14 18	erun (6	5 18 10	6 16 12	7 17 31	8 4 16	9 15 15	0- 2- 6- 6- 4- 7- 10- 2- 5	3 .3 .3 .3 .1 .1 .8 .4 .4 .4 .2 .2 .9 .1 .1 .1 .1 .1 .1 .1 .1 .1 .1 .1 .1 .1
Opk Opk Mac Mac Opk Opk Opk Out Hits nnin PSU OPP	ooner ooner de 0 e de 1 e de 2+ de 2,5 ma o. 1 1 1 1 1 1 1 1 1 1 1 1 1 1 1 1 1 1 1	nt 1 h nt 2+	error error error error error error error error error error 1 sumi 3 14 18	erun (6	5 18 10	6 16 12	7 17 31	8 4 16	9 15 15	0- 2- 6- 6- 4- 7- 10- 2- 5	3 .3 .3 .3 .1 .1 .8 .4 .4 .4 .2 .2 .9 .1 .1 .1 .1 .1 .1 .1 .1 .1 .1 .1 .1 .1
Opk Opk Mac Mac Opk Opk Opk Opk Out Hits nnin PSU OPP	ooner ooner de 0 e de 1 e de 2+ de 1 e de 2+ de 2+ de 2+ de 2 e d	nt 1 h nt 2+	HRsserrc.errc.errc.errc.a.	erun ors ent. 7 23 <b>pres:</b> 3 3-2	5 18 10 4 1-0	6 16 12	7 17	8 4 16	9 15 15	0- 2- 6- 6- 4- 7- 10- 2- 5	3 .3 .3 .3 .1 .1 .8 .4 .4 .4 .2 .2 .9 .1 .1 .1 .1 .1 .1 .1 .1 .1 .1 .1 .1 .1
Opk Opk Mac Mac Opk Opk Opk Opk Out Hits Innin PSU OPP Reco	ooner ooner de 0 e de 1 e de 2 + o. ma o. ma o. ma o. ma e-hit c ore f 1	nt 1 h nt 2+	error error error error error error error error error error error error error error error 1 error 1 er	erun :	5 18 10 4 1-0 <b>res:</b>	6 16 12 5 3-1	7 17 31 6 2-2	8 4 16 7 3-0	9 15 15 15	0 6 6 10 10 2 5  Ex 3 2	3 3 3 3 -1 8 4 4 4 4 4 2 9 9 -1 137 146
Opk Opk Mac Mac Opk Opk Opk Opk Out Hits Innin PSU OPP Reco	ooner ooner de 0 e de 1 e de 2 + o. ma o. ma o. ma o. ma e-hit c ore f 1	nt 1 h nt 2+	error error error error error error error error error error error error error error error 1 error 1 er	erun : ors ors ent	5 18 10 4 1-0 <b>res:</b>	6 16 12 5 3-1	7 17 31 6 2-2	8 4 16 7 3-0	9 15 15 15	0 6 6 10 10 2 5  Ex 3 2	3 3 3 3 -1 8 4 4 4 4 4 2 9 9 -1 137 146
Oppr Oppr Mac Mac Oppr Oppr Oppr Out Hits Innin PSU OPP Reco	ooner ooner de 0 e de 1 e de 2 + o. ma o. ma o. ma o. ma e-hit c ore f 1	nt 1 h nt 2+	error error error error error error error error error error error error error error error 1 error 1 er	erun : ors ors ent	5 18 10 4 1-0 <b>res:</b>	6 16 12 5 3-1	7 17 31	8 4 16 7 3-0	9 15 15 15	0 6 6 10 10 2 5  Ex 3 2	3 3 3 3 -1 8 4 4 4 4 4 2 9 9 -1 137 146
Opk Opk Mac Opk Opk Opk Opk Opk Opk Opk Opk Opk Opk	ooner ooner de O e de 1 e de 2+ de 1 e de 2+ de 2 e	nt 1 h nt 2+ nt 2+ nt 2+ rror erro de 0 de 1 de 2 de 2 inning 2 24 9 en tea 1 1-2 en op 1 1-1	omee HRs s errc errc errc errc nent bpon 14 18 18 2 0-3 3-1	erun (6	5 18 10 4 1-0 <b>res:</b> 4 2-0	6 16 12 5 3-1	7 17 31 6 2-2	8 4 16 7 3-0	9 15 15 15	0 6 6 10 10 2 5  Ex 3 2	3 3 3 3 -1 8 4 4 4 4 4 2 9 9 -1 137 146
Opk Opk Mac Opk Opk Opk Opk Opk Opk Opk Opk Opk Opk	ooner ooner de O e de 1 e de 2+ de 1 e de 2+ de 2 e	nt 1 h nt 2+ nt 2+ nt 2+ rror erro de 0 de 1 de 2 de 2 de 2 de 2 de 1 de 2 de 2 de 1 de 2 de 2 de 2 de 2 de 3	omee HRs s errc errc errc errc nent bpon 14 18 18 2 0-3 3-1	erun (i.e., mary 4 7 23 3-2 after: af	5 18 10 4 1-0 <b>res:</b> 4 2-0	6 16 12 5 3-1 5 2-3	7 17 31 6 2-2	8 4 16 7 3-0	9 15 15 15	0 6 6 10 10 2 5  Ex 3 2	3 3 3 3 -1 8 4 4 4 4 4 2 9 9 -1 137 146
Oppropries of the control of the con	ooner ooner de 0 e de 1 e de 1 e de 2 + de 2 - hit c -hit c are f 1 9 10 0 -2 rd wh 0 0 3-0	nt 1 h nt 2+	rserror error error error error error error error error error error error error 1 sumi 3 14 18 2 0-3 2 2 3-1 2 2 3-1 2 3 3 3 3 3 3 3 3 3 3 3 3 3 3 3 3 3 3	erun (i.e., mary 4 7 23 3-2 at sco 3 3-1 4 fter: 4	5 18 10 4 1-0 <b>res:</b> 4 2-0	6 16 12 5 3-1 5 2-3	7 17 31 6 2-2	8 4 16 7 3-0	9 15 15 15	0 6 6 10 10 2 5  Ex 3 2	3 3 3 3 -1 8 4 4 4 4 4 2 9 9 -1 137 146
Oppropries of the control of the con	ooner ooner de Oo ooner de Ooo	nt 1 h nt 2+ nt 1 h nt 2+ nt 2	removed the second of the seco	erun (6)	5 18 10 4 1-0 <b>res:</b> 4 2-0	6 16 12 5 3-1 5 2-3	7 17 31 6 2-2 6 1-0	8 4 16 7 3-0	9 15 15 15	0 6 6 10 10 2 5  Ex 3 2	3 3 3 3 -1 8 4 4 4 4 4 2 9 9 -1 137 146
Oppropries of the control of the con	ooner ooner de Ooe de 1 e de 2	nt 1 h nt 2+ nt 1 h nt 2+ nt 2	HRs   Section	ors  mary 4 7 23  ores: 3 3-2  ores: 4 8-3  ofter:	5 18 10 4 1-0 <b>res:</b> 4 2-0	6 16 12 5 3-1 5 2-3 6 10-2	7 17 31 6 2-2 6 1-0	8 4 16 7 3-0 7 1-2 8 13-0	9 15 15 15	0 6 6 10 10 2 5  Ex 3 2	3 3 3 3 -1 8 4 4 4 4 4 2 9 9 -1 137 146
Oppropries of the control of the con	ooner ooner de Ooe de 1 e de 2	nt 1 h nt 2+ nt 1 h nt 2+ nt 2	HRs   Section	ors  mary 4 7 23  ores: 3 3-2  ores: 4 8-3  ofter:	5 18 10 4 1-0 <b>res:</b> 4 2-0	6 16 12 5 3-1 5 2-3 6 10-2	7 17 31 6 2-2 6 1-0	8 4 16 7 3-0 7 1-2 8 13-0	9 15 15 15	0 6 6 10 10 2 5  Ex 3 2	3 3 3 3 -1 8 4 4 4 4 4 2 9 9 -1 137 146
Oppropries of the control of the con	ooner ooner de Ooe de 1 e de 2	nt 1 h nt 2+ nt 1 h nt 2+ nt 2	HRs   Section	ors  mary 4 7 23  ores: 3 3-2  ores: 4 8-3  ofter:	5 18 10 4 1-0 <b>res:</b> 4 2-0	6 16 12 5 3-1 5 2-3 6 10-2	7 17 31 6 2-2 6 1-0	8 4 16 7 3-0 7 1-2 8 13-0	9 15 15 15	0 6 6 10 10 2 5  Ex 3 2	3 3 3 3 -1 8 4 4 4 4 4 2 9 9 -1 137 146
Oppropries of the control of the con	ooner ooner de O e de 1 e de 1 e de 2 e de 3	nt 1 h nt 2+ nt 2+ nt 2+ rror error de 0 de 1 de 2 pppo opy optied inning 2 4 9 en tea 1 1-2 en op 1 1-1 en lea 2 7-6 en tra 2 4-3	## SCC 2 3-1   Summi 3   14   18   18   18   18   19   18   19   18   18	mary 4 7 23 3-2 after: 4 8-3 after: 4 4-8	5 18 10 4 1-0 <b>res:</b> 4 2-0	6 16 12 5 3-1 5 2-3 6 10-2	7 17 31 6 2-2 6 1-0	8 4 16 7 3-0 7 1-2 8 13-0	9 15 15 15	0 6 6 10 10 2 5  Ex 3 2	3 3 3 3 -1 8 4 4 4 4 4 2 9 9 -1 137 146
Oppropriate of the control of the co	ooner ooner de Ooe de 1 e de 2 + Jo. maa Jo.	nt 1 h nt 2+ nt 1 h nt 2+ nt 2	ome     HRs     S erro error + err nent ppon     J sumi     3     14     18     0-3     14     18     3     5-6  d afte	erun (s	5 18 10 4 1-0 res: 4 2-0 5 11-3	6 16 12 5 3-1 5 2-3 6 10-2 6 3-7	7 17 31 6 2-2 6 1-0 7 14-0	8 4 16 7 3-0 7 1-2 8 13-0 8 2-10	9 15 15 15	0 6 6 10 110 2 5  Ex 3 2	3 3 3 3 -1 8 4 4 4 4 4 2 9 9 -1 137 146
Oppropriate of the control of the co	ooner ooner de Ooe de 1 e de 2 + Jo. maa Jo.	nt 1 h nt 2+ nt 1 h nt 2+ nt 2	ome     HRs     S erro error + err nent ppon     J sumi     3     14     18     0-3     14     18     3     5-6  d afte	erun (s	5 18 10 4 1-0 res: 4 2-0 5 11-3	6 16 12 5 3-1 5 2-3 6 10-2 6 3-7	7 17 31 6 2-2 6 1-0 7 14-0	8 4 16 7 3-0 7 1-2 8 13-0 8 2-10	9 15 15 15	0 6 6 10 110 2 5  Ex 3 2	3 3 3 3 -1 8 4 4 4 4 4 2 9 9 -1 137 146
Oppropriate of the control of the co	ooner ooner de Ooe de 1 e de 2 + Jo. maa Jo.	nt 1 h nt 2+ nt 1 h nt 2+ nt 2	ome     HRs     S erro error + err nent ppon     J sumi     3     14     18     0-3     14     18     3     5-6  d afte	erun (s	5 18 10 4 1-0 res: 4 2-0 5 11-3	6 16 12 5 3-1 5 2-3 6 10-2 6 3-7	7 17 31 6 2-2 6 1-0 7 14-0	8 4 16 7 3-0 7 1-2 8 13-0 8 2-10	9 15 15 15	0 6 6 10 110 2 5  Ex 3 2	3 3 3 3 -1 8 4 4 4 4 4 2 9 9 -1 137 146



The 2019 baseball season will be Rob Cooper's sixth as head coach of the Nittany Lion baseball program. Cooper was selected as the 14th head baseball coach in Penn State history on August 9, 2013. Not shy about stating his ultimate goal of returning Penn State to Omaha in June, the Lions have made significant strides under his leadership.

Program highlights under his guidance include four players drafted and five total signed by MLB teams in the last three seasons, ending a three-year drought, and the winningest season since 2012. However, his strong belief in the first part of the term "student-athlete" is perhaps the top reason he has proven to be an excellent fit at Penn State. Even with state-of-the-art facilities, the chance to take on elite competition and a program history that includes five trips to the College World Series, Cooper cites the value of a Penn State degree as one of the top reasons to play baseball at Penn State.

In 2018, Justin Hagenman joined Sal Biasi, Jim Haley and Jack Anderson as recent Nittany Lion draft selections, while fellow pitcher and Cooper's first Penn State signee, Taylor Lehman, signed as a free agent with the Phillies. Hagenman was selected by the Dodgers in the 23rd round with the 704th overall pick, becoming the third Penn State pitcher to be drafted in the past three years, joining Royals' 2017 selection Biasi (11th round) and Mariners' 2016 selection Anderson (23rd round). Before Anderson's selection in 2016, just one Penn State pitcher had been taken in the previous six years (Joe Kurrasch, 2012, 8th round, Giants). Biasi was also the highest Nittany Lion pick overall in five years. A member of Cooper's first full recruiting class, Biasi led Penn State during the 2017 season, earning All-Big Ten second team honors following a career year with 8s strikeouts - the most by a Nittany Lion pitcher since 2009 and tied for the ninth-most in a single season at Penn State.

Hagenman is the 11th player to be drafted during Cooper's career as a head coach and the fourth in his tenure at Penn State. During a successful nine-year stint as the head coach at Wright State, seven of the players were drafted, including eventual Major Leaguer Joe Smith, and 12 more signed professional free agent contracts. Haley played all three seasons at Penn State under Cooper, while Anderson dramatically improved over his final three seasons to become Penn State's all-time leader in appearances and saves.

Penn State baseball's trip to Cuba prior to the 2016 season is perhaps the best example of Cooper's commitment to the first part of the "student-athlete" term. The Nittany Lions attended academic lectures and toured Havana, becoming the first NCAA Division I team to compete against a Cuban National Series team, the first U.S. baseball team to play in Cuba since restoration of diplomatic ties with Cuba, the second NCAA team to play in Cuba since restoration of diplomatic ties (Coastal Carolina men's basketball, August 2015) and the fifth NCAA Division I baseball team to compete in post-revolutionary Cuba. The harmony between academics and athletics was on full display, as multiple Penn State professors and a group of journalism students also joined the travel party.

The rare, once-in-a-lifetime experience helped bring a young Penn State team together, and the Lions went on to earn their first winning record (overall and conference) since 2012. The starting lineup included at least three freshmen in all but six games and five to six freshmen in 19 games, and took on nine eventual NCAA Tournament teams, including a three-game series at home against College World Series participant TCU. The Lions' 28 wins were a 10-win improvement over the previous season, and its 12 Big Ten wins doubled the 2015 total. The season ended with a 12-inning, walk-off victory. Haley and Anderson were the first drafted out of Penn State since 2012, and Anderson and senior outfielder Greg Guers became the program's first All-Big Ten picks also since 2012. Hagenman became Penn State's first Louisville Slugger Freshman All-American since 1997.

In his five seasons at Penn State, Cooper's student-athletes have earned Academic All-Big Ten honors 49 times, including

Anderson, who in 2016 became the first Nittany Lion in six years to be named to the CoSIDA Academic All-District team. As a military history buff, Cooper's speeches to the team often include historical references. arranged to He even have the team visit the headquarters of the Navy

SEAL Team VI headquarters and speak with a pair of Navy SEALs - one a Penn State alum - during a travel day on the team's 2015 spring break trip.

The Lions started making gains during his second season in Happy Valley in 2015. Penn State totaled 18 wins against a schedule ranking in the bottom third nationally during his inaugural campaign in 2014, but rose to the challenge the following season, matching the previous season's 18 wins despite playing a schedule that ranked in the upper third in difficulty and involved 10 games against Top 25 opponents. The Nittany Lions rallied from a 7-0 deficit against No. 21 Indiana for their first win over a ranked opponent in three seasons and gave eighth-ranked Illinois its biggest scare during its record winning streak, battling for 15 innings. Penn State ultimately won one more conference game than the year before, despite the Big Ten enjoying arguably its most competitive season to date with a league-record five teams earning NCAA Tournament bids.

Shortly after Cooper accepted the PSU head coaching position in 2014, the California native traveled to Taichung, Taiwan to serve as the head coach of USA Baseball's 18U National Team at the IBAF U18 World Cup. Cooper steered Team USA to an 8-1 record in World Cup play, including seven consecutive victories to win the gold medal.

Not long after the triumph in Taiwan, Cooper received one of the highest honors bestowed in the profession, as he was announced as the Rod Dedeaux USA Baseball Coach of the Year. With the honor, Cooper became just the 16th individual in the award's history to receive the accolade, joining the likes of Scott Brosius, Davey Johnson and Tommy Lasorda.

Cooper was also a member of the coaching staff for the 2007 and 2009 USA College National teams. The 2007 team earned a silver medal at the Pan Am Games in Rio de Janeiro, Brazil. Fourteen of the 20 players on the 2007 team reached the Major Leagues, including 2013 All-Star Pedro Alvarez. Fourteen of the 22 members of the 2009 team also reached the Major Leagues, including 2015 All-Stars Gerrit Cole and Yasmani Grandall.

Cooper brought an accomplished resume to Penn State that included three NCAA Tournament appearances as a head coach at Wright State and five more at various stops as an assistant coach, including two trips to the College World Series with Miami (Florida). Cooper was twice named the Horizon League Coach of the Year and guided Wright State to three league tournament championships and two regular-season championships after the team suffered six losing seasons in the seven years before his arrival.

Cooper methodically built Wright State into a perennial contender in the Horizon League with seven 30-win seasons, two Horizon League regular-season titles, three Horizon League Tournament crowns and six Horizon League Championship game appearances. In nine seasons starting in 2005, Cooper accumulated a 286-230 record, including a pair of wins over No. 1-ranked opponents Virginia (3/5/10) and Georgia (3/24/09). He was named the Horizon League Coach of the Year in 2010 and 2011.

Cooper guided 47 players to all-conference accolades and 18 to all-newcomer honors. He also produced five Horizon League Players of the Year, one Pitcher of the Year, three Relief Pitchers of the Year and two Newcomers of the Year.

The 2011 season saw Cooper record his 200th coaching victory and earn the Horizon League Coach of the Year award

### THE COOPER FILE

B.A. Miami University
In Sixth Season as Penn State's Head Coach
In 13th Season as a Head Coach at the Collegiate Level
Three NCAA Tournament Appearances
Four Horizon League Championships
One Gold Medal with USA Baseball
Rod Dedeaux USA Baseball Coach of the Year

School	Year	Overall	Win%	Conference	Win%
Wright State	2005	26-33	.441	11-9 Horizon	.550
Wright State	2006	32-27	.593	17-13 Horizon	.567
Wright State	2007	36-22	.621	21-9 Horizon	.700
Wright State	2008	30-23	.566	16-6 Horizon	.727
Wright State	2009	33-30	.524	14-12 Horizon	.538
Wright State	2010	31-25	.554	17-6 Horizon	.739
Wright State	2011	36-19	.655	16-7 Horizon	.696
Wright State	2012	37-21	.638	20-10 Horizon	.667
Wright State	2013	25-30	.455	9-12 Horizon	.429
Penn State	2014	18-32	.360	5-18 Big Ten	.217
Penn State	2015	18-30	.375	6-16 Big Ten	.273
Penn State	2016	28-27	.599	12-12 Big Ten	.500
Penn State	2017	18-37	.327	4-20 Big Ten	.167
Penn State	2018	15-34	.306	3-21 BigTen	.125
Penn State	2019	17-12	.586	1-7 Big Ten	.000
Penn State	5 Seasons	114-172	.399	31-94 Big Ten	.248
Career	14 Seasons	400-402	.499	172-178	.491

for the second consecutive year. The Raiders won their secondstraight Horizon League regular season title with a 16-7 record, claimed the league tournament crown by winning threestraight games and advanced to the NCAA Regionals in Colleg-Station, Texas. In 2010, the Raiders won the Horizon League regular-season title with a mark of 17-6, the first regular-season conference crown for the program since the 1997 squad won the Midwestern Collegiate Conference title. The 2009 Wright State Raiders compiled a 33-30 overall record and returned to the NCAA Tournament following a Horizon League Tournament chamoinship.

At season's end in 2008, Cooper watched as a school and Horizon League-record three players were drafted during the 2008 Major League Baseball First Year Player Draft. In 2007, Wright State enjoyed one of the most prolific offensive seasons in school history as it broke three career records and 11 single-season school records. Ross Oeder, a former assistant coach on Cooper's staff, was named the Horizon League Player of the Year and garnered second-team All-America Honors. The 2006 edition of the Raiders set six school records and posted the most season wins in five years. Cooper's squad defeated nationally-ranked TCU on the road, topped national-powerhouse Notre Dame in South Bend and was on the brink of an upset against eventual National Champion Oregon State in the NCAA Corvallis Regional.

Before arriving at Wright State, Cooper served as the hitting coach, recruiting coordinator and bench coach at Oral Roberts University. A perennial power of the Mid-Continent Conference (now Summit League), ORU advanced to the finals of the NCAA Austin Regional in 2004, beating TCU twice before falling to Texas, 7-3 and 7-5. The Golden Eagles finished with an overall mark of 50-11 in 2004 and had five players selected in the Major League Baseball draft, two honored as All-Americans by the ABCA and three named All-Americans by the College Baseball Insiders website.

Cooper began his coaching career at national power Miami, spending two seasons (1994-95) as a student/graduate assistant on the Hurricanes' staff. While at Miami, Cooper helped the Hurricanes to College World Series berths in 1994 and 1995. Cooper spent the 1996 season as an assistant and team academic coordinator at Wake Forest, then moved on to Tulane for the next two seasons, serving as the Green Wave's hitting coach. In 1997, the Green Wave won the Conference USA regular-season crown, and in 1998, they advanced to the NCAA Tournament. Cooper left Tulane following the 1998 season and returned to Sacramento City College, where he starred in the early 1990's before lettering at Miami in 1993.

Álong with his college coaching experience, Cooper also was an associate scout for the Los Angeles Dodgers from 1990-92 and has been selected to four coaching stints with USA Baseball in 2000, 2007, 2009 and 2013.

Cooper earned his bachelor's degree in psychology from Miami in 1994 and a master's in sports sciences/administration from Miami in 1996. He is married to his wife, Maureen, and has two sons, Jake and Tyson.



			CARE	ER \	/S. N	EBR	ASK	Α				Ī
ERA	W-L	G/GS	CG	SV	ΙP	Н	R	ER	BB	K	B/avg	
			H	las no	ot app	oeare	d					

#### **SEASON NOTES**

vs. Monmouth (2/15): Threw five shutout innings, allowing three hits and two walks with four strikeouts in a no-decision ... Combined with Mason Mellott (4.0 IP) for a shutout. vs. Fairfield (2/24): Allowed one run on two hits and three walks with six strikeouts in 5.1 innings in a no-decision. vs. No. 21 Duke (3/1): Struck out seven over 4.2 innings. at UCF (3/1): Struck out nine and allowed two runs (one earned) on two hits and three walks over six innings ... Earned first win over the season. UMass Lowell (3/12): Struck out a career-high 13 over 7.0 innings, allowing three hits to earn the win ... Most strikeouts by a Penn State pitcher since Alan Stidfole stuck out 13 against Northwestern on April 10, 2005. Minnesota (3/23): Struck out 12 in 6.0 innings, not allowing an earned run and yielding just three hits and a walk ... First Penn State pitcher to strikeout 10 or more batters in back-to-back appearances since at least 2004 ... 25 strikeouts in consecutive appearances are the most by a Penn State pitcher since at least 2004. at Purdue (3/29): Held the Boilermakers to one run and struck out six. at Indiana (4/5): Struck out nine and allowed just two hits and a walk in 6.1 innings to lead a combined shutout.

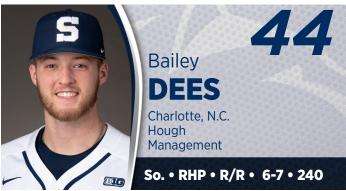
SEASON BESTS	CAREER BESTS
IP 7.0UMass Lowell, 3/15	IP: 7.0 3x; last UMass Lowell, 3/15
H:2 x; last at UCF, 3/8	H:12x; last NJIT, 3/18/18
R: 02x; last at Indiana, 4/5	R: 0 3x, last vs. Monmouth, 4/5/19
ER: 0	ER: 05x; last at Indiana, 4/5/19
K:13UMass Lowell, 3/15	K:13
BB:12x; last at Indiana, 4/5	BB: 0at Rutgers, 3/25/18

#### **NOTABLE**

- Reigning Big Ten Pitcher of the Weel
- Has held opponents to one earned run or less in seven out of eight starts this season.
- Leads the Big Ten with 66 strikeouts.
- Drafted by the Chicago Cubs in the 22nd round, 674th overall in 2016.
- Younger brother of three-year Penn State and current Milwaukee Brewers organization pitcher Sal Biasi.
- Medical redshirt as a true freshman in 2017.

					2	50.	19	SE	AS	10	V									
Feb 15 Feb 24 Mar 01 Mar 08 Mar 15 Mar 23 Mar 29 Apr 05 Totals	Opponent vs Monmouth vs Fairfield-1 vs Duke at UCF UMASS LOWELL MINNESOTA at Purdue at Indiana	GS * * * * * * * * * * * * * * * * * * *	5.0 5.1 4.2 6.0 7.0 6.0 6.0 6.1	3 2 5 2 3 3 7 2 27	R 0 1 5 2 1 4 1 0	ER 0 1 5 1 1 0 1 0 9	BB 2 3 3 3 2 1 1 2 1 1 7	50 4 6 7 9 13 12 6 9	2B 0 1 0 0 1 1 1 1 1	3B 0 0 1 0 0 0 0	HR 0 0 1 1 0 0 0 0 0 1 1	WP 0 0 0 0 0 0 0 0 0 0 0 0 0 0 0 0 0 0 0	BK 0 0 1 0 0 0 0	HBP 1 1 0 1 0 1 1 1 1	0 0 0 0 0 0 0 0	Score 1-0 5-4 0-14 5-2 3-1 1-5 0-1 3-0 18-27	W-L 0-0 0-0 0-1 1-1 2-1 2-2 2-3 3-3 3-3	Sv 0 0 0 0 0 0	0.00 0.87 3.60 3.00 2.57 2.12 2.03 1.75	NP 80 97 89 105 107 95 95 93

								CA	RI	13	R												
Year	era	w-l	app	qs	cq	sho	SV	ip	h	г	er	bb	SO	2b	3b	hr	bf	bavq	WD	hbp	bk	sfa	sha
2018	5.20	3-6	14	13	1	0/0	0	62.1	51	40	36	36	51	10	1	4	279	.219	4	5	0	3	2
2019	1.75	3-3	8	8	0	0/2	0	46.1	27	14	9	17	66	5	1	1	190	.169	0	6	1	3	4
TOTAL	3.73	6-9	22	21	1	0/2	0	108.2	78	54	45	53	117	15	2	5	469	.198	4	11	1	6	6



			CARE	ER \	/S. N	IEBR	ASK	Ά			
ERA	W-L	G/GS	CG	SV	ΙP	Н	R	ER	BB	K	B/avg
			H	las no	ot app	peare	d.				

**SEASON NOTES** vs. Monmouth (2/16): Threw first six innings of a combined shutout, allowing just two hits and a walk and striking out five to earn the win ... Combined for the shutout with former high school teammate Tyler Shingledecker. vs. Fairfield (2/24): Struck out seven in six innings and allowed two runs (one earned) on five hits and two walks to earn win. at UCF (3/9): Struck out seven in five innings. UMass Lowell (3/16): Struck out a career-high 10 in a career-high 6.2 innings in a no-decision ... Charged with three runs allowed on five hits and two walks

SEASON BESTS	CAREER BESTS
IP:6.2UMass Lowell, 3/16 H:1Bucknell, 4/2 R:02x Last Bucknell, 4/2 ER:02x Last Bucknell, 4/2	IP:6.2UMass Lowell, 3/16/19 H:02x; last vs. West Virginia, 4/10/18 R:06x; last Bucknell, 4/2/19 ER:06x; last Bucknell, 4/2/19
K:10	K:10UMass Lowell, 3/16/19 BB: 04x; last vs. #21 Duke, 3/2/19

- Started second game of each weekend series each until the Purdue series was shortened to two games.
- Earned wins in first two starts and a no decision in the third.
- Started four games as a freshman.
- One of three players from North Carolina on the roster.
- One of two players from Hough H.S. in Cornelius, N.C. on the roster

	2019 SEASON																			
Pate Feb 16 Feb 24 Mar 02 Mar 09 Mar 16 Mar 24 Apr 02 Apr 06 Totals	Opponent vs Monmouth vs Fairfield-2 vs Duke at UCF UMASS LOWELL MINNESOTA-1 BUCKNELL at Indiana-2	GS * * * * * * * * * * * * * * * * * * *	6.0 6.0 4.1 5.0 6.2 4.2 2.0 4.1 39.0	5 7 7 5 7 1 2	R 0 2 6 4 3 4 0 2 21	ER 0 1 6 4 3 3 0 2	BB 1 2 0 1 2 2 2 2 2 12	50 5 7 4 7 10 4 3 6	2B 0 0 2 1 1 1 0 0	3B 1 0 0 1 0 0 0 0	HR 0 1 2 1 0 0 0 0 4	WP 0 0 0 0 0 0 0	BK 0 0 0 0 0 0 0	0 0 1 1 0 0 0 2	0 0 0 0 0 0 0 0	Score 7-0 6-5 8-7 3-5 7-6 5-7 9-3 2-3 47-36	W-L 1-0 2-0 2-0 2-1 2-1 2-1 2-1 2-1 2-1	Sv 0 0 0 0 0 0 0 0 0 0 0 0 0 0 0 0 0 0 0	ERA 0.00 0.75 3.86 4.64 4.50 4.68 4.41 4.38	NP 76 106 67 100 108 74 34 88
							$\sim \Lambda$	1-)	33:											

Year	era	w-l	app	gs	cg	sho	SV	ip	h	г	er	bb	SO	2b	3b	hr	bf	bavg	wp	hbp	bk	sfa	sha
2018	5.14	1-2	12	4	0	0/0	0	28.0	31	18	16	16	36	6	1	1	134	.279	2	3	0	3	1
2019	4.38	2-1	8	8	0	0/1	0	39.0	36	21	19	12	46	5	2	4	168	.243	0	4	0	1	3
TOTAL	4.70	3-3	20	12	0	0/1	0	67.0	67	39	35	28	82	11	3	5	302	.259	2	7	0	4	4



S	EASON BESTS
IP:8.2	vs. Fairfield, 2/25
H:1	2x; last at Purdue, 3/31
R:0	2x; last at Purdue, 3/31
ER: 0	2x; last at Purdue, 3/31
K:9	vs. Monmouth, 2/17
BB:1	2x; last vs. #21 Duke, 2/17
	,

	REER BESTS
IP: 8.2	vs. Fairfield, 2/25/19
H:0	4x; last at Elon, 2/18/18
R:0	11x; last at Purdue, 3/31/19
ER:0	11x; last at Purdue, 3/31/19
K:9	vs Monmouth, 2/17/19
BB:7x;	last vs. Lafayette, 4/25/18

#### NOTABLE

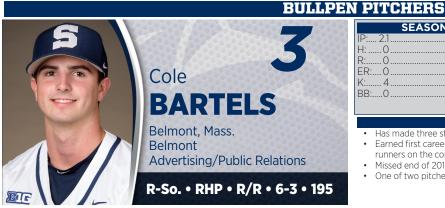
- Has allowed two earned runs or less in four of six starts this season.
- Missed two starts as a precaution.
- Finished one out shy of a complete game against Fairfield (2/25).
- Two-time Academic All-Big Ten.

			CARE	ER	VS. N	EBR	ASK	Α									2	019	) SE	AS	ON			
)	W-L 0-1	G/GS 1-1	CG 0	SV 0	IP 0.2	H 1	<b>R</b> 6	ER 6	BB 2	<b>K</b>	B/avg .333	Feb 17 Feb 25 Mar 03 Mar 24	Opponent vs Monmouth vs Fairfield vs Duke MINNESOTA-2	GS *	6.0 8.2 6.0 3.1	1 4 2 8	R 1 2 0	ER BI	3 SO 2 9 1 6 1 6	2B 0 0 0	3B HR 0 0 2 0 0 0	3 1	BK 0 0 0 0 0 0 0	HB
			S	EAS	ON N	OTE	S					Mar 31 Apr 06	at Purdue at Indiana-1	:	5.0 6.0	1 6	0 3	ŏ :	3 7 2 8	Ó	0 0	2	) 0	
_	11	10 /17	CI I	-		1 . 1		1 1				Totals		6	35.0	22	11	11 1	1 41	- 1	2 3	. 6	0 ز	

								C	٩R	E	₽R												
Year	avg	gp-gs	ab	г	h	2b	3b	hr	rbi	tb	slg%	bb	hbp	SO	gdp	ob%	sf	sh	sb-att	ро	а	е	fld%
2017	.000	0-0	0	0	0	0	0	0	0	0	.000	0	0	0	0	.000	0	0	0-0	4	7	5	.688
2018	.000	0-0	0	0	0	0	0	0	0	0	.000	0	0	0	0	.000	0	0	0-0	1	3	1	.800
2019	.000	0-0	0	0	0	0	0	0	0	0	.000	0	0	0	0	.000	0	0	0-0	0	3	1	.750
TOTAL	.000	0-0	0	0	0	0	0	0	0	0	.000	0	0	0	0	.000	0	0	0-0	5	13	7	.720

# FRA 81.00 vs. Monmouth (2/17): Struck out a career-high nine and allowed just one run on

one hit and two walks to earn win. vs. Fairfield (2/25): Finished one out shy of a complete game, throwing a career-high 8.2 innings in the win ... Allowed two runs on four hits and a walk with six strikeouts.  $\pmb{\mathsf{vs.}}$   $\pmb{\mathsf{No.}}$  21  $\pmb{\mathsf{Duke:}}$  Left with the lead after striking out six and yielding just two hits and a walk in six shutout innings. at Purdue (5/31): Struck out seven in five scoreless innings, allowing just one hit and three walks. at Indiana (4/6, G1): Struck out eight in six innings.



			CARE	ER \	/S. N	IEBR	ASK	Ά		
ERA	W-L	G/GS	CG	SV	ΙP	Н	R	ER	BB	K B/avg
			ŀ	Has no	ot apı	peare	d			

**SEASON NOTES** vs. Fairfield (2/24): Entered in the ninth inning with runners on the corners and one out and preserved the one-run lead with two strikeouts to end the game ... Earned first career save. at Pitt (3/12): Started and pitched 2.1 innings, striking out three. Binghamton (3/26): Struck out a career-high four in 2.2 innings.

SE	ASON BESTS	CAREER BESTS
	at Pitt, 3/12	IP:4.1at Delaware, 3/17/17
	vs. Fairfield, 2/24 vs. Fairfield, 2/24	H: 06x; last vs. Fairfield, 2/24/19 R: 06x: last vs. Fairfield, 2/24/19
	vs. Fairfield, 2/24	ER: 0 7x; last vs. Fairfield, 2/24/19
	Binghamton, 3/26	K:4Binghamton, 3/26/19
BB:0	vs. Fairfield, 2/24	BB:06x; last vs. Fairfield, 2/24/19

- Has made three starts in 2019.
- Earned first career save in first appearance of 2019, striking out two batters with runners on the corners and 1 out in the 9th for a 6-5 win.
- Missed end of 2017 and all of 2018 season due to injury.
- One of two pitchers on the team from Massachusetts.

					20	19	SE	AS	0	Ν										
Pate Feb 24 Mar 03 Mar 12 Mar 26 Apr 03 Totals	Opponent vs Fairfield-2 vs Duke at Pittsburgh BINGHAMTON ST. BONAVENTURE	GS * * * * * 3	0.2 0.1 2.1 2.0 1.0 6.1	H 0 1 4 2 3	R EI 0 1 2 2 1 4 4 9 9	BB 0 0 2 1 2 1 1 5 1 2	SO 2 0 3 4 0	2B 0 0 0 1 1	3B 0 0 0 0	HR 0 1 0 0 0	WP 0 0 0 0 0	8K 0 0 0 0	HBP 0 0 0 0 1	0 0 0 0 0	Score 6-5 2-9 7-3 5-3 6-18 26-38	0-0 0-0 0-0 0-0 0-0 0-0	S	1 18 1 10 1 8 1 12	ERA 0.00 3.00 0.80 3.44 2.79	56 53 35
						CA	١RI	11	R											
Year	era w-l	app	gs	cg sho	) SV	ip	h	r	er	bb	so 2	2b 3	b h		of bavg	wp	hbp	bk	sfa	sh
2017	7.09 0-2	17	3	0 0/0	0 (	26.2	32	24	21	27	17	4	1 1	13	9 .305	9	2	0	1	
2019	12.79 0-0	5	3	0 0/0	) 1	6.1	10	9	9	9	9	2	0 1	3	9 .345	0	1	0	0	
TOTAL	8.18 0-2	22	6	0 0/0	) 1	33.0	42	33	30	36	26	6	1 2	17	8 .313	9	3	0	1	



			5.1	MYO				KODK		KUMAUKU	7,~
			CARE	ER \	VS. N	EBR	ASK	Α			
ERA	W-L	G/GS	CG	SV	ΙP	Н	R	ER	BB	K B/avg	
			ŀ	Has n	ot apı	oeare	d				
			S	EAS	ои и	NOTE	S				
vs. Mo	vs. Monmouth (2/17): Made Penn State and NCAA Division I debut Worked 0.2										

innings, striking out one and allowing one run on a walk. Minnesota (3/24, G2):

Worked through a scoreless inning on just four pitches.

	SEASON BESTS	
IP:2.2	vs. Binghamton, 3/26	IP: 2.:
H:0	3x; last Bucknell, 4/2	H:(
R:0	Minnesota, 3/24	R:(
ER:0	2x; last Bucknell, 4/2	ER:(
K:3	2x; last St. Bonaventure, 4/3	K:
BB:0	2x; last Minnesota, 3/24	BB:(

	AREER BESTS
	vs. Binghamton, 3/26/19
	3x; last Bucknell, 4/2/19
	Minnesota, 3/24/19
ER: 0	2x; last Bucknell, 4/2/19
	ast St. Bonaventure, 4/3/19
BB: 0	2x; last Minnesota, 3/24/19

#### NOTABLE

- Made Penn State debut Feb. 17 vs. Monmouth.
- Transferred to Penn State after attending Kentucky as a freshman and Polk State in Palataka, Florida, as a redshirt freshman.
- At Polk State in 2018, pitched 38.1 innings over 27 appearances and two starts. Posted an 0-2 record and 3.99 ERA, struck out 38 and tallied three saves

					20	19	SE	AS	OI	И										
Pate Feb 17 Mar 10 Mar 24 Mar 26 Apr 02 Apr 03 Apr 09 Apr 10 Totals	Opponent vs Monmouth at UCF MINNESOTA-2 BINGHAMTON BUCKNELL ST. BONAVENTURE YOUNGSTOWN STAT PITTSBURGH	GS 0	0.2 0.1 1.0 2.2 1.0 1.2 1.0 9.1	5 0	R ER 1 1 1 2 2 2 0 0 0 2 2 1 0 1 1 1 3 3 3 2 3 11	BB 1 0 1 3 1 0 1	SO 1 0 0 3 2 3 0 1	2B 0 0 0 0 0 0	3B 0 0 0 0 0 2 0 0	0 0 0 0 0 0	0 0 0 0 1 0 2	0	P BBB 1 0 0 0 0 0 0 0 0 0 0 0 0 0 0 0 1 0	6- 11 6- 5- 9- 6- 16- 2-	-4 -5 -8 -3 -3 -18 -15	W-L 0-0 0-0 0-0 1-0 1-0 1-0 1-0	Sv 0 0 0 0 0 0	13.5 27.0 13.5 9.6 7.9 7.3 9.7 10.6	0 0 0 4 4 6 2	25 20 4 37 29 33 16 24
						CA	\RE	E	₹											
Year	era w-l	app	gs	cg sho	SV	ip	h	г	er	bb	SO	2b 3b	hr	bf	bavg	wp	hbp	bk	sfa	sha
2019	10.61 1-0	8	0	0 0/0	0	9.1	15	13	11	8	10	0 2	0	52	.357	2	2	0	0	0



	(2)									
		,	CARE	ER \	/S. N	EBR	ASK	Ā		
ERA	W-L	G/GS	CG	SV	ΙP	Н	R	ER	BB	K B/avg
			ŀ	las no	ot app	oeare	d			
			S	EAS	NO	OTE	S			

vs. Monmouth (2/17): Made collegiate debut, pitching a third of an inning with a strikeout and allowing a hit, walk and run. vs. No. 21 Duke (3/3): Pitched a scoreless inning, allowing just a walk and hit and striking out one. at UCF (3/10): Finished off a win, getting the final two outs and striking out one, allowing just one hit. Minnesota (3/24, G2): Pitched a perfect inning of relief. Bucknell (4/2): Struck out two and walked one in 2.0 innings. at Indiana (4/6, G2): Struck out two and walked one in 1.1 innings.

SEASON BESTS	CAREER BESTS
IP:2.0	P:2.0

- **NOTABLE**Second among freshman pitchers with nine appearances
- Has not allowed a base runner in first 2.1 innings pitched in Big Ten play.

						20	19	SE	AS	O	N									
Date Feb 17	Opponent vs Monmouth	GS	0.1	H 1	R 1	ER 1	BB 1	SO 1	2B <b>0</b>	3B 0	HR 0	WP 0	BK F	HBP 1	IBB 0	Score 6-4	W-L 0-0	Sv 0	27.00	NP 14
Mar 03	vs Duke		1.0	- 1	0	0	1	- 1	0	0	0	1	0	0	0	2-9	0-0	0	6.75	16
Mar 10 Mar 24	at UCF MINNESOTA-2		0.2 1.0	0	0	0	0	0	0	0	0	0	0	0	0	11-5 6-8	0-0	0	4.50 3.00	5
Apr 02	BUCKNELL		2.0	ŏ	Ŏ	ŏ	1	2	ŏ	Ŏ	ŏ	ŏ	ŏ	1	Ŏ	9-3	0-0	ŏ	1.80	36
Apr 03 Apr 06	ST. BONAVENTURE at Indiana-2		1.2	5	3	3	0	3	0	0	0	0	0	0	0	6-18 2-3	0-0 0-0	0	5.40 4.50	35
Apr 09	YOUNGSTOWN STAT		0.0	1	1	1	ŏ	ő	ő	1	ő	ő	Ö	Ŏ	Ö	16-15	0-0	ő	5.62	1
Apr 10	PITTSBURGH		0.2	.2	2	2	1_	0	1	0	0	Ō	0	1	0	2-7	0-0	0	7.27	17
Totals		()	8.2	11	- /	- /	4	10	- 1	- 1	()	- 1	()	- 3	()	60-72	0-0	()	7.27	-

								CA	RE	11	₹												
Year	era	w-l	app	gs	cg	sho	SV	ip	h	r	er	bb	SO	2b	3b	hr	bf	bavg	wp	hbp	bk	sfa	sha
2019		0-0		0	0	0/0	0		11										1	3	0	0	0
TOTAL	7.27	0-0	9	0	0	0/0	0	8.2	11	7	7	4	10	1	- 1	0	45	.289	- 1	3	0	0	0



										-
		CARE	ER \	/S. N	IEBR	ASK	Α			
-L	G/GS	CG	SV	ΙP	Н	R	ER	BB	K B/avg	
		H	Has no	ot ap	peare	d				

**SEASON NOTES** 

vs. No. 21 Duke (3/1): Made collegiate debut.

SEASON BESTS	CAREER BESTS
IP:1.0 3x; last Pittsburgh, 4/10	IP:1.03x; last Pittsburgh 4/10/19
H: 0 Pittsburgh, 4/10	H: 0
R: 0	R: 0
ER: 0	ER: 0
K:	K:
BB: 0at UCF, 3/10	BB: 0 at UCF, 3/10/19

#### NOTABLE

- Made debut vs. No. 21 Duke on Mar. 1
- · Medical redshirt during freshman season in 2018.
- · One of three on the team from the state of New Jersey.

					20	19	SE	AS	OI	N										
Mar 01 Apr 03 Apr 10 Totals	Opponent vs Duke ST. BONAVENTURE PITTSBURGH	GS 0	0.0 1.0 1.0 2.0	1 2 0 3	R ER 4 1 3 3 1 1	1	SO 0 1 0	2B 1 1 0 2	3B 0 0 0	HR 0 0 0	WP 0 0 3	0 0 0 0	0 0 1	0 0	core i-14 i-18 2-7 i-39	0-0 0-0 0-0 0-0	S) () ()	999 36 22	.00	NP 18 20 21
	CAREER																			
Year	era w	-l app	gs c	g sh	IO SV	ip	h	г	er	bb	so 2	b 3b	hr	bf	bavg	wp	hbp	bk	sfa	sha
2019 TOTAL	22.50 0- 22.50 0-		-	0 0/		2.0 2.0	3 3	8	5 5	4	1 2	2 0 2 0	0	15 15	.429 .429	3	1	0	2	1



			CARE	ER \	/S. N	IEBR	ASK	Α		
ERA	W-L	G/GS	CG	SV	ΙP	Н	R	ER	BB	K B/avg
			H	las no	ot ap	peare	d			

# SEASON NOTES vs. No. 21 Duke (3/1): Pitching near hometown of Tampa, allowed a hit and two

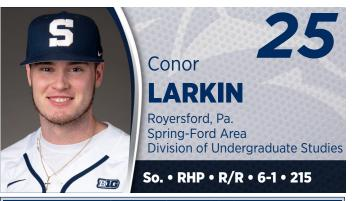
walks, but struck out three for a scoreless inning.

SEASON BESTS
IP:1.0vs. #21 Duke, 3/1
H:12x; last St. Bonaventure, 4/3
R: 0vs. #21 Duke, 3/1
ER: 0vs. #21 Duke, 3/1
K:vs. #21 Duke, 3/1
BB:12x; last St. Bonaventure, 4/3

	EER BESIS
IP: 1.1	Minnesota, 5/7/17
H: 0 6x; la	ast vs. #21 Duke, 3/1/19
R: 0 4x; la	ast vs. #21 Duke, 3/1/19
ER:04	4x; vs. #21 Duke, 3/1/19
K:3	vs. #21 Duke, 3/1/19
BB:0	2x; last at TCU, 2/18/17

- Pitched near hometown of Tampa against No. 21 Duke, striking out a career-high three batters.
- Big Ten Distinguished Scholar and Academic All-Big Ten in 2018 and 2018.
- Made seven appearances in 2017.
- Plans on attending medical school after graduation.

							20	JI9	2E	A٥	v	N											
Date Mar 01 Apr 03 Totals	Opponent vs Duke ST. BONAVENTURI	E	GS	1.0 0.1		1	R ER 0 0	BB 2 1	SO 3 1	2B 0 1	3B 0 0	HR 0 0	WP 0 0	BK C	HBP 0 0	IBB 0 0	Scc 0-1 6-1	14 18	W-L 0-0 0-0	Sv 0 0	6	ERA 1.00 5.75	NP 33 15
Totals			0	1.1		2	1 1	3	4	1	0	0	0	C	0	0	6-3	32	0-0	0	6	.75	-
	CAREER																						
Year	era	w-l	app	gs	cg	sho	SV	ip	h	r	er	bb	50	2b	3b	hr	bf	bavg	wp	hbp	bk	sfa	sha
2017	14.73	0-0	7	0	0	0/0	0	3.2	5	6	6	8	2	0	0	0	25	.313	7	1	0	0	0
2018	0.00	0-0	1	0	0	0/0	0	0.0	0	0	0	1	0	0	0	0	1	.000	0	0	0	0	0
2019	6.75	0-0	2	0	0	0/0	0	1.1	2	1	1	3	4	1	0	0	9	.333	0	0	0	0	0
TOTAL	12.60	0-0	10	0	0	0/0	0	5.0	7	7	7	12	6	1	0	0	35	.318	7	1	0	0	0



SEASON BESTS	CAREER BESTS
IP:5.0UMass Lowell, 3/16	IP:5.0UMass Lowell, 3/16/19
H:24x; last at Indiana, 4/6	H: 0 4x; last vs. Lafayette, 4/25/18
R: 0 Pittsburgh, 4/10	R: 012x; last Pittsburgh, 4/10/19
ER: 0	ER: 012x; last Pittsburgh, 4/10/19
K:8 Pittsburgh, 4/10	K:8
BB:04x; last at Indiana, 4/6	BB: 0 10x; last at Indiana, 4/6/19

#### NOTABLE

- Has made five relief appearances and three starts
- Struck out a career-high eight in 4.2 inning start against Pitt (4/10).
- Pitched a career-high 5.0 innings against UMass Lowell (3/17).

			CARE	ER \	/S. N	IEBR	ASK	Α		
ERA	W-L	G/GS	CG	SV	ΙP	Н	R	ER	BB	K B/avg
			ŀ	Has no	ot ap	peare	d			

#### **SEASON NOTES**

vs. Fairfield (2/24): Earned win in relief, pitching one inning with a run and two hits allowed and one strikeout. at UCF (3/10): Started and pitched four innings, allowing two runs (one earned) on two hits with no walks and three strikeouts. UMass Lowell (3/10): Started and pitched a career-high five innings, allowing just one run on four hits and four walks and striking out three. Minnesota (3/23): Pitched the final 3.0 innings and struck out a career-high five ... Allowed one run on two hits and a walk. Bucknell (4/2): Earned the win in relief, working 2.2 innings and allowing just one run on three hits with three strikeouts. Pittsburgh (4/10): Struck out a career-high eight in 4.2 innings, allowing just five hits and two walks.

					- 2	201	19	SE	AS	01	N									
Date Feb 24	Opponent vs Fairfield-1	GS	1.0	2	R 1	ER 1	BB 0	SO 1	2B <b>1</b>	3B <b>0</b>	HR 0	WP 1	BK 0	HBP 0	IBB 0	Score 5-4	W-L 1-0	Sv 0	9.00	NP 18
Mar 03	vs Duke		0.2	4	3	3	1	1	1	0	1	0	0	0	0	2-9	1-0	0	21.60	29
Mar 10	at UCF	*	4.0	2	2	- 1	0	3	0	0	0	0	0	2	0	11-5	1-0	0	7.94	70
Mar 17	UMASS LOWELL	*	5.0	4	1	1	4	3	2	0	0	0	0	0	0	3-2	1-0	0	5.06	86
Mar 23	MINNESOTA		3.0	2	1	- 1	- 1	5	1	0	0	0	0	Ō	0	1-5	1-0	Ō	4.61	53
Apr 02	BUCKNELL		2.2	3	1	- 1	0	3	0	0	0	0	0	- 1	0	9-3	2-0	Ō	4.41	52
Apr 06	at Indiana-2		2.1	2	- 1	- 1	0	2	1	0	0	1	0	- 1	0	2-3	2-1	0	4.34	43
Apr 10	PITTSBURGH	*	4.2	5_	0	0	_2	8_	1_	0	0	0_	0	_1_	0	2-7	2-1	0	3.47	95
Totals		3	23.1	24	10	9	8	26	7	0	- 1	2	0	5	0	35-38	2-1	0	3.47	-

								CA	RE	11	₹												
Year	era	w-l	app	gs	cg	sho	SV	ip	h	г	er	bb	SO	2b	3b	hr	bf	bavg	wp	hbp	bk	sfa	sha
2018	5.79	1-2	20	2	0	0/0	0	37.1	43	24	24	17	38	10	0	2	171	.297	5	3	0	3	3
2019	3.47	2-1	8	3	0	0/0	0	23.1	24	10	9	8	26	7	0	1	105	.267	2	5	0	0	1
TOTAL	4.90	3-3	28	5	0	0/0	0	60.2	67	34	33	25	64	17	0	3	276	.285	7	8	0	3	4



			CARE	ER \	/S. N	IEBR	ASK	Α		
ERA	W-L	G/GS	CG	SV	ΙP	Н	R	ER	BB	K B/avg
			H	las no	ot ap	peare	d			

#### **SEASON NOTES**

vs. Monmouth (2/15, 17): Factored in two of three wins for Penn State in the opening weekend ... Allowed just one hit and an unearned run over six relief innings .. Entered the season opener with no score (0-0) in the sixth inning and worked around a pair of errors in an otherwise perfect effort, allowing the Nittany Lions to walk off in the bottom of the ninth ... Earned first career win ... Earned a two-inning save in the series finale, striking out two and allowing just an unearned run.  ${\it vs. Fairfield (2/24):}$ Kept Penn State in contention in an eventual 11-inning game, pitching a career-high 4.2 innings and striking out a career-high five, allowing two runs (one earned) on four hits with no walks. vs. No. 21 Duke (3/2): Matched career highs of 4.2 innings and five strikeouts, earning the win after limiting Duke to one run on four hits and a walk. at UCF (3/8, 10): Factored in both of Penn State's wins ... Saved series-opening win with three scoreless, one-hit innings  $\dots$  Earned win in series finale, holding UCF to one run on three hits over 2.2 innings. UMass Lowell (3/15, 17): Earned save in opener, finishing the game with two scoreless innings, striking out two ... Earned win in relief in finale, pitching 2.2 scoreless innings with three strikeouts. at Purdue (3/29, 31): Pitched 5.2 scoreless innings over two games, allowing just four hits and two walks and striking out two. at Indiana (4/5): Completed second combined shutout of the year, striking out three and only yielding a hit batter in the final 2.2 innings for fourth save.

SEASON BESTS
IP:4.22x; last vs. #21 Duke, 3/2
H: 0 2x; last at Indiana, 4/5
R: 0 7x; last at Indiana, 4/5
ER: 0 8x; last at Indiana, 4/5
K:53x; last Minnesota, 3/24
BB 04x, last at UCF, 3/10

CAREER BESTS
IP:4.2 2x; last vs. #21 Duke, 3/2/19
H: 0
R: 0 21x; last at Indiana, 4/5/19
ER: 0 22x; last at Indiana, 4/5/19
K:54x; last Minnesota, 3/24/19
BB:015x; last at UCF, 3/10/19

- Leads team with 13 appearances and second in innings pitched with 40.2.
- · Is 4-1 with four saves, factoring in on eight of Penn State's 17 victories.
- Fifth in the Big Ten with four wins.
- Second on the team with a 1.99 ERA that ranks seventh in the Big Ten.
- A local State College product. Was born at the hospital now visible from Penn State's Medlar Field at Lubrano Park.

					2	50,	19	SE	AS	10	N									
Date	Opponent	GS	IP	Н	R	FR	BB	SO.	2B	3B	HR	WP	BK	HBP	IBB	Score	W-L	Sv	ERA	NP
Feb 15	vs Monmouth		4.0	0	0	0	BB 0	1	2B 0	0	0	0	0	0	0	1-0	1-0	0	0.00	41
Feb 17	vs Monmouth		2.0	1	1	0	0	2	1	0	0	0	0	0	0	6-4	1-0	1	0.00	27
Feb 24	vs Fairfield-1		4.2	4	2	- 1	0	5	1	0	0	0	0	0	0	5-4	1-0	1	0.84	65
Mar 02	vs Duke		4.2	4	1	- 1	1	5	3	0	0	0	0	0	0	8-7	2-0	1	1.17	67
Mar 08	at UCF		3.0	1	0	0	- 1	- 1	0	0	0	0	0	0	0	5-2	2-0	2	0.98	36
Mar 10	at UCF		2.2	3	- 1	- 1	0	0	- 1	0	0	0	0	1	0	11-5	3-0	2	1.29	38
Mar 15	UMASS LOWELL		2.0	1	0	0	- 1	2	0	0	0	0	0	0	0	3-1	3-0	3	1.17	33
Mar 17	UMASS LOWELL		2.2	4	0	0	- 1	3	0	0	0	0	0	0	0	3-2	4-0	3	1.05	42
Mar 24	MINNESOTA-1		4.0	5	3	2	- 1	5	- 1	0	1	0	0	0	0	5-7	4-1	3	1.52	80
Mar 29	at Purdue		2.0	1	0	0	- 1	1	0	0	0	0	0	0	- 1	0-1	4-1	3	1.42	24
Mar 31	at Purdue		3.2	3	0	0	- 1	- 1	0	0	0	1	0	0	0	1-2	4-1	3	1.27	46
Apr 05	at Indiana		2.2	0	0	0	0	3	0	0	0	0	0	- 1	0	3-0	4-1	4	1.18	33
Apr 09	YOUNGSTOWN STAT	۸	2.2	8	12	4	2	3	0	_1	0	0	0	9	0	16-15	4-1	4	1.99	60

								CA	DE	33	•												
								<u></u>	N.	17	`												
Year	era	w-l	app	gs	cg	sho	SV	ip	h	r	er	bb	SO	2b	3b	hr	bf	bavg	WD	hbp	bk	sfa	sha
2018	3.18	0-1	24	0	0	0/0	4	34.0	38	16	12	14	28	4	1	0	155	.295	4	5	2	3	4
2019	1.99	4-1	13	0	0	0/2	4	40.2	35	13	9	9	32	7	1	1	170	.227	1	2	0	0	4
TOTAL	2.53	4-2	37	0	0	0/2	8	74.2	73	29	21	23	60	11	2	1	325	.258	5	7	2	3	8



SEASON BESTS	CAREER BESTS
TP:1.0vs. #21 Duke, 3/1	IP:1.0vs. #21 Duke, 3/1/19
H: vs. #21 Duke, 3/1	H:1 Duke, 3/1/19
R: 0vs. #21 Duke, 3/1	R: 0vs. #21 Duke, 3/1/19
ER: 0vs. #21 Duke, 3/1	ER: 0vs. #21 Duke, 3/1/19
Kvs. #21 Duke, 3/1	K1vs. #21 Duke, 3/1/19
BB 0vs. #21 Duke, 3/1	BB 0vs. #21 Duke, 3/1/19

**NOTABLE** Made debut vs. No. 21 Duke, pitching a scoreless inning.

			CARE	ER \	/S. N	IEBR	ASK	Α.			
ERA	W-L	G/GS	CG	SV	IΡ	Н	R	ER	BB	K B/avg	
			ŀ	Has no	ot ap	peare	d				

**SEASON NOTES** 

vs. No. 21 Duke (3/1): Made collegiate debut, striking out one and allowing only a hit in one inning of work.

								20	19	SE	AS	0	N											
Mar 01 Apr 03 Totals	Opponent vs Duke ST. BONAVENT	TURE		GS	1.0 0.1	1	0	ER 0	BB 0 0	SO 1 0	2B 1 2	3B 0 0	HR 0 0	WF 1	BK 0 0	HBP 0	IBB 0 0	Sc: 0-	14 18	W-L 0-0 0-0	Sv 0 0	0. 6.	RA 00 75	NP 20 15
Totals				0	1.1	4	1	1	0	1	3	0	0	1	0	0	0	6-3	32	0-0	0	6.	75	-
									CA	RE	Ш	₹												
Year		era	w-l	app	gs	cg	sho	SV	ip	h	г	er	bb	SO	2b	3b	hr	bf	bavg	wp	hbp	bk	sfa	sha
2019 TOTAL		6.75 6.75	0-0 0-0	2	0	0	0/0 0/0	0	1.1 1.1	4	1	1	0	1	3	0	0	8	.500 .500	1	0	0	0	0



MULLINS
Myrtle Beach, S.C. Toms River North Division of Undergraduate Studies
Fr. • RHP • R/R • 6-4 • 180

**CAREER VS. NEBRASKA** ERA W-L G/GS SV IP H R ER BB K B/avg Has not appeared **SEASON NOTES** 

vs. No. 21 Duke (3/1): Made collegiate debut, allowing one run in one inning of work

SEASON BESTS	CAREER BESTS
IP:1.0vs. #21 Duke, 3/1	IP:1.0vs. #21 Duke, 3/1/19
H: 0vs. #21 Duke, 3/1	H: 0vs. #21 Duke, 3/1/19
R:1 Duke, 3/1	R:1vs. #21 Duke, 3/1/19
ER: 0vs. #21 Duke, 3/1	ER: 0vs. #21 Duke, 3/1/19
Kvs. #21 Duke, 3/1	K1vs. #21 Duke, 3/1/19
BB 0vs. #21 Duke, 3/1	BB 0vs. #21 Duke, 3/1/19

**NOTABLE** 

· Made debut vs. No. 21 Duke, pitching a scoreless inning

								20	19 :	SE.	AS	Ol	N											
Date Mar 01 Totals	Opponent vs Duke			GS	1.0 1.0	)	0 .	ER 0	BB 0	SO 1	2B 0	3B 0	HR 0	WP 0	ВК <b>0</b>	HBP 2	IBB 0	Sci 0- 0-	14	W-L 0-0 0-0	Sv 0	0	.00 .00	NP 26
TOLAIS				0	1.0		U		U		U	U	U	U	U	2	U	0-	14	0-0	0	U	.00	
									CA	RE	H	?												
Year		era	W-	app	as	ca	sho	SV	ip	h	r	er	bb	SO	2b	3b I	nr.	bf	bavq	wp	hbp	bk	sfa	shi



			CARE	ER \	/S. N	IEBR	ASK	A		
ERA	W-L	G/GS	CG	SV	ΙP	Н	R	ER	BB	K B/avg
			ŀ	Has no	ot apı	oeare	d			

**SEASON NOTES** 

vs. Monmouth (2/16): Earned three-inning save of a combined shutout in collegiate  $\mbox{debut} \dots \mbox{Did}$  not allow a hit or run, walking two and striking out four  $\dots$  Finished game for former high school teammate Bailey Dees. **at UCF (3/10)**: Pitched a scoreless and hitless 1.1 innings, striking out one. **at Pitt (3/12)**: Pitched a career-high four innings in relief to earn first career win, striking out four and allowing just one run on four hits and a walk. **Binghamton (3/26):** Struck out a career-high seven in a career-high 4.1 innings, allowing just two hits and two walks. **Youngstown State (4/9):** Struck out a career-high eight in first career start, pitching 4.1 innings

SEASON BESTS	CAREER BESTS
IP: 4.1.2x; last vs Youngstown St, 4/9 H: 06x; last St. Bonaventure, 4/3 R: 04x; last Minnesota, 3/24 ER: 06x; last at Purdue, 3/31 K8Youngstown St, 4/9 BB15x; last Minnesota, 3/24	P:412x; last vs Youngstown St, 4/9/19 H:06x; last St. Bonaventure, 4/3/19 R:0

- Second on the team with 12 appearances
- Leads freshman pitchers on the team in innings pitched.
- One of three players from North Carolina on the roster.
- One of two players from Hough H.S. in Cornelius, N.C. on the roster

				J	20	19	SE	AS	0	N,		Ι,								
Date Feb 16 Feb 24 Mar 03 Mar 10 Mar 12 Mar 16 Mar 17 Mar 24 Mar 26 Mar 32 Apr 09 Totals	Opponent vs Monmouth vs Monmouth vs Fairfield-2 vs Duke at UCF ar Pittsburgh UMASS LOWELL UMASS LOWELL UMASS LOWELL UMASS LOWELL BINGHAMTON at Purdue BUCKNELL BUCKNELL VOUNGSTOWN STAT	GS * 1	3.0 2.1 0.1 1.1 4.0 0.0 2.1 0.1 4.1 0.1 1.1 4.1 24.0	H 0 0 0 0 0 0 0 0 0 0 0 0 0 0 0 0 0 0 0	3 3 3 3 0 1 1 0 0 0 0 0 0 1 1 1 3 3	BB 2 2 1 1 1 1 1 1 1 1 2 1 3 2 1 18	SO 4 4 1 1 1 4 0 0 4 0 7 7 1 0 8 8 34	2B 0 0 1 0 1 0 0 1 0 0 1 0	3B 0 0 0 0 0 0 0 0 0 0	HR 0 1 0 0 0 0 0 0 0 0 0 0 1	WP 0 0 0 0 0 0 0 0 0	BK 0 0 0 0 0 0 0 0 0 0 0 0 0 0 0 0 0 0 0	HBP 0 1 0 0 1 0 0 0 1 0 0 1 4	0 0 0 0 0 0 0 0 0 0 0 0 0	Score 7-0 7-0 6-5 2-9 11-5 7-3 7-6 3-2 5-7 5-3 1-2 9-3 16-15 79-60	W-L 0-0 0-0 0-1 0-1 1-1 1-1 1-1 1-1 1-1 1-1	Sv 1 1 1 1 1 1 1 1 1 1 1 1 1 1 1 1 1 1 1	5.00 5.00 9.53 7.7 5.73 5.41 5.22 4.00 3.93 4.11 4.50	0 51 6 49 3 17 1 22 3 52 3 6 0 26 7 6 7 6 7 56 3 12 2 27 0 87	10720000000
						CA	<b>RE</b>	E	₹											
Year	era w-l	app	gs	cg sho	SV	ip	h	г	er	bb	SO	2b 3	3b 1	Y	bf bav	g wp	hbp	bk	sfa s	ha
2019	4.50 1-1	12	1	0 0/1	1	24.0	16	16	12	18	34	4	1	1 1	07 .18		4	0	0	0



ERA	W-L	G/GS	CG	SV	ΙP	Н	R	ER	BB	K B/avg
			H	Has no	ot app	oeare	d			

**SEASON NOTES** 

vs. No. 21 Duke (3/1): Made season debut.

SEASON BESTS	CAREER BESTS
IP: 0.0vs. #21 Duk	ke, 3/1 IP: 2.1at Michigan, 3/20/18
H: 0vs. #21 Duk	ke, 3/1 H: O 4x; last Xavier, 5/10/18
R: 4vs. #21 Duk	ke, 3/1 R: 0 6x; last Xavier, 5/10/18
ER: 4vs. #21 Duk	ke, 3/1 ER: 0 6x; last Xavier, 5/10/18
K:vs. #21 Duk	
BB:3vs. #21 Duk	ke, 3/1 BB: 0 5x; last Xavier, 5/10/18

#### **NOTABLE**

· Has made one appearance this season

								20	13	ᅩ	~~	$\mathbf{c}$	N											
Date Mar 01 Totals	Opponent vs Duke			GS	0.0	(	R ) 4	ER 4	BB 3	SO 0	2B <b>0</b>	3B 0	HR 0	WP 0	BK 0	HBP 1	IBB 0	Sci 0-	14	W-L 0-0	Sv	999	RA .00	NP 19
Totals				0	0.0	(	) 4	4	3	0	0	0	0	0	0	1	0	0-	14	0-0	0	999	.00	-
									CA	\RE	13	<b>5</b>												
									<u> </u>	W.	-	`												
Year		era	w-l	app	gs	cg	sho	SV	ip	h	г	er	bb	SO	2b	3b	hr	bf	bavg	wp	hbp	bk	sfa	sha
2018		8.10	0-1	12	1	0	0/0	0	13.1	22	17	12	8	11	3	0	1	72	.379	3	2	0	3	1
2019		99.00	0-0	1	0	0	0/0	0	0.0	0	4	4	3	0	0	0	0	4	.000	0	1	0	0	0
TOTAL		10.80	0-1	13	1	0	0/0	0	13.1	22	21	16	11	11	3	0	1	76	379	3	3	0	3	- 1

2010 SEASON



	100			50		KHP	• K	/R •	6-6	• 2	35
			CARE	ER \	/S. N	IEBR	ASK	Ά			
ERA	W-L	G/GS	CG	SV	ΙP	Н	R	ER	BB	K	B/avg
			ŀ	Has no	ot apı	oeare	d				

#### **SEASON NOTES**

vs. Fairfield (2/25): Earned first career save after getting the final out. vs. No. 21 Duke (3/1, 3): Pitched two innings over two appearances ... Pitched scoreless 1.1 innings in series opener. at UCF (3/9): Struck out a career-high three over three innings, allowing one run. at Pitt (3/12): Earned second save of the season, keeping Pitt off the board over the last 2.2 innings, striking out three and allowing just two hits. UMass Lowell (3/16): Earned the win in relief, battling through 2.1 innings and striking out three ... Faced bases-loaded situations three times ... Charged with three unearned runs on two errors. Youngstown State (4/9): Struck out two in a perfect inning for second win of the season.

SEASON BESTS	CAREER BESTS
IP:3.2	IP:4.1

- Earned a save at Pitt (3/12) and a win against UMass Lowell (3/15).
- Tied for second on the team in innings pitched in relief (19.2)
- Earned first career save by picking up the final out against Fairfield (2/25).

	2019 SEASON																			
Date Feb 25 Mar 01 Mar 03 Mar 09 Mar 12 Mar 16 Mar 24 Mar 31 Apr 03 Apr 06 Apr 09	Opponent vs Fairfield vs Duke vs Duke vs Duke at UCF at Pittsburgh UMASS LOWELL MINNESOTA-2 at Purdue ST. BONAVENTURE at Indiana-1 YOUNGSTOWN STAT	GS	0.1 1.1 0.2 3.0 2.2 2.1 3.2 0.2 3.0 2.0 1.0	H 0 0 2 1 2 2 3 1 5 5 0	R 0 0 1 1 0 3 3 1 5 2 0	ER 0 0 1 1 0 0 3 1 2 2 0	BB 1 1 0 3 0 3 3 0 1 0 0 0	SO 0 0 2 3 3 4 3 0 2 0 2 0 2	2B 0 0 0 0 1 1 1 0 3	38 0 0 1 0 0 0 0 0	HR 0 0 0 0 0 0 0 0 0 0 0 0 0 0 0 0 0 0 0	WP 0 0 0 1 0 0 0 0 0 0 0 0 0 0 0 0 0 0 0	BK F 0 0 0 0 0 0 0 0 0 0 0 0 0 0 0 0 0 0 0	10000000000000000000000000000000000000	IBB 0 0 0 0 0 0 0 0 0 0 0 0 0 0 0 0 0 0	Score 4-2 0-14 2-9 3-5 7-3 7-6 6-8 1-2 6-18 3-5 16-15	W-L 0-0 0-0 0-0 0-0 1-0 1-1 1-2 1-3 2-3	Sv 1 1 1 1 1 2 2 2 2 2 2 2 2 2 2 2 2 2 2	ERA 0.00 0.00 3.86 3.38 2.25 1.74 3.21 3.68 4.08 4.58 4.35	NP 7 16 12 54 41 73 57 15 54 35
Apr 10 Totals	PITTSBURGH	0	1.2 22.1	22	17	11	14	22	6	1	1	2	0	3	2	2-7 57-94	2-4 2-4	2	4.43	29

								CA	RE	11	₹												
Year	era	w-l	app	gs	cg	sho	SV	ip	h	г	er	bb	SO	2b	3b	hr	bf	bavg	wp	hbp	bk	sfa	sha
2018	5.40	1-2	15	1	0	0/0	0	21.2	25	13	13	14	15	6	2	1	104	.294	2	2	0	2	1
2019	4.43	2-4	12	0	0	0/0	2	22.1	22	17	11	14	22	6	- 1	1	108	.250	2	3	0	- 1	2
TOTAL	4.91	3-6	27	1	0	0/0	2	44.0	47	30	24	28	37	12	3	2	212	.272	4	5	0	3	3

#### HITTERS



			CARE	ER '	VS. N	IEBR	ASK	Α			
G-GS	AVG	AB	R	Н	2B	3B	HR	RBI	BB	K	SB-A
1-0	.000	1	0	0	0	0	0	0	0	0	0-0
			S	EAS	ON I	OTE	S				

vs. Monmouth (2/15-17): Went 3-for-7 with a run each and an RBI in final two games of the series to start a five-game hitting streak. vs. Fairfield (2/24-2/25) Went 4-11 (.364) for the weekend with three runs scored and a three-run home run in the first inning of the series finale. vs. No. 21 Duke (3/1-3): After having hitting streak snapped in the series opener, went 3-for-9 with a run scored in each of the two remaining games. at UCF (3/8-10): Went 7-for-13 with four runs scored in the three-game series ... Had three-hit games in Penn State's wins in the opener and finale ... Scored three runs, including a solo home run, in the finale ... Home run was a part of back-to-back Penn State home runs in the seventh inning, as Gavin Homer hit a grand slam before Bowersox stepped to the plate. at Pitt (3/12): Doubled to lead off the fifth inning and scored the go-ahead run. Minnesota (3/24): Doubled and scored twice as part of a 3-for-5 effort in the first game of a doubleheader ... Had seven-game hitting streak snapped in the second. Bucknell (4/2): Reached base five times on two hits and three walks with one RBI and two runs. Youngstown State (4/9): Went 3-for-4 with a double, scored three runs and driving in two.

SEASON BESTS	
AB: 6 at Pitt, 3/12	AB: 6
R:32x; vs Youngstown St., 4/9 H:33x: last Minnesota. 3/24	R:33x; last Youngstown St., 4/9/19 H:4at Pacific, 3/5/17
RBI:3vs. Fairfield, 2/24	RBI:33x; last vs. Fairfield, 2/24/19
2B:1 5x; last Youngstown St., 4/9	2B:125x; last Youngstown St., 4/9/19
3B:1at Indiana 4/6 HR:12x; last at UCF, 3/10	3B:13x; last at Indiana, 4/6/19 HR:16x; last at UCF, 3/10/19
SB:16x; last Pittsburgh, 4/10	SB:22x; last Ohio State, 4/13/18

2010 SEASON

On base pct. .409 • Slugging pct. .445

								C	٩R	H	R												
Year	avg	gp-gs	ab	r	h	2b	3b	hr	rbi	tb	slg%	bb	hbp	SO	gdp	ob%	sf	sh	sb-att	ро	а	е	fld%
2016	.244	42-34	131	19	32	4	0	0	12	36	.275	10	3	24	3	.310	1	2	4-5	79	1	1	.988
2017	.333	33-33	123	16	41	7	1	3	18	59	.480	14	4	34	0	.418	0	0	9-13	70	0	5	.933
2018	.276	48-48	199	29	55	9	4	- 1	24	75	.377	11	3	50	1	.319	3	3	7-9	113	1	3	.974
2019	.327	29-29	110	21	36	5	1	2	11	49	.445	11	5	21	0	.409	1	1	7-8	66	1	3	.957
TOTAL	.291	152-144	563	85	164	25	6	6	65	219	.389	46	15	129	4	.358	5	6	27-35	328	3	12	.965



			CARE	ER '	VS. N	<b>IEBR</b>	ASK	A			
G-GS	AVG	AB	R	Н	2B	3B	HR	RBI	BB	K	SB-A
			ŀ	las n	ot app	oeare	d				

### SEASON NOTES

vs. No. 21 Duke (3/1, 3): Made collegiate debut with one at-bat in each game off the bench. at UCF (3/10): Reached base and scored for the first time after drawing a walk. at Pitt (3/12): Made first career start ... Reached base safely four times, walking three times, and scoring three times ... First career hit was a double. UMass Lowell (3/16-17): Went 3-for-6 with two walks in final two games of the series, scoring two runs and driving in three ... Drove in two of Penn State's three runs scored and hit a walk-off, RBI-single sweep in the 10th inning. Youngstown State (4/9): Hit a walk-off sacrifice fly to cap a three-run ninth inning ... Went 2-for-5 with three RBIs and two runs scored.

	SEASON	I BEST	rs					C	AREI	ER B	EST	rs		
	2x; last Yo								ast Yo					
	2x; last Y								last Yo					
	Yo								Yo					
		JMass I	Lowe	II, 3/	16				L			vell	, 3/10	5/19
SB:1		JMass I	Lowe	II, 3/	16	SB:	1	l	l	JMass	: Lo	well	, 3/1	6/19
				201	0 61	EAS	ON					_		
Date One	oonent	Dee	AR R	H RBI	2B	3B HR	BR	SB CS	HRP SAC	SE GDP	V	PO		Ava
Mar 01 vs	Duke Duke	1b	1 0	0 0	0	0 0	Ö	0 0	0 0	0 0	Ô	0	0 0	.000
Mar 10 at U	JCF	ph ph	0 1	0 0	Ŏ	0 0	1	0 0	0 0	0 0	Ö	0	0 0	.000
Mar 16 UM	Pittsburgh IASS LOWELL	*dh *dh	3 2	2 0	0	1 0	1	1 0	0 0	0 0	0	Õ	0 0	.250 .429
Mar 23 MIN	IASS LOWELL NNESOTA	*of *of	3 0	1 2	0	0 0	1	0 0	0 0	1 0	1	1	0 0	.400 .385
Mar 24 MIN Mar 24 MIN	NNESOTA-1 NNESOTA-2	*dh *of	5 0	0 0	0	0 0	0	0 0	0 0	0 0	3	0	0 0	.278
	NGHAMTON Purdue	*of ph	3 1	1 0	0	0 0	1	0 0	0 0	0 0	1	0	0 0	.240
Apr 02 BU	CKNELL ndiana	ph *dh	4 1	0 0	0	0 0	1	0 0	0 0	0 1	0	0	0 0	.200
Apr 06 at I	ndiana-1 ndiana-2	ph *dh ph	2 0	0 1	Ŏ	0 0	Ŏ	0 0	0 0	1 1	Ŏ	Ŏ	0 0	.182
Apr 09 YO	UNGSTOWN STAT	*dh	5 2	2 3	0	0 0	ŏ	ŏ ŏ	0 0	1 0	Ó	ŏ	0 0	.205
Apr 10 PIT Totals	TSBURGH	*dh 11gs -	43 11	8 6	1	1 0	9	1 0	0 0	3 2	8	2	0 1	.186 .186

On base pct. .309 • Slugging pct. .256

								C/	٩R	E	R												
Year	avg	gp-gs	ab	r	h	2b	3b	hr	rbi	tb	slg%	bb	hbp	SO	gdp	ob%	sf	sh	sb-att	ро	а	е	fld%
2019 TOTAL		17-11 17-11																					



تتنق	6	-		XVOY	CON	2040		400	UFRE	MAD	POYUE
			CARE	ER V	/S. N	EBR	RASK	Α			
G-GS	AVG	AB	R	Н	2B	3B	HR	RBI	BB	K	SB-A
			H	las no	ot app	peare	ed .				
			S	EASC	1 NC	NOTE	S				
vs. No	. 21 Duk	(3/1):	Made se	ason d	debut.						

H: ... RBI:

2B: 3B:

SB:

On base pct. .000 • Slugging pct. .000

**SEASON BESTS** 

**SEASON BESTS** 

**CAREER BESTS** 

**CAREER BESTS** 

RBI:

2B:

3B:

HR:


SB:

2019 SEASON

.....(Xavier, 5/11/18) .....(Xavier, 5/11/18) ....(2x; last Xavier, 5/11/18)

(Northwestern, 4/29/18)

(at Elon, 2/18/18)



**CAREER VS. NEBRASKA** H 2B 3B HR RBI BB G-GS AVG AB Has not appeared

### **SEASON NOTES**

vs. Monmouth (2/15-17): Went 5-12 (.416) for the weekend and 4-for-8 with three RBis and two runs in the final two games. vs. No. 21 Duke (3/1-3): Went 4-for-8 in final two games of the series, scoring twice and driving in a run in an 8-7 win in the second game and doubling, tripling and driving in a run in the second game .. Started streak of four games with a hit and RBI. at UCF (3/8-10): Went 3-for-5 with a run, RBI and stolen base in series opener ... Drove in a run in the second game. at Pitt (3/12): Walked and scored. UMass Lowell (3/15-17): Went 3-for-8 with a double and run scored in the first two games. Minnesota (3/24, G2): Went 2-for-3 with two runs scored and a walk. at Purdue (3/29, 31): Went 3-for-8 with an RBI. St. Bonaventure (4/3): Went 2-for-5 with two runs scored. Youngstown State (4/9): Hit a bases clearing triple during a 10-run second inning ... Went 2-for-6 with four RBIs and a run scored.

R: H: RBI: 2B: 3B: HR: .	.24x; last S .3	t. Bonav oungsto UMass I oungsto	entu at U( own S own S own S	re, 4/3 CF, 3/8 St., 4/9 III, 3/16 St., 4/9		AB: R: H: RBI: 2B: 3B: HR: SB:	29x; 3 4.2x; I 1 1.2x, v	last St 4: ast Yo 7x; I vs. You	. Bona x; last ungst ast vs ungst	at UC own S . UMV own S .Xavie	re, 4 F, 3, t., 4, /, 3/ t., 4, r, 5/	/3/19 /8/19 /9/19 16/19 /9/19 10/18	
Date Feb 15 Feb 16 Feb 16 Feb 17 Feb 24 Feb 25 Mar 01 Mar 03 Mar 03 Mar 09 Mar 12 Mar 16 Mar 16 Mar 16 Mar 17 Mar 23 Mar 24 Mar 25 Mar 01 Mar 15 Mar 16 Mar 17 Mar 24 Mar 24 Mar 25 Mar 34 Mar 24 Mar 25 Mar 34 Mar 34 Mar 24 Mar 25 Mar 31 Apr 05 Apr 06 Apr 07 Apr 10 Totals	Opponent vs Monmouth vs Monmouth vs Monmouth vs Monmouth vs Monmouth vs Monmouth vs Fairfield-1 vs Fairfield-1 vs Fairfield-1 vs Fairfield-1 vs Duke v	'dh	R R Q Q Q Q Q Q Q Q Q Q Q Q Q Q Q Q Q Q	PH REID 122 1 1 1 1 1 1 1 1 1 1 1 1 1 1 1 1 1	SEA 38 8 8 9 9 9 9 9 9 9 9 9 9 9 9 9 9 9 9	HR BBB O 0 0 0 0 0 0 0 0 0 0 0 0 0 0 0 0 0	SB CS O O O O O O O O O O O O O O O O O O	HBP SAC 0 0 0 0 0 0 0 0 0 0 0 0 0 0 0 0 0 0 0	SF GDP 0 0 0 0 0 0 0 0 0 0 0 0 0 0 0 0 0 0 0	K PO 0 1 1 0 0 1 1 0 0 1 0 1 2 2 6 8 1 1 1 8 1 2 7 6 6 7 7 1 7 7 0 0 6 7 0 0 6 6 0 0 9 6 2 9 9 1 1 10 0 0 6 6 0 0 9 6 2 2 2 8 6 6 3 1 168	A 0 0 0 0 0 0 0 0 0 0 0 0 0 0 0 0 0 0 0	E Avg 0 .250 0 .375 0 .417 2 .353 1 .286 0 .280 0 .250 0 .301 0 .341 0 .300 0 .281 0 .277 0 .281 0 .272 0 .282 0 .273 0 .282 0 .283 0 .	

On base pct. .317 • Slugging pct. .319

								C	ΑR	13	ER												
Year	avg	gp-gs	ab	г	h	2b	3b	hr	rbi	tb	slg%	bb	hbp	SO	gdp	ob%	sf	sh	sb-att	ро	а	е	fld%
2018 2019		35-30 29-29		16 13		6	0	1			.363	16 7		35 31	2				1-1 3-4		5 12	4	.942
TOTAL	.274	64-59	226	29	62	8	2	1	37	77	.341	23	4	66	3	.349	2	2	4-5	228	17	7	.972

#### HITTERS



CAREER VS. NEBRASKA
AVG AB R H 2B 3B HR RBI BB

G-GS

t н 2в 3в нк кві вв к 5в-А Has not appeared.

**SEASON NOTES** 

vs. No. 21 Duke (3/3): Drew first start of the season and went a career-high 3-for-4. at UCF (3/8-10): Doubled, walked and scored in the series opener ... Singled, drew a bases-loaded walk in a full count and scored as part of a seven-run seventh inning in the series finale. Minnesota (3/24): Went 3-for-7 in a doubleheader ... hit a two-run double in the finale. Bucknell (4/2): Went 3-for-4 with an RBI and run scored.

SEASON BESTS	CAREER BESTS
AB:5	AB:5
R:at Indiana, 4/6	R: at Indiana, 4/6/19
H:32x; last St. Bonaventure, 4/3	H:3.2x; last St. Bonaventure, 4/3/19
RBI:2 Minnesota, 3/24	RBI:2 Minnesota, 3/24/19
2B:12x; last Minnesota, 3/24	2B:12x; last Minnesota, 3/24/19
3B:	3B:
HR:	HR:
SB:1 Duke, 3/3	SB:1 Duke, 3/3/19

ı																						
						20	)19	S	EΑ	SC	N											
	Date Mar 01	Opponent vs Duke	Pos ph/of	AB <b>1</b>	R	Н	RBI 0	2B <b>0</b>	3B 0	HR 0	BB 0	SB 0	CS 0	HBP 0	SAC	SF 0	GDP 0	K O	PO <b>0</b>	A	E	.000
	Mar 03	vs Duke	*of	4	Ō	3	Ō	Ō	Ō	Ō	Ō	1	Ō	Ō	Ō	Ō	Ō	1	2	Ō	Ō	.600
	Mar 08	at UCF	*dh	3	1	- 1	0	- 1	0	0	1	0	0	0	0	0	0	1	0	0	0	.500
	Mar 09	at UCF	*of	4	0	0	0	0	0	0	0	0	0	0	0	0	0	3	1	0	0	.333
	Mar 10	at UCF	*dh	3	1	1	1	0	0	0	1	0	0	0	0	0	0	0	0	0	0	.333
	Mar 15	UMASS LOWELL	*of	3	Ŏ	Ų	Ŏ	Ü	Ŭ.	0	Ŭ.	0	Ŏ	0	Ŏ	Ŭ.	Ŏ	Ŏ	Ŏ	0	Ŏ	.278
	Mar 16 Mar 24	ÚMASS LÓWELL MINNESOTA-1	ph/of *of	1	Ü	1	Ü	Ü	Ü	Ü	Ü	Ü	0	Ü	Ü	Ü	U	1	1	Ü	Ü	.316
	Mar 24	MINNESOTA-1	*of	3	ň	4	2	1	ň	ň	1	ň		ň	0	ň	Ŭ	- 1		0	0	.346
	Mar 26	BINGHAMTON	*of	4	ň	- 1	ñ	'n	ň	ň	ń	ň	ň	ň	ň	ň	ň	ń	ň	ň	ň	.333
	Mar 29	at Purdue	*of	3	ŏ	ó	ŏ	ŏ	ŏ	ŏ	ŏ	ŏ	ŏ	ŏ	ŏ	ŏ	ŏ	ŏ	1	ŏ	ŏ	.303
	Mar 31	at Purdue	*of	4	Ō	2	Ō	Ō	Ō	Ō	Ō	Ō	- 1	Ō	Ō	Ō	- 1	1	3	Ō	Ō	.324
	Apr 02	BUCKNELL	*of	4	1	3	1	0	0	0	0	1	- 1	- 1	0	0	0	1	2	0	1	.366
	Apr 03	ST. BONAVENTURE	*of	4	1	- 1	0	0	0	0	0	0	0	0	0	0	0	1	2	0	0	.356
	Apr 05	at Indiana	*of	3	2	- 1	0	0	0	0	- 1	0	0	0	0	0	0	1	2	0	0	.354
	Apr 06 Apr 06	at Indiana-1	*of	3	1	1	Ŏ	Ü	Ŭ.	0	1	0	1	0	Ŏ	Ŭ.	Ŏ	Ŏ	3	0	Ŏ	.353
	Apr 06 Apr 09	at Indiana-2 YOUNGSTOWN STAT	*of *of	4	0	1	Ü	0	Ü	0	Ü	Ü	Ü	Ü	Ü	Ü	Ü	3	4	Ö	1	.327
	Apr 10	PITTSBURGH	*of	4	'n	'n	ň	ň	ň	ň	ň	ň	ň	0	ň	ň	ň	3	1	ň	'n	.297
	Totals	THIODONOIL	17gs	64	8	19	4	2	ŏ	ŏ	5	2	4	1	ŏ	ŏ	1	19	24	ŏ	2	.297

On base pct. .357 • Slugging pct. .328

								C	AR	13	ER												
Year	avg	gp-gs	ab	г	h	2b	3b	hr	rbi	tb	slg%	bb	hbp	SO	gdp	ob%	sf	sh	sb-att	ро	а	е	fld%
2018	.100	7-3	10	1	1	0	0	0	0	1	.100	0	0	4	0	.100	0	0	0-0	7	0	0	1.000
2019	.297	19-17	64	8	19	2	0	0	4	21	.328	5	- 1	19	- 1	.357	0	0	2-6	24	0	2	.923
TOTAL	.270	26-20	74	9	20	2	0	0	4	22	.297	5	1	23	1	.325	0	0	2-6	31	0	2	.939



			CARE	ER '	VS. N	IEBR	<b>ASK</b>	Α				
G-GS	AVG	AB	R	Н	2B	3B	HR	RBI	BB	K	SB-A	
			H	las n	ot ani	peare	d					

#### **SEASON NOTES**

vs. Monmouth (2/15-17): Went 4-8 (.500) with three walks, a double and an RBI in Penn State debut and series sweep. vs. Fairfield (2/24): Hit a walk-off home run in the series opener in the bottom of the 11th, finishing the game 2-for-4. vs. No. 21 Duke (3/3): First hit since the walk-off homer was a lead-off home run. at UCF (3/8-10): Went 4-for-13 for the weekend with hits in all three games ... Doubled, drove in a run, scored and was hit by a pitch twice in series opener ... Went 2-for-4 with two doubles, two runs, a walk and stolen base in second game ... Hit a grand slam in the seventh inning to put the game out of reach. at Pitt (3/12): Hit an RBI-double. UMass Lowell (3/15): Reached base three times and scored once. Minnesota (3/23-24): Drove in a run each in the series opener and finale ... Walked and scored twice in the second game. at Purdue (3/29, 31): Went 5-for-8 over the weekend series ... Doubled in both games. St. Bonaventure (4/3): Drove in two on a ground-rule double. at Indiana (4/6): Hit a solo home run.

	SEASON BESTS
AB: 6.	2x; last at Pitt, 3/12
R:2.	4x; last Youngstown St., 4/9
H:3.	at Purdue, 3/31
RBI:4.	at UCF, 3/10
2B:2.	at UCF, 3/9
3B:1.	at Purdue, 3/29
HR:1.	4x: last at Indiana. 4/6
SR· 1	5x: last Rucknell 4/3

	CAREER I	BESTS
AB:	62x; la	ast at Pitt, 3/12/19
R:	24x; last vs Youn	gstown St., 4/9/19
H:	3	at Purdue, 3/31/19
RBI:	4	at UCF, 3/10/19
2B:	2	at UCF, 3/9/19
3B:	1	at Purdue, 3/29
HR:	14x; lā	ast at Indiana, 4/6
SB:	15x; la	ast Bucknell, 4/3

1	16   vs Monmouth   12b   2   0   1   1   0   0   2   0   0   0   0   0   0   1   0   0   500																				
Date Feb 15 Feb 16 Feb 17 Feb 24 Feb 25 Mar 01 Mar 02 Mar 03 Mar 08 Mar 09 Mar 11 Mar 12 Mar 15 Mar 16 Mar 17 Mar 23 Mar 24 Mar 31 Apr 05 Apr 06 Apr 06 Apr 09	vs Monmouth vs Monmouth vs Monmouth vs Fairfield-1 vs Fairfield vs Duke	*2b *2b *2b *2b *2b *2b *2b			H 1 1 2 2	RBI	2B	3B	HR	BB 1 2 0 1	SB	CS 0 0 1 1 0 0 0 0 0 0 0 0 0 0 0 0 0 0 0		0	0				A2001330404000244412332440000000000000000	0	.500 .500 .500 .462 .402 .273 .269 .276 .267 .277 .269 .246 .244 .243 .263 .259 .259
Apr 05	at Indiana	*of	4	Ŏ	1	1	1	Ŏ	Ŏ	Ŏ	Ŏ	Ŏ	0	Ŏ	Ŏ	ŏ	1	2	Ŏ		.259
Apr 06 Apr 09 Apr 10 Totals	at Indiana-1 at Indiana-2 YOUNGSTOWN STAT PITTSBURGH	*of *of *of 28gs	3 3 3 98	1 2 0	1 1 0 25	1 0 0	0 0 0	0 0 0	0 0 4	0 2 0 13	0 0 0	0 0 0	0 1 0	0 0 0	0 0 0 2	0 0 0	1 1 2 27	1 0 2 44	0 0 0 0	0 0 1 10	.261 .261 .263 .255

On base pct. .370 • Slugging pct. .490

								C	٩R	Ħ	ER												
ear	avg	gp-gs	ab	r	h	2b	3b	hr	rbi	tb	slg%	bb	hbp	SO	gdp	ob%	sf	sh	sb-att	ро	а	е	fld%
019 OTAL		28-28 28-28																	5-7 5-7				



			CARE	ER \	∕S. N	EBR	ASK	A				
G-GS	AVG	AB	R	Н	2B	3B	HR	RBI	BB	K	SB-A	
3-3	.174	23	3	1	0	0	0	0	0	1	1-1	

#### **SEASON NOTES**

vs. Monmouth (2/15-17): Went 2-for-4 with a double and two RBIs in second game of the series and singled and drove in a run in the finale. vs. Fairfield (2/24): Went 2-for-4 with three RBIs in the second game of a doubleheader. vs. No. 21 Duke (3/3): First hit since the walk-off homer was a lead-off home run. at UCF (3/8-10): Drove in a run each in the final two games of the series ... Doubled in the second game ... Was hit by a pitch in a full count with the bases loaded in the finale, contributing to a seven-run seventh inning. **UMass Lowell (3/16):** Hit an RBI-single, stole second and scored. **Minnesota (3/24, G1):** Hit an RBI-single. **Binghamton (3/26):** Went 2-for-4 with two runs scored. at Indiana (4/5): Went 2-for-3 with a solo home run and walk. Youngstown State (4/9): Reached base three times and scored all three times, including in the ninth inning, in a 16-15 walk-off win.

SEASON BESTS	CAREER BESTS
AB:5 at UCF, 3/8	AB: 6 5x; last at Michigan, 4/21/18
R:3	R:3.3x; last Youngstown St., 4/9/19
H:2 3x, last at Indiana, 4/5	H: 4
RBI:3vs. Fairfield, 2/24	RBI:32x; last vs. Fairfield, 2/24/19
2B:12x; last at UCF, 3/9	2B:2vs. Lafayette, 4/25/18
3B:	3B:1
HR:1	HR:14x; last at Indiana 5/12/17
SB:13x; last UMass Lowell 3/16	SB:1.20x; last UMass Lowell, 3/16/19

Date   Copponent		5 vs.Monmouth *ss 3 0 0 0 0 0 0 0 0 0 0 0 1 0 3 1 000																				
Feb 16 vs Mommouth				AB	R			2B						HBP :				K		A	Ė	Avg
Feb 24 vs Fairfield-2				3	Ō	0	Ō	0	0	0	0		0	0	0	0	0	1	0	3	1	.000
Feb 24 vs Fairfield-2	Feb 16			4	Ō	2	2	1	0	0	0	0	0	0	0	0	0	1	- 1	2		.286
Feb 24 vs Fairfield	Feb 17			4	Ō	- 1	1	0	0	0	0	0	0	0	0	0	0	2	- 1	0		.273
Mar Q2   vs Duke	Feb 24			3	- 1	0	0	0	0	0	- 1	0	0	0	- 1	0	0	1	- 1	2	Ō	.214
Mar Q2   vs Duke	Feb 24	vs Fairfield-2	"SS	4	1	2	3	Ŏ	Ŏ	Ŏ	Ŏ	1	Ō	Ŏ	Ŏ	Ŏ	Ŏ	2	1	- 1	1	.278
Mar Q2   vs Duke	Feb 25	vs Fairfield		3	Ũ	1	Ü	Ũ	Ũ	Ũ	ŭ	Ŏ	1	Ü	ŭ	Ŏ	Ũ	1	2	- 1	Ŭ	.286
Mar 03   vs Duke	Mar 01			2	Ũ	Ũ	0	Ü	Ũ	Ũ	Ų	Ũ	Ü	Ü	Ü	Ũ	Ü	Ũ	2	- 1	Ũ	.261
Mar 8   at UCF				3	Ü	Ũ	Ü	Ü	Ü	Ü	1	Ų	Ü	Ü	Ü	Ŏ	Ų	Ų	3	1	Ü	.231
Mar 90   at UCF   "ss   4   0   1   1   1   0   0   0   0   0   0	Mar 03	vs Duke		- 2	Ũ	Ũ	0	Ü	Ũ	Ũ	1	1	Ü	Ü	Ü	Ũ	1	1	3	Ü	Ũ	.214
Mar1 0 at UCF	Mar 08	at UCF		5	Ü	Ų	Ų	Ų	Ü	Ü	Ü	Ŏ	Ü	Ü	Ü	Ŏ	Ü	3	4	2	Ų	.182
Mar 12	Mar 09			4	0	_1_	- 1	1	Ŏ	Ü	Ŏ	Ŏ	Ŏ	Ų	Ü	Ŭ.	Ü	2	1	Ü	1	.189
Mar15		at UCF		4	- ]	1	1	Ŏ	Ŭ	Ü	ŭ	Ŏ	ŭ	1	Ŭ	Ň	Ŭ	Ų	2	2	Ŭ	.195
Mar 16	Mar 12	at Pittsburgn		2	1	Ŭ	ŭ	Ň	Ŭ	Ŏ	3	Ň	Ų	Ų	Ŭ	Ŭ	Ŭ	- ]	3	2		.186
Mar 17		UMASS LOWELL		- 2	Ų	Ų	Ų	Ŏ	Ŭ	Ü	ŭ	Ų	1	1	Ŭ	Ň	Ŭ	- ]	1	- 2		.1/8
Mar 23   MINNESOTA   "ss   3 0 0 0 0 0 0 0 0 0 0 0 0 0 0 0 0 3 0 1 0 1	Mar 16	UMASS LOWELL		4	1	1	1	Ň	Ŭ	Ŏ	Ų	1	Ŭ	Ŭ	Ŭ	Ŭ	Ŭ	1	3	1		.184
Mar 24         MINNESOTA-1         "ss         3         0         1         0	Mar 17	UMASS LOWELL		3	Ų	Ň	Ü	Ŏ	Ŭ	Ü	1	Ŏ	ŭ	Ŭ	Ŭ	Ň	Ŭ	2	2	3		.1/3
Mar 24         MINNESOTA-2         *ss         3         0	Mar 23			3	Ų	Ų	Ų	Ü	Ų	Ü	Ų	Ų	Ų	Ü	Ü	Ų	Ü	3	Ü	- 1	Ų	.164
Mar 26         BINGHANTON         "ss         4         2         2         0	Mar 24	MINNESUTA-1		3	Ų		,	Ü	Ų	Ü		Ų	V	Ų	Ü	Ų	Ų	Ų	Ų	- 1	U	.1/2
Mar 29         al Purdue         "ss         3         0	Mar 24	MINNESUTA-2		ş	Ų	Ų	V	Ų	Ų	Ų	V	Ų	V	V	U	Ų	U		1	1		.104
Mar 31         at Purdue         *ss         4         0	Mar 20			4	4	4	V	Ü	Ų	Ü	V	Ų	V	Ų	Ü	Ų	Ų	Ų	2	ာ		.100
Apr 02         BUCKNELL         "ss         2         2         1         0         0         0         1         0				ş	Ų	Ų	V	Ų	Ų	Ų	V	Ų	V	V	U	Ų	U	1	2	2		.1/0
Apr 05 at Indiana "ss 3 1 2 1 0 0 1 1 0 0 0 0 0 0 1 2 0 1.95 Apr 05 at Indiana "ss 3 1 1 0 0 0 0 1 0 0 0 0 0 1 2 0 2.00 Apr 06 at Indiana-1 "ss 2 0 0 0 0 0 0 1 0 0 0 0 0 2 1 1 0 1.95 Apr 05 at Indiana-2 "ss 2 0 0 0 0 0 0 1 0 0 0 0 0 0 2 1 1 0 1.95 Apr 05 at Indiana-2 3 3 3 1 0 0 0 0 1 0 0 0 0 0 0 1 1 3 2 2.00	Mar 31			4	Ų	Ų	V	Ü	Ų	Ü	Ų	Ų	V	Ų	Ų	Ų	Ų	2	4	2	ų.	.107
Apr 06         at Indiana-1         *ss         3         1         1         0         0         0         1         0	Apr 02	at Indiana		2	4	2	1	U	U	1	- 1	V	U	U	1	V	U	1	0	2	1	.1/0
Apr 06 at Indiana-2 *ss 2 0 0 0 0 0 0 1 0 0 0 0 0 2 1 1 0 .195 Apr 09 YOUNGSTOWN STAT *ss 3 3 1 0 0 0 0 1 0 0 1 0 0 0 1 1 3 2 .200	Apr 05	at Indiana		3	- 1	4	1	0	V	1	- 1	V	U	V	Ü	V	1		2	Ų		.195
Apr 09 YOUNGSTOWN STAT *ss 3 3 1 0 0 0 0 1 0 0 1 0 0 0 1 1 3 2 .200	Apr 06			3			V	0	0	V	- 1	0	, o	, v	0	0		2	4	- 4	0	105
Totals 27gs 85 14 17 11 2 0 1 13 3 2 3 2 0 2 30 43 42 8 200	Apr 00	VOLINICOTOWN CTAT		2	2	1	0	0	0	0	- 1	V	0	1	0	V	U	4	- 1	2	0	.195
	Totals	TOUNGSTOWN STAT		85	14	17	11	2	0	1	13	3	2	3	2	ő	2	30	43	42	8	.200

On base pct. .327 . Slugging pct. .259

	CAREER																						
								C	ΑR	<u> 151</u>	ER												
Year	avq	qp-qs	ab	г	h	2b	3b	hr	rbi	tb	slg%	bb	hbp	SO	qdp	ob%	sf	sh	sb-att	po	а	е	fld%
2016	.213	53-52	202	24	43	4	2	0	11	51	.252	11	2	39	0	.257	3	8	6-8	74	144	18	.924
2017	.255	49-49	196	29	50	9	3	4	19	77	.393	15	2	34	4	.315	0	1	7-11	91	127	10	.956
2018	.189	42-37	122	17	23	6	1	0	8	31	.254	21	- 1	26	0	.308	2	2	4-6	66	80	5	.967
2019	.200	27-27	85	14	17	2	0	1	11	22	.259	13	3	30	2	.327	0	2	3-5	43	42	8	.914
TOTAL	.220	171-165	605	84	133	21	6	5	49	181	.299	60	8	129	6	.296	5	13	20-30	274	393	41	.942



			CARE	ER '	VS. N	IEBR	ASK	Α				
G-GS	AVG	AB	R	Н	2B	3B	HR	RBI	BB	K	SB-A	
3-3	.000	9	0	0	0	0	0	0	0	1	0-0	

**SEASON NOTES** vs. Monmouth (2/15-17): Went 3-for-8 with a double, RBI and two runs scored in final two games of the weekend. vs. Fairfield (2/24-25): Opened series going 2-for-5 for second-straight two-hit game ... Scored run in each of the two remaining games. vs. No. 21 Duke (3/2): Doubled, walked and scored in 8-7 win. UMass Lowell (3/16): Came in as a pinch hitter and drove in one run off an infield single. Binghamton (3/26): Drove in two runs and went 3-for-4 with a double.

SEASON BESTS	CAREER BESTS										
AB:52x; last vs. Fairfield, 2/24	AB: 6 at Michigan, 4/21/18										
R:	R:3x; last vs. NJIT, 3/18/18										
H:3 Binghamton, 3/26	H:3										
RBI:2 Binghamton, 3/26	RBI:3at Elon, 2/17/18										
2B:14x; last Binghamton, 3/26	2B:113x; last Binghamton, 3/26/19										
3B:	3B:1 Mount St. Mary's, 4/18/18										
HR:	HR:14x; last at Rutgers; 3/25/18										
SB:1 Duke, 3/3	SB:10x, last vs. #21 Duke, 3/3/19										
0010.0											

					20	J19	S	EΑ	S	אכ											
Date	Opponent	Pos	AB	R	Н	RBI	2B	3B	HR	BB	SB	CS	HBP	SAC	SF	GDP	K	PO	Α	Е	Avg
Feb 15	vs Monmouth	*3b	4	0	0	0	0	0	0	0	0	0	0	0	0	0	2	- 1	2	0	.000
Feb 16	vs Monmouth	*3b	3	- 1	1	0	0	0	0	1	- 1	0	0	1	0	0	2	1	0	0	.143
Feb 17	vs Monmouth	*3b	5	- 1	2	1	- 1	0	0	0	0	0	0	0	0	0	1	0	2	- 1	.250
Feb 24	vs Fairfield-1	*3b	5	0	2	0	0	0	0	0	0	0	0	0	0	0	1	1	3	- 1	.294
Feb 24	vs Fairfield-2	*3b	2	- 1	0	0	0	0	0	2	- 1	0	0	0	0	0	0	0	0	0	.263
Feb 25	vs Fairfield	*3b *3b	4	- 1	1	0	0	0	0	0	- 1	0	0	0	0	0	1	1	1	0	.261
Mar 01	vs Duke	*3b	3	0	0	0	0	0	0	0	0	0	0	0	0	0	0	0	0	- 1	.231
Mar 02	vs Duke	*3b	3	1	1	0	1	0	0	- 1	0	0	0	0	0	0	0	0	1	0	.241
Mar 03	vs Duke	*3b	2	0	Ō	0	0	0	0	1	1	Ō	- 1	0	0	0	2	0	3	0	.226
Mar 08	at UCF	*3b *3b	3	1	Ò	Ŏ	Ō	Ŏ	Ŏ	2	Ŏ	Ŏ	Ŏ	Ŏ	Ŏ	Õ	1	2	Õ	Ŏ	.206
Mar 09	at UCF	*3b	3	Ü	1	Ü	1	Ü	Ũ	1	Ü	Ü	Ü	Ũ	Ũ	Ü	2	1	2	Ü	.216
Mar 10	at UCF	*3b	4	Ü	Ü	Ü	Ü	Ü	Ü	2	Ü	Ü	Ü	Ũ	Ü	Ü	Ũ	Ŭ	2	0	.195
Mar 15	UMASS LOWELL	*dh	3	Ü	Ų	Ų	Ü	Ü	Ũ	Ü	Ü	Ü	Ü	Ũ	Ũ	Ü	Ũ	Ũ	Ü	0	.182
Mar 16	UMASS LOWELL	ph	1	Ü	1	1	Ü	Ü	Ü	Ü	Ü	Ü	Ü	Ũ	Ü	Ü	Ų	Ŭ	0	0	.200
Mar 23	MINNESOTA	ph *3b	1	Ų	Ü	Ü	Ũ	Ü	Ũ	Ų	Ü	Ü	Ü	Ũ	Ũ	Ų	1	Ũ	Ü	0	.196
Mar 24	MINNESOTA-2	*3b	3	1	Ü	Ü	Ų	Ü	Ü	1	Ü	Ų	Ü	Ũ	Ü	1	Ų	Ų	2	0	.184
Mar 26	BINGHAMTON	*3b	4	Ü	3	2	1	Ü	Ũ	Ü	Ü	1	Ų	Ũ	Ũ	Ü	1	- 1	Ü	0	.226
Mar 29	at Purdue	*3b	3	Ü	Ü	0	Ü	Ü	Ü	Ü	Ü	Ü	1	Ũ	Ü	Ü	3	1	2	0	.214
Mar 31	at Purdue	*3b	4	Ü	Ü	Ü	Ũ	Ü	Ũ	Ü	Ü	Ü	Ü	Ũ	Ũ	Ü	3	3	3	0	.200
Apr 06	at Indiana-1	ph *2b	1	Ü	Ŏ	Ŏ	0	Ŏ	Ö	Ŏ	Ü	Ŏ	Ŏ	Ŏ	Ŏ	Ŏ	1	Q	Ü	Ü	.197
<u>Apr 10</u>	PITTSBURGH	-20	- 4	Ų	40	<u> </u>	Ų	- Ņ	Ň	- 0	Ų.	<u> </u>	– Ņ	<u> </u>	- Ņ	<u> </u>	- 22	40	2	Ň	.185
Totals		18gs	65	- /	12	4	4	0	0	11	4	1	2	- 1	0	- 1	23	13	25	3	.185

On base pct. .321 . Slugging pct. .246

								C	ΑF	₹EI	ER												
/ear	avg.	gp-gs	ab	1	h	2b	3b	hr	rbi	tb	slg%	bb	hbp	SO	gdp	ob%	sf	sh	sb-att	ро	а	е	fld%
2016	.260	28-23	77	5	20	2	0	0	8	22	.286	6	4	17	0	.345	0	2	1-1	44	51	1	.990
2017	.129	10-8	31	3	4	2	0	0	2	6	.194	4	1	10	1	.250	0	0	1-1	0	0	0	.000
2018	.234	47-47	171	22	40	5	1	4	22	59	.345	27	3	39	7	.343	3	0	5-6	37	44	9	.900
2019	.185	21-18	65	7	12	4	0	0	4	16	.246	11	2	23	1	.321	0	1	4-5	13	25	3	.927
TOTAL	.221	106-96	344	37	76	13	1	4	36	103	.299	48	10	89	9	.331	3	3	11-13	94	120	13	.943



			CARE	ER '	VS. N	<b>IEBR</b>	ASK	A			
G-GS	AVG	AB	R	Н	2B	3B	HR	RBI	BB	K	SB-A
			H	las n	ot apı	beare	d				

#### **SEASON NOTES**

vs. Monmouth (2/15-17): Walked five times and tallied one hit in the final two games, leading to three runs scored. vs. No. 21 Duke (3/2): Hit three home runs and went 4-for-4 with six RBIs ... Became third to tie team record for home runs in a game. at UCF (3/8-10): Went 2-for-5 with two RBIs in win in series opener and went 4-for-6 with a run scored in the finale. at Pitt (3/12): Doubled, walked and drove in the go-ahead run in the fifth inning off a fielder's choice ... Finished the day 2-for-4 with a walk and stolen base. UMass Lowell (3/15-17): Drove in two runs in the series opener ... Hit a triple in the bottom in the ninth and scored the game-winning run ... Reached base twice and scored in a 3-2 win the series finale. Minnesota (3/23-24): Reached base five times over the weekend, doubling twice and scoring twice. Bucknell (4/2): Drove in three runs on a double and scored. Pittsburgh (4/10): Hit an inside the park home run.

SEA	SON BESTS		CAREER BESTS
	at UCF, 3/10		at UCF, 3/10/19
	vs. #21 Duke, 3/2 2x; last at UCF, 3/10		2x: last at UCF. 3/10/19
	vs. #21 Duke, 3/2		vs. #21 Duke, 3/2/19
2B:1	3x, last Minnesota, 3/24	2B:2	Michigan State, 5/4/18
	last UMass Lowell, 3/16		3x; last vs UML, 3/16/19
	vs. #21 Duke, 3/2 5x, last at Indiana, 4/6		vs. #21 Duke, 3/2/19 5x, last at Indiana, 4/6/19

					2	019	S	ΕÆ	S	٥N											
Date	Opponent	Pos	AB	R	Н	RBI	2B	3B	HR	BB	SB	CS		SAC		GDP	K	PO	Α	Ε	Avg
Feb 15	vs Monmouth	*of	4	0	0	0	0	0	0	0	0	0	0	0	0	0	- 1	2	0	0	.000
Feb 16 Feb 17	vs Monmouth	*of	3	1	Ò	Õ	Ŏ	Ŏ	Ŏ	2	Ó	1	Õ	Ŏ	Ŏ	Ŏ	1	2	Q.	Õ	.000
Feb 1/	vs Monmouth	*of	- 2	2	- 1	Ų	Ų	Ü	Ũ	3	1	Ũ	0	Ü	Ũ	Ü	Ų	4	0	Ō	.111
Feb 24	vs Fairfield-1	*of	4	0	- 1	1	1	Ų	Ü	1	Ü	Ü	0	0	Ü	Ü	1	4	Ų.	0	.154
Feb 24	vs Fairfield-2	*of/2b	4	Ü	1	0	Ũ	1	Ũ	Ü	Ų	Ũ	Ų	Ü	Ũ	Ü	- 2	Ų	1	Ü	.176
Feb 25	vs Fairfield	*of	3	2	Ü	Ü	Ũ	Ü	Ü	Ų	1	Ü	1	0	Ü	Ü	- 1	4	0	0	.150
Mar 01	vs Duke	*of	- 2	Ü	Ų	Ü	Ũ	0	Ũ	1	Ų	Ũ	0	Ü	Ũ	Ü	1	1	0	0	.136
Mar 02	vs Duke	*of	4	3	4	6	Ň	0	3	Ų	1	Ŭ	0	Ü	Ň	Ŏ	Ŭ	3	Ů.	0	.269
Mar 03	vs Duke	*of	3	Ŭ	Ŭ	Ŭ	Ň	Ŭ	Ŭ	1	Ŭ	Ŭ	Ŭ	Ŭ	Ŭ	Ų	- 2	Ŭ	Ŭ	Ŭ	.241
Mar 08	at UCF at UCF	*of	þ	Ų	2	2	Ų	Ų	Ŭ	Ņ	Ų	Ų	0	Ų	Ŭ	Ų	1	ð	Ų	0	.265
Mar 09 Mar 10	at UCF	*of/of	4	1	Ų.	0	Ü	U	0	U	U	U	0	U	U	U	1	Ų.	- 1	0	.295
Mar 10	at Pittsburgh	*of/of	9		4	1	1	U	0	1	1	U	U	0	U	V	4	4	U	V	.312
Mar 15	UMASS LOWELL	*of	4	Ŭ	- 4		,	0	0	,		0	ŏ	0	1	V	,	- 1	Ň	0	.314
Mar 16	UMASS LOWELL UMASS LOWELL	*of	2	1	- 1	6	0	1	0	, v	0	0	V	0		V	2	2	V	0	.304
Mar 17	UMASS LOWELL	*of	4	- 1	- 1	0	Ŭ		0	1	ň	Ŭ	ŏ	0	Ŭ	Ŭ	2	4	1	0	.300
Mar 23	MINNESOTA	*of	7	'n	- 1	ň	1	ň	ň	'n	0	0	ň	0	ň	ň	1	3	6	ň	.297
Mar 24	MINNESOTA-1	*of	3	1	- 1	2	- 1	ň	ň	1	ň	ň	ŏ	ň	ň	ň	- 1	6	ň	Ö	.299
Mar 24	MINNESOTA-2	*2b	2	- 1	'n	ń	ń	ň	ň	2	ň	ň	ň	ň	ň	ň	- 1	2	3	ŏ	290
Mar 26	BINGHAMTON	*2b	3	Ó	1	2	ň	ŏ	ň	1	ň	ň	ŏ	ň	ň	ň	- 1	2	ă	ŏ	.290
Mar 29	at Purdue	*2b	3	ŏ	Ó	ō	Õ	Õ	Õ	- 1	Õ	Õ	ŏ	Õ	Õ	ŏ	ż	- 1	Ó	Õ	.280
Mar 31	at Purdue	*2b	4	Ō	1	Ō	Ō	Ō	Õ	1	Ō	Õ	Ō	0	Ō	1	- 1	Ó	4	Õ	.278
Apr 02	BUCKNELL	*2b	4	1	1	3	1	Õ	Õ	1	Õ	Õ	Õ	Õ	Ō	Ó	- 1	3	3	- 1	.277
Apr 03	ST. BONAVENTURE	*2b	5	0	1	0	0	0	0	0	0	0	0	0	0	0	1	2	0	0	.273
Apr 05	at Indiana	*2b	4	0	0	0	0	0	0	1	0	0	0	0	0	0	2	0	2	0	.261
Apr 06	at Indiana-1	*2b	4	0	1	0	0	0	0	0	0	0	0	0	0	0	2	2	3	0	.260
Apr 06	at Indiana-2	*2b	4	0	- 1	0	0	0	0	0	- 1	0	0	0	0	1	0	2	1	0	.260
Apr 09	YOUNGSTOWN STAT	*2b	4	- 1	0	0	0	0	0	2	- 1	0	0	0	0	0	2	2	- 1	0	.250
Apr 10	PITTSBURGH	*ss	4	1	1	_1	0	0	_1_	0	0	0	0	0	0	0	_2	0	_2	0	.250
Totals		29gs	108	16	27	20	5	2	4	20	6	1	1	0	1	2	36	60	26	1	.250

On base pct. .369 • Slugging pct. .444

								C	٩R	E	ER												
ear	avg	gp-gs	ab	r	h	2b	3b	hr	rbi	tb	slg%	bb	hbp	SO	gdp	ob%	sf	sh	sb-att	po	а	е	fld%
018																			0-0				
019		29-29									.444												.989
OTAL	.242	50-41	157	22	38	10	3	4	25	66	.420	23	2	47	3	.344	1	0	6-7	88	43	4	.970



			CARE	ER '	VS. N	IEBR	ASK	A				
G-GS	AVG	AB	R	Н	2B	3B	HR	RBI	BB	K	SB-A	
3-3	.231	13	3	3	1	0	0	1	0	3	1-1	

### **SEASON NOTES**

vs. Fairfield (2/24): Drove in a run on a sacrifice fly. at UCF (3/10): Hit a pinch-hit home run and walked and scored. at Pitt (3/12): Drove in a run on a sacrifice fly. UMass Lowell (3/16): Drove in a run on a triple in the sixth inning and hit into an error in the bottom of the ninth to allow the game-winning run to score. Minnesota (3/24, G2): Drove in a run in the ninth.

	SEA:	SON BES	STS							C	AR	Ħ:	RI	3ES	TS			
AB:	5	UMas	s Lov	vell:	3/16		AB:		5		11x;	last	t UM	ass l	_OW	ell, i	3/16	5/19
R:	2		at U	CF, 3	3/10		R:		3				2x;	last :	at G	CU,	3/9	3/18
H:	.1	3x last Pitt	tsbur	gh, 4	4/10		H:		3		2x; l	ast	Nor	thwe	este	rn, 4	4/22	2/17
RBI:	.15	x; last Mir	neso	ta, 3	3/24		RBI		3						.Xav	ier,	5/1	1/18
2B:		,	,									last						
3B:	.1	UMas	3/16		3B:		.1		.3x:	las	t UM	1ass	Low	ell :	3/16	5/19		
	.1													ast a				
SB:														at R				
																	,	,
				20	019	SE	ASC	NC										
	Opponent s Monmouth	Pos	AB R	Н	RBI 2	B 3B	HR 0	BB	SB 0	CS I	HBP S	AC 0	SF GD	P K	PO	A	E	Avg
	s Fairfield-2	of	2 0	Ŏ	1	0 0	Ö	Ö	0	ő	0	0	1	1 1	Ö	Ö	Ö	.000

ar 23	MINNESOTA	*dh	2	0	0	0	0	0	0	- 1	0	0	0	0	0	0	
ar 24	MINNESOTA-2	ph	1	0	0	1	0	0	0	0	0	0	0	0	0	0	
pr 10	PITTSBURGH	of	2	0	- 1	0	0	0	0	0	0	0	0	0	0	0	
otals		3gs	17	4	3	5	0	-1	1	2	0	0	0	0	2	1	

On base pct. .238 • Slugging pct. .471

								CA	۱R	=	R												
Year	avg	gp-gs	ab	r	h	2b	3b	hr	rbi	tb	slg%	bb	hbp	SO	gdp	ob%	sf	sh	sb-att	po	а	е	fld%
2017	.308	35-34	130	24	40	4	1	2	14	52	.400	11	1	28	0	.366	0	1	10-11	103	3	3	.972
2018	.202	42-29	104	15	21	3	1	1	13	29	.279	18	1	30	0	.325	0	1	7-7	50	0	5	.909
2019	.176	9-3	17	4	3	0	1	1	5	8	.471	2	0	6	1	.238	2	0	0-0	4	0	1	.800
TOTAL	.255	86-66	251	43	64	7	3	4	32	89	.355	31	2	64	1	.339	2	2	17-18	157	3	9	.947

#### **HITTERS**



G-GS AVG AB R H 2B 3B HR RBI BB K SB-A Has not appeared

SEASON NOTES

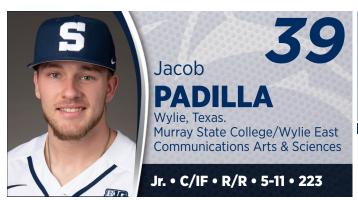
Has entered primarily as an outfield defensive replacement.

SEASON BESTS	CAREER BESTS
AB:1 2x; last UMass Lowell, 3/16	AB: 4St. Bonaventure, 5/14/18
R:	R:1
H:	H:1
RBI:	RBI:2Xavier, 5/11/18
2B:	2B:1 Xavier. 5/11/18
3B:	3B:1 Elon, 2/18/18
HR:	
SB:	SB:1

					20	<b>91</b> 0	) S	EΑ	SC	NC											
Date Feb 16	Opponent vs Monmouth	Pos of	AB 0	R 0	H 0	RBI 0	2B 0	3B 0	HR 0	BB 0	SB 0	CS 0	HBP 0	SAC 0	SF 0	GDP 0	K 0	PO 1	A 0	E 0	Ave
Feb 24	vs Fairfield-2	of	Ŏ	Ŏ	Ŏ	Ŏ	Ŏ	Ŏ	Ŏ	Ŏ	Ŏ	Ŏ	Ŏ	Ŏ	Ŏ	Ŏ	Ŏ	Ó	Ŏ	ŏ	.000
Feb 25	vs Fairfield	of	0	0	0	0	0	0	0	0	0	0	0	0	0	0	0	1	0	0	.000
Mar 01	vs Duke	of	1	0	0	0	0	0	0	0	0	0	0	0	0	0	0	1	0	0	.000
Mar 10	at UCF	of	0	0	0	0	0	0	0	0	0	0	0	0	0	0	0	0	0	0	.000
Mar 15	UMASS LOWELL	of	0	0	0	0	0	0	0	0	0	0	0	0	0	0	0	0	0	0	.000
Mar 16	UMASS LOWELL	of	1	0	0	0	0	0	0	- 1	0	0	0	0	0	0	- 1	0	0	0	.000
Mar 26	BINGHAMTON	of	0	0	0	0	0	0	0	0	0	0	0	0	0	0	0	0	0	0	.000
Apr 02	BUCKNELL	of	0	0	0	0	0	0	0	0	0	0	0	0	0	0	0	0	0	0	.000
Apr 05	at Indiana	of	0	0	0	0	0	0	0	0	0	0	0	0	0	0	0	1_	0	0	.000
Totals		0gs	2	0	0	0	0	0	0	1	0	0	0	0	0	0	1	4	0	0	.000

On base pct. .333 • Slugging pct. .000

								C	٩R	ΕE	R												
Year	avg	gp-gs	ab	Г	h	2b	3b	hr	rbi	tb	slg%	bb	hbp	SO	qdp	ob%	sf	sh	sb-att	po	а	е	fld%
2018	.132	26-10	38	7	5	1	1	0	4	8	.211	11	7	20	0	.404	1	0	1-1	92	7	1	.990
2019	.000	10-0	2	0	0	0	0	0	0	0	.000	- 1	0	- 1	0	.333	0	0	0-0	4	0	0	1.000
TOTAL	.125	36-10	40	7	5	1	1	0	4	8	.200	12	7	21	0	.400	1	0	1-1	96	7	1	.990



			CARE	ER '	VS. N	<b>IEBR</b>	ASK	A			
G-GS	AVG	AB	R	Н	2B	3B	HR	RBI	BB	K	SB-A
			-	lac n	ot ani	ndard	Н				

SEASON NOTES

vs. Monmouth (2/16): Made Penn State debut as a pinch-hitter. vs. Fairfield (2/24): Made first Penn State start as a catcher. at Pitt (3/12): Hit a double in second inning and scored off a Justin Williams' double two batters later. UMass Lowell (3/15-17): Doubled twice and scored a run in game two of the series. Minnesota (3/24, G1): Drew a bases-loaded walk.

	SEASC									CA	RE	ER	BE	S	TS			
AB:	5 2x; las	t UMass	Low	ell,	3/1	6	AE	:	5	2	x; la:	st L	JМа	ISS	Lo	wel	I, 3,	/16
R:	15x;	last Pitts	bur	gh,	4/10	С	R:		.1	5	k; las	st P	itts	bu	rgh	1, 4,	/10,	/19
H:	2 2x; las	t UMass	Low	ell,	3/1	6	H:.		2	2	x; la:	st L	<mark>Ј</mark> Ма	ISS	Ľ٥١	wel	1, 3	/16
RBI:	1	Minr	neso	ta,	3/2	4	RB	l:	1			M	1inr	es	ota	, 3/	24	/19
2B:	2	UMass	Low	νeΙİ,	3/1	6	2B		2			ال	<mark>Ј</mark> Ма	ISS	Lov	wel	1, 3	/16
3B:							3B											
				2	019	) SE	AS	ON										
Date Feb 16	Opponent vs Monmouth	Pos nh/c	AB F	R H	RBI 0	2B :	B HR	BB 1	SB	CS HE	P SAC	SF 0	GDP 0	K O	PO 2	A 1	E	Avg

Date	Opponent	Pos	AB	R	Н	RBI	2B	3B	HR	BB	SB	CS	HBP	SAC	SF 0	GDP	K	PO	A	E	Avg
Feb 16	vs Monmouth	ph/c	0	0	0	0	0	0	0	- 1	0	0	0	0	0	0	0	2	- 1	0	.000
Feb 24	vs Fairfield-2	*c	3	0	- 1	0	0	0	0	0	0	0	1	0	0	0	1	13	3	0	.333
Feb 25	vs Fairfield	*c	2	0	0	0	0	0	0	0	0	0	- 1	0	0	0	- 1	6	1	0	.200
Mar 01	vs Duke	*dh	2	0	0	0	0	0	0	1	0	0	0	0	0	0	1	0	0	0	.143
Mar 02	vs Duke	*c	2	0	- 1	0	0	0	0	2	0	0	0	0	0	0	0	8	1	0	.222
Mar 03	vs Duke	*c	2	0	0	0	0	0	0	1	0	0	1	0	0	1	0	10	- 1	0	.182
Mar 09	at UCF	*c	3	1	- 1	0	0	0	0	- 1	0	0	0	0	0	0	0	11	0	0	.214
Mar 10	at UCF	C	- 1	0	0	0	0	0	0	0	0	0	1	0	0	0	0	- 1	0	0	.200
Mar 12	at Pittsburgh	*c	5	1	2	0	- 1	0	0	0	0	0	0	0	0	0	- 1	9	- 1	0	.250
Mar 16	UMASS LÖWELL	*c	5	1	2	0	2	0	0	0	0	0	0	0	0	0	2	14	0	0	.280
Mar 17	ÚMASS LÓWELL	*c	3	0	0	0	0	0	0	0	0	0	1	0	0	0	2	7	4	0	.250
Mar 24	MINNESOTA-1	*c	3	0	0	1	0	0	0	1	0	0	0	0	0	0	0	9	0	1	.226
Mar 26	BINGHAMTON	*c	4	1	- 1	0	0	0	0	0	0	0	0	0	0	0	1	13	2	0	.229
Mar 29	at Purdue	*dh	3	0	0	0	0	0	0	0	0	0	0	0	0	0	2	0	0	0	.211
Apr 02	BUCKNELL	*c	2	0	- 1	0	0	0	0	1	0	0	0	0	0	0	0	10	0	1	.225
Apr 06	at Indiana-2	*c	4	0	- 1	0	- 1	0	0	0	0	0	0	0	0	0	3	11	0	0	.227
Apr 10	PITTSBURGH	*c	2	1	Ó	Õ	Ó	Ō	Õ	2	Õ	Õ	Ō	Õ	Ō	Ō	Ō	12	Ō	1	.217
Totals		15as	46	5	10	1	4	0	Ō	10	Ō	Ō	5	Õ	0	1	14	136	14	3	.217

On base pct. .410 • Slugging pct. .304

								C	٩R	E	ER												
Year	avg	gp-gs	ab	г	h	2b	3b	hr	rbi	tb	slg%	bb	hbp	SO	gdp	ob%	sf	sh	sb-att	po	а	е	fld%
2019 TOTAL		17-15 17-15									.304 .304									136 136			.980 .980



			CARE	ER '	VS. N	IEBR	ASK	Α			
G-GS	AVG	AB	R	Н	2B	3B	HR	RBI	BB	Κ	SB-A
			ŀ	las n	ot apı	peare	d				

#### SEASON NOTES

vs. No. 21 Duke (3/1): Made collegiate debut. St. Bonaventure (4/3): Made first career start and hit an RBI-double and scored.

SEASON B	ESTS							C	AF	Œ	R	BE	S	rs			
AB:3	onaventu onaventu onaventu onaventu	ire, 4 ire, 4 ire, 4 ire, 4	4/4 4/4 4/4 4/4		AB R: H: RB 2B: 3B: HR SB:	l: 	1 1 1			St. St. St. St.	Bo Bo Bo Bo	nav nav nav nav	/en /en /en /en	tur tur tur tur	e, 4 e, 4 e, 4 e, 4	1/4, 1/4, 1/4,	/19 /19 /19
		20	19	SI	EAS	01											
Date Opponent Po Mar 01 vs Duke ss	AB R	H 1	RBI :	2B	3B HR	BB	SB	CS	HBP	SAC	SF	GDP	K	PO	A	E	Avo

On base pct. .333 • Slugging pct. .400

BUCKNELL ST. BONAVENTURE

								C	٩R	H	R												
Year	avg	gp-gs	ab	ř	h	2b	3b	hr	rbi	tb	slg%	bb	hbp	SO	gdp	ob%	sf	sh	sb-att	ро	а	е	fld%
2019	.200	3-1	5	1	1	1	0	0	1	2	.400	1	0	3	0	.333	0	0	0-0	1	2	2	.600
TOTAL	.200	3-1	5	1	1	- 1	0	0	- 1	2	.400	1	0	3	0	.333	0	0	0-0	1	2	2	.600

### HITTERS



			CARE	ER '	VS. N	IEBR	ASK	Α				
G-GS	AVG	AB	R	Н	2B	3B	HR	RBI	BB	K	SB-A	
			F	las n	ot apı	oeare	d					

SEASON NOTES
vs. Fairfield (2/24): Scored game-winning run as a pinch-runner. at UCF (3/10):
Pinch-ran and scored.

SEASON BESTS	CAREER BESTS
AB:1vs. #21 Duke, 2/24	AB: 45x; last Pitt, 4/18/17
R:1	R:2 vs. Army, 2/20/16
H:	H:2 3x; last Rhode Island, 3/23/16
RBI:	RBI:2vs. New York Tech, 3/11/16
2B:	2B:1at UC Davis, 3/8/17
3B:	3B:12x; last Xavier, 5/11/18
HR:	HR:1vs. New York Tech, 3/11/16
SB:	SB:1 vs. Army, 2/20/16

					2	201	9	SE	AS	0	N										
Feb 24 Mar 01 Mar 10 Mar 26 Totals	Opponent vs Fairfield-1 vs Duke at UCF BINGHAMTON	Pos pr ph pr pr Ogs	AB 0 1 0 0	R 1 0 1 0	H 0 0 0	RBI 0 0 0 0	2B 0 0 0 0	3B 0 0 0 0	HR 0 0 0 0	BB 0 0 0 0	SB 0 0 0 0	0 0 0 1	HBP 0 0 0 0	SAC 0 0 0 0	SF 0 0 0 0	GDP 0 0 0 0	0 1 0 0	PO 0 0 0 0	0 0 0 0	0 0 0 0	.000 .000 .000 .000

On base pct. .000 • Slugging pct. .000

								C	AR	1=	ΕR												
Year																fld%							
2016	.159	25-11	44	6	7	0	- 1	1	4	12	.273	5	1	21	0	.260	0	0	1-1	36	1	0	1.000
2017	.150	20-3	20	3	3	1	0	0	2	4	.200	6	2	10	0	.393	0	0	0-0	12	0	- 1	.923
2018	.167	4-0	6	1	1	0	1	0	0	3	.500	0	0	4	0	.167	0	0	0-0	1	0	0	1.000
2019	.000	4-0	1	2	0	0	0	0	0	0	.000	0	0	- 1	0	.000	0	0	0-1	0	0	0	.000
TOTAL	.155	53-14	71	12	11	1	2	1	6	19	.268	11	3	36	0	.294	0	0	1-2	49	1	1	.980



			CARE	ER '	VS. N	IEBR	ASK	Α				
G-GS	AVG	AB	R	Н	2B	3B	HR	RBI	BB	K	SB-A	
			H	las n	ot apı	oeare	d					

SEASON NOTES
vs. Monmouth (2/17): Hit a solo home run. vs. Fairfield (2/24): Went 2-for-4 with a double, two RBIs and a run scored.

SEASON BESTS	CAREER BESTS
AB:4 4x; last vs. #21 Duke, 3/2	AB:5 4x; last Michigan State, 5/4
R:13x; last vs. Fairfield, 2/24	R:2Xavier, 5/11/18
H:2 vs. Fairfield, 2/24	H:26x; last Fairfield, 2/24/19
RBI:2vs. Fairfield, 2/24	RBI:22x; last vs. Fairfield, 2/24/19
2B:1vs. Fairfield, 2/24	2B:19x; vs. Fairfield, 2/24/19
3B:	3B:1Northwestern, 4/27/18
HR:1vs. Monmouth, 2/17	HR:13x; last vs. Monmouth, 2/17/19
SB:	SB:16x; last Xavier, 5/10/18

					20	)19	) S	EΑ	S	ИC											
Date Feb 15 Feb 16 Feb 17 Feb 24 Feb 24 Feb 25 Mar 01 Mar 02	Opponent vs Monmouth vs Monmouth vs Monmouth vs Fairfield-1 vs Fairfield vs Duke vs Duke	Pos *of	AB 3 4 4 2 4 2 2 4 4 2 2 4 4 4 4 4 4 4 4 4	R 0 0 1 1 1 0 0 0 0	H 1 0 1 0 2 0 0 0 0	RBI 0 0 1 1 1 2 0 0 0 0 0	2B 0 0 0 0 1	3B 0 0 0 0	HR 0 0 1 0 0 0 0 0 0 0 0 0 0 0 0 0 0 0 0	BB 0 0 0 1 0 0 0 0 0 0 0 0 0 0 0 0 0 0 0	SB 0 0 0 0 0 0 0 0 0 0 0 0 0 0 0 0 0 0 0	CS 0 0 0 0 0	HBP Si 0 0 0 1 0 1	000000000000000000000000000000000000000	SF 0 0 0 0 1 0 0	0 0 0 0 1 0	0 2 1 0 0 1 3	PO 3 3 1 0 2 1 5 2	A 0 0 0 0 0 0 0 0 0 0 0 0 0 0 0 0 0 0 0	0 0 0 0 0 0	Avg .333 .143 .182 .154 .235 .211 .190 .160
Mar 08 Mar 10	at UCF at UCF	*of *of	2	0	0	0	0	0	0	0	0	0	0	0	0	0	2	1	1	1	.167
Mar 12 Totals	at Pittsburgh	of 10gs	33	3	5	4	1	0	1	1	0	1	2	0	1	1	11	20	1	3	.152 .152

On base pct. .216 • Slugging pct. .273

View and goods ab r h 20 30 for rtd hb slight bb feb so god oblik of sh sb-sit po a e 2018 179 42-35 123 17 22 8 1 2 12 38 3.09 21 2 33 1 302 3 1 6-7 116 6 2																							
Year	avg	gp-gs	ab	Г	h	2b	3b	hr	rbi	tb	slg%	bb	hbp	SO	gdp	ob%	sf	sh	sb-att	po	а	е	fld%
2018	.179	42-35	123	17	22	8	1	2	12	38	.309	21	2	33	- 1	.302	3	1	6-7	116	6	2	.984
2019	.152	11-10	33	3	5	1	0	- 1	4	9	.273	- 1	2	11	- 1	.216	- 1	0	0-1	20	- 1	3	.875
TOTAL	.173	53-45	156	20	27	9	1	3	16	47	.301	22	4	44	2	.285	4	1	6-8	136	7	5	.966



	CAREER VS. NEBRASKA G-GS AVG AB R H 2B 3B HR RBI BB K SB-A														
G-GS	AVG	AB	R	Н	2B	3B	HR	RBI	BB	K	SB-A				
			H	las n	ot ap	peare	d.								

SEASON NOTES

vs. Monmouth (2/15): Singled in season-opener and hit a sacrifice fly in the series
finale. vs. Fairfield (2/24): Had a sacrifice fly in the first game of the doubleheader
and scored a run in the second. St. Bonaventure (4/24): Hit an RBI-single.

SEASO AB: 42x; la R:13x; last S H:13x; last S RBi13x; last S 2B:3B: HR:SB:	st vs. Fa it. Bonav it. Bonav it. Bonav	irfiel ventu ventu ventu	ire, ire, ire,	4/4	R: H: RB 2B: 3B: HR SB:	l:	1 2 3 1 1	. 15x	; last !	St. E . 6x; Ol Micl	a Bon ; las hio higa	t G ave st X St an !	CU avi ate Sta	ire, er, ! , 4, te, T, 3	4/4 5/11 /14, 5/5 /17,	1/19 1/18 1/18 1/18 1/18
Dute Creconst Feb 15 vs Monmouth Feb 16 vs Monmouth Feb 17 vs Monmouth Feb 17 vs Monmouth Feb 24 vs Fairfield-1 Feb 24 vs Fairfield-1 Apr 02 BUCKNEL Apr 02 BUCKNEL Apr 03 at Indiana	Pos *c *1b *c *dh *dh *dh *dh ph/1b *dh *dh	AB R 3 0 4 1 3 0 4 0 2 1 4 0 0 1 3 1 4 0 0 28 3	H 1 0 0 0 0 0 0 1 0	RBI 0 0 1 1 0 0 0 1 0 3	 EAS 3B HR 0	BB 0 1 1 0 0 1 0 0 4	SB 0 0 0 0 0 0 0 0 0 0 0 0 0 0 0 0 0 0 0	CS HI 0 0 1 0 0 0 0 0 0 0 0 1 1	BP SAC 1 0 0 0 0 0 0 0 1 0 0 0 0 0 0 0 0 0 0 0	SF 0 0 1 1 1 0 0 0 0	O O O O O O O O O O O O O O O O O O O	K 0 1 1 2 1 4 0 1 4	PO 7 7 7 12 0 0 0 1 0 0 0 27	A 1 0 0 0 0 0 0 0	0 1 0 0 0 0 0	Avg .333 .143 .100 .071 .062 .050 .048 .083 .071

On base pct. .222 • Slugging pct. .071

								C	٩R	E	R												
Year	avg	qp-qs	ab	г	h	2b	3b	hr	rbi	tb	slq%	bb	hbp	SO	qdp	ob%	sf	sh	sb-att	ро	а	е	fld%
2018	.222	39-38	126	15	28	6	1	2	19	42	.333	19	12	39	1	.373	1	2	0-0	207	15	2	.991
2019	.071	9-8	28	3	2	0	0	0	3	2	.071	4	2	14	1	.222	2	0	0-1	27	1	1	.966
TOTAL	.195	48-46	154	18	30	6	1	2	22	44	.286	23	14	53	2	.345	3	2	0-1	234	16	3	.988





	CAREER VS. NEBRASKA           G-GS         AVG         AB         R         H         2B         3B         HR         RBI         BB         K         SB-A           6-6         .095         21         1         2         0         0         0         1         0         8         0-0													
G-GS	AVG	AB	R	Н	2B	3B	HR	RBI	BB	K	SB-A			
6-6	.095	21	1	2	0	0	0	1	0	8	0-0			

**SEASON NOTES** 

vs. Monmouth (2/15-17): Was hit by a pitch with the bases loaded in the bottom of the ninth to give Penn State a 1-0, walk-off victory ... Singled, scored and drove in a run in the second game. vs. Fairfield (2/24): Singled, walked and scored in the first game of a doubleheader. vs. No. 21 Duke (2/24): Singled and scored in the third inning, then hit into a fielder's choice with the bases loaded in the seventh on which everyone was safe, driving in a crucial run in an eventual 8-7 win. at UCF (3/8-10): Went 2-for-5 with an RBI in the series opener and went 2-for-4 with an RBI in the series finale. UMass Lowell (3/15-17): Hit a go-ahead solo home run in the series opener ... Walked three times, recorded one RBI from a bases loaded walk in the series inale and scored the game-winning run in the 10th inning. **Minnesota (3/24, G2):** Hit a two-run home run as part of a 3-for-4 day at the plate. St. Bonaventure (4/3): Went 2-for-4 with an RBI and double. Youngstown State (4/9): Doubled and drove in two runs.

	CAREER BESTS
AB:53x, last at UCF, 3/8	AB: 6 2x; last at Michigan, 4/21/18
R:26x, last Minnesota, 3/24	R:3 at Lafayette, 4/6/16
H:3 Minnesota, 3/24	H: 4at Rutgers, 3/25/18
RBI:2 2x; last Youngstown St., 4/9	RBI: 44x; last NJIT, 3/18/18
2B:1 3x; last Youngstown St., 4/9	2B:124x;last Youngstown St., 4/9/19
3B:	3B:14x; last at Michigan, 4/21/18
HR:12x; last Minnesota, 3/24	HR:19x; last Minnesota, 3/24/19
SB:	SB:2 St. Bonaventure, 5/14/18

					20	)19	S	EΑ	SC	NC											
Pate Feb 15 Feb 16 Feb 17 Feb 24 Feb 25 Mar 01 Mar 02 Mar 03 Mar 08	Coponent vs Monmouth vs Monmouth vs Monmouth vs Fairfield-1 vs Fairfield vs Duke vs Duke vs Duke at UCF	Pos *1b *c *1b *c *dh *c *dh *dh *c	AB 33 33 44 45 55	R 0 1 0 1 0 0 1 0 0 0 0 0 0 0 0 0 0 0 0	H 0 1 0 1 0 0 1 0 2	RBI 1 0 0 0 0 1 0 1 1 0 1 1 1 1 1 1 1 1 1	2B 0 0 0 0 0 0	3B 0 0 0 0 0	HR 0 0 0 0 0 0 0 0 0 0 0 0 0 0 0 0 0 0 0	BB 0 0 0 1 0 0 0 0 0 0 0 0 0 0 0 0 0 0 0	SB 0 0 0 0 0 0 0 0 0 0 0 0 0 0 0 0 0 0 0	CS 0 0 0 0 0 0 0 0 0 0 0 0 0 0 0 0 0 0 0	HBP : 1 0 0 0 0 0 0 0 0 0 0 0 0 0 0 0 0 0 0	SAC 0 0 0 0 0 0	SF 0 0 0 0 0	GDP 0 1 0 1 0 0 0	K 1 0 1 0 1 1 2 1 2	PO 9 5 4 11 0 12 0 0 10	A 0 2 0 1 0 1 0 0 0 0 0 0 0 0 0 0 0 0 0 0	0 0 0 0 0 0	Avg .000 .167 .111 .154 .118 .095 .115 .097
Mar 09 Mar 10 Mar 15	at UCF at UCF UMASS LOWELL	*dh *c *c	4	0	2	1	0	0	0	0	0	0	0	0	0	0	1	0 3 14	0	0	.125 .159 .170
Mar 17 Mar 23	ÚMASS LÓWELL MINNESOTA	*1b *c	2 4	1	1	1	0	0	0	3	0	0	0	0	0	0	0	13 16	0	0	.184
Mar 24 Mar 26 Mar 29	MINNESOTA-2 BINGHAMTON at Purdue	*c *dh *c	3	0	0	0	0	0	0	1	0	0	0	0	0	0	2	9	0	0	.211 .200 .188
Mar 31 Apr 03 Apr 05	at Purdue ST. BONAVENTURE at Indiana	*c *c *c	3 4 3	000	1 2	0	0	0	0	1	000	0	0	0	000	0	200	9 8 11	1 2 2	0	.194 .211 .216
Apr 06 Apr 06 Apr 09 Totals	at Indiana-1 at Indiana-2 YOUNGSTOWN STAT	*c *dh *c 23gs	3 4 3 84	0 0 0 7	1 1 1 19	0 0 2 12	0 0 1 3	0	0 0 0 2	1 0 2 12	0	0	0 0 0 2	0	0 0 1	0 0 0 4	1 0 1 22	7 0 12 161	2 0 1 17	0 0 0	.221 .222 .226 .226

On base pct. .333 • Slugging pct. .333

								C	٩R	H	R												
Year	avq	gp-gs	ab	r	h	2b	3b	hr	rbi	tb	slg%	bb	hbp	SO	gdp	ob%	sf	sh	sb-att	po	а	е	fld%
2016	.224	32-32	98	9	22	6	0	1	17	31	.316	7	0	26	1	.274	1	2	3-4	164	19	6	.968
2017	.215	46-43	144	14	31	4	2	1	7	42	.292	19	4	46	4	.321	1	3	1-1	297	24	3	.991
2018	.306	47-47	170	27	52	13	2	5	31	84	.494	25	3	38	1	.404	0	0	5-7	304	29	1	.997
2019	.226	23-23	84	7	19	3	0	2	12	28	.333	12	2	22	4	.333	1	0	0-0	161	17	1	.994
TOTAL	.250	148-145	496	57	124	26	4	9	67	185	.373	63	9	132	10	.343	3	5	9-12	926	89	11	.989



CAREER VS. NEBRASKA											
G-GS	AVG	AB	R	Н	2B	3B	HR	RBI	BB	K	SB-A
Has not appeared											

**SEASON NOTES** 

vs. No. 21 Duke (3/1, 3): Made collegiate debut off the bench in the series opener and finale. at Pitt (3/12): Made first Penn State start at third base ... First career hit came in the second inning with a two-run double  $\dots$  Finished the game going 3-5 at the plate with four RBI's. UMass Lowell (3/15-17): Reached base in all three games of the series ... Hit an opposite field, two-run home run in the second game, helping Penn State to a one-run win. Youngstown State (4/9): Went 2-for-4 with a three-run home run, double and three runs scored. Pitt (4/10): Went 3-for-4 with an RBIdouble.

SEASO	N BESTS					C	ARE	ER BI	EST	S		
AB: 5 at Pitt, 3/12 R: 3 Youngstown St, 4/9 H: 3 2x; last Pittsburgh, 4/10 RBI: 4 at Pitt, 3/12 2B: 1 3x; last Pittsburgh, 4/10 3B: HR: 1 2x; last Youngstown St, 4/9 SB: 1 UMass Lowell, 3/17						5 3 4 1 1.2x; I 1	Yo 2x; las 3x; las ast Yo	ungst It Pitts It Pitts	own bur at F bur owr	St., gh, 4 Pitt, 3 gh, 4  n St.,	4/9 1/10 3/12 1/10 4/9	/19 /19 /19 /19 /19
		2	019 9	SEAS	ON							
Date   Copponent	Pos AB 3b 0 0 3b 1 ph 1 ph 1 ph 1 ph 2 ph 2 ph 2 ph 2 ph	R H H O O O O O O O O O O O O O O O O O		0		SB CS 0 0 0 0 0 0 0 0 0 0 0 0 0 0 0 0 0 0	HBP SAC 0 0 0 0 0 0 0 0 0 0 0 0 0 0 0 0 0 0 0	SF GDP 0 0 0 0 0 0 0 0 0 0 0 0 0 0 0 0 0 0 0	0 1 1 0 1 1 0 0 1 3 0 0 1 3 0 0 1 1 0 0 1 1 0 0 0 0	PO 0 0 0 0 0 0 0 0 0 0 1 1 3 1 0 0 1 0 0 0 0	0 0 0 0 0 0 0 0 0 0 0 0 0 0 0 0 0 0 0	.000 .000 .000 .000 .000 .429 .333 .333 .263 .217 .217 .214 .219 .229 .231 .214 .239 .280

On base pct. .357 . Slugging pct. .460

	CAREER																						
Year	avg	gp-gs	ab	r	h	2b	3b	hr	rbi	tb	slg%	bb	hbp	SO	gdp	ob%	sf	sh	sb-att	ро	а	е	fld%
2019	.280	18-13	50	6	14	3	0	2	11	23	.460	4	2	13	0	.357	0	0	1-2	4	18	2	.917
TOTAL	.280	18-13	50	6	14	3	0	2	11	23	.460	4	2	13	0	.357	0	0	1-2	4	18	2	.917

	DEFENSIVE LINEUPS												
Date	Opponent	Pitcher	Catcher	First	Second	Third	Short	Left	Center	Right	DH		
2/15	vs. Monmouth	Biasi	Sbranti	Sloniger	Homer	Klemann	Hughes	Kremer	Bowersox	Robison	Hendershot		
2/16	vs. Monmouth	Dees	Sloniger	Sbranti	Homer	Klemann	Hughes	Kremer	Bowersox	Robison	Hendershot		
2/17	vs. Monmouth	Mock	Sbranti	Sloniger	Homer	Klemann	Hughes	Kremer	Bowersox	Robison	Hendershotl		
2/24	vs. Fairfield	Biasi	Sloniger	Hendershot	Homer	Klemann	Hughes	Kremer	Bowersox	Robison	Sbranti		
2/24	vs. Fairfield	Dees	Padilla	Hendershot	Homer	Klemann	Hughes	Kremer	Bowersox	Robison	Sbranti		
2/25	vs. Fairfield	Mock	Padilla	Hendershot	Homer	Klemann	Hughes	Kremer	Bowersox	Robison	Sloniger		
3/1	vs. #21 Duke	Biasi	Sloniger	Hendershot	Homer	Klemann	Hughes	Kremer	Bowersox	Robison	Padilla		
3/2	vs. #21 Duke	Dees	Padilla	Hendershot	Homer	Klemann	Hughes	Kremer	Bowersox	Robison	Sloniger		
3/3	vs. #21 Duke	Mock	Padilla	Hendershot	Homer	Klemann	Hughes	Kremer	Bowersox	Hippenhammer	Sloniger		
3/8	at UCF	Biasi	Slonige	Hendershotr	Homer	Klemann	Hughes	Kremer	Bowersox	Robison	Hippenhammer		
3/9	at UCF	Dees	Padilla	Hendershot	Homer	Klemann	Hughes	Kremer	Bowersox	Hippenhammer	Padilla		
3/10	at UCF	Larkin	Sloniger	Hendershot	Homer	Klemann	Hughes	Kremer	Bowersox	Robison	Hippenhammer		
3.12	at Pitt	Bartles	Padilla	Hendershot	Homer	Williams	Hughes	Nadeau	Bowersox	Kremer	Ford		
3/15	UMass Lowell	Biasi	Sloniger	Hendershot	Homer	Williams	Hughes	Kremer	Bowersox	Hippenhammer	Klemann		
3/16	UMass Lowell	Dees	Padilla	Hendershot	Homer	Williams	Hughes	Nadeau	Bowersox	Kremer	Ford		
3/17	UMass Lowell	Larkin	Padilla	Hendershot	Homer	Williams	Hughes	Kremer	Bowersox	Ford	Hendershot		
3/23	Minnesota	Biasi	Sloniger	Hendershot	Homer	Williams	Hughes	Kremer	Bowersox	Ford	Nadeau		
3/24	Minnesota	Dees	Padilla	Hendershot	Homer	Williams	Hughes	Kremer	Bowersox	Hippenhammer	Ford		
3/24	Minnesota	Mock	Sloniger	Hendershot	Kremer	Klemann	Hughes	Hippenhamme	r Bowersox	Ford	Homer		
3/26	Binghamton	Bartels	Padilla	Hendershot	Kremer	Klemann	Hughes	Ford	Bowersox	Hippenhammer	Sloniger		
3/29	at Purdue	Biasi	Sloniger	Hendershot	Kremer	Klemann	Hughes	Homer	Bowersox	Hippenhammer	Padilla		
3/31	at Purdue	Mock	Sloniger	Hendershot	Kremer	Klemann	Hughes	Homer	Bowersox	Hippenhammer	Sbranti		
4/2	Bucknell	Dees	Padilla	Hendershot	Kremer	Williams	Hughes	Homer	Bowersox	Hippenhammer	Ford		
4/3	St. Bonaventure	Bartels	Sloniger	Hendershot	Kremer	Williams	Payton	Homer	Bowersox	Hippenhammer	Sbranti		
4/5	at Indiana	Biasi	Sloniger	Hendershot	Kremer	Williams	Hughes	Homer	Bowersox	Hippenhammer	Sbranti		
4/6	at Indiana	Mock	Sloniger	Hendershot	Kremer	Williams	Hughes	Homer	Bowersox	Hippenhammer	Ford		
4/6	at Indiana	Dees	Padilla	Hendershot	Kremer	Williams	Hughes	Homer	Bowersox	Hippenhammer	Sloniger		
4/9	Youngstown St. S	hingledeck	erSloniger	Hendershot	Kremer	Williams	Hughes	Homer	Bowersox	Hippenhammer	Ford		
4/10	Pittsburgh	Larkin	Padilla	Hendershot	Klemann	Williams	Kremer	Homer	Bowersox	Hippenhammer	Ford		

RESULTS										
Date	Opponent		Score	Inns	Overall	Big Ten	Pitcher of record	Attend	Time	
Feb 15, 2019	vs Monmouth	W	1-0	9	1-0-0	0-0-0	Mellott (W 1-0)	211	2:21	
Feb 16, 2019	vs Monmouth	W	7-0	9	2-0-0	0-0-0	Dees (W 1-0)	192	2:43	
Feb 17, 2019	vs Monmouth	W	6-4	9	3-0-0	0-0-0	Mock (W 1-0)	178	3:03	
Feb 24, 2019	vs Fairfield-1	W	5-4	(11)	4-0-0	0-0-0	Larkin (W 1-0)	-	3:23	
Feb 24, 2019	vs Fairfield-2	W	6-5	9	5-0-0	0-0-0	Dees (W 2-0)	240	2:50	
Feb 25, 2019	vs Fairfield	W	4-2	9	6-0-0	0-0-0	Mock (W 2-0)	125	2:15	
Mar 01, 2019	vs #21 Duke	L	0-14	9	6-1-0	0-0-0	Biasi (L 0-1)	287	3:25	
Mar 02, 2019	vs #21 Duke	W	8-7	9	7-1-0	0-0-0	Mellott (W 2-0)	289	2:49	
Mar 03, 2019	vs #21 Duke	L	2-9	9	7-2-0	0-0-0	Shingledecke (L 0-1)	269	3:57	
Mar 08, 2019	at UCF	W	5-2	9	8-2-0	0-0-0	Biasi (W 1-1)	1123	3:00	
Mar 09, 2019	at UCF	L	3-5	9	8-3-0	0-0-0	Dees (L 2-1)	1581	2:51	
Mar 10, 2019	at UCF	W	11-5	9	9-3-0	0-0-0	Mellott (W 3-0)	1317	3:59	
Mar 12, 2019	at Pittsburgh	W	7-3	9	10-3-0	0-0-0	Shingledecke (W 1-1)	253	3:30	
Mar 15, 2019	UMASS LOWELL	W	3-1	9	11-3-0	0-0-0	Biasi (W 2-1)	751	2:19	
Mar 16, 2019	UMASS LOWELL	W	7-6	9	12-3-0	0-0-0	Virbitsky (W 1-0)	451	3:23	
Mar 17, 2019	UMASS LOWELL	W	3-2	(10)	13-3-0	0-0-0	Mellott (W 4-0)	318	3:18	
* Mar 23, 2019	MINNESOTA	L	1-5	9	13-4-0	0-1-0	Biasi (L 2-2)	468	2:43	
* Mar 24, 2019	MINNESOTA-1	L	5-7	9	13-5-0	0-2-0	Mellott (L 4-1)	-	3:05	
* Mar 24, 2019	MINNESOTA-2	L	6-8	9	13-6-0	0-3-0	Mock (L 2-1)	545	2:36	
Mar 26, 2019	BINGHAMTON	W	5-3	9	14-6-0	0-3-0	Freilich (W 1-0)	260	2:57	
* Mar 29, 2019	at Purdue	L	0-1	9	14-7-0	0-4-0	Biasi (L 2-3)	961	2:43	
* Mar 31, 2019	at Purdue	L	1-2	(10)	14-8-0	0-5-0	Virbitsky (L 1-1)	949	3:31	
Apr 02, 2019	BUCKNELL	W	9-3	9	15-8-0	0-5-0	Larkin (W 2-0)	290	3:20	
Apr 03, 2019	ST. BONAVENTURE	L	6-18	9	15-9-0	0-5-0	Virbitsky (L 1-2)	333	3:27	
* Apr 05, 2019	at Indiana	W	3-0	9	16-9-0	1-5-0	Biasi (W 3-3)	1784	2:30	
* Apr 06, 2019	at Indiana-1	L	3-5	9	16-10-0	1-6-0	Virbitsky (L 1-3)	-	2:34	
* Apr 06, 2019	at Indiana-2	L	2-3	9	16-11-0	1-7-0	Larkin (L 2-1)	2969	2:39	
Apr 09, 2019	YOUNGSTOWN STATE	W	16-15	9	17-11-0	1-7-0	Virbitsky (W 2-3)	423	3:47	
Apr 10, 2019	PITTSBURGH	L	2-7	9	17-12-0	1-7-0	Virbitsky (L 2-4)	449	3;26	

<sup>\* =</sup> Conference game

<sup>()</sup> extra inning game

#### **LINE SCORES**

Feb 15, 2019 at Cary, N.C.

Mommouth... 000 000 000 - 0 3 2 (0-1)

Penn State. 000 000 001 - 1 4 2 (1-0)

WP-Mellott, Mason (1-0) LP-Lillie, Ryan (0-1)

T-2:21 A-211

Feb 16, 2019 at Cary, N.C.

Mommouth... 000 000 000 - 0 2 1 (0-2)

Penn State. 520 000 00X - 7 8 1 (2-0)

WP-Dees, Bailey (1-0) Save-Shingledecker,

Tyl(1) LP-Kelly, James (0-1) T-2:43 A-192

Feb 17, 2019 at Cary, N.C.

Monmouth... 000 100 111 - 4 3 1 (0-3)

Penn State. 102 111 00X - 6 11 1 (3-0)

WP-Mock, Eric (1-0) Save-Mellott, Mason(1)

LP-Steckline, Ryan (0-1) T-3:03 A-178

HR PSU - Robison, Curtis (1)

Feb 24, 2019 at Cary, N.C.
Fairfield... 000 001 110 01 - 4 8 1 (0-1)
Penn State. 000 000 201 02 - 5 8 3 (4-0)
WP-Larkin, Conor (1-0) LP-Halpin, Ian (0-1)
T-3:23 A-0
HR PSU - Homer, Gavin (1)

Feb 24, 2019 at Cary, N.C.
Fairfield... 100 100 300 - 5 7 0 (0-2)
Penn State. 000 033 00X - 6 8 2 (5-0)
WP-Dees, Bailey (2-0) Save-Bartels, Cole(1)
LP-McLoughlin, Trey (0-1) T-2:50 A-240
HR FFD - Zeng, Tim (1), Brancato, Giacomo

Feb 25, 2019 at Cary, N.C.
Fairfield... 000 100 001 - 2 4 3 (0-3)
Penn State. 300 000 01X - 4 4 0 (6-0)
WP-Mock, Eric (2-0) Save-Virbitsky, Kyle(1)
LP-Sansone, Michael (0-1) T-2:15 A-125
HR PSU - Bowersox, Jordan (1)

Mar 01, 2019 at Bradenton, Fla.

Duke..... 104 000 900 - 14 8 3 (8-1)

Penn State. 000 000 000 - 0 0 4 (6-1)

WP-Graeme Stinson (2-0) Save-Jack Carey(1)

LP-Biasi, Dante (0-1) T-3:25 A-287

HR DU - Kennie Taylor (1)

Mar 02, 2019 at Bradenton, Fla.

Duke...... 002 230 000 - 7 11 0 (8-2)

Penn State. 301 002 20X - 8 11 1 (7-1)

WP-Mellott, Mason (2-0) LP-Hunter Davis (0-1) T-2:49 A-289

HR DU - Kyle Gallagher (2), Ethan Murray (1)

HR PSU - Kremer, Kris 3 (3)

Mar 03, 2019 at Bradenton, Fla.

Mar 03, 2019 at Bradenton, Fla.

Duke...... 000 000 540 - 9 12 1 (9-2)

Penn State. 100 001 000 - 2 7 2 (7-2)

WP-Ben Gross (2-0) LP-Shingledecker, Tyl

(0-1) T-3:57 A-269

HR DU - Kennie Taylor 2 (3)

HR PSU - Homer, Gavin (2)

Mar 15, 2019 at University Park, Pa.

UM Lowell...010 000 000 - 1 4 0 (2-14)
Penn State. 000 100 11X - 3 4 0 (11-3)
WP-Biasi, Dante (2-1) Save-Mellott,
Mason(3) LP-METELSKI, CONNOR (0-4) T-2:19
A-751
HR PSU - Sloniger, Ryan (1)

Mar 16, 2019 at University Park, Pa.

UM Lowell.. 000 020 103 - 6 7 1 (2-15)
Penn State. 002 013 001 - 7 13 4 (12-3)
WP-Virbitsky, Kyle (1-0) LP-BECKER, JOSHUA (1-1) T-3:23 A-451
HR PSU - Williams, Justin (1)

Mar 17, 2019 at University Park, Pa.

UM Lowell.. 100 000 010 0 - 2 9 2 (2-16)

Penn State. 000 001 100 1 - 3 4 0 (13-3)

WP-Mellott, Mason (4-0) LP-POMEROY, KENDALL
(0-1) T-3:18 A-318

Mar 08, 2019 at Orlando, Fla.
Penn State. 004 000 001 - 5 13 1 (8-2)
UCF....... 002 000 000 - 2 3 0 (9-4)
WP-Biasi, Dante (1-1) Save-Mellott,
Mason(2) LP-Williams, Chris (1-1) T-3:00
A-1123

Mar 09, 2019 at Orlando, Fla.

Penn State. 011 010 000 - 3 7 3 (8-3)

UCF....... 210 100 10X - 5 8 0 (10-4)

WP-Schuermann, Grant (1-2) Save-Westberg,
Garrett(1) LP-Dees, Bailey (2-1) T-2

A-1581 A-1581

HR UCF - Alejo, Ray (3), Osik, Tyler (2)

Mar 10, 2019 at Orlando, Fla.

Penn State. 000 011 702 - 11 13 1 (9-3)

UCF.......010 101 002 - 5 9 2 (10-5)

WP-Mellott, Mason (3-0) LP-Westberg,

Garrett (2-1) T-3:59 A-1317

HR PSU - Homer, Gavin (3), Bowersox, Jordan (2), Nadeau, Mason (1)

Mar 12, 2019 at Pittsburgh, Pa.
Penn State. 020 021 002 - 7 10 0 (10-3)
Pittsburgh. 011 001 000 - 3 10 4 (6-8)
WP-Shing Ledecker, Tyl (1-1) Save-Virbitsky,
Kyle(2) LP-Chris Gomez (0-1) T-3:3 A-253
A-253

Mar 23, 2019 at University Park, Pa. Minnesota.. 000 400 100 - 5 5 2 (6-13) Penn State. 010 000 000 - 1 5 4 (13-4) WP-Meyer, Max (2-1) Save-Lackney, Nick(2) LP-Biasi, Dante (2-2) T-2:43 A-468

Mar 24, 2019 at University Park, Pa. Minnesota.. 022 000 102 - 7 12 2 (7-13) Penn State. 300 020 000 - 5 7 4 (13-5) WP-Stevenson, Jake (1-1) Save-Schulze, Brett(2) LP-Mellott, Mason (4-1) T-3:05 A-0 A-0 HR MINN - Bertrand, Easton (3)

Mar 24, 2019 at University Park, Pa.
Minnesota.. 101 500 100 - 8 11 0 (8-13)
Penn State. 000 102 003 - 6 6 0 (13-6)
WP-Culliver, Joshua (2-1) Save-Schulze,
Brett(3) LP-Mock, Eric (2-1) T-2:36 A-545
HR MINN - Wassel, Jack (1), Hmielewski, Drew (1)
HR PSU - Sloniger, Ryan (2)

Mar 26, 2019 at University Park, Pa.
Binghamton. 001 000 020 - 3 9 2 (8-10)
Penn State. 000 020 12X - 5 10 0 (14-6)
WP-Freilich, Jared (1-0) LP-Bryggman, Ryan
(0-2) T-2:57 A-260

Mar 29, 2019 at West Lafayette, Ind.
Penn State. 000 000 000 - 0 4 2 (14-7)
Purdue.... 000 100 00X - 1 8 0 (9-16)
WP-SMITH, Patrick J. (3-1) Save-HOFSTRA,
Bo(3) LP-Biasi, Dante (2-3) T-2:43 A-961

Mar 31, 2019 at West Lafayette, Ind.

Penn State. 000 001 000 0 - 1 10 1 (14-8)

Purdue.... 000 001 000 1 - 2 5 0 (10-16)

WP-HOFSTRA, Bo (2-1) LP-Virbitsky, Kyle (11) T-3:31 A-949

Apr 02, 2019 at University Park, Pa.
Bucknell... 000 110 001 - 3 4 4 (8-21)
Penn State. 211 410 00X - 9 9 4 (15-8)
WP-Larkin, Conor (2-0) LP-Sadd, Nicholas
(1-1) T-3:20 A-290

Apr 03, 2019 at University Park, Pa.
St. Bona... 402 301 404 - 18 21 1 (6-13)
Penn State. 050 010 000 - 6 11 4 (15-9)
WP-O'BRIEN, Murphy (2-1) LP-Virbitsky, Kyle
(1-2) T-3:27 A-333

Apr 05, 2019 at Bloomington, Ind.
Penn State. 001 000 101 - 3 8 0 (16-9)
Indiana.... 000 000 000 - 0 2 0 (17-12)
WP-Biasi, Dante (3-3) Save-Mellott,
Mason(4) LP-Milto, Pauly (4-3) T-2:30
A-1784 HR PSU - Hughes, Conlin (1)

Apr 06, 2019 at Bloomington, Ind.
Penn State. 000 030 000 - 3 7 0 (16-10)
Indiana... 003 000 02X - 5 11 1 (18-12)
WP-Sommer, Tommy (2-1) Save-Lloyd, Matt(3)
LP-Virbitsky, Kyle (1-3) T-2:34 A-0
HR IND - Lloyd, Matt (10)

Apr 06, 2019 at Bloomington Ind.
Penn State. 101 000 000 - 2 6 0 (16-11)
Indiana... 000 030 00X - 3 4 1 (19-12)
WP-Saalfrank, Andrew (3-1) Save-Lloyd,
Matt(4) LP-Larkin, Conor (2-1) T-2:39
A-2969 HR PSU - Homer, Gavin (4)

Apr 09, 2019 at University Park, Pa. Y'stown St. 03 0 215 220 - 15 17 0 (7-25) Penn State. 0(10)1 000 203 - 16 13 4 (17-11) WP-Virbitsky, Kyle (2-3) LP-DeSHIELDS, Kip (2-2) T-3:47 A-423 HR PSU - Williams, Justin (2)

Apr 10, 2019 at University Park, Pa. Pittsburgh. 000 002 131 - 7 10 2 (9-22) Penn State. 020 000 000 - 2 7 3 (17-12) WP-Brady Devereux (2-0) Save-Chase Smith(3) LP-Virbitsky, Kyle (2-4) T-3;26 A-449 HR PSU - Kremer, Kris (4)

### **TEAM GAME HIGHS**

Batting		
At bats:	42	at UCF (Mar 10, 2019)
Runs scored:	16	vs Youngstown State (Apr 09, 2019)
Hits:	13	(4 games )
RBIs:	14	vs Youngstown State (Apr 09, 2019)
Doubles:	6	at Pittsburgh (Mar 12, 2019)
Triples:	3 3 3	vs UMass Lowell (Mar 16, 2019)
Home runs:	3	vs Duke (Mar 02, 2019 at Bradenton, Fla.)
T 1 11		at UCF (Mar 10, 2019)
Total bases:	25	vs UMass Lowell (Mar 16, 2019)
Walks:	10 10	vs UMass Lowell (Mar 17, 2019)
Strikeouts:	16	vs Bucknell (Apr 02, 2019) at Indiana (Apr 06, 2019)
Sac hits:	2	vs UMass Lowell (Mar 15, 2019)
Sac flies:		vs Griass Lowell (Mar 15, 2019) vs Fairfield (Feb 24, 2019 at Cary, N.C.)
Jac Illes.	2 2 2 3 3 4	vs Bucknell (Apr 02, 2019)
	2	vs Youngstown State (Apr 09, 2019)
Stolen bases:	3	vs Fairfield (Feb 25, 2019 at Carv. N.C.)
Storen bases.	3	vs Duke (Mar 03, 2019 at Bradenton, Fla.)
	3	vs Bucknell (Apr 02, 2019)
Hit by pitch:	4	vs UMass Lowell (Mar 15, 2019)
Caught stealing:	2	(5 games )
Runners LOB:	13	at UCF (Mar 10, 2019)
	13	at Pittsburgh (Mar 12, 2019)
	13	vs UMass Lowell (Mar 17, 2019)
Hit into DP:	3	vs Duke (Mar 03, 2019 at Bradenton, Fla.)
Fielding		
Putouts:	33	vs Fairfield (Feb 24, 2019 at Cary, N.C.)
Assists:	16	vs UMass Lowell (Mar 17, 2019)
Errors:	4	(7 games )
Passed balls:	1	(7 games )
DPs turned:	5	vs Binghamton (Mar 26, 2019)
Pitching Innings pitched:	11.0	vs Fairfield (Feb 24, 2019 at Cary, N.C.)
Runs allowed:	18	vs St. Bonaventure (Apr 03, 2019)
Farned runs:	15	vs St. Bonaventure (Apr 03, 2019)
Walks allowed:	11	vs Duke (Mar 01, 2019 at Bradenton, Fla.)
Strikeouts:	17	vs Minnesota (Mar 23, 2019)
Hits allowed:	21	vs St. Bonaventure (Apr 03, 2019)
Doubles allowed:		vs Duke (Mar 02, 2019 at Bradenton, Fla.)
	5 5	vs St. Bonaventure (Apr 03, 2019)
Triples allowed:	3	vs Youngstown State (Apr 09, 2019)
Homers allowed:	3 2 4	(5 games )
Wild pitches:	4	vs Monmouth (Feb 17, 2019 at Cary, NC)
	4	at Purdue (Mar 31, 2019)
Hit batters:	5	vs Pittsburgh (Apr 10, 2019)

### INDIVIDUAL GAME HIGHS

Batting		
At bats:	6	(5 games )
Runs scored:	3	(6 games )
Hits:	4	Kremer, Kris vs Duke (Mar 02, 2019 at Bradenton, Fla.)
	4	Kremer, Kris at UCF (Mar 10, 2019)
RBIs:	6	Kremer, Kris vs Duke (Mar 02, 2019 at Bradenton, Fla.)
Doubles:	2	Homer, Gavin at UCF (Mar 09, 2019)
5 0 0001001	2	Padilla, Jacob vs UMass Lowell (Mar 16, 2019)
Triples:	ī	(8 games )
Home runs:	3	Kremer, Kris vs Duke (Mar 02, 2019 at Bradenton, Fla.)
Total bases:	13	Kremer, Kris vs Duke (Mar 02, 2019 at Bradenton, Fla.)
Walks:	3	(5 games )
Strikeouts:	4	Homer, Gavin vs Duke (Mar 02, 2019 at Bradenton, Fla.)
otimoodts.	4	Sbranti, Shea at Purdue (Mar 31, 2019)
	4	Sbranti, Shea at Indiana (Apr 05, 2019)
Sac hits:	1	(6 games )
Sac flies:	i	(14 games )
Stolen bases:	i	(32 games )
Hit by pitch:	2	Homer, Gavin at UCF (Mar 08, 2019)
Caught stealing:	1	(16 games)
Runners LOB:	7	Kremer, Kris vs UMass Lowell (Mar 16, 2019)
Fielding	,	Merrer, Mis vs or lass Edwer (Har 10, 2015)
Putouts:	16	Sloniger, Ryan vs Minnesota (Mar 23, 2019)
Assists:	5	Biasi. Dante at Purdue (Mar 29, 2019)
Errors:	2	(7 games )
Passed balls:	1	(7 games )
	- 1	(7 garries )
Pitching	0.0	M   E : E : C   I / E   25 2020   C   N (C)
Innings pitched:	8.2	Mock, Eric vs Fairfield (Feb 25, 2019 at Cary, N.C.)
Runs allowed:	6	Dees, Bailey vs Duke (Mar 02, 2019 at Bradenton, Fla.)
	6	Shingledecker, Tyl vs Youngstown State (Apr 09, 2019)
Earned runs:	6	Dees, Bailey vs Duke (Mar 02, 2019 at Bradenton, Fla.)
Walks allowed:	5	Bartels, Cole vs Binghamton (Mar 26, 2019)
Strikeouts:	13	Biasi, Dante vs UMass Lowell (Mar 15, 2019)
Hits allowed:	8	Mock, Eric vs Minnesota (Mar 24, 2019)
5 11 11 1	8	Mellott, Mason vs Youngstown State (Apr 09, 2019)
Doubles allowed:	5	Mellott, Mason vs Duke (Mar 02, 2019 at Bradenton, Fla.)
T: 1 11 1	3	Virbitsky, Kyle at Indiana (Apr 06, 2019)
Triples allowed:	2	Mock, Eric vs Fairfield (Feb 25, 2019 at Cary, N.C.)
	2	Freilich, Jared vs St. Bonaventure (Apr 03, 2019)
Homers allowed:	2	Dees, Bailey vs Duke (Mar 02, 2019 at Bradenton, Fla.)
11011	2	Mock, Eric vs Minnesota (Mar 24, 2019)
Wild pitches:	5	Mock, Eric vs Monmouth (Feb 17, 2019 at Cary, NC)
1001	3 3 2 2 2 2 2 3 3	Gambino, Ralph vs Pittsburgh (Apr 10, 2019)
Hit batters:	2	(4 games )

### **OPPONENT TEAM GAME HIGHS**

Batting		
At bats:	47	vs St. Bonaventure (Apr 03, 2019)
Runs scored:	18	vs St. Bonaventure (Apr 03, 2019)
Hits:	21	vs St. Bonaventure (Apr 03, 2019)
RBIs:	14	vs St. Bonaventure (Apr 03, 2019)
Doubles:	5	vs Duke (Mar 02, 2019 at Bradenton, Fla.)
	5	vs St. Bonaventure (Apr 03, 2019)
Triples:	5 5 3 2	vs Youngstown State (Apr 09, 2019)
Home runs:	2 30	(5 games )
Total bases:		vs St. Bonaventure (Apr 03, 2019)
Walks:	11	vs Duke (Mar 01, 2019 at Bradenton, Fla.)
Strikeouts: Sac hits:	17	vs Minnesota (Mar 23, 2019) at Purdue (Mar 29, 2019)
Sac flies:	J /	vs Duke (Mar 01, 2019 at Bradenton, Fla.)
Stolen bases:	7	vs Bucknell (Apr 02, 2019)
Stoleli bases.	3 4 3 3 5 2	vs Youngstown State (Apr 09, 2019)
Hit by pitch:	5	vs Pittsburgh (Apr 10, 2019)
Caught stealing:	2	vs Fairfield (Feb 24, 2019 at Carv. N.C.)
Runners LOB:	17	vs Pittsburgh (Apr 10, 2019)
Hit into DP:	3	vs Binghamton (Mar 26, 2019)
Fielding		
Putouts:	32	vs Fairfield (Feb 24, 2019 at Cary, N.C.)
Assists:	13	vs Fairfield (Feb 24, 2019 at Cary, N.C.)
Errors:	4	at Pittsburgh (Mar 12, 2019)
	4	vs Bucknell (Apr 02, 2019)
Passed balls:	2	at Indiana (Apr 06, 2019)
DPs turned:	5	vs Duke (Mar 03, 2019 at Bradenton, Fla.)
Pitching	10.0	E: ( 11/E   24 2010   C   NG)
Innings pitched:	10.2	vs Fairfield (Feb 24, 2019 at Cary, N.C.)
Runs allowed: Farned runs:	16 16	vs Youngstown State (Apr 09, 2019)
Walks allowed:	10	vs Youngstown State (Apr 09, 2019) vs UMass Lowell (Mar 17, 2019)
walks allowed.	10	vs Orlass Lowell (Mar 17, 2019) vs Bucknell (Apr 02, 2019)
Strikeouts:	16	at Indiana (Apr 06, 2019)
Hits allowed:	13	(4 games )
Doubles allowed:	6	at Pittsburgh (Mar 12, 2019)
Triples allowed:		vs UMass Lowell (Mar 16, 2019)
Homers allowed:	3	vs Duke (Mar 02, 2019 at Bradenton, Fla.)
	3	at UCF (Mar 10, 2019)
Wild pitches:	3 3 3 3 4	vs Bucknell (Apr 02, 2019)
1001 0	5	at Indiana (Apr 06, 2019)
Hit batters:	4	vs UMass Lowell (Mar 15, 2019)

OPPONE	11	IT INDIV. GAME HIGHS
Batting		
At bats:	6	(8 games )
Runs scored:	6	Henshaw vs St. Bonaventure (Apr 03, 2019)
Hits:	5	Higgins vs St. Bonaventure (Apr 03, 2019)
11101	5	SWARMER, D. vs Youngstown State (Apr 09, 2019)
RBIs:	6	Taylor, K. vs Duke (Mar 03, 2019 at Bradenton, Fla.)
	6	Higgins vs St. Bonaventure (Apr 03, 2019)
Doubles:	1	(44 games )
Triples:	2	Gethings vs Fairfield (Feb 25, 2019 at Cary, N.C.)
	2	DICKERSON, D vs Youngstown State (Apr 09, 2019)
Home runs:	2	Taylor, K. vs Duke (Mar 03, 2019 at Bradenton, Fla.)
Total bases:	9	Alejo, R. at UCF (Mar 09, 2019)
Walks:	3	Koniencki, C vs Monmouth (Feb 17, 2019 at Cary, NC)
	3	Trenholm vs Binghamton (Mar 26, 2019)
	2 9 3 3 5 2	WIERSMA, T. vs Youngstown State (Apr 09, 2019)
Strikeouts:	5	FARRAR, Z. vs Youngstown State (Apr 09, 2019)
Sac hits:	2	NASONTI, L. vs Youngstown State (Apr 09, 2019)
Sac flies:	1	(10 games )
Stolen bases:	3	GLENN, B. vs Youngstown State (Apr 09, 2019)
Hit by pitch:		Marren vs Bucknell (Apr 02, 2019)
	2	Ashley at Indiana (Apr 06, 2019)
Carralla ata alfa an		O'Farrell vs Pittsburgh (Apr 10, 2019)
Caught stealing: Runners LOB:	1 5	(10 games ) Ryan, T. vs Fairfield (Feb 24, 2019 at Cary, N.C.)
Rufflers LOB.	5	Stanke vs Minnesota (Mar 24, 2019)
	5	POWERS at Purdue (Mar 29, 2019)
min latin n	J	POWERS at Fuldue (Irial 25, 2015)
Fielding Putouts:	16	Cross at Indiana (Apr OC 2010)
Assists:	6	Cross at Indiana (Apr 06, 2019) Gethings vs Fairfield (Feb 24, 2019 at Cary, N.C.)
A351515.	6	Walker at Indiana (Apr 06, 2019)
Frrors:		(6 games )
Passed balls:	2	Cross at Indiana (Apr 06, 2019)
	_	C1033 at III didila (Api 00, 2013)
Pitching Innings pitched:	7.0	Metelski vs UMass Lowell (Mar 15, 2019)
minings pittineu.	7.0	
	7.0	
Runs allowed:	8	SNYDER, J. vs Youngstown State (Apr 09, 2019)
Earned runs:	8	SNYDER, J. vs Youngstown State (Apr 09, 2019)
Walks allowed:	7	Fusco vs UMass Lowell (Mar 17, 2019)
Strikeouts:	13	Saalfrank at Indiana (Apr 06, 2019)
Hits allowed:	10	Williams, C. at UCF (Mar 08, 2019)
11100011001	10	Rand vs UMass Lowell (Mar 16, 2019)
Doubles allowed:	4	Schuermann G at UCF (Mar 09, 2019)
Triples allowed:	2	Rand vs UMass Lowell (Mar 16, 2019)
Homers allowed:	1	(17 games )
Wild pitches:	3	Saalfrank at Indiana (Apr 06, 2019)
Hit batters:	4	Metelski vs UMass Lowell (Mar 15, 2019)

	LAST TIME
INDIVIDUAL	
	Kris Kremer (4); at UCF, Mar. 10, 201J.C. Coban (5); at Houston Baptist, Mar. 8, 201
7 At Bats in a GameAaron No	ovak (7), James Coates (7), Greg Guers (7); Illinois, Apr. 25, 20
Runs in a Game	Tommy Gibson (4); Xavier, May 11, 20
	Jacob Padilla (2); UMass Lowell, Mar. 16, 20 Cory Wine (3); Bucknell, Apr. 25, 200
	Lance Thompson (2); Illinois, May 1, 200
3 Home Runs in a Game Back-to-Back Home Runs Lead Off Home RunGavin H. Grand SlamGavin H.	Kris Kremer (3); vs. No. 21 Duke, Mar. 2, 20  Kris Kremer (3); vs. No. 21 Duke, Mar. 2, 20  Gavin Homer & Jordan Bowersox; at UCF, Mar. 10, 20  Gavin Homer, vs. No. 21 Duke, Mar. 2, 20  omer (2 outs, Bot 11, None on, Tied); Fairfield, Feb. 24, 2019 (6)  Gavin Homer; at UCF, Mar. 10, 20  Kris Kremer; Pitt, Apr. 10, 20
7 RBIs in a Game	Kris Kremer (6); vs. No. 21 Duke, Mar. 2, 20 ————————————————————————————————————
	Kris Kremer (13); vs. No. 21 Duke, Mar. 2, 20
4 Strikeouts in a Game 5 Strikeouts in a Game	Derek Orndorff (4); Cornell, Mar. 29, 20 Shea Sbranti (4); at Indiana, Apr. 5, 20 Ryan Clark (5); at Iowa, May 7, 20
	Mason Nadeau (3); at Rutgers, Mar. 25, 20 Ray Lopez (4); Lock Haven, Apr. 4, 19
2 Hit By Pitch in a Game	
Complete Game	Dante Biasi (7.0 IP); Xavier, May 11, 20
Complete Game Shutout Complete Game in a Big Ten Game Complete Game by a Freshman ndividual No Hitter 9 innings Combined Shutout	Dante Biasi (7.0 IP); Xavier, May 11, 20 Greg Welsh (9.0 IP); Michigan State, May 17, 20 Justin Hagenman (8.0 IP); at Indiana, May 13, 20 Dante Biasi (7.0 IP); Xavier, May 11, 20 Stephen Hill (9.0 IP); lowa, Apr. 21, 20 Bailey Dees & Tyler Shingledecker; vs. Monmouth, Feb, 16, 20
0+ Strikeouts in a Game2+ Strikeouts in a Game	Dante Biasi (12); Minnesota, Mar. 23, 20 Dante Biasi (12); Minnesota, Mar. 23, 20
	Ryan Sloniger; vs. Pittsburgh, May 8, 20Schuyler Bates; at Pittsburgh, Apr. 5, 20
TEAM Scored 20+ RunsScored 30+ Runs	
Fotaled 15+ Hits in a Game	
5+ Strikeouts on Offense	
6+ Doubles 2+ Triples	
	4; Illinois, May 12, 20 8; NYIT, Mar. 19, 20
Shut Out Shut Out - At home	
Was Shut Out Was Shut Out - At home	at Purdue, Mar. 29, 20 Ohio State, Apr. 13, 20 at Purdue, Mar. 29, 20
Swept a Conference Series	at Northwestern, Apr. 15-17, 20 at Purdue, Mar. 29, 31, 20
Swept a Non-Conference Series	
Valked 0 Valked 10+	
Struck Out 10+	
Walk Off Win	UMass Lowell (10th - Single - Ryan Ford), Mar. 17, 20 at Purdue (10th - Sacrifice Fly - Cole McKenzie), Mar. 31, 20
Furned a Triple Play	Michigan State, May 6, 20
Won Both Games in a Doubleheader	
	at Indiana, Apr. 6, 20 vs. NYIT, Mar. 11, 20
Won in Extra Innings	UMass Lowell, Mar. 17, 2019 (1
LUST IN EXTLA INNINGS	at Purdue, Mar. 31, 2019 (1

### STARTING LINEUPS

BY POSITION (Team V	V-L record v	when starter)
PITCHER:		
38 Biasi, Dante	8	(5-3)
44 Dees, Bailey	8	(5-3)
12 Mock, Eric	6	(2-4)
25 Larkin, Conor	3	(2-1)
3 Bartels, Cole	3	(2-1)
36 Shingledecker, Ty	1	(1-0)
CATCHER:		
11 Sloniger, Ryan	14	(7-7)
39 Padilla, Jacob	13	(8-5)
27 Sbranti, Shea	2	(2-0)
FIRST BASE:		
9 Hendershot, Parke		
11 Sloniger, Ryan	3	(3-0)
27 Sbranti, Shea	1	(1-0)
SECOND BASE:		
40 Homer, Gavin		
23 Kremer, Kris	10	(4-6)
4 Klemann, Connor	1	(0-1)
THIRD BASE:		
4 Klemann, Connor	16	(10-6)
33 Williams, Justin	13	(7-6)
SHORTSTOP:		
2 Hughes, Conlin	27	(17-10)
7 Payton, Isaiah	1	(0-1)
23 Kremer, Kris	1	(0-1)
LEFT FIELD:		
23 Kremer, Kris		
40 Homer, Gavin		
20 Nadeau, Mason		
34 Ford, Ryan		
14 Hippenhammer, Mac	1	(0-1)
CENTER FIELD:		
13 Bowersox, Jordan	29	(17-12)
RIGHT FIELD:		
14 Hippenhammer, Mac	14	(5-9)
17 Robison, Curtis	10	(9-1)
34 Ford, Ryan	3	(1-2)
23 Kremer, Kris	2	(2-0)
DESIGNATED HITTER:		
34 Ford, Ryan		
11 Sloniger, Ryan		
27 Sbranti, Shea		
9 Hendershot, Parke		
39 Padilla, Jacob		
14 Hippenhammer, Mac	2	(2-0)
40 Homer, Gavin	I	(U-1)
20 Nadeau, Mason		
4 Klemann, Connor	I	(I-U)

LEADOFF:	L record when	starter,
40 Homer, Gavin	.19	(10-9)
23 Kremer, Kris		
34 Ford. Rvan	. 2	(1-1)
13 Bowersox, Jordan	1	(0-1)
2ND SPOT:		
13 Bowersox, Jordan		
27 Sbranti, Shea		
11 Sloniger, Ryan4 Klemann, Connor	. 3	(Z-I)
34 Ford, Ryan		(0-1)
3RD SPOT:		(0 1)
9 Hendershot, Parke	.12	(7-5)
23 Kremer, Kris	.7	(3-4)
4 Klemann, Connor	.6	(6-0)
13 Bowersox, Jordan 34 Ford, Ryan40 Homer, Gavin40	.2	(1-1)
34 Ford, Ryan	1	(0-1)
40 Homer, Gavin	1	(0-1)
CLEANUP:		
9 Hendershot, Parke		
11 Sloniger, Ryan	.5	(2-5)
23 Kremer, Kris 4 Klemann, Connor 34 Ford, Ryan	.5	(2-1)
74 Ford Dyan	. J 1	(Z-I) (O 1)
54 FOIG, RYAIT		(U-1)
11 Sloniger, Ryan	9	(5-4)
23 Kremer, Kris	.6	(2-4)
13 Bowersox, Jordan	.6	(6-0)
39 Padilla, Jacob	. 3	(1-2)
9 Hendershot, Parke	. 2	(1-1)
27 Shranti Shea	1	(0-1)
34 Ford, Ryan 20 Nadeau, Mason	1	(1-0)
20 Nadeau, Mason	1	(1-0)
6TH SPOT:	7	(4.7)
39 Padilla, Jacob		
4 Klemann, Connor 11 Sloniger, Ryan	. D	(4 O)
23 Kremer Kris	Δ	(2-2)
23 Kremer, Kris 17 Robison, Curtis	2	(2-0)
33 Williams, Justin	. 2	(1-1)
34 Ford, Ryan	. 2	(1-1)
40 Homer, Gavin	1	(0-1)
20 Nadeau, Mason	1	(1-0)
13 Bowersox, Jordan	1	(0-1)
7TH SPOT:		(0.0)
2 Hughes, Conlin	.8	(8-0)
14 Hippenhammer, Mac	. 6	(Z-4)
17 Robison, Curtis33 Williams, Justin	.4	(1-2)
39 Padilla, Jacob	. J	(1-2)
11 Sloniger, Ryan	2	(0-2)
4 Klemann, Connor	. 2	(1-1)
34 Ford, Ryan	1	(1-0)
8TH SPOT:		
2 Hughes, Conlin		
33 Williams, Justin	.6	(3-3)
17 Robison, Curtis	.4	(4-0)
34 Ford, Ryan	.2	(2-0)
39 Padilla, Jacob		
40 Homer, Gavin		
27 Sbranti, Shea 14 Hippenhammer, Mac		
20 Nadeau, Mason		
9TH SPOT:		(U-1)
2 Hughes, Conlin	.11	(7-4)
14 Hippenhammer, Mac	.9	(3-6)
40 Homer, Gavin	.5	(5-0)
33 Williams, Justin	. 2	(2-0)
7 Payton, Isaiah		
4 Klemann, Connor	1	(0-1)

BY LINEUP SPOT (Team W-L record when starter)

# **TEAM GAME-BY-GAME**

# Batting (All games)

Date	Opponent	ab	r	h	rbi	2b	3b	hr	tb	bb	ibb	sb	CS	hbp	sac	sf	gdp	k	ро	а	е	lob	avg
Feb 15	vs Monmouth	29	1	4	1	0	0	0	4	2	0	1	0	2	0	0	0	7	27	9	2	7	.138
Feb 16	vs Monmouth	30	7	8	6	1	0	0	9	7	0	1	1	1	1	0	1	8	27	6	1	8	.203
Feb 17	vs Monmouth	33	6	11	6	2	0	1	16	4	0	1	2	1	0	1	0	8	27	4	1	9	.250
Feb 24	vs Fairfield	36	5	8	4	1	0	1	12	5	1	1	0	1	1	2	1	6	33	12	3	8	.242
Feb 24	vs Fairfield	29	6	8	6	1	1	0	11	3	1	2	0	3	0	1	2	11	27	9	2	6	.248
Feb 25	vs Fairfield	27	4	4	3	0	0	1	7	0	0	3	2	3	1	0	0	7	27	7	0	3	.234
Mar 01	vs Duke	30	0	0	0	0	0	0	0	2	0	0	0	0	0	0	0	11	27	3	4	5	.201
Mar 02	vs Duke	35	8	11	8	2	0	3	22	4	0	2	1	0	0	0	0	13	27	9	1	7	.217
Mar 03	vs Duke	32	2	7	2	1	1	1	13	5	0	3	0	2	0	0	3	13	27	5	2	10	.217
Mar 08	at UCF	39	5	13	5	2	0	0	15	3	0	1	0	2	0	0	0	12	27	6	1	12	.231
Mar 09	at UCF	33	3	7	2	4	0	0	11	3	0	2	0	1	0	0	1	13	24	9	3	7	.229
Mar 10	at UCF	42	11	13	9	0	0	3	22	6	0	1	0	3	0	0	0	9	27	12	1	13	.238
Mar 12	at Pittsburgh	38	7	10	7	6	0	0	16	8	0	1	2	0	0	1	0	10	27	12	0	13	.240
Mar 15	UMASS LOWELL	23	3	4	3	0	0	1	7	2	0	1	2	4	2	1	0	5	27	10	0	5	.237
Mar 16	UMASS LOWELL	39	7	13	5	3	3	1	25	3	0	2	0	0	0	0	0	10	27	7	4	9	.244
Mar 17	UMASS LOWELL	29	3	4	3	0	0	0	4	10	0	1	0	1	0	1	1	9	30	16	0	13	.239
*Mar 23	MINNESOTA	31	1	5	1	1	0	0	6	3	0	0	0	0	0	0	1	9	27	6	4	7	.234
*Mar 24	MINNESOTA	34	5	7	5	2	0	0	9	5	0	2	1	0	0	0	0	10	27	9	4	7	.233
*Mar 24	MINNESOTA	31	6	6	6	1	0	1	10	5	0	0	0	0	0	1	1	5	27	9	0	4	.231
Mar 26	BINGHAMTON	31	5	10	5	2	0	0	12	3	0	0	2	1	0	1	0	10	27	11	0	7	.235
*Mar 29	at Purdue	31	0	4	0	1	1	0	7	2	0	0	0	1	0	0	0	13	24	14	2	7	.230
*Mar 31	at Purdue	36	1	10	1	1	0	0	11	3	0	0	1	0	0	0	2	15	29	11	1	8	.233
Apr 02	BUCKNELL	28	9	9	7	1	0	0	10	10	0	3	1	2	1	2	2	4	27	9	4	12	.236
Apr 03	ST. BONAVENTURE	38	6	11	5	3	0	0	14	4	0	0	0	0	0	0	0	6	27	8	4	9	.239
*Apr 05	at Indiana	34	3	8	3	2	0	1	13	5	0	0	0	0	0	0	0	11	27	6	0	9	.238
*Apr 06	at Indiana	30	3	7	3	0	0	0	7	3	0	0	1	2	0	1	2	7	24	8	0	6	.238
*Apr 06	at Indiana	33	2	6	1	1	1	1	12	2	0	1	0	0	0	0	1	16	24	3	0	6	.236
Apr 09	YOUNGSTOWN STATE	37	16	13	14	3	1	1	21	9	1	2	0	3	0	2	0	9	27	10	4	9	.241
Apr 10	PITTSBURGH	36	2	7	2	1_	0	1	11	3	0	1	0	0	0	0	0	14	27	7	3	10	.239
Totals		954	137	228	123	42	8	17	337	124	3	32	16	33	6	14	18	281	782	247	51	236	.239

# **TEAM GAME-BY-GAME**

Pitching (All games)

Date	Opponent	ip	h	r	er	bb	SO	2b	3b	hr	wp	bk	hbp	dp	ibb	score	W-l	SV	era
Feb 15	vs Monmouth	9.0	3	0	0	2	5	0	0	0	0	0	1	0	0	1-0	1-0	0	0.00
Feb 16	vs Monmouth	9.0	2	0	0	3	9	0	1	0	0	0	0	0	0	7-0	2-0	1	0.00
Feb 17	vs Monmouth	9.0	3	4	3	4	13	1	0	0	4	0	2	0	0	6-4	3-0	2	1.00
Feb 24	vs Fairfield	11.0	8	4	3	3	12	3	0	0	1	0	1	1	0	5-4	4-0	2	1.42
Feb 24	vs Fairfield	9.0	7	5	4	4	13	0	0	2	0	0	1	0	0	6-5	5-0	3	1.91
Feb 25	vs Fairfield	9.0	4	2	2	2	6	0	2	0	1	0	0	0	0	4-2	6-0	4	1.93
Mar 01	vs Duke	9.0	8	14	10	11	12	2	1	1	1	1	3	0	0	0-14	6-1	4	3.05
Mar 02	vs Duke	9.0	11	7	7	1	9	5	0	2	0	0	1	2	0	8-7	7-1	4	3.53
Mar 03	vs Duke	9.0	12	9	9	5	11	2	1	2	1	0	2	0	0	2-9	7-2	4	4.12
Mar 08	at UCF	9.0	3	2	1	4	10	0	0	0	0	0	1	0	0	5-2	8-2	5	3.82
Mar 09	at UCF	8.0	8	5	5	4	10	1	1	2	1	0	2	1	0	3-5	8-3	5	3.96
Mar 10	at UCF	9.0	9	5	4	2	5	1	0	0	0	0	3	0	0	11-5	9-3	5	3.96
Mar 12	at Pittsburgh	9.0	10	3	3	2	10	1	0	0	0	0	1	1	0	7-3	10-3	6	3.89
Mar 15	UMASS LOWELL	9.0	4	1	1	3	15	1	0	0	0	0	0	0	0	3-1	11-3	7	3.69
Mar 16	UMASS LOWELL	9.0	7	6	3	6	14	2	0	0	0	0	0	0	1	7-6	12-3	7	3.64
Mar 17	UMASS LOWELL	10.0	9	2	2	6	10	2	0	0	0	0	0	1	0	3-2	13-3	7	3.51
*Mar 23	MINNESOTA	9.0	5	5	1	2	17	2	0	0	0	0	1	0	0	1-5	13-4	7	3.37
*Mar 24	MINNESOTA	9.0	12	7	5	4	9	2	0	1	0	0	0	0	0	5-7	13-5	7	3.46
*Mar 24	MINNESOTA	9.0	11	8	8	5	8	2	0	2	0	0	0	1	0	6-8	13-6	7	3.69
Mar 26	BINGHAMTON	9.0	9	3	3	8	14	2	0	0	0	0	1	3	0	5-3	14-6	7	3.66
*Mar 29	at Purdue	8.0	8	1	1	3	7	1	0	0	0	0	1	2	1	0-1	14-7	7	3.55
*Mar 31	at Purdue	9.2	5	2	1	5	9	1	0	0	4	0	1	0	0	1-2	14-8	7	3.43
Apr 02	BUCKNELL	9.0	4	3	2	9	10	0	0	0	1	0	2	1	0	9-3	15-8	7	3.36
Apr 03	ST. BONAVENTURE	9.0	21	18	15	6	10	5	2	0	1	0	2	0	0	6-18	15-9	7	3.85
*Apr 05	at Indiana	9.0	2	0	0	1	12	1	0	0	0	0	2	0	0	3-0	16-9	8	3.69
*Apr 06	at Indiana	8.0	11	5	5	2	8	3	0	1	0	0	1	1	0	3-5	16-10	8	3.76
*Apr 06	at Indiana	8.0	4	3	3	2	10	1	0	0	1	0	3	0	0	2-3	16-11	8	3.75
Apr 09	YOUNGSTOWN STATE	9.0	17	15	11	4	13	1	3	0	0	0	1	0	0	16-15	17-11	8	4.01
Apr 10	PITTSBURGH	9.0	10	7	6	7	12	2	0	0	3	0	5	0	1	2-7	17-12	8	4.07
Totals		260.2	227	146	118	120	303	44	11	13	19	1	38	14	3	137-146	17-12	8	4.07

### LAST 10 STATS

Record: 4-6 Home: 3-2 Away: 1-4 Big Ten: 1-4

Player	avg	gp-gs	ab	r	h	2b	3b	hr	rbi	tb	slg%	bb	hp	so	gdp	ob%	sf	sh	sb-att	ро	а	е	fld%
13 Bowersox, Jordan	.359	10-10	39	6	14	2	1	0	6	18	.462	7	0	6	0	.447	1	0	3-3	18	0	2	.900
33 Williams, Justin	.333	8-7	27	5	9	2	0	1	5	14	.519	2	1	5	0	.400	0	0	0-0	2	7	0	1.000
40 Homer, Gavin	.323	9-9	31	6	10	4	1	1	5	19	.613	5	3	8	0	.450	1	0	1-1	12	0	1	.923
2 Hughes, Conlin	.292	8-8	24	9	7	0	0	1	1	10	.417	5	1	7	1	.433	0	1	0-0	12	16	3	.903
14 Hippenhammer, Mac	.263	10-10	38	6	10	0	0	0	1	10	.263	2	1	12	1	.317	0	0	1-4	20	0	2	.909
11 Sloniger, Ryan	.259	8-8	27	0	7	3	0	0	3	10	.370	7	0	8	0	.400	1	0	0-0	55	10	1	.985
9 Hendershot, Parker	.231	10-10	39	4	9	0	1	0	6	11	.282	2	2	12	0	.295	1	0	0-0	70	2	0	1.000
23 Kremer, Kris	.179	10-10	39	3	7	1	0	1	6	11	.282	7	0	14	2	.304	0	0	2-2	14	20	1	.971
20 Nadeau, Mason	.500	1-0	2	0	1	0	0	0	0	1	.500	0	0	1	0	.500	0	0	0-0	2	0	1	.667
7 Payton, Isaiah	.250	2-1	4	1	1	1	0	0	1	2	.500	1	0	3	0	.400	0	0	0-0	1	2	2	.600
39 Padilla, Jacob	.200	5-5	15	2	3	1	0	0	0	4	.267	3	0	6	0	.333	0	0	0-0	46	2	2	.960
4 Klemann, Connor	.188	5-4	16	0	3	1	0	0	2	4	.250	0	1	10	0	.235	0	0	0-1	6	7	0	1.000
34 Ford, Ryan	.143	8-5	21	4	3	0	0	0	4	3	.143	2	0	4	2	.200	2	0	0-0	0	0	0	.000
27 Sbranti, Shea	.083	4-3	12	1	1	0	0	0	1	1	.083	1	0	9	1	.154	0	0	0-0	1	0	0	1.000
15 Riggins, Austin	.000	1-0	0	0	0	0	0	0	0	0	.000	0	0	0	0	.000	0	0	0-1	0	0	0	.000
22 Orndorff, Derek	.000	3-0	0	0	0	0	0	0	0	0	.000	0	0	0	0	.000	0	0	0-0	1	0	0	1.000
Totals	.254	10	334	47	85	15	3	4	41	118	.353	44	9	105	7	.351	6	1	7-12	263	87	18	.951
Opponents	.268	10	340	57	91	17	5	1	48	121	.356	47	19	105	4	.385	2	8	10-13	266	83	11	.969

LOB - Team (83), Opp (98). DPs turned - Team (7), Opp (7). CI - Team (2), Sloniger 1, Padilla 1, Opp (2). IBB - Team (1), Sloniger 1, Opp (2). Picked off - Kremer 1.

### (Last 10 Sorted by Earned run avg)

Player	era	w-l	арр	gs	cg	sho	sv	ip	h	r	er	bb	so	2b	3b	hr	b/avg	wp	hp	bk	sfa	sha
38 Biasi, Dante	0.73	1-1	2	2	0	0/1	0	12.1	9	1	1	3	15	2	0	0	.214	0	2	0	0	2
12 Mock, Eric	2.45	0-0	2	2	0	0/0	0	11.0	7	3	3	5	15	0	0	1	.179	2	2	0	0	0
18 Mellott, Mason	3.27	0-0	4	0	0	0/1	1	11.0	12	5	4	4	8	0	1	0	.300	1	1	0	0	3
36 Shingledecker, Tyler	3.48	0-0	4	1	0	0/0	0	10.1	7	8	4	8	16	2	1	0	.184	1	2	0	0	0
25 Larkin, Conor	1.86	1-1	3	1	0	0/0	0	9.2	10	2	2	2	13	2	0	0	.263	1	3	0	0	1
44 Dees, Bailey	2.84	0-0	2	2	0	0/0	0	6.1	3	2	2	4	9	0	0	0	.130	0	2	0	0	0
42 Virbitsky, Kyle	6.48	1-4	5	0	0	0/0	0	8.1	12	9	6	3	7	4	0	0	.343	1	2	0	1	1
28 Gagnon, Hutch	9.53	0-0	5	0	0	0/0	0	5.2	8	6	6	2	7	1	1	0	.308	0	2	0	0	0
49 Freilich, Jared	9.82	1-0	5	0	0	0/0	0	7.1	12	10	8	6	9	0	2	0	.364	1	1	0	0	0
3 Bartels, Cole	15.00	0-0	2	2	0	0/0	0	3.0	5	5	5	7	4	2	0	0	.357	0	1	0	0	0
6 Gambino, Ralph	18.00	0-0	2	0	0	0/0	0	2.0	2	4	4	2	1	1	0	0	.333	3	1	0	1	1
41 Hodgens, Blake	27.00	0-0	1	0	0	0/0	0	0.1	1	1	1	1	1	1	0	0	.500	0	0	0	0	0
37 Miller, Steven	27.00	0-0	1	0	0	0/0	0	0.1	3	1	1	0	0	2	0	0	.750	0	0	0	0	0
Totals	4.83	4-6	10	10	0	1/1	1	87.2	91	57	47	47	105	17	5	1	.268	10	19	0	2	8
Opponents	4.47	6-4	10	10	0	1/1	4	88.2	85	47	44	44	105	15	3	4	.254	14	9	5	6	1

PB - Team (0), Opp (7). Pickoffs - Team (2), Shingledecke 1, Virbitsky 1, Opp (1). SBA/ATT - Sloniger (5-8), Mellott (4-5), Padilla (5-5), Dees (2-2), Shingledecke (2-2), Mock (0-1), Biasi (0-1), Virbitsky (1-1), Bartels (1-1).

### **BIG TEN STATS**

Record: 1-7 Home: 0-3 Away: 1-4 Big Ten: 1-7

Player	avg	gp-gs	ab	r	h	2b	3b	hr	rbi	tb	slg%	bb	hp	so	gdp	ob%	sf	sh	sb-att	ро	а	е	fld%
40 Homer, Gavin	.310	8-8	29	4	9	3	1	1	4	17	.586	3	1	5	0	.382	1	0	1-1	9	6	4	.789
13 Bowersox, Jordan	.294	8-8	34	3	10	1	1	0	2	13	.382	2	0	6	0	.333	0	0	1-1	15	0	0	1.000
14 Hippenhammer, Mac	.292	7-7	24	3	7	1	0	0	2	8	.333	3	0	7	1	.370	0	0	0-3	14	0	0	1.000
11 Sloniger, Ryan	.280	7-7	25	2	7	1	0	1	2	11	.440	3	0	6	1	.357	0	0	0-0	60	9	1	.986
9 Hendershot, Parker	.250	8-8	28	2	7	0	0	0	2	7	.250	2	1	6	0	.323	0	0	0-0	57	2	0	1.000
23 Kremer, Kris	.179	8-8	28	2	5	2	0	0	2	7	.250	6	0	10	2	.324	0	0	1-1	16	13	0	1.000
2 Hughes, Conlin	.167	8-8	24	2	4	0	0	1	2	7	.292	4	0	10	1	.286	0	0	0-0	10	11	0	1.000
																				•			
33 Williams, Justin	.111	5-5	18	1	2	0	0	0	1	2	.111	1	0	8	0	.158	0	0	0-0	0	1	2	.333
39 Padilla, Jacob	.100	3-3	10	0	1	1	0	0	1	2	.200	1	0	5	0	.182	0	0	0-0	20	0	1	.952
34 Ford, Ryan	.059	7-4	17	1	1	0	0	0	1	1	.059	1	0	6	1	.105	1	0	0-0	2	0	1	.667
4 Klemann, Connor	.000	5-3	12	1	0	0	0	0	0	0	.000	1	1	8	1	.143	0	0	0-0	4	7	0	1.000
27 Sbranti, Shea	.000	2-2	8	0	0	0	0	0	0	0	.000	0	0	8	0	.000	0	0	0-0	0	0	0	.000
20 Nadeau, Mason	.000	2-1	3	0	0	0	0	0	1	0	.000	1	0	1	0	.250	0	0	0-0	0	0	0	.000
22 Orndorff, Derek	.000	1-0	0	0	0	0	0	0	0	0	.000	0	0	0	0	.000	0	0	0-0	1	0	0	1.000
Totals	.204	8	260	21	53	9	2	3	20	75	.288	28	3	86	7	.287	2	0	3-6	209	66	11	.962
Opponents	.228	8	254	31	58	13	0	4	29	83	.327	24	9	80	2	.314	3	7	5-9	219	72	6	.980

LOB - Team (54), Opp (58). DPs turned - Team (4), Opp (7). CI - Team (1), Sloniger 1, Opp (1). IBB - Team (0), Opp (1). Picked off - Kremer 1.

### (Big Ten games only Sorted by Earned run avg)

Player	era	w-l	арр g	js	cg	sho	sv	ip	h	r	er	bb	so	2b	3b	hr	b/avg	wp	hp	bk	sfa	sha
38 Biasi, Dante	0.49	1-2	3	3	0	0/1	0	18.1	12	5	1	4	27	3	0	0	.188	0	3	0	1	4
18 Mellott, Mason	1.46	0-1	4	0	0	0/1	1	12.1	9	3	2	3	10	1	0	1	.205	1	1	0	0	1
44 Dees, Bailey	5.00	0-0	2	2	0	0/0	0	9.0	9	6	5	4	10	1	0	0	.265	0	2	0	1	2
12 Mock, Eric	5.02	0-1	3	3	0	0/0	0	14.1	15	8	8	7	20	1	0	3	.268	2	2	0	0	0
28 Gagnon, Hutch	0.00	0-0	2	0	0	0/0	0	2.1	0	0	0	0	2	0	0	0	.000	0	0	0	0	0
49 Freilich, Jared	0.00	0-0	1	0	0	0/0	0	1.0	0	0	0	0	0	0	0	0	.000	0	0	0	0	0
36 Shingledecker, Tyler	0.00	0-0	2	0	0	0/0	0	0.2	0	1	0	2	1	0	0	0	.000	0	0	0	0	0
25 Larkin, Conor	3.38	0-1	2	0	0	0/0	0	5.1	4	2	2	1	7	2	0	0	.200	1	1	0	0	0
42 Virbitsky, Kyle	8.53	0-2	3	0	0	0/0	0	6.1	9	6	6	3	3	5	0	0	.360	1	0	0	1	0
Totals	3.10	1-7	8	8	0	1/1	1	69.2	58	31	24	24	80	13	0	4	.228	5	9	0	3	7
Opponents	2.34	7-1	8	8	0	1/1	6	73.0	53	21	19	28	86	9	2	3	.204	7	3	2	2	0

PB - Team (1), Sloniger 1, Opp (4). Pickoffs - Team (1), Shingledecke 1, Opp (1). SBA/ATT - Sloniger (2-6), Mellott (2-3), Padilla (3-3), Mock (0-2), Dees (2-2), Biasi (0-1), Virbitsky (1-1).

### **SEASON STATS**

Record: 17-12 Home: 6-5 Away: 4-5 Neutral: 7-2 Big Ten: 1-7

Player	avg	gp-gs	ab	r	h	2b	3b	hr	rbi	tb	slg%	bb	hp	so	gdp	ob%	sf	sh	sb-att	ро	а	е	fld%
13 Bowersox, Jordan	.327	29-29	110	21	36	5	1	2	11	49	.445	11	5	21	0	.409	1	1	7-8	66	1	3	.957
9 Hendershot, Parker	.265	29-29	113	13	30	2	2	0	14	36	.319	7	2	31	1	.317	1	1	3-4	168	12	3	.984
40 Homer, Gavin	.255	28-28	98	16	25	9	1	4	16	48	.490	13	6	27	1	.370	2	1	5-7	44	36	10	.889
23 Kremer, Kris	.250	29-29	108	16	27	5	2	4	20	48	.444	20	1	36	2	.369	1	0	6-7	60	26	1	.989
11 Sloniger, Ryan	.226	23-23	84	7	19	3	0	2	12	28	.333	12	2	22	4	.333	1	0	0-0	161	17	1	.994
2 Hughes, Conlin	.200	27-27	85	14	17	2	0	1	11	22	.259	13	3	30	2	.327	0	2	3-5	43	42	8	.914
14 Hippenhammer, Mac	.297	19-17	64	8	19	2	0	0	4	21	.328	5	1	19	1	.357	0	0	2-6	24	0	2	.923
33 Williams, Justin	.280	18-13	50	6	14	3	0	2	11	23	.460	4	2	13	0	.357	0	0	1-2	4	18	2	.917
39 Padilla, Jacob	.217	17-15	46	5	10	4	0	0	1	14	.304	10	5	14	1	.410	0	0	0-0	136	14	3	.980
7 Payton, Isaiah	.200	3-1	5	1	1	1	0	0	1	2	.400	1	0	3	0	.333	0	0	0-0	1	2	2	.600
34 Ford, Ryan	.186	17-11	43	11	8	1	1	0	6	11	.256	9	0	8	2	.309	3	0	1-1	2	0	1	.667
4 Klemann, Connor	.185	21-18	65	7	12	4	0	0	4	16	.246	11	2	23	1	.321	0	1	4-5	13	25	3	.927
20 Nadeau, Mason	.176	9-3	17	4	3	0	1	1	5	8	.471	2	0	6	1	.238	2	0	0-0	4	0	1	.800
17 Robison, Curtis	.152	11-10	33	3	5	1	0	1	4	9	.273	1	2	11	1	.216	1	0	0-1	20	1	3	.875
27 Sbranti, Shea	.071	9-8	28	3	2	0	0	0	3	2	.071	4	2	14	1	.222	2	0	0-1	27	1	1	.966
5 Gibson, Tommy	.000	2-0	2	0	0	0	0	0	0	0	.000	0	0	1	0	.000	0	0	0-0	0	0	0	.000
22 Orndorff, Derek	.000	10-0	2	0	0	0	0	0	0	0	.000	1	0	1	0	.333	0	0	0-0	4	0	0	1.000
15 Riggins, Austin	.000	4-0	1	2	0	0	0	0	0	0	.000	0	0	1	0	.000	0	0	0-1	0	0	0	.000
Totals	.239	29	954	137	228	42	8	17	123	337	.353	124	33	281	18	.342	14	6	32-48	782	247	51	.953
Opponents	.231	29	982	146	227	44	11	13	126	332	.338	120	38	303	9	.335	10	15	24-34	763	229	36	.965

LOB - Team (236), Opp (239). DPs turned - Team (14), Opp (19). CI - Team (2), Sloniger 1, Padilla 1, Opp (5). IBB - Team (3), Sloniger 1, Kremer 1, Klemann 1, Opp (3). Picked off - Padilla 1, Homer 1, Kremer 1.

### (All games Sorted by Earned run avg)

Player	era	w-l	арр	gs	cg	sho	sv	ip	h	r	er	bb	so	2b	3b	hr	b/avg	wp	hp	bk :	sfa	sha
38 Biasi, Dante	1.75	3-3	8	8	0	0/2	0	46.1	27	14	9	17	66	5	1	1	.169	0	6	1	3	4
18 Mellott, Mason	1.99	4-1	13	0	0	0/2	4	40.2	35	13	9	9	32	7	1	1	.227	1	2	0	0	4
12 Mock, Eric	2.83	2-1	6	6	0	0/0	0	35.0	22	11	11	11	41	1	2	3	.176	6	4	0	1	0
44 Dees, Bailey	4.38	2-1	8	8	0	0/1	0	39.0	36	21	19	12	46	5	2	4	.243	0	4	0	1	3
10 Mullins, Brendan	0.00	0-0	1	0	0	0/0	0	1.0	0	1	0	0	1	0	0	0	.000	0	2	0	2	0
25 Larkin, Conor	3.47	2-1	8	3	0	0/0	0	23.1	24	10	9	8	26	7	0	1	.267	2	5	0	0	1
42 Virbitsky, Kyle	4.43	2-4	12	0	0	0/0	2	22.1	22	17	11	14	22	6	1	1	.250	2	3	0	1	2
36 Shingledecker, Tyler	4.50	1-1	12	1	0	0/1	1	24.0	16	16	12	18	34	4	1	1	.188	1	4	0	0	0
41 Hodgens, Blake	6.75	0-0	2	0	0	0/0	0	1.1	2	1	1	3	4	1	0	0	.333	0	0	0	0	0
37 Miller, Steven	6.75	0-0	2	0	0	0/0	0	1.1	4	1	1	0	1	3	0	0	.500	1	0	0	0	0
28 Gagnon, Hutch	7.27	0-0	9	0	0	0/0	0	8.2	11	7	7	4	10	1	1	0	.289	1	3	0	0	0
49 Freilich, Jared	10.61	1-0	8	0	0	0/0	0	9.1	15	13	11	8	10	0	2	0	.357	2	2	0	0	0
3 Bartels, Cole	12.79	0-0	5	3	0	0/0	1	6.1	10	9	9	9	9	2	0	1	.345	0	1	0	0	0
6 Gambino, Ralph	22.50	0-0	3	0	0	0/0	0	2.0	3	8	5	4	1	2	0	0	.429	3	1	0	2	1
21 Taylor, Jeff	99.00	0-0	1	0	0	0/0	0	0.0	0	4	4	3	0	0	0	0		0	1	0	0	0
Totals	4.07	17-12	29	29	0	3/3	8	260.2	227	146	118	120	303	44	11	13	.231	19	38	1	10	15
Opponents	4.28	12-17	29	29	0	2/2	9	254.1	228	137	121	124	281	42	8	17	.239	27	33	12	14	6

PB - Team (7), Sloniger 4, Padilla 2, Sbranti 1, Opp (12). Pickoffs - Team (8), Shingledecke 3, Virbitsky 2, Mellott 1, Biasi 1, Larkin 1, Opp (3). SBA/ATT - Padilla (13-15), Sloniger (9-13), Dees (4-7), Biasi (3-6), Mellott (5-6), Mock (2-4), Shingledecke (3-4), Bartels (3-3), Virbitsky (2-2), Larkin (2-2), Sbranti (2-2).