PENN STATE 🍘 BASEBALI

5 College World Series Appearances 19 NCAA Tournament Appearances 1 Big Ten Championship

2019 GAME NOTES/#20

at Pittsburgh

UMASS LOWELL

UMASS LOWELL

UMASS LOWELL

UMASS LOWELL

MINNESOTA*

MINNESOTA *

MINNESOTA*

BINGHAMTON

at Purdue *

at Purdue *

at Purdue *

PENNSTATEBASEBALL/@PENNSTATEBASE/GOPSUSPORTS.COM

SCHEDOLE/RESULTS								
	13-6 OVERALL/O-3 BIG TEN							
DATE	DATE OPPONENT TIME/RES. TV/STR.							
FEBR	RUAI	RY (6-0)						
Fri.	15	vs. Monmouth 1	W, 1-0	W1				
Sat.	16	vs. Monmouth ¹	W, 7-0	W2				
Sun.	17	vs. Monmouth 1	W, 6-4	W3				
Sat.	23	vs. Fairfield ¹	Canceled	-				
Sun.	24	vs. Fairfield ¹	W, 5-4 (11)	W4				
		vs. Fairfield ¹	W, 6-5	W5				
Mon.	25	vs. Fairfield ¹	W, 4-2	W6				
MAR	CH (7-6)						
Fri.	1	vs. No. 21 Duke ²	L, 0-14	L1				
		vs. No. 21 Duke ²	W, 8-7	W1				
Sun.	3	vs. No. 21 Duke ²	L, 2-9	L1				
Fri.	8	at UCF	W, 5-2	W1				
Sat.	9	at UCF	L, 3-5	L1				
Sun.	10	at UCF	W, 11-5	W1				

W, 7-3

W, 3-1

W. 7-6

CANCELED

W. 3-2

L, 1-5

L, 5-7

L. 6-8

6:30 P.M.

6 p.m.

1 p.m.

1 p.m.

W2

W3

W4

W5

L1

L2

APRIL	(0-0)
~! N!E	(0 0)

29

30

Tue. 12

FRI. SAT. 16

SUN. 17

SAT. 23

SUN. 24

TUE. 26

Sun.

15

APRI	L (U	-0)		
TUE.	2	BUCKNELL	6:30 P.M.	
		ST. BONAVENTURE	6:30 P.M.	
Fri.	5	at Indiana *	6:05 p.m.	
Sat.	6	at Indiana *	2:05 p.m.	
Sun.	7	at Indiana *	1:05 p.m.	
TUE.	9	YOUNGSTOWN STATE	6:30 P.M.	
WED.	10	PITTSBURGH	6:30 P.M.	
FRI.	12	NEBRASKA *	6:30 P.M.	
SAT.	13	NEBRASKA *	6 P.M.	
SUN.	14	NEBRASKA *	NOON	
WED.	17	WEST VIRGINIA	6:30 P.M.	
Fri.	19	at Illinois *	8:30 p.m.	BTN
Sat.	20	at Illinois *	4 p.m.	
Sun.	21	at Illinois *	2 p.m.	
Tue.	23	at West Virginia	7 p.m.	
WED.	24	LAFAYETTE	6:30 P.M.	
FRI.	26	MARYLAND *	6:30 P.M.	
SAT.	27	MARYLAND *	2 P.M.	
SUN.	28	MARYLAND *	1 P.M.	

MAY (0-0)

FRI.	3	RUTGERS *	6:30 P.M.
SAT.	4	RUTGERS *	2 P.M.
SUN.	5	RUTGERS *	1 P.M.
WED.	8	TOWSON	6:30 P.M.
Fri.	10	at Ohio State *	6:35 p.m.
Sat.	11	at Ohio State *	3:05 p.m.
Sun.	12	at Ohio State *	1:05 p.m.
TUE.	14	MOUNT ST. MARY'S	6:30 P.M.
THUR.	16	ARIZONA	6:30 P.M.
FRI.	17	ARIZONA	6:30 P.M.
SAT.	18	ARIZONA	2 P.M.
Wad -Sun	22-26	Rig Ton Tournament 3	TRD

All times Eastern and subject to change

HOME GAMES | * Big Ten game 1 - USA Baseball National Training Center - Cary, N.C. 2 - IMG Academy - Bradenton, Fla.

3 - TD Ameritrade Park - Omaha, Neb.

PENN STATE (13-6, 0-3 B1G) VS. BINGHAMTON (8-9, 1-1 AE)

Tuesday, Mar. 25 - 6:30 p.m.

UNIVERSITY PARK, PA. MEDLAR FIELD AT LUBRANO PARK (5,406)

CC	COMPARISON				
Overall Conference	PSU 13-6 0-3	BING 8-9 1-1			
Avg. OBP Runs Hits 2B 3B HR RBI SB-ATT	.231 .337 90 143 27 5 13 82 25-36	.234 .316 72 137 27 2 7 64 13-19			
Errors Fielding Pct.	33 .954	16 .974			
ERA K BB Opp BA	3.69 198 73 .212	5.32 140 71 .284			

ES!	SENTIALS
Live Video:	BTN Plus
Live Audio:	GoPSUsports.com
Live Stats:	GoPSUsports.com
TV:	N/A
Radio:	State College's ESPN Radio 1450
	First Meeting
	L, 3-6, Apr. 10, 2017 L1
Tuesday Probabl	es
	RHP Luke Dziados (0-1, 4.15 ERA) HP Cole Bartels (0-0, 10.80 ERA)

STORYLINES

Penn State concludes a seven-game homestand with a Tuesday evening non-conference baseball game against

Good Start

- Despite a setback over the weekend, Penn State's 13-6 start is its best since starting with the same record
- The losses to Minnesota were Penn State's first consecutive losses of the season.
- Penn State is 6-0 in games decided by one run this season after going 5-13 in one-run games last season.

Pitching Prowess

- Penn State ranks among the national and Big Ten leaders in pitching with a WHIP of 1.21 (2nd Big Ten, 24th NCAA) and hits allowed per nine innings rate of 7.08 (1st Big Ten, 15th NCAA).
- Penn State's strikeout-to-walk ratio of 2.71 leads the Big Ten, and its 3.80 walks allowed per nine innings ranks fourth.
- Penn State's 3.69 ERA ranks fourth in the Big Ten and is a big improvement over last season's 5.52 ERA through the first 19 games.
- Penn State's bullnen has seen four different pitchers earn seven saves led by Mason Mellott (3) and Kyle Virbitsky (2)
- Dante Biasi and Conor Larkin combined for 17 strikeouts against Minnesota Saturday, marking the most strikeouts in a game for Penn State since at least 2004.

Sloniger Heating Up

- Senior catcher **Ryan Sloniger** has been Penn State's hottest hitter over the last 10 games, playing in seven.
- Sloniger has hit at a .346 clip (9-of-26) with a team-best two home runs. He also leads the team over the stretch with a .433 on-base percentage and .577 slugging percentage.
- Sloniger has homered in each of the last two weekends, with one against UMass Lowell and one against Minnesota.

Milestones

- Senior Jordan Bowersox tallied his team-best 150th career hit Sunday against Minnesota.
- Senior Ryan Sloniger is one home run shy of 10 for his career.
- Both Bowersox and Sloniger are two doubles shy of 25 for their respective careers.
- Bowersox is eight games played shy of 150, while Sloniger is 10 games shy. Fellow senior Conlin Hughes leads the team with 163 games played.
- Sophomore Dante Biasi surpassed 100 career strikeouts with his 12-strikeout effort against Minnesota and now has 102. Of those 102 career strikeouts in 96.1 career innings pitched and 19 starts, 25 of them have come in his last two starts (13.0 IP)
- Redshirt junior Eric Mock is Penn State's career leader for strikeouts with 107. He surpassed 100 with a sixstrikeout effort against No. 21 Duke on Mar. 3.
- Head coach Rob Cooper is four wins shy of 400 for his career.

Reaching Base

- Junior college transfer Jacob Padilla owns the team's longest reached base streak, reaching in all 12 games he's played this season.
- Kris Kremer owns the team's second-longest reached base streak at eight games. See Multiples & Streaks on Page 6

NUMERICAL ROSTER

No.	Name	Pos.	B/T	Yr.	Ht.	Wt.	Hometown/High School/Last College
2	Conlin Hughes	IF	R/R	Sr.	5-10	185	Holly Springs, N.C. / Holly Springs
3	Cole Bartels	RHP	R/R	R-So.	6-3	195	Belmont, Mass. / Belmont
4	Connor Klemann	IF	R/R	R-Jr.	5-10	185	Royersford, Pa. / Spring-Ford
5	Tommy Gibson	IF	R/R	So.	5-10	175	Williamstown, N.J. / Williamstown
6	Ralph Gambino	RHP	R/R	R-Fr.	5-10	185	Freehold, N.J. / Freehold Township
7	Isaiah Payton	IF	R/R	Fr.	6-1	195	Newark, Del. / The Episcopal Academy
9	Parker Hendershot	IF	R/R	So.	6-2	210	Barton, N.Y. / Tioga Central
10	Brendan Mullins	RHP	R/R	Fr.	6-4	180	Myrtle Beach, S.C. / Toms River North
11	Ryan Sloniger	C/IF	L/R	Sr.	5-11	200	Punxsutawney, Pa. / Punxsutawney Area
12	Eric Mock	RHP	R/R	R-Jr.	6-2	220	Shillington, Pa. / Governor Mifflin
13	Jordan Bowersox	OF	R/R	Sr.	5-10	180	Winter Springs, Fla. / Winter Springs
14	Mac Hippenhammer	OF	S/R	So.	5-11	177	Fort Wayne, Ind. / R. Nelson Snider
15	Austin Riggins	OF	R/R	Sr.	6-0	180	Greer, S.C. / Riverside
17	Curtis Robison	OF/IF	L/L	So.	6-2	225	Dillsburg, Pa. / Northern York
18	Mason Mellott	RHP	R/R	So.	6-0	190	State College, Pa. / State College Area
20	Mason Nadeau	OF	L/R	Jr.	5-10	175	Lansdale, Pa. / North Penn
21	Jeff Taylor	LHP	L/L	So.	6-2	195	Lancaster, Pa. / Penn Manor
22	Derek Orndorff	UTIL	R/R	So.	6-0	200	Mill Run, Pa. / Connellsville Area
23	Kris Kremer	IF	R/R	So.	5-10	166	Hershey, Pa. / Hershey
24	Joe Gunn	OF	L/L	Jr.	5-11	205	New Castle, Pa. / Union Area / St. Johns River State
25	Conor Larkin	RHP	R/R	So.	6-1	215	Royersford, Pa. / Spring-Ford Area
27	Shea Sbranti	C/IF	L/R	Sr.	6-0	210	Oakley, Calif. / Freedom / San Joaquin Delta
28	Hutch Gagnon	LHP	L/L	Fr.	6-2	200	Downingtown, Pa. / Downingtown East
31	Dylan Gargas	RHP	R/R	So.	6-5	220	San Diego, Calif. / Canyon Crest Academy / Grossmont College
33	Justin Williams	IF	R/R	Fr.	6-2	200	Mechanicsburg, Pa. / Cumberland Valley
34	Ryan Ford	IF	L/R	Fr.	6-2	190	Freehold, N.J. / Freehold Township
36	Tyler Shingledecker	LHP	R/L	Fr.	6-3	175	Huntersville, N.C. / Hough
37	Steven Miller	RHP	R/R	Fr.	6-1	185	Pittsburgh, Pa. / North Hills
38	Dante Biasi	LHP	L/L	R-So.	6-0	205	Hazle Township, Pa. / Hazleton Area
39	Jacob Padilla	C/IF	R/R	Jr.	5-11	223	Wylie, Texas / Wylie East / Murray State College
40	Gavin Homer	IF	R/R	Jr.	5-9	180	Battle Creek, Mich. / Lakeview / Kellogg C.C.
41	Blake Hodgens	LHP	L/L	Sr.	6-1	190	Tampa, Fla. / Gaither
42	Kyle Virbitsky	RHP	R/R	So.	6-6	235	Media, Pa. / Episcopal Academy
44	Bailey Dees	RHP	R/R	So.	6-7	240	Charlotte, N.C. / Hough
49	Jared Freilich	RHP	R/R	R-So.	6-6	235	Worcester, Mass. / Williston Northhampton / Polk State College

Coach	es/	Sta	aff
10) - I-	C

16	Rob Cooper	Head Coach	Sixth Season (Miami [Fla.], 1994)
45	Josh Newman	Assistant Coach, Pitching	Second Season (Ohio State, 2004)
1	Andre Butler	Assistant Coach, Hitting	Fourth Season (Eastern, 2012)
26	Dallas Burke	Volunteer Assistant Coach	First Season (Missouri Southern State, 2013)
	Austin Urban	Student Assistant Coach	First Season (Penn State, 2021)
	Jason Bradford	Performance Enhancement Coach	Third Season (Auburn, 2002)
	Sean Moore	Director of Operations/Player Develop	oment First Season (Iowa, 2015)
	Ben Kmetz	Athletic Trainer	Second Season (Northern Arizona, 2015)

ALPHABETICAL

- 3 Cole Bartels
- 38 Dante Biasi
- 13 Jordan Bowersox
- 44 Bailey Dees
- 34 Ryan Ford
- 49 Jared Freilich
- 28 Hutch Gagnon
- Ralph Gambino
- 31 Dylan Gargas
- 5 Tommy Gibson
- 24 Joe Gunn
- 9 Parker Hendershot
- 14 Mac Hippenhammer
- 41 Blake Hodgens
- 40 Gavin Homer
- 2 Conlin Hughes
- Connor Klemann
- 23 Kris Kremer
- 25 Conor Larkin
- 18 Mason Mellott
- 37 Steven Miller
- 12 Eric Mock
- 10 Brendan Mullins
- 20 Mason Nadeau
- 22 Derek Orndorff
- 39 Jacob Padilla
- 7 Isaiah Payton15 Austin Riggins
- 17 Curtis Robison
- 27 Shea Sbranti
- 36 Tyler Shingledecker
- 11 Ryan Sloniger
- 21 Jeff Taylor
- 42 Kyle Virbitsky
- 33 Justin Williams

PRO	NUN	CIAT	ION	GUI	DE

38	Dante Biasi	bee-AH-zee
49	Jared Freilich	FRY-lick
28	Hutch Gagnon	GAG-nun
31	Dylan Gargas	GAR-gus
4	Connor Klemann	KLEE-mun
37	Kris Kremer	Cramer
18	Mason Mellott	MEL-lot
20	Mason Nadeau	Nay-doh
17	Curtis Robison	ROB-i-son
28	Shea Sbranti	Seh-branti
11	Ryan Sloniger	SLON-i-gur

ROSTER BREAKDOWN BY STATE/PROVINCES

California -2 New Jersey - 3

Delaware - 1 New York - 1

Florida - 2 North Carolina - 3

Michigan - 1 Texas- 1

Indiana -1 Pennsylvania - 16

Massachusetts - 2 South Carolina - 2

ROSTER BREAKDOWN BY CLASS

Freshmen - 8 Sophomores - 15 Juniors - 6

Seniors - 6

ROSTER BREAKDOWN BY POSITION

Catchers - 3 Utility - 1

Infielders - 11 Left-Handed Pitchers - 5
Outfielders - 6 Right-Handed Pitchers -11

OUICK FACTS

GENERAL INFORMATION	
Location	University Park, Pa.
Founded	1855
Enrollment	46,270
Colors	Blue and White
Conference	
Nickname	Nittany Lions
President	Eric J. Barron
Director of Athletics	Sandy Barbour

TEAM INFORMATION

I	2018 Record	15-34
I	2018 Big Ten Record/Finish	3-21/13th
I	Postseason	None
I	Letterwinners Returning/Lost	20/8
I	Starting Batters Returning/Lost	7/2
I	Starting Pitchers Returning/Lost	1/2
I	Newcomers	12
I	All-Time Record (Years)	2036-1465-21 (131)
I	All-Time Big Ten Record (Years)	318-410 (28)
I	NCAA Tournament Appearances	19
I	NCAA Tournament Record	25-24
I	NCAA Super Regional Appearances	1
I	College World Series Appearances	
I	(1952, 1	957, 1959, 1963, 1973)
I	Best CWS Finish	Second (1957)
I	Last NCAA Tournament Appearance	2000

BASEBALL STAFF

Head Coach	Rob Cooper
PSU Record (Years)	110-166 (6)
Career Record (Years)	
Assistant Coaches	Josh Newman (Pitching)
	. Andre Butler (Hitting/Outfield)
Volunteer Asst. Coach	. Dallas Burke (Hitting/Catchers)
Student Asst. Coach	Austin Urban (Pitching)
Director of Operations	Sean Moore
Performance Enhancement	Jason Bradford
Athletic Trainer	Ben Kmetz

STADIUM INFORMATION

Home Stadium	Medlar Field at Lubrano Park
First Season	2007
All-Time Record	153-114 (.573)
Capacity	5,406
Dimensions	325-399-320
Press Box Phone	(814) 441-9145

MEDIA RELATIONS INFORMATION

Baseball Contact	Mark Brumbaugh
Office Phone	(814) 863-1377
Cell Phone	(814) 441-9145
Fax	(814) 863-3165
Email	. mgb28@psu.edu
Website	GoPSUsports.com
Twitter, Instagram	@PennStateBASE
Facebook Page facebook.com/	pennstatebaseball

BIG TEN STANDINGS (as of Mar. 24) BIG % Overall Volume % Stk Indiana 3-0-0 1.000 15-8-0 .652 W8 Nebraska 3-0-0 1.000 11-7-0 .611 W5 Minnesota 3-0-0 1.000 8-13-0 .381 W3

Meniaska	3-0-0	1.000	11-7-0	.011	V V J
Minnesota	3-0-0	1.000	8-13-0	.381	W3
Purdue	2-1-0	.667	7-16-0	.304	W1
Northwestern	1-2-0	.333	6-13-0	.316	L1
Illinois	0-0-0	.000	17-4-0	.810	W3
Michigan	0-0-0	.000	15-7-0	.682	W1
Ohio State	0-0-0	.000	13-11-0	.542	L1
Maryland	0-0-0	.000	12-11-0	.522	L3
Rutgers	0-0-0	.000	5-15-0	.250	R
PENN STATE	0-3-0	.000	13-6-0	.684	L3
lowa	0-3-0	.000	11-10-0	.524	L3

.000

3-18-0

.143

Top eight teams qualify for Big Ten Tournament

0-3-0

Michigan State

PROGRAM NOTES

First Varsity Sport

Baseball was Penn State's first varsity sport, playing its first games in 1875.

Five College World Series Appearances

Penn State has made five trips to the College World Series, placing as high as second in 1957. The Nittany Lions reached the CWS in 1952, 1957, 1959, 1963 and 1973. Penn State has reached the NCAA Tournament 19 times.

1996 Big Ten Champions

The 2016 season marked the 20th anniversary of Penn State's first Big Ten Championship.

Nittany Lions in Cuba

Penn State participated in a weeklong, fourgame tour of Cuba, Nov. 21-28, 2015. The Nittany Lions went 1-3 in the "Cuba Baseball Friendship Tournament." The Lions played against teams from Cuba's top "professional" league, the National Series, becoming the first United States team to play multiple teams from the league and the first to earn a victory.

The team also participated in lectures about Cuban baseball, Jose Marti and the history of Cuban sports and U.S. relations.

Penn State first played Industriales in Havana's Estadio Latinamericano, falling 2-1. With the game, Penn State became the first NCAA Division I team to compete against a Cuban National Series team, the first U.S. baseball team to play in Cuba since restoration of diplomatic ties with Cuba, the second NCAA team to play in Cuba since restoration of diplomatic ties (Coastal Carolina men's basketball, August 2015) and the fifth NCAA Division I baseball team to compete in post-revolutionary Cuba.

Penn State next played Ciego de Avila, the league's defending champion. Starting pitcher Victor Garcia had pitched for Cuba in the 2009 World Baseball Classic, and the Lions were defeated, 2-0.

Penn State earned the first victory for a United States team at any level over a Cuban National Series team in game three, defeating Mayabeque, 9-3.

Nittany Lions in the Pros

According to Baseball-Almanac.com, 27 Nittany Lions have gone on to play Major League Baseball. A total of 76 have been drafted.

Five Nittany Lions are in Major League organizations. Two 2016 draft picks are entering their fourth pro seasons: Pitcher Jack Anderson is in the Seattle Mariners organization and infielder Jim Haley is in the Tampa Bay Rays organization. A 2017 draft pick, pitcher Sal Biasi, is entering his third season and is with the Milwaukee Brewers organization. Justin Hagenman, who was tabbed by the Los Angeles Dodgers last June, enters his second season, while free agent signee pitcher Taylor Lehman does the same with the Philadelphia Phillies.

Did you know?

O.J. McDuffie is mostly known for his stellar career on the gridiron for Penn State and in the NFL, but he also played baseball in 1990. He stole 20 bases (t-3rd, single season-school history) on 21 attempts (96 percent clip), hit .336 and had a .969 fielding percentage. He was drafted by the California Angels in the 41st round of the 1991 MLB June Amateur Draft.

Medlar Field at Lubrano Park

Situated in the shadow of Beaver Stadium, the facility -- completed in June of 2006 -- is arguably one of the premier collegiate stadiums in the country.

The ballpark's signature is the breathtaking view of legendary Mt. Nittany, a local landmark that is near and dear to the heart of every Penn Stater. With the stadium opening to the east, spectators can peer unencumbered down the Nittany Valley for miles and on a clear day Tussey Mountain Ski Resort can be seen from 10 miles away.

Seating capacity for Medlar Field is 5,406 and 20 luxury suites allow area companies to treat clients and friends to an unmatched baseball experience. A party deck along the right field line provides a good place for friends to gather and the picnic pavilion beyond the left field fence is perfect for birthday parties and group outings.

Much like the rest of the park, the dimensions of the playing field are unique as well. A relatively short 325 feet to the left field pole stretches out to the deepest part of the park, the 410 foot nook in left center field. Straightaway center is 399 feet and the 320 foot right field fence is made more daunting with an 18.55 feet high wall, which commemorates the year Penn State was founded.

A 2,500 square foot press box can accommodate traveling and local media and has private broadcast booths for up to three radio teams. A large video scoreboard towers above the left field wall capable of providing up to the minute stats and video replays.

The stadium is named for 1982 Penn State graduate Anthony Lubrano and former Nittany Lion Head Coach Charles "Chuck" Medlar. Lubrano chose to honor Coach Medlar with a generous financial gift toward the realization of the long-discussed project. Coach Medlar served at the helm of the Penn State program for 19 years and guided the Lions to two College World Series appearances.

Team No. 131

Penn State is playing its 131st baseball season in program history.

SERIES NOTES

All-Time vs. Binghamton

Penn State holds a 2-1 all-time series lead against Binghamton in a series that dates back to 2012. All games between the teams have been played at Medlar Field at Lubrano Park. Binghamton won the last meeting in 2017, 6-3. Last year's scheduled game was canceled due to weather.

Head Coach Tim Sinicki

Tim Sinicki enters his 27th season at the helm of the Binghamton's baseball program. He has led the Bearcats to three American East chamoionships in the last six years and has a combined 10 confrence regular season and tournamnet titles in the past 12 season. Four of his teams have advanced to the NCAA Regional Sinicki has earned six American East Coach of the Year honnors, most recently in 2017most recent honor last season.

Scouting Binghamton

Binghamton is 8-9 this season and 1-1 in America East play. It opened the season against Big Ten foe Michigan, with the Wolverines taking all three games. Binghamton was projected to finish sixth in the conference according to a vote of the league's head coaches. The Bearcats lead the America East with a 5.32 team ERA. Alex Baratta leads the team with a .333 batting average and is one of three Bearcats with eight RBIs. RHP Luke Dziados is making his second start of the season and has a 0-1 record and 4.15 ERA.

SERIES HISTORY (Penn State, 2-1) 0-0 At Binghamton 0-0 At Penn State 2-1 0-0 At Neutral Site 0-0 Game-by-Game 4/10/17 H L, 3-6 3/30/16 H W, 5-2 4/4/12 H W, 8-2

NATIONAL RANKINGS (AS OF MARCH 25)																						
BASEBALL A	MERICA			COLLEGIATE BA	SEBALI	L	D1BASEBALL.COM					NCBWA (MAR	R. 18)			PERFECT GA	ME			USA TODA	Y	
1. UCLA	17-4	1	1.	N.C. State	23-1	1	1.	UCLA	17-4	1	1.	UCLA	14-4	4	1.	UCLA	17-4	1	1.	UCLA	17-4	1
2. Mississippi State	22-3	2	2	. UCLA	17-4	3	2.	Mississippi State	22-3	2	2.	Mississippi State	18-2	5	2.	Mississippi State	22-3	2	2.	Mississippi State	22-3	4
Stanford	15-3	3	3	. Arizona St.	22-1	5	3.	Stanford	15-3	3	3.	Stanford	12-3	3	3.	Stanford	15-3	3	3.	Stanford	15-3	2
4. Vanderbilt	19-5	5		. Mississippi St.	22-3	2	4.	Georgia	21-3	5	4.	Oregon State	14-3-1	2	4.	Oregon State	16-4-1	4	4.	North Carolina Sta		5
North Carolina S	tate 23-1	6	5	. Vanderbilt	19-5	6	5.	NC State	23-1	6	5.	Vanderbilt	15-5	1	5.	Vanderbilt	19-5	6	5.	Vanderbilt	19-5	6
6. Georgia	21-3	11	6	. Stanford	15-3	8	6.	Vanderbilt	19-5	8	6.	Georgia	18-2	9	6.	NC State	23-1	8	6.	Georgia	21-3	8
7. Texas	17-10	4	7.	. Oregon St.	16-4-1	4	7.	Oregon State	16-4-1	7	7.	Louisville	16-4	11	7.	Georgia	21-3	12	7.	Oregon State	16-4-1	2
8. Oregon State	16-4-1	7	8	. Georgia	21-3	9	8.	Arkansas	20-4	11	8.	Arkansas	17-2	13	8.	Arkansas	20-4	10	8.	Arkansas	20-4	9
9. North Carolina	18-7	8	9	. Arkansas	20-4	10	9.	Arizona State	22-1	15	9.	LSU	15-5	10	9.	North Carolina	18-7	9	9.	Arizona State	22-1	10
10. Arkansas	20-4	15	10.	. Coastal Carolina	18-5-1	11	10.	Texas A&M	21-5	13	10.	N.C. State	19-1	18	10.	Auburn	20-4	7	10.	Louisville	18-6	7
11. Texas Tech	15-6	13	11.	Texas A&M	21-5	19	11.	Louisville	18-6	4	11.	Texas	15-7	15	11.	Texas A&M	21-5	17	11.	Texas A&M	21-5	18
12. Texas A&M	21-5	17	12.	Louisiana St.	17-7	7	12.	Coastal Carolina	18-5-1	17	12.	Arizona State	19-0	20	12.	Louisville	18-6	5	12.	Auburn	20-4	12
13. East Carolina	18-6	14	13.		20-4	12	13.	Texas	17-10	9	13.		12-5	8	13.	East Carolina	18-6	16	13.	Texas Tech	15-6	17
14. Arizona State	22-1	20	14.	. Texas Tech	15-5	18	14.	East Carolina	18-6	20	14.		18-2	17	14.	Texas	17-10	11	14.	Coastal Carolina	18-5-1	16
15. Florida	16-10	9	15.		18-6	20	15.	Auburn	20-4	12	15.		16-5	14	15.	Texas Tech	15-6	18	15.	Louisiana State	17-7	11
16. Louisville	18-6	10		. East Carolina	18-6	21		North Carolina	18-7	16	16.		15-7	6	16.		17-7	14	16.	Texas	17-10	15
17. Louisiana State	17-7	12		U.C. Santa Barbara		22	17.	LSU	17-7	10	17.		14-4	7	17.	Arizona State	22-1	21	17.	North Carolina	18-7	13
18. Auburn	20-4	16		. U.C. Irvine	15-4	24	18.	Texas Tech	15-6	19	18.	Coastal Carolina	16-4-1	16	18.	Coastal Carolina		19	18.	East Carolina	18-6	21
19. UC Irvine	15-4	22		. Florida	16-10	13	19.	TCU	15-7	22	19.	Texas A&M	17-5	22	19.	Texas Christian	15-7	20		Oklahoma	21-4	25
20. Coastal Carolina	18-5-1	19). Florida St.	17-6	14		Florida State	17-6	21		Ole Miss	14-6	12		. Florida	16-10	13	20.		15-7	NR
21. Florida State	17-6	21		Louisville	18-6	15		UC Irvine	15-4	23		East Carolina	15-6	19		Mississippi	17-8	15		Florida State	17-6	19
22. Mississippi	17-8	18		. North Carolina	18-7	16		Oklahoma	21-4	25		Michigan *	13-4	26		Florida State	17-6	22		Mississippi	17-8	20
23. Texas Christian	15-7	NR		3. Illinois *	17-4	21		Florida	16-10	14		UC Irvine	12-4	27		. UC Irvine	15-4	23	23.	Tennessee	20-5	22
24. Clemson	18-6	25		. Oklahoma	21-4	25		Ole Miss	17-8	18		TCU	12-6	25		. Connecticut	13-8	24		Florida	16-10	14
25. Oklahoma	21-4	NR		. Baylor	16-6	26	25.	Illinois *	17-4	NR		Clemson	14-5	21	25	. Oklahoma	21-4	25	25.	UC Irvine	15-4	NR
				. Washington	14-5	-					26.	Oklahoma	16-4	NR								
				. Southern Mississip		-					27.	Tennessee	17-4	23					Во	Id indicates 2019	1.1.	
			28		15-7	-						UC Santa Barbara	14-3	NR						* indicates Big T	en tean	n
				. Georgia Tech	16-8	_						Baylor	13-5	28								
			30). San Diego	17-7	27					30	. Illinois *	13-3	NR								

Mellott Earning A Lot of Decisions

- Sophomore Mason Mellott has emerged as Penn State's relief ace. He is 4-1 and has three saves, factoring in on seven of Penn State's 13 wins.
- Mellott leads the team with a 1.52 ERA that ranks third in the Big Ten.
- Mellott is third on the team in innings pitched with 29.2 and leads with nine appearances.
- Mellott's three saves this season are one shy of his season total from 2018.
- Mellott's four wins rank second in the Big Ten and 29th in the NCAA. They are the most by a Penn State reliever since Nick Distasio and Dakota Forsyth both won four games each in 2017.
- In part by virtue of Penn State entering the game just two wins shy of last season's total, Mellott's four wins are the most by a Penn State pitcher since Sal Biasi won five games in 2017.
- Mellott's seven career saves rank tied for ninth alltime at Penn State with Dave Walking (2011-13) and Scott Russo (1998-2000). Next on the list are Kevin Damiano (2000-03) and Josh Palm (2002-05) tied for seventh with eight.

See Record Watch on Page 7

The Smallest Swinging the Biggest Bats

- Gavin Homer is Penn State's shortest player at 5-9 and Kris Kremer is the lightest at 166 pounds, but both lead the team with three home runs each.
- Kremer is slugging a team-best (.536) and leads the team with seven extra-base hits (4 doubles, 2 triples, 3 home runs).
- Homer is second with eight extra base hits (teamhigh 5 doubles and 3 home runs). He is the only player on the team with more extra-base hits (8) than singles (7).

The Train is Chugging

- LHP Dante Biasi ranks second in the Big Ten and 18th in the NCAA with 51 strikeouts, and his 13.50 strikeouts per nine innings leads the Big Ten and ranks 15th in the country.
- Biasi's 13 strikeouts against UMass Lowell (3/15) were the most strikeouts by a Penn State pitcher since Alan Stidfole stuck out 13 against Northwestern on April 10, 2005.
- Biasi followed that performance with 12 strikeouts against Minnesota, becoming the first Penn State pitcher to strikeout 10 or more batters in back-toback appearances since at least 2004.
- Biasi's 25 strikeouts in consecutive appearances are the most by a Penn State pitcher since at least 2004.
- Biasi has held opponents to one earned run or less in five out of six starts this season.

Freshman Bats Spark 4-0 Week

- Ryan Ford and Justin Williams combined to go 9-for-21 with two doubles, a triple and home run in games against Pitt and UMass Lowell. The pair were making their first career starts.
- Williams went 3-for-5 with a two-run double and four total RBIs at Pitt. He hit his first career home run with one on against UMass Lowell (3/16), helping Penn State to a one-run win.
- Ford drove in two of Penn State's three runs, including the game-winner in the bottom of the 10th Sunday.

Homer Hitting Homers

- Gavin Homer is tied for the team lead in home runs with three, and all three have had a flair for the dramatic.
- Homer's first homer was a walk-off home run in the bottom of the 11th inning in the series opener against Fairfield (2/24).
- Homer hit a first-inning lead-off home run in Penn State's series finale against No. 21 Duke. It was the first since Nick Riotto hit one against Maryland on April 30, 2016.
- Homer slugged a grand slam in the seventh inning at UCF to break open the game. The slam was the first for Penn State since Ryan Sloniger hit one against NJIT on Mar. 18, 2018. Homer's slam was also the first of back-to-back home runs, as Jordan Bowersox followed it with a shot over the left field wall, as well. The last time Penn State had hit back-to-back home runs was at Pitt on Apr. 5, 2017 (Bowersox and Christian Helsel).

Spring Break Success

- The Nittany Lions took two of three at UCF. The Knights entered the series with two wins over ranked opponents and were one of the first four team's left out of last season's NCAA Tournament.
- Penn State snapped a four-game losing streak against nationally-ranked teams against No. 21 Duke earning its first top-25 win since defeating No. 22 Nebraska, 8-7, May 18, 2017.
- Penn State earned its first win over a nationallyranked opponent away from home since defeating No. 19 Purdue, 16-6, April 1, 2012.

HONORS & AWARDS

DANTE BIASI

Big Ten Players to Watch List D1Baseball No. 26 Big Ten Prospect - 2019 Draft

BAILEY DEES

D1Baseball No. 15 Big Ten Prospect - 2020 Draft

PARKER HENDERSHOT

Big Ten Players to Watch List

KRIS KREMER

Collegiate Baseball National Player of the Week (3/4) USA Baseball Golden Spikes Award Performance of the Week Nominee (3/4) Daily Collegian Athlete of the Week (3/6)

CONOR LARKIN

D1Baseball No. 23 Big Ten Prospect - 2020 Draft

RYAN SLONIGER

Big Ten Players to Watch List

r Gm Date Opponent Pitcher On Inn Out Ct Sco on 3 Feb 17 vs Monmouth Houghton, N.* O... 4 0 1-0 3-

#	Player	Gm	Date	Opponent	Pitcher	On	Inn	Out	Ct	Score	Final
1.	Robison	3	Feb 17	vs Monmouth	Houghton, N.	* 0	. 4	0	1-0	3-1	W, 6-4
2.	Homer	4	Feb 24	vs Fairfield	Halpin	0	11	2	0-1	4-4	W, 5-4
3.	Bowersox	6	Feb 25	vs Fairfield	Sansone	2.	1	2	1-1	0-0	W, 4-2
4.	Kremer	8	Mar 02	vs Duke	Jarvis, B	.1	1	2	1-0	1-0	W, 8-7
5.	Kremer	8	Mar 02	vs Duke	Chillari, B.	* 0	. 6	0	0-0	4-7	W, 8-7
6.	Kremer	8	Mar 02	vs Duke	Davis, H.	.1	7	0	1-0	6-7	W, 8-7
7.	Homer	9	Mar 03	vs Duke	Stinson, C.	* 0	. 1	0	1-0	0-0	L, 2-9
8.	Nadeau	12	Mar 10	at UCF	Holloway, T.	* 0	. 6	0	1-1	1-2	W, 11-5
9.	Homer	12	Mar 10	at UCF	Hakanson, J.	3	7	2	3-2	4-3	W, 11-5
10.	Bowersox	12	Mar 10	at UCF	Whitehead, J	0	7	2	3-1	8-3	W, 11-5
11.	Sloniger	14	Mar 15	UMass Lowell	Metelski	* 0	. 7	0	0-0	1-1	W, 3-1
12.	Williams	15	Mar 16	UMass Lowell	Rand	.1	3	0	1-2	0-0	W, 7-6
13.	Sloniger	19	Mar 24	Minnesota	Culliver	.1	6	2	0-0	1-7	L, 6-8
* -	leadoff hom	erun									

STARTERS SUMMARY

	- 1		Position								Batting Order										
Player	GS	р	С	1b	2b	3b	ss	lf	cf	rf	of	dh	1st	2nd	3rd	4th	5th	6th	7th	8th	9th
40 Homer, Gavin	19				18							1	10		1			1		2	5
2 Hughes, Conlin	19						19												8	6	5
13 Bowersox, Jorda	19								19				1	9	2		6	1			
9 Hendershot, Park	19			15								4			9	9	1				
23 Kremer, Kris	19				1			16		2			7		1	5	3	3			
11 Sloniger, Ryan	15		8	3								4		3		2	6	4			
4 Klemann, Connor	14					13						1		1	6	3		3	1		
39 Padilla, Jacob	10		9									1					2	3	3	2	
17 Robison, Curtis	10									10								2	4	4	
14 Hippenhammer,	7							1		4		2									7
34 Ford, Ryan	6									3		3	1	1				1	1	2	
38 Biasi, Dante	6	6																			
33 Williams, Justin	6					6													2	2	2
44 Dees, Bailey	6	6																			
27 Sbranti, Shea	5		2	1								2		5							
12 Mock, Eric	4	4																			
20 Nadeau, Mason	3							2				1					1	1		1	
25 Larkin, Conor	2	2																			
3 Bartels, Cole	1	1											.								

MULTIPLES & STREAKS

MULTIPLE HIT GAMES					
	2	3	4	5+	Tot
Hendershot, Parker	6	1	-	-	7
Bowersox, Jordan	3	3	-	-	6
Kremer, Kris	2	-	2	-	4
Homer, Gavin	3	-	-	-	3
Sloniger, Ryan	2	1	-	-	3
Hippenhammer, Mac	1	1	-	-	2
Klemann, Connor	2	-	-	-	2
Padilla, Jacob	2	-	-	-	2
Hughes, Conlin	2	-	-	-	2
Williams, Justin	-	1	-	-	1
Robison, Curtis	1	-	-	-	1
Ford, Ryan	1	-	-	-	1
TEAM	25	7	2	0	34

MULTIPLE RBI GAMES

		3	-	3	101
Kremer, Kris	3	-	-	1	4
Hughes, Conlin	1	1	-	-	2
Williams, Justin	1	-	1	-	2
Hippenhammer, Mac	1	-	-	-	1
Sloniger, Ryan	1	-	-	-	1
Homer, Gavin	-	-	1	-	1
Ford, Ryan	1	-	-	-	1
Bowersox, Jordan	-	1	-	-	1
Hendershot, Parker	1	-	-	-	1
Robison, Curtis	1	-	-	-	1
TEAM	10	2	2	1	15

HITTING STREAKS

	Longest	Current
Kremer, Kris	7	-
Homer, Gavin	7	-
Bowersox, Jordan	6	-
Ford, Ryan	4	-
Hendershot, Parker	4	1
Sloniger, Ryan	3	1
Hippenhammer, Mac	3	3
Klemann, Connor	3	-
Hughes, Conlin	2	-
Padilla, Jacob	2	-
Williams, Justin	2	-
Robison, Curtis	1	-
Sbranti, Shea	1	-
Nadeau. Mason	1	-

REACHED BASE STREAKS

	Longest	Current
Padilla, Jacob	12	12
Hendershot, Parker	10	1
Kremer, Kris	9	8
Bowersox, Jordan	7	-
Homer, Gavin	7	-
Hughes, Conlin	6	-
Klemann, Connor	5	1
Ford, Ryan	5	-
Williams, Justin	4	-
Sloniger, Ryan	4	1
Robison, Curtis	4	-
Sbranti, Shea	3	1
Hippenhammer, Mac	3	3
Nadeau, Mason	2	-
Orndorff, Derek	1	1

Three-Homer Games

- After going six seasons without hitting three or more home runs in a game, Penn State accomplished the feat twice in a span of five games.
- Kris Kremer single-handedly hit three home runs for Penn State against No. 21 Duke (3/2), and then Mason Nadeau, Gavin Homer and Jordan Bowersox each hit home runs at UCF (3/10).
- Prior to Penn State's spring break trip, the last time it totaled three or more home runs in a game was May 12, 2000 against Illinois. It also totaled four home runs April 1, 2012 at Purdue.

Kremer Has A Day

- OF Kris Kremer was named as one of Collegiate Baseball's National Players of the Week and was a nominee for USA Baseball's Golden Spikes Award Performance of the Week after hitting the first three home runs of his career, tying the team record, to lead the Nittany Lions past No. 21 Duke, 8-7, Saturday, Mar. 2.
- Kremer also set career bests going 4-for-4 with six RBIs.
- Kremer was one of 19 honorees by Collegiate Baseball and one of four nominees for the USA Baseball Award. In fan balloting, Kremer finished second for the USA Baseball honor.
- Kremer is the third Nittany Lion to ever hit three home runs in a game, joining Adam Beers (1998) and John Schreiner (1990).
- Kremer's six RBIs were the most by a Nittany Lion in a game since Aaron Novak drove in eight runs at Charleston Southern on March 8, 2015.
- Kremer has a tendency for extra base hits—as a freshman, he had five doubles and one triple to go along with five singles.

Dominant Start

- Penn State held Monmouth scoreless for 21.1 innings to open the season. The eight hits allowed to Monmouth were Penn State's fewest in a three-game span since at least 2004.
- Penn State earned its first Opening Day shutout since 1977 and first back-to-back season-opening shutouts in program history.
- Overall, the shutout was Penn State's first since April 30, 2016, when it blanked Maryland, 2-0.
- Penn State went undefeated in February for the first time in program history.
 Penn State's 10 wins before playing a home game
- Penn State's 10 wins before playing a home game since winning 12 of 18 games before the 2011 home opener.
- In terms of winning percentage, Penn State's .769 start prior to playing a home game ranks as the best in the current scheduling era. In 1983, Penn State first started playing games in late February/early March, and enjoyed its best road/neutral start in 2000 (13-5: 722)

Double Duty

- OF Mac Hippenhammer is one of four FBS football players also playing baseball this season, according to a national survey of baseball SIDs.
- Hippenhammer is the only one of the four to play in more than four games, appearing in 12.
- Hippenhammer had one start and caught six passes for 103 yards and a touchdown during the 2018 football season.
- Hippenhammer made his first baseball start of the season against No. 21 Duke (3/3). He led the team with his first-career multi-hit game, tallying a careerhigh three.

Name	Team	BB	FB	B/P	F/P	FGP
Mac Hippenhammer	Penn State	So.	R-Fr.	OF	WR	12
Brad Cumbest	Mississippi St.	Fr.	Fr.	OF	TE	3
Trey Lowe III	West Virginia	RFr.	Fr.	OF	QB	1
Connor Noland	Arkansas	Fr.	Fr.	RHP	QB	4

MEDLAR FIELD AT LUBRANO PARK

	W	L	GP	%
2007	17	6	23	.739
2008	15	9	24	.625
2009	10	11	21	.476
2010	13	9	22	.591
2011	14	7	21	.667
2012	18	5	23	.783
2013	9	11	20	.450
2014	8	9	17	.471
2015	13	7	20	.650
2016	15	11	26	.577
2017	10	13	23	.435
2018	8	13	21	.381
2019	3	3	0	.000
TOTAL	153	114	267	.595

TOP MEDLAR CROWDS

	Date	Opponent	Result	Total
1.	Apr. 21, 2007	N'western* (DH)	W, 1-0; W, 11-5	3,946
2.	Apr. 19, 2008	Indiana* (DH)	W, 8-1; W, 3-2	3,739
3.	Apr. 24, 2009	Illinois*	L, 3-7	3,279
4.	Apr. 25, 2009	Illinois*	L, 5-11	2,749
5.	Apr. 18, 2008	Indiana*	W, 7-3	2,596
6.	Apr. 20, 2007	Northwestern*	W, 7-6	2,232
7.	May 7, 2016	#10 TCU (DH)	L, 2-6; L, 4-5	2,185
8.	Apr. 22, 2017	Northwestern	L, 4-7	2,074
9.	May 1, 2010	Michigan State*	W, 22-5	2,061
10.	Apr. 5, 2008	#22 Michigan* (DH)	L, 0-1; L, 3-6	2,026

The Team

- Penn State is carrying the NCAA maximum 35 student-athletes on its roster, which includes 23 returners and 12 newcomers.
- Returning starting position players include: C Ryan Sloniger, C/IF Shea Sbranti, IF Conlin Hughes, IF Parker Hendershot, IF Connor Klemann, OF Jordan Bowersox and OF Curtis Robison.
- LHP Dante Biasi returns to the weekend rotation after starting last season as a redshirt freshman, while RHP Bailey Dees and RHP Eric Mock both made four starts each last season.
- Newcomers include five transfers and seven freshmen.
- Penn State is a sophomore heavy team with 15 student-athletes in their second year of eligibility.

TRIPLES (Season) 1995 2011 6 5 Sean Deegan 2011 Jordan Steranka 2010 Sean Deegan Joe Blackburn Russ Mushinsky 1990 Michael Campo 2000 8. 4 14 times, most recently Jim Haley 2015 2 Kris Kremer 2019 HIT BY PITCHES (Season) Scott Gummo Michael Campo 2006 16 14 1. 2. 1999 Chris Franks 1984 4. Shea Shranti 2018 11 Michael Campo 1998 6. 10 Michael Campo 2000 James Coates Joey DeBernardis 2016 8. 9 2012 Michael Milliron 2005 2014 Jim Halev Jordan Bowersox 5 Jacob Padilla 2019 SAVES (Season) Jack Anderson Drew O'Neil 2016 2008 1. 2. 11 Drew O'Neil 4. 2012 1998 7 Dave Walkling Shawn Fagan 6. 6 Scott Russo 2000 2004 1995 Clint Eury 8. 5 Jeff Emerich Mike Watson 2000 2005 2005 Clint Eury Josh Palm Ryan Ignas 2009 Ryan Ignas 2011 2014 Jack Anderson Jack Anderson 2015 3 **Mason Mellott** 2019 SAVES (Career) 2013-16 Jack Anderson 22 15 2. 3. 4. 5. 6. 7. Drew O'Neil 2007-08 2002-05 11 Shawn Fagan 1997-2000 2009-11 Ryan Ignas 1993-96 Jeff Emerich 8 Kevin Damiano 2000-03 Josh Palm 9. 7 Dave Walkling 2011-13 1998-2000 Scott Russo Mason Mellott 2018-pres. EARNED RUN AVG. (Season) (Min. 25 IP) 1. 0.72 Rick Sherkel 1971 0.95 Bob Fenton 1961 2. 3. 4. 1.02 Rick Sherkel 1.07 Denny Lingenfelter 1.16 Mitch Lukevics 1972 1966 5. 6. **7.** 1975 1.34 Drew O'Neil 2007 1.52 Mason Mellott 2019 8. 9. 1.88 Drew O'Neil 2008 2.05 Joe Kurrasch 2012 STOLEN BASES (Career) Zack Smithlin 2000-03 Michael Campo 1997-2000 1. 2. 62 57 50 1984-87 3. 4. 5. Doug Keener 41 39 Sean Deegan Kevin Billotte 2009-12 1995-98 6. 7. 8. 37 Dave Hall 1990-94 Greg Vogel Derek Bochna 1973-76 1992-95 Steve Snyder 2010-14 2009-11 2013-16 Blake Lynd Grea Guers 24 Jordan Bowersox 2016-pres. **PUTOUTS (Career)**

1903 Cory Wine 1193 Phil Bertolotti

1058 Joey DeBernardis 2009-12

1119 Clint Eury

1041 J.J. White

8.

10.

1015 Chris Netwall 907 Matt Harter

871 Todd Stoner 1986-89871 Ryan Sloniger 2016-pres.

634 Jared Sadlowski

RECORD WATCH

	स	HI	181	אז ר	//±1	-N	_		
Total								13-	6
Conference								0-	3
Non-Conf Home									
Away								3	-1
Neutral Day									
Night									
vs Left									
vs Right 1-Run games									
2-Run games	;							3-	3
5+Run game: Extra inns									
Shutouts								2	-1
Scoring 0-2 r Scoring 3-5 r									
Scoring 6-9 r	uns							6	-1
Scoring 10+ r Opponent 0-	uns							1-	0
Opponent 3-	5 run	S						5-	2
Opponent 6-	9 run	S						2-	3
Opponent 10 Scored in 1st									
Scores first								8-	3
Opp. scores f After 6 leadir									
After 6 trailin	g							3-	4
After 6 tied After 7 leadin									
After 7 trailin									
After 7 tied									
After 8 leadir After 8 trailin									
After 8 tied								2	-1
Hit 0 home ru Hit 1 home ru									
Hit 2+ home	runs .							2-	0
Opponent 0 Opponent 1 h									
Opponent 2+									
Made 0 error									
Made 1 error Made 2+ erro									
Opp. made 0	erro	´S						4-	2
Opp. made 1 Opp. made 2									
Out-hit oppo	nent.							7-	0
Out-hit by op									
Hits are tied								5	-1
Inning-by-inning		_	г	C	7	0	0	Fv	Total
1 2 PSU 16 6	3 10	4	5 11	6 15	7 13	8	9 11	EX 3	Fotal 90
OPP 6 6	12	16	5	3	24	7	9	1	89
Record when tea	m sco	'29 '							
Runs 0 1	2	3	4	5	6	7	8	9	10+
W-L 0-1 1-1	0-1	2-1	1-0	2-1	2-1	3-0	1-0	0-0	1-0
Record when op	ponen	t sco	res:						
Runs 0 1	2	3	4	5	6	7	8	9	10+
W-L 2-0 1-0	5-0	1-0	2-0	2-2	1-0	1-1	0-1	0-1	0.1
									0-1
Record when lea	_		_		_	_			0-1
Inn. 1 2	3	4	5 7-2	6 7-2	7 11-0	8			0-1
Inn. 1 2 W-L 4-2 5-3	3 6-2	4 5-1	5 7-2		7 11-0	8 10-0			0-1
Inn. 1 2 W-L 4-2 5-3 Record when tra	3 6-2 iling at	4 5-1 fter:	7-2	7-2	11-0	10-0			0-1
Inn. 1 2 W-L 4-2 5-3 Record when tra Inn. 1 2	3 6-2	4 5-1 fter: 4		7-2	11-0				0-1
Inn. 1 2 W-L 4-2 5-3 Record when tra Inn. 1 2 W-L 2-3 4-3	3 6-2 iling at 3 4-4	4 5-1 fter: 4 3-5	7-2 5	7-2	11-0	10-0			0-1
Inn. 1 2 W-L 4-2 5-3 Record when tra Inn. 1 2	3 6-2 iling at 3 4-4	4 5-1 fter: 4 3-5	7-2 5	7-2	11-0	10-0			0-1
Inn.	3 6-2 iling at 3 4-4 d after 3	4 5-1 fter: 4 3-5	7-2 5 3-4	7-2 6 3-4	7 0-5 7	8 1-5			0-1
Inn.	3 6-2 iling at 3 4-4 d after 3	4 5-1 fter: 4 3-5	7-2 5 3-4	7-2 6 3-4	7 0-5 7	8 1-5			0-1

2006-09 1993-96 2002-05

2012-15

2001-04 1986-89



The 2019 baseball season will be Rob Cooper's sixth as head coach of the Nittany Lion baseball program. Cooper was selected as the 14th head baseball coach in Penn State history on August 9, 2013. Not shy about stating his ultimate goal of returning Penn State to Omaha in June, the Lions have made significant strides under his leadership.

Program highlights under his guidance include four players drafted and five total signed by MLB teams in the last three seasons, ending a three-year drought, and the winningest season since 2012. However, his strong belief in the first part of the term "student-athlete" is perhaps the top reason he has proven to be an excellent fit at Penn State. Even with state-of-the-art facilities, the chance to take on elite competition and a program history that includes five trips to the College World Series, Cooper cites the value of a Penn State degree as one of the top reasons to play baseball at Penn State.

In 2018, Justin Hagenman joined Sal Biasi, Jim Haley and Jack Anderson as recent Nittany Lion draft selections, while fellow pitcher and Cooper's first Penn State signee, Taylor Lehman, signed as a free agent with the Phillies. Hagenman was selected by the Dodgers in the 23rd round with the 704th overall pick, becoming the third Penn State pitcher to be drafted in the past three years, joining Royals' 2017 selection Biasi (11th round) and Mariners' 2016 selection Anderson (23rd round). Before Anderson's selection in 2016, just one Penn State pitcher had been taken in the previous six years (Joe Kurrasch, 2012, 8th round, Giants). Biasi was also the highest Nittany Lion pick overall in five years. A member of Cooper's first full recruiting class, Biasi led Penn State during the 2017 season, earning All-Big Ten second team honors following a career year with 8s strikeouts - the most by a Nittany Lion pitcher since 2009 and tied for the ninth-most in a single season at Penn State.

Hagenman is the 11th player to be drafted during Cooper's career as a head coach and the fourth in his tenure at Penn State. During a successful nine-year stint as the head coach at Wright State, seven of the players were drafted, including eventual Major Leaguer Joe Smith, and 12 more signed professional free agent contracts. Haley played all three seasons at Penn State under Cooper, while Anderson dramatically improved over his final three seasons to become Penn State's all-time leader in appearances and saves.

Penn State baseball's trip to Cuba prior to the 2016 season is perhaps the best example of Cooper's commitment to the first part of the "student-athlete" term. The Nittany Lions attended academic lectures and toured Havana, becoming the first NCAA Division I team to compete against a Cuban National Series team, the first U.S. team at any level to defeat a Cuban National Series team, the first U.S. baseball team to play in Cuba since restoration of diplomatic ties with Cuba, the second NCAA team to play in Cuba since restoration of diplomatic ties (Coastal Carolina men's basketball, August 2015) and the fifth NCAA Division I baseball team to compete in post-revolutionary Cuba. The harmony between academics and athletics was on full display, as multiple Penn State professors and a group of journalism students also joined the travel party.

The rare, once-in-a-lifetime experience helped bring a young Penn State team together, and the Lions went on to earn their first winning record (overall and conference) since 2012. The starting lineup included at least three freshmen in all but six games and five to six freshmen in 19 games, and took on nine eventual NCAA Tournament teams, including a three-game series at home against College World Series participant TCU. The Lions' 28 wins were a 10-win improvement over the previous season, and its 12 Big Ten wins doubled the 2015 total. The season ended with a 12-inning, walk-off victory. Haley and Anderson were the first drafted out of Penn State since 2012, and Anderson and senior outfielder Greg Guers became the program's first All-Big Ten picks also since 2012. Hagenman became Penn State's first Louisville Slugger Freshman All-American since 1997.

In his five seasons at Penn State, Cooper's student-athletes have earned Academic All-Big Ten honors 49 times, including

Anderson, who in 2016 became the first Nittany Lion in six years to be named to the CoSIDA Academic All-District team. As a military history buff, Cooper's speeches to the team often include historical references. arranged to He even have the team visit the headquarters of the Navy

SEAL Team VI headquarters and speak with a pair of Navy SEALs - one a Penn State alum - during a travel day on the team's 2015 spring break trip.

The Lions started making gains during his second season in Happy Valley in 2015. Penn State totaled 18 wins against a schedule ranking in the bottom third nationally during his inaugural campaign in 2014, but rose to the challenge the following season, matching the previous season's 18 wins despite playing a schedule that ranked in the upper third in difficulty and involved 10 games against Top 25 opponents. The Nittany Lions rallied from a 7-0 deficit against No. 21 Indiana for their first win over a ranked opponent in three seasons and gave eighth-ranked Illinois its biggest scare during its record winning streak, battling for 15 innings. Penn State ultimately won one more conference game than the year before, despite the Big Ten enjoying arguably its most competitive season to date with a league-record five teams earning NCAA Tournament bids.

Shortly after Cooper accepted the PSU head coaching position in 2014, the California native traveled to Taichung, Taiwan to serve as the head coach of USA Baseball's 18U National Team at the IBAF U18 World Cup. Cooper steered Team USA to an 8-1 record in World Cup play, including seven consecutive victories to win the gold medal.

Not long after the triumph in Taiwan, Cooper received one of the highest honors bestowed in the profession, as he was announced as the Rod Dedeaux USA Baseball Coach of the Year. With the honor, Cooper became just the 16th individual in the award's history to receive the accolade, joining the likes of Scott Brosius, Davey Johnson and Tommy Lasorda.

Cooper was also a member of the coaching staff for the 2007 and 2009 USA College National teams. The 2007 team earned a silver medal at the Pan Am Games in Rio de Janeiro, Brazil. Fourteen of the 20 players on the 2007 team reached the Major Leagues, including 2013 All-Star Pedro Alvarez. Fourteen of the 22 members of the 2009 team also reached the Major Leagues, including 2015 All-Stars Gerrit Cole and Yasmani Grandall.

Cooper brought an accomplished resume to Penn State that included three NCAA Tournament appearances as a head coach at Wright State and five more at various stops as an assistant coach, including two trips to the College World Series with Miami (Florida). Cooper was twice named the Horizon League Coach of the Year and guided Wright State to three league tournament championships and two regular-season championships after the team suffered six losing seasons in the seven years before his arrival.

Cooper methodically built Wright State into a perennial contender in the Horizon League with seven 30-win seasons, two Horizon League regular-season titles, three Horizon League Tournament crowns and six Horizon League Championship game appearances. In nine seasons starting in 2005, Cooper accumulated a 286-230 record, including a pair of wins over No. 1-ranked opponents Virginia (3/5/10) and Georgia (3/24/09). He was named the Horizon League Coach of the Year in 2010 and 2011.

Cooper guided 47 players to all-conference accolades and 18 to all-newcomer honors. He also produced five Horizon League Players of the Year, one Pitcher of the Year, three Relief Pitchers of the Year and two Newcomers of the Year.

The 2011 season saw Cooper record his 200th coaching victory and earn the Horizon League Coach of the Year award

THE COOPER FILE

B.A. Miami University
In Sixth Season as Penn State's Head Coach
In 13th Season as a Head Coach at the Collegiate Level
Three NCAA Tournament Appearances
Four Horizon League Championships
One Gold Medal with USA Baseball
Rod Dedeaux USA Baseball Coach of the Year

School	Year	Overall	Win%	Conference	Win%
Wright State	2005	26-33	.441	11-9 Horizon	.550
Wright State	2006	32-27	.593	17-13 Horizon	.567
Wright State	2007	36-22	.621	21-9 Horizon	.700
Wright State	2008	30-23	.566	16-6 Horizon	.727
Wright State	2009	33-30	.524	14-12 Horizon	.538
Wright State	2010	31-25	.554	17-6 Horizon	.739
Wright State	2011	36-19	.655	16-7 Horizon	.696
Wright State	2012	37-21	.638	20-10 Horizon	.667
Wright State	2013	25-30	.455	9-12 Horizon	.429
Penn State	2014	18-32	.360	5-18 Big Ten	.217
Penn State	2015	18-30	.375	6-16 Big Ten	.273
Penn State	2016	28-27	.599	12-12 Big Ten	.500
Penn State	2017	18-37	.327	4-20 Big Ten	.167
Penn State	2018	15-34	.306	3-21 BigTen	.125
Penn State	2019	13-6	.684	0-3 Big Ten	.000
Penn State	5 Seasons	110-166	.399	30-90 Big Ten	.250
Career	14 Seasons	396-396	.500	171-174	.496

for the second consecutive year. The Raiders won their secondstraight Horizon League regular season title with a 16-7 record, claimed the league tournament crown by winning threestraight games and advanced to the NCAA Regionals in Colleg-Station, Texas. In 2010, the Raiders won the Horizon League regular-season title with a mark of 17-6, the first regular-season conference crown for the program since the 1997 squad won the Midwestern Collegiate Conference title. The 2009 Wright State Raiders compiled a 33-30 overall record and returned to the NCAA Tournament following a Horizon League Tournament chamoinship.

At season's end in 2008, Cooper watched as a school and Horizon League-record three players were drafted during the 2008 Major League Baseball First Year Player Draft. In 2007, Wright State enjoyed one of the most prolific offensive seasons in school history as it broke three career records and 11 single-season school records. Ross Oeder, a former assistant coach on Cooper's staff, was named the Horizon League Player of the Year and garnered second-team All-America Honors. The 2006 edition of the Raiders set six school records and posted the most season wins in five years. Cooper's squad defeated nationally-ranked TCU on the road, topped national-powerhouse Notre Dame in South Bend and was on the brink of an upset against eventual National Champion Oregon State in the NCAA Corvallis Regional.

Before arriving at Wright State, Cooper served as the hitting coach, recruiting coordinator and bench coach at Oral Roberts University. A perennial power of the Mid-Continent Conference (now Summit League), ORU advanced to the finals of the NCAA Austin Regional in 2004, beating TCU twice before falling to Texas, 7-3 and 7-5. The Golden Eagles finished with an overall mark of 50-11 in 2004 and had five players selected in the Major League Baseball draft, two honored as All-Americans by the ABCA and three named All-Americans by the College Baseball Insiders website.

Cooper began his coaching career at national power Miami, spending two seasons (1994-95) as a student/graduate assistant on the Hurricanes' staff. While at Miami, Cooper helped the Hurricanes to College World Series berths in 1994 and 1995. Cooper spent the 1996 season as an assistant and team academic coordinator at Wake Forest, then moved on to Tulane for the next two seasons, serving as the Green Wave's hitting coach. In 1997, the Green Wave won the Conference USA regular-season crown, and in 1998, they advanced to the NCAA Tournament. Cooper left Tulane following the 1998 season and returned to Sacramento City College, where he starred in the early 1990's before lettering at Miami in 1993.

Álong with his college coaching experience, Cooper also was an associate scout for the Los Angeles Dodgers from 1990-92 and has been selected to four coaching stints with USA Baseball in 2000, 2007, 2009 and 2013.

Cooper earned his bachelor's degree in psychology from Miami in 1994 and a master's in sports sciences/administration from Miami in 1996. He is married to his wife, Maureen, and has two sons, Jake and Tyson.



	CAREER VS. BINGHAMTON														
ERA	W-L	G/GS	CG	SV	ΙP	Н	R	ER	BB	K B/avg					
			ŀ	las no	ot apı	peare	d								

SEASON NOTES

vs. Monmouth (2/15): Threw five shutout innings, allowing three hits and two walks with four strikeouts in a no-decision ... Combined with Mason Mellott (4.0 IP) for a shutout. vs. Fairfield (2/24): Allowed one run on two hits and three walks with six strikeouts in 5.1 innings in a no-decision. vs. No. 21 Duke (3/1): Struck out seven over 4.2 innings. at UCF (3/1): Struck out nine and allowed two runs (one earned) on two hits and three walks over six innings ... Earned first win over the season. UMass Lowell (3/12): Struck out a career-high 13 over 7.0 innings, allowing three hits to earn the win ... Most strikeouts by a Penn State pitcher since Alan Stidfole stuck out 13 against Northwestern on April 10, 2005. Minnesota (3/23): Struck out 12 in 6.0 innings, not allowing an earned run and yielding just three hits and a walk ... First Penn State pitcher to strikeout 10 or more batters in back-to-back appearances since at least 2004 ... 25 strikeouts in consecutive appearances are the most by a Penn State pitcher since at least 2004 and 10 and 1


SE	ASON BESTS	CAREER BESTS
IP 7.0	UMass Lowell, 3/15	IP: 7.0 3x; last UMass Lowell, 3/15
H:2	2x; last at UCF, 3/8	H:12x; last NJIT, 3/18/18
R: 0	vs. Monmouth, 2/15	R: 0 2x, last vs. Monmouth, 2/15/19
ER: 0	vs. Monmouth, 2/15	ER: 0 3x; last vs. Monmouth, 2/15/19
K:13	UMass Lowell, 3/15	K: 13 UMass Lowell, 3/15/19
BB:1	Minnesota, 3/23	BB:0at Rutgers, 3/25/18

NOTABLE

- Has held opponents to one earned run or less in five out of six starts this season
- · Did not receive any run support while pitching in first three starts this season.
- Drafted by the Chicago Cubs in the 22nd round, 674th overall in 2016.
- Younger brother of three-year Penn State and current Milwaukee Brewers organization pitcher Sal Biasi.
- Medical redshirt as a true freshman in 2017.

	2019 SEASON																			
Pate Feb 15 Feb 24 Mar 01	Opponent vs Monmouth vs Fairfield-1 vs Duke	GS	5.0 5.1 4.2	3 2 5	R 0 1	ER 0 1	BB 2 3	SO 4 6 7	2B 0 1	3B 0 0	HR 0 0	WP 0 0	BK 1 0 0	1 1	1BB 0 0	Score 1-0 5-4 0-14	W-L 0-0 0-0 0-1	Sv 0 0	0.00 0.87 3.60	NP 80 97 89
Mar 08 Mar 15 Mar 23	at UCF UMASS LOWELL MINNESOTA	:	6.0 7.0 6.0	3	1 4	1 1 0	3 2	9 13 12	0 1 1	0	0	0	0	1 0	0	5-2 3-1 1-5	1-1 2-1 2-2	0	3.00 2.57 2.12	105 107 95
Totals		6	34.0	18	13	8	14	51	3	1	1	0	1	4	0	15-26	2-2	0	2.12	_

CAREER																							
Year	era	w-l	app	gs	cg	sho	SV	ip	h	r	er	bb	SO	2b	3b	hr	bf	bavg	wp	hbp	bk	sfa	sha
2018	5.20	3-6	14	13	1	0/0	0	62.1	51	40	36	36	51	10	1	4	279	.219	4	5	0	3	2
2019	2.12	2-2	6	6	0	0/1	0	34.0	18	13	8	14	51	3	1	1	141	.153	0	4	- 1	3	2
TOTAL	4.11	5-8	20	19	1	0/1	0	96.1	69	53	44	50	102	13	2	5	420	.197	4	9	1	6	4



	CAREER VS. BINGHAMTON														
ERA	W-L	G/GS	CG	SV	ΙP	Н	R	ER	BB	K B/avg					
			H	las no	ot app	peare	d.								

Vs. Monmouth (2/16): Threw first six innings of a combined shutout, allowing just two hits and a walk and striking out five to earn the win ... Combined for the shutout with former high school teammate Tyler Shingledecker. vs. Fairfield (2/24): Struck out seven in six innings and allowed two runs (one earned) on five hits and two walks to earn win. at UCF (3/9): Struck out seven in five innings. UMass Lowell (3/16): Struck out a career-high 10 in a career-high 6.2 innings in a no-decision ... Charged with three runs allowed on five hits and two walks.

SEASON BESTS	CAREER BESTS
IP: 6.2 UMass Lowell, 3/16 H:2 vs. Monmouth, 2/16 R:0 vs. Monmouth, 2/16 ER: 0 vs. Monmouth, 2/16 K:10 UMass Lowell, 3/16 BB:0 vs. #21 Duke, 3/2	IP:6.2UMass Lowell, 3/16/19 H:02x; last vs. West Virginia, 4/10/18 R:05x; last vs. Monmouth, 2/16/19 ER:06x; last vs. Monmouth, 2/16/19 K:10UMass Lowell, 3/16/19 BB:04x; last vs. #21 Duke, 3/2/19

NOTABLE

- Has started second game of weekend series each weekend
- Earned wins in first two starts and a no decision in the third.
- Started four games as a freshman.
- One of three players from North Carolina on the roster.
- One of two players from Hough H.S. in Cornelius, N.C. on the roster

	2019 SEASON																			
Pate Feb 16 Feb 24 Mar 02 Mar 09 Mar 16 Mar 24	Opponent vs Monmouth vs Fairfield-2 vs Duke at UCF UMASS LOWELL MINNESOTA-1	GŞ	6.0 6.0 4.1 5.0 6.2 4.2	H 2 5 7 7 5 7	R 0 2 6 4 3 4	ER 0 1 6 4 3	BB 1 2 0 1 2 2	50 7 4 7 10 4	2B 0 0 2 1 1	3B 1 0 0 1 0	HR 0 1 2 1 0	WP 0 0 0 0	0 0 0 0	0 0 1 1 0	0 0 0 0 0	Score 7-0 6-5 8-7 3-5 7-6 5-7	W-L 1-0 2-0 2-0 2-1 2-1 2-1	Sv 0 0 0 0	0.00 0.75 3.86 4.64 4.50 4.68	76 106 67 100 108 74
Totals		ь	32.2	33	19	17	ö	37	5	2	4	U	U	2	U	36-30	2-1	U	4.68	-

								CA	RI	33	R												
Year	era	w-l	app	gs	cg	sho	SV	ip	h	г	er	bb	SO	2b	3b	hr	bf	bavg	wp	hbp	bk	sfa	sha
2018	5.14	1-2	12	4	0	0/0	0	28.0	31	18	16	16	36	6	- 1	- 1	134	.279	2	3	0	3	1
2019	4.68	2-1	6	6	0	0/1	0	32.2	33	19	17	8	37	5	2	4	139	.264	0	2	0	1	3
TOTAL	4.90	3-3	18	10	0	0/1	0	60.2	64	37	33	24	73	11	3	5	273	.271	2	5	0	4	4

STARTING PITCHERS



S	EASON BESTS
IP:8.2	vs. Fairfield, 2/25
H:1	vs. Monmouth, 2/17
	vs. #21 Duke, 3/3
ER: 0	vs. #21 Duke, 3/3
K: 9	vs. Monmouth, 2/17
BB:1.	2x; last vs. #21 Duke, 2/17

CAREER BESTS
IP: 8.2 vs. Fairfield, 2/25/19
H:04x; last at Elon, 2/18/18
R: 0 10x; last vs. #21 Duke, 3/2/19
ER: 0 10x; last vs. #21 Duke, 3/2/19
K: 9vs Monmouth, 2/17/19
BB:07x; last vs. Lafayette, 4/25/18

NOTABLE

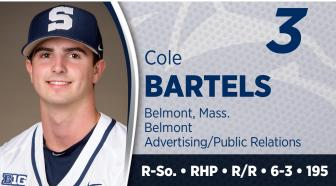
- Scheduled to make first start since Mar. 3 against Duke.
- Started third game of weekend series during first three weekends.
- Finished one out shy of a complete game against Fairfield (2/25).
- Two-time Academic All-Big Ten.

		C.	AREE	R VS	. BII	NGH.	AMT	ON			
ERA	W-L	G/GS	CG	SV	IΡ	Н	R	ER	BB	K	B/avg
3.00	0-0	1/0	0	0	3	3	1	1	1	3	.250

SEASON NOTES

vs. Monmouth (2/17): Struck out a career-high nine and allowed just one run on one hit and two walks to earn win. vs. Fairfield (2/25): Finished one out shy of a complete game, throwing a career-high 8.2 innings in the win ... Allowed two runs on four hits and a walk with six strikeouts. vs. No. 21 Duke: Left with the lead after striking out six and yielding just two hits and a walk in six shutout innings.

						20	ı	3E	.AS	וט	N									
Pate Feb 17 Feb 25 Mar 03 Mar 24 Totals	Opponent vs Monmouth vs Fairfield vs Duke MINNESOTA-2	GS * * * * * * * * * * * * * * * * * * *	6.0 8.2 6.0 3.1 24.0	1 4 2 8 15	R 1 2 0 5	1 2 0 5	1 1 2 6	9 6 6 5 26	2B 0 0 0 1	3B 0 2 0 0	HR 0 0 0 2	3 1 0 0	0 0 0 0	0 0 2 0 2	0 0 0 0	6-4 4-2 2-9 6-8 18-23	W-L 1-0 2-0 2-0 2-1 2-1	Sv 0 0 0 0	1.50 1.84 1.31 3.00 3.00	81 105 104 61
						(CA	١RI	Ek	₹										



Cole BARTELS Belmont, Mass. Belmont
Advertising/Public Relations R-So. • RHP • R/R • 6-3 • 195

		C	AREE	R VS	. BII	NGH.	AMT	ON		
ERA	W-L	G/GS	CG	SV	ΙP	Н	R	ER	BB	K B/avg
			H	las no	ot app	oeare	d.			

SEASON NOTES vs. Fairfield (2/24): Entered in the ninth inning with runners on the corners and one out and preserved the one-run lead with two strikeouts to end the game ... Earned first career save. at Pitt (3/12): Started and pitched 2.1 innings, striking out three.

SEASON BESTS	CAREER BESTS
IP: 2.1at Pitt, 3/12	IP: 4.1at Delaware, 3/17/17
H: 0vs. Fairfield, 2/24	H: 06x; last vs. Fairfield, 2/24/19
R: 0vs. Fairfield, 2/24	R: 0 6x; last vs. Fairfield, 2/24/19
ER: 0 vs. Fairfield, 2/24	ER: 0 7x; last vs. Fairfield, 2/24/19
K:2vs. Fairfield, 2/24	K:3 at Iowa, 4/29/17
BB:0vs. Fairfield, 2/24	BB:06x; last vs. Fairfield, 2/24/19

NOTABLE

- Has made one start in 2019
- Earned first career save in first appearance of 2019, striking out two batters with runners on the corners and 1 out in the 9th for a 6-5 win.
- Missed end of 2017 and all of 2018 season due to injury.
- One of two pitchers on the team from Massachusetts.

	Feb 24 vs Fairfield-2 0.2 0 0 0 0 2 0 0 0 0 0 0 6-5 0-0 1 0.00 9																							
Feb 24 Mar 03 Mar 12	Opponent vs Fairfield-2 vs Duke at Pittsburgh			GS •	0.2 0.7 2.7	1	0 1 4	R EI 0 (2 :	BB 0 0 1 1 2 1	2 0 3	2B 0 0		HR 0 1	WE	BK 0	HBF (IB	0 6 0 2 0 7	5-5 2-9 7-3	0-0 0-0 0-0	Sv 1 1	18 10	.00 .00 .80	9 56
Totals				1	3.1	1	5	4 4	C /	ARI	0 33) D	1	(0	(0 15	5-17	0-0	1	10	.80	-
Year		era	w-l	app	gs	cg	sho	SV	ip		- [er	bb	SO	2b	3b	hr	bf	bavg	wp	hbp	bk	sfa	sha
2017 2019 TOTAL	10	.09 .80 .50	0-2 0-0 0-2	17 3 20	3 1 4	0	0/0 0/0 0/0	0 1 1	26.2 3.1 30.0	5	24 4 28	21 4 25	27 2 29	17 5 22	4 0 4	1 0 1	1 1 2	139 17 156	.305 .333 .308	9 0 9	2 0 2	0 0	1 0 1	4 0 4

BULLPEN PITCHERS



		C	AREE	R VS	. BII	NGH.	AMT	ON			
ERA	W-L	G/GS	CG	SV	ΙP	Н	R	ER	BB	K	B/avg
			H	Has no	ot apı	peare	d				

SEASON NOTES vs. Fairfield (2/24): Earned win in relief, pitching one inning with a run and two hits allowed and one strikeout. at UCF (3/10): Started and pitched four innings, allowing two runs (one earned) on two hits with no walks and three strikeouts. **UMass Lowell** (3/10): Started and pitched a career-high five innings, allowing just one run on four hits and four walks and striking out three. Minnesota (3/23): Pitched the final 3.0 innings and struck out a career-high five ... Allowed one run on two hits and a walk.

SEASON BESTS	CAREER BESTS
IP:5.0UMass Lowell, 3/16	IP:5.0UMass Lowell, 3/16/19
H:2 3x; last vs. Minnesota, 3/24	H: 0 4x; last vs. Lafayette, 4/25/18
R:1 3x; last vs. Minnesota, 3/24	R: 010x; last UML, 3/16/19
ER:1 4x; last vs. Minnesota, 3/24	ER: 0
K:5vs. Minnesota, 3/24	K:5vs. Minnesota, 3/24/19
BB: 02x; last at UCF, 3/10	BB: 09x; last at UCF, 3/10/19

- Has made three relief appearances and two starts
- Struck out a career-high five in 3.0 innings of relief against Minnesota.
- Pitched a career-high 5.0 innings against UMass Lowell (3/17).

					- 2	20'	19	SE	AS	OI	N									
Pate Feb 24 Mar 03 Mar 10 Mar 17 Mar 23 Totals	Opponent vs Fairfield-1 vs Duke at UCF UMASS LOWELL MINNESOTA	GS * * * * * * * * * * * * * * * * * * *	1.0 0.2 4.0 5.0 3.0	H 2 4 2 4 2 14	R 1 3 2 1 1	ER 1 3 1 1 1	BB 0 1 0 4 1	SO 1 1 3 3 5	2B 1 1 0 2 1	3B 0 0 0 0	HR 0 1 0 0 0	WP 1 0 0 0 0	8K 0 0 0 0	HBP 0 0 2 0 0	0 0 0 0 0	Score 5-4 2-9 11-5 3-2 1-5 22-25	W-L 1-0 1-0 1-0 1-0 1-0	0000	9.00 21.60 7.94 5.06 4.61	18 29 70 86 53

								CA	RΕ	33	R												
Year	era	w-l	app	qs	cq	sho	SV	ip	h	г	er	bb	S0	2b	3b	hr	bf	bavg	WP	hbp	bk	sfa	sha
2018	5.79	1-2	20	2	0	0/0	0	37.1	43	24	24	17	38	10	0	2	171	.297	5	3	0	3	3
2019	4.61	1-0	5	2	0	0/0	0	13.2	14	8	7	6	13	5	0	1	60	.269	- 1	2	0	0	0
TOTAL	5.47	2-2	25	4	0	0/0	0	51.0	57	32	31	23	51	15	0	3	231	.289	6	5	0	3	3

BULLPEN PITCHERS



	CAREER VS. BINGHAMTON														
ERA															
			ŀ	Has no	ot apı	oeare	d								
			S	EAS	NO	OTE	S								

vs. Monmouth (2/17): Made Penn State and NCAA Division I debut ... Worked 0.2 innings, striking out one and allowing one run on a walk. Minnesota (3/24, G2):

Worked through a scoreless inning on just four pitches.

SEASON BESTS	CAREER BESTS
IP:1.0vs. Minnesota, 3/24	IP:1vs. Minnesota, 3/24/19
H: 0 2x; last vs. Minnesota, 3/24	H: 02x; last vs. Minnesota, 3/24/19
R: 0 vs. Minnesota, 3/24	R: 0 vs. Minnesota, 3/24/19
ER: 0 vs. Minnesota, 3/24	ER: 0 vs. Minnesota, 3/24/19
K:vs. Monmouth, 2/17	K:1vs. Monmouth, 2/17/19
BB: 0 2x; last vs. Minnesota, 3/24	BB: 0 2x; last vs. Minnesota, 3/24/19

NOTABLE

- Made Penn State debut Feb. 17 vs. Monmouth
- Transferred to Penn State after attending Kentucky as a freshman and Polk State in Palataka, Florida, as a redshirt freshman.
- At Polk State in 2018, pitched 38.1 innings over 27 appearances and two starts. Posted an 0-2 record and 3.99 ERA, struck out 38 and tallied three saves

						2	01	9 :	SE	AS	0	N											
Feb 17 Mar 10 Mar 24 Totals	Opponent vs Monmouth at UCF MINNESOTA-2	(0	0.2 0.1 1.0 2.0	0 3 0 3	R 1 2 0	ER 1 2 0	1 1 0 2	SO 1 0 0	2B 0 0 0	3B 0 0 0	HR 0 0 0	WP 1 0 0	BK 0 0 0	HBP 1 0 0	0 0 0 0	6	I-5 -8	W-L 0-0 0-0 0-0 0-0	Sv 0 0 0	13 27 13	.50 .00 .50	2
CAREER																							
Year	era	w-l	app	gs	cg st	10 5	SV	ip	h	г	er	bb	SO	2b	3b I	nr	bf	bavg	wp	hbp	bk	sfa	S
2019 TOTAL	13.50 13.50	0-0 0-0	3	0	0 0		0	2.0	3	3	3	2	1	0	0	0	12	.333	1	1	0	0	



		C.	AREE	R VS	. BII	NGH.	AMT	ON		
ERA	W-L	G/GS	CG	SV	ΙP	Н	R	ER	BB	K B/avg
			H	las no	ot ap	peare	d			

SEASON NOTES

vs. Monmouth (2/17): Made collegiate debut, pitching a third of an inning with a strikeout and allowing a hit, walk and run. vs. No. 21 Duke (3/3): Pitched a scoreless inning, allowing just a walk and hit and striking out one. at UCF (3/10): Finished off a win, getting the final two outs and striking out one, allowing just one hit. **Minnesota** (3/24, G2): Pitched a perfect inning of relief.

SEASON BESTS	CAREER BESTS
IP:1.0 2x; last vs. Minnesota, 3/24	IP:1.0. 2x; last vs. Minnesota, 3/24/19
H: 0 Minnesota, 3/24	H: 0 Minnesota, 3/24/19
R: 0 3x; last vs. Minnesota 3/24	R: 0 3x; last vs. Minnesota 3/24/19
ER: 0 3x; last vs. Minnesota, 3/24	ER: 0 . 3x; last vs. Minnesota, 3/24/19
K:	K:
BB: 0 2x; last vs. Minnesota, 3/24	BB: 0 . 2x; last vs. Minnesota, 3/24/19

NOTABLE

Second among freshman pitchers with four appearances.

٦						- 2	20	19	SE	AS	0	N									
	Pate Feb 17 Mar 03	Opponent vs Monmouth vs Duke	GS	0.1 1.0	H 1	R 1	ER 1	BB 1	SO 1 1	2B 0 0	3B 0 0	HR 0 0	WP 0 1	BK 0 0	HBP 1 0	1BB 0 0	Score 6-4 2-9	0-0 0-0	Sv 0 0	27.00 6.75	NP 14 16
	Mar 10 Mar 24	at UCF MINNESOTA-2		0.2 1.0	1	0	0	0	1	0	0	0	0	0	0	0	11-5 6-8	0-0 0-0	0	4.50 3.00	9 5
	Totals		0	3.0	3	1	1	2	3	0	0	0	1	0	1	0	25-26	0-0	0	3.00	_

								CA	ΚE	121	≺												
Year	era	w-l	app	gs	cg	sho	SV	ip	h	г	er	bb	SO	2b	3b	hr	bf	bavg	wp	hbp	bk	sfa	sha
2019	3.00	0-0	4	0	0	0/0	0	3.0	3	1	1	2	3	0	0	0	15	.250	1	1	0	0	0
TOTAL	3.00	0-0	4	0	0	0/0	0	3.0	3	1	1	2	3	0	0	0	15	.250	1	1	0	0	0



	9			940	ALC:N	2040	70	200	UNKO	FRU	YOF HO
		C	AREE	R VS	s. Bli	NGH	AMT	ON			
ERA	W-L	G/GS						ER	ВВ	K	B/avg
			ı	7dS 110	ot ab	peare	u				
			S	EAS	I NO	NOTE	S				

Has not appeared
SEASON NOTES
vs. No. 21 Duke (3/1): Made collegiate debut.

s	EASON BESTS	CAREER BESTS
IP:1.0	vs. #21 Duke, 3/3	IP:1.0vs. #21 Duke, 3/3/19
H:1	3x, last at UCF, 3/10	H:1
R: 0	2x; last at UCF, 3/10	R: 0
ER: 0	2x; last at UCF, 3/10	ER: 0 2x; last at UCF, 3/10/19
K:1	3x, last at UCF, 3/10	K:
BB: 0	at UCF, 3/10	BB: 0 at UCF, 3/10/19
	• •	

NOTABLE

- Made debut vs. No. 21 Duke on Mar. 1
- Medical redshirt during freshman season in 2018.
- One of three on the team from the state of New Jersey.

Mar 01 Totals	vs Duke		0	0.0)	1 4	1 1	2	0	1	0	0 0	0	0 0	0 HBb	0	0-14 0-14	0-0	- (999.	.00 .00	18
	CAREER																					
Year		ra v	v-l app	gs	cg	sho	SV	ip	h	r	er	bb	50	2b 3i	b h	r	bf bavg	wp	hbp	bk	sfa	sha
2019 TOTAL	99. 99.		I-0 1 I-0 1	0	0	0/0 0/0	0	0.0	1	4	1	2	0	1 (0 (4 1.000 4 1.000	0	0	0	1	0

2019 SEASON



		C.	AREE	R VS	. BII	NGH/	AMT	ON		
ERA	W-L	G/GS	CG	SV	ΙP	Н	R	ER	BB	K B/avg
			F	las no	ot app	peared	d.			

SEASON NOTES vs. No. 21 Duke (3/1): Pitching near hometown of Tampa, allowed a hit and two walks, but struck out three for a scoreless inning.

SEASON BESTS	CAREER BESTS
IP:1.0vs. #21 Duke, 3/1	IP: 1.1Minnesota, 5/7/17
H:1 Duke, 3/1	H: 0 6x; last vs. #21 Duke, 3/1/19
R: 0vs. #21 Duke, 3/1	R: 0 4x; last vs. #21 Duke, 3/1/19
ER: 0vs. #21 Duke, 3/1	ER: 0
K:vs. #21 Duke, 3/1	K:3vs. #21 Duke, 3/1/19
BB:2vs. #21 Duke, 3/1	BB: 0 2x; last at TCU, 2/18/17

NOTABLE

- Pitched near hometown of Tampa against No. 21 Duke, striking out a career-high three
- Big Ten Distinguished Scholar and Academic All-Big Ten in 2018 and 2018.
- Made seven appearances in 2017.
- Plans on attending medical school after graduation.

								20	19	SE	AS	5 0	N											
Date Mar 01 Totals	Opponent vs Duke			GS	1.0)	H 1	R ER	BB 2	SO 3	2B 0	3B 0	HR 0	WE) B	HBF	IB		ore 14	W-L 0-0	Sv 0	0	.00	NP 33
Totals				0	1.0)	1	0 0	2	3	0	0	0	() () ()	0 0-	14	0-0	0	0	.00	-
									CA	۱RI	1 1	R												
Year		era	w-l	app	qs	cq	sho	SV	ip	h	r	er	bb	SO	2b	3b	hr	bf	bavg	wp	hbp	bk	sfa	sha
2017		14.73	0-0	7	0	0	0/0	0	3.2	5	6	6	8	2	0	0	0	25	.313	7	1	0	0	0
2018		0.00	0-0	1	0	0	0/0	0	0.0	0	0	0	1	0	0	0	0	1	.000	0	0	0	0	0
2019		0.00	0-0	1	0	0	0/0	0	1.0	1	0	0	2	3	0	0	0	6	.250	0	0	0	0	0
TOTAL		11.57	0-0	9	0	0	0/0	0	4.2	6	6	6	11	5	0	0	0	32	.300	7	1	0	0	0



			AREE								
ERA	W-L	G/GS	CG	SV	ΙP	Н	R	ER	BB	K	B/avg
10.80	0-0	1/0	0	0	1.2	6	4	2	0	0	.667

SEASON NOTES

vs. Monmouth (2/15, 17): Factored in two of three wins for Penn State in the opening weekend ... Allowed just one hit and an unearned run over six relief innings .. Entered the season opener with no score (0-0) in the sixth inning and worked around a pair of errors in an otherwise perfect effort, allowing the Nittany Lions to walk off in the bottom of the ninth ... Earned first career win ... Earned a two-inning save in the series finale, striking out two and allowing just an unearned run. ${\it vs. Fairfield (2/24):}$ Kept Penn State in contention in an eventual 11-inning game, pitching a career-high 4.2 innings and striking out a career-high five, allowing two runs (one earned) on four hits with no walks. vs. No. 21 Duke (3/2): Matched career highs of 4.2 innings and five strikeouts, earning the win after limiting Duke to one run on four hits and a walk. at UCF (3/8, 10): Factored in both of Penn State's wins ... Saved series-opening win with three scoreless, one-hit innings ... Earned win in series finale, holding UCF to one run on three hits over 2.2 innings. UMass Lowell (3/15, 17): Earned save in opener, finishing the game with two scoreless innings, striking out two ... Earned win in relief in finale, pitching 2.2 scoreless innings with three strikeouts.

SEASON BESTS
IP:4.22x; last vs. #21 Duke, 3/2
H: 0vs. Monmouth, 2/15
R: 0 4x; last UMass Lowell, 3/17
ER: 05x; last UMass Lowell, 3/17
K:5 3x; last vs. Minnesota, 3/24
BB 0
,, ., ., .,

CAREER BESTS
IP:4.2 2x; last vs. #21 Duke, 3/2/19
H: 0 5x; last vs. Monmouth, 2/15/19
R: 0 18x; last at UML, 3/17/19
ER: 0
K:5.4x; last vs. Minnesota, 3/24/19
BB:015x; last at UCF, 3/10/19

NOTABLE

- Leads team with nine appearances and third in innings pitched with 29.2.
- Is 4-1 with three saves, factoring in on seven of Penn State's 13 victories.
- Second in the Big Ten and 29th in NCAA with four wins.
- Leads the team with a 1.52 ERA that ranks third in the Big Ten.
- A local State College product. Was born at the hospital now visible from Penn State's Medlar Field at Lubrano Park

					2	201	9	SE	AS	10	1									
Date Feb 15 Feb 17	Opponent vs Monmouth vs Monmouth	GS	4.0 2.0	H 0	R 0	ER 0	BB 0	SO 1	2B 0	3B 0	HR 0	WP 0	BK 0	HBP 0	IBB 0	Score 1-0 6-4	W-L 1-0 1-0	Sv 0	0.00 0.00	NP 41 27
Feb 24 Mar 02 Mar 08	vs Fairfield-1 vs Duke		4.2	4	1	1	0	5	3	0	0	0	0	ŏ	0	5-4 8-7	1-0 2-0 2-0	1	0.84 1.17 0.98	65 67 36
Mar 08 Mar 10 Mar 15	at UCF at UCF UMASS LOWELL		3.0 2.2 2.0	3	1	1	0	0 2	1 0	0	0	0	0	1	0	5-2 11-5 3-1	3-0 3-0	2 3	1.29 1.17	38 33
Mar 17 Mar 24	UMASS LOWELL MINNESOTA-1		2.2 4.0	4 5	3	0	1	3 5	0	0	0	0	0	0	0	3-2 5-7	4-0 4-1	3	1.05 1.52	42 80
Totals		0	29.2	23	8	5	5	24	7	0	1	0	0	1	0	47-32	4-1	3	1.52	-

								CA	RE	11	₹												
Year	era	w-l	арр	gs	cg	sho	SV	ip	h	r	er	bb	SO	2b	3b	hr	bf	bavg	wp	hbp	bk	sfa	sha
2018	3.18	0-1	24	0	0	0/0	4	34.0	38	16	12	14	28	4	1	0	155	.295	4	5	2	3	4
2019	1.52	4-1	9	0	0	0/1	3	29.2	23	8	5	5	24	7	0	1	121	.202	0	1	0	0	1
TOTAL	2.40	4-2	33	0	0	0/1	7	63.2	61	24	17	19	52	11	1	1	276	.251	4	6	2	3	5

BULLPEN PITCHERS



SLASON BESTS													
IP:1.0vs. #21 Duke, 3/1		P:1.0vs. #21 Duke, 3/1/19											
H:1 Duke, 3/1	-	H:1 Duke, 3/1/19											
R: 0vs. #21 Duke, 3/1 R: 0vs. #21 Duke, 3/1/19													
ER: 0vs. #21 Duke, 3/1 ER: 0vs. #21 Duke, 3/1/19													
K1vs. #21 Duke, 3/1 K1vs. #21 Duke, 3/1/19													
BB 0vs. #21 Duke, 3/1 BB 0vs. #21 Duke, 3/1/19													
NOTABI F													

Made debut vs. No. 21 Duke, pitching a scoreless inning.

	CAREER VS. BINGHAMION										
ERA	W-L	G/GS	CG	SV	IΡ	Н	R	ER	BB	K B/avg	
			ŀ	Has no	ot ap	peare	d				

SEASON NOTES

vs. No. 21 Duke (3/1): Made collegiate debut, striking out one and allowing only a hit in one inning of work.

								20	19	SE	AS	O	N											
Date Mar 01 Totals	Opponent vs Duke			GS	1.0		l R	ER 0	BB 0	S0 1	2B 1	3B 0	HR 0	WP 1	BK 0	HBP 0	IBB 0	Sco 0-	14	W-L 0-0	Sv 0	0	RA 00	NP 20
lotais				U	1.0		1 0	U	U	1	1	U	U	1	U	U	0	0-	14	0-0	U	0	.00	-
									CA	RE	11	₹												
Year		era	w-l	app	gs	cg	sho	SV	ip	h	г	er	bb	SO	2b	3b	hr	bf	bavg	wp	hbp	bk	sfa	sha
2019		0.00		1	0	0	0/0	0	1.0	1	0	0	0	1	1	0	0	4	.250	1	0	0	0	0



SEASON BESTS	CAREER BESTS											
IP:1.0vs. #21 Duke, 3/1	IP:1.0vs. #21 Duke, 3/1/19											
H: 0vs. #21 Duke, 3/1	H: 0vs. #21 Duke, 3/1/19											
R:1vs. #21 Duke, 3/1 R:1vs. #21 Duke, 3/1/19												
ER: 0vs. #21 Duke, 3/1 ER: 0vs. #21 Duke, 3/1/19												
K1vs. #21 Duke, 3/1 K1vs. #21 Duke, 3/1/19												
BB 0vs. #21 Duke, 3/1 BB 0vs. #21 Duke, 3/1/19												
NOTABLE												

Made debut vs. No. 21 Duke, pitching a scoreless inning.

		C	AREE	R VS	. BII	NGH/	AMT	ON		
ERA	W-L	G/GS	CG	SV	ΙP	Н	R	ER	BB	K B/avg
			ŀ	las no	ot apı	peare	d			
			S	EAS	NO	OTE	S			

vs. No. 21 Duke (3/1): Made collegiate debut, allowing one run in one inning of work

2019 SEASON																									
Date Mar 01	Opponent vs Duke			GS	IP 1.0		H 0	R 1	ER 0	BB 0	SO 1	2B 0	3B 0	HR 0	WF () B	K HE	3P II	0 0	core I-14	W-L 0-0	Sv 0	0	ERA).00	NP 26
Totals				0	1.0		0	1	0	0	1	0	0	0	()	0	2	0 0	-14	0-0	0	C	0.00	-
									(CA	RE	П	?												
Year		era	w-l	арр	gs	cg	sho		SV (CA	RE	13:	?	bb	SO	2b	3b	hr	bf	bavg	wp	hbp	bk	sfa	sha



	Huntersville, N.C. Hough Business
EIG	Fr. • LHP • R/L • 6-3 • 175
CARE	ER VS. BINGHAMTON

Has not appeared.

in relief to earn first career win, striking out four and allowing just one run on four hits

SEASON NOTES vs. Monmouth (2/16): Earned three-inning save of a combined shutout in collegiate $\ \, \text{debut} \ldots \text{Did not allow a hit or run, walking two and striking out four } \ldots \text{Finished game}$ for former high school teammate Bailey Dees. at UCF (3/10): Pitched a scoreless and hitless 1.1 innings, striking out one. at Pitt (3/12): Pitched a career-high four innings

SEASON BESTS	CAREER BESTS
IP:4.0vs. Pitt, 3/12	IP:4.0vs. Pitt, 3/12/19
H: 0 4x; last vs. Minnesota, 3/24	H: 0 . 4x; last vs. Minnesota, 3/24/19
H: 0 4x; last vs. Minnesota, 3/24	H: 0.4x; last vs. Minnesota, 3/24/19
H: 0 4x; last vs. Minnesota, 3/24	H: 0 . 4x; last vs. Minnesota, 3/24/19
K 4 4x; last UMass Lowell, 3/17	K 44x; last UMass Lowell, 3/17/19
BB1 5x; last vs. Minnesota, 3/24	BB1.5x; last vs. Minnesota, 3/24/19

NOTABLE

- Third on the team in innings pitched out of the bullpen (13.2). · Leads freshman pitchers on the team in innings pitched.
- One of three players from North Carolina on the roster.

•	One of two	players	from	Hough	H.S. ir	n Cornelius,	N.C.	on the roster	
---	------------	---------	------	-------	---------	--------------	------	---------------	--

						2	20	19	SE	AS	0	N											
Pate Feb 16 Feb 24 Mar 03 Mar 10 Mar 12 Mar 16 Mar 17 Mar 24 Totals	Opponent vs Monmouth vs Fairfield-2 vs Duke at UCF at Pittsburgh UMASS LOWELL MINNESOTA-1		GS 0	3.0 2.1 0.1 1.1 4.0 0.0 2.1 0.1	0 2 2 0 4 0 1 0	8 0 3 3 0 1 0 1 0	3 3 0 1 0 1 0 8	BB 2 2 1 1 1 1 1 1 1 1 1 1 1 1 1 1 1 1 1	SO 4 4 1 1 1 4 0 4 0 18	2B 0 0 1 0 1 0 0 0	38 0 0 0 0 0 0	1 0 0 0 0 0	0 0 0 0 0 0	0 0 0 0 0 0 0	HBP 0 1 0 0 1 0 0 0 2	0 0 0 0 0 0 0	Sco 7-1 6-1 11- 7-1 7-1 3-1 5-1	0 (5 (9 (5 (3 (5 (3 (7 (W-L 0-0 0-0 0-1 0-1 1-1 1-1 1-1	Sv 1 1 1 1 1 1 1 1 1 1 1 1 1 1 1 1 1 1 1	0.0 5.0 9.5 7.7 5.7 5.7 5.4 5.2	0 6 3 1 3 3 7	51 49 17 22 52 6 26
								CA	\RE	П	5												
Year	era	W-I	app	gs	cg s	sho	SV	ip	h	r	er	bb	SO	2b	3b	hr	bf	bavg	wp	hbp	bk	sfa	sha
2019	5.27	1-1	8	0	0 0	0/1	1	13.2	9	8	8	10	18	2	0	1	59	.191	0	2	0	0	0
TOTAL	5.27	1.1		Λ	0 0	0/1	4	13.2	۵	8	8	10	18	2	Λ	4	50	101	0	2	Λ	Λ	- 1

and a walk.



CG SV IP H R ER BB

K B/avg

SEASON NOTES
Has not appeared

G/GS

vs. No. 21 Duke (3/1): Made season debut.

ERA

SEASON BESTS ..vs. #21 Duke, 3/1 ..vs. #21 Duke, 3/1 .. vs. #21 Duke, 3/1 .. vs. #21 Duke, 3/1 ER:....4 .. vs. #21 Duke, 3/1 vs. #21 Duke, 3/1

C.A	REER BESTS
IP: 2.1	at Michigan, 3/20/18
H:0	4x; last Xavier, 5/10/18
R: 0	6x; last Xavier, 5/10/18
ER: 0	6x; last Xavier, 5/10/18
K:24x	; last vs. Minnesota 4/7/18
BB: 0	5x; last Xavier, 5/10/18

NOTABLE

Has made one appearance this season

					- 2	201	19	SE	AS	01	N								
Date Mar 01	Opponent vs Duke	GS	0.0	H 0	R 4	ER 4	BB 3	SO 0	2B 0	3B 0	HR 0	WP 0	BK 0	HBP 1	IBB 0	Score 0-14	W-L 0-0	Sv ERA 0 999.00	NP 19
Totals		0	0.0	0	4	4	3	0	0	0	0	0	0	1	0	0-14	0-0	0 999.00	-

								CA	ΚE	13	≺												
Year	era	W-l	app	gs	cg	sho	SV	ip	h	Г	er	bb	SO	2b	3b	hr	bf	bavg	wp	hbp	bk	sfa	sha
2018	8.10	0-1	12	- 1	0	0/0	0	13.1	22	17	12	8	11	3	0	1	72	.379	3	2	0	3	1
2019	99.00	0-0	1	0	0	0/0	0	0.0	0	4	4	3	0	0	0	0	4	.000	0	1	0	0	0
TOTAL	10.80	0-1	13	1	0	0/0	0	13.1	22	21	16	11	11	3	0	1	76	.379	3	3	0	3	1



		C.	AREE	R VS	. BII	NGH/	AMT	ON			
ERA	W-L	G/GS	CG	SV	ΙP	Н	R	ER	BB	K	B/avg
			H	las no	ot app	oeare	d				

SEASON NOTES

vs. Fairfield (2/25): Earned first career save after getting the final out. vs. No. 21 Duke (3/1, 3): Pitched two innings over two appearances ... Pitched scoreless 1.1 innings in series opener. **at UCF (3/9):** Struck out a career-high three over three innings, allowing one run. **at Pitt (3/12):** Earned second save of the season, keeping Pitt off the board over the last 2.2 innings, striking out three and allowing just two hits. UMass Lowell (3/16): Earned the win in relief, battling through 2.1 innings and striking out three \dots Faced bases-loaded situations three times \dots Charged with three unearned runs on two errors.

SEASON BESTS	
IP: 3.2vs. Minnesota, 3/24	IP:4
H: 02x; last vs. #21 Duke, 3/3	H:(
R: 02x; last vs. #21 Duke, 3/1	R:(
ER: 0 3x; last UMass Lowell, 3/16	ER:(
K: 4vs. UMass Lowell, 3/16	K:
BB:0vs. #21 Duke, 3/3	BB:(

CAREER BESTS
IP: 4.1 at Villanova, 5/15/18
H: 0 5x; last vs. #21 Duke, 3/3/19
R:010x; last vs. #21 Duke, 3/1/19
ER: 0 11x; last UMass Lowell, 3/16/19
K: 4vs. UMass Lowell, 3/16/19
BB:06x; last vs. #21 Duke, 3/3/19

NOTABLE

- Has factored in decisions in last two appearances, earning a save at Pitt (3/12) and a win against UMass Lowell (3/15).
- Second on the team in innings pitched in relief (14.0).
- Earned first career save by picking up the final out against Fairfield (2/25).

					- 2	<u> 20</u> .	19	SE	AS	OI	V									
Date Feb 25	Opponent vs Fairfield	GS	0.1	0	R	ER 0	BB 1	SO 0	2B 0	3B 0	HR 0	WP 0	BK H	BP I	BB 0	Score 4-2	W-L 0-0	Sv 1	ERA 0.00	NP 7
Mar 01 Mar 03	vs Duke vs Duke		1.1 0.2	0	0	0	1	0	0	0	0	0	0	0	0	0-14 2-9	0-0	1	0.00 3.86	16 12
Mar 09 Mar 12	at UCF at Pittsburgh		3.0	1	1	1	3	3	0	0	1	1	0	1	0	3-5 7-3	0-0	1	3.38	54 41
Mar 16 Mar 24	UMASS LOWELL MINNESOTA-2		2.1	2	3	Ö	3	4	1	ŏ	Ŏ	0	Ŏ	Ŏ	1	7-6 6-8	1-0 1-0	2	1.74	73 57
Totals	WIININESO I A-Z	0	14.0	10	8	5	11	15	2	1	1	1	ŏ	1	1	29-47	1-0	2	3.21	-

								CA	RΕ	Е	₹												
Year	era	w-l	app	gs	cg	sho	SV	ip	h	г	er	bb	SO	2b	3b	hr	bf	bavg	wp	hbp	bk	sfa	sha
2018	5.40	1-2	15	1	0	0/0	0	21.2	25	13	13	14	15	6	2	1	104	.294	2	2	0	2	1
2019	3.21	1-0	7	0	0	0/0	2	14.0	10	8	5	11	15	2	- 1	1	66	.189	1	1	0	0	1
TOTAL	4.54	2-2	22	1	0	0/0	2	35.2	35	21	18	25	30	8	3	2	170	.254	3	3	0	2	2



		С	AREE	R V	s. Bli	NGH.	AMT	ON			
G-GS	AVG	AB	R	Н	2B	3B	HR	RBI	BB	K	SB-A
2-2	.429	7	3	3	0	0	0	0	1	1	2-2

vs. Monmouth (2/15-17): Went 3-for-7 with a run each and an RBI in final two games of the series to start a five-game hitting streak. vs. Fairfield (2/24-2/25) Went 4-11 (.364) for the weekend with three runs scored and a three-run home run in the first inning of the series finale. vs. No. 21 Duke (3/1-3): After having hitting streak snapped in the series opener, went 3-for-9 with a run scored in each of the two remaining games. at UCF (3/8-10): Went 7-for-13 with four runs scored in the three-game series ... Had three-hit games in Penn State's wins in the opener and finale ... Scored three runs, including a solo home run, in the finale ... Home run was a part of back-to-back Penn State home runs in the seventh inning, as Gavin Homer hit a grand slam before Bowersox stepped to the plate. at Pitt (3/12): Doubled to lead off the fifth inning and scored the go-ahead run. Minnesota (3/24): Doubled and scored twice as part of a 3-for-5 effort in the first game of a doubleheader ... Had seven-game hitting streak snapped in the second.

CAREER BESTS
3: 6 4x; last at Pitt, 3/12/19
3
4at Pacific, 3/5/17
81:33x; last vs. Fairfield, 2/24/19
:1 23x; last Minnesota 3/24/19
:12x; last Xavier, 5/11/18
2:16x; last at UCF, 3/10/19
:2 2x; last Ohio State, 4/13/18

					2	019	S	ΕA	S	ON											
Date Feb 15 Feb 16 Feb 17 Feb 24 Feb 24 Feb 25 Mar 01 Mar 03 Mar 08 Mar 08 Mar 10 Mar 12 Mar 12 Mar 15 Mar 16 Mar 17 Mar 23 Mar 24	Copposent vs Monmouth vs Monmouth vs Monmouth vs Monmouth vs Fairfield-1 vs Fairfield-1 vs Fairfield vs Duke v	Pos "of of o	AB 334533254535621345	R0 11 10 2 1 0 0 1 1 0 0 0 1 0 0 0 0 0 0	HO 1 2 1 2 1 0 2 1 3 1 3 1 0 0 0 0 1 3	RBI 0 0 1 0 0 0 0 0 0 0 0 0 0 0 0 0 0 0 0	2B 0 0 0 0 0 0 0 0 1 0 0 0 0 0 1 0 0 0 0 0	3B 0 0 0 0 0 0 0 0 0 0 0 0 0 0 0 0 0 0 0	HR 0 0 0 0 0 0 0 0 0 0 0 0 0 0 0 0 0 0 0	BB 1 0 0 0 0 0 0 0 0 0 0 0 0 0 0 0 0 0 0	SB 0 0 0 1 1 0 0 0 0 0 0 0 0 1 1	CS 0000000100000000000000000000000000000	HBP 0 1 0 0 0 0 0 0 0 0 0 0 0 0 0 0 0 0 0	SAC 0 0 0 0 0 0 0 0 0 0 0 0 0 0 0 0 0 0 0	SF 0 0 0 0 0 0 0 0 0 0 0 0 0 0 0 0 0 0 0	GDP 0 0 0 0 0 0 0 0 0 0 0 0 0 0 0 0 0 0 0	K0000111011220011122100002	PO 3 4 2 2 2 3 3 1 4 4 2 2 4 4 4 3 0 1 1 1 2	A O O O O O O O O O O O O O O O O O O O	E 0 0 0 0 0 0 0 0 0 0 0 0 0 0 0 0 0 0 0	Avg .000 .167 .300 .267 .333 .333 .304 .321 .350 .378 .353 .340 .333 .311 .333
Mar 24 Totals	MINNESOTA-2	*of 19gs	71	0 15	22	5	3	0	2	4	4	1	5	1	0	0	15	5 48	1	1	.310

On base pct. .387 • Slugging pct. .437

								C	٩R	13:	R												
Year	avq	qp-qs	ab	г	h	2b	3b	hr	rbi	tb	slq%	bb	hbp	SO	qdp	ob%	sf	sh	sb-att	po	а	е	fld%
2016	.244	42-34	131	19	32	4	0	0	12	36	.275	10	3	24	3	.310	1	2	4-5	79	1	- 1	.988
2017	.333	33-33	123	16	41	7	1	3	18	59	.480	14	4	34	0	.418	0	0	9-13	70	0	5	.933
2018	.276	48-48	199	29	55	9	4	1	24	75	.377	11	3	50	1	.319	3	3	7-9	113	1	3	.974
2019	.310	19-19	71	15	22	3	0	2	5	31	.437	4	5	15	0	.388	0	1	4-5	48	1	1	.980
TOTAL	.286 1	142-134	524	79	150	23	5	6	59	201	.384	39	15	123	4	.351	4	6	24-32	310	3	10	.969



ı			C	AREE	R V	s. Bii	NGH.	AMT	ON				
	G-GS	AVG	AB	R	Н	2B	3B	HR	RBI	BB	K	SB-A	
				ŀ	las n	ot app	oeare	d					

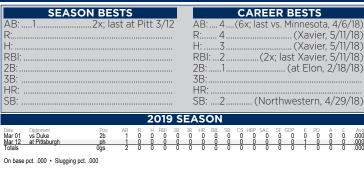
SEASON NOTES

vs. No. 21 Duke (3/1, 3): Made collegiate debut with one at-bat in each game off the bench. at UCF (3/10): Reached base and scored for the first time after drawing a walk. at Pitt (3/12): Made first career start ... Reached base safely four times, walking three times, and scoring three times ... First career hit was a double. UMass Lowell (3/16-17): Went 3-for-6 with two walks in final two games of the series, scoring two runs and driving in three ... Drove in two of Penn State's three runs scored and hit a walk-off, RBI-single sweep in the 10th inning.

SEASC	N BESTS					CAI	REE	RВ	ESI	ſS		
AB:5	at UMass Lo UMass Lo at UMass Lo	Pitt, 3, well, 3, well, 3, Pitt, 3, well, 3,	′12 ′16 ′17 ′12 ′16	R: H: RBI: 2B: . 3B: . HR:	3 2 2 1		UI	Mass Mass Mass	.at I Lov Lov .at I Lov	Pitt vell wel Pitt vell	:, 3/ I, 3/ I, 3/ :, 3/ I, 3/	12/19 16/19 17/19 12/19 16/19
		201	19 SI	EASC	N							
Date Coponent Mar 01 vs Duke Mar 03 vs Duke Mar 12 at Vitteburgh Mar 16 UMASS LOWELL Mar 23 MINNESOTA Mar 24 WINNESOTA	Pos AB 1b 1 ph 1 ph 0 *dh 2 *dh 3 *of 3 *of 3 *dh 5	R H RI 0 0 0 1 0 3 1 2 2 0 1 1 1	2B 0 0 0 0 0 0 0 0 0 0 1 0 0 0 0 0 0	3B HR 0 0 0 0 0 0 0 0 0 1 0 0 0 0 0	BB SB 0 0 0 0 1 0 3 0 1 1 1 1 0 1 0 0 0	CS HBP 0 0 0 0 0 0 0 0 0 0 0 0 0 0	SAC 0 0 0 0	SF GDP 0 0 0 0 0 0 0 0 0 0 0 0 0 0 0 0	0 0 0 0 0 1 3	PO 0 0 0 0 0 1 0	A 0 0 0 0 0 0 0 0 0 0 0 0 0 0 0 0 0 0 0	E Av 0 .00 0 .00 0 .00 0 .25 0 .42 0 .40 1 .38 0 .27

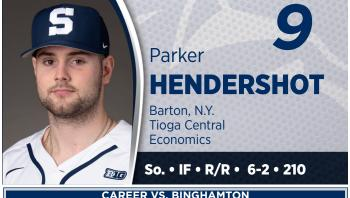
								C	٩R	Е	ΞR												
Year	avg	gp-gs	ab	r	h	2b	3b	hr	rbi	tb	slg%	bb	hbp	SO	gdp	ob%	sf	sh	sb-att	ро	а	е	fld%
2019	.227	9-6	22	7	5	1	- 1	0	2	8	.364	7	0	4	0	.400	1	0	1-1	2	0	1	.667
TOTAL	.227	9-6	22	7	5	1	1	0	2	8	.364	7	0	4	0	.400	1	0	1-1	2	0	1	.667





SEASON BESTS

								C	٩ĸ	Ε.	:K												
Year	avq	qp-qs	ab	г	h	2b	3b	hr	rbi	tb	slq%	bb	hbp	SO	qdp	ob%	sf	sh	sb-att	po	а	е	fld%
2018	.203	27-20	69	13	14	2	0	0	8	16	.232	6	5	29	0	.305	2	0	3-4	30	40	8	.897
2019	.000	2-0	2	0	0	0	0	0	0	0	.000	0	0	1	0	.000	0	0	0-0	0	0	0	.000
TOTAL	.197	29-20	71	13	14	2	0	0	8	16	.225	6	5	30	0	.298	2	0	3-4	30	40	8	.897



		С	AREE	R V	s. Bli	NGH.	AMT	ON			
G-GS	AVG	AB	R	Н	2B	3B	HR	RBI	BB	K	SB-A
			H	las n	ot apı	oeare	d				

SEASON NOTES

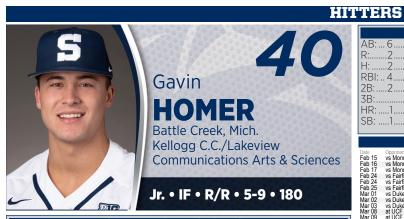
vs. Monmouth (2/15-17): Went 5-12 (.416) for the weekend and 4-for-8 with three RBis and two runs in the final two games. vs. No. 21 Duke (3/1-3): Went 4-for-8 in final two games of the series, scoring twice and driving in a run in an 8-7 win in the second game and doubling, tripling and driving in a run in the second game ... Started streak of four games with a hit and RBI. at UCF (3/8-10): Went 3-for-5 with a run, RBI and stolen base in series opener ... Drove in a run in the second game. at Pitt (3/12): Walked and scored. UMass Lowell (3/15-17): Went 3-for-8 with a double and run scored in the first two games. Minnesota (3/24, G2): Went 2-for-3 with two runs scored and a walk.

R: H: RBI: . 2B:	54x; la: 23x; las 3	st vs. Mir vs. Moi 2x; last v	nesot at U nmou s. UM	a, 3/24 CF, 3/8 th, 2/16 W, 3/16	R:. H: RE 2B	2.8 3 31:4 5:1 3:1	7x; last 3x; last v	/s. Minr .4x; las x; last vs vs. #2	nesota t at U Xavia s. UM\ 21 Dul	a, 3/ CF, 3 er, 5, W, 3, ke, 3	24/ 3/8/ /10/ /16/ 3/3/	19 19 18 19
	13x; la	st UMas:	s Low	ell, 3/15			4x; last					
				2019	SEAS	ON						
Date Feb 15 Feb 16 Feb 17 Feb 24 Feb 25 Mar 01 Mar 03 Mar 08 Mar 09 Mar 10 Mar 15 Mar 16 Mar 17 Mar 23 Mar 24	Opponent vs Monmouth vs Earlfield vs Duke vs Duke vs Duke vs Duke at UCF at UCF at UCF at UCF ut U	Pos 'dh 'dh 'dh 'dh 'dh '1b	AB 4 200 4 4 000 4 4 000 1 1 000 1 1 000 1 1 000 1 1 1 1	1 0 2 2 1 1 0 0 0 0 0 1 0 0 0 2 1 2 1 3 1 1 0 0 0 0 0 0 0 0 0 0 0 0 0 0 0 0 0 0	28 38 HI 0 0 0 0 1 0 0 0 0 0 0 0 0 0 0 0 0 0 0 0	BB SB S	CS HBP SA 0 0 0 0 0 0 0 0 0 0 0 0 0 0 0	SF GDPP 00 0 0 0 0 0 0 0 0 0 0 0 0 0 0 0 0 0	2 00 1 00 0 12 2 66 1 7 1 7 2 66 0 7 1	0 0 0 0 1 0 0 2 0 1 1 1 2 1 0 0 0 1 0	0 0 0 2 1 0 0 0 0 0 0 0 0 0 0 0 0 0 0 0	250 375 375 417 353 286 280 250 281 306 341 333 300 277 284 290 277 284 284 284

CAREER BESTS

On base pct. .329 • Slugging pct. .338

								C	٩R	E	R												
Year	avg	gp-gs	ab	г	h	2b	3b	hr	rbi	tb	slg%	bb	hbp	SO	gdp	ob%	sf	sh	sb-att	po	а	е	fld%
2018	.283	35-30	113	16	32	6	0	1	23	41	.363	16	2	35	2	.379	1	1	1-1	60	5	4	.942
2019	.284	19-19	74	9	21	2	1	0	8	25	.338	5	0	19	1	.329	0	1	3-4	98	10	3	.973
TOTAL	.283	54-49	187	25	53	8	1	1	31	66	.353	21	2	54	3	.360	1	2	4-5	158	15	7	.961



		С	AREE	R VS	s. Bli	NGH.	AMT	ON				
G-GS	AVG	AB	R	Н	2B	3B	HR	RBI	BB	Κ	SB-A	
			ŀ	Has no	ot apı	oeare	d					
			S	EAS	и ис	OTE	S					

vs. Monmouth (2/15-17): Went 4-8 (.500) with three walks, a double and an RBI in Penn State debut and series sweep. vs. Fairfield (2/24): Hit a walk-off home run in the series opener in the bottom of the 11th, finishing the game 2-for-4. vs. No. 21 Duke (3/3): First hit since the walk-off homer was a lead-off home run. at UCF (3/8-10): Went 4-for-13 for the weekend with hits in all three games ... Doubled, drove in a run, scored and was hit by a pitch twice in series opener ... Went 2-for-4 with two doubles, two runs, a walk and stolen base in second game ... Hit a grand slam in the seventh inning to put the game out of reach. at Pitt (3/12): Hit an RBI-double. UMass Lowell (3/15): Reached base three times and scored once. Minnesota (3/23-24): Drove in a run each in the series opener and finale ... Walked and scored twice in the second game.

SEASON BESTS	CAREER BESTS
AB: 62x; last at Pitt, 3/12	AB: 62x; last at Pitt, 3/12/19
R:2 2x; last vs. Minnesota, 3/24	R:2. 2x; last vs. Minnesota, 3/24/19
H:23x, last at UCF, 3/9	H:22x, last at UCF, 3/9/19
RBI: 4at UCF, 3/10	RBI: 4 at UCF, 3/10/19
2B:2 at UCF, 3/9	2B:2 at UCF, 3/9/19
3B:	3B:
HR:13x; last at UCF, 3/10	HR:1
SB:13x; last at UCF, 3/10	SB:13x; last at UCF, 3/10

					2	918) S	EΑ	15	ΟN										
Date Feb 15	Opponent vs Monmouth	Pos *2b	AB	R	H	RBI	2B	3B 0	HR	BB	SB	CS 0	HBP SA	C SE		K	PO	A	E	Avg .500
Feb 15	vs Monmouth	*2b	2	Ü		1	U	Ü	Ü	1	1	U	Ŭ	0 (, ,	U	4	2	1	.500
Feb 17	vs Monmouth	*2b	4	1	2	ń	1	ň	ň	ń	ň	1	ň	ň	í	1	3	1	ň	.500
Feb 24	vs Fairfield-1	*2b	4	- 1	2	ĭ	ń	ň	1	ĭ	ň	ń	ň	ŏ	ň	'n	1	3	ň	.500
Feb 24	vs Fairfield-2	*2h	- 7	ó	ō	ó	ŏ	ŏ	ó	ó	ŏ	ŏ	ŏ	ŏŏ	ŏ	ĭ	3	ŏ	ŏ	.462
Feb 25	vs Fairfield	*2b	2	Ō	Ō	Ō	Ō	Ō	Ō	Ō	Ō	Ō	Ō	1 (Ō	1	1	4	Ō	.400
Mar 01	vs Duke	*2b	2	0	0	0	0	0	0	0	0	0	0	0 0	0 (2	2	0	0	.353
Mar 02	vs Duke	*2b	5	0	0	0	0	0	0	0	0	0	0	0 0	0 (4	1	4	0	.273
Mar 03	vs Duke	*2b *2b	4	- 1	- 1	- 1	Ō	Õ	1	Õ	Õ	Õ	0	Ŏ Č) 0	2	4	Õ	1	.269
Mar 08	at UCF	*2b	3	1	1	1	1	0	0	Ō	Ō	0	2	0 0	0	1	- 1	0	Ö	.276
Mar 09	at UCF	*2b	4	- 2	- 2	Ų	2	Ŏ	Ų	1	-1	0	Ŏ	Ŭ (0	Ų	- 1	- 2	1	.303
Mar 10 Mar 12	at UCF	*2b *2b	6	1	1	4	Ų	Ų	1	Ü	1	Ü	Ü	0 0	, 0	1	4	4	0	.282
Mar 12	at Pittsburgh UMASS LOWELL	*2b	0	1		1		U	Ü	1	Ü	1	1	0 (, ,	2	4	4	0	.277
Mar 16	UMASS LOWELL	*2b	5		- 1	0	ň	ň	ň		Ŭ		,	0 0	, ,	1	- 1	2	2	.269
Mar 17	UMASS LOWELL	*2b	5	ñ	'n	ň	ň	ň	ň	ň	ň	ň	ň	n r	1 1	2	2	3	ñ	.246
Mar 23	MINNESOTA	*2b	4	ñ	1	1	ň	ň	ñ	ŏ	ň	ŏ	ň	ň	Ó	1	ñ	2	2	.246
Mar 24	MINNESOTA-1	*2b	3	2	Ó	Ó	Ŏ	Õ	Õ	2	ĭ	ŏ	ŏ	Ŏ Č	ŏ	Ó	2	4	2	.234
Mar 24	MINNESOTA-2	*dh	3	ō	ŏ	1	Ŏ	ŏ	ŏ	ō	Ó	ŏ	Õ	0 1	Ŏ	Ŏ	õ	Ó	ō	.224
Totals		19gs	67	10	15	11	5	Ō	3	8	4	2	3	1 1	1	19	32	36	9	.224

On base pct. .329 . Slugging pct. .433

								C	AR	13	ĒR												
Year	avg	gp-gs	ab	r	h	2b	3b	hr	rbi	tb	slg%	bb	hbp	SO	gdp	ob%	sf	sh	sb-att	ро	а	е	fld%
2019 TOTAL		19-19 19-19	67 67	10 10					11 11		.433 .433					.329 .329	1	1	4-6 4-6	32 32	36 36	9	.883 .883



		C	AREE	R VS	. BIN	IGH/	AMT	NC			
G-GS	AVG	AB	R	Н	2B	3B	HR	RBI	BB	K	SB-A
			Н	las no	ot app	eared	d.				

SEASON NOTES vs. No. 21 Duke (3/3): Drew first start of the season and went a career-high 3-for-4. at UCF (3/8-10): Doubled, walked and scored in the series opener ... Singled, drew a bases-loaded walk in a full count and scored as part of a seven-run seventh inning in the series finale. Minnesota (3/24): Went 3-for-7 in a doubleheader ... hit a two-run double in the finale.

AB:4 3x; last R:1	2x; last a vs. #2 .vs. Minn vs. Minn	at UCF 21 Duke esota, esota,	, 3/10 e, 3/3 3/24 3/24	R: H: RBI: . 2B: 3B: HR:	. 4 . 3x; 1 3 2 1. 2x;	vs last vs	a .vs. #2 s. Minn s. Minn	t UCS 21 Dul 1esota 1esota	5B, 3, ke, 3, a, 3/2 a, 3/2	/5/18 /3/19 24/19 24/19
Date Opponent Mar 01 vs Duke Mar 03 vs Duke Mar 03 vs Duke Mar 08 at UCF Mar 09 at UCF Mar 19 at UCF Mar 15 uMASS LOWELL Mar 16 UMASS LOWELL Mar 24 MINNESOTA-1 Mar 24 MINNESOTA-2 Totals	ph/of *of *dh *of *dh *of ph/of *of *of *of	AB R 1 0 4 0 3 1 4 0 3 1 3 0 1 1 0 4 0 3 0	O19 S H RBI 2B O 0 O 0 O 0 O 1 O 1 O 0 O 0 O 0 O 0 O 0 O 0 O 0 O 0 O 0 O 0	38 HR BI O O O O O O O O O O O O O O O O O O		HBP SAC 0 0 0 0 0 0 0 0 0 0 0 0 0 0 0 0 0 0 0	SF GDP 0 0 0 0 0 0 0 0 0 0 0 0 0 0 0 0 0 0 0	K PO 0 0 1 2 1 0 3 1 0 0 0 0 0 0 1 1 1 0 7 4	A 0 0 0 0 0 0 0 0	E Avg 0 .000 0 .600 0 .500 0 .333 0 .333 0 .278 0 .346 0 .346

CAREER BESTS

On base pct. .414 • Slugging pct. .423

SEASON BESTS

								C	AR	Œ	ER												
Year	avg	gp-gs	ab	r	h	2b	3b	hr	rbi	tb	slg%	bb	hbp	SO	gdp	ob%	sf	sh	sb-att	ро	а	е	fld%
2018	.100	7-3	10	1	1	0	0	0	0	1	.100	0	0	4	0	.100	0	0	0-0	7	0	0	1.000
2019	.346	9-7	26	2	9	2	0	0	3	11	.423	3	0	7	0	.414	0	0	1-2	4	0	0	1.000
TOTAL	.278	16-10	36	3	10	2	0	0	3	12	.333	3	0	11	0	.333	0	0	1-2	11	0	0	1.000



		С	AREE	R V	s. BII	NGH.	AMT [®]	ON				
G-GS	AVG	AB	R	Н	2B	3B	HR	RBI	BB	K	SB-A	
2-2	.125	8	0	1	0	0	0	0	0	5	0-0	

SEASON NOTES

vs. Monmouth (2/15-17): Went 2-for-4 with a double and two RBIs in second game of the series and singled and drove in a run in the finale. vs. Fairfield (2/24): Went 2-for-4 with three RBIs in the second game of a doubleheader. vs. No. 21 Duke (3/3): First hit since the walk-off homer was a lead-off home run. at UCF (3/8-10): Drove in a run each in the final two games of the series ... Doubled in the second game ... Was hit by a pitch in a full count with the bases loaded in the finale, contributing to a seven-run seventh inning. UMass Lowell (3/16): Hit an RBI-single, stole second and scored. Minnesota (3/24, G1): Hit an RBI-single.

SEASON BESTS	CAREER BESTS
AB:5 at UCF, 3/8	AB: 6 5x; last at Michigan, 4/21
R: 5x, last UMass Lowell, 3/16	R:3
H:2x, last vs. Fairfield 2/24	H: 4
RBI:3 vs. Fairfield 2/24	RBI:32x; last vs. Fairfield, 2/24/19
2B:2x; last at UCF, 3/9	2B:2vs. Lafayette, 4/25/18 3B:16x; last at UCSB, 3/5/18
HR:	HR:14x; last at Indiana 5/12/17
SB:1.3x; last UMass Lowell 3/16	SB:20x; last UMass Lowell, 3/16/19

					2	918	, 5	EΑ	150	ON											
Pate Feb 15 Feb 16 Feb 17 Feb 24 Feb 24 Feb 25 Mar 01 Mar 02 Mar 03 Mar 09 Mar 10 Mar 10	Opponent vs Monmouth vs Monmouth vs Monmouth vs Fairfield-1 vs Fairfield-2 vs Fairfield-2 vs Duke vs Duke vs Duke at UCF at UCF at UCF at Pittsburgh	Pos *SS *SS *SS *SS *SS *SS *SS *SS *SS *S	AB 3 4 4 3 2 3 2 5 4 4 2	R0000111000000111	H 0 2 1 0 0 0 0 1 1 0	RBI 0 2 1 0 3 0 0 0 0 0 1 1 1 0 0 0 0 0 0 0 0 0	2B 0 1 0 0 0 0 0 0 0	3B 0 0 0 0 0 0 0	HR 000000000000000000000000000000000000	BB 0 0 0 1 1 0 0 0 0 3	SB 0 0 0 0 1 0 0 0 0 0 0 0 0 0 0 0 0 0 0	CS 0 0 0 0 0 0 0 0 0 0 0 0 0 0 0 0 0 0 0	HBP 3 0 0 0 0 0 0 0 0	SAC 0 0 0 1 0 0 0 0 0 0	SF 0 0 0 0 0 0 0 0	O O O O O O O O O O O O O O O O O O O	1 1 2 1 2 1 0 0 1 3 2	PO 0 1 1 1 1 2 2 3 3 4 1 2 3	A 3 2 0 2 1 1 1 0 2 0 2 2	0 0 0 1 0 0 0 0 1	Avg .000 .286 .273 .214 .278 .286 .261 .231 .214 .182 .189 .195
Mar 12 Mar 15 Mar 16 Mar 17 Mar 23 Mar 24 Mar 24 Totals	at Pritsburgh UMASS LOWELL UMASS LOWELL UMASS LOWELL UMASS LOWELL MINNESOTA MINNESOTA-1 MINNESOTA-2	*ss *ss *ss *ss *ss *ss *ss	2 4 3 3 3 3	1 0 1 0 0 0 0 5	0 1 0 0 1 0	0 1 0 0 1 0	0 0 0 0 0 0	0 0 0 0 0	0	0 0 1 0 1 0 8	0 0 0 0 3	0 0 0 0 0 0	0 0 0 0 0 0	0 0 0 0 0 0 1	0	0 0 0 0 0 1	1 1 2 3 0 1 23	3 2 0 0 1 31	2 1 3 1 1 1 26	0 2 0 0 0 0	.186 .178 .184 .173 .164 .172 .164

On base pct. .282 • Slugging pct. .197

								C	AΕ	13	ER												
Year	avq	qp-qs	ab	г	h	2b	3b	hr	rbi	tb	slq%	bb	hbp	SO	qdp	ob%	sf	sh	sb-att	po	а	е	fld%
2016	.213	53-52	202	24	43	4	2	0	11	51	.252	11	2	39	0	.257	3	8	6-8	74	144	18	.924
2017	.255	49-49	196	29	50	9	3	4	19	77	.393	15	2	34	4	.315	0	1	7-11	91	127	10	.956
2018	.189	42-37	122	17	23	6	1	0	8	31	.254	21	- 1	26	0	.308	2	2	4-6	66	80	5	.967
2019	.164	19-19	61	5	10	2	0	0	10	12	.197	8	2	23	- 1	.282	0	1	3-5	31	26	5	.919
TOTAL	.217	163-157	581	75	126	21	6	4	48	171	.294	55	7	122	5	.290	5	12	20-30	262	377	38	.944



		C	AREE	R V	s. Bli	NGH.	AMT	ON			
G-GS	AVG	AB	R	Н	2B	3B	HR	RBI	BB	K	SB-A
			ŀ	las n	ot api	peare	d				

SEASON NOTES

vs. Monmouth (2/15-17): Went 3-for-8 with a double, RBI and two runs scored in final two games of the weekend. vs. Fairfield (2/24-25): Opened series going 2-for-5 for second-straight two-hit game ... Scored run in each of the two remaining games. vs. No. 21 Duke (3/2): Doubled, walked and scored in 8-7 win. UMass Lowell (3/16): Came in as a pinch hitter and drove in one run off an infield single.

SEASON BESTS	CAREER BESTS
AB:52x; last vs. Fairfield, 2/24	AB: 6at Michigan, 4/21/18
R:1 7x; last vs. Minnesota, 3/24	R:23x; last vs. NJIT, 3/18/18
H:2 x, vs. Fairfield, 2/24	H:32x; last at Mt. St. Mary's, 4/18/18
RBI:1 2x; last UMass Lowell, 3/16	RBI:3at Elon, 2/17/18
2B:1	2B:12x, last at UCF, 3/9/19
3B:	3B:1
HR:	HR:14x; last at Rutgers; 3/25/18
SB:1 Duke, 3/3	SB:10x, last vs. #21 Duke, 3/3/19
0010.0	EACON

					20	JIS	3	EΑ	5	אכ											
Date Feb 15	Opponent vs Monmouth	Pos *3b	AB 4	R 0	0	RBI 0	2B 0	3B 0	HR 0	BB 0	SB 0	CS I	HBP S	AC 0	SF C	O DP	К 2	PO 1	A 2	E 0	.000
Feb 16	vs Monmouth	*3b	3	1	1	Ō	0	0	0	1	1	0	0	1	0	0	2	1	0	Ō	.143
Feb 17	vs Monmouth	*3b	5	1	2	1	1	Ũ	Ũ	Ü	Ũ	Ü	Ü	Ũ	Ü	Ũ	- 1	Ų	2	-1	.250
Feb 24	vs Fairfield-1	*3b	5	Ų	2	Ü	0	Ü	Ũ	0	Ų	Ü	0	Ũ	0	Ü	1	1	3	1	.294
Feb 24	vs Fairfield-2	*3b	- 2	1	Ų	Ũ	0	Ũ	Ũ	- 2	- 1	Ü	Ü	Ũ	Ü	Ũ	Ų	Ų	Ų	Ü	.263
Feb 25	vs Fairfield	*3b	4	1	1	Ü	0	Ü	Ũ	Ü	1	Ü	0	Ũ	0	Ü	1	1	1	Ų	.261
Mar 01	vs Duke	*3b	3	Ų	Ų	Ũ	Ų	Ũ	Ũ	Ų	Ũ	Ü	Ü	Ũ	Ü	Ũ	Ü	Ü	Ų	1	.231
Mar 02	vs Duke	*3b	3	1	1	Ŏ	1	Ŏ	0	- 1	Ų	Ŏ	Ų	0	Ü	Ŏ	Ŭ.	0	1	Ŏ	.241
Mar 03	vs Duke	*3b	2	Ų	Ŭ	Ŭ	Ŭ	Ŭ	Ŭ	1	1	Ŭ	1	Ŏ	Ŭ	Ň	- 2	Ŭ	3	Ŭ	.226
Mar 08 Mar 09	at UCF at UCF	*3b *3b *3b	3	1	Ų	Ņ	1	Ņ	Ņ	2	Ņ	Ņ	Ŋ	Ŋ	Ų	Ŋ	1	2	Ų	Ų	.206
Mar 10	at UCF	*26	3	Ŭ		0	- 4	V	0	2	0	Ň	0	0	0	0	6	- 1	5	0	.195
Mar 15	UMASS LOWELL	*dh	4	0	V	V	, o	0	0	6	V	, N	0	0	0	0	0	0	6	0	.182
Mar 16	UMASS LOWELL		1	ň	1	1	Ŭ	0	0	0	Ŭ	Ů	ň	ň	0	Ů	ň	ň	Ö	Ŭ	.200
Mar 23	MINNESOTA	ph	- 1	ň	'n	'n	ň	ň	ň	ň	ň	ň	ň	ň	ň	ň	1	ň	ň	0	.196
Mar 24	MINNESOTA-2	ph *3b	3	1	ň	ň	ň	ň	ň	1	ň	ň	ň	ň	ň	1	'n	ň	2	ň	.184
Totals	WINNEGOTIVE	14gs	49	7	9	2	3	Ŏ	ŏ	11	4	Ŏ	1	1	Ŏ	1	13	7	18	3	.184

On base pct. .344 • Slugging pct. .245

	CAREER are avg gras ab r h 2b 30 hr rbi bb sla% bb hbo so ado ob% sf sh shatt po a e flat%																						
Year	a/q	gp-gs	ab	Г	h	2b	3b	hr	rbi	tb	slg%	bb	hbp	50	gdp	ob%	sf	sh	sb-att	po	а	е	fld%
2016	.260	28-23	77	5	20	2	0	0	8	22	.286	6	4	17	0	.345	0	2	1-1	44	51	1	.990
2017	.129	10-8	31	3	4	2	0	0	2	6	.194	4	- 1	10	- 1	.250	0	0	1-1	0	0	0	.000
2018	.234	47-47	171	22	40	5	- 1	4	22	59	.345	27	3	39	7	.343	3	0	5-6	37	44	9	.900
2019	.184	16-14	49	7	9	3	0	0	2	12	.245	11	- 1	13	- 1	.344	0	1	4-4	7	18	3	.893
TOTAL	.223	101-92	328	37	73	12	1	4	34	99	.302	48	9	79	9	.335	3	3	11-12	88	113	13	.939



		<u>c</u>	AREE	R VS	S. BII	NGH.	AMT	ON				Ī
G-GS	AVG	AB	R	Н	2B	3B	HR	RBI	BB	K	SB-A	
				Ha	s not	anne	ared					

SEASON NOTES

vs. Monmouth (2/15-17): Walked five times and tallied one hit in the final two games, leading to three runs scored. vs. No. 21 Duke (3/2): Hit three home runs and went 4-for-4 with six RBIs ... Became third to tie team record for home runs in a game. at UCF (3/8-10): Went 2-for-5 with two RBIs in win in series opener and went 4-for-6 with a run scored in the finale. at Pitt (3/12): Doubled, walked and drove in the goahead run in the fifth inning off a fielder's choice ... Finished the day 2-for-4 with a walk and stolen base. UMass Lowell (3/15-17): Drove in two runs in the series opener ... Hit a triple in the bottom in the ninth and scored the game-winning run ... Reached base twice and scored in a 3-2 win the series finale. Minnesota (3/23-24): Reached base five times over the weekend, doubling twice and scoring twice.

SEASON BESTS	CAREER BESTS
AB: 6at UCF, 3/10	AB: 6 at UCF, 3/10/19
R:3vs. #21 Duke, 3/2 H:42x: last at UCF. 3/10	R:3vs. #21 Duke, 3/2/19 H:42x: last at UCF. 3/10/19
RBI: . 6vs. #21 Duke, 3/2	RBI:6vs. #21 Duke, 3/2/19
2B:1 3x, last vs. Minnesota, 3/24	2B:2 Michigan State, 5/4/18
3B:1	3B:13x; last vs UML, 3/16/19 HR:3vs. #21 Duke, 3/2/19
SB:14x, last at Pittsburgh, 3/12	SB:1 3x, last at Pittsburgh, 3/12/19

					20	219	S	EΑ	S	ΟN											
Pate Feb 15 Feb 16 Feb 17 Feb 24 Feb 25 Mar 01 Mar 03 Mar 08 Mar 09 Mar 10 Mar 11 Mar 12 Mar 15 Mar 16 Mar 17 Feb 17 Feb 18 Feb	Opponent vs Monmouth vs Monmouth vs Monmouth vs Fairfield-1 vs Fairfield-2 vs Fairfield-2 vs Durke vs Duke st UCF at UCF at UCF at UCF ut UCF	Pos *of *of *of *of *of/2b *of	AB 4 32 4 4 3 5 4 6 4 3 5 4 6	R0 12 00 02 03 00 00 1 10 00 1 10	1 1 1 1 0 0 4 0 2 0 4 2 1 1 1	RBI 0 0 0 0 0 0 0 0 0 0 0 0 0 0 0 0 0 0 0	2B 0 0 0 1 0 0 0 0 0 0 0 0 0 0 0 0 0 0 0	3B 0 0 0 1 0 0 0 0 0 0 0 0 0 0 0 0 0 0 0	BR000000000000000000000000000000000000	BB 0 23 1 0 0 1 0 0 0 1 0 0 0 1 0 0 0 1 0 0 1 0 0 0 0 1 0 0 0 0 1 0 0 0 0 1 0 0 0 0 1 0 0 0 0 0 1 0	SB 0 0 1 0 0 0 1 0 0 0 0 0 0 0 0 0 0 0 0	S0100000000000000000000000000000000000	HBP 5	SAC 0 0 0 0 0 0 0 0 0 0 0 0 0 0 0 0 0 0 0	SF 0 0 0 0 0 0 0 0 0 0 0 0 0 0 0 0 0 0 0	GDP 0 0 0 0 0 0 0 0 0 0 0 0 0 0 0 0 0 0 0	K 1 1 1 0 1 2 1 1 0 2 1 1 2 1 0 3 2 2 1	PO 2 2 4 4 0 4 1 3 0 3 0 4 1 1 2 4 2	A 0 0 0 0 0 1 0 0 0 0 0 1 1 0 0 0 0 0 1 1 0 0 0 0 0 1 1 0 0 0 0 0 1 1 0 0 0 0 0 1 1 0 0 0 0 0 1 1 0 0 0 0 0 0 1 1 0 0 0 0 0 0 1 1 0 0 0 0 0 0 1 1 0 0 0 0 0 0 1 1 0 0 0 0 0 0 1 1 0 0 0 0 0 0 1 1 0 0 0 0 0 0 0 1 1 0 0 0 0 0 0 0 1 1 0 0 0 0 0 0 0 1 1 0 0 0 0 0 0 0 0 1 1 0 0 0 0 0 0 0 0 1 1 0 0 0 0 0 0 0 0 0 0 0 0 0 0 0 1 1 0	E 0 0 0 0 0 0 0 0 0 0 0 0 0 0 0 0 0 0 0	Avg .000 .000 .111 .154 .176 .136 .269 .241 .265 .237 .295 .312 .314 .304
Mar 23 Mar 24 Mar 24	MINNESOTA MINNESOTA-1 MINNESOTA-2	*of *of *2b	3	1	1	2	1	0	0	1	0	0	0	0	0	0	1	6	0	0	.297
Totals	MIINNESUTA-2	19gs	69	13	20	14	4	2	3	13	4	1	1	Ö	1	ŏ	22	46	6	Ö	.290

On base pct. .405 • Slugging pct. .536

								CI	ΔR	ы	ER∷												
	3 ,																						
Year	avg	gp-gs	ab	г	h	2b	3b	hr	rbi	tb	slg%	bb	hbp	SO	gdp	ob%	sf	sh	sb-att	po	а	е	fld%
2018	.224	21-12	49	6	11	5	1	0	5	18	.367	3	- 1	11	1	.283	0	0	0-0	28	17	3	.938
2019	.290	19-19	69	13	20	4	2	3	14	37	.536	13	1	22	0	.405	1	0	4-5	46	6	0	1.000
TOTAL	.263	40-31	118	19	31	9	3	3	19	55	.466	16	2	33	1	.358	1	0	4-5	74	23	3	.970



		С	AREE	R V	s. Bli	NGH.	AMT	ON			
G-GS	AVG	AB	R	Н	2B	3B	HR	RBI	BB	K	SB-A
					На	s not	appe	ared			

SEASON NOTES

vs. Fairfield (2/24): Drove in a run on a sacrifice fly. at UCF (3/10): Hit a pinchhit home run and walked and scored. at Pitt (3/12): Drove in a run on a sacrifice fly. UMass Lowell (3/16): Drove in a run on a triple in the sixth inning and hit into an error in the bottom of the ninth to allow the game-winning run to score. Minnesota (3/24, G2): Drove in a run in the ninth.

SEASO	ON BESTS				CARE	ER BI	ESTS	5		
AB:5	UMass Lowel	II 3/16	AB:	.5	11x; la:	st UMas	ss Lov	vell, i	3/16	5/19
R:2	at UCF	, 3/10	R:	.3		2x; la	st at (GCU,	3/9	3/18
H: 2x las	st UMass Lowell	1, 3/16	H:	.3	2x; las	t North	weste	ern, 4	1/22	2/17
RBI:1 5x; las	t vs. Minnesota	3/24	RBI:	.3			Ха	vier,	5/1	1/18
2B:			2B:	1		6x; la	ast Xa	vier,	5/1	1/18
3B:1	UMass Lowell	1. 3/16	3B:	1	3x: la	st UMa	ss Lo	well:	3/16	5/19
HR:1	at UCF	3/10	HR:	1		. 4x: las	st at L	JCF.	3 [/] 10)/19
SB:			SB:	.3		at	Ruto	iers 3	3/25	5/18
									,	′ '
	2	2019 SE	ASON	1						
Date Opponent Feb 15 vs Monmouth	Pos AB R pr 0 1	H RBI 2B 3	B HR BB	SB C	S HBP SAC	SF GDP	K PC) A	E 0	Avg .000

On base pct. .211 • Slugging pct. .467

								C	١R	E	R												
Year	avg	gp-gs	ab	r	h	2b	3b	hr	rbi	tb	slg%	bb	hbp	SO	gdp	ob%	sf	sh	sb-att	po	а	е	fld%
2017	.308	35-34	130	24	40	4	1	2	14	52	.400	11	1	28	0	.366	0	1	10-11	103	3	3	.972
2018	.202	42-29	104	15	21	3	1	- 1	13	29	.279	18	1	30	0	.325	0	1	7-7	50	0	5	.909
2019	.133	8-3	15	4	2	0	1	- 1	5	7	.467	2	0	5	1	.211	2	0	0-0	2	0	0	1.000
TOTAL	.253	85-66	249	43	63	7	3	4	32	88	.353	31	2	63	- 1	.338	2	2	17-18	155	3	8	.952





Has not appeared

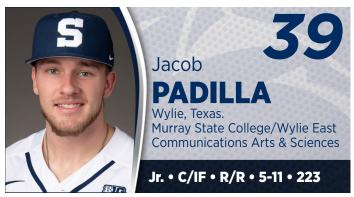
SEASON NOTES
Has entered primarily as an outfield defensive replacement.

SEASON BESTS	CAREER BESTS
AB:1 2x; last UMass Lowell, 3/16	AB: 4St. Bonaventure, 5/14/18
R:	R:1
H:	H:1 4x; last Xavier, 5/11/18
RBI:	RBI:2Xavier, 5/11/18
2B:	2B:1Xavier, 5/11/18
3B:	
HR:	HR:
SB:	SB:1 Mt. St. Mary's, 4/18/18

2019	SEASON
Date Opponent Pos AB R H RBI 25 Feb 16 vs Monmouth of 0 0 0 0 0	3B HR BB SB CS HBP SAC SF GDP K PO A E AVG 0 0 0 0 0 0 0 0 0 1 0 0 .000
Feb 24 vs Fairfield-2 of 0 0 0 0 0 0 Feb 25 vs Fairfield of 0 0 0 0 0 0	0 0 0 0 0 0 0 0 0 0 0 0 0 0 0 0 000
Mar 01 vs Duke of 1 0 0 0 0 0 Mar 10 at UCF of 0 0 0 0 0	
Mar 15 UMASS LOWELL of 0 0 0 0	000.00000000000000000000000000000000000
Mar 16 UMASS LOWELL of 1 0 0 0 Totals 0gs 2 0 0 0	0 0 1 0 0 0 0 0 0 1 0 0 0.000 0 0 1 0 0 0 0 0 0 1 3 0 0.000

On base pct. .333 • Slugging pct. .000

								C	٩R	ΕĿ	R												
Year	avg	gp-gs	ab	Г	h	2b	3b	hr	rbi	tb	slg%	bb	hbp	SO	gdp	ob%	sf	sh	sb-att	po	а	е	fld%
2018	.132	26-10	38	7	5	1	1	0	4	8	.211	11	7	20	0	.404	1	0	1-1	92	7	1	.990
2019	.000	7-0	2	0	0	0	0	0	0	0	.000	- 1	0	- 1	0	.333	0	0	0-0	3	0	0	1.000
TOTAL	.125	33-10	40	7	5	1	1	0	4	8	.200	12	7	21	0	.400	1	0	1-1	95	7	1	.990



		С	AREE	R V	s. BII	NGH.	AMT	ON			
G-GS	AVG	AB	R	Н	2B	3B	HR	RBI	BB	K	SB-A
			H	las n	ot api	peare	d				

SEASON NOTES

vs. Monmouth (2/16): Made Penn State debut as a pinch-hitter. vs. Fairfield (2/24): Made first Penn State start as a catcher. at Pitt (3/12): Hit a double in second inning and scored off a Justin Williams' double two batters later. UMass Lowell (3/15-17): Doubled twice and scored a run in game two of the series. Minnesota (3/24, G1): Drew a bases-loaded walk.

16										
R: 3x; last UMass Lowell, 3/16										
H:2 2x; last UMass Lowell, 3/16										
RBI:1vs. Minnesota, 3/24/19										
2B:2UMass Lowell. 3/16										
3B.										
Avg .000										
.333										
143										
.222 .182										
214										
250										
.280 .250										
226										
////										

On base pct. .442 • Slugging pct. .323

								CA	٩R	ΕE	ER												
Year	avg	gp-gs	ab	г	h	2b	3b	hr	rbi	tb	slg%	bb	hbp	SO	gdp	ob%	sf	sh	sb-att	po	а	е	fld%
2019 TOTAL		12-10 12-10																		90 90	12 12		



		c	AREE	R V	s. Bli	NGH.	AMT	ON			
G-GS	AVG	AB	R	Н	2B	3B	HR	RBI	BB	K	SB-A
	Has not appeared										

SEASON NOTES

vs. No. 21 Duke (3/1): Made collegiate debut.

SEASON BESTS	CAREER BESTS
AB:1 Duke, 3/1	AB:1 Duke, 3/1/19
R:	R:
H:	H:
RBI:	RBI:
2B:	2B:
3B:	3B:
HR:	HR:
SB:	SB:
2019 S	EASON
Date Opponent Pos AB R H RBI 2B Mar 01 vs Duke ss 1 0 0 0	3B HR BB SB CS HBP SAC SF GDP K PO A E Av.
Totals 0gs 1 0 0 0 0	0.0000000000000000000000000000000000000

On base pct. .000 • Slugging pct. .000

								C	٩R	ΕE	ĒR												
Year	avg	gp-gs	ab	r	h	2b	3b	hr	rbi	tb	slg%	bb	hbp	SO	gdp	ob%	sf	sh	sb-att	po	а	е	fld%
2019 TOTAL	.000	1-0 1-0		0							.000					.000				-	0	0	.000

HITTERS



		C	AREE	R VS	s. BII	NGH.	AMT	ON				
G-GS	AVG	AB	R	Н	2B	3B	HR	RBI	BB	K	SB-A	
2-2	.000	6	0	0	0	0	0	1	1	3	0-0	
			S	EAS	1 NO	NOTE	S					

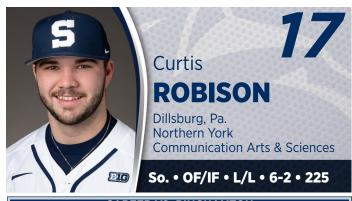
vs. Fairfield (2/24): Scored game-winning run as a pinch-runner. at UCF (3/10): Pinch-ran and scored.

SEASON BESTS	CAREER BESTS
AB:1vs. #21 Duke, 2/24	AB: 45x; last Pitt, 4/18/17
R:12x; last at UCF, 3/10	R:2vs. Army, 2/20/16
H:	H:2 3x; last Rhode Island, 3/23/16
RBI:	RBI:2vs. New York Tech, 3/11/16
2B:	2B:1at UC Davis, 3/8/17
3B:	3B:12x; last Xavier, 5/11/18
HR:	HR:1vs. New York Tech, 3/11/16
SB:	SB:1 vs. Army, 2/20/16

					2	201	9 :	SE	AS	0	N										
Pate Feb 24 Mar 01 Mar 10 Totals	Opponent vs Fairfield-1 vs Duke at UCF	Pos pr ph pr Ogs	AB 0 1 0	R 1 0 1	0 0 0	RBI 0 0 0	2B 0 0 0	3B 0 0 0	HR 0 0 0	BB 0 0 0	SB 0 0 0	0 0 0	HBP 5	6AC 0 0 0	SF 0 0 0	GDP 0 0 0	0 1 0	PO 0 0 0	A 0 0 0	0 0 0 0	.000 .000 .000 .000

On base pct. .000 • Slugging pct. .000

								C	٩R	E	R												
Year	pvs	gp-gs	ab	Г	h	2b	3b	hr	rbi	tb	slg%	bb	hbp	SO	gdp	ob%	sf	sh	sb-att	po	а	е	fld%
2016	.159	25-11	44	6	7	0	- 1	1	4	12	.273	5	1	21	0	.260	0	0	1-1	36	1	0	1.000
2017	.150	20-3	20	3	3	1	0	0	2	4	.200	6	2	10	0	.393	0	0	0-0	12	0	-1	.923
2018	.167	4-0	6	1	1	0	1	0	0	3	.500	0	0	4	0	.167	0	0	0-0	1	0	0	1.000
2019	.000	3-0	1	2	0	0	0	0	0	0	.000	0	0	- 1	0	.000	0	0	0-0	0	0	0	.000
TOTAL	.155	52-14	71	12	11	1	2	1	6	19	.268	11	3	36	0	.294	0	0	1-1	49	1	1	.980



		C	AREE	R VS	s. Bli	NGH.	AMT [®]	ON				
G-GS	AVG	AB	R			3B appe		RBI	BB	K	SB-A	

SEASON NOTES
vs. Monmouth (2/17): Hit a solo home run. vs. Fairfield (2/24): Went 2-for-4 with a double, two RBIs and a run scored.

SEASON BESTS	CAREER BESTS
AB: 4 4x; last vs. #21 Duke, 3/2	AB:5 4x; last Michigan State, 5/4
R:13x; last vs. Fairfield, 2/24	R:2Xavier, 5/11/18
H:2vs. Fairfield, 2/24	H:2
RBI:2vs. Fairfield, 2/24	RBI:22x; last vs. Fairfield, 2/24/19
2B:1vs. Fairfield, 2/24	2B:19x; vs. Fairfield, 2/24/19
3B:	3B:1Northwestern, 4/27/18
HR:1vs. Monmouth, 2/17	HR:13x; last vs. Monmouth, 2/17/19
SB:	SB:16x; last Xavier, 5/10/18

					20)19) S	EΑ	S	ИC											
Date Feb 15 Feb 16 Feb 17 Feb 24 Feb 24 Feb 25 Mar 01 Mar 02	Opponent vs Monmouth vs Monmouth vs Monmouth vs Fairfield-1 vs Fairfield vs Duke vs Duke	Pos *of	AB 3 4 4 2 4 2 2 4 4 2 2 4 4 4 4 4 4 4 4 4	R 0 0 1 1 1 0 0 0 0	H 1 0 1 0 2 0 0 0 0	RBI 0 0 1 1 1 2 0 0 0 0 0	2B 0 0 0 0 1	3B 0 0 0 0 0	HR 0 0 1 0 0 0 0 0 0 0 0 0 0 0 0 0 0 0 0	BB 0 0 0 1 0 0 0 0 0 0 0 0 0 0 0 0 0 0 0	SB 0 0 0 0 0 0 0 0 0 0 0 0 0 0 0 0 0 0 0	CS 0 0 0 0 0	HBP Si 0 0 0 1 0 1	000000000000000000000000000000000000000	SF 0 0 0 0 1 0 0	0 0 0 0 1 0	0 2 1 0 0 1 3	PO 3 3 1 0 2 1 5 2	A 0 0 0 0 0 0 0 0 0 0 0 0 0 0 0 0 0 0 0	0 0 0 0 0 0	Avg .333 .143 .182 .154 .235 .211 .190 .160
Mar 08 Mar 10	at UCF at UCF	*of *of	2	0	0	0	0	0	0	0	0	0	0	0	0	0	2	1	1	1	.167
Mar 12 Totals	at Pittsburgh	of 10gs	33	3	5	4	1	0	1	1	0	1	2	0	1	1	11	20	1	3	.152 .152

On base pct. .216 • Slugging pct. .273

								U	ΑR	<u>13</u>	=K												
Year	avg	gp-gs	ab	г	h	2b	3b	hr	rbi	tb	slg%	bb	hbp	SO	gdp	ob%	sf	sh	sb-att	po	а	е	fld%
2018	.179	42-35	123	17	22	8	1	2	12	38	.309	21	2	33	- 1	.302	3	1	6-7	116	6	2	.984
2019	.152	11-10	33	3	5	1	0	- 1	4	9	.273	- 1	2	11	- 1	.216	- 1	0	0-1	20	1	3	.875
TOTAL	.173	53-45	156	20	27	9	1	3	16	47	.301	22	4	44	2	.285	4	1	6-8	136	7	5	.966



		С	AREE	R V	s. BI	NGH	AMT	ON				
G-GS	AVG	AB	R	Н	2B	3B	HR	RBI	BB	K	SB-A	
			I	Has n	ot ap	peare	ed					

SEASON NOTES

vs. Monmouth (2/15): Singled in season-opener and hit a sacrifice fly in the series
finale. vs. Fairfield (2/24): Had a sacrifice fly in the first game of the doubleheader
and scored a run in the second.

	SEASC	N BE	STS	5				Г				C	٩R	1	R	BE	S	rs			
R:1. H:1. RBI:1. 2B: 3B:	2x; la 2x; la 2x; la	st vs. F vs. Mo st vs. F	airf nmo airf	ielo out ielo	d, 2 h, 2 d, 2	2/15 2/15 2/24	1 5 1	R F 2 3 F	(: l: (BI: B:. B:.	2	1 2 3 1	. 14	x; la	ast st N	vs 6x . O Mic	Fai ; las hio higa	irfi st X St an 1	eld (avi :ate Sta NJI	, 2/ er, ! e, 4, te, T, 3	'24 5/11 /14 5/5 /17	/19 /18 /18 /18 /18
					2	01	9 5	E/	٩S	10	<u>ا</u>										
Feb 15 vs I Feb 16 vs I Feb 17 vs I Feb 24 vs I	onent Monmouth Monmouth Monmouth =airfield-1 =airfield-2	Pos *c *1b *c *dh *dh 5gs	AB 3 4 3 4 2 16	R 0 1 0 0 1 2	H 0 0 0 0	RBI 0 0 1 1 0 2	2B 0 0 0 0 0	3B 0 0 0 0	HR 0 0 0 0 0	BB 0 1 1 0 1 3	SB 0 0 0 0	CS 0 0 1 0 0	1 0 0 0 1 2	0 0 0 0 0	SF 0 0 1 1 0 2	0 0 0 0 0	0 1 1 2 1 5	PO 7 7 12 0 0 26	A 1 0 0 0 0	0 1 0 0 0	Avg .333 .143 .100 .071 .062

On base pct. .261 • Slugging pct. .062

								C/	٩R	1	R												J
Year	avq	qp-qs	ab	г	h	2b	3b	hr	rbi	tb	slq%	bb	hbp	SO	qdp	ob%	sf	sh	sb-att	ро	а	е	fld%
2018	.222	39-38	126	15	28	6	- 1	2	19	42	.333	19	12	39	1	.373	1	2	0-0	207	15	2	.991
2019	.063	5-5	16	2	1	0	0	0	2	1	.063	3	2	5	0	.261	2	0	0-1	26	1	- 1	.964
TOTAL	.204	44-43	142	17	29	6	1	2	21	43	.303	22	14	44	1	.359	3	2	0-1	233	16	3	.988

HITTERS



		c	AREE	R V	s. Bli	NGH.	AMT	ON			
G-GS	AVG	AB	R	Н	2B	3B	HR	RBI	BB	K	SB-A
2-2	.200	5	1	1	0	0	0	0	1	3	0-0

SEASON NOTES vs. Monmouth (2/15-17): Was hit by a pitch with the bases loaded in the bottom of the ninth to give Penn State a 1-0, walk-off victory ... Singled, scored and drove in a run in the second game. vs. Fairfield (2/24): Singled, walked and scored in the first game of a doubleheader. vs. No. 21 Duke (2/24): Singled and scored in the third inning, then hit into a fielder's choice with the bases loaded in the seventh on which

everyone was safe, driving in a crucial run in an eventual 8-7 win. **at UCF (3/8-10):** Went 2-for-5 with an RBI in the series opener and went 2-for-4 with an RBI in the series finale. **UMass Lowell (3/15-17):** Hit a go-ahead solo home run in the series opener ... Walked three times, recorded one RBI from a bases loaded walk in the series finale and scored the game-winning run in the 10th inning. **Minnesota (3/24, G2):** Hit a

two-run home run as part of a 3-for-4 day at the plate.

SEASON BESTS	CAREER BESTS
AB:5	AB: 6 2x; last at Michigan, 4/21/18
R: 6x, last vs. Minnesota, 3/24	R:3 at Lafayette, 4/6/16
H: vs. Minnesota, 3/24	H: 4at Rutgers, 3/25/18
RBI:2vs. Minnesota, 3/24	RBI: 44x; last NJIT, 3/18/18
2B:	2B:1
3B:	3B:14x; last at Michigan, 4/21/18
HR:1 2x; last vs. Minnesota, 3/24	HR:1.9x; last vs. Minnesota, 3/24/19
SB:	SB:2St. Bonaventure, 5/14/18
2019 S	EASON

					~	νıε	-		\sim	ZN											
Date Feb 15	Opponent vs Monmouth	Pos *1b	AB 3	R	Н	RBI 1	2B 0	3B 0	HR 0	BB	SB	CS 0	HBP 1	SAC	SF (GDP 0	K 1	PO 9	A	E	Avg .000
Feb 16	vs Monmouth	*c	3	ĭ	ĭ	- 1	Ŏ	Ŏ	Ŏ	ŏ	Ŏ	Ŏ	Ó	Ŏ	Ŏ	ĭ	Ó	5	2	ŏ	.167
Feb 17	vs Monmouth	*1b	3	0	0	0	0	0	0	0	0	0	1	0	0	0	1	4	0	0	.111
Feb 24	vs Fairfield-1	*c	4	1	1	0	0	0	0	1	0	0	0	0	0	1	0	11	1	0	.154
Feb 25	vs Fairfield	*dh	4	0	0	0	0	0	0	0	0	0	0	0	0	0	- 1	.0	0	0	.118
Mar 01	vs Duke	*c	4	0	0	0	0	0	0	0	0	0	0	0	0	0	1	12	1	0	.095
Mar 02	vs Duke	*dh	5	1	1	1	0	Ō	0	Ō	Ō	0	0	0	Ō	0	2	Ō	0	0	.115
Mar 03	vs Duke	*dh	5	Ō	0	0	0	Ō	0	Ō	0	0	0	0	Ō	0	1	.0	0	0	.097
Mar 08	at UCF	*c.	5	0	2	1	0	0	0	0	0	0	0	0	0	0	2	10	0	0	.139
Mar 09	at UCF	*dh	4	Ō	Ō	0	0	Ō	0	Ō	0	0	0	0	Ō	1	2	0	0	0	.125
Mar 10	at UCF	*c	4	0	2	- 1	0	0	0	O,	0	0	0	0	0	0	- 1	.3	0	0	.159
Mar 15	UMASS LOWELL	*c	3	- 1	- 1	1	Ü	Ŭ	1	1	Ũ	Ŏ	Ü	0	Ü	Ü	1	14	1	Ü	.170
Mar 17	UMASS LOWELL	*1b	- 2	1	1	1	Ü	Ũ	Ü	3	Ũ	Ũ	Ü	Ũ	Ü	Ų	Ũ	13	Ų	Ũ	.184
Mar 23	MINNESOTA	*c	4	ŭ	Ü	0	Ü	Ŭ	Ų	Ü	Ũ	Ŏ	Ü	0	Ü	1	Ų	16	1	Ü	.170
Mar 24	MINNESOTA-2	- G	4	_2_	- 3	-2	<u>0</u>	<u> 0</u>	_1	_0_	0	<u> 0</u>	0	<u>0</u>	0	Ų.	-1	- 9	_1_	<u> </u>	211
Totals		15gs	57	- /	12	9	U	0	2	5	U	0	2	0	0	4	14	106	/	U	.211

On base pct. .297 • Slugging pct. .316

								C.	ΔR	13:	R												
Year	avq	qp-qs	ab	г	h	2b		_	-	_		bb	hbp	SO	qdp	ob%	sf	sh	sb-att	po	а	е	fld%
2016	.224	32-32	98	9	22	6	0	1	17	31	.316	7	0	26	1	.274	1	2	3-4	164	19	6	.968
2017	.215	46-43	144	14	31	4	2	1	7	42	.292	19	4	46	4	.321	1	3	1-1	297	24	3	.991
2018	.306	47-47	170	27	52	13	2	5	31	84	.494	25	3	38	1	.404	0	0	5-7	304	29	- 1	.997
2019	.211	15-15	57	7	12	0	0	2	9	18	.316	5	2	14	4	.297	0	0	0-0	106	7	0	1.000
TOTAL	.249	140-137	469	57	117	23	4	9	64	175	.373	56	9	124	10	.340	2	5	9-12	871	79	10	.990



		C.	AREE	R V	s. Bli	NGH	AMT	ON				
G-GS	AVG	AB	R	Н	2B	3B	HR	RBI	BB	K	SB-A	
			ŀ	las n	ot ap	peare	d					

SEASON NOTES

vs. No. 21 Duke (3/1, 3): Made collegiate debut off the bench in the series opener and finale. at Pitt (3/12): Made first Penn State start at third base ... First career hit came in the second inning with a two-run double ... Finished the game going 3-5 at the plate with four RBI's. UMass Lowell (3/15-17): Reached base in all three games of the series ... Hit an opposite field, two-run home run in the second game, helping Penn State to a one-run win.

	SEASC		CAREER BESTS												
AB:!	5		at I	Pitt	, 3/12	2	AB:	5				.at I	Pitt	:, 3/	12/19
R:	2	Mir	nesc	ota,	3/24	1	R:	2			Minr	nesc	ota,	3/2	24/19
H:	3		at I	Pitt	$\frac{3}{12}$	2	H:	3				at I	Pitt	:, 3/	12/19
RBI:	4		at I	Pitt	3/12	2	RBI	:4				at I	Pitt	3/	12/19
	.1						2B:	1				at I	Pitt	. 3/	12/19
70															
	.1										Mass				16/19
	.1										JMass				
05		01 100			, 0,		00.				,, ,,,,,			., 0,	.,, .0
				2	2019	SE	ASC	NC							
	Opponent	Pos	AB	R	H RBI	2B 3F	LID								
	/s Monmouth	3h	0	0		0 0		BB SE	CS HB	P SAC	SF GDP	K O	PO 0	A	0 00
Mar 01 v	vs Monmouth vs Duke	3b 3b	0	0	0 0	0 0	0 0	0 0		P SAC 0 0	SF GDP 0 0	0 1	PO 0 0	0	00.00
Mar 01 v Mar 03 v Mar 10 a	vs Duke vs Duke at UCF	3b ph	0 1 1 0	0		0 0				P SAC 0 0 0 0 0 0 0 0	SF GDP 0 0 0 0 0 0 0 0	0 1 1 0		A 0 0 0	00. 0 00. 0 00. 0
Mar 01 v Mar 03 v Mar 10 a Mar 12 a	vs Duke vs Duke	3b ph pr/3b *3b	0 1 1 0 5	0		0 0 0 0 0 0 1 0				P SAC 0 0 0 0 0 0 0 0 0 0	SF GDP 0 0 0 0 0 0 0 0 0 0	0 1 1 0 1		0 0 0 0 1 3	0 .00 0 .00 0 .00 0 .00 0 .42
Mar 01 v Mar 03 v Mar 10 a Mar 12 a Mar 15 L Mar 16 L	vs Duke vs Duke at UCF at Pittsburgh JMASS LOWELL JMASS LOWELL	3b ph pr/3b *3b *3b *3b	0 1 1 0 5 2	0 0 0 0 0 0 0 1 0 0		0 0 0 0 0 0 0 0 0 0 0 0 0 0 0 0 0 0 0 0				P SAC 0 0 0 0 0 0 0 0 0 0 0 0	SF GDP 0 0 0 0 0 0 0 0 0 0 0 0	0 1 1 0 1 1		0 0 0 0 1 3	0 .00 0 .00 0 .00 0 .00 0 .42 0 .33 0 .33
Mar 01 v Mar 03 v Mar 10 a Mar 12 a Mar 15 U Mar 16 U Mar 17 U Mar 23 N	vs Duke vs Duke at UCF at Pittsburgh JMASS LOWELL	3b ph pr/3b *3b *3b	0 1 1 0 5 2 3 3	0 0 0 0 0 0 0 0 0 0 0 0 0 0 0 0 0 0 0 0		0 0 0 0 0 0 0 0 0 0 0 0 0 0 0 0 0 0 0				P SAC 0 0 0 0 0 0 0 0 0 0 0 0 0 0 0 0 0 0 0	SF GDP 0 0 0 0 0 0 0 0 0 0 0 0 0 0 0 0	0 1 1 0 1 1 0 0		A 0 0 0 0 1 3 3 3 1	0 .00 0 .00 0 .00 0 .00 0 .42 0 .33

On base pct. .308 • Slugging pct. .391

CAREER																							
Year	avg	gp-gs	ab	r	h	2b	3b	hr	rbi	tb	slg%	bb	hbp	SO	gdp	ob%	sf	sh	sb-att	ро	а	е	fld%
2019	.217	10-6	23	1	5	1	0	1	6	9	.391	2	1	8	0	.308	0	0	1-2	2	11	2	.867
TOTAL	.217	10-6	23	1	5	1	0	1	6	9	.391	2	1	8	0	.308	0	0	1-2	2	11	2	.867

					DEFEN	SIVE LI	NEUPS	6			
Date	Opponent	Pitcher	Catcher	First	Second	Third	Short	Left	Center	Right	DH
2/15	vs. Monmouth	Biasi	Sbranti	Sloniger	Homer	Klemann	Hughes	Kremer	Bowersox	Robison	Hendershot
2/16	vs. Monmouth	Dees	Sloniger	Sbranti	Homer	Klemann	Hughes	Kremer	Bowersox	Robison	Hendershot
2/17	vs. Monmouth	Mock	Sbranti	Sloniger	Homer	Klemann	Hughes	Kremer	Bowersox	Robison	Hendershotl
2/24	vs. Fairfield	Biasi	Sloniger	Hendershot	Homer	Klemann	Hughes	Kremer	Bowersox	Robison	Sbranti
2/24	vs. Fairfield	Dees	Padilla	Hendershot	Homer	Klemann	Hughes	Kremer	Bowersox	Robison	Sbranti
2/25	vs. Fairfield	Mock	Padilla	Hendershot	Homer	Klemann	Hughes	Kremer	Bowersox	Robison	Sloniger
3/1	vs. #21 Duke	Biasi	Sloniger	Hendershot	Homer	Klemann	Hughes	Kremer	Bowersox	Robison	Padilla
3/2	vs. #21 Duke	Dees	Padilla	Hendershot	Homer	Klemann	Hughes	Kremer	Bowersox	Robison	Sloniger
3/3	vs. #21 Duke	Mock	Padilla	Hendershot	Homer	Klemann	Hughes	Kremer	Bowersox	Hippenhammer	Sloniger
3/8	at UCF	Biasi	Slonige	Hendershotr	Homer	Klemann	Hughes	Kremer	Bowersox	Robison	Hippenhammer
3/9	at UCF	Dees	Padilla	Hendershot	Homer	Klemann	Hughes	Kremer	Bowersox	Hippenhammer	Padilla
3/10	at UCF	Larkin	Sloniger	Hendershot	Homer	Klemann	Hughes	Kremer	Bowersox	Robison	Hippenhammer
3.12	at Pitt	Bartles	Padilla	Hendershot	Homer	Williams	Hughes	Nadeau	Bowersox	Kremer	Ford
3/15	UMass Lowell	Biasi	Sloniger	Hendershot	Homer	Williams	Hughes	Kremer	Bowersox	Hippenhammer	Klemann
3/16	UMass Lowell	Dees	Padilla	Hendershot	Homer	Williams	Hughes	Nadeau	Bowersox	Kremer	Ford
3/17	UMass Lowell	Larkin	Padilla	Hendershot	Homer	Williams	Hughes	Kremer	Bowersox	Ford	Hendershot
3/23	Minnesota	Biasi	Sloniger	Hendershot	Homer	Williams	Hughes	Kremer	Bowersox	Ford	Nadeau
3/24	Minnesota	Dees	Padilla	Hendershot	Homer	Williams	Hughes	Kremer	Bowersox	Hippenhammer	Ford
3/24	Minnesota	Mock	Sloniger	Hendershot	Kremer	Klemann	Hughes	Hippenhammer	Bowersox	Ford	Homer

			ŀ	RESU	LTS				
Date	Opponent		Score	Inns	Overall	Big Ten	Pitcher of record	Attend	Time
Feb 15, 2019	vs Monmouth	W	1-0	9	1-0-0	0-0-0	Mellott (W 1-0)	211	2:21
Feb 16, 2019	vs Monmouth	W	7-0	9	2-0-0	0-0-0	Dees (W 1-0)	192	2:43
Feb 17, 2019	vs Monmouth	W	6-4	9	3-0-0	0-0-0	Mock (W 1-0)	178	3:03
Feb 24, 2019	vs Fairfield-1	W	5-4	(11)	4-0-0	0-0-0	Larkin (W 1-0)	-	3:23
Feb 24, 2019	vs Fairfield-2	W	6-5	9	5-0-0	0-0-0	Dees (W 2-0)	240	2:50
Feb 25, 2019	vs Fairfield	W	4-2	9	6-0-0	0-0-0	Mock (W 2-0)	125	2:15
Mar 01, 2019	vs #21 Duke	L	0-14	9	6-1-0	0-0-0	Biasi (L 0-1)	287	3:25
Mar 02, 2019	vs #21 Duke	W	8-7	9	7-1-0	0-0-0	Mellott (W 2-0)	289	2:49
Mar 03, 2019	vs #21 Duke	L	2-9	9	7-2-0	0-0-0	Shingledecke (L 0-1)	269	3:57
Mar 08, 2019	at UCF	W	5-2	9	8-2-0	0-0-0	Biasi (W 1-1)	1123	3:00
Mar 09, 2019	at UCF	L	3-5	9	8-3-0	0-0-0	Dees (L 2-1)	1581	2:51
Mar 10, 2019	at UCF	W	11-5	9	9-3-0	0-0-0	Mellott (W 3-0)	1317	3:59
Mar 12, 2019	at Pittsburgh	W	7-3	9	10-3-0	0-0-0	Shingledecke (W 1-1)	253	3:30
Mar 15, 2019	UMASS LOWELL	W	3-1	9	11-3-0	0-0-0	Biasi (W 2-1)	751	2:19
Mar 16, 2019	UMASS LOWELL	W	7-6	9	12-3-0	0-0-0	Virbitsky (W 1-0)	451	3:23
Mar 17, 2019	UMASS LOWELL	W	3-2	(10)	13-3-0	0-0-0	Mellott (W 4-0)	318	3:18
* Mar 23, 2019	MINNESOTA	L	1-5	9	13-4-0	0-1-0	Biasi (L 2-2)	468	2:43
* Mar 24, 2019	MINNESOTA-1	L	5-7	9	13-5-0	0-2-0	Mellott (L 4-1)	-	3:05
* Mar 24, 2019	MINNESOTA-2	L	6-8	9	13-6-0	0-3-0	Mock (L 2-1)	545	2:36

() extra inning game

LINE SCORES

```
Feb 15, 2019 at Cary, N.C.

Monmouth... 000 000 000 - 0 3 2 (0-1)

Penn State. 000 000 001 - 1 4 2 (1-0)

WP-Mellott, Mason (1-0) LP-Lillie, Ryan (0-1)

T-2:21 A-211

Feb 16, 2019 at Cary, N.C.

Monmouth... 000 000 000 - 0 2 1 (0-2)

Penn State. 520 000 00X - 7 8 1 (2-0)

WP-Dees, Bailey (1-0) Save-Shingledecker,

Tyl(1) LP-Kelly, James (0-1) T-2:43 A-192

Feb 17, 2019 at Cary, N.C.

Monmouth... 000 100 111 - 4 3 1 (0-3)

Penn State. 102 111 00X - 6 11 1 (3-0)

WP-Mock, Eric (1-0) Save-Mellott, Mason(1)
```

HR PSU - Robison, Curtis (1)

Feb 24, 2019 at Cary, N.C.
Fairfield... 000 001 110 01 - 4 8 1 (0-1)
Penn State. 000 000 201 02 - 5 8 3 (4-0)
WP-Larkin, Conor (1-0) LP-Halpin, Ian (0-1)
T-3:23 A-0

LP-Steckline, Ryan (0-1) T-3:03 A-178

HR PSU - Homer, Gavin (1)

Feb 24, 2019 at Cary, N.C.
Fairfield... 100 100 300 - 5 7 0 (0-2)
Penn State. 000 033 00X - 6 8 2 (5-0)
WP-Dees, Bailey (2-0) Save-Bartels, Cole(1)
LP-McLoughlin, Trey (0-1) T-2:50 A-240
HR FFD - Zeng, Tim (1), Brancato, Giacomo

Feb 25, 2019 at Cary, N.C.
Fairfield... 000 100 001 - 2 4 3 (0-3)
Penn State. 300 000 01X - 4 4 0 (6-0)
WP-Mock, Eric (2-0) Save-Virbitsky, Kyle(1)
LP-Sansone, Michael (0-1) T-2:15 A-125
HR PSU - Bowersox, Jordan (1)

Mar 01, 2019 at Bradenton, Fla.

Duke...... 104 000 900 - 14 8 3 (8-1)

Penn State. 000 000 000 - 0 0 4 (6-1)

WP-Graeme Stinson (2-0) Save-Jack Carey(1)

LP-Biasi, Dante (0-1) T-3:25 A-287

HR DU - Kennie Taylor (1)

Mar 02, 2019 at Bradenton, Fla.

Duke...... 002 230 000 - 7 11 0 (8-2)

Penn State. 301 002 20X - 8 11 1 (7-1)

WP-Mellott, Mason (2-0) LP-Hunter Davis (0-1)

1 T-2:49 A-289

HR DU - Kyle Gallagher (2), Ethan Murray (1)

HR PSU - Kremer, Kris 3 (3)

Mar 03, 2019 at Bradenton, Fla.

Duke...... 000 000 540 - 9 12 1 (9-2)

Penn State. 100 001 000 - 2 7 2 (7-2)

WP-Ben Gross (2-0) LP-Shingledecker, Tyl

(0-1) T-3:57 A-269

Mar 15, 2019 at University Park, Pa.

UM Lowell...010 000 000 - 1 4 0 (2-14)

Penn State. 000 100 11X - 3 4 0 (11-3)

WP-Biasi, Dante (2-1) Save-Mellott,

Mason(3) LP-METELSKI, CONNOR (0-4) T-2:19

A-751

HR PSU - Sloniger, Ryan (1)

HR DU - Kennie Taylor 2 (3) HR PSU - Homer, Gavin (2)

Mar 16, 2019 at University Park, Pa.

UM Lowell.. 000 020 103 - 6 7 1 (2-15)

Penn State. 002 013 001 - 7 13 4 (12-3)

WP-Virbitsky, Kyle (1-0) LP-BECKER, JOSHUA (1-1) T-3:23 A-451

HR PSU - Williams, Justin (1)

Mar 17, 2019 at University Park, Pa.

UM Lowell.. 100 000 010 0 - 2 9 2 (2-16)

Penn State. 000 001 100 1 - 3 4 0 (13-3)

WP-Mellott, Mason (4-0) LP-POMEROY, KENDALL
(0-1) T-3:18 A-318

Mar 08, 2019 at Orlando, Fla. Penn State. 004 000 001 - 5 13 1 (8-2) UCF....... 002 000 000 - 2 3 0 (9-4) WP-Biasi, Dante (1-1) Save-Mellott, Mason(2) LP-Williams, Chris (1-1) T-3:00

Mar 09, 2019 at Orlando, Fla.

Penn State. 011 010 000 - 3 7 3 (8-3)

UCF........ 210 100 10X - 5 8 0 (10-4)

WP-Schuermann, Grant (1-2) Save-Westberg,
Garrett(1) LP-Dees, Bailey (2-1) T-2

A-1581 A-1581

HR UCF - Alejo, Ray (3), Osik, Tyler (2)

Mar 10, 2019 at Orlando, Fla.

Penn State. 000 011 702 - 11 13 1 (9-3)

UCF.......010 101 002 - 5 9 2 (10-5)

WP-Mellott, Mason (3-0) LP-Westberg,

Garrett (2-1) T-3:59 A-1317

HR PSU - Homer, Gavin (3), Bowersox, Jordan (2), Nadeau, Mason (1)

Mar 12, 2019 at Pittsburgh, Pa.
Penn State. 020 021 002 - 7 10 0 (10-3)
Pittsburgh. 011 001 000 - 3 10 4 (6-8)
WP-Shingledecker, Tyl (1-1) Save-Virbitsky,
Kyle(2) LP-Chris Gomez (0-1) T-3:3 A-253
A-253

Mar 23, 2019 at University Park, Pa. Minnesota.. 000 400 100 - 5 5 2 (6-13) Penn State. 010 000 000 - 1 5 4 (13-4) WP-Meyer, Max (2-1) Save-Lackney, Nick(2) LP-Biasi, Dante (2-2) T-2:43 A-468

Mar 24, 2019 at University Park, Pa.
Minnesota.. 022 000 102 - 7 12 2 (7-13)
Penn State. 300 020 000 - 5 7 4 (13-5)
WP-Stevenson, Jake (1-1) Save-Schulze,
Brett(2) LP-Mellott, Mason (4-1) T-3:05
A-0 A-0
HR MINN - Bertrand, Easton (3)

Mar 24, 2019 at University Park, Pa.

Minnesota.. 101 500 100 - 8 11 0 (8-13)
Penn State. 000 102 003 - 6 6 0 (13-6)
WP-Culliver, Joshua (2-1) Save-Schulze,
Brett(3) LP-Mock, Eric (2-1) T-2:36 A-545
HR MINN - Wassel, Jack (1), Hmielewski, Drew
(1)
HR PSU - Sloniger, Ryan (2)

LAST TIME INDIVIDUAL 4 Hits in a Game.....Kris Kremer (4): at UCF, Mar. 10, 2019 5 Hits in a Game.............J.C. Coban (5); at Houston Baptist, Mar. 8, 2013 4 Runs in a Game......Tommy Gibson (4); Xavier, May 11, 2018 2 Triples in a Game......Lance Thompson (2): Illinois, May 1, 2005 2 Home Runs in a Game......Kris Kremer (3); vs. No. 21 Duke, Mar. 2, 2019 3 Home Runs in a Game. Kris Kremer (3); vs. No. 21 Duke, Mar. 2, 2019 Back-to-Back Home Runs. Gavin Homer & Jordan Bowersox; at UCF, Mar. 10, 2019 Lead Off Home Run Gavin Homer; vs. No. 21 Duke, Mar. 2, 2019 Walk Off Home Run Gavin Homer (2 outs, Bot 11, None on, Tied); Fairfield, Feb. 24, 2019 (G1) 10+ Bases in a Game......Kris Kremer (13); vs. No. 21 Duke, Mar. 2, 2019 4 Walks in a Game Derek Orndorff (4); Cornell, Mar. 29, 2018 4 Strikeouts in a Game Gavin Homer (4); vs. No. 21 Duke, Mar. 2, 2019 5 Strikeouts in a Game Ryan Clark (5); at Iowa, May 7, 2011 3 Stolen Bases in a Game......Mason Nadeau (3); at Rutgers, Mar. 25, 2018 Complete Game.. Complete Game by a Freshman Dante Biasi (7.0 IP); Vavier, May II, 2018 Individual No Hitter 9 innings Stephen Hill (9.0 IP); Iowa, Apr. 21, 2012 Combined Shutout......Bailey Dees & Tyler Shingledecker; vs. Monmouth, Feb, 16, 2019 Designated Hitter Came into the Field Ryan Sloniger; vs. Pittsburgh, May 8, 2018 Pitcher Made a Plate Appearance Schuyler Bates; at Pittsburgh, Apr. 5, 2017 Scored 20+ Runs......20; at Lafayette, Apr. 6, 2016 Scored 30+ Runs......33; Army, May 5, 1966 Totaled 15+ Hits in a Game......15; Michigan State, May 4, 2018vs. Monmouth, Feb. 16, 2019 Shut Out..... Shut Out - At home Maryland, (G1) Apr. 30, 2016 Shut Out - Away/Neutralvs. Monmouth, Feb. 16, 2019vs. No. 21 Duke, Mar. 1, 2019 Was Shut Outat Northwestern, Apr. 15-17, 2016 Swept a Conference Series.... Swept a Non-Conference Series......UMass Lowell, Mar. 15-17, 2019 Walked 10+......11; vs. No. 21 Duke, Mar. 1, 2019 Walked 15+......15; at Texas State, Mar. 12, 2010 Walk Off Lossat Michigan (11th - Suicide Squeeze - Jack Blomgren), Apr. 21, 2018 Turned a Triple Play Michigan State, May 6, 2014 Turned 2 Triple Plays in a Game......Michigan State, May 6, 2014 Won Both Games in a Doubleheader.....vs. Fairfield, Feb. 24, 2019 Lost Both Games in a Doubleheader......Minnesota, Mar. 24, 2018 Scored in Every Inning.....vs. NYIT, Mar. 11, 2016 Lost in Extra Inningsvs. West Virginia, Apr. 10, 2018 (10)

STARTING LINEUPS

BY POSITION (Team W-	L record whe	n starter)
PITCHER:		
38 Biasi, Dante		
44 Dees, Bailey	6	(4-2)
12 Mock, Eric	4	(2-2)
25 Larkin, Conor	2	(2-0)
3 Bartels, Cole	1	(1-0)
CATCHER:		
39 Padilla, Jacob	9	(6-3)
11 Sloniger, Ryan27 Sbranti, Shea	8	(5-3)
27 Sbranti, Shea	2	(2-0)
FIRST BASE:		
9 Hendershot, Parke	15	(9-6)
11 Sloniger, Ryan	3	(3-0)
11 Sloniger, Ryan27 Sbranti, Shea	1	(1-0)
SECOND BASE:		
40 Homer, Gavin	18	(13-5)
23 Kremer, Kris	1	(0-1)
THIRD BASE:		
4 Klemann, Connor	13	(9-4)
33 Williams, Justin	6	(4-2)
SHORTSTOP:		
2 Hughes, Conlin	19	(13-6)
LEFT FIELD:		
23 Kremer, Kris	16	(11-5)
20 Nadeau, Mason 14 Hippenhammer, Mac	2	(2-0)
	1	(0-1)
CENTER FIELD:		
13 Bowersox, Jordan	19	(13-6)
RIGHT FIELD:		
17 Robison, Curtis	10	(9-1)
14 Hippenhammer, Mac	4	(1-3)
34 Ford, Ryan23 Kremer, Kris	3	(1-2)
23 Kremer, Kris	2	(2-0)
DESIGNATED HITTER:		
11 Sloniger, Ryan	4	(2-2)
9 Hendershot, Parke		
34 Ford, Ryan	3	(2-1)
27 Sbranti, Shea	2	(2-0)
14 Hippenhammer, Mac	2	(2-0)
4 Klemann, Connor]	(1-0)
39 Padilla, Jacob	1	(0-1)
20 Nadeau, Mason]	(0-1)
40 Homer, Gavin	I	(0-1)

BY LINEUP SPOT (Team W	-L record whe	n starter
LEADOFF:		
40 Homer, Gavin		
23 Kremer, Kris		
13 Bowersox, Jordan]	(0-1)
34 Ford, Ryan		(U-I)
2ND SPOT:		(6.7)
13 Bowersox, Jordan	9	(6-3)
27 Sbranti, Shea	5	(5-0)
11 Sloniger, Ryan	5	(2-1)
4 Klemann, Connor 34 Ford, Ryan		(U-I)
54 Ford, Kyan		(U-I)
3RD SPOT:	0	(6.7)
9 Hendershot, Parke4 Klemann, Connor	9	(6-3)
4 Kiemann, Connor		(6-0)
13 Bowersox, Jordan	2	(-)
23 Kremer, Kris40 Homer, Gavin		(U-I)
4U Homer, Gavin		(U-I)
CLEANUP:	0	(7.0)
9 Hendershot, Parke		
23 Kremer, Kris	5	(4-1)
4 Klemann, Connor	5	(2-1)
4 Klemann, Connor	2	(0-2)
51H SPO1:		
11 Sloniger, Ryan	6	(4-2)
13 Bowersox, Jordan	6	(6-0)
23 Kremer, Kris	5	(1-2)
39 Padilla, Jacob	2	(1-1)
20 Nadeau, Mason]	(1-0)
9 Hendershot, Parke		(U-I)
6TH SPOT:		(4.0)
11 Sloniger, Ryan	4	(4-0)
39 Padilla, Jacob		
4 Klemann, Connor	5	(2-1)
23 Kremer, Kris	5	(2-1)
17 Robison, Curtis		(2-0)
13 Bowersox, Jordan		(U-I)
40 Homer, Gavin		(U-I)
40 Homer, Gavin		(U-1)
ZU Nadeau, Mason		(1-0)
7TH SPOT:	0	(0,0)
2 Hughes, Conlin	8	(8-0)
17 Robison, Curtis 39 Padilla, Jacob	4	(1-1)
33 Williams, Justin	Z	(1-2)
34 Ford, Ryan4 Klemann, Connor		(I-U)
4 KIEITIdTIII, COTITIOI		(U-1)
8TH SPOT:	C	(2.4)
2 Hughes, Conlin	6	(2-4)
17 Robison, Curtis33 Williams, Justin	4	(4-0)
33 Williams, Justin	Z	(2-0)
54 Ford, Kyan		(2-0)
34 Ford, Ryan 40 Homer, Gavin 39 Padilla, Jacob	∠	(1-1)
39 F401118, J8C0D	∠	(2-U)
20 Nadeau, Mason	1	(U-I)
9TH SPOT:	7	(7 t)
14 Hippenhammer, Mac	/	(5-4)
40 Homer, Gavin	5	(5-0)
2 Hughes, Conlin	5	(3-2)
33 Williams, Justin	Z	(2-0)

RV I INFIID SDOT (Team W-I record when starter)

TEAM GAME HIGHS

Batting At bats: Runs scored: Hits:	42 11 13 13	at UCF (Mar 10, 2019) at UCF (Mar 10, 2019) at UCF (Mar 08, 2019) at UCF (Mar 10, 2019) vs UMass Lowell (Mar 16, 2019)
RBIs: Doubles: Triples: Home runs:	9 6 3 3	at UCF (Mar 10, 2019) at Pittsburgh (Mar 12, 2019) vs UMass Lowell (Mar 16, 2019) vs Duke (Mar 02, 2019 at Bradenton, Fla.) at UCF (Mar 10, 2019)
Total bases: Walks: Strikeouts:	25 10 13 13	vs UMass Lowell (Mar 16, 2019) vs UMass Lowell (Mar 17, 2019) vs Duke (Mar 02, 2019 at Bradenton, Fla.) vs Duke (Mar 03, 2019 at Bradenton, Fla.) at UCF (Mar 09, 2019)
Sac hits: Sac flies: Stolen bases:	2 2 3 3 4	vs UMass Lowell (Mar 15, 2019) vs Fairfield (Feb 24, 2019 at Cary, N.C.) vs Fairfield (Feb 25, 2019 at Cary, N.C.) vs Duke (Mar 03, 2019 at Bradenton, Fla.)
Hit by pitch: Caught stealing: Runners LOB:	4 2 13 13 13	vs UMass Lowell (Mar 15, 2019) (4 games) at UCF (Mar 10, 2019) at Pittsburgh (Mar 12, 2019) vs UMass Lowell (Mar 17, 2019)
Hit into DP:	3	vs Duke (Mar 03, 2019 at Bradenton, Fla.)
Fielding Putouts: Assists: Errors: Passed balls: DPs turned:	33 16 4 1 2	vs Fairfield (Feb 24, 2019 at Cary, N.C.) vs UMass Lowell (Mar 17, 2019) (4 games) (7 games) vs Duke (Mar 02, 2019 at Bradenton, Fla.)
Pitching		
Innings pitched: Runs allowed: Earned runs: Walks allowed: Strikeouts: Hits allowed:	11.0 14 10 11 17 12	vs Fairfield (Feb 24, 2019 at Cary, N.C.) vs Duke (Mar 01, 2019 at Bradenton, Fla.) vs Duke (Mar 01, 2019 at Bradenton, Fla.) vs Minnesota (Mar 23, 2019) vs Duke (Mar 03, 2019 at Bradenton, Fla.) vs Minnesota (Mar 24, 2019)
Doubles allowed: Triples allowed: Homers allowed: Wild pitches: Hit batters:	5 2 2 4 3	vs Fuliniesous (viria 24, 2019) vs Duke (Mar O2, 2019 at Bradenton, Fla.) vs Fairfield (Feb 25, 2019 at Cary, N.C.) (5 games) vs Monmouth (Feb 17, 2019 at Cary, NC) vs Duke (Mar 01, 2019 at Bradenton, Fla.) at UCF (Mar 10, 2019)

INDIVIDUAL GAME HIGHS

Batting		
At bats:	6	(4 games)
Runs scored:	3 3 3	Kremer, Kris vs Duke (Mar 02, 2019 at Bradenton, Fla.)
	3	Bowersox, Jordan at UCF (Mar 10, 2019)
	5	Ford, Ryan at Pittsburgh (Mar 12, 2019)
Hits:	4	Kremer, Kris vs Duke (Mar 02, 2019 at Bradenton, Fla.)
DDI	4	Kremer, Kris at UCF (Mar 10, 2019)
RBIs:	6 2 2	Kremer, Kris vs Duke (Mar 02, 2019 at Bradenton, Fla.)
Doubles:	2	Homer, Gavin at UCF (Mar 09, 2019) Padilla, Jacob vs UMass Lowell (Mar 16, 2019)
Triples:	1	(5 games)
Home runs:	3	Kremer, Kris vs Duke (Mar O2, 2019 at Bradenton, Fla.)
Total bases:	13	Kremer, Kris vs Duke (Mar O2, 2019 at Bradenton, Fla.)
Walks:	3	(4 games)
Strikeouts:	4	Homer, Gavin vs Duke (Mar 02, 2019 at Bradenton, Fla.)
Sac hits:	1	(5 games)
Sac flies:	1	(8 games)
Stolen bases:	1	(25 games)
Hit by pitch:	2	Homer, Gavin at UCF (Mar 08, 2019)
Caught stealing:	1	(11 games)
Runners LOB:	7	Kremer, Kris vs UMass Lowell (Mar 16, 2019)
Fielding		
Putouts:	16	Sloniger, Ryan vs Minnesota (Mar 23, 2019)
Assists:	4	(6 games)
Errors:	2	(5 games)
Passed balls:	1	(7 games)
Pitching		
Innings pitched:	8.2	Mock, Eric vs Fairfield (Feb 25, 2019 at Cary, N.C.)
Runs allowed:	6	Dees, Bailey vs Duke (Mar 02, 2019 at Bradenton, Fla.)
Earned runs:	6	Dees, Bailey vs Duke (Mar 02, 2019 at Bradenton, Fla.)
Walks allowed: Strikeouts:	4 13	Larkin, Conor vs UMass Lowell (Mar 17, 2019)
Strikeouts. Hits allowed:	8	Biasi, Dante vs UMass Lowell (Mar 15, 2019) Mock, Eric vs Minnesota (Mar 24, 2019)
Doubles allowed:	3	Mellott, Mason vs Duke (Mar 02, 2019 at Bradenton, Fla.)
Triples allowed:	2	Mock, Eric vs Fairfield (Feb 25, 2019 at Cary, N.C.)
Homers allowed:	2	Dees, Bailey vs Duke (Mar 02, 2019 at Bradenton, Fla.)
nomero anomea.	2	Mock, Eric vs Minnesota (Mar 24, 2019)
Wild pitches:	3	Mock, Eric vs Monmouth (Feb 17, 2019 at Cary, NC)
Hit batters:	2	Mullins, Brendan vs Duke (Mar 01, 2019 at Bradenton, Fla.)
	2 2 2 3 2 2 2	Mock, Eric vs Duke (Mar 03, 2019 at Bradenton, Fla.)
	2	Larkin, Conor at UCF (Mar 10, 2019)

OPPONENT TEAM GAME HIGHS

Batting		
At bats:	42	vs Fairfield (Feb 24, 2019 at Cary, N.C.)
Runs scored:	14	vs Duke (Mar 01, 2019 at Bradenton, Fla.)
Hits:	12	vs Duke (Mar 03, 2019 at Bradenton, Fla.)
	12	vs Minnesota (Mar 24, 2019)
RBIs:	13	vs Duke (Mar 01, 2019 at Bradenton, Fla.)
Doubles:	5	vs Duke (Mar 02, 2019 at Bradenton, Fla.)
Triples:	2	vs Fairfield (Feb 25, 2019 at Cary, N.C.)
Home runs:	2	(5 games)
Total bases:	22	vs Duke (Mar 02, 2019 at Bradenton, Fla.)
VA/=II	22	vs Duke (Mar 03, 2019 at Bradenton, Fla.)
Walks: Strikeouts:	11 17	vs Duke (Mar 01, 2019 at Bradenton, Fla.) vs Minnesota (Mar 23, 2019)
Sac hits:	2	vs Minnesota (Mar 23, 2019)
Jac IIIts.	2	vs Minnesota (Mar 24, 2019)
Sac flies:	4	vs Duke (Mar 01, 2019 at Bradenton, Fla.)
Stolen bases:		vs Duke (Mar 03, 2019 at Bradenton, Fla.)
Otoron bacco.	2	at Pittsburgh (Mar 12, 2019)
	2	vs Minnesota (Mar 24, 2019)
Hit by pitch:	2 2 2 3 3 2	vs Duke (Mar 01, 2019 at Bradenton, Fla.)
	3	at UCF (Mar 10, 2019)
Caught stealing:		vs Fairfield (Feb 24, 2019 at Cary, N.C.)
Runners LOB:	11	vs Duke (Mar 01, 2019 at Bradenton, Fla.)
	11	vs Duke (Mar 03, 2019 at Bradenton, Fla.)
Hit into DP:	2	vs Duke (Mar 02, 2019 at Bradenton, Fla.)
Fielding		
Putouts:	32	vs Fairfield (Feb 24, 2019 at Cary, N.C.)
Assists:	13	vs Fairfield (Feb 24, 2019 at Cary, N.C.)
Errors:	4	at Pittsburgh (Mar 12, 2019)
Passed balls: DPs turned:	1	(5 games)
	5	vs Duke (Mar 03, 2019 at Bradenton, Fla.)
Pitching	10.0	E : (:
Innings pitched:	10.2	vs Fairfield (Feb 24, 2019 at Cary, N.C.)
Runs allowed: Earned runs:	11 9	at UCF (Mar 10, 2019) at UCF (Mar 10, 2019)
Walks allowed:	10	vs UMass Lowell (Mar 17, 2019)
Strikeouts:	13	vs Duke (Mar 02, 2019 at Bradenton, Fla.)
Juneouts.	13	vs Duke (Mar 03, 2019 at Bradenton, Fla.)
	13	at UCF (Mar 09, 2019)
Hits allowed:	13	at UCF (Mar 08, 2019)
	13	at UCF (Mar 10, 2019)
	13	vs UMass Lowell (Mar 16, 2019)
Doubles allowed:	6	at Pittsburgh (Mar 12, 2019)
Triples allowed:	3	vs UMass Lowell (Mar 16, 2019)
Homers allowed:	3	vs Duke (Mar 02, 2019 at Bradenton, Fla.)
	3 3 3 2	at UCF (Mar 10, 2019)
Wild pitches:	2	(4 games)
Hit batters:	4	vs UMass Lowell (Mar 15, 2019)

0000		
UPPUNE	71	T INDIV. GAME HIGHS
Batting		D T 5:611/5104000 10 NO
At bats:	6	Ryan, T. vs Fairfield (Feb 24, 2019 at Cary, N.C.) Taylor, K. vs Duke (Mar 03, 2019 at Bradenton, Fla.)
Runs scored:		Taylor, K. vs Duke (Mar 01, 2019 at Bradenton, Fla.)
runs scorca.	3	Bertrand vs Minnesota (Mar 24, 2019)
	3 3 3 6	Mezzenga vs Minnesota (Mar 24, 2019)
Hits:	3	(6 games)
RBIs:		Taylor, K. vs Duke (Mar 03, 2019 at Bradenton, Fla.)
Doubles: Triples:	1	(27 games) Gethings vs Fairfield (Feb 25, 2019 at Cary, N.C.)
Home runs:	2 2 9 3	Taylor, K. vs Duke (Mar 03, 2019 at Bradenton, Fla.)
Total bases:	9	Alejo, R. at UCF (Mar 09, 2019)
Walks:	3	Koniencki, C vs Monmouth (Feb 17, 2019 at Cary, NC)
Strikeouts:	4	Zeng vs Fairfield (Feb 24, 2019 at Cary, N.C.)
	4	Gethings vs Fairfield (Feb 24, 2019 at Cary, N.C.)
Sac hits:	1	(7 games)
Sac flies: Stolen bases:	1	(8 games) (14 games)
Hit by pitch:	i	(19 games)
Caught stealing:	1	(7 games)
Runners LOB:	5	Ryan, T. vs Fairfield (Feb 24, 2019 at Cary, N.C.)
	5	Stanke vs Minnesota (Mar 24, 2019)
Fielding		
Putouts:	14	Boselli vs Fairfield (Feb 24, 2019 at Cary, N.C.)
Assists: Frrors:	6	Gethings vs Fairfield (Feb 24, 2019 at Cary, N.C.) Ryan, T. vs Fairfield (Feb 25, 2019 at Cary, N.C.)
EIIUIS.	2 2 2	Yanni at Pittsburgh (Mar 12, 2019)
	2	Devenney vs UMass Lowell (Mar 17, 2019)
Passed balls:	1	(5 games)
Pitching		
Innings pitched:	7.0	
Runs allowed:	6	Rand vs UMass Lowell (Mar 16, 2019)
Earned runs: Walks allowed:	6 7	Rand vs UMass Lowell (Mar 16, 2019) Fusco vs UMass Lowell (Mar 17, 2019)
Strikeouts:		arvis. B vs Duke (Mar 02, 2019 at Bradenton, Fla.)
Hits allowed:	10	Williams, C. at UCF (Mar 08, 2019)
	10	Rand vs UMass Lowell (Mar 16, 2019)
Doubles allowed:		Schuermann G at UCF (Mar 09, 2019)
Triples allowed:	2	Rand vs UMass Lowell (Mar 16, 2019)
Homers allowed: Wild pitches:	1	(13 games) arvis, B vs Duke (Mar 02, 2019 at Bradenton, Fla.)
will pitches.	2 30	Becker vs UMass Lowell (Mar 16, 2019)
Hit batters:	4	Metelski vs UMass Lowell (Mar 15, 2019)

TEAM GAME-BY-GAME

Batting (All games)

Date	Opponent	ab	r	h	rbi	2b	3b	hr	tb	bb	ibb	sb	CS	hbp	sac	sf	gdp	k	ро	а	е	lob	avg
Feb 15	vs Monmouth	29	1	4	1	0	0	0	4	2	0	1	0	2	0	0	0	7	27	9	2	7	.138
Feb 16	vs Monmouth	30	7	8	6	1	0	0	9	7	0	1	1	1	1	0	1	8	27	6	1	8	.203
Feb 17	vs Monmouth	33	6	11	6	2	0	1	16	4	0	1	2	1	0	1	0	8	27	4	1	9	.250
Feb 24	vs Fairfield	36	5	8	4	1	0	1	12	5	1	1	0	1	1	2	1	6	33	12	3	8	.242
Feb 24	vs Fairfield	29	6	8	6	1	1	0	11	3	1	2	0	3	0	1	2	11	27	9	2	6	.248
Feb 25	vs Fairfield	27	4	4	3	0	0	1	7	0	0	3	2	3	1	0	0	7	27	7	0	3	.234
Mar 01	vs Duke	30	0	0	0	0	0	0	0	2	0	0	0	0	0	0	0	11	27	3	4	5	.201
Mar 02	vs Duke	35	8	11	8	2	0	3	22	4	0	2	1	0	0	0	0	13	27	9	1	7	.217
Mar 03	vs Duke	32	2	7	2	1	1	1	13	5	0	3	0	2	0	0	3	13	27	5	2	10	.217
Mar 08	at UCF	39	5	13	5	2	0	0	15	3	0	1	0	2	0	0	0	12	27	6	1	12	.231
Mar 09	at UCF	33	3	7	2	4	0	0	11	3	0	2	0	1	0	0	1	13	24	9	3	7	.229
Mar 10	at UCF	42	11	13	9	0	0	3	22	6	0	1	0	3	0	0	0	9	27	12	1	13	.238
Mar 12	at Pittsburgh	38	7	10	7	6	0	0	16	8	0	1	2	0	0	1	0	10	27	12	0	13	.240
Mar 15	UMASS LOWELL	23	3	4	3	0	0	1	7	2	0	1	2	4	2	1	0	5	27	10	0	5	.237
Mar 16	UMASS LOWELL	39	7	13	5	3	3	1	25	3	0	2	0	0	0	0	0	10	27	7	4	9	.244
Mar 17	UMASS LOWELL	29	3	4	3	0	0	0	4	10	0	1	0	1	0	1	1	9	30	16	0	13	.239
*Mar 23	MINNESOTA	31	1	5	1	1	0	0	6	3	0	0	0	0	0	0	1	9	27	6	4	7	.234
*Mar 24	MINNESOTA	34	5	7	5	2	0	0	9	5	0	2	1	0	0	0	0	10	27	9	4	7	.233
*Mar 24	MINNESOTA	31	6	6	6	1	0	1	10	5	0	0	0	0	0	1	1	5	27	9	0	4	.231
Totals		620	90	143	82	27	5	13	219	80	2	25	11	24	5	8	11	176	519	160	33	153	.231

Pitching (All games)

Date	Opponent	ip	h	r	er	bb	SO	2b	3b	hr	wp	bk	hbp	dp	ibb	score	W-l	SV	era
Feb 15	vs Monmouth	9.0	3	0	0	2	5	0	0	0	0	0	1	0	0	1-0	1-0	0	0.00
Feb 16	vs Monmouth	9.0	2	0	0	3	9	0	1	0	0	0	0	0	0	7-0	2-0	1	0.00
Feb 17	vs Monmouth	9.0	3	4	3	4	13	1	0	0	4	0	2	0	0	6-4	3-0	2	1.00
Feb 24	vs Fairfield	11.0	8	4	3	3	12	3	0	0	1	0	1	1	0	5-4	4-0	2	1.42
Feb 24	vs Fairfield	9.0	7	5	4	4	13	0	0	2	0	0	1	0	0	6-5	5-0	3	1.91
Feb 25	vs Fairfield	9.0	4	2	2	2	6	0	2	0	1	0	0	0	0	4-2	6-0	4	1.93
Mar 01	vs Duke	9.0	8	14	10	11	12	2	1	1	1	1	3	0	0	0-14	6-1	4	3.05
Mar 02	vs Duke	9.0	11	7	7	1	9	5	0	2	0	0	1	2	0	8-7	7-1	4	3.53
Mar 03	vs Duke	9.0	12	9	9	5	11	2	1	2	1	0	2	0	0	2-9	7-2	4	4.12
Mar 08	at UCF	9.0	3	2	1	4	10	0	0	0	0	0	1	0	0	5-2	8-2	5	3.82
Mar 09	at UCF	8.0	8	5	5	4	10	1	1	2	1	0	2	1	0	3-5	8-3	5	3.96
Mar 10	at UCF	9.0	9	5	4	2	5	1	0	0	0	0	3	0	0	11-5	9-3	5	3.96
Mar 12	at Pittsburgh	9.0	10	3	3	2	10	1	0	0	0	0	1	1	0	7-3	10-3	6	3.89
Mar 15	UMASS LOWELL	9.0	4	1	1	3	15	1	0	0	0	0	0	0	0	3-1	11-3	7	3.69
Mar 16	UMASS LOWELL	9.0	7	6	3	6	14	2	0	0	0	0	0	0	1	7-6	12-3	7	3.64
Mar 17	UMASS LOWELL	10.0	9	2	2	6	10	2	0	0	0	0	0	1	0	3-2	13-3	7	3.51
*Mar 23	MINNESOTA	9.0	5	5	1	2	17	2	0	0	0	0	1	0	0	1-5	13-4	7	3.37
*Mar 24	MINNESOTA	9.0	12	7	5	4	9	2	0	1	0	0	0	0	0	5-7	13-5	7	3.46
*Mar 24	MINNESOTA	9.0	11	8	8	5	8	2	0	2	0	0	0	1	0	6-8	13-6	7	3.69
Totals		173.0	136	89	71	73	198	27	6	12	9	1	19	7	1	90-89	13-6	7	3.69

LAST 10 STATS

Record: 6-4 Home: 3-3 Away: 3-1 Big Ten: 0-3

Player	avg	gp-gs	ab	r	h	2b	3b	hr	rbi	tb	slg%	bb	hp	so	gdp	ob%	sf	sh	sb-att	ро	а	е	fld%
23 Kremer, Kris	.325	10-10	40	5	13	3	1	0	7	18	.450	5	0	13	0	.391	1	0	1-1	26	5	0	1.000
13 Bowersox, Jordan	.308	10-10	39	8	12	2	0	1	1	17	.436	2	3	8	0	.386	0	1	2-2	24	1	0	1.000
9 Hendershot, Parker	.263	10-10	38	5	10	1	0	0	3	11	.289	5	0	8	0	.349	0	1	2-3	59	7	0	1.000
10 Homer, Gavin	.195	10-10	41	7	8	4	0	1	8	15	.366	4	3	8	1	.306	1	0	3-4	14	22	7	.837
2 Hughes, Conlin	.121	10-10	33	3	4	1	0	0	4	5	.152	5	2	14	0	.275	0	0	1-2	17	15	3	.914
			i																				
11 Sloniger, Ryan	.346	7-7	26	4	9	0	0	2	6	15	.577	4	0	7	2	.433	0	0	0-0	65	3	0	1.000
4 Hippenhammer, Mac	.286	7-6	21	2	6	2	0	0	3	8	.381	3	0	6	0	.375	0	0	0-1	2	0	0	1.000
39 Padilla, Jacob	.250	6-5	20	3	5	3	0	0	1	8	.400	2	2	5	0	.375	0	0	0-0	51	5	1	.982
34 Ford, Ryan	.250	7-6	20	7	5	1	1	0	2	8	.400	7	0	4	0	.429	1	0	1-1	2	0	1	.667
33 Williams, Justin	.238	7-6	21	1	5	1	0	1	6	9	.429	2	1	6	0	.333	0	0	1-2	2	11	2	.867
20 Nadeau, Mason	.167	5-3	12	3	2	0	1	1	4	7	.583	2	0	3	0	.267	1	0	0-0	2	0	0	1.000
17 Robison, Curtis	.125	3-2	8	0	1	0	0	0	0	1	.125	0	0	4	0	.125	0	0	0-0	3	1	2	.667
4 Klemann, Connor	.111	7-5	18	2	2	1	0	0	1	3	.167	6	0	4	1	.333	0	0	0-0	3	6	0	1.000
5 Gibson, Tommy	.000	1-0	1	0	0	0	0	0	0	0	.000	0	0	1	0	.000	0	0	0-0	0	0	0	.000
22 Orndorff, Derek	.000	3-0	1	0	0	0	0	0	0	0	.000	1	0	1	0	.500	0	0	0-0	0	0	0	.000
15 Riggins, Austin	.000	1-0	0	1	0	0	0	0	0	0	.000	0	0	0	0	.000	0	0	0-0	0	0	0	.000
Γotals	.242	10	339	51	82	19	3	6	46	125	.369	48	11	92	4	.351	4	2	11-16	270	96	17	.956
Opponents	.234	10	334	44	78	14	1	5	38	109	.326	38	8	108	4	.324	3	5	7-12	266	74	13	.963

.OB - Team (90), Opp (74). DPs turned - Team (4), Opp (5). CI - Team (0), Opp (3). IBB - Team (0), Opp (1). Picked off - Padilla 1.

(Last 10 Sorted by Earned run avg)

Player	era	w-l	арр	gs	cg	sho	sv	ip	h	r	er	bb	so	2b	3b	hr	b/avg	wp	hp	bk	sfa	sha
38 Biasi, Dante	0.95	2-1	3	3	0	0/0	0	19.0	8	7	2	6	34	2	0	0	.127	0	2	0	2	2
18 Mellott, Mason	1.88	2-1	5	0	0	0/0	2	14.1	14	4	3	4	11	2	0	1	.250	0	1	0	0	0
25 Larkin, Conor	2.25	0-0	3	2	0	0/0	0	12.0	8	4	3	5	11	3	0	0	.195	0	2	0	0	0
12 Virbitsky, Kyle	3.09	1-0	4	0	0	0/0	1	11.2	8	7	4	9	13	2	0	1	.186	1	1	0	0	1
14 Dees, Bailey	5.51	0-1	3	3	0	0/0	0	16.1	19	11	10	5	21	3	1	1	.292	0	1	0	1	2
	_																					
28 Gagnon, Hutch	0.00	0-0	2	0	0	0/0	0	1.2	1	0	0	0	1	0	0	0	.167	0	0	0	0	0
36 Shingledecker, Tyler	2.25	1-0	5	0	0	0/0	0	8.0	5	2	2	5	9	1	0	0	.200	0	1	0	0	0
3 Bartels, Cole	7.71	0-0	1	1	0	0/0	0	2.1	4	2	2	1	3	0	0	0	.364	0	0	0	0	0
12 Mock, Eric	13.50	0-1	1	1	0	0/0	0	3.1	8	5	5	2	5	1	0	2	.471	0	0	0	0	0
19 Freilich, Jared	13.50	0-0	2	0	0	0/0	0	1.1	3	2	2	1	0	0	0	0	.429	0	0	0	0	0
Totals	3.30	6-4	10	10	0	0/0	3	90.0	78	44	33	38	108	14	1	5	.234	1	8	0	3	5
Opponents	4.57	4-6	10	10	0	0/0	4	88.2	82	51	45	48	92	19	3	6	.242	7	11	3	4	2

⁷B - Team (4), Sloniger 3, Padilla 1, Opp (2). Pickoffs - Team (6), Shingledecke 2, Biasi 1, Virbitsky 1, Mellott 1, Larkin 1, Opp (1). SBA/ATT - Padilla (5-5), Dees (2-3), Sloniger (2-3), Biasi (0-2), Bartels (2-2), Mock (0-1), Larkin (1-1), Mellott (1-1), Virbitsky (1-1), Shingledecke (0-1).

BIG TEN STATS

Record: 0-3 Home: 0-3 Away: 0-0 Big Ten: 0-3

Player	avg	gp-gs	ab	r	h	2b	3b	hr	rbi	tb	slg%	bb	hp	so	gdp	ob%	sf	sh	sb-att	ро	а	е	fld%
9 Hendershot, Parker	.333	3-3	9	2	3	0	0	0	1	3	.333	2	0	0	0	.455	0	0	0-0	22	1	0	1.000
13 Bowersox, Jordan	.286	3-3	14	2	4	1	0	0	0	5	.357	0	0	3	0	.286	0	0	1-1	8	0	0	1.000
23 Kremer, Kris	.222	3-3	9	2	2	2	0	0	2	4	.444	3	0	3	0	.417	0	0	0-0	11	3	0	1.000
2 Hughes, Conlin	.111	3-3	9	0	1	0	0	0	1	1	.111	1	0	4	0	.200	0	0	0-0	1	3	0	1.000
40 Homer, Gavin	.100	3-3	10	2	1	0	0	0	2	1	.100	2	0	1	0	.231	1	0	1-1	2	6	4	.667
34 Ford, Ryan	.083	3-3	12	1	1	0	0	0	0	1	.083	1	0	4	0	.154	0	0	0-0	2	0	1	.667
14 Hippenhammer, Mac	.429	2-2	7	0	3	1	0	0	2	4	.571	1	0	2	0	.500	0	0	0-1	1	0	0	1.000
11 Sloniger, Ryan	.375	2-2	8	2	3	0	0	1	2	6	.750	0	0	1	1	.375	0	0	0-0	25	2	0	1.000
33 Williams, Justin	.000	2-2	8	0	0	0	0	0	0	0	.000	0	0	4	0	.000	0	0	0-0	0	1	2	.333
4 Klemann, Connor	.000	2-1	4	1	0	0	0	0	0	0	.000	1	0	1	1	.200	0	0	0-0	0	2	0	1.000
20 Nadeau, Mason	.000	2-1	3	0	0	0	0	0	1	0	.000	1	0	1	0	.250	0	0	0-0	0	0	0	.000
39 Padilla, Jacob	.000	1-1	3	0	0	0	0	0	1	0	.000	1	0	0	0	.250	0	0	0-0	9	0	1	.900
Totals	.188	3	96	12	18	4	0	1	12	25	.260	13	0	24	2	.282	1	0	2-3	81	24	8	.929
Opponents	.264	3	106	20	28	6	0	3	18	43	.406	11	1	34	1	.333	2	4	3-4	81	25	4	.964

LOB - Team (18), Opp (23). DPs turned - Team (1), Opp (2). CI - Team (0), Opp (1).

(Big Ten games only Sorted by Earned run avg)

Player	era	w-l	app g	s	cg	sho	sv	ip	h	r	er	bb	so	2b	3b	hr	b/avg	wp	hp	bk s	sfa	sha
38 Biasi, Dante	0.00	0-1	1	1	0	0/0	0	6.0	3	4	0	1	12	1	0	0	.136	0	1	0	1	2
25 Larkin, Conor	3.00	0-0	1	0	0	0/0	0	3.0	2	1	1	1	5	1	0	0	.182	0	0	0	0	0
18 Mellott, Mason	4.50	0-1	1	0	0	0/0	0	4.0	5	3	2	1	5	1	0	1	.278	0	0	0	0	0
44 Dees, Bailey	5.79	0-0	1	1	0	0/0	0	4.2	7	4	3	2	4	1	0	0	.368	0	0	0	1	2
42 Virbitsky, Kyle	7.36	0-0	1	0	0	0/0	0	3.2	3	3	3	3	3	1	0	0	.231	0	0	0	0	0
12 Mock, Eric	13.50	0-1	1	1	0	0/0	0	3.1	8	5	5	2	5	1	0	2	.471	0	0	0	0	0
49 Freilich, Jared	0.00	0-0	1	0	0	0/0	0	1.0	0	0	0	0	0	0	0	0	.000	0	0	0	0	0
28 Gagnon, Hutch	0.00	0-0	1	0	0	0/0	0	1.0	0	0	0	0	0	0	0	0	.000	0	0	0	0	0
36 Shingledecker, Tyler	0.00	0-0	1	0	0	0/0	0	0.1	0	0	0	1	0	0	0	0		0	0	0	0	0
Totals	4.67	0-3	3	3	0	0/0	0	27.0	28	20	14	11	34	6	0	3	.264	0	1	0	2	4
Opponents	3.33	3-0	3	3	0	0/0	3	27.0	18	12	10	13	24	4	0	1	.188	1	0	1	1	0

PB - Team (1), Sloniger 1. Pickoffs - Team (1), Shingledecke 1. SBA/ATT - Sloniger (1-2), Padilla (2-2), Virbitsky (1-1), Dees (1-1), Mellott (1-1), Mock (0-1).

SEASON STATS

Record: 13-6 Home: 3-3 Away: 3-1 Neutral: 7-2 Big Ten: 0-3

Player	avg	gp-gs	ab	r	h	2b	3b	hr	rbi	tb	slg%	bb	hp	so	gdp	ob%	sf	sh	sb-att	ро	а	е	fld%
13 Bowersox, Jordan	.310	19-19	71	15	22	3	0	2	5	31	.437	4	5	15	0	.388	0	1	4-5	48	1	1	.980
23 Kremer, Kris	.290	19-19	69	13	20	4	2	3	14	37	.536	13	1	22	0	.405	1	0	4-5	46	6	0	1.000
9 Hendershot, Parker	.284	19-19	74	9	21	2	1	0	8	25	.338	5	0	19	1	.329	0	1	3-4	98	10	3	.973
40 Homer, Gavin	.224	19-19	67	10	15	5	0	3	11	29	.433	8	3	19	1	.329	1	1	4-6	32	36	9	.883
11 Sloniger, Ryan	.211	15-15	57	7	12	0	0	2	9	18	.316	5	2	14	4	.297	0	0	0-0	106	7	0	1.000
4 Klemann, Connor	.184	16-14	49	7	9	3	0	0	2	12	.245	11	1	13	1	.344	0	1	4-4	7	18	3	.893
2 Hughes, Conlin	.164	19-19	61	5	10	2	0	0	10	12	.197	8	2	23	1	.282	0	1	3-5	31	26	5	.919
14 Hippenhammer, Mac	.346	9-7	26	2	9	2	0	0	3	11	.423	3	0	7	0	.414	0	0	1-2	4	0	0	1.000
34 Ford, Ryan	.227	9-6	22	7	5	1	1	0	2	8	.364	7	0	4	0	.400	1	0	1-1	2	0	1	.667
39 Padilla, Jacob	.226	12-10	31	3	7	3	0	0	1	10	.323	7	5	8	1	.442	0	0	0-0	90	12	1	.990
33 Williams, Justin	.217	10-6	23	1	5	1	0	1	6	9	.391	2	1	8	0	.308	0	0	1-2	2	11	2	.867
17 Robison, Curtis	.152	11-10	33	3	5	1	0	1	4	9	.273	1	2	11	1	.216	1	0	0-1	20	1	3	.875
20 Nadeau, Mason	.133	8-3	15	4	2	0	1	1	5	7	.467	2	0	5	1	.211	2	0	0-0	2	0	0	1.000
27 Sbranti, Shea	.063	5-5	16	2	1	0	0	0	2	1	.063	3	2	5	0	.261	2	0	0-1	26	1	1	.964
22 Orndorff, Derek	.000	7-0	2	0	0	0	0	0	0	0	.000	1	0	1	0	.333	0	0	0-0	3	0	0	1.000
5 Gibson, Tommy	.000	2-0	2	0	0	0	0	0	0	0	.000	0	0	1	0	.000	0	0	0-0	0	0	0	.000
7 Payton, Isaiah	.000	1-0	1	0	0	0	0	0	0	0	.000	0	0	0	0	.000	0	0	0-0	0	0	0	.000
15 Riggins, Austin	.000	3-0	1	2	0	0	0	0	0	0	.000	0	0	1	0	.000	0	0	0-0	0	0	0	.000
Totals	.231	19	620	90	143	27	5	13	82	219	.353	80	24	176	11	.337	8	5	25-36	519	160	33	.954
Opponents	.212	19	642	89	136	27	6	12	78	211	.329	73	19	198	5	.307	8	7	14-21	497	146	25	.963

LOB - Team (153), Opp (141). DPs turned - Team (7), Opp (12). CI - Team (0), Opp (3). IBB - Team (2), Kremer 1, Klemann 1, Opp (1). Picked off - Padilla 1, Homer 1.

(All games Sorted by Earned run avg)

Player	era	w-l	арр	gs	cg	sho	sv	ip	h	r	er	bb	so	2b	3b	hr	b/avg	wp	hp	bk :	sfa	sha
18 Mellott, Mason	1.52	4-1	9	0	0	0/1	3	29.2	23	8	5	5	24	7	0	1	.202	0	1	0	0	1
38 Biasi, Dante	2.12	2-2	6	6	0	0/1	0	34.0	18	13	8	14	51	3	1	1	.153	0	4	1	3	2
12 Mock, Eric	3.00	2-1	4	4	0	0/0	0	24.0	15	8	8	6	26	1	2	2	.174	4	2	0	1	0
44 Dees, Bailey	4.68	2-1	6	6	0	0/1	0	32.2	33	19	17	8	37	5	2	4	.264	0	2	0	1	3
37 Miller, Steven	0.00	0-0	1	0	0	0/0	0	1.0	1	0	0	0	1	1	0	0	.250	1	0	0	0	0
10 Mullins, Brendan	0.00	0-0	1	0	0	0/0	0	1.0	0	1	0	0	1	0	0	0	.000	0	2	0	2	0
41 Hodgens, Blake	0.00	0-0	1	0	0	0/0	0	1.0	1	0	0	2	3	0	0	0	.250	0	0	0	0	0
28 Gagnon, Hutch	3.00	0-0	4	0	0	0/0	0	3.0	3	1	1	2	3	0	0	0	.250	1	1	0	0	0
42 Virbitsky, Kyle	3.21	1-0	7	0	0	0/0	2	14.0	10	8	5	11	15	2	1	1	.189	1	1	0	0	1
25 Larkin, Conor	4.61	1-0	5	2	0	0/0	0	13.2	14	8	7	6	13	5	0	1	.269	1	2	0	0	0
36 Shingledecker, Tyler	5.27	1-1	8	0	0	0/1	1	13.2	9	8	8	10	18	2	0	1	.191	0	2	0	0	0
3 Bartels, Cole	10.80	0-0	3	1	0	0/0	1	3.1	5	4	4	2	5	0	0	1	.333	0	0	0	0	0
49 Freilich, Jared	13.50	0-0	3	0	0	0/0	0	2.0	3	3	3	2	1	0	0	0	.333	1	1	0	0	0
21 Taylor, Jeff	99.00	0-0	1	0	0	0/0	0	0.0	0	4	4	3	0	0	0	0		0	1	0	0	0
6 Gambino, Ralph	99.00	0-0	1	0	0	0/0	0	0.0	1	4	1	2	0	1	0	0	1.000	0	0	0	1	0
Totals	3.69	13-6	19	19	0	2/2	7	173.0	136	89	71	73	198	27	6	12	.212	9	19	1	8	7
Opponents	4.18	6-13	19	19	0	1/1	5	165.2	143	90	77	80	176	27	5	13	.231	13	24	7	8	5

PB - Team (7), Sloniger 4, Padilla 2, Sbranti 1, Opp (5). Pickoffs - Team (6), Shingledecke 2, Biasi 1, Mellott 1, Virbitsky 1, Larkin 1, Opp (2). SBA/ATT - Padilla (8-10), Biasi (3-5), Dees (2-5), Sloniger (4-5), Mock (2-3), Bartels (2-2), Larkin (2-2), Sbranti (2-2), Shingledecke (1-2), Virbitsky (1-1), Mellott (1-1).