# @HawkeyeFootball vs. Penn State



#### **IOWA HAWKEYES** 4-1 1-1

ļ			
	8/31	Miami, Ohio	W, 38-14
	9/7	Rutgers*	W, 30-0
	9/14	at Iowa State	W, 18-17
	9/28	Middle Tennessee	W, 48-3
	10/5	at #19 Michigan*	L, 3-10
	10/12	#10/8 Penn State*	6:44 p.m./AB0
	10/19	Purdue (HC)*	11 a.m./ESPN2
	10/26	at Northwestern*	11 a.m
	11/9	at Wisconsin*	TBD
	11/16	Minnesota*	TBD
	11/23	Illinois*	TBD
	11/29	at Nebraska*	1:30 p.m./BTN
	* Big	Ten Conference Game	
	5		

# PENN STATE NITTANY LIONS 5-0, 2-0

8/31	Idaho	W, 72-0
9/7	Buffalo	W, 45-13
9/14	Pittsburgh	W, 17-10
9/27	at Maryland*	W, 59-0
10/5	Purdue*	W, 35-7
10/12	at #17/18 Iowa*	6:44 p.m./ABC
10/19	Michigan*	6:30 p.m./ABC
10/26	at Michigan State*	TBD
11/9	at Minneosta*	TBD
11/16	Indiana*	TBD
11/23	at Ohio State*	TBD
11/30	Rutgers*	TBD
* Big	Ten Conference Game	

# **IOWA COACHES** GAME DAY LOCATIONS

#### OFFENSE

Brian Ferentz (field) Ken O'Keefe (field) Derrick Foster (field) Kelton Copeland (booth) Tim Polasek (field) Dylan Chmura (booth) Keeston Terry (field)

#### DEFENSE

Phil Parker (field) Kelvin Bell (field) Jay Niemann (booth) Seth Wallace (field) Miles Taylor (field) Shane Viilo (booth)

SPECIAL TEAMS

LeVar Woods (field)

Off. Coord./TE's Quarterbacks **Running Backs** Wide Receivers **Offensive Line** Grad. Assistant Grad. Assistant

Def. Coord./DBs Defensive Line Asst. Defensive Line Asst. Def. Coord./LBs Grad. Asst. Grad. Asst.

ST Coordinator



Record: 4-1, 1-1 AP Ranking: 17 Coaches Ranking: 18 Head Coach: Kirk Ferentz Alma Mater: Connecticut Overall Record: 168-123 (24 yrs) Record at lowa: 156-102 (21 yrs)

**IOWA HAWKEYES** 

IOWA FOOTBALL

**IOWA vs. PENN STATE** 



NITTANY LIONS Record: 5-0, 2-0 AP Ranking: 10 **Coaches Ranking:** 9 Head Coach: James Franklin Alma Mater: East Stroudsburg Overall Record: 74-36 (9 yrs) Record at School: 50-21 (6 yrs)

PENN STATE

#### Date: Saturday, Oct. 12 Location: Iowa City, Iowa Stadium: Kinnick Stadium (69,250) Surface: Field Turf Kickoff: 6:44 p.m. (CT) Series: Penn State leads, 16-12 TV: ABC (Watch ESPN app) Sean McDonough, play-by-play Todd Blackledge, analyst

THE SETTING

Holly Rowe, sideline Radio: Hawkeye Radio Network & KRUI Radio Gary Dolphin, play-by-play Ed Podolak, color analyst Rob Brooks, sideline reporter

Live Audio: hawkeyesports.com (Hawkeye All-Access) Live Stats: hawkeyesports.com

Twitter: @ThelowaHawkeyes / @IowaFBLive Satellite Radio: Sirius Channel 133; XM Channel 195



in the Big Ten respectively. The Hawkeyes have allowed just 61 first downs, third fewest in the country and second in the Big Ten. (page 8)

QB Nate Stanley has eight touchdowns this season and 60 career touchdowns passes, third all-time in program history. He trails Chuck Long (74) and Drew Tate (61) on the all-time list. (pages 6-7)

QB Nate Stanley has started the last 31 games at quarterback (21-10), and the Hawkeyes have averaged 29.5 points per game in those starts. That average ranks fifth in school history, and 10th nationally among active quarterbacks. Stanley is 13-4 at Kinnick Stadium, 10-10 in all Big Ten games, and 6-4 in conference games at Kinnick Stadium. (pages 6-7)

Smith-Marsette leads the team in touchdowns (4) receptions (19), receiving yards (254), and all-purpose yards (468). He averages 29.4 yards on 33 career kickoff returns. The Big Ten record of average kickoff return yardage (minimum 40 returns) is 28.8, set by Stan Brown of Purdue (1968-70). (page 9)

RB Tyler Goodson has 40 carries and 14 receptions. His 14 receptions are the most among all Big Ten running backs. His 65 combined touches ranks second on the team to Sargent (72). (page 7)

K Keith Duncan has made 11-of-12 field goal attempts and 14-of-14 PAT attempts. The 11 field goals made tie for second in the country. He leads the team and ranks sixth in the Big Ten in scoring with 47 points. Duncan has connected on all six kicks of at least 40 yards. (page 7)

Iowa has allowed five touchdowns this season. Among Big Ten schools, only Penn State (4) and Wisconsin (4) have allowed fewer.



The Hawkeyes allowed their first rushing touchdown of the season last week at Michigan. It was the only touchdown of the game. Iowa and Penn State are two of six schools in the country to allow one rushing touchdown or fewer. Georgia is the only team to allow zero rushing touchdowns.



Iowa hosts Penn State in the 20th night game in the history of Kinnick Stadium. Iowa is hosting Penn State under the lights for the fourth time (1-2), more than any other school. The Hawkeyes are 13-6 all-time in games played under the lights at Kinnick, and 3-4 against ranked opponents. (page 6)

Saturday marks the second year in a row the schools are meeting as AP top 25 opponents. No. 17 Penn State beat No. 18 Iowa, 30-24, on Oct. 27, 2018 in University Park, Pennsylvania. The last top 25 matchup between these schools in Iowa City was Oct. 2, 2010, when No. 17 Iowa defeated No. 20 Penn State, 24-3. That was Iowa's last win in the series. (page 4)







#### 4 NATE STANLEY | SR | 6-4 | 243 Menomonie, Wisconsin (Menomonie)

- 31 (consecutive) career starts/38 career games played • 60 career TDs, 3rd all-time (1 shy of 2nd all-time) • Iowa is 21-10, averaging 29.5 ppg in 31 starts
- 13-4 all-time in Kinnick Stadium (6-4 vs. Big Ten)
- · Maxwell, O'Brien, Unitas, Manning watch lists



- 10 MEKHI SARGENT | JR | 5-9 | 212 Key West, Florida (Key West)
- 9 career starts/18 career games played
- Leads team in carries (61) and rushing yards (311)
- Surpassed 1,000 career rushing yards (1,056) in Week 4 • 11 receptions, 123 yards
- Doak Walker Award preseason watch list



28 TOREN YOUNG | JR | 5-11 | 223 Madison, Wisconsin (Monona Grove) • 4 career starts/25 career games played • Team-best 7.1 yards per carry, fifth in Big Ten • Surpassed 1,000 career rushing yards (1,121) in Week 4 • Second on the team in rushing yards (291) • Career-high 131 yards rushing Week 4 vs. MTSU



- 74 TRISTAN WIRFS | JR | 6-5 | 320 Mount Vernon, Iowa (Mount Vernon)
- 25 career starts/27 career games played
- · Outland Trophy preseason watch list
- 2018 Honorable mention All-Big Ten • 21 career starts at RT, 4 career starts at LT
- 1st true freshman in Ferentz era to start at o-tackle



C

LT

- 68 LANDAN PAULSEN | SR | 6-5 | 305 Moville, Iowa (Woodbury Central) • 5 career starts/20 career games played
- 2017 and 2018 Academic All-Big Ten · Twin brother Levi is Hawkeye O-lineman
- 2019 Leadership Group
- Earned Enterprise Leadership degree in Spring 2019

# 65 TYLER LINDERBAUM | R-FR | 6-3 | 286

Solon, Iowa (Solon) • 5 career starts/7 career games played

Ottosen, Iowa (Algona)

• Started Week 1-5 at center

61 COLE BANWART | JR | 6-4 | 300

• 9 career starts/18 career games played

- First freshman to start at C since '06 (Raphael Eubanks)
- Redshirted after appearing in two games in 2018
- Moved from DL to OL following 2018 regular season

• Missed Weeks 1-2 with injury. Started Week 4-5 at RG



• Appeared in three games in 2017 • In 2018, started Weeks 1-2, 9-13 at RG • Redshirted in 2016

77 ALARIC JACKSON | JR | 6-6 | 320 Detroit, Michigan (Renaissance)

- 26 career starts/26 career games played
- 26 career starts, all at LT
- Missed Weeks 2-4 with injury, returned to lineup Week 5
- · Outland Trophy preseason watch list • Preseason first-team All-American (CollegeFootballNews)

WR















# 12 BRANDON SMITH | JR | 6-2 | 218

- Lake Cormorant, Mississippi (Lake Cormorant)
- 22 career starts/27 career games played
- Second on team in receptions (17) and rec. yards (215)
- career high 6 catches, 71 yards, 2 TDs in Week 4
- Tied for team lead with three touchdown receptions • State champion high jumper in Mississippi (6' 6")

# 6 IHMIR SMITH-MARSETTE | JR | 6-1 | 177

- Newark, New Jersey (Weequahic)
- 11 career starts/29 career games played
- Leads team in rec. (19), rec. yards (314), and total TDs (4)
- Career high 113 rec. yards Week 2; first career rushing TD Week 4
- · Horning Award preseason watch list
- Preseason first-team All-America KR by Athlon Sports

# 89 NICO RAGAINI | R-FR | 6-0 | 192

East Haven, Conn. (Notre Dame/Avon Old Fams Prep)

- 2 career starts/8 career games played
- Iowa's primary punt returner (9 returns, 96 yards)
- Leads Big Ten, averaging 10.7 yards per punt return
- Career-high 6 catches and 46 yards Week 5 at Michigan
- Enrolled in 2018 spring and participated in spring practice

# 15 TYLER GOODSON | FR | 5-10 | 190

Suwanee, Georgia (North Gwinnett)

- 0 career starts/5 career games played
- 14 receptions leads Big Ten running backs
- 40 carries, 217 rushing yards ranks third on the team
- 65 combined touches rank second to Sargent (72)
- 2018 Georgia High School Player of the Year

# 3 TYRONE TRACY, JR. | R-FR | 5-11 | 200

- Camby, Indiana (Decatur Central)
- 2 career starts/9 career games played
- First career TD in Week 2 (7 yard reception)
- Career-high 85 receiving yards in Week 4
- Redshirted in 2018 after seeing action in four games
- 1 of 12 true freshmen to see action in 2018

# 42 SHAUN BEYER | JR | 6-5 | 244

Shellsburg, Iowa (Cedar Rapids Kennedy)

- 2 career starts/20 career games played
- 3 receptions (30 yards) Week 1, first receptions of his career
- Missed final five games of 2018 with injury
- Moved from WR to TE following 2016 regular season
- Two-time Academic All-Big Ten

# 39 NATE WIETING | SR | 6-4 | 250

Rockford, Illinois (Lutheran)

- 7 career starts/34 career games played
- 5 career receptions, 78 career receiving yards
- · Mackey Award preseason watch list
- 3-time Academic All-Big Ten, graduated in Spring 2019
- · Redshirted in 2015 after joining team as a walk-on

· Game-winning 33-yd FG as time expired to defeat #3 Mich in '16

# 3 KEITH DUNCAN | JR | 5-10 | 180

Weddington, North Carolina (Weddington)

- 11-12 FG attempts, 6-6 FG 40-plus, 14-14 on PATs
- 11 FG made tied for second in the country
- · Career-long 49-yard field goal Week 4 · 39-yard FG with 4:51 left in 4Q was eventual game-winner at ISU



#### 94 A.J. EPENESA | JR | 6-6 | 280 Glen Carbon, Illinois (Edwardsville)

- 5 career starts/31 career games played
- Team-best two sacks and five QBH
- Preseason All-American by six publications
- Nagurski, Bednarik, Lott, Hendricks watch lists
- 10.5 sacks in 2018, most in the Big Ten, 9th in the country



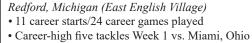
DT

DI.

LB

LB

<u>LB</u> 5C



- 11 tackles, 1 sack, two QBH
- Attended same high school as Chauncey Golston

95 CEDRICK LATTIMORE | SR | 6-3 | 295

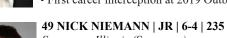
• Sports medicine major

# 74 AUSTIN SCHULTE | JR | 6-4 | 287

- Pella, Iowa (Pella)
- 2 career starts/5 career games played
- First career starts Week 4-5
- Did not see action in 2017 or 2018, redshirted in 2016
- Team Leader Award, Defense in 2018
- · Mechanical engineering major

# 57 CHAUNCEY GOLSTON | JR | 6-5 | 265

- Detroit, Michigan (East English Village Prep)
- 5 career starts/30 career games played
- Career-high eight tackles Week 5 at Michigan
- 18 tackles, 1 sack, 3 QBH • First five career starts Weeks 1-5
- First career interception at 2019 Outback Bowl



# Sycamore, Illinois (Sycamore)

• 8 career starts/29 career games played

- 17 tackles, two QB hurries in 2019
- Career-high 10 tackles vs. Wisconsin in 2018
- · Son of Hawkeve assistant coach Jav Niemann
- Brother of former Hawkeye LB Ben Niemann (Chiefs)



# 34 KRISTIAN WELCH | SR | 6-3 | 239

- Iola, Wisconsin (Iola-Scandinavia)
- 11 career starts/41 career games played
- Led team in tackles Week 1, 2, 4, and 5
- 39 tackles leads the team, ranks 10th in Big Ten
- 2019 Leadership Group
- 1 of 10 true freshmen to see action in 2016

# 32 DJIMON COLBERT | SO | 6-1 | 235

Shawnee Mission, Kansas (Bishop Miege)

- 15 career starts/18 career games played
- Team-high 8 tackles Week 1 and Week 3
- 27 tackles ranks second on the team
- First career interception Week 2
- Moved from DB to LB prior to 2018 spring practice



- 4 career starts/8 career games played
- Started Weeks 1, 3, 4, and 5
- B1G Co-Freshman of the Week Sept. 16 (8 tackles,
- 2 PBU at Iowa State)
- Redshirted after appearing in three games in 2018





#### 8 MATT HANKINS | JR | 6-0 | 185 Lewisville, Texas (Marcus)

9 GENO STONE | JR | 5-10 | 210

New Castle, Pennsylvania (Senior)

• 14 career starts/31 career games played

• First career pick-six at Penn State in 2018

• Honorable mention All-Big Ten in 2018

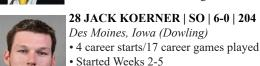
11 MICHAEL OJEMUDIA | SR | 6-1 | 200

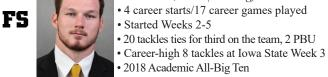
• First INT of the season Week 5 (4 INT in 2018)

- 12 career starts/22 career games played
- Did not play Weeks 3-5 (injury)
- 4 tackles, 2 breakups in 2019
  - Career-high 9 tackles at 2019 Outback Bowl
- 1-of-7 true freshmen to start in secondary under Ferentz

• 14 consecutive starts (Iowa has 22 INTs in those games)









- Farmington Hills, Michigan (Harrison) • 15 career starts/38 career games played
  - Team-high 2 interceptions • 18 tackles, 2 INT, 3 PBU in 2019
  - 39 tackles, 3 INT, 6 PBU in 2018
  - · Mechanical engineering major

# 26 KAEVON MERRIWEATHER | SO | 6-0 | 220

#### Belleville, Michigan (Belleville)

- 1 career start/10 career games played
- Career-high five tackles in Week 1
- DNP Weeks 2-5 (injury)
- 1 of 12 true freshmen to see action in 2018
- · Sport and Recreation Management Major

# 54 DAVIYON NIXON | SO | 6-3 | 309

- Kenosha, Wisconsin (Indian Trail/Iowa Western)
- 1 career start/5 career games played
- Career-high 7 tackles, 2.5 TFL, first career sack in Week 4
- 13 tackles, 1 sack, 3 QBH
- Redshirted in 2018 • Second-team all-conference at Iowa Western CC in 2017


# 91 BRADY REIFF | SR | 6-3 | 277

- Parkston, South Dakota (Parkston)
- 2 career starts/22 career games played
- · Career-high 5 tackles Week 1 vs. Miami, Ohio
- Did not play Weeks 3-5
- Moved from DE to DT following 2016 season
- Graduated in Spring of 2019

# 22 MICHAEL SLEEP-DALTON | SR | 6-1 | 212

Geelong, Australia (St. Joseph's College/Arizona St.)

- Graduate transfer from Arizona State
- Averaging 43.0 yards on 20 punts
- Can punt with either right or left foot (primarily right)
- Career long 72-yard punt in 2018 for ASU
  - Ray Guy Award watch list in 2017 and 2018



DL

DT

P



## **GENERAL INFORMATION**

Location: Iowa City, Iowa Founded: 1847 Enrollment: 32,948 President: Bruce Harreld Director of Athletics: Gary Barta Conference: Big Ten (West Division) Nickname: Hawkeyes Mascot: Herky Colors: Black and Gold (PMS 116) First Year of Football: 1889 All-Time Record: 654-558-39 All-Time Bowl Record: 16-15-1 National Champions: 1921, '22 '56, '58, '60

## STADIUM INFORMATION

Stadium: Kinnick Stadium Opened: 1929 Capacity: 69,250 Playing Surface: Field Turf All-Time Record: 292-186-15

## UI ATHLETIC COMMUNICATIONS

Basic Offense: Multiple Basic Defense: 4-3 Lettermen Returning in 2019: 42 (18 offense, 20 defense, 4 specialist) Letterman Lost: 21 (10 offense, 10 defense, 1 specialist) Starters Returning/Lost: 12/13

#### **UI ATHLETIC COMMUNICATIONS**

Office: (319) 335-9411

Director (Contact): Steve Roe

E-Mail: ..... steven-roe@uiowa.edu

Associate (Secondary Contact): Matt Weitzel E-Mail: ..... matthew-weitzel@uiowa.edu Associate: Chris Brewer

E-Mail: ... christopher-brewer@uiowa.edu Associate: James Allan

E-Mail: ...... james-allan@uiowa.edu Administrative Assistant: Rhonda Wetjen

E-Mail: ........ rhonda-wetjen@uiowa.edu

Mailing Address: S300 Carver-Hawkeye Arena Iowa City, IA 52242-1020

# FOLLOW THE #HAWKEYES

Hawkeye fans join the twitter conversation during each game by following **@IowaFBLive** and **@TheIowaHawkeyes**. Also, fans are encouraged to include **#Hawkeyes** in your tweets. Get insider information about the Iowa football team at **@HawkeyeFootball**.

#### HAWKEYE HISTORY

Iowa has played 1,251 games since beginning football in 1889. Iowa's overall record is 654-558-39 (.538). That includes a 408-221-16 (.645) record in home games, a 246-337-23 (.425) record in games away from Iowa City, a 330-379-25 (.467) mark in Big Ten games and a 292-186-15 (.607) record in Kinnick Stadium. Oct. 5, 2019 marked the 90th anniversary of the first game in Kinnick Stadium, a 46-0 win over Monmouth.

When Iowa hosts Minnesota on Nov. 16, it will mark the 130th anniversary of Iowa football. The Hawkeyes played their first football game on Nov. 16, 1889, against Grinnell.

## IOWA HOSTS ANNUAL ANF GAME

The Iowa Hawkeyes and the Iowa Farm Bureau Federation are hosting the ninth annual America Needs Farmers (ANF) game Saturday. A former Hawkeye will be recognized as the ANF Wall of Honor recipient. The ANF Plaza is located at the northwest corner of Kinnick Stadium.

The ANF honoree will be available for a press conference Tuesday, Oct. 8, immediately following the weekly press conference of head coach Kirk Ferentz.

# IOWA TO HOST 2009 TEAM REUNION

Members of the 2009 Iowa football team will be recognized this weekend as part of the home football game with Penn State. As many as 50 members of the 2009 team are expected to be at Kinnick Stadium on Saturday.

The 2009 Hawkeyes posted an 11-2 overall record, dropping an overtime contest (20-17) at Ohio State in game that decided the Big Ten title. The Hawkeyes won their final game of the regular season in Kinnick Stadium and concluded the campaign with a 24-14 win over ninth-ranked Georgia Tech in the 2010 Orange Bowl.

Orange Bowl representatives Phillis Oeters and Henry Viera will also be present for the in-game recognition.

# THE SERIES

Saturday will be the 29th meeting between Iowa and Penn State. The Nittany Lions have won the last five meetings and hold a 16-12 advantage in the series. Penn State leads the series, 10-9, since 1993 when the Nittany Lions joined the Big Ten Conference. Iowa is 5-9 all-time in games played in Iowa City.

Saturday marks the second year in a row the schools are meeting as AP top 25 opponents. No. 17 Penn State beat No. 18 Iowa, 30-24, on Oct. 27, 2018 in University Park, Pennsylvania. The last top 25 matchup between these schools in Iowa City was Oct. 2, 2010, when No. 17 Iowa defeated No. 20 Penn State, 24-3. That was Iowa's last win in the series.

*11/15/30	W	19-0	11/04/00	W	26-23 (2OT)
*9/25/71	L	14-44	*9/29/01	W	24-18
9/30/72	L	10-14	9/28/02	W	42-35 (OT)
9/29/73	L	8-27	*10/25/03	W	26-14
*9/28/74	L	0-27	10/23/04	W	6-4
*9/27/75	L	10-30	10/6/07	L	7-27
9/25/76	W	7-6	*11/08/08	W	24-23
9/17/83	W	42-34	9/26/09	W	21-10
*9/15/84	L	17-20	*10/02/10	W	24-3
*9/18/93	L	0-31	10/8/11	L	3-13
9/17/94	L	21-61	*10/20/12	L	14-38
*10/21/95	L	27-61	11/5/16	L	14-41
10/19/96	W	21-20	*9/23/17	L	19-21
*10/09/99	L	7-31	10/27/19	L	24-30

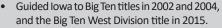
\* - - at Iowa City



# HEAD COACH KIRK FERENTZ

Kirk Ferentz (pronounced FAIR-rintz, rhymes with parents) is in his 21st season as head coach at Iowa. He is the dean of NCAA Division I football coaches and is Iowa's all-time winningest coach, surpassing Hayden Fry earlier this year. His contract runs through the 2025 season.

• Named Big Ten Coach of the Year for the fourth time in his career (2002, 2004, 2009, 2015). Only Michigan's Bo Schembechler (6) has more conference coach of the year awards.



- Named Woody Hayes, Eddie Robinson, and Bobby Dodd Coach of the Year in 2015. Was a finalist for the Maxwell Football Club, Paul "Bear" Bryant Coach of the Year award.
- Ferentz is fifth all-time with 156 overall wins as a member of the Big Ten Conference. He has 92 Big Ten wins, which ranks sixth all-time.
- Named the 2002 Associated Press and Walter Camp National Coach of the Year and AFCA Regional Coach of the Year.
- Iowa has made two BCS bowl appearances, including a 24-14 win in the 2010 FedEx Orange Bowl, and one CFP Bowl (2016).
- Iowa has played in 11 January bowl games with five January bowl victories (2004 Outback Bowl, 2005 Capital One Bowl, 2009 Outback Bowl, 2010 FedEx Orange Bowl, 2019 Outback Bowl).
- Iowa has posted a 147-81 (.645) overall mark and an 88-59 (.599) Big Ten record since 2001. Ferentz has placed in the top one-half of the conference 13 times, including Big Ten titles in 2002 and 2004, a second-place finish in 2009, and a West Division title in 2015.
- At Iowa, Ferentz holds an overall record of 156-102 (.605) and an 92-73 (.558) mark in Big Ten games. He is Iowa's all-time winningest football coach with 156 wins. In 22 seasons as a college head coach, he holds a career mark of 168-123 (.577).
- The only Division I head coach to coach three sons at the same college. Brian, an assistant coach since 2012 and Iowa's offensive coordinator, was a Hawkeye letterman from 2003-05. James was a three-year starter on the Hawkeye offensive line before graduating in May, 2013. Steven was a senior offensive lineman in 2016.

## FERENTZ COACHING RECORD AT IOWA (21 YEARS)

I LINEINIZ CC					
YEAR	OVERALL	(PCT)	BIG TEN	(PCT)	BOWL
2019	4-1	.800	1-1	.500	
2018	9-4	.692	5-4	.556	Outback
2017	8-5	.615	4-5	.444	Pinstripe
2016	8-5	.615	6-3	.667	Outback
2015	12-2	.857	8-0	1.000	Rose
2014	7-6	.538	4-4	.500	TaxSlayer
2013	8-5	.615	5-3	.625	Outback
2012	4-8	.333	2-6	.250	
2011	7-6	.538	4-4	.500	Insight
2010	8-5	.615	4-4	.500	Insight
2009	11-2	.846	6-2	.750	Orange
2008	9-4	.692	5-3	.625	Outback
2007	6-6	.500	4-4	.500	
2006	6-7	.462	2-6	.250	Alamo
2005	7-5	.583	5-3	.625	Outback
2004	10-2	.833	7-1	.875	Capital One
2003	10-3	.769	5-3	.625	Outback
2002	11-2	.846	8-0	1.000	Orange
2001	7-5	.583	4-4	.500	Alamo
2000	3-9	.250	3-5	.375	
<u>1999</u>	1-10	.091	0-8	.000	
Overall	156-102	.605	92-73	.558	



#### FERENTZ MOVES UP BIG TEN CHARTS

Head coach Kirk Ferentz's 156 wins in all games coached as a member of the Big Ten Conference rank fifth in league history. He is one of five coaches in Big Ten Conference history to win at least 150 games as a member of the Big Ten Conference. The top five includes Woody Hayes (202), Amos Alonza Stagg (199), Bo Schembechler (194), Joe Paterno (162), and Ferentz (156).

Ferentz has 92 Big Ten wins as Iowa's head coach. The 92 conference wins rank sixth among the conference's all-time winningest coaches in Big Ten games.

Ferentz (156-102) became Iowa's all-time winningest coach on Sept. 1, 2018. The Hawkeyes defeated Northern Illinois, 33-7. It was Ferentz's 144th win as Iowa's head coach, one more than his predecessor, Hayden Fry (143-89-6). Fry coached Iowa for 20 years (1979-98). Ferentz is in his 21st season in 2019.

Both Ferentz (156, 92) and Fry (143, 96) rank in the top six in overall wins and Big Ten wins. Only Iowa and Michigan have two coaches ranked in the top 10 of both win categories (Bo Schembechler 194, 143; and Lloyd Carr 122, 81). Iowa is the only school in the country to have just two head football coaches since 1979.

#### FERENTZ TOPS IN LONGEVITY

Kirk Ferentz is in his 21st season as Iowa's head football coach. He is the longest tenured active head coach in college football. Ferentz was named Iowa head coach on Dec. 2, 1998. Gary Patterson of TCU is No. 2 in coaching tenure. Patterson's first year with the Horned Frogs was 2001. Among Big Ten coaches, only Pat Fitzgerald (2006) and Mark Dantonio (2007) have been at their current schools for 10 seasons or more. Iowa is the only school to have just two head football coaches since 1979.

Defensive coordinator Phil Parker and strength and conditioning coach Chris Doyle are also in their 21st seasons on Iowa's staff. Quarterbacks coach Ken O'Keefe was on Ferentz's original coaching staff before he left for the NFL following the 2011 season. He returned to Iowa in 2017 to coach Iowa's quarterbacks.

Ferentz is the only Division I coach to coach three sons. Brian Ferentz, a former Hawkeye letterman and captain (2003-05), enters his eighth season on Iowa's coaching staff. James Ferentz was a three-year starter on the Hawkeye offensive line and a team captain before graduating in 2013. Steven was an offensive lineman and letterwinner in 2015 and 2016.

# WIN, GRADUATE, DO IT RIGHT

Ten Hawkeyes wear a decal on their helmets indicating they have received their undergraduate degrees from the University of Iowa. The graduates include Drew Cook, John Milani, Landan Paulsen, Levi Paulsen, Colton Rastetter, Brady Reiff, Brady Ross, Ryan Schmidt, Jackson Subbert, and Nate Wieting.

# MOVE THE CHAINS

The Hawkeyes set a Ferentz-era record in their 48-3 win over Middle Tennessee in Week 4. Iowa had 644 yards of total offense, the most in the Ferentz era (previous best was 613 vs. Minnesota in 2005), and the most by any Hawkeye team since 1997 (658 vs. Northern Iowa). Iowa rushed for 351 yards against Middle Tennessee, a mark that ranks fourth in the Ferentz era.



	CAREER PAS	SING	тоисн	DOWNS
	Name	Career	Years	Single-Season
1.	Chuck Long	74	1981-85	27-1985
2.	Drew Tate	61	2003-06	22-2005
3.	Nate Stanley	60	2016-pr.	26-2017
4.	Ricky Stanzi	56	2007-10	25-2010
5.	Matt Sherman	43	1994-97	14-1995
	BIG TEN CA	AREER	PASSIN	IG TDs
	Name		TDs	Years
1.	J.T. Barrett, OS	U	104	2014-17
2.	Drew Brees, PU	IR	90	1997-00
3.	Chad Henne, M	IICH	87	2004-07
4.	Trace McSorley		77	2015-18
4.	Chuck Long, IO	WA	74	1981-85
5.	Gary Nova, RU		73	2011-14
6.	John Navarre, N		72	2000-03
	Adam Weber, N		72	2007-10
8.	Mark Herrman	'	71	1977-80
	Elvis Grbac, MI		71	1989-92
	Connor Cook, N		71	2012-15
	Nate Stanley, I	AWC	60	2017-Present
	IOWA CAR	EER P/	ASSING	YARDS
	Name		Yards	Years
1.	Chuck Long		10,463	1 1981-85
2.	Drew Tate		8,292	2003-06
3.	Ricky Stanzi		7,377	2007-10
4.	Chuck Hartlieb		6,934	1986-88
5.	Matt Rodgers		6,725	
6.	Nate Stanley		6,576	2016-pr.
7.	Matt Sherman		6,399	1994-97
8.	James Vandenb	erg	5,786	
9.	C.J. Beathard		5,562	2013-16

## CAREER TOTAL OFFENSE

	Name	Rush	Pass	Yards
1.	Chuck Long	(-207)	10,461	10,254
2.	Drew Tate	135	8,292	8,427
3.	Ricky Stanzi	(-4)	7,377	7,373
4.	Matt Rodgers	130	6,725	6,855
5.	Chuck Hartlieb	(-364)	6,934	6,570
6.	Nate Stanley	(-137)	6,576	6,439
7.	C.J. Beathard	429	5,562	5,991
8.	Matt Sherman	(-451)	6,399	5,948
9.	James Vandenberg	67	5,786	5,853
10.	Jake Rudock	394	4,819	5,213

#### CONSECUTIVE STARTS ACTIVE QUARTERBACKS

	Name	School	Starts
1.	Jake Fromm	Georgia	33
2.	Mason Fine	North Texas	32
3.	Nate Stanley	Iowa	31
	J'Mar Smith	Louisiana Tech	31
5.	Steven Montez	Colorado	29
	Nathan Rourke	Ohio	29
7.	Caleb Evans	UL-Monroe	27
8.	Jordan Love	Utah State	24

#### HAWKEYES AT NIGHT

Iowa hosts Penn State in the 20th night game in the history of Kinnick Stadium. The Hawkeyes are 13-6 all-time in games played under the lights at Kinnick, and 3-4 against ranked opponents. Iowa is 1-0 at night this season, opening the year with a 38-14 win against Miami, Ohio. It was the first time in program history Iowa has opened the season under the lights at Kinnick Stadium. Below is a list of night games in Kinnick Stadium:

Date	Opponent	Result	Start Time
Sept. 5, 1992	#1 Miami, FL	L, 7-24	7 p.m.
Sept. 18, 1999	N. Illinois	W, 24-0	5:15 p.m.
Sept. 14, 2002	Iowa State	L, 33-36	5:05 p.m.
Sept. 20, 2003	#16 Arizona St.	W, 21-2	5:05 p.m.
Sept. 30, 2006	#1 Ohio State	L, 17-38	7:13 p.m.
Sept. 8, 2007	Syracuse	W, 35-0	7:07 p.m.
Oct. 10, 2009	Michigan	W, 30-28	7:12 p.m.
Oct. 2, 2010	#20 Penn State	W, 24-3	7:12 p.m.
Oct. 15, 2011	Northwestern	W, 41-31	6 p.m.
Oct. 20, 2012	Penn State	L, 14-38	7 p.m.
Sept. 19, 2015	Pittsburgh	W, 27-24	7:12 p.m.
Nov. 14, 2015	Minnesota	W, 40-35	7:12 p.m.
Sept. 10, 2016	Iowa State	W, 42-3	6:30 p.m.
Nov. 12, 2016	#2 Michigan	W, 14-13	7:12 p.m.
Sept. 23, 2017	#4 Penn State	L, 19-21	6:42 p.m.
Oct. 28, 2017	Minnesota	W, 17-10	5:35 p.m.
Sept. 15, 2018	Northern Iowa	W, 38-14	6:40 p.m.
Sept. 22, 2018	#18 Wisconsin	L, 17-28	7:35 p.m.
Aug. 31, 2019	Miami, Ohio	W, 38-14	6:45 p.m.
Oct. 12, 2019	#10 Penn State		6:44 p.m.

#### IN THE RANKINGS

Iowa is ranked No. 17 in the AP poll and No. 18 in the coaches poll. Iowa has four opponents ranked in the top 25 (#8/8 Wisconsin, #9/10 Penn State, #16/16 Michigan, and #25/--- Minnesota). Those four opponents have a combined 19-1 record.

lowa is 0-1 against ranked teams this season, falling 10-3 at Michigan on Oct. 5. The Hawkeyes last win over a ranked opponent was against No. 18 Mississippi State, 27-22, on Jan. 1 at the 2019 Outback Bowl.

These are lowa's most recent wins versus nationally-ranked opponents:

Home:	55-24 over #3 Ohio State, 11/4/17
	40-10 over #15 Nebraska, 11/25/16
	14-13 over #2 Michigan, 11/12/16
Road:	40-10 over #20 Northwestern, 10/17/15
	10-6 over #18 Wisconsin, 10/3/15
	38-28 over #24 Michigan, 10/16/10
Neutral:	27-22 over #18 Mississippi State, Outback Bowl, 1/1/19
	27-24 over #12 Missouri, Insight Bowl, 12/28/10
	24-14 over #9 Georgia Tech, Orange Bowl, 1/5/10

#### STANLEY CLIMBS SCHOOL AND CONFERENCE CHARTS

QB Nate Stanley has eight touchdown passes this season and 60 in his career, third all-time in program history. He trails Chuck Long (74) and Drew Tate (61) on the all-time list.

Stanley has started the last 31 games at quarterback (21-10), and the Hawkeyes have averaged 29.5 points per game in those starts. That average ranks fifth in school history, and 10th nationally among active quarterbacks.

Stanley is 13-4 at Kinnick Stadium, 10-10 in all Big Ten games, and 6-4 in conference games at Kinnick.

Stanley has 17 career multi-touchdown games, including three this season. He



#### ACTIVE FBS QBs' TEAM PPG (minimum 15 career starts)

	Name	Starts	PPG
1.	Tua Tagovailoa, Alabama	20	47.2
2.	Jordan Love, Utah State	24	40.4
3.	McKenzie Milton, UCF	33	40.6
4.	Jake Fromm, Georgia	33	37.7
5.	Justin Herbert, Oregon	33	37.6
6.	Nathan Rourke, Ohio	29	37.1
7.	Jon Wassink, Western Michigan	n 23	35.4
8.	Mason Fine, North Texas	41	32.4
9.	Ben Hicks, Arkansas	36	30.6
10.	Nate Stanley, Iowa	31	29.3

#### IOWA STARTING QBs POINTS PER GAME

	Name	Starts	PPG
1.	Mark Vlasic (1986)	8	37.3
2.	Brad Banks (2001-02)	14	36.6
3.	Matt Sherman (1994-97)	33	32.2
4.	Chuck Long (1981-85)	44	30.7
5.	Nate Stanley (2017-present)	31	29.3
6.	Nathan Chandler (2003)	13	28.7
7.	Gordy Bohannon (1979, 1981)	10	28.3
8.	Ricky Stanzi (2007-10)	35	27.7
9.	Matt Rodgers (1989-91)	35	27.6
10	lake Rudock (2013-14)	24	27 5

#### BIG TEN CAREER KICKOFF RETURN AVERAGE (Minimum 40)

	Name (KOR-Yards)	Avg.	Years
1.	Stan Brown, PUR (49-1,412)	28.8	1968-70
2.	Desmond Howard, MICH (45-1,211)	26.9	1989-91
3.	Jordan Hall, OSU (49-1,308)	26.7	2010-13
4.	Anthony Carter, MICH (63-1,606)	26.3	1979-82
5.	Curtis Duncan, NU (50-1,308)	26.2	1983-86
6.	Ameer Abdullah, NEB (61-1,592)	26.1	2011-14
7.	Kahlil Hill, IOWA (58-1,509)	26.0	1998-01
	Raheem Mostert, PUR (88-2,289)	26.0	2011-14
	Desmond King, IOWA (56-1,458)	26.0	2013-17
<u>10.</u>	William Likely, MD (87-2,233)	25.7	2013-16
	Ihmir Smith-Marestte, IOWA (33-952)	28.8	2018-Pr.

# IOWA IN OVERTIME

lowa holds a 7-5 record in overtime games. Iowa won its first overtime contest, defeating Penn State 26-23 on Nov. 4, 2000, in State College, Pa. The Hawkeyes are 3-4 in single overtime, 3-0 in double overtime and 1-1 in triple overtime. Iowa is 2-2 in overtime in Kinnick Stadium and 5-3 in overtime road games. Following are Iowa's overtime games:

Date Result OT's Opponer	nt
11/4/00 W, 26-23 Double at Penn S	State
9/28/02 W, 42-35 Single at Penn S	State
10/22/05 L, 23-20 Single vs. Michi	igan
9/09/06 W, 20-13 Triple at Syracu	lse
10/27/07 W, 34-27 Double vs. Michi	igan St.
11/14/09 L, 27-24 Single at Ohio S	State
9/10/11 L, 44-41 Triple at Iowa S	State
10/13/12 W, 19-16 Double at Michig	gan St.
10/26/13 W, 17-10 Single vs. North	western
11/28/14 L, 37-34 Single vs. Nebra	aska
9/9/17 W, 44-41 Single at Iowa S	State
10/21/17 L, 17-10 Single at North	western

completed three touchdown passes in the season opener against Miami, Ohio, three more in Week 2 against Rutgers, and two against Middle Tennessee in Week 4. He has 10 career games with at least three passing touchdowns. Only Long has more in program history (11).

Stanley threw 26 touchdown passes in 2018, second most in the Big Ten, one shy of tying Chuck Long (1985) for the most in single season school history, and tied for second most all-time in single season history. Stanley also threw 26 touchdown passes in 2017. Stanley's 52 touchdown passes from 2017-18 are the most ever in school history over a two-year span. Long tossed 49 touchdown passes from 1984 (22) to 1985 (27).

Stanley threw for a career-high 2,852 yards in 2018, the seventh-highest single-season total in school history. He ranks sixth in career passing yards (6,576) and sixth in career total offense (6,439).

Stanley is named to six preseason watch lists and listed on the preseason Big Ten third team by Phil Steele.

#### Nate Stanley Awards Watch

- Walter Camp Player of the Year Preseason Watch List
- Manning Award Preseason Watch List
- Johnny Unitas Golden Arm Award Preseason Watch List
- Maxwell Award Preseason Watch List
- O'Brien Award Preseason Watch List
- CFPA Player of the Year Award Preseason Watch List
- Preseason third-team All-Big Ten by Phil Steele
- Preseason fourth-team All-Big Ten by Athlon Sports

#### GRAND THEFT SECONDARY

DB Michael Ojemudia is tied for second in the Big Ten lead with two interceptions. He intercepted a pass in each of the first two weeks. LB Djimon Colbert recorded the first interception of his career in Week 2. SS Geno Stone had one interception in Week 5.

The Hawkeyes have four interceptions this season. Iowa led the Big Ten and tied for second in the country in 2018 with 20 interceptions. Over the last three seasons, no school has more interceptions than Iowa. The Hawkeyes have 45 interceptions since 2017, one more than Boston College has over the same period.

Entering this season, Iowa has at least one interception return for a touchdown in each of the last 11 seasons, and 16 of the last 18 seasons.

#### **DUNCAN GETTING HIS KICKS**

K Keith Duncan has made 11-of-12 field goal attempts and 14-of-14 PAT attempts. The 11 field goals made tie for second in the country. He leads the team and ranks sixth in the Big Ten in scoring with 47 points. Duncan has connected on all six kicks of at least 40 yards. He kicked a career-long 49 yard field goal against Middle Tennessee in Week 4.

Duncan is seeing his first action since 2016, when he made 9-11 field goal attempts and 38-39 PAT attempts (one was blocked). That year he kicked a 33-yard field goal as time expired to lift Iowa over #2 Michigan, 14-13.

Duncan was named Big Ten Special Teams Player of the Week and Lou Groza Award Star of the Week on Sept. 16 following his performance at Iowa State. Duncan connected on a career-best four field goals at Iowa State. His final kick from 39 yards provided the margin of victory with 4:51 remaining in the fourth quarter. He also connected from 25 yards on Iowa's first drive of the game and from 40 yards on the final play of the first half. He nailed a 42-yarder late in the third quarter.

The Big Ten weekly honor was the second of his career. He was previously recognized in 2016, earning the weekly honor following lowa's 14-13 win over Michigan. Duncan contributed two field goals in that win, including the game-winner from 33 yards on the final play of the game.

Page 7

#### HAWKEYE FOOTBALL BY THE NUMBERS

- 156 Ferentz's career win total as Iowa's head coach, becoming Iowa's all-time winningest football coach
- 100 Ferentz became the 12th coach to win 100 games at a Big Ten school (at MSU, 19-16 2OT, 10/13/12)
- 66 NFL Draft picks under Kirk Ferentz
- 62 Calvin Jones' retired number, one of two in school history
- 44 Hawkeyes who have played in the Super Bowl
- **32** Bowl games (16-15-1)
- 29 All-America honors under Ferentz
- 27 Players have combined to earn
- Academic All-America honors 25 Consensus All-Americans
- (10 under Kirk Ferentz)24 Heisman Trophy winner (1939)
- Nile Kinnick's retired number
- 24 Times finished a season ranked
- 15 CFB Hall of Famers
- 16 Bowl Wins
- 16 First or second round NFL draft picks under Kirk Ferentz
- **12** School record 12 wins in 2015
- **11** Big Ten Championships
- 9 Former players recognized on Kinnick Stadium Wall of Honor
- 9 Players under Ferentz who have won national awards
- 8 Bowl wins under Kirk Ferentz
- 5 National Championships (1921, 1922, 1956, 1958, 1960)
- 5 Five times finished the year ranked in top 10 over the past 13 seasons
- 4 Kirk Ferentz has been named B1G Coach of the Year
- 3 Three times won 11 games or more under Kirk Ferentz (2002, 2009, 2015)

#### **ON THE AVERAGE**

<b>DOWN</b> First Down Second Down Third Down Fourth Down	<b>PLAYS</b> 160 118 79 11	<b>YARDS</b> 1,014 659 420 28	AVG. 6.3 5.6 5.3 2.5
IOWA BY QUARTERS			
QUARTER	IOWA	OPF	ONENTS
First	30		17
Second	33		7
Third	34		10
Fourth	40		10
OT	0		0
POINTS OFF TURNOVERS			
	T/O Gaine	d Pt	s Scored

.,	
7	16
5	10
	7 5

#### POCKET PRESSURE

DE A.J. Epenesa leads a defense that ranks third in the country in scoring defense (8.8 ppg) and fifth in the country in total defense (254.2). Those marks rank third and fourth in the Big Ten respectively. The Hawkeyes have allowed just 61 first downs, third fewest in the country and second in the Big Ten.

lowa has allowed five touchdowns in five games. Among Big Ten schools, only Penn State (4) and Wisconsin (4) have allowed fewer.

The Hawkeyes allowed their first rushing touchdown of the season last week at Michigan. It was the only touchdown of the game. Iowa and Penn State are two of six schools in the country to allow one rushing touchdown or fewer. Georgia is the only team to allow zero rushing touchdowns this season.

Iowa's defense allowed just five first downs against Rutgers in Week 2. That ties for the fewest allowed in the Kirk Ferentz era (Syracuse, 2007). Rutgers' 125 yards of total offense ranks as the fifth lowest total in the Ferentz era.

Epenesa leads lowa with two sacks and five quarterback hurries. He led the Big Ten and ranked ninth in the country with 10.5 sacks in 2018.

Epenesa is named to four preseason All-America first teams, is listed on six preseason watch lists, and is preseason Big Ten Defensive Player of the Year by CollegeFootballNews. com.

Epenesa recorded at least one sack in nine of 13 games last season and was named first-team All-Big Ten by league media, and second-team All-Big Ten by league coaches. He ranked second in the conference and 16th nationally in forced fumbles (4), and ranked fourth in the Big Ten in tackles for loss. He totaled 37 tackles, four pass breakups, eight QB pressures, and a blocked punt in 2018. He recovered his own forced fumble and returned it 19 yards for a touchdown at Illinois.

The Hawkeyes ranked third in the Big Ten last season with 35 sacks, the second highest single-season total in the Ferentz era (2002, 40).

#### A.J. Epenesa Awards Watch

- Nagurski Trophy Preseason Watch List
- Big Ten Conference Preseason Watch List
- Bednarik Award Preseason Watch List
- Lott IMPACT Trophy Watch List
- Polynesian Player of the Year Preseason Watch List
- Hendricks Award Preseason Watch List
- Preseason Big Ten Defensive Player of the Year by CollegeFootballNews.com
- Preseason first team All-America by Associated Press
- Preseason first-team All-America by Sports Illustrated
- Preseason first-team All-America by CollegeFootballNews.com
- Preseason first-team All-America by Athlon Sports
- Preseason second-team All-America by Phil Steele
- Preseason first-team All-Big Ten by CollegeFootballNews.com
- Preseason first-team All-Big Ten by Phil Steele
- Preseason first-team All-Big Ten by Athlon Sports

#### SARGENT LEADS RUNNING BACK BY COMMITTEE

RB Mekhi Sargent leads the team in carries (61) and rushing yards (311). He has started the last nine games and is named on the Doak Walker Award Preseason Watch List.

RB Toren Young ranks second on the team in carries (41) and rushing yards (291). He has led Iowa in rushing each of the last two weeks, and ranks fifth in the Big Ten with 7.1 yards per carry. He rushed for a career-high 131 yards in Week 4. It was his first career 100-yard rushing game.

RB Tyler Goodson has 40 carries and 14 receptions. His 14 receptions are the most among all Big Ten running backs. His 65 combined touches ranks second on the team to Sargent (72).

Young (131) and Goodson (97) rushed for career-highs Week 4 against Middle Tennessee State. The Hawkeyes rushed for 351 yards in the game, the fourth highest total in the Ferentz era.



#### NATIONAL RANKINGS

AP I	Poll	Amv	way Coaches Poll
Oct.	6	Oct.	•
1.	Alabama	1.	Alabama
2.	Clemson	2.	Clemson
3.	Ohio State	3.	Georgia
3.	Georgia	4.	Ohio State
5.	LSU	5.	Oklahoma
6.	Oklahoma		LSU
7.	Florida	7.	Florida
8.	Wisconsin	8.	Wisconsin
9.	Notre Dame	9.	Penn State
10.	Penn State	10.	Notre Dame
11.	Texas	11.	Texas
12.	Auburn	12.	Auburn
13.	Oregon	13.	Oregon
14.	Boise State	14.	Boise State
15.	Utah	15.	Utah
16.	Michigan	16.	Michigan
17.	lowa	17.	Wake Forest
18.	Arizona State	18.	Iowa
19.	Wake Forest	19.	Virginia
	Virginia	20.	Memphis
21.	SMU	21.	Texas A&M
22.	Baylor	22.	SMU
	Memphis		Baylor
24.	Texas A&M	24.	Arizona State
25.	Cincinnati	25.	Minnesota

#### HAWKEYES IN THE POLLS

Date	AP	СР	S16	CFP
Pre.	20	19	NR	
9/3	20	19	NR	
9/8	19	18	NR	
9/15	18	18	RV	
9/22	14	14	14	
9/29	14	14	14	
10/6	17	18	RV	

AP=Associated Press; CP=Coaches; S16=Super 16; CFP=College Football Poll

#### **2019 BIG TEN STANDINGS**

WEST DIVIS	ION			
<u>Team</u>	<u>Big Ten</u>	Pct.	<b>Overall</b>	Pct
Minnesota	2-0	1.000	5-0	1.000
Wisconsin	2-0	1.000	5-0	1.000
Nebraska	2-1	.667	4-2	.667
IOWA	1-1	.500	4-1	.800
Purdue	0-2	.000	1-4	.200
Illinois	0-2	.000	2-3	.400
Northwesterr	n 0-3	.000	1-4	.200
EAST DIVISI	ON			
<u>Team</u>	<u>Big Ten</u>	Pct.	<b>Overall</b>	Pct.
Ohio State	3-0	1.000	6-0	1.000
Penn State	2-0	1.000	5-0	1.000
Michigan	2-1	.667	4-1	.800
Michigan Stat	e 2-1	.667	4-2	.667
Maryland	1-1	.500	3-2	.600
Indiana	0-2	.000	3-2	.600
Rutgers	0-3	.000	1-4	.200

Juniors Ivory Kelly-Martin, Sargent, and Young shared the workload in 2018. The trio combined for 392 carries, 1,723 rushing yards and 16 rushing touchdowns (nine by Sargent, five by Young, and two by Kelly-Martin). Sargent had 40.6 percent of the carries (159-745), Young had 34.7 percent of the attempts (136-637), and Kelly-Martin has 24.7 percent of the carries (97-341).

#### YOUNG, SARGENT SURPASS 1,000 CAREER RUSHING YARDS

Junior running backs Toren Young and Mekhi Sargent each surpassed 1,000 career rushing yards in Iowa's win over Middle Tennessee on Sept. 28.

Sargent entered the game with 953 rushing yards and moved past 1,000 for his career on a 12-yard run late in the first period. He ended the contest with 91 rushing yards. His career totals include 1,056 yards on 220 attempts. He is the 48th Iowa running back to surpass 1,000 career yards and currently ranks 44th on the all-time list.

Young entered the contest with 950 career yards and surpassed 1,000 on a 15-yard run early in the second quarter, becoming the 49th Iowa running back to surpass the century total. He led the Hawkeyes with a career-high 131 rushing yards against Middle Tennessee. Young now has 1,121 career yards on 222 attempts to rank 37th on the career list.

Sargent moved over 1,000 career yards on career attempt 207, while Young went past 1,000 yards on career attempt 209.

#### **RETURN TO SENDER**

WR Ihmir Smith-Marsette is named on the Paul Hornung Award watch list, an honor bestowed to the most versatile player in college football.

Smith-Marsette leads the team in receptions (19), receiving yards (254), and all-purpose yards (468). He rushed for a touchdown (14 yards) in Week 4, his team-best fourth touchdown of the season. He set a career-high with 113 receiving yards in Week 2.

Smith-Marsette averages 29.4 yards on 33 career kickoff returns. The Big Ten record of average kickoff return yardage (minimum 40 returns) is 28.8, set by Stan Brown of Purdue (1968-70).

In 2018, Smith-Marsette led the Big Ten and ranked No. 2 in the country, averaging 29.5 yards on 24 kickoff returns. He was named Rodgers-Dwight Return Specialist of the Year in the Big Ten Conference. He had 23 receptions for 361 yards and three touchdowns. His 15.7 yards per catch led the Hawkeyes (minimum 20 receptions).

#### D.J. JOHNSON NAMED CO-BIG TEN FRESHMAN OF THE WEEK

DB D.J. Johnson was named Big Ten Co-Freshman of the Week on Sept. 16 following his performance at Iowa State. In his second career start, Johnson recorded a career-high eight tackles, including six solo tackles and two assists, and added two pass break-ups. The Big Ten weekly honor is the first of his career.

	CAREER 300/100-YAR	D PERFORMA	NCES   20	19 HAWKEY	/ES	
QB NATE STAL DATE 9/9/17 9/15/18 10/6/18 10/13/18	NLEY (4) OPPONENT at Iowa State vs. Northern Iowa at Minnesota at Indiana	COMP-ATT 27-41 23-28 23-39 21-32	<b>YDS</b> 333 309 314 320	<b>TD-INT</b> 5-0 2-1 4-1 6-1	<b>LONG</b> 46 48 60 58	
<b>RB MEKHI SA</b> <b>DATE</b> 11/17/18 11/23/18	RGENT (2) OPPONENT at Illinois vs. Nebraska	<b>ATT</b> 17 26	<b>YDS</b> 121 173	<b>TDs</b> 2 1	<b>LONG</b> 29 32	
<b>RB TOREN YO</b> <b>DATE</b> 9/28/2019	<b>UNG (1)</b> <b>OPPONENT</b> vs. Middle Tennessee	<b>ATT</b> 11	<b>YDS</b> 134	TDs 0	LONG 52	
WR IHMIR SN DATE 9/7/19	<b>/ITH-MARSETTE (1)</b> OPPONENT vs. Rutgers	REC 4	<b>YDS</b> 113	TDs 2	<b>LONG</b> 58	



# **2019 IOWA STATISTICS**

INDIVIDUAL	CATEGOR	Y	STATS	<b>BIG TEN</b>	NCAA
Field Goals Per Game	Keith Dun		2.2	1	2
Punt Returns Avg. Completions Per Game	Nico Raga Nathan St		10.7 19.8	1 2	25 44
Field Goal Percentage	Keith Dun		91.7	2	14
Total Interceptions	Michael O		2	2	24
Scoring Passing Vards Bor Game	Keith Dun		9.4	3 4	22
Passing Yards Per Game Completion Percentage	Nathan Sta Nathan Sta		245.0 61.9	4 5	46 64
Passing Efficiency	Nathan St		138.9	6	62
Passing Yards	Nathan St		1,225	6	48
Total Offense Total Points Scored	Nathan Sta Keith Dun		239.8 47	6 6	59 29
Yards per Pass Attempt	Nathan St		7.7	6	58
Punting Avg.	Michael Sl	eep-Dalton	43.0	7	47
Passing TDs	Nathan St		8	8	55
Passing Yards per Completion Rush Yards Per Carry	Mekhi Sar		12.4 5.1	8 8	61 70
Total Tackles Avg.	Kristian W	elch	7.8	8	86
Points Responsible For Per Game			10.8	9	73
Receiving TDs Receiving TDs	Brandon S	mith h-Marsette	3 3	9 9	68 68
Receiving Yards Per Game			62.8	9	98
Total Touchdowns	Ihmir Smit	h-Marsette	4	9	105
Fumbles Recovered	Jack Koen		1	10	34
Fumbles Recovered Fumbles Recovered	Noah Shar Devonte Y		1	10 10	34 34
Points Responsible For	Nathan St		54	10	77
Receiving Yards	Ihmir Smit	h-Marsette	314	10	104
Rushing Yards Per Game			62.2	10	105
Rushing Yards Per Game Receptions Per Game		hg h-Marsette	58.2 3.8	11 12	120 146
Rushing Yards	Mekhi Sar	gent	311	12	110
All Purpose Yards Per Game			93.6	13	111
Points Responsible For Per Game Rushing Yards	Toren You		9.4 291	13 13	105 127
Yards per Reception		h-Marsette	16.5	13	86
All Purpose Yards Per Game	Mekhi Sar	gent	86.8	15	144
Points Responsible For			47	15	112
Total Interceptions Total Interceptions	Djimon Co Geno Ston		1 1	15 15	97 97
Yards per Reception	Tyrone Tra		15.8	16	101
TEAM		STAT	BIG	TEN	NCAA
TEAM Fewest Penalty Yards		<b>STAT</b> 164		<b>TEN</b>	<b>NCAA</b> 4
Fewest Penalty Yards Fewest Penalty Yards Per	Game	164 32.8		1 1	4 4
Fewest Penalty Yards Fewest Penalty Yards Per Red Zone Offense	Game	164 32.8 1.000		1 1 1	4 4 1
Fewest Penalty Yards Fewest Penalty Yards Per		164 32.8		1 1	4 4
Fewest Penalty Yards Fewest Penalty Yards Per Red Zone Offense Turnovers Lost 3rd Down Conversion Pct First Downs Defense Allo	: Defense	164 32.8 1.000 5 25.0 61		1 1 1 2 2	4 4 1 19 6 3
Fewest Penalty Yards Fewest Penalty Yards Per Red Zone Offense Turnovers Lost 3rd Down Conversion Pct First Downs Defense Allo Fumbles Lost	: Defense wed	164 32.8 1.000 5 25.0 61 2		1 1 1 2 2 2	4 4 19 6 3 19
Fewest Penalty Yards Fewest Penalty Yards Per Red Zone Offense Turnovers Lost 3rd Down Conversion Pct First Downs Defense Allo	: Defense wed	164 32.8 1.000 5 25.0 61		1 1 1 2 2 2 2	4 4 1 19 6 3
Fewest Penalty Yards Fewest Penalty Yards Per Red Zone Offense Turnovers Lost 3rd Down Conversion Pct First Downs Defense Allo Fumbles Lost Kickoff Return Defense A Time of Possession Fewest Penalties	: Defense wed vg.	164 32.8 1.000 5 25.0 61 2 16.4 35:41 24		1 1 1 2 2 2 2 2 2 3	4 1 19 6 3 19 18
Fewest Penalty Yards Fewest Penalty Yards Per Red Zone Offense Turnovers Lost 3rd Down Conversion Pct First Downs Defense Allo Fumbles Lost Kickoff Return Defense A Time of Possession Fewest Penalties Fewest Penalties Per Gan	: Defense wed vg.	$ \begin{array}{r} 164\\ 32.8\\ 1.000\\ 5\\ 25.0\\ 61\\ 2\\ 16.4\\ 35:41\\ 24\\ 4.8\\ \end{array} $		1 1 1 2 2 2 2 2 3 3	4 4 19 6 3 19 18 2 14 12
Fewest Penalty Yards Fewest Penalty Yards Per Red Zone Offense Turnovers Lost 3rd Down Conversion Pct First Downs Defense Allo Fumbles Lost Kickoff Return Defense Ar Time of Possession Fewest Penalties Fewest Penalties Fewest Penalties Per Gan Punt Returns Avg.	: Defense wed vg.	164 32.8 1.000 5 25.0 61 2 16.4 35:41 24 4.8 10.7		1 1 1 2 2 2 2 2 3 3 3 3	4 4 19 6 3 19 18 2 14 12 41
Fewest Penalty Yards Fewest Penalty Yards Per Red Zone Offense Turnovers Lost 3rd Down Conversion Pct First Downs Defense Allo Fumbles Lost Kickoff Return Defense A Time of Possession Fewest Penalties Fewest Penalties Per Gan	: Defense wed vg. ne	$ \begin{array}{r} 164\\ 32.8\\ 1.000\\ 5\\ 25.0\\ 61\\ 2\\ 16.4\\ 35:41\\ 24\\ 4.8\\ 10.7\\ 8.8\\ \end{array} $		1 1 1 2 2 2 2 2 3 3	4 4 19 6 3 19 18 2 14 12
Fewest Penalty Yards Fewest Penalty Yards Per Red Zone Offense Turnovers Lost 3rd Down Conversion Pct First Downs Defense Allo Fumbles Lost Kickoff Return Defense A Time of Possession Fewest Penalties Fewest Penalties Per Gan Punt Returns Avg. Scoring Defense 3rd Down Conversion Pct 4th Down Conversion Pct	: Defense wed vg. ne	$ \begin{array}{r}     164 \\     32.8 \\     1.000 \\     5 \\     25.0 \\     61 \\     2 \\     16.4 \\     35:41 \\     24 \\     4.8 \\     10.7 \\     8.8 \\     46.8 \\     50.0 \\   \end{array} $		1 1 1 2 2 2 2 2 2 2 3 3 3 3 3 3 4 4 4	4 4 1 19 6 3 19 18 2 14 12 41 3 20 61
Fewest Penalty Yards Fewest Penalty Yards Per Red Zone Offense Turnovers Lost 3rd Down Conversion Pct First Downs Defense Allo Fumbles Lost Kickoff Return Defense Ar Time of Possession Fewest Penalties Fewest Penalties Fewest Penalties Per Gan Punt Returns Avg. Scoring Defense 3rd Down Conversion Pct 4th Down Conversion Pct Passing Yards Allowed	: Defense wed vg. ne	$ \begin{array}{r} 164\\32.8\\1.000\\5\\25.0\\61\\2\\16.4\\35:41\\24\\4.8\\10.7\\8.8\\46.8\\50.0\\168.6\end{array} $		1 1 1 2 2 2 2 2 2 3 3 3 3 3 3 4 4 4 4	4 4 1 19 6 3 19 18 2 14 12 41 3 20 61 12
Fewest Penalty Yards Fewest Penalty Yards Per Red Zone Offense Turnovers Lost 3rd Down Conversion Pct First Downs Defense Allo Fumbles Lost Kickoff Return Defense Ar Time of Possession Fewest Penalties Fewest Penalties Fewest Penalties Per Gan Punt Returns Avg. Scoring Defense 3rd Down Conversion Pct 4th Down Conversion Pct Passing Yards Allowed Rushing Defense	: Defense wed vg. ne	$\begin{array}{c} 164\\ 32.8\\ 1.000\\ 5\\ 25.0\\ 61\\ 2\\ 16.4\\ 35:41\\ 24\\ 4.8\\ 10.7\\ 8.8\\ 46.8\\ 50.0\\ 168.6\\ 85.6\\ \end{array}$		1 1 1 2 2 2 2 2 2 3 3 3 3 3 3 4 4 4 4 4 4	4 4 1 19 6 3 19 18 2 14 12 41 3 20 61 12 11
Fewest Penalty Yards Fewest Penalty Yards Per Red Zone Offense Turnovers Lost 3rd Down Conversion Pct First Downs Defense Allo Fumbles Lost Kickoff Return Defense Ar Time of Possession Fewest Penalties Fewest Penalties Per Gan Punt Returns Avg. Scoring Defense 3rd Down Conversion Pct 4th Down Conversion Pct 4th Down Conversion Pct Passing Yards Allowed Rushing Defense Total Defense Kickoff Returns Avg.	: Defense wed vg. ne	$\begin{array}{c} 164\\ 32.8\\ 1.000\\ 5\\ 25.0\\ 61\\ 2\\ 16.4\\ 35:41\\ 24\\ 4.8\\ 10.7\\ 8.8\\ 46.8\\ 50.0\\ 168.6\\ 85.6\\ 254.2\\ 22.2\\ \end{array}$		1 1 1 2 2 2 2 2 2 2 2 2 2 2 2 3 3 3 3 3	4 4 1 19 6 3 19 18 2 14 12 41 3 20 61 12 11 5 51
Fewest Penalty Yards Fewest Penalty Yards Per Red Zone Offense Turnovers Lost 3rd Down Conversion Pct First Downs Defense Allo Fumbles Lost Kickoff Return Defense Ar Time of Possession Fewest Penalties Fewest Penalties Per Gan Punt Returns Avg. Scoring Defense 3rd Down Conversion Pct 4th Down Conversion Pct 4th Down Conversion Pct Passing Yards Allowed Rushing Defense Total Defense Kickoff Returns Avg. Passes Had Intercepted	: Defense wed vg. ne	$\begin{array}{c} 164\\ 32.8\\ 1.000\\ 5\\ 25.0\\ 61\\ 2\\ 16.4\\ 35:41\\ 24\\ 4.8\\ 10.7\\ 8.8\\ 46.8\\ 50.0\\ 168.6\\ 85.6\\ 254.2\\ 22.2\\ 3\\ \end{array}$		1 1 1 2 2 2 2 2 2 2 2 2 2 2 2 3 3 3 3 3	4 4 1 19 6 3 19 18 2 14 12 41 3 20 61 12 11 5 51 38
Fewest Penalty Yards Fewest Penalty Yards Per Red Zone Offense Turnovers Lost 3rd Down Conversion Pct First Downs Defense Allo Fumbles Lost Kickoff Return Defense Ar Time of Possession Fewest Penalties Fewest Penalties Fewest Penalties Per Gan Punt Returns Avg. Scoring Defense 3rd Down Conversion Pct 4th Down Conversion Pct Passing Yards Allowed Rushing Defense Total Defense Kickoff Returns Avg. Passes Had Intercepted Passing Offense	: Defense wed vg. ne	$\begin{array}{c} 164\\ 32.8\\ 1.000\\ 5\\ 25.0\\ 61\\ 2\\ 16.4\\ 35:41\\ 24\\ 4.8\\ 10.7\\ 8.8\\ 46.8\\ 50.0\\ 168.6\\ 85.6\\ 254.2\\ 22.2\\ 3\\ 250.0\\ \end{array}$		1 1 1 2 2 2 2 2 2 2 2 2 2 2 2 3 3 3 3 3	4 4 19 6 3 19 18 2 14 12 41 3 20 61 12 11 55 51 38 57
Fewest Penalty Yards Fewest Penalty Yards Per Red Zone Offense Turnovers Lost 3rd Down Conversion Pct First Downs Defense Allo Fumbles Lost Kickoff Return Defense Ar Time of Possession Fewest Penalties Fewest Penalties Per Gan Punt Returns Avg. Scoring Defense 3rd Down Conversion Pct 4th Down Conversion Pct 4th Down Conversion Pct Passing Yards Allowed Rushing Defense Total Defense Kickoff Returns Avg. Passes Had Intercepted	: Defense wed vg. ne : : Defense	$\begin{array}{c} 164\\ 32.8\\ 1.000\\ 5\\ 25.0\\ 61\\ 2\\ 16.4\\ 35:41\\ 24\\ 4.8\\ 10.7\\ 8.8\\ 46.8\\ 50.0\\ 168.6\\ 85.6\\ 254.2\\ 22.2\\ 3\\ \end{array}$		1 1 1 2 2 2 2 2 2 2 2 2 2 2 2 3 3 3 3 3	4 4 1 19 6 3 19 18 2 14 12 41 3 20 61 12 11 51 38
Fewest Penalty Yards Fewest Penalty Yards Per Red Zone Offense Turnovers Lost 3rd Down Conversion Pct First Downs Defense Allo Fumbles Lost Kickoff Return Defense Ar Time of Possession Fewest Penalties Fewest Penalties Per Gan Punt Returns Avg. Scoring Defense 3rd Down Conversion Pct 4th Down Conversion Pct Passing Yards Allowed Rushing Defense Total Defense Kickoff Returns Avg. Passes Had Intercepted Passing Offense Tackles for Loss Allowed Team Passing Efficiency D Total Offense	: Defense wed vg. ne : Defense Defense	$\begin{array}{c} 164\\ 32.8\\ 1.000\\ 5\\ 25.0\\ 61\\ 2\\ 16.4\\ 35:41\\ 24\\ 4.8\\ 10.7\\ 8.8\\ 46.8\\ 50.0\\ 168.6\\ 85.6\\ 254.2\\ 22.2\\ 3\\ 250.0\\ 5.6\\ 112.0\\ 424.2 \end{array}$		1 1 1 2 2 2 2 2 2 2 2 2 3 3 3 3 3 4 4 4 4 4 4	4 4 19 6 3 19 18 2 14 12 41 32 0 61 12 11 51 38 57 56 23 62
Fewest Penalty Yards Fewest Penalty Yards Per Red Zone Offense Turnovers Lost 3rd Down Conversion Pct First Downs Defense Allo Fumbles Lost Kickoff Return Defense Ar Time of Possession Fewest Penalties Fewest Penalties Per Gan Punt Returns Avg. Scoring Defense 3rd Down Conversion Pct 4th Down Conversion Pct 4th Down Conversion Pct Passing Yards Allowed Rushing Defense Total Defense Kickoff Returns Avg. Passes Had Intercepted Passing Offense Tackles for Loss Allowed Team Passing Efficiency D Total Offense 4th Down Conversion Pct	: Defense wed vg. ne : Defense Defense	$\begin{array}{c} 164\\ 32.8\\ 1.000\\ 5\\ 25.0\\ 61\\ 2\\ 16.4\\ 35:41\\ 24\\ 4.8\\ 10.7\\ 8.8\\ 46.8\\ 50.0\\ 168.6\\ 85.6\\ 254.2\\ 22.2\\ 3\\ 250.0\\ 5.6\\ 112.0\\ 424.2\\ 63.6\\ \end{array}$		1 1 1 2 2 2 2 2 2 2 3 3 3 3 3 4 4 4 4 4 4 4 4	4 4 19 6 3 19 18 2 14 12 41 320 61 12 11 51 38 57 56 23 62 37
Fewest Penalty Yards Fewest Penalty Yards Per Red Zone Offense Turnovers Lost 3rd Down Conversion Pct First Downs Defense Allo Fumbles Lost Kickoff Return Defense Ar Time of Possession Fewest Penalties Per Gan Punt Returns Avg. Scoring Defense 3rd Down Conversion Pct 4th Down Conversion Pct Passing Yards Allowed Rushing Defense Total Defense Kickoff Returns Avg. Passes Had Intercepted Passing Offense Tackles for Loss Allowed Team Passing Efficiency D Total Offense 4th Down Conversion Pct Completion Percentage	: Defense wed vg. ne : Defense Defense	$\begin{array}{c} 164\\ 32.8\\ 1.000\\ 5\\ 25.0\\ 61\\ 2\\ 16.4\\ 35:41\\ 24\\ 4.8\\ 10.7\\ 8.8\\ 46.8\\ 50.0\\ 168.6\\ 85.6\\ 254.2\\ 22.2\\ 3\\ 250.0\\ 5.6\\ 112.0\\ 424.2\\ 63.6\\ 61.8\\ \end{array}$		1 1 1 1 2 2 2 2 2 2 2 2 2 2 2 2 2 2 2 2	4 4 19 6 3 19 18 2 14 12 41 320 61 12 11 5 51 38 57 56 23 62 37 63
Fewest Penalty Yards Fewest Penalty Yards Per Red Zone Offense Turnovers Lost 3rd Down Conversion Pct First Downs Defense Allo Fumbles Lost Kickoff Return Defense Ar Time of Possession Fewest Penalties Fewest Penalties Per Gan Punt Returns Avg. Scoring Defense 3rd Down Conversion Pct 4th Down Conversion Pct 4th Down Conversion Pct Passing Yards Allowed Rushing Defense Total Defense Kickoff Returns Avg. Passes Had Intercepted Passing Offense Tackles for Loss Allowed Team Passing Efficiency D Total Offense 4th Down Conversion Pct	: Defense wed vg. ne : Defense Defense	$\begin{array}{c} 164\\ 32.8\\ 1.000\\ 5\\ 25.0\\ 61\\ 2\\ 16.4\\ 35:41\\ 24\\ 4.8\\ 10.7\\ 8.8\\ 46.8\\ 50.0\\ 168.6\\ 85.6\\ 254.2\\ 22.2\\ 3\\ 250.0\\ 5.6\\ 112.0\\ 424.2\\ 63.6\\ \end{array}$		1 1 1 1 2 2 2 2 2 2 2 2 2 2 2 2 2 2 2 2	4 4 19 6 3 19 18 2 14 12 41 320 61 12 11 51 38 57 56 23 62 37
Fewest Penalty Yards Fewest Penalty Yards Per Red Zone Offense Turnovers Lost 3rd Down Conversion Pct First Downs Defense Allo Fumbles Lost Kickoff Return Defense Ar Time of Possession Fewest Penalties Fewest Penalties Per Gan Punt Returns Avg. Scoring Defense 3rd Down Conversion Pct 4th Down Conversion Pct 4th Down Conversion Pct Passing Yards Allowed Rushing Defense Total Defense Kickoff Returns Avg. Passes Had Intercepted Passing Offense Tackles for Loss Allowed Team Passing Efficiency D Total Offense 4th Down Conversion Pct Completion Percentage First Downs Gained Rushing Offense Turnover Margin Avg.	: Defense wed vg. ne : Defense Defense	$\begin{array}{c} 164\\ 32.8\\ 1.000\\ 5\\ 25.0\\ 61\\ 2\\ 16.4\\ 35:41\\ 24\\ 4.8\\ 10.7\\ 8.8\\ 46.8\\ 50.0\\ 168.6\\ 85.6\\ 254.2\\ 22.2\\ 3\\ 250.0\\ 5.6\\ 112.0\\ 424.2\\ 63.6\\ 61.8\\ 115\\ 174.2\\ 0.4\\ \end{array}$		1 1 1 2 2 2 2 2 2 2 2 2 2 2 2 2 2 2 2 2	4 4 19 6 3 19 18 2 14 12 41 3 20 61 12 11 5 51 38 57 63 23 62 37 63 58 43
Fewest Penalty Yards Fewest Penalty Yards Per Red Zone Offense Turnovers Lost 3rd Down Conversion Pct First Downs Defense Allo Fumbles Lost Kickoff Return Defense Ar Time of Possession Fewest Penalties Fewest Penalties Per Gan Punt Returns Avg. Scoring Defense 3rd Down Conversion Pct 4th Down Conversion Pct 4th Down Conversion Pct Passing Yards Allowed Rushing Defense Total Defense Kickoff Returns Avg. Passes Had Intercepted Passing Offense Tackles for Loss Allowed Team Passing Efficiency D Total Offense 4th Down Conversion Pct Completion Percentage First Downs Gained Rushing Offense Turnover Margin Avg. Team Passing Efficiency	: Defense wed vg. ne : Defense Defense	$\begin{array}{c} 164\\ 32.8\\ 1.000\\ 5\\ 25.0\\ 61\\ 2\\ 16.4\\ 35:41\\ 24\\ 4.8\\ 10.7\\ 8.8\\ 46.8\\ 50.0\\ 168.6\\ 85.6\\ 254.2\\ 22.2\\ 3\\ 250.0\\ 5.6\\ 112.0\\ 424.2\\ 63.6\\ 61.8\\ 115\\ 174.2\\ 0.4\\ 135.5\\ \end{array}$		1 1 1 1 1 2 2 2 2 2 2 2 2 2 2 2 2 2 2 2	4 4 19 6 3 19 18 2 14 12 41 3 20 61 12 11 5 51 38 57 63 854 43 70
Fewest Penalty Yards Fewest Penalty Yards Per Red Zone Offense Turnovers Lost 3rd Down Conversion Pct First Downs Defense Allo Fumbles Lost Kickoff Return Defense Ar Time of Possession Fewest Penalties Per Gan Punt Returns Avg. Scoring Defense 3rd Down Conversion Pct 4th Down Conversion Pct Passing Yards Allowed Rushing Defense Total Defense Kickoff Returns Avg. Passes Had Intercepted Passing Offense Tackles for Loss Allowed Team Passing Efficiency D Total Offense 4th Down Conversion Pct Completion Percentage First Downs Gained Rushing Offense Turnover Margin Avg.	: Defense wed vg. ne : Defense Defense	$\begin{array}{c} 164\\ 32.8\\ 1.000\\ 5\\ 25.0\\ 61\\ 2\\ 16.4\\ 35:41\\ 24\\ 4.8\\ 10.7\\ 8.8\\ 46.8\\ 50.0\\ 168.6\\ 85.6\\ 254.2\\ 22.2\\ 3\\ 250.0\\ 5.6\\ 112.0\\ 424.2\\ 63.6\\ 61.8\\ 115\\ 174.2\\ 0.4\\ 135.5\\ 38.7\\ \end{array}$		1 1 1 1 1 2 2 2 2 2 2 2 2 2 2 2 2 2 2 2	4 4 19 6 3 19 18 2 14 12 41 3 20 61 12 11 5 51 38 57 56 23 62 37 63 58 44 3 70 58
Fewest Penalty Yards Fewest Penalty Yards Per Red Zone Offense Turnovers Lost 3rd Down Conversion Pct First Downs Defense Allo Fumbles Lost Kickoff Return Defense Ar Time of Possession Fewest Penalties Fewest Penalties Per Gan Punt Returns Avg. Scoring Defense 3rd Down Conversion Pct 4th Down Conversion Pct 4th Down Conversion Pct Passing Yards Allowed Rushing Defense Total Defense Kickoff Returns Avg. Passes Had Intercepted Passing Offense Tackles for Loss Allowed Team Passing Efficiency D Total Offense 4th Down Conversion Pct Completion Percentage First Downs Gained Rushing Offense Turnover Margin Avg. Team Passing Efficiency	: Defense wed vg. ne : Defense Defense	$\begin{array}{c} 164\\ 32.8\\ 1.000\\ 5\\ 25.0\\ 61\\ 2\\ 16.4\\ 35:41\\ 24\\ 4.8\\ 10.7\\ 8.8\\ 46.8\\ 50.0\\ 168.6\\ 85.6\\ 254.2\\ 22.2\\ 3\\ 250.0\\ 5.6\\ 112.0\\ 424.2\\ 63.6\\ 61.8\\ 115\\ 174.2\\ 0.4\\ 135.5\\ \end{array}$		1 1 1 2 2 2 2 2 2 2 2 2 2 2 2 2 2 2 2 2	4 4 19 6 3 19 18 2 14 12 41 320 61 12 11 5 51 38 57 56 23 62 37 63 58 43 70
Fewest Penalty Yards Fewest Penalty Yards Per Red Zone Offense Turnovers Lost 3rd Down Conversion Pct First Downs Defense Allo Fumbles Lost Kickoff Return Defense Ar Time of Possession Fewest Penalties Fewest Penalties Per Gan Punt Returns Avg. Scoring Defense 3rd Down Conversion Pct 4th Down Conversion Pct Passing Yards Allowed Rushing Defense Total Defense Total Defense Kickoff Returns Avg. Passes Had Intercepted Passing Offense Tackles for Loss Allowed Team Passing Efficiency D Total Offense Ath Down Conversion Pct Completion Percentage First Downs Gained Rushing Offense Turnover Margin Avg. Team Passing Efficiency Net Punting Avg. Passes Intercepted Red Zone Defense Fumbles Recovered	: Defense wed vg. ne : Defense	$\begin{array}{c} 164\\ 32.8\\ 1.000\\ 5\\ 25.0\\ 61\\ 2\\ 16.4\\ 35:41\\ 24\\ 4.8\\ 10.7\\ 8.8\\ 46.8\\ 50.0\\ 168.6\\ 85.6\\ 254.2\\ 22.2\\ 3\\ 250.0\\ 5.6\\ 112.0\\ 424.2\\ 63.6\\ 61.8\\ 115\\ 174.2\\ 0.4\\ 135.5\\ 38.7\\ 4\\ 83.3\\ 3\\ \end{array}$		1 1 1 1 2 2 2 2 2 2 3 3 3 4 4 4 4 4 5 5 5 5 5 5 5 5 5 5 5 5	4 4 19 6 3 19 18 2 14 12 41 3 20 61 12 11 5 51 38 57 56 23 62 37 63 58 54 43 70 58 66 71 58
Fewest Penalty Yards Fewest Penalty Yards Per Red Zone Offense Turnovers Lost 3rd Down Conversion Pct First Downs Defense Allo Fumbles Lost Kickoff Return Defense Ar Time of Possession Fewest Penalties Per Gan Punt Returns Avg. Scoring Defense 3rd Down Conversion Pct 4th Down Conversion Pct Passing Yards Allowed Rushing Defense Total Defense Kickoff Returns Avg. Passes Had Intercepted Passing Offense Tackles for Loss Allowed Team Passing Efficiency D Total Offense 4th Down Conversion Pct Completion Percentage First Downs Gained Rushing Offense Turnover Margin Avg. Team Passing Efficiency Net Punting Avg. Passes Intercepted Red Zone Defense Fumbles Recovered Passing Yards per Completed Passing	: Defense wed vg. ne : Defense	$\begin{array}{c} 164\\ 32.8\\ 1.000\\ 5\\ 25.0\\ 61\\ 2\\ 16.4\\ 35:41\\ 24\\ 4.8\\ 10.7\\ 8.8\\ 46.8\\ 50.0\\ 168.6\\ 85.6\\ 254.2\\ 22.2\\ 3\\ 250.0\\ 5.6\\ 112.0\\ 424.2\\ 63.6\\ 61.8\\ 115\\ 174.2\\ 0.4\\ 135.5\\ 38.7\\ 4\\ 83.3\\ 3\\ 11.9\end{array}$		1 1 1 1 1 1 2 2 2 2 2 2 2 2 2 2 2 2 2 2	4 4 19 6 3 19 18 2 14 12 41 20 61 12 11 5 1 8 57 63 58 54 37 63 58 54 370 58 66 71 58 878
Fewest Penalty Yards Fewest Penalty Yards Per Red Zone Offense Turnovers Lost 3rd Down Conversion Pct First Downs Defense Allo Fumbles Lost Kickoff Return Defense Ar Time of Possession Fewest Penalties Fewest Penalties Per Gan Punt Returns Avg. Scoring Defense 3rd Down Conversion Pct 4th Down Conversion Pct Passing Yards Allowed Rushing Defense Total Defense Kickoff Returns Avg. Passes Had Intercepted Passing Offense Tackles for Loss Allowed Team Passing Efficiency D Total Offense 4th Down Conversion Pct Completion Percentage First Downs Gained Rushing Offense Turnover Margin Avg. Team Passing Efficiency Net Punting Avg. Passes Intercepted Red Zone Defense Fumbles Recovered Passing Yards per Completion Passing Yards Pase Passing Yards per Completion Passing Yards Pase Passing Yards Pase Pase Pase Pase Pase Pase Pase Pas	: Defense wed vg. ne : Defense	$\begin{array}{c} 164\\ 32.8\\ 1.000\\ 5\\ 25.0\\ 61\\ 2\\ 16.4\\ 35:41\\ 24\\ 4.8\\ 10.7\\ 8.8\\ 46.8\\ 50.0\\ 168.6\\ 85.6\\ 254.2\\ 22.2\\ 3\\ 250.0\\ 5.6\\ 112.0\\ 424.2\\ 63.6\\ 61.8\\ 115\\ 174.2\\ 0.4\\ 135.5\\ 38.7\\ 4\\ 83.3\\ 3\\ \end{array}$		1 1 1 1 2 2 2 2 2 2 3 3 3 4 4 4 4 4 5 5 5 5 5 5 5 5 5 5 5 5	4 4 19 6 3 19 18 2 14 12 41 3 20 61 11 5 1 38 55 6 37 63 8 54 43 70 58 66 71 58
Fewest Penalty Yards Fewest Penalty Yards Per Red Zone Offense Turnovers Lost 3rd Down Conversion Pct First Downs Defense Allo Fumbles Lost Kickoff Return Defense Ar Time of Possession Fewest Penalties Fewest Penalties Per Gan Punt Returns Avg. Scoring Defense 3rd Down Conversion Pct 4th Down Conversion Pct Passing Yards Allowed Rushing Defense Total Defense Kickoff Returns Avg. Passes Had Intercepted Passing Offense Tackles for Loss Allowed Team Passing Efficiency D Total Offense 4th Down Conversion Pct Completion Percentage First Downs Gained Rushing Offense Turnover Margin Avg. Passes Intercepted Red Zone Defense Fumbles Recovered Passing Yards per Complet Turnovers Gained Sacks Allowed Scoring Offense	: Defense wed vg. ne : Defense	$\begin{array}{c} 164\\ 32.8\\ 1.000\\ 5\\ 25.0\\ 61\\ 2\\ 16.4\\ 35:41\\ 24\\ 4.8\\ 10.7\\ 8.8\\ 46.8\\ 50.0\\ 168.6\\ 85.6\\ 254.2\\ 22.2\\ 3\\ 3250.0\\ 5.6\\ 112.0\\ 424.2\\ 63.6\\ 61.8\\ 115\\ 174.2\\ 0.4\\ 135.5\\ 38.7\\ 4\\ 83.3\\ 3\\ 11.9\\ 7\\ 2.8\\ 27.4\\ \end{array}$		1 1 1 2 2 2 2 2 2 2 3 3 3 4 4 4 4 4 4 4 4 4 4	4 4 1 19 6 3 19 18 2 14 12 41 3 20 61 12 11 5 51 38 57 56 23 62 37 63 58 54 43 70 58 66 71 58 78 73 104 81
Fewest Penalty Yards Fewest Penalty Yards Per Red Zone Offense Turnovers Lost 3rd Down Conversion Pct First Downs Defense Allo Fumbles Lost Kickoff Return Defense Ar Time of Possession Fewest Penalties Per Gan Punt Returns Avg. Scoring Defense 3rd Down Conversion Pct 4th Down Conversion Pct Passing Yards Allowed Rushing Defense Total Defense Total Defense Total Defense Tackles for Loss Allowed Team Passing Efficiency D Total Offense Tackles for Loss Allowed Rushing Offense Turnover Margin Avg. Team Passing Efficiency Net Punting Avg. Passes Intercepted Red Zone Defense Turnover Margin Avg. Passes Intercepted Red Zone Defense Fumbles Recovered Passing Yards per Complet Turnovers Gained Scoring Offense Team Sacks Avg.	Defense c Defense	$\begin{array}{c} 164\\ 32.8\\ 1.000\\ 5\\ 25.0\\ 61\\ 2\\ 16.4\\ 35:41\\ 24\\ 4.8\\ 10.7\\ 8.8\\ 46.8\\ 50.0\\ 168.6\\ 85.6\\ 254.2\\ 22.2\\ 3\\ 250.0\\ 5.6\\ 112.0\\ 424.2\\ 63.6\\ 61.8\\ 115\\ 174.2\\ 0.4\\ 135.5\\ 38.7\\ 4\\ 83.3\\ 3\\ 11.9\\ 7\\ 2.8\\ 27.4\\ 1.4\\ \end{array}$		1 1 1 1 1 1 2 2 2 2 2 2 2 2 2 2 2 2 2 2	4 4 19 6 3 19 18 2 14 12 41 3 20 61 12 11 5 51 38 57 63 58 54 37 63 58 43 70 58 66 71 58 73 104 81 107
Fewest Penalty Yards Fewest Penalty Yards Per Red Zone Offense Turnovers Lost 3rd Down Conversion Pct First Downs Defense Allo Fumbles Lost Kickoff Return Defense Ar Time of Possession Fewest Penalties Fewest Penalties Per Gan Punt Returns Avg. Scoring Defense 3rd Down Conversion Pct 4th Down Conversion Pct Passing Yards Allowed Rushing Defense Total Defense Kickoff Returns Avg. Passes Had Intercepted Passing Offense Tackles for Loss Allowed Team Passing Efficiency D Total Offense 4th Down Conversion Pct Completion Percentage First Downs Gained Rushing Offense Turnover Margin Avg. Passes Intercepted Red Zone Defense Fumbles Recovered Passing Yards per Complet Turnovers Gained Sacks Allowed Scoring Offense	Defense c Defense	$\begin{array}{c} 164\\ 32.8\\ 1.000\\ 5\\ 25.0\\ 61\\ 2\\ 16.4\\ 35:41\\ 24\\ 4.8\\ 10.7\\ 8.8\\ 46.8\\ 50.0\\ 168.6\\ 85.6\\ 254.2\\ 22.2\\ 3\\ 3250.0\\ 5.6\\ 112.0\\ 424.2\\ 63.6\\ 61.8\\ 115\\ 174.2\\ 0.4\\ 135.5\\ 38.7\\ 4\\ 83.3\\ 3\\ 11.9\\ 7\\ 2.8\\ 27.4\\ \end{array}$		1 1 1 2 2 2 2 2 2 2 3 3 3 4 4 4 4 4 4 4 4 4 4	4 4 19 6 3 19 18 2 14 12 41 3 20 61 11 5 1 38 57 63 37 63 58 43 70 58 67 1 58 78 73 104 81

# TROPHY COLLECTION

Iowa defended the Cy-Hawk Trophy with an 18-17 win at Iowa State on Sept. 14. The Hawkeyes are 14-3 in their last 17 rivalry trophy games (Iowa State, Minnesota, Nebraska, Wisconsin), with all three losses coming to Wisconsin. Iowa has also won its last two bowl games, claiming trophies at the 2017 Pinstripe Bowl and 2019 Outback Bowl. The Hawkeyes have won 11 straight non-conference games.

Trophy	Opponent	Date	Result
Cy-Hawk	at Iowa State	9/14	W, 18-17
Heartland	at Wisconsin	11/9	
Floyd of Rosedale	Minnesota	11/16	
Heroes	at Nebraska	11/29	

## **BIG TEN PERFECTION**

University of Iowa head coach Kirk Ferentz has twice navigated the Big Ten regular season schedule with an undefeated record. The Hawkeyes were 8-0 in 2002 and shared the Big Ten championship with Ohio State. The Hawkeyes were 8-0 in 2015, winning the Big Ten West Division title.

Since 1954, when the conference schedule expanded to seven games, only six Big Ten coaches, including Ferentz, have multiple undefeated Big Ten seasons.

Coach (School)	Record	Year
Duffy Daugherty (MSU)	7-0	1965
Duffy Daugherty (MSU)	7-0	1966
Kirk Ferentz (Iowa)	8-0	2002
Kirk Ferentz (Iowa)	8-0	2015
Woody Hayes (OSU)	7-0	1954
Woody Hayes (OSU)	7-0	1957
Woody Hayes (OSU)	7-0	1968
Woody Hayes (OSU)	7-0	1970
Woody Hayes (OSU)	8-0	1975
Urban Meyer (OSU)	8-0	2012
Urban Meyer (OSU)	8-0	2013
Urban Meyer (OSU)	8-0	2014
Bo Schembechler (Michigan)	8-0	1971
Bo Schembechler (Michigan)	8-0	1980
Bo Schembechler (Michigan)	8-0	1989
Jim Tressel (OSU)	8-0	2002
Jim Tressel (OSU)	8-0	2006

# HAWK TALK WITH KIRK FERENTZ

Head Coach Kirk Ferentz is featured on "Hawk Talk with Kirk Ferentz" each week during the regular season. The radio call-in show is hosted by Gary Dolphin, the play-by-play voice of the Iowa Hawkeyes. The show airs live each Wednesday at 6:30 p.m. from VUE Rooftop at the Hilton Garden Inn in Iowa City. There is no show during the Hawkeyes remaining bye week (Wednesday, Oct. 30).

#### **2019 STATISTICAL COMPARISON**

	IOWA	PSU
Scoring Average	27.4	47.0
Scoring Defense	8.8	7.4
Rushing Yards	174.2	194.0
Passing Yards	250.0	305.6
Total Offense	424.2	499.6
Rushing Defense	85.6	50.6
Passing Defense	168.6	189.8
Defense	254.2	240.4
Punt Return Average	10.7	7.1
KO Return Average	22.2	14.3
Turnover Margin	+2	+1

#### **PRONUNCIATION GUIDE**

Head Coach Kirk Ferentz_ Asst. Coach Brian Ferentz Asst. Coach Tim Polasek _	FAIR-ints
Asst. Coach Brian Ferentz	FAIR-ints
Asst. Coach Tim Polasek _	PAWL-uh-seck
Lucas Amaya	Ah-MAY-ah
Djimon Colbert	JYE-mun
	CRAD-ith
Spencer Daufeldt	
Nick DeJong	dee-YOUNG
Tyler Endres	AUN-drez
A.J. Epenesa	EPP-uh-NESS-uh
Ryan Gersonde	gir-SAUN-day
Jermari Harris	jir-MAR-ee
Alaric Jackson	AH-lair-ick
Dalles Jacobus	DALLAS juh-COE-bus
Yahweh Jeudy	YAW-way JUDY
Connor Kapisak	KAP-uh-sak
Jake Karchinski	kar-CHIN-ski
Jack Koerner	KERN-ir
Tommy Kujawa	KOO-yah-vuh
Keontae Luckett	key-AUN-tae
Henry Marchese	mar-CASE
Taajhir McCall	TAA-zjheer
Daraun McKinney	DAY-ron
Kaevon Merriweather	KAY-vohn
Kaevon Merriweather Josiah Miamen	me-AUH-mun
John Milani	muh-LON-ee
Nick Niemann	KNEE-mun
Davivon Nixon	DAVE-ee-un
Michael Ojemudia	oh-jay-MOO-dee-uh
Alex Padilla	puh-DEE-ah
Turner Pallissard	PAL-is-ard
Spencer Petras	PEE-tris
Monte Pottebaum	POT-uh-bomb
Nico Ragaini	ruh-GAIN-ee
Colten Rastatter	RASS-tet-ir
Brady Reiff	REEF
Mekhi Sargent	MUH-kye
Kyler Schott	SHOT
Austin Schulte	SHUL-tee
Bryce Schulte	SHUL-tee
Quinn Schulte	SHUL-tee
Ihmir Smith-Marsette	
Austin Spiewak	SPEE-wack
Jackson Subbert	
Nate Vejvoda	
Nate Wieting	

#### **BIG TEN BOWL GAMES SINCE 2001**

Iowa has posted an 8-8 bowl record under head coach Kirk Ferentz, most recently defeating No. 18 Mississippi State, 27-22, at the 2019 Outback Bowl. Since the 2001 season, only Ohio State and Wisconsin have won more bowl games (including the FBS championship game), than Iowa. The Hawkeyes have been bowl eligible 17 times in the last 18 seasons. The following is the record for Big Ten teams in bowl games since 2001:

Team	Record	Pct.	Team	Record	Pct.
Ohio State	10-7	.588	Nebraska	6-8	.429
Wisconsin	9-8	.529	Maryland	5-5	.500
IOWA	8-8	.500	Purdue	4-6	.400
Penn State	7-8	.467	Northwestern	4-7	.364
Rutgers	6-3	.667	Michigan	4-11	.267
Michigan State	6-7	.462	Illinois	2-3	.400
Minnesota	6-7	.462	Indiana	0-3	.000

#### REINVENTING THE STADIUM WAVE

The University of Iowa football program received the prestigious 2017 Disney Sports Spirit Award after launching a heart-warming tradition at its home games last season that touched the lives of scores of young patients at the University's Stead Family Children's Hospital.

In a tradition that started at the 2017 season opener, fans inside Kinnick Stadium and patients and families inside the UI Stead Family Children's Hospital exchange waves at the end of the first quarter of each home game.

The UI Stead Family Children's Hospital opened in 2017. It is connected to the south end of the University of Iowa Hospitals and Clinics and overlooks Kinnick Stadium from the southeast grandstands. During Iowa football home games, patients and their families can watch the game from the top floor (Level 12), one of the highest vantage points in Iowa City.

#### IOWA LEADERSHIP GROUP

The University of Iowa football program includes 19 student-athletes – 18 seniors and one junior. The Leadership Group assists in formulating team policies and is involved in team decision-making throughout the year. Players were selected by team vote.

The group consists of seniors Drew Cook, Wes Dvorak, Amani Jones, Cedrick Lattimore, John Milani, Michael Ojemudia, Landan Paulsen, Levi Paulsen, Colten Rastetter, Brady Reiff, Brady Ross, Ryan Schmidt, Nate Stanley, Jackson Subbert, Nate Vejvoda, Kristian Welch, Nate Wieting, and Devonte Young, and junior Toren Young.

#### **TRUE FRESHMEN STARTERS SINCE 1999**

Since 1999, Kirk Ferentz's first year as Iowa head coach, 24 true freshmen have started for the Hawkeyes.

2018 Riley Moss, CB (6 games)	2010 Marcus Coker, RB (2 Games)
2018 Julius Brents, CB (5 games)	2010 James Morris, LB (4 Games)
2017 Matt Hankins, FS (2 games) 2017 Ihmir Smith-Marsette, WR (3 games)	2009 Brandon Wegher, RB (2 Games)
2017 Tristan Wirfs, OL (7 RT, 1 LT)	2007 Bryan Bulaga, LG (5 games)
2016 Manny Rugamba, CB (3 Games)	2006 Dominique Douglas, WR (11 Games) 2006 A.J. Edds, LB (1 Game)
2015 Jerminic Smith, WR (2 Games)	
2015 James Daniels, LG (2 Games)	2003 Mike Jones, LG (7 Games)
	2003 Champ Davis, FB (1 Game)
2013 Matt VandeBerg, WR (2 Games)	
2013 Desmond King, CB (12 Games)	2000 Benny Sapp, CB (8 Games)
	2000 Bob Sanders, SS (4 Games)
2012 Greg Garmon, RB (1 Game)	2000 Jonathan Babineaux, FB (3 Games)
2011 Jordan Canzeri, RB (1 Game)	1999 Fred Barr, LB (6 Games)



hawkeyesports.com

youtube.com/gohawkstv

#### OVERALL WINS (all games played as member of B1G)

_				
	Coach, Team	Wins	Seasons	Years
1.	Woody Hayes, OSU	205	28	1951-78
2.	Amos Alonzo Stagg, CHI	199	37	1896-32
3.	Bo Schembechler, MICH	194	21	1969-89
4.	Joe Paterno, PSU	162	19	1993-11
5.	Kirk Ferentz, IOWA	156	21	1999-pr.
6.	Hayden Fry, IOWA	143	20	1979-98
7.	Henry Williams, MINN	136	22	1900-21
8.	Robert Zuppke, ILL	131	29	1913-41
9.	Lloyd Carr, MICH	122	13	1995-07
10.	Barry Alvarez, WIS	119	18	1990-05

#### **BIG TEN CONFERENCE WINS**

	Coach, Team	Wins	Seasons	Years
1.	Woody Hayes, OSU	153	28	1951-78
2.	Bo Schembechler, MICH	143	21	1969-89
3.	Amos Alonzo Stagg, CHI	115	37	1896-32
4.	Hayden Fry, IOWA	96	20	1979-98
5.	Joe Paterno, PSU	95	19	1993-11
6.	Kirk Ferentz, IOWA	92	21	1999-pr.
7.	Lloyd Carr, MICH	81	13	1995-07
8.	Robert Zuppke, ILL	76	29	1913-41
9.	Duffy Daugherty, MSU	72	19	1954-72
10.	John Cooper	70	13	1988-00

#### HAWKEYES UNDER FERENTZ

Overall	.156-102
vs. ranked teams	27-44
vs. unranked teams	.128-58
vs. Big Ten teams	92-74
vs. Big Ten teams (home)	51-28
vs. Big Ten teams (away)	41-45
vs. Big Ten teams (neutral)	0-1
When rushing for 150 yards or more	101-17
When rushing for 200 yards or more	64-6
When passing for 250 yards or more	46-24
When passing for 300 yards or more	15-8
When Iowa player rushes for 100 yards	89-25
When opponent has 100-yard rusher	22-45
When opponent has 300-yard passer	16-13
When scoring 30 points or more	88-9
When scoring 20 points or more	119-41
When opponent scores 25 points or more	19-62
When holding opponent to 10 pts or less	61-2
When Iowa scores first	117-33
When Iowa leads at halftime	126-26
When Iowa trails at halftime	23-74
When game is tied at halftime	8-5
When Iowa leads after 3 quarters	132-18
When Iowa trails after 3 quarters	17-78
When game is tied after 3 quarters	7-6
Games decided by 11 points or more	92-35
Games decided by 10 points or less	52-56
Games decided by 7 points or less	41-52
Games decided by 3 points or less	
When Iowa has a positive turnover margin	
When opponent has a positive turnover margin	123-54
When the turnover margin is equal	
When returning a punt/kickoff for a score .	10-6
Overtime games	
When temperature is 50 degrees or above.	106-74
When temperature is below 50 degrees	
When temperature is over 90 degrees	4-4
When raining:	12-9

#### ALL ABOARD TO KINNICK STADIUM!

The Hawkeye Express, the passenger train that transports fans from Coralville to Kinnick Stadium, is in its 16th season in 2019.

Adults can ride the train for \$15, round trip, while children (12-and-under) ride for free. All passengers must have a ticket. Tickets can be purchased in advance at the UI Ticket Office or on game day (cash only on game day) at the Hawkeye Express depot located near the boarding ramp. The trip to Kinnick Stadium is approximately 10 minutes. Media credentials are accepted, as well.

Free parking is located in lots near the Comfort Suites and Coral Ridge Mall. Fans can begin boarding the train three hours prior to kickoff. Return trips begin at the start of the fourth period and run 90 minutes after the game.

The Hawkeye Express is owned by the Iowa Northern Railway Company and operates on the Iowa Interstate Railroad.

#### BACK ON CAMPUS

Four former players are on the University of Iowa football staff in 2019. Brian Ferentz, a three-year letterman from 2003-05, is in his eighth year on staff, his third as offensive coordinator.

LeVar Woods, a three-year letterman from 1998-2000, enters his 12th year on the lowa staff. Woods was named Special Teams Coordinator in 2017. He coached tight ends from 2015-17 and linebackers from 2012-14. He rejoined the program as an administrative assistant in 2008.

Kelvin Bell joined the lowa program as a defensive lineman in 2000, but had his career cut short due to injury. He returned to the program as a graduate assistant and served as director of on-campus recruiting from 2012-13. He was named recruiting coordinator and defensive assistant coach in February, 2016, and was named defensive line coach in 2019.

Broderick Binns, a four-year letterman from 2008-11, was named director of player development in April, 2016. Binns previously served as a graduate assistant in 2014 and 2015, working with Hawkeye special teams.

#### HAWKEYE LEGACIES

Iowa has seven players on its 2019 roster whose father played for the Hawkeyes: TE Drew Cook (Marv, 1985-88), DL A.J. Epenesa (Epenesa, 1997), DE Joe Evans (Spence, 1989), DB Thomas Hartlieb (Jim, 1989-92), WR Henry Marchese (John, 1985), DE Nathan Nelson (Jeff, 1990-92), and QB Ryan Schmidt (Rick, 1984-85).

Iowa has two sets of the brothers on the team: OL Landan Paulsen and OL Levi Paulsen, and TE Bryce Schulte and WR Quinn Schulte.

Iowa has three players whose brothers played at Iowa: LB Nick Niemann (Ben in 2014-17), FB Johnny Plewa (Macon in 2013-15), and DL Brady Reiff (Riley in 2008-11).

LS Austin Spiewak is the grandson of Gary Grouwinkel, who played for Iowa in the 1957 and 1959 Rose Bowl games.

LB Dillon Doyle is the son of head strength and conditioning coach Chris Doyle.

#### SEEING DOUBLE

Senior offensive linemen Landan and Levi Paulsen started Weeks 1-4, becoming the first set of twin brothers to start for the Hawkeyes since SS Kent Ellis and CB Kevin Ellis in 1980. The last brothers to start in the same game for the Hawkeyes were James and LeShun Daniels. James was Iowa's starting center in the 2016 season opener against Miami (Ohio), and LeShun was Iowa's starting running back.

The Paulsens are the sixth set of twins to play football at the University of Iowa. The offensive linemen from Woodbury High School in Northwest Iowa join the company of Leo and Lloyd Jensvold (1929-30), Harold and Herbert Shoener (1946-47), Kent and Kevin Ellis (1977-80), Aaron and Evan Kooiker (1992), and Shane and Shaun Prater (2008).



## HAWKEYES IN THE NFL

lowa football players have a long tradition of being well prepared for professional football following their college playing careers. Since 2010, 37 Hawkeyes have been selected in the NFL Draft. Today, 32 Hawkeyes are on NFL rosters.



#### Former Hawkeye, Current NFL Team

C.J. Beathard, San Francisco 49ers Austin Blythe, Los Angeles Rams Ike Boettger, Buffalo Bills Bryan Bulaga, Green Bay Packer Adrian Clayborn, Atlanta Falcons James Daniels, Chicago Bears Mike Daniels, Green Bay Packers Nick Easley, Buffalo Bills PS Noah Fant, Denver Broncos James Ferentz, New England Patriots Jake Gervase, Los Angeles Rams PS Parker Hesse, Tennessee Titans PS Anthony Hitchens, Kansas City Chiefs T.J. Hockenson, Detroit Lions Amani Hooker, Tennessee Titans Micah Hyde, Buffalo Bills Josh Jackson, Green Bay Packers Josey Jewell, Denver Broncos Jaleel Johnson, Minnesota Vikings Desmond King, Los Angeles Chargers Christian Kirksey, Cleveland Browns George Kittle, San Francisco 49ers Casey Kreiter, Denver Broncos Greg Mabin, Cincinnati Bengals PS Anthony Nelson, Tampa Bay Buccaneers Matt Nelson, Detroit Lions PS Ben Niemann, Kansas City Chiefs Riley Reiff, Minnesota Vikings Ross Reynolds, San Fransisco 49ers PS Brandon Scherff, Washington Redskins Marshal Yanda, Baltimore Ravens

#### **CAPTAINS BY WEEK**

Miami (Ohio): Ojemudia, Ross, Stanley, Welch Rutgers: Ojemudia, Ross, Stanley, Welch Iowa State: Ojemudia, Ross, Stanley, Welch MTSU: Ojemudia, Ross, Stanley, Welch Michigan: Ojemudia, Ross, Stanley, Welch

#### IOWA FOOTBALL AND THE NFL

- The Hawkeyes have had 180 former players in the NFL since 1999, Kirk Ferentz's first year as head coach (70 draft picks/110 free agents).
- At least one Iowa Hawkeye has been selected in every NFL Draft since 1978 (42 consecutive years).
- TE T.J. Hockenson (eighth overall, Detroit) and TE Noah Fant (20th overall, Denver) became the first tight ends from the same school to be drafted in the first round of a single NFL Draft.
- DB Desmond King (Los Angeles Chargers), LS Casey Kreiter (Denver), TE George Kittle (San Francisco), and OL Marshal Yanda (Baltimore) were named All-Pro in 2018.
- Over the past 17 years, 150-of-175 (86 percent) of Iowa's senior starters have been drafted in the NFL or signed NFL free agent contracts.
- Over the past 12 years, Iowa has had 44 NFL Draft picks, fourth most in the Big Ten
   -- Ohio State (63), Wisconsin (45), and Michigan (45). Since 2010, Iowa has had 37
   players drafted in the NFL, tied for fourth most in the Big Ten Ohio State (62), Penn
   State (39), and Wisconsin (37).
- Iowa has had six first round picks in the last nine NFL drafts -- OL Bryan Bulaga, 2010; DE Adrian Clayborn, 2011; OL Riley Reiff, 2012; OL Brandon Scherff, 2015, TE T.J. Hockenson, TE Noah Fant.
- Iowa had six players drafted in the 2012 NFL Draft, which tied for the most in the Big Ten and tied for fourth in the country.
- Former Hawkeye Marshal Yanda (Baltimore OL) is a seven-time Pro-Bowler (2011-16, 2018) and was named NFL All-Pro in 2012, 2013, 2014, 2015, 2016, and 2018.
- In NFL 2011 regular season statistics, former Hawkeye linebackers Chad Greenway (Minnesota) and Pat Angerer (Indianapolis) finished third and fourth, respectively, in tackles. Greenway was named to the Pro Bowl in 2012 and 2013.
- Three former Hawkeyes were involved in the 2012 Super Bowl. DB Tyler Sash played for the Super Bowl champion New York Giants, while LB Jeff Tarpinian was on the injured reserve roster of the New England Patriots. Former Iowa center Brian Ferentz, now is his seventh year on staff and first as Iowa's offensive coordinator, was New England's tight ends coach.
- Former Iowa DB Sean Considine and OL Marshal Yanda won Super Bowl rings with the 2012 Baltimore Ravens in the 2013 Super Bowl.
- Former Iowa LB James Morris (injured reserve) earned a Super Bowl ring with the New England Patriots in 2015. Former TE Tony Moeaki played for the Seattle Seahawks in the same game.
- Former center James Ferentz was a member of the 2016 Super Bowl champion Denver Broncos.
- Former DT Jonathan Babineaux played for the Atlanta Falcons in Super Bowl LI. Former DE Adrian Clayborn and former DB Charles Godfrey were on the Atlanta injured reserve roster.
- Former OL Cole Croston was on the New England Patriots roster in Super Bowl LII. Former C James Ferentz and WR Riley McCarron were on the Patriots practice squad.
- Former DL Adrian Clayborn (active), OL James Ferentz (inactive), WR Riley McCarron (injured reserve), and OL Cole Croston (practice squad) earned Super Bowl rings as members of the New England Patriots in Super Bowl LIII.
- Entering the 2019 season, every Iowa senior starting tight end (14) under Kirk Ferentz has been drafted in the NFL or made an NFL team. The NFL has employed 16 Iowa tight ends since 1999 (11 drafted/5 free agents).
- All 11 members of Iowa's starting defensive unit in 2008 were either drafted or signed to NFL free agent contracts following the draft.



#### 2019 HONORS

#### Kirk Ferentz

Preseason Bobby Dodd Trophy Watch List

#### Keith Duncan

Big Ten Special Teams Player of the Week vs. Iowa State One of three Lou Groza Award Stars of the Week vs. Iowa State

#### A.J. Epenesa

Ted Hendricks Award Preseason Watch List Nagurski Trophy Preseason Watch List Big Ten Conference Preseason Watch List Bednarik Award Preseason Watch List Lott IMPACT Trophy Watch List Polynesian Player of the Year Preseason Watch List Preseason Big Ten Defensive Player of the Year by CollegeFootball-News.com Preseason first-team All-America by the Associated Press Preseason first-team All-America by Sports Illustrated Preseason first-team All-America by CollegeFootballNews.com Preseason first-team All-America by Athlon Sports Preseason second-team All-America by Phil Steele Preseason first-team All-Big Ten by CollegeFootballNews.com Preseason first-team All-Big Ten by Phil Steele Preseason first-team All-Big Ten by Athlon Sports

#### **Chauncey Golston**

Preseason third-team All-Big Ten by Athlon Sports

#### Matt Hankins

Preseason third-team All-Big Ten by Athlon Sports

#### Alaric Jackson

Outland Trophy Preseason Watch List Preseason first-team All-America by CollegeFootballNews.com Preseason second-team All-America by Athlon Sports Preseason second-team All-America by Phil Steele Preseason first-team All-Big Ten by CollegeFootballNews.com Preseason first-team All-Big Ten by Phil Steele Preseason first-team All-Big Ten by Athlon Sports

#### **D.J. Johnson**

Big Ten Co-Freshman of the Week vs. Iowa State

#### Mekhi Sargent

Doak Walker Award Preseason Watch List Preseason fourth-team All-Big Ten by Athlon Sports

#### **Michael Sleep-Dalton**

Named to Ray's 8 Watch List vs. Rutgers

#### Ihmir Smith-Marsette

Horning Award Preseason Watch List Preseason first-team All-America by Athlon Sports Preseason second-team All-America by Phil Steele Preseason first-team All-Big Ten by CollegeFootballNews.com Preseason first-team All-Big Ten by Phil Steele Preseason first-team All-Big Ten by Athlon Sports

#### **Nate Stanley**

Walter Camp Player of the Year Preseason Watch List Manning Award Preseason Watch List Johnny Unitas Golden Arm Award Preseason Watch List Maxwell Award Preseason Watch List O'Brien Award Preseason Watch List CFPA Player of the Year Award Preseason Watch List Preseason third-team All-Big Ten by Phil Steele Preseason fourth-team All-Big Ten by Athlon Sports

#### **Geno Stone**

Preseason second-team All-Big Ten by Athlon Sports Preseason third-team All-Big Ten by Phil Steele

## FIND THE NFL-ER

The Hawkeyes have had NFL talent on their offensive line in each of Kirk Ferentz's 20 completed seasons. Seventeen Iowa offensive linemen have been selected in the NFL Draft, including four in the first round. Former Hawkeye linemen under Ferentz have combined for 10 Pro Bowl appearances. Below is a list of players, by year, that played on the Hawkeyes' offensive line prior to joining the NFL.

**NFL Service** Year Player 1999 Bruce Nelson 2003-05 1999 Eric Steinbach 2003-11 2004 2000 Sam Aiello 2000 Robert Gallery 2004-11 2000 Bruce Nelson 2003-05 2000 David Porter 2003-04 2000 Eric Steinbach 2003-11 2001 Robert Gallerv 2004-11 2001 Bruce Nelson 2003-05 2001 David Porter 2003-04 2001 Eric Steinbach 2003-11 2002 Robert Gallery 2004-11 2002 Bruce Nelson 2003-05 2002 David Porter 2003-04 2003-11 2002 Eric Steinbach 2003 Sam Aiello 2004 2003 Brian Ferentz 2007 2003 Robert Gallery 2004-11 2003 Mike Jones 2007-08 2003 Pete McMahon 2005-06 2003 Eric Rothwell 2004 2004 Mike Elgin 2007-08 2004 Brian Ferentz 2007 2004 Mike Jones 2007-08 2004 Pete McMahon 2005-06 2005 Mike Elgin 2007-08 2005 Brian Ferentz 2007 2005 Mike Jones 2007-08 2005 Seth Olsen 2009-12 2005 Marshal Yanda 2007-pr. 2007-08 2006 Mike Elgin 2006 Mike Jones 2007-08 2006 Seth Olsen 2009-12 2006 Marshal Yanda 2007-pr. 2007 Bryan Bulaga 2010-pr. 2007 Kyle Calloway 2010 2007 Seth Olsen 2009-12 2007 J. Vandervelde 2011-16 2008 Rob Bruggeman 2009-11 2008 Bryan Bulaga 2010-pr.

	Kyle Calloway	2010
2008	Seth Olsen	2009-12
2008		2011-16
	Bryan Bulaga	2010-pr.
	Kyle Calloway	2010
2009	Adam Gettis	2012-pr.
2009	Riley Reiff	2012-pr.
2009	J. Vandervelde	2011-16
2010	James Ferentz	2014-pr.
2010	Adam Gettis	2012-pr.
2010	Riley Reiff	2012-pr.
2010	J. Vandervelde	2011-16
2010	Markus Zusevics	2012-13
2011	James Ferentz	2014-pr.
2011	Adam Gettis	2012-pr.
2011	Riley Reiff	2012-pr.
2011	Brandon Scherff	2015-pr.
2011	Matt Tobin	2013-18
2011	Markus Zusevics	2012-13
2012	Connor Boffeli	2014-15
2012	James Ferentz	2014-pr.
2012	Austin Blythe	2016-pr.
2012	Andrew Donnal	2015-pr.
2012	Brandon Scherff	2015-pr.
2012	Matt Tobin	2013-18
2013	Austin Blythe	2016-pr.
2013	Connor Boffeli	2014-15
2013	Brandon Scherff	2015-pr.
2014	Austin Blythe	2016-pr.
2014	Andrew Donnal	2015-pr.
2014	Brandon Scherff	2015-pr.
2015	Austin Blythe	2016-pr.
2015	Cole Croston	2017-pr.
2015	James Daniels	2018-pr.
2016	Cole Croston	2017-pr.
2016	James Daniels	2018-pr.
	James Daniels	2018-pr.
2017	Ike Boettger	2018-pr.
2018	Keegan Render	2019



#### 2019 HONORS

#### **Jackson Subbert**

Patrick Mannelly Award Preseason Watch List

#### Kristian Welch

Preseason fourth-team All-Big Ten by Phil Steele

#### Nate Wieting

Mackey Award Preseason Watch List Preseason fourth-team All-Big Ten by Phil Steele

#### **Tristan Wirfs**

Outland Trophy Preseason Watch List Preseason second-team All-America by CollegeFootballNews.com Preseason fourth-team All-America by Athlon Sports Preseason first-team All-Big Ten by CollegeFootballNews.com Preseason second-team All-Big Ten by Athlon Sports Preseason fourth-team All-Big Ten by Phil Steele

#### CONSECUTIVE GAMES, NOT SHUTOUT

School	Games	Last Shutout				
Nebraska	290	Sept. 21, 1996				
	(26-0 at Arizona State)					
IOWA	224	Oct. 14, 2000				
	(31-0 at Illinois)					
Indiana	212	Oct. 14, 2000				
	(58-0 at Michigan)					
Penn State	212	Oct. 6, 2001				
	(20-0 vs. Michigan)					
Purdue	70	Nov. 2, 2013				
	(56-0 vs. Ohio State)					
Michigan	66	Sept. 6, 2014				
	(31-0 at Notre Dame)					
Wisconsin	58	Dec. 6, 2014				
(59-0 vs. Ohio State)						
Northwest		Oct. 10, 2015				
	(38-0 at Michigan)	D 04 0045				
Michigan S		Dec. 31, 2015				
	0 vs. Alabama, CFP Semi					
Ohio State	34	Dec. 31, 2016				
	0 vs. Clemson, CFP Semi					
Minnesota		Nov. 25, 2017				
1112	(31-0 vs. Wisconsin)	NI- 47 2040				
Illinois	6	Nov. 17, 2018				
Maryland	(63-0 vs. Iowa)	Sept. 27, 2019				
ivial yiallu	L (EQ. Q at Donn State)	Sept. 27, 2019				
Rutgers	(59-0 at Penn State)	Sept. 28, 2019				
Ruigers	(52-0 at Michigan)	Sept. 20, 2019				
	(52-0 at Michigan)					

#### **INSTANT REPLAY**

Game (Rvs)Reviewed Play (Confirmed/Reversed)Miami (1)Miami first downreversedRutgers (0)Iowa State (2) Iowa State completed passconfirmedIowa State (2)Iowa State fumbleconfirmedMTSU (2)MTSU completed passconfirmedGoodson TD rushreversedMichigan (1)Iowa first downconfirmed



# @HawkeyeFootball vs. Penn State

#### BIG TEN BOWL GAMES

Quick Lane Bowl – Dec. 26 Big Ten vs. ACC/Notre Dame 8:00 p.m. (ESPN)

Pinstripe Bowl – Dec. 27 Big Ten vs. ACC/Notre Dame 3:20 p.m. (ESPN)

First Responder Bowl – Dec. 30 Big Ten vs. C-USA 12:30 p.m. (ESPN)

Music City Bowl – Dec. 30 SEC vs. ACC/Big Ten/ND

4 p.m. (ESPN)

**Orange Bowl – Dec. 30** ACC vs. Big Ten/SEC/ND 8 p.m. (ESPN)

Outback Bowl – Jan. 1 Big Ten vs SEC 1 p.m. (ESPN)

**Citrus Bowl – Jan. 1** Big Ten vs SEC 1 p.m. (ABC)

Rose Bowl – Jan. 1 Big Ten vs. Pac-12 5 p.m. (ESPN)

Gator Bowl – Jan. 2 SEC vs ACC/Big Ten/ND 7 p.m. (ESPN)

Armed Forces Bowl – Jan. 4 Mountain West vs. Big Ten 11:30 a.m. (ESPN)

Redbox Bowl – Dec. 30 Big Ten vs. Pac-12 1 p.m. (ESPN)

Holiday Bowl – TBA Big Ten vs. Pac-12 5 p.m. (FS1)

#### IOWA PROGRAM NOTES

- The Hawkeyes have earned bowl eligibility in 17 of the last 18 seasons. Iowa is 8-8 in bowl games since 2001. Only Ohio State (9) and Wisconsin (8) have more bowl wins among Big Ten teams since 2001. The Hawkeyes are 16-15-1 in 32 bowl games. Iowa has won five January bowl games under Ferentz.
- Iowa is the only school to have two head football coaches since 1979. Hayden Fry took over prior to the 1979 season and coached through the 1998 season, posting a record of 143-89-6. Current coach Kirk Ferentz (156-102) replaced Fry and is in his 21st season in 2019. Ferentz also served as Iowa's offensive line coach from 1981-89 under Fry.
- Iowa played in the Big Ten title game for the first time in program history on Dec. 5, 2015. Iowa earned Big Ten Conference championships in 2002 and 2004 and placed second in 2009. Iowa (8-0, 2002; 8-0, 2015) is one of three Big Ten teams to post a perfect mark in conference play since 1998 (BCS era), joining Michigan State (1) and Ohio State (5).
- Iowa has ranked in the top 10 in the final Associated Press and CNN/USA Today coaches polls five times since 2002, including a ranking of seventh in both polls at the conclusion of the 2009 season. Iowa ranked eighth in 2002, 2003 and 2004. The Hawkeyes finished 2015 ranked ninth in the AP poll and 10th in the USA Today Coaches Poll. In the Big Ten, only Ohio State has more top 10 finishes since 2002.
- Since 1936 when the first AP poll was released, Iowa has appeared in the poll 325 times, the fifth highest total in the Big Ten (Ohio State, Michigan, Wisconsin, and MSU). Iowa has been the top-ranked team in the country 11 times.
- Iowa set a school record with 12 wins in 2015. The Hawkeyes won 11 games in 2002 (11-2), and 2009 (11-2). In 2009, Iowa started 9-0 and won 10 regular season games for just the fourth time in school history.
- lowa won 10 or more games in three consecutive years (2002-04) for the first time in school history.
- Kirk Ferentz has been named Big Ten Coach of the Year four times (2002, 2004, 2009, 2015) and was named National Coach of the Year in 2002 and 2015. Only Michigan's Bo Schembechler (6) has more conference coach of the year honors. Iowa's Hayden Fry and Penn State's Joe Paterno both won the award three times.
- Iowa has had 10 individual national award winners under head coach Kirk Ferentz. They include Brad Banks (2002 Davey O'Brien, Top Quarterback; 2002 Associated Press National Player of the Year); Dallas Clark (2002 Mackey, Top Tight End); Nate Kaeding (2002 Groza, Top Kicker); Robert Gallery (2003 Outland, Top Lineman); Shonn Greene (2008 Doak Walker, Top Running Back); Brandon Scherff (2014 Outland, Top Lineman), Desmond King (2015 Jim Thorpe), Josey Jewell (2017 Lott IMPACT), T.J. Hockenson (2018, Mackey, Top Tight End).
- Iowa's offensive line earned the Joe Moore Award in 2016, an honor bestowed upon the top offensive line unit in the country.
- Iowa's football record in the 2000 decade was 80-45 (.640), a record that ranks as the best decade in Iowa football history, based on total wins. Iowa posted a record of 77-40-4 (.652) during the 1980's and the Hawkeyes were 62-53-2 (.538) in the 1990's. Iowa is 69-46 (.596) since 2010.



@HawkeyeFootball vs. Penn State

**Season Statistics** 



Date	Opponent	Score	Record	Record	Time	Attend
Aug. 31	Miami (Ohio)	W, 38-14	1-0	0-0	3:05	69,250
Sept. 7	* Rutgers	W, 30-0	2-0	1-0	3:06	61,808
Sept. 14	\$ at Iowa State	W, 18-17	3-0	1-0	5:53	61,500
Sept. 28	Middle Tennessee	W, 48-3	4-0	1-0	3:06	63,706
Oct. 5	* at #18/19 Michigan	L, 3-10	4-1	1-1	3:26	111,519
Oct. 12	* Penn State					
Oct. 19	* Purdue					
Oct. 26	* at Northwestern					
Nov. 9	* at Wisconsin					

- Nov. 16 \* Minnesota
- Nov. 23 \* Illinois
- Nov. 29 \* at Nebraska

\* -- Big Ten Conference game

\$ Iowa Corn Cy-Hawk Series

# ALL PURPOSE YARDS

All Purpose	g	rush	rcv	pr	kr	ir	total	avg/g
Smith-Marsette	5	43	314	0	111	0	468	93.6
Sargent,Mekhi	5	311	123	0	0	0	434	86.8
Goodson, Tyler	5	217	83	0	0	0	300	60.0
Young,Toren	5	291	7	0	0	0	298	59.6
Ragaini,Nico	5	2	194	96	0	0	292	58.4
Smith,Brandon	5	0	215	0	0	0	215	43.0
Tracy, Tyrone	5	9	190	0	0	0	199	39.8
Beyer,Shaun	5	0	57	0	0	0	57	11.4
Kelly-Martin,I.	4	23	25	0	0	0	48	12.0
Martin, Oliver	5	5	28	0	0	0	33	6.6
Ojemudia,M.	5	0	0	0	0	11	11	2.2
Wieting,Nate	5	0	10	0	0	0	10	2.0
Ross,Brady	5	3	4	0	0	0	7	1.4
Colbert,Djimon	5	0	0	0	0	6	6	1.2
Petras,Spencer	3	1	0	0	0	0	1	0.3
Team	1	-8	0	0	0	0	-8	-8.0
Stanley,Nate	5	-26	0	0	0	0	-26	-5.2
Total	5	871	1250	96	111	17	2345	469.0
Opponents	5	428	843	46	115	0	1432	286.4



# Iowa Hawkeye Football IOWA Overall Team Statistics (as of Oct 05, 2019) All games

Team Statistics	IOWA	OPP
SCORING	137	44
Points Per Game	27.4	8.8
Points Off Turnovers	16	10
FIRST DOWNS	115	61
Rushing	51	22
Passing	56	37
Penalty	8	2
RUSHING YARDAGE	871	428
Yards gained rushing	1034	513
Yards lost rushing	163	85
Rushing Attempts	198	123
Average Per Rush	4.4	3.5
Average Per Game		85.6
TDs Rushing PASSING YARDAGE	7 1250	1 843
	105-170-3	83-142-4
Comp-Att-Int Average Per Pass	7.4	5.9
Average Per Catch	11.9	10.2
Average Per Game	250.0	168.6
TDs Passing	8	4
TOTAL OFFENSE	2121	1271
Total Plays	368	265
Average Per Play	5.8	4.8
Average Per Game	424.2	254.2
KICK RETURNS: #-Yards	5-111	7-115
PUNT RETURNS: #-Yards	9-96	4-46
INT RETURNS: #-Yards	4-17	3-0
KICK RETURN AVERAGE	22.2	16.4
PUNT RETURN AVERAGE	10.7	11.5
INT RETURN AVERAGE	4.2	0.0
FUMBLES-LOST	2-2	5-3
PENALTIES-Yards	24-164	33-266
Average Per Game	32.8	53.2
PUNTS-Yards	20-859	37-1633
Average Per Punt	43.0	44.1
Net punt average	38.7	38.8
KICKOFFS-Yards	29-1613	13-768
Average Per Kick	55.6	59.1
Net kick average	41.3	40.9
TIME OF POSSESSION/Game	35:41	24:19
3RD-DOWN Conversions	37/79	15/60
3rd-Down Pct	47%	25%
4TH-DOWN Conversions	7/11	1/2
4th-Down Pct	64%	50%
SACKS BY-Yards	7-51	14-129
MISC YARDS	0	0
TOUCHDOWNS SCORED	15	5
FIELD GOALS-ATTEMPTS	11-12	3-5
ON-SIDE KICKS	0-0	0-0
RED-ZONE SCORES	(18-18) 100%	(5-6) 83%
RED-ZONE TOUCHDOWNS	(13-18) 72%	(3-6) 50%
PAT-ATTEMPTS	(14-14) 100%	(5-5) 100%
ATTENDANCE	194764	173019
Games/Avg Per Game	3/64921	2/86510
Neutral Site Games		0/0
Score by Quarters 1st 2nd 3rd 4th OT Tota	al	
IOWA 30 33 34 40 0 13		
Opponents 17 7 10 10 0 4	4	

# I owa Hawkeye Football I OWA Overall Individual Statistics (as of Oct 05, 2019) All games

Rushing	gp	att	gain	loss	net	avg	td	lg	avg/	'g
Sargent,Mekhi	5	61	318	7	311	5.1	2	22	62.	2
Young,Toren	5	41	295	4	291	7.1	1	52	58.	2
Goodson, Tyler	5	40	228	11	217	5.4	0	27	43.	.4
Smith-Marsette	5	5	44	1	43	8.6	1	16	8.	.6
Kelly-Martin,I.	4	6	23	0	23	3.8	0	9	5.	8
Tracy, Tyrone	5	1	9	0	9	9.0	0	9	1.	8
Martin, Oliver	5	1	5	0	5	5.0	0	5	1.	0
Ross,Brady	5	4	6	3	3	0.8	1	3	0.	.6
Ragaini,Nico	5	1	2	0	2	2.0	0	2	0.	4
Petras, Spencer	3	1	1	0	1	1.0	1	1	0.	3
Pallissard, T.	4	1	0	0	0	0.0	0	0	0.	0
Pottebaum, M.	4	1	0	0	0	0.0	0	0	0.	0
Team	1	3	0	8	-8	-2.7	0	0	-8.	0
Stanley, Nate	5	32	103	129	-26	-0.8	1	16	-5.	2
Total	5	198	1034	163	871	4.4	7	52	174.	2
Opponents	5	123	513	85	428	3.5	1	18	85.	6
Passing	gp			np-att-in			yds	td		avg/g
Stanley,Nate	5	138.94		-160-3	61		225	8		245.0
Petras, Spencer	3	81.00		-10-0	60		25	0	9	8.3
Total	5	135.53		5-170-3			250	8		250.0
Opponents	5	111.98	3 83	-142-4	58	.5	843	4	73	168.6
Receiving	gp	no.	yds	avg	td	lg	avg/			
Smith-Marsette	5	19	314	16.5	3	58	62.			
Smith, Brandon	5	17	215	12.6	3	34	43.			
Ragaini,Nico	5	17	194	11.4	0	45	38.			
Goodson, Tyler	5	14	83	5.9	0	31	16.			
Tracy, Tyrone	5	12	190	15.8	1	33	38.			
Sargent,Mekhi	5	11	123	11.2	0	41	24.			
Martin, Oliver	5	5	28	5.6	1	9	5.			
Beyer,Shaun	5	4	57	14.2	0	27	11.			
Kelly-Martin,I.	4	2	25	12.5	0	25	6.			
Wieting,Nate	5	2	10	5.0	0	6	2.			
Young,Toren	5	1	7	7.0	0	7	1.	4		
Ross,Brady	5	1	4	4.0	0	4	0.			
Total	5		1250	11.9	8	58	250.			
Opponents	5	83	843	10.2	4	73	168.	6		

Punt Returns	no.	yds	avg	td	lg
Ragaini,Nico	9	96	10.7	0	17
Total	9	96	10.7	0	17
Opponents	4	46	11.5	0	36
Interceptions	no.	yds	avg	td	lg
Ojemudia,M.	2	11	5.5	0	14
Colbert,Djimon	1	6	6.0	0	6
Stone, Geno	1	0	0.0	0	0
Total	4	17	4.2	0	14
Opponents	3	0	0.0	0	0
Kick Returns	no.	yds	avg	td	lg
Smith-Marsette	5	111	22.2	0	37
Total	5	111	22.2	0	37
Opponents	7	115	16.4	0	24
Fumble Returns	no.	yds	avg	td	lg
Total	0	0	0.0	0	0
Opponents	1	15	15.0	0	15

# I owa Hawkeye Football I OWA Overall Individual Statistics (as of Oct 05, 2019) All games

				PAT				
Scoring	td	fg	kick	rush	rcv pass	dxp	saf	pts
Duncan, Keith	-	11-12	14-14	-		-	-	47
Smith-Marsette	4	-	-	-		-	-	24
Smith,Brandon	3	-	-	-		-	-	18
Sargent,Mekhi	2	-	-	-		-	-	12
Tracy,Tyrone	1	-	-	-		-	-	6
Petras, Spencer	1	-	-	-		-	-	6
Martin, Oliver	1	-	-	-		-	-	6
Stanley,Nate	1	-	-	-	- 0-1	-	-	6
Young, Toren	1	-	-	-		-	-	6
Ross, Brady	1	-	-	-		-	-	6
Total	15	11-12	14-14	-	- 0-1	-	-	137
Opponents	5	3-5	5-5	-		-	-	44

Total Offense	g	plays	rush	pass	total	avg/g
Stanley,Nate	5	192	-26	1225	1199	239.8
Sargent, Mekhi	5	61	311	0	311	62.2
Young, Toren	5	41	291	0	291	58.2
Goodson, Tyler	5	40	217	0	217	43.4
Smith-Marsette	5	5	43	0	43	8.6
Petras, Spencer	3	11	1	25	26	8.7
Kelly-Martin,I.	4	6	23	0	23	5.8
Tracy, Tyrone	5	1	9	0	9	1.8
Martin, Oliver	5	1	5	0	5	1.0
Ross, Brady	5	4	3	0	3	0.6
Ragaini,Nico	5	1	2	0	2	0.4
Team	1	3	-8	0	-8	-8.0
Total	5	368	871	1250	2121	424.2
Opponents	5	265	428	843	1271	254.2

Field Goals	fg pct. 01-19	20-29 30-39 40-49	50-99 lg bl	x Punting	no. yds avg lg ti	b fc i20 50+ blk
Duncan, Keith	11-12 91.7 1-1	3-3 1-2 6-6	0-0 49 0	Sleep-Dalton, M	20 859 43.0 57	2 7 6 6 0
				Total	20 859 43.0 57	2 7 6 6 0
FG Sequence	IOWA	Opponents		Opponents	37 1633 44.1 69	5 12 15 10 0
MIAMI	(21)	-				
RUTGERS	(46),(19),(43)	-		Kickoffs	no. yds avg tb o	b retn net ydln
Iowa State	(25),(40),(42),(39)	(26)		Shudak,Caleb	29 1613 55.6 12	0
Middle Tennessee	(49),39,(42)	(43)		Total	29 1613 55.6 12	0 16.4 41.3 23
Michigan	(22)	(28),58,34		Opponents	13 768 59.1 5	1 22.2 40.9 24

Numbers in (parentheses) indicate field goal was made.

# I owa Hawkeye Football I OWA Overall Defensive Statistics (as of Oct 05, 2019) All games

			Ta	ickles		Sacks	Pass d		· ·	Fumbles		blkd	
# Defensive Leaders	gp	ua	а	tot	tfl/yds	no-yds	int-yds	brup	qbh	rcv-yds	ff	kick	saf
34 Welch, Kristian	5	19	20	39	2.0-5	1.0-3			1				
32 Colbert, Djimon	5	15	12	27	1.5-2		1-6	2					
9 Stone, Geno	5	12	8	20	1.0-1		1-0	1			1		
8D Koerner, Jack	5	13	7	20				3		1-0	1		
57 Golston,C	5	12	6	18	2.0-10	1.0-7			3				
11 Ojemudia,M.	5	14	4	18			2-11	3					
49 Niemann, Nick	5	6	11	17	1.5-10				2				
54 Nixon, Daviyon	5	9	4	13	2.5-14	1.0-8			3				
2B Johnson, D.J.	5	10	3	13				2					
95 Lattimore,C.	5	6	5	11	1.0-5	1.0-5			2				
94 Epenesa, A.J.	5	5	4	9	2.0-17	2.0-17		2	5				
44 Benson, Seth	5	3	5	8									
7A Schulte, Austin	5	1	5	6									
91 Reiff, Brady	2	2	3	5					1				
52 Jones, Amani	5	3	2	5	1.0-11	1.0-11							
26 Merriweather, K.	1	2	3	5									
16 Roberts, Terry	5	2	3	5									
35 Wade,B.	5		4	4	0.5-1								
8 Hankins,Matt	2	2	2	4				2					
43 Doyle, Dillon	5	2	1	3							1		
97 VanValkenburg	4		3	3									
99 Shannon,Noah	3	2	1	3						1-0	1		
4A Belton, Dane	1		2	2									
1C Milani, John	5		2	2									
27 Harris, Jermari	2	2		2									
17 Young, Devonte	5	1	1	2						1-0			
3 Tracy, Tyrone	5	1		1									
3C Marchese, Henry	3		1	1									
68 Paulsen, Landan	5	1		1									
12 Smith, Brandon	5		1	1									
1 Dvorak, Wes	5		1	1									
Total	5	145	124	269	15-76	7-51	4-17	15	17	3-0	4		
Opponents	5	223	152	375	28-162	14-129	3-0	15	13	2-15	1		

# I owa Hawkeye Football I OWA Red-Zone Results (as of Oct 05, 2019) All games

## IOWA Inside Opponent Red-Zone

				Times	Times	Total		Rush	Pass	FGs		Failed	to sco	re inside	e RZ	
Date	Opponent		Score	In RZ	Scored	Pts	TDs	TDs	TDs	Made	FGA	Down	Int	Fumb	Half	Game
Aug 31, 2019	MIAMI	W	38-14	6	6	38	5	2	3	1	0	0	0	0	0	0
Sep 07, 2019	RUTGERS	W	30-0	3	3	13	1	0	1	2	0	0	0	0	0	0
Sep 14, 2019	at Iowa State	W	18-17	2	2	9	1	1	0	1	0	0	0	0	0	0
Sep 28, 2019	MIDDLE TENNESSEE	W	48-3	6	6	42	6	4	2	0	0	0	0	0	0	0
Oct 05, 2019	at Michigan	L	3-10	1	1	3	0	0	0	1	0	0	0	0	0	0
	Totals			18	18	105	13	7	6	5	0	0	0	0	0	0
	40 (400 00)									-						

18 of 18 (100.0%)

# Opponents Inside IOWA Red-Zone

				Times	Times	Total		Rush	Pass	FGs		Failed	to sco	re inside	RZ	
Date	Opponent		Score	In RZ	Scored	Pts	TDs	TDs	TDs	Made	FGA	Down	Int	Fumb	Half	Game
Aug 31, 2019	MIAMI	W	38-14	2	2	14	2	0	2	0	0	0	0	0	0	0
Sep 07, 2019	RUTGERS	W	30-0	0	0	0	0	0	0	0	0	0	0	0	0	0
Sep 14, 2019	at Iowa State	W	18-17	1	1	3	0	0	0	1	0	0	0	0	0	0
Sep 28, 2019	MIDDLE TENNESSEE	W	48-3	0	0	0	0	0	0	0	0	0	0	0	0	0
Oct 05, 2019	at Michigan	L	3-10	3	2	10	1	1	0	1	1	0	0	0	0	0
	Totals			6	5	27	3	1	2	2	1	0	0	0	0	0
	E of 4 (02 20/)															

5 of 6 (83.3%)

# I owa Hawkeye Football I OWA Combined Team Statistics (as of Oct 05, 2019) Conference games

Date * Sep 07, 2019 * Oct 05, 2019	Opponent RUTGERS at Michigan		W S		Att. 61808 11519
Rushing Young, Toren Sargent, Mekhi Goodson, Tyler Tracy, Tyrone Martin, Oliver Total Opponents	gp         att           2         17           2         20           2         16           2         1           2         1           2         69           2         55	gain loss 100 1 78 7 76 8 9 0 5 0 282 87 240 42	net avg 99 5.8 71 3.5 68 4.2 9 9.0 5 5.0 195 2.8 198 3.6	0 31 0 16 0 19 0 9 0 5 0 31	avg/g 49.5 35.5 34.0 4.5 2.5 97.5 99.0
Passing Stanley,Nate Petras,Spencer Total Opponents	gp eff 2 120.8 1 61.2 2 116.1 2 64.7	20 3-6-0 10 42-76-3	pct 55.7 50.0 55.3 45.3	yds td 496 3 8 0 504 3 194 0	lg avg/g 58 248.0 9 8.0 58 252.0 51 97.0
Receiving Ragaini, Nico Smith-Marsette Tracy, Tyrone Goodson, Tyler Smith, Brandon Sargent, Mekhi Martin, Oliver Kelly-Martin, I. Total Opponents	gp         no.           2         9           2         8           2         7           2         7           2         4           2         2           1         1           2         2           2         2	yds avg 67 7.4 173 21.6 68 9.7 61 8.7 67 16.8 33 8.2 10 5.0 25 25.0 504 12.0 194 8.1	td         lg           0         12           2         58           1         33           0         31           0         34           0         22           0         9           0         25           3         58           0         51	33.5 86.5 34.0 30.5 33.5 16.5 5.0 25.0	
Field Goals Duncan, Keith		pct. 01-19 20-3 0.0 1-1 1-	1 0-0		-99 lg blk -0 46 0
Scoring Duncan, Keith Smith-Marsette Tracy,Tyrone Total Opponents	td fg - 4-4 2 - 1 - 3 4-4 1 1-3	3-3 - - 3-3	PAT ush rcv    	pass dxp     	saf pts - 15 - 12 - 6 - 33 - 10
Score by Quarte IOWA Opponents	r <u>s 1st</u> 7 10	2nd 3rd 16 7 0 0	4th OT 3 0 0 0	<u>Total</u> 33 10	

Record: All games Conference Non-Conference	Overall 1-1 1-1 0-0	1 1	me -0 -0 -0	0 0	vay -1 -1 -0		eutral 0-0 0-0 0-0 0-0
Team Statistics FIRST DOWNS Rushing Passing Penalty RUSHING YARDAGE Rushing Attempts Average Per Rush Average Per Game TDs Rushing PASSING YARDAGE Comp-Att-Int Average Per Pass Average Per Catch Average Per Catch Average Per Game TDs Passing TOTAL OFFENSE Average Per Play Average Per Game KICK RETURNS: #-Y PUNT RETURNS: #-Y INT RETURNS: #-Yai FUMBLES-LOST PENALTIES-Yards PUNTS-AVG TIME OF POSSESSI 3RD-DOWN Conversi	ards Yards rds ON/Game ions			IOWA 41 13 22 6 195 69 2.8 97.5 0 504 2-76-3 6.6 12.0 252.0 3 349.5 1-37 6-65 3-3 1-1 12-97 3-42.9 35:48 8/30 3/6		18	OPP 18 9 1 198 55 3.6 99.0 1 194 -53-3 3.7 8.1 97.0 0 392 3-46 3-0 3-1 11-96 3-46.7 24:13 5/27 0/0
Interceptions Stone, Geno Ojemudia, M. Colbert, Djimon	no. 1 1 1	yds 0 -3 6	avg 0.0 -3.0 6.0	td 0 0 0	lg 0 0 6		
Punting Sleep-Dalton, M		yds a 558 42	vg lg 2.9 57		fc 3	i20 50+ 5 4	
Punt Returns Ragaini,Nico Total Opponents	no. 6 3	65	avg 10.8 10.8 15.3	td 0 0 0	lg 17 17 36		
Kick Returns Smith-Marsette Total Opponents	no. 1 1 2	yds 37 37 33	avg 37.0 37.0 16.5	td 0 0 0	lg 37 37 19		
All PurposegSmith-Marsette2Ragaini,Nico2Goodson, Tyler2Sargent,Mekhi2Young,Toren2Total2Opponents2	rush -1 0 68 71 99 195 198	rcv 173 67 61 33 0 504 194	pr 0 65 0 0 0 0 65 46	kr 37 0 0 0 0 37 33	ir 0 0 0 0 0 3 0	total 209 132 129 104 99 804 471	avg/g 104.5 66.0 64.5 52.0 49.5 402.0 235.5
Total Offense Stanley,Nate Young,Toren Sargent,Mekhi Goodson, Tyler Tracy,Tyrone Total Opponents	g 1 2 2 2 2 2 2 2 2 2	plays 83 17 20 16 1 145 108	rush -56 99 71 68 9 195 198	pass 496 0 0 0 504 194	4	40 22 99 4 71 3 68 3 9 99 34	g/g 0.0 9.5 5.5 4.0 4.5 9.5 6.0
acks Pass defer p-yds int-yds br 1.0-7		rc	Fumble :v-yds	f		blkd <u>kick</u>	saf

				Та	ckles		Sacks	Pass c	lefense		Fumbles		blkd	
##	Defensive Leaders	gp	ua	а	tot	tfl/yds	no-yds	int-yds	brup	qbh	rcv-yds	ff	kick	saf
34	Welch,Kristian	2	9	7	16	0.5-1				1				
57	Golston,C	2	8	4	12	2.0-10	1.0-7			2				
8D	Koerner, Jack	2	6	3	9				1			1		
49	Niemann,Nick	2	5	4	9	1.0-9				1				
32	Colbert,Djimon	2	5	4	9	0.5-1		1-6						
	Total	2	58	44	102	6-38	3-24	3-3	4	11	1-0	3		
	Opponents	2	89	54	143	19-92	9-70	3-0	7	6	1-0	1		

# I owa Hawkeye Football I OWA Overall Defensive Statistics (as of Oct 05, 2019) Conference games

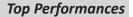
				Та	ickles		Sacks	Pass de	efens	e .	Fumbles		blkd	
#	Defensive Leaders	gp	ua	а	tot	tfl/yds	no-yds	int-yds b	orup	qbh	rcv-yds	ff	kick	saf
34	Welch,Kristian	2	9	7	16	0.5-1				1				
57	Golston,C	2	8	4	12	2.0-10	1.0-7			2				
8D	Koerner, Jack	2	6	3	9				1			1		
49	Niemann, Nick	2	5	4	9	1.0-9				1				
32	Colbert,Djimon	2	5	4	9	0.5-1		1-6						
9	Stone, Geno	2	6	2	8			1-0	1					
95	Lattimore,C.	2	2	3	5					1				
94	Epenesa, A.J.	2	3	2	5	2.0-17	2.0-17			4				
54	Nixon, Daviyon	2	4		4					2				
16	Roberts, Terry	2	1	2	3									
11	Ojemudia,M.	2	1	2	3			13	2					
2B	Johnson, D.J.	2	2	1	3									
43	Doyle, Dillon	2	2	1	3							1		
17	Young, Devonte	2	1	1	2									
7A	Schulte,Austin	2		2	2									
1C	Milani, John	2		1	1									
12	Smith, Brandon	2		1	1									
44	Benson,Seth	2		1	1									
35	Wade, B.	2		1	1									
1	Dvorak, Wes	2		1	1									
3	Tracy,Tyrone	2	1		1									
52	Jones,Amani	2	1		1									
99	Shannon, Noah	1	1		1						1-0	1		
8	Hankins,Matt	1		1	1									
	Total	2	58	44	102	6-38	3-24	3-3	4	11	1-0	3		
	Opponents	2	89	54	143	19-92	9-70	3-0	7	6	1-0	1		

@HawkeyeFootball vs. Penn State

Game-By-Game Statistics

	Ι	OV	VA	I	-00	TE	<b>3 A</b>	<b>[</b> ,]	
32 Bowl Game	es 11	Big Ten Cha	mpionships	27 Cor	sensus All-Ame	ricans 14	CFB Hall of F	ame Indu	uctees
Game	Score	First Downs	Rushing Att-Net	Pass. Yards	Passing ComAttInt	Total Offense	Punts- Avg.	Fum Lost	Pen. Yds.
Miami (Ohio)	14	11	25-59	186	17-27-1	245	7-42.9	0-0	10-77
at Iowa	38	26	41-213	252	21-30-0	465	1-31.0	1-1	5-32
Rutgers	0	5	23-78	47	10-27-2	125	10-47.6	1-1	7-61
at Iowa	30	23	39-194	244	19-34-0	438	6-48.3	0-0	4-37
Iowa	18	18	37-112	201	22-35-0	313	5-47.2	0-0	4-15
at Iowa State	17	20	19-91	327	25-35-0	418	4-39.2	2-2	4-21
Middle Tennessee	3	12	24-80	136	17-27-0	216	8-41.9	0-0	8-72
at Iowa	48	30	51-351	293	20-29-0	644	1-34.0	0-0	3-20
lowa	3	18	30-1	260	23-42-3	261	7-38.3	1-1	8-60
at Michigan	10	13	33-120	147	14-26-1	267	8-45.6	2-0	4-35





ла fottb 32 Bowl Games **11 Big Ten Championships 27** Consensus All-Americans 14 CFB Hall of Fame Inductees

13, Keith Duncan at Iowa State, 9/14/19

131, Toren Young vs. Middle Tennessee, 9/28/19

42 (23 comp.), Nate Stanley at Michigan, 10/5/19

23 (42 att.), Nate Stanley at Michigan, 10/5/19

6, 2X, last Nico Ragaini at Michigan, 10/5/19

113, Ihmir Smith-Marsette vs. Rutgers, 9/7/19

156, Mekhi Sargent vs. Miami (Ohio), 8/31/19

37, Ihmir Smith-Marsette at Michigan, 10/5/19

6, Keith Duncan vs. Middle Tennessee, 9/28/19

2.5, Daviyon Nixon vs. Middle Tennessee, 9/28/19

9, 2X, last Kristian Welch vs. Middle Tennessee, 9/28/19

1.0, 7X, last A.J. Epenesa/Chauncey Golston at Michigan, 10/5/19

1, 4X, last Geno Stone at Michigan, 10/5/19

17, Nico Ragaini at Michigan, 10/5/19

4, Keith Duncan at Iowa State, 9/14/19

48 vs. Middle Tennessee, 9/28/19

51 vs. Middle Tennessee, 9/28/19 351 vs. Middle Tennessee, 9/28/19

42 (23 comp.) at Michigan, 10/5/19

644 vs. Middle Tennessee, 9/28/19

80 vs. Middle Tennessee, 9/28/19

30 vs. Middle Tennessee, 9/28/19

0 vs. Rutgers, 9/7/19

41 vs. Rutgers, 9/7/19

49 vs. Rutgers, 9/7/19

5 vs. Rutgers, 9/7/19

125 vs. Rutgers, 9/7/19

19 at Iowa State, 9/14/19

59 vs. Miami (Ohio), 8/31/19

9 (26 att.) vs. Rutgers, 9/7/19

293 (20-of-29) vs. Middle Tennessee, 9/28/19

26 (14 comp.), 2X, last at Michigan, 10/5/19

23 (42 att.) at Michigan, 10/5/19

275, Nate Stanley vs. Middle Tennessee, 9/28/19

14, Mekhi Sargent, 2X, last vs. Middle Tennessee, 9/28/19

276 (17-25), Nate Stanley vs. Middle Tennessee, 9/28/19

# Individual

Points **Rushing Attempts** Yards Rushing Pass Attempts Pass Completions Yards Passing Receptions Yards Receiving Yards Total Offense All-Purpose Yards Yards Punt Returns Yards Kickoff Returns Field Goals Made Extra Points Interceptions Tackles Sacks TFL's

# Team Offense (Iowa highs)

Points **Rushing Attempts** Net Yards Rushing Pass Attempts Pass Completions Yards Passing Yards Total Offense **Total Plays First Downs** 

# Team Defense (Opponents lows)

Points **Rushing Attempts** Net Yards Rushing Pass Attempts Pass Completions Yards Passing Yards Total Offense **Total Plays First Downs** 

#### Longest Plays

Run	52	Toren Young vs. Middle Tennessee, 9/28/19
Reception	48	Ihmir Smith-Marsette vs. Rutgers, 9/7/19
Field Goal	49	Keith Duncan vs. Middle Tennessee, 9/28/19
Interception Return	14	Michael Ojemudia vs. Miami (Ohio), 8/31/19
Fumble Return		
Punt Return	17	Nico Ragaini at Michigan, 10/5/19
Kickoff Return	37	Ihmir Smith-Marsette at Michigan, 10/5/19
Scoring drive	97 (11 plays, 5:37)	vs. Rutgers, 9/7/19
Non-scoring drive	78 (13 plays, 1:45)	vs. Middle Tennessee, 9/28/19





A kickoff was returned for a TD... by Iowa - - Jordan Cotton (92 yards), vs. Penn State, 10/21/12 by an opponent - - Will Likely (100 yards), Maryland, 10/31/15

A punt was returned for a TD... by Iowa - - Kyle Groeneweg (returned 61 yards on PR), at Illinois, 11/17/18 by Iowa - - Paki O'Meara (returned 42 yards after block), vs. Eastern Illinois, 9/4/10 by an opponent - - Christian McCaffrey (63 yards), Stanford, 1/1/16 by an opponent - - Tremaine McCollum (returned six yards after block), Florida, 1/2/06

Two punts were returned for a TD . . . by Iowa - - Kevonte Martin-Manley (83 and 63 yards), vs. Western Michigan, 9/21/13

A punt was blocked . . . by Iowa - - A.J. Epenesa at Illinois, 11/17/18 by an opponent - - Jauan Wesley vs. Northern Illinois, 9/1/18

A punt was blocked and returned for a TD... by lowa -- Ben Niemann vs. Northwestern, 11/1/14 by an opponent -- Ryan Lewis (block), Pat Amara, Jr., return (TD) vs. Pittsburgh, 9/19/15

A field goal was blocked... by Iowa - - Anthony Nelson vs. Penn State, 9/23/17 by an opponent - - Rickey Neal vs. Northern Iowa, 9/15/18

An interception was returned for a TD... by Iowa - - Geno Stone (24 yards) at Penn State, 10/27/18 by an opponent - - Chauncey Gardner, Jr., (58 yards), vs. Florida, 1/2/17

Two interceptions were returned for a TD... by Iowa (individual) -- Josh Jackson (43 yards, 52 yards) at Wisconsin, 11/11/17 by Iowa (team) -- Josey Jewell (34 yards), Bo Bower (88 yards) vs. North Texas, 9/26/15

A fumble was returned for a TD... by Iowa - - A.J. Epenesa (19 yards) at Illinois, 11/17/18 by an opponent - - Blake Dueitt (35 yards), vs. Ball State, 9/6/14

A blocked PAT attempt was returned for a score ... by lowa - - D.J. Johnson (99 yards), at Penn State, 9/28/02 by an opponent - - Jason Simmons (85 yards), at Ohio State, 11/2/91

A safety was scored . . . by Iowa - - (2) at Penn State, 10/27/18 on Dominique Daffney blocked punt & PSU bad snap by an opponent - - Shareef Miller TFL on Akrum Wadley rush vs. Penn State, 9/23/17

A player rushed for over 200 yards . . . by Iowa - - Akrum Wadley (26-204), at Northwestern, 10/17/15 by an opponent - - Saquon Barkley (28-211), Penn State, 9/23/17

lowa had two 100 yard receivers... T.J.Hockenson (4-107-2), Noah Fant (4-101-1), at Indiana, 10/13/18

A player passed for over 300 yards . . . by Iowa - - Nate Stanley (320), at Indiana, 10/13/18 by an opponent - - Jacob Park (347), Iowa State, 9/9/17

A player scored four TDs . . . by Iowa - - Akrum Wadley (4 rush), at Northwestern, 10/17/15 by an opponent - - Darnell Autry (3 rush, 1 rec.), Northwestern, 11/9/96

A team rushed for over 400 yards . . . by lowa - - vs. Tulsa (408 yards), 9/13/97 by an opponent - - Indiana (433 yards), 9/30/00

A team passed for over 400 yards ... by lowa - - vs. Indiana (426 yards), 10/23/99 by an opponent - - Purdue (458 yards), 10/15/16

A team gained over 600 yards of total offense . . . by Iowa - - vs. Middle Tennessee (644 yards), 9/28/19 by an opponent - - Wisconsin (604 yards), 11/13/99

A team scored over 50 points . . . by lowa - - at Illinois (63 points), 11/17/18 by an opponent - - at Minnesota (51 points), 11/8/14

A team was held under 75 yards rushing . . . by lowa - - vs. Miami (Ohio) -- 25-59 yards, 8/31/19 by an opponent - - at Michigan -- 30-1 yard, 10/5/19

A team was held under 100 yards passing . . . by lowa - - Rutgers (47 yards), 9/7/19 by an opponent - - Maryland (86 yards), 10/20/18

A team was held at/under 200 yards of total offense . . . by lowa - - Rutgers (125 yards), 9/7/19 by an opponent - - vs. Mississippi State (199 yards), 1/1/19

lowa scored 3 or more non-offensive touchdowns . . . by lowa - - vs. Western Michigan (2 punts, 2 interceptions), 9/21/13

**Iowa recovered an onside kick . . .** by Iowa - - first quarter vs. Illinois, 10/7/17

# 125

# LARGEST MARGINS

# Iowa Victories

Opponent, Year So	core Mar.
Iowa Teachers, 1914 9	
Coe, 1908	2-0 92
Iowa Wesleyan, 1890 9	1-0 91
Cornell, 1904 88	8-0 88
Cornell, 191370	6-0 76
Des Moines, 1905 72	
Northwestern, 191378	
Grinnell, 1904 69	9-0 69
Iowa Teachers, 1900 68	8-0 68
Northern Iowa, 1997 60	6-0 66
Northwestern, 1981 64	4-0 64
at Illinois, 2018 63	3-0 63
Cornell, 1920 63	3-0 63
Indiana, 1997 62	2-0 62
UTEP, 1986 69	9-7 62
Grinnell, 1900 63	3-2 61
Washington ( Mo.), 1902 62	1-0 61
Knox, 1922	
Cornell, 1894 60	0-0 60
Indiana, 1913 60	0-0 60
North Dakota St., 1947 59	9-0 59
Illinois, 1985 59	9-0 59
Cornell, 1891 64	4-6 58
Illinois, 1899 58	
Drake, 1985 58	8-0 58
Upper Iowa, 1900 5	
Western Michigan, 2013 59	9-3 56
Ball State, 2005 50	
Coe, 1893	
Purdue, 1922 50	6-0 56
Utah State, 1957 70	
Minnesota, 2008 5!	
Ripon, 1928 62	1-6 55
lowa State, 1985 5	7-3 54
Northern Illinois, 1986 5	7-3 54
Cincinnati, 1990 63	3-10 53
Kansas State, 1959 53	3-0 53
Northwestern, 2002 62	
Kent State, 2001 52	
Minnesota, 1983 63	
Northern Illinois, 1991	
_	

# Iowa Defeats

<b>Opponent, year</b> Michigan, 1902 Illinois, 1902 Minnesota, 1903 Ohio State, 1950 Denver A.C., 1893 Nebraska, 1980 Michigan, 1971 Michigan, 1970 USC, 1976 Kansas, 1895 Minnesota, 1936 Notre Dame. 1967	.0-107 .0-80 .0-75 .0-67 .21-83 .0-58 .0-57 .7-63 .0-55 .0-55 .0-55 .0-54 .0-52	Mar. 107 80 75 67 62 58 57 56 55 55 55 54 52 50
Minnesota, 1936 Notre Dame, 1967 Illinois, 1973	6-56	



# **OFFENSE**

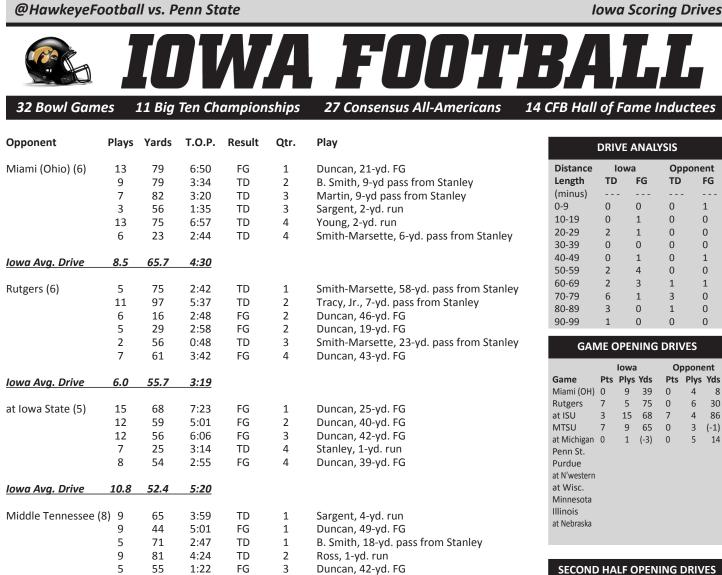
<b>Opponent</b> Miami (Ohio) Rutgers at Iowa State MTSU at Michigan Penn State Purdue at N'western at Wisconsin Minnesota Illinois at Nebraska	WR Smith Smith Smith Smith	<b>TE/WR</b> Wieting Tracy Ragaini Wieting Wieting	<b>LT</b> Jackson Wirfs Wirfs Jackson	LG La. Paulsen La. Paulsen La. Paulsen La. Paulsen La. Paulsen	C Linderbaum Linderbaum Linderbaum Linderbaum	Schott Banwart	<b>RT</b> Wirfs Le. Paulsen Le. Paulsen Le. Paulsen Wirfs	<b>QB</b> Stanley Stanley Stanley Stanley	RB Sargent Sargent Sargent Sargent	FB/TE Beyer Ross Wieting Ross Beyer	WR Smith-Marsette Smith-Marsette Smith-Marsette Tracy
Consec. Starts Career Starts	8 17	3 11	1 26	5 5	5 5	2 9	17 25	31 31	9 9	1 1	1 2
<b>DEFENSE</b>											
<b>Opponent</b> Miami (Ohio) Rutgers at Iowa State MTSU at Michigan Penn State Purdue at N'western at Wisconsin Minnesota Illinois at Nebraska	<b>RE</b> Epenesa Epenesa Epenesa Epenesa	Reiff Nixon Schulte	DT Lattimore Lattimore Lattimore Lattimore	LE Golston Golston Golston Golston	WLB Colbert Colbert Colbert Colbert	MLB Welch Welch Welch Welch	OLB/CASH Johnson Niemann Niemann Niemann	<b>CB</b> Ojemudia Ojemudia Ojemudia Ojemudia	Hankins Johnson Johnson	SS Stone Stone Stone Stone	FS Merriweather Koerner Koerner Koerner
Consec. Starts Career Starts	5 5	2 2	5 11	5 5	14 15	5 11	4 9	6 15	3 3	6 13	4 4

Offense Ca	reer Starts	Offensive Line	Cole Banwart (9)	Linebacker	Djimon Colbert (15)
Quarterback	Nate Stanley (31)		Alaric Jackson (26) Tyler Linderbaum (5)		D.J. Johnson (1) Amani Jones (1)
Wide Receiver	Tyrone Tracy, Jr. (2) Nico Ragaini (1) Brandon Smith (17)		Landan Paulsen (5) Levi Paulsen (7) Kyler Schott (2)		Nick Niemann (9) Kristian Welch (11)
	Ihmir Smith-Marsette (10)		Tristian Wirfs (25)	Defensive Back	Julius Brents (5) Matt Hankins (12)
Running Back	Ivory Kelly-Martin (6) Mekhi Sargent (9)	Defense Ca	reer Starts		D.J. Johnson (3) Jack Koerner (4)
	Toren Young (4)	Defensive End	A.J. Epenesa (5) Chauncey Golston (5)		Kaevon Merriweather (1) Riley Moss (6)
Fullback	Brady Ross (3)	Defensive Line	Cedrick Lattimore (11)		Michael Ojemudia (15) Geno Stone (13)
Tight End	Shaun Beyer (1) Nate Wieting (10)		Daviyon Nixon (1) Brady Reiff (2) Austin Schulte (2)		



Iowa Scoring Drives

8



		lowa		Op	opone	ent
Game	Pts	Plys	Yds	Pts	Plys	Yds
Miami (OH)	7	7	82	0	3	(-1)
Rutgers	0	6	32	0	3	5
at ISU	0	3	9	7	2	76
MTSU	3	5	55	0	5	4
at Michigan	0	8	39	0	5	22
Penn St.						
Purdue						
at N'western						
at Wisc.						
Minnesota						
Illinois						
at Nebraska						

	3rd Down and																										
	IOWA OPPONENTS																										
IOWA		DUT	1611	NATCH	1154	DCU	סווס	NIVA/	MIC				Toral			DUT	1611	MATCH	1154	DCU	סווס	NI14/	MIC	MAININI			TOTAL
YARDS	M-OH	RUT	ISU	MTSU	UIVI	PSU	PUR	NW	WIS	MINN	ILL	NEB	TOTAL	YARDS	M-OH	RUT	ISU	MTSU	UM	PSU	PUR	NW	WIS	MINN	ILL	NEB	TOTAL
1-3	3-6	1-3	4-6	4-8	0-1	0-0	0-0	0-0	0-0	0-0	0-0	0-0	12-24	1-3	2-3	1-3	2-2	0-1	1-2	0-0	0-0	0-0	0-0	0-0	0-0	0-0	6-11
4-6	5-7	1-4	2-5	3-3	3-5	0-0	0-0	0-0	0-0	0-0	0-0	0-0	14-24	4-6	1-5	1-2	0-1	3-3	2-5	0-0	0-0	0-0	0-0	0-0	0-0	0-0	7-16
7-9	0-0	0-2	2-4	1-2	0-1	0-0	0-0	0-0	0-0	0-0	0-0	0-0	3-9	7-9	0-1	0-6	0-2	0-2	0-2	0-0	0-0	0-0	0-0	0-0	0-0	0-0	0-13
10-14	0-0	0-4	1-2	2-3	1-5	0-0	0-0	0-0	0-0	0-0	0-0	0-0	4-14	10-14	1-2	0-3	1-4	0-2	0-2	0-0	0-0	0-0	0-0	0-0	0-0	0-0	2-13
15+	1-1	0-0	1-2	0-0	2-5	0-0	0-0	0-0	0-0	0-0	0-0	0-0	4-8	15+	0-1	0-0	0-0	0-4	0-2	0-0	0-0	0-0	0-0	0-0	0-0	0-0	0-7
TOTAL	9-14	2-13	10-19	10-16	6-17	0-0	0-0	0-0	0-0	0-0	0-0	0-0	37-79	TOTAL	4-12	2-14	3-9	3-12	3-13	0-0	0-0	0-0	0-0	0-0	0-0	0-0	15-60

Smith-Marsette, 14-yd. run

Petras, 1-yd. run

B. Smith, 10-yd. pass from Stanley



7

10

13

8.4

14

14.0

8.5

Plays: 15 (68 yards, 7:23) at Iowa State, 9/14/19 Yards: 97 (11 plays, 5:37) vs. Rutgers, 9/7/19

Iowa Avg. Drive

at Michigan (1)

Iowa Avg. Drive

Season Avg. (26)

LONGEST DRIVES

80

72

79

68.4

61

61.0

61.5

Time of Possession: 7:23 (15 plays, 68 yards) at Iowa State, 9/14/19

3:05

5:34

6:25

4:29

6:25

<u>6:25</u>

4:23

TD

TD

TD

hawkeyesports.com

3

4

4

youtube.com/gohawkstv



<u>Yards</u>	Туре	Player(s)	Opponent	R	Y LENGTH		BY PLAY	TVDE	
58	Pass	Nate Stanley to Ihmir Smith-Marsette	Rutgers	D	LENGTH				
52	Rush	Toren Young	MTSU	Yards	No.	TD	Туре	No.	TD
45	Pass	Nate Stanley to Nico Ragaini	Miami (Ohio)	20-29	14	1	Rushing	5	0
41	Pass	Nate Stanley to Mekhi Sargent	Miami (Ohio)	30-39	9	0	Passing	19	2
38	Pass	Nate Stanley to Brandon Smith	MTSU	40-49	2	0	Punt Returns	0	0
37	Kick Return	Ihmir Smith-Marsette	at Michigan	50-59	2	1	Kick Returns	3	0
35	Pass	Nate Stanley to Nico Ragaini	MTSU	60-69 70-79	0	0	Int. Returns	0	0
34	Pass	Nate Stanley to Brandon Smith	at Michigan	80-89	0	0	Fumble Returns	0	0
33	Pass	Nate Stanley to Tyrone Tracy, Jr.	MTSU	90+	0	0	Other	0	0
33	Pass	Nate Stanley to Tyrone Tracy, Jr.	MTSU	TOTAL	27	2	TOTAL	27	2
33	Pass	Nate Stanley to Tyrone Tracy, Jr.	Rutgers	101/12		-	101/12	-/	-
31	Pass	Nate Stanley to Tyler Goodson	at Michigan				AVC OF 2010		
31	Rush	Toren Young	Rutgers		LONG	JEST PL	AYS OF 2019		
28	Pass	Nate Stanley to Brandon Smith	at Iowa State	RUSHING					
27	Pass	Nate Stanley to Ihmir Smith-Marsette	at Michigan	52, Toren	Young vs. Mide	dle Tenne	ssee, 9/28/19		
27	Rush	Tyler Goodson	MTSU						
27	Pass	Nate Stanley to Shaun Beyer	MTSU		TOUCHDOWN		Mianai (Ohia) 0/21/1	0	
27	Pass	Nate Stanley to Ihmir Smith-Marsette	at Iowa State	2, iviekni S	argent/ loren	roung vs.	Miami (Ohio), 8/31/1	.9	
25	Rush	Tyler Goodson	MTSU	RECEIVING	5				
25	Pass	Nate Stanley to Ihmir Smith-Marsette	Rutgers		- Smith-Marsette	e vs. Rutg	ers, 9/7/19		
25	Pass	Nate Stanley to Ivory Kelly-Martin	Rutgers	,		0			
23	Pass	Nate Stanley to Ihmir Smith-Marsette	Rutgers	RECEIVING	G TOUCHDOW	'N			
22	Pass	Nate Stanley to Mekhi Sargent	at Michigan	48, Ihmir 9	Smith-Marsette	e vs. Rutg	ers, 9/7/19		
22	Rush	Mekhi Sargent	at Iowa State						
22	Kick Return	Ihmir Smith-Marsette	at Iowa State	PUNT RET		igon 10/5	- /10		
22	Pass	Nate Stanley to Tyrone Tracy	Miami (Ohio)	17, INICO R	againi at Mich	igan, 10/5	5/19		
20	Kick Return	Ihmir Smith-Marsette	MTSU	KICK RETU	IRN				

# **GAME-BY-GAME LONGEST PLAYS**

#### **IOWA**

- Yds Opponent Miami (Ohio)
- 45 58 Rutgers
- 28 at Iowa State
- 52 Middle Tennessee
- 37 at Michigan

Player(s) Nico Ragaini, reception Ihmir Smith-Marsette, reception (TD) Brandon Smith, reception Toren Young, rush Ihmir Smith-Marsette, kick return

23 73 at Iowa State Middle Tennessee 21

Yds

30

51 at Michigan

Rutgers

Opponent

Miami (Ohio)

**OPPONENT** 

Player(s)

Luke Mayock, reception Isaih Pacheco, reception Tarique Milton, reception (TD) Jimmy Marshall, rush Nico Collins, reception



37, Ihmir Smith-Marsette at Michigan, 10/5/19

14, Michael Ojemudia vs. Miami (Ohio), 8/31/19

57, Michael Sleep-Dalton vs. Rutgers, 9/7/19

49, Keith Duncan vs. Middle Tennessee, 9/28/19

INTERCEPTION RETURN

**FUMBLE RETURN** 

---

PUNT

FIELD GOAL

@HawkeyeFootball vs. Penn State



<b>IOWA BIG PL</b>	AYS									
	Rushir	ng		Passing				Special Tean	าร	
OPPONENT	20-29	30-39	40+	20-29	30-39	40-49	50+	FG BLK	ΧΡΤ Βικ	PUNT BLK
Miami (Ohio)	0	0	0	1	0	2	0	0	0	0
Rutgers	0	1	0	3	1	0	1	0	0	0
at Iowa State	1	0	0	2	0	0	0	0	0	0
MTSU	2	0	1	1	4	0	0	0	0	0
at Michigan	0	0	0	2	2	0	0	0	0	0
Penn State										
Purdue										
at Northwestern										
at Wisconsin										
Minnesota										
Illinois										
at Nebraska										
TOTALS	3	1	1	9	7	2	1	0	0	0

# **OPPONENT BIG PLAYS**

Rushing				Passing				Special Teams				
OPPONENT	20-29	30-39	40+	20-29	30-39	40-49	50+	FG BLK	ΧΡΤ ΒΙΚ	PUNT BLK		
Miami (Ohio)	0	0	0	3	1	0	0	0	0	0		
Rutgers	0	0	0	1	0	0	0	0	0	0		
at Iowa State	0	0	0	1	0	0	2	0	0	0		
MTSU	0	0	0	1	0	0	0	0	0	0		
at Michigan Penn State Purdue at Northwestern at Wisconsin Minnesota Illinois at Nebraska	0	0	0	1	0	0	1	0	0	0		
TOTALS	0	0	0	7	1	0	3	0	0	0		

# **TURNOVERS FORCED**

	lowa		Opponent								
OPPONENT	Fuм	INT	Тот	PTS OFF	MARGIN	FUM	INT	Тот	PTS OFF		
Miami (Ohio)	0	1	1	7	0	1	0	1	7		
Rutgers	1	2	3	6	+3	0	0	0	0		
at Iowa State	2	0	2	3	+2	0	0	0	0		
MTSU	0	0	0	0		0	0	0	0		
at Michigan	0	1	1	0	-3	1	3	4	3		
Penn State											
Purdue											
at N'western											
at Wisconsin											
Minnesota											
Illinois											
at Nebraska											
Totals	3	4	7	16	+2	2	3	5	10		



@HawkeyeFootball vs. Penn State



32 Bowl Games

11 Big Ten Championships

27 Consensus All-Americans

A FOOTBA

14 CFB Hall of Fame Inductees

		IOWA	DRIVE CH	ARTS				OPPONE	NT DRIVE	CHART	S
ΜΙΔΜΙ	(OHIO)					MIAM	I (OHIO)				
QTR. 1st	START IA 25	<b>Тіме</b> 15:00	<b>PLAYS-YDS</b> 9-39	<b>TOP</b> 4:28	<b>Result</b> Downs	QTR. 1st	START M 36	<b>Тіме</b> 10:32	PLAYS-YDS 4-8	<b>TOP</b> 2:25	<b>Result</b> Punt
	IA 18	8:07	13-79	6:50	FIELD GOAL		M 23	1:17	10-77	4:23	TOUCHDOWN
2nd	IA 21	11:54	9-79	3:34	TOUCHDOWN		M 21	8:20	8-27	4:21	Punt
	IA 20	3:59	3-(-6)	1:28	Punt		IA 45	2:31	3-4	1:53	Punt
3rd	IA 18	13:26	7-82	3:20	TOUCHDOWN		M 25	15:00	3-(-1)	1:34	Punt
	IA 44	8:00	3-56	1:35	TOUCHDOWN		M 25	10:06	5-4	2:06	Punt
4+6	IA 16	4:44	6-49	3:31	Fumble		M 25	6:25	5-35	1:41	Punt
4th	IA 25 M 23	12:53 5:47	13-75 6-23	6:57 2:44	TOUCHDOWN TOUCHDOWN		M 40 M 25	1:13 5:56	10-60 1-0	3:20 0:09	TOUCHDOWN Interception
	IA 11	0:52	2-10	0:52	Half		M 25	3:03	3-7	2:11	Punt
RUTGE	RS					RUTGE	RS				
QTR.	START	Тіме	PLAYS-YDS	ТОР	RESULT	QTR.	START	Тіме	PLAYS-YDS	ТОР	RESULT
1st	IA 25	15:00	5-75	2:42	TOUCHDOWN	1st	R 14	12:18	6-30	3:05	Punt
	IA 3	9:13	3-2	1:04	Punt		R 41	8:09	3-1	1:36	Punt
	IA 11	6:33	6-24	3:15	Punt		R 40	3:18	6-11	2:17	Punt
	IA 8	1:01	3-0	1:13	Punt	2nd	R 50	14:48	3-8	0:58	Punt
2nd	IA 3	13:50	11-97	5:37	TOUCHDOWN		R 25	8:13	3-(-9)	1:35	Punt
	R 44	6:38	6-16	2:48	FIELD GOAL		R 25	3:50	3-1	0:52	Interception
2	R 30	2:58	5-29	2:58	FIELD GOAL	3rd	R 25	15:00	3-5	2:09	Punt
3rd	IA 1 IA 2	12:51 8:19	6-32 7-43	3:02 3:41	Punt		R 26 R 9	9:49 4:38	4-24 3-1	1:30	Punt
	IA 2 IA 44	3:38	7-45 2-56	0:48	Punt TOUCHDOWN		R 25	4.58 2:50	5-1 7-21	1:00 3:03	Punt Interception
4th	IA 44 IA 14	3.38 14:47	7-61	3:42	FIELD GOAL	4th	R 25	11:05	3-4	1:22	Punt
	IA 19	9:43	4-23	1:36	Punt		R 1	8:07	3-7	2:13	Punt
	IA 48	5:54	10-24	4:59	Downs		R 28	0:55	2-11	0:42	Fumble
IOWAS	STATE					IOWA	STATE				
QTR.	START	TIME	PLAYS-YDS	TOP	RESULT	QTR.	START	ΤΙΜΕ	PLAYS-YDS	TOP	RESULT
1st	IA 25	15:00	15-68	7:23	FIELD GOAL	1st	ISU 14	7:33	5-86	1:49	TOUCHDOWN
	IA 13	5:39	3-6	0:57	Punt		ISU 34	4:42	6-29	2:57	Punt
	IA 20	1:45	7-30	3:21	Punt	2nd	ISU 20	13:24	7-32	3:49	Punt
2nd	IA 4	9:35	3-2	2:12	Punt	2	ISU 48	7:23	5-33	2:22	Fumble
2rd	IA 19 IA 27	5:01	12-59 3-9	5:01 1:39	FIELD GOAL	3rd	ISU 24	14:56	2-76	0:53	TOUCHDOWN
3rd	IA 27 IA 20	13:58 8:21	3-9 12-56	6:06	Punt FIELD GOAL		ISU 13 ISU 6	12:19 2:09	8-45 3-0	3:58 1:45	Punt Punt
	ISU 25	0:24	7-25	3:14	TOUCHDOWN	4th	ISU 25	12:10	13-66	4:24	FIELD GOAL
4th	IA 25	7:46	8-54	2:55	FIELD GOAL		ISU 25	4:51	6-36	2:51	Downs
	IA 39	2:00	3-(-3)	0:31	Punt						
	ISU 22	1:29	3-(-8)	1:29	Half						
יחטוא	E TENNES	SCEE					E TENNE	CCEE			
QTR.	E LEININES START	TIME	PLAYS-YDS	ТОР	RESULT	QTR.	START	TIME	PLAYS-YDS	ТОР	RESULT
1st	IA 35	15:00	9-65	3:59	TOUCHDOWN	1st	M 25	11:01	3-(-1)	1:06	Punt
130	IA 25	9:55	9-44	5:01	FIELD GOAL	130	M 25	4:54	3-8	1:52	Punt
	IA 29	3:02	5-71	2:47	TOUCHDOWN		M 25	0:15	6-20	2:18	Punt
2nd	IA 19	12:57	9-81	4:24	TOUCHDOWN	2nd	M 25	8:33	6-32	3:21	Punt
	IA 8	5:12	3-(-1)	1:35	Punt		141	3:37	3-(-5)	1:50	Punt
	IA 1	1:47	13-78	1:45	Missed FG	3rd	M 25	15:00	5-4	2:46	Punt
3rd	IA 21	12:14	5-55	1:22	FIELD GOAL		M 25	10:52	13-49	5:28	FIELD GOAL
	IA 20	5:24	7-80	3:05	TOUCHDOWN		M 25	2:19	3-4	1:44	Punt
<b>4</b> .1	IA 28	0:35	10-72	5:34	TOUCHDOWN	4th	M 25	10:01	7-17	2:49	Punt
4th	IA 21	7:12	13-79	6:25	TOUCHDOWN						





32 Bowl Games

11 Big Ten Championships

27 Consensus All-Americans

A FOOTB

14 CFB Hall of Fame Inductees

4

**Drive Charts** 

	IOWA DRIVE CHARTS														
місні	MICHIGAN														
QTR.	START	TIME	PLAYS-YDS	TOP	RESULT										
1st	IA 21	13:48	1-(-3)	0:07	Fumble										
	IA 25	12:19	4-17	1:42	Punt										
	IA 50	8:33	3-(-2)	1:47	Punt										
	IA 39	6:05	2-4	0:52	Interception										
	IA 35	3:43	14-61	6:25	FIELD GOAL										
2nd	IA 20	9:36	9-38	4:07	Punt										
	IA 48	3:37	5-19	2:08	Interception										
3rd	IA 25	15:00	8-39	3:45	Interception										
	IA 20	8:44	5-5	3:37	Punt										
	IA 33	1:13	4-28	1:26	Punt										
4th	IA 20	11:01	4-7	2:47	Punt										
	IA 33	7:08	6-16	4:16	Punt										
	IA 43	1:35	8-12	0:58	Downs										

		OPPONE	ENT DRIVE	CHART	S
МІСНІ	GAN				
QTR.	START	TIME	PLAYS-YDS	TOP	RESULT
1st	M 25	15:00	5-14	1:12	Punt
	IA 18	13:41	4-8	1:22	FIELD GOAL
	M 30	10:37	6-70	2:04	TOUCHDOWN
	M 40	6:46	2-5	0:41	Interception
	M 31	5:13	3-4	1:30	Punt
2nd	M 29	12:18	5-17	2:42	Punt
	M 14	5:29	3-0	1:52	Punt
	M 4	1:29	6-56	1:29	Missed FG
3rd	M 30	11:15	5-22	2:31	Punt
	M 19	5:07	6-6	3:54	Punt
4th	M 20	14:47	10-64	3:46	Missed FG
	M 40	8:14	3-2	1:06	Punt
	M 15	2:52	3-8	1:17	Punt





# PASSING

#### Peyton Mansell (So.)

Att: 3 vs. UNI (9/15/18) Comp: 2, 2X, last vs. UNI (9/15/18) Yards: 35 vs. Northern Illinois (9/1/18) Long: 30 vs. Northern Illinois (9/1/18)

#### Nate Stanley (Sr.)

Att: 49 at Penn State (10/27/18) Comp: 27, 2X, last vs. Northwestern (11/10/18) Yards: 333 at Iowa State (9/9/17) TDs: 6 at Indiana (10/13/18) Long: 75 vs. Mississippi State (1/1/19)

#### Spencer Petras (RS Fr.)

Att: 6 vs. Rutgers (9/7/19) Comp: 3, 2X, last vs. MTSU (9/28/19) Yards: 17 vs. MTSU (9/28/19) Long: 9 vs. Rutgers (9/7/19)

#### Colten Rastetter (Sr.)

Att: 1, 4X, last vs. Nebraska (11/23/18) Comp: 1, 4X, last vs. Nebraska (11/23/18) Yards: 18 vs. Ohio State (11/4/17) TD: 1 at Penn State (10/27/18)

## **RUSHING**

Max Cooper (Jr.) Att: 1 at Indiana (10/13/18) Yards: 9 at Indiana (10/13/18) Long: 9 at Indiana (10/13/18)

#### Tyler Goodson (Fr.)

Att: 12 vs. MTSU (9/28/19) Yards: 97 vs. MTSU (9/28/19) Long: 27 vs. MTSU (9/28/19)

#### Ivory Kelly-Martin (Jr.)

Att: 24 vs. Maryland (10/20/18) Yards: 98 vs. Maryland (10/20/18) Long: 57 at Nebraska (11/24/17) TD: 2 vs. North Texas (9/16/17)

Peyton Mansell (So.) Att: 3 vs. Maryland (10/20/18) Yards: 17 vs. Maryland (10/20/18) TD: 1 vs. Northern Illinois (9/1/18) Long: 16 vs. Maryland (10/20/18)

#### Oliver Martin (So.)

Att: 1 vs. Rutgers (9/7/19) Yards: 5 vs. Rutgers (9/7/19) Long: 5 vs. Rutgers (9/7/19)

#### Turner Pallissard (RS Fr.) Att: 1 vs. MTSU (9/28/19)

# Spencer Petras (RS Fr.)

Att: 1 vs. MTSU (9/28/19) Yards: 1 vs. MTSU (9/28/19) Long: 1 vs. MTSU (9/28/19) TD: 1 vs. MTSU (9/28/19)

Monte Pottebaum (RS Fr.) Att: 1 vs. MTSU (9/28/19)

#### Nico Ragaini (RS Fr.)

Att: 1 vs. Miami, Ohio (8/31/19) Yards: 2 vs. Miami, Ohio (8/31/19) Long: 2 vs. Miami, Ohio (8/31/19)

#### Colton Rastetter (Sr.)

Att: 1 vs. Ohio State (11/4/17) Yards: 7 vs. Ohio State (11/4/17) Long: 7 vs. Ohio State (11/4/17)

#### Brady Ross (Sr.)

Att: 2, 2X, last vs. Miami, Ohio (8/31/19) Yards: 5, 2X, last at Minnesota (10/6/18) Long: 5 at Minnesota (10/6/18) TD: 1 vs. MTSU (9/28/19)

#### Mekhi Sargent (Jr.)

Att: 26 vs. Nebraska (11/23/18) Yards: 173 vs. Nebraska (11/23/18) Long: 32 vs. Nebraska (11/23/18) TD: 2, 3X, last at Illinois (11/17/18)

Ihmir Smith-Marsette (Jr.) Att: 2, 2X, last vs. MTSU (9/28/19) Yards: 28 vs. MTSU (9/28/19) Long: 20 vs. Wisconsin (9/22/18) TD: 1 vs. MTSU (9/28/19)

#### Nate Stanley (Sr.)

Att: 8, 2X, last at Michigan (10/5/19) Yards: 20 vs. Miami, Ohio (8/31/19) Long: 16 vs. Miami, Ohio (8/31/19) TD: 1, 2X, last at Iowa State (9/14/19)

#### Tyrone Tracy, Jr. (RS Fr.)

Att: 1, 2X, last vs. Rutgers (9/7/19) Yards: 9 vs. Rutgers (9/7/19) Long: 9 vs. Rutgers (9/7/19)

#### Tristan Wirfs (Jr.)

Att: 1 at Penn State (10/27/18) Yards: 15 at Penn State (10/27/18) Long: 15 at Penn State (10/27/18)

#### Toren Young (Jr.)

Att: 21 vs. Iowa State (9/8/18) Yards: 131 vs. MTSU (9/28/19) Long: 52 vs. MTSU (9/28/19) TD: 2 at Illinois (11/17/18)

#### RECEIVING

# Shaun Beyer (Jr.)

Catches: 3 vs. Miami, Ohio (8/31/19) Yards: 30 vs. Miami, Ohio (8/31/19) Long: 27 vs. MTSU (9/28/19)

#### Max Cooper (Jr.)

Catches: 1, 3X, last vs. UNI (9/15/18) Yards: 7 vs. UNI (9/15/18) Long: 7 vs. UNI (9/15/18)

#### A.J. Epenesa (Jr.)

Catches: 1 at Michigan State (9/30/17) Yards: 15 at Michigan State (9/30/17) Long: 15 at Michigan State (9/30/17)

#### Tyler Goodson (Fr.)

Catches: 5 at Michigan (10/5/19) Yards: 62 at Michigan (10/5/19) Long: 31 at Michigan (10/5/19)

#### Ivory Kelly-Martin (Jr.)

Catches: 3 vs. Northwestern (11/10/18) Yards: 40 at Minnesota (10/6/18) TD: 1 vs. Illinois (10/7/17) Long: 25, 2X, last vs. Rutgers (9/7/19)

#### Oliver Martin (So.)

Catches: 2, 2X, last vs. Rutgers (9/7/19) Yards: 14 vs. Miami, Ohio (8/31/19) Long: 9, 2X, last vs. Rutgers (9/7/19) TD: 1 vs. Miami, Ohio (8/31/19)

#### Nico Ragaini (RS Fr.)

Catches: 6 at Michigan (10/5/19) Yards: 46 at Michigan (10/5/19) Long: 45 vs. Miami, Ohio (8/31/19)

#### Brady Ross (Sr.)

Catches: 1, 7X, last vs. Miami, Ohio (8/31/19) Yards: 11 vs. Wisconsin (9/22/18) Long: 11 vs. Wisconsin (9/22/18)

Mekhi Sargent (Jr.) Catches: 4, 2X, last vs. Miami, Ohio (8/31/19) Yards: 65 vs. Miami, Ohio (8/31/19) TD: 1 vs. Nebraska (11/23/18) Long: 48 vs. UNI (9/15/18)

#### Brandon Smith (Jr.)

Catches: 6 vs. MTSU (9/28/19) Yards: 71 vs. MTSU (9/28/19) TD: 2 vs. MTSU (9/28/19) Long: 34 at Michigan (10/5/19)

#### Ihmir Smith-Marsette (Jr.)

Catches: 4, 7X, last at Michigan (10/5/19) Yards: 113 vs. Rutgers (9/7/19) TD: 2, 2X, last vs. Rutgers (9/7/19) Long: 60 at Minnesota (10/6/18)

#### Tyrone Tracy, Jr. (RS Fr.)

Catches: 4 at Michigan (10/5/19) Yards: 85 vs. MTSU (9/28/19) TD: 1 vs. Rutgers (9/7/19) Long: 33, 2X, last vs. MTSU (9/28/19)

#### Nate Wieting (Sr.)

Catches: 2 at Iowa State (9/14/19) Yards: 30 vs. Northern Illinois (9/1/18) Long: 30 vs. Northern Illinois (9/1/18)

#### Toren Young (Jr.)

Catches: 2, 2X, last vs. Mississippi St. (1/1/19) Yards: 23 at Northwestern (10/21/17) TD: 1 at Indiana (10/13/18) Long: 23 at Northwestern (10/21/17)





# DEFENSE

Dane Belton (Fr.) Tackles: 2 vs. MTSU (9/28/19) Asst: 2 vs. MTSU (9/28/19)

Seth Benson (RS Fr.) Tackles: 4 vs. Miami, Ohio (8/31/19) Solo: 2 vs. Miami, Ohio (8/31/19) Asst: 2, 2X, last at Iowa State (9/14/19)

Shaun Beyer (Jr.) Tackles: 1 at Penn State (10/27/18)

Solo: at Penn State (10/27/18)

#### Julius Brents (So.)

Tackles: 4 vs. Wisconsin (9/22/18) Solo: 3 at Penn State (10/27/18) Asst: 2, 2X, last at Minnesota (10/6/18) INT: 1 at Minnesota (10/6/18) PB: 2 at Minnesota (10/6/18)

#### Djimon Colbert (So.)

Tackles: 8, 3X, last at Iowa State (9/14/19) Solo: 6 vs. Miami, Ohio (8/31/19) Asst: 5, 2X, last at Iowa State (9/14/19) INT: 1 vs. Rutgers (9/7/19) TFL: 1, 2X, last vs. Miami, Ohio (8/31/19) PB: 1, 2X, last vs. Miami, Ohio (8/31/19)

#### Max Cooper (Jr.)

Tackles: 1 vs. UNI (9/15/18) Solo: 1 vs. UNI (9/15/18)

#### Dillon Doyle (RS Fr.)

Tackles: 2 vs. Rutgers (9/7/19) Solo: 1, 2X, last at Michigan (10/5/19) Asst: 1, 3X, last vs. Rutgers (9/7/19) FF: 1 at Michigan (10/5/19)

#### Wes Dvorak (Sr.)

Tackles: 1, 3X, last vs. Rutgers (9/7/19) Solo: 1 vs. Ohio State (11/4/17) Asst: 1, 2X, last vs. Rutgers (9/7/19)

#### A.J. Epenesa (Jr.)

Tackles: 8 at Illinois (11/17/18) Solo: 5 at Illinois (11/17/18) Asst: 3, 2X, last at Illinois (11/17/18) Sacks: 2 vs. Iowa State (9/8/18) TFL: 3.5 at Illinois (11/17/18) FF: 1, 5X, last vs. Mississippi State (1/1/19) FR: 1 at Illinois (11/17/18) QH: 4 vs. Rutgers (9/7/19) PB: 1, 7X, last vs. MTSU (9/28/19) Punt Block: 1 at Illinois (11/17/18)

Chauncey Golston (Jr.) Tackles: 8 at Michigan (10/5/19) Solo: 5 at Michigan (10/5/19) Asst: 3, 4X, last at Michigan (10/5/19) Sack: 1, 4X, last at Michigan (10/5/19) TFL: 2, 2X, last at Michigan (10/5/19) FR: 1, 3X, last vs. Mississippi State (1/1/19) INT: 1 vs. Mississippi State (1/1/19) QH: 2 at Michigan (10/5/19) PB: 1 at Illinois (11/17/18)

#### Matt Hankins (Jr.)

Tackles: 10 vs. Nebraska (11/23/18) Solo: 7, 2X, last vs. Mississippi State (1/1/19) Asst: 4 vs. Boston College (12/27/17) PB: 2 vs. Miami, Ohio (8/31/19)

Jermari Harris (Fr.) Tackles: 2 vs. MTSU (9/28/19) Solo: 2 vs. MTSU (9/28/19)

#### D.J. Johnson (RS Fr.)

Tackles: 8 at Iowa State (9/14/19) Solo: 6 at Iowa State (9/14/19) Asst: 2 at Iowa State (9/14/19) PB: 2 at Iowa State (9/14/19)

#### Amani Jones (Sr.)

Tackles: 9 at Minnesota (10/6/18) Solo: 5 at Minnesota (10)/6/18) Asst: 4 at Minnesota (10/6/18) Sack: 1, 2X, last vs. Miami, Ohio (8/31/19) TFL: 2 at Minnesota (10/6/18) PB: 1 at Purdue (10/15/16)

#### Ivory Kelly-Martin (Jr.)

Tackles: 1, 4X, last at Wisconsin (11/11/17) Solo: 1, 2X, last at Wisconsin (11/11/17) Asst: 1, 2X, last vs. Minnesota (10/28/17)

#### Jack Koerner (So.)

Tackles: 8 at Iowa State (9/14/19) Solo: 5 at Iowa State (9/14/19) Asst: 3 at Iowa State (9/14/19) FF: 1 at Michigan (10/5/19) FR: 1 at Iowa State (9/14/19) PB: 2 at Iowa State (9/14/19)

#### Cedrick Lattimore (Sr.)

Tackles: 5 vs. Miami, Ohio (8/31/19) Solo: 3, 3X, last vs. Miami, Ohio (8/31/19) Asst: 3 vs. Boston College (12/27/17) Sack: 1, 4X, last vs. MTŠU (9/28/19) TFL: 1, 4X, last vs. MTSU (9/28/19) FF: 1 at Illinois (11/19/16) QH: 1, 4X, last vs. MTSU (9/28/19)

Peyton Mansell (So.) Tackles: 1 vs. UNI (9/15/18) Solo: 1 vs. UNI (9/15/18)

#### Henry Marchese (RS Fr.)

Tackles: 1 at Iowa State (9/14/19) Asst: 1 at Iowa State (9/14/19)

#### Kaevon Merriweather (So.)

Tackles: 5 vs. Miami, Ohio (8/31/19) Solo: 2 vs. Miami, Ohio (8/31/19) Asst: 3 vs. Miami, Ohio (8/31/19) PB: 1 vs. Miami, Ohio (8/31/19)

#### John Milani (Sr.)

Tackles: 2, 3X, last at Illinois (11/17/18) Solo: 2 at Purdue (11/3/18) Asst: 1, 6X, last at Iowa State (9/14/19)

#### Riley Moss (So.)

Tackles: 6 at Indiana (10/13/18) Solo: 6 at Indiana (10/13/18) Asst: 2 vs. Maryland (10/20/18) INT: 2 at Minnesota (10/6/18) PB: 2 vs. Maryland (10/20/18)

#### Nick Niemann (Jr.)

Tackles: 10 vs. Wisconsin (9/22/18) Solo: 4 vs. Northern Illinois (9/1/18) Asst: 7 vs. Wisconsin (9/22/18) Sack: 1 vs. Iowa State (9/8/18) TFL: 1, 3X, last at Michigan (10/5/19) QH: 1, 3X, last at Iowa State (9/14/19)

#### Daviyon Nixon (So.)

Tackles: 7 vs. MTSU (9/28/19) Solo: 5 vs. MTSU (9/28/19) Asst: 2 vs. MTSU (9/28/19) Sack: 1 vs. MTSU (9/28/19) TFL: 2.5 vs. MTSU (9/28/19) QH: 1, 3X, last at Michigan (10/5/19)

#### Michael Ojemudia (Sr.)

Tackles: 8, 2X, last vs. Mississippi State (1/1/19) Solo: 6, 2X, last vs. MTSU (9/28/19) Asst: 4, 2X, last vs. Wisconsin (9/22/18) TFL: 0.5 vs. Wisconsin (9/22/18) INT: 1, 5X, last vs. Rutgers (9/7/19) PB: 2, 2X, last vs. Nebraska (11/23/18)

#### Landan Paulsen (Sr.)

Tackles: 1 vs. Miami, Ohio (8/31/19) Solo: 1 vs. Miami, Ohio (8/31/19)

#### Brady Reiff (Sr.)

Tackles: 5 vs. Miami, Ohio (8/31/19) Solo: 3 vs. Miami, Ohio (8/31/19) Asst: 3 at Wisconsin (11/11/17) Sack: 1, 2X, last vs. UNI (9/15/18) TFL: 1, 2X, last vs. UNI (9/15/18) INT: 1 vs. Wyoming (9/2/17) QH: 1, 2X, last vs. Miami, Ohio (8/31/19) PB: 1, 3X, last vs. Purdue (11/18/17) FF: 1 vs. Ohio State (11/4/17)

#### Terry Roberts (RS Fr.)

Tackles: 2, 2X, last at Michigan (10/5/19) Solo: 1, 2X, last at Michigan (10/5/19) Asst: 1, 3X, last at Michigan (10/5/19)

#### Brady Ross (Sr.)

Tackles: 2 vs. Boston College (12/27/17) Solo: 1, 7X, last at Minnesota (10/6/18) Asst: 1 vs. Boston College (12/27/17) FR: 1 vs. Michigan (11/12/16)

# Mekhi Sargent (Jr.)

Tackles: 1 at Illinois (11/17/18) Solo: 1 at Illinois (11/17/18)

#### Austin Schulte (Jr.)

Tackles: 2, 3X, last at Michigan (10/5/19) Solo: 1 at Iowa State (9/14/19) Asst: 2, 2X, last at Michigan (10/5/19)

#### Noah Shannon (RS Fr.)

Tackles: 1, 3X, last vs. MTSU (9/28/19) Solo: 1, 2X, last vs. MTSU (9/28/19) Asst: 1 vs. Miami, Ohio (8/31/19) FF: 1 vs. Rutgers (9/7/19) FR: 1 vs. Rutgers (9/7/19)

#### Brandon Smith (Jr.)

Tackles: 1 at Michigan (10/5/19) Asst: 1 at Michigan (10/5/19)





Ihmir Smith-Marsette (Jr.) Tackles: 1 at Minnesota (10/6/18) Solo: 1 at Minnesota (10/6/18)

Nate Stanley (Sr.) Tackles: 1, 2X, last vs. Mississippi State (1/1/19) Solo: 1, 2X, last vs. Mississippi State (1/1/19)

#### Geno Stone (Jr.)

Tackles: 8, 2X, last at Iowa State (9/14/19) Solo: 7 at Purdue (11/3/18) Asst: 6 at Nebraska (11/24/17) TFL: 1, 2X, last at Iowa State (9/14/19) FF: 1, 2X, last at Iowa State (9/14/19) INT: 1, 6X, last at Michigan (10/5/19) PB: 1, 3X, last at Michigan (10/5/19)

#### Jackson Subbert (Sr.)

Tackles: 1, 2X, last at Minnesota (10/6/18) Solo: 1, 2X, last at Minnesota (10/6/18)

# Tyrone Tracy, Jr. (RS Fr.) Tacklles: 1 at Michigan (10/5/19) Solo: 1 at Michigan (10/5/19)

Zach VanValkenburg (Jr.) Tackles: 3 vs. MTSU (9/28/19) Asst: 3 vs. MTSU (9/28/19)

#### Barrington Wade (Jr.)

Tackles: 3 vs. MTSU (9/28/19) Solo: 1 vs. Northwestern (11/10/18) Asst: 3 vs. MTSU (9/28/19) TFL: .5 vs. MTSU (9/28/19)

#### Kristian Welch (Sr.)

Tackles: 11 vs. Northern Illinois (9/1/18) Solo: 7 vs. Northern Illinois (9/1/18) Asst: 5 vs. MTSU (9/28/19) Sacks: 1, 2X, last at Iowa State (9/14/19) TFL: 1, 2X, last at Iowa State (9/14/19) FF: 1 vs. Northern Illinois (9/1/18) INT: 1, 2X, last at Illinois (11/17/18) FR: 1 vs. UNI (9/15/18) QH: 1 vs. Rutgers (9/7/19) PB: 1 at Indiana (10/13/18)

## Tristan Wirfs (Jr.)

Tackles: 1 at Penn State (10/27/18) Solo: at Penn State (10/27/18)

#### Devonte Young (Sr.)

Tackles: 2 vs. Rutgers (9/7/19) Solo: 1, 3X, last vs. Rutgers (9/7/19) Asst: 1, 3X, last vs. Rutgers (9/7/19) FR: 1 at Iowa State (9/14/19)

# PUNT RETURNS

Max Cooper (Jr.) Returns: 1 at Nebraska (11/24/17) Yards: 12 at Nebraska (11/24/17) Long: 12 at Nebraska (11/24/17)

#### Nico Ragaini (RS Fr.)

Returns: 4 at Michigan (10/5/19) Yards: 54 at Michigan (10/5/19) Long: 17 at Michigan (10/5/19)

## KICKOFF RETURNS

#### Amani Jones (Sr.)

Returns: 1 at Michigan State (9/30/17) Yards: 15 at Michigan State (9/30/17) Long: 15 at Michigan State (9/30/17)

#### Ivory Kelly-Martin (Jr.)

Returns: 3, 3X, last at Wisconsin (11/11/17) Yards: 67 vs. Penn State (9/23/17) Long: 35 at Michigan State (9/30/17)

#### Brady Ross (Sr.)

Returns: 1, 2X, last at Purdue (10/15/16) Yards: 13 vs. North Dakota St. (9/17/16) Long: 13 vs. North Dakota St. (9/17/16)

#### Ihmir Smith-Marsette (Jr.)

Returns: 5 vs. Mississippi State (1/1/19) Yards: 150 vs. Mississippi State (1/1/19) Long: 74 at Nebraska (11/24/17)

#### Devonte Young (Sr.)

Returns: 1, 3X, last vs. Nebraska (11/23/18) Yards: 24 at Indiana (10/13/18) Long: 24 at Indiana (10/13/18)

# **SPECIALISTS**

Keith Duncan (Jr.) FG: 4 at Iowa State (9/14/19) FGA: 4 at Iowa State (9/14/19) PAT: 7 at Purdue (10/15/16) Long: 49 vs. MTSÙ (9/28/19)

#### Ryan Gersonde (So.)

Punts: 5, 2X, last vs. Minnesota (10/28/17) Yards: 263 at Northwestern (10/21/17) Avg.: 52.6 at Northwestern (10/21/17) Long: 61 at Northwestern (10/21/17)

#### Colten Rastetter (Sr.)

Punts: 9 at Wisconsin (11/11/17) Yards: 362 at Wisconsin (11/11/17) Avg.: 55.0 at Northwestern (10/21/17) Long: 69 vs. Northern Illinois (9/1/18)

Michael Sleep-Dalton (Sr.) Punts: 7 at Michigan (10/5/19) Yards: 290 vs. Rutgers (9/7/19) Avg: 48.3 vs. Rutgers (9/7/19) Long: 57 vs. Rutgers (9/7/19)

Nate Stanley (Sr.) Punts: 1, 5X, last at Illinois (11/17/18) Yards: 47 vs. Ohio State (11/4/17) Avg. 47.0 vs. Ohio State (11/4/17) Long: 47 vs. Ohio State (11/4/17)



WA FOOTBA 32 Bowl Games 11 Big Ten Championships **27** Consensus All-Americans 14 CFB Hall of Fame Inductees MOST POINTS MOST RUSHING YARDS MOST PASSING YARDS 63 at Illinois.....11-17-18 1 62 vs. North Texas ......9-25-15 2. 2. 2. 62 vs. Northwestern.....11-9-02 365 vs. Minnesota......11-16-02 3. 4 4. 351 vs. Middle Tennessee ......9-28-19 4. 377 vs. Minnesota......11-19-05 5. 318 at Purdue......11-9-13 5. 364 at Minnesota ...... 11-18-06 57 vs. Akron ......8-31-02 6. 313 at Nebraska ..... 11-24-17 6. 357 vs. Purdue ......10-8-05 7 56 at Nebraska ......11-24-17 7. 304 at Illinois.....11-15-14 56 vs. Ball State ......9-3-05 8. 301 vs. Illinois......10-1-05 FEWEST PASSING YARDS ALLOWED 56 vs. Buffalo......9-6-03 300 vs. Utah State ......9-21-02 12 vs. Georgia Tech ......1-5-10 9. 10. 298 vs. Missouri State ......9-7-13 2. 47 vs. Rutgers ......9-7-19 FEWEST POINTS ALLOWED FEWEST RUSHING YARDS ALLOWED 0 vs. Rutgers ......9-7-19 54 vs. Northern Illinois......9-1-12 -13 vs. Kent State ......9-4-04 56 vs. Ball State ......9-26-10 0 at Illinois.....11-17-18 6 vs. Northern Iowa ......9-15-18 58 vs. Buffalo......9-6-03 0 vs. Maryland......10-20-18 2. 6. 0 at Illinois.....11-19-16 3. 7 at Minnesota ...... 11-22-08 7. 63 vs. Nebraska ..... 11-23-12 10 vs. Montana ......9-2-06 8. 0 vs. Ball State ......9-26-10 4 72 at Purdue......9-27-14 14 vs. Miami (Ohio).....9-7-02 73 vs. Minnesota......11-20-04 0 vs. Minnesota......11-21-09 5. 9. 74 vs. Maryland......10-31-15 0 at Minnesota ...... 11-22-08 6. 10 0 vs. Florida International ......9-6-08 75 vs. Northwestern......11-1-14 11. 0 vs. Syracuse ......9-8-07 12. 0 vs. Ball State ......9-3-05 MOST PASSES ATTEMPTED 82 at Illinois......11-17-18 13. 0 vs. Kent State......9-1-01 61 vs. Indiana ...... 10-23-99 0 vs. Northern Illinois......9-18-99 2. 56 at Maryland......10-18-14 MOST TOTAL OFFENSE 644 vs. Middle Tennessee ......9-28-19 3. 1. 613 vs. Minnesota......11-19-05 602 vs. Northwestern......11-10-01 MOST FIRST DOWNS 2 30 vs. Middle Tennessee ......9-28-19 3. 5. 1. 30 vs. Kent State......9-1-01 29 at Iowa State .....9-9-17 51 vs. Minnesota......11-20-99 593 vs. Akron ......8-31-02 4. 6. 7. 587 at Illinois......11-14-14 5. 3 29 vs. Indiana ......9-30-00 562 vs. Ball State .....9-26-10 8. 6. 7. 29 vs. Indiana ......10-23-99 9. 552 vs. Indiana ......10-23-99 546 at Minnesota ...... 11-18-06 6. 28 vs. North Texas ......9-16-17 8. 9 545 vs. Northern Iowa ......9-15-18 28 at Purdue.....11-9-13 MOST PASSES COMPLETED 28 vs. Louisiana-Monroe......9-24-11 FEWEST TOTAL YARDS ALLOWED 28 vs. Ball State ......9-26-10 103 vs. Syracuse ......9-8-07 28 at Indiana ......10-11-08 2. 1. 28 vs. Minnesota.....11-19-05 3. 32 at Maryland......10-18-14 2. 110 vs. Kent State......9-4-04 28 vs. Buffalo......9-6-03 32 vs. Florida ......1-1-06 3. 112 vs. Ball State ......9-26-10 5. 31 vs. Northern Iowa ......8-30-14 4. 115 vs. Maryland......10-20-18 FEWEST FIRST DOWNS ALLOWED 31 vs. Pittsburgh......9-17-11 125 vs. Rutgers ......9-7-19 5. 5 vs. Rutgers ......9-7-19 7. 6. 134 at Minnesota ...... 11-22-08 8. 29 vs. Ohio State ......10-30-99 7. 144 vs. Montana ......9-2-06 6 vs. Eastern Illinois......9-4-10 9. 28 vs. Minnesota......11-20-99 144 vs. Ball State ......9-3-05 3. 6 at Minnesota ......11-22-08 6 vs. Penn State ...... 10-23-04 FEWEST PASSES ATT., OPPONENT PUNTING AVERAGE (MIN. OF 4) 7 vs. Maryland......10-20-18 9 by Georgia Tech......1-5-10 53.0 at Northwestern......10-21-17 6 1. 7. 8 vs. Arizona ......9-19-09 13 by Nebraska ......9-23-00 3. 3. 51.0 vs. Arizona......9-19-09 9. 9 at Purdue......9-27-14 13 by Iowa State......9-11-99 4. 9 vs. Western Michigan ......9-21-13 14 by Wisconsin ...... 11-22-14 50.0 vs. Wisconsin......11-13-99 5. 5. 14 by Minnesota ......11-8-14 6. 49.2 vs. LSU ......1-1-05 9 vs. Penn State ...... 10-25-03 7. 49.0 vs. Miami (Ohio).....9-7-02 MOST RUSHING ATTEMPTS 15 by Nebraska ......9-4-99 MOST TIME OF POSSESION 60 at Iowa State .....9-14-13 10. 1. 1. 2. 16 by Wisconsin ...... 11-13-99 59 vs. North Texas ......9-16-17 40:45 vs. North Texas ......9-16-17 3. 3. 
 59 vs. North vestern
 11-10-01

 58 vs. Western Michigan
 -9-21-13

 58 vs. Missouri State
 -9-7-13
 4. 38:42 vs. Northern Illinois......9-1-12 FEWEST PASSES COMP., OPPONENT 5 5. 6. 1. 38:07 at Indiana ......10-11-08 38:03 at Iowa State ......9-14-13 7 56 vs. Minnesota......11-16-02 2. 7 8 55 at Illinois.....11-15-14 8 9. 53 at Purdue......10-15-16 9. 53 vs. Minnesota......11-17-01 10 5. 37:37 at Minnesota ...... 11-22-08 11 52 vs. Maryland......10-20-18 11. 37:36 vs. Nebraska ...... 11-28-14 52 at Purdue.....11-9-13 12 7 by Syracuse ......9-8-07 FEWEST RUSHING ATT., OPPONENT 7 by Buffalo ......9-6-03 Bold denotes 2019 17 by North Texas.....9-16-17 8 by Nebraska ......11-23-12 10. 1. 17 by Miami (Ohio) ......9-7-02 8 by Ball State ......9-26-10 19 by Iowa State .....9-14-19 12 3. 9 by Minnesota ...... 10-28-17 19 by Kent State ......9-4-05 9 by Northwestern ...... 11-1-14 20 by Western Michigan ......9-21-13 9 by Maine ......8-30-08 5 20 by Michigan State......10-30-10 9 by Penn State ...... 11-13-04 9 by Minnesota ...... 10-23-04 20 by Utah State......9-21-02 





#### #20/#19 IOWA HAWKEYES (1-0) VS. MIAMI REDHAWKS (0-1) SATURDAY, AUG. 31, 2019 -- KINNICK STADIUM

				SATU	RDAY, AUG.	31, 20
	1	2	3	4	FINAL	
MIAMI, OHIO	0	7	0	7	14	
IOWA	3	7	14	14	38	

ATTENDANCE: 69,250 TEMPERATURE: 70 DEGREES TIME OF GAME: 3 HOURS, 5 MINUTES UP NEXT: IOWA vs. RUTGERS | SEPT. 7 | 11 A.M. | FS1

# **IOWA NOTES**

#### **POSTGAME NOTES**

Iowa (1-0) defeated Miami, Ohio (0-1), 38-14 on Saturday at Kinnick Stadium

#### INDIVIDUAL NOTES

QB Nate Stanley threw 3 touchdowns to raise his career total to 55, 1 behind Ricky Stanzi (56) for third all-time in program history. He has 15 career multi-touchdown games.

QB Nate Stanley had 252 yards passing, raising his career total to 5,603 and passing C.J. Beathard for eighth all-time in school history.

LG Landan Paulsen and RG Levi Paulsen became the first set of twin brothers to start for the Hawkeyes since SS Kent Ellis and CB Kevin Ellis in 1980. The last brothers to start in the same game for the Hawkeyes were James and LeShun Daniels. James was Iowa's starting center in the 2016 season opener against Miami (Ohio), and LeShun was Iowa's starting running back.

K Keith Duncan scored 8 points (1 FG, 5 PAT). Duncan had not played in game since January 1, 2017 at the Outback Bowl.

WR Oliver Martin made his Hawkeye debut and caught a 9-yard touchdown. Martin had one receiving touchdown for Michigan in 2018.

#### MISCELLANEOUS

lowa is 97-32-2 (.740) in season-opening games, including a 18-3 mark under coach Kirk Ferentz. The Hawkeyes have won six straight season openers and are 18-1 since 2001. Iowa has won nine straight nonconference games over the last two seasons.

Iowa opened the season under the lights at Kinnick Stadium for the first time in program history. Iowa has hosted 19 night games in Kinnick Stadium's history, holding a 13-6 record in those contests.

Miami won the toss and elected to defer. The Hawkeyes have played 254 games under head coach Kirk Ferentz. Iowa has opened the game on offense 190 times (117-73). The Hawkeyes have opened the game on defense 64 times (36-28).

Ten different Hawkeyes had at least one reception. Including career firsts from TE Sean Beyer, WR Oliver Martin (first as a Hawkeye), and RB Tyler Goodson.

#### Instant replay:

1) Miami player made the line to gain for a first down (reversed)

#### UP NEXT

The Hawkeyes host Rutgers on Sept. 7 at 11 a.m. (CT) at Kinnick Stadium.

# **SCORING SUMMARY**

#### First Quarter

IA -- Keith Duncan, 21-yard field goal

#### Second Quarter

MU -- Jack Sorensen, 11-yard pass from Gabbert (Sloman kick) IA -- Brandon Smith, 9-yard pass from Stanley (Duncan kick)

#### Third Quarter

IA -- Oliver Martin, 9-yard pass from Stanley (Duncan kick)IA -- Mekhi Sargent, 2-yard rush (Duncan kick)

#### Fourth Quarter

MU -- Andrew Homer, 20-yard pass from Gabbert (Sloman kick)

- IA -- Toren Young, 2-yard rush (Duncan kick)
- IA -- Smith-Marsette, 6-yard pass from Stanley (Duncan kick)

# TEAM STATS

MU	TEAM STATS	IOWA
11	First Downs	26
25-59	Rushes-Yards	41-213
189	Passing Yards	252
17-27-1	Com-Att-Int	21-30-0
52-245	Total Offense	71-465
7-42.9	Punts-Avg.	1-31
0-0	Fumbles-Lost	1-1
10-77	Penalties-Yards	5-32
24:03	Possession Time	35:57

#### **INDIVIDUAL LEADERS**

#### RUSHING:

MU: Johnson 6-22; Thomas 5-18; Bester 5-16 IOWA: Sargent 14-91; Young 9-48

#### PASSING:

MU: Gabbert 17-27-186, 2 TD, 1 INT IOWA: Stanley 21-30-252, 3 TD, 0 INT

#### RECEIVING:

MU: Sorenson 5-44; Johnson 5-23; Mayock 3-65 IOWA: Sargent 4-65; Smith-Marsette 4-35-1; Beyer 3-30

#### TACKLES:

MU: Weatherford 10; McWood 10; Brown 7 IOWA: Colbert 8; Welch 8; Merriweather 5





#### #20/19 IOWA HAWKEYES (2-0, 1-0) VS. RUTGERS (1-1, 0-1) SATURDAY, SEPT. 7, 2019 -- KINNICK STADIUM

				SATU	RDAY, SEPT.
	1	2	3	4	FINAL
RUTGERS	0	0	0	0	0
IOWA	7	13	7	3	30
IOWA	7	13	7	3	30

ATTENDANCE: 61,808 TEMPERATURE: 72 DEGREES TIME OF GAME: 3 HOURS, 6 MINUTES UP NEXT: IOWA at IOWA STATE | SEPT. 13 | 3 P.M. | FS1

# **IOWA NOTES**

#### INDIVIDUAL NOTES

QB Nate Stanley threw three touchdowns today (58, 7) to raise his career total to 58 and pass Ricky Stanzi (56) for third in program history. Only Chuck Long (74) and Drew Tate (61) have more career passing touchdowns than Stanley.

QB Nate Stanley has thrown at least one touchdown in seven straight games, the longest streak of his career. He threw three touchdowns today and has 16 career multi-touchdown games. He has 10 career games with at least three passing touchdowns. Only Chuck Long has more in program history (11).

QB Nate Stanley passed for 236 yards today, raising his career total to 5,839 and passing James Vandenberg (5,786) for seventh on Iowa's all-time list.

WR Ihmir Smith-Marsette recorded his first career 100-yard receiving game. He had a career-high 113 yards receiving, and tied career highs in receptions (4) and receiving touchdowns (2).

WR Tyrone Tracy scored his first career touchdown, a 7-yard reception from QB Nate Stanley.

RB Ivory Kelly-Martin tied a career-long with a 25-yard reception to set up Iowa's second touchdown.

PK Keith Duncan connected on a career-long 46-yard field goal in the second quarter.

LB Djimon Colbert recorded his first career interception (6-yard return). The turnover set up a 19-yard field goal before halftime.

DB Michael Ojemudia recorded an interception, his second of the season and fifth of his career.

#### MISCELLANEOUS

lowa's defense allowed five first downs, tied for the lowest in the Ferentz era, and 125 yards total offense, the fourth lowest total in the Ferentz era.

lowa allowed 41 yards passing, the second lowest in the Ferentz era (Georgia Tech, Jan. 5, 2010). The Hawkeyes registered eight quarterback hurries, four by DE A.J. Epenesa.

lowa recorded its first shutout since blanking Illinois 63-0 on Nov. 17, 2018.

Rutgers gained zero total yards on nine offensive plays in the second quarter.

The Hawkeyes have scored in every quarter this season.

# SCORING SUMMARY

#### First Quarter

IA -- Ihmir Smith-Marsette, 58-yard pass from Stanley (Duncan kick)

#### Second Quarter

- IA -- Tyrone Tracy, 7-yard pass from Stanley (Duncan kick)
- IA -- Keith Duncan, 46-yard field goal
- IA -- Keith Duncan, 19-yard field goal

#### Third Quarter

IA -- Ihmir Smith-Marsette, 23-yard pass from Stanley (Duncan kick)

#### Fourth Quarter

IA -- Keith Duncan, 43-yard field goal

TEAM STATS					
RU	TEAM STATS	IOWA			
5	First Downs	23			
23-84	Rushes-Yards	39-194			
189	Passing Yards	244			
9-26-2	Com-Att-Int	19-34-0			
49-125	Total Offense	73-438			
10-47.6	Punts-Avg.	6-48.3			
1-1	Fumbles-Lost	0-0			
7-61	Penalties-Yards	4-37			
22:22	Possession Time	37:38			
10-47.6 1-1 7-61	Punts-Avg. Fumbles-Lost Penalties-Yards	6-48.3 0-0 4-37			

# **INDIVIDUAL LEADERS**

#### RUSHING:

RU: Pacheco 10-42; Blackshear 6-30 IOWA: Sargent 13-59; Young 9-59; Goodson 10-53

#### PASSING:

RU: Carter 5-15-22, 0 TD, 1 INT IOWA: Stanley 16-28-236, 3 TD, 0 INT

#### RECEIVING:

RU: Blackshear 4-(-1); Pacheco 3-25; Melton 1-17 IOWA: Smith-Marsette 4-113-2; Tracy 3-42; Ragaini 3-21

#### TACKLES:

RU: Fogg 7; Singleton 7; Young 4 IOWA: Welch 8; Colbert 5; Stone 4



# **MA FOOTBALL**

# #19/18 IOWA HAWKEYES (3-0) at IOWA STATE (1-1)

				SATUR	DAY, SEPT.	14, 2019 JACK TF	RICE STADIUM
	1	2	3	4	FINAL		
IOWA	3	3	3	9	18		
IOWA STATE	7	0	7	3	17		TIME

ATTENDANCE: 61,500 TEMPERATURE: 72 DEGREES TIME OF GAME: 5 HOURS, 54 MINUTES

UP NEXT: IOWA vs. MIDDLE TENNESSE STATE | SEPT. 28 | TIME TBA

# **IOWA NOTES**

Iowa (3-0) defeated Iowa State (1-1), 18-17, on Saturday at Jack Trice Stadium.

It is the first time in 67 meetings the game was decided by a single point.

Iowa retains possession of the Cy-Hawk Trophy. Iowa is 14-3 in its last 17 rivalry trophy games (Iowa State, Minnesota, Nebraska, Wisconsin).

Iowa has won five straight in the series, its longest streak since winning 15 in a row from 1983-97. The Hawkeyes have won four straight in Ames. Iowa improved to 45-22 in the series.

Saturday's game is the second event in the 16th annual Iowa Corn Cy-Hawk series. Iowa leads the 2019-20 Iowa Corn Cy-Hawk Series, 5-0 with wins in soccer and football.

#### INDIVIDUAL NOTES

QB Nate Stanley totaled 222 yards of offense, raising his career total to 5,979, seventh most in school history. He passed James Vandenberg (5,853) and Matt Sherman (5,948) in today's game.

K Keith Duncan set a career high with four field goals (25, 40, 42, 39). His 39-yard field goal with 4:51 left in the fourth quarter proved to be the game winner. He is 8-8 on field goal attempts this season, and 4-4 on attempts 40 yards or longer.

P Michael Sleep-Dalton averaged 47.2 yards on five punts. He had punts of 50 and 51 yards.

WR Nico Ragaini led Iowa with a career-high five receptions.

DB D.J. Johnson led Iowa with a career-high nine tackles. He had seven solo stops, one tackle-for-loss, and two pass breakups.

FS Jack Koerner had a career-high eight tackles. LB Djimon Colbert and DB Geno Stone matched their career highs with eight tackles.

#### MISCELLANEOUS

Iowa held a 2-0 advantage in turnovers, including a fumble recovery in the fourth quarter to clinch the game. Iowa has not had a turnover against Iowa State since 2015.

Iowa has won 10 straight non-conference games since the 2017 season opener.

The game was delayed twice due to weather for a total of 2 hours and 55 minutes. The first delay lasted 49 minutes. The second delay lasted 2 hours and 6 minutes. It is the second time Iowa has experienced an in-game weather delay (Iowa vs. Tennessee Tech, Sept. 3, 2011,

# SCORING SUMMARY

#### First Quarter

IA -- Keith Duncan, 25-yard field goal

ISU -- Pettway, 51-yard pass from Jones (Assalley kick)

#### Second Quarter

IA -- Keith Duncan, 40-yard field goal

#### Third Quarter

ISU -- Milton, 73-yard pass from Purdy (Assalley kick) IA -- Keith Duncan, 42-yard field goal

#### Fourth Quarter

IA -- Nate Stanley, 1-yard rush (2-point conversion falied) ISU -- Assalley 26-yard field goal

IA -- Keith Duncan, 39-yard field goal

# **TEAM STATS**

IOWA	TEAM STATS	IOWA STATE
18	First Downs	20
37-112	Rushes-Yards	19-91
201	Passing Yards	327
22-35-0	Com-Att-Int	25-35-0
72-313	Total Offense	54-418
5-47.2	Punts-Avg.	4-39.2
0-0	Fumbles-Lost	2-2
4-15	Penalties-Yards	5-21
34:58	Possession Time	25:02

# **INDIVIDUAL LEADERS**

#### RUSHING:

ISU: Nwangwu 6-54; Purdy 9-34 IOWA: Sargent 13-58; Kelly-Martin 5-20;

#### PASSING:

ISU: Purdy 24-34-276, 1 TD, 0 INT IOWA: Stanley 22-35-201, 0 TD, 0 INT

#### **RECEIVING:**

ISU: Milton 8-144; Pettway 5-83 IOWA: Ragaini 5-43; B. Smith 4-51; Smith-Marsette 3-46

#### TACKLES:

ISU: Eisworth 15; White 11; Johnosn 8 IOWA: Johnson 9; Colbert 8; Koerner 8; Stone 8





#### #14 IOWA HAWKEYES (4-0) vs. MIDDLE TENNESSEE (1-3) SATURDAY, SEPT. 28, 2019 -- KINNICK STADIUM

				SALO	NDAT, SEPT.	28,
	1	2	3	4	FINAL	
MIDDLE TENNESSEE	0	0	3	0	3	
#14 IOWA	17	7	10	14	48	

ATTENDANCE: 63,706 TEMPERATURE: 63 DEGREES TIME OF GAME: 3 HOURS, 6 MINUTES UP NEXT: IOWA at MICHIGAN | OCT. 5 | 11 AM (CT)

# **IOWA NOTES**

Iowa had 644 yards of total offense, the most in the Ferentz era (previous best was 613 vs. Minnesota in 2005). Iowa's 351 rushing yards rank fourth in the Ferentz era.

#### INDIVIDUAL NOTES

QB Nate Stanley made his 30th consecutive start at quarterback. The only other players in school history with 30 or more consecutive starts at quarterback are Chuck Long (47), Matt Sherman (32), and Matt Rodgers (31). Stanley is 21-9 in 30 career starts.

QB Nate Stanley improved to 11-0 all-time against non-conference opponents (9-0 in the regular season, 2-0 in bowl games).

QB Nate Stanley totaled 275 yards of offense, raising his career total to 6,244, sixth most in school history. He passed C.J. Beathard (5,991) in today's game.

QB Nate Stanley threw two touchdown passes, raising his career total to 60. He has 17 career multi-touchdown games. He is one of three players in school history to throw 60 or more touchdowns (Drew Tate, 61; Chuck Long, 74).

K Keith Duncan kicked a career-long 49-yard field goal on lowa's second possession. He connected on a 42-yard attempt in the third quarter. He is 6-6 on attempts 40 yards or longer this season. His miss from 39 yards was his first miss of the season. He is 10-11 on field goal attempts this season.

DE Daviyon Nixon had a career-high seven tackles and 2.5 tackles-forloss (14 yards). He registered his first career sack (8 yards)

RB Toren Young rush for a career-high 131 yards. It is his first career 100-yard rushing game.

WR Tyrone Tracy had a career-high 85 yards receiving.

TE Shaun Beyer's 27-yard reception is a career-long.

WR Brandon Smith set career highs in receptions (6), receiving yards (71), and receiving touchdowns (2).

RB Tyler Goodson rushed for a career-high 97 yards on a career-high 12 attempts.

Three Hawkeyes scored their first career rushing touchdowns: FB Brady Ross (1), WR Ihmir Smith-Marsette (14), and QB Spencer Petras (1).

# SCORING SUMMARY

#### First Quarter

- IA -- Mekhi Sargent, 4-yard rush (Duncan kick)
- IA -- Keith Duncan, 49-yard field goal
- IA -- Brandon Smith, 18-yard pass from Stanley (Duncan kick)

#### Second Quarter

IA -- Brady Ross, 1-yard rush (Duncan kick)

#### Third Quarter

IA -- Keith Duncan, 42-yard field goal

MT -- Crews Holt, 43-yard field goal

IA -- Ihmir Smith-Marsette, 14-yard rush (Duncan kick)

#### Fourth Quarter

IA -- Brandon Smith, 10-yard pass from Stanley (Duncan kick) IA -- Spencer Petras, 1-yard rush (Duncan kick)

# TEAM STATS

MIDDLE TENNESSEE	TEAM STATS	IOWA
12	First Downs	30
24-80	Rushes-Yards	51-351
136	Passing Yards	293
17-27-0	Com-Att-Int	20-29-0
51-216	Total Offense	80-644
8-41.9	Punts-Avg.	1-34
0-0	Fumbles-Lost	0-0
8-72	Penalties-Yards	3-20
24:03	Possession Time	35:57

# **INDIVIDUAL LEADERS**

#### RUSHING:

MT: O'Hara 10-33; McDonald 6-22 IOWA: Young 11-131; Goodson 12-97; Sargent 14-91

#### PASSING:

MT: O'Hara 15-22-110, 0 TD, 0 INT IOWA: Stanley 17-25-276, 2 TD, 0 INT

#### RECEIVING:

MT: Pierce 6-43; Lee 2-16 IOWA: Smith 6-71; Smith-Marsette 4-60; Tracy 3-85

#### TACKLES:

MT: Moffatt 12; Blankenship 8; Brooks 7 IOWA: Welch 9; Ojemudia 7; Nixon 7





# SATURDAY, OCT. 5. 2019 -- MICHIGAN STADIUM

				SALU	RDAY, OCT. 5, 2	2019 IVI
	1	2	3	4	FINAL	
#14 IOWA	0	3	0	0	3	
#19 MICHIGAN	10	0	0	0	10	

ATTENDANCE: 111,519 TEMPERATURE: 55 DEGREES TIME OF GAME: 3 HOURS, 25 MINUTES UP NEXT: IOWA vs. PENN STATE | OCT. 12 | 6:30 PM (CT)

# **IOWA NOTES**

#### INDIVIDUAL NOTES

QB Nate Stanley passed for 260 yards, raising his career total to 6,576. He passed Matt Sherman (6,399) in today's game for sixth all-time in program history.

DB Geno Stone's interception in the second quarter was his first of the season and sixth of his career. He tied for the team lead with four interceptions in 2018.

WR Ihmir Smith-Marsette's 37-yard kickoff return was a season-long.

DE Chauncey Golston tied for the team-lead with a career-high eight tackles. LB Kristian Welch also had eight tackles. Welch has led or shared the team lead in tackles in four-of-five games this season.

WR Nico Ragaini led Iowa with a career-high six catches. His 46 yards receiving are also a career best.

RB Tyler Goodson set career highs in receptions (6) and receiving yards (62). His 62 receiving yards led the team.

On his fourth pass attempt, QB Nate Stanley threw his first interception of the season, ending his streak of 139 attempts without an interception. Stanley threw three interceptions, a career-high, and the most by a Hawkeye quarterback since C.J. Beathard threw three interceptions against Florida at the 2017 Outback Bowl.

#### MISCELLANEOUS

The 10 points allowed by Iowa are the fewest points allowed in a loss since falling to Iowa State, 9-6, on Sept. 8, 2012. Iowa came into the game 61-1 when holding opponents to 10 points or fewer under Kirk Ferentz.

RB Mekhi Sargent's fumble on Iowa's first play from scrimmage was the first fumble lost by a Hawkeye tailback (Goodson, Kelly-Martin, Sargent, Young) in 186 carries (at Northwestern, Nov. 10, 2018).

Michigan's 2-yard touchdown rush in the second quarter was the first rushing touchdown allowed by Iowa this season.

The Hawkeyes were held scoreless in the first quarter. It was the first time this year Iowa was held scoreless in a quarter, and the first time in 19 quarters dating back to the first quarter of the 2019 Outback Bowl.

Iowa was held out of the endzone for the first time since the 2017 Outback Bowl (L, 30-3).

Today's attendance was 111,519, the second largest crowd ever for an Iowa football game. The top five attended games are all at Michigan.

# SCORING SUMMARY

#### First Quarter

- UM -- Jake Moody, 28-yard field goal
- UM -- Zach Charbonnet, 2-yard rush (Nordin kick)

#### Second Quarter

IA -- Keith Duncan, 22-yard field goal

**Third Quarter** 

**Fourth Quarter** 

# TEAM STATS

IOWA	TEAM STATS	MICHIGAN
18	First Downs	13
30-1	Rushes-Yards	33-120
260	Passing Yards	147
23-42-3	Com-Att-Int	14-26-1
72-261	Total Offense	59-267
7-38.3	Punts-Avg.	8-45.6
1-1	Fumbles-Lost	2-0
8-60	Penalties-Yards	4-35
33:57	Possession Time	26:03

# **INDIVIDUAL LEADERS**

#### RUSHING:

IOWA: Young 8-49; Goodson 6-15 MICHIGAN: Charbonnet 13-42; Wilson 4-28

#### PASSING:

IOWA: Stanley 23-42-260, 0 TD, 3 INT MICHIGAN: Patterson 14-26-147, 0 TD, 1 INT

#### RECEIVING:

IOWA: Ragaini 6-46; Goodson 5-62; Smith-Marsette 4-60 MICHIGAN: Peoples-Jones 4-26; Collins 3-63

#### TACKLES:

IOWA: Welch 8; Golston 8; Niemann 7 MICHIGAN: Hudson 11; Glasgow 9; Hill 6





# IOWA FOOTBALL

2019 Numerical Roster

No	).	Name	.Pos.
1 *		Wes Dvorak	DB
1		Nolan Donald	WR
2		Peyton Mansell	QB
2		Ryan Gersonde	
3		Tyrone Tracy, Jr	
3	*		
4	**	Nate Stanley ^	QB
4		Dane Belton	
5		Jestin Jacobs	
5		Oliver Martin	WR
6	**	Ihmir Smith-Marsette ^	WR
7	**	Colten Rastetter	
7		Spencer Petras	QB
8	**	Matt Hankins ^	
8		Alex Padilla	QB
9	**	Geno Stone ^	DB
9		Jack Combs	WR
10	*	Mekhi Sargent	RB
10		Caleb Shudak	PK
11	***	Michael Ojemudia	DB
11		Connor Kapisak	
12	*	•	
12		D.J. Johnson	DB
13	*	Henry Marchese	DB
13		Joe Evans	DE
14		Daraun McKinney	DB
15		Dallas Craddieth	DB
15		Tyler Goodson	RB
16		Terry Roberts	DB
16		Charlie Jones	WR
17	***	Devonte Young ^	DB
17		Ryan Schmidt	QB
18	*	Drew Cook	
18	*	John Milani	DB
19	*	Max Cooper ^	WR
19		Mike Timm	
20	*	Julius Brents ^	
20		Keontae Luckett	RB
21	**	Ivory Kelly-Martin ^	
21		Thomas Hartlieb	
22		Samson Evans	RB

No.	NamePos.
22	Michael Sleep-DaltonP
23	Shadrick ByrdRB
26 *	
27	Jermari HarrisDB
28 **	Toren YoungRB
28 *	Jack KoernerDB
29	Sebastian CastroDB
29	Jackson RitterWR
30	Quinn SchulteDB
31	Jack CampbellLB
32 *	Djimon Colbert LB
33 *	Riley Moss ^DB
34 ***	Kristian Welch ^LB
35 *	Barrington WadeLB
36 ***	Brady RossFB
37	Kyler FisherDB
38	Monte PottebaumFB
39 ***	Nate WietingTE
40	Turner PallissardFB
41	Colton DinsdaleLB
41	Johnny PlewaFB
42 **	Shaun BeyerTE
43	Dillon Doyle LB
44	Seth Benson ^LB
45 *	Joe LudwigFB
46	Logan Klemp LB
47	Nick Anderson LB
48	Bryce SchulteTE
49 **	Nick Niemann LB
50 *	Jackson Subbert LS
50	Louie StecDT
52 ***	Amani Jones ^ LB
53	Spencer DaufeldtDL
54	Daviyon NixonDT
54	Matt FaganOL
55	Luke EmpenOL
55	Yahweh JeudyLB
56	Nick DeJongOL
57 *	Chauncey GolstonDL
57	Clayton ThurmOL
58	Taylor FoxDL

No.	NamePos.
59	Nathan NelsonDE
60 61 **	Noah FenskeOL
01	Cole BanwartOL
63	Justin BrittOL
64	Kyler SchottOL
65	Tyler LinderbaumOL
66 ***	Levi PaulsenOL
66	Dalles JacobusDL
68 *	Landan PaulsenOL
69	Tyler EndresOL
70	Kyle SorensenOL
71 *	Mark KallenbergerOL
72	Coy KirkpatrickOL
73	Cody InceOL
74 **	Tristan Wirfs ^OL
74	Austin Schulte DL
75	Jeff JenkinsOL
76	Ezra MillerOL
77 **	Alaric Jackson OL
79	Jack PlumbOL
80	Josiah MiamenTE
81	Desmond HutsonWR
82	Calvin LockettWR
83	Alec KrittaWR
84	Sam LaPortaTE
84	Austin SpiewakLS
85	Logan Lee DE/TE
85 *	Nate VejvodaLS
86	Tommy KujawaTE
88	Jackson FrericksTE
89	Nico RagainiWR
90	Taajhir McCallDL
91 **	Brady Reiff DL
92	John WaggonerDL
93	Jake Karchinski DL
94 **	A.J. Epenesa ^DE
95 ***	Cedrick Lattimore ^ DL
96	Lucas AmayaK
97	Zach VanValkenburg DL
98	Chris ReamesDL
99	Noah Shannon DL

\* - - indicates letters won

^ - - redshirt year still available



32 Bowl Games

11 Big Ten Championships

27 Consensus All-Americans

14 CFB Hall of Fame Inductees

<b>Offense</b>							
PosNo.		Name	Ht.	Wt.	Yr.	Но	ometown (Previous School)
WR 12	*	Brandon Smith ^	6-2	218	Jr.		ke Cormorant, Miss. (Lake Cormorant)
3		Tyrone Tracy, Jr.	5-11	200	#Fr.		amby, Ind. (Decatur Central)
TE 39	***	Nate Wieting	6-4	250	Sr.	Ro	ockford, Ill. (Lutheran)
42	**	Shaun Beyer	6-5	244	Jr.	Sh	ellsburg, Iowa (Cedar Rapids Kennedy)
LT 77	**	Alaric Jackson	6-6	320	Jr.		etroit, Mich. (Renaissance)
71	*	Mark Kallenberger	6-5	291	So.	Be	ettendorf, Iowa (Bettendorf)
LG 68	*	Landan Paulsen	6-5	305	Sr.	M	oville, Iowa (Woodbury Central)
73		Cody Ince	6-4	287	#Fr.	Ba	alsam Lake, Wis. (Unity)
С 65		Tyler Linderbaum	6-3	286	#Fr.	So	olon, Iowa (Solon)
75		Jeff Jenkins	6-3	266	#Fr.	Cr	ystal Lake, III. (Prairie Ridge)
RG 61	**	Cole Banwart	6-4	300	Jr.	Ot	ttosen, Iowa (Algona)
66	***	Levi Paulsen	6-5	305	Sr.	M	oville, Iowa (Woodbury Central)
63		Justin Britt ^	6-5	290	Fr.	Ind	dianapolis, Ind. (Warren Central)
RT 74	**	Tristan Wirfs ^	6-5	322	Jr.	M	ount Vernon, Iowa (Mount Vernon)
79		Jack Plumb	6-7	272	#Fr.		reen Bay, Wis. (Bay Port)
WR6	**	Ihmir Smith-Marsette ^	6-1	183	Jr.		ewark, N.J. (Weequahic)
89		Nico Ragaini	6-0	192	#Fr.		ist Haven, Conn. (Avon Old Farms Prep)
QB4	**	Nate Stanley ^	6-4	243	Sr.	M	enomonie, Wis. (Menomonie)
7		Spencer Petras	6-5	230	#Fr.	Sa	ın Rafael, Calif. (Marin Catholic)
RB 10	*	Mekhi Sargent	5-9	212	Jr.		ey West, Fla. (Key West/Iowa Western)
28	**	Toren Young	5-11	223	Jr.		adison, Wis. (Monona Grove)
15		Tyler Goodson ^	5-10	190	Fr.		ıwanee, Ga. (North Gwinnett)
FB 36	***	Brady Ross	6-0	246	Sr.		umboldt, Iowa (Humboldt)
40		Turner Pallissard	6-0	242	#Fr.		ankfort, Ill. (Lincoln-Way East)
РК 10		Caleb Shudak	5-8	180	Jr.		ouncil Bluffs, Iowa (Lewis Central)
<u>OR</u> 3	*	Keith Duncan	5-10	180	Jr.	W	eddington, N.C. (Weddington)
D.f							
<b>Defense</b>							
PosNo.	*	Name	Ht.	Wt.	Yr.		ometown (Previous School)
LE 57	*	Chauncey Golston	6-5	270	Jr.		etroit, Mich. (East English Village)
92	***	John Waggoner	6-5	270	#Fr.		es Moines, Iowa (Dowling)
LT 95		Cedrick Lattimore ^	6-3	295	Sr.		edford, Mich. (East English Village)
54 RT 74		Daviyon Nixon	6-3	309	So.		enosha, Wis. (Indian Trail/Iowa Western)
	**	Austin Schulte	6-4	287	Jr.		ella, Iowa (Pella)
91 99		Brady Reiff	6-3 6-0	277 294	Sr. #Fr.		irkston, S.D. (Parkston)
99 RE 94	**	Noah Shannon A.J. Epenesa ^	6-6	294	۲۲.		ırora, III. (Oswego) en Carbon, III. (Edwardsville)
52 KE	***	Amani Jones ^	5-11	280	Sr.		
97		Zach VanValkenburg	6-4	244 270	Jr.		nicago, Ill. (Phillips) eeland, Mich. (Zeeland West)
Leo/Cash 49	**	Nick Niemann	6-4	235	Jr.		camore, Ill. (Sycamore)
35	*	Barrington Wade	6-1	235	Jr.		okie, III. (Niles North)
MLB 34	***	Kristian Welch ^	6-3	230	Sr.		la, Wis. (Iola-Scandinavia)
43		Dillon Doyle	6-3	235	#Fr.		wa City, Iowa (West)
WLB 32	*	Diimon Colbert	6-1	235	So.		nawnee Mission, Kan. (Bishop Miege)
44		Seth Benson	6-0	227	#Fr.		oux Falls, S.D. (Washington)
LC 11	***	Michael Ojemudia	6-1	200	Sr.		rmington Hills, Mich. (Harrison)
20	*	Julius Brents ^	6-3	203	So.		dianapolis, Ind. (Warren Central)
SS9	**	Geno Stone ^	5-10	210	Jr.		ew Castle, Pa. (Senior)
1	*	Wes Dvorak	6-0	200	Sr.		arkston, SD (Parkston/Morningside)
- FS	*	Jack Koerner	6-0	204	So.		es Moines, Iowa (Dowling)
26	*	Kaevon Merriweather ^	6-0	210	So.		elleville, Mich. (Belleville)
RC 12		D.J. Johnson	5-11	183	#Fr.		dianapolis, Ind. (North Central)
16		Terry Roberts	5-10	176	#Fr.		ie, Pa. (Cathedral Prep)
PT 22		Michael Sleep-Dalton	6-0	212	Sr.		eelong, Australia (St. Joseph's College/ASU)
7	**	Colten Rastetter	6-1	213	Sr.	Gu	uttenberg, Iowa (Clayton Ridge)
Punt Returns:	89	Nico Ragaini		Kickoff Returns:		6	Ihmir Smith-Marsette
	6	Ihmir Smith-Marsette				21	Ivory Kelly-Martin
Deep Snaps:	50	Jackson Subbert	Holder:			7	Colten Rastetter
	85	Nate Vejvoda					
	* _	Letters won ^ Reds	# -	Indicates redshirt freshman			

