DIEGO STATE BASKETBA

14 NCAA Tournament Appearances (7 times in last 11 years) • Record 12-Time Mountain West Conference Champion

Contacts: Mike May, Senior Associate AD of Communications and Media Relations (e-mail: mmay@sdsu.edu) • Richard Stern, Assistant Media Relations Director (e-mail: rstern@sdsu.edu)

LIVE COVERAGE

TV/Stream: CBS Sports Network

Jason Horowitz (play-by-play) Chris Walker (commentary) Bill Thayer (producer)



Aztec Radio Network: 101.5 KGB / XTRA 1360

(pregame starts at 5 p.m. PT on XTRA) Ted Leitner (play-by-play) Jon Schaeffer (pre-half-post)



Live Stats: GoAztecs.com

SCHEDULE / RESULTS

Record: 19-4 | Home: 13-2, Away: 5-2, Neutral: 1-0 MW Record: 13-3 | Home: 9-1, Away: 4-2

Date	SDSU	Орр.	Opponent (TV/Stream)	Time/Results
N.25	rv/rv	22/21	UCLA (CBSSN)	W, 73-58
N.27	rv/rv		UC IRVINE (YurView CA)	W, 77-58
D.2	rv/rv		ST. KATHERINE (MWN)	W, 83-41
D.6	rv/rv		PEPPERDINE (YurView CA/MWN)	W, 65-60
D.10	24/rv	23/23	at Arizona State (FS1/FOX Sport	s GO) W, 80-68
<u>D.18</u>	18/20		BRIGHAM YOUNG (CBSSN)	L, 62-72
D.22	rv/rv		#vs. Saint Mary's (CBSSN)	W, 74-49
<u>J.2</u>	rv/23		*COLORADO STATE (CBS)	L, 67-70
<u>J.4</u>	rv/rv	/rv	*COLORADO STATE (FS1)	W, 78-65
<u>J.7</u>	rv/rv		*NEVADA (CBSSN)	W, 65-60
<u>J.9</u>	rv/rv		*NEVADA (CBSSN)	W, 69-67
<u>J.14</u>	rv/rv		*at Utah State (CBSSN)	L, 45-57
<u>J.16</u>	rv/rv		*at Utah State (CBS)	L, 59-64
J.22	/rv		*at Air Force (FS1)	W, 98-61
J.24	/rv		*at Air Force (FS1)	W, 91-59
J.28	/rv		*WYOMING (FS1)	W, 87-57
J.30	/rv		*WYOMING (CBSSN)	W, 98-71
F.3	rv/rv		*at New Mexico (FS1)	% Forfeit
F.5	rv/rv		*at New Mexico (CBSSN)	% Forfeit
F.8	rv/rv		*SAN JOSE STATE (FS1)	W, 85-54
F.10	rv/rv		*SAN JOSE STATE (CBSSN)	W, 77-55
F.18	25/rv		*at Fresno State (CBSSN)	W, 67-53
F.20	25/rv		*at Fresno State (CBSSN)	W, 75-57
F.25	22/25	rv/rv	*BOISE STATE (FS1)	ot-W, 78-66
F.27	22/25	rv/rv	*BOISE STATE (CBSSN)	W, 62-58
M.3	19/21		*at UNLV (CBSSN)	6 p.m. PT
M.11			+MWT Quarterfinal (CBSSN)	
M.12			+MWT Semifinal (CBSSN)	6:30/9 p.m. PT
M.13			+MWT Championship (CBS)	3 p.m. PT

- # Mott Athletics Center; San Luis Obispo, Calif.
- % Forfeits will only count for seeding in the Mountain West Championship Tournament. They will not count in the Aztecs overall record.
- Mountain West Game + Mountain West Championship Tournament (Thomas & Mack Center; Las Vegas Nevada)

Date and times are subject to change

GAME 24

No. 19/21 SAN DIEGO STATE AZTECS (19-4: 13-3 MW) at UNLV RUNNIN' REBELS (11-12: 8-8 MW)

Wed., March 3 • 6:05 p.m. PT (tip + possible 5 min slide) • Thomas and Mack Center • Las Vegas, Nev.



SAN DIEGO STATE

Head Coach: Brian Dutcher Career Record: 92-30 (4th Season) Record at San Diego State: Same Record vs. UNLV: 5-2



UNLV

SERIES INFORMATION

Series: tied, 37-37

Home (Viejas Arena)...

Head Coach: T.J. Otzelberger Career Record: 98-60 (5th season) Record at UNLV: 28-27 (2nd Season) Record vs. SDSU: 1-2

STORYLINES (through games of Mon., March 1)

- No. 19/21 San Diego State looks to secure its second consecutive Mountain West outright regular-season title and add to its league record 12 conference championships, including seven regular season titles, on Wednesday when the Aztecs face UNLV at Thomas & Mack Center. SDSU can claim the outright crown with a victory over the Runnin' Rebels.
- The Aztecs have won 10 consecutive games, tied for the third longest active win streak in the nation. SDSU, which has not lost since Jan. 16 (46 days ago on game night), has won by an average of 22.7 points and has not trailed in the second half at any point during the 10-game win streak.
- As previously mentioned, San Diego State has seven regular-season MW title this season (2006, 2011*, 2012*, 2014, 2015*, 2016 and 2020) * - indicates shared title. San Diego State is looking to win outright consecutive regular-season conference titles for the first time in its Division I era (1970-71).
- The Aztecs and Rebels are meeting for the 75th time in series history with each team having claimed 37 wins. SDSU once trailed the series, 26-6, but is 31-11 against the Rebels in the last 42 meetings.
- San Diego State is 10-1 in its last 11 game at UNLV in Thomas & Mack Center, Since March 5, 2014, San Diego State is 10-1 against the Rebels in TMC, while the rest of the country is 35-76.

Away (Thomas & Mack Center).... ... 19-22 (18-16) SDSU as Top 25 Team.... 8-3 (H: 3-2, A: 5-1) vs. Top 25 UNLV Team2-7 (H: 2-2, A: 0-3, N: 0-2) MWC Era San Diego State leads, 33-20 **Dutcher vs. UNLV** ..5-2 (H: 2-1, A: 3-1)

..17-13 (14-7)

- MOUNTAIN WEST RACE Rk. Team W-L Remaining (Total Gms) SDSII at IINIV (19) 15-3* Colorado State 13-3 NM, at UN (18) Utah State 13-4 UW, at Fresno (19) 14-5 Fresno (20) **Boise State** * - Includes two forfeit wins awarded SDSU by MWC for the New Mexico series. Does not count in team overall or formal conference record.
- Since the start of the 2008-09 season, no Division I team has won more road games against a single opponent than San Diego State's 15 victories over UNLV at Thomas & Mack Center. Saint Mary's (at Loyola Marymount) and Vermont (vs. Hartford) are second with 13 wins.
- San Diego State's 34 victories at Thomas & Mack Center since the start of the 2008-09 campaign (19 neutral and 15 road wins) are the most by any team in any building in which it has not played at least one home game. Villanova is second with 30 victories at Madison Sauare Garden
- Win streaks on the line Wednesday:

Category Strk. Overall Win Streak Conference Win Streak

8th longest streak in school history; T-3rd longest active DI streak nationally T-3rd longest streak in San Diego State history (Dutcher was HC for longest streak, 13)

Road Win Streak T-11th longest active DI streak nationally at UNLV

3 San Diego State is 10-1 in its last 11 games at UNLV

San Diego State has been one of the most impressive teams in the country over the last month. Since the start of the 10-game win streak on Jan. 22, here is a look at the Aztecs national rankings: 4th in scoring margin (+22.7), 5th in rebound margin (+10.7), 8th in field goal percentage defense (37.7), 12th in points per game allowed (59.1), 12th in turnover margin (+4.6), 13th in scoring (81.8), 18th in three-point field goal percentage (40.3).

LONGEST WIN STRK.

Below is a look at the longest active win streaks.

Rk.	School	Wins	Nxt. Gm.
1.	Gonzaga	28	
2.	Prairie View	11	Southern (Th)
3.	SDSU	10	at UNLV (W)
	Colgate	10	
5.	Liberty	9	Kennesaw (Th)
	Eastern Washingto	n 9	Idaho State (W)
	Jackson State	9	Ala. A&M (Th)

HOME AWAY FROM HOME

Below is a list of most victories by a team in a venue since the start of the 2008-09 campaign in which the team has not played a home game.

Rk.	Team	Venue	N-A	Wins
1.	SDSU	TMC	19-15	34
2.	Villanova	MSG	20-10	30
3.	Gonzaga	0A	26-0	26
4.	NM State	0A	23-0	23
5.	lona	TUC	10-10	20
	New Mexico	TMC	10-10	20
	Saint Mary's	0A	20-0	20

H-A - indicates how many of the victories have been on a neutral and away.

TMC - Thomas & Mack Center, TUC - Times Union Center MSG - Madison Square Garden, OA - Orleans Arena

CAREER SCORING LIST

Matt Mitchell continues to climb the San Diego State career scoring chart list. Below is a look at the Aztec career chart.

Rk.	Player	Years	Points
1.	Brandon Heath	04-05-06-07	2,189
5.	Tony Pinkins	55-56-57	1,475
6.	Trey Kell	15-16-17-18	1,403
7.	Winston Shepard	13-14-15-16	1,401
8.	Jeremy Hemsley	16-17-18-19	1,392
9.	Matt Mitchell	18-19-20-21	1,389
	Bob Brady	52-53-54	1,389
11.	Steve Coppp	73-74-75-76	1,307

San Diego State Aztecs

2020-21 Record: 19-4 (H: 13-2; A: 5-2; N: 1-0) 13-3 MW 12-Time MW Champions, 12 Postseason Berths in Last 15 Years

- SDSU has won at least 19 games in 15 straight seasons SDSU has advanced to postseason play in 12 of the last 14 seasons in which a champions was crowned (2006 NCAA, 2007-09 NIT, 2010-15 NCAA, 2016 NIT, 2018 NCAA).
- SDSU has won 48 of last 51 gms. when leading at the half.
- SDSU has won its last 50 of 51 when having a higher FG pct. SDSU is 11th nationally in winning percentage (.754) since 3FG

FG

FT

.485

the beginning of the 2010-11 season.

Has 43 points in last 8 gms. (5.4 ppg) on 17-of-32 FGs (53.1 pct)... In last 7 gms., has

CH 15 pts. vs. Wyo. and CH 13 rebs. vs. SJSU... Played in last 12 gms. after missing

three previous games (shoulder)... Attempted a FT in 9 of the last 11 gms... Played 11+

minutes in 11 straight gms... 53 rebounds in last 10 gms. (5.3 rpg)... Played in 37 career gms. (33-4)... Only scholarship member of the 2019 class... A four-star prospect by ESPN.

- Since its founding in 1999, no men's basketball program has won more Mountain West championships (regular-season and tournament) than San Diego State's 12.
- Since 2006, SDSU's 11 appearances in its conference championship game are the second most in Division I.
- SDSU's 17 MW wins in 2019-20 are the most in MW history.

0	Keshad Johnson Forward, 6-7, 210, So1L Oakland, Calif. (San Leandro HS)	2020-21 MW Career H San Jose S
	Adam Seiko	2020-21

Boston, Mass. (Sierra Canyon HS (Calif.))

4.2 0.8 3/10 10/21 4.1 .476 reer Highs: Pts: 15, vs. Wyoming (1-30-21) | Rebs: 13, vs. Jose State (2-8-21) | Asts: 3, at Air Force (1-24-21) RPG APG

(SAY-coe)

(TUH-rel)

(shay)

PPG

4.2 3.8 0.8 .483 6/17

RPG ΔPG

2020-21 2.2 1.5 .369 .353 12/17 4.5 5.1 1.7 .394 .370 4/7 1.8 Career Highs: Pts: 14, at Air Force (1-22-21) | Rebs: 5, 3x

last vs. Boise State (2-25-21) | Asts: 5, 2x last vs. SJSU (2-8-21)

Last 9 gms.: 50 pts., 16 asts., 18 rebs... Pulled down five rebounds in 20 minutes vs. Boise State (Thurs.)... 20 trevs in his last 15 ams... Made a CH six FTs in comeback win vs. Pepperdine (12-6-20)... 15 gms. w/multiple treys (13-2)... Only 47 TOs in 1,194 career mins. (1 TO every 25.4 minutes)... 76.3 pct. of career FGs are threes (58-of-76)... Has a career 1.47:1 A/TO ratio.

Terrell Gomez Guard, 5-8, 165, Sr.-TR Los Angeles, Calif. (Middlebrooks Academy/CSUN)

Guard, 6-3, 180, Sr.-1L

Guard, 6-3, 210 Jr.-2L

RPG ΔPG 2020-21 .441 .456 1.5 8.9 1.8 2.5 .437 .473 3/4 Career Highs: Pts: 33, vs. Pepperdine (11-12-19) | Rebs: 6 4x, last vs. UC Irvine (2-22-20) | Asts: 10, vs. UC Davis (2-1-18)

Last 17 gms.: 9.1 ppg, 1.6 rpg, 2.6 apg, 1.0 spg, 38-78 3FGs (48.7 pct.)... Active NCAA ranks among DI players: 1,824 pts. (13th), 339 3FG (3rd), 44.0 3FG pct. (1st with at least 300 makes), 89.0 FT Pct. (1st, with at leat 200 FTM)... Made multiple treys in 19 of his last 27 games (63-of-133, 47.4 pct.)... Has 44 assists in last 17 games (2.6 apg)... Averaged 19.8 points, 2.5 rebounds, 2.3 assists in 32 games with CSUN in 2019-20.

Trev Pulliam (pull-EE-um)

Bryan, Texas (Consolidated HS /Navarro College)

FT PPG RPG APG FG 3FG 2020-21 6.7 3.2 3.2 .390 .263 .731 6.9 .388 .259 14/16 3.5 3.3 Career Highs: Pts: 18, 3x last vs. Boise St. (2-25-21) | Rebs: 5, 6x, last vs. San Jose St. (2-10-21) | Asts: 7, vs. LIU (11-22-19)

Has 8+ points in four strt. gms. for 1st time in career (55 gms.)... Last 6 gms.: 10.7 ppg, 3.5 rpg, 3.5 apg, 1.8 spg... Hit GW runner as time expired to lift SDSU past Nevada (1-9-21)... First SDSU GW shot at the buzzer since Jamaal Franklin (3-8-12)... Streak of points in 18 consecutive games snapped at AFA... Leads the team in assists (74) this season.. Played 20+ minutes in 22 of 23 games this season (did that 10 times all of last season).

Lamont Butler

Guard, 6-2, 200, Fr.-HS Moreno Valley, Calif. (Riverside Poly HS) 2020-21 4.3 1.7 1.6 .442 6/23 667 5.3 5/19 .629 MW 2.1 1.9 .453 Career Highs: Pts: 13, 2x, last vs. Wyoming (1-28-21) | Rebs: 5, vs. San Jose State (2-10-21) | Asts: 6, vs. Wyoming (1-28-21)

<u>Last 11 gms: 7.1 ppg, <mark>2.9 rpg, 2.7 apg, 1.4 stls</u>... No double-digit scoring gms. in first 12</u></mark> gms; 4 double-digit scoring gms. in last 11 (7.1 ppg)... 23 assists in last 8 gms... Scored in a CH 11 straight games... Scored a career-high 13 points, CH five steals and played 25 minutes in game at USU... Only SDSU player in the last 25 seasons to post a 13-5 game off the bench... One of seven players to play in all 22 gms... Has a FTA in 8 straight gms. Among all DI players, his 30.7 pts./40 min, is 7th (min, 40 mins.)... Has 33 points in 43

Keith Dinwiddie Jr.

Guard. 6-0. 185. Fr.-HS Los Angeles, Calif. (Fairfax Senior HS)

PPG RPG APG FG 9/21 2020-21 55 0.3 0.5 429 0/0MW 5.0 0.3 1.0 6/15 3/10 0/0 Career Highs: Pts: 13, at Air Force (1-22-21) | Rebs: 1, 2x, last at Air Force (1-22-21) | Asts: 2, at Air Force (1-22-21)

mins... Scored 12+ points in 2 of his 6 career games... 3-star recruit & a class of 2020's top-50 shooting guards nationally (#47) by Rivals.com... As a senior earned Western League MVP honors as well as co-POY for both the All-City Open Division & All-CIF LA City Section... As a junior, led team to LA City Section Open Div. championship, the #5 state & #22 national ranking. MW POW (11-30-20)... Last 11 gms.: 15.5 ppg, 51-59 FTs, 6.6 rpg... Became the third

Matt Mitchell

Forward, 6-6, 235, Sr.-3L Riverside, Calif. (Roosevelt HS)

APG 3FG FT RPG 2020-21 15.2 5.6 2.0 .444 .368 819 .378 15.1 6.5 2.1 .447 .862 Career Highs: Pts: 35, vs. Brigham Young (12-18-20) | Rebs: 12, vs. New Mexico (2-11-20) | Asts: 9, vs. New Mexico (1-15-19)

Aztec player to post 1,000 points, 500 rebounds, 200 assists and 100 steals (Winston Shepard, Trey Kell)... 28-2 in his career when he scores 15+ points... 1,389 career pts. (T-9th in school history)...73 rebs. in last 11 gms. (6.6 rpg)... Has a trey in 11 of last 15 gms... Needs 3 pts. to move into 8th; 12 to move into 7th. Played in nine games and 40 total minutes... CH 3 pts. and CH 2 rebs. at Air Force (1-22-

Che Evans Forward, 6-5, 210, Fr.-HS

APG 2020-21 0.6 0.2 3/16 1/8 0.9 0.7 MW 1.0 0.2 2/12 1/6 Career Highs: Pts: 3, at Air Force (1-22-21) | Rebs: 2, at Air Force (1-22-21) | Asts: 1, vs. Wyoming (1-30-21)

21)... 4-start recruit by ESPN and Scout.com & 3-star talent by Rivals.com and 247Sports. com... A class of 2020's top-50 small forwards nationally by ESPN (No. 45), Rivals.com (No. 49) & 247Sports.com (No. 38)... Senior year, Neumann-Goretti posted a 24-4 record, 14-2 in conference play & won the Philadelphia Catholic League championship.

Cade Alger

Guard, 6-6, 200, Sr.-3L

(AL-jer) Forward, 6-19, 190, RFr.-TR Ripon, Calif. (Ripon Christian HS/Seattle U)

3FG FT **PPG** RPG APG FG 2020-21 19 0.3 0.0 5/6 0/0 3/5 MW 2.6 0.4 0.0 5/6 0/0 3/5 Career Highs: Pts: 6, vs. Wyoming (1-30-21) | Rebs: 2, at Air Force (1-24-21) | Asts: -,

> 1.0 .467

1.3 .488 Has 13 pts. in last 6 gms... Scored his first career points on a dunk and subsequent free throw at Air Force (1-22-21)... Non-scholarship forward who spent 2019-20 as a redshirt at Seattle U... As a senior averaged 18.0 pts, 13.2 rebs & 3.0 assists & finished with more than 1,000-career points... Was named a first-team Front Row Preps All-Region and CalHiSports.com All-State performer as well as D5 Scholar AoY following senior campaign.

Jordan Schake

Torrance, Calif. (Bishop Montgomery HS)

Philadelphia Pa. (Neumann-Goretti HS)

2020-21 14.3 4.0 (SHACK-ull) 14.9 4.2 Career Highs: Pts: 28, vs. Colorado State (1-4-21) | Rebs: 9

PPG RPG APG

FG FT .456 898 .481 3x, last vs. CSU (1-4-21) | Asts: 4, vs. Wyoming (1-28-21)

3FG

1/2

1/2

2x MW POW (2-15-21 & 12-14-20)... 5th nationally in 3FG pct. (45.6 pct)... Has a trey in all 23 games this season (67 total)... Has 209 career three-point field goals (5th in school history)... 67 rebs. in last 16 gms. (4.2 rpg)... 17 asts., 10 TOs in last 14 gms... SDSU is 42-5 in his career when he scores 10+ points... Made multiple 3s in 59 gms. (49-10) and 3+ treys in 34 games (31-3)... 12+ points in 14 of last 20 games (14.8 ppg).

Jared Barnett

Guard. 6-1. 145. So.-SQ Los Angeles, Calif. (Westchester HS)

PPG RPG APG 3FG FT 2020-21 0.6 0.3 0.4 2/3 0/0 0/0 0/0 0.8 0.4 2/2 0/0 0.2 Career Highs: Pts: 2, 3x, last vs. San Jose State (2-8-21) | Rebs: 1, 2x last vs. SJSU (2-8-21) | Asts: 1, 5x, last vs. Wyoming (1-30-21)

Non-scholarship guard... Played in seven games this season, including the last five games... Appeared in 10 games last year w/ his lone bucket coming in the season opener vs. Texas Southern...Was named second-team all-conference as a HS senior after averaging 13 points six assists and three rebounds per game... Received academic honor roll recognition all four of years at Westchester High.

Joshua Tomaic Forward, 6-9, 230, Sr.-TR

(toe-MY-itch) Lanzarote, Spain (Canarias Academy/Maryland)

2020-21 0.7 5/22 5.1 3.5 524 .735 MW 5.3 3.7 0.6 .500 3/13 .742 Career Highs: Pts: 12, vs. San Jose State (2-8-21) | Rebs: 8 vs. Catholic Univ. (12-12-17) | Asts: 3, vs. UC Irvine (11-27-20)

RPG ΔPG

Last 9 gms.: 6.8 ppg, 21-of-32 FGs (65.6 pct.)... Had 12 points vs. San Jose (3rd career game with double digits)... Has more points this season (118) than last three season combined (83)... Has more rebs. this season (80), than last three season combined (71)... Has 16 assists this season (had zero in 71 minutes last year)... Career 56.3 percent FG shooter... Teams are 63-22 when he plays... Grad transfer from Maryland. Average per 40 min. this season: 16.1 points, 11.8 rebounds, 2.7 blocks... Has 10+ points

Nathan Mensah

(MEN-suh) Forward, 6-10, 230, Jr.-2L Labadi, Accra, Ghana (Findlay Prep (Nev.))

2020-21 0.5 .582 0/3 .586 7.9 5.5 0.4 .562 0/0 520 Career Highs: Pts: 18, vs. Saint Mary's (12-22-20) | Rebs: 15, at Arizona State (12-10-20) | Asts: 4, vs. San Jose State (3-2-19)

FG 3FG

in six of his last 15 games (last 15 gms: 8.1 pts., 5.6 rebs., 1.1 blks., 49-of-86 (57.0 pct.) FGs... Recorded 5th double-double with CH 18 pts., 13 rebs. & CH 6 blks. vs. SMC... Only SDSU player in last 25 seasons to produce a game with 18-13-6 in those categories... SDSU is 16-2 when he scores 10+, 31-6 when he has 6+ rebounds; 9-0 when he has 10+ rebs. Last 12 gms.: 51 pts. (4.3 ppg), 21-34 (61.8 pct.) FGs, 3 blocks in 129 mins.... Has 83

Aquek Arop (ah-GWUK ah-ROPE) Forward, 6-6, 220, Jr.-2L

Omaha, Neb. (Omaha South HS)

MW 43 19 0.3

PPG RPG APG

RPG APG 3FG 2020-21 4.5 2.5 0.7 .478 2/13 500 618 1/5 8/15 Career Highs: Pts: 14, at Air Force (1-22-21) | Rebs: 6, 3x, last vs. San Jose State (2-8-21) | Asts: 3, 4x, last vs. Pepperdine (12-6-20)

points in his last 19 gms... For his career, averages 10.6 pts/7.6 rebs per 40 minutes played... 55-of-95 rebs since 2019-20 are on off. glass... Avg. 4.5 offensive rebounds per 40 minutes this season... Multiple offensive rebounds in 10 of 18 games he has played... Has a 7-foot wingspan... Good mid-range game & deadly from 15 ft.

SCH	EDULE/RESULTS		
Date	Opponent (Television/St	ream)	Note
<u>N.25</u>	UCLA (CBSSN)	W, 73-58	» SDSU defeats UCLA in consecutive games for the first time since 1940; It's the largest margin of victory vs. UCLA since 22 pt win on 12/1/1939
N.27	UC IRVINE (YurView CA)	W, 77-58	» San Diego State is 7-3 in home games against UCI and has won the last four meetings. This will be the first match-up since Dec. 13, 1997 in Irvine
D.2	ST. KATHERINE (MWN)	W, 83-41	» Aztecs improve to 2-0 all-time vs. USK; Average margin of victory in two win 62.5 points
D.6	PEPPERDINE (YurView CA)	W, 65-60	» Was the first meeting since a 61-58 SDSU win on Dec. 22, 1994; Aztecs have won the last four in a row and 9 of the last 16 in San Diego
D.10	at Arizona State (FS1)	W, 80-68	» San Diego State improves to 3-12 all-time in Tempe & are 2-6 in the last eight at ASU; Last SDSU victory at ASU before this win was on Jan. 7, 1978
D.18	BRIGHAM YOUNG (CBSSN)	L, 62-72	» The Aztecs are 17-19 all-time in San Diego vs. BYU, including 3-4 in the last seven
D.22	#vs. Saint Mary's (CBSSN)	W, 74-49	» San Diego State improves to 1-2 against Saint Mary's on neutral courts;
<u>J.2</u>	*COLORADO STATE (CBS)	L, 67-70	<u>»</u> SDSU has won six of the last seven meetings; 18-4 vs. Colorado State all-time in Viejas Arena
<u>J.4</u>	*COLORADO STATE (FS1)	W, 78-65	» Snaped CSU's 4-game win streak & avoided a season series sweep for the 17th time in the last 18 seasons. SDSU has 10 season sweeps during that span.
<u>J.7</u>	*NEVADA (CBSSN)	W, 65-60	SDSU is 9-0 vs. Nevada at home in the MW era, including its sweep on this series, and is 11-1 all-time at home vs. the Wolf Pack
<u>J.9</u>	*NEVADA (CBSSN)	W, 69-67	Last year's results: W, 68-55 (1/18/20 at SDSU), W, 83-76 (2/29/20 at NEV)
<u>J.14</u>	*at Utah State (CBSSN)	L, 45-57	
<u>J.16</u>	*at Utah State (CBS)	L, 59-64	Utah State handed the Aztecs back-to-back losses for the first time in 48 games dating back to March 6 & 9, 2019
<u>J.22</u>	*at Air Force (FS1)	W, 98-61	SDSU is 23-17 lifetime in games played at USAFA; Aztecs are 6-2 in last eight visits to the Academy
J.24	*at Air Force (FS1)	W, 91-59	San Diego State's 37-point win (98-61 on Jan. 22) is the largest margin of victory in the 84 games between the two programs
J.28	*WYOMING (FS1)	W, 87-57	San Diego State has won 14 straight vs. the Cowboys at home, and is 30-11 all-time including 17-5 in Viejas Arena
J.30	*WYOMING (CBSSN)	W, 98-71	Last year's results: W, 72-52 (1/8/20 at WYO), W, 72-55 (1/21/20 at SDSU)
F.3	*at New Mexico (FS1)	Forfeit	The 28-point win last season is SDSU's largest in The Pit in 42 all-time games, and became 1st MW team to win at UNLV and at UNM in consecutive
F.5	*at New Mexico (CBSSN)	Forfeit	games. Last year's results: W, 85-57 (1/29/209 at UNM), W, 82-59 (2/11/20 at SDSU)
F.8	*SAN JOSE STATE (FS1)	W, 85-54	The Aztecs are 30-8 all-time vs. SJSU at home and 12-1 in their last 13, including nine in a row.
F.10	*SAN JOSE STATE (CBSSN)	W, 77-55	Last year's result: W, 59-57 (12/8/19 at SDSU)
<u>F.18</u>	*at Fresno State (CBSSN)	W, 67-53	In games dating back to 1941, SDSU is 24-33 in Fresno, but in the 12 games since the Save Mart Center opened the Aztecs are 8-4.
<u>F.20</u>	*at Fresno State (CBSSN)	W, 75-57	SDSU's 18-point win was its largest margin of victory in Fresno since a 22-point, 51-29, win on Jan. 10, 1947.
<u>F.25</u>	*BOISE STATE (FS1)	W, 78-66 (ot)	<u>»</u> With its win to open the season series, San Diego State moves into first place in the MW standings by half a game.
<u>F.27</u>	*BOISE STATE (CBSSN)	W, 62-58	Last year's results: W, 83-65 (1/11/20 at SDSU), W, 72-55 (2/16/20 at BSU), W, 81-68 (3/6/20 AT MWT)
M.3	*at UNLV (CBSSN)	6 p.m. PT	Aztecs 16-2 in last 18 vs. UNLY (any location); SDSU 10-1 in its last 11 games vs. UNLV at Thomas & Mack Center This game will be the only meeting in the
			regular season between these programs, after the two game series was postponed on Jan. 2 & 4 due to COVID-19 issues with in the UNLV program.

Mountain West Men's Basketball Championship (Thomas & Mack Center; Las Vegas, Nev.) (TBA)

M.10-13

- » SDSU has advanced to the title game in 10 of the last 12 years
- » The Aztecs will be in search of their sixth Mountain West tournament championship
- » San Diego State has won tourney titles in 2002, 2006, 2010, 2011, 2018
- » SDSU is 34-16 all-time at the MW Championship, representing the best overall record in league history
- » San Diego State has won a Mountain West-high 12 conference crowns (regular season, tournament)
- San Diego State moved from No. 22 to No. 18 in the Associated Press Top 25 Poll this week and returned to the coaches poll at No. 25. Since
 the start of the 2010-11 campaign, the Aztecs have made 86 appearances in the poll, including five weeks this season. That ranks 19th
 nationally and is the highest total among California and Mountain West teams.
- The Aztecs metrics continue their upward trend following the nine dominating victories. San Diego State rankings in the metrics after Monday's
 games: 17th in the NET, 10th in Torvik, 11th in RPI, 18th in BPI, 18th in Sagarin and 20th in KenPom. As of Sunday, San Diego State is
 one of only 11 teams in the nation to rank among the top 20 in the seven major metrics NET, BPI, KenPom, KPI, RPI, Sagarin and Torvik.
 The 11 schools listed alphabetically are: Alabama, Baylor, Florida State, Gonzaga, Houston, Kansas, Michigan, Ohio State, San Diego State,
 Villanova and West Virginia.
- At 19-4, San Diego State has its second best record after 23 games in the last seven seasons (last season the Aztecs opened 26-0). Overall,
 it is the fourth best 23-game start in the Division I era, trailing 2019-20 (23-0), 2013-14 (21-1), 2010-11 (21-1) and 2011-12 (20-3).
- San Diego State is one of only three teams in the nation that has a scoring margin of at least +14.5, a rebound margin of +4.5 and a turnover
 margin +3.5 this season. The others are Baylor and Houston.
- Senior guard Jordan Schakel is 5th among Division I players this season in three-point field goal percentage at 45.6 percent. Schakel ranks
 6th among all Division I players averaging 1.180 point per possession this season (minimum 275 possessions).

HOW WE DO IT

- Nationally, San Diego State ranks among the leaders this season in the following categories: 4th in scoring defense (60.0), 5th in field goal
 percentage defense (38.6), 10th in scoring margin (+14.6), 19th in turnover margin (+3.7), 24th in three-point field goal percentage (38.0)
 and 33rd in steals per game (8.3).
- San Diego State leads the Mountain West Conference in the following team categories: scoring margin (+14.6), scoring defense (60.1), field
 and percentage defense (38.6), three-point field goal percentage (38.0), steals per game (8.3) and turnover margin (+3.7).
- According to KenPom, several of San Diego State's highest offensive efficiency rating against a Division I opponent in the 20 year history of
 the public ratings have come during the win streak. Three of the nine highest-rated games have occurred during the current win streak No.
 1 Wyoming (Jan. 30, 2021), No. 4 at Air Force (Jan. 24, 2021) and No. 9 at Air Force (Jan. 22, 2021).

LAST TIME OUT

- San Diego State limited Boise State to 35.2 percent shooting and forced 15 Bronco turnovers in a 62-58 win at Viejas Arena on Saturday.
- San Diego State has won 10 consecutive games, the 8th longest win streak in school history. It is the third win streak of at least nine games
 four fourth-year head coach Brian Dutcher (he had a 9-game win streak in his first season and a school-record 26-game win streak last

MEDIA RELATIONS

MEDIA RELATIONS OFFICE

Fowler Athletics Center 5302 55th Street, Suite 3014 San Diego, CA 92182 Office: 619.594.5547 Fax: 619.582.6541

MIKE MAY

Senior Associate A.D. of Communications and Media Relations

Coaching Staff Interviews E-Mail: mmay@sdsu.edu Office: 619.594.5547 Cell: 619.957.8372

RICHARD STERN

Assistant Media Relations Director

Student-Athlete Interviews E-Mail: rstern@sdsu.edu Office: 619.594.5548 Cell: 408.318.8111

STAY CONNECTED

- ► Athletics Website: goaztecs.com
- ► Twitter: @GoAztecs / @Aztec_MBB
- ► Facebook: facebook.com/goaztecs
- ► Instagram: @goaztecs
- ► YouTube: youtube.com/goaztecscom

SFRIFS VS IINIV

Series: Ti Home: 17	ed, 37-37	JNLV 1 y: 19-22, Neutral: 1-2	
Home (Viejas Arei	ıa)	
		Mack Center)	
SDSU as	Top 25 To	eam 8-	-3 (H: 3-2, A: 5-1)
vs. Top 2	25 UNLV	Team 2-7 (H: 2	-2, A: 0-3, N: 0-2)
MWC Ero Dutchor	1: ve IINIV	San Diego	State leads, 33-20 -2 (H+ 2-1 - A+ 2-1)
J.8.66		San Diego (PG) W	91-62
1.3.6/		Las Vegas L "'San Diego (PG) (RC) W	64-68
M.11.67 n 27 68		"San Diego (PG) (RC) W Las Vegas (NV) L	88-71 74-101
M.15.75	17	+N-Tempe L	80-90
D.11.76	5	San Diego (SA) L	113-118
	10	Las Vegas L	95-101
J.4.79 F.17.79		San Diego (SA) L Las Vegas W	80-85 94-91
J.11.80		Las Vegas L	86-88
F.5.80		San Diego (SA) L	86-98
J.17.81		San Diego (SA) L Las Vegas L	77-78
<u>F.20.81</u> J.2.82		Las Vegas L Las Vegas L	67-68 71-77
F.6.82		San Diego (SA) W	81-68
M.14.85	9	+N-Salt Lake City L	80-85
D.20.85	12	Las Vegas (LV) L	85-105
D.30.91 D.12.92		Las Vegas L San Diego (PG) L	77-80
J.9.97		*Las Vegas L	59-79
F.8.97		*San Diego (SA) L	71-78
J.22.00		*Las Vegas L	55-83
M.2.00 M.9.00		*San Diego (CA) L ^Las Vegas (QF) L	64-85 72-77
J.27.01		*Las Vegas ot-L	72-82
F.24.01		*San Diego (CA) W	83-66
J.26.02		*San Diego (CA) (:02.4) ot-L	79-80
F.23.02 M.09.02		*Las Vegas ot-L ^Las Vegas (CH) W	76-83 78-75
F.11.03		*San Diego (CA) L	64-79
M.8.03		*Las Vegas (d) L	67-83
M.13.03		^Las Vegas (QF) L	67-83
J.17.04 F.17.04		*San Diego (CA) (d) W *Las Veaas L	83-78 65-68
J.15.05		*Las Vegas L *Las Vegas W	81-73
F.12.05		*San Diego (CA) (d) ot-L	91-93
J.14.06		*San Diego (CA) W	83-67
F.16.06		*Las Vegas W	81-70
<u>M.10.06 </u> J.23.07		^N-Denver (SF) W *Las Vegas L	63-60 61-68
F.13.07		*San Diego (CA) W	67-52
J.26.08		*San Diego (CA) (d) L	69-72
F.26.08		*Las Vegas L	58-68
F.3.09 M.7.09		*Las Vegas ot-W *San Diego (CA) W	68-66 57-46
M.12.09		^Las Vegas (QF) (d) W	71-57
J.13.10		*Las Vegas L	66-76
F.13.10	23	*San Diego (VA) (d) W	68-58
<u>M.13.10 </u> J.12.11	6	^Las Vegas (CH) (d) W *San Diego (VA) W	55-45 55-49
F.12.11	6	*Las Vegas W	63-57
M.11.11	7	^Las Vegas (SF) (:04.9) W	74-72
J.14.12	22 12	*San Diego (VA) (d) (:00.3)W	69-67
<u>F.11.12</u> J.16.13	13 14 15	*Las Vegas (d) L *San Diego (VA) L	63-65 75-82
F.16.13	13	*Las Vegas L	70-72
J.18.14	10	*San Diego (VA) (d) W	63-52
M.5.14	10	*Las Vegas W	73-64
<u>M.14.14 </u> J.17.15	8	^Las Vegas (SF) W *San Dieao (VA) (d) W	59-51 53-47
J.17.15 M.4.15		*San Diego (VA) (d) W *Las Vegas W	53-47 60-58
M.12.15		^Las Vegas (QF) W	67-64
J.30.16		*Las Vegas W	67-52
M.5.16		*San Diego (VA) W	92-56
J.17.17 F.19.17		*Las Vegas W *San Diego (VA) (d) W	64-51 77-64
M.8.17		^Las Vegas (FR) (d) ot-W	62-52

senson)

- San Diego State has won 10 straight Mountain West games. It is the fourth time in school history that the Aztecs have won at least 10
 conference games in a row. All have come with Brian Dutcher on the bench (two as head coach and two as associate head coach/head coach
 in waiting).
- This is the 12th time this season that San Diego State has held its opponent to less than 60 points. The Aztecs are 50-2 under Brian Dutcher
 when the opposition fails to aet to 60 points.
- San Diego State held the opposition to 35.2 percent from the field. San Diego State is 37-1 the last 38 times it has held its opponent to 40
 percent or less from the floor.
- The Aztecs shot 39.7 percent from the field and is now 105-8 since Feb. 22, 2012 at home when shooting at least 38.9 percent.
- SDSU has won eight straight games when committing fewer turnovers than its opponent (tonight: SDSU 12, Boise 15).
- San Diego State enjoys a halftime advantage for the 11th straight games.
- During the 10-game win streak, San Diego State has not trailed at any point in the second half (200 minutes). That also applies to the
 overtime session on Thursday (205 minutes).
- In the last 10 games (405 minutes), San Diego State has trailed a total of 18:52 of a possible 405 minutes.
- As is tradition. San Diego State started its senior class today.
- Jordan Schakel game-high 17 points, 3-7 3FGs, 6-6 FTs, 2 rebounds, plus/minus: +9- Led the team in scoring for the 12th time this season and the 17th time in his career... Eclipsed 15 points for the 19th time in his career and the Aztecs are 18-1 in those games... Reached double-figures for the 17th time this season and the 47th time in his career... The Aztecs are 15-2 this season and 42-5 in his career when he scores 10+ points... Went 6-for-6 from the free throw line and is now 27-of-30 (90.0 percent) in his last nine games... Made three three-point field goals for the 34th time in his career (31-3)... Schakel's scored 12 points in the second half.
- Joshua Tomaic 7 points, 3-3 FGs, 4 rebounds (3 offensive), 2 blocked shots Made his first start at San Diego State, his third career start and his first start since Dec. 29, 2018 (Radford at Maryland)... Scored seven points for the second consecutive game and was a perfect 3-for-3 from the field... He had six offensive rebounds in the two games against Boise State, including three today... His two blocked shots match his career-high (85career games)... Last nine games: 6.8 ppg, 4.1 rpg, 21-32 FGs (65.6 percent).
- Matt Mitchell 8 points, team-high 8 rebounds, season-high 4 steals, 2 assists, plus/minus: +9 Moved into a tie for 9th place on
 the San Diego State career scoring list with 1,389 points (tied with Bob Brady, 1952-53-54)... He is 14 points away from passing three
 individuals and moving into a tie for 6th place... Has five or more rebounds in eight consecutive games (the longest streak of his 119
 game career)... Had four steals to match his season high and was one of his career best.

MW SENDING AZTECS TO SIN CITY FOR A SINGLE GAME: NM GAMES OFFICIALLY FORFEITS

The Mountain West Conference announced a revised schedule for the remainder of the 2020-21 men's basketball season last Tuesday afternoon. The announcement dealt specifically with games which will be played the week of March 1, to make up for some conference games missed during the regular season.

The impact of the announcement on San Diego State is that the team will travel to Las Vegas and play a single game on Wednesday, March 3 against UNLV. The game is scheduled for 6 p.m. PT and will be broadcast on CBS Sports Network.

The Aztecs series with New Mexico, initially scheduled for Feb. 3 and 5, has been declared a "forfeir" by the Conference. <u>SDSU will be</u> awarded two wins and the Lobos two losses for final regular-season standings and Conference tournament seeding purposes only. This will not change an institution's official overall won-lost record, according to the NCAA.

AZTECS CLIMB TO NO. 19/21 IN THE NATIONAL POLLS

The San Diego State men's basketball team, which controls its own destiny to win the 2020-21 Mountain West regular-season crown, moved up in both national polls this week. The Aztecs are up to No. 19 in the Associated Press and No. 21 in the USA Today Coaches Poll, both of which were published on March 1.

SDSU is ranked for the fifth week this year. After initially entering the AP Poll at No. 24 on Dec. 7, 2020, the team jumped to No. 18 the following week. The Aztecs got back into the poll on Feb. 15 and have steadily climbed for the last three weeks, first at No. 25, then to No. 22. and this week to No. 19. San Diego State totaled 406 points in this week's AP Poll and 183 in the Coaches Poll.

Today's poll ranking marks the fifth time that SDSU has appeared in the AP Top-25 on this date.

March 1, 2011 No. 9 (NCAA Tournament Sweet-16 appearance w/ Kawhi Leonard)

March 1, 2012 No. 21

March 1, 2014 No. 13 (NCAA Tournament Sweet-16 appearance)

March 1, 2020 No. 5

March 1, 2021 No. 19

Overall, this marks the 86th week the program has been ranked in the AP Top-25 and all have come since the start of the 2010-11 season. Those 86 weeks are the 19th most for any school in the nation in that time frame; ahead of Oregon (81 weeks), Maryland (74), Florida State (62 weeks) and UCLA (48 weeks). The program's No. 19 ranking marks the 62nd week it has appeared in the AP Top-20 since the start of the 2010-11 season as well.

ROAD (AND NEUTRAL) WARRIORS

With one more regular season road game in conference play, here are some road and neutral site facts about San Diego State:

- San Diego State had the nation's longest road winning streak (13 games, dating back to the 2018-19 season) halted at Utah State (1/14), the same program that ended SDSU's longest road/neutral streak (16) in the nation in its final game of the 2019-20 campaign.
- Since the start of the 2010-11 season, San Diego State's 77-45 (.631) record in road games is the ninth best in the nation.
- Last season the Aztecs' 16 road/neutral road wins were the most in the nation.
- San Diego State's 11-0 road record last season was the best in the nation and its 11 true road wins were tied for the third most in the nation behind Vermont (12-3) and Stephen F. Austin (12-2).
- In its last seven neutral site games, San Diego State is 6-1, with its only loss coming against Utah State in the championship game of the 2020 Mountain West tournament.

IT ALL COMES DOWN TO WENDESDAY NIGHT

The Mountain West's announced last Tuesday that the Aztecs two-games series against New Mexico, which was initially labeled "canceled", after the Lobos bowed out at the last minute not due to COVID-19 issues, are now listed as forfeits. That along with the rescheduling of a previously postponed game against UNLY, which will take place on March 3, will have major implications on MW Tournament seeding for SDSII. Here's how.

- If San Diego State sweeps its two-game series with Boise State...it did...and then goes to UNLV and defeats the Runnin' Rebels, SDSU
 will be the outright 2020-21 Mountain West Regular Season Champions.
- The title would extend San Diego State's Mountain West-record number of regular-season titles to eight.
- The title would extend San Diego State's Mountain West-record number of overall titles (regular-season & tournament) to 13.

JORDAN...THREE...GOOD

Senior guard Jordan Schakel is producing from beyond the three-point line at an elite level in 2020-21.

- Schakel's 45.6 percent success rate from the bonus distance (67-of-147) ranks No. 5 in the nation & leads the Mountain West.
- Schakel ranks second among the top-5 in the nation in both makes (67) and attempts (147).
- Schakel is hitting an average of 2.91 threes per game through 23 games, which ranks No. 23 nationally & leads the Mountain West.
- Through 23 games last year he had 46 treys (2.00/g) and for the season he totaled 71 threes in 32 games (2.21/g).
- Schakel has made 67 three pointers which ranks No. 19 in the country & leads the Mountain West.
- If he remains at his current pace (2.91/g), he'll eclipse his total output of threes from last year (71) in seven fewer games (25-to-32).

TEN-GAME STREAK THE LONGEST OF THE YEAR

With its 62-58 overtime win against Boise State (2/27), the Aztecs ran their current win streak to ten games.

- The streak is the 10th longest in school history & the third of at least nine games in head coach Brian Dutcher's four seasons.
- The streak is 4th longest conference win streak in SDSU history (Dutcher was the HC for the longest streak, 13 in 2019-20).
- The 10-game win streak equals the second longest active streak this season. The Aztecs owned the longest streak last year, after opening the season 26-0.

IT STARTS WITH DEFENSE

The Aztecs are known for defense. Entering the game against UNLV...

- San Diego State ranks fourth in the nation in scoring defense (60.0 ppg) & leads the Mountain West.
- San Diego State is one of only four teams in the nation that are limiting its opponents to 60.0 or fewer points per game.
- San Diego State's .386 field goal percentage defense is seventh in the nation & leads the Mountain West.
- San Diego State is +3.7 in turnover margin which ranks No. 20 in the nation & leads the Mountain West.
- San Diego State has 191 steals which ranks No. 21 in the nation & leads the Mountain West.
- San Diego State leads the Mountain West in steals per game (8.3), turnovers forced (15.48/g) & scoring margin (+14.60 ppg).

A SIX-GAME WIN STREAK AND OFFENSIVE EXPLOSION

In a six-game stretch beginning at Air Force (1/22) and running through San Jose State (2/10), the Aztecs enjoyed an offensive explosion the likes of which hasn't been seen on The Mesa before, let alone the NCAA.

- During the six-game streak San Diego State won each game by 22 points or more.
- San Diego State never trailed in the second half.
- San Diego State outscored its opponent 536-357 (+179 points).
- San Diego State ran the Mountain West's longest active win streak to a then six games.
- San Diego State ran its win streak against team from California to 13 games (equaling USC for the longest active steak against California schools).

MATT MITCHELL PLACES HIS NAME AMONG THE GREAT AZTECS

Senior forward **Matt Mitchell** has one of the most well rounded games in Aztec history and on Jan. 30, versus Wyoming, he cemented his place in the record book. With his first two rebounds, the Riverside, Calif. native, became just the third player in program history to reach the career marks of 1,000 points (1,389 currently), 500 rebounds (537 currently), 200 assists (213 currently) and 100 steals (123 currently). He joined Trey Kell (2015-18) and Winston Shepard (2013-16) on the list.

If you remove steals from the equation, which became an official stat in the 1985-86 season, look at the 574 letterwinner in program history and then dig deeper into the 35 players who have scored at least 1,000 point in their careers, the accomplishment is even more impressive.

- Only 14 players have scored 1,000 points and grabbed 500 rebounds (including Mitchell, Kell & Shepard).
- Only nine players have scored 1,000 points and dished out 200 assists (including Mitchell, Kell & Shepard).
 Add the steals element back in:
- Only seven players have scored 1,000 points, dished out 200 assists and had 100 steals (including Mitchell, Kell & Shepard).
- Only six players have scored 1,000 points, grabbed 500 rebounds and had 100 steals (including Mitchell, Kell & Shepard).
- In the now 100 years of Aztec basketball and 574 letterwinners, only three players have scored 1,000 points, grabbed 500 rebounds, dished out 200 assists and had 100 steals...Matt Mitchell, Trey Kell & Winston Shepard.

MORE MITCHELL

Senior forward Matt Mitchell has not only placed his name among the legendary Aztecs by becoming the third player in program history to score 1,000 points, grab 500 rebounds, dish out 200 assist and have 100 steals, but he name is all over the San Diego State career, single season and freshman record books.

- On the career lists, he ranks in the top-20 of 18 categories, in the top-15 of 14 categories & in the top-10 of nine categories.
- On the single season lists, he ranks in the top-20 of three categories, in the top-10 of two categories & in the top-5 of one category.
- On the freshman list, he ranks in the top-10 of ten categories & in the top-5 of three categories

SERIES VS. UNLV (continued)							
J.27.18		*Las Vegas	L	78-88			
F.17.18		*San Diego (VA) (d)	W	94-56			
J.26.19		*San Diego (VA)	W	94-77			
F.23.19		*Las Vegas	W	60-59			
M.14.19		^Las Vegas (QF) (d)	W	63-55			
J.26.20	4	*Las Vegas (d)	W	71-67			
F.22.20	4	*San Diego (VA)	L	63-66			

d - day game, SA - Sports Arena, PG - Peterson Gym, CA - Cox Arena, VA - Viejas Arena, FR - First Round, QF - Quarterfinal, SF - Semifinal, CH - Championship, RC - Regional Championship, NV - Nevada Southern Tournament, * - Mountain West game. The number to the left of the location denotes AP national ranking at game time. 0:00 — Time remaining when winning shot was made in the final 10 seconds.

AZTEC COACHING STAFF

HEAD COACH

BRIAN DUTCHER

- 4th season as head coach (92-30 record)
- ◆ 22nd year at SDSU
- 1989 NCAA champion
- ♦ 3 NCAA title game appearances
- ♦ 17 NCAA tournament appearances
- ♦ 12-time Mountain West champion
- ◆ 2020 USA Today National Coach of the Year
- 2020 MW Coach of the Year (coaches & media)
- ◆ 2020 NABC District 17 Coach of the Year
- ◆ 2020 USBWA District IX Coach of the Year

ASSISTANT COACH

DAVE VELASQUEZ

- 19th season at San Diego State, 8th as AC
- Started as a student manager in 2002-03, then head manager, walk-on, scholarship athlete, director of player development and now AC

ASSISTANT COACH

CHRIS ACKER

- ♦ 2nd season with San Diego State
- ♦ 6th year as a Division I AC
- ♦ Was 92-9 in six years as HC at Citrus College in Los Angeles
- ♦ Won a state title w/ Citrus College in 2008
- Played professionally in both internationally and domestically

ASSISTANT COACH

JAY MORRIS

- ◆ 3rd season at San Diego State
- 9th season as a Division I AC
- ♦ Has averaged 19.6 wins per year as an AC

ELITE LEADER

In his first three-plus seasons, head coach Brian Dutcher has led the Aztecs to 92 wins, the most by any SDSU coach in the now 100th season of basketball on The Mesa.

Since the start of the 2017-18 season only two first-time head coaches who were hired that year, have amassed at least 89 victories (through games of Feb. 27):

- 1. Brian Dutcher, San Diego State (92)
- 2. Bob Richey, Furman (89)

2020-21 MW STANDINGS (through games of 2/28/21)

	Conference			Overal	
	W	L	Pct.	W L	Pct
San Diego St. (19/21)	13	3	.813	19 4	.826
Colorado State	12	3	.800	15 4	.789
Utah State	13	4	.765	16 7	.696
Boise State	14	5	.737	18 6	.750
<u>Nevada</u>	9	7	.563	14 9	.609
UNLV	8	8	.500	11 12	.478
Fresno State	8	10	.444	10 10	.500
Wyoming	6	8	.429	12 9	.571
San Jose State	3	13	.188	5 15	.250
Air Force	3	16	.158	5 18	.217
New Mexico	2	14	.125	6 14	.300
Air Force	2	15	.118	4 17	.190

Note: At the end of the regular season, SDSU will be awarded a pair of forfeit victories from its series which was canceled by New Mexico. Those games will only count toward determining the MW regular-season champion seeding for the conference tournament. They will not count toward the team's win total, per the NCAA.

2020-21 MW PREDICTED ORDER OF FINISH

Place	Team	Points (1st place votes)
1.	San Diego State	211 (14)
2.	Boise State	188 (4)
3.	Utah State	177 (2)
4.	UNLV	160
5.	Colorado State	141
6.	Nevada	114
7.	New Mexico	106
8.	Fresno State	93
9.	Wyoming	59
10.	Air Force	39
11.	San Jose State	32

2020-21 MW PRESEASON AWARDS

Preseason All-Conference Team

Matt Mitchell, Sr., F, San Diego State

Derrick Alston Jr., Sr., G, Boise State Isaiah Stevens, So., G, Colorado State Bryce Hamilton, Jr., G, UNLV

Neemias Queta, Jr., C, Utah State

Preseason Player of the Year

Derrick Alston Jr., Sr., G, Boise State

Preseason Newcomer of the Year

David Jenkins, Jr., G, UNLV

Preseason Freshman of the Year

Nick Blake, G, UNLV

SERIES HISTORY VS. MOUNTAIN WEST

VS. CURRENT MEMBERSHIP						
	All-Time	MWC*				
School	W-L	W-L	Streak			
Air Force	61-24	31-14	Won 5			
Boise State	17-7	16-7	Won 6			
Colorado State	46-42	34-15	Won 1			
Fresno State	66-56	12-8	Won 4			
Nevada	21-6	16-3	Won 5			
New Mexico	42-48	25-22	Won 2			
San Jose State	43-35	13-1	Won 7			
UNLV	37-37	33-20	Lost 1			
Utah State	13-8	13-5	Lost 3			
Wyoming	46-41	28-17	Won 5			
TOTALS	392-304	221-112	Won 10			

^{* -} includes Mountain West Conference tournament games

30 TO THE THIRD POWER

In its games at Air Force (Jan. 22 & 24) and against Wyoming (Jan. 28), San Diego State ripped off three consecutive conference victories, each by at least 30 points. It was just the 10th time that a Division I school has done that in the last 25 seasons.

Below is a look at those occurrences at how those teams have ended the season.

Rk.	Program	Season	No.	Final Record	Postseason
1.	Belmont	2010-11	4	30-5	NCAA, Second Round
2.	San Diego State	2020-21	3		
	Utah State	2020-21	3		
	Gonzaga	2017-18	3	32-5	NCAA, Regional Semifinal
	Texas Southern	2012-13	3	17-14	•
	Belmont	2012-13	3	26-7	NCAA, Second Round
	Texas Southern	2011-12	3	15-18	
	Louisville	2004-05	3	33-5	NCAA, Final Four
	Louisville	2003-04	3	20-10	NCAA, First Round
	Duke	2001-02	3	31-4	NCAA, Regional Semifinal

A WHALE OF A HALF VS. WYOMING

With its 63 points in the first half against Wyoming (1/28), the Aztecs tied the record for most first half points in a Mountain West game in league history, matching Wyoming in a game against UNLV on Jan. 31, 2000.

In addition:

- The 63 first half points are the most for the Aztecs since also scoring 63 against Saint Katherine on Dec. 27, 2013.
- The 63 first half points are the most by any Division I team in a conference game this season.
- The 33-point first-half lead (63-30) was SDSU's sixth-largest lead at the half since the 1996-97 season. Two of San Diego State's six largest
 leads at the half have come in the last week (also last Friday (Jan. 22) at Air Force where SDSU led by 36 at 52-16).
- The 33-point first-half lead is tied for the fourth-largest lead at the half in a Mountain West game in league history. SDSU has two of the
 largest first half leads, each of which have come in the last week (also last Friday (Jan. 22) at Air Force where SDSU led by 36 at 52-16).

OFFENSIVE EXPLOSION AT AIR FORCE

In its two games at Air Force three weeks ago, the Aztecs totals 189 total points (98 points on Jan. 22 & 91 points on Jan. 24).

- The 98 points on Jan. 22 equals the most by an Aztec team in a Mountain West game (also at TCU on March 3, 2012).
- The 98 points on Jan. 22 are the most in a game for SDSU since it totaled 99 against Cal State Dominauez Hills on Dec. 12, 2018.
- The 189 point total are the most by SDSU in successive games since it totals 189 points against Cal State Dominguez Hills on Dec. 12, 2018
 (99 pts) and 90 points versus Brigham Young on Dec. 22, 2018. The team also recorded 189 points in back-to-back games with 118 points
 on Dec. 27, 2013 versus St. Katherine and 71 points at Colorado State on Jan. 1, 2014.
- The 189 points are the most by an Aztec team in back-to-back Mountain West games (since 1999-00).
- The 189 points are the most against a single Mountain West opponent in a two-game regular season series.

OFFENSE BLISTERED WYOMING IN TWO-GAME SERIES

In its two games against Wyoming two weeks ago, the San Diego State offense stayed red hot.

- In its two games the Aztecs totaled 185 points (98 points on Jan. 28 & 87 points on Jan. 30).
- The 98 points on Jan. 28 matched a team record for points in a Mountain West game (equaled from a game six days prior and at TCU on March 3, 2012).
- In the series sweep, San Diego State outscored the Cowboys, 185-128 and the Aztecs also shot 57.9 percent from the field (70-for-121), including 50 percent from 3-point range (22-for-44).
- The Aztecs outscored Wyoming, 80-32, in the paint tonight.
- SDSU outscored the Cowboys, 29-14, off turnovers over the two games.
- San Diego State's bench outscored Wyoming's 78-44 in the series sweep.
- The Aztecs played 14 players in each game of the series and had 10 in each game score at least two points.

BUTLER HAS A NIGHT IN LOGAN

True freshman guard Lamont Butler had a breakout game at Utah State on Jan. 16

- Butler set season-highs with 13 points, the first double digit scoring effort of his college career, 5 assists and 25 minutes.
- Butler's 13 points are the most by an Aztec true freshman, since Matt Mitchell's 17 points at Air Force on Feb. 21, 2018.
- Nationally, Butler is one of three freshmen this year to record at least 13 points and have five steals in a game.
- Butler is one of three Aztec true freshmen since the start of the 1996-97 season to record at least 13 points and 5 steals in a game (other are Kyle Spain & Richie Williams in 2005-06).
- Butler is the on player to compile at least 13 point and 5 rebounds off the bench for SDSU, regardless of class in the last 25 years.

FOURTY NINE WINS IN LESS THAN TWO YEARS...AND MORE

Since the start of the 2019-20 season, San Diego State, through the games of Feb. 27 is 49-6.

- The 49 victories equals the eighth most in two seasons in program history and its 89.1 percent winning percentage is the best for any Aztec teams over a two year period since the start of its Division I era (1970-71).
- In three seasons, SDSU has racked up 70 wins which are the 10th most for San Diego State in its Division I era and its 78.6 percent winning
 percentage (70-19) is the fourth best in that time frame.
- In the last four seasons, the Aztecs have 92 triumphs, which also equals the 10th most for the program since its Division I era began and its 75.4 winning percentage is the fifth highest in that time frame.

TOP-25 FACTS

From the start of the 2010-11 season to the week of Dec. 20, 2020, San Diego State's 856 appearances in the AP poll are the most of any
school in California and which also ranks as the 19th most nationally. The California program with the second most appearances in that
time frame is UCLA with 48 and Saint Mary's 39 are the third most. Other than those three, no other men's basketball team in California

has appeared in the AP poll more than 15 times.

- The Aztecs have received votes in each poll from the outset of the 2020-21 season and first appeared in the AP poll, at No. 24, on Dec. 7, moved up to No. 18, made its debut in the Coaches poll, as well, at No. 20 and this week is No. 19/21.
- Dec. 10's game was the second time San Diego State has played a ranked Arizona State team. The previous match-up came on Nov. 18, 2008 in Tempe. The No. 15 Sun Devils defeated SDSU 59-52.
- Head coach Brian Dutcher has a 7-4 record against top-25 competition, with the two most recent victories coming in the team's 2020-21 season opener, a 73-58 victory over No. 22 UCLA and its 80-68 win at No. 23 Arizona State.
- San Diego State spent 15 consecutive weeks in the AP Top-25 Poll last season, the program's third longest single season consecutive week streak trailing the 2010-11 squad which spent 19 straight weeks and the 2013-14 team which was spent 16 consecutive weeks ranked in the top-25.
- San Diego State's longest consecutive streak of weeks being ranked in the AP Top-25 is 22 straight polls (Dec. 2, 2013 to Dec. 15, 2014).
- Reaching No. 4 in the 2019-20 season, the Aztecs spent five weeks there establishing program records for consecutive weeks at that ranking and for the most weeks, in a season, at that rank.
- The Aztecs debuted at No. 25 on Dec. 9, 2019 and then went to 20 to 15 to 13 to 7 to 7 to 4 to 4 to 4 to 4 to 4 to 5 to 5 to 6 and finished at No. 6.
- San Diego State entered the top-25 in both the AP and Coaches polls on Dec. 9, 2019 at No. 25 and No. 24, respectively. It was the first time since Feb. 23, 2015, the team had been ranked in the AP poll.
- In total, the Aztecs have appeared in the AP Poll for 86 weeks, and all have come since the start of the 2010-11 campaign, which is tied for the 19th most appearances in the poll during the last 10 seasons.
- Prior to the 2019-20 season, the last time the Aztecs had been ranked in the Coaches Poll was March 9, 2015.
- Prior to last season, the Aztecs had been ranked in the top-5 of the AP poll four times. In 2019-20 they were ranked in the top-5 10 straight weeks.

DUTCHER KEEPS THE BALL ROLLING ON

Brian Dutcher has been on The Mesa for 22 seasons, 18 of them as the top man on San Diego State Hall of Fame Head Coach Steve Fisher's bench. In that time he experienced 478 victories, 10 Mountain West titles and helped the Aztecs to 13 postseason tournaments, including eight NCAA appearances and a pair of Sweet 16 berths (2011, 2014).

- Since his ascension to the top job prior to the 2017-18 season, he has captured two more Mountain West crowns and guided his team to the championship game in the league tournament three times.
- In his inaugural campaign, in 2017-18, he was the only first-year Division I head coach to guide his team to the NCAA Tournament.
- He is the only head coach in program history to win at least 20 games in each of his first three seasons.
- His 73 wins in his first three seasons are a program record for victories in a coach's first three campaigns.
- His 92 wins to date are the most of any first time head coach who started at his current institution at the start of the 2017-18 season. His 2019-20 team was arguably one of the best in program history:
- They opened with a 26-game winning streak, a program record and the longest streak in Division I last year, and were the last unbeaten team in the nation for all or part of 39 days.
- Spent 15 weeks ranked reaching No. 4 in both national polls, and remained there for a program-record five weeks, before finishing at
- Went 17-1 in Mountain West action, a MW record for league wins, and opened with 15 straight MW victories, also a MW conference record.
- Finished with a 30-2 mark; the third most wins in program history and its two losses are the fewest for an SDSU team in its DI era (since
- The Aztecs were the only team to end the regular season with just one loss (28-1) and were one of three teams (Gonzaga & Dayton) to end the year with two losses.
- San Diego State's two losses came by a combined six points and 23 of its 30 wins came by 10 points or more.
- Following the 2019-20 season, Dutcher was named the USA Today National Coach of the Year, the NABC District 17 & USBWA District IX Coach of the Year, the Mountain West Coach of the Year (by votes of both the media and coaches) and was one of four finalist for the 2020 Werner Ladder Naismith Men's College Coach of the Year Award.

PLAYER TIDBITS

Senior Forward Matt Mitchell

Overall: 15.2 points, 5.6 rebounds, 2.0 assists, 44.4 FG%

Mountain West Player of the Week (Nov. 30)

Preseason All-Mountain West

Julius Ervina Small Forward of the Year Preseason Watch List Julius Erving Small Forward of the Year Midseason Final 10

- His 1,389 career points rank No. 9 on the program's career scoring list & needs 3 pts. to match Jeremy Hemsley (2016-19) for No. 8 at 1,392 pts., 12 pts. to reach Winston Shepard (2013-16) for No. 7 at 1,401 pts. & 14 pts. to equal Trey Kell (2015-18) at No. 6 with
- At Fresno State (2/18), became the 13th Aztecs in program history to start at least 100 games.
- In the Nevada series, he averaged 20 pts & 9 rebs, and went 20-of-21 from the line.
- With 20 points and 10 rebounds vs. Nevada (1/7), notched the second double-double of his college career.
- Competed in 100th collegiate game of his career in the 2020-21 season opener vs. No. 22/21 UCLA (11/25) where he led the team w/15 pts (SDSU is 24-2 when he scores at least 15 pts in a game).
- His 35 points vs. Brigham Young (12/18) are a career-high, the most in the Mountain West against Division I opposition this season, and the most since Malachi Flynn scored 36 at Nevada (2/22/20).
- His 35 points against Brigham Young are the T-20th-most single game total this season against a Division I opponent.
- Has scored in double digits in 18 of the 20 games in which he has appeared this season.
- 12 free throws and 15 free throw attempts at Arizona State leads the team and the MW for a single game this season.
- In the MW is No. 10 in scoring (15.20/g), No. 4 in free throw percentage (.819) and No. 12 in rebounds (5.60/g).
- Nationally, among top-100 rankings is No. 43 Free Throws (95) & No. 64 free throw attempts (116).
- Has scored in double figures in 33 of his last 39 games and in those 33 games is averaging 14.5 points.
- In his career (119 games) he has reached double figure scoring 75 times & in those games SDSU has a 58-17 record.
- His 119-career games rank No. 78 among active players in Division I.
- Ranks in the top-20 of the San Diego State career record book in 18 statistical categories, is in the top-15 in 14 and in the top-10 in 9.

SDSU CAREER RECORD BOOK

POIN	POINTS							
Rk	Name	Years	GP	3FG				
1.	Brandon Heath	04-05-06-07	125	2,189				
6.	Trey Kell	15-16-17-18	139	1,403				
7.	Winston Shepard	13-14-15-16	139	1,401				
8.	Jeremy Hemsley	16-17-18-19	134	1,392				
9.	Matt Mitchell	18-19-20-21	119	1,389				

THREE-POINT FIELD GOALS (in existence since 1986-87 season)

Rk	Name	Years	GP	3FG
1.	Brandon Heath	04-05-06-07	125	281
4.	D.J. Gay	08-09-10-11	140	219
5.	Jordan Schakel	18-19-20-21	116	209
6.	John Sharper	03-04-05-06	119	166
7.	Matt Mitchell	18-19-20-21	119	160

THREE-POINT FG ATTEMPTS (in existence since 1986-87 season)

Rk	Name	Years	GP	3FGA
1.	Brandon Heath	04-05-06-07	125	798
4.	Chase Tapley	10-11-12-13	134	565
5.	Jordan Schakel	18-19-20-21	116	494
6.	Trey Kell	15-16-17-18	134	485
7.	Matt Mitchell	18-19-20-21	119	445

THREE-POINT FIELD GOAL PERCENTAGE (min. 40 career three-point FG) Rk Name Years 3FG/3FGA 3FG% Tony Ross 87-88-89 270/589 45.84 18-19-20-21 209/494 Jordan Schakel 42.30 01-02 106/256

17.	Ageel Quinn	14-15	82/228	35.96
18.	Matt Mitchell	18-19-20-21	160/445	35.95

41.41

FREE THROWS

Al Faux

3.

Rk	Name	Years	GP	3FGA
1.	Michael Cage	81-82-83-84	112	488
	•			
11.	Kyle Spain	06-07-08-09	115	336
12.	Matt Mitchell	18-19-20-21	119	333

FREE THROW PERCENTAGE (min. 40 career free throws)

RI	<u> Name</u>	Years	FT/FTA	<u>FT%</u>
_1	. Jordan Schakel	18-19-20-21	141/163	86.50
2	. Malachi Flynn	20	120/140	85.71
_3	. Kim Goetz	78-79	135/158	85.44
8	. Mohamed Akubar	06-07	186/226	82.30
9	. Matt Mitchell	18-19-20-21	333/413	80.62

BLOCKS (since 1978-79 season)

Rk.	Player	Years	GP	Blks
1.	Skylar Spencer	13-14-15-16	144	303
9.	Marelo Correa	97-98-99-00-01	112	100
10.	Nathan Mensah	19-20-21	70	94

GAMES STARTED (since 1980-81 season)

Rk	Name	Years	GP	GS
1.	Billy White	08-09-10-11	134	124
	•			
9.	JJ O'Brien	13-14-15	105	104
10.	Matt Mitchell	18-19-20-21	119	103

VICTORIES (since 1975-76 season)

Rk	Name	Years	GP	Wins
_1.	Skylar Spencer	13-14-15-16	144	109
7.	Trey Kell	15-16-17-18	134	92
8.	Matt Mitchell	18-19-20-20	119	90

SDSU AS A	A NATIO	NALLY	RANKED	TEAM		
Date*	AP	Pts.	CO	Rcrd.	٧	/ks.
2010-11 season		Highest R	ank: 4 Fin	al Rank: 6		
Oct. 28, 2010	25	158		0-0	PS	1
Nov. 15, 2010	25	162		1-0		2
Nov. 22, 2010	18	567	22	4-0		3
Nov. 29, 2010	17	594	19	6-0		4
Dec. 6, 2010	14	759	15	8-0		5
Dec. 13, 2010	11	914	10	10-0		6
Dec. 20, 2010	7	1,134	7	12-0		7
Dec. 27, 2010	7	1,157	7	14-0		8
Jan. 3, 2011	6	1,198	6	15-0		9
Jan. 10, 2011	6	1,249	6	17-0		10
Jan. 17, 2011	6 4	1,294	6 4	19-0 20-0		11 12
Jan. 24, 2011 Jan. 31, 2011	7	1,386 1,218	7	20-0 21-1		13
Feb. 7, 2011	6	1,259	6	23-1		14
Feb. 14, 2011	6	1,256	6	25-1		15
Feb. 21, 2011	6	1,327	4	27-1		16
Feb. 28, 2011	9	1,151	9	27-2		17
Mar. 7, 2011	7	1,197	6	29-2		18
Mar. 14, 2011	6	1,322	5	32-2	F	19
2011-12 season	- 12 weeks	Highest R	ank: 13 Fi	inal Rank: 2	22	
Dec. 26, 2011	25	119		11-2		1
Jan. 2, 2012	24	196	25	12-2		2
Jan. 9, 2012	22	313	22	13-2		3
Jan. 16, 2012	16	621	16	15-2		4
Jan. 23, 2012	13	832	12	17-2		5
Jan. 30, 2012	17	566	17	18-3		6
Feb. 6, 2012	13	728	14	20-3		7
Feb. 13, 2012	13	688	15	20-4		8
Feb. 20, 2012	24	176	25 23	20-6		9 10
Feb. 27, 2012 Mar. 5, 2012	21 18	304 441	23 21	22-6 24-6		11
Mar. 12, 2012	22	223	23	24-0 26-7	F	12
Mui. 12, 2012	22	223	23	20-7	'	12
2012-13 season	- 12 weeks	Highest R	ank: 15			
Oct. 26, 2012	20	463	20	0-0	PS	13
Nov. 12, 2012	25	128	23	0-1		14
Nov. 19, 2012	25	98	25	2-1		15
Nov. 26, 2012	23	182	21	4-1		16
Dec. 3, 2012	17	410	15	5-1		17
Dec. 10, 2012	18	491	15	7-1		18
Dec. 17, 2012	18	493	15	8-1		19
Dec. 24, 2012	17	557	16	11-1		20
Dec. 31, 2012	19	437	17	11-2		21
Jan. 7, 2013	16	591	15	12-2		22
Jan. 14, 2013	15	704	14	14-2		23
Jan. 28, 2013	22	302	20	16-4		1
2013-14 season	14 wooks	Lighart D	anko E I Ein	al Danke 15)	
Dec. 2, 2013	- 10 weeks	i iligilesi k 150	ulik. 3 Fili 	ui kulik. 13 5-1)	1
Dec. 2, 2013 Dec. 9, 2013	25	159	24	7-1		2
Dec. 16, 2013	24	176	23	7-1 7-1		3
Dec. 23, 2013	20	378	20	9-1		4
Dec. 30, 2013	21	371	19	10-1		5
Jan. 6, 2014	13	823	15	12-1		6
Jan. 13, 2014	10	1,020	11	14-1		7
Jan, 20, 2014	7	1,211	7	16-1		8
Jan. 27, 2014	5	1,337	5	18-1		9
Feb. 3, 2014	5	1,370	5	19-1		10
Feb. 10, 2014	5	1,373	5	21-1		11
Feb. 17, 2014	6	1,232	7	22-2		12
Feb. 24, 2014	13	886	13	23-3		13
Mar. 3, 2014	10	995	10	25-3		14
Mar. 10, 2014	8	1,143	7	27-3	r	15
Mar. 17, 2014	13	890	11	29-4	F	16

^{* -} indicates date of poll. PS - preseason ranking. F - final ranking. Continued in the column on the next page.

- Versus Wyoming (1/30) became the third player in program history (100 years) to compile 1,000 points, 500 rebounds, 200 assists and 100 steals. (Trey Kell & Winston Shepard).
- In the last 11 games in which he has appeared he has gone 51-of-59 from the line (.864) while averaging 15.5 pts and 6.6 rebounds.

Senior Guard Jordan Schakel

Overall: 14.3 points, 4.0 rebounds, 1.0 assists, 46.7 FG%

Mountain West Player of the Week (Dec. 14)

Mountain West Player of the Week (Feb. 15)

- Is one of two players in the Mountain West to earn the Player of the Week honor multiple times this season (also Derrick Alston Jr.).
- Is 38 points from becoming the 35th player in program history to score 1,000 points in his Aztec career.
- Totaled career-bests w/28 points, including 8 three pointers vs. Colorado State (1/4) and has 15 or more points in 11 games this season
 and has reached double figure scoring in 17 of 23 games this year.
- Recorded a then career-high 25 points in the team's victory at No. 23 Arizona State and eclipsed it with 28 points vs. Colorado State (1/4).
- For his career, when he scores in double figures the Aztecs are 42-5 and are 18-1 in games in which he scores at least 15 points.
- His .423 (209-of-494) career three-point shooting percentage ranks No. 19 among active players in Division I, and his .456 three-point shooting percentage this year rank No. 5 in Division I.
- Ranks No. 1 in the program in career FT percentage (.8650), No. 2 in 3FG percentage (.4230) & No. 5 in three-point FGs (209).
- Is the fifth player in program history to make at least 200 three-pointers in his Aztec career (209) & is 10 from equaling D.J. Gay for No. 4 (219).
- Has 59 career games with multiple threes and SDSU is 49-10 in those contests.
- This season 63.8 percent of his buckets are from the bonus distance (67-of-105) and for his career 68.3 percent of his scoring output had been from beyond the arc (209-of-306).
- Has played 2,603 career minutes and committed just 61 turnovers (0.93 turnovers per 40 minutes played) and has a 1.5:1 career
 assist-to-turnover ratio.
- Has reached double figure scoring in 37 of the last 55 games after reaching that plateau just 10 times in the previous 61 games.
- At Fresno State (2/18) made 4 two-point buckets and 1 three pointer. It marked just the third time this year (also vs. Pepperdine on 12/6 & Utah State on 1/16) and ninth time, in 113 career games, that he made three-plus more two pointers than three pointers in a game.
- Nationally, among the top-100 rankings is No. 5 in three-point FG percentage (.456), No. 19 in three-point FG (647), No. 23 in three-point FG per game (2.91/g) & No. 64 in three-point FG attempts (147).
- In the Mountain West, ranks No. 1 in three-point FG percentage (.456), No. 1 in three-point FGs (2.91/g), and No. 15 in scoring (14.35/g).
- His 8 three pointers against Colorado State (1/4) are the most in a game among all Mountain West performers this year.

Junior Forward Nathan Mensah

Overall: 8.6 points, 6.3 rebounds, 1.4 blocks, 58.2 FG%

- Reached double figure scoring in four straight games (from Jan. 4 through Jan. 14), the longest such streak in his career, averaging 13.8
 pts (63.6 percent), 7.5 rebs. & 2.0 blocks
- Averages 12.0 rebounds per 40 minutes played for his career.
- Set career-highs with 18 points and 6 blocks vs. Saint Mary's (12/22).
- Established a then career-high with 17 points and a career-best 15 rebounds at No. 23 Arizona State (12/10).
- Defensive stopper on the back line who can erase mistakes by perimeter defenders.
- Ranks No. 10 on the program's career blocked shots list (94).
- Has recorded six, three, three and three blocks in 4 of the last 7 games (at No. 23 Arizona State, vs. Brigham Young, vs. Saint Mary's & Colorado State-1/4) and is one of two players in the MW, this year, to have four games of at least three blocks.
- Is one of six players this season to record at least three blocks, 17 points and 15 rebounds in a game this year (at No. 23 Arizona State).
- He became the first Aztec player in at least 25 seasons to produce a game with at least 18 points, 13 rebounds and six blocked shots (vs. Saint Mary's). He is one of just two players to do it in Division I basketball this season (also: Charles Bassey, Western Kentucky).
- Led the nation in 2019-20 with a .617 field goal percentage among player who appeared in no more than 13 games and were on the court for at least 20 minutes per game.
- In 34 games in his freshman season (2018-19) he had four double digit rebounding games. In his last season in 14 games he had three, including a then career-high 12 boards vs. San Jose State (12-8-19) and twice this season (at Arizona State & vs. Saint Mary's).
- In 23 games this year, he is shooting a team-best .582 (78-of-134) from the floor and has attempted the first three three-pointers of his career.
- Played the first 13 games in 2019-20 before an injury ended his season, but in that time he upped his rebounds and points per game from
 his freshman to sophomore season from 5.5-to-6.8 and 5.6-to-6.9, respectively. In Mountain West games the improvement was even more
 stark; rebounds went from 5.8-to-9.5 and points from 6.1-to-9.0.
- Had a streak of 11 straight games with at least one block, from Dec. 2, 2020 to Jan. 16, 2021, which equaled his career-best streak from Nov. 13-Dec. 28, 2019.

Senior Guard Terrell Gomez

Overall: 8.5 points, 1.5 rebounds, 2.4 assists, 44.1 FG%

- Scored a season-high 19 pts vs. Colorado State (1/2).
- Grabbed a season-best 5 rebounds vs. Nevada (1/9) & San Jose State (2/10).
- A grad transfer from CSUN with one year of eligibility: first-team All-Big West (2018-19 & 2019-20), was the 2017-18 Big West Freshman
 of the Year and is one of the elite scorers in the nation.
- Nationally, among active career leaders, ranks No. 3 in three pointers (340), No. 7 in free throw percentage at .890, No. 9 in three-point FG attempts (775) and No. 13 in scoring with 1,833 points.
- Since the start of the 1996-97 season, was only the second player in college basketball to have made at least 300 treys, shot at least .437 from the bonus distance, and done so in less than 100 games (John Jenkins, Vanderbilt).
- Is one of four player, since the start of the 1996-97 season, to have a FT percentage of at least .893 & to have hit 300 threes in his
 college career.
- Appeared in the 100th game of his college career vs. Pepperdine (12/6) and started the 100th game of his career vs. Wyoming (1/28).
- He has started all but 12 of his 119 games as a collegian.
- Among MW players is ranked No. 10 in three-point FG (2.04/g).
- With 340 treys he is one of only three active players to have made at least that number in his career (also 359 Jhivvan Jackson, UTSA, 342 - Jordan Bohannon, Iowa).

• Has appeared in the scoring column in 116-of-119 career games (97.5 percent).

Senior Guard Trey Pulliam

Overall: 6.7 points, 3.2 assists, 3.2 rebounds, 39.0 FG%

- In the last six games has three double digit scoring efforts and has averaged 10.7 pts (26-of-62 41.9%, 4-of 11 3FG 36.4% & 8-of-9 FT 88.9%), 3.5 rebs, 3.5 assists, 2.0 steals.
- Scored the game winner on a runner off the glass as time expired vs. Nevada (1/9). It was the first SDSU buzzer beater in Viejas Arena.
- Has started every game this season (23) after coming off the bench in all 32 games last season.
- Has more turnovers than assists in just 7-of-55 career games.
- Has a career assist-to-turnover ratio of 2.1:1 this season.
- In his last 26 games has a 2.2:1 assist-to-turnover ratio.
- Assists per 40 minutes played is up to 4.9 this season from 4.3 last year.
- Ranks No. 3 in the MW in assist-to-turnover ratio (2.11:1) and No. 7 in the MW in assists (3.22/g).
- Ranks No. 2 on the team in minutes (602:52) and No. 3 minutes per game (26.2).
- In 19-of-23 games this year has notched multiple assist

Senior Forward Joshua Tomaic

Overall: 5.1 points, 3.5 rebounds, 0.7 assists, 52.4 FG%

- In his last 8 games averaged 6.9 pts on 18-of-29 FGs (.621), 4.4 rebs, 0.6 assists & 0.9 blocks.
- A grad transfer from Maryland with one year of eligibility.
- In 23 games as an Aztec, is averaging 5.1 pts in 16.1 minutes per game and has 16 assists, 12 blocks and 15 steals. In three years at Maryland, he averaged 5.7 minutes and 1.3 points per game, totaled eight assists, 10 blocks and didn't have a steal.
- Last season at Maryland, Tomaic scored 18 points in 16 games, so far this year he has 118 points in 23 games.
- Among Aztecs who have at least 20 shot attempts, his .524 FG percentage ranks No. 2 on the team.
- Logged double-digit minutes in the last 9 games, the longest streak of his career.
- Per 40 minutes played this season, is averaging 12.8 points, 8.6 rebounds, 1.7 assists & 1.6 steals.
- Has 15 steals in 23 games this year after not recording a steal in 62 games at Maryland.
- Eclipsed his three-year career-point total at Maryland (83 pts in 62 games) in just 18 games at San Diego State (91 pts).
- His 25 straight appearances (dating back to March 3, 2020) matches the longest games played streak of his career (Dec. 7, 2017 to Nov. 6, 2018).
- Has 12 blocks in the last 17 games, after recording 4 in his previous 42 games.
- Has scored in each of the last 13 games, the longest such streak of his career.

Junior Forward Aguek Arop

Overall: 4.5 points, 2.5 rebounds, 0.7 assists, 47.8 FG%

- Was the only player on the team to have more offensive than defensive rebounds in 2019-20. In 18 games this year the trend continues; he has 29 offensive and 16 defensive boards.
- Ranks third on the team in offensive rebounds (29) and is eighth on the squad in total boards (45). In the last 39 games has 53 offensive & 40 defensive rebounds.
- Grabbed a career-high 7 rebounds vs. UC Irvine (11/27) and led the team in the category for the first time in his career.
- In his first 31 appearances he averaged 7.2 rebounds per 40 minutes played, in the last 40 his average is up to 7.9.
- Started the first six games of the year after coming off the bench in the first 53 of his career.
- Pound-for-pound the strongest player on the team who can defend from the three to the five.
- 6-7 tall with a 7-1 wingspan.

Junior Guard Adam Seiko

Overall: 4.5 points, 2.2 rebounds, 1.5 assists, 36.9 FG%

- A lock down on-ball defender and spot-up shooter who can score in bunches.
- Has hit a three-pointer in 13 games this year & in 7 of those he has at least two treys.
- Earned the first six starts of his career, from Jan. 2 to Jan. 16, after coming off the bench in his first 68 appearances.
- Set a career-best with 14 points and 5 assists at Air Force (1/22).
- Scored a season-best 12 points vs. Colorado State also recorded career-highs w/ 4 assists, 4 field goals, 4 three-point FG & 6 three-point FG attempts.
- Has a 1.83:1 assist-to-turnover ratio in 2020-21, compared to 1.2:1 in his previous two seasons.
- Has committed one turnover or fewer in 23 of the last 28 games and 46 of the last 52.
- For the season 77.4 percent (24-of-31) of his FGs are from the bonus distance and for his career 76.3 percent are threes (58-of-76).
- Dating back to last season, has played double digit minutes in 26 consecutive appearances, the longest stretch of his career.

Freshman Guard Lamont Butler

Overall: 4.3 points, 1.7 rebounds, 1.6 assists, 44.2 FG%

- The only freshman on the squad to appear in every game this season (23).
- Has 4 double digit scoring efforts in the last 11 games, including back-to-back vs. Wyoming. In those 11 games is averaging 7.1 pts, 2.9 rebs, 2.7 assists & 1.4 steals.
- Over the first 12 games, played double-digit minutes 4 times & in the last 11 games has double-digit minute in 10 games. Earned the
 first two starts of his college career at Air Force on Jan. 22 and Jan. 24.
- Has one or fewer turnovers in 16-of-23-games.
- Is the first Aztec true freshman to start back-to-back games since Nathan Mensah on Match 15 & 16 in 2018-19 (45 games) and is just
 the third freshman in the last four seasons to start a game for SDSU (Matt Mitchell & Nathan Mensah).
- At Utah State (1/16) enjoyed his best college game with career-bests of 13 points (6-of-8 FG, 1-of-2 FT), five steals and 25 minutes.
- Butler's 13 pts at Utah State (1/16) are the most by a San Diego State true freshman since Matt Mitchell score 17 points at Air Force on Feb. 21, 2018. He matched that point total vs. Wyoming (1/28) and set a career-best with 6 assists.
- Is averaging 13.7 points, 5.5 rebounds, 4.9 assists and 2.7 steals per 40 minutes played.
- Combine his 13 pts & 5 steals at Utah State (1/16) and he is just the fourth San Diego State true freshman to have at least that many
 point and steals in a game since the start of the 1996-97 season.
- Is the first SDSU true freshman to have at least four double digit scoring games since Nathan Mensah (5) in 2018-19.

SDSU AS A	NATIO	NALLY	RANKED	TEAM	(contin	ued)
2014-15 season -	7 weeks H	lighest Ra	nk: 13			
Oct. 31, 2014	16	560	17	0-0	PS	17
Nov. 17, 2014	16	564	16	1-0		18
Nov. 24, 2014	15	736	15	3-0		19
Dec. 1, 2014	13	784	14	5-1		20
Dec. 8, 2014	18	390	16	6-2		21
Dec. 15, 2014	19	424	17	7-2		22
Feb. 23, 2015	24	117	22	22-6		1
2019-20 season -	15 weeks	Highest R	ank: 4 Fina	ıl Rank: 6		
Dec. 9, 2019	25	197	24	10-0		1
Dec. 16, 2019	20	431	20	10-0		2
Dec. 23, 2019	15	763	14	12-0		3
Dec. 30, 2019	13	780	12	13-0		4
Jan. 6, 2020	7	1,130	7	15-0		5
Jan. 13, 2020	7	1,266	6	17-0		6
Jan. 20, 2020	4	1,422	4	19-0		7
Jan. 27, 2020	4	1,408	4	21-0		8
Feb. 3, 2020	4	1,447	4	23-0		9
Feb. 10, 2020	4	1,422	4	24-0		10
Feb. 17, 2020	4	1,404	4	26-0		11
Feb. 24, 2020	5	1,287	5	26-1		12
March 2, 2020	5	1,375	5	28-1		13
March 9, 2020	6	1,261	6	30-2		14
March 18, 2020	6	1,279	6	30-2	F	15
2020-21 season -	5 weeks H	lighest Ra	nk: 18			
Dec. 7, 2020	24	123		4-0		1
Dec. 14, 2020	18	455	20	5-0		2
Dec. 28, 2020			23	6-1		1
Feb. 15, 2021	25	75		15-4		1
Feb. 22, 2021	22	222	25	17-4		2
March 1, 2021	19	406	21	19-4		3
2020-21 P	I AYFR I	HUNUE	25			

2020-21 PLAYER HONORS

Matt Mitchell

Preseason All-Mountain West

Mountain West Player of the Week (Nov. 30)

Julius Erving Award Preseason Watch List

Juluis Erving Award Midseason Final 10

- First-Team All-Mountian West
 - Blue Ribbon College Yearbook
- Lindy's Sports
 Ranked the No. 124 in the Top-150
 - Lindy's Sports

Terrell Gomez

Mountian West Newcomer of the Year

- Blue Ribbon College Yearbook

Second Team All-Mountain West

Most Impactful MW Newcomer

Best Shooting Newcomer

No. 1 Signing Coup in the MW

Most Likely Newcomer to Become an All-MW Performer Ranked the No. 131 in the Top-150

All-Under-6-Foot Team

- Lindy's Sports

Jordan Schakel

Mountain West Player of the Week (Dec. 14) Mountain West Player of the Week (Feb. 15)

Third Team All-Mountain West

Best Shooter in the MW

- Lindy's Sports

Purple - denotes Mountain West honors

Black - denoted preseason honors

Red - denotes in-season honors

AZTECS IN THE TOP-100 NATIONALLY IN 2020-21

TEAM RANKINGS

Scoring Defense (No. 4)	60.0/g
Field Goal Percentage Defense (No. 7)	
Scoring Margin (No. 10)	+14.6
W/L Percentage (No. 13)	826
Turnover Margin (No. 20)	
Steals (No. 21)	
Three-Point Field Goal Percentage (No. 24)	
Steals per Game (No. 33)	
Three-Point Field Goals (No. 35)	202
Rebound Margin (No. 45)	+4.9
Turnovers Forced (No. 48)	15.48/q
Three-Point Field Goals per Game (No. 50)	
Turnovers per Game (No. 63)	11.8
Assist-to-Turnover Ratio (No. 66)	1.21:1
Assists (No. 72)	
Three-Point Field Goal Attempts (No. 78)	
Field Goal Percentage (No. 82)	
Free Throw Attempts (No. 83)	439
Free Throws Made (No. 83)	
Rebounds (No. 85)	
Scoring Offense (No. 99)	74.6
Assists per Game (No. 99)	
. , ,	

PLAYER RANKINGS

Three-Point Field Goal Attempts (No. 64)......147

NOTE: Through the games of Feb. 28

30-WIN SEASONS IN CALIFORNIA (since 2010-11)

California schools that have compiled 30 win seasons since the start of the 2010-11 campaign.

San Diego State (3)

34-3 (2010-11)

31-5 (2013-14)

30-2 (2019-20)

Saint Mary's (1)

30-6 (2017-18)

UCLA (1)

31-5 (2016-17

AP APPEARANCES (since 2010-11)

Rk.	rnia schools ranked by total number ot appearances. Team	No.
1.	San Diego State	86
2.	UCLA	48
3.	Saint Mary's	39
4.	USC	15
5.	California	11

Sophomore Forward Keshad Johnson

Overall: 4.2 points, 3.8 rebounds, 0.8 assists, 48.3 FG%

- In his last eight games he has averaged 5.4 pts, on 17-of-32 (.531) FG and 3-of-7 (.429) 3FG and 4.4 rebs in 16.1 mins per outing.
- His 15 points vs. Wyoming (1/30) are a career-high.
- Set a career-high with 13 rebounds vs. San Jose State (2/8).
- Versus UC Irvine & St. Katherine (12/6), he was 8-of-14 (.571) from the floor, 3-of-7 (.429) from beyond the arc; last year, in 18 games, he was 12-of 34 (.353) and 4-of-18 (.222) from those to areas, respectively.
- Averaged 11.5 pts, 4.5 rebs, 1.0 assists in games against UC Irvine & St. Katherine.
- 22 offensive rebounds ranks fourth on the team and his average per 40 minutes played is 3.5 in 2020-21.
- In two games (vs. UC Irvine & St. Katherine) averaged 11.5 pts, 4.5 rebs, 1.0 assists.
- Has 11 blocks in 19 appearances in 2020-21 compared to one in 18 games last season.
- Returned to the lineup at Utah State (1/14) after missing three games.
- In his last six games is averaging 4.3 rebounds (his career average is 2.8/g).
- Per 40 minutes played this season, is averaging 12.0 points, 10.9 rebounds, 2.4 assists & 1.6 blocks.
- In his first18 games this season his output, compared to 18 games last season, were up in the following categories; points (78-to-34), assists (16-to-4), blocks (11-to-1) and rebounds (71-to-30).
- Has a block in each of the last three of the last five games and 5 in the last 9 games.

AZTEC PRESEASON ACCOLADES

- San Diego State has been picked to increase its conference-record number of Mountain West titles to 13 this year by nearly every media
 outlet. The Aztecs were picked to win the league by the media who regularly cover the Mountain West, Lindy's Sports, Blue Ribbon Yearbook, ESPN, Joe Lunardi, Myron Medcalf, John Gasaway and Jeff Borzello and Jon Rothstein.
- Senior forward Matt Mitchell has been the player most honored when the preseason predictors talk about San Diego State, he has been
 named first-team preseason All-Mountain West by the media who regularly cover the league, Lindy's, Blue Ribbon and John Rothstein.
 CBS Sports included him in the top-101 players (No. 61) and Lindy's ranked him at No. 124 in it's top-150. In addition, Mitchell has been
 included on the preseason watch list for the Julius Erving Small Forward of the Year Award.
- Senior guard Terrell Gomez was selected the Newcomer of the Year by Blue Ribbon and Lindy's predicted he would be a second-team
 All-MW selection, No. 131 among its top-150 as well as, among newcomers in the league, the most impactful newcomer, the best shooter,
 No. 1 signing coup and having the best shot at earning all-conference honors.
- Jordan Schakel, a senior guard, was selected third-team All-MW and the best shooter in the Mountain West Conference by Lindy's.
- Freshman guard Lamont Butler was named the best playmaker/passer coming into the league by Lindy's.
- Assistant Coach Dave Velasquez was named one of the top-25 assistant coaches ready to lead their own program by The Athletic.
- Though not ranked in either the preseason AP or Coaches polls, San Diego State is receiving votes in both and is the only Mountain West
 program who is currently doing so.
- With the exception of Gonzaga, every team in both the AP and Coaches preseason polls are members of Power-5 conferences. So, The
 Athletic published its rankings of non-Power-5 programs and San Diego State was ranked No. 4 on that list.

AZTECS PREDICTED TO WIN 13TH MOUNTAIN WEST TITLE

- San Diego State has won a Mountain West-record 12 titles in men's basketball (seven regular season & five tournament), four more that
 its closest competitor, and nearly every preseason prediction has the Aztecs picking up its 13th crown in 2020-21.
- With a win at UNLY on March 3, San Diego State will fulfill the predictions of a 13th title this season.
- SDSU has been predicted to finish either first or second in the Mountain West media's preseason poll in each of the last seven years. It is
 also the 12th time in the last 16 years the Mountain West has been in existence that San Diego State has been picked first or second in the
 preseason poll. The Aztecs have garnered at least one first-place vote in the preseason poll in six of the last seven years.
- In addition to the MW media, Lindy's, Blue Ribbon, ESPN, ESPN's Joe Lunardi, Myron Medcalf, Jeff Borzello and John Gasaway as well as College Hoops Today's Jon Rothstein have predicted the Aztecs will win the MW.
- Complete Mountain West media preseason predicted order of finish in located in the column on the left side of page 6.

SERIES HISTORY VS. UNLV

- This is the 75th meeting between UNLV and San Diego State with the series tied 37-37. The Aztecs once trailed the series, 26-6, (SDSU is 31-11 since that time) and the last time the series was last tied, prior to last year (36-36) was entering the 1975 game at 2-2.
- Since 2014, San Diego State has won 16 of the 18 meetings (16-2) with the Runnin' Rebels (regardless of location).
- Since the start of the 2008-09 season, no Division I team has won more road games against a single opponent than San Diego State's 15 victories over UNLY at Thomas & Mack Center. SDSU's 25 total victories over the Rebels during that time period is one short of the national lead for victories over a single opponent..
- Brian Dutcher has been on the SDSU sidelines for 33 of SDSU's 37 victories in the series. Those 33 wins have come against nine different UNLY head coaches (Bill Bayno, Max Good, Charlie Spoonhour, Jay Spoonhour, Lon Kruger, Dave Rice, Todd Simon and Marvin Menzies
 T.J. Otzelberger).
- Since the start of the 2008-09 season, only Kansas has won more games in a building the NCAA does not consider its home venue than
 the Aztecs 31 victories in Thomas & Mack Center. Kansas has 38 victories in the Sprint Center, but 9 of those are considered home games.
- The Aztecs are 9-1 vs. UNLV in the Thomas & Mack Center since March 5, 2014. That is the most victories by a visiting team vs. the Runnin' Rebels during that span (Nevada is second with five).
- Since Jan. 1, 2013, San Diego State owns a 17-6 record against the Runnin' Rebels at the Thomas & Mack Center.
- These programs have met 11 times when SDSU has been ranked in the AP top-25, regardless of location, and the Aztecs are 8-3 in those games, including 5-1 as the visiting team.
- Matt Mitchell has averaged 11.9 points and 3.7 rebounds in seven games vs. UNLV. Jordan Schakel averages 6.8 points and 4.3
 rebounds per game, in four games against the Runnin' Rebels and in his first contest at UNLV, Trey Pulliam set his career high with 18
 points. All-time series meetings against UNLV can be found in the columns on page four and five. Career stats of current San Diego
 State student-athletes against the Runnin' Rebels are located below.

Player	Record	GP	GS MinAvg.	FG-A	Pct.	3FG-A	Pct.	FT-A	Pct.	OR	DR	TR	RPG	Ast.	T0	Blk.	Stl.	Pts.	PPG
Matt Mitchell	5-2	7	7 203-29.0	24-54	.444	7-22	.318	28-33	.848	8	18	26	3.7	10	16	2	9	83	11.9
Jordan Schakel	4-2	6	2 133-22.2	15-39	.385	11-31	.355	0-0	.000	5	21	26	4.3	4	0	0	6	41	6.8
Mathan Moncah	3-0	3	3 60-20 0	85.11	455	በ_በ	በበበ	7.11	5636	7	10	17	5.7	Λ	2	3	Λ	17	5.7

Trey Pulliam	1-1	2	0	42-21.0	6-7	.857	2-2	1.000	4-6	.667	1	5	6	3.0	2	2	0	0	19	9.0
Aguek Arop	3-1	4	0	59-14.8	7-11	.636	1-2	.500	0-3	.000	3	7	10	2.5	6	5	4	2	15	3.8
Adam Seiko	4-1	5	0	34-6.8	1-3	.333	1-2	.500	3-4	.750	0	6	6	1.2	1	3	0	0	6	1.2
Keshad Johnson	1-0	1	0	4-4.0	0-0	.000	0-0	.000	0-0	.000	0	0	0	0.0	0	0	0	0	0	0.0

LAST TIME VS. UNLV

UNLV 66, San Diego State 63

Feb. 22, 2020 | Steve Fisher Court at Viejas Arena | San Diego, Calif. | Attn: 12,414

SAN DIEGO - Elijah Mitrou-Long scored 19 points, including two free throws with 11.5 seconds left, and UNLV handed No. 4 San Diego State its first loss of the season, 66-63 on Saturday night to end the Aztecs' 26-game winning streak.

San Diego State, which had been the nation's only undefeated team since Jan. 15, erased most of a 14-point deficit when it pulled to 64-63 on Malachi Flynn's 3-pointer with 14.5 seconds left. Mitrou-Long was fouled by Matt Mitchell with 11.5 seconds left and made both free throws. Flynn missed a contested 3-pointer with 3.3 seconds left and the ball went to the Runnin' Rebels. After a long pass down the court, Mitchell ended up with the ball and his desperation shot at the buzzer fell short.

SDSU (26-1, 15-1 Mountain West) unveiled the regular-season conference banner before the game and then looked nothing like the team that raced to the best start in school history. The Aztecs trailed by 14 midway through the second half and were down 11 with 4:32 to go.

They were uncharacteristically porous on defense and sloppy on offense, missing easy shots and committing careless turnovers.

SDSU had been projected as the No. 1 seed in the East in the NCAA Tournament. Providing the Aztecs don't stumble again, the loss could keep the Aztecs in the West as the No. 2 seed. Gonzaga is the projected No. 1 seed in the West, where the regionals will be at Staples Center up the freeway in Los Angeles.

Amauri Hardy scored 17 points and Bryce Hamilton added 11 points and 10 rebounds for UNLV (15-14, 10-6).

Flynn scored 24, Mitchell 13 and Jordan Schakel 10 for SDSU.

SDSU pulled to 62-60 on Flynn's two free throws with 1:47 left and Arop Aguek's layup with 25.6 seconds left. Mitrou-Long then made two free throws with 19.9 seconds left for a four-point lead.

Hardy's jumper gave UNLV a 44-30 lead three minutes into the second half before SDSU pulled within seven, thanks to Flynn's layup and Jordan Schakel's 3-pointer. But Hardy then made a jumper from the free-throw line and a layup to put the Runnin' Rebels back up by double digits.

UNLV took advantage of numerous SDSU breakdowns to take a double-digit lead midway through the first half and pushed it to 37-25 at halftime on a steal and slam dunk by Mitrou-Long.

SDSU had the lead just once, at 14-13 after Flynn's 3-pointer, and then allowed UNLV to go on a 10-0 run. Mitrou-Long started it by converting a 4-point play when he hit a 3-pointer and was fouled by Flynn. Cheikh Mbacke Diong scored inside and then Hardy hit a floater and Mitrou-Long made a layup.

SDSU's only points in a four-minute span were two free throws apiece by Mitchell and Flynn. UNLV kept connecting, though, getting a bank shot by Hamilton and a 3-pointer by Mitrou-Long to take its first double-digit lead, 28-18 with 7:12 before halftime.

POLL IMPLICATIONS

The Aztecs will drop from their No. 4 spot in the Top 25, which matched the highest ranking in school history.

BIG PICTURE

<u>UNLV:</u> The Runnin' Rebels lost at home to SDSU by just four points on Jan. 26. They came out strong on the road and let SDSU have the lead just once in the first half, at 14-13 after Flynn's 3-pointer.

San Diego State: Matt Mitchell was recognized before the game for reaching the 1,000-point plateau, which he accomplished in the previous home game, Feb. 11 against New Mexico.

CALIFORNIA DREAMIN' FOR SDSU...CALIFORNIA NIGHTMARE FOR IN-STATE OPPONENTS

- San Diego State opened the 2020-21 season hosting three Division I in-state foes in UCLA, UC Irvine, and Pepperdine, and on Dec. 22
 played Saint Mary's in a neutral site game, defeated each, and with its 75-57 victory at Fresno State on Saturday, Feb. 20, has played a
 total of eight regular-season games against California Division I schools, and is 8-0 against its California competition.
- Since the start of the Coach Dutcher era (1999-2000), the Aztecs are 115-33 (.777) against 24 of the other 25 current Division I schools
 in California (SDSU has not played Cal Baptist), and have a winning record against all but three of those 24 opponents.
- In the last 84 home games against the those same 24 opponents, and also starting in 1999-2000, San Diego State is 74-11 (.870).
- In program history against the 24 schools, the Aztecs are 449-323 (.582), and SDSU has a winning record against 19 of those 24 programs.

HOME COURT ADVANTAGE

San Diego State has advanced to the NCAA tournament seven of the last 10 seasons in which a national champion has been crowned, and has an NIT national semifinalist appearance as well during that span. One reason for the success is that Viejas Arena is a very tough place for opponents. Since the start of the 2009-10 campaign San Diego State has the 9th-highest winning percentage in the country, amassing a 170-23 home record, winning 88.1 percent of its home games during that span.

With the 2020-21 season underway here are a few of the categories to keep an eye on.

- In its last 197 home games, San Diego State has compiled a 173-24 mark, including a 80-10 record against non-conference competition
 at Vieias Arena.
- Since the start of the 2012-13 campaign, the Aztecs are 125-19 at home, including a 55-9 record in non-conference home contests during that stretch (44-7 against non-top 25 non-conference foes).
- The Aztecs are 51-10 in their last 61 non-conference home games.

MORE HOME COOKING

- San Diego State finished its home slate of games for 2021-21 & is 34-4 in its last 38 home games dating back to Jan. 1, 2019.
- The Aztecs are 31-3 in its 34 Mountain West Conference home games since Jan. 24, 2018.
- SDSU is 16-6 in conference home openers since joining the Mountain West prior at the 1999-2000 season.
- San Diego State ended the 2019-20 season 14-1 at home, with an average scoring margin of +16.0. Of the 15 home games, 12 were
 decided by at least nine points. In SDSU's first five home games this season, its margin of victory has been 20.3 points.
- Last season's 13-game home court win streak, snapped on Feb. 22, 2020, was tied for the eighth-longest in school history and longest since
 the school-record 29-game win streak from Nov. 20, 2013 and ended Feb. 28, 2015.
- San Diego State has never had an undefeated home season as a Division I program. The last time the Aztecs made it through the home
 portion of the schedule unscathed was 1966-67. That season, San Diego State went 16-0 at home en route to a 24-5 record. In the Division

MOUNTAIN WEST PLAYER OF THE WEEK

Nov. 30	Matt Mitchell, Sr., F, San Diego State
Dec. 7	Kenny Foster, So., G, Wyoming
Dec. 14	Jordan Schakel, Sr., G, San Diego State
Dec. 21	Desmond Cambridge, Jr., G, Nevada
Dec. 28	Derrick Alston Jr., Sr., G, Boise State
Jan. 5	David Roddy, So., F, Colorado State
Jan. 11	Isaiah Stevens, So. G, Colorado State
Jan. 18	Neemias Queta, Jr., F, Utah State
Jan. 25	Marcus Williams, Fr., G, Wyoming
Feb. 1	Ralph Agee, Sr., F, San Jose State
Feb. 9	Grant Sherfield, So., G, Nevada
Feb. 15	Jordan Schakel, Sr., G, San Diego State
Feb. 22	Derrick Alston Jr., Sr., G, Boise State
March 2	Neemigs Queta Jr. F Utah State



Centennial Season Facts entering 2020-21:

- Overall Record: 1,515-1,127-1 (.573).
- Has won 22 regular-season conference championships (7 MW, 7 CCAA, 4 SCIAC, 2 PCAA & 2 SCJC).
- Has won 7 conference tournament titles (5 MW, 1 WAC, 1 PCAA).
- Won the 1941 NAIA national championship.
- Has appeared in 27 postseason tournaments, including 12 in the last 14 seasons in which a national champion was crowned.
- Has a winning record in seven of nine completed decades. (.778)
- In 99 seasons, SDSU has outscored opponents 168,805-to-161,933.
- In 50 DI seasons, SDSU has outscored opponents 108,488-to-105,688.
- In 2010-11 SDSU scored a single-season high 2,660 points.
- SDSU has competed in 6 conferences (the most years 21 seasons in both the MW & WAC).
- SDSU has 16 head coaches with George Ziegenfuss (1949-69) owning the longest tenure (21 seasons) and Steve Fisher (2000-17) with the most victories (386).
- San Diego State has defeated top-25 ranked teams 34 times. The first was an 88-75 win over No. 13 Kansas State (12/21/73) and the most recent was over No. 14/17 Nevada (65-56 in the MW semifinal on 3/15/19).
- 574 student-athletes have earned letters playing for SDSU.
- SDSU has had 17 All-Americans, including three; Michael Cage (1984), Kawhi Leonard (2011), and Malachi Flynn (2020) who were consensus All-Americans.

AZTECS IN THE MOUNTAIN WEST (through games of Feb. 28)

TEAM RANKINGS	
Scoring Defense (No. 1)	60.00/g
Scoring Margin (No. 1)	+14.57/g
Scoring Offense (No. 5)	
Field Goal Percentage Defense (No. 1) Field Goal Percentage (No. 2)	
Three-Point Field Goal Percentage (No. 2)	380
Three-Point Field Goals Made (No. 3)	8.78/g
Three-Point Field Goal Percentage Defense (No. 4)	
Free Throw Percentage (No. 6)	
Rebounding Defense (No. 2)	31.57/g
Rebounding Margin (No. 2)	+4.91/g
Rebounding Offense (No. 4)	
Defensive Rebounds per Game (No. 4) Offensive Rebounds per Game (No. 5)	26.43/g
Defensive Rebound Percentage (No. 3)Offensive Rebound Percentage (No. 5)	
Assist-to-Turnover Ratio (No. 1)	
Assists (No. 4)	
Turnover Margin (No. 1)	
Steals (No. 1)	
Blocked Shots (No. 4)	
	2.71/ y
PLAYER RANKINGS	
Aguek Arop (Forward)	
Offensive Rebounds (No. 13)	1.61/g
	1.61/g
Terrell Gomez (Guard)	
Terrell Gomez (Guard) Three-Point Field Goals Made (No. 10)	
Terrell Gomez (Guard) Three-Point Field Goals Made (No. 10)	2.04/g
Terrell Gomez (Guard) Three-Point Field Goals Made (No. 10)	2.04/g
Terrell Gomez (Guard) Three-Point Field Goals Made (No. 10) Nathan Mensah (Forward) Blocked Shots (No. 2) Rebounding (No. 8) Offensive Rebounds (No. 9)	2.04/g 1.43/g 6.26/g 2.04/g
Terrell Gomez (Guard) Three-Point Field Goals Made (No. 10) Nathan Mensah (Forward) Blocked Shots (No. 2) Rebounding (No. 8) Offensive Rebounds (No. 9) Defensive Rebounds (No. 13)	2.04/g 1.43/g 6.26/g 2.04/g
Terrell Gomez (Guard) Three-Point Field Goals Made (No. 10)	
Terrell Gomez (Guard) Three-Point Field Goals Made (No. 10) Nathan Mensah (Forward) Blocked Shots (No. 2) Rebounding (No. 8) Offensive Rebounds (No. 9) Defensive Rebounds (No. 13) Matt Mitchell (Forward) Free Throw Percentage (No. 4)	2.04/g1.43/g6.26/g2.04/g4.22/g
Terrell Gomez (Guard) Three-Point Field Goals Made (No. 10) Nathan Mensah (Forward) Blocked Shots (No. 2) Rebounding (No. 8) Offensive Rebounds (No. 9) Defensive Rebounds (No. 13) Matt Mitchell (Forward) Free Throw Percentage (No. 4) Steals (No. 4)	
Terrell Gomez (Guard) Three-Point Field Goals Made (No. 10) Nathan Mensah (Forward) Blocked Shots (No. 2) Rebounding (No. 8) Offensive Rebounds (No. 9) Defensive Rebounds (No. 13) Matt Mitchell (Forward) Free Throw Percentage (No. 4) Steals (No. 4) Defensive Rebounds (No. 8)	
Terrell Gomez (Guard) Three-Point Field Goals Made (No. 10) Nathan Mensah (Forward) Blocked Shots (No. 2) Rebounding (No. 8) Offensive Rebounds (No. 9) Defensive Rebounds (No. 13) Matt Mitchell (Forward) Free Throw Percentage (No. 4) Steals (No. 4)	
Terrell Gomez (Guard) Three-Point Field Goals Made (No. 10) Nathan Mensah (Forward) Blocked Shots (No. 2) Rebounding (No. 8) Offensive Rebounds (No. 9) Defensive Rebounds (No. 13) Matt Mitchell (Forward) Free Throw Percentage (No. 4) Steals (No. 4) Defensive Rebounds (No. 8) Scoring (No. 10) Rebounding (No. 12)	
Terrell Gomez (Guard) Three-Point Field Goals Made (No. 10) Nathan Mensah (Forward) Blocked Shots (No. 2) Rebounding (No. 8) Offensive Rebounds (No. 9) Defensive Rebounds (No. 13) Matt Mitchell (Forward) Free Throw Percentage (No. 4) Steals (No. 4) Defensive Rebounds (No. 8) Scoring (No. 10) Rebounding (No. 12) Trey Pulliam (Guard) Assist-to-Turnover Ratio (No. 3)	
Terrell Gomez (Guard) Three-Point Field Goals Made (No. 10) Nathan Mensah (Forward) Blocked Shots (No. 2) Rebounding (No. 8) Offensive Rebounds (No. 9) Defensive Rebounds (No. 13) Matt Mitchell (Forward) Free Throw Percentage (No. 4) Steals (No. 4) Defensive Rebounds (No. 8) Scoring (No. 10) Rebounding (No. 12)	
Terrell Gomez (Guard) Three-Point Field Goals Made (No. 10) Nathan Mensah (Forward) Blocked Shots (No. 2) Rebounding (No. 8) Offensive Rebounds (No. 9) Defensive Rebounds (No. 13) Matt Mitchell (Forward) Free Throw Percentage (No. 4) Steals (No. 4) Defensive Rebounds (No. 8) Scoring (No. 10) Rebounding (No. 12) Trey Pulliam (Guard) Assist-to-Turnover Ratio (No. 3) Jordan Schakel (Guard)	
Terrell Gomez (Guard) Three-Point Field Goals Made (No. 10) Nathan Mensah (Forward) Blocked Shots (No. 2) Rebounding (No. 8) Offensive Rebounds (No. 9) Defensive Rebounds (No. 13) Matt Mitchell (Forward) Free Throw Percentage (No. 4) Steals (No. 4) Defensive Rebounds (No. 8) Scoring (No. 10) Rebounding (No. 12) Trey Pulliam (Guard) Assist-to-Turnover Ratio (No. 3) Assists (No. 7) Jordan Schakel (Guard) Three-Point Field Goal Percentage (No. 1)	
Terrell Gomez (Guard) Three-Point Field Goals Made (No. 10) Nathan Mensah (Forward) Blocked Shots (No. 2) Rebounding (No. 8) Offensive Rebounds (No. 9) Defensive Rebounds (No. 13) Matt Mitchell (Forward) Free Throw Percentage (No. 4) Steals (No. 4) Defensive Rebounds (No. 8) Scoring (No. 10) Rebounding (No. 12) Trey Pulliam (Guard) Assist-to-Turnover Ratio (No. 3)	

I era, SDSU has ended the home portion of its schedule with a single loss on seven occasions (1977-78, 2009-10, 2010-11, 2012-13, 2013-14, 2014-15 and 2019-20).

SCHAKEL NAMED MW PLAYER OF THE WEEK...AGAIN

For averaging 23.5 points, 3.5 rebounds, 2.0 steals and 1.0 assist in wins over San Jose State last week, Jordan Schakel has been named the Mountain West Player of the Week. The announcement was made from the Mountain West's offices in Colorado Springs, Colo.

The senior guard shot 13-of-27 from the field (48.1 percent), including 10-of-20 from three-point range (50.0 percent) and was 11-of-11 from the line to lead all scorers in wins of 85-54 and 77-55 last Monday and Wednesday, respectively.

In Monday's game against the Spartans, the Torrance, Calif., native was 5-of-10 from the field, including 4-of-7 from beyond the arc and was a perfect 9-of-9 from the line. He led all scorers with 23 points, grabbed three rebounds and led the squad with three steals.

In the second game he scored a game-high 24 points on 8-of-17 field goals, 6-of-13 three pointers and 2-of-2 from the line. He grabbed four boards, dished out two assists and had a steal. With his sixth and final three-pointer of the game, he became just the fifth player in program history to make at least 200 three pointers.

Schakel accounted for 29 percent of the team's offensive output for the two-game series (47-of-162 points). He made 10 of the team's 16 threes (62.5 percent) and 13 of its 55 field goals (23.6 percent) against San Jose State.

Schakel is the only player in the Mountain West to be named its Player of the Week (POW) twice this season. Along with Matt Mitchell, who was the first POW of the season, San Diego State is the only school to earn the honor three times this year.

SCHAKEL NAMED MOUNTAIN WEST PLAYER OF THE WEEK

San Diego State's Jordan Schakel has been named the Mountain West Conference's Player of the Week for the week ending on Dec. 13.

Schakel scored 25 points, grabbed six rebounds and had two steals in the Aztecs' lone game of the week, an 80-68 victory over No. 23/23

Arizona State at Desert Financial Arena in Tempe, Ariz. With the victory San Diego State improves its record to 5-0 this year and 35-2 since the start of the 2019-20 season.

The Torrance, Calif., native was 9-of-15 from the floor (.600), including 5-of-9 from beyond the three-point line (.556) and knocked down both his free throw attempts.

His 25 points were a game and career-high for the 6-6 guard, and his five threes equaled his career best.

Schakel drew an offensive foul on preseason All-American guard Remy Martin in then games second possession, and then started his offensive barrage.

In just over two minutes, from 18:08-to-15:57 in the first half, he grabbed an offensive rebound and turned it into his first three pointer and then did it again 30 seconds later for his second trey. He had a steal and knocked down a pair of free throws to stake the Aztecs to an early 12-2 lead. Arizona State battled back to take a 32-31 lead, but with 1:22 to go before halftime, Schakel grabbed a defensive board, went coast-to-coast, and scored on a layup to put the Aztecs back in front, a lead which it took into the intermission.

Coming out of the locker room, the teams played a back and forth game for the first five minutes of the second half. At the 15 minute mark, the Sun Devils led 43-42, but then Schakel erupted.

In the next 3:40 he knocked down three treys and a jumper in the paint to help turn a one-point deficit into a 12-point lead, 57-45 with 11:20 to go. From the there, Arizona State was never able to cut the Aztecs lead to single digits. Schakel scored two more buckets down the stretch, including the team final two points, in the 12 point victory.

This is the first Mountain West weekly award of Schakel's career and the second for an Aztec, in the three weeks of the season.

MITCHELL NAMED MOUNTAIN WEST PLAYER OF THE WEEK

Senior forward Matt Mitchell was named the Mountain West Conference's Player of the Week for the week ending on Nov. 29. In sweeping both games last week, 73-58 over No. 22 UCLA and 77-58 versus UC Irvine, Mitchell averaged 13.0 points, 3.0 rebounds, 2.0 assists and 2.0 steals to help improve the Aztecs record to 2-0 this year and 32-2 in its last 34 games.

Against UCLA, he was one of the team leaders with 15 points. He knocked down three triples, and added two rebounds, two assists and two steals. It was the 44th time in his career he made multiple three pointers in a game, and the 15th time since the start of last season (33 games at the time). The game was the 100th of Mitchell's Aztec career, and he became the 33rd player in program history to reach the milestone.

Versus UC Irvine, the Riverside, Calif., native, finished with 11 points, four rebounds, two assists and two steals. He scored six points in the first half, as the Aztecs pried open a nine-point advantage at halftime en route to a 77-58 victory.

For the week, Mitchell shot .391 from the floor (9-of-23), .364 from distance (4-of-11) and knocked down 4-of-5 from the line. After two games, he leads the Aztecs in scoring, steals (4), is second in assists (4) and fourth in rebounds (6).

This is the first Mountain West weekly award of the season, the first for an Aztec this season, and the first of Mitchell's career.

REWIND, THE 2019-20 SEASON

- San Diego State is coming off a magical season that saw the Aztecs win their first 26 games of the season en route to a 30-2 record, a
 Mountain West Conference regular season title (record 12th league crown) and a climb to No. 4 in the Associated Press poll for five weeks
 before ending the campaign at No. 6. SDSU was the only team in the nation not to lose a road game in 2019-20, finishing the year 11-0
 away from Vieias Arena.
- The USA Today National Coach of the Year last year, Brian Dutcher begins his fourth season at the helm of the San Diego State men's basketball program. He has an overall record of 85-30 in three-plus seasons and has led SDSU to the conference championship game in each of his three seasons. In 2018, he was the only first-year coach to lead his team to the NCAA tournament and in 96 previous seasons of Aztec basketball, no head coach had won more games and/or won a conference title in his first year until Dutcher accomplished the feat. In addition, Dutcher is the first Aztecs' men's basketball coach to win 20+ games in each of his first three seasons.
- Dutcher welcomes back three returning starters in seniors forward Matt Mitchell (12.2 pts., 4.8 rebs., 1.7 asst. in 2019-20) and guard Jordan Schakel (10.0 pts., 3.4 rebs, 43.6 percent three-point shooting) and junior forward Nathan Mensah (6.9 pts., 6.8 rebs., 1.6 blks.). Mitchell and Schakel played in all 32 games (Mitchell started the final 19 and Schakel started 31) with Mensah appearing 13 times, all starts, before in injury prematurely ended his season.
- The Aztecs are picked to finish in first place in the preseason poll of the Mountain West media. SDSU has finished either first or second in
 the Mountain West preseason poll in each of the last seven years. It is also the 12th time in the last 16 seasons San Diego State has been
 picked first or second in the poll. All 12 times, additionally, have occurred in the last 16 years.

2020-21 SAN DIEGO STATE ALPHABETICAL ROSTER

Most Recent Division I Seaso	on
-------------------------------------	----

No.	Name	Pos.	Ht.	Wt.	Yr.	Exp.	PPG	RPG	APG	Hometown (High School/Previous School)
14	Cade Alger	F	6-9	190	RFr.	ŤR				Ripon, Calif. (Ripon Christian High/Seattle U)
33	Aguek Arop	F	6-6	220	Jr.	2L	3.0	2.2	0.3	Omaha, Neb. (Omaha South High)
21	Jared Barnett	G	6-1	145	So.	1L	0.3	0.0	0.2	Los Angeles, Calif. (Westchester High)
42	Triston Broughton	G	6-4	190	Fr.	HS				Ladera Ranch, Calif. (Tesoro High)
24	Tyler Broughton	G	6-4	190	Fr.	HS				Ladera Ranch, Calif. (Tesoro High)
5	Lamont Butler	G	6-2	200	Fr.	HS				Moreno Valley, Calif. (Riverside Poly High)
10	Keith Dinwiddie Jr	r. G	6-0	185	Fr.	HS				Los Angeles, Calif. (Fairfax Senior High)
12	Che Evans	F	6-5	210	Fr.	HS				Philadelphia, Pa. (Neumann-Goretti High
3	Terrell Gomez^	G	5-8	165	Sr.	TR	19.8	2.3	2.3	Los Angeles, Calif. (Middlebrooks Academy/CSUN)
0	Keshad Johnson	F	6-7	210	So.	1L	1.9	1.7	0.2	Oakland, Calif. (San Leandro High)
31	Nathan Mensah	F	6-10	230	Jr.	2L	6.4	6.4	0.3	Labadi, Accra, Ghana (Findlay Prep (Nev.))
11_	Matt Mitchell	F	6-6	235	Sr.	3L	12.2	4.8	1.7	Riverside, Calif. (Roosevelt High)
32	Derek Morhar	G	6-5	165	Fr.	HS				Calabasas, Calif. (Calabasas High)
4	Trey Pulliam	G	6-3	180	Sr.	1L	3.3	1.9	1.9	Bryan, Texas (Consolidated High/Navarro College)
20	Jordan Schakel	G	6-6	200	Sr.	3L	10.0	3.4	0.6	Torrance, Calif. (Bishop Montgomery High)
2	Adam Seiko	G	6-3	210	Jr.	2L	2.9	1.0	0.6	Boston, Mass. (Sierra Canyon High (Calif.))
23	Joshua Tomiać	F	6-9	230	Sr.	TR	1.1	0.5	0.0	Lanzarote, Spain (Canarias Academy/University of Maryland)

^{^ -} Stats from the final full season of competition at previous Division I institution

2020-21 SAN DIEGO STATE NUMERICAL ROSTER

Most Recent Division I :	Seaso	n
--------------------------	-------	---

						1110	31 IVCCCI	פועוש וו	יכ ו ווטו	GU30II
No.	Name	Pos.	Ht.	Wt.	Yr.	Exp.	PPG	RPG	APG	Hometown (High School/Previous School)
0	Keshad Johnson	F	6-7	210	So.	iL	1.9	1.7	0.2	Oakland, Calif. (San Leandro HS)
2	Adam Seiko	G	6-3	210	Jr.	2L	2.9	1.0	0.6	Boston, Mass. (Sierra Canyon High (Calif.))
3	Terrell Gomez^	G	5-8	165	Sr.	TR	19.8	2.3	2.3	Los Angeles, Calif. (Middlebrooks Academy/CSUN)
4	Trey Pulliam	G	6-3	180	Sr.	1L	3.3	1.9	1.9	Byron, Texas (Consolidated High/Navarro College)
5	Lamont Butler	G	6-2	200	Fr.	HS				Moreno Valley, Calif. (Riverside Poly High)
10	Keith Dinwiddie Jr	. G	6-0	185	Fr.	HS				Los Angeles, Calif. (Fairfax Senior High)
11	Matt Mitchell	F	6-6	235	Sr.	3L	12.2	4.8	1.7	Riverside, Calif. (Roosevelt High)
12	Che Evans	F	6-5	210	Fr.	HS				Philadelphia, Pa. (Neumann-Goretti High)
14	Cade Alger	F	6-9	190	RFr.	TR				Ripon, Calif. (Ripon Christian High/Seattle U)
20	Jordan Schakel	G	6-6	200	Sr.	3L	10.0	3.4	0.6	Torrance, Calif. (Bishop Montgomery High)
21	Jared Barnett	G	6-1	145	So.	1L	0.3	0.0	0.2	Los Angeles, Calif. (Westchester High)
23	Joshua Tomiać	F	6-9	230	Sr.	TR	1.1	0.5	0.0	Lanzarote, Canary Islands, Spain (Canarias Academy/Maryland)
24	Tyler Broughton	G	6-4	190	Fr.	HS				Ladera Ranch, Calif. (Tesoro High)
31	Nathan Mensah	F	6-10	230	Jr.	2L	6.4	6.4	0.3	Labadi, Accra, Ghana (Findlay Prep (Nev.))
32	Derek Morhar	G	6-5	165	Fr.	HS				Calabasas, Calif. (Calabasas High)
33	Aguek Arop	F	6-6	220	Jr.	2L	3.0	2.2	0.3	Omaha, Neb. (Omaha South High)
42	Triston Broughton	G	6-4	190	Fr.	HS				Ladera Ranch, Calif. (Tesoro High)

^{^ -} Stats from the final full season of competition at previous Division I institution

Head Coach: Assistant Coaches:

Assistant to the Head Coach: Assistant A.D. - Director of Operations: Director of Player Development: Brian Dutcher (Minnesota, 1982), Fourth Season (22nd Season Overall at SDSU)

David Velasquez (San Diego State, 2007), Eighth Season (19th Season Overall at SDSU)

Chris Acker (Chaminade, 2004), Second Season (Second Season Overall at SDSU)

Jay Morris (Cal State Dominguez Hills, 2010), Third Season (Third Season Overall at SDSU)

Mark Fisher (Michigan, 2001), Eighth Season (19th Season Overall at SDSU)

Matt Soria (San Diego State, 2002), 14th Season (21st Season Overall at SDSU)

JD Pollock (Kennesaw State, 2009), Fourth Season (Fourth Season Overall at SDSU)

PRONOUNCIATIONS

Keith **Dinwiddie** Keshad Johnson **Trey Pulliam** Joshua **Tomaić** Cade Alger AL-jer (like Alger Hiss) DIN-wid-ee KEY-shawd tray pull-EE-um toe-MY-itch Nathan Mensah Jordan Schakel Aguek Arop Che Evans uh-GWUK uh-ROPE shay MEN-suh SHACK-ull

Triston & Tyler **Broughton Terrell** Gomez Derek **Morhar** Adam **Seiko** BROUGHT-in TUH-rel MORE-har SAY-ko

SDSU BROADCAST ROSTER

San Diego State at UNLV | Thomas and Mack Center | Las Vegas, Nev. | March 3, 2021



0 Keshad Johnson

Forward 6-7, 210, Sophomore - 1L Oakland, Calif. San Leandro High

PPG: **4.2** RPG: **3.8** APG: **0.9** FG%: **48.3** 3FG: **35.3** FT%: **48.5**



Z Adam Seiko

Guard 6-3, 210, Junior - 2L Boston, Mass. Sierra Canyon High (Calif.)

PPG: **4.5** RPG: **2.2** APG: **1.5** FG%: **36.9** 3FG%: **353** FT%: **70.6**



3 Terrell Gomez

Guard 5-8, 165, Senior - TR Los Angeles, Calif. Middlebrooks Academy/CSUN

PPG: **8.5** RPG: **1.5** APG: **2.4** FG%: **44.1** 3FG%: **45.6** FT%: **87.5**



4 Trey Pulliam

Guard
6-3, 180, Senior - 1L
Bryan, Texas
Consolidated High/Navarro College
PPG: 6.7 RPG: 3.2 APG: 3.2
FG%: 39.0 3FG%: 26.3 FT%: 73.1



5 Lamont Butler

Guard 6-2, 200, Freshman - HS Moreno Valley, Calif. Riverside Poly High

PPG: **4.3** RPG: **1.7** APG: **1.6** FG%: **44.2** 3FG%: **26.1** FT%: **66.7**



10 Keith Dinwiddie Jr.

Guard 6-0, 185, Freshman - HS Los Angeles, Calif. Fairfax Senior High

PPG: **5.5** RPG: **0.3** APG: **0.5** FG%: **42.9** 3FG%: **42.8** FT%: **00.0**



11 Matt Mitchell

Forward 6-6, 235, Senior - 3L Riverside, Calif. Roosevelt High

PPG: **15.2** RPG: **5.6** APG: **2.0** FG%: **44.4** 3FG%: **36.8** FT%: **81.9**



12 Che Evans

Forward 6-5, 210, Freshman - HS Philadelphia, Pa. Neumann-Goretti High

PPG: **0.9** RPG: **0.6** APG: **0.2** FG%: **18.8** 3FG%: **12.5** FT%: **50.0**



14 Cade Alaer

Forward 6-9, 190, Redshirt Freshman - TR Ripon, Calif. Ripon Christian High/Seattle U

PPG: **1.9** RPG: **0.3** APG: **0.0** FG%: **83.3** 3FG%: **00.0** FT%: **60.0**



20 Jordan Schakel

Forward 6-6, 200, Senior - 3L Torrance, Calif. Bishop Montgomery High

PPG: **14.3** RPG: **4.0** APG: **1.0** FG%: **46.7** 3FG%: **45.6** FT%: **89.8**



21

<u>Jared Barnett</u>

Guard 6-1, 145, Sophomore - SQ Los Angeles, Calif. Westchester Hiah

PPG: **0.6** RPG: **0.3** APG: **0.4** FG%: **66.7** 3FG%: **00.0** FT%: **00.0**



23

Joshua Tomaić

Forward 6-9, 230, Senior - TR Lanzarote, Canary Islands, Spain Canarias Academy/Maryland

PPG: **5.1** RPG: **3.5** APG: **0.7** FG%: **52.4** 3FG%: **22.7** FT%: **73.5**



24 Tyler Broughton

Guard 6-4, 190, Freshman - HS Ladera Ranch, Calif. Tesoro High

PPG: **0.0** RPG: **0.0** APG: **0.3** FG%: **00.0** 3FG%: **00.0** FT%: **00.0**



31 Nathan Mensah

Forward 6-10, 230, Junior - 2L Labadi, Accra, Ghana Findley Prep (Nev.)

PPG: **8.6** RPG: **6.3** APG: **0.5** FG%: **58.2** 3FG%: **00.0** FT%: **58.6**



32

Derek Morhar

6-5, 165, Freshman - HS Calabasas, Calif. Calabasas High

PPG: **0.0** RPG: **0.0** APG: **0.0** FG%: **00.0** 3FG%: **00.0** FT%: **00.0**



33 Aguek Arop

Forward 6-6, 220, Junior - 2L Omaha, Neb. Omaha South High

PPG: **4.5** RPG: **2.5** APG: **0.7** FG%: **47.8** 3FG%: **15.4** FT%: **50.0**



42 Triston<u>Broughton</u>

Guard 6-4, 190, Freshman - HS Ladera Ranch, Calif. Tesoro High

PPG: **0.0** RPG: **0.0** APG: **0.0** FG%: **00.0** 3FG%: **00.0** FT%: **00.0**



Head Coach

Brian Dutcher

4th season (92-30, 52-17 MW)
2019-20 Honors
USA Today National Coach of the Year
NABC Divison I District 17 Coach of the Year
USBWA District IX Coach of the Year
MW Coach of the Year (coaches & media)
Naismith Coach of the Year Finalist



BRIAN DUTCHER

Head Coach
Fourth Season ● 22nd Season Overall at SDSU ● Minnesota, 1982

Brian Dutcher enters his fourth season as San Diego State head coach after three years in which he led the Aztecs to three Mountain West title games, its conference-record 11th and 12th Mountain West crowns and back to the NCAA tournament for the first time since 2015. He is the only coach in the 99-year history of San Diego State men's basketball to win at least 20 games in each of his first three seasons at the helm of the program, and over the summer signed a contract extension which will keep him on The Mesa through the 2025-26 season.

In 2019-20 his squad ripped off a program-record 26 straight wins to open the season and peaked, for eight weeks, at a No. 4 ranking in both the Associated Press and USA Today Coaches top-25 polls, before finishing the regular season at No. 6. The Aztecs went 30-2 on the year, including 17-1 in Mountain West play and Dutcher earned USA Today National Coach of the Year, Mountain West Coach of the Year (in both the coaches and media polls), National Association of Basketball Coaches (NABC) Division I District 17 Coach of the Year and United States Basketball Writers Association (USBWA) District IX Coach of the Year. In addition, he was one of five finalists for the 2020 Werner Ladder Naismith Men's College Coach of the Year Award.

In program history, his team's 30 wins in 2019-20 are the third most in a season and its two defeats are the fewest. SDSU's 17 wins in conference play are the most in program history, and its one loss is the fewest in the Aztecs' Division I era and equals the fewest since 1926-27, when it moved from junior college competition to the National Association of Intercollegiate Athletics (NAIA). San Diego State opened the 2019-20 league slate with a 15-game winning streak which set a new Mountain West record.

Led by junior guard and consensus All-American Malachi Flynn, the team won the Continental Tires Las Vegas Invitational with a blow out victory over Creighton and a 16-point comeback win against lowa in the championship game. A month later, the Aztecs handed Utah a 28-point drubbing in the Basketball Hall of Fame Classic three days after the Utes defeated then No. 6 Kentucky.

In addition to Flynn, forwards Matt Mitchell and Yanni Wetzell and guard KJ Feagin, were recognized by the MW in its postseason awards as well as numerous national outlets.

With the expected return for the postseason of forward Nathan Mensah, who had been sidelined for the final 19 games of the year, San Diego State was poised for a deep run in the NCAA Tournament. The Aztecs were projected to be either a No. 1 or No. 2 seed and some felt were a Final Four team, but the coronavirus pandemic put an end to the postseason and fans were left to wonder what could have been.

In 2017-18, his inaugural season as Aztecs head coach, Dutcher was the only Division I head coach to guide his team to the NCAA Tournament after going 22-10 in the regular season, including winning the 2018 Mountain West Tournament championship.

Dutcher, who took the helm of the program following Steve Fisher's retirement announcement on April 11, 2017, was on The Mesa for all 18 of Fisher's seasons. He held the title of associate head coach/head coach in waiting for the six years prior to his ascension to the top job and is the 15th head coach in the program's history.

Over the course of his 21 years at San Diego State, Dutcher has helped the Aztecs reach the postseason 14 times, including nine trips to the NCAA tournament, win a conference-best 12 Mountain West titles and record 15 seasons of at least 20 victories.

Since 2008-09, Dutcher and SDSU twice advanced to the NCAA Sweet 16 (2011, 2014) and NIT semifinal round (2009, 2016), won at least 25 games eight times and captured nine MW championships (six regular season, three tournament).

Dutcher arrived at San Diego State shortly after Fisher was hired on March 26, 1999. In his first year in "America's Finest City," the Aztecs won only five games, but improved upon their win total from the season before. After that, San Diego State posted a 14-14 record in 2000-01, before winning the 2002 MW Championship, earning an NCAA tournament bid, and finishing with a 21-12 record. The 2002-03 campaign saw SDSU receive an NIT invitation, which culminated in the program's first Division I postseason victory.

After helping attract the program's first McDonald's All-American to the 2002-03 squad, Dutcher assisted in securing the signatures of future starters and all-league performers Brandon Heath and Marcus Slaughter. The duo started their first two seasons on The Mesa, leading to the 2005-06 campaign that produced the school's first MW regular-season and tournament title sweep.

The Aztecs advanced to the NCAA tournament and ultimately won a then-school-record 24 games. That appearance led to a string of 10 consecutive postseason berths.

From the 2006-07 campaign through 2008-09, San Diego State registered 20 or more wins and went to three straight NITs. In 2009, the Aztecs advanced to the NIT semifinals and broke the previous school record with 26 victories. That run to the 2009 NIT semifinals was a springboard to the most successful run in SDSU basketball history. Led by future NBA first-round draft pick and two-time NBA champion Kawhi Leonard, the 2009-10 Aztecs won the MW Championship, advanced to the NCAA tournament and fell four points shy of moving on to the second round before finishing with a 25-9 record.

The NCAA experience from the 2009-10 squad proved fruitful in 2010-11, when it returned all five starters, including Leonard, and freshman Jamaal Franklin, who would turn out to be a future MW Player of the Year and NBA draft selection. With Dutcher on staff, SDSU won its first 20 games of the year, shared the MW regular-season title, and captured the MW tournament crown. The Aztecs moved on to the NCAA tournament as a No. 2 seed and won the program's first Division I NCAA tournament game. San Diego State, which was ranked as high as No. 4 and received first-place votes at one point in the season, advanced to the Sweet 16 and fell to the eventual national champion, finishing with a school-record 34 wins, a mark that still stands today. The Aztecs' also found themselves in the final top-25 polls, ranking sixth in the AP and 11th in the USA Today Coaches Poll. Five months after SDSU's record-setting 2010-11 campaign, the University elevated Dutcher to associate head coach/head coach in waiting.

In his first season with his new title, Dutcher and the Aztecs advanced to the 2012 NCAA tournament as an

at-large team and recorded 26 wins. The next season, San Diego State was again an at-large selection to the NCAA tournament, moved on to the round of 32 for the second time in three years and finished with 23 victories.

Another NCAA Sweet 16 run was in the cards in Dutcher's third season as the head coach in waiting. The Aztecs opened the campaign by winning 21 of their first 22 games, including 20 in a row at one point, and were led by seniors Xavier Thames, who would become an NBA draft pick, and Josh Davis. SDSU won the program's second outright Mountain West regular-season title and later swept through two games in Spokane, Washington, to secure its second Sweet 16 appearance in four seasons. San Diego State compiled 31 wins and finished the season ranked 13th in the AP and 12th in the Coaches after rising to as high as fifth nationally in both polls.

The 2014-15 campaign saw the Aztecs spend their fifth straight season in the top 25. In the process of winning 27 games, San Diego State grabbed its second straight MW regular-season crown and earned an at-large invitation to the NCAA tournament where they defeated St. John's in the round of 64. One season later, the Aztecs found themselves in the NIT after winning the MW by three games with a 16-2 record. Nevertheless, San Diego State won three games and qualified for the NIT national semifinals, eventually logging 28 victories.

SDSU completed the 2016-17 slate with a 19-14 record despite experiencing a rash of injuries. The 2016 Hawaiian Airlines Diamond Head Classic champions entered 2017-18 as one of 12 teams to have won at least 19 games in 12 consecutive seasons, which was a sign of things to come in Dutcher's first year.

Dutcher's first roster as head coach featured a pair of seniors that had won multiple Mountain West titles and owned NCAA tournament experience in Trey Kell and Malik Pope.

Prior to coming to SDSU, Dutcher spent 10 seasons on Steve Fisher's bench at Michigan, where the program reached the postseason each year and participated in the NCAA Tournament eight times, including three trips to the Final Four and the championship game including a national championship in 1989.

Brian Dutcher Year-By-Year (Division I Only)

		Ove	rall	Confe	erence	
Year	School (Position)	W-L	Pct.	W-L	Pct.	Postseason; Championships
1988-89	Michigan (AC)	30-7	.811	12-6	.667	NCAA Champions
1989-90	Michigan (AC)	23-8	.742	12-6	.667	NCAA 2nd Round
1990-91	Michigan (AC)	14-15	.483	7-11	.389	NIT 1st Round
1991-92	Michigan (AC)	25-9	.735	11-7	.611	NCAA Runner-Up
1992-93	Michigan (AC)	31-5	.861	15-3	.833	NCAA Runner-Up
1993-94	Michigan (AC)	24-8	.750	13-5	.722	NCAA Regional Finalist
1994-95	Michigan (AC)	17-14	.548	11-7	.611	NCAA 1st Round
1995-96	Michigan (AC)	20-12	.625	10-8	.556	NCAA 1st Round
1996-97	Michigan (AC)	24-11	.686	9-9	.500	NIT Champions
1997-98	Michigan (AC)	<u>25-9</u>	.735	11-5	.688	NCAA 2nd Round; Big 10 Tournament
10 Seasons	at UM	233-98	.704	111-67	.624	8 NCAAs, 10 Postseason Appearances
			rall	Confe	erence	

10 Seasons o	ıt UM	233-98	./04	111-6/	.624	8 NCAAs, 10 Postseason Appearances
		Ove	rall	Confe	rence	
Year	School (Position)	W-L	Pct.	W-L	Pct.	Postseason; Championships
1999-00	SDSU (Asst. HC)	5-23	.179	0-14	.000	
2000-01	SDSU (Asst. HC)	14-14	.500	4-10	.286	
2001-02	SDSU (Asst. HC)	21-12	.636	7-7	.500	NCAA 1st round; MW Tournament
2002-03	SDSU (Asst. HC)	16-14	.533	6-8	.429	NIT second round
2003-04	SDSU (Asst. HC)	14-16	.467	5-9	.357	
2004-05	SDSU (Asst. HC)	11-18	.379	4-10	.286	
2005-06	SDSU (Asst. HC)	24-9	.727	13-3	.813	NCAA 1st Round; MW RS, Tournament
2006-07	SDSU (Asst. HC)	22-11	.667	10-6	.625	NIT 2nd Round
2007-08	SDSU (Asst. HC)	20-13	.606	9-7	.563	NIT 1st Round
2008-09	SDSU (Asst. HC)	26-10	.722	11-5	.688	NIT Semifinals
2009-10	SDSU (Asst. HC)	25-9	.735	11-5	.688	NCAA 1st Round; MW Tournament
2010-11	SDSU (Asst. HC)	34-3	.919	14-2	.875	NCAA Sweet 16; MW RS, Tournament
2011-12	SDSU (HCIW)	26-8	.765	10-4	.714	NCAA 2nd Round; MW RS
2012-13	SDSU (HCIW)	23-11	.676	9-7	.563	NCAA 3rd Round
2013-14	SDSU (HCIW)	31-5	.861	16-2	.889	NCAA Sweet 16; MW RS
2014-15	SDSU (HCIW)	27-9	.750	14-4	.778	NCAA 3rd Round; MW Co-RS
2015-16	SDSU (HCIW)	28-10	.737	16-2	.889	NIT Semifinals; MW RS
2016-17	SDSU (HCIW)	19-14	.576	9-9	.500	
2017-18	SDSU (HC)	22-11	.667	11-7	.611	NCAA 1st Round; MW Tournament
2018-19	SDSU (HC)	21-13	.617	11-7	.611	
2019-20	SDSU (HC)	30-2	.966	17-1	.944	MW Regular Season (postseason canceled)
2020-21	SDSU (HC)	19-4	.826	13-3	.813	
22nd Season	at SDSU	478-239	.667	220-132	.625	9 NCAAs, 14 Postseason Appearances
		Ove	rall	Confe	rence	

W-L

711-337

32nd Season Career Totals

Pct.

.678

W-L

331-199

Pct.

.625

Postseason

17 NCAAs, 24 Postseason Appearances

Points

Season 15 vs. Wyoming (1/30/21) Career 15 vs. Wyoming (1/30/21)

Rebounds

Season 13 vs. San Jose State (2/8/21) Career 13 vs. San Jose State (2/8/21)

Assists

Season 3 at Air Force (1/24/21) Career 3 at Air Force (1/24/21)

Field Goals

Season 6 vs. Wyoming (1/30/21) Career 6 vs. Wyoming (1/30/21)

Field Goals Attempted

Season 9 vs. San Jose State (2/8/21) Career 12 vs. Texas Southern (11/5/19)

Three-Point Field Goals

Season 3 vs. UC Irvine (11/27/20) Career 3 vs. UC Irvine (11/27/20)

Three-Point FG Attempted

Season 5 vs. UC Irvine (11/27/20) Career 7 vs. Texas Southern (11/5/19)

Free Throws

Season 3 vs. UC Irvine (11/27/20) Career 3 vs. UC Irvine (11/27/20)

3 vs. San Diego Christian (12/18/19)

Free Throws Attempted

Season 5 vs. Pepperdine (12/6/20) Career 5 vs. Pepperdine (12/6/20)

Steals

Season 2 vs. Boise State (2/25/21)
Career 3 vs. Texas Southern (11/5/19)

Blocked Shots

Season 2 vs. Saint Mary's (12/22/20) Career 2 vs. Saint Mary's (12/22/20)

Minutes Played

Season 21:32 vs. Wyoming (1/30/21) Career 21:32 vs. Wyoming (1/30/21)



0 • KESHAD JOHNSON

FORWARD ◆ 6-7 ◆ 210 ◆ SOPHOMORE - 1L OAKLAND, CALIF. (SAN LEANDRO HIGH)

Quick Hits

- Pronounced KEY-shawd
- A four-star prospect (ESPN) and one of the top-25 high school players in the state of California in his senior season.
- As a senior led his team with 14.4 points, 8.0 rebounds, 3.0 assists, 2.3 blocks, 1.9 steals with nine
 double doubles
- As a junior at Envision Academy in Oakland, Calif., he averaged 24.0 points, 12.4 rebounds, 4.2
 blocks, 3.4 assists and 2.8 steals while leading the team to the CIF Boys Basketball Division V
 playoffs.
- Entering the year was undefeated in his college career in games in which he has appeared (20-0).

Season Highlights

- Grabbed three rebounds, had two steals, a block and two points vs. No. 22/21 UCLA (11/25).
- Scored a career-best 14 pts, including 3 three-ptrs vs. UC Irvine (11/27) to lead the team in scoring.
- Versus St. Katherine (12/2) equaled career-bests with four FGs and two assists, and set a season-high with five rebounds.
- Attempted a career-high five FTs vs. Pepperdine (12/6).
- Recorded the first multi-block game of his career (2) vs. Saint Mary's (12/22).
- Returned to action at Utah State (1/14) after missing the previous three games due to injury.
- Played a season-high 20 minutes at Utah State (1/16) & equaled his season-best w/5 rebounds.
- Pulled down a season-high 6 boards at Air Force (1/22).
- Grabbed a season-high 7 rebounds and posted a career-best 3 assists at Air Force (1/24).
- Scored a career-high 15 points on 6-of-8 shooting, including 2-of-2 from beyond the arc in a career-high 21:32 minutes vs. Wyoming (1/30).
- Established a new career-high w/ 13 rebounds vs. San Jose State (2/8), including career-bests in both offensive (6) and defensive boards (7).

Trending

- In his last eight games he has averaged 5.4 pts, on 17-of-32 (.531) FG and 3-of-7 (.429) 3FG and 4.4 rebs in 16.1 mins per outing.
- In 18 games last season, played double digit minutes three times. This season, in 19 games, has
 done it 15 times, including the last 11 games in a row.
- Has increased his percentages on all shooting categories from freshman to sophomore year.
- Has 11 blocks in 19 games (267 total minutes) versus 1 block in 18 games (107 total minutes) in 2019-20
- Has a block in 3 of the last 5 games and 5 in the last 9 games.
- Per 40 minutes played this season, is averaging 12.0 points, 10.9 rebounds, 2.4 assists & 1.6
- In his first 18 games this season his output, compared to his 18 games last season, were up
 in the following categories; points (78-to-34), assists (16-to-4), blocks (11-to-1) and rebounds
 (71-to-30).

20	2020-21 GAME-BY-GAME STATISTICS														
Opponent 0	S MP	FG	3FG	FT	O-D-R	PF	TP	Α	TO	S	В				
UČLA	13	1-2	0-0	0-0	2-1-3	0	2	2	0	0	1				
UC Irvine	17	4-8	3-5	3-4	2-2-4	0	14	0	1	1	0				
St. Katherine	19	4-6	0-2	1-1	1-4-5	1	9	2	1	0	1				
Pepperdine	5	0-0	0-0	1-5	0-0-0	0	1	0	0	0	0				
at Arizona State	DNT										_				
BYU	9	0-2	0-0	0-0	2-0-2	0	0	0	0	0	0				
vs. Saint Mary's	13	0-0	0-0	1-2	0-4-4	3	_1_	1	1	1	2				
Colorado State	5	0-1	0-1	0-2	0-1-1	0	0	0	1	0	1				
Colorado State	INJ														
Nevada	INJ														
Nevada	INJ										_				
at Utah State	5	0-2	0-1	0-0	0-1-1	0	0	0	0	0	0				
at Utah State	20	0-0	0-0	2-4	1-4-5	1	2	1	1	0	1				
at Air Force	19	3-5	0-1	0-2	2-4-6	2	6	2	1	0	0				
at Air Force	17	0-2	0-0	2-2	2-5-7	1	2	3	2	1	1				
Wyoming	21	2-3	1-2	1-2	0-4-4	3	6	2	0	0	1				
Wyoming	22	6-8	2-2	1-1	1-4-5	1	15	2	0	0	0				
vs. New Mexico (Forfeit)															
vs. New Mexico (Forfeit)															
San Jose State	18	3-9	0-1	2-3	6-7-13	1	8	0	0	0	0				
San Jose State	16	1-3	0-0	1-2	0-1-1	0	3	0	2	0	1				
at Fresno State	- 11	0-2	0-1	0-0	0-5-5	2	0	0	0	0	1				
at Fresno State	12	3-4	0-1	1-2	1-1-2	0	7	0	0	0	1				
Boise State	14	1-1	0-0	0-1	2-1-3	0	2	1	1	2	0				
Boise State	15	1-2	0-0	0-0	0-2-2	5	2	0	0	0	0				
at UNLV											_				

MISCELLANEOUS S) (CIAI	N DIEGO STATE	KECUKD	
2020-2 Category	1 Season Games	SDSU W/L	Career Games	SDSU W/L
Double-Figure Scoring	2	2-0	2	2-0
15-Point Games	1	1-0	1	1-0
Double-Figure Rebounding	1	1-0	2	2-0
Led SDSU in Scoring	0	0-0	0	0-0
Led SDSU in Rebounding	4	3-1	4	3-1
Led SDSU in Assists	0	0-0	0	0-0
Multiple Steals	1	1-0	3	3-0
One Turnover or Less	17	13-4	34	30-4

Consecutive Games	Current	Long
Consecutive Games Played	12	12*
Scoring A Point	3	7
One Turnover or Less	4	27
* - Denotes an active streak		

JOHNSON CAREER STATISTICS

301111	12011	WITELL AL		,															
Year	G-GS	MinAvg.	FG-FGA	Pct.	3P-3PA	Pct.	FT-FTA	Pct.	OR	DR	Reb	Avg.	PF-D	AT	TO	BS	ST	Pts	Avg.
19-20	18-0	107-5.9	12-34	.353	4-18	.222	6-16	.375	12	18	30	1.7	12-0	4	8	1	5	34	1.9
20-21	19-0	267-14.1	29-60	.483	6-17	.353	16-33	.485	22	51	73	3.8	20-1	16	11	11	5	80	4.2
TOTAL	37-0	374-10.1	41-94	.436	10-35	.286	22-49	.449	34	69	103	2.8	32-1	20	19	12	10	114	3.1

Points

Season 14 at Air Force (1/22/21) Career 14 at Air Force (1/22/21)

Rebounds

Season 5 vs. Boise State (2/25/21)
5 vs. Saint Mary's (12/22/20)
Career 5 vs. Boise State (2/25/21)
5 vs. Saint Mary's (12/22/20)

5 vs. CS Dominguez Hills (12/12/18)

Assists

Season 5 vs. San Jose State (2/8/21)
5 at Air Force (1/22/21)
Career 5 vs. San Jose State (2/8/21)
5 vs. San Jose State (2/8/21)

5 at Air Force (1/22/21)

Field Goals

Season 5 at Air Force (1/22/21) Career 5 at Air Force (1/22/21)

Field Goals Attempted

Season 8 vs. Wyoming (1/28/21) Career 8 vs. Wyoming (1/28/21)

Three-Point Field Goals

Season 4 at Air Force (1/22/21) 4 vs. Colorado State (1/2/21) Career 4 at Air Force (1/22/21) 4 vs. Colorado State (1/2/21)

Three-Point FG Attempted

eason 6 at Air Force (1/22/21) 6 vs. Colorado State (1/2/21)

Career 6 at Air Force (1/22/21) 6 vs. Colorado State (1/2/21)

Free Throws

Season 6 vs. Pepperdine (12/6/20) Career 6 vs. Pepperdine (12/6/20)

Free Throws Attempted

Season 8 vs. Pepperdine (12/6/20) Career 8 vs. Pepperdine (12/6/20)

Steals

eason 2 vs. Boise State (2/27/21) 2 vs. Brigham Young (12/18/20) 2 vs. Pepperdine (12/6/20) 2 vs. St. Katherine (12/2/20)

Career 3 vs. Jackson State (11/27/18)

Blocked Shots

Season

Career 1 at New Mexico (2/5/19) 1 at San Jose State (2/2/19)

Minutes Played

Season 32:26 vs. Nevada (1/9/21) Career 32:26 vs. Nevada (1/9/21)



2 • ADAM SEIKO

GUARD • 6-3 • 210 • JUNIOR - 2L BOSTON, MASS. (SIERRA CANYON HIGH (CALIF.))

Rankings

SDSU SINGLE SEASON - No. 29 - Victories (27 in 2019-20)

Quick Hits

- Pronounced SAY-co.
- One of the team's top on-ball defenders.
- Can play both point and shooting guard.
- After redshirting in 2017-18, has appeared in 61-of-64 agmes in the past two seasons.
- Entering 2020-21, 34-of-45 career buckets (75.5 percent) have been from distance and 87-of-105 shots (82.9 percent) have come from beyond the three-point line.
- Entering 2020-21 has averaged 1.2:1 assist-to-turnover ratio and 1.5 turnovers per 40 minutes played.

Season Highlights

- In the opener against No. 22/21 UCLA (11/25) recored the 57th game in his 62 game career with one turnover or less.
- Hit his first bucket of the season, a three, vs. UC Irvine (11/27).
- Snatched a season-high four rebounds vs. St. Katherine (12/2).
- In a season-high 19:44 vs. Pepperdine (12/6), set career-bests in FT (6) & FTA (8), scoring a season-high six points.
- Played a season-high 20:38 at Arizona State (12/10) & for the fifth time in five games grabbed multiple rebounds.
- Versus Brigham Young (12/18), knocked down multiple buckets (two 3-ptrs) for the first time this year.
- Had a season-high & career-equaling best five rebounds vs. Saint Mary's (12/22).
- Earned the first start of his career and scored a season-high 12 points vs. Colorado State (1/2)
 also recorded career-highs with 4 assists, 4 field goals, 4 three-point field goals & 6 three-point
 field and attempts.
- In his second career start attempted a season and career-high equaling six shot attempts vs. Colorado State (1/4).
- Led the team in assists (2) at Utah State (1/14).
- Set career-highs with 14 pts and 5 assists at Air Force (1/22).
- Passed 100-career rebounds with 2 vs. Wyoming (1/30).
- Earned the seventh start of his career vs. San Jose State (2/8) where he equaled a career-best with five assists.
- Equaled a season & career-high with 5 rebs vs. Boise State (2/25)

<u>Trending</u>

- In his last 9 games played has shot 17-of-40 FGs (.425) and has averaged 5.6 pts, 1.8 assists, & 2.0 rebs.
- Started the 6 games from Jan. 2 to Jan. 16, the first 6 of his college career, and averaged 4.3
 points and 1.7 assists.
- Has a 1.83:1 assist-to-turnover ratio in 2020-21, compared to 1.2:1 in his previous two seasons.
- For the season 77.4 percent (24-of-31) of his FGs are from the bonus distance and for his career 76.3 percent are threes (58-of-76).
- For his career has averaged 1.5 turnovers per 40 minutes played for his career (47 in 1200 minutes).
- Has committed one turnover or less in 23 of the last 28 games and 46 of the last 52.
- Dating back to last season, has played double digit minutes in 26 straight appearances, the longest stretch of his career.

2020-21 GAME-BY-GAME STATISTICS												
Opponent	GS	MP	FG	3FG	FT	O-D-R	PF	TP	Α	TO	S	В
UCLA		17	0-1	0-1	0-0	0-3-3	1	0	1	0	0	0
UC Irvine		12	1-4	1-2	0-0	2-0-2	3	3	2	1	1	0
St. Katherine		16	0-4	0-3	0-0	0-4-4	0	0	1	1	2	0
Pepperdine		20	0-1	0-1	6-8	0-4-4	3	6	2	1	2	0
at Arizona State		21	1-2	0-1	0-0	1-2-3	0	2	1	0	0	0
BYU		16	2-3	2-3	0-0	0-1-1	1	6	0	0	2	0
vs. Saint Mary's		16	1-3	1-3	2-2	1-4-5	2	5	0	1	0	0
Colorado State	*	25	4-6	4-6	0-0	0-2-2	3	12	4	2	0	0
Colorado State	*	20	0-6	0-5	0-0	0-0-0	2	0	2	1	1	0
Nevada	*	22	1-2	1-2	0-0	0-2-2	0	3	1	2	0	0
Nevada	*	32	2-5	2-5	0-0	0-1-1	3	6	0	1	0	0
at Utah State	*	27	1-4	1-4	0-0	1-1-2	_1_	3	2	0	1	0
at Utah State	*	22	1-3	0-1	0-0	0-2-2	0	2	1	2	0	0
at Air Force		18	5-7	4-6	0-2	0-0-0	0	14	5	0	0	0
at Air Force		19	3-4	3-3	0-1	0-4-4	2	9	2	0	1_	0
Wyoming		21	4-8	1-3	0-0	0-3-3	2	9	1	2	1_	0
Wyoming		24	3-7	2-5	0-0	0-2-2	3	8	1	0	0	0
vs. New Mexico (Forfeit)												
vs. New Mexico (Forfeit)												
San Jose State	*	24	1-5	1-5	2-2	0-2-2	_1_	5	5	1	0	0
San Jose State		INJ										
at Fresno State		14	0-1	0-1	0-0	0-1-1	0	0	0	2	0	0
at Fresno State		15	1-1	1-1	0-0	0-1-1	1	3	0	1	0	0
Boise State		21	0-3	0-3	2-2	1-4-5	1	2	1	0	0	0
Boise State		25	0-4	0-4	0-0	0-0-0	1	0	1	0	2	0
at UNLV												_

MISCELLANEOUS	s stats/sa	IN DIEGO STA	TE RECORD	
	2020-21 Games	SDSU W/L	Career Games	SDSU W/L
Double-Figure Scoring	2	1-1	3	2-1
15-Point Games	0	0-0	0	0-0
Led SDSU in Scoring Led SDSU in Rebounding Led SDSU in Assists	0 0 2	0-0 0-0 1-1	0 0 2	0-0 0-0 1-1
Multiple Steals	4	3-1	7	6-1
One Turnover or Less	17	15-2	73	57-16

Consecutive Games	Current	Lon
Consecutive Games Played	26	26
Scoring A Point	-	
One Turnover or Less	3	2
* - Denotes an active streak		

SEIKO CAREER STATISTICS

<u> JLIIV</u>	<u>J CAN</u>	LLN JIAII	<u> </u>																
Year	G-GS	MinAvg.	FG-FGA	Pct.	3P-3PA	Pct.	FT-FTA	Pct.	OR	DR	Reb	Avg.	PF-D	AT	TO	BS	ST	Pts	Avg.
18-19	32-0	389-12.2	17-40	.425	14-33	.424	21-28	.750	3	28	31	1.0	27-0	20	19	1	9	69	2.2
19-20	29-0	359-12.4	28-65	.431	20-54	.370	7-9	.778	4	26	30	1.0	27-0	16	10	0	10	83	2.9
20-21	22-7	452-20.5	31-84	.369	24-68	.353	12-17	.706	6	43	49	2.2	30-0	33	18	0	13	98	4.5
TOTAL	83-7	1 200-14 5	76-189	402	58-155	374	40-54	741	13	97	110	1.3	84-0	69	47	1	32	250	3.0

Season 19 vs. Colorado State (1/2/21) Career 33 vs. Pepperdine (11/12/19)*

Rebounds

5 vs. San Jose State (2/10/21) Season 5 vs. Nevada (1/9/21) Career

6 vs. UC Irvine (2/22/20)* 6 vs. Colgate (11/24/19)* 6 at UC Irvine (3/9/19)* 6 vs. Hawai'i (1/6/18)*

Assists

6 at Air Force (1/24/21) Season Career 10 vs. UC Davis (2/1/18)*

Field Goals

7 vs. Colorado State (1/2/21) 11 at Green Bay (11/25/19)* Career 11 at Hawai'i (3/2/19)* 11 at UC Riverside (1/9/19)* 11 vs. Morgan State (12/29/18)*

Field Goals Attempted

15 vs. Colorado State (1/2/21) 23 at Auburn (11/25/19)* Career 23 at Utah Valley (3/19/19)*

Three-Point Field Goals

5 at Air Force (1/24/21) 5 vs. Colorado State (1/2/21) 7 vs. Fresno State (11/30/19)* Career

7 vs. Pepperdine (11/12/19)* 7 vs. Hawai'i (1/17/19)*

Three-Point FG Attempted

9 at Air Force (1/24/21) 9 vs. Colorado State (1/2/21) 14 vs. Fresno State (11/30/19)* Career 14 at Utah Valley (3/19/19)*

Free Throws

2 at Utah State (1/16/21) 2 vs. UC Irvine (11/27/20) 2 vs. UCLA (11/25/20) 8 vs. Cal Poly (1/11/20)* 8 at Portland (12/4/19)* Caree 8 vs. Cal State Fullerton (2/16/19)* 8 vs. Cal Poly (2/2/19)*

Free Throws Attempted

2 at Utah State (1/16/21) 2 vs. UC Irvine (11/27/20) 2 vs. UCLA (11/25/20) Caree 10 at Portland (12/4/19)*

Steals

4 at Air Force (1/22/21) Season 4 vs. Colorado State (1/2/21) 4 at Air Force (1/22/21) Career 4 vs. Colorado State (1/2/21) 4 at Portland (12/4/19)* 4 at San Diego (12/9/18)*

Blocked Shots

Season Career

Minutes Played

30:23 vs. Colorado State (1/4/21) 43 vs. UC Davis (2/23/19)* 43 at Cal Poly (1/12/19)* 43 vs. Yale (1/5/19)*

*-at CSUN

TERRELL GOMEZ



GUARD • 5-8 • 165 • SENIOR - TR LOS ANGELES, CALIF. (MIDDLEBROOKS ACADEMY/CSUN)

Rankings

- MW No. 10 Three-Point FGM (2.04/g)
- NCAA No. 139 Three-Point Field Goals (47): No. 217 Three-Point Field Goals per game (2.04): No. 302 - Three-Point Field Goal Attempts (103)

- Pronounced TUH-rell (like former NFL player Terrell Davis, NOT Terrell Owens)
- A starter in all 96 career games entering the 2020-21 season.
- Led the nation in free throw percentage (.948) in 2019-20.
- Begins 2020-21, 363 points from 2,000 for his college career.
- One of the premier scorers in the nation.

Season Highlights

- In the 97th game of his collegiate career, picked up first win vs. a ranked team (No. 22/21 UCLA) & it was also the first time in college he was not a starter.
- Versus UCLA (11/25) reached double figure scoring for the 64th time in the last 67 games.
- Knocked down 2 three-ptrs vs. UC Irvine (11/27) & has multiple threes in 83-of-98 career games.
- Made his first start as an Aztec vs. St. Katherine (12/2).
- Scored a season-high 13 points vs. St. Katherine (12/2), where he also had season-bests in FGs (5), 3FGs (3) and rebounds (3).
- Appeared in the 100th game of his college career vs. Pepperdine (12/6), where he led the team in assists (3).
- Led the team with four assists at Arizona State (12/10).
- Equaled season-high with 13 pts (5-of-6 FG & 3-of-4 3FG) vs. Saint Mary's (12/22) and led team in assists for third time this season.
- Recorded a season-best 19 points (7-of-15 FG & 5-of-9 3FG, all season highs) in 29:50 vs. Colorado State (1/2).
- Has back-to-back double digit scoring nights (13 vs. Saint Mary's & 19 vs. Colorado State) for the first time as an Aztec.
- Let team in assists in both games of the Nevada series (1/7 & 1/9).
- Led the team in assists at Utah State (1/14).
- 16 pts at Utah State (1/16) led the team & his 5 FGs & 4 3FGs led all scorers.
- His 5 3-ptrs at Air Force (1/24) equals a season best.
- In his third straight start, and the 100th of his career, went 5-of-7 (.714) FG & 4-4 (1.000) 3FG vs. Wyoming (1/28).
- Reached double digit scoring vs. SJSU (2/10), and the 9th time this season.
- Was a perfect 3-of-3 from distance at Fresno State (2/20) and reached double figure scoring for the 10th time in 21 games this season.
- Going 4-of-4 FG & 2-of-2 3FG vs. Boise State (2/25) marked the first time in his collegiate career (118 games) he was perfect from either the floor or the bonus distance in a game.

Trending

- Since the start of the 1996-97 season, is the second player in college basketball to have made at least 300 treys, shot at least .437 from the bonus distance and done so in less than 100 games (John Jenkins, Vanderbilt).
- Is one of six players since the start of the 1996-97 season to have a FT percentage of at least .890, to have hit 330 threes and scored at least 1.833 points in his college career.
- Ranks No. 3 among active players with 340 three pointers (359 Jhivvan Jackson , UTSA, 342 Jordan Bohannon).
- Has appeared in every game of his college career (119) and started in 89.9 percent of them (107).
- Has appeared in the scoring column in 116-of-119 career games (97.5 percent) and has achieved double figures 92 times (79.3 percent of games in which he has scored).
- Among active players, his 1,833-career points rank 13th overall and his .890 free throw percentage is No. 7 in the nation.
- Has scored in double figures in 11-of-23 games this year, including in two of the last three games.
- 53.8 percent (340-of-613) of his career field goals have come from the bonus distance, the highest percentage of any active player with at least 300 made three-pointers and 600
- Is one of 7 active players in Division I to have scored at least 1,800 points and have had at least 330 assists (others Colbey Ross, Pepperdine 2,158 pts/812 assts; Justin Turner, Bowling Green - 2,042 pts/353 assts; Antoine Davis, Detroit Mercy - 2,024 pts/341 assts; Keaton Wallace, UTSA - 2,007 pts/348 assts; Matt Lewis, James Madison - 1,928 pts/341 assts; Carlik Jones, Louisville - 1,852 pts/545 assts).
- In the last five games has averaged 10.6 pts. on 21-of-36 FGs .58.3 percent & 10-of-19 3FGs .52.6 percent, 2.2 rebs. & 1.8 assists.

2020-21 GAME-BY-GAME STATISTICS FG 3FG FT O-D-R PF 0-1-1 2-4 2-2 UC Irvine 2-5 2-5 2-2 0-0-0 St. Katherine 5-7 3-5 0-0 0-3-3 Pepperdine 22 1-7 0-5 0-0 0-3-3 at Arizona State 25 2-5 2-4 0-0 0-0-0 1-5 0-2 0-0 0-0-0 vs. Saint Mary's 5-6 3-4 0-0 0-0-0 30 7-15 5-9 0-0 0-2-2 Colorado State Colorado State 30 5-9 3-6 0-0 0-1-1 24 0-5 0-2 0-0 Nevada 0-0-0 Nevada 2-7 2-6 0-0 0-5-5 at Utah State 21 0-3 0-1 0-0 0-2-2 26 5-13 4-7 2-2 at Air Force 1-6 0-0 1-8 0-0-0 at Air Force 26 5-9 5-9 0-0 1-2-3 15 6 0 0 5-7 4-4 0-0 Wyoming 0-1-1 1 0 1 Wyoming 0-2 0-1 0-0 0-1-1 vs. New Mexico (Forfeit) vs. New Mexico (Forfeit) San Jose State 1-5 1-4 0-0 0-1-1 27 5-11 2-6 1-2 0-5-5 13 San Jose State at Fresno State 23 3-5 2-3 0-0 0-0-0 8 1 0 0 0 0 2 13 1 3 1 25 5-7 3-3 0-0 0-0-0 at Fresno State Boise State 4-9 1-5 0-0 **Boise State** 0-4-4 at UNLV

MISCELL ANEOUS STAT	C/CSIIN & SAN	I DIEGO STATE RECORD

2020-21	Season		Career	
Category	Games	SDSU W/L	Games	CSUN & SDSU W/L
Double-Figure Scoring	11	9-2	92	42-50
15-Point Games	3	1-2	61	29-32
Led Team in Scoring	2	0-2	33	14-19
Led Team in Rebounding	0	0-0	0	0-0
Led Team in Assists	9	8-1	40	18-22
Multiple Steals	4	3-1	18	8-10
One Turnover or Less	16	12-4	63	34-29

Consecutive Games	Current	Long
Consecutive Games Played	119	119*
Without Fouling Out	105	105*
Scoring A Point	6	105
One Turnover or Less	-	9

^{* -} Denotes an active streak

<u>GON</u>	<u>NEZ CAF</u>	<u>reer stat</u>	<u> </u>															*-	at CSUN
Year	G-GS	MinAvg.	FG-FGA	Pct.	3P-3PA	Pct.	FT-FTA	Pct.	OR	DR	Reb	Avg.	PF-D	AT	TO	BS	ST	Pts	Avg.
17-18*	30-30	1,022-34.1	121-277	.437	65-141	.461	44-55	.800	12	60	72	2.4	50-1	109	62	0	19	351	11.7
18-19*	34-34	1,283-37.7	214-476	.450	117-279	.419	107-122	.877	12	58	70	2.1	45-0	96	60	0	36	652	19.2
19-20*	32-32	1,187-37.1	207-472	.439	111-252	.440	109-115	.948	10	70	80	2.5	33-0	74	46	0	26	634	19.8
20-21	23-11	546-23.7	71-161	.441	47-103	.456	7-8	.875	1	34	35	1.5	28-0	56	23	0	21	196	8.5
TOTAL	119-107	4,038-33.9	613-1,386	.442	340-775	.439	267-300	.890	35	222	257	2.2	156-1	335	191	0	102	1,833	15.4

Season

18 vs. Boise State (2/25/21) 18 at Fresno State (2/18/21)

Career 18 vs. Boise State (2/25/21) 18 at Fresno State (2/18/21) 18 at UNLV (1/26/20)

Rebounds

5 vs. San Jose State (2/10/21) 5 at Air Force (1/22/21) 5 at Utah State (1/14/21) 5 vs. Colorado State (1/2/21) Career

5 vs. San Jose State (2/10/21) 5 at Air Force (1/22/21) 5 at Utah State (1/14/21) 5 vs. Colorado State (1/2/21) 5 at Nevada (2/29/20) 5 vs. Cal Poly (12/28/19)

Assists

Season 6 at Air Force (1/22/21) 6 vs. Colorado State (1/2/21) 6 vs. UCLA (11/25/20) 7 vs. LIU (11/22/19) Career

Field Goals

8 at Fresno State (2/18/21) Season Career 8 at Fresno State (2/18/21)

Field Goals Attempted

14 vs. Boise State (2/25/21) 14 at Fresno State (2/18/21) Career 14 vs. Boise State (2/25/21) 14 at Fresno State (2/18/21)

Three-Point Field Goals

2 vs. Boise State (2/25/21) 2 at Fresno State (2/18/21) 2 vs. Boise State (2/25/21) 2 at Fresno State (2/18/21) 2 at UNLV (1/26/20)

Three-Point FG Attempted

3 at Fresno State (2/18/21) Season 3 at 11tah State (1/16/21) 3 vs. Nevada (1/9/21) Career 3 at Fresno State (2/18/21) 3 at Utah State (1/16/21) 3 vs. Nevada (1/9/21) 3 at New Mexico (1/29/20)

Free Throws

4 at Fresno State (2/20/21) Season Career 4 at Fresno State (2/20/21) 4 at UNLV (1/26/20)

Free Throws Attempted

5 at Fresno State (2/20/21) Season Career 6 at UNLV (1/26/20)

<u>Steals</u>

4 vs. St. Katherine (12/2/20) 4 vs. St. Katherine (12/2/20) Career


Blocked Shots

Season Career

1 vs. Boise State (1/11/20) 1 vs. San Diego Christian (12/18/19)

Minutes Played

34:33 vs. Colorado State (1/2/21) 34:33 vs. Colorado State (1/2/21) Career



TREY PULL

GUARD • 6-3 • 180 • SENIOR - 1L BRYAN, TEXAS (CONSOLIDATED HIGH/NAVARRO COLLEGE63

Rankings

- MW No. 3 Assist-to-Turnover Ratio (2.11:1); No. 7 Assists (3.22/g)
- NCAA No. 90 Assist-to-Turnover Ratio (2.11:1); No. 209 Assists (74); No. 270 Steals (27); No. 290- Assists per Game (3.2)
- SDSU SINGLE SEASON No. 11 Victories (30 in 2019-20)

Quick Hits

- Can play both point and shooting guard and score from all three levels.
- Last year, averaged 4.3 assists per 40 minutes played and was at a 2.1 assists-to-turnover ratio.
- Competed at Navarro College (Corsicana, Texas) for two seasons where he averaged 11.6 points, 4.9 assists and 3.6 rebounds in 58 games.
- Reached the NJCAA Division I Region XIV championship game in 2018-19.
- Finished Navarro College career ranked second in assists (283), fifth in steals (101) and 11th in scoring (671).

Season Highlights

- In his first major college start, vs. No. 22/21 UCLA (11/25) scored eight points, had six assists,
- Reached a season-high 9 pts vs. UC Irvine (11/27) and 7 assists through 2 gms leads the team.
- Had four steals, a season-high, vs. St. Katherine (12/2), which matches the most in a game among MW performers.
- Played a career-high 28:28 vs. Pepperdine (12/6) & led the team in assists for the third time in four games.
- Set season & career-highs in FGAs (8) & minutes (29:14) at Arizona State (12/10).
- Equaled a season-high w/ 6 assists vs. Colorado State (1/2) in a career-high 34:33 played.
- Led the team with five assists vs. Colorado State (1/4), the sixth time in nine games this season.
- Reached double figures (10 pts) vs. Nevada (1/7); it was the second time in his major college career he has scored at least 10 pts in a game.
- Scored the game winning bucket, a runner off the glass vs. Nevada (1/9), as time expired. It was the first buzzer beater for the Aztecs in Viejas Arena.
- Equaled his career-high w/ 5 rebounds at Utah State (1/14).
- Attempted a career-high 10 shots at Utah State (1/16).
- Equaled a season and career-high with 5 rebounds at Air Force (1/22).
- Matched his season-high w/ 10 pts vs. San Jose State (2/8) while hitting season-bests of 4 FGs & 2 FTs.
- Equaled a career-best with 5 rebs vs. San Jose State (2/10).
- Matched his career-high w/ 18 pts at Fresno State (2/18) where he also set career-bests in FGs (8), FGAs (14), 3FGs (2), & 3FGAs (3).
- Equaled a career and season-best w/ 18 pts on 7-of-14 FGs vs. Boise State (2/25).

- In the last six games has three double digit scoring efforts and has averaged 10.7 pts (26-of-62 -41.9%, 4-of 11 3FG - 36.4% & 8-of-9 FT - 88.9%), 3.5 rebs, 3.5 assists, 2.0 steals.
- For his career (55 games) has a 2.1:1 assist-to-turnover ratio.
- His 32 points over the first five games of the year is the highest five-game output of his major
- In 19-of-23 games this year has notched multiple assists and in seven games has 5 or more dimes.
- Only seven times, in his major college career (55 games), has he had more turnovers than assists.
- Passed rebounds 100 for his major college career at Air Force on 1/22.
- Has started every game this season (23), after coming off the bench in every game last year (32).
- Has increased nearly every metric from last season to this one in 9 fewer games.

Opponent	GS	MP	FG	3FG	FT	O-D-R	PF	TP	Α	TO	S	В
UČLA	*	28	3-6	1-2	1-2	2-2-4	2	8	6	2	0	0
UC Irvine	*	22	4-6	1-2	0-1	0-2-2	0	9	1	0	0	0
St. Katherine	*	20	3-6	0-1	0-0	0-1-1	0	6	4	0	4	0
Pepperdine	*	28	0-3	0-1	2-3	0-3-3	1	2	3	3	1	0
at Arizona State	*	29	3-8	1-2	0-0	0-1-1	4	7	2	1	1	0
BYU	*	31	1-9	0-2	1-2	1-3-4	3	3	5	3	1	0
vs. Saint Mary's	*	20	3-5	0-1	1-2	0-2-2	3	7	0	0	0	0
Colorado State	*	35	0-4	0-1	2-3	0-5-5	4	2	6	1	1	0
Colorado State	*	29	2-5	0-0	0-0	1-2-3	0	4	5	1	0	0
Nevada	*	31	4-9	0-2	2-2	0-3-3	1	10	1	0	0	0
Nevada	*	23	3-6	1-3	0-0	0-2-2	3	7	3	3	1	0
at Utah State	*	27	1-6	1-2	2-2	0-5-5	1	5	2	1	2	0
at Utah State	*	29	3-10	1-3	0-0	1-3-4	4	7	2	1	0	0
at Air Force	*	22	0-2	0-1	0-0	2-3-5	0	0	6	1	2	0
at Air Force	*	25	3-5	0-1	0-0	1-3-4	2	6	1	2	0	0
Wyoming	*	19	1-3	0-1	0-0	1-1-2	1	2	3	1	2	0
Wyoming	*	20	2-4	0-2	0-0	0-2-2	3	4	3	4	1	0
vs. New Mexico (Forfeit)												
vs. New Mexico (Forfeit)												
San Jose State	*	23	4-8	0-1	2-2	0-3-3	1	10	5	1	2	0
San Jose State	*	22	2-9	0-2	0-0	1-4-5	2	4	5	1	3	0
at Fresno State	*	30	8-14	2-3	0-0	1-1-2	2	18	3	2	2	0
at Fresno State	*	26	2-8	0-2	4-5	0-3-3	3	8	2	2	1	0
Boise State	*	33	7-14	2-2	2-2	1-3-4	1	18	2	5	2	0
Boise State	*	31	3-9	0-1	0-0	0-4-4	2	6	4	0	1	0
at UNLV												

MISCELLANEOUS STATS/SAN DIEGO STATE RECORD														
2020-21 Season														
Games	SDSU W/L	Games	SDSU W/L											
4	4-0	5	5-0											
2	2-0	3	3-0											
0	0-0	0	0-0											
1	0-1	1	0-1											
15	11-4	15	11-4											
8	7-1	9	8-1											
14	11-3	39	34-5											
	1 Season Games 4 2 0 1 15	Season Games SDSU W/L 4 4-0 2 2-0	Season Career Games SDSU W/L Games 4 4-0 5 2 2-0 3											

Consecutive Games	Current	Long
onsecutive Games Played	55	55*
coring A Point	9	18
One Turnover or Less	1	8

PIIIIIAM CARFFR STATISTICS

IVE	IMINI SI	MINEEL SIF	71121172																
Year	G-GS	MinAvg.	FG-FGA	Pct.	3P-3PA	Pct.	FT-FTA	Pct.	OR	DR	Reb	Avg.	PF-D	AT	TO	BS	ST	Pts	Avg.
19-20	32-0	561-17.5	43-98	.439	7-21	.333	14-22	.636	12	48	60	1.9	42-1	60	28	2	19	107	3.3
20-21	23-23	603-26.2	62-159	.390	10-38	.263	19-26	.731	12	61	73	3.2	43-0	74	35	0	27	153	6.7
TOTAL	55-23	1,164-21.2	105-257	.409	17-59	.288	33-48	.688	24	109	133	2.4	85-1	134	63	2	46	260	4.7

Points

Season 13 vs. Wyoming (1/28/21) 13 at Utah State (1/16/21)

Rebounds

Season 5 vs. San Jose State (2/10/21) 5 vs. San Jose State (2/8/21)

5 vs. San Jose State (2/8/21)

Assists

Season 6 vs. Wyoming (1/28/21)

Field Goals

Season 6 at Utah State (1/16/21)

Field Goals Attempted

Season 9 vs. San Jose State (2/8/21) 9 vs. Wyoming (1/28/21)

Three-Point Field Goals

Season 1 vs. San Jose State (2/10/21)

1 vs. Wyoming (1/30/21)

1 vs. Wyoming (1/28/21)

1 at Air Force (1/22/21)

1 vs Nevada (1/7/21)

1 vs. UC Irvine (11/27/20)

Three-Point FG Attempted

Season 5 vs. San Jose State (2/8/21)

Free Throws

Season 4 at Fresno State (2/20/21) 4 vs. San Jose State (2/10/21) 4 vs. Wyoming (1/30/21)

4 vs. St. Katherine (12/2/20)

Free Throws Attempted

ason 7 at Fresno State (2/20/21)

Steals

Season 5 at Utah State (1/16/21)

Blocked Shots

Season 1 vs. Pepperdine (12/6/20)

Minutes Played

Season 25:38 at Air Force (1/22/21)



5 • LAMONT BUTLER

GUARD • 6-2 • 200 • FRESHMAN - HS MORENO VALLEY, CALIF. (RIVERSIDE POLY HIGH)

Quick Hits

- Rated a four-star recruit by ESPN and three-star talent by Rivals.com and 247Sports.com.
- Named one of the class of 2020's top-50 point guards nationally by ESPN (No. 30).
- Compiled 91 wins in his high school career, culminating in a 27-7 record in 2019-20 including going 12-0 in Ivy League play and winning the conference championship.
- Named Ivy League Most Valuable Player as a senior, as well as a second-team Cal-Hi Sports All-State
 performer.
- A four-time All-Ivy League and All-State performer and three-time all-county and All-CIF selection, following his sophomore, junior and senior seasons.
- Twice, following his sophomore and senior seasons, reached the CIF Championship game.
- Earned Riverside Kiwanis Tournament MVP as a sophomore, junior and senior.
- Passed NBA Hall of Famer Reggie Miller as Poly's all-time leading scorer with more than 1,800-career points, shooting .432 (642-of-1,485) from the floor, with 559 assists and 271 steals.

Season Highlights

- Made his collegiate debut vs. No. 22/21 UCLA (11/25) playing 2:06 minutes.
- Scored first bucket of his career, a 3-pointer, finished with five points and dished out his first assist vs. UC Irvine (11/27).
- Knocked down all four FT shots en route to a season-high six points and snatched the first three rebounds of his college career.
- Against Pepperdine (12/6) had the first block of his career.
- Recorded two assists at Arizona State (12/10), the first multi-assist game of his career.
- Established career-bests at Utah State (1/16) with 13 points. 6 FG, 8 FGA, 5 steals & 25 minutes.
- Earned the first start of his college career at Air Force (1/22) and dished out a season-best five
- Against Wyoming (1/28) matched his career-high with 13 points and set a career-best with 6
 assists.
- Scored 11 pts on 3-of-4 FG & 4-of-6 FT and dished out four assists vs. Wyoming (1/30).
- Established a new career-best w/ 5 rebounds vs. San Jose State (2/8).
- Equaled season-bests in rebounds (5), 3ptrs (1) & FTs (4) vs. San Jose State (2/10).

Trendina

- Is the only freshman to appear in all 23 games this year and earned his first two starts at Air Force (1/22 & 1/24).
- Has one or fewer turnovers in 16-of-23 games this season.
- Over the first 12 games, played double-digit minutes 4 times & in the last 11 games has double-digit minute in 10 games.
- Is averaging 13.7 points, 5.5 rebounds, 4.9 assists and 2.7 steals per 40 minutes played.
- Butler's 13 pts at Utah State (1/16) are the most by a San Diego State true freshman since Matt Mitchell score 17 points at Air Force on Feb. 21, 2018 and is one of three freshman, nationally, to reach those statistics in a game this year.
- Had a five-game streak of one turnover or less snapped vs. Brigham Young (12/18).
- Combine his 13 pts & 5 steals at Utah State (1/16) and he is just the three San Diego State true
 freshman to have at least that many point and steals in a game since the start of the 1996-97
 season (Kyle Spain & Richie Williams in 2005-06).
- Is the first Aztec true freshman to start back-to-back games since Nathan Mensah on Match 15 & 16 in 2018-19 (45 games) and is just the third freshman in the last four seasons to start a game for SDSU (Matt Mitchell & Nathan Mensah).
- Is the only player to compile at least 13 points & 5 five rebounds off the bench (at Utah State on 1/16) for SDSU, regardless of class, in the last 25 years.
- Has 4 double digit scoring efforts in the last 11 games, including back-to-back vs. Wyoming. In those 11 games is averaging 7.1 pts, 2.9 rebs, 2.7 assists & 1.4 steals.
- Has at least 1 assist in the last 11 games, the longest streak of his college career, including 5 of his 7 multi-assist games this season.
- Reached 100 career points vs. Boise State (2/27).

2	020-	-21 G	AMI	-BY-	GAN	NE STA	TIST	ICS				
Opponent	GS	MP	FG	3FG	FT	O-D-R	PF	TP	Α	TO	s	В
UCLA		2	0-0	0-0	0-0	0-0-0	1	0	0	0	0	0
UC Irvine		16	2-5	1-2	0-0	0-0-0	2	5	1	1	1	0
St. Katherine		14	1-1	0-0	4-4	1-2-3	3	6	1	0	1	0
Pepperdine		2	0-0	0-0	0-0	0-0-0	1	0	0	1	0	_1
at Arizona State		12	1-4	0-1	0-0	0-3-0	0	2	2	1	1	0
BYU		5	0-1	0-0	0-0	0-0-0	0	0	1	2	0	0
vs. Saint Mary's		9	1-2	0-1	0-0	0-0-0	3	2	0	1	1	0
Colorado State		2	0-0	0-0	0-0	0-0-0	0	0	0	0	0	0
Colorado State		13	2-5	0-1	0-0	0-1-1	4	4	1	1	1	0
Nevada		9	1-2	1-1	0-0	0-1-1	1	3	0	1	0	0
Nevada		6	0-0	0-0	0-0	0-0-0	2	0	0	1	0	0
at Utah State		3	0-0	0-0	0-0	0-0-0	_1_	0	0	2	0	0
at Utah State		25	6-8	0-1	1-2	0-2-2	0	13	1	3	5	0
at Air Force	*	26	2-6	1-2	2-2	2-2-4	4	7	5	6	3	0
at Air Force	*	16	1-3	0-1	0-0	0-3-3	2	2	1	0	0	0
Wyoming		21	5-9	1-2	2-4	0-4-4	3	13	6	4	1	0
Wyoming		19	3-4	1-2	4-6	0-2-2	5	11	4	1	1	0
vs. New Mexico (Forfeit)												
vs. New Mexico (Forfeit)												
San Jose State		20	1-9	0-5	1-2	0-5-5	2	3	2	1	1	0
San Jose State		16	3-5	1-2	4-4	0-5-5	3	11	2	0	2	0
at Fresno State		14	2-3	0-0	1-4	0-2-2	2	5	3	0	0	0
at Fresno State		18	1-3	0-0	4-7	0-1-1	3	6	2	1	2	0
Boise State		15	0-5	0-2	2-2	0-3-3	0	4	1	2	0	0
Boise State		9	1-2	0-0	1-2	0-1-1	2	3	3	3	0	0
at UNLV												_

MISCELLANEOUS STATS/SDSU RECORD														
2020-21 Season Career														
Category	Games	SDSU W/L	Games	SDSU W/L										
Double-Figure Scoring	4	3-1	4	3-1										
Led team in Scoring	0	0-0	0	0-0										
Led team in Rebounding	0	0-0	0	0-0										
Led team in Assists	4	4-0	4	4-0										
Multiple Three-Pointers	0	0-0	0	0-0										
One Turnover or Less	16	15-1	16	15-1										
Consecutive Games	Current	Long												
Consecutive Games Played	23	23*												
Scoring A Point	11	11*												

One Turnover or Less

BUTLER CAREER STATISTICS

POIL	PALEET AUTER ALVITATION																		
Year	G-GS	MinAvg.	FG-FGA	Pct.	3P-3PA	Pct.	FT-FTA	Pct.	OR	DR	Reb	Avg.	PF-D	AT	TO	BS	ST	Pts	Avg.
20-21	23-2	291-12.7	34-77	.442	6-23	.261	26-39	.667	3	37	40	1.7	44-1	36	32	1	20	100	4.3

Points

Season 13 at Air Force (1/22/21)

Rebounds

Season 1 at Air Force (1/22/21) 1 vs. St. Katherine (12/2/20)

Assists

Season 2 at Air Force (1/22/21)

Field Goals

Season 5 at Air Force (1/22/21)

Field Goals Attempted

Season 9 at Air Force (1/22/21) 9 vs. St. Katherine (12/2/20)

Three-Point Field Goals

ison 4 vs. St. Katherine (12/2/20)

Three-Point FG Attempted

Season 8 vs. St. Katherine (12/2/20)

Free Throws

Season

Free Throws Attempted

Season

Steals

Season 2 at Air Force (1/24/21)

Blocked Shots

Season

Minutes Played

ason 16:27 vs. St. Katherine (12/2/20)



10 • KEITH DINWIDDIE JR.

GUARD ● 6-0 ● 185 ● FRESHMAN - HS LOS ANGELES, CALIF. (FAIRFAX SENIOR HIGH)

Quick Hits

- Named a three-star recruit and one of the class of 2020's top-50 shooting guards nationally (No. 47) by Rivals.com.
- Following the 2019-20 season, he earned Western League Most Valuable Player honors as well as co-Player of the Year for both the All-City Open Division & All-CIF LA City Section.
- In two varsity seasons, as a junior and senior, his team went 53-8 overall, including 22-0 in Western League action which resulted in back-to-back league championships.
- As a junior, led his team to the Los Angeles City Section Open Division championship, the No. 5
 ranking in the state and No. 22 in the nation.

Season Highlights

- Made his college debut vs. UC Irvine (11/27) & after settling in knocked down 3 threes in just over a minute.
- Against St. Katherine (12/2) drained four 3-pointers for a season-best 12 points & pulled down his first rebound.
- Scored a season-high 13 pts (hoisting 9 shots in 13 minutes) and recorded the first two assists
 of his career at Air Force (1/22).

Trending

- Made multiple threes in 3-of-4 games this year in which he has attempted at least one trey.
- Returned to action at Air Force (1/22) after missing 6 games due to injury.
- Went 6-of-12 shots, including 3-of-7 from the bonus distance in 18 minutes in two games at

 Air Force
- Is averaging 0.5 shots per minute played this season, which leads the team.

2020-21 GAME-BY-GAME STATISTICS												
Opponent	GS	MP	FG	3FG	FT	O-D-R	PF	TP	Α	TO	s	В
UCLA		DNP										
UC Irvine		4	2-4	2-3	0-0	0-0-0	0	6	0	0	0	0
St. Katherine		16	4-9	4-8	0-0	0-1-1	_1_	12	0	1	0	0
Pepperdine		DNP										_
at Arizona State		DNT										
BYU		DNP										
vs. Saint Mary's		2	0-0	0-0	0-0	0-0-0	0	0	0	0	0	0
Colorado State		INJ										
Colorado State		INJ										
Nevada		INJ										
Nevada		INJ										
at Utah State		DNP										_
at Utah State		DNP										
at Air Force		13	5-9	3-6	0-0	1-0-1	0	13	2	0	0	0
at Air Force		5	1-3	0-1	0-0	0-0-0	0	2	1	0	2	0
Wyoming		INJ										_
Wyoming		INJ										
vs. New Mexico (Forfeit)												
vs. New Mexico (Forfeit)												
San Jose State		INJ										
San Jose State		3	0-3	0-3	0-0	0-0-0	0	0	0	0	0	0
at Fresno State		DNP										
at Fresno State		DNP										_
Boise State		DNP										_
Boise State		DNP										
at UNLV												

MISCELLANEOUS STATS/SDSU RECORD

2020-2	21 Season			
Category	Games	SDSU W/L	Games	SDSU W/L
Double-Figure Scoring	2	2-0	2	2-0
•				
Led team in Scoring	0	0-0	0	0-0
Led team in Rebounding	0	0-0	0	0-0
Led team in Assists	0	0-0	0	0-0
Multiple Three-Pointers	2	2-0	2	2-0
One Turnover or Less	5	5-0	5	5-0

Consecutive Games	Current	Long
Consecutive Games Played	-	2
Scoring A Point	-	2
One Turnover or Less	6	6*

vne Turnover or Less * - Denotes an active streak

DINWIDDIE JR. CAREER STATISTICS

	PHATTIPPIE VIA VARIAN VIANTUNA																		
Year	G-GS	MinAvg.	FG-FGA	Pct.	3P-3PA	Pct.	FT-FTA	Pct.	OR	DR	Reb	Avg.	PF-D	AT	TO	BS	ST	Pts	Avg.
20-21	6-0	43-7.2	12-28	.429	9-21	.429	0-0	.000	1	1	2	0.3	1-0	3	1	0	2	33	5.5

Points

Season 35 vs. Brigham Young (12/18/20) Career 35 vs. Brigham Young (12/18/20)

Rebounds

Season 10 vs. Nevada (1/7/21) Career 12 vs. New Mexico (2/11/20)

Assists

Season 4 vs. Wyoming (1/30/21)) Career 9 vs. New Mexico (1/15/19)

Field Goals

Season 12 vs. Brigham Young (12/18/20) Career 12 vs. Brigham Young (12/18/20)

Field Goals Attempted

Season 17 vs. Boise State (2/25/21) 17 vs. Brigham Young (12/18/20) Career 17 vs. Boise State (2/25/21) 17 vs. Brigham Young (12/18/20)

Three-Point Field Goals

Season 5 vs. Brigham Young (12/18/20) Career 7 vs. Eastern Illinois (11/20/17)

Three-Point FG Attempted

Season 9 vs. Brigham Young (12/18/20) Career 11 vs. Eastern Illinois (11/20/17)

Free Throws

Season 12 at Arizona State (12/10/20) Career 12 at Arizona State (12/10/20)

Free Throws Attempted

Season 15 at Arizona State (12/10/20) Career 15 at Arizona State (12/10/20)

Steals

Season 4 vs. Boise State (2/27/21)
Career 5 at Boise State (2/16/20)

Blocked Shots

Season 1 vs. Nevada (1/7/21) 1 vs. Saint Mary's (12/22/20) 1 vs. Pepperdine (12/6/20) 1 vs. St. Katherine (12/2/20) Career 3 vs. Air Force (2/3/18)

Minutes Played

Season 35 at Fresno State (2/20/21) Career 37 vs. Utah State (2/1/20)



I 1 • MATT MITCHELL

FORWARD • 6-6 • 235 • SENIOR - 3L RIVERSIDE, CALIF. (ROOSEVELT HIGH)

2019-20 - first-team All-Mountain West (coaches), second-team All-Mountain West (media), second-team NABC All-District 17
2020-21 - Juluis Erving Small Forward of the Year Preseason Watch List & midseason top-10 finalist, Mountain West Player of the Week (11/30/20)

Rankings

- MW No. 4 Free Throw Percentage (.819); No. 4 Steals (1.50/g); No. 8 Defensive Rebounds (4.75/g); No. 10 - Scoring (15.20/g); No. 12 - Rebounds (5.60/g)
- NCAA No. 43 Free Throws (95); No. 64 Free Throw Attempts (116); No. 122 Free Throw Percentage (.819); No. 171 - Steals per Game (1.50); No. 184 - Steals (30); No. 228 - Points per Game (15.2); No. 262 - Points (304); No. 240 - Defensive Rebounds per Game (4.75)
- SDSU CAREER No. 5 Consecutive Starts (72); No. 4 Conference Victories (50); No. 7 Three-Point FG (160); No. 7 Three-Point FG Attempts (445); No. 8 Victories (90); No. 8 Points-Rebounds-Assists (2,139); No. 9 Free Throw Percentage (.8062); No. 9 Points (1,389); No. 10 Games Started (103); No. 12 Field Goal Attempts (1,016); No. 12 Free Throws (333); No. 13 Free Throw Attempts (413); No. 13 Minutes (3,168); No. 13 Games (119); No. 16 Field Goals (448); No. 16 Steals (123); No. 18 Three-Point FG Percentage (.3595); No. 22 Rebounds (537) SDSU SINGLE SEASON No. 2 Free Throw Percentage (.873 in 2020); No. 11 Victories (30 in 2020); No. 19 Three-Point FG Percentage (.393 in 2020)

Quick Hits

- Is the third player in SDSU history with 1,000 points, 500 rebounds, 200 assists and 100 steals in his career. (Trey Kell & Winston Shepard).
- Returns as the team's leader in scoring (12.2 ppg), FG% (.468, min. 200 att.) & steals (34) and No. 2 in rebs (4.8/g), assists (55), blocks (11), FT% (.873), 3PT% (.393) & minutes (25.7).
- 34th player in program history to score 1,000 career points & has started 98-of-114 games
- Competed in the 100th collegiate game of his career in the season opener vs UCLA (11/25) & is the 33rd player in the program's Division I era to play in 100 games.
- At Fresno State (2/18), became the 13th Aztecs in program history to start at least 100 games.

Season Highlights

- Competed in 100th collegiate game of his career in the 2020-21 season opener vs. No. 22/21 UCLA (11/25) where he led the team w/15 pts (SDSU is 22-1 when he scores at least 15 pts in a game).
- Moved into a tie for 23rd in the programs career scoring list with 11 pts vs. UC Irvine (11/27).
- Reached double figure scoring for the fourth time this season w/ 13 pts vs. Pepperdine (12/6) and pulled down a season-best five rebounds.
- At Arizona State (12/10) set career-bests going 12-of-15 from the line, which are the most in a
 game for a MW performer this year.
- Scored a career-high 35 points vs. Brigham Young (12/18) which in the Dutcher era (since 1999-00) equals the 3rd highest output in a game and the most since Malachi Flynn scored 36 at Nevada (2/22/20). It was also the most points scored by an Aztec in a home game in the same time frame.
- His 35 points against Brigham Young are the most among MW performers in a game against a
 Division I team this season.
- Recorded the second double double of his career w/ 20 pts & a season-high 10 rebs vs. Nevada (1/7), also had season-best with 2 steals & 1 block in the game.
- Totaled 20 pts, 8 rebs and 3 assists to lead the team in all three categories vs. Nevada (1/9).
- Led team with 7 boards and added 10 pts at Air Force (1/24) after missing the first two games
 of his career.
- Scored 13 pts, grabbed a team-high 7 rebs & picked up a season-high 3 steals vs. Wyoming (1/28).
- Led the team in scoring (26 pts.), rebs (5) & assists (4) vs. Wyoming (1/30).
- Set a season-best 4 steals vs. Boise State (2/27).

7	2020-21 GAME-BY-GAME STATISTICS											
Opponent	GS	MP	FG	3FG	FT	O-D-R	PF	TP	Α	TO	S	В
UCLA	*	31	6-15	3-7	0-1	1-2-2	3	15	2	3	2	0
UC Irvine	*	25	3-8	1-4	4-4	1-3-4	- 1	11	2	0	2	0
St. Katherine	*	18	2-5	1-3	5-8	0-4-4	4	10	3	4	1	1
Pepperdine	*	32	4-10	0-2	5-6	2-3-5	3	13	0	4	1	1
at Arizona State	*	26	1-7	0-4	12-15	0-5-5	3	14	2	3	2	0
BYU	*	31	12-17	5-9	6-7	1-2-3	3	35	2	2	2	0
vs. Saint Mary's	*	26	1-4	1-2	7-10	0-4-4	3	10	2	2	0	_1
Colorado State	*	35	5-14	1-4	3-3	2-5-7	2	14	3	5	1	0
Colorado State	*	33	4-5	2-3	2-3	0-5-5	4	12	2	2	1	0
Nevada	*	34	5-12	1-3	9-10	1-9-10	2	20	0	4	2	_1
Nevada	*	32	4-7	1-2	11-11	1-7-8	3	20	3	2	0	0
at Utah State	*	26	4-11	1-2	1-2	0-2-2	2	10	2	5	0	0
at Utah State		INJ										
at Air Force		INJ										
at Air Force		14	2-4	2-2	4-4	2-5-7	2	10	3	1	0	0
Wyoming	*	20	6-12	1-3	0-0	2-5-7	-1	13	3	1	3	0
Wyoming	*	29	9-16	4-7	4-4	1-4-5	2	26	4	2	2	0
vs. New Mexico (Forfeit)												
vs. New Mexico (Forfeit)												
San Jose State		INJ										
San Jose State	*	28	3-11	0-3	1-3	1-6-7	2	7	3	0	0	0
at Fresno State	*	32	6-12	0-1	7-8	1-4-5	- 1	19	0	2	3	0
at Fresno State	*	35	5-9	0-1	3-3	0-5-5	2	13	2	1	3	0
Boise State	*	35	8-17	0-5	8-8	0-9-9	4	24	0	4	1	0
Boise State	*	32	2-11	1-1	3-6	2-6-8	0	8	2	1	4	0
at UNLV												

2020 OL CAME BY CAME CTATICTICS

MISCELLANEOUS STATS/SAN DIEGO STATE RECORD

2020-	21 Season		Career					
Category	Games	SDSU W/L	Games	SDSU W/L				
Double-Figure Scoring	18	15-3	75	58-17				
15-Point Games	7	6-1	29	27-2				
20-Point Games	5	4-1	13	12-1				
Led SDSU in Scoring	7	6-1	20	16-4				
Led SDSU in Rebounding	9	8-1	23	18-5				
Led SDSU in Assists	3	2-1	9	4-5				
Multiple Steals	10	9-1	32	29-3				
One Turnover or Less	6	6-0	39	31-8				

Consecutive Games	Current	Long
Double-Figure Scoring	-	15
Consecutive Games Played	5	111
Without Fouling Out	34	34*
With A Steal	4	9
One Turnover or Less	1	3

^{* -} Denotes an active streak

Trending

- In the last 4 games is averaging 16.0 pts (21-of-49 FG 42.9% including 21-of-25 FT 84.0%), 6.8 rebs & 2.8 steals.
- Has scored in double figures in 18 of his 20 games this season, for his career has done so on 75 occasions and SDSU is 58-17 in those contests.
- Against Wyoming (1/30) became the third player in SDSU history with 1,000 points, 500 rebounds, 200 assists and 100 steals in his career. (Trey Kell & Winston Shepard).
- In the last 11 games in which he has appeared he has gone 51-of-59 from the line (.864) while averaging 15.5 pts and 6.6 rebounds in that time frame.
- His 1,389 career points rank No. 9 on the program's career scoring list & needs 14 points to jump over two players and equal Trey Kell (2015-18) at No. 6 with 1,403 pts.
- His 103 starts equal the 10th most in the SDSU Division I era (1970-71).
- Has multiple steals in 11-of-20 appearances this season, has at least one in 15 games and has had at least 3 steals in 3 of the last 4 games.
- Had scored in double figure in 15 straight games to open the season, the longest streak of this kind of his career, which was snapped vs. San Jose State (2/10).
- Missed the first three games of his college career this season at Utah State (1/16), at Air Force (1/22) & versus San Jose State (2/8).
- Appeared in 111 straight games to start his career before missing a game at Utah State (1/16).

MITCHELL CAREER STATISTICS

	411000		711101140																
Year	G-GS	MinAvg.	FG-FGA	Pct.	3P-3PA	Pct.	FT-FTA	Pct.	OR	DR	Reb	Avg.	PF-D	AT	TO	BS	ST	Pts	Avg.
17-18	33-32	874-26.5	116-258	.450	49-137	.358	65-85	.765	24	107	131	4.0	82-3	57	66	8	36	346	10.5
18-19	34-33	898-26.4	115-284	.405	42-128	.328	77-102	.755	18	122	140	4.1	96-4	61	67	7	23	349	10.3
19-20	32-19	823-25.7	125-267	.468	44-112	.393	96-110	.873	34	120	154	4.8	91-1	55	54	11	34	390	12.2
20-21	20-19	573-28.7	92-207	.444	25-68	.368	95-116	.819	17	95	112	5.6	47-0	40	48	4	30	304	15.2
TOTAL	119-103	3,168-26.6	448-1,016	.441	160-445	.360	333-413	.806	93	444	537	4.5	316-8	213	235	30	123	1,389	11.7

Points

Season 3 at Air Force (1/22/21)

Rehounds

Season 2 at Air Force (1/22/21)

Assists

Season 1 vs. Wyoming (1/30/21)

Field Goals

Season 1 vs. Wyoming (1/30/21) 1 at Air Force (1/22/21) 1 vs. St. Katherine (12/2/20)

Field Goals Attempted

Season 5 vs. San Jose State (2/8/21)

Three-Point Field Goals

on 1 at Air Force (1/22/21)

Three-Point FG Attempted

Season 3 vs. San Jose State (2/8/21)

Free Throws

Season 1 vs. San Jose State (2/8/21)

Free Throws Attempted

Season 2 vs. San Jose State (2/8/21)

Steals

Season 2 vs. San Jose State (2/8/21)

Blocked Shots

Season

Minutes Played

Season 9:00 at Air Force (1/22/21)



12 • CHE EVANS

FORWARD • 6-5 • 210 • FRESHMAN - HS PHILADELPHIA, PA. (NEUMANN-GORETTI HIGH)

Quick Hits

- Pronounced shay.
- A four-start recruit by ESPN and Scout.com, and three-star talent by Rivals.com and 247Sports.com
- Named one of the class of 2020's top-50 small forwards nationally by ESPN (No. 45), Rivals.com (No. 49) and 247Sports.com (No. 38).
- As a senior was a member of the Neumann-Goretti team which posted a 24-4 record, 14-2 in conference play and won the Philadelphia Catholic League championship.
- As a junior, while attending Dulaney High School in Baltimore, Md., averaged 20.5 points, eight rebounds and six assists per game and led the team to the Class 4A North Region championship.

Season Highlights

- Made his college debut vs. UC Irvine (11/27) playing 2+ minutes.
- Played a season-high five minutes, score his first points & grabbed his first rebound vs. St. Katherine (12/2).
- Picked up his first career assists vs. Saint Mary's (12/22).
- Knocked down the first 3-ptr of his career and set career-highs with two rebounds and three points in a season-high 9 minutes.
- Hit the third FG of his career vs. Wyoming (1/30).
- Attempted a season-high five shots vs. San Jose State (2/8) where he also grabbed the first
 offensive rebound and the first two steals of his career.

Trending

 Including the San Jose State game (2/10), has appeared in six consecutive games, the longest stretch of his career and has averaged 5.2 minutes in that time frame.

20	ZU-Z I	GAM	E-RJ-	·GAN	VE 219	1121	IC				
Opponent (GS MP	FG	3FG	FT	O-D-R	PF	TP	Α	TO	S	В
UCLA	DNP										
UC Irvine	3	0-1	0-1	0-0	0-0-0	- 1	0	0	0	0	0
St. Katherine	5	1-3	0-1	0-0	0-1-1	0	2	0	0	0	0
Pepperdine	DNP										
at Arizona State	DNT										
BYU	DNP										
vs. Saint Mary's	1	0-0	0-0	0-0	0-0-0	0	0	1	_1_	0	0
Colorado State	DNP										
Colorado State	DNP										
Nevada	DNP										
Nevada	DNP										
at Utah State	DNP										
at Utah State	DNP										
at Air Force	9	1-1	1-1	0-0	0-2-2	0	3	0	2	0	0
at Air Force	4	0-1	0-0	0-0	0-0-0	0	0	0	0	0	0
Wyoming	6	0-0	0-0	0-0	0-0-0	2	0	0	0	0	0
Wyoming	2	1-2	0-1	0-0	0-1-1	0	2	1	0	0	0
vs. New Mexico (Forfeit)											
vs. New Mexico (Forfeit)											
San Jose State	7	0-5	0-3	1-2	1-0-1	1	1	0	0	2	0
San Jose State	3	0-3	0-1	0-0	0-0-0	-1	0	0	0	1	0
at Fresno State	DNP										
at Fresno State	DNP										
Boise State	DNP										
Boise State	DNP										
at UNLV											

2020 21 CAME BY CAME STATISTICS

MISCELLANEOUS STATS/SAN DIEGO STATE RECORD											
2020-21 Season Career											
Category	Games	SDSU W/L	Games	SDSU W/I							
Double-Figure Scoring	0	0-0	0	0-0							
15-Point Games	0	0-0	0	0-0							
Led SDSU in Scoring	0	0-0	0	0-0							
Led SDSU in Rebounding	0	0-0	0	0-0							
Led SDSU in Assists	0	0-0	0	0-0							
Multiple Steals	1	1-0	1	1-0							
One Turnover or Less	8	8-0	8	8-0							

Consecutive Games	Current	Lone
Consecutive Games Played	-	
Without Fouling Out	9	9
Scoring A Point	-	
One Turnover or Less	5	5

One Turnover or Less
* - Denotes an active streak

EVANS CAREER STATISTICS

			01140																
Year	G-GS	MinAvg.	FG-FGA	Pct.	3P-3PA	Pct.	FT-FTA	Pct.	OR	DR	Reb	Avg.	PF-D	AT	TO	BS	ST	Pts	Avg.
20-21	9-0	41-4.6	3-16	.188	1-8	.125	1-2	.500	1	4	5	0.6	5-0	2	3	0	3	8	0.9

Points

Season 6 vs. Wyoming (1/30/21)

Rebounds

Season 2 at Air Force (1/24/21)

Assists

Season

Field Goals

Season 2 vs. Wyoming (1/30/21) 2 at Air Force (1/24/21)

Field Goals Attempted

Season 3 at Air Force (1/24/21)

Three-Point Field Goals

Senson 2

Three-Point FG Attempted

Season

Free Throws

Season 2 vs. Wyoming (1/30/21)

Free Throws Attempted

Season 2 vs. Wyoming (1/30/21) 2 at Air Force (1/24/21)

Steals

Season

Season

Blocked Shots

Minutes Played
Season 3:44 vs. St. Katherine (12/2/20)



14 • CADE ALGER

FORWARD • 6-9 • 190 • REDSHIRT FRESHMAN - TR RIPON, CALIF. (RIPON CHRISTIAN HIGH/SEATTLE U)

Quick Hits

- Spent 2019-20 as a redshirt at Seattle U.
- As a high school senior averaged 18.0 points, 13.2 rebounds and 3.0 assists (according to Max-Preps.com) and finished his career with more than 1,000 points.
- Led his team to a 20-11 record, 10-2 in Trans Valley League (TVL) play, and a birth in the CIF state tournament in 2018-19 and a two-time first-team All-TVL selection.
- In his senior year (2018-19) was named a first-team Front Row Preps All-Region and CalHiSports.
 com All-State performer as well as D5 Scholar Athlete of the Year.
- As a junior, led team to the CIF Sac-Joaquin Division 6 Section championship, was named Modesto Bee All-District Team and earned the CIF Sac-Joaquin Sportsmanship Award.
- Named Ripon Christian's team MVP as a sophomore and senior.

Season Highlights

- Made his college debut vs. UC Irvine (11/27) after redshirting at Seattle U in 2019-20.
- Saw a season-high 3:44 of court time vs. St. Katherine (12/2).
- Recorded his first collegiate points at Air Force (1/22).
- Scored a career-best 4 pts and grabbed the first two rebounds of his career at Air Force (1/24).
- Went 2-of-2 from the floor & 2-of-2 from the line against Wyoming (1/30) to set a new career-high w/6 pts.

Trending

- Scored in back-to-back games (at Air Force 1/22 & 1/24) for the first time in his college career.
- Five consecutive appearances (Jan. 22 at Air Force-to-Feb. 8 vs. San Jose State) are a career-high.
- Is shooting 83.3 percent (5-of-6) from the floor in the last five games in which he as appeared.

2	020-	21	GAM	E-BY-	GAN	NE STA	TIST	ICS				
Opponent	GS	MP	FG	3FG	FT	O-D-R	PF	TP	Α	TO	s	В
UCLA		DNP										
UC Irvine		1	0-0	0-0	0-0	0-0-0	0	0	0	0	0	0
St. Katherine		4	0-0	0-0	0-0	0-0-0	0	0	0	1	0	0
Pepperdine		DNP										_
at Arizona State		DNT										_
BYU		DNP										
vs. Saint Mary's		DNP										
Colorado State		DNP										
Colorado State		INJ										
Nevada		INJ										
Nevada		DNP										
at Utah State		DNP										
at Utah State		DNP										
at Air Force		3	1-1	0-0	1-1	0-0-0	0	3	0	0	0	0
at Air Force		2	2-3	0-0	0-2	2-0-2	0	4	0	0	0	0
Wyoming		3	0-0	0-0	0-0	0-0-0	0	0	0	0	0	0
Wyoming		1	2-2	0-0	2-2	0-0-0	1	6	0	0	0	0
vs. New Mexico (Forfeit)												
vs. New Mexico (Forfeit)												
San Jose State		2	0-0	0-0	0-0	0-0-0	0	0	0	0	0	0
San Jose State		DNP										
at Fresno State		DNP										
at Fresno State		DNP										
Boise State		DNP										
Boise State		DNP										_
at UNLV												_

MISCELLANEOUS STATS/SAN DIEGO STATE RECORD									
	21 Season	CDCII W /I	Career	CDCII W /I					
Category	Games	SDSU W/L	Games	SDSU W/L					
Double-Figure Scoring	0	0-0	0	0-0					
15-Point Games	0	0-0	0	0-0					
Led SDSU in Scoring	0	0-0	0	0-0					
Led SDSU in Rebounding	0	0-0	0	0-0					
Led SDSU in Assists	0	0-0	0	0-0					
Multiple Three-Pointers	0	0-0	0	0-0					
One Turnover or Less	7	7-0	7	7-0					
Consecutive Games	Current	Long							
Consecutive Games Played		5							
Without Fouling Out	7	7*							
Scoring A Point		2							
At Least One Three-Pointer	-								

One Turnover or Less

* - Denotes an active streak

ALGER CAREER STATISTICS

/1101																			
Year	G-GS	MinAvg.	FG-FGA	Pct.	3P-3PA	Pct.	FT-FTA	Pct.	OR	DR	Reb	Avg.	PF-D	AT	TO	BS	ST	Pts	Avg.
20-21	7-0	16-2.3	5-6	.833	0-0	.000	3-5	.600	2	0	2	0.3	1-0	0	1	0	0	13	1.9

Points

Season 28 vs. Colorado State (1/4/21) Career 28 vs. Colorado State (1/4/21)

Rebounds

Season Career 9 vs. Colorado State (1/4/21) 9 vs. Colorado State (1/4/21) 9 vs. UNLV (2/22/20)

9 at New Mexico (1/29/20)

Assists

Season 4 vs. Wyoming (1/28/21) Career 4 vs. Wyoming (1/28/21)

Field Goals

Season 9 vs. Colorado State (1/4/21) 9 at Arizona State (12/10/20) Career 9 vs. Colorado State (1/4/21) 9 at Arizona State (12/10/20)

Field Goals Attempted

Season 17 vs. San Jose State (2/10/21) 17 at Air Force (1/24/21) Career 17 vs. San Jose State (2/10/21) 17 at Air Force (1/24/21)

Three-Point Field Goals

Season 8 vs. Colorado State (1/4/21) Career 8 vs. Colorado State (1/4/21)

Three-Point FG Attempted

Season 13 vs. San Jose State (2/10/21) 13 at Air Force (1/24/21) Career 13 vs. San Jose State (2/10/21) 13 at Air Force (1/24/21)

Free Throws

Season 9 vs. San Jose State (2/8/21) Career 9 vs. San Jose State (2/8/21)

Free Throws Attempted

Season 9 vs. San Jose State (2/8/21) Career 9 vs. San Jose State (2/8/21)

Steals

Season 3 vs. San Jose State (2/8/21) 3 at Utah State (1/14/21) Career 4 vs. Jackson State (11/27/18)

Blocked Shots

Season 1 vs. San Jose State (2/8/21) 1 at Utah State (1/16/21) 1 vs. Nevada (1/7/21) Career 1 - 11x, last vs. SJSU (2/8/21)

Minutes Played

Season 36 at Fresno State (2/18/21) Career 37 at California (12/8/18)

20 • JORDAN SCHAKEL

GUARD ◆ 6-6 ◆ 200 ◆ SENIOR - 3L TORRANCE, CALIF. (BISHOP MONTGOMERY HIGH)

2019-20 - Continental Tires Las Vegas Invitational All-Tournament Team Mountain West Player of the Week (12/14/20), (2/15/21)

Rankings

- MW No. 1 Three-Point FG Percentage (.456); No. 1 Three-Point FGM (2.91/g); No. 15
 Scorina (14.35/a)
- NCAA No. 5 Three-Point FG Percentage (.456); No. 19 Three-Point FG (67); No. 23 Three-Point FG per game (2.91); No. 64 Three-Point FG Attempts (147); No. 171 Points (330); No. 291 Field Goals Made (105); No. 312 Field Goal Attempts (225); No. 312 Points per Game (14.3)
- SDSU CAREER No. 1 Free Throw Percentage (.8650); No. 2 Three-Point FG Percentage (.4230); No. 5 - Three-Point Field Goals (209); No. 5 - Three-Point FG Attempts (494); No. 8 -Conference Victories (46); No. 10 - Victories (86); No. 15 - Games Played (116)
- SDSU SINGLE SEASON No. 6 Three-Point FG Percentage (43.6 in 2020);
 No. 13 Three-Point FG Percentage (41.5 in 2019);
 No. 11 Three-Point Field Goals (71 in 2020);
 No. 27 Three-Point FG Percentage (38.3 in 2018)

Quick Hits

- Pronounced SHACK-ul
- Entering 2020-21, 70.6 percent (142-of-201) of career buckets are from three-point range.
- Has hit multiple three pointers in 43 games in his career entering 2020-21 and the Aztecs are 35-8 in those games.
- A spot-up shooter who can get to the rim and has improved defensively.
- Entering 2020-21 has played 1,955 career minutes and committed just 41 turnovers (a 0.84 turnovers per 40 minutes played) and a better than 1.6:1 assist-to-turnover ratio.
- Reached double figure scoring in 20-of-32 games in 2019-20 after reaching that plateau 10 times in the previous two seasons (61 games).
- Among active Division I players, his .423 career three-point FG percentage, .860 free throw percentage & 206 three-point FGs rank No. 19, 26 & 62, respectively.
- Is just the fifth player in program history to make 200 three pointers in his career.

Season Highlights

- Led team w/ 15 pts vs. No. 22/21 UCLA (11/25). In 31 double digit scoring games, SDSU is 28-3.
 Sank multiple threes for the 44th time (SDSU is 36-8 in those games).
- Led the team, and had season-bests with five rebounds and 17 points vs. Pepperdine (12/6). It
 was the 11th time in his career he has scored 15 or more points and in those games. SDSU is 10-1.
- Set career-highs in points (25), FG (9) & FGA (15) at Arizona State (12/10).
- With 12 points vs. Saint Mary's (12/22) recorded his fifth double-digit scoring game of the season.
- Set career-highs with 28 points, including hitting a career-best 8 three pointers. The eight threes are
 the most by an Aztec player since Chase Tapley had eight at Baylor on Nov. 15, 2011 and tied for
 the second most in a game in school history.
- Led team in assists vs. Nevada (1/7); it was the first time this season and third of his career.
- Led the team with 18 points at Air Force (1/22).
- His 24 pts at Air Force (1/24) led the team and set career-highs with 17 FGA & 13 3Pt-FGA.
- With 16 pts vs. Wyoming (1/28) led the team in scoring for the third straight game & his 4 assists
 are a career-hest
- Led the team with 23 points, including a career-best 9-of-9 from the line vs. San Jose State (2/8).

	-020		71.111		07 III	IL JIN						
Opponent	GS	MP	FG	3FG	FT	O-D-R	PF	TP	Α	TO	S	В
UCLA	*	32	4-8	3-5	4-4	0-3-3	3	15	0	0	0	0
UC Irvine	*	24	1-7	1-5	0-0	0-2-2	2	3	1	1	1	0
St. Katherine	*	22	4-8	3-6	5-5	0-3-3	-1	16	-1	1	2	0
Pepperdine	*	31	6-12	1-6	4-5	1-4-5	0	17	0	2	1	0
at Arizona State	*	33	9-15	5-9	2-2	2-4-6	1	25	0	1	2	0
BYU	*	32	1-9	1-5	0-0	1-2-3	2	3	1	1	0	0
vs. Saint Mary's	*	28	2-6	2-5	6-6	0-2-2	0	12	0	1	1	0
Colorado State	*	28	4-11	4-9	0-0	0-5-5	5	12	1	1	2	0
Colorado State	*	28	9-12	8-11	2-2	0-9-9	4	28	3	2	2	0
Nevada	*	33	3-6	2-4	0-0	0-5-5	2	8	3	0	0	1
Nevada	*	31	2-10	1-6	2-3	2-2-4	2	7	2	0	0	0
at Utah State	*	34	3-10	2-6	0-0	0-3-3	1	8	1	0	3	0
at Utah State	*	23	5-9	1-5	0-0	0-3-3	4	11	0	1	0	1
at Air Force	*	24	7-13	3-6	1-2	2-0-2	0	18	ī	0	ì	0
at Air Force	*	28	8-17	6-13	2-2	0-2-2	1	24	3	1	0	0
Wyoming	*	26	6-11	3-6	1-2	2-4-6	1	16	4	1	1	0
Wyoming	*	24	3-4	2-2	2-2	0-2-2	2	10	0	1	0	0
vs. New Mexico (Forfeit)												_
vs. New Mexico (Forfeit)												_
San Jose State	*	25	5-10	4-7	9-9	0-3-3	2	23	0	0	3	1
San Jose State	*	29	8-17	6-13	2-2	2-2-4	2	24	2	1	1	0
at Fresno State	*	36	5-10	1-5	2-2	2-2-4	3	13	0	1	1	0
at Fresno State	*	25	5-5	4-4	0-1	1-7-8	1	14	1	0	2	0
Boise State	*	33	1-6	1-2	3-4	2-3-5	2	6	0	3	2	0
Boise State	*	18	4-9	3-7	6-6	0-2-2	4	17	0	1	0	0
at UNLV												
												_

2020-21 GAME-BY-GAME STATISTICS

MISCELLANEOUS STATS/SAN DIEGO STATE RECORD

2020-	Z i beuson		Career	
Category	Games	SDSU W/L	Games	SDSU W/L
Double-Figure Scoring	17	15-2	47	42-5
15-Point Games	- 11	11-0	19	18-1
Led SDSU in Scoring	12	12-0	17	16-1
Led SDSU in Rebounding	2	2-0	9	8-1
Led SDSU in Assists	1	1-0	3	1-2
Multiple Three-Pointers	16	14-2	59	49-10
One Turnover or Less	20	16-4	104	77-27

	Consecutive Games	Current	Lon
	Consecutive Games Played	64	64
	Without Fouling Out	15	2
	Scoring A Point	23	23
	At Least One Three-Pointer	23	23
•	One Turnover or Less	1	3

^{* -} Denotes an active streak

Irending

- In the last 10 games, averaged 15.6 pts while shooting 52-of-102 (.510) from the floor and 33-of-65 (.508) from the bonus distance.
- With 86 career wins, ranks No. 10 the programs career-wins list and against Saint Mary's (12/22) became the 34th player in program's DI era (1970-71) to appear in 100 contests.
- This season 63.8 percent of his buckets are from the bonus distance (67-of-105) and for his career 68.3 percent of his scoring output had been from beyond the arc (209-of-306).
- At Fresno State (2/18) made 4 two-point buckets and 1 three pointer. It marked just the third time this year (also vs. Pepperdine on 12/6 & Utah State on 1/16) and ninth time, in 113 career games, that he made three-plus more two pointers than three pointers in a game.
- Has been the team's leading scorer in 12-of-23 games this season and in those games SDSU is 12-0.
- Has hit at least one three pointer in each contest in 2020-21, multiple treys in 16 games (SDSU is 14-2 in those games), three or more in 12 games and drained a career-best 8 vs.
 Colorado State (1/4).
- Has missed only 6 FTs this year (53-of-59) and in the last two seasons has missed only 9 (91-of-100 or 91.0 percent).
- Has progressively increased his scoring average in each of his four seasons.
- Is 38 points from become the 35th player in program history to reach the 1,000-point milestone.

SCHAKEL CAREER STATISTICS

	THE THE THE THE TENT OF THE TE																		
Year	G-GS	MinAvg.	FG-FGA	Pct.	3P-3PA	Pct.	FT-FTA	Pct.	OR	DR	Reb	Avg.	PF-D	AT	TO	BS	ST	Pts	Avg.
17-18	33-0	455-13.8	33-100	.330	27-78	.346	13-19	.684	18	50	68	2.1	66-1	19	9	3	12	106	3.2
18-19	28-16	651-23.3	63-141	.447	44-106	.431	37-44	.833	21	81	100	3.7	85-5	30	15	4	22	207	7.4
19-20	32-31	849-26.5	105-232	.453	71-163	.436	38-41	.927	22	88	110	3.4	66-1	18	17	2	27	319	10.0
20-21	23-23	648-28.2	105-225	.467	67-147	.456	53-59	.898	17	74	91	4.0	45-1	24	20	3	25	330	14.3
TOTAL	116-70	2,603-22.4	306-698	.438	209-494	.423	141-163	.865	78	293	371	3.2	262-8	91	61	12	86	962	8.3

2 vs. San Jose State (2/8/21) 2 vs. Wyoming (1/28/21) Career 2 vs. San Jose State (2/8/21) 2 vs. Texas Southern (11/5/19)

Rebounds

1 vs. San Jose State (2/8/21) 1 vs. UC Irvine (11/27/20) 1 vs. San Jose State (2/8/21) Career 1 vs. UC Irvine (11/27/20)

Assists

1 vs. Wyoming (1/30/21) Season 1 at Air Force (1/22/21) 1 vs. St. Katherine (12/2/20) 1 vs. Wyoming (1/30/21) Career 1 at Air Force (1/22/21) 1 vs. St. Katherine (12/2/20) 1 vs. New Mexico (2/11/20) 1 vs. Cal Poly (12/28/19)

Field Goals

1 vs. San Jose State (2/8/21) 1 vs. Wyoming (1/28/21) 1 vs. San Jose State (2/8/21) Career 1 vs. Wyoming (1/28/21)

1 vs. Texas Southern (11/5/19)

Field Goals Attempted

1 vs. San Jose State (2/8/21) 1 vs. Wyoming (1/28/21) 1 vs. St. Katherine (12/2/20) 2 vs. San Diego Christian (12/18/19) 2 vs. Texas Southern (11/5/19)

Three-Point Field Goals

Season Career

Season

Three-Point FG Attempted

Season Career

1 vs. San Diego Christian (12/18/19)

Free Throws

Career 1 vs. Cal Poly (12/28/19)

Free Throws Attempted

Season

Career 2 vs. Cal Poly (12/28/19)

<u>Steals</u>

1 vs. San Jose State (2/8/21) Season 1 vs. Wyoming (1/30/21) 1 at Air Force (1/22/21) 1 vs. San Jose State (2/8/21) Career 1 vs. Wyoming (1/30/21) 1 at Air Force (1/22/21) 1 vs. Texas Southern (11/5/19)

Blocked Shots

Season Career

Minutes Played

Season 3:44 vs. St. Katherine (12/2/20) Career 4 vs. San Diego Christian (12/18/19)



21 • JARED BARNETT

GUARD • 6-1 • 145 • SOPHOMORE - SQ PLAYA VISTA, CALIF. (WESTCHESTER HIGH)

Quick Hits

- Competed in 10 games as a walk-on during the 2019-20 season.
- Was not part of the travel squad during his freshman season.
- As a senior in high school averaged 13.0 points, 6.0 assists and 3.0 rebounds (according to Max-Preps) and guided his team to a 24-5 record and a birth in the Los Angeles City Section finals in
- Earned second-team All-Western League honors his final year at Westchester High School.

Season Highlights

- Made his season debut vs. UC Irvine (11/27) and grabbed his first collegiate rebound.
- In a season-high 3:44 vs. St. Katherine (12/2) picked up his first assist and attempted his first shot of the season.
- Picked up his first steals of the year at Air Force (1/22).
- Sank his first bucket of the season vs. Wyoming (1/28).
- Had an assist & a steal vs. Wyoming (1/30).
- Scored his second bucket of the year vs. San Jose State (2/8) and added a steal and rebound in the game.

His five straight appearances (at Air Force on 1/22 through vs. San Jose State on 2/8) mark the longest streak of his career.

ZUZU-ZI GAME-BY-GAME STATISTICS													
Opponent	GS	MP	FG	3FG	FT	O-D-R	PF	TP	Α	TO	S	В	
UČLA		DNP											
UC Irvine		1_	0-0	0-0	0-0	0-1-1	0	0	0	1	0	0	
St. Katherine		4	0-1	0-0	0-0	0-0-0	0	0	1	0	0	0	
Pepperdine Pepperdine		DNP											
at Arizona State		DNT											
BYU		DNP											
vs. Saint Mary's		DNP											
Colorado State		INJ											
Colorado State		INJ											
Nevada		INJ											
Nevada		INJ											
at Utah State		DNP											
at Utah State		DNP											
at Air Force		4	0-0	0-0	0-0	0-0-0	0	0	1	1	1	0	
at Air Force		2	0-0	0-0	0-0	0-0-0	0	0	0	1	0	0	
Wyoming		3	1-1	0-0	0-0	0-0-0	0	2	0	0	0	0	
Wyoming		- 1	0-0	0-0	0-0	0-0-0	0	0	1	0	1	0	
vs. New Mexico (Forfeit)													
vs. New Mexico (Forfeit)													
San Jose State		2	1-1	0-0	0-0	0-1-1	0	2	0	0	1	0	
San Jose State		DNP											
at Fresno State		INJ											
at Fresno State		INJ											
Boise State		DNP										_	
Boise State		DNP											
at UNLV													

2020 21 CAME BY CAME CTATISTICS

MISCELLANEOUS STATS/SAN DIEGO STATE RECORD												
2020-2	21 Season		Career									
Category	Games	SDSU W/L	Games	SDSU W/L								
Double-Figure Scoring	0	0-0	0	0-0								
15-Point Games	0	0-0	0	0-0								
Led SDSU in Scoring	0	0-0	0	0-0								
Led SDSU in Rebounding	0	0-0	0	0-0								
Led SDSU in Assists	0	0-0	0	0-0								
Multiple Three-Pointers	0	0-0	0	0-0								
One Turnover or Less	7	7-0	17	17-0								
Consecutive Games	Current	Long										
Consecutive Games Played		5										
Without Fouling Out	17	17*										
Scoring A Point	1	1*										
ALL LO TI DIL												

17*

At Least One Three-Pointer One Turnover or Less

DADALETT CADEED CTATICTICS

<u>BAKI</u>	<u>veli (/</u>	<u>akeek di<i>p</i></u>	<u> </u>																
Year	G-GS	MinAvg.	FG-FGA	Pct.	3P-3PA	Pct.	FT-FTA	Pct.	OR	DR	Reb	Avg.	PF-D	AT	TO	BS	ST	Pts	Avg.
19-20	10-0	16-1.6	1-6	.167	0-1	.000	1-2	.500	0	0	0	0.0	5-0	2	2	0	1	3	0.3
20-21	7-0	16-2.3	2-3	.667	0-0	.000	0-0	.000	0	2	2	0.3	1-0	3	3	0	3	4	0.6
TOTAL	17-0	32-1.9	3-9	.333	0-1	.000	1-2	.500	0	2	2	0.1	6-0	5	5	0	4	7	0.4

Season 12 vs. San Jose State (2/8/21) Career 12 vs. San Jose State (2/8/21)

Rebounds

7 vs. San Jose State (2/8/21) Season 7 vs. Wyoming (1/28/21)

8 vs. Catholic University (12/12/17)*

Assists

Season 3 vs. UC Irvine (11/27/20) 3 vs. UC Irvine (11/27/20) Career

Field Goals

5 vs. Pepperdine (12/6/20) Season 5 vs. Pepperdine (12/6/20) Career

Field Goals Attempted

7 at Utah State (1/16/21) 7 at Utah State (1/16/21)

Three-Point Field Goals

1 vs. Boise State (2/25/21) 1 vs. San Jose State (2/10/21) 1 vs. Colorado State (1/4/21) 1 vs. Brigham Young (12/18/20) 1 vs. UC Irvine (11/27/20)

1 vs. Boise State (2/25/21) 1 vs. San Jose State (2/10/21) 1 vs. Colorado State (1/4/21)

1 vs. Brigham Young (12/18/20) 1 vs. UC Irvine (11/27/20) 1 vs. Rutgers (12/17/18)* 1 vs. Minnesota (1/18/18)*

1 at Michigan (1/15/18)* 1 at Ohio State (1/11/18)*

1 vs. Catholic University (12/12/17)* 1 vs. Gardner-Webb (12/9/17)* 1 vs. Jackson State (11/20/17)*

Three-Point FG Attempted 3 vs. Boise State (2/25/21) 3 at Utah State (1/14/21) 3 vs. UC Irvine (11/27/20) 3 vs. Boise State (2/25/21) Career 3 at Utah State (1/14/21) 3 vs. UC Irvine (11/27/20)

8 vs. San Jose State (2/8/21) Season Career 8 vs. San Jose State (2/8/21)

Free Throws Attempted

10 vs. San Jose State (2/8/21) Season 10 vs. San Jose State (2/8/21)

Steals

3 vs. Pepperdine (12/6/20) Season 3 vs. Pepperdine (12/6/20)

Blocked Shots

2 vs. Boise State (2/27/21) 2 at Fresno State (2/20/21) 2 vs. Saint Marv's (12/22/20) 2 vs. Boise State (2/27/21) 2 at Fresno State (2/20/21) 2 vs. Saint Mary's (12/22/20) 2 vs. Loyola Chicago (12/8/18)* 2 vs. Wisconsin (2/4/18)*

Minutes Played

22:45 vs. Wyoming (1/30/21) 25 vs. Minnesota (1/18/18)*

*-at Maryland

23 • JOSHUA TOMAIC

FORWARD • 6-9 • 230 • SENIOR - TR LANZAROTE, CANARY ISLANDS, SPAIN (CANARIAS ACADEMY/MARYLAND)

Quick Hits

- Pronounced toe-MY-itch
- When he initially signed with and competed for Maryland, he was reportedly the first Canarian to compete for an NCAA collegiate basketball program.
- Speaks Spanish, English, German and Croatian.
- Has a 7-1 wing span and can play with his back to the basket, step out and hit from long range as well as run the floor.
- A 2020 graduate of Maryland and has one season of eligibility.

Season Highlights

- Made his SDSU debut vs. No. 22/21 UCLA (11/25) & in 15 minutes grabbed 3 rebs, had 1 assist and 1 steal along with 9 pts, his highest point total since he has 11 at Ohio State (1/11/18).
- Totaled a career-best three assists vs. UC Irvine (11/27).
- Had his best rebounding game of the season with 6 vs. St. Katherine (12/2).
- Reached double figure scoring with 10 pts. vs. Pepperdine (12/6). It was the first time he reached double digits since a game at Ohio State (1-11-18), where he set his career-high w/11.
- At Arizona State (12/10), had his second game of the season with more offensive than defensive boards (2 off. 0 def).
- Equaled a career-high with two blocks vs. Saint Mary's (12/22).
- Played a season-high 21 minutes at Utah State (1/16).
- Went 3-for-3 for 6 pts at Air Force (1/24).
- Led team with 7 rebs vs. Wyoming (1/28).
- Scored 8 pts, including going 6-of-7 from the line, in a season-high 22:45 vs. Wyoming (1/30).
- Set a career-best with 12 points vs. San Jose State (2/8), including going 8-of-10 from the line and equaled his season-high with 7 rebounds.
- Earned his first start as an Aztecs vs. Boise State (2/27) & went 3-fo-3 FG, grabbed 4 boards, blocked 2 shots (equaling his career-best) and scored 7 pts.

Trending

- In his last 8 games averaged 6.9 pts on 18-of-29 FGs (.621), 4.4 rebs, 0.6 assists & 0.9 blocks.
- In the 23 games of this season he has 118 pts. versus 83 total points in 62 appearances in his three seasons at Maryland and in three fewer apperaances has more than doubled his highest single-season point total (57 pts) as a freshman year, where he appeared in a career-high 26 games.
- Against San Jose State (2/8), eclipsed his three-year career-point total at Maryland (83 pts in 62 games vs. 91 in 18 games at San Diego State).
- Per 40 minutes played this season, is averaging 12.8 points, 8.6 rebounds, 1.7 assists & 1.6 steals.
- His .524 FG percentage ranks No. 2 on the team among those with at least double digit FG
- Has 15 steals in 23 games this year after not recording a steal in 62 games at Maryland.
- Logged double-digit minutes in 9 straight games, the longest streak of his career.
- His 25 straight appearances (dating back to March 3, 2020) is the longest games played streak of his career.
- Has 12 blocks in the last 17 games, after recording 4 in his previous 42 games.
- Has scored in each of the last 13 games (5.8 ppg), the longest such streak of his career.
- In the San Jose State series (2/8 & 2/10) averaged 9.5 pts (5-of-8 FG .625), 6.5 rebs, 0.5 Denotes an active streak assists and 0.5 blocks.

ZUZU-ZT GAIME-DT-GAIME STATISTICS													
Opponent	GS	MP	FG	3FG	FT	O-D-R	PF	TP	Α	TO	S	В	
UCLA		15	4-5	0-1	1-1	2-1-3	4	9	1	0	1	0	
UC Irvine		17	2-4	1-3	0-0	0-1-1	3	5	3	3	1	0	
St. Katherine		18	0-0	0-0	0-0	0-6-6	2	0	0	0	1	0	
Pepperdine		14	5-6	0-1	0-0	1-4-5	4	10	0	1	2	0	
at Arizona State		9	1-4	0-2	1-1	2-0-2	4	3	0	0	1	0	
BYU		16	1-4	1-2	0-1	0-2-2	1	3	2	0	2	0	
vs. Saint Mary's		15	2-3	0-0	0-0	0-2-2	3	4	1	1	0	2	
Colorado State		16	2-3	0-0	0-0	0-3-3	2	4	0	0	1	1	
Colorado State		16	1-2	1-1	1-2	2-1-3	3	4	1	2	1	1	
Nevada		14	0-3	0-0	0-0	2-1-3	3	0	0	0	1	0	
Nevada		12	1-3	0-0	0-0	0-1-1	2	2	1	1	0	0	
at Utah State		12	1-5	0-3	2-2	2-2-4	- 1	4	0	1	1	0	
at Utah State		21	2-7	0-2	1-2	1-2-3	4	5	0	0	0	0	
at Air Force		9	1-3	0-0	2-4	3-2-5	5	4	1	1	0	0	
at Air Force		17	3-3	0-0	0-0	2-0-2	1	6	1	0	0	_1	
Wyoming		20	4-6	0-0	0-0	2-5-7	2	8	2	0	0	_1	
Wyoming		23	1-2	0-1	6-7	2-2-4	4	8	1	0	0	0	
vs. New Mexico (Forfeit)												_	
vs. New Mexico (Forfeit)													
San Jose State		19	2-4	0-1	8-10	5-2-7	3	12	0	0	0	0	
San Jose State		16	3-4	1-1	0-0	3-3-6	2	7	1	1	1	_1	
at Fresno State		16	1-2	0-1	0-0	0-3-3	4	2	0	1	1	_1	
at Fresno State		20	1-2	0-0	2-2	0-1-1	2	4	1	2	0	2	
Boise State		20	3-6	1-3	0-0	3-0-3	3	7	0	1	0	0	
Boise State	*	19	3-3	0-0	1-2	3-1-4	1	7	0	3	0	2	
at UNLV													

2020-21 GAME-RY-GAME STATISTICS

MISCELLANEOUS STATS/MARYLAND & SAN DIEGO STATE RECORD

2020-	21 Season		Career	
Category	Games	SDSU W/L	Games	UM & SDSU W/L
Double-Figure Scoring	2	2-0	3	2-1
15+ Point Games	0	0-0	0	0-0
Led Team in Scoring	0	0-0	0	0-0
Led Team in Rebounding	1	1-0	3	3-0
Led Team in Assists	1	1-0	1	1-0
10+ Rebound Games	0	0-0	0	0-0

Consecutive Games	Current	Long
Consecutive Games Played	25	25*
Without Fouling Out	9	75
Scoring A Point	13	13*
Double Figure Scoring	-	1*
With At Least One Assist	-	4
Consecutive Starts	11	1*

TOMAIC CAREER STATISTICS *- at Mar														t Maryland	<u> </u>				
Year	G-GS	MinAvg.	FG-FGA	Pct.	3P-3PA	Pct.	FT-FTA	Pct.	OR	DR	Reb	Avg.	PF-D	AT	TO	BS	ST	Pts	Avg.
17-18*	26-1	230-8.8	20-31	.645	7-15	.467	10-17	.588	17	30	47	1.8	21-0	8	10	6	0	57	2.2
18-19*	20-1	71-3.6	4-9	.444	0-1	.000	0-1	.000	5	11	16	0.8	11-0	0	5	3	0	8	0.4
19-20*	16-0	54-3.4	8-11	.727	0-2	.000	2-4	.500	4	4	8	0.5	12-0	0	0	1	0	18	1.1
20-21	23-1	370-16.1	44-84	.524	5-22	.227	25-34	.735	35	45	80	3.5	63-1	16	18	12	15	118	5.1
ΤΟΤΔΙ	85-3	725-8.5	76-135	.563	12-40	.300	37-56	.661	61	90	151	1.8	107-1	24	33	22	15	201	2.4

SEASON/CAREER HIGHS Season Rebounds Season **Assists** Season 1 vs. San Jose State (2/8/21) Field Goals Season **Field Goals Attempted** 1 vs. Wyoming (1/28/21) **Three-Point Field Goals Three-Point FG Attempted** Season **Free Throws** Free Throws Attempted Steals Season **Blocked Shots**

Minutes Played

1:19 vs. San Jose State (2/8/21)



24 • TYLER BROUGHTON

GUARD ● 6-4 ● 190 ● FRESHMAN - HS LADERA RANCH, CALIF. (TESORO HIGH)

Quick Hits

- Twin brother Triston is a member of the San Diego State men's basketball team.
- A member of the 2019-20 practice squad, helping the team to a 30-2 record, its 12th MW crown and as high as a No. 4 ranking before ending the season at No. 6.
- As a high school senior (2018-19) led the team to the Sea View League (SVL) title averaging 12.0
 points and 5.0 assists (according to MaxPreps.com) and named the SVL's Most Valuable Player.
- Competed in CIF Southern Section playoffs in each of his two varsity seasons (2017-18 & 2018-19).
- Competed in the North-South Orange County All-Star basketball game in 2019.
- Son of former NBA player Chris Mills.

Season Highlights

- Made his career debut vs. St. Katherine (12/2) playing one minute.
- Made the second appearance of his career and attempted his first shot of the season vs. Wyoming (1/28).
- Appeared in back-to-back games for the first time in his career vs. Wyoming on 1/28 & 1/30.
- Dished out the first assists of his college career vs. San Jose State (2/8).

Trending

 Appeared in three straight games - vs. Wyoming (1/28) to vs. San Jose State (2/8) - the longest such streak in his college career.

2020-21 GAME-BY-GAME STATISTICS													
Opponent	GS	MP	FG	3FG	FT	O-D-R	PF	TP	Α	TO	S	В	
UCLA		DNP											
UC Irvine		DNP											
St. Katherine		1	0-0	0-0	0-0	0-0-0	0	0	0	0	0	0	
Pepperdine		DNP										_	
at Arizona State		DNT										_	
BYU		DNP											
vs. Saint Mary's		DNT											
Colorado State		DNP											
Colorado State		DNP										_	
Nevada		INJ										_	
Nevada		INJ											
at Utah State		DNT											
at Utah State		DNT											
at Air Force		DNT										_	
at Air Force		DNT										_	
Wyoming		1_	0-1	0-0	0-0	0-0-0	0	0	0	0	0	0	
Wyoming		0+	0-0	0-0	0-0	0-0-0	0	0	0	0	0	0	
vs. New Mexico (Forfeit)													
vs. New Mexico (Forfeit)												_	
San Jose State		1_	0-0	0-0	0-0	0-0-0	0	0	1	0	0	0	
San Jose State		DNP										_	
at Fresno State		DNT											
at Fresno State		DNT											
Boise State		DNP											
Boise State		DNP										_	
at UNLV												_	

MISCELLANEOUS STATS/SAN DIEGO STATE RECORD											
2020-2	?1 Season Games	SDSU W/L	Career Games	SDSU W/L							
Double-Figure Scoring	0	0-0	0	0-0							
15-Point Games	0	0-0	0	0-0							
Led SDSU in Scoring	0	0-0	0	0-0							
Led SDSU in Rebounding	0	0-0	0	0-0							
Led SDSU in Assists	00	0-0	0	0-0							
Multiple Three-Pointers	0	0-0	0	0-0							
One Turnover or Less	4	4-0	4	4-0							
Consecutive Games	Current	Long									
Consecutive Games Played	-	3									
Without Fouling Out	4	4*									
Scoring A Point		<u>-</u>									
At Least One Three-Pointer	-										
One Turnover or Less	4	4*									

TVIED			CTATICTICC
ITLEK	BROUGHTON	I CAREER	SIAHSHCS

Year	G-GS	MinAvg.	FG-FGA	Pct.	3P-3PA	Pct.	FT-FTA	Pct.	OR	DR	Reb	Avg.	PF-D	AT	TO	BS	ST	Pts	Avg.
20-21	4-0	3-0.8	0-1	.000	0-0	.000	0-0	.000	0	0	0	0.0	0-0	1	0	0	0	0	0.0

Season 18 vs. Saint Mary's (12/22/20) Career 18 vs. Saint Mary's (12/22/20)

Rebounds

15 at Arizona State (12/10/20) Season 15 at Arizona State (12/10/20) Career

Assists

2 vs. Colorado State (1/2/21) Season 4 vs. San José State (3/2/19)

Field Goals

8 vs. Saint Mary's (12/22/20) Season Career 8 vs. Saint Mary's (12/22/20)

Field Goals Attempted

12 at Arizona State (12/10/20) Season Career 12 at Arizona State (12/10/20)

Three-Point Field Goals

Season Career

Three-Point FG Attempted

2 at Arizona State (12/10/20) Season Career 2 at Arizona State (12/10/20)

Free Throws

Season 8 vs. Nevada (1/7/21) 8 vs. Nevada (1/7/21) Career

Free Throws Attempted

10 vs. Nevada (1/7/21) Season 10 vs. Nevada (1/7/21) Career

Steals

Season 3 vs. San Jose State (2/8/21) 3 at Utah State (1/14/21) Caree 3 vs. San Jose State (2/8/21) 3 at Utah State (1/14/21)

Blocked Shots

6 vs. Saint Mary's (12/22/20) Season Career 6 vs. Saint Mary's (12/22/20)

Minutes Played

Season 27:57 vs. Nevada (1/9/21) 32 vs. Utah State (2/9/19)

NATHAN MENSAH

FORWARD • 6-10 • 230 • JUNIOR - 2L LABADI, ACCRA, GHANA (FINDLEY PREP (NEV.))

Rankings

- MW No. 2 Blocked Shots (1.43/g); No. 8 Rebounds (6.26/g); No. 9 Offensive Rebounds (2.04/a): No. 13 - Defensive Rebounds (4.22/a)
- NCAA No. 68 Blocks (33); No. 92 Blocks per Game (1.43); No. 182 Rebounds (144); No. 253 - Offensive Rebounds per Game (2.04); No. 280 - Rebounds per Game (6.30); No. 285 -Double Doubles (2)
- SDSU CAREER No. 10 Blocked Shots (94)

Quick Hits

- Pronounced MEN-sa
- Started 33 straight games over two seasons before an injury ended his 2019-20 season.
- MW Ranking in 2018-19: 5th in blocks, 10th in offensive rebounds & 16th in rebounds.
- In 2018-19, his 187 total rebounds and 39 blocks rank eighth and fourth, respectively, in SDSU's Division I freshman history.
- Was on pace to set career-high in nearly every statistical category before his season came to an end after 13 games in 2019-20.

Season Highlights

- Made his first appearance since Dec. 18, 2019 & led the team w/7 rebs. vs. No. 22/21 UCLA (11/25) and hoisted the first three-pointer of his career.
- Scored a then season-high 9 pts. (4-of-7 FG & 1-of-3 FT) vs. UC Irvine (11/27).
- Vs. St. Katherine (12/2), was an efficient on 3-of-6 FG & 3-of-4 FT for 9 points and led the team in rebounds (7) for the second time this season.
- Enjoyed the best game of his career with 17 pts & 15 rebs at Arizona State (12/10) also blocked a season-high three shots.
- Recorded a career-high 18 points vs. Saint Mary's (12/22) on 8-of-9 shooting from the floor and 2-of-2 from the line and blocked a career-best 6 shots.
- His 15 boards at Arizona State and 6 blocked shots vs. Saint Mary's (12/22) are the most for any player in the MW this season.
- Scored in double figures, 11 pts vs. Colorado State (1/4), for the third time in five games and in those games his shooting .741 (20-of-27).
- Scored in double figures (16 pts vs. Nevada 1/7) for the second game in a row & converted 8-of-10 free throws (both career-highs).
- Reached double figures (15 pts vs. Nevada 1/9) for the third straight game.
- Led the team with 13 points & 9 rebounds at Utah State (1/14) setting a personal record of four straight games in double-figure scoring.
- Led the team in rebounds for the 8th time this season and reach double figure scoring, 13 pts at Air Force (1/22), for the seventh time this season.
- Was an efficient 4-of-5 from the floor for 8 pts vs. Wyoming (1/30).
- Scored in double figures for the 8th time this year with 12 pts vs. San Jose State (2/8).

- Scored in double figures in the four games from Jan. 4 (vs. CSU) to Jan. 14 (at USU), the longest such streak in his college career & his 55 points over that span (13.8 ppg) are the highest fourgame output of his career.
- Averages 12.0 rebounds per 40 minutes played for his career (420 rebs in 1,399 minutes). Has 30 blocked shots in the last 19 games (1.6/g), is averaging 1.4 per game this season and
- 94 career blocked shots rank No. 10 on the program's career list.
- His 44 total rebounds over the five games from Dec. 2 Dec. 22 are the most in a five game stretch in his college career.
- In two games at Air Force (1/22 & 1/24) went 6-of-8 (.750) from the floor while he averaged 9.0 pts & 5.0 rebs .
- In the last 10 games is shooting 56.3 percent (27-of-48).
- Had a streak of 11 straight games with at least one block, from Dec. 2, 2020 to Jan. 16, 2021, which equaled his career-best streak from Nov. 13-Dec. 28, 2019.

2020-21 GAME-BY-GAME STATISTICS FG 3FG FT O-D-R Opponent UC Irvine 4-7 0-0 1-3 3-2-5 St. Katherine 18 3-6 0-0 3-4 2-5-7 2-4 0-0 2-2 2-4-6 <u>Pepperdine</u> at Arizona State 27 7-12 0-2 3-4 4-11-15 RYII 24 2-2 0-0 4-5 1-2-3 vs. Saint Mary's 25 8-9 0-0 2-2 3-10-13 Colorado State 24 1-3 0-0 2-4 1-3-4 5-6 Colorado State 0-0 1-4 3-5-8 Nevada 26 4-7 0-0 8-10 1-6-7 28 6-11 0-0 3-6 4-2-6 <u>Nevada</u> at Utah State 6-9 0-0 1-2 at Utah State 1-5 0-0 1-5 2-3-5 at Air Force 16 5-6 0-0 3-5 3-4-7 13 0 at Air Force 14 1-2 0-0 3-5 1-2-3 Wyoming 2-4 0-0 0-0 0-5-5 Wyoming 4-5 0-0 0-0 1-0-1 vs. New Mexico (Forfeit) vs. New Mexico (Forfeit) San Jose State 22 5-11 0-0 2-3 7-2-9 San Jose State 20 2-4 0-0 0-2 1-4-5 4 1 0 0 at Fresno State 1-5 0-0 0-0 1-7-8 at Fresno State 1-1 0-0 1-2 0-1-1 0 2-3 0-0 1-2 0 0 **Boise State** 1-6-7 **Boise State** 21 4-7 0-0 0-0 2-1-3 8 0 0

MISCELLANEOUS STATS/SAN DIEGO STATE RECORD

2020-	21 Season		Career	
Category	Games	SDSU W/L	Games	SDSU W/L
Double-Figure Scoring	8	7-1	18	16-2
15-Point Games	4	4-0	5	5-0
Double-Doubles	2	2-0	5	5-0
10-Rebounding Games	2	2-0	9	9-0
Led SDSU in Scoring	2	1-1	3	2-1
Led SDSU in Rebounding	9	7-2	23	18-5
Led SDSU in Assists	0	0-0	0	0-0
One Turnover or Less	14	11-3	52	38-14

Consecutive Games	Current	Long
Double-Figure Scoring	-	4
Double-Figure Rebounding	-	2
Consecutive Games Played	23	47
Without Fouling Out	17	22
Scoring A Point	31	31*
One Turnover or Less	5	15

* - Denotes an active streak

MENSAH CARFER STATISTICS

MILIT	<u>Jaii vi</u>	ANLLN JIA																	
Year	G-GS	MinAvg.	FG-FGA	Pct.	3P-3PA	Pct.	FT-FTA	Pct.	OR	DR	Reb	Avg.	PF-D	AT	TO	BS	ST	Pts	Avg.
18-19	34-20	642-18.9	72-133	.541	0-0	.000	46-65	.708	80	107	187	5.5	94-4	20	22	39	9	190	5.6
19-20	13-13	263-20.2	37-60	.617	0-0	.000	16-25	.640	27	62	89	6.8	30-0	4	14	22	10	90	6.9
20-21	23-22	493-21.4	78-134	.582	0-3	.000	41-70	.586	47	97	144	6.3	56-1	12	29	33	14	197	8.6
TOTAL	70-55	1.399-20.0	187-327	.572	0-3	.000	103-160	.644	154	266	420	6.0	180-5	36	65	94	33	477	6.8

is one of two players in the MW who have recorded at least three blocks in a game this season (Utah State's Neemias Queta). Mensah has done it four times in the last 18 games.

SEASON/CAREER HIGHS Season Rebounds Season **Assists** Season Field Goals Season Field Goals Attempted **Three-Point Field Goals** Season **Three-Point FG Attempted** Free Throws Season **Free Throws Attempted Steals** Season **Blocked Shots** Season Minutes Played

Season



32 • DEREK MORHAR

GUARD • 6-5 • 165 • FRESHMAN - HS CALABASAS, CALIF. (CALABASAS HIGH)

Quick Hits

- Pronounced MORE-har.
- Earned high school team's Most Valuable Player as a senior, averaging 17.6 points and 5.5 rebounds, and was twice named the team's Most Improved Player (as a sophomore and a junior).
- A first-team All-Marmonte League performer and Ventura County Basketball Coaches Association all-county selection as a senior.
- Won the Marmonte League championship as a junior, with a 7-1 conference record and competed in the CIF Southern Section playoffs.

ZUZU-ZT GAME-BY-GAME STATISTICS												
Opponent	GS	MP	FG	3FG	FT	O-D-R	PF	TP	Α	TO	S	В
UCLA		DNP										
UC Irvine		DNP										
St. Katherine		DNP										
Pepperdine		DNP										
at Arizona State		DNT										
BYU		DNP										
vs. Saint Mary's		DNT										
Colorado State		DNP										
Colorado State		DNP										
Nevada		DNP										
Nevada		DNP										
at Utah State		DNT										
at Utah State		DNT										
at Air Force		DNT										
at Air Force		DNT										
Wyoming		DNP										
Wyoming		DNP										
vs. New Mexico (Forfeit)												
vs. New Mexico (Forfeit)												
San Jose State		DNP										
San Jose State		DNP										
at Fresno State		DNT										
at Fresno State		DNT										
Boise State		DNP										
Boise State		DNP										
at UNLV												

2020 21 CAME BY CAME STATISTICS

MISCELLANEOUS STATS/SAN DIEGO STATE RECORD

2020-	21 Season			
Category	Games	SDSU W/L	Games	SDSU W/L
Double-Figure Scoring	0	0-0	0	0-0
15-Point Games	0	0-0	0	0-0
Led SDSU in Scoring Led SDSU in Rebounding	0	0-0 0-0	0	0-0 0-0
Led SDSU in Assists	0	0-0	0	0-0
Multiple Three-Pointers	0	0-0	0	0-0
One Turnover or Less	0	0-0	0	0-0

Consecutive Games	Current	Long
Consecutive Games Played	-	
Without Fouling Out	-	
Scoring A Point	-	
At Least One Three-Pointer	-	
One Turnover or Less	-	

MORHAR CAREER STATISTICS

Year	G-GS	MinAvg.	FG-FGA	Pct.	3P-3PA	Pct.	FT-FTA	Pct.	OR	DR	Reb	Avg.	PF-D	AT	TO	BS	ST	Pts Avg.
20-21	0-0	0-0.0	0-0	.000	0-0	.000	0-0	.000	0	0	0	0.0	0-0	0	0	0	0	0 0.0 0-0

Points

Season 14 at Air Force (1/22/21) Career 14 at Air Force (1/22/21)

Rebounds

Season 7 vs. UC Irvine (11/27/20) Career 6 vs. Nevada (1/18/20) 6 vs. Grand Canyon (11/13/19)

Assists

Season Career 3 vs. Pepperdine (12/6/20) 3 vs. Pepperdine (12/6/20) 3 at UNLV (3/14/19) 3 at Utah State (2/26/19) 3 at Colorado State (2/12/19)

Field Goals

Eeason 5 at Air Force (1/22/21) Career 5 at Air Force (1/22/21)

Field Goals Attempted

Season 9 vs. UCLA (11/25/20) Career 9 vs. UCLA (11/25/20) 9 at BYU (11/9/19)

Three-Point Field Goals

Season 1 vs. Nevada (1/7/21) 1 vs. Pepperdine (12/6/20) Career 1 vs. Nevada (1/7/21) 1 vs. Pepperdine (12/6/20) 1 vs. UNLV (1/26/19)

1 vs. New Mexico (1/15/19) 1 vs. Brown (12/29/18)

Three-Point FG Attempted

Season 3 vs. Pepperdine (12/6/20) Career 3 vs. Pepperdine (12/6/20)

Free Throws

Season 4 at Air Force (1/22/21) 4 vs. UC Irvine (11/27/20) Career 4 at Air Force (1/22/21) 4 vs. UC Irvine (11/27/20) 4 vs. Brown (12/29/18)

Free Throws Attempted

Season 8 vs. UC Irvine (11/27/20)
Career 8 vs. UC Irvine (11/27/20)

<u>Steals</u>

Season 3 at Air Force (1/22/21) 3 vs. Brigham Young (12/18/20) Career 4 at Colorado State (2/12/19)

Blocked Shots

Season 2 vs. Nevada (1/9/21)
Career 2 vs. Nevada (1/9/21)
2 vs. Utah State (3/7/20)
2 at UNIV (3/14/19)
2 at Utah State (2/26/19)
2 vs. Air Force (1/30/19)
2 vs. CSUN (1/1/19)

Minutes Played

Season 25:45 vs. Pepperdine (12/6/20) Career 26 at Utah State (2/26/19) 26 vs. Nevada (2/20/19)



33 • AGUEK AROP

FORWARD ● 6-6 ● 220 ● JUNIOR - 2L OMAHA, NEB. (OMAHA SOUTH HIGH)

<u>Rankings</u>

MW - No. 13 - Offensive Rebounds (1.61/g)

Quick Hits

- Pronounced uh-GWUK uh-ROPE
- Appeared in 53 games, all off the bench, in his first two years.
- Totaled 133 rebounds in his first two seasons (671 minutes) for an average of 7.93 boards per 40 minutes played.
- Named the 2016 Nebraska Gatorade Player of the Year after leading Omaha South Prep to a Class
 A state title and a 28-1 record as a junior in high school.

Season Highlights

- Got his first career start vs. No. 22/21 UCLA (11/25) where he equaled career bests with 4 FG & 9 FGA. Reached double figures for the fist time in the last 39 games (10 pts. vs. New Mexico on 1.15.18)
- Led the team with 7 rebs. (3 Off, 4 Def). It was the first time in his 55-game career that he paced
 the team in the category for a game.
- Three assists led the team vs. Pepperdine (12/6), were a season-high and matched his career best.
- At Arizona State (12/10) had more offensive than defensive boards for the third time in four games.
- Set a season-best with three steals vs. Brigham Young (12/18).
- Nabbed more offensive than defensive rebounds (2-to-0) at Utah State.
- Returned to the starting line up at Utah State (1/16) after a four-game hiatus as a starter.
- Totaled a career-high 14 points and equaled a season-best with 3 steals at Air Force (1/22).
- Was an efficient 3-of-4 for 6 pts, grabbed 5 rebs and had a steal in 10 minutes vs. San Jose State (2/8).

Trending

- At Air Force (1/22 & 1/24) averaged 10.0 pts (7-of-9 FG, .778), totaled 5 offensive rebs, with 3 steals and a block.
 MISCELLANEOUS STATS/SAN DIEGO STATE RECORD
- Since the Colorado State game (1/4), a total of 11 contests, had gone 20-of-32 (.625) from the floor. In his first six appearances of the year he was 11-of-33 (.333) on field goal attempts.
- In 8-of-18 appearances this season he has recorded more offensive than defensive rebounds.
- In his last 38 games has 55 offensive & 40 defensive rebounds.
- Is the only player on the team with more offensive (29) than defensive rebounds (16) in 2020-21.

Opponent	GS	MP	FG	3FG	FT	O-D-R	PF	TP	Α	то	s	В
UCLA	*	24	4-9	0-2	2-2	3-1-4	2	10	1	0	0	0
UC Irvine	*	23	0-3	0-0	4-8	3-4-7	4	4	7	1	1	0
St. Katherine		INJ							_	•		_
Pepperdine	*	26	3-7	1-3	1-2	3-1-4	3	8	3	1	2	0
at Arizona State	*	18	2-4	0-0	0-3	2-1-3	3	4	2	4	0	0
BYU	*	21	1-5	0-2	0-0	2-2-4	1	2	0	3	3	0
vs. Saint Mary's	*	19	1-5	0-1	0-0	0-0-0	0	2	1	0	0	0
Colorado State		DND										
Colorado State		6	1-2	0-0	0-0	0-0-0	3	2	0	2	1	0
Nevada		8	2-3	1-2	0-0	0-1-1	0	5	1	0	0	0
Nevada		15	3-4	0-0	0-0	0-0-0	2	6	0	0	1	2
at Utah State		20	1-4	0-2	0-1	2-0-2	2	2	0	2	0	0
at Utah State	*	13	0-1	0-0	0-0	0-3-3	3	0	1	1	1	0
at Air Force		10	5-5	0-0	4-6	2-0-2	1	14	0	0	3	1
at Air Force		11	2-4	0-0	2-2	3-0-3	3	6	0	1	0	0
Wyoming		DND										
Wyoming		DND										
vs. New Mexico (Forfeit)												
vs. New Mexico (Forfeit)												
San Jose State		10	3-4	0-0	0-2	5-0-5	3	6	0	0	1	0
San Jose State		19	2-3	0-1	0-2	3-3-6	4	4	1	0	0	0
at Fresno State		DND										
at Fresno State		7	1-1	0-0	2-2	0-0-0	2	4	0	0	0	0
Boise State		5	0-1	0-0	0-0	0-0-0	1	0	0	0	0	0
Boise State		5	1-2	0-0	0-0	1-0-1	3	2	0	1	0	0
at UNLV												

MISCELLANEOUS STATS/ SAN DIEGO STATE KECOKD													
2020-	21 Season		Career										
Category	Games	SDSU W/L	Games	SDSU W/L									
Double-Figure Scoring	2	2-0	4	3-1									
15-Point Games	0	0-0	0	0-0									
Led SDSU in Scoring	0	0-0	0	0-0									
Led SDSU in Rebounding	2	1-1	2	1-1									
Led SDSU in Assists	1	1-0	3	2-1									
Multiple Steals	3	2-1	5	4-1									
One Turnover or Less	14	13-1	55	40-15									

Consecutive Games	Current	Lon
Consecutive Games Played	3	1
Without Fouling Out	69	69
Scoring A Point	1	1
One Turnover or Less	8	1

^{* -} Denotes an active streak

VBU	D CA	DEED	CTAT	ISTICS
ANU	LA			

AIVU	CAN	<u>iln Jiaii</u>	<u> </u>																
Year	G-GS	MinAvg.	FG-FGA	Pct.	3P-3PA	Pct.	FT-FTA	Pct.	OR	DR	Reb	Avg.	PF-D	ΑT	TO	BS	ST	Pts	Avg.
18-19	31-0	453-14.6	37-83	.446	3-15	.200	19-31	.613	34	49	83	2.7	48-1	30	26	18	17	96	3.1
19-20	22-0	218-9.9	32-64	.500	0-6	.000	5-8	.625	26	24	50	2.3	23-0	8	13	5	8	69	3.1
20-21	18-7	260-14.4	32-67	.478	2-13	.154	15-30	.500	29	16	45	2.5	40-0	12	16	3	13	81	4.5
TOTAL	71-7	931-13.1	101-214	.472	5-34	.147	39-69	.565	89	89	178	2.5	111-1	50	55	26	38	246	3.5

SEASON/CAREER HIGHS Season Rebounds Season **Assists** Season Field Goals Season **Field Goals Attempted Three-Point Field Goals** Season **Three-Point FG Attempted** Season **Free Throws Free Throws Attempted Steals** Season **Blocked Shots**

Minutes Played

1:19 vs. San Jose State (2/8/21)



42 • TRISTON BROUGHTON

GUARD • 6-4 • 190 • FRESHMAN - HS LADERA RANCH, CALIF. (TESORO HIGH)

Quick Hits

- Twin brother Tyler is a member of the San Diego State men's basketball team.
- A member of the 2019-20 practice squad, helping the team to a 30-2 record, its 12th MW crown and as high as a No. 4 ranking before ending the season at No. 6.
- Named an All-Sea View League performer as a sophomore, junior and senior.
- Helped lead the team to the Sea View League championship as a senior (2018-19) averaging 17.0
 points, 6.0 rebounds and 4.0 assists per game.
- Competed in the CIF Southern Section playoffs in each of his three varsity seasons.
- Member of the championship team at the 2018 So Cal Elite Gary Raya Classic where he earned all-tournament honors.
- A three-year team captain.
- Son of former NBA player Chris Mills.

Season Highlights

- Made his career debut vs. St. Katherine (12/2).
- Made the second appearance of his career vs. Wyoming (1/28).
- Appeared in back-to-back games for the first time in his career vs. Wyoming on 1/28 & 1/30.

Trendina

 Appeared in three straight games - vs. Wyoming (1/28) to vs. San Jose State (2/8) - the longest such streak in his college career.

	2020	-21 0	AM	E-BY-	GAN	NE STA	TIST	ICS				
Opponent	GS	MP	FG	3FG	FT	O-D-R	PF	TP	Α	TO	S	В
UĆĹA		DNP										
UC Irvine		DNP										_
St. Katherine		1	0-0	0-0	0-0	0-0-0	0	0	0	0	0	0
Pepperdine		DNP										
at Arizona State		DNT										
BYU		DNP										_
vs. Saint Mary's		DNT										
Colorado State		DNP										
Colorado State		DNP										
<u>Nevada</u>		DNP										
Nevada		DNP										_
at Utah State		DNT										
at Utah State		DNT										
at Air Force		DNT										
at Air Force		DNT										
Wyoming		1_	0-0	0-0	0-0	0-0-0	0	0	0	0	0	0
Wyoming		0+	0-0	0-0	0-0	0-0-0	0	0	0	0	0	0
vs. New Mexico (Forfeit)												
vs. New Mexico (Forfeit)												
San Jose State		1_	0-0	0-0	0-0	0-0-0	0	0	0	0	0	0
San Jose State		DNP										_
at Fresno State		DNT										
at Fresno State		DNT										
Boise State		DNP										
Boise State		DNP										_
at UNLV												_

MISCELLANEOUS	STATS/SA	IN DIEGO STAT	E RECORD	
	21 Season		Career	
Category	Games	SDSU W/L	Games	SDSU W/I
Double-Figure Scoring	0	0-0	0	0-0
15-Point Games	0	0-0	0	0-0
Led SDSU in Scoring	0	0-0	0	0-0
Led SDSU in Rebounding	0	0-0	0	0-0
Led SDSU in Assists	0	0-0	0	0-0
Multiple Three-Pointers	0	0-0	0	0-0
One Turnover or Less	3	3-0	3	3-0
Consecutive Games	Current	Long		
c o pl l				

Consecutive Games	Current	Long
Consecutive Games Played	-	3
Without Fouling Out	4	4*
Scoring A Point	-	
At Least One Three-Pointer	-	
One Turnover or Less	4	4*

TDICTON		LITON CADE	R STATISTICS
IKISIUN	DKUUU	INIUN CAKEI	CJIICHAIC A.

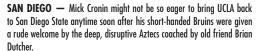
11/15	I VII PI	10001110	II SUITE	<u> </u>	111011140														
Year	G-GS	MinAvg.	FG-FGA	Pct.	3P-3PA	Pct.	FT-FTA	Pct.	OR	DR	Reb	Avg.	PF-D	AT	TO	BS	ST	Pts	Avg.
20-21	4-0	3-0.8	0-0	.000	0-0	.000	0-0	.000	0	0	0	0.0	0-0	0	0	0	0	0	0.0



GAME 1

San Diego State 73 No. 22/21 UCLA 58

Nov. 25, 2020 | San Diego, Calif. Vieias Arena | Att: 0



Matt Mitchell and Jordan Schakel scored 15 points apiece and SDSU used a suffocating defense and 3-point shots to humble 22nd-ranked UCLA 73-58 on Wednesday night in the season opener for both teams.

Mitchell and Schakel hit 3s early in the second half to open a 40-28 lead and the Aztecs dominated the rest of the way at empty Viejas Arena. Aguek Arop and Terrell Gomez scored 10 points each for San Diego State, which was 30-2 last season and expecting its highest seed ever in the NCAA Tournament before it was canceled due to the coronavirus pandemic.

UCLA, which played on SDSU's home court for the first time since December 1991, was without key players Jalen Hill and transfer Johnny Juzang. Chris Smith, the Bruins' only senior, committed his fourth foul midway through the second half and came out — and then fouled out with 4:47 to go. He scored 10 points, none after halftime.

Jaime Jacquez Jr. had 17 points for UCLA, and Cody Riley added 14 points and 12 rebounds.

The game was part of a multi-team event that also includes Pepperdine and UC Irvine. UCLA and SDSU had been scheduled to play in a bubble in Orlando, but it fell apart. Longtime pals Dutcher and Cronin quickly put together this event.

Mitchell and Schakel each hit three 3-pointers, and the Aztecs, picked to repeat as Mountain West Conference regular-season champions, went 9 of 23 from behind the arc.

The Bruins, who went 19-12 last year and were picked to win the Pac-12 this season, played well for the first eight minutes before SDSU's defense began to take its toll.

Mitchell hit a jumper to start an 8-0 run midway through the first half that gave the Aztecs a 23-19 lead. Joshua Tomiac made a jumper and fellow senior transfer Gomez hit two free throws before Nathan Mensah sank a baseline jumper.

UCLA ended a six-minute drought when Smith made a one-handed jumper.

Jacquez made a layup to pull the Bruins to 30-28 and was fouled, but missed the free throw. Arop hit a layup and two free throws in the final minute for a 34-28 halftime lead.

QUOTABLE

"I just think we have great depth," Dutcher said. "We used a lot of guys, 10 guys, and we don't drop off much. This might be as deep a team as we've ever had. UCLA was short-handed. They were missing two players, potentially two starters, so I just think we wore them down. We picked them up full court the entire game and I think we just wore them down to the point where maybe they were on tired legs by the end of the game."

UCLA		FG	3FG	FT	R	F	TP	Α	TO	S	В	MP
Jaquez Jr.	*	6-10	3-5	2-3	6	3	17	0	4	0	0	36
Riley	*	3-7	0-0	8-13	12	3	14	_1_	3	1	0	31
Smith	*	3-7	2-3	2-2	0	5	10	3	2	0	0	27
Campbell	*	3-9	0-5	3-4	0	3	9	4	3	0	0	34
Bernard	*	0-2	0-2	2-2	5	2	2	0	0	0	0	26
Singleton		2-6	2-5	0-0	- 1	1	6	1	1	0	0	26
Kyman		0-2	0-1	0-0	- 1	0	0	-1	0	0	1	- 11
Nwuba		0-0	0-0	0-0	- 1	- 1	0	0	- 1	1	0	6
Clark		0-0	0-0	0-0	0	0	0	0	0	0	0	3
TEAM					2				1			
Totals		17-43	7-21	17-24	28	18	58	10	15	2	1	200
San Diego	Sta	te FG	3FG	FT	R	F	TP	Α	TO	S	В	MP
Schakel	*	4-8	3-5	4-4	3	3	15	0	0	0	0	32
Mitchell	*	6-15	3-7	0-1	2	3	15	2	3	0	2	31
Arop	*	4-9	0-2	2-2	4	2	10	_1_	0	0	0	23
Pulliam	*	3-6	1-2	1-2	4	2	8	6	2	0	0	28
Manage L												
Mensah	*	2-5	0-1	0-0	7	4	4	1	0	1	1	19
Gomez	*	2-5 3-7	0-1 2-4	0-0 2-2	7 1	4	4 10	<u>1</u>	<u>0</u> 3	0	<u>l</u>	19 20
	*				7 1 3							
Gomez	*	3-7	2-4	2-2	i	1	10	2	3	0	i	20
Gomez Tomaic	*	3-7 4-5	2-4 0-1	2-2 1-1	1	1 4	10	2	3	0	1	20 15
Gomez Tomaic Johnson	*	3-7 4-5 1-2	2-4 0-1 0-0	2-2 1-1 0-0	3 3	1 4 0	10 9 2	1 2	3 0 0	0 0 1	1 0	20 15 13
Gomez Tomaic Johnson Seiko	*	3-7 4-5 1-2 0-1	2-4 0-1 0-0 0-1	2-2 1-1 0-0 0-0	1 3 3 3	1 4 0	10 9 2 0	2 1 2	3 0 0	0 0 1 0	1 0 0	20 15 13 17

Halftime: San Diego State 34, UCLA 28. FG%: San Diego State 46.6, UCLA 39.5. 3FG%: San Diego State 39.1, UCLA 33.3. FT%: San Diego State 83.3, UCLA 70.5. Officials: Randy McCall, Verne Harris, Eric Curry. Technicals: none.



GAME 2

San Diego State 77 UC Irvine 58

Nov. 27, 2020 | San Diego, Calif. Viejas Arena | Att.: 0

SAN DIEGO — Keshad Johnson came off the bench to tally 14 points to carry San Diego State to a 77-58 win over UC Irvine on Friday.

Johnson scored 13 of his career-high 14 points in the second half on three 3-ptrs, also a career-best, a pair of free throws and a thunderous dunk. In addition to his point output the native of Oakland, Calif., had four rehounds and a steal.

After defeating No. 22/21 UCLA 73-58 two nights earlier, the Aztecs took a little time to get going against the Anteaters.

UC Irvine led by as many as three points four times in the first 17 minutes and San Diego State didn't get more than a one-point advantage until a Trey Pulliam three with 2:55 to play in the half. The hoop sparked a 9-0 run and sent the teams to the intermission with SDSU up 34-25.

Matt Mitchell scored seven of his 11 points in the game, in the first 20 minutes for San Diego State (2-0). Pulliam also finished the half with seven points. Aquek Aroo added seven rebounds.

Returning to the floor after the break, the Aztecs pushed the lead to double digits in the first two minutes of the second half and never looked back. Within seven minute the lead was up to 25 and the game was completed with SDSU ahead by 19 points.

The third stinglest defense last season, allowing just 59.5 points per game, has picked up right where it left off giving up 58 points in each of its first two game.

Jordan Schakel scored only 3 points despite coming into the contest as the Aztecs' second leading scorer at 15.0 points per game. He shot 20% from behind the arc (1 of 5).

Brad Greene had 11 points and three assists for the Anteaters (0-2). Dawson Baker added 10 points. Collin Welp had 10 points.



GAME 3

San Diego State 83 St. Katherine 41

Dec. 2, 2020 | San Diego, Calif. Viejas Arena | Att.: 0

SAN DIEGO — San Diego State's recorded its third straight victory to open the 2020-21 season on Wednesday night defeating the University of St. Katherine Firebirds, 83-41, at Steve Fisher Court at Viejas Arena.

SDSU had four players in double-digits, led by Jordan Schakel, who posted game-highs of 16 points and four steals, while Terrell Gomez followed closely with 13 points, including 3-for-5 clip from beyond the arc. Gomez has 300 three-pointers for his career, which ranks second in the nation among active players.

Freshman Keith Dinwiddie Jr. finished with a career-high 12 points on four threes of his own and Matt Mitchell reached double figures for the 59th time in a Scarlet and Black uniform with 10 points.

SDSU outscored the undersized Firebirds by 16 points in the paint (26-10) as well as 11 points on the fast-break (15-4) to help key the victory. In addition, the Aztecs tallied 26 points off 17 Firebirds turnovers and maintained a 40-35 edge in rebounds, including a 36-27 edge on the defensive glass. The Aztecs bench finished with 29 points, marking the third time in as many games this season the bench has scored more than 20 points in a game.

Individually, Nathan Mensah led all players with seven rebounds, while Joshua Tomaic added six boards in the win.

Both SDSU and USK got off to a sluggish start, shooting a combined 13.3 percent from the floor (2-15) during the first four minutes and change, with each side making just one field goal.

After a pair of Mitchell free throws, the Firebirds (1-0) hit consecutive threes and forged their biggest lead of the game at 8-4. Shortly thereafter, Dinwiddie answered with the first of his four buckets, while Keshad Johnson followed with a dunk to put San Diego State on top 9-8.

The Firebirds moved back in front 11-9, at the 12:51 mark of the half, on a three pointer and less than a minute later, Johnson converted an old-fashioned three-point play, sparking the Aztecs' 39-2 outburst

Katherine was held to just five more points in the half, and the Aztecs held a 48-16 advantage at intermission.

SDSU continued to pad its lead in the second half, fashioning its biggest advantage of the evening at 79-30 after a three-pointer by Mitchell with 6:42 remaining.

UC Irvine	FG	3FG	FT	R	F	TP	Α	TO	S	В	MP
Butler *	3-5	1-1	1-2	4	2	8	4	4	0	0	22
Welp *	4-5	1-1	1-2	4	2	10	1	1	0	0	23
Greene *	5-8	0-0	1-2	8	3	-11	3	2	0	2	22
Lee *	0-2	0-2	0-0	2	2	0	2	4	0	0	22
Artest *	0-4	0-2	0-0	3	2	0	0	1	0	0	16
Henry	3-4	0-1	1-2	3	1	7	2	0	0	1	19
Baker	4-9	1-5	1-2	0	0	10	1	_1_	0	0	20
<u>Johnson</u>	1-2	0-0	1-2	2	4	3	0	2	_1_	2	6
<u>Tshimanga</u>	1-2	0-0	0-0	4	0	2	0	3	0	0	16
Davis	2-6	2-6	1-2	4	2	7	1	3	1	0	12
<u>Ujadughele</u>	0-1	0-0	0-0	0	0	0	0	1	0	0	16
Ruck	0-0	0-0	0-0	1	0	0	0	1	0	0	6
TEAM				3				2			4
Totals	23-48	5-18	7-14	38	19	58	14	25	2	5	200
San Diego Sto		3FG	FT	R	F	TP	A	TO	S	В	MP
Mitchell *	3-8	1-4	4-4	4	_1_		2	0	2	0	25
Mensah *	4-7	0-0	1-3	5	2	9	1	0	1	0	19
Arop *	0-3	0-0	4-8	7	4	4	2	_1_	_1_	0	23
Pulliam *	4-6	1-2	0-1	2	0	9	1	0	0	0	22
Schakel *	1-7	1-5	0-0	2	2	3	1	1	1	0	24
<u>Johnson</u>	4-8	3-5	3-4	4	0	14	0	1	1	0	17
<u>Tomaic</u>	2-4	1-3	0-0	1_	3	5	3	3	1	0	17
<u>Seiko</u>	1-4	1-2	0-0	2	3	3	2	1_	1_	0	12
Gomez	2-5	2-5	2-2	0	0	8	1	1	2	0	16
Butler	2-5	1-2	0-0	0	2	5	_1_	_1_	1	0	16
Dinwiddie Jr.	2-4	2-3	0-0	0	0	6	0	0	0	0	4
Evans	0-1	0-1	0-0	0	1	0	0	0	0	0	3
Alger	0-0	0-0	0-0	0	0	0	0	0	0	0	1
Barnett	0-0	0-0	0-0	1	0	0	0	1	0	0	1
TEAM				3				0			
Totals	27-58	9-23	10-12	34	21	73	16	10	5	2	200

Halftime: San Diego State 34, UC Irvine 25 FG%: UC Irvine 47.9, San Diego State 40.3. 3FG%: San Diego State 40.6, UC Irvine 27.8. FT%: San Diego State 63.6, UC Irvine 50.0. Officials: Randy McCall, Eric Curry, Deldre Carr. Technicals: Russell Turner (UC Irvine coach).

St. Katherine	FG	3FG	H	R	_ F	IP.	A	10	- 5	В	MP
Fleming *	1-7	1-4	0-0	2	3	3	1	2	0	0	25
Fields *	3-6	0-1	0-0	4	3	6	2	2	0	0	23
Robinson Jr. *	2-11	1-5	0-0	3	1	5	2	0	0	0	21
Coleman *	0-4	0-2	0-1	4	1	0	2	5	1	0	26
Hernandez Jr *	4-9	4-7	0-0	4	1	12	1	2	0	0	23
Meza	0-2	0-2	0-0	2	3	0	2	1	0	0	14
Jackson	1-7	0-2	4-5	1	1	6	1	3	0	0	20
Stanford	0-1	0-0	0-0	3	2	0	0	1	0	0	9
Funk	0-0	0-0	0-0	2	1	0	1	0	0	0	11
Rhodes	2-5	1-2	2-2	2	1	7	1	0	0	0	12
Penn	0-2	0-0	0-0	2	0	0	0	0	1	0	10
Kleiner	1-2	0-1	0-0	0	2	2	0	1	0	0	3
Fukuda	0-0	0-0	0-0	0	0	0	0	0	0	0	1
Vu	0-0	0-0	0-0	0	0	0	0	0	0	0	1
TEAM				5				0			
Totals	14-56	7-26	6-8	34	19	41	13	17	2	0	200
San Diego Sta	te FG	3FG	FT	R	F	TP	Α	TO	S	В	MP

o Stat	e FG	3FG	FT	R	- 1	TP	Α	TO	- 5	В	MP
*	2-5	1-3	5-8	4	4	10	3	4	1	1	18
*	3-6	0-0	3-4	7	0	9	0	0	0	1	18
*	5-7	3-5	0-0	3	3	13	2	0	1	0	23
*	3-6	0-1	0-0	1	0	6	4	0	4	0	20
*	4-8	3-6	5-5	3	1	16	1	1	2	0	22
	4-6	0-2	1-1	5	1	9	2	- 1	0	1	19
	0-4	0-3	0-0	4	0	0	1	- 1	2	0	16
	1-1	0-0	4-4	3	3	6	1	0	1	0	14
Jr.	4-9	4-8	0-0	1	1	12	0	1	0	0	16
	0-0	0-0	0-0	6	2	0	0	0	1	0	18
	1-3	0-1	0-0	1	0	2	0	0	0	0	5
	0-0	0-0	0-0	0	0	0	0	- 1	0	0	4
	0-1	0-0	0-0	0	0	0	1	0	0	0	4
Ty	0-0	0-0	0-0	0	0	0	0	0	0	0	1
. Tr	0-0	0-0	0-0	0	0	0	0	0	0	0	1
				2				0			
	27-56	11-29	18-22	40	15	83	15	9	12	3	200
	* * * * * * Tr	* 2.5 * 3.6 * 5.7 * 3.6 * 0.4	* 2.5 1.3 * 3.6 0.0 * 5.7 3.5 * 3.6 0.1 * 4.8 3.6 4.6 0.2 0.4 0.3 1.1 0.0 Ir. 4.9 4.8 0.0 0.0 1.3 0.1 0.0 0.0 0.1 0.0 0.1 0.0	* 2-5 1-3 5-8 * 3-6 0-0 3-4 * 5-7 3-5 0-0 * 3-6 0-1 0-0 * 4-8 3-6 5-5 4-6 0-2 1-1 0-4 0-3 0-0 1-1 0-0 4-4 IL 4-9 4-8 0-0 0-0 0-0 0-0 1-3 0-1 0-0 0-0 0-0 0-0 Ty 0-0 0-0 0-0 Tr 0-0 0-0	* 2.5 1.3 5.8 4 * 3.6 0.0 3.4 7 * 5.7 3.5 0.0 3 * 3.6 0.1 0.0 1 * 4.8 3.6 5.5 3 4.6 0.2 1.1 5 0.4 0.3 0.0 4 1.1 0.0 4.4 3 It. 4.9 4.8 0.0 1 0.0 0.0 0.0 0.0 6 1.3 0.1 0.0 1 0.0 0.0 0.0 0.0 1 0.0 0.0 0.0 0.0 0 Iy 0.0 0.0 0.0 0.0 Ir 0.0 0.0 0.0 0.0 Ir 0.0 0.0 0.0 0.0 0.0 Ir 0.0 0.0 0.0 0.0 0.0 Z	* 2.5 1.3 5.8 4 4 * 3.6 0.0 3.4 7 0 * 5.7 3.5 0.0 3 3 * 5.7 3.5 0.0 1 0.0 1 * 4.8 3.6 5.5 3 1 4.6 0.2 1.1 5 1 0.4 0.3 0.0 4 0 1.1 0.0 4.4 3 3 It. 4.9 4.8 0.0 1 1 0.0 0.0 0.0 6 2 1.3 0.1 0.0 1 0 0.0 0.0 0.0 0.0 0 0.0 0.0 0.0 0.0 0	* 2.5 1.3 5.8 4 4 10 * 3.6 0.0 3.4 7 0 9 * 5.7 3.5 0.0 3 3 13 * 3.6 0.1 0.0 1 0.0 1 0 6 * 4.8 3.6 5.5 3 1 16 4.6 0.2 1.1 5 1 9 0.4 0.3 0.0 4 0 0 1.1 0.0 44 3 3 6 It. 4.9 4.8 0.0 1 1 1 12 0.0 0.0 0.0 6 2 0 1.3 0.1 0.0 1 0 0 2 0.0 0.0 0.0 0 0 0 0 0 1.1 0.0 0.0 0 0 0 0 0 1.1 0.0 0.0 0 0 0 0 0 1.1 0.0 0.0 0 0 0 0 0 1.1 0.0 0.0 0 0 0 0 0 1.1 0.0 0.0 0 0 0 0 0 1.1 0.0 0.0 0 0 0 0 0 1.1 0.0 0.0 0 0 0 0 0 1.1 0.0 0.0 0 0 0 0 0 1.1 0.0 0.0 0 0 0 0 0 1.1 0.0 0.0 0 0 0 0 0 1.2 0.0 0.0 0 0 0 0 0 1.3 0.0 0.0 0 0 0 0 0 0 1.4 0.0 0.0 0 0 0 0 0 0 1.5 0 0 0.0 0 0 0 0 0 0 0 1.5 0 0 0 0 0 0 0 0 0 0 0 1.5 0 0 0 0 0 0 0 0 0 0 0 1.5 0 0 0 0 0 0 0 0 0 0 0 0 1.5 0 0 0 0 0 0 0 0 0 0 0 0 1.5 0 0 0 0 0 0 0 0 0 0 0 0 0 1.5 0 0 0 0 0 0 0 0 0 0 0 0 0 0 1.5 0 0 0 0 0 0 0 0 0 0 0 0 0 0 1.5 0 0 0 0 0 0 0 0 0 0 0 0 0 0 1.5 0 0 0 0 0 0 0 0 0 0 0 0 0 0 0 1.5 0 0 0 0 0 0 0 0 0 0 0 0 0 0 0 1.5 0 0 0 0 0 0 0 0 0 0 0 0 0 0 0 0 1.5 0 0 0 0 0 0 0 0 0 0 0 0 0 0 0 0 0 1.5 0 0 0 0 0 0 0 0 0 0 0 0 0 0 0 0 0 0 0	* 2.5 1.3 5.8 4 4 10 3 * 3.6 0.0 3.4 7 0 9 0 * 5.7 3.5 0.0 3 3 13 23 * 3.6 0.1 0.0 1 0 6 4 * 4.8 3.6 5.5 3 1 16 1 4.6 0.2 1.1 5 1 9 2 0.4 0.3 0.0 4 0 0 1 1.1 0.0 4.4 3 3 6 1 II. 4.9 4.8 0.0 1 1 12 0 0.0 0.0 0.0 6 2 0 0 1.3 0.1 0.0 1 0 2 0 0.1 0.0 0.0 0 0 0 0 0 0 1.1 0.0 0.0 0 0 0 0 0 0 1.3 0.1 0.0 0 0 0 0 0 0 0 1.5 0.0 0.0 0.0 0 0 0 0 0 1.7 0.0 0.0 0.0 0 0 0 0 0 1.7 0.0 0.0 0.0 0 0 0 0 0 1.7 0.0 0.0 0.0 0 0 0 0 0 1.7 0.0 0.0 0.0 0 0 0 0 0 1.7 0.0 0.0 0.0 0 0 0 0 0 0 1.7 0.0 0.0 0.0 0 0 0 0 0 0 1.7 0.0 0.0 0.0 0 0 0 0 0 0 0 1.7 0.0 0.0 0.0 0 0 0 0 0 0 0 1.7 0.0 0.0 0.0 0 0 0 0 0 0 0 0 1.7 0.0 0.0 0.0 0 0 0 0 0 0 0 0 1.7 0.0 0.0 0.0 0 0 0 0 0 0 0 0 0 1.7 0.0 0.0 0.0 0 0 0 0 0 0 0 0 0 0 1.7 0.0 0.0 0.0 0 0 0 0 0 0 0 0 0 0 0 0 0	* 2.5 1.3 5.8 4 4 10 3 4 * 3.6 0.0 3.4 7 0 9 0 0 * 5.7 3.5 0.0 3 3 13 2 0 * 3.6 0.1 0.0 1 0 0 1 0 6 4 0 * 4.8 3.6 5.5 3 1 16 1 1 4.6 0.2 1.1 5 1 9 2 1 0.4 0.3 0.0 4 0 0 1 1 1.1 0.0 4.4 3 3 6 1 0 It. 4.9 4.8 0.0 1 1 1 12 0 1 0.0 0.0 0.0 6 2 0 0 0 1.3 0.1 0.0 1 1 0 2 0 0 0.0 0.0 0.0 0 0 0 0 0 0 0.1 0.0 0.0 0 0 0 0 0 1 0.1 0.0 0.0 0 0 0 0 0 0 0 Ty 0.0 0.0 0.0 0 0 0 0 0 Tr 0.0 0.0 0.0 0 0 0 0 0 Tr 0.0 0.0 0.0 0 0 0 0 0 0 Tr 0.0 0.0 0.0 0 0 0 0 0 0 Tr 0.0 0.0 0.0 0 0 0 0 0 0 Tr 0.0 0.0 0.0 0 0 0 0 0 0 Tr 0.0 0.0 0.0 0 0 0 0 0 0 Tr 0.0 0.0 0.0 0 0 0 0 0 0 Tr 0.0 0.0 0.0 0 0 0 0 0 0 0 Tr 0.0 0.0 0.0 0 0 0 0 0 0 0 Tr 0.0 0.0 0.0 0 0 0 0 0 0 0 Tr 0.0 0.0 0.0 0 0 0 0 0 0 0 Tr 0.0 0.0 0.0 0 0 0 0 0 0 0 Tr 0.0 0.0 0.0 0 0 0 0 0 0 0 Tr 0.0 0.0 0.0 0 0 0 0 0 0 0 Tr 0.0 0.0 0.0 0 0 0 0 0 0 0 0 Tr 0.0 0.0 0.0 0 0 0 0 0 0 0 0 Tr 0.0 0.0 0.0 0 0 0 0 0 0 0 0 Tr 0.0 0.0 0.0 0 0 0 0 0 0 0 0 0 Tr 0.0 0.0 0.0 0 0 0 0 0 0 0 0 0 Tr 0.0 0.0 0.0 0 0 0 0 0 0 0 0 0 0 Tr 0.0 0.0 0.0 0 0 0 0 0 0 0 0 0 0 Tr 0.0 0.0 0.0 0 0 0 0 0 0 0 0 0 0 0 Tr 0.0 0.0 0.0 0 0 0 0 0 0 0 0 0 0 0 0 0	* 2.5 1.3 5.8 4 4 10 3 4 1 * 3.6 0.0 3.4 7 0 9 0 0 0 * 5.7 3.5 0.0 3 3 13 2 0 1 * 3.6 0.1 0.0 1 0 6 4 0 4 * 4.8 3.6 5.5 3 1 16 1 1 2 4.6 0.2 1.1 5 1 9 2 1 0 0.4 0.3 0.0 4 0 0 1 1 2 1.1 0.0 4.4 3 3 6 1 0 1 It. 4.9 4.8 0.0 1 1 12 0 1 0 0.0 0.0 0.0 0 6 2 0 0 0 1 1.3 0.1 0.0 1 0 0 0 0 0 0 0 0 0.0 0.0 0.0 0.0 0 0 0	* 2.5 1.3 5.8 4 4 10 3 4 1 1 * 3.6 0.0 3.4 7 0 9 0 0 0 1 * 5.7 3.5 0.0 3 3 13 2 0 1 0 * 3.6 0.1 0.0 1 0 0 6 4 0 4 0 * 4.8 3.6 5.5 3 1 16 1 1 2 0 4.6 0.2 1.1 5 1 9 2 1 0 1 0.4 0.3 0.0 4 0 0 1 1 2 0 1.1 0.0 4.4 3 3 6 1 0 1 0 0 1 1.1 0.0 4.4 3 3 6 1 0 1 0 0 II. 4.9 4.8 0.0 1 1 12 0 1 0 0.0 0.0 0.0 6 2 0 0 0 1 0 0.0 0.0 0.0 0 0 0 0 0 0 0 1.3 0.1 0.0 0 0 0 0 0 0 0 0 1.5 0.0 0.0 0.0 0 0 0 0 0 0 1.7 0.0 0.0 0.0 0 0 0 0 0 0 1.7 0.0 0.0 0.0 0 0 0 0 0 1.7 0.0 0.0 0.0 0 0 0 0 0 0 1.7 0.0 0.0 0.0 0 0 0 0 0 0 1.7 0.0 0.0 0.0 0 0 0 0 0 0 0 1.7 0.0 0.0 0.0 0 0 0 0 0 0 0 1.7 0.0 0.0 0.0 0 0 0 0 0 0 0 0 1.7 0.0 0.0 0.0 0 0 0 0 0 0 0 0 1.7 0.0 0.0 0.0 0 0 0 0 0 0 0 0 0 1.7 0.0 0.0 0.0 0 0 0 0 0 0 0 0 0 0 1.7 0.0 0.0 0.0 0 0 0 0 0 0 0 0 0 0 0 0 1.7 0.0 0.0 0.0 0 0 0 0 0 0 0 0 0 0 0 0 0

Halftime: San Diego State 48, St. Katherine 16. FG%: San Diego State 48.2, St. Katherine 25.0. 3FG%: San Diego State 37.9, St. Katherine 26.9. FT%: San Diego State 81.8, St. Katherine 75.0 Officials: D.G. Nelson, Rick O'Neill, Daryl Gelinas. Technicals: none.



GAME 4 San Diego State 65 Pepperdine 60

Dec. 6, 2020 | San Diego, Calif. Viejas Arena | Att.: 0

SAN DIEGO — The San Diego State men's basketball team used a 24-4 run midway through the second half to erase a 16-point deficit and defeat the Pepperdine Waves, 65-60 on Sunday afternoon at Steve Fisher Court at Vieias Arena.

Jordan Schakel led the offense for the Aztecs (4-0) with 17 points, Matt Mitchell finished with 13 and Joshua Tomaic totaled 10 points.

Down 47-31 with 16:16 left in the game, Tomaic, Schakel and Mitchell combined to score 21 of the team's 24 points in a 12:37 span to erase the Waves (2-2) lead and forge a four-point advantage, which they would not relinquish en route to the five-point win.

San Diego State returns to action on Thursday, Dec. 10 at Arizona State. The Aztecs and Sun Devils are scheduled to tip off at 7 p.m. PT.

<u>Pepperdine</u> Edwards 8-18 5-9 Chukwuka 30 3-10 0-5 4-4 10 40 Ross Smith 6-9 0-1 0-1 12 26 Ball Polk Jr. 0-2 0-0 0-0 14 Dena 0-0 TEAM 23-54 7-21 7-10 27 23 60 200 Totals 14 San Diego State Mitchell 4-10 0-0 21 3-7 1-2 26 Arop 1-3 28 Pulliam 0-3 0-1 2-3 Schakel 31 Johnson 0-0 Seiko 0-1 0-1 6-8 20 1-7 22 Gomez 0-5 0-0 0-0 0-0 0-0 Tomaio 0-1 10 TEAM 2-19 21-31 18 65 11 15 11 38

Halftime: Pepperdine 34, San Diego State 20. FG%: Pepperdine 42.6, San Diego State 42.0. 3FG%: Pepperdine 33.3, San Diego State 10.5. FT%: Pepperdine 70.0, San Diego State 67.7. Officials: Kevin Brill, Deron White, Mike O'Neill. Technicals: Smith (Pepperdine).



GAME 5

San Diego State 80 Arizona State 68

Dec. 10, 2020 | Tempe, Ariz. Desert Financial Arena | Att.: 0

TEMPE, Ariz. - San Diego State was so worried about Arizona State's fast break, it sent three players back on defense after every miss, leaving its two big men to work the offensive glass.

Two against five turned out to be pretty good odds for the hard-working Aztecs.

Jordan Schakel scored 25 points, Nathan Mensah had 17 points and 15 rebounds, and No. 24 San Diego State dominated inside to beat No. 23 Arizona State 80-68 Thursday night.

"We sent the center and the power forward to the offensive glass and those guys did a great job on their own," Aztecs coach Brian Dutcher said. "It was a real key to the game."

The Sun Devils (3-2) got volume-scoring guard Alonzo Verge Jr. back after he missed two games during to COVID-19 contact tracing but were without forward Marcus Bagley due to a lower left leg injury suffered Saturday against Cal.

San Diego State (5-0) already had a size advantage inside, and Bagley's absence turned it into an even bigger strength.

The Aztecs outscored Arizona State 36-9 in the paint and had 17 second-chance points on 11 offensive rebounds against the smaller Sun Devils. San Diego State pulled away with an 18-2 run in the second half to stretch the nation's longest road winning streak to 13 straight games.

"It was probably our closest to a complete game," said Schakel, who shot 5 of 9 from 3. "We still have a long way to go, but it was nice to put that kind of game together this early in the season."

The Sun Devils were pushed to the perimeter most of the night by the bigger Aztecs and, despite a couple of nice runs, didn't make enough outside shots. Arizona State shot 34% and missed 11 straight shots during a key stretch in the second half.

Verge led the Sun Devils with 25 points.

"Do we really care about how hard we've got to play? Do we know how hard we've got to play to beat a team like that?" Arizona State coach Bobby Hurley said. "There were a lot of examples of that tonight."

San Diego State took advantage, scoring 12 points off six offensive rebounds midway through the first half. The 6-10 Mensah had his way inside with 10 points and 10 rebounds in the first half to give the Aztecs a 35-33 lead.

Arizona State missed 11 of its first 15 shots before finding a better offensive rhythm and cleaned up the defensive glass better to rally from an early 12-point deficit.

The Sun Devils struggled against San Diego State's defensive pressure early in the second half and began turning the ball over, leading to a series of transition baskets during a 13-0 Aztecs run.

Arizona State had a stretch of eight minutes without a field goal as San Diego State extended the lead to 59-45.

San Diego Sta	te FG	3FG	FT	R	F	TP	Α	TO	s	В	MP
Mitchell *	1-7	0-4	12-15	5	3	14	2	3	2	0	26
Mensah *	7-12	02	3-4	15	3	17	-1	1	1	3	27
Arop *	2-4	0-0	0-3	3	3	4	2	4	0	0	18
Pulliam *	3-8	1-2	0-0	1	4	7	2	1	1	0	29
Schakel *	9-15	5-9	2-2	6	1	25	0	1	2	0	33
Tomaic	1-4	0-2	1-1	2	4	3	0	0	1	0	8
Seiko	1-2	0-1	0-0	3	0	2	1	0	0	0	21
Gomez	2-5	2-4	0-0	0	2	6	4	1	0	0	25
Butler	1-4	0-1	0-0	3	0	2	2	1	1	0	12
TEAM				6				0			
Totals	27-61	8-25	18-25	44	20	80	14	12	8	3	200
Arizona State	FG	3FG	FT	R	F	TP	Α	TO.	S	В	MP
Graham *	4-8	0-0	2-4	4	3	10	0	2	0	2	33
Cherry *	1-3	1-3	0-0	2	4	3	0	0	0	2	12
Martin *	2-8	2-6	3-4	5	1	9	3	3	2	0	34
Verge Jr. *	8-20	7-14	2-2	5	3	25	4	3	_1_	0	30
Christopher, J *	2-8	1-5	8-8	5	5	13	1	1	1	1	25
Woods	0-3	0-3	0-2	2	_1_	0	3	_1_	0	0	22
Lawrence	1-2	1-1	0-0	0	4	3	1	1	0	0	15
<u>Osten</u>	1-3	0-0	0-2	7	2	2	1	0	0	0	14
House	1-3	1-2	0-0	1	0	3	_1_	0	1	0	13
Christopher, C	0-0	0-0	0-0	0	0	0	0	0	0	0	1
Dziuba	0-0	0-0	0-0	1	0	0	0	1	0	0	1
TEAM				5				1			
Totals	20-58	13-34	15-22	37	23	68	14	13	5	5	200

Halftime: San Diego State 35, Arizona State 33. FG%: San Diego State 44.3, Arizona State 34.5. 3FG%: Arizona State 38.2, San Diego State 32.0. FT%: San Diego State 72.0, Arizona State 68.2. Officials: David Hall, Mike Reed, Eric Curry. Technicals: Christopher, J. (Arizona State).



GAME 6 Brigham Young 72 San Diego State 62

Dec. 18, 2020 | San Diego, Calif. Vieias Arena | Att.:

SAN DIEGO – In a normal visit to San Diego State, the BYU Cougars would have to face a trash-talking student section and a sellout crowd of 12,414 at Viejas Arena.

Not this time. Because of COVID-19, Viejas Arena was empty Friday, which allowed the Cougars to focus strictly on the No. 18 Aztecs.

Alex Barcello scored 22 points and Brandon Averette hit a huge 3-pointer with 51 seconds left for BYU, which blew a 17-point lead before beating San Diego State 72-62 despite Matt Mitchell's career-high 35 points.

Playing in the empty arena, without the taunts of The Show, made a huge difference for the Cougars, who are still reviled even though the teams haven't been in the same conference for a decade.

BYU used its size advantage and effective offense to take a 35-20 halftime lead before hanging on in the second half.

Mitchell was remarkable in scoring 26 points in the second half. He spurred a 14-0 run with three 3-pointers and then had a steal and dunk that tied it 61.

But BYU (7-2) regained control and handed San Diego State (5-1) its first loss. The Aztecs won their first 26 games last season and were the nation's last undefeated team en route to a 30-2 record.

After Matt Haarms made a baseline jumper for a 63-61 BYU lead, Mitchell made one of two free throws. Averette then hit a 3 from straight on to put BYU up 66-62 with 51 seconds left.

"We've been doing this so long that can't you just picture that 3?" Pope said. "We beat them without The Show in here, and I don't know if we'd beat them with the Show in here. It's just different. But can't you just hear the gym? Like they're coming back, people are tearing their dothes off and going crazy and on fire. And then Brandon Averette bangs that 3 and the place goes deathly silent.

"That's how it felt when he shot it. In my mind, going live, that's how it felt for him to step up and make that big shot. There were so many huge plays but that's the fun one to talk about."

Barcello made four free throws in the last 35 seconds, sandwiched around a missed 3 by Mitchell, and Connor Harding made two free throws for the Cougars, who had a 40-26 rebounding edge.

Haarms and Averette scored 10 points apiece.

Mitchell said BYU's defense "was fanned out a little bit and gave me space to work, gave me room to get to the basket, get to my spots. Some of my teammates couldn't make shots and I felt like there was a lid on the rim so I got a little more aggressive and shots started falling."

Jordan Schakel had only three points on 1-of-9 shooting after scoring a career-high 25 points in an 80-68 win at Arizona State on Dec. 10.

BYU's biggest lead was 35-18 late in the first half before Mitchell made two free throws to make it 35-20 at halftime. SDSU shot just 25 percent and had eight turnovers in the first 20 minutes. Schakel had no points and missed his only two shots.

Brigham Young FG 3FG FT R F TP A TO

Avereine	9 16 15 5 16
Barcello * 7-11 2-3 6-6 7 0 22 7 2 1 0	9 16 15 5
Barcello * 7-11 2-3 6-6 7 0 22 7 2 1 0 Harding * 0-4 0-3 4-4 4 1 4 0 0 1 0 Johnson 3-7 1-5 1-2 0 1 8 0 1 0 0 Johnson 3-7 1-5 1-2 0 1 8 0 1 0 0 Johnson 3-7 1-5 1-2 0 1 8 0 1 0 0 Johnson 3-7 1-5 1-2 0 1 8 0 1 0 0 Johnson 1-3 0-0 2-2 5 5 4 2 3 0 1 Harward 1-3 0-0 0-0 4 1 2 2 4 0 0 George 0-0 0-0 0-0 0 1 0 0 0 0 0 Knell 2-5 2-5 2-2 1 1 8 2 0 1 0 TEAM	9 16 15
Barcello * 7-11 2-3 6-6 7 0 22 7 2 1 0 Harding * 0-4 0-3 4-4 4 1 4 0 0 1 0 Johnson 3-7 1-5 1-2 0 1 8 0 1 0 0 Johnson 3-7 1-5 1-2 0 1 8 0 1 0 0 Lohner 1-3 0-0 0-2 5 5 4 2 3 0 1 Harward 1-3 0-0 0-0 4 1 2 2 4 0 0 George 0-0 0-0 0-0 0 1 0 0 0 0 0 IEAM 2-5 2-5 2-7 1 1 8 2 0 1 0 IEAM 4 2 2 Totals 25-54 7-23 15-16 40 16 72 15 17 4 3 San Diego State FG 3FG FT R F TP A TO S B Mitchell * 12-17 5-9 6-7 3 3 35 2 2 2 2 Mensah * 2-2 0-0 4-5 3 5 8 1 1 0 3 Arop * 1-5 0-2 0-0 4 1 2 0 3 3 0 Pulliom * 1-9 0-2 1-2 4 3 3 5 3 1 0 Schokel * 1-9 1-5 0-0 3 2 3 1 0 0 Seiko 2-3 2-3 0-0 1 1 6 0 0 2 0 Seiko 2-3 2-3 0-0 1 1 6 0 0 2 Totals Totals	9 16
Barcello	9
Barcello * 7-11 2-3 6-6 7 0 22 7 2 1 0 Harding * 0-4 0-3 4-4 4 1 4 0 0 1 0 Johnson 3-7 1-5 1-2 0 1 8 0 1 0 0 Johnson 3-7 1-5 1-2 0 1 8 0 1 0 0 Lohner 1-3 0-0 2-2 5 5 4 2 3 0 1 Harward 1-3 0-0 0-0 4 1 2 2 4 0 0 George 0-0 0-0 0-0 0 1 0 0 0 0 0 Knell 2-5 2-5 2-2 1 1 8 2 0 1 TEAM	
Barcello * 7-11 2-3 6-6 7 0 22 7 2 1 0 Harding * 0-4 0-3 4-4 4 1 4 0 0 1 0 Johnson 3-7 1-5 1-2 0 1 8 0 1 0 Johnson 3-7 1-5 1-2 0 1 8 0 1 0 Johnson 3-7 1-5 1-2 0 1 8 0 1 0 Johnson 3-7 1-5 1-2 0 1 8 0 1 0 Johnson 3-7 1-5 1-2 0 1 8 0 1 0 Harward 1-3 0-0 0-0 4 1 2 2 4 0 0 George 0-0 0-0 0-0 0 1 0 0 0 0 0 Knell 2-5 2-5 2-2 1 1 8 2 0 1 Totals 25-54 7-23 15-16 40 16 72 15 17 4 3 San Diego State FG 3FG FT R F TP A TO S B Mitchell 12-17 5-9 6-7 3 3 3-5 2 2 2 0 Mensoh 2-2 0-0 4-5 3 5 8 1 1 0 3 Arop 1-5 0-2 0-0 4 1 2 0 3 3 Pulliam 1-9 0-2 1-2 4 3 3 5 3 1	
Barcello	32
Barcello	31
Barcello * 7-11 2-3 6-6 7 0 22 7 2 1 0	21
Barcello * 7-11 2-3 6-6 7 0 22 7 2 1 0 Hording * 0.4 0.3 4.4 4 1 4 0 0 1 0 0 1 0 0 1 0 0 1 0 <	24
Borcello * 7-11 2-3 6-6 7 0 22 7 2 1 0 Harding * 0-4 0-3 4-4 4 1 4 0 0 1 0 Johnson 3-7 1-5 1-2 0 1 8 0 1 0 0 Lohner 1-3 0-0 2-2 5 5 4 2 3 0 1 Harward 1-3 0-0 0-0 4 1 2 2 4 0 0 George 0-0 0-0 0-0 0 1 0 0 0 0 Knell 2-5 2-5 2-2 1 1 8 2 0 1 0 TEAM 4 4 1 4 1 2 2 4 0 0 0 0 0 0 0 0 0 0	31
Barcello * 7-11 2-3 6-6 7 0 22 7 2 1 0 Hording * 0.4 0.3 4.4 4 1 4 0 0 1 0 0 Johnson 3.7 1.5 1.2 0 1 8 0 1 0 0 Lohner 1.3 0-0 2.2 5 5 4 2 3 0 1 Harward 1.3 0-0 0-0 4 1 2 2 4 0 0 George 0-0 0-0 0-0 0 1 0	MP
Barcello * 7-11 2-3 6-6 7 0 22 7 2 1 0 Hording * 0.4 0.3 4.4 4 1 4 0 0 1 0 Johnson 3-7 1-5 1-2 0 1 8 0 1 0 0 Lohner 1-3 0-0 2-2 5 5 4 2 3 0 1 Harward 1-3 0-0 0-0 4 1 2 2 4 0 0 0 George 0-0 0-0 0-0 0 1 0	200
Borcello * 7-11 2-3 6-6 7 0 22 7 2 1 0 Harding * 0-4 0-3 4-4 4 1 4 0 0 1 0 Johnson 3-7 1-5 1-2 0 1 8 0 1 0 0 Lohner 1-3 0-0 2-2 5 5 4 2 3 0 1 Harward 1-3 0-0 0-0 4 1 2 2 4 0 0 George 0-0 0-0 0-0 0 1 0 0 0 0	
Borcello * 7-11 2-3 6-6 7 0 22 7 2 1 0 Hording * 0.4 0.3 4.4 4 1 4 0 0 1 0 0 Johnson 3-7 1-5 1-2 0 1 8 0 1 0 0 Lohner 1-3 0-0 2-2 5 5 4 2 3 0 1 Horward 1-3 0-0 0-0 4 1 2 2 4 0 0	14
Barcello * 7-11 2-3 6-6 7 0 22 7 2 1 0 Hording * 0.4 0.3 4.4 4 1 4 0 0 1 0 Johnson 3-7 1-5 1-2 0 1 8 0 1 0 0 Lohner 1-3 0-0 2-2 5 5 4 2 3 0 1	2
Barcello * 7-11 2-3 6-6 7 0 22 7 2 1 0 Harding * 0-4 0-3 4-4 4 1 4 0 0 1 0 Johnson 3-7 1-5 1-2 0 1 8 0 1 0 0	17
Barcello * 7-11 2-3 6-6 7 0 22 7 2 1 0 Harding * 0-4 0-3 4-4 4 1 4 0 0 1 0	20
Barcello * 7-11 2-3 6-6 7 0 22 7 2 1 0	24
	22
	33
Averette * 4-9 2-5 0-0 2 2 10 1 4 1 1	27
Haarms * 5-6 0-1 0-0 8 2 10 0 0 0 1 Lee * 2-6 0-1 0-0 5 2 4 1 1 0 0	25 16

Halftime: Brigham Young 35, San Diego State 20. FG%: Brigham Young 46.3, San Diego State 36.8. 3FG%: San Diego State 36.0, Brigham Young 30.4. FT%: Brigham Young 93.8, San Diego State 73.3. Officials: Chris Rastatter, Larry Spaulding, Kipp Kissinger. Technicals: none.



GAME 7

San Diego State 74 Saint Mary's 49

Dec. 22, 2020 | San Luis Obispo, Calif. Mott Athletics Center | Att.: 0

SAN LUIS OBISPO, Calif. -- Nathan Mensah recorded a career-high 18 points, 13 rebounds and a career-best six blocked shots to lead San Diego State to a 74-49 win over Saint Mary's on Tuesday night in a game played at a neutral site.

Terrell Gomez had 13 points for San Diego State (6-1). Jordan Schakel added 12 points. Matt Mitchell had 10 points.

San Diego State dominated the first half and led 40-20 at halftime. The Gaels' 20 points in the first half marked a season low. shooting just 7-for-28.

Logan Johnson tied his career high with 15 points for the Gaels (8-2), whose eight-game winning streak was broken.



GAME 8

Colorado State 70 San Diego State 67

Jan. 2, 2021 | San Diego, Calif. Viejas Arena | Att.: 0

SAN DIEGO (AP) - John Tonje scored 11 points, and his four-point play with 12.3 seconds left helped carry Colorado State to a 70-67 win over San Diego State on Saturday.

Tonje buried the three and drew a foul on Jordan Schakel to give the Rams a 68-67 lead. Matt Mitchell missed a jumper for SDSU with three seconds remaining and Kendle Moore made two free throws to finish it ,as CSU scored the last 11 points of the game.

The Rams had a 14-0 run earlier in the second half and a 19-0 run in the first half.

The Aztecs led 36-10 led when Terrell Gomez made a three-pointer with 8:15 left before halftime. The Rams (6-1, 3-0 Mountain West) proceeded to outscore San Diego State 23-4 to narrow their deficit to 40-33 at

The comeback is the largest in school and conference history. The Aztecs on 14-of-30 free throws.

David Roddy recorded his third consecutive double-double with 15 points and 12 rebounds for CSU.

Gomez had 19 points for the Aztecs (6-2, 0-1).

The two teams will battle each other once again on Monday, Jan. 4, starting at 6 p.m. PT inside Steve Fisher Court at Viejas Arena.



GAME 9 San Diego State 78 Colorado State 65

Jan. 4. 2021 | San Diego, Calif. Viejas Arena | Att.: 0

SAN DIEGO - Jordan Schakel hit 8-of-11 3-pointers and scored a career-high 28 points as San Diego State rolled past Colorado State 78-65 on Monday night.

Colorado State defeated San Diego State 70-67 on Saturday, setting a school and Mountain West Conference record by erasing a 26-point deficit. In the rally they had a 19-0 first-half run and went 14-0 in the second half before scoring the last 11 points of the game.

In this one the Rams trailed by 29, 42-13, late in the first half and had a 14-0 run early in the second half but never got closer than 14 points until scoring the final basket of the game.

Terrell Gomez had 13 points for San Diego State (7-2, 1-1 Mountain West Conference). Matt Mitchell added 12 points. Nathan Mensah had 11 points.

David Roddy and John Tonje had 15 points for the Rams (6-2, 3-1), whose four-game win streak was broken. Isaiah Stevens had 11 points.

C D' Ct		250				TD					
San Diego Stat	te FG	3FG	FT	R4		TP	A 2	TO	<u>S</u>	<u>B</u> 1	MP
Milchell	8-9	1-2	7-10 2-2		2	10	1	2	0	6	26
Mensan		0-0		13		18	<u> </u>		_		25
Arop	1-5	0-1	0-0	0	0	2		0	0	0	19
rulliam	3-5	0-1	1-2	2	3	7	0	0	0	0	20
Schakel	2-6	2-5	6-6	2	0	12	0		1	0	28
<u>Seiko</u>	1-3	1-3	2-2	5_	2	5	0	_1_	0	0	16
Gomez	5-6	3-4	0-0	0	0	13	4	2	1	0	25
Tomaic	2-3	0-0	0-0	2	3	4	_1_	1_	0	2	15
<u>Johnson</u>	0-0	0-0	1-2	4	3	1	1	1	1	2	13
Butler	1-2	0-1	0-0	0	3	2	0	1	_1_	0	9
Dinwiddie Jr.	0-0	0-0	0-0	0	0	0	0	0	0	0	2
Evans	0-0	0-0	0-0	0	0	0	1	1	0	0	1
TEAM				4				0			
Totals	24-43	7-17	19-24	36	19	74	11	12	4	11	200
									-		
Saint Mary's	FG	3FG	FT	R	F	TP	A	TO	s	В	MP
Saint Mary's Tass *	FG 2-9	3FG 0-0	FT 0-0	R 7	F 1	TP		TO	S	B	MP 26
Saint Mary's Tass * Fotu *	FG 2-9 1-3	3FG 0-0 0-1	FT 0-0 2-2	R 7 2	F 1 4	TP 4	A 2	TO	S 0	B 0	MP 26 20
Saint Mary's Tass * Fotu * Johnson *	FG 2-9 1-3 4-7	3FG 0-0 0-1 1-2	FT 0-0 2-2 6-10	R 7 2 2	F 1 4 5	TP 4 4 15	A 2 1 1	10 1 3	S 0 1	B 0 0 0	MP 26 20 34
Saint Mary's Tass * Fotu * Johnson * Mullins *	FG 2-9 1-3 4-7 2-7	3FG 0-0 0-1 1-2 1-5	FT 0-0 2-2 6-10 0-0	R 7 2 2 2 2	F 1 4 5	TP 4 4 15 5	A 2 1 1 3	1 1 3	\$ 0 1 1 2	B 0 0 0 0	MP 26 20 34 28
Saint Mary's Tass * Fotu * Johnson * Mullins * Kuhse *	FG 2-9 1-3 4-7 2-7 4-11	3FG 0-0 0-1 1-2 1-5 1-3	FT 0-0 2-2 6-10 0-0 0-1	R 7 2 2 2 5	F 1 4 5 2	TP 4 4 15 5	A 2 1 1 3 0	1 1 3 1 2	\$ 0 1 1 2	B 0 0 0 0 0	MP 26 20 34 28 34
Saint Mary's Tass * Fotu * Johnson * Mullins * Kuhse * Bowen	FG 2-9 1-3 4-7 2-7 4-11 1-8	3FG 0-0 0-1 1-2 1-5 1-3 0-4	FT 0-0 2-2 6-10 0-0 0-1 0-1	R 7 2 2 2 5 6	F 1 4 5 2 0	TP 4 4 15 5 9 2	A 2 1 1 3 0 0 0	10 1 3 1 2	\$ 0 1 1 2 1	B 0 0 0 0	MP 26 20 34 28 34 20
Saint Mary's Tass	2-9 1-3 4-7 2-7 4-11 1-8 1-3	3FG 0-0 0-1 1-2 1-5 1-3 0-4 0-0	FT 0-0 2-2 6-10 0-0 0-1	R 7 2 2 2 5 6 1	F 1 4 5 2 0 2	TP 4 4 15 5 9 2 2	A 2 1 1 3 0 0 0 0	10 1 3 1 2 0	\$ 0 1 1 2 1 0	B 0 0 0 0 0	MP 26 20 34 28 34 20 11
Saint Mary's Tass * Fotu * Johnson * Mullins * Kuhse * Bowen	FG 2-9 1-3 4-7 2-7 4-11 1-8	3FG 0-0 0-1 1-2 1-5 1-3 0-4	FT 0-0 2-2 6-10 0-0 0-1 0-1	R 7 2 2 2 5 6	F 1 4 5 2 0 2 4 0	TP 4 4 15 5 9 2 2 6	A 2 1 1 3 0 0 0	10 1 3 1 2	\$ 0 1 1 2 1	B 0 0 0 0	MP 26 20 34 28 34 20
Saint Mary's Tass	FG 2-9 1-3 4-7 2-7 4-11 1-8 1-3 2-7 1-2	3FG 0-0 0-1 1-2 1-5 1-3 0-4 0-0	FT 0-0 2-2 6-10 0-0 0-1 0-1 0-1	R 7 2 2 2 5 6 1 1 0	F 1 4 5 2 0 2 4 0 3	TP 4 4 15 5 9 2 2 6 2	A 2 1 1 3 0 0 0 0 0 0 0 0	TO 1 1 3 1 2 0 0 1	\$ 0 1 1 2 1 0 0	B 0 0 0 0 0 0 0 0 0 0 0 0 0 0 0 0 0 0 0	MP 26 20 34 28 34 20 11 18 7
Saint Mary's Tass * Fotu * Johnson * Mullins * Kuhse * Bowen Saxen Clinton	FG 2-9 1-3 4-7 2-7 4-11 1-8 1-3 2-7	3FG 0-0 0-1 1-2 1-5 1-3 0-4 0-0 2-6	FT 0-0 2-2 6-10 0-0 0-1 0-1 0-1 0-0	R 7 2 2 2 5 6 1 1 0	F 1 4 5 2 0 2 4 0	TP 4 4 15 5 9 2 2 6	A 2 1 1 3 0 0 0 0 0 0	TO 1 3 1 2 0 0 0 0	\$ 0 1 1 2 1 0 0	B 0 0 0 0 0 0 0 0 0 0 0 0 0 0 0 0 0 0 0	MP 26 20 34 28 34 20 11 18
Saint Mary's Tass * Fotu * Johnson * Mullins * Kuhse * Bowen Saxen Clinton Brown	FG 2-9 1-3 4-7 2-7 4-11 1-8 1-3 2-7 1-2	3FG 0-0 0-1 1-2 1-5 1-3 0-4 0-0 2-6 0-1	FT 0-0 0-0 2-2 6-10 0-0 0-1 0-1 0-0 0-0 0-0 0-0 0-0 0-0	R 7 2 2 2 5 6 1 1 0	F 1 4 5 2 0 2 4 0 3	TP 4 4 15 5 9 2 2 6 2	A 2 1 1 3 0 0 0 0 0 0 0 0	TO 1 1 3 1 2 0 0 1	\$ 0 1 1 2 1 0 0	B 0 0 0 0 0 0 0 0 0 0 0 0 0 0 0 0 0 0 0	MP 26 20 34 28 34 20 11 18 7

Halftime: San Diego State 40, Saint Mary's 20. FG%: San Diego State 55.8, Saint Mary's 31.0. 3FG%: San Diego State 41.2, Saint Mary's 22.7. FT%: San Diego State 79.2, Saint Mary's 53.3. Officials: Mike Reed, Verne Harris, Doran Gotschall, Technicals: Johnson (Saint Mary's).

Colorado S	tate	FG	3FG	FT	R	F	TP	Α	TO	S	В	MP
Thomas	*	0-1	0-0	0-0	- 1	- 1	0	0	0	0	0	8
Roddy	*	7-11	1-2	0-0	12	3	15	3	- 1	1	1	34
Thistlewood	*	5-9	4-7	1-2	3	1	15	1	1	0	0	34
Moore	*	4-8	3-5	2-2	5	3	13	3	3	2	0	34
Stevens	*	3-13	1-6	4-4	4	2	11	9	5	1	0	40
Tonje		3-6	2-3	3-3	2	2	-11	0	- 1	0	0	20
Moors		2-6	0-1	1-2	6	2	5	0	0	0	0	17
Rivera		0-2	0-0	0-0	2	1	0	0	1	0	0	12
Byrd		0-1	0-1	0-0	0	0	0	0	0	0	0	2
TÉAM					4				1			
Totals		24-57	11-27	11-13	39	15	70	16	13	4	1	200
San Dieao	Stat	e FG	3FG	FT	R	F	TP	Δ	то	s	В	MP
San Diego Mitchell	Stat		3FG	FT 3-3	<u>R</u> 7	F 2	<u>TP</u>	A	TO	S	B	<u>MP</u> 35
Mitchell		e FG 5-14 1-3		FT 3-3 2-4			TP 14 4					35
	*	5-14	1-4	3-3	7	2	14	3	5	1	0	35 24
Mitchell Mensah	*	5-14 1-3	1-4 0-0	3-3 2-4	7	2	14 4	3	5	1	0	35 24 25
Mitchell Mensah Seiko	*	5-14 1-3 4-6	1-4 0-0 4-6	3-3 2-4 0-0	7 4 2	1 3	14 4 12	3 2 4	5 0 2	0	0 1 0	35 24 25
Mitchell Mensah Seiko Pulliam Schakel	* * *	5-14 1-3 4-6 0-4	1-4 0-0 4-6 0-1	3-3 2-4 0-0 2-3	7 4 2 5	2 1 3 4	14 4 12 2	3 2 4 6	5 0 2	1 0 0	0 1 0	35 24 25 35
Mitchell Mensah Seiko Pulliam	* * *	5-14 1-3 4-6 0-4 4-11	1-4 0-0 4-6 0-1 4-9	3-3 2-4 0-0 2-3 0-0	7 4 2 5	2 1 3 4 5	14 4 12 2 12	3 2 4 6	5 0 2 1	1 0 0 1 2	0 1 0 0	35 24 25 35 28
Mitchell Mensah Seiko Pulliam Schakel Gomez	* * *	5-14 1-3 4-6 0-4 4-11 7-15	1-4 0-0 4-6 0-1 4-9 5-9	3-3 2-4 0-0 2-3 0-0 0-0	7 4 2 5 5	2 1 3 4 5	14 4 12 2 12 19	3 2 4 6 1 2	5 0 2 1 1 0	1 0 0 1 2 4	0 1 0 0 0	35 24 25 35 28 30
Mitchell Mensah Seiko Pulliam Schakel Gomez Tomaic	* * *	5-14 1-3 4-6 0-4 4-11 7-15 2-3	1-4 0-0 4-6 0-1 4-9 5-9 0-0	3-3 2-4 0-0 2-3 0-0 0-0 0-0	7 4 2 5 5 2 3	2 1 3 4 5 0 2	14 4 12 2 12 19 4	3 2 4 6 1 2	5 0 2 1 1 0	1 0 0 1 2 4	0 1 0 0 0 0	35 24 25 35 28 30 16
Mitchell Mensah Seiko Pulliam Schakel Gomez Tomaic Johnson	* * *	5-14 1-3 4-6 0-4 4-11 7-15 2-3 0-1	1-4 0-0 4-6 0-1 4-9 5-9 0-0	3-3 2-4 0-0 2-3 0-0 0-0 0-0 0-2	7 4 2 5 5 2 3	2 1 3 4 5 0 2	14 4 12 2 12 19 4	3 2 4 6 1 2 0	5 0 2 1 1 0 0	1 0 0 1 2 4 1	0 1 0 0 0 0	35 24 25 35 28 30 16

Halftime: San Diego State 40. Colorado State 33. FG%: Colorado State 42.1. San Diego State 40.4. 3FG%: San Diego State 46.7, Colorado State 34.7. FT%: Colorado State 84.6, San Diego State 58.3. Officials: Tony Padilla, Tommy Nunez, Brad Ferrie. Technicals: Seiko (San Diego

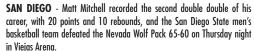
Colorado Si		FG	3FG	FT	R	F	TP	Α	то	s	В	MP
Moors	*	4-7	0-1	1-2	<u>r_</u>	2	9	0	2	0	0	22
Roddy	*	4-7	0-0	7-12	5	4	15	1	3	1	1	38
Thistlewood	*	1-8	0-6	3-3	0	5	0	0	0	0	0	26
Stevens	*	4-10	1-3	2-2	9	1	11	10	4	3	0	40
Rivera	*	1-4	1-2	0-0	2	3	3	1	2	1	0	19
Tonje		4-7	3-4	4-4	2	2	15	0	2	0	0	26
Byrd		2-4	2-4	1-1	0	1	7	2	2	1	0	21
Thomas		0-0	0-0	0-1	1	0	0	1	0	1	0	8
TEAM					6				2			
Totals		20-47	7-20	18-25	27	16	65	15	17	7	1	200
San Diego S	Stat	e FG	3FG	FT	R	F	TP	Α	TO	s	В	MP
San Diego S Mitchell	Stat *	e FG 4-5	3FG 2-3	FT 2-3	R 2	F	TP	A 2	TO 2	S	B	<u>MP</u> 33
Mitchell Mensah Seiko	*	4-5	2-3	2-3	2 8 0	4	12	2	2	1	0	33
Mitchell Mensah	*	4-5 5-6	2-3 0-0	2-3 1-4	2 8 0 3	4	12 11	2 0 2 5	2	1 0 1	0	33 24
Mitchell Mensah Seiko	*	4-5 5-6 0-6	2-3 0-0 0-5	2-3 1-4 0-0	2 8 0	4 4 2 0 4	12 11 0	2 0 2	2 2 1	1 0 1	0 3 0	33 24 20
Mitchell Mensah Seiko Pulliam	* * *	4-5 5-6 0-6 2-5	2-3 0-0 0-5 0-0	2-3 1-4 0-0 0-0	2 8 0 3	4 4 2 0	12 11 0 4	2 0 2 5	2 2 1	1 0 1	0 3 0	33 24 20 28
Mitchell Mensah Seiko Pulliam Schakel	* * *	4-5 5-6 0-6 2-5 9-12	2-3 0-0 0-5 0-0 8-11	2-3 1-4 0-0 0-0 2-2	2 8 0 3	4 4 2 0 4 1 4	12 11 0 4 28	2 0 2 5 3	2 2 1 1 2	1 0 1 0	0 3 0 0	33 24 20 28 28
Mitchell Mensah Seiko Pulliam Schakel Gomez	* * *	4-5 5-6 0-6 2-5 9-12 5-9	2-3 0-0 0-5 0-0 8-11 3-6	2-3 1-4 0-0 0-0 2-2 0-0	2 8 0 3 9	4 4 2 0 4 1 4 3	12 11 0 4 28 13 4	2 0 2 5 3 4	2 2 1 1 2	1 0 1 0 2	0 3 0 0 0	33 24 20 28 28 30 13
Mitchell Mensah Seiko Pulliam Schakel Gomez Butler	* * *	4-5 5-6 0-6 2-5 9-12 5-9 2-5	2-3 0-0 0-5 0-0 8-11 3-6 0-1	2-3 1-4 0-0 0-0 2-2 0-0 0-0	2 8 0 3 9	4 4 2 0 4 1 4	12 11 0 4 28 13 4	2 0 2 5 3 4	2 2 1 1 2 4	1 0 1 0 2 1	0 3 0 0 0	33 24 20 28 28 30 13
Mitchell Mensah Seiko Pulliam Schakel Gomez Butler Tomaic	* * *	4-5 5-6 0-6 2-5 9-12 5-9 2-5 1-2	2-3 0-0 0-5 0-0 8-11 3-6 0-1	2-3 1-4 0-0 0-0 2-2 0-0 0-0 1-2	2 8 0 3 9 1 1 3	4 4 2 0 4 1 4 3	12 11 0 4 28 13 4	2 0 2 5 3 4 1	2 2 1 1 2 4 1	1 0 1 0 2 1 1	0 3 0 0 0 0 0	33 24 20 28 28 30 13

Halftime: San Diego State 450, Colorado State 27. FG%: San Diego State 45.8, Colorado State 42.6 . **3FG%:** San Diego State 51.9, Colorado State 35.0. **FT%:** Colorado State 72.0, San Diego State 54.5. Officials: Randy McCall, Verne Harris, Chris Rastatter. Technicals: none.



GAME 10 San Diego State 65 Nevada 60

Jan. 7, 2021 | San Diego, Calif. Viejas Arena | Att.: 0



Nevada led 60-58 with 2:04 to play, when senior guard Jordan Schakel hit a three pointer to put SDSU up 61-60. Down the stretch, Mitchell and junior forward Nathan Mensah hit two free throws each to secure the victory.

In a game in which neither team led by more than seven points, there were six lead changes and seven ties, San Diego State improves to 8-3 overall and 2-1 in Mountain West Conference action.

Mensah added 16 points, including a career-best 8-of-10 from the free throw line, and seven rebounds for the Aztecs. Trey Pulliam, a senior guard, added 10 points, reaching double figures for the second time in his major college career.

The teams got off to a hot shooting start. The Aztecs went 8-of-8 to open the game and didn't miss a shot until the 12:39 mark. Over the same time span, Nevada (8-4, 3-2 MW) was 5-of-8, but the teams then went a combined 1-of-17 over the next 8:04 and a defensive battle ensued.

The teams went to the locker room with San Diego State leading 32-28. The Aztecs improved to 7-1 this season and 68-10 in the Brian Dutcher era when they lead at the half.

Mensah finished the first 20 minutes with a team-high 11 points. It marked the second game in a row the Accra, Ghana native, reached double figure scoring and the third time in his career he has had back-to-back games of 10-plus points. Mensah provided 16 of the team's 26 point in the paint and provided as many points in the lane as the entire Nevada roster.

In the second half, Mitchell scored 18 of San Diego State's 33 points and with his 20 points in the game, moved passed Chad Nelson, Kyle Spain and Xavier Thames on the program's career-scoring list. The Riverside, Calif., native, has scored 1,239 career points which ranks 14th all time for the Azters

Grant Sherfield finished with a game-high 22 points for the Wolf Pack.
Desmond Cambridge added 16 points.

The team's starting five provided 90.4 percent of the scoring (113-of-124 points). San Diego State's bench outscored the Nevada bench 8-to-4).



<u>GAME 11</u>

San Diego State 69 Nevada 67

Jan. 9, 2021 | San Diego, Calif. Viejas Arena | Att.: 0

SAN DIEGO - Matt Mitchell had 20 points and Trey Pulliam made a runner at the buzzer to help San Diego State narrowly beat Nevada 69-67 on Saturday night.

Mitchell made all 11 of his foul shots. He added eight rebounds. Nathan Mensah had 15 points and Pulliam finished with seven for San Diego State (9-2, 3-1 Mountain West Conference).

Nevada's Grant Sherfield, who finished with 20 points and nine assists, hit a deep contested 3-pointer to make it 67-all with 4.6 seconds to play. Pulliam took the in-bound pass, raced down court to the left block and kissed a running floater off the backboard and in as time expired.

Jordan Schakel, the Aztecs' second-leading scorer heading into the contest at 14 points per game, shot only 20 percent for the game (2 of 10).

Desmond Cambridge Jr. added 17 points and K.J. Hymes had 14 points for the Wolf Pack (8-5, 3-3).

The Aztecs improve to 2-0 against the Wolf Pack for the season. San Diego State defeated Nevada 65-60 last Thursday.

BIG PICTURE

San Diego State: Wins its third consecutive Mountain West Conference game and sets up an early season showdown at Utah State (9-3 overall' 6-0 Mountain West) on Thursday and Saturday.

<u>Nevada:</u> Played two very good games at Viejas Arena this week but came a way with a pair of narrow losses (65-60 on Thursday and 69-67 on Saturday). The Wolf Pack has now lost nine consecutive games at San Diego State dating back to Nov. 14, 1998.

THEY SAID IT

"I just know I had four seconds on the clock. Coach is always talking to us about how many dribbles you can have in the amount of time you have (left), so I had four seconds and four dribbles. I just tried to get it down and get it up on the rim. I knew if I missed, Nate (Mensah) or Matt (Mitchell) would come to try and clean it up, so I just tried to get a shot off." - SDSU senior quard Trey Pulliam.

"To be honest with you, I was trying to take a timeout. Basketball is a game of momentum and sometimes, you can draw something up and it's not as good as what you got (in the moment). I do not mind taking it out and just going up the floor. We have done that for years, dating back to DJ Gay and the Colorado State game [Feb. 2, 2011]. (With) the current state of the game, (it is about) just trusting in your players. I had no problem, they got it out. I just wanted to make sure we attacked to the basket. and Trey did. He attacked hard to the basket and he made a really a clutch game-winning shot to get us a victory tonight." - SDSU head coach Brian Dutcher.



GAME 12 Utah State 57 San Diego State 45

Jan. 14, 2021 | Logan, Utah Dee Glen Smith Spectrum | Att.: 1,585

LOGAN, Utah - San Diego State suffered its worst shooting night of the 2020-21 season, hitting just 17-of-51 shots (31.5 percent), and watched its Division I leading 13-game road winning streak come to an end in a 57-45 loss at Utah State on Thursday evening.

Junior forward Nathan Mensah was one of the bright spots going 6-of-9 from the floor and totaling 13 points to lead the Aztecs. It was the fourth consecutive game in double figures and sixth of the season for the Accra, Ghana native. He also added nine rebounds, three steals, two blocks and an assist

The only other player in double figures for San Diego State was senior forward Matt Mitchell, who finished with 10 points, two assist and two rebounds. Mitchell has reached double-digit scoring in each of the teams 12 games.

The Aztecs (9-3, 3-2 Mountain West) were limited to 20 points in the first half, the third game this year they have reached that total in the first 20 minutes. On the previous two occasions they came out in the second half and totaled 45 against Pepperdine, in a 65-60 win, and had 42 points against BYU, but lost 62-72. Against Utah State (10-3, 7-3 MW) they outscored the Aggies in the second half, totaling 25 points, couldn't overcome its tough shooting night.

San Diego State had a 5-2 lead on the three pointer from senior guard Trey Pulliam two minutes into the game and was up 7-4 after a Mensah bucket with 16:59 to play in the half, but 11 turnovers in the first 20 minutes combined with the Aggies shooting 14-of-29 (48.3 percent) gave Utah State to a 33-20 halftime advantage.

In the second half, San Diego State cut the lead to five points on two occasions, but could get no closer in the 12-point loss. Both teams set season lows for scoring in the second half. Utah State totaled 24 points in the second half, the lowest of the season for the hosts, while the 25 points in the second half for San Diego State marked the fewest of the season for the

For Utah State, Neemias Queta tallied 14 points and 16 rebounds to lead the Aggies to their ninth consecutive victory. Brock Miller led all scorers with 16 points.

The teams have little time to prepare for game two of this series. The tip off is scheduled for 10:30 a.m. PT on Saturday and will be broadcast on CBS.

San Dieno State

FG

Nevada		FG	3FG	FT	R	F	TP	Α	TO	S	В	MP
Washington	*	2-4	0-0	5-7	4	4	9	0	2	0	1	25
	*	0-5	0-3	2-2	3	2	2	- 1	0	0	0	30
Meeks	*	3-4	1-2	0-0	4	5	7	0	2	1	0	29
Cambridge	*	6-13	4-6	0-0	5	3	16	2	3	1	1	30
Sherfield	*	8-19	2-6	4-4	5	3	22	5	2	2	0	34
Hymes		1-4	0-0	0-0	4	1	2	1	0	0	2	15
Robinson		0-1	0-0	0-0	4	0	0	0	0	0	1	11
Milling		1-7	0-3	0-0	0	1	2	3	0	1	0	26
Huseinovic		0-0	0-0	0-0	0	0	0	0	0	0	0	1
TEAM					2				0			
Totals		21-57	7-20	11-13	31	19	60	12	9	5	5	200
C Dia C			250		D		TD		TO		В	MD
San Diego S			3FG	FT	R	F	TP	A	TO.	S	В	MP
Mitchell	*	5-12	1-3	9-10	10	2	20	0	4	2	1	34
Mitchell Mensah	*	5-12 4-7	1-3 0-0	9-10 8-10	10 7	2	20 16		4	2	1 2	34 26
Mitchell Mensah Seiko	* *	5-12 4-7 1-2	1-3 0-0 1-2	9-10 8-10 0-0	10 7 2	2	20 16 3	0	4 2 2	2 1 0	2	34 26 22
Mitchell Mensah Seiko	*	5-12 4-7	1-3 0-0	9-10 8-10	10 7	2	20 16	0	4	2	1 2	34 26
Mitchell Mensah Seiko Pulliam	* *	5-12 4-7 1-2	1-3 0-0 1-2	9-10 8-10 0-0	10 7 2	2 4 0	20 16 3	0 1	4 2 2	2 1 0	2	34 26 22
Mitchell Mensah Seiko Pulliam	* * *	5-12 4-7 1-2 4-9	1-3 0-0 1-2 0-2	9-10 8-10 0-0 2-2	10 7 2 3	2 4 0	20 16 3 10	0 1 1 1	2 2 0	2 1 0	1 2 0	34 26 22 31
Mitchell Mensah Seiko Pulliam Schakel	* * *	5-12 4-7 1-2 4-9 3-6	1-3 0-0 1-2 0-2 2-4	9-10 8-10 0-0 2-2 0-0	10 7 2 3 5	2 4 0 1 2	20 16 3 10 8	0 1 1 1 3	2 2 0 0	2 1 0 0	1 2 0 0	34 26 22 31 33
Mitchell Mensah Seiko Pulliam Schakel Gomez	* * *	5-12 4-7 1-2 4-9 3-6 0-5	1-3 0-0 1-2 0-2 2-4 0-2	9-10 8-10 0-0 2-2 0-0 0-0	10 7 2 3 5	2 4 0 1 2	20 16 3 10 8 0	0 1 1 1 3 3 3	2 2 0 0	2 1 0 0 0	1 2 0 0 1	34 26 22 31 33 24

Halftime: San Diego State 32, Nevada 28. FG%: San Diego State 40.8, Nevada 36.8. 3FG%: San Diego State 37.5, Nevada 35.0. FT%: San Diego State 86.4, Nevada 84.6. Officials: Mike Reed, Glen Mayberry, Deron White. Technicals: none.

35 14

65 10 10

20-49 6-16 19-22

TEAM

Nevada		FG	3FG	FT	R	F	TP	Α	TO	S	В	MP
Washington	*	0-1	0-0	0-0	2	3	0	0	0	0	0	7
Coleman	*	2-3	1-1	0-0	0	2	5	3	3	0	0	31
Meeks	*	2-6	1-3	0-0	5	4	5	0	1	0	0	16
Cambridge	*	7-16	3-8	0-1	2	1	17	2	2	1	2	34
Sherfield	*	5-12	2-6	8-9	4	0	20	9	2	3	0	37
Robinson		2-3	0-0	0-0	7	4	4	0	1	1	0	28
Hymes		5-9	0-1	4-5	3	3	14	1	1	1	1	23
Milling		1-3	0-1	0-0	3	1	2	1	1	1	0	18
Henry		0-0	0-0	0-0	1	0	0	0	1	0	0	5
TEAM					3				1			
Totals		24-53	7-20	12-15	30	18	67	16	13	7	3	200
San Diego	Sta	te FG	3FG	FT	R	F	TP	Α	TO	S	В	MP
Mitchell	*	4-7	1-2	11-11	8	3	20	3	2	0	0	32
Mensah	*	6-11	0-0	3-6	6	1	15	1	2	1	1	28
Seiko	*	2-5	2-5	0-0	_1_	3	6	0	_1_	0	0	32
Pulliam	*	3-6	1-3	0-0	2	3	7	3	3	1	0	23
Schakel	*	2-10	1-6	2-3	4	2	7	2	0	0	0	31
Gomez		2-7	2-6	0-0	5	0	6	3	2	1	0	20
Arop		3-4	0-0	0-0	0	2	6	0	0	-1	2	15
		J-T	0-0	0-0								
Butler		0-0	0-0	0-0	0	2	0	0	1	0	0	6
Butler Tomaic							0	0	1 1	0	0	6 12
		0-0	0-0	0-0	0	2			1 1 1			

Halftime: San Diego State 34, Nevada 31. FG%: Nevada 45.3, San Diego State 43.4. 3FG%: Nevada 35.0, San Diego State 31.8. FT%: San Diego State 80.0, Nevada 80.0. Officials: David Hall, Larry Spaulding, Jim Schipper. Technicals: none.

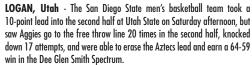
Juli Dicy	, ,,u	<u></u>		<u> </u>	<u> </u>							
Mitchell	*	4-11	1-2	1-2	2	2	10	2	5	0	0	26
Mensah	*	6-9	0-0	1-2	9	_1_	13	1	5	3	2	25
Seiko	*	1-4	1-4	0-0	2	1	3	2	0	1	0	27
Pulliam	*	1-6	1-2	1-2	5	1	5	2	1	2	0	27
chakel	*	3-10	2-6	0-0	3	1	8	1	0	3	0	34
lohnson		0-2	0-1	0-0	1	0	0	0	0	0	0	5
Gomez		0-3	0-1	0-0	2	0	0	2	0	0	0	21
Butler		0-0	0-0	0-0	0	1	0	0	2	0	0	3
lomaic		1-5	0-3	2-2	4	1	4	0	1	1	0	12
Arop		1-4	0-2	0-1	2	2	2	0	2	0	0	20
EAM					1_	_1_			0			
ta a a la		17-54	5-21	6-9	34	11	45	10	16	10	2	200
Totals .		17-34	J 21	٠,	٠.							
Iotals		17-34	J 21	• ,	٠.	•••						
iotais Utah Stat	te	17-34 FG	3FG	FT	R	 F	TP	A	TO	s	В	MP
	te *											
Utah Stat		FG	3FG	FT	R	F	TP	A		s	В	MP
<mark>Utah Stat</mark> Bean	*	FG 2-7	3FG 0-1	FT 0-0	R	F 2	TP 4	A 3	TO	S 2	B	MP 29
<mark>Utah Stat</mark> Bean Queta	*	FG 2-7 7-11	3FG 0-1 0-1	FT 0-0 0-0	R 4 16	F 2 3	TP 4	A 3	10 1	S 2	B 2	MP 29 33
Utah Stat Bean Queta Miller	*	FG 2-7 7-11 5-11	3FG 0-1 0-1 4-10	FT 0-0 0-0 2-2	R 4 16 2	F 2 3 2	TP 4 14 16	A 3 1 2	1 4 1	\$ 2 3 0	B 2 1 0	MP 29 33 34
Utah Stat Bean Queta Miller Norster	*	FG 2-7 7-11 5-11 2-6	3FG 0-1 0-1 4-10 1-3	FT 0-0 0-0 2-2 0-0	R 4 16 2 4	F 2 3 2 2	TP 4 14 16 5	A 3 1 2 3	10 1 4 1 6	\$ 2 3 0	2 1 0	MP 29 33 34 28
Utah Stat Bean Queta Miller Worster Anthony	*	7-11 5-11 2-6 1-4	3FG 0-1 0-1 4-10 1-3 0-2	FT 0-0 0-0 2-2 0-0 0-0	R 4 16 2 4 5	F 2 3 2 2 0	TP 4 14 16 5 2	A 3 1 2 3 2	1 4 1 6 2	\$ 2 3 0 1	2 1 0	MP 29 33 34 28 34
Utah Stat Bean Queta Miller Morster Anthony Bairstow	*	2-7 7-11 5-11 2-6 1-4 2-3	3FG 0-1 0-1 4-10 1-3 0-2 1-1	FT 0-0 0-0 2-2 0-0 0-0 0-0	R 4 16 2 4 5	F 2 3 2 2 0 0	TP 4 14 16 5 2 5	A 3 1 2 3 2 0	1 4 1 6 2	\$ 2 3 0 1 1 0	B 2 1 0 1 0	MP 29 33 34 28 34 8
Utah Stat Bean Queta Willer Worster Anthony Bairstow Ashworth	*	2-7 7-11 5-11 2-6 1-4 2-3 2-7	3FG 0-1 0-1 4-10 1-3 0-2 1-1 1-3	0-0 0-0 2-2 0-0 0-0 0-0	R 4 16 2 4 5	F 2 3 2 2 0 0 0 0	TP 4 14 16 5 2 5 5 5	A 3 1 2 3 2 0 3	10 1 4 1 6 2 1	\$ 2 3 0 1 1 0 1 1	B 2 1 0 1 0 0 0	MP 29 33 34 28 34 8 16
Utah Stat Bean Queta Miller Morster Anthony Bairstow Ashworth Anderson	*	FG 2-7 7-11 5-11 2-6 1-4 2-3 2-7 2-4	3FG 0-1 0-1 4-10 1-3 0-2 1-1 1-3 2-2	FT 0-0 0-0 2-2 0-0 0-0 0-0 0-0 0-0 0-0 0-0	R 4 16 2 4 5 1 2	F 2 3 2 2 0 0 0 0 0	TP 4 14 16 5 2 5 5 6	A 3 1 2 3 2 0 3 0	1 4 1 6 2 1 1	\$ 2 3 0 1 1 0 1 1 1	B 2 1 0 1 0 0 0	MP 29 33 34 28 34 8 16

Halftime: Utah State 33, San Diego State 20. FG%: Utah State 43.4, San Diego State 31.5.
3FG%: Utah State 39.1, San Diego State 23.8. FT%: Utah State 100.0, San Diego State 66.7
Officials: Chris Rastatter, Bob Staffen, Tony Padilla. Technicals: team (San Diego State).



GAME 13 Utah State 64 San Diego State 59

Jan. 16, 2021 | Logan, Utah Dee Glen Smith Spectrum | Att.: 1,638



It was the second consecutive loss for SDSU, which had not suffered back-to-back defeats in its last 48 games dating back to March 6 & 9, 2019. Before being snapped the streak was tied for the third longest in Division I.

The Aztecs (9.4, 3-3 Mountain West) got nearly half of its 59 points from two guards who came off the bench. Senior Terrell Gomez led SDSU with 16 points and freshman Lamont Butler finished with a season-high 13 points. Add senior guard Jordan Schakel's 11 points to the 29 from Gomez and Butler, and the threesome totaled 67.7 percent of the team scoring (40-of-59 points).

In addition to his season-best 13 points, Butler, who is the only Aztec freshman to appear in every game this season, played 25 minutes and had a game-high five steals, both season bests for the Moreno, Valley, Calif., native.

Senior forward Nathan Mensah and sophomore forward Keshad Johnson led SDSU with five rebounds and senior guard Trey Pulliam finished with seven points and two assists.

After struggling from the floor two nights earlier, San Diego State outshot the Aggies 41.1 percent (23-of-56) to 37.3 percent (19-of-51), including going 13-of-27 (48.1 percent) in the first half. The Aztecs held Utah State (11-3, 8-0 MW) to a season-low 22 first half points. But with a 12-2 run to open the second half, Utah State tied the game at 34-34 with 16:28 to play.

The game was back-and-forth over the succeeding 13 minutes with eight lead changes, five ties and neither team able to generate more than a four-point lead. Finally, at the 4:28 mark, the Aggies took a lead which it would not relinquish on its way to its 10th straight win. In the final 4:32, Utah State went to the line 10 times and made nine of their attempts and the Azters were 2-of-3 over the same time frame.

Utah State's Steven Ashworth led all scorers with 17 points. Brock Miller totaled 11 points and Neemias Queta chipped in with 10 points and 10 rebounds.



GAME 14 San Diego State 98 Air Force 61

Jan. 22, 2021 | Colorado Springs, Colo. Clune Arena | Att.: 0

Colorado Springs, Colo. - Nearly six minutes into the first half, the San Diego State men's basketball team trailed 6-5 at Air Force, but then ignited the afterburners and went on a 47-10 run to end the half en route to a 98-61 victory over the Falcons on Friday night in Clune Arena.

The 37-point margin of victory was the largest ever for San Diego State in a Mountain West Conference road game, while the Aztecs handed the Falcons their largest home defat in nearly nine years.

San Diego State used an efficient offense, shooting 54.5 percent from the field and making 13 three-point field goals and a high-pressure defensive effort, forcing Air Force into 27 turnovers (its most since 1999) to cruise to its widest margin of victory in the 84-game history of the series.

Five Aztecs scored in double figures led by 18 points from Jordan Schakel. Aguek Arop and Adam Seiko each scored a career-high 14 points and Nathan Mensah and Keith Dinwiddie Jr, contributed 13 points each. For Dinwiddie Jr., his 13 points were also a career best.

The Aztecs forced 27 turnovers, including 15 steals, and converted them into 39 points and its bench outscored Air Force 57-to-26.

AJ Walker led the Falcons with 17 points and Ameka Akaya added 12.

The teams play the second game of a two-game series on Sunday with
the tip scheduled for 8 p.m. MT.

BOUNCE BACK

After suffering its first two-game losing streak in a 48-game stretch, San Diego State took control early with a 22-0 run. The Aztecs have now gone 97 straight games without suffering a three-game losing streak.

GOOD ON THE ROAD

San Diego State is now 14-2 in its last 16 road games dating back to late in the 2018-19 campaign.



GAME 15 San Diego State 91 Air Force 59

Jan. 24, 2021 | Colorado Springs, Colo. Clune Arena | Att.: 0

COLORADO SPRINGS, Colo. -- Jordan Schakel scored 24 points and Terrell Gomez scored 15 and San Diego State beat Air Force 91-59 on Sunday night.

Aguek Arop made two foul shots with 15:50 left before halftime, the Aztecs (11-4, 5-3 Mountain West Conference) took a 5-4 lead and they never trailed again. The points started a 17-5 from which Air Force (4-10, 2-8) never recovered.

San Diego now has won back-to-back contests and five of its last seven. The Falcons have dropped three straight and are 1-7 in their last eight.

Nikc Jackson scored 17 points and Chris Joyce 13 for Air Force.

San Diego	State	e FG	3FG	FT	R	F	TP	Α	TO	S	В	MP
Mensah	*	1-5	0-0	1-5	5	2	3	0	1	0	1	21
Arop	*	0-1	0-0	0-0	3	3	0	1	1	1	0	13
Seiko	*	1-3	0-1	0-0	2	0	2	1	2	0	0	22
Pulliam	*	3-10	1-3	0-0	4	4	7	2	_1_	0	0	29
Schakel	*	5-9	1-5	0-0	3	4	11	0	1	0	1_	23
<u>Johnson</u>		0-0	0-0	2-4	5	1	2	1_	_1_	0	1_	20
Gomez		5-13	4-7	2-2	1	4	16	1	0	0	0	26
Butler		6-8	0-1	1-2	2	0	13	1	3	5	0	25
Tomaic		2-7	0-2	1-2	3	4	5	0	0	0	0	21
TEAM					4	1			2			
Totals		23-56	6-19	7-15	32	23	59	7	12	6	3	200
Utah Stat	е	FG	3FG	FT	R	F	TP	A	TO	s	В	MP
Utah Stat	e	FG	3FG 0-2	FT 2-2	R 6	F	<u>TP</u>	A	TO	S	B	MP 27
Bean	*	1-9	0-2	2-2	6	3	4	0	3	1	0	27
Bean Queta	*	1-9 4-6	0-2 0-0	2-2 2-6	6 10	3	4 10	0 4	3 5	1	0	27 29
Bean Queta Miller	* *	1-9 4-6 4-8	0-2 0-0 3-6	2-2 2-6 0-0	6 10 2	3	10 11	0 4 0	3 5 0	1 1 1	0 5 0	27 29 34
Bean Queta Miller Worster	* * * *	1-9 4-6 4-8 2-7	0-2 0-0 3-6 1-3	2-2 2-6 0-0 0-0	6 10 2 4	3 5 3	4 10 11 5	0 4 0 2	3 5 0 2	1 1 1 0	0 5 0	27 29 34 23
Bean Queta Miller Worster Anthony	* * * *	1-9 4-6 4-8 2-7 2-6	0-2 0-0 3-6 1-3 0-1	2-2 2-6 0-0 0-0 2-3	6 10 2 4 7	3 5 3 1	4 10 11 5 6	0 4 0 2 2	3 5 0 2 3	1 1 0 2	0 5 0 1	27 29 34 23 32
Bean Queta Miller Worster Anthony Bairstow	* * * *	1-9 4-6 4-8 2-7 2-6 1-1	0-2 0-0 3-6 1-3 0-1 0-0	2-2 2-6 0-0 0-0 2-3 0-0	6 10 2 4 7	3 5 3 1 1	4 10 11 5 6 2	0 4 0 2 2	3 5 0 2 3	1 1 1 0 2	0 5 0 1 0	27 29 34 23 32 8
Bean Queta Miller Worster Anthony Bairstow Ashworth	* * * *	1-9 4-6 4-8 2-7 2-6 1-1 3-8	0-2 0-0 3-6 1-3 0-1 0-0 3-6	2-2 2-6 0-0 0-0 2-3 0-0 8-8	6 10 2 4 7 0	3 5 3 1 1 1 3	4 10 11 5 6 2 17	0 4 0 2 2 2 0	3 5 0 2 3 1	1 1 0 2 0	0 5 0 1 0 0	27 29 34 23 32 8 23
Bean Queta Miller Worster Anthony Bairstow Ashworth Anderson	* * * *	1-9 4-6 4-8 2-7 2-6 1-1 3-8 2-6	0-2 0-0 3-6 1-3 0-1 0-0 3-6 0-3	2-2 2-6 0-0 0-0 2-3 0-0 8-8 5-6	6 10 2 4 7 0 2	3 5 3 1 1 1 3 2	4 10 11 5 6 2 17 9	0 4 0 2 2 2 0	3 5 0 2 3 1	1 1 0 2 0 0	0 5 0 1 0 0	27 29 34 23 32 8 23 20

Halftime: San Diego State 32, Utah State 22. FG%: San Diego State 41.1, Utah State 37.3. 3FG%: Utah State 33.3, San Diego State 31.6. FT%: Utah State 76.0, San Diego State 46.7. Officials: Michael Irving, Kelly Self, Brent Meaux. Technicals: team (San Diego State).

San Diego	Stat	e FG	3FG	FT	R	F	TP	Α	TO	S	В	MP
Gomez	*	1-8	1-6	0-0	0	2	3	4	1	4	0	27
<u>Pulliam</u>	*	0-2	0-1	0-0	5	0	0	6	1	2	0	22
Butler	*	2-6	1-2	2-2	4	4	7	5	6	3	0	26
Schakel	*	7-13	3-6	1-2	2	0	18	_1_	0	_1_	0	24
Mensah	*	5-6	0-0	3-5	7	4	13	0	3	1	0	16
<u>Johnson</u>		3-5	0-1	0-2	6	2	6	2	1	0	0	19
Seiko		5-7	4-6	0-2	0	0	14	5	0	0	0	18
Evans		1-1	1-1	0-0	2	0	3	0	2	0	0	9
Alger		1-1	0-0	1-1	0	0	3	0	0	0	0	3
Barnett		0-0	0-0	0-0	0	0	0	1	_1_	1	0	4
Tomaic		1-3	0-0	2-4	5	5	4	1	1	0	0	9
Dinwiddie Jr		5-9	3-6	0-0	1	0	13	2	0	0	0	13
Arop		5-5	0-0	4-6	2	1	14	0	0	3	1	10
TEAM					4				0			
Totals		36-66	13-29	13-24	38	18	98	27	16	15	1	200
Air Force		FG	3FG	FT	R	F	TP	Α	TO	S	В	MP
<u>McClintock</u>	*	1-5	1-4	3-4	3	2	6	2	4	2	0	29
Joyce	*	1-4	1-4	0-0	3	2	3	3	4	4	0	32
<u>Walker</u>	*	6-10	3-4	2-4	3	0	17	2	4	1	0	37
Jackson	*	3-4	1-2	2-3	1	5	9	0	5	1	1	19
Van Soelen	*	0-0	0-0	0-0	0	5	0	0	1	0	0	12
Octave		1-2	0-0	0-0	1	0	2	3	1	0	0	9
Akaya		5-8	1-4	1-1	2	4	12	2	3	1	0	30
Taylor		3-4	2-3	0-1	- 1	- 1	8	0	- 1	0	0	21
Haut		2-3	0-0	0-0	- 1	0	4	1	0	0	0	- 11
TEAM					2				4			
Totals		22-40	9-21	8-13	17	19	61	13	27	9	1	200

Halftime: San Diego State 52, Air Force 16. FG%: Air Force 55.0, San Diego State 54.5. 3FG%: San Diego State 44.8, Air Force 42.9. FT%: Air Force 61.5, San Diego State 54.2. Officials: Eric Curry, Tony Padilla, D. G. Nelson. Technicals: none.

San Diego Stat	te FG	3FG	FT	R	F	TP	Α	TO	S	В	MP
Mensah *	1-2	0-0	3-5	3	- 1	5	0	4	0	1	14
Gomez *	5-9	5-9	0-0	3	2	15	6	0	0	0	26
Pulliam *	3-5	0-1	0-0	4	2	6	1	2	0	0	25
Butler *	1-3	0-1	0-0	3	2	2	1	0	0	0	16
Schakel *	8-17	6-13	2-2	2	1	24	3	1	0	0	28
Seiko	3-4	3-3	0-1	4	2	9	2	0	1_	0	19
Mitchell	2-4	2-2	4-4	7	2	10	3	_1_	0	0	14
Arop	2-4	0-0	2-2	3	3	6	0	1	0	0	12
Tomaic	3-3	0-0	0-0	2	1	6	1	0	0	1	17
<u>Johnson</u>	0-2	0-0	2-2	7	1	2	3	2	1	1	17
Dinwiddie Jr.	1-3	0-1	0-0	0	0	2	1	0	2	0	5
Evans	0-1	0-0	0-0	0	0	0	0	0	0	0	4
Alger	2-3	0-0	0-2	2	0	4	0	0	0	0	2
Barnett	0-0	0-0	0-0	0	1	0	0	1	0	0	2
TEAM				2				1			
Totals	31-60	16-30	13-18	42	18	91	21	13	4	3	200
At. F	FG	3FG	FT	R	F	TP	Α	TO	s	В	MP
Air Force Jackson *	7-11	1-3	2-4	<u>K</u>	<u>r</u> 5	17	A	3	2	1	
Van Soelen *	1-6	0-4	2-4	1	2	4	2	<u> </u>	1	0	33
McClintock *	1-3	0-4	1-2	- †	0	3	2	2	2	0	31
Joyce *	5-10	2-4	1-3	2	2	13	4	1	0	0	30
Walker *	2-6	1-3	0-1	- 5	1	5	3	2	1	0	36
Akaya	2-5	2-3	0-1		5	6	3	1	0	0	19
Octave	1-2	0-1	2-2	3	3	4	1	0	0	1	16
Taylor	2-2	2-2	0-0	1	1	6	0	0	0	0	7
Pierre-Louis	0-0	0-0	0-0	<u>_</u>	0	0	0	0	0	0	
Haut	0-0	0-0	1-2	0	1	1	0	1	0	0	2
TEAM	0-0	0-0	1-2	1			U	2	- 0	U	
Totals	21-45	8-21	9-16	18	20	59	16	13	6	2	200

Halftime: San Diego State 44, Air Force 31 . FG%: San Diego State 51.7, Air Force 46.7. 3FG%: San Diego State 53.3, Air Force 38.1. FT%: San Diego State 72.2, Air Force 56.3. Officials: Chris Rastatter, Larry Spaulding, Mike Reed. Technicals: none.



GAME 16 San Diego State 87 Wyoming 57

Jan. 28, 2021 | San Diego, Calif. Viejas Arena | Att.: 0



The Aztecs shot 65 percent (26-of-40) in the first 20 minutes, scoring 63 first-half points, and matching the Mountain West Conference all-time record for most points in the first half of a game. The 63 points are also the most in the first half of any Division I conference game this season.

Senior guard Terrell Gomez had 14 points, senior forward Matt Mitchell added 13 points and tied for the team-high with seven rebounds. It was Mitchell's 14th game this season in which he has scored at least 10 points. Freshman point guard Lamont Butler equaled his season-high with 13 points and added a career-high six assists.

With the game tied 7-7 at the 17:16 mark, the Aztecs put together a 12-0 run in just over two minutes. It was the first of two double digit runs in the half and helped SDSU to bust the game open and take a 33-point lead (63-30) into intermission.

San Diego State (12-4, 6-3 Mountain West Conference), which earned its fourth consecutive home victory, outrebounded the Cowboys 43-to-31 and dominated in the paint outscoring Wyoming 46-to-14. The Aztecs bench doubled the scoring output of the visitors 38-to-19 and on fast break points scored 17 points the Cowboys four.

Kwane Marble II had 15 points and nine rebounds for the Cowboys (10-6, 4-5). Graham Ike added 10 points.

STREAKING

In its last three games, all against Mountain West Conference foes, San Diego State has outscored its opposition by 99 points (276-177). The Aztecs have connected on 40-of-80 three-point field goal attempts during that span (50.0 percent).

LONG DISTANCE

Senior guard Terrell Gomez entered the game as the nation's active career three-point field goal percentage (minimum 280 career makes). and his performance tonight will not hurt that ranking. Gomez posted his 89th career double-digit game by scoring 14 points on the strength of 4-for-4 shooting from beyond the arc. In his career, Gomez has made 325-of-747 three-point field goals for 43.5 percent.



GAME 17 San Diego State 98

San Diego State 98 Wyoming 71

Jan. 30, 2021 | San Diego, Calif. Viejas Arena | Att.: 0

SAN DIEGO — Senior forward Matt Mitchell has etched his name throughout the San Diego State record book. On Saturday night, the master used a variety of his tools as San Diego State pounded Wyoming, 98-71, at Vieias Arena.

Mitchell had a game-high 26 points, five rebounds, four assists and two steals in 29 minutes of action. The senior forward connected on 4-of-7 three-point attempts.

He passed Billy White and Steve Copp to move into 10th place on the school's all-time scoring list and joined Winston Shepard and Trey Kell as the only Aztec players with 1,000 points, 500 rebounds, 200 assists and 100 steals in their career.

Similar to Thursday's game, San Diego State jumped Wyoming early, building advantages of 13-6, 26-10 and 38-15 before settling for a 51-28 halftime advantage.

Keshad Johnson had a career-high 15 points for San Diego State (13-4, 7-3 Mountain West Conference), which earned its fourth consecutive victory. Lamont Butler added 11 points. Jordan Schakel had 10 points.

Marcus Williams had 18 points and six assists for the Cowboys (10-7, 4-6). Jeremiah Oden added 11 points. Xavier DuSell had 11 points.

The Aztecs improve to 2-0 against the Cowboys for the season. San Diego State defeated Wyoming 87-57 on Thursday.



GAME 18

San Diego State 85 San Jose State 54

Feb. 8, 2021 | San Diego, Calif. Viejas Arena | Att.: 0

SAN DIEGO - Jordan Schakel scored 23 points and Joshua Tomai&263; added a career-high 12 as the San Diego State Aztecs rolled to an 85-54 win over San Jose State on Monday night in a Mountain West Conference game.

Schakel led all scorers, hitting four 3-pointers and making all nine of his free throw attempts. In addition to his career-high in points, Tomaic set career-bests in free throws (8) and free throw attempts (10) and equaled his season-high with seven rebounds.

Nathan Mensah had 12 points and nine rebounds for the Aztecs (14-4, 8-3 Mountain West), who won their fifth straight game. Trey Pulliam scored 10 points with five assists and Keshad Johnson grabbed a career-high 13 rebounds and added eight points.

With SDSU up 27-24 and 6:51 to play in the first half, Schakel knocked down two free throws to ignite a 20-to-5 run to close out the first 20 minutes and sent the team to the locker room with the Aztecs up 47-29.

San Diego State came out of halftime and didn't miss a beat. They opened the second half with a 12-to-2 run to essentially put the game out of reach. When the run was over it had covered 10:58 and SDSU had outscored San Jose State 32-to-7.

The Aztecs pushed its advantage to as may as 35 points before earning the 31-point, 85-54 victory.

San Diego State outrebounded SJSU 54-30, including 26-7 on the offensive glass which they used to outscore the Spartans 16-4 in second chance points. In its last five games, San Diego State had outrebounded its opponent by an average of 19.2 boards per game and in the same timeframe has outscored the opposition by an average of 31.4 points per game.

Jalen Dalcourt had 13 points for the Spartans (5-12, 3-10 Mountain West). Trey Smith added 12 and reigning Mountain West Player of the Week, Ralph Agee was limited to seven points and five rebounds.

The teams complete their two-game series on Wednesday night in Viejas Arena. Tip is set for 8 p.m. and the game will be broadcast on CBS Sports Network

Wyoming		FG	3FG	FT	R	F	TP	Α	TO	s	В	MP
	*	1-6	0-5	0-0	3	1	2	1	0	0	1	19
	*	2-13	2-9	0-0	1	2	6	5	7	1	1	37
Marble II	*	5-11	3-7	2-2	9	3	15	1	2	2	0	25
Maldonado	*	0-4	0-3	6-6	3	2	6	3	3	0	0	32
DuSell	*	3-9	3-8	0-1	1	1	9	3	1	1	0	35
<u>Jeffries</u>		1-7	1-7	1-2	4	0	4	1	2	0	0	22
Ike		4-8	0-0	2-2	6	2	10	0	1_	0	0	21
<u>Oden</u>		2-2	1-1	0-0	0	2	5	0	0	0	0	8
TEAM					4				0			
Totals	18	-60	10-40	11-13	31	13	57	14	16	4	2	200
San Diego S		FG	3FG	FT	R	F	TP	Α	TO	S	В	MP
Mitchell		6-12	1-3	0-0	7	1	13	3	1	3	0	20
mensan	*	2-4	0-0	0-0	5	1_	4	0	2	0	0	17
Gomez	*	5-7	4-4	0-0	1_	1_	14	1	0	1_	0	22
rulliam	*	1-3	0-1	0-0	2	1	2	3	1	2	0	19
SCHUKEI	*	6-11	3-6	1-2	6	1_	16	4	1_	1_	0	26
Butler		5-9	1-2	2-4	4	3	13	6	4	1_	0	21
Tomaic		4-6	0-0	0-0	7	2	8	2	0	0	1_	20
<u>Seiko</u>		4-8	1-3	0-0	3	2	9	1	2	_1_	0	21
Johnson		2-3	1-2	1-2	4	3	6	2	0	0	_1	21
Evans		0-0	0-0	0-0	0	2	0	0	0	0	0	6
Alger		0-0	0-0	0-0	0	0	0	0	0	0	0	3
Barnett		1-1	0-0	0-0	0	0	2	0	0	0	0	3
Broughton, Ty		0-1	0-0	0-0	0	0	0	0	0	0	0	1
Broughton, Tr		0-0	0-0	0-0	0	0	0	0	0	0	0	1
TEAM					4				3			
Totals	36	-65	11-21	4-8	43	17	87	22	14	9	2	200

Halftime: San Diego State 63, Wyoming 30. FG%: San Diego State 55.4, Wyoming 30.0. 3FG%: San Diego State 52.4, Wyoming 25.0. FT%: Wyoming 84.6, San Diego State 50.0. Officials: Bob Staffen, Doran Gotschall, Brad Gaston. Technicals: none.

Wyoming	FG	3FG	FT	R	F	TP	Α	TO	s	В	MP
Thompson *	0-1	0-1	1-2	2	3	1	1	0	0	0	5
Williams *	6-10	4-8	2-2	0	3	18	6	5	2	0	33
Marble II *	2-10	0-5	7-9	2	2	11	3	1	0	0	33
Maldonado *	0-3	0-3	4-7	4	3	4	4	2	1	0	35
DuSell *	4-5	2-3	1-2	1	3	-11	0	1	1	0	23
<u>lke</u>	3-6	0-1	3-4	3	4	9	0	2	1	0	25
<u>Jeffries</u>	2-6	2-6	0-0	1	1	6	1	0	0	0	19
<u>Oden</u>	3-5	2-3	3-3	2	4	11	0	0	0	0	17
Dickey	0-0	0-0	0-0	0	0	0	0	0	0	0	0+
Grigsby	0-0	0-0	0-0	0	0	0	0	0	0	0	0+
TEAM				5				1			
Totals	20-46	10-30	21-29	20	23	71	15	12	5	1	200
				_	_				_	_	
San Diego Sta		3FG	FT	R	<u>F_</u>	TP	A_	TO	S	B	MP
MITCHEII	9-16	4-7	4-4	5_	2	26	4	2	2_	00	29
mensan	4-5	0-0	0-0	1	4	8_	0	0	0_	0	13
Gomez	0-2	0-1	0-0	1	1	0	4	0	0	0_	21
rulliam	2-4	0-2	0-0	2	3	4	3	4	1	0	20
Schakei	3-4	2-2	2-2	2	2	10	0	_1_	0	0	24
Seiko	3-7	2-5	0-0	2	3	8		0	0	0_	24
Butler	3-4	1-2	4-6	2	5		4	_1_	1_	0	19
<u>Tomaic</u>	1-2	0-1	6-7	4	4	8	_1_	0	0	0	23
Johnson	6-8	2-2	1-1	5	1	15	2	0	0	0	22
Evans	1-2	0-1	0-0	_1_	0	2	_1_	0	0	0	2
Alger	2-2	0-0	2-2	0	_1_	6	0	0	0	0	1
Barnett	0-0	0-0	0-0	0	0	0	_1_	0	1	0	1
Broughton, Ty.	0-0	0-0	0-0	0	0	0	0	0	0	0	0+
Broughton, Tr.	0-0	0-0	0-0	0	0	0	0	0	0	0	0+
TEAM Totals	34-56	11-23	19-22	10 35	26	98	21	0 8	5	0	200

Halftime: San Diego State 51, Wyoming 28. FG%: San Diego State 60.7, Wyoming 43.5.

3FG%: San Diego State 48.7, Wyoming 33.3. FT%: San Diego State 86.4, Wyoming 72.4.

Officials: Bill Vinovich, Chad Shepherd, Brad Fowler. Technicals: none.

San Jose State	FG.	3FG	FT	R	F	TP	Α	TO	S	В
Agee *	3-6	0-0	1-2	5	2	7	_1_	3	0	_1
Simmons *	2-3	0-0	2-2	3	3	6	0	1	0	0
Dalcourt *	4-13	3-8	2-2	2	1	12	1	3	2	0
Moore *	1-5	0-2	2-4	4	1	4	3	3	0	0
Smith *	4-9	2-5	2-2	3	2	12	2	0	0	1
Mendoza	2-8	2-4	0-0	3	5	6	1	2	0	0
Ofoegbu	1-2	0-0	3-4	2	4	5	0	- 1	-1	0
Lacewell	0-4	0-2	1-2	2	1	1	1	2	0	3
Clarkin	0-0	0-0	0-0	0	4	0	0	0	0	0
Dhaliwal	0-0	0-0	0-0	0	0	0	0	0	0	0
TEAM				6				0		
Totals	17-50	7-21	13-18	30	23	54	9	15	3	5
San Diego Sta		3FG	FT	R	F	TP	Α	TO.	S	В
Mensah *	5-11	0-0	2-3	9	2	12	0	2	3	1
Seiko *	1-5	1-5	2-2	2	_1_	5	5	_1_	0	0
Gomez *	1-5	1-4	0-0	1_	2	3	_1_	0	0	0
Pulliam *	4-8	0-1	2-2	3	1	10	5	_1_	2	0
Schakel *	5-10	4-7	9-9	3	2	23	0	0	3	1
Butler	1-9	0-5	1-2	5	2	3	2	_1_	1	0
<u>Johnson</u>	3-9	0-1	2-3	13	1	8	0	0	0	0
<u>Tomaic</u>	2-4	0-1	8-10	7	3	12	0	0	0	0
Arop	3-4	0-0	0-2	5	3	6	0	0	1	0
Evans	0-5	0-3	1-2	1_	1	1	0	0	2	0
Alger	0-0	0-0	0-0	0	0	0	0	0	0	0
Barnett	1-1	0-0	0-0	1_	0	2	0	0	_1_	0
Broughton, Ty.	0-0	0-0	0-0	0	0	0	1	0	0	0
Broughton, Tr.	0-0	0-0	0-0	0	0	0	0	0	0	0
TEAM				4				0		
Totals	26-71	6-27	27-35	54	18	85	14	5	13	2

Halftime: San Diego State 47, San Jose State 29. FG%: San Diego State 36.6, San Jose State 34.0. 3FG%: San Jose State 33.3, San Diego State 22.2. FT%: San Diego State 77.1, San Jose State 72.2. Officials: Randy McCall, Gregory Nixon, D.G. Nelson. Technicals: none.



GAME 19 San Diego State 77 San Jose State 55

Feb. 10, 2021 | San Diego, Calif. Vieigs Arena | Att.: 0

SAN DIEGO - Jordan Schakel scored a game-high 24 points and San Diego State used an 18-3 run in the second half to ease away from San Jose State to roll to a 77-55 victory on Wednesday night in a Mountain West Conference game.

Terrell Gomez had 13 points and Lamont Butler added 11 for San Diego State (15-4, 9-3 Mountain West Conference), which earned its sixth consecutive victory by at least 22 points. Matt Mitchell, returning after missing the first game of the series, had seven points, a team-leading seven rebounds, and three assists.

Schakel scored the first bucket of the game, a three pointer, and after a steal and being fouled, he knocked down a pair of free throws to stake the Aztecs to an early 7-2 lead. However, the early success of the offense did not lead to an early blowout.

San Jose State tied the game at 7-7 with 15:50 to go and again at 14-14 and 17-17 with slightly more than nine minutes left in the half. Down the stretch, the Aztecs were able to pry open the lead to nine points, 33-24 before taking a 33-27 advantage into the intermission.

"(San Jose State) played very well in the first half," San Diego State men's head basketball coach Brian Dutcher said. "They jumped it up and kept us off balance. We could not find a rhythm offensively because they were mixing man (defense), calling a 1-3-1 zone, but really dropping into a 2-3 zone and just (kept doing things) to try to get us out of rhythm."

In the second half, the SDSU offense came alive. The team shot 42.5 percent (17-of-40), including hitting seven three-pointers, and out scored the Spartans 44-28 to earn the 77-55 victory, its sixth in a row and the longest winning streak this season for the Aztecs.

San Diego State owned the offensive glass 14-to-3, and used that advantage to outscore SJSU 17-0 in second change points. In addition the Aztecs dominated points in the paint 34-to-8.

Trey Smith scored a career-high 22 points and had eight rebounds for the Spartans (5-13, 3-11). Sebastian Mendoza added 14 points and seven rebounds. Ralph Agee had seven rebounds. Jalen Dalcourt, the Spartans' second leading scorer coming into the contest at 12 points per game, had only three points. He hit 14% from behind the arc (1 of 7).

San Jose State FG Agee 0-0 1-2 Simmons Dalcourt 0-0 0-0 30 Moore 2-4 Smith 5-13 4-6 8-10 40 4-11 Mendoza 2-3 1-2 Ofoegbu 0-0 Clarkin 0-0 0-0 0-0 Lacewell 0-0 0-0 2-2 Totals 14-51 10-28 17-23 55 3 200 San Diego State FG 3FG Mitchell 3-11 0-3 28 Mensah 2-4 0-0 0-2 20 27 Gomez 5-11 2-6 1-2 0-0 22 <u>Pulliam</u> 2-2 Johnson 0-0 1-2 16 Tomaio 1-1 0-0 16 Butler 1-2 0-1 0-2 Arop Dinwiddie 0-3 0-3 0-0 0-0 Evans 0-1 29-73 10-32 9-17 51 19 77 18

Halftime: San Diego State 33, San Jose State 27. FG%: San Diego State 39.7, San Jose State 27.5. 3FG%: San Jose State 35.7, San Diego State 31.3. FT%: San Jose State 73.9, San Diego State 52.9. Officials: Mike Scyphers, Mike Reed, Deldre Carr. Technicals: team (San Diego State)



GAME 20

San Diego State 67 Fresno State 53

Feb. 18, 2021 | Fresno, Calif. Save Mart Center | Att.: 0

FRESNO, Calif. - Nothing was falling early for No. 25 San Diego State against Fresno State, including a layup that Trey Pulliam whiffed on in the opening minute.

"That first layup was like, 'Holy smokes, it's going to be one of those nights?' " Aztecs coach Brian Dutcher said.

Not to worry. Matt Mitchell scored 19 points and Pulliam matched his career high with 18 for San Diego State, which used a 19-0 run to take control in the first half and beat Fresno State 67-53 Thursday night for its seventh straight win.

Jordan Schakel had 13 for the Aztecs (16-4, 10-3 Mountain West), who recovered from a ragged start and an 11-0 deficit by clamping down on defense and forcina Fresno State to ao cold for eight minutes.

"That's the beauty of our team," Dutcher added. "We don't need one guy to put up his numbers every night for us to win. ... We have a lot of pieces on this team. It was Trey's night tonight and I hope it is again next game. But if it's not, I know we have enough offensive pieces to make it successful."

Said Pulliam: ""If I have an open shot, I take it. My confidence was there so I just took it. I had it going, so that's really what it was."

The 14-point margin was the narrowest in the win streak by SDSU. Four of the Aztecs' previous six wins had been by at least 30 points.

Orlando Robinson had 17 points and 13 rebounds and Isaiah Hill 11 points for Fresno State (9-8, 6-8).

San Diego State missed its first six shots and allowed Fresno State to take an 11-0 lead, including getting two 3-pointers from Hill and one from Robinson.

The Bulldags then went cold for eight minutes and SDSU took off on a 19-0 run. The Aztecs took the lead for good at 13-11 on Mitchell's steal and layup 10:22 into the game. They ran the lead to 19-11 on Terrell Gomez's jumper before Fresno State finally broke its drought with a jumper by Christian Gray with 7:34 to go.

SDSU closed on a 32-9 spurt to lead 32-20 at halftime.

"They picked up the pressure and we didn't respond on the offensive end," said Fresno State coach Justin Hutson, a former assistant at SDSU. "When they picked up the pressure on us on the defensive end, up 11-nothing — like good teams do — we didn't respond and play with a purpose. We didn't cut hard, we didn't drive hard and more importantly we didn't make the extra pass."

Pulliam scored 12 points in the second half, including two 3-pointers in the first few minutes.

BIG PICTURE

SDSU: The Aztecs were back in The Associated Press Top 25 for the first time in two months. It took them a few minutes to look like a ranked team, and then keyed their comeback with clampdown defense.

San Diego			3FG	FT	R	F	TP	Α_	TO	S	В	MP
Mitchell	*	6-12	01	7-8	5	_1_	19	0	2	3	0	32
Mensah	*	1-5	0-0	0-0	8	4	2	1_	_1_	0	_1_	24
Gomez	*	3-5	2-3	0-0	0	0	8	_1_	0	0	0	23
<u>Pulliam</u>	*	8-14	2-3	0-0	2	2	18	3	2	2	0	30
Schakel	*	5-10	1-5	2-2	4	3	13	0	_1_	1	0	36
<u>Johnson</u>		0-2	0-1	0-0	5	2	0	0	0	0	_1_	11
Seiko		0-1	0-1	0-0	_1_	0	0	0	2	0	0	14
<u>Butler</u>		2-3	0-0	1-4	2	2	5	3	0	0	0	14
Tomaic		1-2	0-1	0-0	3	4	2	0	1	1	1	16
TEAM					2				1			
Totals		26-54	5-15 1	0-14	32	18	67	8	10	7	3	200
Fresno St	ate	FG	3FG	FT	R	F	TP	Α	TO	S	В	MP
Fresno St Robinson	ate *	FG 5-12	3FG 1-2	FT 6-6	13	F	TP 17	A	TO 4	S	B	MP 35
Robinson	*	5-12	1-2	6-6	13	1	17	4	4	3	0	35
Robinson Hill	*	5-12 4-10	1-2 3-5	6-6 0-0	13	1 0	17 11	4 2	1	3	0	35 24
Robinson Hill Ballard	* *	5-12 4-10 1-6	1-2 3-5 1-5	6-6 0-0 0-0	13 3 2	1 0 1	17 11 3	4 2 1	4 1 0	3 0 1	0 0	35 24 25
Robinson Hill Ballard Stroud	* * *	5-12 4-10 1-6 2-7	1-2 3-5 1-5 0-0	6-6 0-0 0-0 1-2	13 3 2 3	1 0 1 3	17 11 3 5	4 2 1	4 1 0 3	3 0 1	0 0 0	35 24 25 21
Robinson Hill Ballard Stroud Holland	* * *	5-12 4-10 1-6 2-7 1-5	1-2 3-5 1-5 0-0 0-2	6-6 0-0 0-0 1-2 4-4	13 3 2 3 4	1 0 1 3 4	17 11 3 5	4 2 1 1 0	4 1 0 3 0	3 0 1 1 0	0 0 0 0	35 24 25 21 32
Robinson Hill Ballard Stroud Holland Harding	* * *	5-12 4-10 1-6 2-7 1-5 1-3	1-2 3-5 1-5 0-0 0-2 1-3	6-6 0-0 0-0 1-2 4-4 0-0	13 3 2 3 4	1 0 1 3 4	17 11 3 5 6 3	4 2 1 1 0	4 1 0 3 0 2	3 0 1 1 0 0	0 0 0 0 0	35 24 25 21 32 16
Robinson Hill Ballard Stroud Holland Harding Gage	* * *	5-12 4-10 1-6 2-7 1-5 1-3 0-2	1-2 3-5 1-5 0-0 0-2 1-3 0-0	6-6 0-0 0-0 1-2 4-4 0-0 0-0	13 3 2 3 4 1	1 0 1 3 4 0	17 11 3 5 6 3	4 2 1 1 0 1	4 1 0 3 0 2	3 0 1 1 0 0	0 0 0 0 0	35 24 25 21 32 16 10
Robinson Hill Ballard Stroud Holland Harding Gage Campbell	* * *	5-12 4-10 1-6 2-7 1-5 1-3 0-2 0-3	1-2 3-5 1-5 0-0 0-2 1-3 0-0 0-1	6-6 0-0 0-0 1-2 4-4 0-0 0-0	13 3 2 3 4 1 0	1 0 1 3 4 0	17 11 3 5 6 3 0	4 2 1 1 0 1 0	4 1 0 3 0 2 0	3 0 1 1 0 0	0 0 0 0 0 0	35 24 25 21 32 16 10 5
Robinson Hill Ballard Stroud Holland Harding Gage Campbell Gray	* * *	5-12 4-10 1-6 2-7 1-5 1-3 0-2 0-3 3-3	1-2 3-5 1-5 0-0 0-2 1-3 0-0 0-1	6-6 0-0 0-0 1-2 4-4 0-0 0-0 0-0 0-3	13 3 2 3 4 1 0	1 0 1 3 4 0 0	17 11 3 5 6 3 0 0	4 2 1 1 0 1 0 0	4 1 0 3 0 2 0 0	3 0 1 1 0 0 1 0	0 0 0 0 0 0 0	35 24 25 21 32 16 10 5
Robinson Hill Ballard Stroud Holland Harding Gage Campbell Gray Colimerio	* * *	5-12 4-10 1-6 2-7 1-5 1-3 0-2 0-3 3-3 0-0	1-2 3-5 1-5 0-0 0-2 1-3 0-0 0-1 0-0	6-6 0-0 0-0 1-2 4-4 0-0 0-0 0-0 0-3 0-0	13 3 2 3 4 1 0	1 0 1 3 4 0 0 1 4	17 11 3 5 6 3 0 0 6	4 2 1 1 0 1 0 0 0	4 1 0 3 0 2 0 0 1 2	3 0 1 1 0 0 1 0 0	0 0 0 0 0 0 0	35 24 25 21 32 16 10 5 9

Halftime: San Diego State 32, Fresno State 20. FG%: San Diego State 48.1, Fresno State 33.3. 3FG%: San Diego State 33.3, Fresno State 33.3. FT%: Fresno State 73.3, San Diego State 71.4. Officials: Kevin Brill. Nate Harris. D.G Nelson. Technicals: none.



GAME 21

San Diego State 75 Fresno State 57

Feb. 20, 2021 | Fresno, Calif. Save Mart Center | Att.: 0

FRESNO, Calif. - San Diego State has gone on a tear since losing consecutive games at Utah State in mid-January.

The Aztecs knew they had to in order to save their season.

Jordan Schakel scored 14 points — 12 on 3-pointers in the first half — and No. 25 San Diego State beat Fresno State 75-57 Saturday night for its eighth straight victory.

Matt Mitchell and Terrell Gomez had 13 points apiece for the Aztecs (17-4, 11-3 Mountain West), whose tight defense frustrated the Bulldogs most of the night.

"I think everyone on this team, especially the more veteran guys, we knew every game after Utah State was a must win, and it still is," Schakel said. "Two games left in the regular season, and after that it's lose or you go home. That's really a must win. We knew we had to go on a run like that."

The Aztecs, who are the defending regular-season MWC champions, host first-place Boise State in a big two-game series Thursday and Saturday. The Aztecs are still waiting to find out if a series against UNLV that was post-poned earlier this season will be played in the week before the conference tournament.

The Aztecs are tied for second with Colorado State and are even with Boise State in the loss column. The Aztecs were 3-3 and tied for fifth place on Jan. 19.

SDSU coach Brian Dutcher was pleased with the effort on the road.

"I told them before the game, we're wired the right way," Dutcher said.
"We're wired hard. It's not easy winning on the road but we're wired because of the way we practice and the way we prepare, that we're ready for
these moments."

Schakel was 5 for 5 from the field, including 4 for 4 on 3-pointers. Gomez was 3 for 3 from behind the arc. SDSU was 8 for 12 on 3-pointers and shot 61% overall from the floor.

Deon Stroud scored 17 and Orlando Robinson 16 for Fresno State (9-9, 7-9)

San Diego State opened with a 9-0 run and notched another dominating win in its streak. Its average margin of victory in the eight games is 26.4 points.

The Aztecs' defense was particularly impressive in the second half. Schakel had a steal and layup for a 52-34 lead and Mitchell later had a steal and layup for a 57-36 lead.

Keshad Johnson had two impressive slam dunks in the second half.

"I thought our fight was still there," Bulldogs coach Justin Hutson said.
"Now, it's not always consistent. I thought we generated better shots. They
just didn't go in. But our transition defense was horrendous. I think that
usually comes from young guys missing shots. Got to be a little bit more
mature and get back to the top."

San Diego S	тате	ru	วเษ	FI	ĸ	r_	II .	A	10		D	INIP
Gomez	*	5-7	3-3	0-0	0	2	13	1	3	-1	0	25
Pulliam	*	2-8	0-2	4-5	3	3	8	2	2	1	0	26
Mitchell	*	5-9	0-1	3-3	5	2	13	0	1	3	0	35
Schakel	*	5-5	4-4	0-1	8	1	14	1	0	2	0	25
Mensah	*	1-1	0-0	1-2	1	4	3	0	0	0	0	17
Johnson		3-4	0-1	1-2	2	0	7	0	0	0	1	12
Seiko		1-1	1-1	0-0	_1_	_1_	3	0	_1_	0	0	15
Butler		1-3	0-0	4-7	1	3	6	2	1	2	0	18
Tomaic		1-2	0-0	2-2	1	2	4	1	2	3	2	20
Arop		1-1	0-0	2-2	0	2	4	0	0	0		7
TEAM					1				1			
Totals	2	5-41	8-12	17-24	23	20	75	7	11	9	3	200
Fresno State	е	FG	3FG	FT	R	F	TP	Α	TO	s	В	MP
	e *	FG	3FG	FT 0-0	R	F	TP 3	A	TO 2	<u>\$</u>	B	<u>MP</u> 31
Hill												
Hill Ballard	*	1-5	1-3	0-0	0	3	3	4	2	2	0	31
Hill Ballard Robinson	*	1-5 0-4	1-3 0-4	0-0 2-2	0	3	3 2	4 1	2	2	0	31 19
Hill Ballard Robinson Stroud	*	1-5 0-4 7-9	1-3 0-4 1-2	0-0 2-2 1-2	0 4 4	3 2 3	3 2 16	4 1 2	2 0 5	2 0 1	0 0	31 19 31
Hill Ballard Robinson Stroud	* * *	1-5 0-4 7-9 7-19	1-3 0-4 1-2 1-6	0-0 2-2 1-2 2-5	0 4 4 7	3 2 3 0	3 2 16 17	4 1 2 0	2 0 5 2	2 0 1	0 0 0	31 19 31 36
Hill Ballard Robinson Stroud Holland	* * *	1-5 0-4 7-9 7-19 0-0	1-3 0-4 1-2 1-6 0-0	0-0 2-2 1-2 2-5 0-1	0 4 4 7	3 2 3 0 3	3 2 16 17 0	4 1 2 0 2	2 0 5 2	2 0 1 1 0	0 0 0 0	31 19 31 36 19
Hill Ballard Robinson Stroud Holland Harding	* * *	1-5 0-4 7-9 7-19 0-0 0-2	1-3 0-4 1-2 1-6 0-0 0-1	0-0 2-2 1-2 2-5 0-1 0-1	0 4 4 7 1	3 2 3 0 3	3 2 16 17 0	4 1 2 0 2 0	2 0 5 2 1 3	2 0 1 1 0 0	0 0 0 0 0	31 19 31 36 19
Hill Ballard Robinson Stroud Holland Harding Campbell	* * *	1-5 0-4 7-9 7-19 0-0 0-2 3-5	1-3 0-4 1-2 1-6 0-0 0-1 1-1	0-0 2-2 1-2 2-5 0-1 0-1 0-0	0 4 4 7 1 1	3 2 3 0 3 2 2	3 2 16 17 0 0	4 1 2 0 2 0 0	2 0 5 2 1 3	2 0 1 1 0 0	0 0 0 0 0 0	31 19 31 36 19 10
Hill Ballard Robinson Stroud Holland Harding Campbell Gray	* * *	1-5 0-4 7-9 7-19 0-0 0-2 3-5 2-4	1-3 0-4 1-2 1-6 0-0 0-1 1-1	0-0 2-2 1-2 2-5 0-1 0-1 0-0 0-1	0 4 4 7 1 1 2 2	3 2 3 0 3 2 2	3 2 16 17 0 0 7 4	4 1 2 0 2 0 0 0	2 0 5 2 1 3 1	2 0 1 1 0 0	0 0 0 0 0 0	31 19 31 36 19 10 12
Hill Ballard Robinson Stroud Holland Harding Campbell Gray Colimerio	* * *	1-5 0-4 7-9 7-19 0-0 0-2 3-5 2-4 2-3	1-3 0-4 1-2 1-6 0-0 0-1 1-1 0-1 1-2	0-0 2-2 1-2 2-5 0-1 0-1 0-0 0-1	0 4 4 7 1 1 2 2	3 2 3 0 3 2 2 1	3 2 16 17 0 0 7 4 5	4 1 2 0 2 0 0 0 0	2 0 5 2 1 3 1 1	2 0 1 1 0 0 0	0 0 0 0 0 0 0	31 19 31 36 19 10 12 12

Halftime: San Diego State 36, Fresno State 26. FG%: San Diego State 61.0, Fresno State 43.1.
3FG%: San Diego State 66.7 Fresno State 25.0. FT%: San Diego State 70.8, Fresno State 50.0
Officials: Bob Staffen. Shawn Leight. Jon Stigliano. Technicals: none.



GAME 22

San Diego State 78 **Boise State 66**

Feb. 25, 2021 | San Diego, Calif. Vieigs Areng | Att.: 0

SAN DIEGO — After breezing through eight straight wins by an average of 26.4 points, No. 22 San Diego State was brought back to reality by Boise

Matt Mitchell scored 24 points, including four in overtime, and the Aztecs overcame 29 points by Derrick Alston Jr. to beat the Broncos 78-66 on Thursday night for their ninth straight win.

Trey Pulliam matched his career high with 18 for SDSU, which blew a 17-point second-half lead before recovering in overtime to take the inside track to repeating as Mountain West Conference regular-season champion.

SDSU (18-4, 12-3) took a half-game lead over Boise State (18-5, 14-4), which had its four-game win streak snapped. On Tuesday, the Mountain West awarded San Diego State a pair of forfeit victories over New Mexico. Those games do not count in SDSU's overall or formal conference record, but will count for seeding and conference championship implications.

That means the Aztecs control their own destiny. They host Boise again on Saturday and then finish with a rescheduled game at UNLY on Wednesday night.

Alston scored 22 points in the second half, including Boise State's first 11 points, to help bring the Broncos back from a 17-point deficit. Boise used a 14-0 run to pull to 52-51, getting three 3-pointers from Emmanuel Akot and a 3 from Alston.

"He just flipped a switch and was a great competitor in the second half and we're going to need every second of that when we play them again," coach Leon Rice said.

After Abu Kigab missed two straight inside shots, Alston hit a step-back 3 to tie it at 58 with 1:39 to ao.

Mitchell converted a three-point play for a 61-58 lead and then hit two free throws with 27 seconds left for a 63-60 lead. RayJ Dennis hit a 3-pointer to tie it with 9.3 seconds left.

Mitchell was called for a charge and the game went to overtime. Mitchell made two shots sandwiched around a 3-pointer by Jordan Schakel, and Boise State never recovered. Alston was 0 for 2 in overtime and Boise State. the league's highest-scoring team, had only three points in the extra period.

Mitchell said the only thing to do after blowing the 17-point lead was iust look your teammates in the eyes and tell them to dig in. It's something" we've done in practice and we've dealt with different types of adversity. Boise State coming back from a 17-point lead was today's type of adversity."

The Aztecs fattened up on the conference's second-tier teams during their winning streak and then came out strong against the Broncos.

SDSU put on a defensive clinic in the first half, forcing 12 turnovers while Boise went just 3 of 17 on 3-pointers.

Pulliam had 11 points in the first 20 minutes, including a jumper off a rebound at the buzzer for a 29-17 lead.

D			050			-					_	
Boise Sta		FG	3FG	FT_	R	F_	TP	A_	<u>TO</u>	<u> </u>	B	MP
<u>Kigab</u>	*	1-10	0-4	3-5	4	4	5	4	3	1	_1	29
Armus	*	2-3	0-0	0-2	9	2	4	2	1_	1_	0	30
<u>Shaver Jr.</u>	*	0-4	0-3	0-0	5	2	0	0	4	1	0	25
Dennis	*	4-6	1-2	0-0	1	5	9	4	2	1	0	24
Alston	*	10-21	6-16	3-3	2	2	29	2	4	0	0	41
Akot		3-8	3-6	0-0	2	2	9	2	- 1	0	0	25
Doutrive		4-10	2-6	0-0	2	- 1	10	- 1	- 1	0	0	34
Rice		0-4	0-3	0-0	3	3	0	1	0	0	0	- 11
Milner		0-0	0-0	0-0	0	0	0	0	0	0	0	5
TEAM					2							
Totals		24-66	12-40	6-10	30	21	66	16	16	4	1	200
San Diego	Sto	ite FG	3FG	FT	R	F	TP	Α	TO	S	В	MP
Mitchell	*	8-17	0-5	8-8	9	4	24	0	4	- 1	0	35
Mensah	*	2-3	0-0	1-2	7	3	5	0	0	0	2	25
Gomez	*	4-4	2-2	0-0	2	0	10	3	0	3	0	26
Pulliam	*	7-14	2-2	2-2	4	1	18	2	5	2	0	33
Schakel	*	1-6	1-2	3-4	5	2	6	0	3	2	0	33
Seiko		0-3	0-3	2-2	5	1	2	1	0	0	0	21
Butler		1-5	0-2	2-2	3	0	4	1	2	0	0	15
Tomaic		3-6	1-3	0-0	3	3	7	0	1	0	0	20
Johnson		1-1	0-0	0-1	3	0	2	1	1	2	0	14
Arop		0-1	0-0	0-0	0	1	0	0	0	0	0	5
TEAM		0-1	0-0	J-0	3				1		- 0	
Totale		27-40	4-10	10.01	44	15	70	•	17	10	2	200

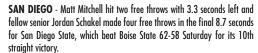
Halftime: San Diego State 29. Boise State 17. FG%: San Diego State 45.0. Boise State 36.4. 3FG%: San Diego State 31.6, Boise State 30.0. FT%: San Diego State 85.7, Boise State 60.0. Officials: Chris Rastatter, Mike Scyphers, Jim Schippers. Technicals: none



GAME 23

San Diego State 62 **Boise State 58**

Feb. 27, 2021 | San Diego, Calif. Viejas Arena | Att.: 0



Schakel finished with 17 points, and Mitchell had eight points, eight rebounds and four steals.

Sweeping the two-game series against the Broncos means the Aztecs (19-4, 13-3 Mountain West) can repeat as regular-season conference champions if they win at UNLV on Wednesday night.

BSU (18-6, 14-5) came into the series with a half-game lead. On Tuesday, the MW awarded San Diego State a pair of forfeit victories over New Mexico. Those games do not count in SDSU's overall or formal conference record, but will count for seeding and conference championship implications.

Derrick Alston Jr. had a miserable game, scoring just seven points — 11 under his average — on 2-of-12 shooting, including 1-of-9 from distance.

Schakel came up big despite being in foul trouble for most of the game. He drew his second foul midway through the first half, his third early in the second half and then his fourth with 4:17 to ao.

Boise State got within one point several times in the closing minutes, including after 3-pointers from Devonaire Doutrive and Marcus Shaver Jr. But the Broncos could never get the lead and had to foul. Schakel made two free throws with 8.7 seconds to go and two more with 5.8 seconds left, sandwiched around two free throws by Doutrive.

Doutrive made the second of two free throws with 3.8 seconds left before Mitchell sealed it with two more foul shots.

Schakel also had two clutch 3-pointers on consecutive possessions midway through the second half.

After the Broncos closed to 38-36 on two free throws by Emmanuel Akot, Schakel hit a long shot from the left wing and then hit one from the right corner before tumbling out of bounds.

Senior Terrell Gomez scored SDSU's first seven points of the second half, including a 3-pointer, for a 31-24 lead.

Shaver and Doutrive scored 13 apiece for BSU. Mladen Armus had 10 points and 12 rebounds.

On Thursday night, SDSU blew a 17-point lead before winning 78-66 in overtime.

BIG PICTURE

Boise State: The Broncos are 8-58 all-time against Top 25 opponents, including 3-33 under coach Leon Rice. One of those victories came at Viejas Arena on Feb. 28, 2015, 56-46 against No. 24 SDSU.

San Diego State: The Aztecs held a private ceremony for its seniors after practice on Friday and those five players started Saturday. Joining Mitchell and Schakel were Gomez, Trev Pulliam and Joshua Tomai. The NCAA will grant everyone an extra year of eligibility, but Mitchell, who toyed with entering the NBA draft last before returning, almost certainly won't be back.

Boise Stat	te	FG	3FG	FT	R	F	TP	Α	TO	S	В	MP
Kigab	*	0-5	0-1	1-2	4	2	1	3	2	0	2	20
Armus	*	3-5	0-0	4-4	12	3	10	0	3	0	0	28
Shaver Jr.	*	6-12	1-5	0-0	7	3	13	1	2	3	- 1	32
Dennis	*	2-6	0-3	3-4	5	0	7	1	1	1	0	29
Alston	*	2-12	1-9	2-2	7	2	7	2	5	0	0	33
Akot		1-4	1-3	2-2	1	2	5	0	1	0	1	17
Milner		0-0	0-0	0-0	0	0	0	0	0	0	0	2
Doutrive		4-7	2-3	3-4	- 1	2	13	1	0	-1	0	26
Rice		1-3	0-2	0-0	2	3	2	0	1	0	0	12
TEAM					0				0			
Totals		19-54	2-26 1	5-18	39	17	58	8	15	5	4	200
San Diego	Stat	te FG	3FG	FT	R	F	TP	Α	TO	S	В	MP
San Diego Mitchell	Stat	te FG 2-11	3FG 1-1	FT 3-6	R 8	F	TP 8	A 2	TO	S	B	MP 32
Mitchell	*	2-11	1-1	3-6	8		8	2	1	4	0	32
Mitchell Tomaic	*	2-11 3-3	1-1 0-0	3-6 1-2	8	0	8 7	2	1 3	4	0	32 19
Mitchell Tomaic Gomez	*	2-11 3-3 4-9	1-1 0-0 1-5	3-6 1-2 0-0	8 4 4	0 1 2	8 7 9	2 0 1	1 3 3	4	0 2 0	32 19 27
Mitchell Tomaic Gomez Pulliam	* * *	2-11 3-3 4-9 3-9	1-1 0-0 1-5 0-1	3-6 1-2 0-0 0-0	8 4 4 4	0 1 2 2	8 7 9 6	2 0 1 4	1 3 3 0	4 0 0	0 2 0	32 19 27 31
Mitchell Tomaic Gomez Pulliam Schakel	* * *	2-11 3-3 4-9 3-9 4-9	1-1 0-0 1-5 0-1 3-7	3-6 1-2 0-0 0-0 6-6	8 4 4 4 2	0 1 2 2 4	8 7 9 6 17	2 0 1 4 0	1 3 3 0	4 0 0 1	0 2 0 0	32 19 27 31 18
Mitchell Tomaic Gomez Pulliam Schakel Seiko	* * *	2-11 3-3 4-9 3-9 4-9 0-4	1-1 0-0 1-5 0-1 3-7 0-4	3-6 1-2 0-0 0-0 6-6 0-0	8 4 4 4 2 0	0 1 2 2 4	8 7 9 6 17 0	2 0 1 4 0	1 3 3 0 1	4 0 0 1 0 2	0 2 0 0 0	32 19 27 31 18 25
Mitchell Tomaic Gomez Pulliam Schakel Seiko Mensah	* * *	2-11 3-3 4-9 3-9 4-9 0-4 4-7	1-1 0-0 1-5 0-1 3-7 0-4 0-0	3-6 1-2 0-0 0-0 6-6 0-0 0-0	8 4 4 4 2 0 3	0 1 2 2 4 1	8 7 9 6 17 0	2 0 1 4 0 1	1 3 3 0 1 0	4 0 0 1 0 2	0 2 0 0 0 0	32 19 27 31 18 25 21
Mitchell Tomaic Gomez Pulliam Schakel Seiko Mensah Johnson	* * *	2-11 3-3 4-9 3-9 4-9 0-4 4-7 1-2	1-1 0-0 1-5 0-1 3-7 0-4 0-0	3-6 1-2 0-0 0-0 6-6 0-0 0-0	8 4 4 4 2 0 3 2	0 1 2 2 4 1 1 5	8 7 9 6 17 0 8	2 0 1 4 0 1 0	1 3 3 0 1 0 0	4 0 0 1 0 2 1 0	0 2 0 0 0 0	32 19 27 31 18 25 21
Mitchell Tomaic Gomez Pulliam Schakel Seiko Mensah Johnson Butler	* * *	2-11 3-3 4-9 3-9 4-9 0-4 4-7 1-2	1-1 0-0 1-5 0-1 3-7 0-4 0-0 0-0	3-6 1-2 0-0 0-0 6-6 0-0 0-0 0-0	8 4 4 4 2 0 3 2	0 1 2 2 4 1 1 5	8 7 9 6 17 0 8 2	2 0 1 4 0 1 0 0 0 3	1 3 3 0 1 0 0 0	4 0 0 1 0 2 1 0	0 2 0 0 0 0 1	32 19 27 31 18 25 21 15

Halftime: San Diego State 24, Boise State 20, FG%: San Diego State 39.7, Boise State 35.2. 3FG%: San Diego State 27.8, Boise State 19.2. FT%: Boise State 83.3, San Diego State 68.8. Officials: Tommy Nunez, Bill Vinovich, Casey McClellan. Technicals: none.



GAME 24 San Diego State

March 3, 2021 | Las Vegas, Nev. Thomas & Mack Center | Att.: 0

SAN DIEGO STATE SCHEDULE/RESULTS

Record: 19-4 (Home: 13-2, Away: 5-2, Neutral: 1-0) **Mountain West: 13-3** (Home: 9-1, Away: 4-2)

	SDSU							Sa	ın Diego State High		
Date	NR	Opponent	SDSU	Result	W-L	Record	MW	Scorer	Rebounder	Assists	Attendance
Nov. 25	rv/rv	(22/21) UCLA	W	73-58	W1	1-0		Mitchell, Schakel - 15	Mensah - 7	Pulliam - 6	
Nov. 27	rv/rv	UC IRVINE (D)	W	77-58	W2	2-0		Johnson - 14	Arop - 7	Tomaic - 3	
Dec. 2	rv/rv	ST. KATHERINE	W	83-41	W3	3-0		Schakel - 16	Mensah - 7	Pulliam - 4	
Dec. 6	rv/rv	PEPPERDINE (D)	W	65-60	W4	4-0		Schakel - 17	Mensah - 6	Arop, Gomez, Pulliam - 3	
Dec. 10	24/rv	at (23/23) Arizona State	W	80-68	W5	5-0		Schakel - 25	Mensah - 15	Gomez - 4	
Dec. 18	18/20	BRIGHAM YOUNG (D)	L	62-72	L1	5-1		Mitchell - 35	Arop, Pulliam - 4	Pulliam - 5	
Dec. 22	rv/rv	vs. Saint Mary's #	W	74-49	W1	6-1		Mensah - 18	Mensah - 13	Gomez - 4	
Jan. 2	rv/23	COLORADO STATE* (D)	L	67-70	L1	6-2	0-1	Gomez - 19	Mitchell - 7	Pulliam - 6	
Jan. 4	rv/rv	(/rv) COLORADO STATE*	W	78-65	W1	7-2	1-1	Schakel - 28	Schakel - 9	Pulliam - 5	
Jan. 7	rv/rv	NEVADA*	W	65-60	W2	8-2	2-1	Mitchell - 20	Mitchell - 10	Gomez, Schakel - 3	
Jan. 9	rv/rv	NEVADA* (:00)	W	69-67	W3	9-2	3-1	Mitchell - 20	Mitchell - 8	Gomez, Pulliam, Mitchell - 3	}
Jan. 14	rv/rv	at Utah State*	L	45-57	L1	9-3	3-2	Mensah - 13	Mensah - 9	four tied w/2	1,585
Jan. 16	rv/rv	at Utah State* (D)	L	59-64	L2	9-4	3-3	Gomez - 16	Johnson, Mensah - 5	Pulliam - 2	1,638
Jan. 22	/rv	at Air Force*	W	98-61	W1	10-4	4-3	Schakel - 18	Mensah - 7	Pulliam - 6	
Jan. 24	/rv	at Air Force*	W	91-59	W2	11-4	5-3	Schakel - 24	Johnson, Mitchell - 7	Gomez - 6	
Jan. 28	/rv	WYOMING*	W	87-57	W3	12-4	6-3	Schakel - 16	Mitchell, Tomaic - 7	Butler - 6	
Jan. 30	/rv	WYOMING*	W	98-71	W4	13-4	7-3	Mitchell - 26	Johnson, Mitchell - 5	Butler, Gomez, Mitchell - 4	
Feb. 8	rv/rv	SAN JOSE STATE*	W	85-54	W5	14-4	8-3	Schakel - 23	Johnson - 13	Pulliam, Seiko - 5	
Feb. 10	rv/rv	SAN JOSE STATE*	W	77-55	W6	15-4	9-3	Schakel - 24	Mitchell - 7	Pulliam - 5	
Feb. 18	25/rv	at Fresno State*	W	67-53	W7	16-4	10-3	Mitchell - 19	Mensah - 8	Butler, Pulliam - 3	
Feb. 20	25/rv	at Fresno State*	W	75-57	W8	17-4	11-3	Schakel - 14	Schakel - 8	Butler, Mitchell, Pulliam - 2	
Feb. 25	22/25	(rv/rv) BOISE STATE*	W-ot	78-66	W9	18-4	12-3	Mitchell - 24	Mitchell - 9	Gomez - 3	
Feb. 27	22/25	(rv/rv) BOISE STATE* (D)	W	62-58	W10	19-4	13-3	Schakel - 17	Mitchell - 8	Pulliam - 4	
Mar. 3	19/21	at UNLV*									
<u>Mar. 11</u>		Mountain West Quarterfinal									
Mar. 12		Mountain West Semifinal									

Mar. 12 Mountain West Semifinal
Mar. 13 Mountain West Championship

Caps denotes home game. # - Mort Athletics Center (San Luis Obispo, Calif.). ^ - Neutral site game at Lubbock Christian University (Lubbock, Texas). * — Mountain West Game. ` - Mountain West Men's Basketball Championship (Thomas & Mack Center; Las Vegas, Nevada). SDSU NR - San Diego State national ranking (Associated Press and USA Today coaches polls at game time). Time to the right of opponent name indicates time remaining on a game-winning shot. D - Indicates game played during the afternoon.

Record/Attendance Summary

	G	Ŵ-L	Total	Average	High	
Home	15	13-2		•	•	
Mountain West	10	9-1				
Away	7	5-2	3,223	460	1,638 at Utah State (1-16-21)	
Mountain West	6	4-2	3,223	537	1,638 at Utah State (1-16-21)	
Neutral	1	1-0				
Total	23	19-4	3,223	140	1,638 at Utah State (1-16-21)	
Mountain West	16	13-3	3,223	201	1,638 at Utah State (1-16-21)	

Win/Loss Margin

	1	2	3_	4	5	6	7	8	9	10	12	13	14	15	18	19	20	25	27	30	31	32	37	42	=<	3 =<5	=<10
Win		1		1	2						2	1	1	1	1	1	1	1	1	1	1	1	1	1		1 4	3
Loss			1		1					1	1															1 2	3

SEASON STATISTICS

Record: 19-4 (Home: 13-2, Away: 5-2, Neutral: 1-0)

						TOTAL			3-PTS						REBO	UNDS									
No.	Player	GP GS	Min	Avg	FG	FGA	Pct	3FG	FGA	Pct	FT	FTA	Pct	Off	Def	Tot	Avg	PF	FO	Α	TO	Blk	Stl	Pts	Avg
20	SCHAKEL, Jordan	23 23	648	28.2	105	225	.467	67	147	.456	53	59	.898	17	74	91	4.0	45	1	24	20	3	25	330	14.3
11	MITCHELL, Matt	20 19	573	28.7	92	207	.444	25	68	.368	95	116	.819	17	95	112	5.6	47	0	40	48	4	30	304	15.2
31	MENSAH, Nathan	23 22	493	21.4	78	134	.582	0	3	.000	41	70	.586	47	97	144	6.3	56	1	12	29	33	14	197	8.6
03	GOMEZ, Terrell	23 11	546	23.7	71	161	.441	47	103	.456	7	8	.875	1	34	35	1.5	28	0	56	23	0	21	196	8.5
04	PULLIAM, Trey	23 23	603	26.2	62	159	.390	10	38	.263	19	26	.731	12	61	73	3.2	43	0	74	35	0	27	153	6.7
23	TOMAIC, Joshua	23 1	370	16.1	44	84	.524	5	22	.227	25	34	.735	35	45	80	3.5	63	1	16	18	12	15	118	5.1
05	BUTLER, Lamont	23 2	291	12.7	34	77	.442	6	23	.261	26	39	.667	3	37	40	1.7	44	1	36	32	1	20	100	4.3
02	SEIKO, Adam	22 7	452	20.5	31	84	.369	24	68	.353	12	17	.706	6	43	49	2.2	30	0	33	18	0	13	98	4.5
33	AROP, Aguek	18 7	260	14.4	32	67	.478	2	13	.154	15	30	.500	29	16	45	2.5	40	0	12	16	3	13	81	4.5
00	JOHNSON, Keshad	19 0	267	14.1	29	60	.483	6	17	.353	16	33	.485	22	51	73	3.8	20	1	16	11	11	5	80	4.2
10	DINWIDDIE JR., Keith	6 0	43	7.2	12	28	.429	9	21	.429	0	0	.000	1	1	2	0.3	1	0	3	1	0	2	33	5.5
14	ALGER, Cade	7 0	16	2.3	5	6	.833	0	0	.000	3	5	.600	2	0	2	0.3	1	0	0	1	0	0	13	1.9
12	EVANS, Che	9 0	41	4.6	3	16	.188	1	8	.125	1	2	.500	1	4	5	0.6	5	0	2	3	0	3	8	0.9
21	BARNETT, Jared	7 0	16	2.3	2	3	.667	0	0	.000	0	0	.000	0	2	2	0.3	1	0	3	3	0	3	4	0.6
24	BROUGHTON, Tyler	4 0	3	0.8	0	1	.000	0	0	.000	0	0	.000	0	0	0	0.0	0	0	1	0	0	0	0	0.0
42	BROUGHTON, Triston	4 0	3	0.8	0	0	.000	0	0	.000	0	0	.000	0	0	0	0.0	0	0	0	0	0	0	0	0.0
	TEAM													38	48	86	3.7	2			13			0	
SAN	DIEGO STATE	23			600	1312	.457	202	531	.380	313	439	.713	231	608	839	36.5	426	5	328	271	67	191	1715	74.6
<u>OPP</u>	ONENTS	23			466	1206	.386	181	562	.322	267	373	.716	187	539	726	31.6	426	13	290	357	59	113	1380	60.0

 SCORE BY PERIODS:
 1st
 2nd
 OT
 Total

 SAN DIEGO STATE
 850
 850
 15
 - 1,715

 OPPONENTS
 606
 771
 3
 - 1,380

Mountain West: 13-3 (Home: 9-1, Away: 4-2)

						TOTAL			3-PTS						REBO	UNDS									
No.	Player	GP GS	Min	Avg	FG	FGA	Pct	3FG	FGA	Pct	FT	FTA	Pct	Off	Def	Tot	Avg	PF	FO	Α	TO	Blk	Stl	Pts	Avg
20	SCHAKEL, Jordan	16 16	447	27.9	78	160	.488	51	106	.481	32	37	.865	13	54	67	4.2	36	1	21	13	3	18	239	14.9
11	MITCHELL, Matt	13 12	385	29.6	63	141	.447	14	37	.378	56	65	.862	13	72	85	6.5	27	0	27	30	1	20	196	15.1
03	GOMEZ, Terrell	16 10	399	24.9	52	119	.437	35	74	.473	3	4	.750	1	27	28	1.8	20	0	40	15	0	15	142	8.9
31	MENSAH, Nathan	16 15	339	21.2	50	89	.562	0	0	.000	26	50	.520	31	57	88	5.5	38	0	7	24	18	10	126	7.9
04	PULLIAM, Trey	16 16	424	26.5	45	116	.388	7	27	.259	14	16	.875	9	47	56	3.5	30	0	53	26	0	20	111	6.9
05	BUTLER, Lamont	16 2	231	14.4	29	64	.453	5	19	.263	22	35	.629	2	32	34	2.1	34	1	31	26	0	16	85	5.3
23	TOMAIC, Joshua	16 1	267	16.7	29	58	.500	3	13	.231	23	31	.742	30	29	59	3.7	42	1	9	13	10	6	84	5.3
02	SEIKO, Adam	15 7	332	22.1	26	66	.394	20	54	.370	4	7	.571	2	25	27	1.8	20	0	26	14	0	6	76	5.1
00	JOHNSON, Keshad	13 0	192	14.8	20	42	.476	3	10	.300	10	21	.476	15	40	55	4.2	16	1	11	8	7	3	53	4.1
33	AROP, Aguek	12 1	131	10.9	21	34	.618	1	5	.200	8	15	.533	16	7	23	1.9	27	0	3	7	3	7	51	4.3
10	DINWIDDIE JR., Keith	3 0	21	7.0	6	15	.400	3	10	.300	0	0	.000	1	0	1	0.3	0	0	3	0	0	2	15	5.0
14	ALGER, Cade	5 0	11	2.2	5	6	.833	0	0	.000	3	5	.600	2	0	2	0.4	1	0	0	0	0	0	13	2.6
12	EVANS, Che	6 0	31	5.2	2	12	.167	1	6	.167	1_	2	.500	1	3	4	0.7	4	0	1	2	0	3	6	1.0
21	BARNETT, Jared	5 0	11	2.2	2	2	1.000	0	0	.000	0	0	.000	0	1	1	0.2	1	0	2	2	0	3	4	0.8
24	BROUGHTON, Tyler	3 0	2	0.7	0	1	.000	0	0	.000	0	0	.000	0	0	0	0.0	0	0	1	0	0	0	0	0.0
42	BROUGHTON, Triston	3 0	2	0.7	0	0	.000	0	0	.000	0	0	.000	0	0	0	0.0	0	0	0	0	0	0	0	0.0
	TEAM													28	32	60	3.8	2			10			0	
SAN	DIEGO STATE	16			428	925	.463	143	361	.396	202	288	.701	164	426	590	36.9	298	4	235	190	42	129	1201	75.1
<u>OPP</u>	ONENTS	16			326	835	.390	130	397	.327	192	264	.727	119	371	490	30.6	288	8	203	244	41	87	974	60.9

SCORE BY PERIODS:	1 st	2nd	OT	Total
SAN DIEGO STATE	619	567	15	- 1,201
OPPONENTS	415	556	3	- 974

HOME/AWAY STATISTICS

Home: 13-2

						TOTAL			3-PTS						REBO	UNDS									
No.	Player	GP GS	Min	Avg	FG	FGA	Pct	3FG	FGA	Pct	FT	FTA	Pct	Off	Def	Tot	Avg	PF	FO	Α	TO	Blk	Stl	Pts	Avg
11	MITCHELL, Matt	14 14	414	29.6	73	160	.456	21	56	.375	61	74	.824	14	70	84	6.0	34	0	29	34	3	22	228	16.3
20	SCHAKEL, Jordan	15 15	417	27.8	61	140	.436	43	94	.457	40	44	.909	10	51	61	4.1	34	1	18	15	2	15	205	13.7
31	MENSAH, Nathan	15 14	323	21.5	48	85	.565	0	1	.000	27	45	.600	30	53	83	5.5	35	1	8	12	19	9	123	8.2
03	GOMEZ, Terrell	15 7	348	23.2	45	105	.429	27	66	.409	5	6	.833	0	29	29	1.9	16	0	33	16	0	15	122	8.1
04	PULLIAM, Trey	15 15	395	26.3	39	101	.386	5	23	.217	12	17	.706	7	40	47	3.1	24	0	56	25	0	19	95	6.3
23	TOMAIC, Joshua	15 1	251	16.7	32	55	.582	5	14	.357	17	23	.739	25	33	58	3.9	39	0	12	12	6	12	86	5.7
05	BUTLER, Lamont	15 0	169	11.3	20	48	.417	5	17	.294	18	24	.750	1	24	25	1.7	29	1	22	18	1	8	63	4.2
00	JOHNSON, Keshad	12 0	171	14.3	23	45	.511	6	13	.462	10	21	.476	16	27	43	3.6	11	1	9	6	5	3	62	5.2
02	SEIKO, Adam	14 5	299	21.4	18	59	.305	14	48	.292	10	12	.833	3	28	31	2.2	24	0	22	12	0	11	60	4.3
33	AROP, Aguek	11 4	161	14.6	20	43	.465	2	10	.200	7	16	.438	20	12	32	2.9	26	0	8	8	2	9	49	4.5
10	DINWIDDIE JR., Keith	3 0	23	7.7	6	16	.375	6	14	.429	0	0	.000	0	1	1_	0.3	1	0	0	1	0	0	18	6.0
14	ALGER, Cade	5 0	11	2.2	2	2	1.000	0	0	.000	2	2	1.000	0	0	0	0.0	1	0	0	1	0	0	6	1.2
12	EVANS, Che	6 0	26	4.3	2	14	.143	0	7	.000	1	2	.500	1	2	3	0.5	5	0	1	0	0	3	5	0.8
21	BARNETT, Jared	5 0	11	2.2	2	3	.667	0	0	.000	0	0	.000	0	2	2	0.4	0	0	2	1	0	2	4	0.8
24	BROUGHTON, Tyler	4 0	3	0.8	0	1	.000	0	0	.000	0	0	.000	0	0	0	0.0	0	0	1	0	0	0	0	0.0
42	BROUGHTON, Triston	4 0	3	0.8	0	0	.000	0	0	.000	0	0	.000	0	0	0	0.0	0	0	0	0	0	0	0	0.0
	TEAM													25	34	59	3.9	0			8			0	
SAN	DIEGO STATE	15			391	877	.446	134	363	.369	210	286	.734	152	406	558	37.2	279	4	221	169	38	128	1126	75.1
OPP	ONENTS	15			303	796	.381	119	381	.312	187	249	.751	115	368	483	32.2	277	6	195	230	39	62	912	60.8

SCORE BY PERIODS:	lst	2nd	OT	Total
SAN DIEGO STATE	559	552	15	- 1,126
OPPONENTS	405	504	3	- 91 <i>2</i>

Away/Neutral: 6-2 (Away: 5-2, Neutral: 1-0)

							TOTAL			3-PTS						REBO	UNDS									
No.	Player	GP (GS	Min	Avg	FG	FGA	Pct	3FG	FGA	Pct	FT	FTA	Pct	Off	Def	Tot	Avg	PF	FO	A	TO	Blk	Stl	Pts	Avg
20	SCHAKEL, Jordan	8	8	231	28.9	44	85	.518	24	53	.453	13	15	.867	7	23	30	3.8	-11	0	6	5	1	10	125	15.6
11	MITCHELL, Matt	6	5	159	26.5	19	47	.404	4	12	.333	34	42	.810	3	25	28	4.7	13	0	9	14	1	8	76	12.7
03	GOMEZ, Terrell	8	4	198	24.8	26	56	.464	20	37	.541	2	2	1.000	1	5	6	0.8	12	0	23	7	0	6	74	9.3
31	MENSAH, Nathan	8	8	170	21.3	30	49	.612	0	2	.000	14	25	.560	17	44	61	7.6	21	0	4	17	14	5	74	9.3
04	PULLIAM, Trey	8	8	208	26.0	23	58	.397	5	15	.333	7	9	.778	5	21	26	3.3	19	0	18	10	0	8	58	7.3
02	SEIKO, Adam	8	2	153	19.1	13	25	.520	10	20	.500	2	5	.400	3	15	18	2.3	6	0	11	6	0	2	38	4.8
05	BUTLER, Lamont	8	2	122	15.3	14	29	.483	1	6	.167	8	15	.533	2	13	15	1.9	15	0	14	14	0	12	37	4.6
23	TOMAIC, Joshua	8	0	119	14.9	12	29	.414	0	8	.000	8	11	.727	10	12	22	2.8	24	1	4	6	6	3	32	4.0
33	AROP, Aguek	7	3	99	14.1	12	24	.500	0	3	.000	8	14	.571	9	4	13	1.9	14	0	4	8	1	4	32	4.6
00	JOHNSON, Keshad	7	0	96	13.7	6	15	.400	0	4	.000	6	12	.500	6	24	30	4.3	9	0	7	5	6	2	18	2.6
10	DINWIDDIE JR., Keith	3	0	20	6.7	6	12	.500	3	7	.429	0	0	.000	1	0	1	0.3	0	0	3	0	0	2	15	5.0
14	ALGER, Cade	2	0	5	2.5	3	4	.750	0	0	.000	1	3	.333	2	0	2	1.0	0	0	0	0	0	0	7	3.5
12	EVANS, Che	3	0	15	5.0	1	2	.500	1	1	1.000	0	0	.000	0	2	2	0.7	0	0	1	3	0	0	3	1.0
21	BARNETT, Jared	2	0	5	2.5	0	0	.000	0	0	.000	0	0	.000	0	0	0	0.0	1	0	1	2	0	1	0	0.0
	TEAM														13	14	27	3.4	2			5			0	
SAN	DIEGO STATE	8				209	435	.480	68	168	.405	103	153	.673	79	202	281	35.1	147	1	105	102	29	63	589	73.6
OPP	ONENTS	8				163	410	.398	62	181	.343	80	124	.645	72	171	243	30.4	149	7	95	127	20	51	468	<u>58.5</u>

SCORE BY PERIODS:	1 st	2nd	Total
SAN DIEGO STATE	291	298	- 589
OPPONENTS	201	267	- 468

WIN/LOSS STATISTICS

Wins: 19

						TOTAL			3-PTS						REBO	UNDS									
No.	Player	GP GS	Min	Avg	FG	FGA	Pct	3FG	FGA	Pct	FT	FTA	Pct	Off	Def	Tot	Avg	PF	FO	Α	TO	Blk	Stl	Pts	Avg
20	SCHAKEL, Jordan	19 19	530	27.9	92	186	.495	59	122	.484	53	59	.898	16	61	77	4.1	33	0	21	17	2	20	296	15.6
11	MITCHELL, Matt	17 16	481	28.3	71	165	.430	18	53	.340	85	104	.817	14	86	100	5.9	40	0	33	36	4	27	245	14.4
31	MENSAH, Nathan	19 18	399	21.0	68	115	.591	0	3	.000	33	54	.611	40	83	123	6.5	47	0	8	22	26	11	169	8.9
03	GOMEZ, Terrell	19 11	453	23.8	58	125	.464	38	84	.452	5	6	.833	1	29	30	1.6	23	0	51	22	0	16	159	8.4
04	PULLIAM, Trey	19 19	482	25.4	57	130	.438	8	30	.267	14	19	.737	10	45	55	2.9	31	0	59	29	0	23	136	7.2
23	TOMAIC, Joshua	19 1	307	16.2	38	65	.585	4	15	.267	22	29	.759	32	36	68	3.6	55	1	14	17	11	11	102	5.4
05	BUTLER, Lamont	19 2	256	13.5	28	68	.412	6	22	.273	25	37	.676	3	35	38	2.0	43	1	34	25	1	15	87	4.6
00	JOHNSON, Keshad	15 0	228	15.2	29	55	.527	6	15	.400	14	27	.519	19	45	64	4.3	19	1	15	9	9	5	78	5.2
33	AROP, Aguek	15 5	207	13.8	30	57	.526	2	9	.222	15	29	.517	25	- 11	36	2.4	34	0	-11	10	3	9	77	5.1
02	SEIKO, Adam	18 4	360	20.0	23	68	.338	17	54	.315	12	17	.706	5	37	42	2.3	25	0	26	14	0	10	75	4.2
10	DINWIDDIE JR., Keith	6 0	43	7.2	12	28	.429	9	21	.429	0	0	.000	1	1	2	0.3	1	0	3	1	0	2	33	5.5
14	ALGER, Cade	7 0	16	2.3	5	6	.833	0	0	.000	3	5	.600	2	0	2	0.3	1	0	0	1	0	0	13	1.9
12	EVANS, Che	9 0	41	4.6	3	16	.188	1	8	.125	1	2	.500	1	4	5	0.6	5	0	2	3	0	3	8	0.9
21	BARNETT, Jared	7 0	16	2.3	2	3	.667	0	0	.000	0	0	.000	0	2	2	0.3	1	0	3	3	0	3	4	0.6
24	BROUGHTON, Tyler	4 0	3	0.8	0	1	.000	0	0	.000	0	0	.000	0	0	0	0.0	0	0	1	0	0	0	0	0.0
42	BROUGHTON, Triston	4 0	3	0.8	0	0	.000	0	0	.000	0	0	.000	0	0	0	0.0	0	0	0	0	0	0	0	0.0
	TEAM													27	45	72	3.8	0			-11			0	
SAN	DIEGO STATE	19			516	1088	.474	168	436	.385	282	388	.727	196	520	716	37.7	358	3	281	220	56	155	1482	78.0
OPP	ONENTS	19			375	991	.378	147	467	.315	220	317	.694	148	424	572	30.1	364	11	233	293	44	90	1117	58.8

SCORE BY PERIODS:	1 st	2nd	OT	Total
SAN DIEGO STATE	738	729	15	- 1,482
OPPONENTS	483	631	3	- 1,117

Loses: 4

						TOTAL			3-PTS						REBO	UNDS									
No. Player	GF	GS	Min	Avg	FG	FGA	Pct	3FG	FGA	Pct	FT	FTA	Pct	Off	Def	Tot	Avg	PF	FO	Α	TO	Blk	Stl	Pts	Avg
11 MITCHELL,	Matt 3	3	92	30.7	21	42	.500	7	15	.467	10	12	.833	3	9	12	4.0	7	0	7	12	0	3	59	19.7
03 GOMEZ, Te	rrell 4	1 0	93	23.3	13	36	.361	9	19	.474	2	2	1.000	0	5	5	1.3	5	0	5	1	0	5	37	9.3
20 SCHAKEL,	Jordan 4	1 4	118	29.5	13	39	.333	8	25	.320	0	0	.000	1	13	14	3.5	12	1	3	3	1	5	34	8.5
31 MENSAH, I	Nathan 4	1 4	94	23.5	10	19	.526	0	0	.000	8	16	.500	7	14	21	5.3	9	1	4	7	7	3	28	7.0
02 SEIKO, Add	ım 4	1 3	92	23.0	8	16	.500	7	14	.500	0	0	.000	1	6	7	1.8	5	0	7	4	0	3	23	5.8
04 PULLIAM,	Trey 4	1 4	121	30.3	5	29	.172	2	8	.250	5	7	.714	2	16	18	4.5	12	0	15	6	0	4	17	4.3
23 TOMAIC, J	oshua 4	1 0	63	15.8	6	19	.316	1	7	.143	3	5	.600	3	9	12	3.0	8	0	2	1	_1_	4	16	4.0
05 BUTLER, Lo	amont 4	1 0	35	8.8	6	9	.667	0	1	.000	1	2	.500	0	2	2	0.5	1	0	2	7	0	5	13	3.3
33 AROP, Agu	ek 3	3 2	53	17.7	2	10	.200	0	4	.000	0	1	.000	4	5	9	3.0	6	0	1	6	0	4	4	1.3
00 JOHNSON,	Keshad 4	1 0	39	9.8	0	5	.000	0	2	.000	2	6	.333	3	6	9	2.3	1	0	1	2	2	0	2	0.5
TEAM														11	3	14	3.5	2			2			0	
SAN DIEGO STA	ATE 4	ļ			84	224	.375	34	95	.358	31	51	.608	35	88	123	30.8	68	2	47	51	11	36	233	58.2
OPPONENTS	4	<u> </u>			91	215	.423	34	95	.358	47	56	.839	39	115	154	38.5	62	2	57	64	15	23	263	65.8

SCORE BY PERIODS:	1 st	2nd	Total
SAN DIEGO STATE	112	121	- 233
OPPONENTS	123	140	- 263

SAN DIEGO STATE THANKSGIVING CLASSIC

Record: 2-0

						TOTAL			3-PTS						REBO	UNDS									
No.	Player	GP GS	Min	Avg	FG	FGA	Pct	3FG	FGA	Pct	FT	FTA	Pct	Off	Def	Tot	Avg	PF	FO	Α	TO	Blk	Stl	Pts	Avg
<u>11</u>	MITCHELL, Matt	2 2	56	28.0	9	23	.391	4	11	.364	4	5	.800	1	5	6	3.0	4	0	4	3	0	4	26	13.0
03	GOMEZ, Terrell	2 0	36	18.0	5	12	.417	4	9	.444	4	4	1.000	0	1	1	0.5	1	0	3	4	0	3	18	9.0
20	SCHAKEL, Jordan	2 2	56	28.0	5	15	.333	4	10	.400	4	4	1.000	0	5	5	2.5	5	0	1	1	0	1	18	9.0
04	PULLIAM, Trey	2 2	50	25.0	7	12	.583	2	4	.500	1	3	.333	2	4	6	3.0	2	0	7	2	0	0	17	8.5
00	JOHNSON, Keshad	2 0	29	14.5	5	10	.500	3	5	.600	3	4	.750	4	3	7	3.5	0	0	2	1	1	1	16	8.0
33	AROP, Aguek	2 2	46	23.0	4	12	.333	0	2	.000	6	10	.600	6	5	-11	5.5	6	0	3	1	0	1	14	7.0
23	TOMAIC, Joshua	2 0	32	16.0	6	9	.667	1	4	.250	1	1	1.000	2	2	4	2.0	7	0	4	3	0	2	14	7.0
31	MENSAH, Nathan	2 2	38	19.0	6	12	.500	0	1	.000	1	3	.333	4	8	12	6.0	6	0	2	0	1	2	13	6.5
10	DINWIDDIE JR., Keith	1 0	4	4.0	2	4	.500	2	3	.667	0	0	.000	0	0	0	0.0	0	0	0	0	0	0	6	6.0
05	BUTLER, Lamont	2 0	18	9.0	2	5	.400	1	2	.500	0	0	.000	0	0	0	0.0	3	0	1	1	0	1	5	2.5
02	SEIKO, Adam	2 0	30	15.0	1	5	.200	1	3	.333	0	0	.000	2	3	5	2.5	4	0	3	1	0	1	3	1.5
12	EVANS, Che	1 0	3	3.0	0	1	.000	0	1	.000	0	0	.000	0	0	0	0.0	1	0	0	0	0	0	0	0.0
14	ALGER, Cade	1 0	1	1.0	0	0	.000	0	0	.000	0	0	.000	0	0	0	0.0	0	0	0	0	0	0	0	0.0
21	BARNETT, Jared	1 0	1	1.0	0	0	.000	0	0	.000	0	0	.000	0	1	1	1.0	0	0	0	1	0	0	0	0.0
	TEAM													4	3	7	3.5	0			2			0	
SAN	DIEGO STATE	2			52	120	.433	22	55	.400	24	34	.706	25	40	65	32.5	39	0	30	20	2	16	150	75.0
<u>OPP</u>	ONENTS	2			40	91	.440	12	39	.308	24	38	.632	16	50	66	33.0	36	1_	24	40	7	3	116	<u>58.0</u>

SCORE BY PERIODS:	1 st	2nd	Total
SAN DIEGO STATE	68	82	-150
OPPONENTS	53	63	-116

TEAM GAME-BY-GAME

Opponent OAI	Site/Date	FG-FGA	Pct	3P-3PA	Pct	FT-FTA	Pct	Off-Def	Tot	PF	AT	TO	BS	ST	1st-2nd	Pts
at (rv/rv) SDSU	H	27-58	.466	9-23	.391	10-12	.833	12-22	34	21	16	10	2 2	5	34-39	73
(22/21) UCLA	11/25	17-43	.395	7-21	.333	17-24	.708	7-21	28	18	10	15		1	28-30	58
at (rv/rv) SDSU	H	25-62	.403	13-32	.406	14-22	.636	13-18	31	17	14	10	0	11	34-43	77
UC Irvine	11/27	23-48	.479	5-18	.278	7-4	.500	9-29	38	19	14	25	5	2	25-33	58
at (rv/rv) SDSU	H	27-56	.482	11-29	.379	18-22	.818	4-36	40	15	15	9	3	12	48-35	83
St. Katherine	12/2	14-56	.250	7-26	.269	6-8	.750	8-26	34	19	13	17		2	16-25	41
at (rv/rv) SDSU	H	21-50	.420	2-19	.105	21-31	.667	11-27	38	18	11	15	3	11	20-45	65
Pepperdine	12/6	23-54	.426	7-21	.333	7-10	.700	5-22	27	23	14	16		6	34-26	60
(24/rv) SDSU	A	27-61	.443	8-25	.320	18-25	.720	11-33	44	20	14	12	3	8	35-45	80
at (23/23) Arizona State	12/10	20-58	.345	13-34	.382	15-22	.682	10-27	37	23	14	13	5	5	33-35	68
at (18/20) SDSU	H	21-57	.368	9-25	.360	11-15	.733	11-15	26	17	12	13	3	11	20-42	62
Brigham Young	12/18	25-54	.463	7-23	.304	15-16	.938	14-26	40	16	15	17		4	35-37	72
(rv/rv) SDSU	N	24-43	.558	7-17	.412	19-24	.792	5-31	36	19	11	12	11	4	40-34	74
vs. Saint Mary's	12/22	18-58	.310	5-22	.227	8-15	.533	15-17	32	21	7	10	0		20-29	49
at (rv/23) SDSU	H	23-57	.404	14-30	.467	7-12	.583	5-26	31	17	18	10	9	3	40-27	67
Colorado State	1/2	24-57	.421	11-27	.407	11-13	.846	8-31	39	15	16	13	4	1	33-37	70
at (rv/rv) SDSU	H	29-52	.558	14-27	.519	6-11	.545	6-24	30	25	18	17	4	8	50-28	78
(/rv) Colorado State	1/4	20-47	.426	7-20	.350	18-25	.720	8-19	27	16	15	17		7	24-41	65
at (rv/rv) SDSU	H	20-49	.408	6-16	.375	19-22	.864	4-31	35	14	10	10	4	4	32-33	65
Nevada	1/7	21-57	.368	7-20	.350	6-25	31	6-25	31	19	12	9	5	5	28-32	60
at (rv/rv) SDSU	H	23-53	.434	7-22	.318	16-20	.800	10-23	33	18	13	13	3	4	34-35	69
Nevada	1/9	24-53	.453	7-20	.350	12-15	.800	8-22	30	18	16	13		7	31-36	67
(rv/rv) SDSU	A	17-54	.315	5-21	.238	6-9	.667	11-23	34	11	10	16	2	10	20-25	45
at Utah State	1/14	23-53	.434	9-23	.391	2-2	1.000	7-29	36	12	15	18	4	10	33-24	57
(rv/rv) SDSU	A	23-56	.411	6-19	.316	7-15	.467	8-24	32	23	7	12	3	6	32-27	59
at Utah State	1/16	19-51	.373	7-22	.318	19-25	.760	10-29	39	19	11	16	7	5	22-42	64
(/rv) SDSU	A	36-66	.545	13-29	.448	13-24	.542	20-18	38	18	27	16	1	15	52-46	98
at Air Force	1/22	22-40	.550	9-21	.429	8-13	.615	3-14	17	19	13	27		9	16-45	61
(/rv) SDSU	A	31-60	.517	16-30	.533	13-18	.722	16-26	42	18	21	13	3	4	44-47	91
at Air Force	1/24	21-45	.467	8-21	.381	9-16	.563	2-16	18	20	16	13	2	6	31-28	59
at (/rv) SDSU	H	36-65	.554	11-21	.524	4-8	.500	8-35	43	17	22	14	2	9	63-24	87
Wyoming	1/28	18-60	.300	10-40	.250	11-13	.846	9-22	31	13	14	16		4	30-27	57
at (/rv) SDSU	H	34-56	.607	11-23	.478	19-22	.864	9-26	35	26	21	8	0	5	51-47	98
Wyoming	1/30	20-46	.435	10-30	.333	21-29	.724	6-14	20	23	15	12		5	28-43	71
at (rv/rv) SDSU	H	26-71	.366	6-27	.222	27-35	.771	26-28	54	18	14	5	2	13	47-38	85
San Jose State	2/8	17-50	.340	7-21	.333	13-18	.722	7-23	30	23	9	15	5	3	29-25	54
at (rv/rv) SDSU San Jose State	H 2/10	29-73 14-51	.397 .275	10-32 10-28	.313 .357	9-17 17-23	.529 .739	14-37 3-36	51 39	19 18	18 8	6 14	4 3	8	33-44 27-28	77 55
(25/) SDSU	A	26-54	.481	5-15	.333	10-14	.714	5-27	32	18	8	10	3	7	32-35	67
at Fresno State	2/18	18-54	.333	6-18	.333	11-15	.733	11-25	36	16	10	15		6	20-33	53
(25/) SDSU	A	25-41	.610	8-12	.667	17-24	.708	3-20	23	20	7	11	3	9	36-39	75
at Fresno State	2/20	22-51	.451	5-20	.250	8-16	.500	14-14	28	19	9	15	1	4	26-31	57

TEAM GAME-BY-GAME

Opponent	Site/Date	FG-FGA	Pct	3P-3PA	Pct	FT-FTA	Pct	Off-Def	Tot	PF	AT	TO	BS	ST	1st-2nd	Pts
at (22/25) SDSU (rv/rv) Boise State	H 2/25	27-60 24-66	.450 .364	6-19 12-40	.316 .300	18-21 6-10	.857 .600	10-34 8-22	44 30	15 21	8 16	17 16	2 1	10 4	29-34-15 17-46-3	78 66
at (22/25) SDSU (rv/rv) Boise State	H 2/27	23-58 19-54	.397 .352	5-18 5-26	.278 .192	11-16 15-18	.688 .833	9-24 9-30	33 39	22 17	11	12 15	3	8	24-38 20-38	62 58

LARGEST SAN DIEGO STATE RUNS (all (23) runs of at least 10-0)

Date	Opponent	Run	H Tin	ne Elapsed	SDSU First Scored	Opponent Scored	SDSU FGM-A	SDSU 3FG-A	SDSU FTM-A	Opp. FGM-A	Opp. 3FG-A	Opp. FTM-A	San Diego State Points By:
Jan. 22	at Air Force*	22-0	lst	5:58	13:53	7:55	8-10	3-4	3-5	0-5	0-4	0-0	Arop 6, Seiko 5, Gomez 3, Butler 3, Johnson 2, Mensah 2, Schakel
Dec. 2	ST. KATHERINE	20-0	lst	6:11	6:11	0:00	7-10	4-7	2-2	0-7	0-3	0-2	Dinwiddie 6, Pulliam 4, Gomez 3, Schakel 3, Butler 2, Johnson 2
Feb. 19	at Fresno State*	19-0	lst	8:12	15:54	7:42	8-14	0-3	3-5	0-10	0-4	0-2	Schakel 6, Mitchell 5, Butler 2, Gomez 2, Pulliam 2, Tomaic 2
Dec. 2	ST. KATHERINE	19-0	lst	4:40	12:07	7:27	4-6	1-2	10-10	0-4	0-2	0-0	Schakel 7, Mensah 4, Gomez 3, Johnson 3, Butler 2
Jan. 22	at Air Force*	14-0	1st	4:16	6:02	1:46	5-6	2-3	0-0	0-3	0-0	0-0	Schakel 5, Arop 4, Seiko 3, Mensah 2
Jan. 2	COLORADO STATE*	14-0	1st	4:48	18:51	14:03	5-8	3-5	1-1	0-5	0-3	0-0	Mitchell 6, Schakel 6, Mensah 2
Dec. 18	BRIGHAM YOUNG (D)	14-0	2nd	3:34	5:06	1:32	5-6	4-5	0-0	0-3	0-3	0-0	Mitchell 11, Seiko 3
Dec. 10	at Arizona State	13-0	2nd	3:21	15:00	11:39	5-7	2-4	1-1	0-7	0-4	0-0	Schakel 8, Tomaic 3, Seiko 2
Jan. 28	WYOMING*	12-0	1st	2:20	17:04	14:44	5-7	2-3	0-0	0-3	0-3	0-0	Gomez 5, Schakel 5, Butler 2
Jan. 4	COLOARDO STATE*	12-0	1st	8:45	5:04	3:41	4-6	1-1	3-3	0-4	0-2	0-0	Mensah 4, Gomz 3, Mitchell 3, Schakel 2
Feb. 19	at Fresno State*	11-0	1st/2nd	2:18	0:02	17:54	5-5	1-1	0-0	0-2	0-0	0-0	Pulliam 9, Mitchell 2
Feb. 8	SAN JOSE STATE*	11-0	1st	3:18	4:08	0:50	4-9	2-4	1-1	0-4	0-1	0-0	Johnson 3, Schakel 3, Seiko 3, Mensah 2
Jan. 30	WYOMING*	11-0	1st	3:31	13:22	9:51	3-5	1-2	4-4	0-5	0-4	0-0	Seiko 5, Johnson 2, Schakel 2, Tomaic 2
Jan. 24	at Air Force*	11-0	2nd	2:25	15:40	13:15	4-5	2-2	0-0	0-2	0-1	0-0	Schakel 8, Mitchell 3
Jan. 2	COLORADO STATE*	11-0	1st	3:01	13:41	10:40	4-4	3-3	0-2	0-4	0-2	0-1	Gomez 6, Seiko 3, Tomaic 2
Dec. 22	vs. Saint Mary's @	11-0	2nd	3:57	6:03	2:06	3-4	0-1	5-8	0-3	0-0	0-2	Mitchell 4, Mensah 4, Tomaic 2, Pulliam
Dec. 22	vs. Saint Mary's @	11-0	1st	4:36	10:25	5:49	5-6	1-1	0-0	0-7	0-2	0-0	Gomez 7, Butler 2, Mensah 2
Nov. 27	UC IRVINE#	11-0	1st	3:37	3:37	0:00	3-4	2-3	3-5	0-4	0-4	0-1	Mitchell 5, Pulliam 5, Arop 1
Feb. 10	SAN JOSE STATE*	10-0	2nd	3:08	12:27	9:19	4-5	2-2	0-0	0-5	0-0	0-0	Butler 5, Schakel 3, Arop 2
Feb. 8	SAN JOSE STATE*	10-0	1st/2nd	3:28	0:36	17:08	4-5	0-0	2-4	0-6	0-3	0-1	Pulliam 4, Mensah 2, Schakel 2, Butler, Tomaic
Jan. 28	WYOMING*	10-0	1st	1:51	11:15	9:24	4-5	0-0	2-2	0-2	0-2	0-0	Butler 5, Johnson 3, Tomaic 2
Dec. 10	at Arizona State	10-0	1st	3:56	18:03	14:07	3-6	2-3	2-4	0-6	0-5	0-0	Schakel 8, Mensah 2
Jan. 24	at Air Force*	10-0	2nd	4:31	10:17	5:46	4-5	2-3	0-0	0-4	0-3	0-2	Mitchell 3, Schakel 3, Arop 2, Tomaic 2

Caps denotes home game. D - Game what was played during the day. # - San Diego State Thanksgiving Classic. @ - Mott Athletics Center (San Luis Obispo, Calif.). * — Mountain West Game. ` - Mountain West Men's Basketball Championship (Thomas & Mack Center; Las Vegas, Nevada).

INDIVIDUAL GAME-BY-GAME (POINTS/REBOUNDS/ASSISTS)

	0 Keshad	2 Adam	3 Terrell	4 Trey	5 Lamont	10 Keith	11 Matt	12 Che	14 Cade	20 Jordan	21 Jared	23 Joshua	24 Tyler	31 Nathan	32 Derek	33 Aguek	42 Triston
Opponent	Johnson	Seiko	Gomez	Pulliam	Butler	Dinwiddie	Mitchell	Evans	Alger	Schakel	Barnett	Tomaic	Broughton	Mensah	Morhar		Broughton
UCLA	2/3/2	0/3/1	10/1/2	8/4/6	0/0/0	CD	15/2/2	CD	CD	15/3/0	CD	9/3/1	CD	4/7/1	CD	10/4/1	CD
UC IRVINE	14/4/0	3/2/2	8/0/1	9/2/1	5/0/1	6/0/0	11/4/2	0/0/0	0/0/0	3/2/1	0/1/0	5/1/3	CD	9/5/1	CD	4/7/2	CD
ST. KATHERINE	9/5/2	0/4/0	13/3/2	6/1/4	6/3/1	12/1/0	10/4/3	2/1/0	0/0/0	16/3/1	0/0/1	0/6/0	0/0/0	9/7/0	CD	INJ	0/0/0
PEPPERDINE	1/0/0	6/4/2	2/3/3	2/3/3	0/0/0	CD	13/5/0	CD	CD	17/5/0	CD	10/5/0	CD	6/6/0	CD	8/4/3	CD
at Arizona State	DNT	2/3/1	6/0/4	7/1/2	2/3/2	DNT	14/5/2	DNT	DNT	25/6/0	DNT	3/2/0	DNT	17/15/1	DNT	4/3/2	DNT
BRIGHAM YOUNG	0/2/0	6/1/0	2/0/0	3/4/5	0/0/1	CD	35/3/2	CD	CD	3/3/1	CD	3/2/2	CD	8/3/1	CD	2/4/0	CD
vs. Saint Mary's #	1/4/1	5/5/0	13/0/4	7/2/0	2/0/0	0/0/0	10/4/2	0/0/0	CD	12/2/0	CD	4/2/1	DNT	18/13/1	DNT	2/0/1	DNT
COLORADO STATE*	0/1/0	12/2/4	19/2/2	2/5/6	0/0/0	INJ	14/7/3	CD	CD	12/5/1	INJ	4/3/0	CD	4/4/2	CD	ILL	CD
COLORADO STATE*	INJ	0/0/2	13/1/4	4/3/5	4/1/1	INJ	12/5/2	CD	INJ	28/9/3	INJ	4/3/1	CD	11/8/0	CD	2/0/0	CD
NEVADA*	INJ	3/2/1	0/0/3	10/3/1	3/1/0	INJ	20/10/0	CD	INJ	8/6/3	INJ	0/3/0	CD	16/7/1	CD	5/1/1	CD
NEVADA*	INJ	6/1/0	6/5/3	7/2/3	0/0/0	INJ	20/8/3	CD	CD	7/4/2	INJ	2/1/1	CD	15/6/1	CD	6/0/0	CD
at Utah State*	0/1/0	3/2/2	0/2/2	5/5/2	0/0/0	CD	10/2/2	CD	CD	8/3/1	CD	4/4/0	DNT	13/9/1	DNT	2/2/0	DNT
at Utah State*	2/5/1	2/2/1	16/1/1	7/4/2	13/2/1	CD	INJ	CD	CD	11/3/0	CD	5/3/0	DNT	3/5/0	DNT	0/3/1	DNT
at Air Force*	6/6/2	14/0/5	3/0/4	0/5/6	7/4/5	13/1/2	INJ	3/2/0	3/0/0	18/2/1	0/0/1	4/5/1	DNT	13/7/0	DNT	14/2/0	DNT
at Air Force*	2/7/3	9/4/2	15/3/6	6/4/1	2/3/1	2/0/1	10/7/3	0/0/0	4/2/0	24/2/3	0/0/0	6/2/1	DNT	5/3/0	DNT	6/3/0	DNT
WYOMING*	6/4/2	9/3/1	14/1/1	2/2/3	13/4/6	INJ	13/7/3	0/0/0	0/0/0	16/6/4	2/0/0	8/7/2	0/0/0	4/5/0	CD	INJ	0/0/0
WYOMING*	15/5/2	8/2/1	0/1/4	4/2/3	11/2/4	INJ	26/5/4	2/1/1	6/0/0	10/2/0	0/0/1	8/4/1	0/0/0	8/1/0	CD	INJ	0/0/0
SAN JOSE STATE*	8/13/0	5/2/5	3/1/1	10/3/5	3/5/2	INJ	INJ	1/1/0	0/0/0	23/3/0	2/1/0	12/7/0	0/0/1	12/9/0	CD	6/5/0	0/0/0
SAN JOSE STATE*	3/1/0	INJ	13/5/3	4/5/5	11/5/2	0/0/0	7/7/3	0/0/0	CD	24/4/2	CD	7/6/1	CD	4/5/1	CD	4/6/1	CD
at Fresno State*	0/5/0	0/1/0	8/0/1	18/2/3	5/2/3	CD	19/5/0	CD	CD	13/4/0	INJ	2/3/0	DNT	2/8/1	DNT	INJ	DNT
at Fresno State*	7/2/0	3/1/0	13/0/1	8/3/2	6/1/2	CD	13/5/2	CD	CD	14/8/1	INJ	4/1/1	DNT	3/1/0	DNT	4/0/0	DNT
BOISE STATE*	2/3/1	2/5/1	10/2/3	18/4/2	4/3/1	CD	24/9/0	CD	CD	6/5/0	CD	7/3/0	CD	5/7/0	CD	0/0/0	CD
BOISE STATE*	2/2/0	0/0/1	9/4/1	6/4/4	3/1/3	CD	8/8/2	CD	CD	17/2/0	CD	7/4/0	CD	8/3/0	CD	2/1/0	CD

at UNLV*

Red indicates players started. CD — Did Not Play-Coach's Decision. DND - Did Not Dress. DNT - Did Not Travel. INJ — Did Not Play-Injured. SUSP - Suspension. Caps denotes home game. # - Mott Athletics Center (San Luis Obispo, Calif.). * — Mountain West Game. ` - Mountain West Men's Basketball Championship (Thomas & Mack Center; Las Vegas, Nevada).

STARTING LINEUPS

F	F	F	G	G	W-L	Record As SDSU Starter	Season	Career*
Mitchell	Mensah	Arop	Pulliam	Schakel	5-1	Aguek Arop	5-2	5-2
F	F	G	G	G		Lamont Butler	2-0	2-0
Mitchell	Mensah	Gomez	Pulliam	Schakel	7-0	Terrell Gomez	11-0	11-0
F	F	G	G	G		Nathan Mensah	18-4	44-11
Mitchell	Mensah	Seiko	Pulliam	Schakel	3-2	Matt Mitchell	16-3	76-27
F	F	G	G	G				
Arop	Mensah	Seiko	Pulliam	Schakel	0-1	Trey Pulliam	19-4	19-4
G [']	F	G	G	G		Jordan Schakel	19-4	57-13
Butler	Mensah	Gomez	Pulliam	Schakel	2-0	Adam Seiko	4-3	4-3
G	F	G	G	G		Joshua Tomaic	1-0	1-0
Seiko	Mensah	Gomez	Pulliam	Schakel	1-0			
F	F	G	G	G		* - Aztec career		
Mitchell	Tomaic	Gomez	Pulliam	Schakel	1-0			

INDIVIDUAL SUPERLATIVES

Category	San Diego State	Opponent
Points Scored	35 - Matt Mitchell vs. Brigham Young (12-18-20)	29 - Derrick Alston, Boise State (2-25-21)
Field Goals	12 - Matt Mitchell vs. Brigham Young (12-18-20)	10 - Derrick Alston, Boise State (2-25-21)
Field Goals Attempted	17 - 4x; last: Matt Mitchell vs. Boise State (2-25-21)	21 - Derrick ALston, Boise State (2-25-21)
Highest FG Percentage (min. 5 made)	.889 (8-9) - Nathan Mensah vs. Saint Mary's (12-22-20)	.833 (5-6) - Matt Haarms, Brigham Young (12-18-20
Highest FG Percentage (min. 10 made)	.706 (12-17) - Matt Mitchell vs. Brigham Young (12-18-20)	.476 (10-21) - Derrick Alston, Boise State (2-25-21)
3-Point Field Goals Made	8 - Jordan Schakel vs. Colorado State (1-4-21)	7 - Alonzo Verge Jr., Arizona State (12-10-20)
3-Point Field Goals Attempted	13 - Jordan Schakel vs. San Jose State (2-10-21), at Air Force (1-24-21)	16 - Derrick Alston, Boise State (2-25-21)
3-Point Field Goal Percentage (min. 4 made)	1.000 (4-4) - Jordan Schakel (2-20-21); Terrell Gomez vs. Wyoming (1-28-21)	.667 (4-6) - Desmond Cambridge, Nevada (1-7-21)
3-Point Field Goal Percentage (min. 5 made)	.727 (8-11) - Jordan Schakel vs. Colorado State (1-4-21)	.500 (7-14) - Alonzo Verge Jr., Arizona State (12-10-20)
Free Throws	12 - Matt Mitchell at Arizona State (12-10-20)	8 - 5x; last: Trey Smith, San Jose State (2-10-21)
Free Throws Attempted	15 - Matt Mitchell at Arizona State (12-10-20)	13 - Cody Reily, UCLA (11-25-20)
Free Throw Percentage (min. 7 made)	1.000 (11-11) - Mitchell vs. Nevada (1-9-21); (9-9); Schakel vs. SJSU (2-8-21); (8-8) Mitchell vs. Boise (2-25-21)	1.000 (8-8) - Steven Ashworth, Utah State (1-16-21); Josh Christopher, Arizona State (12-10-20)
Free Throw Percentage (min. 10 made)	1.000 (11-11) - Matt Mitchell vs. Nevada (1-9-21)	
Offensive Rebounds	7 - Nathan Mensah vs. San Jose State (2-8-21)	5 - Armus, Boise (2-27-12); Robinson, Fresno (2-18-21); Queta, Utah State (1-14-21)
Defensive Rebounds	11 - Nathan Mensah at Arizona State (12-10-20)	11 - Neemias Queta, Utah State (1-14-21); David Roddy, Colorado State (1-2-21)
Total Rebounds	15 - Nathan Mensah at Arizona State (12-10-20)	16 - Neemias Queta, Utah State (1-14-21)
Assists	6 - 5x; last: Lamont Butler vs. Wyoming (1-28-21)	10 - Isaiah Stevens Colorado State (1-4-21)
Blocked Shots	6 - Nathan Mensah vs. Saint Mary's (12-22-20)	5 - Neemias Queta, Utah State (1-16-21)
Steals	5 - Lamont Butler at Utah State (1-16-21)	4 - Chris Joyce, Air Force (1-22-21)
Minutes Played	36 - Matt Mitchell at Fresno State (2-18-21)	40:59 - Derrick Alston, Boise State (2-25-21)

TEAM SUPERLATIVES

SDSU High	SDSU Low	Category	Opponent High	Opponent Low
98, vs. Wyoming (1-30-21); at Air Force (1-22-21)	45, at Utah State (1-14-21)	Points Scored	71, vs. Wyoming (1-30-21)	41, vs. St. Katherine (12-2-20)
36, vs. Wyoming (1-28-21); at Air Force (1-22-21)	17, at Utah State (1-14-21)	Field Goals	25, vs. Brigham Young (12-18-20)	14, vs. San Jose State (2-10-21), vs. St. Katherine (12-2-20)
73, vs. San Jose State (2-10-21)	41, at Fresno State (2-20-21)	Field Goals Attempted	66, vs. Boise State (2-25-21)	40, at Air Force (1-22-21)
.610, at Fresno State (2-20-21)	.315 at Utah State (1-14-21)	FG Percentage	.550, at Air Force (1-22-21)	.250, vs. St. Katherine (12-2-20)
16, at Air Force (1-24-21)	2, vs. Pepperdine (12-6-20)	3-Point Field Goals Made	13, at Arizona State (12-10-20)	5, - 4x: last: vs. Boise State (2-27-21)
32, vs. San Jose State (2-10-21), vs. UC Irvine (11-27-20)	12, at Fresno State (2-20-21)	3-Point Field Goals Attempted	40, vs. Boise State (2-25-21); vs. Wyoming (1-28-21)	18, at Fresno State (2-18-21); vs. UC Irvine (11-27-20)
.667, at Fresno State (2-20-21)	.105, vs. Pepperdine (12-6-20)	3-Point Field Goal Percentage	.429, at Air Force (1-22-21)	.192, at Boise State (2-27-21)
27, vs. San Jose State (2-8-21)	4, vs. Wyoming (1-28-21)	Free Throws Made	21, vs. Wyoming (1-30-21)	2, at Utah State (1-14-21)
35, vs. San Jose State (2-8-21)	8, vs. Wyoming (1-28-21)	Free Throws Attempted	29, vs. Wyoming (1-30-21)	2, at Utah State (1-14-21)
.864, vs. Wyoming (1-30-21); vs. Nevada (1-7-21)	.467, at Utah State (1-16-21)	Free Throw Percentage	1.000, at Utah State (1-14-21)	.500, at Fresno State (2-20-21); vs. UC Irvine (11-27-20)
26, vs. San Jose State (2-8-21)	3, at Fresno State (2-20-21)	Offensive Rebounds	15, vs. Saint Mary's (12-22-20)	2, at Air Force (1-24-21)
37, vs. San Jose State (2-10-21)	15, vs. Brigham Young (12-18-20)	Defensive Rebounds	36, vs. San Jose State (2-10-21)	14, at FSU (2-20-21); vs. Wyo. (1-30-21); at AFA (1-22-21)
54, vs. San Jose State (2-8-21)	23, at Fresno State (2-20-21)	Total Rebounds	40, vs. Brigham Young (12-18-20)	17, at Air Force (1-22-21)
26, vs. Wyoming (1-30-21)	11, at Utah State (1-14-21)	Fouls	23, 4x; last: vs. San Jose State (2-8-21)	12, at Utah State (1-14-21)
1, - five times	0, 18 times, last: vs. Boise State (2-25-21)	Fouled Out	2, at Air Force (1-24-21); at Air Force (1-22-21)	0, 10x; last vs. San Jose State (2-10-21)
27, at Air Force (1-22-21)	7, at Fresno State (2-20-21); at Utah State ([1-16-21] Assists	16 - four times; vs. Boise State (2-25-21)	7, vs. Saint Mary's (12-22-20)
17, vs. Boise State (2-25-21); vs. Colorado State (1-4-21)	5, vs. San Jose State (2-8-21)	Turnovers	27, at Air Force (1-22-21)	9, vs. Nevada (1-7-21)
11, vs. Saint Mary's (12-22-20)	0, vs. Wyoming (1-30-21); vs. UC Irvine (11	-27-20) Blocked Shots	7, at Utah State (1-16-21)	0 - 3x; last: at Fresno State (2-18-21)
15, at Air Force (1-22-21)	4, 4x; last: at Air Force (1-24-21)	Steals	10, at Utah State (1-14-21)	1, vs. UCLA (11-25-20)
63 (1st), vs. Wyoming (1-28-21)	20, 3x, last (1st) at Utah State (1-14-21)	Points/Half	46 (2nd), vs. Boise State (2-25-21)	16 (1st), vs. St. Katherine (12-2-20)
.778 (2nd), at Fresno State (2-20-21)	.250 (1st), vs. Brigham Young (12-18-20)	FG Percentage/Half	.696 (2nd), at Air Force (1-22-21)	.200 (1st), vs. St. Katherine (12-2-20)
5, at Air Force (1-22-21)	1, vs. Boise (2-27-21); vs. BYU(12-18-20)	Double-Figure Scorers	5, vs. Colorado State (1-2-21)	1, vs. St. Katherine (12-2-20); vs. Saint Mary's (12-22-20)
+24, vs. San Jose State (2-8-21); at Air Force (1-24-21)	-14, vs. Brigham Young (12-18-20)	Rebound Margin	+14, vs. Brigham Young (12-18-20)	-24, vs. San Jose State (2-8-21); at Air Force (1-24-21)
+36, at Air Force (1-22-21)	-15, vs. Brigham Young (12-18-20)	Halftime Scoring Margin	+15, vs. Brigham Young (12-18-20)	-36, at Air Force (1-22-21)

LEADS AND DEFICITS

BIGGEST LEADS/TIME IN LEAD/SPECIALTY STATISTICS

				SDSU Big	Opp Big			SDSU in	Opp in		Po	aint	Off	TOs	2n	d Ch.	Ben	nch
Date	Opponent	SD	SU Result	Lead	Lead	Ties	LC	Lead	Lead	Tied	SD	Орр	SD	Орр	SD	Орр	SD	Орр
Nov. 25	UCLA#	W	73-58	18	6	1	1	! 28:03	11:00	0:57	24	12	14	12	12	9	21	3
Nov. 27	UC IRVINE#	W	77-58	28	3	7	3	! 25:54	8:56	5:10	18	22	26	11	17	6	41	29
Dec. 2	ST. KATERINE	W	83-41	49	4	2	5	! 33:01	2:58	4:01	26	10	26	10	4	2	29	15
Dec. 6	PEPPERDINE (D)	W	65-60	6	16	1	1	6:17	33:04	0:39	30	26	15	11	19	3	19	2
Dec. 10	at Arizona State	W	80-68	20	2	3	10	34:44	3:09	2:07	36	8	16	12	17	7	13	8
Dec. 18	BRIGHAM YOUNG (D)	L	62-72	1	17	2	2	0:24	36:32	3:04	20	30	15	9	4	11	11	22
Dec. 22	vs. Saint Mary's @	W	74-49	29	0	0	0	! 39:46	0:00	0:14	28	24	15	13	10	10	25	12
Jan. 2	COLORADO STATE*	L	67-70	26	3	2	2	38:39	0:39	0:42	12	24	16	9	3	9	23	16
Jan. 4	COLORADO STATE*	W	78-65	29	0	1	0	!39:08	0:00	0:52	24	22	25	18	9	4	23	22
<u>Jan. 7</u>	NEVADA*	W	65-60	7	2	7	6	34:13	0:58	4:49	26	16	8	- 11	4	5	8	4
Jan. 9	NEVADA*	W	69-67	10	2	4	2	38:23	0:21	1:16	28	24	12	9	10	9	14	20
Jan. 14	at Utah State*	L	45-57	3	13	2	2	2:09	36:04	1:47	16	20	16	12	4	6	6	16
Jan. 16	at Utah State* (D)	L	59-64	10	8	7	6	13:56	20:23	5:41	26	18	17	14	3	6	36	28
Jan. 22	at Air Force*	W	98-61	52	1	1	2	! 37:05	0:23	2:32	36	22	39	12	16	2	57	26
<u>Jan. 24</u>	at Air Force*	W	91-59	35	2	1	3	! 37:48	1:24	0:48	28	18	21	7	15	0	39	17
Jan. 28	WYOMING*	W	87-57	41	3	3	1	! 37:30	1:14	1:16	46	14	15	6	13	13	38	19
Jan. 30	WYOMING*	W	98-71	29	1	2	0	! 37:47	1:24	0:49	34	18	14	8	15	4	50	26
Feb. 8	SAN JOSE STATE*	W	85-54	35	2	2	7	! 36:29	1:57	1:34	34	14	26	7	16	4	32	12
Feb. 10	SAN JOSE STATE*	W	77-55	26	4	4	4	! 33:05	2:26	4:29	34	8	13	5	17	0	25	17
Feb. 18	at Fresno State*	W	67-53	21	11	1	1	! 29:42	7:23	2:55	24	20	13	10	0	5	7	11
Feb. 20	at Fresno State*	W	75-57	23	0	0	0	! 38:54	0:00	1:16	28	28	30	11	4	18	24	19
Feb. 25	BOISE STATE*	W-ot	78-66	17	0	2	0	! 43:34	0:00	1:26	32	18	23	15	10	4	15	19
Feb. 27	BOISE STATE* (D)	W	62-58	9	2	2	1	! 34:09	2:31	3:20	30	20	14	9	13	7	15	20

Caps denotes home game. ! - Game in which San Diego State never trailed in the second half. D - Game what was played during the day. # - San Diego State Thanksgiving Classic. @ - Mott Athletics Center (San Luis Obispo, Calif.).

*— Mountain West Game. ` - Mountain West Men's Basketball Championship (Thomas & Mack Center; Las Vegas, Nevada).

SDSU Biggest Halftime Lead	36 at Air Force (1-22-21)	36 at Air Force (1-22-21)
SDSU Biggest Halftime Lead Lost	12 vs. Boise State (2-25-21)	12 vs. Boise State (2-25-21)
SDSU Biggest Halftime Lead Lost in a Loss	10 at Utah State (1-16-21)	10 at Utah State (1-16-21)
SDSU Biggest Halftime Deficit	15 vs. Brigham Young (12-18-20)	13 at Utah State (1-14-21)
SDSU Biggest Halftime Deficit Overcome	14 vs. Pepperdine (12-6-20)	
SDSU Biggest Halftime Deficit Overcome for Victory	14 vs. Pepperdine (12-6-20)	
SDSU Biggest Lead	52 at Air Force (1-22-21)	52 at Air Force (1-22-21)
SDSU Biggest Lead Lost	26 vs. Colorado State (1-2-21)	26 vs. Colorado State (1-2-21)
SDSU Biggest Lead Lost in a Loss	26 vs. Colorado State (1-2-21)	26 vs. Colorado State (1-2-21)
SDSU Biggest Deficit	17 vs. Brigham Young (12-18-20)	13 at Utah State (1-14-21)
SDSU Biggest Deficit Overcome	17 vs. Brigham Young (12-18-20) tied	11 at Fresno State (2-18-21)
SDSU Biggest Deficit Overcome in a Victory	16 vs. Pepperdine (12-6-20)	11 at Fresno State (2-18-21)

MISCELLANEOUS STATISTICS

	SDSII Team	Leader		Games With					Double-Doubles	
SEASON	Points	Rebounds	Assists	10+ Pts	20+Pts	30+Pts	10+Rebs	10+Ast	Point/Reb.	Point/Ast.
Cade Alger										
Aguek Arop		2	1	2						
Jared Barnett										
Triston Broughton										
Tyler Broughton										
Lamont Butler			4	4						
Keith Dinwiddie Jr.				2						
Che Evans										
Terrell Gomez	2		9	11						
Keshad Johnson	1	4		2			11			
Nathan Mensah	2	9		8			2		2	
Matt Mitchell	7	9	4	18	5	1	1		1	
Derek Morhar										
Trey Pulliam		11	15	4						
Jordan Schakel	12	2	1	17	5					
Adam Seiko			2	2						
Joshua Tomaić		11	11	2						

445	SDSU Team L	eader		Games With					Double-Doubles-	
CAREER	Points	Rebounds	Assists	10+ Pts	20+Pts	30+Pts	10+Rebs	10+Ast	Point/Reb.	Point/Ast
Cade Alger										
Aguek Arop		2	3	4						
Jared Barnett										
Triston Broughton										
Tyler Broughton										
Lamont Butler			4	4						
Keith Dinwiddie Jr.				2						
Che Evans										
Terrell Gomez	2		9	92	37	6		1		1
Keshad Johnson	1	5		2			2			
Nathan Mensah	3	23		18			9		5	
Matt Mitchell	20	23	10	75	13	2	2		2	
Derek Morhar										
Trey Pulliam		1	15	5						
Jordan Schakel	17	9	3	47	5					
Adam Seiko			2	3						
Joshua Tomaić		1	1	3						

DUNKS	Season	Gm. High
Nathan Mensah	19	2
Keshad Johnson	11	2
Matt Mitchell	6	1
Joshua Tomaić	5	1
Aguek Arop	2	1
Lamont Butler		1
Chase Alger	1	1
Keith Dinwiddie Jr		1
TOTAL	47	5

TOP SCORING PERFORMANCES

- 35, Matt Mitchell vs. Brigham Young (12-18-20)
- 28, Jordan Schakel vs. Colorado State* (1-4-21)
- 26, Matt Mitchell vs. Wyoming* (1-30-21)
- 25, Jordan Schakel at Arizona State (12-10-20)
- 24, Matt Mitchell vs. Boise State* (2-25-21)
- 24, Jordan Schakel vs. San Jose State* (2-10-21)
- 24. Jordan Schakel at Air Force* (1-24-21)
- 23, Jordan Schakel vs. San Jose State* (2-8-21)
- 20. Matt Mitchell vs. Nevada* (1-9-21)
- 20, Matt Mitchell vs. Nevada* (1-7-21)
- 19, Matt Mitchell at Fresno State* (2-18-21)
- 19. Terrell Gomez vs. Colorado State* (1-2-21)
- 18, Trey Pulliam vs. Boise State* (2-25-21)
- 18. Trev Pulliam at Fresno State* (2-18-21) 18, Jordan Schakel at Air Force* (1-22-21)
- 18, Nathan Mensah vs. Saint Mary's (12-22-20)
- 17. Jordan Schakel vs. Boise State* (12-27-21)
- 17, Nathan Mensah at Arizona State (12-10-20) 17, Jordan Schakel vs. Pepperdine (12-6-20)

- **TOP REBOUNDING PERFORMANCES**
- 15, Nathan Mensah at Arizona State (12-10-20)
- 13, Keshad Johnson vs. San Jose State* (2-8-21)
- 13, Nathan Mensah vs. Saint Mary's (12-22-20) 10, Matt Mitchell vs. Nevada* (1-7-21)
- 9, Matt Mitchell vs. Boise State* (2-25-21)
- 9. Nathan Mensah vs. San Jose State* (2-8-21)
- 9, Nathan Mensah at Utah State* (1-14-21)
- 9. Jordan Schakel vs. Colorado State* (1-4-21)
- 8, Matt Mitchell vs. Boise State* (12-27-21)
- 8, Jordan Schakel at Fresno State* (2-20-21)
- 8, Nathan Mensah at Fresno State* (2-18-21)
- 8, Matt Mitchell vs. Nevada* (1-9-21)
- 8, Nathan Mensah vs. Colorado State* (1-4-21)
- **TOP ASSISTS PERFORMANCES**
- 6, Lamont Butler vs. Wyoming* (1-28-21)
- 6, Terrell Gomez at Air Force* (1-24-21)
- 6, Trey Pulliam at Air Force* (1-22-21)
- 6, Trey Pulliam vs. Colorado State* (1-2-21)
- 6. Trey Pulliam vs. UCLA (11-25-20)
- 5, Trey Pulliam vs. San Jose State* (2-10-21)
- 5, Trey Pulliam vs. San Jose State* (2-10-21)
- 5, Trey Pulliam vs. San Jose State* (2-8-21)
- 5, Adam Seiko vs. San Jose State* (2-8-21) 5. Lamont Butller at Air Force* (1-22-21)
- 5, Adam Seiko at Air Force* (1-22-21)
- 5, Trey Pulliam vs. Colorado State* (1-4-21)
- 5, Trey Pulliam vs. Brigham Young (12-18-20)

TOP 3-POINT FG PERFORMANCES

8, Jordan Schakel vs. Colorado State* (1-4-21)

- 6, Jordan Schakel vs. San Jose State* (2-10-21)
- 6, Jordan Schakel at Air Force* (1-24-21)
- 5, Terrell Gomez at Air Force* (1-24-21)
- 5, Terrell Gomez vs. Colorado State* (1-2-21)
- 5, Matt Mitchell vs. Brigham Young (12-18-20)
- 5, Jordan Schakel at Arizona State (12-10-20)
- 4. Jordan Schakel at Fresno State* (2-20-21)
- 4, Jordan Schakel vs. San Jose State* (2-8-21) 4, Matt Mitchell vs. Wyoming* (1-30-21)
- 4, Terrell Gomez vs. Wyoming* (1-28-21)
- 4, Adam Seiko at Air Force* (1-22-21)
- 4. Terrell Gomez at Utah State* (1-16-21)
- 4, Jordan Schakel vs. Colorado State* (1-2-21)
- 4. Adam Seiko vs. Colorado State* (1-2-21)
- 4, Keith Dinwiddie Jr. vs. St. Katherine (12-2-20)

TOP STEALS PERFORMANCES

- 5, Lamont Butler at Utah State* (1-16-21)
- 4, Matt Mitchell vs. Boise State* (12-27-21)
- 4, Terrell Gomex at Air Force* (1-22-21)
- 4, Terrell Gomez vs. Colorado State* (1-2-21)
- 4, Trey Pulliam vs. St. Katherine (12-2-20)

GAMES MISSED

Keith Dinwiddie Jr	7
Aguek Arop	5
Keshad Johnson	
Matt Mitchell	
Jared Barnett	
Adam Seiko	
TOTAL	21

SEASON/CAREER HIGHS

#0 • KESHAD JOHNSON

	Season	Career
Points	15 vs. Wyoming*, 1-30-21	15 vs. Wyoming*, 1-30-21
Rebounds	13 vs. San Jose State*, 2-8-21	13 vs. San Jose State*, 2-8-21
Assists	3 at Air Force*, 1-24-21	3 at Air Force*, 1-24-21
Steals	2 vs. Boise State*, 2-25-21	3 vs. TX Southern, 11-5-19; vs. SD Christian, 12-18-19
Blocked Shots	2 vs. Saint Mary's, 12-22-20	2 vs. Saint Mary's, 12-22-20
Minutes	21:32 vs. Wyoming*, 1-30-21	21:32 vs. Wyoming*, 1-30-21
10+ Scoring Games	2 times (2-0)	2 times (2-0)
10+ Rebounding Games	1 time (1-0)	2 times (2-0)

#2 • ADAM SEIKO

	Season	Career
Points	14 at Air Force*, 1-22-21	14 at Air Force*, 1-22-21
Rebounds	5 - 2x; last: vs. Boise State*, 2-25-21	5 - 3x; last: vs. Boise State*, 2-25-21
Assists	5 - 2x; last: vs. San Jose State*, 2-8-21	5 - 2x; last: vs. San Jose State*, 2-8-21
Steals	2 - 4x; last vs. Boise State*, 2-27-21	3 vs. Jackson State, 11-27-18
Blocked Shots	1 at Air Force*, 1-24-21	1 - 2x; last: at Air Force*, 1-24-21
Minutes	32:26 vs. Nevada*, 1-9-21	32:26 vs. Nevada*, 1-9-21
10+ Scoring Games	2 times (1-1)	3 times (2-1)

#3 • TERRELL GOMEZ

	Season	Career
Points	19 vs. Colorado State*, 1-2-21	33 vs. Pepperdine+, 11-12-19
Rebounds	5 - 2x; last: vs. San Jose State*, 2-10-21	6 - 4x; last vs. UC Irvine+, 2-22-20
Assists	6 at Air Force*, 1-24-21	10 vs. UC Davis+, 2-1-18
Steals	4 - 2x; last: at Air Force*, 1-22-21	4 - 4x; last: at Air Force*, 1-22-21
Minutes	30:23 vs. Colorado State*, 1-4-21	43 - 3x; last vs. UC Davis+, 2-23-19
10+ Scoring Games	11 times (9-2)	92 times (42-50)
+ - at CSUN		

#4 • TREY PULLIAM

	Season	Career		
Points	18 - 2x; last: vs. Boise State*, 2-25-21	18 - 3x; last: vs. Boise State*, 2-25-21		
Rebounds	5 - 5x; last: vs. San Jose State*, 2-10-21	5 - 6x; last: vs. San Jose State*, 2-10-21		
Assists	6 - 3x; last: at Air Force*, 1-22-21	7 vs. LIU, 11-22-19		
Steals	4 vs. St. Katherine, 12-2-20	4 vs. St. Katherine, 12-2-20		
Blocked Shots	·	1 - 2x; last: vs. Boise State*, 1-11-20		
Minutes	34:33 vs. Colorado State*, 1-2-21	34:33 vs. Colorado State*, 1-2-21		
10+ Scoring Games	4 times (4-0)	5 times (5-0)		

#5 • LAMONT BUTLER

	Season/Career
Points	13 - 2x; last: vs. Wyoming*, 1-28-21
Rebounds	5 - 2x; last: vs. San Jose State*, 2-10-21
Assists	6 vs. Wyoming*, 1-28-21
Steals	5 at Utah State*, 1-16-21
Blocked Shots	1 vs. Pepperdine, 12-6-20
Minutes	25:38 at Air Force*, 1-22-21
10+ Scoring Games	4 times (3-1)

#10 • KEITH DINWIDDIE JR.

	Season/Career	
Points	13 at Air Force*, 1-22-21	
Rebounds	1 - 2x; last: at Air Force*, 1-22-21	
Assists	2 at Air Force*, 1-22-21	
Steals	2 at Air Force*, 1-24-21	
Blocked Shots		
Minutes	16:27 vs. St. Katherine, 12-2-20	
10+ Scoring Games	2 (2-0)	

#11 • MATT MITCHELL

	Season	Career
Points	35 vs. Brigham Young, 12-18-20	35 vs. Brigham Young, 12-18-20
Rebounds	10 vs. Nevada*, 1-7-21	12 vs. New Mexico*, 1-11-20
Assists	4 vs. Wyoming*, 1-30-21	9 vs. New Mexico*, 1-15-19
Steals	4 vs. Boise State*, 2-27-21	5 at Boise State*, 2-16-20
Blocked Shots	1 - 4x; last: vs. Nevada*, 1-7-21	3 vs. Air Force*, 2-3-18
Minutes	35 at Fresno State*, 2-20-21	36:21 vs. Utah State*, 2-1-20
10+ Scoring Games	18 times (15-3)	75 times (58-17)
20+ Scoring Games	5 times (4-1)	13 times (12-1)
30+ Scoring Games	1 time (0-1)	2 times (1-1)
Double-Doubles	1 time (1-0)	2 times (1-0)

#12 • CHE EVANS

	Season/Career
Points	3 at Air Force*, 1-22-21
Rebounds	2 at Air Force*, 1-22-21
Assists	1 - 2x; last: vs. Wyoming*, 1-30-21
Steals	2 vs. San Jose State*, 2-8-21
Blocked Shots	<u> </u>
Minutes	9:00 at Air Force*, 1-22-21
Minutes	9:00 at Air Force*, 1-22-21

#20 • JORDAN SCHAKEL

	Season	Career
Points	28 vs. Colorado State*, 1-4-21	28 vs. Colorado State*, 1-4-21
Rebounds	9 vs. Colorado State*, 1-4-21	9 - 3x; last: vs. Colorado State*, 1-4-21
Assists	4 vs. Wyoming*, 1-28-21	4 vs. Wyoming*, 1-28-21
Steals	3 - 4x; last: vs. San Jose State*, 2-8-21	4 vs. Jackson State, 11-27-18
Blocked Shots	1 - 3x; last: vs. San Jose State*, 2-8-21	1 - 12x; last: vs. San Jose State*, 2-8-21
Minutes	36 at Fresno State*, 2-18-21	37 at California, 12-8-18
10+ Scoring Games	17 times (15-2)	47 times (42-5)

#21 • JARED BARNETT

	Season	Career
Points	2 - 2x; last: vs. San Jose State*, 2-8-21	2 - 3x; last: vs. San Jose State*, 2-8-21
Rebounds	1 - 2x; last: vs. San Jose State*, 2-8-21	1 - 2x; last: vs. San Jose State*, 2-8-21
Assists	1 - 3x; last: vs. Wyoming*, 1-30-21	1 - 5x; last: vs. Wyoming*, 1-30-21
Steals	2x; last: vs. Wyoming*, 1-30-21	2x; last: vs. Wyoming*, 1-30-21
Blocked Shots		1 vs. Texas Southern, 11-5-19
Minutes	3:44 vs. St. Katherine, 12-2-20	4 vs. San Diego Christian, 12-18-19

#23 • JOSHUA TOMAIĆ

	Season	Career
Points	12 vs. San Jose State*, 2-8-21	12 vs. San Jose State*, 2-8-21
Rebounds	7 - 2x; last: vs. San Jose State*, 2-8-21	8 vs. Catholic University+, 12-12-17
Assists	3 vs. UC Irvine, 11-27-20	3 vs. UC Irvine, 11-27-20
Steals	3 vs. Pepperdine, 12-6-20	3 vs. Pepperdine, 12-6-20
Blocked Shots	2 - 3x; last: vs. Boise State*, 2-27-21	2 - 5x; last: vs. Boise State*, 2-27-21
Minutes	22:45 vs. Wyoming*, 1-30-21	25 vs. Minnesota+, 1-18-18
10+ Scoring Games	2 times (2-0)	3 times (2-1)
+ - at Maryland		

#24 • TYLER BROUGHTON

	Season/Career	
Points	-	
Rebounds		
Assists	1 vs. San Jose State*, 2-8-21	
Steals	•	
Blocked Shots		
Minutes	1:19 vs. San Jose State*, 2-8-21	

#31 • NATHAN MENSAH

	Season	Career
Points	18 vs. Saint Mary's, 12-22-20	18 vs. Saint Mary's, 12-22-20
Rebounds	15 at Arizona State, 12-10-20	15 at Arizona State, 12-10-20
Assists	2 vs. Colorado State*, 1-2-21	4 vs. San José State*, 3-2-19
Steals	3; 2x: last: vs. San Jose State*, 2-8-21	3; 2x: last: vs. San Jose State*, 2-8-21
Blocked Shots	6 vs. Saint Mary's, 12-22-20	6 vs. Saint Mary's, 12-22-20
Minutes	27:57 vs. Nevada*, 1-9-21	32 vs. Utah State*, 2-9-19
10+ Scoring Games	8 times (7-1)	18 times (16-2)
10+ Rebounding Games	2 times (2-0)	9 times (9-0)
Double-Doubles	2 times (2-0)	5 times (5-0)

#33 • AGUEK AROP

	Jeuson	Cureer
Points	14 at Air Force*, 1-22-21	14, at Air Force*, 1-22-21
Rebounds	7 vs. UC Irvine, 11-27-20	7 vs. UC Irvine, 11-27-20
Assists	3 vs. Pepperdine, 12-6-20	3 - 4x; last vs. Pepperdine, 12-6-20
Steals	3 - 2x; last: at Air Force*, 1-22-21	4, at Colorado State*, 2-12-19
Blocked Shots	2 - 5x; last: vs. Nevada*, 1-9-21	2 - 6x; last: vs. Nevada*, 1-9-21
Minutes	25:45 vs. Pepperdine, 12-6-20	26 vs. (6/6) Nevada*, 2-20-19
10+ Scoring Games	2 times (2-0)	4 times (3-1)

^{* -} Mountain West game

^{^ -} Mountain West Tournament game

MISCELLANEOUS STATISTICS

San Diego State's Record When...

	2020-21	Dutcher	SDSU	
Category	Season	Era	Streak	Note
Home	13-2	54-8	Won 9	SDSU is 27-3 in its last 30 and 36-4 in its last 40 home games
Away	5-2	25-16	Won 4	SDSU is 17-2 in ts last 19 road games and 80-45 in its last 125 road games; Aztecs are 77-36 in last 113 road games vs. non-AP top 25 teams.
<u>Neutral</u>	1-0	13-6	Won 1	Aztecs have won 46 of the last 69 games at neutral sites (46-23); Won three of last five meetings with AP Top 25 teams
Scoring First	10-0	62-13	Won 12	SDSU is 179-47 in its last 226 games in which it has scored first. Last loss: vs. UNLV (2-22-20)
Opponent Scores First	9-4	30-17	Won 5	SDSU is 19-5 in its last 24 and 101-43 in its last 144 games in which the opponent has scored first
Leading at Half	18-2	79-11	Won 10	SDSU is 48-3 in its last 51 and 142-19 in its last 161 games when ahead at half; Last loss: at Utah State (1-16-21); 122-7 in last 129 at home when leading at half
Trailing at Half	1-2	11-17	Lost 2	SDSU is 16-28 the last 44 times trailing at the half and 42-57 since the start of '10-11
Tied at Half		1-2	Won 1	SDSU is 8-5 in last 13 games that have been tied at half
Leading with 5:00 Left	19-1	86-7	Won 13	Won 339 of last 351; 164-game winning streak snapped vs. Boise (2-27-16); Last loss before 164-game winning streak: at UW (1-9-10); 35-game streak snapped vs. CSU (1-2-21)
Trailing with 5:00 Left	0-2	3-21	Lost 3	SDSU is 10-64 in its last 74; Last win: vs. Colorado State (2-25-20)
Tied with 5:00 Left	0-1	3-2	Lost 1	SDSU is 6-5 in last 11 outings
In Overtime	1-0	1-0	Won 4	SDSU is 22-2 in its last 24 in OT; Last loss: at Cincinnati (12-17-14); Won last eight OT home games
SDSU Outrebounds Opp.	15-0	65-9	Won 17	SDSU is 34-1 in its last 35, 96-16 in its last 112 and 206-35 in its last 241 games.
SDSU is Outrebounded	4-4	23-20	Won 3	SDSU is 13-5 in its last 18 and 63-50 in its last 113 games when outrebounded; Last win: vs. Boise State (2-27-21)
SDSU Commits Fewer TOs	13-4	65-11	Won 8	SDSU is 37-5 in its last 42 and 110-18 in its last 128 when committing fewer turnovers. Last loss: at Utah State (1-16-21)
Opp. Commits Fewer TOs	4-0	21-18	Won 5	SDSU is 84-52 in its last 136 games when committing more turnovers; Last win: vs. Boise State (2-25-21)
SDSU More FT Attempts	12-1	60-6	Won 5	SDSU is 31-1 in its last 32 and 198-31 in its last 229 games in the category. Last loss: at Utah State (1-14-21)
Opp. More FT Attempts	7-3	29-19	Won 5	SDSU is 72-50 in its last 122 games in this category. Last win: vs. Boise State (2-27-21)
SDSU Shoots Better than Opp.	15-1	78-5	Won 9	SDSU is 50-1 in last 51; 80-5 in last 85; 240-15 in last 255 with higher FG pct. Last loss: at Utah State (1-16-21)
Opp. Shoots Better than SDSU	4-3	13-25	Won 1	SDSU is 47-73 since the start of '10-11 when the opponent has a higher FG pct.; Last win: at Air Force (1-22-21)
SDSU Shoots 50% or Better	7-0	37-1	Won 25	70-game win streak snapped at California (12-8-18). Won 85 straight at home when FG pct. >= 50.0 pct. (last loss: UNLV, 1-26-02)
SDSU Shoots Between 40-50%	9-2	40-15	Won 2	Since March 3, 2010, SDSU is 135-33 overall and 73-10 at home
SDSU Shoots 40% or Less	3-2	15-14	Won 3	SDSU is 132-24 when shooting 38.9 pct. or better (since Jan. 31, 2015); SDSU is 105-8 since Feb. 22, 2012, at home when shooting at least 38.9 pct.
Opp. Shoots 50% or Better	1-0	2-10	Won 1	Last win: at Air Force (1-22-21)
Opp. Shoots Between 40-50%	7-3	31-16	Won 3	Suffered six losses last season. Last loss: at Utah State (1-14-21); Last win: at Fresno State (2-20-21)
Opp. Shoots 40% or Less	11-1	59-4	Won 5	SDSU is 37-1 in last 38; 268-34 in last 302 times the opponent has shot 40 pct. or less; Last loss; at Utah State (1-16-21)
эрр. энесіз 10% с. 2000			11011.5	
SDSU Bench Outscores Opp.	15-2	52-11	Won 7	SDSU is 31-3 in its last 34 and 179-35 in this category since the beginning of the 2010-11 season; Aztecs are 147-31 in last 178 games
Opp. Bench Outscores SDSU	4-2	38-18	Won 3	SDSU is 94-52 in this category since the beginning of the 2010-11 season
CDCII C I TI (0	0.0	1.0	1 .0	
SDSU Scores Less Than 60	0-2	1-9	Lost 3	SDSU is 24-37 in its last 61 games when scoring less than 60 points; Last win: vs. San Jose State (12-8-19)
SDSU Scores At Least 60 & Less Than 70	5-2	22-13	Won 4	SDSU is 78-36 in its last 114 games. Last loss: vs. Colorado State (1-2-21)
SDSU Scores Between 70-79	7-0	30-5	Won 17	SDSU is 32-5 in last 37, 119-13 in its last 132 when scoring 70-79. Last loss: vs. Fresno State (3-6-19); 40-3 at home in last 42
SDSU Scores Between 80-89 SDSU Scores Between 90-99	4-0 3-0	25-3 13-0	Won 18 Won 28	SDSU is 46-5 in its last 51 games when scoring between 80-89 points The Aztecs have won 28 straight games and are 38-2 since 1999-2000 when scoring 90+ points
SDSU Scores 100+	3-0	1-0	Won 27	The Aztecs have won 20 straight games when reaching triple digits. SDSU is 4-0 in games where it has scored 100+ points since the 1999-2000 season.
3330 3(3) 33 1 30 1			11011 21	
Opp. Scores Less Than 60	11-1	50-2	Won 7	SDSU is 52-2 in its last 54 games in the category and 174-15 in the last 189 games; Last loss: at Utah State (1-14-21) SDSU is 131-4 the last 135 home games when holding the opponent to 60 points or less
Opp. Scores Less Than 50	2-0	9-0	Won 13	SDSU is 62-3 in last 65 in this category (losses: at UW, 12-7-14; vs. Wyo., 3-14-15; Little Rock, 11-21-15)
Opp. Scores Between 50-59	9-1	41-2	Won 7	SDSU is 41-2 in its last 43 games and 81-10 in last 91 games in this category; 72-2 in last 74 home games
Opp. Scores Between 60-69	7-1	27-7	Won 2	SDSU is 10-1 in last 11 games; 82-29 in the category since the start of 2010-11.
Opp. Scores Between 70-79	1-2	14-8	Won 1	SDSU is 30-29 in its last 59 games when allowing between 70-79 points
Opp. Scores Between 80-89		1-10	Lost 4	SDSU is 3-15 since the beginning of the 2010-11 season in this category.
Opp. Scores Between 90-99		0-3	Lost 3	SDSU snapped a 24-game losing streak in the category by winning at TCU (3-3-12)
Opp. Scores 100+			Lost 9	The Aztecs are 0-3 in this category since the 1999-2000 season.
Wantan Blade	r 0	20.00	W 0	CDCH :- 10 2 :-
Wearing Black Wagning Alternate Plack (Pad We	5-2	32-20	Won 3	SDSU is 18-3 in last 21 and 75-51 in its last 126 in the black uniforms; Last worn at home: vs. UNLV (2-22-20)
Wearing Alternate Black (Red Wr	iiiig) Z-U	13-1	Won 3	Worn at San Diego, vs. Creighton, at CSU, at USU, at WYO, at Fresno State, at UNLY, at UNM, at AFA at Boise State, vs. UNLY, at NEV, at ASU, vs. SMC
Wearing Red Wearing White	13-2	<u>2-0</u> 54-10	Won 3 Won 10	Aztecs are 17-5 in their last 22 when wearing red since the start of 2010-11; Last worn: vs. Nevada (1-18-20) Last wore on the road at Fresno State (2-20-21); Last neutral: vs. Boise (3-6-20); 15-game win streak snapped vs. Utah State (3-7-20)
Wearing Retro White	13-2	3-1	Won 10	Last wore on the road at Fresho State (2-20-21); Last neutral: vs. Boise (3-0-20); 13-game win streak snapped vs. Utan State (3-7-20) Wore vs. USD and vs. No. 2/3 Kansas in 2015-16; vs. Alabama State, Wyoming, Air Force in 2016-17; vs. Georgia and California, USU, CSU in 2017-18
Wearing Retro White Shorts	5-0	<u>3-1</u> 5-0	Won 2 Won 5	Wore vs. USD and vs. No. 2/3 Kansas in 2015-16; vs. Alabama State, Wyoming, Air Force in 2016-17; vs. Georgia and California, USD, CSD in 2017-18 Debuted vs. Colorado State (1-4-21)
Wearing Camouflage	J-U	J-U	Lost 1	SDSU lost to No. 9/9 Syracuse (11-11-12)
Wearing Pewter Gray			Won 2	Uniforms mode its debut vs. USD (12-15-12): Also worn against UNLV (1-16-13), FS (2-9-13), BSU (3-13-13)
Wearing Turquoise	1-0	4-0	Won 7	Made its debut vs. Bakersfield (11-20-14); Also vs. SD Christian (11-18-15), vs. Savannah St. (11-28-16), vs. McNeese (11-17-17), Jackson St. (11-27-18),
				Tennessee State (11-25-19), UC Irvine (11-27-20)
On Monday	2-0	4-1	Won 3	Aztecs are 16-3 on Monday since the beginning of 2010-11. Last loss: vs. (1/1) Duke (11-19-18)
On Tuesday	1-0	16-5	Won 6	SDSU is 48-12 in its last 60 games played on Tuesday. Last loss: at Utah State (2-26-19)
On Wednesday	3-0	17-5	Won 10	SDSU is 32-9 in last 41 and 62-17 in its last 79 games played on Wednesday
On Thursday	5-1	12-2	Won 3	Aztecs played just 36 Thursday games since the start of the 2010-11 season.
On Friday	2-1	10-1	Won 1	SDSU is 32-6 in its last 38 games played on the day
On Saturday	4-2	27-15	Won 3	SDSU is 81-39 in its last 120 games played on Saturday. Seven-game win streak snapped vs. UNLV (2-22-20)
On Sunday	2-0	6-1	Won 6	The Aztecs have played only 27 Sunday games since the beginning of the 2010-11 campaign (19-8)
In November	2-0	20-4	Won 11	SDSU is 54-13 in November since the beginning of the 2010-11 campaign
In December	<u>2-0</u> 4-1	15-6	Won 1	The Aztecs are 59-15 in their last 74 games played in December. Last loss: vs. Brigham Young (12-18-20)
In January	7-3	24-10	Won 4	SDSU is 52-17 in last 69 and 68-21 in last 89 January games
In February	6-0	24-5	Won 8	SDSU is 51-18 in its last 69 games played during the month
In March		9-5	Lost 1	The Azters are 55-92 in their last 77 March games