# DIEGO STATE BASKETB

14 NCAA Tournament Appearances (7 times in last 11 years) • Record 12-Time Mountain West Conference Champion

Contacts: Mike May, Senior Associate AD of Communications and Media Relations (e-mail: mmay@sdsu.edu) • Richard Stern, Assistant Media Relations Director (e-mail: rstern@sdsu.edu)

#### LIVE COVERAGE

TV/Stream: FS1

Dan Hellie (play-by-play) Bill Herenda (commentary) Max Leinwand (producer)



#### Aztec Radio Network: 101.5 KGB / XTRA 1360

(pregame starts at 7:30 p.m. PT on XTRA) Ted Leitner (play-by-play) Jon Schaeffer (pre-half-post)



Live Stats: GoAztecs.com



#### SCHEDULE / RESULTS

Record: 13-4 | Home: 9-2, Away: 3-2, Neutral: 1-0 MW Record: 7-3 | Home: 5-1, Away: 2-2

Date	SDSU	Орр.	Opponent (TV/Stream)	Time/Results
N.25	rv/rv	22/21	UCLA (CBSSN)	W, 73-58
N.27	rv/rv		UC IRVINE (YurView CA)	W, 77-58
D.2	rv/rv		ST. KATHERINE (MWN)	W, 83-41
D.6	rv/rv		PEPPERDINE (YurView CA/MWN)	W, 65-60
D.10	24/rv	23/23	at Arizona State (FS1/FOX Sports GO	) W, 80-68
D.18	18/20		BRIGHAM YOUNG (CBSSN)	L, 62-72
D.22	rv/rv		#vs. Saint Mary's (CBSSN)	W, 74-49
J.2	rv/23		*COLORADO STATE (CBS)	L, 67-70
J.4	rv/rv	/rv	*COLORADO STATE (FS1)	W, 78-65
J.7	rv/rv		*NEVADA (CBSSN)	W, 65-60
J.9	rv/rv		*NEVADA (CBSSN)	W, 69-67
J.14	rv/rv		*at Utah State (CBSSN)	L, 45-57
J.16	rv/rv		*at Utah State (CBS)	L, 59-64
J.22	/rv		*at Air Force (FS1)	W, 98-61
J.24	/rv		*at Air Force (FS1)	W, 91-59
J.28	/rv		*WYOMING (FS1)	W, 87-57
J.30	/rv		*WYOMING (CBSSN)	W, 98-71
F.3	rv/rv		*at New Mexico (FS1)	Canceled
F.5	rv/rv		*at New Mexico (CBSSN)	Canceled
F.8			*SAN JOSE STATE (FS1)	8 p.m. PT
F.10			*SAN JOSE STATE (CBSSN)	8 p.m. PT
F.18			*at Fresno State (CBSSN)	TBA
F.20			*at Fresno State (CBSSN)	TBA
F.25			*BOISE STATE (FS1)	TBA
<u>F.27</u>			*BOISE STATE (CBSSN)	TBA
M.10			+MWT First Round (TBA)	TBA
M.11			+MWT Quarterfinal (TBA)	TBA
M.12			+MWT Semifinal (TBA)	TBA
M.13			+MWT Championship (TBA)	TBA

SAN DIEGO CHRISTIAN J.2 \*at UNLV **Postponed** \*at UNL\ **Postponed** 

# - Mott Athletics Center; San Luis Obispo, Calif.

\* - Mountain West Game

+ - Mountain West Championship Tournament (Thomas & Mack Center; Las Vegas Nevada) Date and times are subject to change

#### **GAME 18**

### No. rv/rv SAN DIEGO STATE AZTECS (13-4; 7-3 MW) vs. SAN JOSE STATE SPARTANS (5-11; 3-9 MW)

Mon., Feb. 8 • 8:10 p.m. PT (tip + possible 5 min slide) • Steve Fisher Court at Viejas Arena • San Diego, Calif.



#### **SAN DIEGO STATE**

Head Coach: Brian Dutcher Career Record: 86-30 (4th Season) Record at San Diego State: Same Record vs. SJSU: 5-0



## SAN JOSE STATE

SERIES INFORMATION

Overall:

In San Jose:

**Neutral Sites:** 

Head Coach: Jean Prioleau Career Record: 20-88 (4th season) Record at San Jose State: Same Record vs. SDSU: 0-5

Current Streak: San Diego State, W5

In San Diego: San Diego State leads, 28-8

Tied, 1-1

Last Meeting: SDSU, 59-57, 12-8-19

San Diego State leads, 41-35

San Jose State leads, 26-12

### **OFF THE TOP** (through games of Thurs., Feb. 4)

look at those teams and how they ended the season.

Having won four consecutive games by a combined 126 points, San Diego State returns to action to face San Jose State in a two-game series beginning Monday at Viejas Arena.



<u>Team</u>	<u>Season</u>	Final Record	Postseason
Kansas	2001-02	33-4	NCAA Final Four
Duke	1998-99	37-2	NCAA Runner-Up
San Diego State	2020-21		

- This marks the 77th all-time meeting between the Aztecs and Spartans with San Diego State owning a 41-35 advantage.
- San Diego State has won five encounters between the teams and 12 of the last 13 games in the series, including a 59-57 decision in the only meeting last season on Dec. 8, 2019 at Viejas Arena. Malachi Flynn made a three-point basket on the left wing with :00.9 remaining to lift the Aztecs to the victory.
- In San Diego State's school record 26-0 start last season, that contest against San Jose State was the only game decided by fewer than four points.
- In San Diego, the Aztecs own a 28-8 series advantage, with victories in all eight games played in Viejas Arena. San Jose's last win in San Diego over the Aztecs came on Feb. 27, 1997, 65-63, at the Sports Arena.
- The Aztecs metrics continue their upward trend following the four dominating victories. San Diego State rankings in the metrics after Thursday's games: 11th in the RPI, 17th in Sagarin Ratings, 19th in BPI, 23rd in the NET and 24th in KenPom. The NET ranking of No. 23 represents San Diego State's highest ranking this season (also ranked No. 23 on Feb. 4).
- Since Jan. 22, San Diego State national rankings include 1st in scoring margin (+31.5, Gonzaga is second, 28.5), 1st in points per game (93.5), 4th in field goal percentage (55.5), 5th in three-point field goal percentage (49.5) and 2nd in rebound margin (+18.0).
- San Diego State has shot 50 percent or better from the field in four straight games for the first time since December 6-22, 2012.
- The Aztecs have scored at least 87 points in four straight games, which is SDSU's second-longest streak in its Division I era (1970-71) and longest since a seven-game stretch from Jan. 16-Feb. 4, 1971.
- According to Kenpom, San Diego State's highest offensive efficiency rating against a Division I opponent in the 20 year history of the public ratings came last Saturday in the victory against Colorado State. The Aztecs posted a 149.4 figure against the Rams. San Diego State's three highest offensive efficiency games this season have come in its last four outings.
- San Diego State ran its win streak to four games with another dominating performance, defeating Wyoming, 98-71, at Viejas Arena on Jan. 30. The Aztecs shot 69.7 percent from the field, made 11-of-23 three-point field goals, and used a 35-20 edge on the glass to

#### DOMINANT

Postponed

San Diego State has won four straight conference games by at least 25 points. Below is a look at the seven occurances since the start of 1996-97 season.

School	No.	Seaso
San Diego State	4	2020-21
Texas Southern	4	2012-13
Belmont	4	2010-1
Kansas	4	2001-05
Stanford	5	1999-00
Duke	4	1998-99
Auburn	4	1998-99

#### CAREER 3FG PCT.

Below is a look at the active Division I career three-point field goal percentage leaders (min. 185 3FGM).

Rk.	Team	3FG	3FGA	Pct.
1.	Sam Hauser	282	640	.441
2.	Terrell Gomez	329	752	.438
3.	Justin Jaworski	233	545	.428
4.	David Jenkins Jr.	238	567	.420
5.	Jaheam Cornwall	208	498	.418
6.	Storm Murphy	206	494	.417
7.	Jordan Schakel	190	456	.417
8.	Corey Kispert	234	569	.411
9.	Ross Cummings	222	540	.411
10.	Jon Williams	187	460	.407

#### **HELLO OFFENSE**

Below is a look at San Diego State's offensive production the first 13 games of the season vs. the last thour contests.

First 13	Last 4
69.0	93.5
.434	.555
.364	.495
8.5	12.8
13.0	22.8
	69.0 .434 .364 8.5

## San Diego State Aztecs:

2020-21 Record: 13-4 (H: 9-2; A: 3-2; N: 1-0) 7-3 MW 12-Time MW Champions, 12 Postseason Berths in Last 15 Years

- SDSU has won at least 19 games in 15 straight seasons SDSU has advanced to postseason play in 12 of the last 14 seasons in which a champions was crowned (2006 NCAA, 2007-09 NIT, 2010-15 NCAA, 2016 NIT, 2018 NCAA)
- SDSU has won 42 of last 45 gms. when leading at the half.
- SDSU has won its last 44 of 45 when having a higher FG pct. SDSU is 11th nationally in winning percentage (.754) since

the beginning of the 2010-11 season.

- Since its founding in 1999, no men's basketball program has won more Mountain West championships (regular-season and tournament) than San Diego State's 12.
- Since 2006, SDSU's 11 appearances in its conference championship game are the second most in Division I.
- SDSU's 17 MW wins in 2019-20 are the most in MW history.

Keshad Johnson
Forward 6-7 210 So11

Oakland, Calif. (San Leandro HS)

FG 3FG FT PPG RPG APG 2020-21 4.5 3.6 1.2 .513 6/14 12/25 4.1 1.4 11/21 MW 4.4 3/7 Career Highs: Pts: 15, vs. Wyoming (1-30-21) | Rebs: 10, vs. Texas Southern (11-5-19) | Asts: 3, at Air Force (1-24-21)

Has 21 points in last 2 gms. (highest 2-game total of his 31 game career) on 8-of-11 FGs. Played in last 6 gms. after missing three previous games (shoulder)... Played 17+ minutes in five straight gms... Had 34 points last season and has 58 pts. this season... 27 rebounds in last 5 gms... Played in 31 career gms. (27-4)... Athletic, talented sophomore... Only scholarship member of the 2019 class... A four-star prospect by ESPN.

Adam Seiko

(SAY-coe) Guard, 6-3, 210 Jr.-2L Boston, Mass. (Sierra Canvon HS (Calif.))

RPG APG 2020-21 2.4 1.5 .414 .407 8/13 5.2 1.8 1.9 .450 0/3 MW 6.6 .462 Career Highs: Pts: 14. at Air Force (1-22-21) | Rebs: 5. 2x last vs. Saint Mary's (12-22-20) | Asts: 5, at Air Force (1-22-21)

Last 4 gms.: 40 pts., 9 asts., 9 rebs., 10-17 3FGs (58.8 pct.)... The 40 pts. in the last four games is the highest 4-game total of his 78-game career... 18 treys in his last 10 ams... Made a CH six FTs in comeback win vs. Pepperdine (12-6-20)... 15 gms. w/multiple treys (13-2)... Only 43 TOs in 1,096 career mins. (1 TO every 25.5 minutes)... 75.7 pct. of career FGs are threes (56-of-74)... Has a career 1.44:1 A/TO ratio

Terrell Gomez

(TUH-rel) Guard, 5-8, 165, Sr.-TR Los Angeles, Calif. (Middlebrooks Academy/CSUN)

RPG ΔPG 2020-21 8.2 1.4 .450 8.6 1.6 3.0 .385 .471 2/2 Career Highs: Pts: 33, vs. Pepperdine (11-12-19) | Rebs: 6 4x, last vs. UC Irvine (2-22-20) | Asts: 10, vs. UC Davis (2-1-18) Last 11 gms.: 9.0 ppg, 1.5 rpg, 3.1 apg, 1.2 spg, 27-55 3FGs (49.1 pct.)... Active NCAA ranks among DI players: 1,777 pts. (11th), 329 3FG (3rd), 43.8 3FG pct. (1st with at least 285 makes), 89.3 FT Pct. (1st, with at leat 200 FTM)... Made multiple treys in 15 of his last 21 games (52-of-110, 47.3 pct.)... Has 34 assists in last 11 games (3.1 apg)... Averaged 19.8 points, 2.5 rebounds, 2.3 assists in 32 games with CSUN in 2019-20.

Trev Pulliam Guard, 6-3, 180, Sr.-1L

(pull-EE-um) Bryan, Texas (Consolidated HS /Navarro College)

(shay)

RPG APG FT PPG FG 3FG 2020-21 5.2 3.1 3.1 .371 .222 11/17 4.7 3.5 3.2 .352 3/16 Career Highs: Pts: 18, at UNLV (1-26-20 | Rebs: 5, 5x, last at Air Force (1-22-21) | Asts: 7, vs. LIU (11-22-19)

Hit GW runner as time expired to lift SDSU past Nevada (1-9-21)... First SDSU GW shot at the buzzer since Jamaal Franklin (3-8-12)... Second in the MW with 2.21 A-TO ratio. Last 8 gms.: 41 pts... Streak of points in 18 consecutive games snapped at AFA... Leads the team in assists (53) this season... Played 20+ minutesin 16 of 17 games this season (did that 10 times all of last season).

**Lamont Butler** 

Guard, 6-2, 200, Fr.-HS Moreno Valley, Calif. (Riverside Poly HS)

RPG 2020-21 4.0 1.4 1.4 .500 5/14 13/18 1.7 1.8 .541 4/10 9/14 MW 5.3 Career Highs: Pts: 13, 2x, last vs. Wyoming (1-28-21) | Rebs: 4, 2x, last vs. Wyoming (1-28-21) | Asts: 6, vs. Wyoming (1-28-21)

Last 5 gms: 46 pts., 17 rebs., 17 asts., 10 stls... No double-digit scoring gms. in first 12 ams: 3 double-digit scoring ams. in last 5 (9.2 ppg)... 10 assists in last 2 ams... Scored g career-high 13 points, CH five steals and played 25 minutes in game at USU... One of only three Fr. this season to post 13-5 in those categories... Only SDSU player in the last 25 seasons to post a 13-5 game off the bench... One of seven players to play in all 17 gms.

## Keith Dinwiddie Jr.

Guard. 6-0. 185. Fr.-HS Los Angeles, Calif. (Fairfax Senior HS)

PPG RPG APG FG 2020-21 0.4 0.6 480 9/18 0/066 7.5 0.5 1.5 6/12 3/7 0/0 Career Highs: Pts: 13, at Air Force (1-22-21) | Rebs: 1, 2x, last at Air Force (1-22-21) | Asts: 2, at Air Force (1-22-21)

Among all DI players, his 33.0 pts./40 min, is 3rd (min, 40 mins.)... Has 33 points in 40 mins... Scored 12+ points in 2 of his 5 career games... 3-star recruit & a class of 2020's top-50 shooting guards nationally (#47) by Rivals.com... As a senior earned Western League MVP honors as well as co-POY for both the All-City Open Division & All-CIF LA City Section... As a junior, led team to LA City Section Open Div. championship, the #5 state & #22 national ranking.

## Matt Mitchell

Forward, 6-6, 235, Sr.-3L Riverside, Calif. (Roosevelt HS)

APG FT RPG 2020-21 15.5 5.2 2.2 .463 .421 830 15.6 6.4 2.5 .481 .500 .919 Career Highs: Pts: 35, vs. Brigham Young (12-18-20) | Rebs: 12, vs. New Mexico (2-11-20) | Asts: 9, vs. New Mexico (1-15-19)

MW POW (11-30-20)... Last 7 gms.: 15.9 ppg, 12-22 3FG, 31-34 FTs, 6.3 rpg... 7-of-12 3FGs (58.3 pct.) in last 3 gms... Became the third Aztec player to post 1,000 points, 500 rebounds, 200 assists and 100 steals (Winston Shepard, Trey Kell)... 26-2 in his career when he scores 15+ points... 1,318 career pts. (10th in school history)...15 assists in last 5 gms... 39 rebounds in last 6 gms... 10 straight games with a trey.

Che Evans

Forward, 6-5, 210, Fr.-HS Philadelphia Pa. (Neumann-Goretti HS)

APG 2020-21 0.6 0.3 3/8 1/4 1.0 0/0 MW 1.3 0.8 0.3 2/4 1/2 Career Highs: Pts: 3, at Air Force (1-22-21) | Rebs: 2, at Air Force (1-22-21) | Asts: 1, vs. Wyoming (1-30-21)

Played in seven games and 30 total minutes... CH 3 pts. and CH 2 rebs. at Air Force (1-22-21)... 4-start recruit by ESPN and Scout.com & 3-star talent by Rivals.com and 247Sports. com... A class of 2020's top-50 small forwards nationally by ESPN (No. 45), Rivals.com (No. 49) & 247Sports.com (No. 38)... Senior year, Neumann-Goretti posted a 24-4 record, 14-2 in conference play & won the Philadelphia Catholic League championship.

## Cade Alger

(AL-jer) Forward, 6-19, 190, RFr.-TR Ripon, Calif. (Ripon Christian HS/Seattle U)

3FG FT **PPG** RPG APG FG 2020-21 22 0.3 0.0 5/6 0/0 3/5 MW 3.3 0.5 0.0 5/6 0/0 3/5 Career Highs: Pts: 6, vs. Wyoming (1-30-21) | Rebs: 2, at Air Force (1-24-21) | Asts: -,

3FG

Has 13 pts. in last 4 gms... Scored his first career points on a dunk and subsequent free throw at Air Force (1-22-21)... Non-scholarship forward who spent 2019-20 as a redshirt at Seattle U... As a senior averaged 18.0 pts, 13.2 rebs & 3.0 assists & finished with more than 1,000-career points... Was named a first-team Front Row Preps All-Region and CalHiSports.com All-State performer as well as D5 Scholar AoY following senior campaign.

## Jordan Schake

Torrance, Calif. (Bishop Montgomery HS)

(SHACK-ull) Guard, 6-6, 200, Sr.-3L

PPG RPG APG FG FT 2020-21 3.8 1.2 .458 .440 886 13.7 .471 10/13 14.2 4.1 1.8 .485 Career Highs: Pts: 28, vs. Colorado State (1-4-21) | Rebs: 9 3x, last vs. CSU (1-4-21) | Asts: 4, vs. Wyoming (1-28-21)

MW POW (12-14-20)... Has a trey in all 17 games this season (48 total)... Has 184 career three-point field goals (5th in school history)... 41 rebs. in last 10 gms. (4.1 rpg)... 14 asts., 4 TOs in last 8 gms... SDSU is 37-5 in his career when he scores 10+ points... Made multiple 3s in 55 gms. (45-10) and 3+ treys in 30 games (27-3)... 12+ points in nine of last 14 games (14.2 ppg)... Scored more points last season (319) than first two seasons combined (313).

## Jared Barnett

Guard. 6-1. 145. So.-SQ Los Angeles, Calif. (Westchester HS)

PPG RPG **APG** 3FG 2020-21 0.3 0.2 0.5 1/2 0/0 0.5 1/1 0/0 0.5 0/0 0.0 Career Highs: Pts: 2, 2x, last vs. Wyoming (1-28-21) | Rebs: 1 vs. UC Irvine (11-27-20) | Asts: 1, 5x, last vs. Wyoming (1-30-21)

Non-scholarship guard... Played in six games this season, including the last four games... Appeared in 10 games last year w/ his lone bucket coming in the season opener vs. Texas Southern...Was named second-team all-conference as a HS senior after averaging 13 points six assists and three rebounds per game... Received academic honor roll recognition all four of years at Westchester High.

#### Joshua Tomaić (toe-MY-itch)

Forward, 6-9, 230, Sr.-TR Lanzarote, Spain (Canarias Academy/Maryland)

ΔPG 2020-21 0.8 3/16 14/20 4.6 3.3 497 MW 4.5 3.5 0.7 .432 1/7 12/17 Career Highs: Pts: 11, at Ohio State (1-11-18) | Rebs: 8, vs. Catholic Univ. (12-12-17) | Asts: 3, vs. UC Irvine (11-27-20)

> FG 3FG

FT

Last 3 ams.: 22 pts., 8-of-11 FGs., Last 14 ams: 65 pts., SH 10 points vs. Pepperdine (2nd career game with double digits)... Has more points this season (79) than last two season combined (26)... Career 55.3 percent FG shooter... Has more rebs. this season (56), than last season (8 in 16 games played)... Has 14 assists this season (had zero in 71 minutes last year)... Teams are 57-22 when he plays... Grad transfer from Maryland.

## Nathan Mensah

(MEN-suh) Forward, 6-10, 230, Jr.-2L Labadi, Accra, Ghana (Findlay Prep (Nev.))

2020-21 0.6 .612 0/3 .607 6.5 0.5 9.2 5.5 603 0/0 537 Career Highs: Pts: 18, vs. Saint Mary's (12-22-20) | Rebs: 15 at Arizona State (12-10-20) | Asts: 4, vs. San Jose State (3-2-19)

RPG APG Has 10+ points in five of his last nine games (last 9 gms: 9.8 pts., 5,7 rebs., 1.1 blks., 34-of-55 (61.8 pct.) FGs... Recorded 5th double-double with CH 18 pts., 13 rebs. & CH 6 blks. vs. SMC... Only SDSU player in last 25 seasons to produce a game with 18-13-6 in those categories... SDSU is 15-2 when he scores 10+, 29-6 when he has 6+ rebounds 9-0 when he has 10+ rebs.

## Aquek Arop

(ah-GWUK ah-ROPE) Forward, 6-6, 220, Jr.-2L Omaha, Neb. (Omaha South HS)

**RPG APG** 3FG 2020-21 5.0 2.5 0.8 .446 2/12 13/24 MW 5.0 16 0.3 14/23 1/4 6/9 Career Highs: Pts: 14, at Air Force (1-22-21) | Rebs: 6, 2x, last vs. Nevada (1-18-20) | Asts: 3, 4x, last vs. Pepperdine (12-6-20)

Missed last 2 games due to vertigo... Last 6 gms.: 33 pts., 13-21 (61.9 pct.) FGs, 3 blocks in 77 mins.... Has 65 points in his last 13 gms... For his career, averages 10.4 pts/7.5 rebs per 40 minutes played... 46-of-83 rebs since 2019-20 are on off. glass... Avg. 3.8 offensive rebounds per 40 minutes this season... Multiple offensive rebounds in eight of 13 games he has played... Has a 7-foot wingspan... Good mid-range game & deadly from 15 ft.

SCHE	EDULE/RESULTS		
Date	Opponent (Television/Stre	eam)	Note
<u>N.25</u>	UCLA (CBSSN)	W, 73-58	» SDSU defeats UCLA in consecutive games for the first time since 1940; It's the largest margin of victory vs. UCLA since 22 pt win on 12/1/1939
N.27	UC IRVINE (YurView CA)	W, 77-58	» San Diego State is 7-3 in home games against UCI and has won the last four meetings. This will be the first match-up since Dec. 13, 1997 in Irvine
D.2	ST. KATHERINE (MWN)	W, 83-41	» Aztecs improve to 2-0 all-time vs. USK; Average margin of victory in two win 62.5 points
D.6	PEPPERDINE (YurView CA)	W, 65-60	» Was the first meeting since a 61-58 SDSU win on Dec. 22, 1994; Aztecs have won the last four in a row and 9 of the last 16 in San Diego
D.10	at Arizona State (FS1)	W, 80-68	» San Diego State improves to 3-12 all-time in Tempe & are 2-6 in the last eight at ASU; Last SDSU victory at ASU before this win was on Jan. 7, 1978
D.18	BRIGHAM YOUNG (CBSSN)	L, 62-72	» The Aztecs are 17-19 all-time in San Diego vs. BYU, including 3-4 in the last seven
D.22	#vs. Saint Mary's (CBSSN)	W, 74-49	» San Diego State improves to 1-2 against Saint Mary's on neutral courts;
<u>J.2</u>	*COLORADO STATE (CBS)	L, 67-70	<u>»</u> SDSU has won six of the last seven meetings; 18-4 vs. Colorado State all-time in Viejas Arena
<u>J.4</u>	*COLORADO STATE (FS1)	W, 78-65	» Snaped CSU's 4-game win streak & avoided a season series sweep for the 17th time in the last 18 seasons. SDSU has 10 season sweeps during that span.
<u>J.7</u>	*NEVADA (CBSSN)	W, 65-60	» SDSU is 9-0 vs. Nevada at home in the MW era, including its sweep on this series, and is 11-1 all-time at home vs. the Wolf Pack
<u>J.9</u>	*NEVADA (CBSSN)	W, 69-67	Last year's results: W, 68-55 (1/18/20 at SDSU), W, 83-76 (2/29/20 at NEV)
<u>J.14</u>	*at Utah State (CBSSN)	L, 45-57	
<u>J.16</u>	*at Utah State (CBS)	L, 59-64	Utah State handed the Aztecs back-to-back losses for the first time in 48 games dating back to March 6 & 9, 2019
J.22	*at Air Force (FS1)	W, 98-61	SDSU is 23-17 lifetime in games played at USAFA; Aztecs are 6-2 in last eight visits to the Academy
<u>J.24</u>	*at Air Force (FS1)	W, 91-59	San Diego State's 37-point win (98-61 on Jan. 22) is the largest margin of victory in the 84 games between the two programs
J.28	*WYOMING (FS1)	W, 87-57	San Diego State has won 14 straight vs. the Cowboys at home, and is 30-11 all-time including 17-5 in Viejas Arena
<u>J.30</u>	*WYOMING (CBSSN)	W, 98-71	Last year's results: W, 72-52 (1/8/20 at WYO), W, 72-55 (1/21/20 at SDSU)
F.3	*at New Mexico (FS1)	Canceled	The 28-point win last season is SDSU's largest in The Pit in 42 all-time games, and became 1st MW team to win at UNLY and at UNM in consecutive
F.5	*at New Mexico (CBSSN)	Canceled	games. Last year's results: W, 85-57 (1/29/209 at UNM), W, 82-59 (2/11/20 at SDSU)
F.8	*SAN JOSE STATE (FS1)	8 p.m. PT	The Aztecs are 28-8 all-time vs. SJSU at home and 10-1 in their last 11, including seven in a row.
<u>F.10</u>	*SAN JOSE STATE (CBSSN)	8 p.m. PT	Last year's result: W, 59-57 (12/8/19 at SDSU)
F.18	*at Fresno State (CBSSN)	TBA	In games dating back to 1941, SDSU is 22-33 in Fresno, but in the 10 games since the Save Mart Center opened the Aztecs are 6-4
F.20	*at Fresno State (CBSSN)	TBA	Last year's results: W, 61-52 (1/1/20 at SDSU), W, 64-55 (1/14/20 at FS)
F.25	*BOISE STATE (FS1)	TBA	San Diego State broke a three-game winless streak at ExtraMile Arena with a 72-55 win last year
F.27	*BOISE STATE (CBSSN)	TBA	Last year's results: W, 83-65 (1/11/20 at SDSU), W, 72-55 (2/16/20 at BSU), W, 81-68 (3/6/20 AT MWT)
Mounta	iin West Men's Basketball Ch	ampionship (Th	iomas & Mack Center; Las Vegas, Nev.) (TBA)
M.10-13			» SDSU has advanced to the title game in 10 of the last 12 years
			» The Aztecs will be in search of their sixth Mountain West tournament championship
			» San Diego State has won tourney titles in 2002, 2006, 2010, 2011, 2018
			» SDSU is 34-16 all-time at the MW Championship, representing the best overall record in league history
			» San Diego State has won a Mountain West-high 12 conference crowns (regular season, tournament)
<u>J.2</u>	*at UNLV (TBA)	TBA	Aztecs 16-2 in last 18 vs. UNLV (any location); SDSU 10-1 in its last 11 games vs. UNLV at Thomas & Mack Center
4.4	* - IIIIII (TD 4)	TD 4	1 - 1 - 1 - 1 - 1 - 1 - 1 - 1 - 1 - 1 -

# - Mott Athletics Center, San Luis Obispo, Calif.; \* - Mountain West game. All times are local to the site. Games and times are subject to change. Purple indicates games which have been postponed.

Last year's results: W, 71-67 (1/26/20 at UNLV), L, 63-66 (2/22/20 at SDSU)

complete the two-game sweep of the Cowboys and defeat Wyoming for the 14th straight time at Viejas.

- Senior forward Matt Mitchell scored a game high 26 points in the victory on the strength of 4-of-7 shooting from beyond the arc and
  added five rebounds four assists and two steals. In the win, Mitchell moved pass Billy White and Steve Copp and into 10th place on the school
  all-time scoring list (1,318 points). He also became just the third player in school history to accumulate 1,000 points, 500 rebounds, 200
  assists and 100 steals.
- Senior guard Jordan Schakel reached double figures for a career-long tying fifth consecutive game with 10 points on Saturday. In his last
  four games, Schakel has connected on 14 of his 27 from three-point range (51.9 percent).
- Sophomore forward Keshad Johnson is coming off a career-high 15 points on 6-of-8 shooting from the field and 2-for-2 from beyond the
  arc. Since suffering a shoulder injury last month, Johnson has played in six consecutive games and has 21 points in his last two games (10.5
  ppg) on 8-of-11 field goals, 27 rebounds in his last five games (5.4 rpg)nine assists in his last four games (2.3 apg).
- Freshman guard Lamont Butler is playing the best basketball of his career. He has played 19 or more minutes in five consecutive games
  and after scoring no more than six points in the first 12 games of his career, he has scored 11 or more points in three of his last five games,
  including 11 points and four assists in the Saturday win over the Cowboys. In his last five games, he is averaging 9.2 points, 3.4 assists, 3.0
  rebounds and 2.0 steals. He has made 17-of-30 attempts from the floor (56.7 percent) during this stretch.
- Junior guard Adam Seiko, who scored eight or more points eight time in his first 74 career games, has now scored eight plus points in four
  straight games (10.0 ppg). During that stretch he is 10-for-17 from three-point range (58.8 percent). In addition he has nine rebounds in his
  last three games (3.0 rpg) and has nine assists and two turnovers in his last four contest

#### MATT MITCHELL PLACES HIS NAME AMONG THE GREAT AZTECS

Senior forward **Matt Mitchell** has one of the most well rounded games in Aztec history and on Jan. 30, versus Wyoming, he cemented his place in the record book. With his first two rebounds, the Riverside, Calif. native, became just the third player in program history to reach the career marks of 1,000 points (1,318 total), 500 rebounds (502), 200 assists (206) and 100 steals (112). He joins Trey Kell (2015-18) and Winston Shepard (2013-16) on the list.

If you remove steals from the equation, which became an official stat in the 1985-86 season, look at the 574 letterwinner in program history and then dig deeper into the 35 players who have scored at least 1,000 point in their careers, the accomplishment is even more impressive.

- Only 14 players have scored 1,000 points and grabbed 500 rebounds (including Mitchell, Kell & Shepard).
- Only nine players have scored 1,000 points and dished out 200 assists (including Mitchell, Kell & Shepard).
   Add the steals element back in:
- Only seven players have scored 1,000 points, dished out 200 assists and had 100 steals (including Mitchell, Kell & Shepard).

#### MEDIA RELATIONS

#### **MEDIA RELATIONS OFFICE**

Fowler Athletics Center 5302 55th Street, Suite 3014 San Diego, CA 92182 Office: 619.594.5547 Fax: 619.582.6541

#### **MIKE MAY**

#### Senior Associate A.D. of Communications and Media Relations

Coaching Staff Interviews E-Mail: mmay@sdsu.edu Office: 619.594.5547 Cell: 619.957.8372

#### RICHARD STERN

#### **Assistant Media Relations Director**

Student-Athlete Interviews E-Mail: rstern@sdsu.edu Office: 619.594.5548 Cell: 408.318.8111

#### STAY CONNECTED

- ► Athletics Website: goaztecs.com
- ► Twitter: @GoAztecs / @Aztec\_MBB
- ► Facebook: facebook.com/goaztecs
- ► Instagram: @goaztecs
- ► YouTube: youtube.com/goaztecscom

### SFRIFS VS. SAN JOSE STATE

Home (Vie)	as Arena) Event Center)		28-8 (8-0
Neutral (T	homas & Mack Center)		. 12-320 (3-4 1-1 (0-0
SDSU as Top	25 Team	2-0 (	H: 1-0, A: 1-0
rs. Top 25 S	SJSU Team		0-
MWC Era	C 1 C:	San Diego St	ate leads, 11-
Dutcher vs. Date SD	San Jose State	5-0 (	H: 3-U, A: 2-U <b>Scor</b>
1.2.76	San Diego (SA)	W	78-58
0.22.36	San Jose	L	32-34
0.23.36	San Jose	W	37-3
1.3.39	San Diego	W	38-33
<u>Л.4.39</u> Л.1.40	San Diego *San Jose	W L	57-26 27-4
л. 2.40	*San Jose	į	18-3
.20.41	*San Diego	L	27-4
.21.41	*San Diego	W	50-3
24.41 25.41	*San Jose *San Jose	L	48-53 37-4
1.23.41 1.2.42	*San Diego	W	35-3
л.3.42	*San Diego	W	40-3
Λ.4.42	*San Diego	L	45-46
N.5.42	*San Diego	W	66-47
.11.46 .12.46	San Jose San Jose	W L	40-35 40-5
22.46	San Diego	W	54-4
23.46	San Diego	W	47-3
.13.47	*San Jose	L	25-4
17.47	*San Diego	W	42-3
:9.48 Λ.1.48	*San Diego *San Jose	L	39-5: 49-6
.7.49	*San Diego	2ot-L	52-5
5.49	*San Jose	L	55-6
.13.50	*San Diego	L	52-60
17.50	*San Jose	<u>L</u>	48-59
23.51 24.51	San Jose San Jose	L L	37-66 46-56
29.52	San Diego	Ĺ	53-64
Л.1.52	San Diego	W	61-6
27.53	San Jose	L	54-60
28.53	San Jose *San Jose	L L	61-77
<u>.28.55</u> ).19.55	San Diego	W	46-59 57-50
1.58	San Jose	ï	60-6
).12.58	San Diego (PO)	W	63-5
.31.59	San Jose	L	39-4
.30.60	San Jose *San Diego (PG)	L W	52-57 95 7
.31.70 :14.70	*San Jose	W	85-74 85-74
.29.71	*San Jose	W	102-8
12.71	*San Diego (PG)	W	115-10
.29.72	*San Jose	ot-L	63-6
.19.72 .6.73	*San Diego (PG) *San Jose	W L	80-73 50-55
17.73	*San Diego (PG)	W	76-7
.10.74	*San Jose	L	69-8
Λ.2.74	*San Diego (PG)	W	73-7
8.75	*San Jose	L	73-7
:13.75 :5.76	*San Diego (PG) *San Jose	W W	95-73 73-7
14.76	*San Diego (PG)	ï	74-8
Л.6.76	N-Stockton (SF) (PC)	W	67-6
.22.77	*San Diego (PG)	W	88-88
24.77	*San Jose	W	73-6
<u>л.5.77</u> .14.78	N-Anaheim (SF) (PC) *San Jose	L W	74-7: 68-6
23.78	*San Diego (SA)	W	81-7
1.97	*San Jose	ï	72-7
27.97	*San Diego (SA)	L	63-6
.29.98	*San Diego (CA)	W	88-7
.30.99	*San Jose *San Jose (d)	<u> </u>	66-74 57-81
.30.99 :27.99	*San Diego (CA)	W	57-6. 75-7:
.22.14 7	*San Jose	W	75-5
25.14 13	*San Diego (VA)	W	90-64
21.15	*San Jose *San Diego (VA)	W	74-50

- Only six players have scored 1,000 points, grabbed 500 rebounds and had 100 steals (including Mitchell, Kell & Shepard).
- In the now 100 year of Aztec basketball and 574 letterwinners, only three players have scored 1,000 points, grabbed 500 rebounds, dished out 200 assists and had 100 steals...Matt Mitchell, Trey Kell & Winston Shepard.

#### **MORE MITCHELL**

Senior forward Matt Mitchell has not only placed his name among the legendary Aztecs by becoming the third player in program history to score 1,000 points, grab 500 rebounds, dish out 200 assist and have 100 steals, but he name is all over the San Diego State career, single season and freshman record books.

- On the career lists, he ranks in the top-20 of 17 categories, in the top-15 of 13 categories & in the top-10 of eight categories.
- On the single season lists, he ranks in the top-20 of three categories, in the top-10 of two categories & in the top-5 of one category.
- On the freshman list, he ranks in the top-10 of ten categories & in the top-5 of three categories

#### 30 TO THE THIRD POWER

In its games at Air Force (Jan. 22 & 24) and against Wyoming (Jan. 28), San Diego State ripped off three consecutive conference victories, each by at least 30 points. It was just the 10th time that a Division I school has done that in the last 25 seasons.

Below is a look at those occurrences at how those teams have ended the season.

Rk.	Program	Season	No.	Final Record	Postseason
1.	Belmont	2010-11	4	30-5	NCAA, Second Round
2.	San Diego State	2020-21	3		•
	Utah State	2020-21	3		
	Gonzaga	2017-18	3	32-5	NCAA, Regional Semifinal
	Texas Southern	2012-13	3	17-14	, •
	Belmont	2012-13	3	26-7	NCAA, Second Round
	Texas Southern	2011-12	3	15-18	•
	Louisville	2004-05	3	33-5	NCAA, Final Four
	Louisville	2003-04	3	20-10	NCAA, First Round
	Duke	2001-02	3	31-4	NCAA. Regional Semifinal

#### CALIFORNIA DREAMIN' FOR SDSU...CALIFORNIA NIGHTMARE FOR IN-STATE OPPONENTS

- San Diego State opened the 2020-21 season hosting three Division I in-state foes in UCLA, UC Irvine, and Pepperdine, and on Dec. 22
  played Saint Mary's in a neutral site game, defeated each, and is scheduled to play a total of eight regular-season games against California
  Division I schools
- Since the start of the Coach Dutcher era (1999-2000), the Aztecs are 111-33 (.771) against 24 of the other 25 current Division I schools
  in California (SDSU has not played Cal Baptist), and have a winning record against all but three of those 24 opponents.
- In the last 82 home games against the those same 24 opponents, and also starting in 1999-2000, San Diego State is 72-11 (.866).
- In program history against the 24 schools, the Aztecs are 445-323 (.579) overall, and SDSU has a winning record against 19 of those 24 programs.

#### **HOME COURT ADVANTAGE**

San Diego State has advanced to the NCAA tournament seven of the last 10 seasons in which a national championship has been crowned, and has an NIT national semifinalist appearance as well during that span. One reason for the success is that Viejas Arena is a very tough place for opponents. Since the start of the 2009-10 campaign, and entering this season, San Diego State has the 11th-highest winning percentage in the country, amassing a 167-22 home record, winning 88.3 percent of its home games during that span.

With the 2020-21 season underway here are a few of the categories to keep an eye on.

- In its last 193 home games, San Diego State has compiled a 169-24 mark, including a 80-10 record against non-conference competition at Viejas Arena.
- Since the start of the 2012-13 campaign, the Aztecs are 122-19 at home, including a 55-9 record in non-conference home contests during that stretch (44-7 against non-top 25 non-conference foes).
- The Aztecs are 51-10 in their last 61 non-conference home games.

#### **MORE HOME COOKING**

- San Diego State is 30-4 in its last 34 home games dating back to Jan. 1, 2019.
- The Aztecs are 27-3 in its 30 Mountain West Conference home games since Jan. 24, 2018.
- SDSU is 16-6 in conference home openers since joining the Mountain West prior of the 1999-2000 season.
- San Diego State ended the 2019-20 season 14-1 at home, with an average scoring margin of +16.0. Of the 15 home games, 12 were
  decided by at least nine points. In SDSU's first five home games this season, its margin of victory has been 20.3 points.
- Last season's 13-game home court win streak, snapped on Feb. 22, 2020, was tied for the eighth-longest in school history and longest since the school-record 29-game win streak from Nov. 20, 2013 and ended Feb. 28, 2015.
- San Diego State has never had an undefeated home season as a Division I program. The last time the Aztecs made it through the home
  portion of the schedule unscathed was 1966-67. That season, San Diego State went 16-0 at home en route to a 24-5 record. In the Division
  I era, SDSU has ended the home portion of its schedule with a single loss on seven occasions (1977-78, 2009-10, 2010-11, 2012-13,
  2013-14, 2014-15 and 2019-20).

#### **REWIND, THE 2019-20 SEASON**

- San Diego State is coming off a magical season that saw the Aztecs win their first 26 games of the season en route to a 30-2 record, a
  Mountain West Conference regular season title (record 12th league crown) and a climb to No. 4 in the Associated Press poll for five weeks
  before ending the campaign at No. 6. SDSU was the only team in the nation not to lose a road game in 2019-20, finishing the year 11-0
  away from Vieias Arena.
- The USA Today National Coach of the Year last year, Brian Dutcher begins his fourth season at the helm of the San Diego State men's
  basketball program. He has an overall record of 85-30 in three-plus seasons and has led SDSU to the conference championship game in
  each of his three seasons. In 2018, he was the only first-year coach to lead his team to the NCAA tournament and in 96 previous seasons of
  Aztec basketball, no head coach had won more games and/or won a conference title in his first year until Dutcher accomplished the feat.

- In addition, Dutcher is the first Aztecs' men's basketball coach to win 20+ games in each of his first three seasons.
- Dutcher welcomes back three returning starters in seniors forward Matt Mitchell (12.2 pts., 4.8 rebs., 1.7 asst. in 2019-20) and guard Jordan Schakel (10.0 pts., 3.4 rebs, 43.6 percent three-point shooting) and junior forward Nathan Mensah (6.9 pts., 6.8 rebs., 1.6 blks.). Mitchell and Schakel played in all 32 games (Mitchell started the final 19 and Schakel started 31) with Mensah appearing 13 times, all starts, before in injury prematurely ended his season.
- The Aztecs are picked to finish in first place in the preseason poll of the Mountain West media. SDSU has finished either first or second in
  the Mountain West preseason poll in each of the last seven years. It is also the 12th time in the last 16 seasons San Diego State has been
  picked first or second in the poll. All 12 times, additionally, have occurred in the last 16 years.

#### A WHALE OF A HALF VS. WYOMING

With its 63 points in the first half against Wyoming (1/28), the Aztecs tied the record for most first half points in a Mountain West game in league history, matching Wyoming in a game against UNLV on Jan. 31, 2000.

- The 63 first half points are the most for the Aztecs since also scoring 63 against Saint Katherine on Dec. 27, 2013.
- The 63 first half points are the most by any Division I team in a conference game this season.
- The 33-point first-half lead (63-30) was SDSU's sixth-largest lead at the half since the 1996-97 season. Two of San Diego State's six largest
  leads at the half have come in the last week (also last Friday (Jan. 22) at Air Force where SDSU led by 36 at 52-16).
- The 33-point first-half lead is tied for the fourth-largest lead at the half in a Mountain West game in league history. SDSU has two of the
  largest first half leads, each of which have come in the last week (also last Friday (Jan. 22) at Air Force where SDSU led by 36 at 52-16).

#### OFFENSIVE EXPLOSION AT AIR FORCE

In its two games at Air Force two weeks ago, the Aztecs totals 189 total points (98 points on Jan. 22 & 91 points on Jan. 24).

- The 98 points on Jan. 22 equals the most by an Aztec team in a Mountain West game (also at TCU on March 3, 2012).
- The 98 points on Jan. 22 are the most in a game for SDSU since it totaled 99 against Cal State Dominguez Hills on Dec. 12, 2018.
- The 189 point total are the most by SDSU in successive games since it totals 189 points against Cal State Dominguez Hills on Dec. 12, 2018
  (99 pts) and 90 points versus Brigham Young on Dec. 22, 2018. The team also recorded 189 points in back-to-back games with 118 points
  on Dec. 27, 2013 versus St. Katherine and 71 points at Colorado State on Jan. 1, 2014.
- The 189 points are the most by an Aztec team in back-to-back Mountain West games (since 1999-00).
- The 189 points are the most against a single Mountain West opponent in a two-game regular season series.

#### OFFENSE CONTINUES TO BLISTER THE OPPOSITION AGAINST WYOMING

In its two games against Wyoming last week, the San Diego State offense stayed red hot.

- In its two games the Aztecs totaled 185 points (98 points on Jan. 28 & 87 points on Jan. 30).
- The 98 points on Jan. 28 matched a team record for points in a Mountain West game (equaled from a game six days prior and at TCU on March 3, 2012).
- In the series sweep, San Diego State outscored the Cowboys, 185-128 and the Aztecs also shot 57.9 percent from the field (70-for-121), including 50 percent from 3-point range (22-for-44).
- The Aztecs outscored Wyoming, 80-32, in the paint tonight.
- SDSU outscored the Cowboys, 29-14, off turnovers over the two games.
- San Diego State's bench outscored Wyoming's 78-44 in the series sweep.
- The Aztecs played 14 players in each game of the series and had 10 in each game score at least two points.

#### **BUTLER HAS A NIGHT IN LOGAN**

True freshman guard Lamont Butler had a breakout game at Utah State on Jan. 16

- Butler set season-highs with 13 points, the first double digit scoring effort of his college career, 5 assists and 25 minutes.
- Butler's 13 points are the most by an Aztec true freshman, since Matt Mitchell's 17 points at Air Force on Feb. 21, 2018.
- Nationally, Butler is one of three freshmen this year to record at least 13 points and have five steals in a game.
- Butler is one of three Aztec true freshmen since the start of the 1996-97 season to record at least 13 points and 5 steals in a game (other are Kyle Spain & Richie Williams in 2005-06).
- Butler is the on player to compile at least 13 point and 5 rebounds off the bench for SDSU, regardless of class in the last 25 years.

#### **NEW MEXICO SERIES CANCELED**

The Mountain West Conference officially announced on Wednesday, Feb. 3, that the two-game, men's basketball series between San Diego State and New Mexico, scheduled to be played that day and Friday, Feb. 5, has been canceled. The series, which was to be played in the Rip Griffin Center on the campus of Lubbock Christian University in Lubbock, Texas, will not be rescheduled.

#### **AMONG THE MOUNTAIN WEST'S BEST**

 $San\ Diego\ State\ is\ pacing\ at\ an\ elite\ level\ in\ the\ Mountain\ West\ in\ games\ played\ through\ Jan.\ 31,\ 2021.$ 

- The Aztecs lead the conference in scoring defense (61.0 ppg), three-point field goal percentage (.397), turnovers forced (15.65/g), total steals (136), and steals per game (8.0).
- SDSU ranks second in turnover margin (+3.3/g), three-point field goals made (162), three-point field goal attempts (408), winning
  percentage (.765), assists (260), and scoring margin (+13.8).
- The Aztecs are third in the Mountain West in assist-to-turnover ratio (1.24:1), assists per game (15.3), field goal percentage (.465), field goal percentage defense (.400), and rebound margin (+4.6).

#### TOP-25 FACTO

- From the start of the 2010-11 season to the week of Dec. 20, 2020, San Diego State's 83 appearances in the AP poll are the most of any
  school in California and which also ranks as the 21st most nationally. The California program with the second most appearances in that
  time frame is UCLA with 45 and Saint Mary's 39 are the third most. Other than those three, no other men's basketball team in California
  has appeared in the AP poll more than 12 times.
- The Aztecs have receiving votes in each poll from the outset of the 2020-21 season and first appeared in the AP poll, at No. 24, on Dec.
   7, moved up to No. 18 last week and made its debut in the Coaches poll last week, as well, at No. 20.

SERIES V	VS. SAN JOSE STATE	(continued)	
F.21.16	*San Jose (d)	W	78- <u>56</u>
J.10.17	*San Diego (VA)	W	76-61
<u>F.7.17</u>	*San Jose	L	71-76
J.9.18	*San Diego (VA)	W	85-49
<u>F.24.18</u>	*San Jose	W	71-59
F.2.19	*San Jose	W	67-56
M.2.19	*San Diego (VA)	W	84-56
D.8.19	*San Diego (d) (VA) (:	:00.9)W	59-57

d - day game, N - Neutral site, SA - Sports Arena, PG - Peterson Gym, CA - Cox Arena, VA - Viejas Arena, SF - Semifinal, PO - Poinsettia Tournament, PC - PCAA Tournament, \* - Mountain West game. 0:00 - Time remaining when winning shot was made in the final 10 seconds. The number to the left of the location denotes AP national ranking at game time.

#### AZTEC COACHING STAFF

#### **HEAD COACH**

### **BRIAN DUTCHER**

- 4th season as head coach (86-30 record)
- ♦ 22nd year at SDSU
- ♦ 1989 NCAA champion
- ♦ 3 NCAA title game appearances
- ◆ 17 NCAA tournament appearances
- ◆ 12-time Mountain West champion
- ◆ 2020 USA Today National Coach of the Year
- ◆ 2020 MW Coach of the Year (coaches & media)
- ◆ 2020 NABC District 17 Coach of the Year
- ◆ 2020 USBWA District IX Coach of the Year

#### **ASSISTANT COACH**

#### DAVE VELASQUEZ

- ♦ 19th season at San Diego State, 8th as AC
- Started as a student manager in 2002-03, then head manager, walk-on, scholarship athlete, director of player development and now AC

#### **ASSISTANT COACH**

#### **CHRIS ACKER**

- ◆ 2nd season with San Diego State
- ♦ 6th year as a Division I AC
- ♦ Was 92-9 in six years as HC at Citrus College in Los Angeles
- ♦ Won a state title w/ Citrus College in 2008
- Played professionally in both internationally and domestically

#### **ASSISTANT COACH**

#### **JAY MORRIS**

- ▶ 3rd season at San Diego State
- ♦ 9th season as a Division I AC
- ♦ Has averaged 19.6 wins per year as an AC

### 2020-21 MW STANDINGS (through 2/4/21)

	Co	nferen	ice	Overal	I
	W	L	Pct.	W L	Pct
Boise State (rv/rv)	10	1	.909	14 2	.875
Utah State	11	2	.846	14 5	.737
Colorado State	10	3	.769	13 4	.765
San Diego St. (rv/rv)	7	3	.700	13 4	.765
Nevada	7	5	.583	12 7	.632
Fresno State	5	7	.417	7 7	.500
UNLV	3	5	.375	6 9	.400
Wyoming	4	7	.364	10 8	.556
San Jose State	3	9	.250	5 11	.313
Air Force	2	10	.167	4 12	.250
New Mexico	1	11	.083	5 11	.313

#### 2020-21 MW PREDICTED ORDER OF FINISH

Place	Team	Points (1st place votes)
1.	San Diego State	211 (14)
2.	Boise State	188 (4)
3.	Utah State	177 (2)
4.	UNLV	160
5.	Colorado State	141
6.	Nevada	114
7.	New Mexico	106
8.	Fresno State	93
9.	Wyoming	59
10.	Air Force	39
11	San Jose State	32

#### 2020-21 MW PRESEASON AWARDS

#### Preseason All-Conference Team

#### Matt Mitchell, Sr., F, San Diego State

Derrick Alston Jr., Sr., G, Boise State Isaiah Stevens, So., G, Colorado State Bryce Hamilton, Jr., G, UNIV Neemias Queta, Jr., C, Utah State

#### Preseason Player of the Year

Derrick Alston Jr., Sr., G, Boise State

#### **Preseason Newcomer of the Year**

David Jenkins, Jr., G, UNLV

#### Preseason Freshman of the Year

Nick Blake, G, UNLV

#### SERIES HISTORY VS. MOUNTAIN WEST

#### VS. CURRENT MEMBERSHIP

	All-Time	MWC*	
School	W-L	W-L	Streak
Air Force	61-24	31-14	Won 5
Boise State	15-7	14-7	Won 4
Colorado State	46-42	34-15	Won 1
Fresno State	64-56	10-8	Won 2
<u>Nevada</u>	21-6	16-3	Won 5
New Mexico	42-48	25-22	Won 2
San Jose State	41-35	11-1	Won 5
UNLV	37-37	33-20	Lost 1
Utah State	13-8	13-5	Lost 3
Wyoming	46-41	28-17	Won 5
TOTALS	386-304	215-112	Won 4

<sup>\* -</sup> includes Mountain West Conference tournament games

- Dec. 10's game was the second time San Diego State has played a ranked Arizona State team. The previous match-up came on Nov. 18, 2008 in Tempe. The No. 15 Sun Devils defeated SDSU 59-52.
- San Diego State joins Gonzaga, Kansas, Missouri and Villanova as the only teams with two victories this season against AP Top 25 teams.
- Head coach Brian Dutcher has a 7-4 record against top-25 competition, with the two most recent victories coming in the team's 2020-21 season opener, a 73-58 victory over No. 22 UCLA and its 80-68 win at No. 23 Arizona State.
- San Diego State spent 15 consecutive weeks in the AP Top-25 Poll last season, the program's third longest single season consecutive week
  streak trailing the 2010-11 squad which spent 19 straight weeks and the 2013-14 team which was spent 16 consecutive weeks ranked
  in the top-25
- San Diego State's longest consecutive streak of weeks being ranked in the AP Top-25 is 22 straight polls (Dec. 2, 2013 to Dec. 15, 2014).
- Reaching No. 4 in the 2019-20 season, the Aztecs spent five weeks there establishing program records for consecutive weeks at that
  ranking and for the most weeks, in a season, at that rank.
- The Aztecs debuted at No. 25 on Dec. 9, 2019 and then went to 20 to 15 to 13 to 7 to 7 to 4 to 4 to 4 to 4 to 4 to 5 to 5 to 6 and finished at No. 6.
- San Diego State entered the top-25 in both the AP and Coaches polls on Dec. 9, 2019 at No. 25 and No. 24, respectively. It was the first time since Feb. 23, 2015, the team had been ranked in the AP poll.
- In total, the Aztecs have appeared in the AP Poll for 82 weeks, and all have come since the start of the 2010-11 campaign, which is tied
  for the 19th most appearances in the poll during the last 10 seasons.
- Prior to the 2019-20 season, the last time the Aztecs had been ranked in the Coaches Poll was March 9, 2015.
- Prior to last season, the Aztecs had been ranked in the top-5 of the AP poll four times. In 2019-20 they were ranked in the top-5 10 straight weeks.

#### **DUTCHER KEEPS THE BALL ROLLING ON**

Brian Dutcher has been on The Mesa for 22 seasons, 18 of them as the top man on San Diego State Hall of Fame Head Coach Steve Fisher's bench. In that time he experienced 386 victories, 10 Mountain West titles and helped the Aztecs to 13 postseason tournaments, including eight NCAA appearances and a pair of Sweet 16 berths (2011, 2014).

- Since his ascension to the top job prior to the 2017-18 season, he has captured two more Mountain West crowns and guided his team to
  the championship game in the league tournament three times.
- In his inaugural campaign, in 2017-18, he was the only first-year Division I head coach to guide his team to the NCAA Tournament.
- He is the only head coach in program history to win at least 20 games in each of his first three seasons.
- His 73 wins in his first three seasons are a program record for victories in a coach's first three campaigns.
- His 86 wins to date are the most of any first time head coach who started at his current institution at the start of the 2017-18 season. His 2019-20 team was arguably one of the best in program history:
- They opened with a 26-game winning streak, a program record and the longest streak in Division I last year, and were the last unbeaten team in the nation for all or part of 39 days.
- Spent 15 weeks ranked reaching No. 4 in both national polls, and remained there for a program-record five weeks, before finishing at No. 6.
- Went 17-1 in Mountain West action, a MW record for league wins, and opened with 15 straight MW victories, also a MW conference record.
- Finished with a 30-2 mark; the third most wins in program history and its two losses are the fewest for an SDSU team in its DI era (since 1970-71).
- The Aztecs were the only team to end the regular season with just one loss (28-1) and were one of three teams (Gonzaga & Dayton) to
  end the year with two losses.
- San Diego State's two losses came by a combined six points and 23 of its 30 wins came by 10 points or more.
- Following the 2019-20 season, Dutcher was named the USA Today National Coach of the Year, the NABC District 17 & USBWA District IX
  Coach of the Year, the Mountain West Coach of the Year (by votes of both the media and coaches) and was one of four finalist for the 2020
  Werner Ladder Naismith Men's College Coach of the Year Award.

#### **PLAYER TIDBITS**

Senior Forward Matt Mitchell

Overall: 15.5 points, 5.2 rebounds, 2.2 assists, 46.3 FG%

Mountain West Player of the Week (Nov. 30)

**Preseason All-Mountain West** 

Julius Erving Small Forward of the Year Preseason Watch List

Julius Erving Small Forward of the Year Midseason Final 10

- In the Nevada series, he averaged 20 pts & 9 rebs, and went 20-of-21 from the line in the two games.
- His 1,313 career points are No. 10 on the SDSU all-time scoring list and rank 68th among active players in Division I.
- With 20 points and 10 rebounds vs. Nevada (1/7), notched the second double double of his college career.
- Competed in 100th collegiate game of his career in the 2020-21 season opener vs. No. 22/21 UCLA (11/25) where he led the team w/15
  pts (SDSU is 24-2 when he scores at least 15 pts in a game).
- His 35 points vs. Brigham Young (12/18) are a career-high, the most in the Mountain West against Division I opposition this season, and the most since Malachi Flynn scored 36 at Nevada (2/22/20).
- His 35 points against Brigham Young are the T-20th-most single game total this season against a Division I opponent.
- Is the only Aztec to score in double digits in every game in which he has appeared this season.
- 12 free throws and 15 free throw attempts at Arizona State leads the team and the MW for a single game this season.
- In the MW is No. 9 in scoring (15.5/g), No. 5 in free throw percentage (.830) and No. 18 in rebounds (5.20/g).
- Nationally, among top-100 rankings is No. 24 Free Throws (73) and No. 48 free throw attempts (88).
- Has scored in double figures in 30 of his last 34 games and in those 30 games is averaging 16.1 points.
- In his career (114 games) he has reached double figure scoring 72 times & in those games SDSU has a 55-17 record.
- His 114-career games rank No. 55 among active players in Division I.
- Ranks in the top-20 of the San Diego State career record book in 17 statistical categories, is in the top-15 in 13 and in the top-10 in 8.
- Versus Wyoming (1/30) became the third player in program history (100 years) to compile 1,000 points, 500 rebounds, 200 assists and 100 steals. (Trey Kell & Winston Shepard).

#### Senior Guard Jordan Schakel

Overall: 13.7 points, 3.8 rebounds, 1.2 assists, 45.8 FG%

Mountain West Player of the Week (Dec. 14)

- Totaled career-bests w/28 points, including 8 three pointers vs. Colorado State (1/4) and has 15 or more points in seven of 15 games this season and has reached double figure scoring in 10 games this year.
- Recorded a then career-high 25 points in the team's victory at No. 23 Arizona State
- For his career, when he scores in double figures the Aztecs are 37-5 and are 15-1 in games in which he scores at least 15 points.
- His .417 (190-of-456) career three-point shooting percentage ranks No. 25 among active players in Division I, but among those that have
  made at least 190 threes he ranks No. 8.
- Ranks No. 2 in the program in career FT percentage (.8561), No. 2 in 3FG percentage (.4166) & No. 5 in three-point FGs (190).
- Has 55 games with multiple threes and SDSU is 45-10 in those contests.
- Nearly 70 percent (.683) of his career hoops (190-of-278) are from the bonus distance & this year 48-of-77 (.623) buckets are trevs.
- Has played 2,438 career minutes and committed just 55 turnovers (0.90 turnovers per 40 minutes played) and has a 1.6:1 career assist-to-turnover ratio.
- Has reached double figure scoring in 32 of the last 49 games after reaching that plateau just 10 times in the previous 61 games.
- At Utah State (1/16) made four two-point buckets and one three pointer. It marked just the eighth time, in 106 career games, that he made
  three or more two-point buckets more than three-pointers. It was the second time this season (other vs. Pepperdine on Dec. 6).
- Nationally, among the top-100 rankings is No. 21 in three-point FG (48), No. 22 in three-point FG percentage (.440), No. 44 in three-point FG per game (2.82/g), & No. 46 in three-point FG attempts (109).
- In the Mountain West, ranks No. 1 in three-point FG percentage (.440), No. 2 in three-point FGs (2.82/g), and No. 15 in scoring (13.71/g).
- His 8 three pointers against Colorado State (1/4) are the most in a game among all Mountain West performers this year.

#### **Junior Forward Nathan Mensah**

Overall: 9.6 points, 6.5 rebounds, 1.5 blocks, 61.2 FG%

- Reached double figure scoring in four straight games (from Jan. 4 through Jan. 14), the longest such streak in his career, averaging 13.8
  pts (63.6 percent), 7.5 rebs. & 2.0 blocks
- Averages 12.2 rebounds per 40 minutes played for his career (387 rebs in 1,269 minutes).
- Set career-highs with 18 points and 6 blocks vs. Saint Mary's (12/22).
- Established a then career-high with 17 points and a career-best 15 rebounds at No. 23 Arizona State (12/10).
- Defensive stopper on the back line who can erase mistakes by perimeter defenders.
- Ranks No. 10 on the program's career blocked shots list (87).
- Has recorded six, three, three and three blocks in 4 of the last 7 games (at No. 23 Arizona State, vs. Brigham Young, vs. Saint Mary's &
  Colorado State-1/4) and is one of two players in the MW, this year, to have four games of at least three blocks.
- Is one of six players this season to record at least three blocks, 17 points and 15 rebounds in a game this year (at No. 23 Arizona State).
- He became the first Aztec player in at least 25 seasons to produce a game with at least 18 points, 13 rebounds and six blocked shots (vs. Saint Mary's). He is one of just two players to do it in Division I basketball this season (also: Charles Bassey, Western Kentucky).
- Led the nation in 2019-20 with a .617 field goal percentage among player who appeared in no more than 13 games and were on the court for at least 20 minutes per game.
- In 34 games in his freshman season (2018-19) he had four double digit rebounding games. In his last season in 14 games he had three, including a then career-high 12 boards vs. San Jose State (12-8-19) and twice this season (at Arizona State & vs. Saint Mary's).
- In 13 games this year, he is shooting a team-best .593 (51-of-86) from the floor and has attempted the first three three-pointers of his
  career
- Played the first 13 games in 2019-20 before an injury ended his season, but in that time he upped his rebounds and points per game from
  his freshman to sophomore season from 5.5-to-6.8 and 5.6-to-6.9, respectively. In Mountain West games the improvement was even more
  stark; rebounds went from 5.8-to-9.5 and points from 6.1-to-9.0.
- His 1.36 career blocks per game ranks No. 49 among active Division I players.
- Had a streak of 11 straight games with at least one block, from Dec. 2, 2020 to Jan. 16, 2021, which equaled his career-best streak from Nov. 13-Dec. 28, 2019.

#### Senior Guard Terrell Gomez

Overall: 8.2 points, 1.4 rebounds, 2.7 assists, 40.8 FG%

- Scored a season-high 19 pts vs. Colorado State (1/2).
- Grabbed a season-best 5 rebounds vs. Nevada (1/9).
- A grad transfer from CSUN with one year of eligibility: first-team All-Big West (2018-19 & 2019-20), was the 2017-18 Big West Freshman
  of the Year and is one of the elite scorers in the nation.
- Nationally, among active career leaders, ranks No. 2 in free throw percentage at .893, No. 2 in three pointers (329), No. 6 in three-point FG attempts (752) and No. 11 in scoring with 1,777 points.
- Since the start of the 1996-97 season, was only the second player in college basketball to have made at least 300 treys, shot at least .437
  from the bonus distance, and done so in less than 100 games (John Jenkins, Vanderbilt).
- Is one of four player, since the start of the 1996-97 season, to have a FT percentage of at least .893 & to have hit 300 threes in his college
- Appeared in the 100th game of his college career vs. Pepperdine (12/6) and started the 100th game of his career vs. Wyoming (1/28).
   He has started all but 12 of his 113 games as a collegian.
- Among MW players is ranked No. 9 in three-point FG (2.12/g) & No. 14 in assists (2.71/g).
- With 329 treys he is one of only four active players to have made 320 three pointers (also 335 Jhivvan Jackson, UTSA; 325 Keaton Wallace, UTSA; 325 - Jordan Bohannon, Iowa).
- Has appeared in the scoring column in 110-of-113 career games (97.3 percent).

#### Senior Guard Trey Pulliam

Overall: 5.2 points, 3.1 assists, 3.1 rebounds, 367.1FG%

- Scored the game winner on a runner off the glass as time expired vs. Nevada (1/9). It was the first SDSU buzzer beater in Viejas Arena.
- Has started each of the first 17 games after coming off the bench in all 32 games last season.
- Has more turnovers than assists in just 6-of-49 career games.
- Has a career assist-to-turnover ratio of 2.2:1 this season.
- In his last 22 games has a 2.5:1 assist-to-turnover ratio.

#### SDSU CAREER RECORD BOOK

POIN	ITS			
Rk	Name	Years	GP	3FG
1.	Brandon Heath	04-05-06-07	125	2,189
9.	Bob Brady	52-53-54	74	1,389
10.	Matt Mitchell	18-19-20-21	114	1,318

#### THREE-POINT FIELD GOALS (in existence since 1986-87 season)

Rk	Name	Years	GP	3FG
1.	Brandon Heath	04-05-06-07	125	281
4.	D.J. Gay	08-09-10-11	140	219
5.	Jordan Schakel	18-19-20-21	110	190
6.	John Sharper	03-04-05-06	119	166
7.	Matt Mitchell	18-19-20-21	114	159

#### THREE-POINT FG ATTEMPTS (in existence since 1986-87 season)

1111/2	E I OIN I O ALLEMI	19 (III existence since 17	00 07 36u30	/II <i>/</i>
Rk	Name	Years	GP	3FGA
_1	Brandon Heath	04-05-06-07	125	798
5.	Trey Kell	15-16-17-18	134	485
6.	Jordan Schakel	18-19-20-21	110	456
7.	Jeremy Hensley	16-17-18-19	134	443
8.	Matt Mitchell	18-19-20-21	113	434

#### THREE-POINT FIELD GOAL PERCENTAGE (min. 40 career three-point FG) Years 3FG/3FGA 3FG% 87-88-89 270/589 45.84 Tony Ross Jordan Schakel 18-19-20-21 190/456 41.66 3. Al Faux 01-02 106/256 41.41 Michael Best 89-90 107/292 36.64

<u> 18-19-20-21 159/434</u>

36.63

#### **FREE THROWS**

Matt Mitchell

Rk	Name	Years	GP	3FGA
1.	Michael Cage	81-82-83-84	112	488
	•			
10				
17.	two players			331

#### FREE THROW PERCENTAGE (min. 40 career free throws)

Rk	Name	Years	FT/FTA	FT%
1.	Malachi Flynn	20	120/140	85.71
2.	Jordan Schakel	18-19-20-21	119/139	85.61
3.	Kim Goetz	78-79	135/158	85.44
8.	Mohamed Akubar	06-07	186/226	82.30
9.	Matt Mitchell	18-19-20-21	311/385	80.77

#### BLOCKS (since 1978-79 season)

Rk.	Player	Years	GP	Blks
1.	Skylar Spencer	13-14-15-16	144	303
9.	Marelo Correa	97-98-99-00-01	112	100
10.	Nathan Mensah	19-20-21	64	87

#### GAMES STARTED (since 1980-81 season)

Rk	Name	Years	GP	GS
1.	Billy White	08-09-10-11	134	124
12.	Winston Shepard	13-14-15	139	101
13.	Matt Mitchell	18-19-20-21	114	98

#### VICTORIES (since 1975-76 season)

KK	Name	Years	GP	Wins
_1.	Skylar Spencer	13-14-15-16	144	109
9.	Malik Pope	15-16-17-18	125	86
10.	Matt Mitchell	18-19-20-20	114	85
11.	three players			85
13.	Jordan Schakel	18-19-20-21	109	80

SDSU AS A	OITAN A	NALLY R	ANKED	TEAM		
Date*	AP	Pts.	CO	Rcrd.	V	/ks.
2010-11 season		Highest Ra	nk: 4   Find	ıl Rank: 6		
Oct. 28, 2010	25	158		0-0	PS	1
Nov. 15, 2010	25	162		1-0		2
Nov. 22, 2010	18	567	22	4-0		3
Nov. 29, 2010	17	594	19	6-0		4
Dec. 6, 2010	14	759	15	8-0		5
Dec. 13, 2010 Dec. 20, 2010	11 7	914	10 7	10-0 12-0		6 7
Dec. 20, 2010 Dec. 27, 2010	7	1,134 1,157	7	14-0		8
Jan. 3, 2011	6	1,198	6	15-0		9
Jan. 10, 2011	6	1,249	6	17-0		10
Jan. 17, 2011	6	1,294	6	19-0		11
Jan. 24, 2011	4	1,386	4	20-0		12
Jan. 31, 2011	7	1,218	7	21-1		13
Feb. 7, 2011	6	1,259	6	23-1		14
Feb. 14, 2011	6	1,256	6	25-1		15
Feb. 21, 2011	6	1,327	4	27-1		16
Feb. 28, 2011	9	1,151	9	27-2		17
Mar. 7, 2011	7	1,197	6	29-2		18
Mar. 14, 2011	6	1,322	5	32-2	F	19
2011-12 season	- 12 weeks	Highest Ra	nk: 13   Fir	nal Rank: 2	2	
Dec. 26, 2011	25	119		11-2		1
Jan. 2, 2012	24	196	25	12-2		2
Jan. 9, 2012	22	313	22	13-2		3
Jan. 16, 2012	16	621	16	15-2		4
Jan. 23, 2012	13	832	12	17-2		5
Jan. 30, 2012	17	566	17	18-3		6
Feb. 6, 2012	13	728	14	20-3		7
Feb. 13, 2012	13	688	15	20-4		8
Feb. 20, 2012	24	176	25	20-6		9
Feb. 27, 2012	21	304	23	22-6		10
Mar. 5, 2012 Mar. 12, 2012	18 22	441 223	21 23	24-6 26-7	F	11 12
Mul. 12, 2012	22	223	23	20-7	Г	12
2012-13 season	- 12 weeks					
Oct. 26, 2012	20	463	20	0-0	PS	13
Nov. 12, 2012	25	128	23	0-1		14
Nov. 19, 2012	25	98	25	2-1		15
Nov. 26, 2012	23	182	21	4-1		16
Dec. 3, 2012	17	410	15	5-1		17
Dec. 10, 2012	18	491	15	7-1		18
Dec. 17, 2012	18 17	493 557	15 14	8-1 11 1		19
Dec. 24, 2012 Dec. 31, 2012	17 19	557 437	16 17	11-1 11-2		20 21
Jan. 7, 2013	16	591	15	12-2		22
Jan. 14, 2013	15	704	14	14-2		23
Jan. 28, 2013	22	302	20	16-4		1
2012 14	17	I 11:L		.l nl 19		
2013-14 season		i nignesi ka 150				1
Dec. 2, 2013 Dec. 9, 2013	24 25	159	 24	5-1 7-1		1
Dec. 16, 2013	24	176	23	7-1 7-1		3
Dec. 23, 2013	20	378	20	9-1		4
Dec. 30, 2013	21	371	19	10-1		5
Jan. 6, 2014	13	823	15	12-1		6
Jan. 13, 2014	10	1,020	11	14-1		7
Jan, 20, 2014	7	1,211	7	16-1		8
Jan. 27, 2014	5	1,337	5	18-1		9
Feb. 3, 2014	5	1,370	5	19-1		10
Feb. 10, 2014	5	1,373	5	21-1		11
Feb. 17, 2014	6	1,232	7	22-2		12
Feb. 24, 2014	13	886	13	23-3		13
Mar. 3, 2014	10	995	10	25-3		14
Mar. 10, 2014	8	1,143	7	27-3	r	15
Mar. 17, 2014	13	890	11	29-4	F	16

<sup>\* -</sup> indicates date of poll. PS - preseason ranking. F - final ranking. Continued in the column on the next page.

- Is averaging 2.1 turnover per 40 minutes played this year (24 turnovers in 438 minutes of action) and has a career average of 2.0 turnovers per 40 minutes (52 turnovers in 999 minutes).
- Assists per 40 minutes played is up to 4.8 this season from 4.3 last year.
- Ranks No. 2 in the MW (No. 76 nationally) in assist-to-turnover ratio (2.21:1) and No. 9 in the MW in assists (3.12/g).
- Ranks No. 2 on the team in minutes (438:21) and No. 3 minutes per game (25.8).

#### Junior Guard Adam Seiko

Overall: 5.2 points, 2.4 rebounds, 1.5 assists, 41.4 3FG%

- Earned the first six starts of his career, from Jan. 2 to Jan. 16, after coming off the bench in his first 68 appearances.
- Set a career-best with 14 points and 5 assists at Air Force (1/22).
- Scored a season-best 12 points vs. Colorado State also recorded career-highs w/ 4 assists, 4 field goals, 4 three-point FG & 6 three-point FG attempts.
- Has a 1.9:1 assist-to-turnover ratio in 2020-21, compared to 1.2:1 in his previous two seasons.
- Has committed one turnover or less in 19 of the last 23 games and 42 of the last 47.
- For the season 75.9 percent (22-of-29) of his FGs are from the bonus distance and for his career 75.8 percent are threes (56-of-74).
- Dating back to last season, has played double digit minutes in 21 straight games, the longest stretch of his career.

#### Junior Forward Aguek Arop

Overall: 5.0 points, 2.5 rebounds, 0.8 assists, 44.6 FG%

- Was the only player on the team to have more offensive than defensive rebounds in 2019-20. In 13 games this year the trend continues; he has 20 offensive and 13 defensive boards.
- Ranks second on the team in offensive rebounds (20) and is eighth on the squad in total boards (33). In the last 34 games has 44 offensive
   8 37 defensive rebounds.
- Grabbed a career-high 7 rebounds vs. UC Irvine (11/27) and led the team in the category for the first time in his career.
- In his first 31 appearances he averaged 7.2 rebounds per 40 minutes played, in the last 33 his average is up to 7.7.
- Started the first six games of the year after coming off the bench in the first 53 of his career.
- Pound-for-pound the strongest player on the team who can defend from the three to the five.
- 6-7 tall with a 7-1 wingspan.

#### Senior Forward Joshua Tomaić

Overall: 4.6 points, 3.3 rebounds, 0.8 assists, 49.2 FG%

- A grad transfer from Maryland with one year of eligibility.
- In 17 games as an Aztec, is averaging 4.6 pts in 15.4 minutes per game and has 14 assists and 13 steals. In three years at Maryland he
  averaged 5.7 minutes and 1.3 points per game, totaled eight assists and didn't have a steal.
- Last season at Maryland, Tomaic scored 18 points in 16 games, so far this year he has 79 points in 17 games.
- Among Aztecs who have at least 50 shot attempts, his .492 FG percentage ranks No. 3 on the team.
- Logged double-digit minutes in eight straight games, from Dec. 18, 2020-Jan. 16, 2021, the longest streak of his career. Has played double digit minutes in 15-of-17 games this year.
- Per 40 minutes played this season, is averaging 12.1 points, 8.6 rebounds, 2.1 steals & 2.0 assists.
- Has 13 steals in 17 games this year after not recording a steal in 62 games at Maryland.
- Is four points from equaling his three-year career-point total at Maryland (83 pts in 62 games).

#### Sophomore Forward Keshad Johnson

Overall: 4.5 points, 3.6 rebounds, 1.1 assists, 51.3 FG%

- His 15 points vs. Wyoming (1/30) are a career-high.
- Versus UC Irvine & St. Katherine (12/6), he was 8-of-14 (.571) from the floor, 3-of-7 (.429) from beyond the arc; last year, in 18 games, he was 12-of 34 (.353) and 4-of-18 (.222) from those to areas, respectively.
- Averaged 11.5 pts, 4.5 rebs, 1.0 assists in games against UC Irvine & St. Katherine.
- 13 offensive rebounds ranks fourth on the team and his average per 40 minutes played is 2.8 in 2020-21.
- In two games (vs. UC Irvine & St. Katherine) averaged 11.5 pts, 4.5 rebs, 1.0 assists.
- Has 8 blocks in 13 appearances in 2020-21 compared to one in 18 games last season.
- Returned to the lineup at Utah State (1/14) after missing three games.
- In his last five games is averaging 5.6 rebounds (his career average is 2.5/g).
- Per 40 minutes played this season, is averaging 12.7 points, 10.3 rebounds, 3.3 assists & 1.7 blocks.
- In 13 games this season his output, compared to 18 games last season, are up in the following categories; points (58-to-34), assists (15-to-4), blocks (8-to-1) and rebounds (47-to-30).

#### Freshman Guard Lamont Butler

Overall: 4.0 points, 1.4 rebounds, 1.4 assists, 50.0 FG%

- The only freshman on the squad to appear in every game this season.
- Has three double digit scoring efforts in the last five games, including back-to-back vs. Wyoming. In those five games is averaging 9.2 pts, 3.0 rebs, 3.4 assists & 2.0 steals.
- Earned the first two starts of his college career at Air Force on Jan. 22 and Jan. 24.
- Is the first Aztec true freshman to start back-to-back games since Nathan Mensah on Match 15 & 16 in 2018-19 (45 games) and is just
  the third freshman in the last four seasons to start a game for SDSU (Matt Mitchell & Nathan Mensah).
- At Utah State (1/16) enjoyed his best college game with career-bests of 13 points (6-of-8 FG, 1-of-2 FT), five steals and 25 minutes.
- Butler's 13 pts at Utah State (1/16) are the most by a San Diego State true freshman since Matt Mitchell score 17 points at Air Force on Feb. 21, 2018. He matched that point total vs. Wyoming (1/28) and set a career-best with 6 assists.
- Is averaging 13.7 points, 4.6 rebounds, 4.6 assists and 3.0 steals per 40 minutes played.
- Combine his 13 pts & 5 steals at Utah State (1/16) and he is just the fourth San Diego State true freshman to have at least that many point and steals in a game since the start of the 1996-97 season.

#### **ROAD (AND NEUTRAL) WARRIORS**

With its two games against New Mexico considered neutral site contests, here are some road and neutral site facts about San Diego State:

- San Diego State had the nation's longest road winning streak (13 games, dating back to the 2018-19 season) halted at Utah State (1/14), the same program that ended SDSU's longest road/neutral streak (16) in the nation in its final game of the 2019-20 campaign.
- Since the start of the 2010-11 season, San Diego State's 75-45 (.625) record in road games is the ninth best in the nation.
- Last season the Aztecs' 16 road/neutral road wins were the most in the nation.
- San Diego State's 11-0 road record last season was the best in the nation and its 11 true road wins were tied for the third most in the nation behind Vermont (12-3) and Stephen F. Austin (12-2).
- In its last seven neutral site games, San Diego State is 6-1, with its only loss coming against Utah State in the championship game of the 2020 Mountain West tournament.

#### **AZTEC PRESEASON ACCOLADES**

- San Diego State has been picked to increase its conference-record number of Mountain West titles to 13 this year by nearly every media outlet. The Aztecs were picked to win the league by the media who regularly cover the Mountain West, Lindy's Sports, Blue Ribbon Yearbook, ESPN, Joe Lunardi, Myron Medcalf, John Gasaway and Jeff Borzello and Jon Rothstein.
- Senior forward Matt Mitchell has been the player most honored when the preseason predictors talk about San Diego State, he has been named first-team preseason All-Mountain West by the media who regularly cover the league, Lindy's, Blue Ribbon and John Rothstein. CBS Sports included him in the top-101 players (No. 61) and Lindy's ranked him at No. 124 in it's top-150. In addition, Mitchell has been included on the preseason watch list for the Julius Erving Small Forward of the Year Award.
- Senior guard Terrell Gomez was selected the Newcomer of the Year by Blue Ribbon and Lindy's predicted he would be a second-team All-MW selection, No. 131 among its top-150 as well as, among newcomers in the league, the most impactful newcomer, the best shooter, No. 1 signing coup and having the best shot at earning all-conference honors.
- Jordan Schakel, a senior guard, was selected a third-team All-MW performer and the best shooter in the Mountain West Conference by
- Freshman guard Lamont Butler was named the best playmaker/passer coming into the league by Lindy's.
- Assistant Coach Dave Velasquez was named one of the top-25 assistant coaches ready to lead their own program by The Athletic.
- Though not ranked in either the preseason AP or Coaches polls, San Diego State is receiving votes in both and is the only Mountain West program who is currently doing so.
- With the exception of Gonzaga, every team in both the AP and Coaches preseason polls are members of Power-5 conferences, So. The Athletic published its rankings of non-Power-5 programs and San Diego State was ranked No. 4 on that list.

#### **AZTECS PREDICTED TO WIN 13TH MOUNTAIN WEST TITLE**

- San Diego State has won a Mountain West-record 12 titles in men's basketball (seven regular season & five tournament), four more that its closest competitor, and nearly every preseason prediction has the Aztecs picking up its 13th crown in 2020-21.
- SDSU has been predicted to finish either first or second in the Mountain West media's preseason poll in each of the last seven years. It is also the 12th time in the last 16 years the Mountain West has been in existence that San Diego State has been picked first or second in the preseason poll. The Aztecs have garnered at least one first-place vote in the preseason poll in six of the last seven years.
- In addition to the MW media, Lindy's, Blue Ribbon, ESPN, ESPN's Joe Lunardi, Myron Medcalf, Jeff Borzello and John Gasaway as well as College Hoops Today's Jon Rothstein have predicted the Aztecs will win the MW.
- Complete Mountain West media preseason predicted order of finish in located in the column on the left side of this page.

#### **SERIES HISTORY VS. SAN JOSE STATE**

- This is the 77th meeting between Ssan Jose State and San Diego State with the Aztecs owning a 41-35 advantage in the series.
- Since 2014, when SJSU joined the Mountain West, San Diego State has won 11 of the 12 meetings (11-1) with San Jose State.
- Since the 1976-77 campaign, San Diego State has won 17 of the last 23 meetings (17-6).
- Brian Dutcher has been on the Aztec sideline for all of SDSU's 12 games against the Spartans since SJSU joined the league (2013-14), and as head coach is 5-0 against San Jose State.
- San Diego State has won eight straight and 10 of the last 11 (10-1) at home vs. San Jose State.
- Six of the last eight meetings between SDSU and SJSU at Vieigs Arena have been decided by 10 points or more in the Aztecs favor.
- The Aztecs have held San Jose State to 38.8 percent shooting or less in 10 of the last 12 meetings between the teams. During that stretch San Jose State is 242-of-655 from the field (36.9 percent) including 72-of-241 (29.8 percent) from three-point range.
- Matt Mitchell has averaged 9.0 points and 4.4 rebounds in five games vs. SJSU and Nathan Mensah scores 8.3 points and grabs 10.0 rebounds against San Jose State.
- All-time series meetings against San Jose State can be found in the column on pages four and five. Career stats of current San Diego State student-athletes against the Spartans are located below.

<u>Player</u>	Record	GP	GS	MinAvg.	FG-A	Pct.	3FG-A	Pct.	FT-A	Pct.	OR	DR	TR	RPG	Ast.	TO	Blk.	Stl.	Pts.	PPG
Matt Mitchell	5-0	5	4	134-26.8	15-46	.326	7-27	.259	8-9	.889	5	17	22	4.4	7	11	2	4	45	9.0
Nathan Mensah	3-0	3	3	78-26.0	10-17	.588	0-0	.000	5-7	.714	16	14	30	10.0	6	2	7	3	25	8.3
Jordan Schakel	4-0	4	1	82-20.5	10-25	.400	7-17	.412	2-2	1.000	5	8	13	3.3	4	1	1	3	29	7.3
Aguek Arop	1-0	1	0	7-7.0	1-2	.500	0-1	.000	0-0	.000	0	1	- 1	1.0	0	0	1	0	2	2.0
Trey Pulliam	1-0	1	0	12-12.0	1-2	.500	0-0	.000	0-0	.000	0	1	- 1	1.0	- 1	1	0	1	2	2.0
Adam Seiko	2-0	2	0	33-16.5	0-5	.000	0-4	.000	0-0	.000	0	1	- 1	0.5	- 1	0	0	0	0	0.0
Keshad Johnson	1-0	1	0	3-3.0	0-2	.000	0-1	.000	0-0	.000	0	0	0	0.0	0	0	0	0	0	0.0

#### LAST TIME VS. SAN JOSE STATE

San Diego State 59, San Jose State 57

Dec. 8, 2018 | Steve Fisher Court at Viejas Arena | San Diego, Calif. | Attn: 11,925

SAN DIEGO - San Diego State was a second away from its first loss when Malachi Flynn let fly with a long 3-pointer.

It found nothing but net, sending Viejas Arena into a frenzy and continuing the Aztecs' remarkable start.

Flynn hit a 3-pointer with nine-tenths of a second left to give the cold-shooting Aztecs a thrilling 59-57 victory over San Jose on Sunday for the Aztecs' first 10-0 start in nine seasons.

"That's what he does. That's why he's here, to take important shots," coach Brian Dutcher said about Flynn, a transfer from Washington State. "He makes hard shots and I can't say I'm surprised. You know he wants a shot and he stepped up and made a really timely one." Flynn made just 3 of 13 shots.

SDSU AS A	OITAN	VALLY	RANKED	TEAM	(continu	ued)
2014-15 season -	7 weeks   H	lighest Ro	ınk: 13			
Oct. 31, 2014	16	560	17	0-0	PS	17
Nov. 17, 2014	16	564	16	1-0		18
Nov. 24, 2014	15	736	15	3-0		19
Dec. 1, 2014	13	784	14	5-1		20
Dec. 8, 2014	18	390	16	6-2		21
Dec. 15, 2014	19	424	17	7-2		22
Feb. 23, 2015	24	117	22	22-6		1
2019-20 season -		•				_
Dec. 9, 2019	25	197	24	10-0		1
Dec. 16, 2019	20	431	20	10-0		2
Dec. 23, 2019	15	763	14	12-0		3
Dec. 30, 2019	13	780	12	13-0		4
Jan. 6, 2020	7	1,130	7	15-0		5
Jan. 13, 2020	7	1,266	6	17-0		6
Jan. 20, 2020	4	1,422	4	19-0		7
Jan. 27, 2020	4	1,408	4	21-0		8
Feb. 3, 2020	4	1,447	4	23-0		9
Feb. 10, 2020	4	1,422	4	24-0		10
Feb. 17, 2020	4	1,404	4	26-0		11
Feb. 24, 2020	5	1,287	5	26-1		12
March 2, 2020	5	1,375	5	28-1		13
March 9, 2020	6	1,261	6	30-2	_	14
March 18, 2020	6	1,279	6	30-2	F	15
2020-21 season -	3 weeks   H	lighest Ro	ınk: 18			
Dec. 7, 2020	24	123		4-0		1
Dec. 14, 2020	18	455	20	5-0		2
Dec. 28, 2020			23	6-1		1

#### 2020-21 PLAYER HONORS

#### Matt Mitchell

**Preseason All-Mountain West** 

Mountain West Player of the Week (Nov. 30)

Julius Erving Award Preseason Watch List

**Juluis Erving Award Midseason Final 10** 

First-Team All-Mountian West

- Blue Ribbon College Yearbook
- Lindy's Sports

Ranked the No. 124 in the Top-150

- Lindy's Sports

#### **Terrell Gomez**

Mountian West Newcomer of the Year

- Blue Ribbon College Yearbook

Second Team All-Mountain West Most Impactful MW Newcomer

**Best Shooting Newcomer** 

No. 1 Signing Coup in the MW

Most Likely Newcomer to Become an All-MW Performer

Ranked the No. 131 in the Top-150

All-Under-6-Foot Team

- Lindy's Sports

#### Jordan Schakel

Mountain West Player of the Week (Dec. 14)

Third Team All-Mountain West Best Shooter in the MW

- Lindy's Sports

Purple - denotes Mountain West honors

Black - denoted preseason honors

Red - denotes in-season honors

#### AZTECS IN THE TOP-100 NATIONALLY IN 2020-21

#### **TEAM RANKINGS**

<del></del>	
Three-Point Field Goal Percentage (No. 9)	
Scoring Defense (No. 10)	61.0/g
Three-Point Field Goals (No. 19)	162
Scoring Margin (No. 22)	
Steals (No. 26)	
Three-Point Field Goals per Game (No. 26)	9.5
Assists (No. 33)	260
Field Goal Percentage Defense (No. 34)	400
Turnover Margin (No. 34)	+3.3
W/L Percentage (No. 39)	
Three-Point Field Goal Attempts (No. 43)	408
Turnovers Forced (No. 49)	15.65/g
Steals per Game (No. 51)	8.0
Assist-to-Turnover Ratio (No. 59)	1.24:1
Field Goal Percentage (No. 62)	
Assists per Game (No. 67)	15.3
Rebound Margin (No. 67)	+4.6
Rebounds (No. 82)	
Turnovers per Game (No. 87)	
Free Throws Made (No. 87)	221
Free Throw Attempts (No. 92)	
• • •	

#### **PLAYER RANKINGS**

Terrell Gomez (Guard) Three-Point Field Goals (No. 99)	. 36					
Nathan Mensah (Forward)						
Blocked Shots (No. 51)						
Blocked Shots per Game (No. 82) 1	.53					
Matt Mitchell (Forward)						
Free Throws (No. 24)	73					
Free Throw Attempts (No. 46)	. 88					
Trey Pulliam (Guard)						
Assist-to-Turnover Ratio (No. 76)2.2	1:1					
Jordan Schakel (Guard)						
Three-Point Field Goals (No. 21)	. 48					
Three-Point Field Goal Percentage (No. 22)	140					
Three Point Field Goals per Game (No. 44)2						
Three-Point Field Goal Attempts (No. 46)	109					

#### 30-WIN SEASONS IN CALIFORNIA (since 2010-11)

California schools that have compiled 30 win seasons since the start of the 2010-11 campaign.

#### San Diego State (3)

34-3 (2010-11)

31-5 (2013-14)

30-2 (2019-20)

Saint Mary's (1)

30-6 (2017-18)

UCLA(1)

31-5 (2016-17

#### AP APPEARANCES (since 2010-11)

California schools ranked by total number of appearances.

Rk. Team

Rk.	Team	No.
1.	San Diego State	83
2.	UCLA	45
3.	Saint Mary's	39
4.	USC	12
5.	California	11

"This one was huge, definitely.," Flynn said. "This has been the best one yet just because right now we're still undefeated, so that was big. San Jose came out to play today but we kept with it."

SDSU (2-0 Mountain West Conference) is off to its best start since opening 20-0 behind Kawhi Leonard in 2010-11. That team finished 34-3 after reaching the Sweet 16 for the first time.

The next stop for the Aztecs could be The Associated Press Top 25 for the first time in four years.

The Aztecs were in trouble after a flurry of 3-pointers by the Spartans in the final five minutes, including one by Brae Ivey for a 55-54 lead. Seneca Knight added added a nice bank shot for a three-point lead for SJSU (3-7, 0-2).

But Matt Mitchell hit two free throws with 41.3 seconds to go, Knight missed two free throws and Mitchell rebounded KJ Feagin's missed 3-pointer with about 10 seconds left. After an SDSU timeout, the Aztecs retained possession following a held ball. Jordan Schakel passed to Flynn for his big shot.

"It felt good as soon as it left my hands," Flynn said. "I just knew I had space to get it off and I let it go."

Mitchell called the shot "surreal."

"Malachi's a tough shot-maker. We've seen it in practice before. Still to see it in a game is just surreal. I'm glad we got a win. I'm glad he helped protect our undefeated record."

Mitchell finished with 13 points, Nathan Mensah 12 points and 12 rebounds, and Schakel 11 points.

Knight had 15 for the Spartans while Ivey had 13 and Ralph Agee 12.

"I think we got their best shot," Spartans coach Jean Prioleau said. "I think they played as well as they possibly could and we were right there in their face."

The Aztecs shot just 32% and let the Spartans pull within four points three times midway through the second half.

The Spartans got consecutive 3-pointers by Knight and Christian Anigwe to pull to 52-49 and silence the crowd with 4:18 to go.

"It was a defensive struggle," Dutcher said. "San Jose played a magnificent game. We can't give up 3s, we can't give up transition baskets, and they hit six of 12 3s in the second half and some of them were incredibly contested. They made some hard shots down the stretch. We found a way to hang in there."

#### **BIG PICTÚRE**

San Jose State: The Spartans have lost five straight. They trailed No. 25 Utah State by three at halftime on Wednesday night before losing 71-59

San Diego State: The Aztecs should move into the AP Top 25 on Monday. They were 28th last week, 23 points shy of being ranked. They haven't been ranked since they were No. 24 on Feb. 28, 2015. They lost their next game to Boise State.

#### **LAST TIME OUT**

San Diego State 98, Wyoming 71

Jan. 30, 2021 | Steve Fisher Court at Viejas Arena | San Diego, Calif. | Attn: 0

SAN DIEGO - Senior forward Matt Mitchell has etched his name throughout the San Diego State record book. On Saturday night, the master used a variety of his tools as San Diego State pounded Wyoming, 98-71, at Viejas Arena.

Mitchell had a game-high 26 points, five rebounds, four assists and two steals in 29 minutes of action. The senior forward connected on 4-of-7 three-point attempts.

He passed Billy White and Steve Copp to move into 10th place on the school's all-time scoring list and joined Winston Shepard and Trey Kell as the only Aztec players with 1,000 points, 500 rebounds, 200 assists and 100 steals in their career.

Similar to Thursday's game, San Diego State jumped Wyoming early, building advantages of 13-6, 26-10 and 38-15 before settling for a 51-28 halftime advantage.

Keshad Johnson had a career-high 15 points for San Diego State (13-4, 7-3 Mountain West Conference), which earned its fourth consecutive victory. Lamont Butler added 11 points. Jordan Schakel had 10 points.

Marcus Williams had 18 points and six assists for the Cowboys (10-7, 4-6). Jeremiah Oden added 11 points. Xavier DuSell had 11 points. The Aztecs improve to 2-0 against the Cowboys for the season. San Diego State defeated Wyoming 87-57 on Thursday.

#### SCHAKEL NAMED MOUNTAIN WEST PLAYER OF THE WEEK

San Diego State men's basketball player Jordan Schakel has been named the Mountain West Conference's Player of the Week for the week ending on Dec. 13.

Schakel scored 25 points, grabbed six rebounds and had two steals in the Aztecs' lone game of the week, an 80-68 victory over No. 23/23 Arizona State at Desert Financial Arena in Tempe, Ariz. With the victory San Diego State improves its record to 5-0 this year and 35-2 since the start of the 2019-20 season.

The Torrance, Calif., native was 9-of-15 from the floor (.600), including 5-of-9 from beyond the three-point line (.556) and knocked down both his free throw attempts.

His 25 points were a game and career-high for the 6-6 guard, and his five threes equaled his career best.

Schakel drew an offensive foul on preseason All-American guard Remy Martin in then games second possession, and then started his offensive barrage.

In just over two minutes, from 18:08-to-15:57 in the first half, he grabbed an offensive rebound and turned it into his first three pointer and then did it again 30 seconds later for his second trey. He had a steal and knocked down a pair of free throws to stake the Aztecs to an early 12-2 lead. Arizona State battled back to take a 32-31 lead, but with 1:22 to go before halftime, Schakel grabbed a defensive board, went coast-to-coast, and scored on a layup to put the Aztecs back in front, a lead which it took into the intermission.

Coming out of the locker room, the teams played a back and forth game for the first five minutes of the second half. At the 15 minute mark, the Sun Devils led 43-42, but then Schakel erupted.

In the next 3:40 he knocked down three treys and a jumper in the paint to help turn a one-point deficit into a 12-point lead, 57-45 with 11:20 to go. From the there, Arizona State was never able to cut the Aztecs lead to single digits. Schakel scored two more buckets down the stretch, including the team final two points, in the 12 point victory.

This is the first Mountain West weekly award of Schakel's career and the second for an Aztec, in the three weeks of the season.

#### **AZTECS DEBUT AT NO. 24 IN AP POLL**

Running its record to 4-0 after victories over No. 22 UCLA and UC Irvine, picked to win the Pac-12 and Big West Conferences in preseason polls, respectively, and a thrilling come from behind win against Pepperdine, San Diego State men's basketball made its 2020-21 debut in the Associated Press Top 25 Poll, coming in at No. 24. The Aztecs garnered 123 points and is the only Mountain West team in this week's poll.

Monday's initial appearances in AP poll, on Dec. 7, is two days earlier than last year's team, which went on to reach No. 4 for a program-re-

cord five weeks before finishing the season at No. 6. In addition, this appearance, after the second week of competition, is the earliest week San Diego State has appeared in the poll in a year in which it was not ranked in the preseason. In 2013-14, SDSU made its debut in the poll in the fourth week of competition (No. 24 on Dec. 2, 2013) and last year's team was initially ranked in the sixth week (No. 25 on Dec. 9, 2019).

San Diego State spent 15 weeks in the AP poll last year, the third most in a season for the program, trailing only the 2010-11 team, which was ranked for 19 weeks, and the 2013-14 team, which appeared in the poll for 16 weeks.

San Diego State appears in the poll for the 82nd time since the start of the 2010-11 season, easily outdistancing all other California schools in weeks being ranked in that time frame. UCLA has appeared in the poll for 45 weeks, Saint Mary's 39 weeks, USC 12, and California 11, since the start of the 2010-11 season.

#### MITCHELL NAMED MOUNTAIN WEST PLAYER OF THE WEEK

Senior forward Matt Mitchell was named the Mountain West Conference's Player of the Week for the week ending on Nov. 29. In sweeping both games last week, 73-58 over No. 22 UCLA and 77-58 versus UC Irvine, Mitchell averaged 13.0 points, 3.0 rebounds, 2.0 assists and 2.0 steals to help improve the Aztecs record to 2-0 this year and 32-2 in its last 34 games.

Against UCLA, he was one of the team leaders with 15 points. He knocked down three triples, and added two rebounds, two assists and two steals. It was the 44th time in his career he made multiple three pointers in a game, and the 15th time since the start of last season (33 games at the time). The game was the 100th of Mitchell's Aztec career, and he became the 33rd player in program history to reach the milestone.

Versus UC Irvine, the Riverside, Calif., native, finished with 11 points, four rebounds, two assists and two steals. He scored six points in the first half, with four coming in the final two minutes of the period as the Aztecs pried open a nine-point advantage at halftime en route to a 77-58 victory.

For the week, Mitchell shot .391 from the floor (9-of-23), .364 from distance (4-of-11) and knocked down 4-of-5 from the line. After two games, he leads the Aztecs in scoring, steals (4), is second in assists (4) and fourth in rebounds (6).

This is the first Mountain West weekly award of the season, the first for an Aztec this season, and the first of Mitchell's career.

#### FLYNN TAKEN BY RAPTORS AT NO. 29 IN NBA DRAFT

- Former San Diego State guard Malachi Flynn, was selected by the Toronto Raptors in the first round (29th selection) of the 2020 NBA Draft.
- Flynn is the second Aztec selected in the first round (Kawhi Leonard, San Antonio Spurs, 2011) since Head Coach Brian Dutcher came
  to San Diego State prior to the 1999-2000 season, and he is the third Aztecs overall to be selected in the first round (Michael Cage, Los
  Angeles Clinners, 1984).
- During his single season on The Mesa, Flynn led SDSU in points (564), points per game (17.6), field goals (184), field goal attempts (417),
  three-point field goals (76), three-point field goal attempts (204), free throws (120), free throw attempts (140), assists (163), assists per
  game (5.1) and steals (56), steals per game (1.8), assist-to-turnover ratio (2.86:1), minutes (1,072) and minutes per game (33.5). In
  addition, he was third on the team in rebounds (143) and rebounds per game (4.5).
- Following the 2019-20 campaign, Flynn became the most decorated Aztec in a single season. He was named a consensus second-team
  All-American after being recognized by The Associated Press, National Association of Basketball Coaches (NABC), United States Basketball
  Writers of America (USBWA) and The Sporting News. With that honor, he joined SDSU Hall of Famers Michael Cage and Kawhi Leonard
  as the third consensus All-American in program history. In addition, he garnered second-team All-American honors from CBS Sports,
  NBC Sports and The Athletic and first-team distinction from Sports Illustrated and STADIUM. He was the Most Valuable Player of both the
  Continental Tires Las Vegas Invitational and Basketball Hall of Fame Classic, an NABC first-team All-District 17 and USBWA All-District IX
  performer.
- Flynn was second Aztec to be named to the John R. Wooden Award All-American Team as well as a finalist for the Bob Cousy Point Guard of the Year, Naismith National Player of the Year, and Lute Olson National Player of the Year Awards. He was first-team All-Mountain West in both the coaches and media polls. He earned the Mountain West Defensive Player of the Year, inclusion on the Mountain West All-Defensive Team in the coaches poll, and inclusion on the Mountain West All-Tournament Team. In the media poll he was Mountain West Newcomer of the Year in addition to twice garnering Mountain West Player of the Week honors and he capped his junior year being named the Mountain West Male Athlete of the Year.

#### **MORE ABOUT THE 2019-20 CHAMPIONS**

- San Diego State won the 2019-20 Mountain West Conference regular-season title by a record five games (the previous record was three
  games). The Aztecs five-game margin was the largest by any team in any conference last season.
- San Diego State clinched the outright regular-season title on Feb. 11, 2020. The Aztecs were the first team in the nation to clinch its
  regular-season title last season and became the first team in the nation to clinch its outright regular-season title with four games remaining
  since Steph Curry's Davidson team in 2007-08.
- San Diego State became the fourth team this century to clinch a regular season outright championship with four games to play.

Team	Year	Conference	Gms. Remaining when Clinched	Final Record	NCAA Result
San Diego State	2019-20	Mountain West	4	30-2	N/A
Davidson	2007-08	Southern	4	29-7	Elite Eight
Stanford	2003-04	Pac-10	4	30-2	Second Round
Cincinnati	1999-00	Conference USA	4	29-4	Second Round

San Diego State finished league play with the best Mountain West Conference record in league history.

Rk. Team	Season	MW Record	Pct.	Top Scorers
1. San Diego State	2019-20	17-1	.944	Malachi Flynn (17.6), Matt Mitchell (12.2),
•				Yanni Wetzell (11.5)
2. Utah	2004-05	13-1	.929	Andrew Bogut (20.4), Marc Jackson (10.7)
3. San Diego State	2015-16	16-2	.889	Trey Kell (12.6), Jeremy Hemsley (12.0),
				W. Shepard (11.3)
San Diego State	2013-14	16-2	.889	Xavier Thames (17.6), Winston Shepard (11.6)

San Diego State's 15-0 conference record was the best start for a Mountain West team in the history of the league.

#### MOUNTAIN WEST PLAYER OF THE WEEK

Matt Mitchell, Sr., F, San Diego State
, , ,
Kenny Foster, So., G, Wyoming
Jordan Schakel, Sr., G, San Diego State
Desmond Cambridge, Jr., G, Nevada
Derrick Alston Jr., Sr., G, Boise State
David Roddy, So., F, Colorado State
Isaiah Stevens, So. G, Colorado State
Neemias Queta, Jr., F, Utah State
Marcus Williams, Fr., G, Wyoming
Ralph Agee, Sr., F, San Jose State



#### Centennial Season Facts entering 2020-21:

- Overall Record: 1,515-1,127-1 (.573).
- Has won 22 regular-season conference championships (7 MW, 7 CCAA, 4 SCIAC, 2 PCAA & 2 SCIC).
- Has won 7 conference tournament titles (5 MW, 1 WAC, 1 PCAA).
- Won the 1941 NAIA national championship.
- Has appeared in 27 postseason tournaments, including 12 in the last 14 seasons in which a national champion was crowned.
- Has a winning record in seven of nine completed decades. (.778)
- In 99 seasons, SDSU has outscored opponents 168,805-to-161,933.
- In 50 DI seasons, SDSU has outscored opponents 108,488-to-105,688.
- In 2010-11 SDSU scored a single-season high 2,660 points.
- SDSU has competed in 6 conferences (the most years 21 seasons in both the MW & WAC).
- SDSU has 16 head coaches with George Ziegenfuss (1949-69) owning the longest tenure (21 seasons) and Steve Fisher (2000-17) with the most victories (386).
- San Diego State has defeated top-25 ranked teams 34 times. The first was an 88-75 win over No. 13 Kansas State (12/21/73) and the most recent was over No. 14/17 Nevada (65-56 in the MW semifinal on 3/15/19).
- 574 student-athletes have earned letters playing for SDSU.
- SDSU has had 17 All-Americans, including three; Michael Cage (1984), Kawhi Leonard (2011), and Malachi Flynn (2020) who were consensus All-Americans.

#### **ELITE LEADERS**

In his first three-plus seasons, head coach Brian Dutcher has led the Aztecs to 86 wins, the most by any SDSU coach in the now 100th season of basketball on The Mesa.

Since the start of the 2017-18 season only two first-time head coaches who were hired that year, have amassed at least 80 victories (through games of Jan. 30):

- 1. Brian Dutcher, San Diego State (86)
- 2. Bob Richey, Furman (84)

### 2020-21 SAN DIEGO STATE ALPHABETICAL ROSTER

<b>Most Recent Division I Seaso</b>	on
-------------------------------------	----

No.	Name	Pos.	Ht.	Wt.	Yr.	Exp.	PPG	RPG	APG	Hometown (High School/Previous School)
14	Cade Alger	F	6-9	190	RFr.	ŤR				Ripon, Calif. (Ripon Christian High/Seattle U)
33	Aguek Arop	F	6-6	220	Jr.	2L	3.0	2.2	0.3	Omaha, Neb. (Omaha South High)
21	Jared Barnett	G	6-1	145	So.	1L	0.3	0.0	0.2	Los Angeles, Calif. (Westchester High)
42	Triston Broughton	G	6-4	190	Fr.	HS				Ladera Ranch, Calif. (Tesoro High)
24	Tyler Broughton	G	6-4	190	Fr.	HS				Ladera Ranch, Calif. (Tesoro High)
5	Lamont Butler	G	6-2	200	Fr.	HS				Moreno Valley, Calif. (Riverside Poly High)
10	Keith Dinwiddie Jr	r. <b>G</b>	6-0	185	Fr.	HS				Los Angeles, Calif. (Fairfax Senior High)
12	Che Evans	F	6-5	210	Fr.	HS				Philadelphia, Pa. (Neumann-Goretti High
3	Terrell Gomez^	G	5-8	165	Sr.	TR	19.8	2.3	2.3	Los Angeles, Calif. (Middlebrooks Academy/CSUN)
0	Keshad Johnson	F	6-7	210	So.	1L	1.9	1.7	0.2	Oakland, Calif. (San Leandro High)
31	Nathan Mensah	F	6-10	230	Jr.	2L	6.4	6.4	0.3	Labadi, Accra, Ghana (Findlay Prep (Nev.))
11_	Matt Mitchell	F	6-6	235	Sr.	3L	12.2	4.8	1.7	Riverside, Calif. (Roosevelt High)
32	Derek Morhar	G	6-5	165	Fr.	HS				Calabasas, Calif. (Calabasas High)
4	Trey Pulliam	G	6-3	180	Sr.	1L	3.3	1.9	1.9	Bryan, Texas (Consolidated High/Navarro College)
20	Jordan Schakel	G	6-6	200	Sr.	3L	10.0	3.4	0.6	Torrance, Calif. (Bishop Montgomery High)
2	Adam Seiko	G	6-3	210	Jr.	2L	2.9	1.0	0.6	Boston, Mass. (Sierra Canyon High (Calif.))
23	Joshua Tomiać	F	6-9	230	Sr.	TR	1.1	0.5	0.0	Lanzarote, Spain (Canarias Academy/University of Maryland)

<sup>^ -</sup> Stats from the final full season of competition at previous Division I institution

### 2020-21 SAN DIEGO STATE NUMERICAL ROSTER

Most Recent Division I :	Seaso	n
--------------------------	-------	---

	MO21 Vecelli Dialaidii i aeradii										
No.	Name	Pos.	Ht.	Wt.	Yr.	Exp.	PPG	RPG	APG	Hometown (High School/Previous School)	
0	Keshad Johnson	F	6-7	210	So.	iL	1.9	1.7	0.2	Oakland, Calif. (San Leandro HS)	
2	Adam Seiko	G	6-3	210	Jr.	2L	2.9	1.0	0.6	Boston, Mass. (Sierra Canyon High (Calif.))	
3	Terrell Gomez^	G	5-8	165	Sr.	TR	19.8	2.3	2.3	Los Angeles, Calif. (Middlebrooks Academy/CSUN)	
4	Trey Pulliam	G	6-3	180	Sr.	1L	3.3	1.9	1.9	Byron, Texas (Consolidated High/Navarro College)	
5	Lamont Butler	G	6-2	200	Fr.	HS				Moreno Valley, Calif. (Riverside Poly High)	
10	Keith Dinwiddie Jr	. G	6-0	185	Fr.	HS				Los Angeles, Calif. (Fairfax Senior High)	
11	Matt Mitchell	F	6-6	235	Sr.	3L	12.2	4.8	1.7	Riverside, Calif. (Roosevelt High)	
12	Che Evans	F	6-5	210	Fr.	HS				Philadelphia, Pa. (Neumann-Goretti High)	
14	Cade Alger	F	6-9	190	RFr.	TR				Ripon, Calif. (Ripon Christian High/Seattle U)	
20	Jordan Schakel	G	6-6	200	Sr.	3L	10.0	3.4	0.6	Torrance, Calif. (Bishop Montgomery High)	
21	Jared Barnett	G	6-1	145	So.	1L	0.3	0.0	0.2	Los Angeles, Calif. (Westchester High)	
23	Joshua Tomiać	F	6-9	230	Sr.	TR	1.1	0.5	0.0	Lanzarote, Canary Islands, Spain (Canarias Academy/Maryland)	
24	Tyler Broughton	G	6-4	190	Fr.	HS				Ladera Ranch, Calif. (Tesoro High)	
31	Nathan Mensah	F	6-10	230	Jr.	2L	6.4	6.4	0.3	Labadi, Accra, Ghana (Findlay Prep (Nev.))	
32	Derek Morhar	G	6-5	165	Fr.	HS				Calabasas, Calif. (Calabasas High)	
33	Aguek Arop	F	6-6	220	Jr.	2L	3.0	2.2	0.3	Omaha, Neb. (Omaha South High)	
42	Triston Broughton	G	6-4	190	Fr.	HS				Ladera Ranch, Calif. (Tesoro High)	

<sup>^ -</sup> Stats from the final full season of competition at previous Division I institution

Head Coach: Assistant Coaches:

Assistant to the Head Coach: Assistant A.D. - Director of Operations: Director of Player Development: Brian Dutcher (Minnesota, 1982), Fourth Season (22nd Season Overall at SDSU)

David Velasquez (San Diego State, 2007), Eighth Season (19th Season Overall at SDSU)

Chris Acker (Chaminade, 2004), Second Season (Second Season Overall at SDSU)

Jay Morris (Cal State Dominguez Hills, 2010), Third Season (Third Season Overall at SDSU)

Mark Fisher (Michigan, 2001), Eighth Season (19th Season Overall at SDSU)

Matt Soria (San Diego State, 2002), 14th Season (21st Season Overall at SDSU)

JD Pollock (Kennesaw State, 2009), Fourth Season (Fourth Season Overall at SDSU)

### **PRONOUNCIATIONS**

Keith **Dinwiddie** Keshad Johnson **Trey Pulliam** Joshua **Tomaić** Cade Alger AL-jer (like Alger Hiss) DIN-wid-ee KEY-shawd tray pull-EE-um toe-MY-itch Nathan Mensah Jordan Schakel Aguek Arop Che Evans uh-GWUK uh-ROPE shay MEN-suh SHACK-ull

Triston & Tyler **Broughton Terrell** Gomez Derek **Morhar** Adam **Seiko** BROUGHT-in TUH-rel MORE-har SAY-ko

# SDSU BROADCAST ROSTER

San Diego State vs. San Jose State | Steve Fisher Court at Viejas Arena | San Diego, Calif. | Feb. 8, 2021



# 0 **Keshad Johnson** 

Forward 6-7, 210, Sophomore - 1L Oakland, Calif. San Leandro High

PPG: **4.5** RPG: **3.6** APG: **1.2** FG%: 51.3 3FG: 42.9 FT%: 48.0



Adam Seiko

Guard 6-3. 210. Junior - 2L Boston, Mass. Sierra Canyon High (Calif.)

PPG: **5.2** RPG: **2.4** APG: **1.5** FG%: 41.4 3FG%: 40.7 FT%: 61.5



Terrell Gomez

Guard 5-8. 165. Senior - TR Los Angeles, Calif. Middlebrooks Academy/CSUN

PPG: **8.2** RPG: **1.4** APG: **2.7** FG%: 40.8 3FG%: 45.0 FT%: 100



Trey Pulliam

Guard 6-3, 180, Senior - 1L Bryan, Texas Consolidated High/Navarro College PPG: 5.2 RPG: 3.1 APG: 3.1 FG%: **37.1** 3FG%: **22.2** FT%: **64.7** 



# 5 Lamont Butler

Guard 6-2, 200, Freshman - HS Moreno Valley, Calif. Riverside Poly High

PPG: 4.0 RPG: 1.4 APG: 1.4 FG%: **50.0** 3FG%: **35.7** FT%: **72.2** 



# 10 Keith Dinwiddie Jr.

Guard 6-0, 185, Freshman - HS Los Angeles, Calif. Fairfax Senior High

PPG: 6.6 RPG: 0.4 APG: 0.6 FG%: **48.0** 3FG%: **50.0** FT%: **00.0** 



# 11 Matt Mitchell

Forward 6-6, 235, Senior - 3L Riverside, Calif. Roosevelt High

PPG: 15.5 RPG: 5.2 APG: 2.2 FG%: 46.3 3FG%: 42.1 FT%: 83.0



# 12 Che Evans

Forward 6-5, 210, Freshman - HS Philadelphia, Pa. Neumann-Goretti High

PPG: 1.0 RPG: 0.6 APG: 0.3 FG%: **37.5** 3FG%: **25.0** FT%: **00.0** 



# 14 Cade Alaer

Forward 6-9, 190, Redshirt Freshman - TR Ripon, Calif. Ripon Christian High/Seattle U

PPG: **2.2** RPG: **0.3** APG: **0.0** FG%: **83.3** 3FG%: **00.0** FT%: **60.0** 



# 20 Jordan Schakel

Forward 6-6, 200, Senior - 3L Torrance, Calif. Bishop Montgomery High

PPG: 13.7 RPG: 3.98 APG: 1.2 FG%: 45.8 3FG%: 44.0 FT%: 88.6



# 21

Jared Barnett

Guard 6-1, 145, Sophomore - SQ Los Angeles, Calif. Westchester High

PPG: 0.3 RPG: 0.2 APG: 0.5 FG%: 50.0 3FG%: 00.0 FT%: 00.0



# 23

Joshua Tomaić

Forward 6-9, 230, Senior - TR Lanzarote, Canary Islands, Spain Canarias Academy/Maryland

PPG: 4.6 RPG: 3.3 APG: 0.8 FG%: 49.2 3FG%: 18.8 FT%: 70.0



# 24 Tyler Broughton

Guard 6-4, 190, Freshman - HS Ladera Ranch, Calif. Tesoro High

PPG: 0.0 RPG: 0.0 APG: 0.0 FG%: **00.0** 3FG%: **00.0** FT%: **00.0** 



# 31 Nathan Mensah

Forward 6-10, 230, Junior - 2L Labadi, Accra, Ghana Findley Prep (Nev.)

PPG: 9.6 RPG: 6.5 APG: 0.6 FG%: 61.2 3FG%: 00.0 FT%: 60.7



# 32

Derek Morhar Guard 6-5. 165. Freshman - HS Calabasas, Calif. Calabasas High

PPG: **0.0** RPG: **0.0** APG: **0.0** FG%: **00.0** 3FG%: **00.0** FT%: **00.0** 



# 33 Aguek Arop

Forward 6-6, 220, Junior - 2L Omaha, Neb. Omaha South High

PPG: 5.0 RPG: 2.5 APG: 0.8 FG%: 44.6 3FG%: 16.7 FT%: 54.



# 42 Triston Broughton

Guard 6-4, 190, Freshman - HS Ladera Ranch, Calif. Tesoro High

PPG: 0.0 RPG: 0.0 APG: 0.0 FG%: 00.0 3FG%: 00.0 FT%: 00.0



Head Coach

**Brian Dutcher** 

4th season (86-30, 46-17 MW) 2019-20 Honors USA Today National Coach of the Year NABC Divison I District 17 Coach of the Year USBWA District IX Coach of the Year MW Coach of the Year (coaches & media) Naismith Coach of the Year Finalist



## **BRIAN DUTCHER**

Head Coach
Fourth Season ● 22nd Season Overall at SDSU ● Minnesota, 1982

Brian Dutcher enters his fourth season as San Diego State head coach after three years in which he led the Aztecs to three Mountain West title games, its conference-record 11th and 12th Mountain West crowns and back to the NCAA tournament for the first time since 2015. He is the only coach in the 99-year history of San Diego State men's basketball to win at least 20 games in each of his first three seasons at the helm of the program, and over the summer signed a contract extension which will keep him on The Mesa through the 2025-26 season.

In 2019-20 his squad ripped off a program-record 26 straight wins to open the season and peaked, for eight weeks, at a No. 4 ranking in both the Associated Press and USA Today Coaches top-25 polls, before finishing the regular season at No. 6. The Aztecs went 30-2 on the year, including 17-1 in Mountain West play and Dutcher earned USA Today National Coach of the Year, Mountain West Coach of the Year (in both the coaches and media polls), National Association of Basketball Coaches (NABC) Division I District 17 Coach of the Year and United States Basketball Writers Association (USBWA) District IX Coach of the Year. In addition, he was one of five finalists for the 2020 Werner Ladder Naismith Men's College Coach of the Year Award.

In program history, his team's 30 wins in 2019-20 are the third most in a season and its two defeats are the fewest. SDSU's 17 wins in conference play are the most in program history, and its one loss is the fewest in the Aztecs' Division I era and equals the fewest since 1926-27, when it moved from junior college competition to the National Association of Intercollegiate Athletics (NAIA). San Diego State opened the 2019-20 league slate with a 15-game winning streak which set a new Mountain West record.

Led by junior guard and consensus All-American Malachi Flynn, the team won the Continental Tires Las Vegas Invitational with a blow out victory over Creighton and a 16-point comeback win against lowa in the championship game. A month later, the Aztecs handed Utah a 28-point drubbing in the Basketball Hall of Fame Classic three days after the Utes defeated then No. 6 Kentucky.

In addition to Flynn, forwards Matt Mitchell and Yanni Wetzell and guard KJ Feagin, were recognized by the MW in its postseason awards as well as numerous national outlets.

With the expected return for the postseason of forward Nathan Mensah, who had been sidelined for the final 19 games of the year, San Diego State was poised for a deep run in the NCAA Tournament. The Aztecs were projected to be either a No. 1 or No. 2 seed and some felt were a Final Four team, but the coronavirus pandemic put an end to the postseason and fans were left to wonder what could have been.

In 2017-18, his inaugural season as Aztecs head coach, Dutcher was the only Division I head coach to guide his team to the NCAA Tournament after going 22-10 in the regular season, including winning the 2018 Mountain West Tournament championship.

Dutcher, who took the helm of the program following Steve Fisher's retirement announcement on April 11, 2017, was on The Mesa for all 18 of Fisher's seasons. He held the title of associate head coach/head coach in waiting for the six years prior to his ascension to the top job and is the 15th head coach in the program's history.

Over the course of his 21 years at San Diego State, Dutcher has helped the Aztecs reach the postseason 14 times, including nine trips to the NCAA tournament, win a conference-best 12 Mountain West titles and record 15 seasons of at least 20 victories.

Since 2008-09, Dutcher and SDSU twice advanced to the NCAA Sweet 16 (2011, 2014) and NIT semifinal round (2009, 2016), won at least 25 games eight times and captured nine MW championships (six regular season, three tournament).

Dutcher arrived at San Diego State shortly after Fisher was hired on March 26, 1999. In his first year in "America's Finest City," the Aztecs won only five games, but improved upon their win total from the season before. After that, San Diego State posted a 14-14 record in 2000-01, before winning the 2002 MW Championship, earning an NCAA tournament bid, and finishing with a 21-12 record. The 2002-03 campaign saw SDSU receive an NIT invitation, which culminated in the program's first Division I postseason victory.

After helping attract the program's first McDonald's All-American to the 2002-03 squad, Dutcher assisted in securing the signatures of future starters and all-league performers Brandon Heath and Marcus Slaughter. The duo started their first two seasons on The Mesa, leading to the 2005-06 campaign that produced the school's first MW regular-season and tournament title sweep.

The Aztecs advanced to the NCAA tournament and ultimately won a then-school-record 24 games. That appearance led to a string of 10 consecutive postseason berths.

From the 2006-07 campaign through 2008-09, San Diego State registered 20 or more wins and went to three straight NITs. In 2009, the Aztecs advanced to the NIT semifinals and broke the previous school record with 26 victories. That run to the 2009 NIT semifinals was a springboard to the most successful run in SDSU basketball history. Led by future NBA first-round draft pick and two-time NBA champion Kawhi Leonard, the 2009-10 Aztecs won the MW Championship, advanced to the NCAA tournament and fell four points shy of moving on to the second round before finishing with a 25-9 record.

The NCAA experience from the 2009-10 squad proved fruitful in 2010-11, when it returned all five starters, including Leonard, and freshman Jamaal Franklin, who would turn out to be a future MW Player of the Year and NBA draft selection. With Dutcher on staff, SDSU won its first 20 games of the year, shared the MW regular-season title, and captured the MW tournament crown. The Aztecs moved on to the NCAA tournament as a No. 2 seed and won the program's first Division I NCAA tournament game. San Diego State, which was ranked as high as No. 4 and received first-place votes at one point in the season, advanced to the Sweet 16 and fell to the eventual national champion, finishing with a school-record 34 wins, a mark that still stands today. The Aztecs' also found themselves in the final top-25 polls, ranking sixth in the AP and 11th in the USA Today Coaches Poll. Five months after SDSU's record-setting 2010-11 campaign, the University elevated Dutcher to associate head coach/head coach in waiting.

In his first season with his new title, Dutcher and the Aztecs advanced to the 2012 NCAA tournament as an

at-large team and recorded 26 wins. The next season, San Diego State was again an at-large selection to the NCAA tournament, moved on to the round of 32 for the second time in three years and finished with 23 victories.

Another NCAA Sweet 16 run was in the cards in Dutcher's third season as the head coach in waiting. The Aztecs opened the campaign by winning 21 of their first 22 games, including 20 in a row at one point, and were led by seniors Xavier Thames, who would become an NBA draft pick, and Josh Davis. SDSU won the program's second outright Mountain West regular-season title and later swept through two games in Spokane, Washington, to secure its second Sweet 16 appearance in four seasons. San Diego State compiled 31 wins and finished the season ranked 13th in the AP and 12th in the Coaches after rising to as high as fifth nationally in both polls.

The 2014-15 campaign saw the Aztecs spend their fifth straight season in the top 25. In the process of winning 27 games, San Diego State grabbed its second straight MW regular-season crown and earned an at-large invitation to the NCAA tournament where they defeated St. John's in the round of 64. One season later, the Aztecs found themselves in the NIT after winning the MW by three games with a 16-2 record. Nevertheless, San Diego State won three games and qualified for the NIT national semifinals, eventually logging 28 victories.

SDSU completed the 2016-17 slate with a 19-14 record despite experiencing a rash of injuries. The 2016 Hawaiian Airlines Diamond Head Classic champions entered 2017-18 as one of 12 teams to have won at least 19 games in 12 consecutive seasons, which was a sign of things to come in Dutcher's first year.

Dutcher's first roster as head coach featured a pair of seniors that had won multiple Mountain West titles and owned NCAA tournament experience in Trey Kell and Malik Pope.

Prior to coming to SDSU, Dutcher spent 10 seasons on Steve Fisher's bench at Michigan, where the program reached the postseason each year and participated in the NCAA Tournament eight times, including three trips to the Final Four and the championship game including a national championship in 1989.

### **Brian Dutcher Year-By-Year (Division I Only)**

		Ove	rall	Confe	erence	
Year	School (Position)	W-L	Pct.	W-L	Pct.	Postseason; Championships
1988-89	Michigan (AC)	30-7	.811	12-6	.667	NCAA Champions
1989-90	Michigan (AC)	23-8	.742	12-6	.667	NCAA 2nd Round
1990-91	Michigan (AC)	14-15	.483	7-11	.389	NIT 1st Round
1991-92	Michigan (AC)	25-9	.735	11-7	.611	NCAA Runner-Up
1992-93	Michigan (AC)	31-5	.861	15-3	.833	NCAA Runner-Up
1993-94	Michigan (AC)	24-8	.750	13-5	.722	NCAA Regional Finalist
1994-95	Michigan (AC)	17-14	.548	11-7	.611	NCAA 1st Round
1995-96	Michigan (AC)	20-12	.625	10-8	.556	NCAA 1st Round
1996-97	Michigan (AC)	24-11	.686	9-9	.500	NIT Champions
1997-98	Michigan (AC)	25-9	.735	11-5	.688	NCAA 2nd Round; Big 10 Tournament
10 Seasons	at UM	233-98	.704	111-67	.624	8 NCAAs, 10 Postseason Appearances
		Ove	rall	Conf	roneo	

10 Seasons at UM		233-98	.704	111-67	.624	8 NCAAs, 10 Postseason Appearances
		Overall		Confe	rence	
Year	School (Position)	W-L	Pct.	W-L	Pct.	Postseason; Championships
1999-00	SDSU (Asst. HC)	5-23	.179	0-14	.000	
2000-01	SDSU (Asst. HC)	14-14	.500	4-10	.286	
2001-02	SDSU (Asst. HC)	21-12	.636	7-7	.500	NCAA 1st round; MW Tournament
2002-03	SDSU (Asst. HC)	16-14	.533	6-8	.429	NIT second round
2003-04	SDSU (Asst. HC)	14-16	.467	5-9	.357	
2004-05	SDSU (Asst. HC)	11-18	.379	4-10	.286	
2005-06	SDSU (Asst. HC)	24-9	.727	13-3	.813	NCAA 1st Round; MW RS, Tournament
2006-07	SDSU (Asst. HC)	22-11	.667	10-6	.625	NIT 2nd Round
2007-08	SDSU (Asst. HC)	20-13	.606	9-7	.563	NIT 1st Round
2008-09	SDSU (Asst. HC)	26-10	.722	11-5	.688	NIT Semifinals
2009-10	SDSU (Asst. HC)	25-9	.735	11-5	.688	NCAA 1st Round; MW Tournament
2010-11	SDSU (Asst. HC)	34-3	.919	14-2	.875	NCAA Sweet 16; MW RS, Tournament
2011-12	SDSU (HCIW)	26-8	.765	10-4	.714	NCAA 2nd Round; MW RS
2012-13	SDSU (HCIW)	23-11	.676	9-7	.563	NCAA 3rd Round
2013-14	SDSU (HCIW)	31-5	.861	16-2	.889	NCAA Sweet 16; MW RS
2014-15	SDSU (HCIW)	27-9	.750	14-4	.778	NCAA 3rd Round; MW Co-RS
2015-16	SDSU (HCIW)	28-10	.737	16-2	.889	NIT Semifinals; MW RS
2016-17	SDSU (HCIW)	19-14	.576	9-9	.500	
2017-18	SDSU (HC)	22-11	.667	11-7	.611	NCAA 1st Round; MW Tournament
2018-19	SDSU (HC)	21-13	.617	11-7	.611	
2019-20	SDSU (HC)	30-2	.966	17-1	.944	MW Regular Season (postseason canceled)
2020-21	SDSU (HC)	13-4	.765	7-3	.700	
22nd Season	at SDSU	472-239	.664	214-132	.618	9 NCAAs, 14 Postseason Appearances
		Ove	rall	Confe	rence	

W-L

705-337

32nd Season Career Totals

Pct.

.677

W-L

325-199

Pct.

.620

Postseason

17 NCAAs, 24 Postseason Appearances

#### Points

Season 15 vs. Wyoming (1/30/21) Career 15 vs. Wyoming (1/30/21)

#### Rebounds

Season 7 at Air Force (1/24/21)
Career 10 vs. Texas Southern (11/5/19)

#### **Assists**

Season 3 at Air Force (1/24/21) Career 3 at Air Force (1/24/21)

#### Field Goals

Season 6 vs. Wyoming (1/30/21) Career 6 vs. Wyoming (1/30/21)

#### Field Goals Attempted

Season 8 vs. Wyoming (1/30/21) 8 vs. UC Irvine (11/27/20) Career 12 vs. Texas Southern (11/5/19)

#### **Three-Point Field Goals**

Season 3 vs. UC Irvine (11/27/20) Career 3 vs. UC Irvine (11/27/20)

#### Three-Point FG Attempted

Season 5 vs. UC Irvine (11/27/20) Career 7 vs. Texas Southern (11/5/19)

#### Free Throws

Season 3 vs. UC Irvine (11/27/20) Career 3 vs. UC Irvine (11/27/20) 3 vs. San Diego Christian (12/18/19)

#### **Free Throws Attempted**

Season 5 vs. Pepperdine (12/6/20)
Career 5 vs. Pepperdine (12/6/20)

#### Steals

Season 1 at Air Force (1/24/21) 1 vs. Saint Mary's (12/22/20) 1 vs. UC Irvine (11/27/20) Career 3 vs. Texas Southern (11/5/19)

#### **Blocked Shots**

Season 2 vs. Saint Mary's (12/22/20) Career 2 vs. Saint Mary's (12/22/20)

#### **Minutes Played**

Season 21:32 vs. Wyoming (1/30/21) Career 21:32 vs. Wyoming (1/30/21)



# 0 • KESHAD JOHNSON

FORWARD ◆ 6-7 ◆ 210 ◆ SOPHOMORE - 1L OAKLAND, CALIF. (SAN LEANDRO HIGH)

#### **Quick Hits**

- Pronounced KEY-shawd
- A four-star prospect (ESPN) and one of the top-25 high school players in the state of California in his senior season.
- As a senior led his team with 14.4 points, 8.0 rebounds, 3.0 assists, 2.3 blocks, 1.9 steals with nine
  double doubles.
- As a junior at Envision Academy in Oakland, Calif., he averaged 24.0 points, 12.4 rebounds, 4.2
  blocks, 3.4 assists and 2.8 steals while leading the team to the CIF Boys Basketball Division V
  playoffs.
- Entering the year was undefeated in his college career in games in which he has appeared (20-0).

#### Season Highlights

- Grabbed three rebounds, had two steals, a block and two points vs. No. 22/21 UCLA (11/25).
- Scored a career-best 14 pts, including 3 three-ptrs vs. UC Irvine (11/27) to lead the team in scoring.
- Versus St. Katherine (12/2) equaled career-bests with four FGs and two assists, and set a season-high with five rebounds.
- Attempted a career-high five FTs vs. Pepperdine (12/6).
- Recorded the first multi-block game of his career (2) vs. Saint Mary's (12/22).
- Returned to action at Utah State (1/14) after missing the previous three games due to injury.
- Played a season-high 20 minutes at Utah State (1/16) & equaled his season-best w/5 rebounds.
- Pulled down a season-high 6 boards at Air Force (1/22).
- Grabbed a season-high 7 rebounds and posted a career-best 3 assists at Air Force (1/24).
- Scored a career-high 15 points on 6-of-8 shooting, including 2-of-2 from beyond the arc in a career-high 21:32 minutes vs. Wyoming (1/30).

#### Trending

- Has totaled double digit minutes played in the last five games, the longest streak of his career, and over that stretch has averaged 6.2 pts, 5.6 rebs, 2.0 assists & 0.6 blocks.
- In 18 games last season, played double digit minutes three times. This season, in 13 games, has
  done it 9 times.
- Has increased his percentages on all shooting categories from last year to this year.
- Has 8 blocks in 13 games (183 total minutes) versus 1 block in 18 games (107 total minutes) in 2019-20.
- In his last five games is averaging 5.6 rebounds (his career average is 2.5/g).
- Per 40 minutes played this season, is averaging 12.7 points, 10.3 rebounds, 3.3 assists & 1.7
- In 13 games this season his output, compared to 18 games last season, are up in the following categories; points (58-to-34), assists (15-to-4), blocks (8-to-1) and rebounds (47-to-30).

ZUZU-ZT GAME-DT-GAME STATISTICS													
Opponent	GS MP	FG	3FG	FT	O-D-R	PF	TP	Α	TO	S	В		
UČLA	13	1-2	0-0	0-0	2-1-3	0	2	2	0	0	1		
UC Irvine	17	4-8	3-5	3-4	2-2-4	0	14	0	1	1	0		
St. Katherine	19	4-6	0-2	1-1	1-4-5	1	9	2	1	0	1		
Pepperdine Pepperdine	5	0-0	0-0	1-5	0-0-0	0	1	0	0	0	0		
at Arizona State	DNT												
BYU	9	0-2	0-0	0-0	2-0-2	0	0	0	0	0	0		
vs. Saint Mary's	13	0-0	0-0	1-2	0-4-4	3	1	1	1	1_	2		
Colorado State	5	0-1	0-1	0-2	0-1-1	0	0	0	1	0	1		
Colorado State	INJ												
<u>Nevada</u>	INJ												
<u>Nevada</u>	INJ												
at Utah State	5	0-2	0-1	0-0	0-1-1	0	0	0	0	0	0		
at Utah State	20	0-0	0-0	2-4	1-4-5	1	2	1	1	0	_1		
at Air Force	19	3-5	0-1	0-2	2-4-6	2	6	2	1	0	0		
at Air Force	17	0-2	0-0	2-2	2-5-7	1	2	3	2	1	_1		
Wyoming	21	2-3	1-2	1-2	0-4-4	3	6	2	0	0	_1		
Wyoming	22	6-8	2-2	1-1	1-4-5	_1_	15	2	0	0	0		
vs. New Mexico (Canceled)													
vs. New Mexico (Canceled)													
San Jose State													
San Jose State													
at Fresno State													
at Fresno State													
Boise State													
Boise State													
at UNLV (Postponed)											_		
at UNLV (Postponed)											_		

2020-21 GAME-RY-GAME STATISTICS

MISCELLANEOUS STATS/SAN DIEGO STATE RECORD											
	21 Season		Career								
Category	Games	SDSU W/L	Games	SDSU W/L							
Double-Figure Scoring	2	2-0	2	2-0							
15-Point Games	1	1-0	1	1-0							
Led SDSU in Scoring	0	0-0	0	0-0							
Led SDSU in Rebounding	3	2-1	3	2-1							
Lad CDCII in Assista	0	0.0	0	0.0							

2-0

Consecutive Games	Current	Long
Consecutive Games Played	6	6*
Scoring A Point	5	5*
One Turnover or Less	1	27
* * * * * * * * * * * * * * * * * * * *		

Multiple Steals

#### **JOHNSON CAREER STATISTICS**

JUII	<u>i Nuci</u>	<u>LAKEEK DI</u>	AHSHC	•															
Year	G-GS	MinAvg.	FG-FGA	Pct.	3P-3PA	Pct.	FT-FTA	Pct.	OR	DR	Reb	Avg.	PF-D	AT	TO	BS	ST	Pts	Avg.
19-20	18-0	107-5.9	12-34	.353	4-18	.222	6-16	.375	12	18	30	1.7	12-0	4	8	1	5	34	1.9
20-21	13-0	183-14.1	20-39	.513	6-14	.429	12-25	.480	13	34	47	3.6	12-0	15	8	8	3	58	4.5
TOTAL	31-0	290-9.4	32-73	.438	10-32	.313	18-41	.439	25	52	77	2.5	24-0	19	16	9	8	92	3.0

**Points** 

14 at Air Force (1/22/21) Season 14 at Air Force (1/22/21) Career

#### Rebounds

5 vs. Saint Mary's (12/22/20) Season 5 vs. Saint Mary's (12/22/20) 5 vs. CS Dominguez Hills (12/12/18)

Assists

5 at Air Force (1/22/21) Season Career 5 at Air Force (1/22/21)

#### Field Goals

5 at Air Force (1/22/21) 5 at Air Force (1/22/21) Career

#### Field Goals Attempted

8 vs. Wyoming (1/28/21) Season Career 8 vs. Wyoming (1/28/21)

#### **Three-Point Field Goals**

4 at Air Force (1/22/21)

4 vs. Colorado State (1/2/21) Caree 4 at Air Force (1/22/21) 4 vs. Colorado State (1/2/21)

Three-Point FG Attempted
Season 6 at Air Force (1/22/21)

6 vs. Colorado State (1/2/21) 6 at Air Force (1/22/21) 6 vs. Colorado State (1/2/21)

#### Free Throws

6 vs. Pepperdine (12/6/20) Season 6 vs. Pepperdine (12/6/20) Career

#### Free Throws Attempted

8 vs. Pepperdine (12/6/20) Career 8 vs. Pepperdine (12/6/20)

#### Steals

2 vs. Brigham Young (12/18/20) Season 2 vs. Pepperdine (12/6/20)

2 vs. St. Katherine (12/2/20)

Career 3 vs. Jackson State (11/27/18)

#### **Blocked Shots**

Season

1 at New Mexico (2/5/19) Career 1 at San Jose State (2/2/19)

#### Minutes Played

32:26 vs. Nevada (1/9/21) Season 32:26 vs. Nevada (1/9/21)



# 2 ● ADAM SEIKO

**GUARD** • 6-3 • 210 • JUNIOR - 2L BOSTON, MASS. (SIERRA CANYON HIGH (CALIF.))

#### **Rankings**

SDSU SINGLE SEASON - No. 29 - Victories (27 in 2019-20)

#### **Quick Hits**

- Pronounced SAY-co.
- One of the team's top on-ball defenders.
- Can play both point and shooting guard.
- After redshirting in 2017-18, has appeared in 61-of-64 games in the past two seasons.
- Entering 2020-21, 34-of-45 career buckets (75.5 percent) have been from distance and 87-of-105 shots (82.9 percent) have come from beyond the three-point line.
- Entering 2020-21 has averaged 1.2:1 assist-to-turnover ratio and 1.5 turnovers per 40 minutes played.

#### **Season Highlights**

- In the opener against No. 22/21 UCLA (11/25) recored the 57th game in his 62 game career with one turnover or less.
- Hit his first bucket of the season, a three, vs. UC Irvine (11/27).
- Snatched a season-high four rebounds vs. St. Katherine (12/2).
- In a season-high 19:44 vs. Pepperdine (12/6), set career-bests in FT (6) & FTA (8), scoring a season-high six points.
- Played a season-high 20:38 at Arizona State (12/10) & for the fifth time in five games grabbed multiple rebounds.
- Versus Brigham Young (12/18), knocked down multiple buckets (two 3-ptrs) for the first time this year.
- Had a season-high & career-equaling best five rebounds vs. Saint Mary's (12/22).
- Earned the first start of his career and scored a season-high 12 points vs. Colorado State (1/2) also recorded career-highs with 4 assists, 4 field goals, 4 three-point field goals & 6 three-point field goal attempts.
- In his second career start attempted a season and career-high equaling six shot attempts vs. Colorado State (1/4).
- Led the team in assists (2) at Utah State (1/14).
- Set career-highs with 14 pts and 5 assists at Air Force (1/22).
- Passed 100-career rebounds with 2 vs. Wyoming (1/30).

#### **Trending**

- In the last four games has shot 15-of-26 (.578) including 10-of-17 (.588) from beyond the arc and has averaged 10.0 pts, 2.3 assists, & 2.3 rebs.
- Started the 6 games from Jan. 2 to Jan. 16, the first 6 of his college career, and averaged 4.3 Multiple Steats
  One Turnover or Less. points and 1.7 assists.
- Has a 1.9:1 assist-to-turnover ratio in 2020-21, compared to 1.2:1 in his previous two seasons.
- For the season 75.9 percent (22-of-29) of his FGs are from the bonus distance and for his career 75.8 percent are threes (56-of-74).
- For his career has averaged 1.5 turnovers per 40 minutes played for his career (43 in 1,101
- Has committed one turnover or less in 19 of the last 23 games and 42 of the last 47.
- Dating back to last season, has played double digit minutes in 21 straight games, the longest stretch of his career.

2020-21 GAME-BY-GAME STATISTICS													
Opponent	GS	MP	FG	3FG	FT	O-D-R	PF	TP	Α	TO	s	В	
UCLA		17	0-1	0-1	0-0	0-3-3	1	0	-1	0	0	0	
UC Irvine		12	1-4	1-2	0-0	2-0-2	3	3	2	1	1	0	
St. Katherine		16	0-4	0-3	0-0	0-4-4	0	0	1	1	2	0	
Pepperdine		20	0-1	0-1	6-8	0-4-4	3	6	2	1	2	0	
at Arizona State		21	1-2	0-1	0-0	1-2-3	0	2	1	0	0	0	
BYU		16	2-3	2-3	0-0	0-1-1	1	6	0	0	2	0	
vs. Saint Mary's		16	1-3	1-3	2-2	1-4-5	2	5	0	_1_	0	0	
Colorado State	*	25	4-6	4-6	0-0	0-2-2	3	12	4	2	0	0	
Colorado State	*	20	0-6	0-5	0-0	0-0-0	2	0	2	1	1	0	
Nevada	*	22	1-2	1-2	0-0	0-2-2	0	3	1	2	0	0	
Nevada	*	32	2-5	2-5	0-0	0-1-1	3	6	0	_1_	0	0	
at Utah State	*	27	1-4	1-4	0-0	1-1-2	1	3	2	0	1	0	
at Utah State	*	22	1-3	0-1	0-0	0-2-2	0	2	1	2	0	0	
at Air Force		18	5-7	4-6	0-2	0-0-0	0	14	5	0	0	0	
at Air Force		19	3-4	3-3	0-1	0-4-4	2	9	2	0	1	0	
Wyoming		21	4-8	1-3	0-0	0-3-3	2	9	_1	2	1	0	
Wyoming		24	3-7	2-5	0-0	0-2-2	3	8	_1	0	0	0	
vs. New Mexico (Canceled	)												
vs. New Mexico (Canceleo	)												
San Jose State													
San Jose State												_	
at Fresno State												_	
at Fresno State													
Boise State													
Boise State													
at UNLV (Postponed)												_	
at UNLV (Postponed)												_	

OOOO OI CAME DV CAME CTATICTICS

MISCELLANEOUS STATS/SAN DIEGO STATE RECORD											
	2020-21 Games	SDSU W/L	Career Games	SDSU W/L							
Double-Figure Scoring	2	j-1	3	2-1							
15-Point Games	0	0-0	0	0-0							
Led SDSU in Scoring	0	0-0	0	0-0							
Led SDSU in Rebounding	0	0-0	0	0-0							
Led SDSU in Assists	2	1-1	2	1-1							
Multiple Steals	3	2-1	6	5-1							

Consecutive Games	Current	Lond
Consecutive Games Played	21	2
Scoring A Point	8	8
One Turnover or Less	1	22
* - Denotes an active streak		

### CEIVO CADEED CTATICTICS

<b>DEIII/</b>	J CAN	<u>cen jiaii</u>	<u> </u>																
Year	G-GS	MinAvg.	FG-FGA	Pct.	3P-3PA	Pct.	FT-FTA	Pct.	OR	DR	Reb	Avg.	PF-D	AT	TO	BS	ST	Pts	Avg.
18-19	32-0	389-12.2	17-40	.425	14-33	.424	21-28	.750	3	28	31	1.0	27-0	20	19	1	9	69	2.2
19-20	29-0	359-12.4	28-65	.431	20-54	.370	7-9	.778	4	26	30	1.0	27-0	16	10	0	10	83	2.9
20-21	17-6	353-20.8	29-70	.414	22-54	.407	8-13	.615	5	35	40	2.4	26-0	26	14	0	- 11	88	5.2
TOTAL	78-6	1101-14.1	74-175	.423	56-141	.397	36-50	.720	12	89	101	1.3	80-0	62	43	1	30	240	3.1

Season 19 vs. Colorado State (1/2/21) Career 33 vs. Pepperdine (11/12/19)\*

#### Rebounds

5 vs. Nevada (1/9/21) Season 6 vs. UC Irvine (2/22/20)\* Career 6 vs. Colgate (11/24/19)\* 6 at UC Irvine (3/9/19)\*

6 vs. Hawai'i (1/6/18)\*

#### **Assists**

6 at Air Force (1/24/21) Season 10 vs. UC Davis (2/1/18)\* Career

#### Field Goals

7 vs. Colorado State (1/2/21) Season 11 at Green Bay (11/25/19)\* 11 at Hawai'i (3/2/19)\* 11 at UC Riverside (1/9/19)\* 11 vs. Morgan State (12/29/18)\*

#### Field Goals Attempted

15 vs. Colorado State (1/2/21) 23 at Auburn (11/25/19)\* 23 at Utah Valley (3/19/19)\*

#### **Three-Point Field Goals**

5 at Air Force (1/24/21) 5 vs. Colorado State (1/2/21) Career 7 vs. Fresno State (11/30/19)\* 7 vs. Pepperdine (11/12/19)\* 7 vs. Hawai'i (1/17/19)\*

#### **Three-Point FG Attempted**

9 at Air Force (1/24/21) 9 vs. Colorado State (1/2/21) 14 vs. Fresno State (11/30/19)\* Career 14 at Utah Valley (3/19/19)\*

#### Free Throws

2 at Utah State (1/16/21) 2 vs. UC Irvine (11/27/20) 2 vs. UCLA (11/25/20) Career 8 vs. Cal Poly (1/11/20)\* 8 at Portland (12/4/19)\* 8 vs. Cal State Fullerton (2/16/19)\* 8 vs. Cal Poly (2/2/19)\*

Free Throws Attempted
Season 2 at Utah State (1/16/21) 2 vs. UC Irvine (11/27/20) 2 vs. UCLA (11/25/20) 10 at Portland (12/4/19)\* Career

#### Steals

4 at Air Force (1/22/21) 4 vs. Colorado State (1/2/21) 4 at Air Force (1/22/21) Career 4 vs. Colorado State (1/2/21) 4 at Portland (12/4/19)\* 4 at San Diego (12/9/18)\*

#### **Blocked Shots**

Career

Season

#### **Minutes Played**

30:23 vs. Colorado State (1/4/21) Season Career 43 vs. UC Davis (2/23/19)\* 43 at Cal Poly (1/12/19)\* 43 vs. Yale (1/5/19)\*

\*-at CSUN

# TERRELL GOMEZ

GUARD • 5-8 • 165 • SENIOR - TR LOS ANGELES, CALIF. (MIDDLEBROOKS ACADEMY/CSUN)

2019-20 first-team All-Big West, 2018-19 first-team All-Big West, 2017-18 Big West Freshman of the Year

#### **Rankings**

- MW No. 9 Three-Point FGM (2.12/g); No. 14 Assists (2.71/g)
- NCAA No. 99 Three-Point Field Goals (36): No. 197 Three-Point Field Goals per game (2.12): No. 213 - Three-Point Field Goal Attempts (80); No. 291 - Assists (46)

- Pronounced TUH-rell (like former NFL player Terrell Davis, NOT Terrell Owens)
- A starter in all 96 career games entering the 2020-21 season.
- Led the nation in free throw percentage (.948) in 2019-20.
- Begins 2020-21, 363 points from 2,000 for his college career.
- One of the premier scorers in the nation.

#### **Season Highlights**

- In the 97th game of his collegiate career, picked up first win vs. a ranked team (No. 22/21 UCLA) & it was also the first time in college he was not a starter.
- Versus UCLA (11/25) reached double figure scoring for the 64th time in the last 67 games.
- Knocked down 2 three-ptrs vs. UC Irvine (11/27) & has multiple threes in 83-of-98 career games.
- Made his first start as an Aztec vs. St. Katherine (12/2).
- Scored a season-high 13 points vs. St. Katherine (12/2), where he also had season-bests in FGs (5), 3FGs (3) and rebounds (3).
- Appeared in the 100th game of his college career vs. Pepperdine (12/6), where he led the team in assists (3).
- Led the team with four assists at Arizona State (12/10).
- Equaled season-high with 13 pts (5-of-6 FG & 3-of-4 3FG) vs. Saint Mary's (12/22) and led team in assists for third time this season.
- Recorded a season-best 19 points (7-of-15 FG & 5-of-9 3FG, all season highs) in 29:50 vs. Colorado State (1/2).
- Has back-to-back double digit scoring nights (13 vs. Saint Mary's & 19 vs. Colorado State) for the first time as an Aztec.
- Let team in assists in both games of the Nevada series (1/7 & 1/9).
- Led the team in assists at Utah State (1/14).
- 16 pts at Utah State (1/16) led the team & his 5 FGs & 4 3FGs led all scorers.
- His 5 3-ptrs at Air Force (1/24) equals a season best.
- In his third straight start, and the 100th of his career, went 5-of-7 (.714) FG & 4-4 (1.000) 3FG vs. Wyoming (1/28).

#### **Trending**

- In the two games at Air Force & vs. Wyoming, averaged 14.5 pts (10-of-16 FG 62.5%, 9-of-13 3FG - 69.2%), 3.5 assists and 2.0 rebs.
- Since the start of the 1996-97 season, is the second player in college basketball to have made at least 300 treys, shot at least .437 from the bonus distance and done so in less than 100 game (John Jenkins, Vanderbilt).
- Is one of four player since the start of the 1996-97 season to have a FT percentage of at least .893 & to have hit 300 threes in his college career.
- One of only four active players to have made at least 320 three pointers (325 Jordan Bohannon, Iowa; 325 - Keaton Wallace, UTSA; 339 - Jhivvan Jackson , UTSA).
- Ranks No. 2 among active players with 329 three pointers.
- Has appeared in every game of his college career (113) and started in 89.4 percent of them (101).
- Has appeared in the scoring column in 110-of-113 career games (97.3 percent).
- Among active players, his 1,777-career points rank 11th overall and his .893 free throw percentage is No. 2 in the nation.
- Has scored in double figures in 8-of-17 games this year and a total of 89 times in his career (113 games).
- 55.7 percent (329-of-591) of his career field goals have come from the bonus distance, the highest percentage of any active player with at least 300 made three-pointers and 500 made field goals.
- Is one of 5 active players in Division I to have scored at least 1,777 points and have had at least 325 assists.

ZOZO-ZI GAME-BI-GAME STATISTICS													
Opponent	GS	MP	FG	3FG	FT	O-D-R	PF	TP	A	TO	s	В	
UČLA		20	3-7	2-4	2-2	0-1-1	1	10	2	3	1	0	
UC Irvine		16	2-5	2-5	2-2	0-0-0	0	8	1	1	2	0	
St. Katherine	*	23	5-7	3-5	0-0	0-3-3	3	13	2	3	1	0	
Pepperdine		22	1-7	0-5	0-0	0-3-3	1	2	3	0	0	0	
at Arizona State		25	2-5	2-4	0-0	0-0-0	2	6	4	1	0	0	
BYU		15	1-5	0-2	0-0	0-0-0	_1_	2	0	1	_1_	0	
vs. Saint Mary's		25	5-6	3-4	0-0	0-0-0	0	13	4	2	1_	0	
Colorado State		30	7-15	5-9	0-0	0-2-2	0	19	2	0	4	0	
Colorado State		30	5-9	3-6	0-0	0-1-1	1	13	4	4	1	0	
Nevada		24	0-5	0-2	0-0	0-0-0	_1_	0	3	1	0	0	
Nevada		20	2-7	2-6	0-0	0-5-5	0	6	3	2	_1_	0	
at Utah State		21	0-3	0-1	0-0	0-2-2	0	0	2	0	0	0	
at Utah State		26	5-13	4-7	2-2	0-1-1	4	16	1	0	0	0	
at Air Force	*	27	1-8	1-6	0-0	0-0-0	2	3	4	1	4	0	
at Air Force	*	26	5-9	5-9	0-0	1-2-3	2	15	6	0	0	0	
Wyoming	*	22	5-7	4-4	0-0	0-1-1	1	14	1	0	1_	0	
Wyoming	*	21	0-2	0-1	0-0	0-1-1	1	0	4	0	0	0	
vs. New Mexico (Canceled	)												
vs. New Mexico (Canceled	)												
San Jose State													
San Jose State													
at Fresno State													
at Fresno State													
Boise State													
Boise State													
at UNLV (Postponed)													

2020 21 CAME DV CAME CTATICTICS

### MISCELLANEOUS STATS/CSUN & SAN DIEGO STATE RECORD

2020-2	1 Season	n Career							
Category	Games	SDSU W/L	Games CSI	JN & SDSU W/L					
Double-Figure Scoring	8	6-2	89	39-50					
15-Point Games	3	1-2	61	29-32					
Led Team in Scoring	2	0-2	33	14-19					
Led Team in Rebounding	0	0-0	0	0-0					
Led Team in Assists	8	7-1	39	17-22					
Multiple Steals	3	2-1	17	7-10					
One Turnover or Less	12	8-4	59	30-29					

t	Consecutive Games	Current	Lond
	Consecutive Games Played	113	113
S	Without Fouling Out	99	99
	Scoring A Point	-	10.
3	One Turnover or Less	6	6

<sup>\* -</sup> Denotes an active streak

at UNLY (Postponed)

GON	GOMEZ CAREER STATISTICS *- at CSUN															at CSUN			
Year	G-GS	MinAvg.	FG-FGA	Pct.	3P-3PA	Pct.	FT-FTA	Pct.	OR	DR	Reb	Avg.	PF-D	AT	TO	BS	ST	Pts	Avg.
17-18*	30-30	1,022-34.1	121-277	.437	65-141	.461	44-55	.800	12	60	72	2.4	50-1	109	62	0	19	351	11.7
18-19*	34-34	1,283-37.7	214-476	.450	117-279	.419	107-122	.877	12	58	70	2.1	45-0	96	60	0	36	652	19.2
19-20*	32-32	1,187-37.1	207-472	.439	111-252	.440	109-115	.948	10	70	80	2.5	33-0	74	46	0	26	634	19.8
20-21	17-5	393-23.1	49-120	.408	36-80	.450	6-6	1.000	1	22	23	1.4	20-0	46	16	0	17	140	8.2
TOTAL	113-101	3,885-34.4	591-1,345	.439	329-752	.438	266-298	.893	35	210	245	2.2	148-1	325	184	0	98	1.777	15.7

#### Points

Season 10 vs. Nevada (1/7/21) Career 18 at UNLV (1/26/20)

#### Rebounds

Season 5 at Air Force (1/22/21) 5 at Utah State (1/14/21)

5 vs. Colorado State (1/2/21)
Career 5 at Air Force (1/22/21)
5 at Utah State (1/14/21)

5 vs. Colorado State (1/2/21) 5 at Nevada (2/29/20) 5 vs. Cal Poly (12/28/19)

#### **Assists**

Season 6 at Air Force (1/22/21) 6 vs. Colorado State (1/2/21) 6 vs. UCLA (11/25/20) Career 7 vs. LIU (11/22/19)

#### **Field Goals**

Season 4 vs. Nevada (1/7/21) 4 vs. UC Irvine (11/27/20) Career 6 at UNLV (1/26/20)

#### Field Goals Attempted

Season 10 at Utah State (1/16/21) Career 10 at Utah State (1/16/21)

#### **Three-Point Field Goals**

Season 1 at Utah State (1/16/21)
1 at Utah State (1/14/21)
1 vs. Nevada (1/9/21)
1 at Arizona State (12/10/20)
1 vs. UC Irvine (11/27/20)
1 vs. UCLA (11/25/20)
Career 2 at UNIV (1/26/20)

#### **Three-Point FG Attempted**

Season 3 at Utah State (1/16/21) 3 vs. Nevada (1/9/21) Career 3 at Utah State (1/16/21) 3 vs. Nevada (1/9/21) 3 at New Mexico (1/29/20)

#### Free Throws

Season 2 at Utah State (1/14/21) 2 vs. Nevada (1/7/21) 2 vs. Colorado State (1/2/21) 2 vs. Pepperdine (12/6/20) Career 4 at UNLV (1/26/20)

#### Free Throws Attempted

aceson 3 vs. Colorado State (1/2/21) 3 vs. Pepperdine (12/6/20) acreer 6 at UNLV (1/26/20)

#### **Steals**

Season 4 vs. St. Katherine (12/2/20)
Career 4 vs. St. Katherine (12/2/20)

#### **Blocked Shots**

Season

Career 1 vs. Boise State (1/11/20) 1 vs. San Diego Christian (12/18/19)

#### Minutes Played

Season 34:33 vs. Colorado State (1/2/21)
Career 34:33 vs. Colorado State (1/2/21)

# 4 • TREY PULLIAM

GUARD • 6-3 • 180 • SENIOR - 1L BRYAN, TEXAS (CONSOLIDATED HIGH/NAVARRO COLLEGE63

#### **Rankings**

- MW No. 2 Assist-to-Turnover Ratio (2.21:1); No. 9 Assists (3.12/g)
- NCAA No. 76 Assist-to-Turnover Ratio (2.21:1); No. 199 Assists (53); No. 324 Assists per Game (3.1)
- SDSU SINGLE SEASON No. 11 Victories (30 in 2019-20)

#### **Quick Hits**

- Can play both point and shooting guard and score from all three levels.
- Last year, averaged 4.3 assists per 40 minutes played and was at a 2.1 assists-to-turnover ratio.
- Competed at Navarro College (Corsicana, Texas) for two seasons where he averaged 11.6 points,
   4.9 assists and 3.6 rebounds in 58 games.
- Reached the NJCAA Division I Region XIV championship game in 2018-19.
- Finished Navarro College career ranked second in assists (283), fifth in steals (101) and 11th in scoring (671).

#### **Season Highlights**

- In his first major college start, vs. No. 22/21 UCLA (11/25) scored eight points, had six assists, four rehounds
- Reached a season-high 9 pts vs. UC Irvine (11/27) and 7 assists through 2 gms leads the team.
- Had four steals, a season-high, vs. St. Katherine (12/2), which matches the most in a game among MW performers.
- Played a career-high 28:28 vs. Pepperdine (12/6) & led the team in assists for the third time in four games.
- Set season & career-highs in FGAs (8) & minutes (29:14) at Arizona State (12/10).
- Equaled a season-high w/ 6 assists vs. Colorado State (1/2) in a career-high 34:33 played.
- Led the team with five assists vs. Colorado State (1/4), the sixth time in nine games this season.
- Reached double figures (10 pts) vs. Nevada (1/7); it was the second time in his major college career he has scored at least 10 pts in a game.
- Scored the game winning bucket, a runner off the glass vs. Nevada (1/9), as time expired. It was
  the first buzzer beater for the Aztecs in Viejas Arena.
- Equaled his career-high w/ 5 rebounds at Utah State (1/14).
- Attempted a career-high 10 shots at Utah State (1/16).
- Equaled a season and career-high with 5 rebounds at Air Force (1/22).

#### **Trending**

- For his career (49 games) has a 2.2:1 assist-to-turnover ratio.
- His 32 points over the first five games of the year is the highest five-game output of his major college career.
- Only six times, in his major college career (49 games), has he had more turnovers than assists.
- Passed rebounds 100 for his major college career at Air Force on 1/22 & his 22 boards in the last six games is the highest total for any six-game stretch in his major college career.

2020-21 GAME-BY-GAME SIAIISIICS  Opponent GS MP FG 3FG FT O-D-R PF TP A TO S B														
Opponent	GS	MP	FG	3FG	FT	O-D-R	PF	TP	Α	TO	S	В		
UCLA	*	28	3-6	1-2	1-2	2-2-4	2	8	6	2	0	0		
UC Irvine	*	22	4-6	1-2	0-1	0-2-2	0	9	1	0	0	0		
St. Katherine	*	20	3-6	0-1	0-0	0-1-1	0	6	4	0	4	0		
Pepperdine	*	28	0-3	0-1	2-3	0-3-3	1	2	3	3	1	0		
at Arizona State	*	29	3-8	1-2	0-0	0-1-1	4	7	2	1	1_	0		
BYU	*	31	1-9	0-2	1-2	1-3-4	3	3	5	3	1	0		
vs. Saint Mary's	*	20	3-5	0-1	1-2	0-2-2	3	7	0	0	0	0		
Colorado State * 35 0-4 0-1 2-3 0-5-5 4 2 6 1 1 0														
Colorado State		29	2-5	0-0	0-0	1-2-3	0	4	5	1	0	0		
Nevada	*	31	4-9	0-2	2-2	0-3-3	1	10	_1	0	0	0		
Nevada	*	23	3-6	1-3	0-0	0-2-2	3	7	3	3	1_	0		
at Utah State	*	27	1-6	1-2	2-2	0-5-5	1	5	2	1	2	0		
at Utah State	*	29	3-10	1-3	0-0	1-3-4	4	7	2	1	0	0		
at Air Force	*	22	0-2	0-1	0-0	2-3-5	0	0	6	1	2	0		
at Air Force	*	25	3-5	0-1	0-0	1-3-4	2	6	_1	2	0	0		
Wyoming	*	19	1-3	0-1	0-0	1-1-2	_1_	2	3	_1_	2	0		
Wyoming	*	20	2-4	0-2	0-0	0-2-2	3	4	3	4	1_	0		
vs. New Mexico (Canceled	)											_		
vs. New Mexico (Canceled	)											_		
San Jose State												_		
San Jose State												_		
at Fresno State												_		
at Fresno State												_		
Boise State												_		
Boise State												_		
at UNLV (Postponed)												_		
at UNLY (Postponed)											_			

MISCELLANEOUS STATS/SAN DIEGO STATE RECORD													
2020- Category	21 Season Games	SDSU W/L	Career Games	SDSU W/L									
Double-Figure Scoring	1	1-0	2	2-0									
15-Point Games	0	0-0	1	1-0									
Led SDSU in Scoring Led SDSU in Rebounding	0	0-0 0-1	<u>0</u> 1	0-0 0-1									
Led SDSU in Assists	10	6-4	10	6-4									
Multiple Steals	4	3-1	5	4-1									

Consecutive Games	Current	Long
Consecutive Games Played	49	49
Scoring A Point	3	18
One Turnover or Less	-	3
* - Denotes an active streak		

One Turnover or Less

### **PULLIAM CAREER STATISTICS**

IOLL	IAIII V	ANLLN JII	11121162																
Year	G-GS	MinAvg.	FG-FGA	Pct.	3P-3PA	Pct.	FT-FTA	Pct.	OR	DR	Reb	Avg.	PF-D	AT	TO	BS	ST	Pts	Avg.
19-20	32-0	561-17.5	43-98	.439	7-21	.333	14-22	.636	12	48	60	1.9	42-1	60	28	2	19	107	3.3
20-21	17-17	438-25.8	36-97	.371	6-27	.222	11-17	.647	9	43	52	3.1	32-0	53	24	0	16	89	5.2
TOTAL	49-17	999-20.4	79-195	.405	13-48	.271	25-39	.641	21	91	112	2.3	74-1	113	52	2	35	196	4.0

Points

Season 13 vs. Wyoming (1/28/21) 13 at Utah State (1/16/21)

Rebounds

Season 4 vs. Wyoming (1/28/21) 4 at Air Force (1/22/21)

**Assists** 

Season 6 vs. Wyoming (1/28/21)

Field Goals

Season 6 at Utah State (1/16/21)

Field Goals Attempted

Season 9 vs. Wyoming (1/28/21)

**Three-Point Field Goals** 

ieason 1 vs. Wyoming (1/30/21) 1 vs. Wyoming (1/28/21) 1 at Air Force (1/22/21) 1 vs. Nevada (1/7/21) 1 vs. UC Irvine (11/27/20)

**Three-Point FG Attempted** 

2 vs. Wyoming (1/30/21) 2 vs. Wyoming (1/28/21) 2 at Air Force (1/22/21) 2 vs. UC Irvine (11/27/20)

**Free Throws** 

Season 4 vs. Wyoming (1/30/21) 4 vs. St. Katherine (12/2/20)

**Free Throws Attempted** 

Season 6 vs. Wyoming (1/30/21)

Steals

Season 5 at Utah State (1/16/21)

**Blocked Shots** 

Season 1 vs. Pepperdine (12/6/20)

Minutes Played

eason 25:38 at Air Force (1/22/21)



# 5 • LAMONT BUTLER

GUARD ● 6-2 ● 200 ● FRESHMAN - HS MORENO VALLEY, CALIF. (RIVERSIDE POLY HIGH)

#### **Quick Hits**

- Rated a four-star recruit by ESPN and three-star talent by Rivals.com and 247Sports.com.
- Named one of the class of 2020's top-50 point guards nationally by ESPN (No. 30).
- Compiled 91 wins in his high school career, culminating in a 27-7 record in 2019-20 including going 12-0 in Ivy League play and winning the conference championship.
- Named Ivy League Most Valuable Player as a senior, as well as a second-team Cal-Hi Sports All-State performer.
- A four-time All-Ivy League and All-State performer and three-time all-county and All-CIF selection, following his sophomore, junior and senior seasons.
- Twice, following his sophomore and senior seasons, reached the CIF Championship game.
- Earned Riverside Kiwanis Tournament MVP as a sophomore, junior and senior.
- Passed NBA Hall of Famer Reggie Miller as Poly's all-time leading scorer with more than 1,800-career points, shooting .432 (642-of-1,485) from the floor, with 559 assists and 271 steals.

#### Sanson Hinhlinhts

- Made his collegiate debut vs. No. 22/21 UCLA (11/25) playing 2:06 minutes.
- Scored first bucket of his career, a 3-pointer, finished with five points and dished out his first assist vs. UC Irvine (11/27).
- Knocked down all four FT shots en route to a season-high six points and snatched the first three rebounds of his college career.
- Against Pepperdine (12/6) had the first block of his career.
- Recorded two assists at Arizona State (12/10), the first multi-assist game of his career.
- Established career-bests at Utah State (1/16) with 13 points, 6 FG, 8 FGA, 5 steals & 25 minutes.
- Earned the first start of his college career at Air Force (1/22) and dished out a season-best five
- Against Wyoming (1/28) matched his career-high with 13 points and set a career-best with 6
  assists.
- Scored 11 pts on 3-of-4 FG & 4-of-6 FT and dished out four assists vs. Wyoming (1/30).

#### Trendina

- Is the only freshman to appear in all 17 games this year and earned his first two starts at Air Force (1/22 & 1/24).
- Has one or fewer turnovers in 12-of-17 games this season.
- Over the first 12 games, played double-digit minutes 4 times & in the last five games has 5 double-digit minute games.
- Is averaging 13.7 points, 4.6 rebounds, 4.6 assists and 3.0 steals per 40 minutes played.
- Butler's 13 pts at Utah State (1/16) are the most by a San Diego State true freshman since Matt Mitchell score 17 points at Air Force on Feb. 21, 2018 and is one of three freshman to reach those statistics in a game this year.
- Had a five-game streak of one turnover or less snapped vs. Brigham Young (12/18).
- Combine his 13 pts & 5 steals at Utah State (1/16) and he is just the three San Diego State true
  freshman to have at least that many point and steals in a game since the start of the 1996-97
  season (Kyle Spain & Richie Williams in 2005-06).
- Is the first Aztec true freshman to start back-to-back games since Nathan Mensah on Match 15 & 16 in 2018-19 (45 games) and is just the third freshman in the last four seasons to start a game for SDSU (Matt Mitchell & Nathan Mensah).
  - gumo
- Is the only player to compile at least 13 points & 5 five rebounds off the bench (at Utah State on 1/16) for SDSU, regardless of class, in the last 25 years.
   Has three double digit scoring efforts in the last five games, including back-to-back vs. Wyoming. In those five games is averaging 9.2 pts, 3.0 rebs, 3.4 assists & 2.0 steals.

Comment of MR CC 25C ST O.D. D. DE TR. A.TO. C. D.													
Opponent	GS	MP	FG	3FG	FT	O-D-R	PF	TP	Α	TO	S	В	
UCLA		2	0-0	0-0	0-0	0-0-0	-1	0	0	0	0	0	
UC Irvine		16	2-5	1-2	0-0	0-0-0	2	5	1	1	1	0	
St. Katherine		14	1-1	0-0	4-4	1-2-3	3	6	1	0	1	0	
Pepperdine Pepperdine		2	0-0	0-0	0-0	0-0-0	1	0	0	1	0	_1	
at Arizona State		12	1-4	0-1	0-0	0-3-0	0	2	2	1	1	0	
BYU		5	0-1	0-0	0-0	0-0-0	0	0	1	2	0	0	
vs. Saint Mary's		9	1-2	0-1	0-0	0-0-0	3	2	0	_1_	1	0	
Colorado State		2	0-0	0-0	0-0	0-0-0	0	0	0	0	0	0	
Colorado State		13	2-5	0-1	0-0	0-1-1	4	4	1	1	1	0	
Nevada		9	1-2	1-1	0-0	0-1-1	1	3	0	1	0	0	
Nevada		6	0-0	0-0	0-0	0-0-0	2	0	0	1	0	0	
at Utah State		3	0-0	0-0	0-0	0-0-0	_1_	0	0	2	0	0	
at Utah State		25	6-8	0-1	1-2	0-2-2	0	13	1	3	5	0	
at Air Force	*	26	2-6	1-2	2-2	2-2-4	4	7	5	6	3	0	
at Air Force	*	16	1-3	0-1	0-0	0-3-3	2	2	1	0	0	0	
Wyoming		21	5-9	1-2	2-4	0-4-4	3	13	6	4	1	0	
Wyoming		19	3-4	1-2	4-6	0-2-2	5	_11_	4	_1_	1	0	
vs. New Mexico (Canceled)												_	
vs. New Mexico (Canceled)	)											_	
San Jose State													
San Jose State													
at Fresno State													
at Fresno State												_	
Boise State													
Boise State													
at UNLV (Postponed)													
at UNLV (Postponed)													

2020-21 GAME-RY-GAME STATISTICS

MISCELLANEOUS STATS/SDSU RECORD														
2020-21 Season Career														
Category	Games	SDSU W/L	Games	SDSU W/L										
Double-Figure Scoring	3	2-1	3	2-1										
Led team in Scoring	0	0-0	0	0-0										
Led team in Rebounding	0	0-0	0	0-0										
Led team in Assists	2	2-0	2	2-0										
Multiple Three-Pointers	0	0-0	0	0-0										
One Turnover or Less	12	11-1	12	11-1										
Consecutive Games	Current	Long												
Consecutive Games Played	17	17*												
Scoring A Point	5	5*												
One Turnover or Less	1	5												
* - Denotes an active streak														

#### **BUTLER CAREER STATISTICS**

POIL	TOTAL CARRENT STATISTICS																		
Year	G-GS	MinAvg.	FG-FGA	Pct.	3P-3PA	Pct.	FT-FTA	Pct.	OR	DR	Reb	Avg.	PF-D	AT	TO	BS	ST	Pts	Avg.
20-21	17-2	198-11.6	25-50	.500	5-14	.357	13-18	.722	3	20	23	1.4	32-1	23	25	1	15	68	4.0

**Points** 

Season 13 at Air Force (1/22/21)

Rebounds

Season 1 at Air Force (1/22/21) 1 vs. St. Katherine (12/2/20)

Assists

Season 2 at Air Force (1/22/21)

**Field Goals** 

Season 5 at Air Force (1/22/21)

Field Goals Attempted

Season 9 at Air Force (1/22/21) 9 vs. St. Katherine (12/2/20)

**Three-Point Field Goals** 

Season 4 vs. St. Katherine (12/2/20)

**Three-Point FG Attempted** 

Season 8 vs. St. Katherine (12/2/20)

Free Throws

Season

**Free Throws Attempted** 

Season

Steals

Season 2 at Air Force (1/24/21)

**Blocked Shots** 

Season

Minutes Played

leason 16:27 vs. St. Katherine (12/2/20)



# 10 • KEITH DINWIDDIE JR.

GUARD ● 6-0 ● 185 ● FRESHMAN - HS LOS ANGELES, CALIF. (FAIRFAX SENIOR HIGH)

#### Quick Hits

- Named a three-star recruit and one of the class of 2020's top-50 shooting guards nationally (No. 47) by Rivals.com.
- Following the 2019-20 season, he earned Western League Most Valuable Player honors as well
  as co-Player of the Year for both the All-City Open Division & All-CIF LA City Section.
- In two varsity seasons, as a junior and senior, his team went 53-8 overall, including 22-0 in Western League action which resulted in back-to-back league championships.
- As a junior, led his team to the Los Angeles City Section Open Division championship, the No. 5
  ranking in the state and No. 22 in the nation.

#### Season Highlights

- Made his college debut vs. UC Irvine (11/27) & after settling in knocked down 3 threes in just over a minute.
- Against St. Katherine (12/2) drained four 3-pointers for a season-best 12 points & pulled down his first rebound.
- Scored a season-high 13 pts (hoisting 9 shots in 13 minutes) and recorded the first two assists
  of his career at Air Force (1/22).

#### Trendina

- Made multiple threes in 3-of-4 games this year in which he has attempted at least one trey.
- Returned to action at Air Force (1/22) after missing 6 games due to injury.
- Went 6-of-12 shots, including 3-of-7 from the bonus distance in 18 minutes in two games at Air Force

ZU	ZU-Z	וטו	4WIE	-D I-	UAN	IE SIA	IIJI	IC		J		
Opponent	GS N	NP.	FG	3FG	FT	O-D-R	PF	TP	Α	TO	S	В
UCLA	D	NP										
UC Irvine		4	2-4	2-3	0-0	0-0-0	0	6	0	0	0	0
St. Katherine		16	4-9	4-8	0-0	0-1-1	1	12	0	1	0	0
Pepperdine	D	NP										
at Arizona State	D	NT										
BYU	D	NP										
vs. Saint Mary's		2	0-0	0-0	0-0	0-0-0	0	0	0	0	0	0
Colorado State	I	NJ										
Colorado State		NJ										
Nevada		NJ										
Nevada		NJ										
at Utah State	D	NP										
at Utah State	D	NP										
at Air Force		13	5-9	3-6	0-0	1-0-1	0	13	2	0	0	0
at Air Force		5	1-3	0-1	0-0	0-0-0	0	2	1	0	2	0
Wyoming		NJ										
Wyoming		NJ										
vs. New Mexico (Canceled)												
vs. New Mexico (Canceled)												
San Jose State												
San Jose State												
at Fresno State												
at Fresno State												_
Boise State												
Boise State												_
at UNLV (Postponed)												
at UNLV (Postponed)												_

2020-21 GAME-RY-GAME STATISTICS

#### MISCELLANEOUS STATS/SDSU RECORD

2020-	21 Season		Career	
Category	Games	SDSU W/L	Games	SDSU W/L
Double-Figure Scoring	2	2-0	2	2-0
Led team in Scoring	0	0-0	0	0-0
Led team in Rebounding	0	0-0	0	0-0
Led team in Assists	0	0-0	0	0-0
Multiple Three-Pointers	2	2-0	2	2-0
One Turnover or Less	4	4-0	4	4-0

Consecutive Games	Current	Lor
Consecutive Games Played	2	
Scoring A Point	2	
One Turnover or Less	5	

<sup>\* -</sup> Denotes an active streak

#### **DINWIDDIE JR. CAREER STATISTICS**

P1111	PHATTIPPIE 3K, CAREEK STATISTICS																		
Year	G-GS	MinAvg.	FG-FGA	Pct.	3P-3PA	Pct.	FT-FTA	Pct.	OR	DR	Reb	Avg.	PF-D	AT	TO	BS	ST	Pts	Avg.
20-21	5-0	40-8.0	12-25	.480	9-18	.500	0-0	.000	1	1	2	0.5	1-0	3	1	0	2	33	6.6

Season 35 vs. Brigham Young (12/18/20) Career 35 vs. Brigham Young (12/18/20)

#### Rebounds

10 vs. Nevada (1/7/21) Season 12 vs. New Mexico (2/11/20) Career

#### **Assists**

4 vs. Wyoming (1/30/21)) Season 9 vs. New Mexico (1/15/19)

#### Field Goals

12 vs. Brigham Young (12/18/20) Season 12 vs. Brigham Young (12/18/20) Career

#### Field Goals Attempted

17 vs. Brigham Young (12/18/20) Season Career 17 vs. Brigham Young (12/18/20)

#### **Three-Point Field Goals**

5 vs. Brigham Young (12/18/20) Season 7 vs. Eastern Illinois (11/20/17) Career

#### Three-Point FG Attempted

9 vs. Brigham Young (12/18/20) Season Career 11 vs. Eastern Illinois (11/20/17)

#### Free Throws

12 at Arizona State (12/10/20) Season 12 at Arizona State (12/10/20) Career

#### **Free Throws Attempted**

15 at Arizona State (12/10/20) Season Career 15 at Arizona State (12/10/20)

#### Steals

3 vs. Wyoming (1/28/21) Season Career 5 at Boise State (2/16/20)

#### **Blocked Shots**

1 vs. Nevada (1/7/21) Season 1 vs. Saint Marv's (12/22/20) 1 vs. Pepperdine (12/6/20) 1 vs. St. Katherine (12/2/20) Career 3 vs. Air Force (2/3/18)

#### Minutes Played

34:54 vs. Colorado State (1/2/21) Season Career 37 vs. Utah State (2/1/20)



## MATT MITCHELL

**FORWARD • 6-6 • 235 • SENIOR - 31** RIVERSIDE, CALIF. (ROOSEVELT HIGH)

2019-20 - first-team All-Mountain West (coaches), second-team All-Mountain West (media), second-team NABC All-District 17 2020-21 - Juluis Erving Small Forward of the Year Preseason Watch List & midseason top-10 finalist, Mountain West Player of the Week

#### **Rankings**

- MW No. 5 Free Throw Percentage (.830); No. 9 Scoring (15.53/g); No. 11 Steals (1.27/g); No. 13 - Defensive Rebounds (4.33/g); No. 18 - Rebounds (5.20/g)
- NCAA No. 24 Free Throws (73); No. 46 Free Throw Attempts (88); No. 119 Free Throw Percentage (.830); No. 173 - Points (233); No. 202 - Points per Game (15.5); No. 290 - Steals (19): No. 345 - Double Doubles (1)
- SDSU CAREER No. 5 Consecutive Starts (72); No. 7 Three-Point FG (159); No. 7 Conference Victories (45); No. 8 - Three-Point FG Attempts (434); No. 9 - Free Throw Percentage (.8077); No. 10 - Points (1,318); No. 10 - Victories (85); No. 10 - Points-Rebounds-Assists (2,027); No. 13 - Games Started (98); No. 13 - Field Goal Attempts (956); No. 14 - Free Throws (311); No. 14 -Three-Point FG Percentage (.3663); No. 15 - Free Throw Attempts (385); No. 16 - Minutes (3,006); No. 16 - Games (114); No. 18 - Field Goals (424); No. 19 - Steals (112); No. 26 - Rebounds (503) SDSU SINGLE SEASON - No. 2 - Free Throw Percentage (.873); No. 11 - Victories (30); No. 19 -

### Three-Point FG Percentage (.393)

#### **Quick Hits**

- Is the third player in SDSU history with 1,000 points, 500 rebounds, 200 assists and 100 steals in his career. (Trey Kell & Winston Shepard).
- Returns as the team's leader in scoring (12.2 ppg), FG% (.468, min. 200 att.) & steals (34) and No. 2 in rebs (4.8/g), assists (55), blocks (11), FT% (.873), 3PT% (.393) & minutes (25.7).
- 34th player in program history to score 1,000 career points & has started 98-of-114 games
- Competed in the 100th collegiate game of his career in the season opener vs UCLA (11/25) & is the 33rd player in the program's Division I era to play in 100 games.
- Among active NCAA players his 1,318-career points rank No. 68, 114 games played rank No. 55, and .311 free throws ranks No. 48.

#### **Season Highlights**

- Competed in 100th collegiate game of his career in the 2020-21 season opener vs. No. 22/21 UCLA (11/25) where he led the team w/15 pts (SDSU is 22-1 when he scores at least 15 pts in a game).
- Moved into a tie for 23rd in the programs career scoring list with 11 pts vs. UC Irvine (11/27).
- Realized season-bests with three assists and 5 FTs vs. St. Katherine (12/2).
- Reached double figure scoring for the fourth time this season w/ 13 pts vs. Pepperdine (12/6) and pulled down a season-best five rebounds.
- At Arizona State (12/10) set career-bests going 12-of-15 from the line, which are the most in a game for a MW performer this year.
- Scored a career-high 35 points vs. Brigham Young (12/18) which in the Dutcher era (since 1999-00) equals the 3rd highest output in a game and the most since Malachi Flynn scored 36 at Nevada (2/22/20). It was also the most points scored by an Aztec in a home game in the same time frame.
- His 35 points against Brigham Young are the most among MW performers in a game against a One Turnover or Les Division I team this season.
- Recorded the second double double of his career w/ 20 pts & a season-high 10 rebs vs. Nevada (1/7), also had season-best with 2 steals & 1 block in the game.
- Totaled 20 pts, 8 rebs and 3 assists to lead the team in all three categories vs. Nevada (1/9).
- Led the team with 2 assists & totaled 10 pts at Utah State (1/14).
- Led team with 7 boards and added 10 pts at Air Force (1/24) after missing the first two games \* Denotes an active streak
- Scored 13 pts, grabbed a team-high 7 rebs & picked up a season-high 3 steals vs. Wyoming (1/28).
- Led the team in scoring (26 pts.), rebs (5) & assists (4) vs. Wyoming (1/30).

- Against Wyoming (1/30) became the third player in SDSU history with 1,000 points, 500 rebounds, 200 assists and 100 steals in his career. (Trey Kell & Winston Shepard).
- Has scored in double figures in each of his 15 games this season, for his career has done so on 72 occasions and SDSU is 55-17 in those contests.
- His 1.318 career points rank No. 10 on the program's career scoring list.
- His 98 starts are the 13th most in the SDSU Division I era (1970-71).
- In the last five games in which he has appeared he has gone 29-of-31 from the line (.935) while averaging 15.8 pts and 5.8 rebounds in that time frame.
- Has multiple steals in 7-of-15 appearances this season and has at least one in 11 games.
- Has scored in double figure in all 15 games in which he as played this season, the longest streak of this kind of his career.
- Missed the first two games of his college career at Utah State (1/16) & at Air Force (1/22).

MITCHELL CAREER STATISTICS

Year	G-GS	MinAvg.	FG-FGA	Pct.	3P-3PA	Pct.	FT-FTA	Pct.	OR	DR	Reb	Avg.	PF-D	AT	TO	BS	ST	Pts	Avg.
17-18	33-32	874-26.5	116-258	.450	49-137	.358	65-85	.765	24	107	131	4.0	82-3	57	66	8	36	346	10.5
18-19	34-33	898-26.4	115-284	.405	42-128	.328	77-102	.755	18	122	140	4.1	96-4	61	67	7	23	349	10.3
19-20	32-19	823-25.7	125-267	.468	44-112	.393	96-110	.873	34	120	154	4.8	91-1	55	54	11	34	390	12.2
20-21	15-14	411-27.4	68-147	.463	24-57	.421	73-88	.830	13	65	78	5.2	38-0	33	40	4	19	233	15.5
TOTAL	114-98	3,006-26.4	424-956	.444	159-434	.366	311-385	.808	89	414	503	4.4	307-8	206	227	30	112	1,318	11.6

	000	01		- DV	044	E CTA	ri e i	1.00				_
2	020	-21	JAMI	E-R A-	GAN	IE STA	1121	IC2				
Opponent	GS	MP	FG	3FG	FT	O-D-R	PF	TP	Α	TO	s	В
UCLA	*	31	6-15	3-7	0-1	1-2-2	3	15	2	3	2	0
UC Irvine	*	25	3-8	1-4	4-4	1-3-4	1	11	2	0	2	0
St. Katherine	*	18	2-5	1-3	5-8	0-4-4	4	10	3	4	1	_1
Pepperdine	*	32	4-10	0-2	5-6	2-3-5	3	13	0	4	1	1
at Arizona State	*	26	1-7	0-4	12-15	0-5-5	3	14	2	3	2	0
BYU	*	31	12-17	5-9	6-7	1-2-3	3	35	2	2	2	0
vs. Saint Mary's	*	26	1-4	1-2	7-10	0-4-4	3	10	2	2	0	_1
Colorado State	*	35	5-14	1-4	3-3	2-5-7	2	14	3	5	1	0
Colorado State	*	33	4-5	2-3	2-3	0-5-5	4	12	2	2	1	0
Nevada	*	34	5-12	1-3	9-10	1-9-10	2	20	0	4	2	1
Nevada	*	32	4-7	1-2	11-11	1-7-8	3	20	3	2	0	0
at Utah State	*	26	4-11	1-2	1-2	0-2-2	2	10	2	5	0	0
at Utah State		INJ										
at Air Force		INJ										
at Air Force		14	2-4	2-2	4-4	2-5-7	2	10	3	1	0	0
Wyoming	*	20	6-12	1-3	0-0	2-5-7	-1	13	3	1	3	0
Wyoming	*	29	9-16	4-7	4-4	1-4-5	2	26	4	2	2	0
vs. New Mexico (Canceled	)											
vs. New Mexico (Canceled	)											
San Jose State												
San Jose State												
at Fresno State												
at Fresno State												_
Boise State												
Boise State												
at UNLV (Postponed)												
at UNLV (Postponed)												

MISCELLANEOUS STATS/SAN DIEGO STATE RECORD												
2020-	21 Season		Career									
Category	Games	SDSU W/L	Games	SDSU W/L								
Double-Figure Scoring	15	12-3	72	55-17								
15-Point Games	5	4-1	27	25-2								
20-Point Games	4	3-1	12	11-1								
Led SDSU in Scoring	5	4-1	18	14-4								
Led SDSU in Rebounding	6	5-1	20	15-5								
Led SDSU in Assists	4	2-2	9	4-5								
Multiple Steals	7	6-1	29	26-3								
One Turneyer or Less	2	2.0	24	20.0								

Consecutive Games	Current	Long
Double-Figure Scoring	15	15*
Consecutive Games Played	3	111
Without Fouling Out	29	29*
With A Steal	2	9
One Turnover or Less		3

Points

Season 3 at Air Force (1/22/21)

Rebounds

Season 2 at Air Force (1/22/21)

Assists

Season 1 vs. Wyoming (1/30/21)

Field Goals

Season 1 vs. Wyoming (1/30/21) 1 at Air Force (1/22/21) 1 vs. St. Katherine (12/2/20)

Field Goals Attempted

Season 3 vs. St. Katherine (12/2/20)

**Three-Point Field Goals** 

Season 1 at Air Force (1/22/21)

**Three-Point FG Attempted** 

on 1 vs. Wyoming (1/30/21) 1 at Air Force (1/22/21) 1 vs. St. Katherine (12/2/20) 1 vs. UC Irvine (11/27/20)

**Free Throws** 

**Free Throws Attempted** 

Season Steals

Season

Blocked Shots

Season

Minutes Played

Season 9:00 at Air Force (1/22/21)



# 12 • CHE EVANS

FORWARD • 6-5 • 210 • FRESHMAN - HS PHILADELPHIA, PA. (NEUMANN-GORETTI HIGH)

#### **Quick Hits**

- Pronounced shay.
- A four-start recruit by ESPN and Scout.com, and three-star talent by Rivals.com and 247Sports.com
- Named one of the class of 2020's top-50 small forwards nationally by ESPN (No. 45), Rivals.com (No. 49) and 247Sports.com (No. 38).
- As a senior was a member of the Neumann-Goretti team which posted a 24-4 record, 14-2 in conference play and won the Philadelphia Catholic League championship.
- As a junior, while attending Dulaney High School in Baltimore, Md., averaged 20.5 points, eight rebounds and six assists per game and led the team to the Class 4A North Region championship.

#### Season Highlights

- Made his college debut vs. UC Irvine (11/27) playing 2+ minutes.
- Played a season-high five minutes, score his first points & grabbed his first rebound vs. St. Katherine (12/2).
- Picked up his first career assists vs. Saint Mary's (12/22).
- Knocked down the first 3-ptr of his career and set career-highs with two rebounds and three points in a season-high 9 minutes.
- Hit the third FG of his career vs. Wyoming (1/30).

#### **Trending**

Including the Wyoming game (1/30), has appeared in four consecutive games, the longest stretch
of his career and has averaged 5.3 minutes in that time frame.

2020-	-21 0	SAM	-BY-	GAN	NE STA	TIST	ICS				
Opponent GS	MP	FG	3FG	FT	O-D-R	PF	TP	Α	ΤO	s	В
UCLA	DNP										_
UC Irvine	3	0-1	0-1	0-0	0-0-0	1	0	0	0	0	0
St. Katherine	5	1-3	0-1	0-0	0-1-1	0	2	0	0	0	0
<u>Pepperdine</u>	DNP										_
at Arizona State	DNT										_
BYU	DNP										_
vs. Saint Mary's	1_	0-0	0-0	0-0	0-0-0	0	0	_1_	1_	0	_0
Colorado State	DNP										_
Colorado State	DNP										_
Nevada	DNP										
Nevada	DNP										
at Utah State	DNP										
at Utah State	DNP										_
at Air Force	9	1-1	1-1	0-0	0-2-2	0	3	0	2	0	0
at Air Force	4	0-1	0-0	0-0	0-0-0	0	0	0	0	0	0
Wyoming	6	0-0	0-0	0-0	0-0-0	2	0	0	0	0	0
Wyoming	2	1-2	0-1	0-0	0-1-1	0	2	1	0	0	0
vs. New Mexico (Canceled)											_
vs. New Mexico (Canceled)											
San Jose State											
San Jose State											_
at Fresno State											_
at Fresno State											_
Boise State											
Boise State											
at UNLV (Postponed)											_
at UNLV (Postponed)											_

MISCELLANEOUS STATS/SAN DIEGO STATE RECORD												
2020-21 Season Career												
Category	Games	SDSU W/L	Games	SDSU W/L								
Double-Figure Scoring	0	0-0	0	0-0								
15-Point Games	0	0-0	0	0-0								
Led SDSU in Scoring	0	0-0	0	0-0								
Led SDSU in Rebounding	0	0-0	0	0-0								
Led SDSU in Assists	0	0-0	0	0-0								
Multiple Steals	0	0-0	0	0-0								
One Turnover or Less	6	6-0	6	6-0								

Consecutive Games	Current	Long
Consecutive Games Played	4	4*
Without Fouling Out	7	7*
Scoring A Point	1	1*
One Turnover or Less	3	3*

One Turnover or Less

\* - Denotes an active streak

#### **EVANS CAREER STATISTICS**

	10 4/11/		<u> </u>																
Year	G-GS	MinAvg.	FG-FGA	Pct.	3P-3PA	Pct.	FT-FTA	Pct.	OR	DR	Reb	Avg.	PF-D	AT	TO	BS	ST	Pts	Avg.
20-21	7-0	31-4.4	3-8	.375	1-4	.250	0-0	.000	0	4	4	0.6	3-0	2	3	0	0	7	1.0

6 vs. Wyoming (1/30/21)

Rebounds

2 at Air Force (1/24/21) Season

**Assists** 

Season

Field Goals

2 vs. Wyoming (1/30/21) Season 2 at Air Force (1/24/21)

**Field Goals Attempted** 

3 at Air Force (1/24/21)

**Three-Point Field Goals** 

**Three-Point FG Attempted** 

Season

**Free Throws** 2 vs. Wyoming (1/30/21)

Free Throws Attempted

2 vs. Wyoming (1/30/21)

2 at Air Force (1/24/21)

Steals

Season

**Blocked Shots** 

Season

**Minutes Played** 

3:44 vs. St. Katherine (12/2/20)



## 14 ● CADE ALGER

FORWARD • 6-9 • 190 • REDSHIRT FRESHMAN - TR RIPON, CALIF. (RIPON CHRISTIAN HIGH/SEATTLE U)

#### **Quick Hits**

- Spent 2019-20 as a redshirt at Seattle U.
- As a high school senior averaged 18.0 points, 13.2 rebounds and 3.0 assists (according to Max-Preps.com) and finished his career with more than 1,000 points.
- Led his team to a 20-11 record, 10-2 in Trans Valley League (TVL) play, and a birth in the CIF state tournament in 2018-19 and a two-time first-team All-TVL selection.
- In his senior year (2018-19) was named a first-team Front Row Preps All-Region and CalHiSports. com All-State performer as well as D5 Scholar Athlete of the Year.
- As a junior, led team to the CIF Sac-Joaquin Division 6 Section championship, was named Modesto Bee All-District Team and earned the CIF Sac-Joaquin Sportsmanship Award.
- Named Ripon Christian's team MVP as a sophomore and senior.

#### **Season Highlights**

- Made his college debut vs. UC Irvine (11/27) after redshirting at Seattle U in 2019-20.
- Saw a season-high 3:44 of court time vs. St. Katherine (12/2).
- Recorded his first collegiate points at Air Force (1/22).
- Scored a career-best 4 pts and grabbed the first two rebounds of his career at Air Force (1/24).
- Went 2-of-2 from the floor & 2-of-2 from the line against Wyoming (1/30) to set a new career-high w/6 pts.

#### **Trending**

- Scored in back-to-back games (at Air Force 1/22 & 1/24) for the first time in his college career.
- Four consecutive appearances are a career-high.
- Is shooting 83.3 percent (5-of-6) from the floor in the last four games.

2	020	-21 (	SAM	E-BY-	GAN	NE STA	TIST	ICS				
Opponent	GS	MP	FG	3FG	FT	O-D-R	PF	TP	Α	TO	S	В
UCLA		DNP										_
UC Irvine		1	0-0	0-0	0-0	0-0-0	0	0	0	0	0	0
St. Katherine		4	0-0	0-0	0-0	0-0-0	0	0	0	1	0	0
Pepperdine		DNP										_
at Arizona State		DNT										_
BYU		DNP										_
vs. Saint Mary's		DNP										
Colorado State		DNP										
Colorado State		INJ										_
Nevada		INJ										_
Nevada		DNP										_
at Utah State		DNP										
at Utah State		DNP										
at Air Force		3	1-1	0-0	1-1	0-0-0	0	3	0	0	0	0
at Air Force		2	2-3	0-0	0-2	2-0-2	0	4	0	0	0	0
Wyoming		3	0-0	0-0	0-0	0-0-0	0	0	0	0	0	0
Wyoming		1	2-2	0-0	2-2	0-0-0	1	6	0	0	0	0
vs. New Mexico (Canceled)												
vs. New Mexico (Canceled)	1											
San Jose State												_
San Jose State												_
at Fresno State												_
at Fresno State												
Boise State												
Boise State												_
at UNLV (Postponed)												_
at UNLV (Postponed)												

MISCELLANEOUS STATS/SAN DIEGO STATE RECORD												
2020-2	21 Season Games	SDSU W/L	Career Games	SDSU W/L								
Double-Figure Scoring	0	0-0	0	0-0								
15-Point Games	0	0-0	0	0-0								
Led SDSU in Scoring	0	0-0	0	0-0								
Led SDSU in Rebounding	0	0-0	0	0-0								
Led SDSU in Assists	0	0-0	0	0-0								
Multiple Three-Pointers	0	0-0	0	0-0								
One Turnover or Less	6	6-0	6	6-0								
Consecutive Games	Current	Long										
Consecutive Games Played	4	4*										
Without Fouling Out	6	6*										
Scoring A Point	1	2										
At Least One Three-Pointer	-	_										
One Turnover or Less	6	6*										

<sup>· -</sup> Denotes an active streak

#### ALGER CAREER STATISTICS

			<del></del>																
Year	G-GS	MinAvg.	FG-FGA	Pct.	3P-3PA	Pct.	FT-FTA	Pct.	OR	DR	Reb	Avg.	PF-D	AT	TO	BS	ST	Pts	Avg.
20-21	6-0	14-2.3	5-6	.833	0-0	.000	3-5	.600	2	0	2	0.3	1-0	0	1	0	0	13	2.2

Season 28 vs. Colorado State (1/4/21) Career 28 vs. Colorado State (1/4/21)

#### Rebounds

Season Career

9 vs. Colorado State (1/4/21) 9 vs. Colorado State (1/4/21) 9 vs. UNLV (2/22/20)

9 at New Mexico (1/29/20)

#### **Assists**

4 vs. Wyoming (1/28/21) Season Career 4 vs. Wyoming (1/28/21)

#### Field Goals

9 vs. Colorado State (1/4/21) Season 9 at Arizona State (12/10/20) Career 9 vs. Colorado State (1/4/21)

9 at Arizona State (12/10/20)

Field Goals Attempted

17 at Air Force (1/24/21) Season 17 at Air Force (1/24/21) Career

#### Three-Point Field Goals

8 vs. Colorado State (1/4/21) Career 8 vs. Colorado State (1/4/21)

**Three-Point FG Attempted** 

13 at Air Force (1/24/21) Season Career 13 at Air Force (1/24/21)

#### Free Throws

6 vs. Saint Mary's (12/22/20) Career 7 vs. Texas Southern (11/14/18)

#### Free Throws Attempted

6 vs. Saint Mary's (12/22/20) Season 7 vs. Texas Southern (11/14/18) Career

#### **Steals**

3 at Utah State (1/14/21) Career 4 vs. Jackson State (11/27/18)

#### **Blocked Shots**

1 at Utah State (1/16/21) 1 vs Nevada (1/7/21)

Career 1 - 10x, last at Utah State (1/16/21)

#### **Minutes Played**

34 at Utah State (1/14/21) Season Career 37 at California (12/8/18)



# 20 • JORDAN SCHAKEL

**GUARD** • 6-6 • 200 • SENIOR - 3L TORRANCE, CALIF. (BISHOP MONTGOMERY HIGH)

2019-20 - Continental Tires Las Vegas Invitational All-Tournament Team Mountain West Player of the Week (12/14/20)

#### Rankinas

- MW No. 1 Three-Point FG Percentage (.440); No. 2 Three-Point FGM (2.82/g); No. 15 Scorina (13.71/a)
- NCAA No. 21 Three-Point FG (48); No. 22 Three-Point FG Percentage (.440); No. 44 Three-Point FG per game (2.82); No. 46 - Three-Point FG Attempts (109); No. 173 - Points (233); No. 247 - Field Goals Made (77); No. 250 - Field Goal Attempts (164); No. 309 - Minutes (480:36)
- SDSU CAREER No. 2 Free Throw Percentage (.8561); No. 2 Three-point FG Percentage (.4166); No. 5 - Three-Point Field Goals (190); No. 6 - Three-Point FG Attempts (456); No. 12 -Conference Victories (40): No. 14 - Victories (80)
- **SDSU SINGLE SEASON -** No. 6 Three-Point FG Percentage (43.6 in 2020);
  - No. 13 Three-Point FG Percentage (41.5 in 2019); No. 11 Victories (30):
  - No. 11 Three-Point Field Goals (71 in 2020); No. 18 Three-Point FG Attempts (163);
  - No. 27 Three-Point FG Percentage (38.3 in 2018)

#### **Quick Hits**

- Pronounced SHACK-ul
- Entering 2020-21, 70.6 percent (142-of-201) of career buckets are from three-point range.
- Has hit multiple three pointers in 43 games in his career entering 2020-21 and the Aztecs are 35-8 in those games.
- A spot-up shooter who can get to the rim and has improved defensively.
- Entering 2020-21 has played 1,955 career minutes and committed just 41 turnovers (a 0.84 turnovers per 40 minutes played) and a better than 1.6:1 assist-to-turnover ratio.
- Reached double figure scoring in 20-of-32 games in 2019-20 after reaching that plateau 10 times at UNIV (Postponed) in the previous two seasons (61 games).
- Among active Division I players, his .856 free throw percentage, .417 career three-point FG percentage & 190 three-point FGs rank No. 25, 25 & 64, respectively.

#### Season Hiahliahts

- Led team w/15 pts vs. No. 22/21 UCLA (11/25). In 31 double digit scoring games, SDSU is 28-3. Sank multiple threes for the 44th time (SDSU is 36-8 in those games).
- Vs. St. Katherine (12/2) paced the offense with 16 points and has a season-best two steals.
- Led the team, and had season-bests with five rebounds and 17 points vs. Pepperdine (12/6). It was the 11th time in his career he has scored 15 or more points and in those games, SDSU is 10-1.
- Set career-highs in points (25), FG (9) & FGA (15) at Arizona State (12/10).
- With 12 points vs. Saint Mary's (12/22) recorded his fifth double-digit scoring game of the season.
- Reached double digit scoring (12 pts.) vs. Colorado State (1/2) & equaled a season-high w/ two
- Set career-highs with 28 points, including hitting a career-best 8 three pointers. The eight threes are the most by an Aztec player since Chase Tapley had eight at Baylor on Nov. 15, 2011 and tied for the second most in a game in school history.
- Led team in assists vs. Nevada (1/7); it was the first time this season and third of his career.
- Led the team with 18 points at Air Force (1/22).
- His 24 pts at Air Force (1/24) led the team and set career-highs with 17 FGA & 13 3Pt-FGA.
- With 16 pts vs. Wyoming (1/28) led the team in scoring for the third straight game & his 4 assists \*\* Denotes an active streak are a career-best.

Opponent	GS	MP	FG	3FG	FT	O-D-R	PF	TP	Α	TO	S	В
UCLA	*	32	4-8	3-5	4-4	0-3-3	3	15	0	0	0	0
UC Irvine	*	24	1-7	1-5	0-0	0-2-2	2	3	1	1	1	0
St. Katherine	*	22	4-8	3-6	5-5	0-3-3	-1	16	-1	1	2	0
Pepperdine	*	31	6-12	1-6	4-5	1-4-5	0	17	0	2	1	0
at Arizona State	*	33	9-15	5-9	2-2	2-4-6	1	25	0	1	2	0
BYU	*	32	1-9	1-5	0-0	1-2-3	2	3	1	1	0	0
vs. Saint Mary's	*	28	2-6	2-5	6-6	0-2-2	0	12	0	1	1	0
Colorado State	*	28	4-11	4-9	0-0	0-5-5	5	12	1	1	2	0
Colorado State	*	28	9-12	8-11	2-2	0-9-9	4	28	3	2	2	0
<u>Nevada</u>	*	33	3-6	2-4	0-0	0-5-5	2	8	3	0	0	_1
Nevada	*	31	2-10	1-6	2-3	2-2-4	2	7	2	0	0	0
at Utah State	*	34	3-10	2-6	0-0	0-3-3	- 1	8	1	0	3	0
at Utah State	*	23	5-9	1-5	0-0	0-3-3	4	-11	0	1	0	_1
at Air Force	*	24	7-13	3-6	1-2	2-0-2	0	18	1	0	1	0
at Air Force	*	28	8-17	6-13	2-2	0-2-2	1	24	3	1	0	0
Wyoming	*	26	6-11	3-6	1-2	2-4-6	- 1	16	4	1	1	0
Wyoming	*	24	3-4	2-2	2-2	0-2-2	2	10	0	1	0	0
vs. New Mexico (Canceled	)											
vs. New Mexico (Canceled	)											
San Jose State												
San Jose State												_
at Fresno State												
at Fresno State												
Boise State												
Boise State												
at UNLV (Postponed)												

2020-21 GAME-BY-GAME STATISTICS

## MISCELLANEOUS STATS/SAN DIEGO STATE RECORD

2020-	Z i beuson		Cureer	
Category	Games	SDSU W/L	Games	SDSU W/L
Double-Figure Scoring	12	10-2	42	37-5
15-Point Games	8	8-0	16	15-1
Led SDSU in Scoring	8	8-0	13	12-1
Led SDSU in Rebounding	1	1-0	8	7-1
Led SDSU in Assists	1	1-0	3	1-2
Multiple Three-Pointers	12	10-2	55	45-10
One Turnover or Less	15	11-4	99	72-27

Consecutive Games	Current	Long
Consecutive Games Played	58	58*
Without Fouling Out	9	29
Scoring A Point	17	20
At Least One Three-Pointer	17	17*
One Turnover or Less	8	36

### **Trending**

- In the last four games, averaged 117.0 pts while shooting 24-of-35 (.686) from the floor and 14-of-27 (.519) from the bonus distance.
- With 80 career wins, ranks No. 14 the programs career-wins list and against Saint Mary's (12/22) became the 34th player in program's DI era (1970-71) to appear in 100 contests.
- This season 62.3 percent of his buckets are from the bonus distance (48-of-77) and for his career 68.3 percent of his scoring output had been from beyond the arc (190-of-278).
- At Utah State (1/16) made 4 two-point buckets and 1 three pointer. It marked just the second time this year (also vs. Pepperdine on 12/6) and eighth time, in 110 career games, that he made three-plus more two pointers than three pointers in a game.
- Has been the team's leading scorer in 8-of-17 games this season.
- Has hit at least one three pointer in each contest in 2020-21, multiple treys in 12 games, three or more in 8 games and drained a career-best 8 vs. Colorado State (1/4).
- Has missed only 4 FTs this year (31-of-35) and in the last two seasons has missed only 7 (69-of-76 or 90.8 percent).
- Has progressively increased his scoring average in each of his four seasons.
- Needs to average 13.5 points over the next 10 games to become the 35th player in program history to reach the 1,000-point milestone.

#### SCHAKEL CAREER STATISTICS

		***************************************																	
Year	G-GS	MinAvg.	FG-FGA	Pct.	3P-3PA	Pct.	FT-FTA	Pct.	OR	DR	Reb	Avg.	PF-D	AT	TO	BS	ST	Pts	Avg.
17-18	33-0	455-13.8	33-100	.330	27-78	.346	13-19	.684	18	50	68	2.1	66-1	19	9	3	12	106	3.2
18-19	28-16	651-23.3	63-141	.447	44-106	.431	37-44	.833	21	81	100	3.7	85-5	30	15	4	22	207	7.4
19-20	32-31	849-26.5	105-232	.453	71-163	.436	38-41	.927	22	88	110	3.4	66-1	18	17	2	27	319	10.0
20-21	17-17	483-28.4	77-168	.458	48-109	.440	31-35	.886	10	55	65	3.8	31-1	21	14	2	16	233	13.7
TOTAL	110-64	2,438-22.2	278-641	.434	190-456	.417	119-139	.856	71	274	345	3.1	248-8	88	55	11	77	865	7.9

Season 2 vs. Wyoming (1/28/21) Career 2 vs. Texas Southern (11/5/19)

#### Rebounds

1 vs. UC Irvine (11/27/20) Season Career 1 vs. UC Irvine (11/27/20)

#### <u>Assists</u>

Season 1 vs. Wyoming (1/30/21) 1 at Air Force (1/22/21)

1 vs. St. Katherine (12/2/20) 1 vs. Wyoming (1/30/21)

Career 1 at Air Force (1/22/21)

1 vs. St. Katherine (12/2/20) 1 vs. New Mexico (2/11/20)

1 vs. Cal Poly (12/28/19)

#### **Field Goals**

1 vs. Wyoming (1/28/21) Season 1 vs. Texas Southern (11/5/19)

#### Field Goals Attempted

1 vs. Wyoming (1/28/21) Season

1 vs. St. Katherine (12/2/20) 2 vs. San Diego Christian (12/18/19) Career

2 vs. Texas Southern (11/5/19)

#### **Three-Point Field Goals**

Season Career

#### **Three-Point FG Attempted**

1 vs. San Diego Christian (12/18/19) Career

#### **Free Throws**

Season

1 vs. Cal Poly (12/28/19)

#### Free Throws Attempted

Season Career

2 vs. Cal Poly (12/28/19)

#### Steals

1 vs. Wyoming (1/30/21) 1 at Air Force (1/22/21) 1 vs. Wyoming (1/30/21) Career

1 at Air Force (1/22/21) 1 vs. Texas Southern (11/5/19)

#### **Blocked Shots**

Season

#### Minutes Played

3:44 vs. St. Katherine (12/2/20) Season 4 vs. San Diego Christian (12/18/19)



# 21 • JARED BARNETT

GUARD • 6-1 • 145 • SOPHOMORE - SQ PLAYA VISTA, CALIF. (WESTCHESTER HIGH)

#### **Quick Hits**

- Competed in 10 games as a walk-on during the 2019-20 season.
- Was not part of the travel squad during his freshman season.
- As a senior in high school averaged 13.0 points, 6.0 assists and 3.0 rebounds (according to Max-Preps) and guided his team to a 24-5 record and a birth in the Los Angeles City Section finals in
- Earned second-team All-Western League honors his final year at Westchester High School.

#### Season Highlights

- Made his season debut vs. UC Irvine (11/27) and grabbed his first collegiate rebound.
- In a season-high 3:44 vs. St. Katherine (12/2) picked up his first assist and attempted his first shot of the season.
- Picked up his first steals of the year at Air Force (1/22).
- Sank his first bucket of the season vs. Wyoming (1/28).
- Has an assist & a steal vs. Wyoming (1/30).

His four straight appearances (at Air Force on 1/22 through vs. Wyoming on 1/30) mark the longest streak of his career.

L	UZU	FZIU	AIVII	-ו ע-	UAIV	NE SIA	וכוו	IC				
Opponent	GS	MP	FG	3FG	FT	O-D-R	PF	TP	Α	TO	S	В
UCLA		DNP										
UC Irvine		1_	0-0	0-0	0-0	0-1-1	0	0	0	1	0	0
St. Katherine		4	0-1	0-0	0-0	0-0-0	0	0	1	0	0	0
Pepperdine		DNP										
at Arizona State		DNT										
BYU		DNP										
vs. Saint Mary's		DNP										
Colorado State		INJ										
Colorado State		INJ										
Nevada		INJ										
Nevada		INJ										
at Utah State		DNP										
at Utah State		DNP										_
at Air Force		4	0-0	0-0	0-0	0-0-0	0	0	1	1	1	0
at Air Force		2	0-0	0-0	0-0	0-0-0	0	0	0	1	0	0
Wyoming		3	1-1	0-0	0-0	0-0-0	0	2	0	0	0	0
Wyoming		1_	0-0	0-0	0-0	0-0-0	0	0	1	0	1	0
vs. New Mexico (Canceled	)											
vs. New Mexico (Canceled	)											_
San Jose State												
San Jose State												
at Fresno State												_
at Fresno State												_
Boise State												_
Boise State												
at UNLV (Postponed)												_
at UNLV (Postponed)												_

2020-21 GAME-RY-GAME STATISTICS

MISCELLANEOUS STATS/SAN DIEGO STATE RECORD									
2020-2 Category	?1 Season Games	SDSU W/L	Career Games	SDSU W/L					
Double-Figure Scoring	0	0-0	0	0-0					
15-Point Games	0	0-0	0	0-0					
13-FUIII DUINES		0-0	U	<u>U-U</u>					
Led SDSU in Scoring	0	0-0	0	0-0					
Led SDSU in Rebounding	0	0-0	0	0-0					
Led SDSU in Assists	0	0-0	0	0-0					
Multiple Three-Pointers One Turnover or Less	0	0-0 6-0	0 16	0-0 16-0					
Consecutive Games	Current	Long							
Consecutive Games Played	4	4*							
Without Fouling Out	16	16*							
Scoring A Point	-	1							
At Least One Three-Pointer	-	-							
One Turnover or Less	16	16*							
* - Denotes an active streak									

### RARNETT CAREER STATISTICS

DAKI	VEII CA	<u>areer ji<i>f</i></u>	<u> </u>																
Year	G-GS	MinAvg.	FG-FGA	Pct.	3P-3PA	Pct.	FT-FTA	Pct.	OR	DR	Reb	Avg.	PF-D	ΑT	TO	BS	ST	Pts	Avg.
19-20	10-0	16-1.6	1-6	.167	0-1	.000	1-2	.500	0	0	0	0.0	5-0	2	2	0	1	3	0.3
20-21	6-0	14-2.3	1-2	.500	0-0	.000	0-0	.000	0	1	1	0.2	1-0	3	3	0	2	2	0.3
ΤΟΤΔΙ	16-0	30-1.9	2-8	.250	0-1	.000	1-2	.500	0	1	1	0.1	6-0	5	5	0	3	5	0.3

Season 10 vs. Pepperdine (12/6/20) Career 11 at Ohio State (1/11/18)\*

Rebounds

7 vs. Wyoming (1/28/21) Season Career 8 vs. Catholic University (12/12/17)\*

**Assists** 

3 vs. UC Irvine (11/27/20) Season 3 vs. UC Irvine (11/27/20)

Field Goals

5 vs. Pepperdine (12/6/20) Season 5 vs. Pepperdine (12/6/20) Career

Field Goals Attempted
Season 7 at Utah State (1/16/21) 7 at Utah State (1/16/21)

#### **Three-Point Field Goals**

1 vs. Colorado State (1/4/21) Season 1 vs. Brigham Young (12/18/20) 1 vs. UC Irvine (11/27/20) 1 vs. Colorado State (1/4/21) Career 1 vs. Brigham Young (12/18/20) 1 vs. UC Irvine (11/27/20)

1 vs. Rutgers (12/17/18)\* 1 vs. Minnesota (1/18/18)\* 1 at Michigan (1/15/18)\*

1 at Ohio State (1/11/18)\* 1 vs. Catholic University (12/12/17)\* 1 vs. Gardner-Webb (12/9/17)\*

1 vs. Jackson State (11/20/17)\*

#### **Three-Point FG Attempted**

3 at Utah State (1/14/21) Season 3 vs. UC Irvine (11/27/20) 3 at Utah State (1/14/21) Caree 3 vs. UC Irvine (11/27/20)

#### Free Throws

6 vs. Wyoming (1/30/21) Season 6 vs. Wyoming (1/30/21)

**Free Throws Attempted** 

7 vs. Wyoming (1/30/21) Season Career 7 vs. Wyoming (1/30/21) 7 at Ohio State (1/11/18)\*

Steals

Season 3 vs. Pepperdine (12/6/20) 3 vs. Pepperdine (12/6/20)

#### **Blocked Shots**

2 vs. Saint Mary's (12/22/20) Season Career 2 vs. Saint Mary's (12/22/20) 2 vs. Loyola Chicago (12/8/18)\* 2 vs. Wisconsin (2/4/18)\*

**Minutes Played** 

22:45 vs. Wyoming (1/30/21) Career 25 vs. Minnesota (1/18/18)\*

\*-at Maryland

# 23 • JOSHUA TOMAIĆ

FORWARD • 6-9 • 230 • SENIOR - TR LANZAROTE, CANARY ISLANDS, SPAIN (CANARIAS ACADEMY/MARYLAND)

#### **Quick Hits**

- Pronounced toe-MY-itch
- When he initially signed with and competed for Maryland, he was reportedly the first Canarian to compete for an NCAA collegiate basketball program.
- Speaks Spanish, English, German and Croatian.
- Has a 7-1 wing span and can play with his back to the basket, step out and hit from long range as well as run the floor.
- A 2020 graduate of Maryland and has one season of eligibility.

#### **Season Highlights**

- Made his SDSU debut vs. No. 22/21 UCLA (11/25) & in 15 minutes grabbed 3 rebs, had 1 assist and 1 steal along with 9 pts, his highest point total since he has 11 at Ohio State (1/11/18).
- Totaled a career-best three assists vs. UC Irvine (11/27).
- Had his best rebounding game of the season with 6 vs. St. Katherine (12/2).
- Reached double figure scoring with 10 pts. vs. Pepperdine (12/6). It was the first time he reached double digits since a game at Ohio State (1-11-18), where he set his career-high w/11.
- At Arizona State (12/10), had his second game of the season with more offensive than defensive boards (2 off. 0 def).
- Equaled a career-high with two blocks vs. Saint Mary's (12/22).
- Played a season-high 21 minutes at Utah State (1/16).
- Went 3-for-3 for 6 pts at Air Force (1/24).
- Led team with 7 rebs vs. Wyoming (1/28).
- Scored 8 pts, including going 6-of-7 from the line, in a season-high 22:45 vs. Wyoming (1/30).

#### **Trending**

- In his last three games averaged 7.3 pts, 4.0 rebs, 1.3 assists & 0.7 blocks.
- In the Air Force series (1/22 & 1/24) averaged 5.0 pts (4-of-6 FG .667), 3.5 rebs and 1.0 assists.
- In the first 17 games of this season he has 79 pts. versus 26 total points in 36 appearances in his final two seasons at Maryland (2018-19 & 2019-20) and eclipsing his point total (57 pts) from his freshman year where he appeared in 26 games.
- Is four points from equaling his three-year career-point total at Maryland (83 pts in 62 games). Per 40 minutes played this season, is averaging 12.1 points, 8.6 rebounds, 2.1 steals & 2.0 assists.
- His .492 FG percentage ranks No. 3 on the team among those with at least 50 FG attempts.
- Has 13 steals in 17 games this year after not recording a steal in 62 games at Maryland.
- Logged double-digit minutes in eight straight games, from Dec. 18, 2020-Jan. 16, 2021, the longest streak of his career.
- His 19 straight appearances (dating back to March 3, 2020) is the second longest games played streak of his career trailing a 23-game run from Dec. 7, 2017 to Nov. 6, 2018.
- Has 6 blocks in the last 11 games, after recording 4 in his previous 42 games.

UCLY   1-1	202	U-Z1 (	JAIMI	ר-חו-	UAN	IL JIA	וכוו	IC)				
UC Irvine	Opponent GS	MP.	FG	3FG		O-D-R	PF	TP	Α	TO	S	В
St. Katherine     18     0-0     0-0     0-6-6     2     0     0     1     C       Pepperdine     14     5-6     0-1     0-0     1-4-5     4     10     0     1     1       BYU     16     1-4     1-2     1-1     2-0-2     4     3     0     0     1     0       BYU     16     1-4     1-2     0-1     0-2-2     1     3     2     0     2     2       vs. Soint Mary's     15     2-3     0-0     0-0     0-2-2     3     4     1     0     2       Colorado State     16     2-3     0-0     0-0     0-2-2     3     4     1     0     0       Colorado State     16     12-1     1-1     1-2     2-1-3     3     0     0     1     0       Revado     14     0-3     0-0     0-0     2-1-3     3     0     0     0     1     0       Nevado     12     1-3     0-0     0-0     0-1-1     2     1     1     0     0       Nevado     12     1-5     0-3     2-2     2-2     4     4     0     1     1     0	UCLA	15	4-5	0-1	1-1	2-1-3	4			0	1	0
Pepperdine	UC Irvine	17	2-4	1-3	0-0	0-1-1	3	5	3	3	1	0
at Arizona State  9 1-4 0-2 1-1 2-0-2 4 3 0 0 1 6 BYU 16 1-4 1-2 0-1 0-2-2 1 3 2 0 2 0 Colorado State 16 1-3 0-0 0-0 0-2-2 3 4 1 1 0 2 Colorado State 16 2-3 0-0 0-0 0-2-2 3 4 1 1 0 2 Colorado State 16 1-2 1-1 1-2 2-1-3 3 4 1 2 1 1 Revada 14 0-3 0-0 0-0 0-1-1 2 2 1 1 0 0 Bevada 14 0-3 0-0 0-0 0-1-1 2 2 1 1 0 0 Colorado State 16 1-2 1-1 1-2 2-1-3 3 0 0 0 1 1 Colorado State 17 1-3 0-0 0-0 0-1-1 2 2 1 1 0 0 Colorado State 18 1-2 1-1 1-2 2-1-3 3 0 0 0 1 1 Colorado State 19 1-3 0-0 0-0 0-1-1 2 2 1 1 0 0 Colorado State 19 1-3 0-0 0-0 0-1-1 2 2 1 1 0 0 Colorado State 19 1-3 0-0 0-0 0-1-1 2 2 1 1 0 0 Colorado State 19 1-3 0-0 0-0 0-1-1 2 2 1 1 0 0 Colorado State 20 1-2 1-2 1-2-3 4 5 0 0 0 0 0 Colorado State 21 2-7 0-2 1-2 1-2-3 4 5 0 0 0 0 Colorado State 22 2-2-4 1 4 0 0 1 1 0 Colorado State 23 1-2 0-1 6-7 2-2-4 4 8 1 0 0 0 Colorado State 24 1-2 1-2 1-2 1-2 1-2 1-2 1-2 1-2 1-2 1-2	St. Katherine	18	0-0	0-0	0-0	0-6-6	2	0	0	0	1	0
SYU	Pepperdine	14	5-6	0-1	0-0	1-4-5	4	10	0	1	2	0
vs. Saint Mary's         15         2.3         0.0         0.0         0.2.2         3         4         1         1         0         2           Colorado State         16         1.2         1.1         1.2         2.1.3         3         4         1         1         0         0         0         0.0         3.3         2         4         0         0         1         1         1.2         2.1.3         3         4         1         2         1         1         Nevado         14         0.3         0.0         0.0         0.1         1         0         0         0         0.1         1         0         0         0         0.1         1         0         0         0         0         0         0         0         0         0         1         0	at Arizona State	9	1-4	0-2	1-1	2-0-2	4			0		0
Colorado State         16         2-3         0-0         0-0         0-3-3         2         4         0         0         1         1         Colorado State         16         1-2         1-1         1-2         2-1-3         3         4         1         2         1         1         2         1-1         1-2         2-1-3         3         4         1         2         1         1         2         1-1         1         2         1-1         3         0         0         0         0         1-1         2         2         1         0         0         1         0         0         0         0         0         0         0         0         0         0         0         0         0         1         0         0         0         0         0         1         0         0         0         0         0         0         1         0 <td>BYU</td> <td>16</td> <td>1-4</td> <td>1-2</td> <td>0-1</td> <td>0-2-2</td> <td>1</td> <td>3</td> <td>2</td> <td>0</td> <td>2</td> <td>0</td>	BYU	16	1-4	1-2	0-1	0-2-2	1	3	2	0	2	0
Colorado State   16   1-2   1-1   1-2   2-1-3   3   4   1   2   1     Nevada   14   0-3   0-0   0-0   2-1-3   3   0   0   0   1     Nevada   12   1-3   0-0   0-0   0-1-1   2   2   1   1   0     at Utah State   12   1-5   0-3   2-2   2-2-4   1   4   0   1   1     at Utah State   21   2-7   0-2   1-2   1-2-3   4   5   0   0   0     at Air Force   9   1-3   0-0   0-2   2-2   2-2-4   1   1   0   0     at Air Force   9   1-3   0-0   0-2   2-2   2-2-4   1   1   0   0     at Air Force   17   3-3   0-0   0-0   2-2-2   1   6   1   0   0     Wyoming   20   4-6   0-0   0-0   2-5-7   2   8   2   0   0     Wyoming   23   1-2   0-1   6-7   2-2-4   4   8   1   0   0     vs. New Mexico (Canceled)   vs. New Mexico (Canceled)   vs. New Mexico (Canceled)   San Jose State   3-2-2-2-2-2-2-2-2-2-2-2-2-2-2-2-2-2-2-2	vs. Saint Mary's	15	2-3	0-0	0-0	0-2-2	3	4	1	1	0	2
Nevada	Colorado State	16	2-3	0-0	0-0	0-3-3	2	4	0	0	1	_1
Nevoda	Colorado State	16	1-2	1-1	1-2	2-1-3	3	4	1	2	1	_1
at Utah State 12 1.5 0.3 2.2 2.2.4 1 4 0 1 1 0 1 1 0 1 1 1 1 1 1 1 1 1 1	Nevada	14	0-3	0-0	0-0	2-1-3	3	0	0	0	1	0
at Utuh State 21 2-7 0-2 1-2 1-2-3 4 5 0 0 0 0 at Air Force 9 1-3 0-0 2-4 3-2-5 5 4 1 1 0 0 at Air Force 17 3-3 0-0 0-0 2-0-2 1 6 1 0 0 1 Wyoming 20 4-6 0-0 0-0 2-2-7 2 8 2 0 0 1 Wyoming 23 1-2 0-1 6-7 2-2-4 4 8 1 0 0 0 0 0 0 0 0 0 0 0 0 0 0 0 0 0 0	Nevada	12	1-3	0-0	0-0	0-1-1	2	2	1	1	0	0
at Air Force 9 1-3 0-0 2-4 3-2-5 5 4 1 1 0 0 at Air Force 17 3-3 0-0 0-0 2-0-2 1 6 1 0 0 1 Wyoming 20 4-6 0-0 0-0 2-5-7 2 8 2 0 0 1 Wyoming 23 1-2 0-1 6-7 2-2-4 4 8 1 0 0 0 (vs. New Mexico (Canceled) vs. New Mexico (Canceled)	at Utah State	12	1-5	0-3	2-2	2-2-4	1	4	0	1	1	0
at Air Force 17 3-3 0-0 0-0 2-0-2 1 6 1 0 0 1 Wyoming 20 4-6 0-0 0-0 2-5-7 2 8 2 0 0 1 Wyoming 23 1-2 0-1 6-7 2-2-4 4 8 1 0 0 0 vs. New Mexico (Canceled) vs. New Mexico (Canc	at Utah State	21	2-7	0-2	1-2	1-2-3	4	5	0	0	0	0
Wyoming   20   4-6   0-0   0-0   2-5-7   2   8   2   0   0   1	at Air Force	9	1-3	0-0	2-4	3-2-5	5	4	1	1	0	0
Wyoming   23 1-2 0-1 6-7 2-2-4 4 8 1 0 0 (vs. New Mexico (Canceled)	at Air Force	17	3-3	0-0	0-0	2-0-2	1	6	1	0	0	_1
vs. New Mexico (Canceled) vs. New Mexico (Canceled) San Jose State San Jose State af Fresno State af Fresno State di Fresno State di Unit (Postponed)	Wyoming	20	4-6	0-0	0-0	2-5-7	2	8	2	0	0	_1
vs. New Mexico (Canceled) San Jose State San Jose State at Fresno State at Fresno State Boise State Boise State at UNLY (Postponed)	Wyoming	23	1-2	0-1	6-7	2-2-4	4	8	1	0	0	0
Son Jose State Son Jose State da Fresno State at Fresno State da Fresno State Boise State Boise State UNLY (Postponed)	vs. New Mexico (Canceled)											
San Jose State at Fresno State at Fresno State Boise State Boise State at UNLY (Postponed)	vs. New Mexico (Canceled)											
at Fresno State at Fresno State Boise State Boise State at UNLY (Postponed)	San Jose State											
af Fresno State Boise State Boise State at UNILY (Postponed)	San Jose State											
Boise State Boise State at UNLY (Postponed)	at Fresno State											
Boise State at UNLY ( <u>Postponed</u> )	at Fresno State											
at UNLV (Postponed)	Boise State											
	Boise State											
at UNLV (Postponed)	at UNLV (Postponed)											
	at UNLV (Postponed)											

2020-21 GAME-RY-GAME STATISTICS

### MISCELLANEOUS STATS/MARYLAND & SAN DIEGO STATE RECORD

2020-	·21 Season		Career	
Category	Games	SDSU W/L	Games	UM & SDSU W/L
Double-Figure Scoring	1	1-0	2	1-1
15+ Point Games	0	0-0	0	0-0
Led Team in Scoring	0	0-0	0	0-0
Led Team in Rebounding	1	1-0	3	3-0
Led Team in Assists	1	1-0	1	1-0
10+ Rebound Games	0	0-0	0	0-0

Consecutive Games	Current	Long
Consecutive Games Played	19	23
Without Fouling Out	3	75
Scoring A Point	7	7*
Double Figure Scoring	-	1
With At Least One Assist	4	4*
Consecutive Starts	-	1

<sup>\* -</sup> Denotes an active streak

TOM	<u>AIĆ CA</u>	REER STAT	<b>TISTICS</b>														* - a:	t Maryland	
Year	G-GS	MinAvg.	FG-FGA	Pct.	3P-3PA	Pct.	FT-FTA	Pct.	OR	DR	Reb	Avg.	PF-D	ΑT	TO	BS	ST	Pts	Avg.
17-18*	26-1	230-8.8	20-31	.645	7-15	.467	10-17	.588	17	30	47	1.8	21-0	8	10	6	0	57	2.2
18-19*	20-1	71-3.6	4-9	.444	0-1	.000	0-1	.000	5	11	16	0.8	11-0	0	5	3	0	8	0.4
19-20*	16-0	54-3.4	8-11	.727	0-2	.000	2-4	.500	4	4	8	0.5	12-0	0	0	1	0	18	1.1
20-21	17-0	261-15.4	31-63	.492	3-16	.188	14-20	.700	21	35	56	3.3	48-1	14	10	6	13	79	4.6
ΤΟΤΔΙ	79-7	617-7.8	63-114	.553	10-34	.294	26-42	.619	47	80	127	1.6	88-1	22	25	16	13	162	2.1

## SEASON/CAREER HIGHS Season Rebounds Season **Assists** Season Field Goals Season **Field Goals Attempted** 1 vs. Wyoming (1/28/21) **Three-Point Field Goals Three-Point FG Attempted** Season **Free Throws** Free Throws Attempted Steals Season **Blocked Shots** Minutes Played

1:01 vs. Wyoming (1/28/21)



## 24 • TYLER BROUGHTON

GUARD ● 6-4 ● 190 ● FRESHMAN - HS LADERA RANCH, CALIF. (TESORO HIGH)

#### **Quick Hits**

- Twin brother Triston is a member of the San Diego State men's basketball team.
- A member of the 2019-20 practice squad, helping the team to a 30-2 record, its 12th MW crown and as high as a No. 4 ranking before ending the season at No. 6.
- As a high school senior (2018-19) led the team to the Sea View League (SVL) title averaging 12.0
  points and 5.0 assists (according to MaxPreps.com) and named the SVL's Most Valuable Player.
- Competed in CIF Southern Section playoffs in each of his two varsity seasons (2017-18 & 2018-19).
- Competed in the North-South Orange County All-Star basketball game in 2019.
- Son of former NBA player Chris Mills.

#### Season Highlights

- Made his career debut vs. St. Katherine (12/2) playing one minute.
- Made the second appearance of his career and attempted his first shot of the season vs. Wyoming (1/78)
- Appeared in back-to-back games for the first time in his career vs. Wyoming on 1/28 & 1/30.

						0.0.0				τ0	_	_
Opponent	GS	MP	FG	3FG	FT	O-D-R	PF	TP	A	TO	S	В
UCLA		DNP							_			_
UC Irvine		DNP					_	_	_	_	_	_
St. Katherine		1_	0-0	0-0	0-0	0-0-0	0	0	0	0	0	0
Pepperdine		DNP										_
at Arizona State		DNT										_
BYU		DNP										_
vs. Saint Mary's		DNT										
Colorado State		DNP										_
Colorado State		DNP										_
Nevada		INJ										_
<u>Nevada</u>		INJ										
at Utah State		DNT										
at Utah State		DNT										_
at Air Force		DNT										_
at Air Force		DNT										_
Wyoming		1_	0-1	0-0	0-0	0-0-0	0	0	0	0	0	0
Wyoming		0+	0-0	0-0	0-0	0-0-0	0	0	0	0	0	0
vs. New Mexico (Canceled	)											
vs. New Mexico (Canceled	)											
San Jose State												
San Jose State												
at Fresno State												
at Fresno State												_
Boise State												_
Boise State												_
at UNLV (Postponed)												_
at UNLV (Postponed)												_
												_

2020-21 GAME-BY-GAME STATISTICS

MISCELLANEOUS STATS/SAN DIEGO STATE RECORD									
2020-2	21 Season Games	SDSU W/L	Career Games	SDSU W/L					
Double-Figure Scoring	0	0-0	0	0-0					
15-Point Games	0	0-0	0	0-0					
Led SDSU in Scoring	0	0-0	0	0-0					
Led SDSU in Rebounding	0	0-0	0	0-0					
Led SDSU in Assists	0	0-0	0	0-0					
Multiple Three-Pointers	0	0-0	0	0-0					
One Turnover or Less	3	3-0	3	3-0					
Consecutive Games	Current	Long							
Consecutive Games Played	2	2*							
Without Fouling Out	3	3*							
Scoring A Point									
At Least One Three-Pointer	-								
One Turnover or Less	3	3*							

TVIED			CTATICTICC
ITLEK	BROUGHTON	I CAREER	SIAHSHCS

Year	G-GS	MinAvg.	FG-FGA	Pct.	3P-3PA	Pct.	FT-FTA	Pct.	OR	DR	Reb	Avg.	PF-D	AT	TO	BS	ST	Pts	Avg.
20-21	3-0	2-0.7	0-1	.000	0-0	.000	0-0	.000	0	0	0	0.0	0-0	0	0	0	0	0	0.0

Season 18 vs. Saint Mary's (12/22/20) Career 18 vs. Saint Mary's (12/22/20)

#### Rebounds

15 at Arizona State (12/10/20) Season 15 at Arizona State (12/10/20) Career

#### **Assists**

2 vs. Colorado State (1/2/21) Season 4 vs. San José State (3/2/19)

#### Field Goals

8 vs. Saint Mary's (12/22/20) Season Career 8 vs. Saint Mary's (12/22/20)

#### Field Goals Attempted

12 at Arizona State (12/10/20) Season Career 12 at Arizona State (12/10/20)

#### **Three-Point Field Goals**

Season Career

#### Three-Point FG Attempted

2 at Arizona State (12/10/20) Season Career 2 at Arizona State (12/10/20)

#### Free Throws

Season 8 vs. Nevada (1/7/21) 8 vs. Nevada (1/7/21) Career

#### Free Throws Attempted

10 vs. Nevada (1/7/21) Season Career 10 vs. Nevada (1/7/21)

#### Steals

3 at Utah State (1/14/21) Season Career 3 at Utah State (1/14/21)

#### **Blocked Shots**

6 vs. Saint Mary's (12/22/20) Season Career 6 vs. Saint Mary's (12/22/20)

#### Minutes Played

27:57 vs. Nevada (1/9/21) Season 32 vs. Utah State (2/9/19) Career



# NATHAN MENSAH

at Fresno State

at UNLV (Postponed)

Boise State

Boise State

FORWARD • 6-10 • 230 • JUNIOR - 2L LABADI, ACCRA, GHANA (FINDLEY PREP (NEV.))

#### Rankings

- MW No. 2 Blocked Shots (1.53/g); No. 7 Rebounds (6.53/g); No. 9 Offensive Rebounds (2.06/a): No. 10 - Defensive Rebounds (4.47/a)
- NCAA No. 51 Blocks (26); No. 82 Blocks per Game (1.53); No. 122 Rebounds (111); No. 178 - Double Doubles (2); No. 225 - Free Throw Attempts (61); No. 250 - Rebounds per game (6.50); No. 261 - Offensive Rebounds per Game (2.06); No. 324 - Defensive Rebounds per game (4.47)
- SDSU CAREER No. 10 Blocked Shots (87)

#### **Quick Hits**

- Pronounced MEN-sa
- Started 33 straight games over two seasons before an injury ended his 2019-20 season.
- MW Ranking in 2018-19: 5th in blocks, 10th in offensive rebounds & 16th in rebounds.
- In 2018-19, his 187 total rebounds and 39 blocks rank eighth and fourth, respectively, in SDSU's at Air Force Division I freshman history.
- Was on pace to set career-high in nearly every statistical category before his season came to an end after 13 games in 2019-20.

#### **Season Highlights**

- Made his first appearance since Dec. 18, 2019 & led the team w/ 7 rebs. vs. No. 22/21 UCLA (11/25) and hoisted the first three-pointer of his career.
- Scored a then season-high 9 pts. (4-of-7 FG & 1-of-3 FT) vs. UC Irvine (11/27).
- Vs. St. Katherine (12/2), was an efficient on 3-of-6 FG & 3-of-4 FT for 9 points and led the team in rebounds (7) for the second time this season.
- Enjoyed the best game of his career with 17 pts & 15 rebs at Arizona State (12/10) also blocked a season-high three shots.
- Recorded a career-high 18 points vs. Saint Mary's (12/22) on 8-of-9 shooting from the floor and 2-of-2 from the line and blocked a career-best 6 shots.
- His 15 boards at Arizona State and 6 blocked shots vs. Saint Mary's (12/22) are the most for any player in the MW this season.
- Scored in double figures, 11 pts vs. Colorado State (1/4), for the third time in five games and in those games his shooting .741 (20-of-27).
- Scored in double figures (16 pts vs. Nevada 1/7) for the second game in a row & converted 8-of-10 free throws (both career-highs).
- Reached double figures (15 pts vs. Nevada 1/9) for the third straight game.
- Led the team with 13 points & 9 rebounds at Utah State (1/14) setting a personal record of four straight games in double-figure scoring.
- Led the team in rebounds for the 8th time this season and reach double figure scoring. 13 pts at Air Force (1/22), for the seventh time this season.
- Was an efficient 4-of-5 from the floor for 8 pts vs. Wyoming (1/30).

- Scored in double figures in the four games from Jan. 4 (vs. CSU) to Jan. 14 (at USU), the longest such streak in his college career & his 55 points over that span (13.8 ppg) are the highest fourgame output of his career.
- Averages 12.2 rebounds per 40 minutes played for his career (387 rebs in 1,269 minutes). Has 23 blocked shots in the last 13 games (1.8/g), is averaging 1.5 per game this season and
- 87 career blocked shots rank No. 10 on the program's career list.
- His 44 total rebounds over the five games from Dec. 2 Dec. 22 are the most in a five game stretch in his college career.
- His 1.36 career blocks per game ranks No. 49 among active Division I players.
- In two games at Air Force (1/22 & 1/24) went 6-of-8 (.750) from the floor while he averaged 9.0 pts & 5.0 rebs.
- In the last four games is shooting 70.6 percent (12-of-17).
- Had a streak of 11 straight games with at least one block, from Dec. 2, 2020 to Jan. 16, 2021, which equaled his career-best streak from Nov. 13-Dec. 28, 2019.

is one of two players in the MW who have recorded at least three blocks in a game this season (Utah State's Neemias Queta). Mensah has done it four times in the last 13 games.

#### 2020-21 GAME-BY-GAME STATISTICS FG 3FG FT O-D-R PF Opponent UC Irvine 4-7 0-0 1-3 3-2-5 St. Katherine 18 3-6 0-0 3-4 2-5-7 2-4 0-0 2-2 2-4-6 Pepperdine Pepperdine at Arizona State 27 7-12 0-2 3-4 4-11-15 24 2-2 0-0 4-5 1-2-3 25 8-9 0-0 2-2 3-10-13 RYII vs. Saint Mary's Colorado State 24 1-3 0-0 2-4 1-3-4 5-6 Colorado State 0-0 1-4 3-5-8 Nevada 26 4-7 0-0 8-10 1-6-7 28 6-11 0-0 3-6 4-2-6 <u>Nevada</u> at Utah State 6-9 0-0 1-2 at Utah State 1-5 0-0 1-5 2-3-5 at Air Force 16 5-6 0-0 3-5 3-4-7 13 14 1-2 0-0 3-5 1-2-3 2-4 0-0 0-0 0-5-5 Wyomina 4-5 0-0 0-0 vs. New Mexico (Canceled) vs. New Mexico (Canceled) San Jose State San Jose State <u>at Fresno S</u>tate

### MISCELLANEOUS STATS/SAN DIEGO STATE RECORD

2020-	·21 Season		Career	r		
Category	Games	SDSU W/L	Games	SDSU W/L		
Double-Figure Scoring	7	6-1	17	15-2		
15-Point Games	4	4-0	5	5-0		
Double-Doubles	2	2-0	5	5-0		
10-Rebounding Games	2	2-0	9	9-0		
Led SDSU in Scoring	2	1-1	3	2-1		
Led SDSU in Rebounding	8	6-2	22	17-5		
Led SDSU in Assists	0	0-0	0	0-0		
One Turnover or Less	9	6-3	47	33-14		

Consecutive Games	Current	Long
Double-Figure Scoring	-	4
Double-Figure Rebounding	-	2
Consecutive Games Played	17	47
Without Fouling Out	11	22
Scoring A Point	25	25*
One Turnover or Less	1	15

· - Denotes an active streak

#### MENSAH CARFER STATISTICS

MILL	JAII V	AINEEN JIF																	
Year	G-GS	MinAvg.	FG-FGA	Pct.	3P-3PA	Pct.	FT-FTA	Pct.	OR	DR	Reb	Avg.	PF-D	AT	TO	BS	ST	Pts	Avg.
18-19	34-20	642-18.9	72-133	.541	0-0	.000	46-65	.708	80	107	187	5.5	94-4	20	22	39	9	190	5.6
19-20	13-13	263-20.2	37-60	.617	0-0	.000	16-25	.640	27	62	89	6.8	30-0	4	14	22	10	90	6.9
20-21	17-17	363-21.4	63-103	.612	0-3	.000	37-61	.607	35	76	111	6.5	41-1	10	26	26	10	163	9.6
ΤΟΤΔΙ	64-50	1269-19.8	172-296	.581	0-3	.000	99-151	.656	142	245	387	6.0	165-5	34	62	87	29	443	6.9

## SEASON/CAREER HIGHS Season Rebounds Season **Assists** Season Field Goals Season Field Goals Attempted **Three-Point Field Goals** Season **Three-Point FG Attempted** Free Throws Season **Free Throws Attempted Steals** Season **Blocked Shots** Season Minutes Played

Season



# 32 • DEREK MORHAR

GUARD • 6-5 • 165 • FRESHMAN - HS CALABASAS, CALIF. (CALABASAS HIGH)

#### **Quick Hits**

- Pronounced MORE-har.
- Earned high school team's Most Valuable Player as a senior, averaging 17.6 points and 5.5 rebounds, and was twice named the team's Most Improved Player (as a sophomore and a junior).
- A first-team All-Marmonte League performer and Ventura County Basketball Coaches Association all-county selection as a senior.
- Won the Marmonte League championship as a junior, with a 7-1 conference record and competed in the CIF Southern Section playoffs.

ZUZU-ZI GAME-BY-GAME STATISTICS													
Opponent G	S	MP	FG	3FG	FT	O-D-R	PF	TP	Α	TO	S	В	
UCLA	[	NP											
UC Irvine	[	ONP											
St. Katherine	[	ONP											
Pepperdine Pepperdine	[	ONP										_	
at Arizona State	[	DNT											
BYU		ONP											
vs. Saint Mary's	[	ONT											
Colorado State	[	ONP											
Colorado State	[	ONP										_	
<u>Nevada</u>		ONP											
Nevada		ONP											
at Utah State		ONT											
at Utah State		ONT										_	
at Air Force		ONT											
at Air Force		ONT											
Wyoming		ONP											
Wyoming	[	ONP											
vs. New Mexico (Canceled)												_	
vs. New Mexico (Canceled)													
San Jose State												_	
San Jose State													
at Fresno State													
at Fresno State												_	
Boise State												_	
Boise State												_	
at UNLV (Postponed)													
at UNLV (Postponed)													

2020 21 CAME BY CAME STATISTICS

## MISCELLANEOUS STATS/SAN DIEGO STATE RECORD

2020-	21 Season		Career	
Category	Games	SDSU W/L	Games	SDSU W/L
Double-Figure Scoring	0	0-0	0	0-0
15-Point Games	0	0-0	0	0-0
Led SDSU in Scoring	0	0-0	0	0-0
Led SDSU in Rebounding	0	0-0	0	0-0
Led SDSU in Assists	0	0-0	0	0-0
Multiple Three-Pointers	0	0-0	0	0-0
One Turnover or Less	0	0-0	0	0-0

Consecutive Games	Current	Lon
Consecutive Games Played	-	
Without Fouling Out	-	
Scoring A Point	-	
At Least One Three-Pointer	-	
One Turnover or Less	-	

#### **MORHAR CAREER STATISTICS**

Year	G-GS	MinAvg.	FG-FGA	Pct.	3P-3PA	Pct.	FT-FTA	Pct.	OR	DR	Reb	Avg.	PF-D	AT	TO	BS	ST	Pts Avg.
20-21	0-0	0-0.0	0-0	.000	0-0	.000	0-0	.000	0	0	0	0.0	0-0	0	0	0	0	0 0.0 0-0

#### **Points**

Season 14 at Air Force (1/22/21) Career 14 at Air Force (1/22/21)

#### Rebounds

Season 7 vs. UC Irvine (11/27/20) Career 6 vs. Nevada (1/18/20) 6 vs. Grand Canyon (11/13/19)

#### **Assists**

Season Career 3 vs. Pepperdine (12/6/20) 3 vs. Pepperdine (12/6/20) 3 at UNLV (3/14/19) 3 at Utah State (2/26/19)

3 at Colorado State (2/12/19)

#### **Field Goals**

Season 5 at Air Force (1/22/21) Career 5 at Air Force (1/22/21)

#### Field Goals Attempted

Season 9 vs. UCLA (11/25/20) Career 9 vs. UCLA (11/25/20) 9 at BYU (11/9/19)

#### **Three-Point Field Goals**

Season 1 vs. Nevada (1/7/21) 1 vs. Pepperdine (12/6/20) Career 1 vs. Nevada (1/7/21) 1 vs. Pepperdine (12/6/20) 1 vs. UNLV (1/26/19) 1 vs. New Mexico (1/15/19) 1 vs. Brown (12/29/18)

#### **Three-Point FG Attempted**

Season 3 vs. Pepperdine (12/6/20) Career 3 vs. Pepperdine (12/6/20)

#### **Free Throws**

Season 4 at Air Force (1/22/21) 4 vs. UC Irvine (11/27/20) Career 4 at Air Force (1/22/21) 4 vs. UC Irvine (11/27/20) 4 vs. Brown (12/29/18)

#### Free Throws Attempted

Season 8 vs. UC Irvine (11/27/20)
Career 8 vs. UC Irvine (11/27/20)

#### <u>Steals</u>


Season 3 at Air Force (1/22/21) 3 vs. Brigham Young (12/18/20) Career 4 at Colorado State (2/12/19)

#### **Blocked Shots**

Season 2 vs. Nevada (1/9/21)
Career 2 vs. Nevada (1/9/21)
2 vs. Utah State (3/7/20)
2 at UNIV (3/14/19)
2 at UNIV (3/14/19)
2 vs. Air Force (1/30/19)
2 vs. CSUN (1/1/19)

#### Minutes Played

Season 25:45 vs. Pepperdine (12/6/20) Career 26 at Utah State (2/26/19) 26 vs. Nevada (2/20/19)



# 33 • AGUEK AROP

FORWARD ● 6-6 ● 220 ● JUNIOR - 2L OMAHA, NEB. (OMAHA SOUTH HIGH)

#### **Quick Hits**

- Pronounced uh-GWUK uh-ROPE
- Appeared in 53 games, all off the bench, in his first two years.
- Totaled 133 rebounds in his first two seasons (671 minutes) for an average of 7.93 boards per 40 minutes played.
- Named the 2016 Nebraska Gatorade Player of the Year after leading Omaha South Prep to a Class
  A state title and a 28-1 record as a junior in high school.

#### Season Highlights

- Got his first career start vs. No. 22/21 UCLA (11/25) where he equaled career bests with 4 FG & 9 FGA. Reached double figures for the fist time in the last 39 games (10 pts. vs. New Mexico on 1.15.18)
- Led the team with 7 rebs. (3 Off, 4 Def). It was the first time in his 55-game career that he paced
  the team in the category for a game.
- Three assists led the team vs. Pepperdine (12/6), were a season-high and matched his career best.
- At Arizona State (12/10) had more offensive than defensive boards for the third time in four games.
- Set a season-best with three steals vs. Brigham Young (12/18).
- Nabbed more offensive than defensive rebounds (2-to-0) at Utah State.
- Returned to the starting line up at Utah State (1/16) after a four-game hiatus as a starter.
- Totaled a career-high 14 points and equaled a season-best with 3 steals at Air Force (1/22).

#### Trendina

- At Air Force (1/22 & 1/24) averaged 10.0 pts (7-of-9 FG, .778), totaled 5 offensive rebs, with 3 steals and a block.
- Since the Colorado State game (1/4), a total of 7 contests, had gone 14-of-23 (.609) from the floor. In his first six appearances of the year he was 11-of-33 (.333) on field goal attempts.
- In 6-of-13 appearances this season he has recorded more offensive than defensive rebounds.
- In his last 33 games has 46 offensive & 37 defensive rebounds.
- Is the only player on the team with more offensive (20) than defensive rebounds (13) in 2020-21.

2020-21 GAME-BY-GAME STATISTICS													
Opponent	GS	MP	FG	3FG	FT	O-D-R	PF	TP	Α	TO	s	В	
UCLA	*	24	4-9	0-2	2-2	3-1-4	2	10	1	0	0	0	
UC Irvine	*	23	0-3	0-0	4-8	3-4-7	4	4	2	1	1	0	
St. Katherine		INJ											
Pepperdine Pepperdine	*	26	3-7	1-3	1-2	3-1-4	3	8	3	1	2	0	
at Arizona State	*	18	2-4	0-0	0-3	2-1-3	3	4	2	4	0	0	
BYU	*	21	1-5	0-2	0-0	2-2-4	1	2	0	3	3	0	
vs. Saint Mary's	*	19	1-5	0-1	0-0	0-0-0	0	2	1	0	0	0	
Colorado State		DND											
Colorado State		6	1-2	0-0	0-0	0-0-0	3	2	0	2	1	0	
Nevada		8	2-3	1-2	0-0	0-1-1	0	5	1	0	0	0	
Nevada		15	3-4	0-0	0-0	0-0-0	2	6	0	0	1	2	
at Utah State		20	1-4	0-2	0-1	2-0-2	2	2	0	2	0	0	
at Utah State	*	13	0-1	0-0	0-0	0-3-3	3	0	1	1	1_	0	
at Air Force		10	5-5	0-0	4-6	2-0-2	1	14	0	0	3	1	
at Air Force		- 11	2-4	0-0	2-2	3-0-3	3	6	0	1	0	0	
Wyoming		DND											
Wyoming		DND											
vs. New Mexico (Canceled	)												
vs. New Mexico (Canceled	)												
San Jose State													
San Jose State													
at Fresno State													
at Fresno State													
Boise State													
Boise State													
at UNLY (Postponed)													
at UNLY (Postponed)													

OOOO OI CAME DV CAME CTATICTICS

### MISCELLANEOUS STATS/SAN DIEGO STATE RECORD

2020-	21 Season		Career	
Category	Games	SDSU W/L	Games	SDSU W/L
Double-Figure Scoring	2	2-0	4	3-1
15-Point Games	0	0-0	0	0-0
Led SDSU in Scoring	0	0-0	0	0-0
Led SDSU in Rebounding	2	1-1	2	1-1
Led SDSU in Assists	11	1-0	3	2-1
Multiple Steals	3	2-1	5	4-1
One Turnover or Less	9	8-1	50	35-15

Consecutive Games	Current	Long
Consecutive Games Played	7	17
Without Fouling Out	64	64*
Scoring A Point	2	16
One Turnover or Less	3	12

<sup>\* -</sup> Denotes an active streak

#### **AROP CAREER STATISTICS**

AILOI	OF CARLLE STATISTICS																		
Year	G-GS	MinAvg.	FG-FGA	Pct.	3P-3PA	Pct.	FT-FTA	Pct.	OR	DR	Reb	Avg.	PF-D	ΑT	TO	BS	ST	Pts	Avg.
18-19	31-0	453-14.6	37-83	.446	3-15	.200	19-31	.613	34	49	83	2.7	48-1	30	26	18	17	96	3.1
19-20	22-0	218-9.9	32-64	.500	0-6	.000	5-8	.625	26	24	50	2.3	23-0	8	13	5	8	69	3.1
20-21	13-7	214-16.5	25-56	.446	2-12	.167	13-24	.542	20	13	33	2.5	27-0	11	15	3	12	65	5.0
TOTAL	66-7	885-13.4	94-203	.463	5-33	.152	37-63	.587	80	86	166	2.5	98-1	49	54	26	37	230	3.5

## SEASON/CAREER HIGHS Season Rebounds Season **Assists** Season Field Goals Season **Field Goals Attempted Three-Point Field Goals** Season **Three-Point FG Attempted** Season **Free Throws** Free Throws Attempted **Steals** Season **Blocked Shots** Minutes Played 1:01 vs. Wyoming (1/28/21) Season



# **42** • TRISTON BROUGHTON

GUARD • 6-4 • 190 • FRESHMAN - HS LADERA RANCH, CALIF. (TESORO HIGH)

#### Quick Hits

- Twin brother Tyler is a member of the San Diego State men's basketball team.
- A member of the 2019-20 practice squad, helping the team to a 30-2 record, its 12th MW crown and as high as a No. 4 ranking before ending the season at No. 6.
- Named an All-Sea View League performer as a sophomore, junior and senior.
- Helped lead the team to the Sea View League championship as a senior (2018-19) averaging 17.0
  points, 6.0 rebounds and 4.0 assists per game.
- Competed in the CIF Southern Section playoffs in each of his three varsity seasons.
- Member of the championship team at the 2018 So Cal Elite Gary Raya Classic where he earned all-tournament honors.
- A three-year team captain.
- Son of former NBA player Chris Mills.

#### **Season Highlights**

- Made his career debut vs. St. Katherine (12/2).
- Made the second appearance of his career vs. Wyoming (1/28).
- Appeared in back-to-back games for the first time in his career vs. Wyoming on 1/28 & 1/30.

Opponent GS	S MP	FG	3FG	FT	O-D-R	ÞĒ	TP	٨	то	s	В
UCLA	DNP	10	310		υ-ν-κ		-11	- м	10		
UC Irvine	DNP										
St. Katherine	1	0-0	0-0	0-0	0-0-0	0	0	0	0	0	(
Pepperdine	DNP										
at Arizona State	DNT										
BYU	DNP										
vs. Saint Mary's	DNT										
Colorado State	DNP										
Colorado State	DNP										
Nevada	DNP										
Nevada	DNP										
at Utah State	DNT										
at Utah State	DNT										
at Air Force	DNT										
at Air Force	DNT										
Wyoming	1_	0-0	0-0	0-0	0-0-0	0	0	0	0	0	(
Wyoming	0+	0-0	0-0	0-0	0-0-0	0	0	0	0	0	(
vs. New Mexico (Canceled)											
vs. New Mexico (Canceled)											
San Jose State											
San Jose State											
at Fresno State											
at Fresno State											
Boise State											
Boise State											
at UNLV (Postponed)											
at UNLV (Postponed)											

MISCELLANEOUS	STATS/SA	n diego stat	E RECORD	
2020-2 Category	21 Season Games	SDSU W/L	Career Games	SDSU W/L
Double-Figure Scoring	0	0-0	0	0-0
15-Point Games	0	0-0	0	0-0
Led SDSU in Scoring	0	0-0	0	0-0
Led SDSU in Rebounding	0	0-0	0	0-0
Led SDSU in Assists	0	0-0	00	0-0
Multiple Three-Pointers	0	0-0	0	0-0
One Turnover or Less	2	2-0	2	2-0
Consecutive Games	Current	Long		
Consecutive Games Played	2	2*		
Without Fouling Out	3	3*		
Scoring A Point		<u>-</u>		
At Least One Three-Pointer		<u>-</u>		
One Turnover or Less	3	3*		

TDICTON		M CADEED	CTATICTICC
IKISIUN	BROUGHTO	IN CAREER	SIAHSHCS

Year	G-GS	MinAvg.	FG-FGA	Pct.	3P-3PA	Pct.	FT-FTA	Pct.	OR	DR	Reb	Avg.	PF-D	AT	TO	BS	ST	Pts	Avg.
20-21	3-0	2-0.7	0-0	.000	0-0	.000	0-0	.000	0	0	0	0.0	0-0	0	0	0	0	0	0.0



## GAME 1

### San Diego State 73 No. 22/21 UCLA 58

Nov. 25, 2020 | San Diego, Calif. Vieias Arena | Att: 0

SAN DIEGO — Mick Cronin might not be so eager to bring UCLA back to San Diego State anytime soon after his short-handed Bruins were given a rude welcome by the deep, disruptive Aztecs coached by old friend Brian Dutcher.

Matt Mitchell and Jordan Schakel scored 15 points apiece and SDSU used a suffocating defense and 3-point shots to humble 22nd-ranked UCLA 73-58 on Wednesday night in the season opener for both teams.

Mitchell and Schakel hit 3s early in the second half to open a 40-28 lead and the Aztecs dominated the rest of the way at empty Viejas Arena. Aguek Arop and Terrell Gomez scored 10 points each for San Diego State, which was 30-2 last season and expecting its highest seed ever in the NCAA Tournament before it was canceled due to the coronavirus pandemic.

UCLA, which played on SDSU's home court for the first time since December 1991, was without key players Jalen Hill and transfer Johnny Juzang. Chris Smith, the Bruins' only senior, committed his fourth foul midway through the second half and came out — and then fouled out with 4:47 to go. He scored 10 points, none after halftime.

Jaime Jacquez Jr. had 17 points for UCLA, and Cody Riley added 14 points and 12 rebounds.

The game was part of a multi-team event that also includes Pepperdine and UC Irvine. UCLA and SDSU had been scheduled to play in a bubble in Orlando, but it fell apart. Longtime pals Dutcher and Cronin quickly put together this event.

Mitchell and Schakel each hit three 3-pointers, and the Aztecs, picked to repeat as Mountain West Conference regular-season champions, went 9 of 23 from behind the arc.

The Bruins, who went 19-12 last year and were picked to win the Pac-12 this season, played well for the first eight minutes before SDSU's defense began to take its toll.

Mitchell hit a jumper to start an 8-0 run midway through the first half that gave the Aztecs a 23-19 lead. Joshua Tomiac made a jumper and fellow senior transfer Gomez hit two free throws before Nathan Mensah sank a baseline jumper.

UCLA ended a six-minute drought when Smith made a one-handed jumper.

Jacquez made a layup to pull the Bruins to 30-28 and was fouled, but missed the free throw. Arop hit a layup and two free throws in the final minute for a 34-28 halftime lead.

#### QUOTABLE

"I just think we have great depth," Dutcher said. "We used a lot of guys, 10 guys, and we don't drop off much. This might be as deep a team as we've ever had. UCLA was short-handed. They were missing two players, potentially two starters, so I just think we wore them down. We picked them up full court the entire game and I think we just wore them down to the point where maybe they were on tired legs by the end of the game."

					_	_				_	_	
UCLA		FG	3FG	FT	R	F	TP	Α_	TO_	S	В	MP
Jaquez Jr.	*	6-10	3-5	2-3	6	3	17	0	4	0	0	36
Riley	*	3-7	0-0	8-13	12	3	14	_1_	3	_1_	0	31
Smith	*	3-7	2-3	2-2	0	5	10	3	2	0	0	27
Campbell	*	3-9	0-5	3-4	0	3	9	4	3	0	0	34
Bernard	*	0-2	0-2	2-2	5	2	2	0	0	0	0	26
Singleton		2-6	2-5	0-0	- 1	- 1	6	1	1	0	0	26
Kyman		0-2	0-1	0-0	- 1	0	0	-1	0	0	-1	- 11
Nwuba		0-0	0-0	0-0	- 1	- 1	0	0	- 1	1	0	6
Clark		0-0	0-0	0-0	0	0	0	0	0	0	0	3
TEAM					2				1			
Totals		17-43	7-21	17-24	28	18	58	10	15	2	1	200
San Diego	Stat	e FG	3FG	FT	R	F	TP	Α	TO	S	В	MP
San Diega Schakel	State	e <b>FG</b> 4-8	<b>3FG</b> 3-5	FT 4-4	<b>R</b> 3	<b>F</b> 3	<b>TP</b>	<b>A</b>	<b>TO</b>	<b>S</b>	<b>B</b>	MP 32
Schakel Mitchell	*	4-8	3-5	4-4	3	3	15	0	0	0	0	32
Schakel	*	4-8 6-15	3-5 3-7	4-4 0-1	3	3	15 15	0 2	0	0	0	32 31 23
Schakel Mitchell Arop	*	4-8 6-15 4-9	3-5 3-7 0-2	4-4 0-1 2-2	3 2 4	3 3 2	15 15 10	0 2 1	0 3 0	0 0 0	0 2 0	32 31
Schakel Mitchell Arop Pulliam Mensah	* * *	4-8 6-15 4-9 3-6	3-5 3-7 0-2 1-2	4-4 0-1 2-2 1-2	3 2 4 4	3 3 2 2	15 15 10 8	0 2 1 6	0 3 0 2	0 0 0	0 2 0	32 31 23 28
Schakel Mitchell Arop Pulliam	* * *	4-8 6-15 4-9 3-6 2-5	3-5 3-7 0-2 1-2 0-1	4-4 0-1 2-2 1-2 0-0	3 2 4 4 7	3 3 2 2 4	15 15 10 8 4	0 2 1 6	0 3 0 2 0	0 0 0 0	0 2 0 0	32 31 23 28 19
Schakel Mitchell Arop Pulliam Mensah Gomez	* * *	4-8 6-15 4-9 3-6 2-5 3-7	3-5 3-7 0-2 1-2 0-1 2-4	4-4 0-1 2-2 1-2 0-0 2-2	3 2 4 4 7	3 3 2 2 4	15 15 10 8 4 10	0 2 1 6 1 2	0 3 0 2 0 3	0 0 0 0 0	0 2 0 0 1	32 31 23 28 19 20
Schakel Mitchell Arop Pulliam Mensah Gomez Tomaic	* * *	4-8 6-15 4-9 3-6 2-5 3-7 4-5	3-5 3-7 0-2 1-2 0-1 2-4 0-1	4-4 0-1 2-2 1-2 0-0 2-2 1-1	3 2 4 4 7 1	3 3 2 2 4 1 4	15 15 10 8 4 10 9	0 2 1 6 1 2	0 3 0 2 0 3	0 0 0 0 1 0	0 2 0 0 1 1	32 31 23 28 19 20
Schakel Mitchell Arop Pulliam Mensah Gomez Tomaic Johnson	* * *	4-8 6-15 4-9 3-6 2-5 3-7 4-5 1-2	3-5 3-7 0-2 1-2 0-1 2-4 0-1 0-0	4-4 0-1 2-2 1-2 0-0 2-2 1-1 0-0	3 2 4 4 7 1 3 3	3 3 2 2 4 1 4 0	15 15 10 8 4 10 9	0 2 1 6 1 2	0 3 0 2 0 3 0	0 0 0 0 1 0 0	0 2 0 0 1 1 1 0	32 31 23 28 19 20 15
Schakel Mitchell Arop Pulliam Mensah Gomez Tomaic Johnson Seiko	* * *	4-8 6-15 4-9 3-6 2-5 3-7 4-5 1-2 0-1	3-5 3-7 0-2 1-2 0-1 2-4 0-1 0-0	4-4 0-1 2-2 1-2 0-0 2-2 1-1 0-0 0-0	3 2 4 4 7 1 3 3	3 3 2 2 4 1 4 0	15 15 10 8 4 10 9 2	0 2 1 6 1 2 1 2	0 3 0 2 0 3 0 0	0 0 0 0 1 0 0	0 2 0 0 1 1 1 0	32 31 23 28 19 20 15 13

Halftime: San Diego State 34, UCLA 28. FG%: San Diego State 46.6, UCLA 39.5. 3FG%: San Diego State 39.1, UCLA 33.3. FT%: San Diego State 83.3, UCLA 70.5. Officials: Randy McCall, Verne Harris, Eric Curry. Technicals: none.



## GAME 2

### San Diego State 77 UC Irvine 58

Nov. 27, 2020 | San Diego, Calif. Viejas Arena | Att.: 0

SAN DIEGO — Keshad Johnson came off the bench to tally 14 points to carry San Diego State to a 77-58 win over UC Irvine on Friday.

Johnson scored 13 of his career-high 14 points in the second half on three 3-ptrs, also a career-best, a pair of free throws and a thunderous dunk. In addition to his point output the native of Oakland, Calif., had four rehounds and a steal.

After defeating No. 22/21 UCLA 73-58 two nights earlier, the Aztecs took a little time to get going against the Anteaters.

UC Irvine led by as many as three points four times in the first 17 minutes and San Diego State didn't get more than a one-point advantage until a Trey Pulliam three with 2:55 to play in the half. The hoop sparked a 9-0 run and sent the teams to the intermission with SDSU up 34-25.

Matt Mitchell scored seven of his 11 points in the game, in the first 20 minutes for San Diego State (2-0). Pulliam also finished the half with seven points. Aquek Aroo added seven rebounds.

Returning to the floor after the break, the Aztecs pushed the lead to double digits in the first two minutes of the second half and never looked back. Within seven minute the lead was up to 25 and the game was completed with SDSU ahead by 19 points.

The third stinglest defense last season, allowing just 59.5 points per game, has picked up right where it left off giving up 58 points in each of its first two game.

Jordan Schakel scored only 3 points despite coming into the contest as the Aztecs' second leading scorer at 15.0 points per game. He shot 20% from behind the arc (1 of 5).

Brad Greene had 11 points and three assists for the Anteaters (0-2). Dawson Baker added 10 points. Collin Welp had 10 points.



## GAME 3

### San Diego State 83 St. Katherine 41

Dec. 2, 2020 | San Diego, Calif. Viejas Arena | Att.: 0

SAN DIEGO — San Diego State's recorded its third straight victory to open the 2020-21 season on Wednesday night defeating the University of St. Katherine Firebirds, 83-41, at Steve Fisher Court at Viejas Arena.

SDSU had four players in double-digits, led by Jordan Schakel, who posted game-highs of 16 points and four steals, while Terrell Gomez followed closely with 13 points, including 3-for-5 dip from beyond the arc. Gomez has 300 three-pointers for his career, which ranks second in the nation among active players.

Freshman Keith Dinwiddie Jr. finished with a career-high 12 points on four threes of his own and Matt Mitchell reached double figures for the 59th time in a Scarlet and Black uniform with 10 points.

SDSU outscored the undersized Firebirds by 16 points in the paint (26-10) as well as 11 points on the fast-break (15-4) to help key the victory. In addition, the Aztecs tallied 26 points off 17 Firebirds turnovers and maintained a 40-35 edge in rebounds, including a 36-27 edge on the defensive glass. The Aztecs bench finished with 29 points, marking the third time in as many games this season the bench has scored more than 20 points in a game.

Individually, Nathan Mensah led all players with seven rebounds, while Joshua Tomaic added six boards in the win.

Both SDSU and USK got off to a sluggish start, shooting a combined 13.3 percent from the floor (2-15) during the first four minutes and change, with each side making just one field goal.

After a pair of Mitchell free throws, the Firebirds (1-0) hit consecutive threes and forged their biggest lead of the game at 8-4. Shortly thereafter, Dinwiddie answered with the first of his four buckets, while Keshad Johnson followed with a dunk to put San Diego State on top 9-8.

The Firebirds moved back in front 11-9, at the 12:51 mark of the half, on a three pointer and less than a minute later, Johnson converted an old-fashioned three-point play, sparking the Aztecs' 39-2 outburst

Katherine was held to just five more points in the half, and the Aztecs held a 48-16 advantage at intermission.

SDSU continued to pad its lead in the second half, fashioning its biggest advantage of the evening at 79-30 after a three-pointer by Mitchell with 6:42 remaining.

UC Irvine	FG	3FG	FT	R	F	TP	Α	TO	S	В	MP
Butler *	3-5	1-1	1-2	4	2	8	4	4	0	0	22
Welp *	4-5	1-1	1-2	4	2	10	1	1	0	0	23
Greene *	5-8	0-0	1-2	8	3	-11	3	2	0	2	22
Lee *	0-2	0-2	0-0	2	2	0	2	4	0	0	22
Artest *	0-4	0-2	0-0	3	2	0	0	1	0	0	16
Henry	3-4	0-1	1-2	3	1	7	2	0	0	1	19
Baker	4-9	1-5	1-2	0	0	10	1	1	0	0	20
Johnson	1-2	0-0	1-2	2	4	3	0	2	1	2	6
<u>Tshimanga</u>	1-2	0-0	0-0	4	0	2	0	3	0	0	16
Davis	2-6	2-6	1-2	4	2	7	1	3	1	0	12
<u>Ujadughele</u>	0-1	0-0	0-0	0	0	0	0	1	0	0	16
Ruck	0-0	0-0	0-0	1	0	0	0	1	0	0	6
TEAM				3				2			4
Totals	23-48	5-18	7-14	38	19	58	14	25	2	5	200
San Diego St		3FG	FT	R	F	TP	A	TO	S	В	MP
Mitchell *	3-8	1-4	4-4	4	1	-11	2	0	2	0	25
Mensah *	4-7	0-0	1-3	5	2	9	_1_	0	_1_	0	19
Arop *	0-3	0-0	4-8	7_	4	4	2	_1_	_1_	0	23
Pulliam *	4-6	1-2	0-1	2	0	9	1	0	0	0	22
Schakel *	1-7	1-5	0-0	2	2	3	_1_	_1_	1	0	24
<u>Johnson</u>	4-8	3-5	3-4	4	0	14	0	1_	1	0	17
Tomaic	2-4	1-3	0-0	1	3	5	3	3	1_	0	17
<u>Seiko</u>	1-4	1-2	0-0	2	3	3	2	1	_1_	0	12
Gomez	2-5	2-5	2-2	0	0	8	1	1	2	0	16
Butler	2-5	1-2	0-0	0	2	5	1	1	1	0	16
Dinwiddie Jr.	2-4	2-3	0-0	0	0	6	0	0	0	0	4
Evans	0-1	0-1	0-0	0	1	0	0	0	0	0	3
Alger	0-0	0-0	0-0	0	0	0	0	0	0	0	1
Barnett	0-0	0-0	0-0	- 1	0	0	0	- 1	0	0	1
TEAM				3				0			
Totals	27-58	9-23	10-12	34	21	73	16	10	5	2	200

Halftime: San Diego State 34, UC Irvine 25 FG%: UC Irvine 47.9, San Diego State 40.3. 3FG%: San Diego State 40.6, UC Irvine 27.8. FT%: San Diego State 63.6, UC Irvine 50.0. Officials: Randy McCall, Eric Curry, Deldre Carr. Technicals: Russell Turner (UC Irvine coach).

St. Katherine	FG	3FG	FT	R	F	TP	Α	TO	S	В	MP
Fleming *	1-7	1-4	0-0	2	3	3	1	2	0	0	25
Fields *	3-6	0-1	0-0	4	3	6	2	2	0	0	23
Robinson Jr. *	2-11	1-5	0-0	3	1	5	2	0	0	0	21
Coleman *	0-4	0-2	0-1	4	1	0	2	5	1	0	26
Hernandez Jr *	4-9	4-7	0-0	4	1	12	1	2	0	0	23
Meza	0-2	0-2	0-0	2	3	0	2	- 1	0	0	14
Jackson	1-7	0-2	4-5	1	1	6	1	3	0	0	20
Stanford	0-1	0-0	0-0	3	2	0	0	1	0	0	9
Funk	0-0	0-0	0-0	2	1	0	1	0	0	0	11
Rhodes	2-5	1-2	2-2	2	1	7	1	0	0	0	12
Penn	0-2	0-0	0-0	2	0	0	0	0	1	0	10
Kleiner	1-2	0-1	0-0	0	2	2	0	1	0	0	3
Fukuda	0-0	0-0	0-0	0	0	0	0	0	0	0	1
Vu	0-0	0-0	0-0	0	0	0	0	0	0	0	1
TEAM				5				0			
Totals	14-56	7-26	6-8	34	19	41	13	17	2	0	200
San Diego Sta	te FG	3FG	FT	R	F	TP	A	то	s	В	MP

Totals	27-56	11-29	18-22	40	15	83	15	9	12	3	200
TEAM				2				0			
Broughton, Tr	0-0	0-0	0-0	0	0	0	0	0	0	0	1
Broughton, Ty	0-0	0-0	0-0	0	0	0	0	0	0	0	1
Barnett	0-1	0-0	0-0	0	0	0	- 1	0	0	0	4
Alger	0-0	0-0	0-0	0	0	0	0	1	0	0	4
Evans	1-3	0-1	0-0	1	0	2	0	0	0	0	5
Tomaic	0-0	0-0	0-0	6	2	0	0	0	1	0	18
Dinwiddie Jr.	4-9	4-8	0-0	1	1	12	0	1	0	0	16
Butler	1-1	0-0	4-4	3	3	6	1	0	1	0	14
Seiko	0-4	0-3	0-0	4	0	0	1	- 1	2	0	16
Johnson	4-6	0-2	1-1	5	1	9	2	1	0	1	19
Schakel *	4-8	3-6	5-5	3	1	16	1	1	2	0	22
Pulliam *	3-6	0-1	0-0	1	0	6	4	0	4	0	20
Gomez *	5-7	3-5	0-0	3	3	13	2	0	1	0	23
Mensah *	3-6	0-0	3-4	7	0	9	0	0	0	1	18
Mitchell *	2-5	1-3	5-8	4	4	10	3	4	1	1	18

Halftime: San Diego State 48, St. Katherine 16. FG%: San Diego State 48.2, St. Katherine 25.0. 3FG%: San Diego State 37.9, St. Katherine 26.9. FT%: San Diego State 81.8, St. Katherine 75.0. Officials: D.G. Nelson, Rick O'Neill, Daryl Gelinas. Technicals: none.



# GAME 4 San Diego State 65 Pepperdine 60

Dec. 6, 2020 | San Diego, Calif. Vieias Arena | Att.: 0

SAN DIEGO — The San Diego State men's basketball team used a 24-4 run midway through the second half to erase a 16-point deficit and defeat the Pepperdine Waves, 65-60 on Sunday afternoon at Steve Fisher Court at Vieias Arena.

Jordan Schakel led the offense for the Aztecs (4-0) with 17 points, Matt Mitchell finished with 13 and Joshua Tomaic totaled 10 points.

Down 47-31 with 16:16 left in the game, Tomaic, Schakel and Mitchell combined to score 21 of the team's 24 points in a 12:37 span to erase the Waves (2-2) lead and forge a four-point advantage, which they would not relinquish en route to the five-point win.

San Diego State returns to action on Thursday, Dec. 10 at Arizona State. The Aztecs and Sun Devils are scheduled to tip off at 7 p.m. PT.

#### <u>Pepperdine</u> Edwards 8-18 5-9 Chukwuka 30 3-10 0-5 4-4 10 40 Ross Smith 6-9 0-1 0-1 12 26 Ball Polk Jr. 0-2 0-0 0-0 14 Dena 0-0 TEAM 23-54 7-21 7-10 27 23 60 200 Totals 14 San Diego State Mitchell 4-10 0-0 21 3-7 1-2 26 Arop 1-3 28 Pulliam 0-3 0-1 2-3 Schakel 31 Johnson 0-0 Seiko 0-1 0-1 6-8 20 1-7 22 Gomez 0-5 0-0 0-0 0-0 0-0 Tomaio 0-1 10 TEAM 2-19 21-31 18 65 11 15 11 38

Halftime: Pepperdine 34, San Diego State 20. FG%: Pepperdine 42.6, San Diego State 42.0. 3FG%: Pepperdine 33.3, San Diego State 10.5. FT%: Pepperdine 70.0, San Diego State 67.7. Officials: Kevin Brill, Deron White, Mike O'Neill. Technicals: Smith (Pepperdine).



## GAME 5

### San Diego State 80 Arizona State 68

Dec. 10, 2020 | Tempe, Ariz. Desert Financial Arena | Att.: 0

**TEMPE, Ariz.** - San Diego State was so worried about Arizona State's fast break, it sent three players back on defense after every miss, leaving its two big men to work the offensive glass.

Two against five turned out to be pretty good odds for the hard-working Aztecs.

Jordan Schakel scored 25 points, Nathan Mensah had 17 points and 15 rebounds, and No. 24 San Diego State dominated inside to beat No. 23 Arizona State 80-68 Thursday night.

"We sent the center and the power forward to the offensive glass and those guys did a great job on their own," Aztecs coach Brian Dutcher said. "It was a real key to the game."

The Sun Devils (3-2) got volume-scoring guard Alonzo Verge Jr. back after he missed two games during to COVID-19 contact tracing but were without forward Marcus Bagley due to a lower left leg injury suffered Saturday against Cal.

San Diego State (5-0) already had a size advantage inside, and Bagley's absence turned it into an even bigger strength.

The Aztecs outscored Arizona State 36-9 in the paint and had 17 second-chance points on 11 offensive rebounds against the smaller Sun Devils. San Diego State pulled away with an 18-2 run in the second half to stretch the nation's longest road winning streak to 13 straight games.

"It was probably our closest to a complete game," said Schakel, who shot 5 of 9 from 3. "We still have a long way to go, but it was nice to put that kind of game together this early in the season."

The Sun Devils were pushed to the perimeter most of the night by the bigger Aztecs and, despite a couple of nice runs, didn't make enough outside shots. Arizona State shot 34% and missed 11 straight shots during a key stretch in the second half.

Verge led the Sun Devils with 25 points.

"Do we really care about how hard we've got to play? Do we know how hard we've got to play to beat a team like that?" Arizona State coach Bobby Hurley said. "There were a lot of examples of that tonight."

San Diego State took advantage, scoring 12 points off six offensive rebounds midway through the first half. The 6-10 Mensah had his way inside with 10 points and 10 rebounds in the first half to give the Aztecs a 35-33 lead.

Arizona State missed 11 of its first 15 shots before finding a better offensive rhythm and cleaned up the defensive glass better to rally from an early 12-point deficit.

The Sun Devils struggled against San Diego State's defensive pressure early in the second half and began turning the ball over, leading to a series of transition baskets during a 13-0 Aztecs run.

Arizona State had a stretch of eight minutes without a field goal as San Diego State extended the lead to 59-45.

San Diego Sta	te FG	3FG	FT	R	F	TP	Α	TO	s	В	MP
Mitchell *	1-7	0-4	12-15	<u>r</u>	3	14	- A	3	2	0	26
Mensah *	7-12	02	3-4	15	3	17	1	1	ī	3	27
Arop *	2-4	0-0	0-3	3	3	4	2	4	0	0	18
Pulliam *	3-8	1-2	0-0	1	4	7	2	1	1	0	29
Schakel *	9-15	5-9	2-2	6	1	25	0	1	2	0	33
Tomaic	1-4	0-2	1-1	2	4	3	0	0	1	0	8
Seiko	1-2	0-1	0-0	3	0	2	1	0	0	0	21
Gomez	2-5	2-4	0-0	0	2	6	4	1	0	0	25
Butler	1-4	0-1	0-0	3	0	2	2	1	1	0	12
TEAM				6				0			
Totals	27-61	8-25	18-25	44	20	80	14	12	8	3	200
<u>Arizona State</u>	FG	3FG	FT	R	F	TP	Α_	TO	S	В	MP
Graham *	4-8	0-0	2-4	4	3	10	0	2	0	2	33
Cherry *	1-3	1-3	0-0	2	4	3	0	0	0	2	12
Martin *	2-8	2-6	3-4	5	1	9	3	3	2	0	34
Verge Jr. *	8-20	7-14	2-2	5	3	25	4	3	_1_	0	30
Christopher, J *	2-8	1-5	8-8	5	5	13	1	1	1	1	25
Woods	0-3	0-3	0-2	2	_1_	0	3	_1_	0	0	22
Lawrence	1-2	1-1	0-0	0	4	3	1	1_	0	0	15
<u>Osten</u>	1-3	0-0	0-2	7	2	2	1	0	0	0	14
House	1-3	1-2	0-0	1	0	3	_1_	0	1	0	13
Christopher, C	0-0	0-0	0-0	0	0	0	0	0	0	0	1
Dziuba	0-0	0-0	0-0	1	0	0	0	1	0	0	1
TEAM				5				- 1			
TEAM				<u> </u>							

Halftime: San Diego State 35, Arizona State 33. FG%: San Diego State 44.3, Arizona State 34.5. 3FG%: Arizona State 38.2, San Diego State 32.0. FT%: San Diego State 72.0, Arizona State 68.2. Officials: David Hall, Mike Reed, Eric Curry. Technicals: Christopher, J. (Arizona State).



# GAME 6 Brigham Young 72 San Diego State 62

Dec. 18, 2020 | San Diego, Calif. Vieias Arena | Att.:

SAN DIEGO – In a normal visit to San Diego State, the BYU Cougars would have to face a trash-talking student section and a sellout crowd of 12,414 at Viejas Arena.

Not this time. Because of COVID-19, Viejas Arena was empty Friday, which allowed the Cougars to focus strictly on the No. 18 Aztecs.

Alex Barcello scored 22 points and Brandon Averette hit a huge 3-pointer with 51 seconds left for BYU, which blew a 17-point lead before beating San Diego State 72-62 despite Matt Mitchell's career-high 35 points.

Playing in the empty arena, without the taunts of The Show, made a huge difference for the Cougars, who are still reviled even though the teams haven't been in the same conference for a decade.

BYU used its size advantage and effective offense to take a 35-20 halftime lead before hanging on in the second half.

Mitchell was remarkable in scoring 26 points in the second half. He spurred a 14-0 run with three 3-pointers and then had a steal and dunk that tied it 61.

But BYU (7-2) regained control and handed San Diego State (5-1) its first loss. The Aztecs won their first 26 games last season and were the nation's last undefeated team en route to a 30-2 record.

After Matt Haarms made a baseline jumper for a 63-61 BYU lead, Mitchell made one of two free throws. Averette then hit a 3 from straight on to put BYU up 66-62 with 51 seconds left.

"We've been doing this so long that can't you just picture that 3?" Pope said. "We beat them without The Show in here, and I don't know if we'd beat them with the Show in here. It's just different. But can't you just hear the gym? Like they're coming back, people are tearing their dothes off and going crazy and on fire. And then Brandon Averette bangs that 3 and the place goes deathly silent.

"That's how it felt when he shot it. In my mind, going live, that's how it felt for him to step up and make that big shot. There were so many huge plays but that's the fun one to talk about."

Barcello made four free throws in the last 35 seconds, sandwiched around a missed 3 by Mitchell, and Connor Harding made two free throws for the Cougars, who had a 40-26 rebounding edge.

Haarms and Averette scored 10 points apiece.

Mitchell said BYU's defense "was fanned out a little bit and gave me space to work, gave me room to get to the basket, get to my spots. Some of my teammates couldn't make shots and I felt like there was a lid on the rim so I got a little more aggressive and shots started falling."

Jordan Schakel had only three points on 1-of-9 shooting after scoring a career-high 25 points in an 80-68 win at Arizona State on Dec. 10.

BYU's biggest lead was 35-18 late in the first half before Mitchell made two free throws to make it 35-20 at halftime. SDSU shot just 25 percent and had eight turnovers in the first 20 minutes. Schakel had no points and missed his only two shots.

Brigham Young FG 3FG FT R F TP A TO

Avereine	9 16 15 5 16
Barcello * 7-11   2-3   6-6   7   0   22   7   2   1   0	9 16 15 5
Barcello * 7-11   2-3   6-6   7   0   22   7   2   1   0     Harding * 0-4   0-3   4-4   4   1   4   0   0   1   0     Johnson   3-7   1-5   1-2   0   1   8   0   1   0   0     Johnson   3-7   1-5   1-2   0   1   8   0   1   0   0     Johnson   3-7   1-5   1-2   0   1   8   0   1   0   0     Johnson   3-7   1-5   1-2   0   1   8   0   1   0   0     Johnson   1-3   0-0   2-2   5   5   4   2   3   0   1     Harward   1-3   0-0   0-0   4   1   2   2   4   0   0     George   0-0   0-0   0-0   0   1   0   0   0   0   0     Knell   2-5   2-5   2-2   1   1   8   2   0   1   0     TEAM	9 16 15
Barcello * 7-11   2-3   6-6   7   0   22   7   2   1   0     Harding * 0-4   0-3   4-4   4   1   4   0   0   1   0     Johnson   3-7   1-5   1-2   0   1   8   0   1   0   0     Johnson   3-7   1-5   1-2   0   1   8   0   1   0   0     Lohner   1-3   0-0   0-2   5   5   4   2   3   0   1     Harward   1-3   0-0   0-0   4   1   2   2   4   0   0     George   0-0   0-0   0-0   0   1   0   0   0   0   0     IEAM   2-5   2-5   2-7   1   1   8   2   0   1   0     IEAM   4   2   2     Totals   25-54   7-23   15-16   40   16   72   15   17   4   3      San Diego State   FG   3FG   FT   R   F   TP   A   TO   S   B     Mitchell * 12-17   5-9   6-7   3   3   35   2   2   2   2     Mensah * 2-2   0-0   4-5   3   5   8   1   1   0   3     Arop * 1-5   0-2   0-0   4   1   2   0   3   3   0     Pulliom * 1-9   0-2   1-2   4   3   3   5   3   1   0     Schokel * 1-9   1-5   0-0   3   2   3   1   0   0     Seiko   2-3   2-3   0-0   1   1   6   0   0   2   0     Seiko   2-3   2-3   0-0   1   1   6   0   0   2     Totals   Totals	9 16
Barcello	9
Barcello * 7-11   2-3   6-6   7   0   22   7   2   1   0     Harding * 0-4   0-3   4-4   4   1   4   0   0   1   0     Johnson   3-7   1-5   1-2   0   1   8   0   1   0   0     Johnson   3-7   1-5   1-2   0   1   8   0   1   0   0     Lohner   1-3   0-0   2-2   5   5   4   2   3   0   1     Harward   1-3   0-0   0-0   4   1   2   2   4   0   0     George   0-0   0-0   0-0   0   1   0   0   0   0   0     Knell   2-5   2-5   2-2   1   1   8   2   0   1     TEAM	
Barcello * 7-11   2-3   6-6   7   0   22   7   2   1   0     Harding * 0-4   0-3   4-4   4   1   4   0   0   1   0     Johnson   3-7   1-5   1-2   0   1   8   0   1   0     Johnson   3-7   1-5   1-2   0   1   8   0   1   0     Johnson   3-7   1-5   1-2   0   1   8   0   1   0     Johnson   3-7   1-5   1-2   0   1   8   0   1   0     Johnson   3-7   1-5   1-2   0   1   8   0   1   0     Harward   1-3   0-0   0-0   4   1   2   2   4   0   0     George   0-0   0-0   0-0   0   1   0   0   0   0   0     Knell   2-5   2-5   2-2   1   1   8   2   0   1     Totals   25-54   7-23   15-16   40   16   72   15   17   4   3      San Diego State   FG   3FG   FT   R   F   TP   A   TO   S   B     Mitchell   12-17   5-9   6-7   3   3   3-5   2   2   2   0     Mensoh   2-2   0-0   4-5   3   5   8   1   1   0   3     Arop   1-5   0-2   0-0   4   1   2   0   3   3     Pulliam   1-9   0-2   1-2   4   3   3   5   3   1	
Barcello	32
Barcello	31
Barcello * 7-11 2-3 6-6 7 0 22 7 2 1 0	21
Barcello         * 7-11         2-3         6-6         7         0         22         7         2         1         0           Hording         * 0.4         0.3         4.4         4         1         4         0         0         1         0         0         1         0         0         1         0         0         1         0         <	24
Borcello         * 7-11         2-3         6-6         7         0         22         7         2         1         0           Harding         * 0-4         0-3         4-4         4         1         4         0         0         1         0           Johnson         3-7         1-5         1-2         0         1         8         0         1         0         0           Lohner         1-3         0-0         2-2         5         5         4         2         3         0         1           Harward         1-3         0-0         0-0         4         1         2         2         4         0         0           George         0-0         0-0         0-0         0         1         0         0         0         0           Knell         2-5         2-5         2-2         1         1         8         2         0         1         0           TEAM         4         4         1         4         1         2         2         4         0         0         0         0         0         0         0         0         0         0	31
Barcello         * 7-11         2-3         6-6         7         0         22         7         2         1         0           Hording         * 0.4         0.3         4.4         4         1         4         0         0         1         0         0           Johnson         3.7         1.5         1.2         0         1         8         0         1         0         0           Lohner         1.3         0-0         2.2         5         5         4         2         3         0         1           Harward         1.3         0-0         0-0         4         1         2         2         4         0         0           George         0-0         0-0         0-0         0         1         0	MP
Barcello         * 7-11         2-3         6-6         7         0         22         7         2         1         0           Hording         * 0.4         0.3         4.4         4         1         4         0         0         1         0           Johnson         3-7         1-5         1-2         0         1         8         0         1         0         0           Lohner         1-3         0-0         2-2         5         5         4         2         3         0         1           Harward         1-3         0-0         0-0         4         1         2         2         4         0         0         0           George         0-0         0-0         0         0         1         0	200
Borcello         *         7-11         2-3         6-6         7         0         22         7         2         1         0           Harding         *         0-4         0-3         4-4         4         1         4         0         0         1         0           Johnson         3-7         1-5         1-2         0         1         8         0         1         0         0           Lohner         1-3         0-0         2-2         5         5         4         2         3         0         1           Harward         1-3         0-0         0-0         4         1         2         2         4         0         0           George         0-0         0-0         0-0         0         1         0         0         0         0	
Borcello         *         7-11         2-3         6-6         7         0         22         7         2         1         0           Hording         *         0.4         0.3         4.4         4         1         4         0         0         1         0         0           Johnson         3-7         1-5         1-2         0         1         8         0         1         0         0           Lohner         1-3         0-0         2-2         5         5         4         2         3         0         1           Horward         1-3         0-0         0-0         4         1         2         2         4         0         0	14
Barcello         * 7-11         2-3         6-6         7         0         22         7         2         1         0           Hording         * 0.4         0.3         4.4         4         1         4         0         0         1         0           Johnson         3-7         1-5         1-2         0         1         8         0         1         0         0           Lohner         1-3         0-0         2-2         5         5         4         2         3         0         1	2
Barcello         *         7-11         2-3         6-6         7         0         22         7         2         1         0           Harding         *         0-4         0-3         4-4         4         1         4         0         0         1         0           Johnson         3-7         1-5         1-2         0         1         8         0         1         0         0	17
Barcello * 7-11 2-3 6-6 7 0 22 7 2 1 0 Harding * 0-4 0-3 4-4 4 1 4 0 0 1 0	20
Barcello * 7-11 2-3 6-6 7 0 22 7 2 1 0	24
	22
	33
Averette * 4-9 2-5 0-0 2 2 10 1 4 1 1	27
Haarms * 5-6 0-1 0-0 8 2 10 0 0 0 1 Lee * 2-6 0-1 0-0 5 2 4 1 1 0 0	25 16

Halftime: Brigham Young 35, San Diego State 20. FG%: Brigham Young 46.3, San Diego State 36.8. 3FG%: San Diego State 36.0, Brigham Young 30.4. FT%: Brigham Young 93.8, San Diego State 73.3. Officials: Chris Rastatter, Larry Spaulding, Kipp Kissinger. Technicals: none.



## GAME 7

### San Diego State 74 Saint Mary's 49

Dec. 22, 2020 | San Luis Obispo, Calif. Mott Athletics Center | Att.: 0

SAN LUIS OBISPO, Calif. -- Nathan Mensah recorded a career-high 18 points, 13 rebounds and a career-best six blocked shots to lead San Diego State to a 74-49 win over Saint Mary's on Tuesday night in a game played at a neutral site.

Terrell Gomez had 13 points for San Diego State (6-1). Jordan Schakel added 12 points. Matt Mitchell had 10 points.

San Diego State dominated the first half and led 40-20 at halftime. The Gaels' 20 points in the first half marked a season low. shooting just 7-for-28.

Logan Johnson tied his career high with 15 points for the Gaels (8-2), whose eight-game winning streak was broken.



## **GAME 8**

### Colorado State 70 San Diego State 67

Jan. 2, 2021 | San Diego, Calif. Viejas Arena | Att.: 0

SAN DIEGO (AP) - John Tonje scored 11 points, and his four-point play with 12.3 seconds left helped carry Colorado State to a 70-67 win over San Diego State on Saturday.

Tonje buried the three and drew a foul on Jordan Schakel to give the Rams a 68-67 lead. Matt Mitchell missed a jumper for SDSU with three seconds remaining and Kendle Moore made two free throws to finish it ,as CSU scored the last 11 points of the game.

The Rams had a 14-0 run earlier in the second half and a 19-0 run in the first half.

The Aztecs led 36-10 led when Terrell Gomez made a three-pointer with 8:15 left before halftime. The Rams (6-1, 3-0 Mountain West) proceeded to outscore San Diego State 23-4 to narrow their deficit to 40-33 at

The comeback is the largest in school and conference history. The Aztecs on 14-of-30 free throws.

David Roddy recorded his third consecutive double-double with 15 points and 12 rebounds for CSU.

Gomez had 19 points for the Aztecs (6-2, 0-1).

The two teams will battle each other once again on Monday, Jan. 4, starting at 6 p.m. PT inside Steve Fisher Court at Viejas Arena.



## GAME 9 San Diego State 78 Colorado State 65

Jan. 4. 2021 | San Diego, Calif. Viejas Arena | Att.: 0

SAN DIEGO - Jordan Schakel hit 8-of-11 3-pointers and scored a career-high 28 points as San Diego State rolled past Colorado State 78-65 on Monday night.

Colorado State defeated San Diego State 70-67 on Saturday, setting a school and Mountain West Conference record by erasing a 26-point deficit. In the rally they had a 19-0 first-half run and went 14-0 in the second half before scoring the last 11 points of the game.

In this one the Rams trailed by 29, 42-13, late in the first half and had a 14-0 run early in the second half but never got closer than 14 points until scoring the final basket of the game.

Terrell Gomez had 13 points for San Diego State (7-2, 1-1 Mountain West Conference). Matt Mitchell added 12 points. Nathan Mensah had 11 points.

David Roddy and John Tonje had 15 points for the Rams (6-2, 3-1), whose four-game win streak was broken. Isaiah Stevens had 11 points.

San Diego Sta	te FG	3FG	FT	R	F	TP	Α	TO	s	В	MP
Mitchell *	1-4	1-2	7-10	4	3	10	2	2	0	1	26
Mensah *	8-9	0-0	2-2	13	2	18	1	2	0	6	25
Arop *	1-5	0-1	0-0	0	0	2	-1	0	0	0	19
Pulliam *	3-5	0-1	1-2	2	3	7	0	0	0	0	20
Schakel *	2-6	2-5	6-6	2	0	12	0	1	1	0	28
<u>Seiko</u>	1-3	1-3	2-2	5	2	5	0	1	0	0	16
Gomez	5-6	3-4	0-0	0	0	13	4	2	_1_	0	25
Tomaic	2-3	0-0	0-0	2	3	4	_1_	1_	0	2	15
Johnson	0-0	0-0	1-2	4	3	1	1	1	1	2	13
Butler	1-2	0-1	0-0	0	3	2	0	1	1	0	9
Dinwiddie Jr.	0-0	0-0	0-0	0	0	0	0	0	0	0	2
Evans	0-0	0-0	0-0	0	0	0	_1_	_1_	0	0	1
TEAM											
TEAM				4				0			
Totals	24-43	7-17	19-24	36	19	74	11	12	4	11	200
Totals			19-24 FT		19 F		11 A	12	-	11 B	
	24-43 FG 2-9	7-17 3FG 0-0		36		74 TP			4 S 0		MP
Totals Saint Mary's	FG	3FG	FT	36 R	F	TP	A	12 TO	s	В	MP 26
Totals Saint Mary's Tass *	FG 2-9	<b>3FG</b> 0-0	FT 0-0	36 R 7	<b>F</b>	<b>TP</b> 4	A	12 TO	<b>S</b>	<b>B</b>	MP 26 20
Totals     Saint Mary's   Tass   *   Fotu   *	FG 2-9 1-3	3FG 0-0 0-1	FT 0-0 2-2	36 R 7 2	F 1 4	TP 4	A 2	12 TO	<b>S</b>	<b>B</b> 0	MP 26
Saint Mary's   Tass   *   Fotu   *   Johnson   *	FG 2-9 1-3 4-7	3FG 0-0 0-1 1-2	FT 0-0 2-2 6-10	36 R 7 2 2	F 1 4 5	TP 4 4 15	A 2 1 1	12 TO	S 0 1	<b>B</b> 0 0 0	MP 26 20 34
Totals  Saint Mary's Tass * Fotu * Johnson * Mullins *	FG 2-9 1-3 4-7 2-7	3FG 0-0 0-1 1-2 1-5	FT 0-0 2-2 6-10 0-0	36 R 7 2 2 2	F 1 4 5	TP 4 4 15 5	A 2 1 1 3	12 TO 1 1 3	\$ 0 1 1 2	<b>B</b> 0 0 0 0 0	MP 26 20 34 28
Totals  Saint Mary's Tass Fotu Johnson Mullins Kuhse *	FG 2-9 1-3 4-7 2-7 4-11	3FG 0-0 0-1 1-2 1-5 1-3	FT 0-0 2-2 6-10 0-0 0-1	36 R 7 2 2 2 5	F 1 4 5 2	TP 4 4 15 5	A 2 1 1 3 0	12 TO 1 1 3 1 2	\$ 0 1 1 2	0 0 0 0	MP 26 20 34 28 34
Saint Mary's   Tass	2-9 1-3 4-7 2-7 4-11 1-8	3FG 0-0 0-1 1-2 1-5 1-3 0-4	FT 0-0 2-2 6-10 0-0 0-1 0-1	36 R 7 2 2 2 5 6	F 1 4 5 2 0 2	TP 4 4 15 5 9 2	A 2 1 1 3 0 0 0	12 10 1 1 3 1 2 0	\$ 0 1 1 2 1	B 0 0 0 0	MP 26 20 34 28 34 20
Totals  Saint Mary's Tass * Fotu * Johnson * Mullins * Kuhse * Bowen Saxen	2-9 1-3 4-7 2-7 4-11 1-8 1-3	3FG 0-0 0-1 1-2 1-5 1-3 0-4 0-0	FT 0-0 2-2 6-10 0-0 0-1 0-1 0-1	36 R 7 2 2 2 5 6	F 1 4 5 2 0 2 4	TP 4 4 15 5 9 2 2	A 2 1 1 3 0 0 0 0	12 TO 1 1 3 1 2 0	\$ 0 1 1 2 1 0	<b>B</b> 0 0 0 0 0 0 0 0	MP 26 20 34 28 34 20 11 18
Saint Mary's Tass * Fotu * Johnson * Mullins * Kuhse * Bowen Saxen Clinton	FG 2-9 1-3 4-7 2-7 4-11 1-8 1-3 2-7	3FG 0-0 0-1 1-2 1-5 1-3 0-4 0-0 2-6	FT 0-0 2-2 6-10 0-0 0-1 0-1 0-1 0-0	36 R 7 2 2 2 5 6 1	F 1 4 5 2 0 2 4 0	TP 4 4 15 5 9 2 2 6	A 2 1 1 3 0 0 0 0 0 0	12 10 1 1 3 1 2 0 0 0	\$ 0 1 1 2 1 0 0	B 0 0 0 0 0 0	26 20 34 28 34 20 11

Halftime: San Diego State 40, Saint Mary's 20. FG%: San Diego State 55.8, Saint Mary's 31.0. 3FG%: San Diego State 41.2, Saint Mary's 22.7. FT%: San Diego State 79.2, Saint Mary's 53.3. Officials: Mike Reed, Verne Harris, Doran Gotschall, Technicals: Johnson (Saint Mary's).

Totals

18-58 5-22 8-15 32 21 49 7 10 6 0 200

Colorado State	FG	3FG	FT	R	F	TP	Α	TO	S	В	MP
Thomas *	0-1	0-0	0-0	1	- 1	0	0	0	0	0	8
Roddy *	7-11	1-2	0-0	12	3	15	3	1	1	1	34
Thistlewood *	5-9	4-7	1-2	3	1	15	1	1	0	0	34
Moore *	4-8	3-5	2-2	5	3	13	3	3	2	0	34
Stevens *	3-13	1-6	4-4	4	2	-11	9	5	1	0	40
Tonje	3-6	2-3	3-3	2	2	-11	0	1	0	0	20
Moors	2-6	0-1	1-2	6	2	5	0	0	0	0	17
Rivera	0-2	0-0	0-0	2	1	0	0	1	0	0	12
Byrd	0-1	0-1	0-0	0	0	0	0	0	0	0	2
TEAM				4				_1_			
Totals	24-57	11-27	11-13	39	15	70	16	13	4	1	200
San Diego Sta	te FG	3FG	FT	R	F	TP	Δ	TO	s	В	MP
San Diego Stat		3FG	FT 3-3	<b>R</b> 7	<b>F</b> 2	<u>TP</u>	A 3	<b>TO</b>	<b>S</b>	<b>B</b>	<u>MP</u> 35
	te FG 5-14 1-3		FT 3-3 2-4			TP 14 4	A 3 2				35
Mitchell *	5-14	1-4	3-3	7	2	14	3	5	1	0	35 24
Mitchell * Mensah *	5-14 1-3	1-4 0-0	3-3 2-4	7	2	14	3	5	1 0	0	35
Mitchell * Mensah * Seiko *	5-14 1-3 4-6	1-4 0-0 4-6	3-3 2-4 0-0	7 4 2	2 1 3	14 4 12	3 2 4	5 0 2	0	0 1 0	35 24 25
Mitchell *  Mensah *  Seiko *  Pulliam *	5-14 1-3 4-6 0-4	1-4 0-0 4-6 0-1	3-3 2-4 0-0 2-3	7 4 2 5	2 1 3 4	14 4 12 2	3 2 4 6	5 0 2	1 0 0	0 1 0	35 24 25 35
Mitchell * Mensah * Seiko * Pulliam * Schakel *	5-14 1-3 4-6 0-4 4-11	1-4 0-0 4-6 0-1 4-9	3-3 2-4 0-0 2-3 0-0	7 4 2 5	2 1 3 4 5	14 4 12 2 12	3 2 4 6	5 0 2 1	1 0 0 1 2	0 1 0 0	35 24 25 35 28
Mitchell * Mensah * Seiko * Pulliam * Schakel * Gomez	5-14 1-3 4-6 0-4 4-11 7-15	1-4 0-0 4-6 0-1 4-9 5-9	3-3 2-4 0-0 2-3 0-0 0-0	7 4 2 5 5	2 1 3 4 5	14 4 12 2 12 19	3 2 4 6 1 2	5 0 2 1 1 0	1 0 0 1 2 4	0 1 0 0 0	35 24 25 35 28 30
Mitchell * Mensah * Seiko * Pulliam * Schakel * Gomez Tomaic	5-14 1-3 4-6 0-4 4-11 7-15 2-3	1-4 0-0 4-6 0-1 4-9 5-9 0-0	3-3 2-4 0-0 2-3 0-0 0-0 0-0	7 4 2 5 5 2 3	2 1 3 4 5 0 2	14 4 12 2 12 19 4	3 2 4 6 1 2	5 0 2 1 1 0	1 0 0 1 2 4	0 1 0 0 0 0	35 24 25 35 28 30 16
Mitchell * Mensah * Seiko * Pulliam * Schakel * Gomez Tomaic Johnson	5-14 1-3 4-6 0-4 4-11 7-15 2-3 0-1	1-4 0-0 4-6 0-1 4-9 5-9 0-0	3-3 2-4 0-0 2-3 0-0 0-0 0-0 0-2	7 4 2 5 5 2 3	2 1 3 4 5 0 2	14 4 12 2 12 19 4	3 2 4 6 1 2 0	5 0 2 1 1 0 0	1 0 0 1 2 4 1	0 1 0 0 0 0 0	35 24 25 35 28 30 16

Halftime: San Dieao State 40, Colorado State 33. FG%: Colorado State 42.1, San Diego State 40.4. 3FG%: San Diego State 46.7, Colorado State 34.7. FT%: Colorado State 84.6, San Diego State 58.3. Officials: Tony Padilla, Tommy Nunez, Brad Ferrie. Technicals: Seiko (San Diego

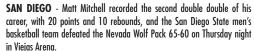
Colorado Stat	e FG	3FG	FT	R	F	TP	Α	TO	S	В	MP
Moors *	4-7	0-1	1-2	2	2	9	0	2	0	0	22
Roddy *	4-7	0-0	7-12	5	4	15	1	3	1	1	38
Thistlewood *	1-8	0-6	3-3	0	5	0	0	0	0	0	26
Stevens *	4-10	1-3	2-2	9	1	-11	10	4	3	0	40
Rivera *	1-4	1-2	0-0	2	3	3	_1_	2	_1_	0	19
Tonje	4-7	3-4	4-4	2	2	15	0	2	0	0	26
Byrd	2-4	2-4	1-1	0	1	7	2	2	1	0	21
Thomas	0-0	0-0	0-1	1_	0	0	1	0	1	0	8
TEAM				6				2			
Totals	20-47	7-20	18-25	27	16	65	15	17	7	1	200
				_	_				_	_	
San Diego Sta		3FG	FT	R	F	TP	A	TO	s	В	MP
Mitchell *	4-5	2-3	2-3	2	4	12	2	2	1	0	33
Mitchell * Mensah *	4-5 5-6			2	4		2	2	1 0	0	33 24
Mitchell * Mensah * Seiko *	4-5	2-3	2-3	2 8 0	4	12	2	2	1	0	33 24 20
Mitchell * Mensah *	4-5 5-6	2-3 0-0	2-3 1-4	2	4	12 11	2	2	1 0	0	33 24
Mitchell * Mensah * Seiko *	4-5 5-6 0-6	2-3 0-0 0-5	2-3 1-4 0-0	2 8 0	4 4 2	12 11 0	2 0 2	2 2 1	1 0 1	0 3 0	33 24 20
Mitchell         *           Mensah         *           Seiko         *           Pulliam         *	4-5 5-6 0-6 2-5	2-3 0-0 0-5 0-0	2-3 1-4 0-0 0-0	2 8 0 3	4 4 2 0	12 11 0 4	2 0 2 5	2 2 1	1 0 1 0	0 3 0	33 24 20 28
Mitchell * Mensah * Seiko * Pulliam * Schakel *	4-5 5-6 0-6 2-5 9-12	2-3 0-0 0-5 0-0 8-11	2-3 1-4 0-0 0-0 2-2	2 8 0 3	4 4 2 0 4	12 11 0 4 28	2 0 2 5 3	2 2 1 1 2	1 0 1 0	0 3 0 0	33 24 20 28 28
Mitchell * Mensah * Seiko * Pulliam * Schakel * Gomez	4-5 5-6 0-6 2-5 9-12 5-9	2-3 0-0 0-5 0-0 8-11 3-6	2-3 1-4 0-0 0-0 2-2 0-0	2 8 0 3 9	4 4 2 0 4	12 11 0 4 28 13	2 0 2 5 3 4	2 2 1 1 2 4	1 0 1 0 2	0 3 0 0 0	33 24 20 28 28 30
Mitchell * Mensah * Seiko * Pulliam * Schakel * Gomez Butler	4-5 5-6 0-6 2-5 9-12 5-9 2-5	2-3 0-0 0-5 0-0 8-11 3-6 0-1	2-3 1-4 0-0 0-0 2-2 0-0 0-0	2 8 0 3 9	4 4 2 0 4 1 4	12 11 0 4 28 13 4	2 0 2 5 3 4	2 2 1 1 2 4	1 0 1 0 2 1	0 3 0 0 0	33 24 20 28 28 30 13
Mitchell * Mensah * Seiko * Pulliam * Schakel * Gomez Butler Tomaic	4-5 5-6 0-6 2-5 9-12 5-9 2-5	2-3 0-0 0-5 0-0 8-11 3-6 0-1	2-3 1-4 0-0 0-0 2-2 0-0 0-0 1-2	2 8 0 3 9 1 1 3	4 4 2 0 4 1 4 3	12 11 0 4 28 13 4	2 0 2 5 3 4 1	2 2 1 1 2 4 1	1 0 1 0 2 1 1	0 3 0 0 0 0 0	33 24 20 28 28 30 13

Halftime: San Diego State 450, Colorado State 27. FG%: San Diego State 45.8, Colorado State 42.6 . **3FG%:** San Diego State 51.9, Colorado State 35.0. **FT%:** Colorado State 72.0, San Diego State 54.5. Officials: Randy McCall, Verne Harris, Chris Rastatter. Technicals: none.



### GAME 10 San Diego State 65 Nevada 60

Jan. 7, 2021 | San Diego, Calif. Viejas Arena | Att.: 0



Nevada led 60-58 with 2:04 to play, when senior guard Jordan Schakel hit a three pointer to put SDSU up 61-60. Down the stretch, Mitchell and junior forward Nathan Mensah hit two free throws each to secure the victory.

In a game in which neither team led by more than seven points, there were six lead changes and seven ties, San Diego State improves to 8-3 overall and 2-1 in Mountain West Conference action.

Mensah added 16 points, including a career-best 8-of-10 from the free throw line, and seven rebounds for the Aztecs. Trey Pulliam, a senior guard, added 10 points, reaching double figures for the second time in his major college career.

The teams got off to a hot shooting start. The Aztecs went 8-of-8 to open the game and didn't miss a shot until the 12:39 mark. Over the same time span, Nevada (8-4, 3-2 MW) was 5-of-8, but the teams then went a combined 1-of-17 over the next 8:04 and a defensive battle ensued.

The teams went to the locker room with San Diego State leading 32-28. The Aztecs improved to 7-1 this season and 68-10 in the Brian Dutcher era when they lead at the half.

Mensah finished the first 20 minutes with a team-high 11 points. It marked the second game in a row the Accra, Ghana native, reached double figure scoring and the third time in his career he has had back-to-back games of 10-plus points. Mensah provided 16 of the team's 26 point in the paint and provided as many points in the lane as the entire Nevada roster.

In the second half, Mitchell scored 18 of San Diego State's 33 points and with his 20 points in the game, moved passed Chad Nelson, Kyle Spain and Xavier Thames on the program's career-scoring list. The Riverside, Calif., native, has scored 1,239 career points which ranks 14th all time for the Azters

Grant Sherfield finished with a game-high 22 points for the Wolf Pack.
Desmond Cambridge added 16 points.

The team's starting five provided 90.4 percent of the scoring (113-of-124 points). San Diego State's bench outscored the Nevada bench 8-to-4).



## GAME 11 San Diego State 69

### an Diego State 69 Nevada 67

Jan. 9, 2021 | San Diego, Calif. Viejas Arena | Att.: 0

SAN DIEGO - Matt Mitchell had 20 points and Trey Pulliam made a runner at the buzzer to help San Diego State narrowly beat Nevada 69-67 on Saturday night.

Mitchell made all 11 of his foul shots. He added eight rebounds. Nathan Mensah had 15 points and Pulliam finished with seven for San Diego State (9-2, 3-1 Mountain West Conference).

Nevada's Grant Sherfield, who finished with 20 points and nine assists, hit a deep contested 3-pointer to make it 67-all with 4.6 seconds to play. Pulliam took the in-bound pass, raced down court to the left block and kissed a running floater off the backboard and in as time expired.

Jordan Schakel, the Aztecs' second-leading scorer heading into the contest at 14 points per game, shot only 20 percent for the game (2 of 10).

Desmond Cambridge Jr. added 17 points and K.J. Hymes had 14 points for the Wolf Pack (8-5, 3-3).

The Aztecs improve to 2-0 against the Wolf Pack for the season. San Diego State defeated Nevada 65-60 last Thursday.

#### **BIG PICTURE**

San Diego State: Wins its third consecutive Mountain West Conference game and sets up an early season showdown at Utah State (9-3 overall' 6-0 Mountain West) on Thursday and Saturday.

<u>Nevada:</u> Played two very good games at Viejas Arena this week but came a way with a pair of narrow losses (65-60 on Thursday and 69-67 on Saturday). The Wolf Pack has now lost nine consecutive games at San Diego State dating back to Nov. 14, 1998.

#### THEY SAID IT

"I just know I had four seconds on the clock. Coach is always talking to us about how many dribbles you can have in the amount of time you have (left), so I had four seconds and four dribbles. I just tried to get it down and get it up on the rim. I knew if I missed, Nate (Mensah) or Matt (Mitchell) would come to try and clean it up, so I just tried to get a shot off." - SDSU senior quard Trey Pulliam.

"To be honest with you, I was trying to take a timeout. Basketball is a game of momentum and sometimes, you can draw something up and it's not as good as what you got (in the moment). I do not mind taking it out and just going up the floor. We have done that for years, dating back to DJ Gay and the Colorado State game [Feb. 2, 2011]. (With) the current state of the game, (it is about) just trusting in your players. I had no problem, they got it out. I just wanted to make sure we attacked to the basket. and Trey did. He attacked hard to the basket and he made a really a clutch game-winning shot to get us a victory tonight." - SDSU head coach Brian Dutcher.



## GAME 12 Utah State 57 San Diego State 45

Jan. 14, 2021 | Logan, Utah Dee Glen Smith Spectrum | Att.: 1,585

LOGAN, Utah - San Diego State suffered its worst shooting night of the 2020-21 season, hitting just 17-of-51 shots (31.5 percent), and watched its Division I leading 13-game road winning streak come to an end in a 57-45 loss at Utah State on Thursday evening.

Junior forward Nathan Mensah was one of the bright spots going 6-of-9 from the floor and totaling 13 points to lead the Aztecs. It was the fourth consecutive game in double figures and sixth of the season for the Accra, Ghana native. He also added nine rebounds, three steals, two blocks and an assist

The only other player in double figures for San Diego State was senior forward Matt Mitchell, who finished with 10 points, two assist and two rebounds. Mitchell has reached double-digit scoring in each of the teams 12 games.

The Aztecs (9-3, 3-2 Mountain West) were limited to 20 points in the first half, the third game this year they have reached that total in the first 20 minutes. On the previous two occasions they came out in the second half and totaled 45 against Pepperdine, in a 65-60 win, and had 42 points against BYU, but lost 62-72. Against Utah State (10-3, 7-3 MW) they outscored the Aggies in the second half, totaling 25 points, couldn't overcome its tough shooting night.

San Diego State had a 5-2 lead on the three pointer from senior guard Trey Pulliam two minutes into the game and was up 7-4 after a Mensah bucket with 16:59 to play in the half, but 11 turnovers in the first 20 minutes combined with the Aggies shooting 14-of-29 (48.3 percent) gave Utah State to a 33-20 halftime advantage.

In the second half, San Diego State cut the lead to five points on two occasions, but could get no closer in the 12-point loss. Both teams set season lows for scoring in the second half. Utah State totaled 24 points in the second half, the lowest of the season for the hosts, while the 25 points in the second half for San Diego State marked the fewest of the season for the

For Utah State, Neemias Queta tallied 14 points and 16 rebounds to lead the Aggies to their ninth consecutive victory. Brock Miller led all scorers with 16 points.

The teams have little time to prepare for game two of this series. The tip off is scheduled for 10:30 a.m. PT on Saturday and will be broadcast on CBS.

Nevada		FG	3FG	FT	R	F	TP	Α	TO	S	В	MP
Washingtor	* ا	2-4	0-0	5-7	4	4	9	0	2	0	1	25
Coleman	*	0-5	0-3	2-2	3	2	2	1	0	0	0	30
Meeks	*	3-4	1-2	0-0	4	5	7	0	2	1	0	29
Cambridge	*	6-13	4-6	0-0	5	3	16	2	3	1	1	30
Sherfield	*	8-19	2-6	4-4	5	3	22	5	2	2	0	34
Hymes		1-4	0-0	0-0	4	_1_	2	_1_	0	0	2	15
Robinson		0-1	0-0	0-0	4	0	0	0	0	0	1	11
Milling		1-7	0-3	0-0	0	1	2	3	0	1	0	26
Huseinovic		0-0	0-0	0-0	0	0	0	0	0	0	0	1
TEAM					2				0			
Totals		21-57	7-20	11-13	31	19	60	12	9	5	5	200
San Diego			3FG	FT	R	F	TP	Α	TO	S	В	MP
Mitchell	*											
Mensah		5-12	1-3	9-10	10	2	20	0	4	2	1	34
	*	5-12 4-7	1-3 0-0	9-10 8-10	10 7	2 4	20 16	0 1	2	1	2	34 26
Seiko	*										<u> </u>	
		4-7	0-0	8-10	7	4	16		2	1	2	26
Seiko	*	4-7 1-2	0-0 1-2	8-10 0-0	7	4	16 3		2	1 0	2	26 22
<u>Seiko</u> Pulliam	*	4-7 1-2 4-9	0-0 1-2 0-2	8-10 0-0 2-2	7 2 3	4 0 1	16 3 10	1 1 1	2 2 0	0	0	26 22 31
Seiko Pulliam Schakel	*	4-7 1-2 4-9 3-6	0-0 1-2 0-2 2-4	8-10 0-0 2-2 0-0	7 2 3 5	4 0 1	16 3 10 8	1 1 3	2 0 0	1 0 0	2 0 0	26 22 31 33
Seiko Pulliam Schakel Gomez	*	4-7 1-2 4-9 3-6 0-5	0-0 1-2 0-2 2-4 0-2	8-10 0-0 2-2 0-0 0-0	7 2 3 5 0	4 0 1 2	16 3 10 8 0	1 1 3 3	2 2 0 0	1 0 0 0	2 0 0 1	26 22 31 33 24
Seiko Pulliam Schakel Gomez Arop	*	4-7 1-2 4-9 3-6 0-5 2-3	0-0 1-2 0-2 2-4 0-2 1-2	8-10 0-0 2-2 0-0 0-0 0-0	7 2 3 5 0	4 0 1 2 1 0	16 3 10 8 0 5	1 1 3 3	2 2 0 0 1	0 0 0 0	2 0 0 1 0	26 22 31 33 24 8

utler	1-2	1-1	0-0	- 1	- 1	3	0	- 1	0	0	-
omaic	0-3	0-0	0-0	3	3	0	0	0	1	0	].
EAM				3				0			
otals	20-49	6-16	19-22	35	14	65	10	10	4	4	200
an Diego Sta	an Diego State ate 37.5, Nevo layberry, Dero	ada 35.0	. <b>FT%:</b> Sa	n Diego	State						

Н

Nevada		FG	3FG	FT	R	F	TP	Α	TO	S	В	MP
Washington	*	0-1	0-0	0-0	2	3	0	0	0	0	0	7
Coleman	*	2-3	1-1	0-0	0	2	5	3	3	0	0	31
Meeks	*	2-6	1-3	0-0	5	4	5	0	1	0	0	16
Cambridge	*	7-16	3-8	0-1	2	1	17	2	2	1	2	34
Sherfield	*	5-12	2-6	8-9	4	0	20	9	2	3	0	37
Robinson		2-3	0-0	0-0	7	4	4	0	- 1	-1	0	28
Hymes		5-9	0-1	4-5	3	3	14	1	1	1	1	23
Milling		1-3	0-1	0-0	3	1	2	1	1	1	0	18
Henry		0-0	0-0	0-0	1	0	0	0	- 1	0	0	5
TEAM					3				- 1			
Totals		24-53	7-20	12-15	30	18	67	16	13	7	3	200
San Diego	Stat	e FG	3FG	FT	R	F	TP	Α	TO	s	В	MP
Mitchell	*	4-7	1-2	11-11	8	3	20	3	2	0	0	32
Mensah	*	6-11	0-0	3-6	6	1	15	1	2	1	1	28
Seiko	*	2-5	2-5	0-0	- 1	3	6	0	- 1	0	0	32
Pulliam	*	3-6	1-3	0-0	2	3	7	3	3	-1	0	23
Schakel	*	2-10	1-6	2-3	4	2	7	2	0	0	0	31
Gomez		2-7	2-6	0-0	5	0	6	3	2	1	0	20
Arop		3-4	0-0	0-0	0	2	6	0	0	1	2	15
Butler		0-0	0-0	0-0	0	2	0	0	- 1	0	0	6
Tomaic		1-3	0-0	0-0	- 1	2	2	- 1	- 1	0	0	12
TEAM					6				- 1			

ICAN				U							
Totals	23-53	7-22	16-20	33	18	69	13	13	4	3	200
<b>Halftime:</b> San Nevada 35.0, S Hall, Larry Spa	San Diego St	ate 31.8	. <b>FT%:</b> Sa	n Diego	State						

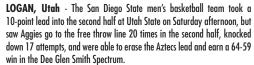
wiicheii		4-11	1-2	I-Z			10			U		
Mensah	*	6-9	0-0	1-2	9	1	13	1	5	3	2	25
Seiko	*	1-4	1-4	0-0	2	1	3	2	0	1	0	27
Pulliam	*	1-6	1-2	1-2	5	1	5	2	1	2	0	27
chakel	*	3-10	2-6	0-0	3	_1_	8	_1_	0	3	0	34
lohnson		0-2	0-1	0-0	1_	0	0	0	0	0	0	5
Gomez		0-3	0-1	0-0	2	0	0	2	0	0	0	21
Butler		0-0	0-0	0-0	0	1	0	0	2	0	0	3
lomaic		1-5	0-3	2-2	4	1	4	0	1	1	0	12
Arop		1-4	0-2	0-1	2	2	2	0	2	0	0	20
EAM					1_	_1_			0			
Totals .		17-54	5-21	6-9	34	11	45	10	16	10	2	200
Utah Stat	е	FG	3FG	FT	R	F	TP	Α	TO	S	В	MP
<mark>Utah Stat</mark> Bean	e *	<b>FG</b> 2-7	<b>3FG</b> 0-1	<b>FT</b> 0-0	<b>R</b> 4	<b>F</b> 2	<b>TP</b> 4	A 3	<b>TO</b>	<b>S</b> 2	<b>B</b> 2	MP 29
									1 1 4			
Bean	*	2-7	0-1	0-0	4	2	4	3	1	2	2	29
Bean Queta	*	2-7 7-11	0-1 0-1	0-0 0-0	4	2	4 14	3 1	1	3	2	29 33
Bean Queta Miller	*	2-7 7-11 5-11	0-1 0-1 4-10	0-0 0-0 2-2	4 16 2	2 3 2	14 16	3 1 2	1 4 1	3	1 0	29 33 34
Bean Queta Miller Norster	* * *	2-7 7-11 5-11 2-6	0-1 0-1 4-10 1-3	0-0 0-0 2-2 0-0	4 16 2 4	2 3 2 2	4 14 16 5	3 1 2 3	1 4 1 6	2 3 0	2 1 0	29 33 34 28
Bean Queta Miller Morster Anthony	* * *	2-7 7-11 5-11 2-6 1-4	0-1 0-1 4-10 1-3 0-2	0-0 0-0 2-2 0-0 0-0	4 16 2 4 5	2 3 2 2 0	4 14 16 5 2	3 1 2 3 2	1 4 1 6 2	2 3 0 1	2 1 0 1	29 33 34 28 34
Bean Queta Miller Morster Anthony Bairstow	* * *	2-7 7-11 5-11 2-6 1-4 2-3	0-1 0-1 4-10 1-3 0-2 1-1	0-0 0-0 2-2 0-0 0-0 0-0	4 16 2 4 5	2 3 2 2 0 0	4 14 16 5 2 5	3 1 2 3 2 0	1 4 1 6 2	2 3 0 1 1	2 1 0 1 0	29 33 34 28 34 8
Bean Queta Miller Morster Anthony Bairstow Ashworth	* * *	2-7 7-11 5-11 2-6 1-4 2-3 2-7	0-1 0-1 4-10 1-3 0-2 1-1 1-3	0-0 0-0 2-2 0-0 0-0 0-0	4 16 2 4 5 1	2 3 2 2 0 0	4 14 16 5 2 5 5	3 1 2 3 2 0 3	1 4 1 6 2 1	2 3 0 1 1 0	2 1 0 1 0 0	29 33 34 28 34 8 16
Bean Queta Willer Worster Anthony Bairstow Ashworth Anderson	* * *	2-7 7-11 5-11 2-6 1-4 2-3 2-7 2-4	0-1 0-1 4-10 1-3 0-2 1-1 1-3 2-2	0-0 0-0 2-2 0-0 0-0 0-0 0-0	4 16 2 4 5 1 2	2 3 2 2 0 0 0	4 14 16 5 2 5 5 6	3 1 2 3 2 0 3 0	1 4 1 6 2 1 1	2 3 0 1 1 0	2 1 0 1 0 0 0	29 33 34 28 34 8 16
Bean Queta Willer Worster Anthony Bairstow Ashworth Anderson Dorius	* * *	2-7 7-11 5-11 2-6 1-4 2-3 2-7 2-4	0-1 0-1 4-10 1-3 0-2 1-1 1-3 2-2	0-0 0-0 2-2 0-0 0-0 0-0 0-0	4 16 2 4 5 1 2 0	2 3 2 2 0 0 0	4 14 16 5 2 5 5 6	3 1 2 3 2 0 3 0	1 4 1 6 2 1 1 0	2 3 0 1 1 0	2 1 0 1 0 0 0	29 33 34 28 34 8 16

Halftime: Utah State 33, San Diego State 20. FG%: Utah State 43.4, San Diego State 31.5.
3FG%: Utah State 39.1, San Diego State 23.8. FT%: Utah State 100.0, San Diego State 66.7.
Officials: Chris Rastatter, Bob Staffen, Tony Padilla. Technicals: team (San Diego State).



# GAME 13 Utah State 64 San Diego State 59

Jan. 16, 2021 | Logan, Utah Dee Glen Smith Spectrum | Att.: 1,638



It was the second consecutive loss for SDSU, which had not suffered back-to-back defeats in its last 48 games dating back to March 6 & 9, 2019. Before being snapped the streak was tied for the third longest in Division I.

The Aztecs (9.4, 3-3 Mountain West) got nearly half of its 59 points from two guards who came off the bench. Senior Terrell Gomez led SDSU with 16 points and freshman Lamont Butler finished with a season-high 13 points. Add senior guard Jordan Schakel's 11 points to the 29 from Gomez and Butler, and the threesome totaled 67.7 percent of the team scoring (40-of-59 points).

In addition to his season-best 13 points, Butler, who is the only Aztec freshman to appear in every game this season, played 25 minutes and had a game-high five steals, both season bests for the Moreno, Valley, Calif., native.

Senior forward Nathan Mensah and sophomore forward Keshad Johnson led SDSU with five rebounds and senior guard Trey Pulliam finished with seven points and two assists.

After struggling from the floor two nights earlier, San Diego State outshot the Aggies 41.1 percent (23-of-56) to 37.3 percent (19-of-51), including going 13-of-27 (48.1 percent) in the first half. The Aztecs held Utah State (11-3, 8-0 MW) to a season-low 22 first half points. But with a 12-2 run to open the second half, Utah State tied the game at 34-34 with 16:28 to play.

The game was back-and-forth over the succeeding 13 minutes with eight lead changes, five ties and neither team able to generate more than a four-point lead. Finally, at the 4:28 mark, the Aggies took a lead which it would not relinquish on its way to its 10th straight win. In the final 4:32, Utah State went to the line 10 times and made nine of their attempts and the Azters were 2-of-3 over the same time frame.

Utah State's Steven Ashworth led all scorers with 17 points. Brock Miller totaled 11 points and Neemias Queta chipped in with 10 points and 10 rehounds



## GAME 14 San Diego State 98

## Air Force 61

Jan. 22, 2021 | Colorado Springs, Colo. Clune Arena | Att.: 0

Colorado Springs, Colo. - Nearly six minutes into the first half, the San Diego State men's basketball team trailed 6-5 at Air Force, but then ignited the afterburners and went on a 47-10 run to end the half en route to a 98-61 victory over the Falcons on Friday night in Clune Arena.

The 37-point margin of victory was the largest ever for San Diego State in a Mountain West Conference road game, while the Aztecs handed the Falcons their largest home defat in nearly nine years.

San Diego State used an efficient offense, shooting 54.5 percent from the field and making 13 three-point field goals and a high-pressure defensive effort, forcing Air Force into 27 turnovers (its most since 1999) to cruise to its widest margin of victory in the 84-game history of the series.

Five Aztecs scored in double figures led by 18 points from Jordan Schakel. Aguek Arop and Adam Seiko each scored a career-high 14 points and Nathan Mensah and Keith Dinwiddie Jr, contributed 13 points each. For Dinwiddie Jr., his 13 points were also a career best.

The Aztecs forced 27 turnovers, including 15 steals, and converted them into 39 points and its bench outscored Air Force 57-to-26.

AJ Walker led the Falcons with 17 points and Ameka Akaya added 12.

The teams play the second game of a two-game series on Sunday with
the tip scheduled for 8 p.m. MT.

#### **BOUNCE BACK**

After suffering its first two-game losing streak in a 48-game stretch, San Diego State took control early with a 22-0 run. The Aztecs have now gone 97 straight games without suffering a three-game losing streak.

#### **GOOD ON THE ROAD**

San Diego State is now 14-2 in its last 16 road games dating back to late in the 2018-19 campaign.



## GAME 15 San Diego State 91 Air Force 59

Jan. 24, 2021 | Colorado Springs, Colo. Clune Arena | Att.: 0

COLORADO SPRINGS, Colo. -- Jordan Schakel scored 24 points and Terrell Gomez scored 15 and San Diego State beat Air Force 91-59 on Sunday night.

Aguek Arop made two foul shots with 15:50 left before halftime, the Aztecs (11-4, 5-3 Mountain West Conference) took a 5-4 lead and they never trailed again. The points started a 17-5 from which Air Force (4-10, 2-8) never recovered.

San Diego now has won back-to-back contests and five of its last seven.

The Falcons have dropped three straight and are 1-7 in their last eight.

Nikc Jackson scored 17 points and Chris Joyce 13 for Air Force.

Stat	te FG	3FG	FT	R	F	TP	Α	TO	S	В	MP
*	1-5	0-0	1-5	5	2	3	0	1	0	1	21
*	0-1	0-0	0-0	3	3	0	1	i	ī	0	13
*	1-3	0-1	0-0	2	0	2	1	2	0	0	22
*	3-10	1-3	0-0	4	4	7	2	1	0	0	29
*	5-9	1-5	0-0	3	4	11	0	1	0	1	23
	0-0	0-0	2-4	5	- 1	2	-1	- 1	0	1	20
	5-13	4-7	2-2	1	4	16	1	0	0	0	26
	6-8	0-1	1-2	2	0	13	1	3	5	0	25
	2-7	0-2	1-2	3	4	5	0	0	0	0	21
				4	- 1			2			
	23-56	6-19	7-15	32	23	59	7	12	6	3	200
е	FG	3FG	FT	R	F	TP	Α	TO	s	В	MP
*	1-9	0-2	2-2	6	3	4	0	3	1	0	27
*	4-6	0-0	2-6	10	5	10	4	5	1	5	29
*	4-8	3-6	0-0	2	3	-11	0	0	1	0	34
*	2-7	1-3	0-0	4	1	5	2	2	0	1	23
*	2-6	0-1	2-3	7	1	6	2	3	2	0	32
	1-1	0-0	0-0	0	- 1	2	0	1	0	0	8
	3-8	3-6	8-8	2	3	17	_1_	0	0	_1_	23
	2-6	0-3	5-6	7	2	9	_1_	0	0	0	20
	0-0	0-0	0-0	0	0	0	1	1	0	0	4
				1_				1			
	* * * * * * * * * * * * * * * * * * * *	* 0.1 * 1.3 * 3.10 * 5.9 0.0 5.13 6.8 2.7 23-56 e F6 * 1.9 * 4.6 * 4.8 * 2.7 * 2.6 1.1 3.88 2.6	* 0.1 0.0  * 1.3 0.1  * 3.10 1.3  * 5.9 1.5  0.0 0.0  5.13 4.7  6.8 0.1  2.7 0.2  23-56 6-19  e FG 3FG  * 1.9 0.2  * 4.6 0.0  * 4.8 3.6  * 2.7 1.3  * 2.6 0.1  1.1 0.0  3.8 3.6  2.6 0.3	* 0-1 0-0 0-0 * 1-3 0-1 0-0 * 3-10 1-3 0-0 * 5-9 1-5 0-0 0-0 0-0 2-4 5-13 47 2-2 6-8 0-1 1-2 2-7 0-2 1-2  23-56 6-19 7-15  e FG 3FG FT * 1-9 0-2 2-2 * 4-6 0-0 2-6 * 4-8 3-6 0-0 * 2-7 1-3 0-0 * 2-6 0-1 2-3 1-1 0-0 0-0 3-8 3-6 8-8 2-6 0-3 5-6	* 0-1 0-0 0-0 3 * 1-3 0-1 0-0 0-0 3 * 3-10 1-3 0-0 4 * 5-9 1-5 0-0 3 0-0 0-0 2-4 5 5-13 4-7 2-2 1 6-8 0-1 1-2 2 2-7 0-2 1-2 3  23-56 6-19 7-15 32  e FG 3FG FT R * 1-9 0-2 2-2 6 * 4-6 0-0 2-6 10 * 4-8 3-6 0-0 2 * 2-7 1-3 0-0 4 * 2-6 0-1 2-3 7 1-1 0-0 0-0 0-0 3 3-8 3-6 8-8 2 2-6 0-3 5-6 7	* 0-1 0-0 0-0 3 3 * 1-3 0-1 0-0 2 0 * 3-10 1-3 0-0 2 0 * 5-9 1-5 0-0 3 4 * 5-9 1-5 0-0 3 4 * 0-0 0-0 2-4 5 1 5-13 4-7 2-2 1 4 6-8 0-1 1-2 2 0 2-7 0-2 1-2 3 4 1 23-56 6-19 7-15 32 23  e FG 3FG FT R F * 1-9 0-2 2-2 6 3 * 4-6 0-0 2-6 10 5 * 4-8 3-6 0-0 2 3 * 2-7 1-3 0-0 4 1 * 2-6 0-1 2-3 7 1 1-1 0-0 0-0 0 1 3-8 3-6 8-8 2 3 2-6 0-3 5-6 7 2	* 0-1 0-0 0-0 3 3 0 0 1 -1 -1 -1 -1 -1 -1 -1 -1 -1 -1 -1 -1 -	* 0-1 0-0 0-0 3 3 0 1 * 1-3 0-1 0-0 0 2 0 2 1 * 3-10 1-3 0-0 4 4 7 2 * 5-9 1-5 0-0 3 4 11 0 0-0 0-0 2-4 5 1 2 1 5-13 4-7 2-2 1 4 16 1 6-8 0-1 1-2 2 0 13 1 2-7 0-2 1-2 3 4 5 0  23-56 6-19 7-15 32 23 59 7  e FG 3FG FT R F TP A * 1-9 0-2 2-2 6 3 4 0 * 4-6 0-0 2-6 10 5 10 4 * 4-8 3-6 0-0 2 3 11 0 * 2-7 13 0-0 4 1 5 2 * 2-6 0-1 2-3 7 1 6 2 1-1 0-0 0-0 0 1 2 0 3-8 3-6 8-8 2 3 17 1 2-6 0-3 5-6 7 2 9 1	* 0-1 0-0 0-0 3 3 0 1 1  * 1-3 0-1 0-0 0-0 2 0 2 1 2  * 3-10 1-3 0-0 4 4 7 2 1  * 5-9 1-5 0-0 3 4 11 0 1  0-0 0-0 2-4 5 1 2 1 1  5-13 4-7 2-2 1 4 16 1 0  6-8 0-1 1-2 2 0 13 1 3 3  2-7 0-2 1-2 3 4 5 0 0  23-56 6-19 7-15 32 23 59 7 12  23-56 6-19 7-15 32 23 59 7 12  • FG 3FG FT R F TP A TO  * 1-9 0-2 2-2 6 3 4 0 3  * 4-6 0-0 2-6 10 5 10 4 5  * 4-8 3-6 0-0 2 3 11 0 0  * 2-7 1-3 0-0 4 1 5 2 2  * 2-6 0-1 2-3 7 1 6 2 3  1-1 0-0 0-0 0 1 2 0 1  3-8 3-6 8-8 2 3 17 1 0  2-6 0-3 5-6 7 2 9 1 0	* 0-1 0-0 0-0 3 3 0 1 1 1 * 1-3 0-1 0-0 2 0 2 0 2 1 2 0 * 3-10 1-3 0-0 4 4 7 2 1 0 * 5-9 1-5 0-0 3 4 11 0 1 0 0-0 0-0 2-4 5 1 2 1 1 0 5-13 4-7 2-2 1 4 16 1 0 0 5-13 4-7 2-2 1 4 16 1 0 0 6-8 0-1 1-2 2 0 13 1 3 5 2-7 0-2 1-2 3 4 5 0 0 0  23-56 6-19 7-15 32 23 59 7 12 6   e FG 3FG FT R F TP A TO 5 * 1-9 0-2 2-2 6 3 4 0 3 1 * 4-6 0-0 2-6 10 5 10 4 5 1 * 4-8 3-6 0-0 2 3 11 0 0 1 * 2-6 0-1 2-3 7 1 6 2 3 2 1-1 0-0 0-0 0 1 2 0 1 0 3-8 3-6 8-8 2 3 17 1 0 0 2-6 0-3 5-6 7 2 9 1 0 0	* 0-1 0-0 0-0 3 3 0 1 1 1 0 0  * 1-3 0-1 0-0 0-2 0 2 1 2 0 0  * 3-10 1-3 0-0 4 4 7 2 1 0 0  * 5-9 1-5 0-0 3 4 11 0 1 0 1  0-0 0-0 2-4 5 1 2 1 1 0 1  5-13 4-7 2-2 1 4 16 1 0 0 0  6-8 0-1 1-2 2 0 13 1 3 5 0  2-7 0-2 1-2 3 4 5 0 0 0 0  2-7 0-2 1-2 3 4 5 0 0 0 0  2-7 0-2 1-2 3 4 5 0 0 0 0  2-7 0-2 1-2 3 4 5 0 0 0 0  2-7 0-2 1-2 3 4 5 0 0 0 0  2-7 0-2 1-2 3 4 5 0 0 0 0 0  2-7 0-2 1-2 3 4 5 0 0 0 0 0  2-7 0-2 1-2 3 4 5 0 0 0 0 0  2-7 0-2 1-2 3 4 5 0 0 0 0 0  2-7 0-2 1-2 3 4 5 0 0 0 0 0  2-7 0-2 1-2 3 4 5 0 0 0 0 0  2-7 0-2 1-2 3 4 5 0 0 0 0 0 0  2-7 0-2 1-2 3 4 5 0 0 0 0 0 0  2-7 0-2 1-2 3 4 5 0 0 0 0 0 0  2-7 0-2 1-2 3 4 5 0 0 0 0 0 0  2-7 0-2 1-2 3 4 5 0 0 0 0 0 0  2-7 0-2 1-2 3 4 5 0 0 0 0 0 0  2-7 0-2 1-2 3 4 5 0 0 0 0 0 0  2-7 0-2 1-2 3 4 5 0 0 0 0 0 0  2-7 0-2 1-2 3 4 5 0 0 0 0 0 0  2-7 0-2 1-2 3 59 7 12 6 3

Halftime: San Diego State 32, Utah State 22. FG%: San Diego State 41.1, Utah State 37.3. 3FG%: Utah State 33.3, San Diego State 31.6. FT%: Utah State 76.0, San Diego State 46.7. Officials: Michael Irving, Kelly Self, Brent Meaux. Technicals: team (San Diego State).

San Diego	Stat	e FG	3FG	FT	R	F	TP	Α	TO	S	В	MP
Gomez	*	1-8	1-6	0-0	0	2	3	4	1	4	0	27
<u>Pulliam</u>	*	0-2	0-1	0-0	5	0	0	6	1	2	0	22
Butler	*	2-6	1-2	2-2	4	4	7	5	6	3	0	26
Schakel	*	7-13	3-6	1-2	2	0	18	_1_	0	_1_	0	24
Mensah	*	5-6	0-0	3-5	7	4	13	0	3	1	0	16
<u>Johnson</u>		3-5	0-1	0-2	6	2	6	2	1	0	0	19
<u>Seiko</u>		5-7	4-6	0-2	0	0	14	5	0	0	0	18
Evans		1-1	1-1	0-0	2	0	3	0	2	0	0	9
Alger		1-1	0-0	1-1	0	0	3	0	0	0	0	3
Barnett		0-0	0-0	0-0	0	0	0	1	_1_	1	0	4
Tomaic		1-3	0-0	2-4	5	5	4	1	1	0	0	9
Dinwiddie J	r.	5-9	3-6	0-0	1	0	13	2	0	0	0	13
Arop		5-5	0-0	4-6	2	_1_	14	0	0	3	_1_	10
TEAM					4				0			
Totals		36-66	13-29	13-24	38	18	98	27	16	15	1	200
Air Force		FG	3FG	FT	R	F	TP	Α	TO.	S	В	MP
<u>McClintock</u>	*	1-5	1-4	3-4	3	2	6	2	4	2	0	29
Joyce	*	1-4	1-4	0-0	3	2	3	3	4	4	0	32
<u>Walker</u>	*	6-10	3-4	2-4	3	0	17	2	4	1	0	37
<u>Jackson</u>	*	3-4	1-2	2-3	1	5	9	0	5	1	1	19
<u>Van Soelen</u>	*	0-0	0-0	0-0	0	5	0	0	1	0	0	12
<u>Octave</u>		1-2	0-0	0-0	1_	0	2	3	1_	0	0	9
Akaya		5-8	1-4	1-1	2	4	12	2	3	_1_	0	30
Taylor		3-4	2-3	0-1	1	1	8	0	_1_	0	0	21
Haut		2-3	0-0	0-0	1	0	4	1	0	0	0	11
TEAM					2				4			
									- 4			

Halftime: San Diego State 52, Air Force 16. FG%: Air Force 55.0, San Diego State 54.5. 3FG%: San Diego State 44.8, Air Force 42.9. FT%: Air Force 61.5, San Diego State 54.2. Officials: Eric Curry, Tony Padilla, D. G. Nelson. Technicals: none.

San Diego Stat	te FG	3FG	FT	R	F	TP	Α	TO	S	В	MP
Mensah *	1-2	0-0	3-5	3	1	5	0	4	0	1	14
Gomez *	5-9	5-9	0-0	3	2	15	6	0	0	0	26
Pulliam *	3-5	0-1	0-0	4	2	6	1	2	0	0	25
Butler *	1-3	0-1	0-0	3	2	2	1	0	0	0	16
Schakel *	8-17	6-13	2-2	2	_1_	24	3	1_	0	0	28
Seiko	3-4	3-3	0-1	4	2	9	2	0	1_	0	19
Mitchell	2-4	2-2	4-4	7	2	10	3	1_	0	0	14
Arop	2-4	0-0	2-2	3	3	6	0	1	0	0	12
Tomaic	3-3	0-0	0-0	2	1	6	1	0	0	1	17
<u>Johnson</u>	0-2	0-0	2-2	7	_1_	2	3	2	1	1	17
Dinwiddie Jr.	1-3	0-1	0-0	0	0	2	_1_	0	2	0	5
Evans	0-1	0-0	0-0	0	0	0	0	0	0	0	4
Alger	2-3	0-0	0-2	2	0	4	0	0	0	0	2
Barnett	0-0	0-0	0-0	0	1	0	0	1	0	0	2
TEAM				2				1_			
Totals	31-60	16-30	13-18	42	18	91	21	13	4	3	200
		050		_							
Air Force	FG	3FG	FT_	R	<u>F</u>	TP	Ą	TO	S	B	MP
Jackson	7-11	1-3	2-4	2	5	17	1	3	2	1	25
van soeien	1-6	0-4	2-2		2	4	2	1	1_	00	33
MCCIIIIOCK	1-3	0-1	1-2	1	0	3	2	2	2	0_	31
Joyce	5-10	2-4	1-3	2	2	13	4	1	0	0_	30
waiker	2-6	1-3	0-1	5	1	5	3	2	1	0_	36
Akaya	2-5	2-3	0-0	1	5	6	3	_1_	0	0	19
Octave .	1-2	0-1	2-2	3	3	4	1	0	0	1	16
Taylor	2-2	2-2	0-0	1_	1	6	0	0	0	0	7
Pierre-Louis	0-0	0-0	0-0	_1_	0	0	0	0	0	0	2
	- ::										
Haut	0-0	0-0	1-2	0	_1_	1	0	1	0	0	2
Haut TEAM Totals	0-0	0-0 <b>8-21</b>	1-2 9-16	0 1 18	20	59	16	1 2 13	6	2	200

Halftime: San Diego State 44, Air Force 31 . FG%: San Diego State 51.7, Air Force 46.7. 3FG%: San Diego State 53.3, Air Force 38.1. FT%: San Diego State 72.2, Air Force 56.3. Officials: Chris Rastatter, Larry Spaulding, Mike Reed. Technicals: none.



### **GAME 16** San Diego State 87 Wyoming 57

Jan. 28, 2021 | San Diego, Calif. Viejas Arena | Att.: 0



The Aztecs shot 65 percent (26-of-40) in the first 20 minutes, scoring 63 first-half points, and matching the Mountain West Conference all-time record for most points in the first half of a game. The 63 points are also the most in the first half of any Division I conference game this season.

Senior guard Terrell Gomez had 14 points, senior forward Matt Mitchell added 13 points and tied for the team-high with seven rebounds. It was Mitchell's 14th game this season in which he has scored at least 10 points. Freshman point guard Lamont Butler equaled his season-high with 13 points and added a career-high six assists.

With the game tied 7-7 at the 17:16 mark, the Aztecs put together a 12-0 run in just over two minutes. It was the first of two double digit runs in the half and helped SDSU to bust the game open and take a 33-point lead (63-30) into intermission.

San Diego State (12-4, 6-3 Mountain West Conference), which earned its fourth consecutive home victory, outrebounded the Cowboys 43-to-31 and dominated in the paint outscoring Wyoming 46-to-14. The Aztecs bench doubled the scoring output of the visitors 38-to-19 and on fast break points scored 17 points the Cowboys four.

Kwane Marble II had 15 points and nine rebounds for the Cowboys (10-6, 4-5). Graham Ike added 10 points.

#### **STREAKING**

In its last three games, all against Mountain West Conference foes, San Diego State has outscored its opposition by 99 points (276-177). The Aztecs have connected on 40-of-80 three-point field goal attempts during that span (50.0 percent).

#### LONG DISTANCE

Senior guard Terrell Gomez entered the game as the nation's active career three-point field goal percentage (minimum 280 career makes), and his performance tonight will not hurt that ranking. Gomez posted his 89th career double-digit game by scoring 14 points on the strength of 4-for-4 shooting from beyond the arc. In his career, Gomez has made 325-of-747 three-point field goals for 43.5 percent.



### **GAME 17** San Diego State 98 Wyoming 71

Jan. 30, 2021 | San Diego, Calif. Viejas Arena | Att.: 0

SAN DIEGO — Senior forward Matt Mitchell has etched his name throughout the San Diego State record book. On Saturday night, the master used a variety of his tools as San Diego State pounded Wyoming, 98-71, at Vieias Arena.

Mitchell had a game-high 26 points, five rebounds, four assists and two steals in 29 minutes of action. The senior forward connected on 4-of-7 three-point attempts.

He passed Billy White and Steve Copp to move into 10th place on the school's all-time scoring list and joined Winston Shepard and Trey Kell as the only Aztec players with 1,000 points, 500 rebounds, 200 assists and 100 steals in their career.

Similar to Thursday's game, San Diego State jumped Wyoming early, building advantages of 13-6, 26-10 and 38-15 before settling for a 51-28 halftime advantage.

Keshad Johnson had a career-high 15 points for San Diego State (13-4. 7-3 Mountain West Conference), which earned its fourth consecutive victory. Lamont Butler added 11 points. Jordan Schakel had 10 points.

Marcus Williams had 18 points and six assists for the Cowboys (10-7, 4-6). Jeremiah Oden added 11 points. Xavier DuSell had 11 points.

The Aztecs improve to 2-0 against the Cowboys for the season. San Diego State defeated Wyoming 87-57 on Thursday.

Wyoming		FG	3FG	FT	R	F	TP	Α	TO	S	В	MP
Thompson	*	1-6	0-5	0-0	3	- 1	2	1	0	0	1	19
Williams	*	2-13	2-9	0-0	1	2	6	5	7	1	1	37
Marble II	*	5-11	3-7	2-2	9	3	15	1	2	2	0	25
Maldonado	*	0-4	0-3	6-6	3	2	6	3	3	0	0	32
DuSell	*	3-9	3-8	0-1	- 1	- 1	9	3	- 1	-1	0	35
Jeffries		1-7	1-7	1-2	4	0	4	1	2	0	0	22
Ike		4-8	0-0	2-2	6	2	10	0	1	0	0	21
0den		2-2	1-1	0-0	0	2	5	0	0	0	0	8
TEAM					4				0			
Totals		18-60	10-40 1	11-13	31	13	57	14	16	4	2	200
San Diego	Sta	te FG	3FG	FT	R	F	TP	Α	TO	S	В	MP
Mitchell	*	6-12	1-3	0-0	7	1	13	3	1	3	0	20
Mensah	*	2-4	0-0	0-0	5	1	4	0	2	0	0	17
Gomez	*	5-7	4-4	0-0	1	1	14	1	0	1	0	22
<u>Pulliam</u>	*	1-3	0-1	0-0	2	1	2	3	1	2	0	19
Schakel	*	6-11	3-6	1-2	6	1	16	4	1	1	0	26
Butler		5-9	1-2	2-4	4	3	13	6	4	1_	0	21
Tomaic		4-6	0-0	0-0	7	2	8	2	0	0	_1	20
<u>Seiko</u>		4-8	1-3	0-0	3	2	9	1	2	1	0	21
Johnson		2-3	1-2	1-2	4	3	6	2	0	0	1	21
Evans		0-0	0-0	0-0	0	2	0	0	0	0	0	6
Alger		0-0	0-0	0-0	0	0	0	0	0	0	0	3
Barnett		1-1	0-0	0-0	0	0	2	0	0	0	0	3
Broughton,	Ty.	0-1	0-0	0-0	0	0	0	0	0	0	0	1
Broughton,	Tr.	0-0	0-0	0-0	0	0	0	0	0	0	0	1
TEAM					4				3			
Totals		36-65	11-21	4-8	43	17	87	22	14	9	2	200

Halftime: San Diego State 63, Wyoming 30. FG%: San Diego State 55.4, Wyoming 30.0. 3FG%: San Diego State 52.4, Wyoming 25.0. FT%: Wyoming 84.6, San Diego State 50.0. Officials: Bob Staffen, Doran Gotschall, Brad Gaston. Technicals: none.

Wyoming		FG	3FG	FT	R	F	TP	Α	TO	S	В	MP
Thompson	*	0-1	0-1	1-2	2	3	- 1	- 1	0	0	0	5
Williams	*	6-10	4-8	2-2	0	3	18	6	5	2	0	33
Marble II	*	2-10	0-5	7-9	2	2	-11	3	1	0	0	33
Maldonado	*	0-3	0-3	4-7	4	3	4	4	2	1	0	35
DuSell	*	4-5	2-3	1-2	1_	3	_11	0	_1_	1	0	23
lke		3-6	0-1	3-4	3	4	9	0	2	_1_	0	25
<u>Jeffries</u>		2-6	2-6	0-0	1	1	6	1	0	0	0	19
<u>Oden</u>		3-5	2-3	3-3	2	4	-11	0	0	0	0	17
Dickey		0-0	0-0	0-0	0	0	0	0	0	0	0	0+
Grigsby		0-0	0-0	0-0	0	0	0	0	0	0	0	0+
TEAM					5				_1_			
Totals		20-46	10-30	21-29	20	23	71	15	12	5	1	200
San Diego S			3FG	FT	R	F	TP	Α	TO.	S	В	MP
Mitchell	*	9-16	4-7	4-4	5	2	26	4	2	2	0	29
Mensah	*	4-5	0-0	0-0	1	4	8	0	0	0	0	13
Gomez	*	0-2	0-1	0-0	1	1	0	4	0	0	0	21
<u>Pulliam</u>	*	2-4	0-2	0-0	2	3	4	3	4	1	0	20
Schakel	*	3-4	2-2	2-2	2	2	10	0	1	0	0	24
<u>Seiko</u>		3-7	2-5	0-0	2	3	8	_1_	0	0	0	24
Butler		3-4	1-2	4-6	2	5	11	4	1	1	0	19
<u>Tomaic</u>		1-2	0-1	6-7	4	4	8	1	0	0	0	23
<u>Johnson</u>		6-8	2-2	1-1	5	1	15	2	0	0	0	22
Evans		1-2	0-1	0-0	1	0	2	1	0	0	0	2
Alger		2-2	0-0	2-2	0	1_	6	0	0	0	0	1
Barnett		0-0	0-0	0-0	0	0	0	_1_	0	_1_	0	1
Broughton, Ty	<i>l</i>	0-0	0-0	0-0	0	0	0	0	0	0	0	0+
Broughton, Ti	r.	0-0	0-0	0-0	0	0	0	0	0	0	0	0+
TEAM					10				0			
Totals		34-56	11-23	19-22	35	26	98	21	8	5	0	200

Halftime: San Diego State 51, Wyoming 28. FG%: San Diego State 60.7, Wyoming 43.5. 3FG%: San Diego State 48.7, Wyoming 33.3. FT%: San Diego State 86.4, Wyoming 72.4. Officials: Bill Vinovich, Chad Shepherd, Brad Fowler. Technicals: none.



### **GAME 18** San Diego State San Jose State

Feb. 8, 2021 | San Diego, Calif. Viejas Arena | Att.:

## SAN DIEGO STATE SCHEDULE/RESULTS

**Record: 13-4** (Home: 9-2, Away: 3-2, Neutral: 1-0) **Mountain West: 7-3** (Home: 5-1, Away: 2-2)

	SDSU						San Diego St	tate High			
Date	NR	Opponent	SDS	U Result	W-L	Record	MW	Scorer	Rebounder	Assists	<u>Attendance</u>
Nov. 25	rv/rv	(22/21) UCLA	W	73-58	W1	1-0		Mitchell, Schakel - 15	Mensah - 7	Pulliam - 6	
Nov. 27	rv/rv	UC IRVINE (D)	W	77-58	W2	2-0		Johnson - 14	Arop - 7	Tomaic - 3	
Dec. 2	rv/rv	ST. KATHERINE	W	83-41	W3	3-0		Schakel - 16	Mensah - 7	Pulliam - 4	
Dec. 6	rv/rv	PEPPERDINE (D)	W	65-60	W4	4-0		Schakel - 17	Mensah - 6	Arop, Gomez, Pulliam - 3	
Dec. 10	24/rv	at (23/23) Arizona State	W	80-68	W5	5-0		Schakel - 25	Mensah - 15	Gomez - 4	
Dec. 18	18/20	BRIGHAM YOUNG (D)	L	62-72	L1	5-1		Mitchell - 35	Arop, Pulliam - 4	Pulliam - 5	
Dec. 22	rv/rv	vs. Saint Mary's #	W	74-49	W1	6-1		Mensah - 18	Mensah - 13	Gomez - 4	
Jan. 2	rv/23	COLORADO STATE* (D)	L	67-70	L1	6-2	0-1	Gomez - 19	Mitchell - 7	Pulliam - 6	
Jan. 4	rv/rv	(/rv) COLORADO STATE*	W	78-65	W1	7-2	1-1	Schakel - 28	Schakel - 9	Pulliam - 5	
<u>Jan. 7</u>	rv/rv	NEVADA*	W	65-60	W2	8-2	2-1	Mitchell - 20	Mitchell - 10	Gomez, Schakel - 3	
Jan. 9	rv/rv	NEVADA* (:00)	W	69-67	W3	9-2	3-1	Mitchell - 20	Mitchell - 8	Gomez, Pulliam, Mitchell - 3	}
Jan. 14	rv/rv	at Utah State*	L	45-57	L1	9-3	3-2	Mensah - 13	Mensah - 9	four tied w/2	1,585
Jan. 16	rv/rv	at Utah State* (D)	L	59-64	L2	9-4	3-3	Gomez - 16	Johnson, Mensah - 5	Pulliam - 2	1,638
Jan. 22	/rv	at Air Force*	W	98-61	W1	10-4	4-3	Schakel - 18	Mensah - 7	Pulliam - 6	
<u>Jan. 24</u>	/rv	at Air Force*	W	91-59	W2	11-4	5-3	Schakel - 24	Johnson, Mitchell - 7	Gomez - 6	
Jan. 28	/rv	WYOMING*	W	87-57	W3	12-4	6-3	Schakel - 16	Mitchell, Tomaic - 7	Butler - 6	
Jan. 30	/rv	WYOMING*	W	98-71	W4	13-4	7-3	Mitchell - 26	Johnson, Mitchell - 5	Butler, Gomez, Mitchell - 4	
Feb. 3		vs. New Mexico* ^ (Canceled)									
Feb. 5		vs. New Mexico* ^ (Canceled)									
<u>Feb. 8</u>		SAN JOSE STATE*									
Feb. 10		SAN JOSE STATE									
Feb. 18		at Fresno State*									
Feb. 20		at Fresno State*									
Feb. 25		BOISE STATE*									
Feb. 27		BOISE STATE*									
Mar. 10		Mountain West First Round									
Mar. 11		Mountain West Quarterfinal									
Mar. 12		Mountain West Semifinal									
Mar. 13		Mountain West Championship									

Caps denotes home game. # - Mott Athletics Center (San Luis Obispo, Calif.). ^ - Neutral site game at Lubbock Christian University (Lubbock, Texas). \* — Mountain West Game. ` - Mountain West Men's Basketball Championship (Thomas & Mack Center; Las Vegas, Nevada). SDSU NR - San Diego State national ranking (Associated Press and USA Today coaches polls at game time). Time to the right of opponent name indicates time remaining on a game-winning shot. D - Indicates game played during the afternoon

**Record/Attendance Summary** 

		,				
	G	W-L	Total	Average	High	
Home	11	9-2				
Mountain West	6	5-1				
Away	5	3-2	3,223	645	1,638 at Utah State (1-16-21)	
Mountain West	4	2-2	3,223	806	1,638 at Utah State (1-16-21)	
Neutral	1	1-0	•			
Total	17	13-4	3,223	190	1,638 at Utah State (1-16-21)	
Mountain West	10	7-3	3.223	322	1.638 at Utah State (1-16-21)	

Win/Loss Margin
-----------------

	1	2	3	4	5	6	7	8	9	10	12	13	14	15	16	17	19	20	25	27	30	32	37	42	=<3	=<5	=<10
Win		1			2						1	1		1			1		1	1	1	1	1	1	1	3	3
Loss			1		1					1	1														1	2	3

## **SEASON STATISTICS**

Record: 13-4 (Home: 9-2, Away: 3-2, Neutral: 1-0)

							TOTAL			3-PTS						REBO	UNDS									
No.	Player	GP	GS	Min	Avg	FG	FGA	Pct	3FG	FGA	Pct	FT	FTA	Pct	Off	Def	Tot	Avg	PF	FO	Α	TO	Blk	Stl	Pts	Avg
11	MITCHELL, Matt	15	14	411	27.4	68	147	.463	24	57	.421	73	88	.830	13	65	78	5.2	38	0	33	40	4	19	233	15.5
20	SCHAKEL, Jordan	17	17	483	28.4	77	168	.458	48	109	.440	31	35	.886	10	55	65	3.8	31	1	21	14	2	16	233	13.7
31	MENSAH, Nathan	17	17	363	21.4	63	103	.612	0	3	.000	37	61	.607	35	76	111	6.5	41	1	10	26	26	10	163	9.6
03	GOMEZ, Terrell	17	5	393	23.1	49	120	.408	36	80	.450	6	6	1.000	1	22	23	1.4	20	0	46	16	0	17	140	8.2
04	PULLIAM, Trey	17	17	438	25.8	36	97	.371	6	27	.222	- 11	17	.647	9	43	52	3.1	32	0	53	24	0	16	89	5.2
02	SEIKO, Adam	17	6	353	20.8	29	70	.414	22	54	.407	8	13	.615	5	35	40	2.4	26	0	26	14	0	11	88	5.2
23	TOMAIC, Joshua	17	0	261	15.4	31	63	.492	3	16	.188	14	20	.700	21	35	56	3.3	48	1	14	10	6	13	79	4.6
05	BUTLER, Lamont	17	2	198	11.6	25	50	.500	5	14	.357	13	18	.722	3	20	23	1.4	32	1	23	25	1	15	68	4.0
33	AROP, Aguek	13	7	214	16.5	25	56	.446	2	12	.167	13	24	.542	20	13	33	2.5	27	0	11	15	3	12	65	5.0
00	JOHNSON, Keshad	13	0	183	14.1	20	39	.513	6	14	.429	12	25	.480	13	34	47	3.6	12	0	15	8	8	3	58	4.5
10	DINWIDDIE JR., Keith	5	0	40	8.0	12	25	.480	9	18	.500	0	0	.000	1	1_	2	0.4	1_	0	3	1_	0	2	33	6.6
14	ALGER, Cade	6	0	14	2.3	5	6	.833	0	0	.000	3	5	.600	2	0	2	0.3	1	0	0	1	0	0	13	2.2
12	EVANS, Che	7	0	31	4.4	3	8	.375	1	4	.250	0	0	.000	0	4	4	0.6	3	0	2	3	0	0	7	1.0
21	BARNETT, Jared	6	0	14	2.3	1	2	.500	0	0	.000	0	0	.000	0	1_	1_	0.2	1_	0	3	3	0	2	2	0.3
42	BROUGHTON, Triston	3	0	2	0.7	0	0	.000	0	0	.000	0	0	.000	0	0	0	0.0	0	0	0	0	0	0	0	0.0
24	BROUGHTON, Tyler	3	0	2	0.7	0	1	.000	0	0	.000	0	0	.000	0	0	0	0.0	0	0	0	0	0	0	0	0.0
	TEAM														31	34	65	3.8	2			10			0	
SAN	DIEGO SATTE	17				444	955	.465	162	408	.397	221	312	.708	164	438	602	35.4	315	4	260	210	50	136	1271	74.8
<u>OPP</u>	ONENTS	17				352	880	.400	136	409	.333	197	273	.722	135	389	524	30.8	312	11	230	267	45	88	1037	61.0

 SCORE BY PERIODS:
 1st
 2nd
 Total

 SAN DIEGO STATE
 649
 622
 - 1,271

 OPPONENTS
 467
 570
 - 1,037

Mountain West: 7-3 (Home: 5-1, Away: 2-2)

						TOTAL			3-PTS						REBO	UNDS									
No.	Player	GP GS	Min	Avg	FG	FGA	Pct	3FG	FGA	Pct	FT	FTA	Pct	Off	Def	Tot	Avg	PF	FO	Α	TO	Blk	Stl	Pts	Avg
20	SCHAKEL, Jordan	10 10	282	28.2	50	103	.485	32	68	.471	10	13	.769	6	35	41	4.1	22	1	18	7	2	9	142	14.2
11	MITCHELL, Matt	8 7	223	27.9	39	81	.481	13	26	.500	34	37	.919	9	42	51	6.4	18	0	20	22	1	9	125	15.6
31	MENSAH, Nathan	10 10	209	20.9	35	58	.603	0	0	.000	22	41	.537	19	36	55	5.5	23	0	5	21	11	6	92	9.2
03	GOMEZ, Terrell	10 4	246	24.6	30	78	.385	24	51	.471	2	2	1.000	1	15	16	1.6	12	0	30	8	0	11	86	8.6
02	SEIKO, Adam	10 6	233	23.3	24	52	.462	18	40	.450	0	3	.000	1	17	18	1.8	16	0	19	10	0	4	66	6.6
05	BUTLER, Lamont	10 2	138	13.8	20	37	.541	4	10	.400	9	14	.643	2	15	17	1.7	22	1	18	19	0	11	53	5.3
04	PULLIAM, Trey	10 10	259	25.9	19	54	.352	3	16	.188	6	7	.857	6	29	35	3.5	19	0	32	15	0	9	47	4.7
23	TOMAIC, Joshua	10 0	158	15.8	16	37	.432	1	7	.143	12	17	.706	16	19	35	3.5	27	1	7	5	4	4	45	4.5
33	AROP, Aguek	7 1	85	12.1	14	23	.609	1	4	.250	6	9	.667	7	4	-11	1.6	14	0	2	6	3	6	35	5.0
00	JOHNSON, Keshad	7 0	108	15.4	- 11	21	.524	3	7	.429	6	13	.462	6	23	29	4.1	8	0	10	5	4	1	31	4.4
10	DINWIDDIE JR., Keith	2 0	18	9.0	6	12	.500	3	7	.429	0	0	.000	1	0	1	0.5	0	0	3	0	0	2	15	7.5
14	ALGER, Cade	4 0	9	2.3	5	6	.833	0	0	.000	3	5	.600	2	0	2	0.5	1	0	0	0	0	0	13	3.3
12	EVANS, Che	4 0	21	5.3	2	4	.500	1	2	.500	0	0	.000	0	3	3	0.8	2	0	1	2	0	0	5	1.3
21	BARNETT, Jared	4 0	9	2.3	1	1	1.000	0	0	.000	0	0	.000	0	0	0	0.0	1	0	2	2	0	2	2	0.5
24	BROUGHTON, Tyler	2 0	1	0.5	0	1	.000	0	0	.000	0	0	.000	0	0	0	0.0	0	0	0	0	0	0	0	0.0
42	BROUGHTON, Triston	2 0	1	0.5	0	0	.000	0	0	.000	0	0	.000	0	0	0	0.0	0	0	0	0	0	0	0	0.0
	TEAM													21	18	39	3.9	2			7			0	
SAN	DIEGO STATE	10			272	568	.479	103	238	.433	110	161	.683	97	256	353	35.3	187	3	167	129	25	74	757	<b>75.7</b>
<u>OPP</u>	ONENTS	10			212	509	.417	85	244	.348	122	164	.744	67	221	288	28.8	174	6	143	154	27	62	631	63.1

 SCORE BY PERIODS:
 1st
 2nd
 Total

 SAN DIEGO STATE
 418
 339
 -757

 OPPONENTS
 276
 355
 -631

# **HOME/AWAY STATISTICS**

Home: 9-2

						TOTAL			3-PTS						REBO	UNDS									
No.	Player	GP G	S Min	Avg	FG	FGA	Pct	3FG	FGA	Pct	FT	FTA	Pct	Off	Def	Tot	Avg	PF	FO	Α	TO	Blk	Stl	Pts	Avg
11	MITCHELL, Matt	11 1	1 319	29.0	60	121	.496	20	47	.426	49	57	.860	- 11	49	60	5.5	28	0	24	29	3	17	189	17.2
20	SCHAKEL, Jordan	11 1	1 313	28.5	43	98	.439	29	65	.446	20	23	.870	6	41	47	4.3	24	1	16	10	1	9	135	12.3
31	MENSAH, Nathan	11 1	1 234	21.3	35	60	.583	0	1	.000	24	38	.632	19	40	59	5.4	28	1	7	10	13	5	94	8.5
03	GOMEZ, Terrell	11 :	3 243	22.1	31	76	.408	21	49	.429	4	4	1.000	0	17	17	1.5	10	0	25	12	0	12	87	7.9
04	PULLIAM, Trey	11 1	1 286	26.0	23	61	.377	3	17	.176	8	13	.615	5	26	31	2.8	18	0	40	18	0	11	57	5.2
02	SEIKO, Adam	11 4	4 229	20.8	17	47	.362	13	36	.361	6	8	.750	2	22	24	2.2	21	0	15	-11	0	9	53	4.8
23	TOMAIC, Joshua	11 (	0 178	16.2	21	38	.553	3	9	.333	8	11	.727	- 11	27	38	3.5	30	0	11	7	3	11	53	4.8
00	JOHNSON, Keshad	8 (	0 110	13.8	17	30	.567	6	12	.500	7	15	.467	8	16	24	3.0	5	0	8	3	4	1	47	5.9
05	BUTLER, Lamont	11 (	0 108	9.8	14	27	.519	4	8	.500	10	14	.714	1	10	11	1.0	22	1	14	12	1	5	42	3.8
33	AROP, Aguek	7 4	4 122	17.4	14	33	.424	2	9	.222	7	12	.583	11	9	20	2.9	15	0	7	7	2	8	37	5.3
10	DINWIDDIE JR., Keith	2 (	0 20	10.0	6	13	.462	6	- 11	.545	0	0	.000	0	1	1	0.5	1	0	0	1	0	0	18	9.0
14	ALGER, Cade	4 (	0 9	2.3	2	2	1.000	0	0	.000	2	2	1.000	0	0	0	0.0	1	0	0	1	0	0	6	1.5
12	EVANS, Che	4 (	0 16	4.0	2	6	.333	0	3	.000	0	0	.000	0	2	2	0.5	3	0	1	0	0	0	4	1.0
21	BARNETT, Jared	4 (	0 9	2.3	1	2	.500	0	0	.000	0	0	.000	0	1	1	0.3	0	0	2	1	0	1	2	0.5
24	BROUGHTON, Tyler	3 (	0 2	0.7	0	1	.000	0	0	.000	0	0	.000	0	0	0	0.0	0	0	0	0	0	0	0	0.0
42	BROUGHTON, Triston	3 (	0 2	0.7	0	0	.000	0	0	.000	0	0	.000	0	0	0	0.0	0	0	0	0	0	0	0	0.0
	TEAM													19	22	41	3.7	0			7			0	
SAN	DIEGO STATE.	11			286	615	.465	107	267	.401	145	197	.736	93	283	376	34.2	206	3	170	129	27	89	824	74.9
OPP	ONENTS	11			229	575	.398	85	266	.320	136	180	.756	88	257	345	31.4	198	4	154	170	26	47	679	61.7

 SCORE BY PERIODS:
 1st
 2nd
 Total

 SAN DIEGO STATE
 426
 398
 - 824

 OPPONENTS
 312
 367
 - 679

Away/Neutral: 4-2 (Away: 3-2, Neutral: 1-0)

							TOTAL			3-PTS						REBO	UNDS									
No.	Player	GP (	GS	Min	Avg	FG	FGA	Pct	3FG	FGA	Pct	FT	FTA	Pct	Off	Def	Tot	Avg	PF	FO	Α	TO	Blk	Stl	Pts	Avg
20	SCHAKEL, Jordan	6	6	170	28.3	34	70	.486	19	44	.432	- 11	12	.917	4	14	18	3.0	7	0	5	4	1	7	98	16.3
31	MENSAH, Nathan	6	6	129	21.5	28	43	.651	0	2	.000	13	23	.565	16	36	52	8.7	13	0	3	16	13	5	69	11.5
03	GOMEZ, Terrell	6	2	150	25.0	18	44	.409	15	31	.484	2	2	1.000	1	5	6	1.0	10	0	21	4	0	5	53	8.8
11	MITCHELL, Matt	4	3	92	23.0	8	26	.308	4	10	.400	24	31	.774	2	16	18	4.5	10	0	9	11	1	2	44	11.0
02	SEIKO, Adam	6	2	124	20.7	12	23	.522	9	18	.500	2	5	.400	3	13	16	2.7	5	0	11	3	0	2	35	5.8
04	PULLIAM, Trey	6	6	152	25.3	13	36	.361	3	10	.300	3	4	.750	4	17	21	3.5	14	0	13	6	0	5	32	5.3
33	AROP, Aguek	6	3	92	15.3	11	23	.478	0	3	.000	6	12	.500	9	4	13	2.2	12	0	4	8	1	4	28	4.7
05	BUTLER, Lamont	6	2	90	15.0	11	23	.478	1	6	.167	3	4	.750	2	10	12	2.0	10	0	9	13	0	10	26	4.3
23	TOMAIC, Joshua	6	0	83	13.8	10	25	.400	0	7	.000	6	9	.667	10	8	18	3.0	18	1	3	3	3	2	26	4.3
10	DINWIDDIE JR., Keith	3	0	20	6.7	6	12	.500	3	7	.429	0	0	.000	1	0	1	0.3	0	0	3	0	0	2	15	5.0
00	JOHNSON, Keshad	5	0	73	14.6	3	9	.333	0	2	.000	5	10	.500	5	18	23	4.6	7	0	7	5	4	2	11	2.2
14	ALGER, Cade	2	0	5	2.5	3	4	.750	0	0	.000	1	3	.333	2	0	2	1.0	0	0	0	0	0	0	7	3.5
12	EVANS, Che	3	0	15	5.0	1	2	.500	1	1	1.000	0	0	.000	0	2	2	0.7	0	0	1	3	0	0	3	1.0
21	BARNETT, Jared	2	0	5	2.5	0	0	.000	0	0	.000	0	0	.000	0	0	0	0.0	1	0	1	2	0	1	0	0.0
	TEAM														12	12	24	4.0	2			3			0	
SAN	DIEGO STATE	6				158	340	.465	55	141	.390	76	115	.661	71	155	226	37.7	109	1	90	81	23	47	447	<b>74.5</b>
<u>OPP</u>	ONENTS	6				123	305	.403	51	143	.357	61	93	.656	47	132	179	29.8	114	7	76	97	19	41	358	59.7

 SCORE BY PERIODS:
 1st
 2nd
 Total

 SAN DIEGO STATE
 223
 224
 - 447

 OPPONENTS
 155
 203
 - 358

# WIN/LOSS STATISTICS

**Wins: 13** 

						TOTAL			3-PTS						REBO	UNDS									
No.	Player	GP GS	Min	Avg	FG	FGA	Pct	3FG	FGA	Pct	FT	FTA	Pct	Off	Def	Tot	Avg	PF	FO	Α	TO	Blk	Stl	Pts	Avg
20	SCHAKEL, Jordan	13 13	365	28.1	64	129	.496	40	84	.476	31	35	.886	9	42	51	3.9	19	0	18	- 11	1	11	199	15.3
11_	MITCHELL, Matt	12 11	319	26.6	47	105	.448	17	42	.405	63	76	.829	10	56	66	5.5	31	0	26	28	4	16	174	14.5
31	MENSAH, Nathan	13 13	269	20.7	53	84	.631	0	3	.000	29	45	.644	28	62	90	6.9	32	0	6	19	19	7	135	10.4
03	GOMEZ, Terrell	13 5	300	23.1	36	84	.429	27	61	.443	4	4	1.000	1	17	18	1.4	15	0	41	15	0	12	103	7.9
04	PULLIAM, Trey	13 13	317	24.4	31	68	.456	4	19	.211	6	10	.600	7	27	34	2.6	20	0	38	18	0	12	72	5.5
02	SEIKO, Adam	13 3	261	20.1	21	54	.389	15	40	.375	8	13	.615	4	29	33	2.5	21	0	19	10	0	8	65	5.0
23	TOMAIC, Joshua	13 0	198	15.2	25	44	.568	2	9	.222	- 11	15	.733	18	26	44	3.4	40	1	12	9	5	9	63	4.8
33	AROP, Aguek	10 5	161	16.1	23	46	.500	2	8	.250	13	23	.565	16	8	24	2.4	21	0	10	9	3	8	61	6.1
00	JOHNSON, Keshad	9 0	144	16.0	20	34	.588	6	12	.500	10	19	.526	10	28	38	4.2	11	0	14	6	6	3	56	6.2
05	BUTLER, Lamont	13 2	163	12.5	19	41	.463	5	13	.385	12	16	.750	3	18	21	1.6	31	1	21	18	1	10	55	4.2
10	DINWIDDIE JR., Keith	5 0	40	8.0	12	25	.480	9	18	.500	0	0	.000	1	1_	2	0.4	1	0	3	1	0	2	33	6.6
14	ALGER, Cade	6 0	14	2.3	5	6	.833	0	0	.000	3	5	.600	2	0	2	0.3	1_	0	0	1_	0	0	13	2.2
12	EVANS, Che	7 0	31	4.4	3	8	.375	1	4	.250	0	0	.000	0	4	4	0.6	3	0	2	3	0	0	7	1.0
21	BARNETT, Jared	6 0	14	2.3	1	2	.500	0	0	.000	0	0	.000	0	1_	1	0.2	1	0	3	3	0	2	2	0.3
24	BROUGHTON, Tyler	3 0	2	0.7	0	1	.000	0	0	.000	0	0	.000	0	0	0	0.0	0	0	0	0	0	0	0	0.0
42	BROUGHTON, Triston	3 0	2	0.7	0	0	.000	0	0	.000	0	0	.000	0	0	0	0.0	0	0	0	0	0	0	0	0.0
	TEAM													20	31	51	3.9	0			8			0	
SAN	DIEGO STATE	13			360	731	.492	128	313	.409	190	261	.728	129	350	479	36.8	247	2	213	159	39	100	1038	<u> 79.8</u>
<u>OPP</u>	ONENTS	13			261	665	.392	102	314	.325	150	217	.691	96	274	370	28.5	250	9	173	203	30	65	774	<u>59.5</u>

 SCORE BY PERIODS:
 1st
 2nd
 Total

 SAN DIEGO STATE
 537
 501
 - 1,038

 OPPONENTS
 344
 430
 - 774

### Loses: 4

						TOTAL			3-PTS						REBO	UNDS									
No.	Player	GP GS	Min	Avg	FG	FGA	Pct	3FG	FGA	Pct	FT	FTA	Pct	Off	Def	Tot	Avg	PF	FO	Α	TO	Blk	Stl	Pts	Avg
11	MITCHELL, Matt	3 3	92	30.7	21	42	.500	7	15	.467	10	12	.833	3	9	12	4.0	7	0	7	12	0	3	59	19.7
03	GOMEZ, Terrell	4 0	93	23.3	13	36	.361	9	19	.474	2	2	1.000	0	5	5	1.3	5	0	5	1	0	5	37	9.3
20	SCHAKEL, Jordan	4 4	118	29.5	13	39	.333	8	25	.320	0	0	.000	1	13	14	3.5	12	1	3	3	1	5	34	8.5
31	MENSAH, Nathan	4 4	94	23.5	10	19	.526	0	0	.000	8	16	.500	7	14	21	5.3	9	1	4	7	7	3	28	7.0
02	SEIKO, Adam	4 3	92	23.0	8	16	.500	7	14	.500	0	0	.000	1	6	7	1.8	5	0	7	4	0	3	23	5.8
04	PULLIAM, Trey	4 4	121	30.3	5	29	.172	2	8	.250	5	7	.714	2	16	18	4.5	12	0	15	6	0	4	17	4.3
23	TOMAIC, Joshua	4 0	63	15.8	6	19	.316	1	7	.143	3	5	.600	3	9	12	3.0	8	0	2	1	1	4	16	4.0
05	BUTLER, Lamont	4 0	35	8.8	6	9	.667	0	1	.000	1	2	.500	0	2	2	0.5	1	0	2	7	0	5	13	3.3
33	AROP, Aguek	3 2	53	17.7	2	10	.200	0	4	.000	0	1	.000	4	5	9	3.0	6	0	1	6	0	4	4	1.3
00	JOHNSON, Keshad	4 0	39	9.8	0	5	.000	0	2	.000	2	6	.333	3	6	9	2.3	1	0	1	2	2	0	2	0.5
	TEAM													11	3	14	3.5	2			2			0	
SAN	DIEGO STATE	4			84	224	.375	34	95	.358	31	51	.608	35	88	123	30.8	68	2	47	51	11	36	233	58.2
OPP	ONENTS	4			91	215	.423	34	95	.358	47	56	.839	39	115	154	38.5	62	2	57	64	15	23	263	65.8

 SCORE BY PERIODS:
 1st
 2nd
 Total

 SAN DIEGO STATE
 112
 121
 - 233

 OPPONENTS
 123
 140
 - 263

# SAN DIEGO STATE THANKSGIVING CLASSIC

Record: 2-0

						TOTAL			3-PTS						REBO	UNDS									
No.	Player	GP GS	Min	Avg	FG	FGA	Pct	3FG	FGA	Pct	FT	FTA	Pct	Off	Def	Tot	Avg	PF	FO	Α	TO	Blk	Stl	Pts	Avg
<u>11</u>	MITCHELL, Matt	2 2	56	28.0	9	23	.391	4	11	.364	4	5	.800	1	5	6	3.0	4	0	4	3	0	4	26	13.0
03	GOMEZ, Terrell	2 0	36	18.0	5	12	.417	4	9	.444	4	4	1.000	0	1	1	0.5	1	0	3	4	0	3	18	9.0
20	SCHAKEL, Jordan	2 2	56	28.0	5	15	.333	4	10	.400	4	4	1.000	0	5	5	2.5	5	0	1	1	0	1	18	9.0
04	PULLIAM, Trey	2 2	50	25.0	7	12	.583	2	4	.500	1	3	.333	2	4	6	3.0	2	0	7	2	0	0	17	8.5
00	JOHNSON, Keshad	2 0	29	14.5	5	10	.500	3	5	.600	3	4	.750	4	3	7	3.5	0	0	2	1	1	1	16	8.0
33	AROP, Aguek	2 2	46	23.0	4	12	.333	0	2	.000	6	10	.600	6	5	-11	5.5	6	0	3	1	0	1	14	7.0
23	TOMAIC, Joshua	2 0	32	16.0	6	9	.667	1	4	.250	1	1	1.000	2	2	4	2.0	7	0	4	3	0	2	14	7.0
31	MENSAH, Nathan	2 2	38	19.0	6	12	.500	0	1	.000	1	3	.333	4	8	12	6.0	6	0	2	0	1	2	13	6.5
10	DINWIDDIE JR., Keith	1 0	4	4.0	2	4	.500	2	3	.667	0	0	.000	0	0	0	0.0	0	0	0	0	0	0	6	6.0
05	BUTLER, Lamont	2 0	18	9.0	2	5	.400	1	2	.500	0	0	.000	0	0	0	0.0	3	0	1	1	0	1	5	2.5
02	SEIKO, Adam	2 0	30	15.0	1	5	.200	1	3	.333	0	0	.000	2	3	5	2.5	4	0	3	1	0	1	3	1.5
12	EVANS, Che	1 0	3	3.0	0	1	.000	0	1	.000	0	0	.000	0	0	0	0.0	1	0	0	0	0	0	0	0.0
14	ALGER, Cade	1 0	1	1.0	0	0	.000	0	0	.000	0	0	.000	0	0	0	0.0	0	0	0	0	0	0	0	0.0
21	BARNETT, Jared	1 0	1	1.0	0	0	.000	0	0	.000	0	0	.000	0	1	1	1.0	0	0	0	1	0	0	0	0.0
	TEAM													4	3	7	3.5	0			2			0	
SAN	DIEGO STATE	2			52	120	.433	22	55	.400	24	34	.706	25	40	65	32.5	39	0	30	20	2	16	150	<b>75.0</b>
<u>OPP</u>	ONENTS	2			40	91	.440	12	39	.308	24	38	.632	16	50	66	33.0	36	1_	24	40	7	3	116	<u>58.0</u>

SCORE BY PERIODS:	1 st	2nd	Total
SAN DIEGO STATE	68	82	-150
OPPONENTS	53	63	-116

## **TEAM GAME-BY-GAME**

Opponent	Site/Date	FG-FGA	Pct	3P-3PA	Pct	FT-FTA	Pct	Off-Def	Tot	PF	AT	TO	BS	ST	1st-2nd	Pts
at (rv/rv) SDSU	H	27-58	.466	9-23	.391	10-12	.833	12-22	34	21	16	10	2 2	5	34-39	73
(22/21) UCLA	11/25	17-43	.395	7-21	.333	17-24	.708	7-21	28	18	10	15		1	28-30	58
at (rv/rv) SDSU	H	25-62	.403	13-32	.406	14-22	.636	13-18	31	17	14	10	0	11	34-43	77
UC Irvine	11/27	23-48	.479	5-18	.278	7-4	.500	9-29	38	19	14	25	5	2	25-33	58
at (rv/rv) SDSU	H	27-56	.482	11-29	.379	18-22	.818	4-36	40	15	15	9	3	12	48-35	83
St. Katherine	12/2	14-56	.250	7-26	.269	6-8	.750	8-26	34	19	13	17		2	16-25	41
at (rv/rv) SDSU	H	21-50	.420	2-19	.105	21-31	.667	11-27	38	18	11	15	3	11	20-45	65
Pepperdine	12/6	23-54	.426	7-21	.333	7-10	.700	5-22	27	23	14	16		6	34-26	60
(24/rv) SDSU	A	27-61	.443	8-25	.320	18-25	.720	11-33	44	20	14	12	3	8	35-45	80
at (23/23) Arizona State	12/10	20-58	.345	13-34	.382	15-22	.682	10-27	37	23	14	13	5	5	33-35	68
at (18/20) SDSU	H	21-57	.368	9-25	.360	11-15	.733	11-15	26	17	12	13	3	11	20-42	62
Brigham Young	12/18	25-54	.463	7-23	.304	15-16	.938	14-26	40	16	15	17	3	4	35-37	72
(rv/rv) SDSU	N	24-43	.558	7-17	.412	19-24	.792	5-31	36	19	11	12	11	4	40-34	74
vs. Saint Mary's	12/22	18-58	.310	5-22	.227	8-15	.533	15-17	32	21	7	10	0	6	20-29	49
at (rv/23) SDSU	H	23-57	.404	14-30	.467	7-12	.583	5-26	31	17	18	10	9	3	40-27	67
Colorado State	1/2	24-57	.421	11-27	.407	11-13	.846	8-31	39	15	16	13	4	1	33-37	70
at (rv/rv) SDSU	H	29-52	.558	14-27	.519	6-11	.545	6-24	30	25	18	17	4	8	50-28	78
(/rv) Colorado State	1/4	20-47	.426	7-20	.350	18-25	.720	8-19	27	16	15	17		7	24-41	65
at (rv/rv) SDSU	H	20-49	.408	6-16	.375	19-22	.864	4-31	35	14	10	10	4	4	32-33	65
Nevada	1/7	21-57	.368	7-20	.350	6-25	31	6-25	31	19	12	9	5	5	28-32	60
at (rv/rv) SDSU	H	23-53	.434	7-22	.318	16-20	.800	10-23	33	18	13	13	3	4	34-35	69
Nevada	1/9	24-53	.453	7-20	.350	12-15	.800	8-22	30	18	16	13		7	31-36	67
(rv/rv) SDSU	A	17-54	.315	5-21	.238	6-9	.667	11-23	34	11	10	16	2	10	20-25	45
at Utah State	1/14	23-53	.434	9-23	.391	2-2	1.000	7-29	36	12	15	18	4	10	33-24	57
(rv/rv) SDSU	A	23-56	.411	6-19	.316	7-15	.467	8-24	32	23	7	12	3	6	32-27	59
at Utah State	1/16	19-51	.373	7-22	.318	19-25	.760	10-29	39	19	11	16	7	5	22-42	64
(/rv) SDSU	A	36-66	.545	13-29	.448	13-24	.542	20-18	38	18	27	16	1	15	52-46	98
at Air Force	1/22	22-40	.550	9-21	.429	8-13	.615	3-14	17	19	13	27		9	16-45	61
(/rv) SDSU	A	31-60	.517	16-30	.533	13-18	.722	16-26	42	18	21	13	3	4	44-47	91
at Air Force	1/24	21-45	.467	8-21	.381	9-16	.563	2-16	18	20	16	13	2		31-28	59
at (/rv) SDSU	H	36-65	.554	11-21	.524	4-8	.500	8-35	43	17	22	14	2	9	63-24	87
Wyoming	1/28	18-60	.300	10-40	.250	11-13	.846	9-22	31	13	14	16		4	30-27	57
at (/rv) SDSU	H	34-56	.607	11-23	.478	19-22	.864	9-26	35	26	21	8	0	5	51-47	98
Wyoming	1/30	20-46	.435	10-30	.333	21-29	.724	6-14	20	23	15	12	1	5	28-43	71

# LARGEST SAN DIEGO STATE RUNS (all (18) runs of at least 10-0)

Date	Opponent	Run	H Ti	me Elapsed	SDSU First Scored	Opponent Scored	SDSU FGM-A	SDSU 3FG-A	SDSU FTM-A	Opp. FGM-A	Opp. 3FG-A	Opp. FTM-A	San Diego State Points By:
Jan. 22	at Air Force*	22-0	lst	5:58	13:53	7:55	8-10	3-4	3-5	0-5	0-4	0-0	Arop 6, Seiko 5, Gomez 3, Butler 3,
													Johnson 2, Mensah 2, Schakel
Dec. 2	ST. KATHERINE	20-0	1st	6:11	6:11	0:00	7-10	4-7	2-2	0-7	0-3	0-2	Dinwiddie 6, Pulliam 4, Gomez 3, Schakel
													3, Butler 2, Johnson 2
Dec. 2	ST. KATHERINE	19-0	1st	4:40	12:07	7:27	4-6	1-2	10-10	0-4	0-2	0-0	Schakel 7, Mensah 4, Gomez 3, Johnson
													3, Butler 2
Jan. 22	at Air Force*	14-0	1st	4:16	6:02	1:46	5-6	2-3	0-0	0-3	0-0	0-0	Schakel 5, Arop 4, Seiko 3, Mensah 2
Jan. 2	COLORADO STATE*	14-0	1st	4:48	18:51	14:03	5-8	3-5	1-1	0-5	0-3	0-0	Mitchell 6, Schakel 6, Mensah 2
Dec. 18	BRIGHAM YOUNG (D)	14-0	2nd	3:34	5:06	1:32	5-6	4-5	0-0	0-3	0-3	0-0	Mitchell 11, Seiko 3
Dec. 10	at Arizona State	13-0	2nd	3:21	15:00	11:39	5-7	2-4	1-1	0-7	0-4	0-0	Schakel 8, Tomaic 3, Seiko 2
Jan. 28	WYOMING*	12-0	1st	2:20	17:04	14:44	5-7	2-3	0-0	0-3	0-3	0-0	Gomez 5, Schakel 5, Butler 2
Jan. 4	COLOARDO STATE*	12-0	1st	8:45	5:04	3:41	4-6	1-1	3-3	0-4	0-2	0-0	Mensah 4, Gomz 3, Mitchell 3, Schakel 2
Jan. 30	WYOMING*	11-0	1st	3:31	13:22	9:51	3-5	1-2	4-4	0-5	0-4	0-0	Seiko 5, Johnson 2, Schakel 2, Tomaic 2
Jan. 24	at Air Force*	11-0	2nd	2:25	15:40	13:15	4-5	2-2	0-0	0-2	0-1	0-0	Schakel 8, Mitchell 3
Jan. 2	COLORADO STATE*	11-0	1st	3:01	13:41	10:40	4-4	3-3	0-2	0-4	0-2	0-1	Gomez 6, Seiko 3, Tomaic 2
Dec. 22	vs. Saint Mary's @	11-0	2nd	3:57	6:03	2:06	3-4	0-1	5-8	0-3	0-0	0-2	Mitchell 4, Mensah 4, Tomaic 2, Pulliam
Dec. 22	vs. Saint Mary's @	11-0	1st	4:36	10:25	5:49	5-6	1-1	0-0	0-7	0-2	0-0	Gomez 7, Butler 2, Mensah 2
Nov. 27	UC IRVINE#	11-0	1st	3:37	3:37	0:00	3-4	2-3	3-5	0-4	0-4	0-1	Mitchell 5, Pulliam 5, Arop 1
Jan. 28	WYOMING*	10-0	1st	1:51	11:15	9:24	4-5	0-0	2-2	0-2	0-2	0-0	Butler 5, Johnson 3, Tomaic 2
Dec. 10	at Arizona State	10-0	1st	3:56	18:03	14:07	3-6	2-3	2-4	0-6	0-5	0-0	Schakel 8, Mensah 2
Jan. 24	at Air Force*	10-0	2nd	4:31	10:17	5:46	4-5	2-3	0-0	0-4	0-3	0-2	Mitchell 3, Schakel 3, Arop 2, Tomaic 2

Caps denotes home game. D - Game what was played during the day. # - San Diego State Thanksgiving Classic. @ - Mott Athletics Center (San Luis Obispo, Calif.). \* — Mountain West Game. ` - Mountain West Men's Basketball Championship (Thomas & Mack Center; Las Vegas, Nevada).

## INDIVIDUAL GAME-BY-GAME (POINTS/REBOUNDS/ASSISTS)

	0 Keshad	2 Adam	3 Terrell	4 Trey	5 Lamont	10 Keith	11 Matt	12 Che	14 Cade	20 Jordan	21 Jared	23 Joshua	24 Tyler	31 Nathan	32 Derek	33 Aguek	42 Triston
Opponent	Johnson	Seiko	Gomez	Pulliam	Butler	Dinwiddie	Mitchell	Evans	Alger	Schakel	Barnett	Tomaic	Broughton	Mensah	Morhar		Broughton
UCLA	2/3/2	0/3/1	10/1/2	8/4/6	0/0/0	CD	15/2/2	CD	CD	15/3/0	CD	9/3/1	CD	4/7/1	CD	10/4/1	CD
UC IRVINE	14/4/0	3/2/2	8/0/1	9/2/1	5/0/1	6/0/0	11/4/2	0/0/0	0/0/0	3/2/1	0/1/0	5/1/3	CD	9/5/1	CD	4/7/2	CD
ST. KATHERINE	9/5/2	0/4/0	13/3/2	6/1/4	6/3/1	12/1/0	10/4/3	2/1/0	0/0/0	16/3/1	0/0/1	0/6/0	0/0/0	9/7/0	CD	INJ	0/0/0
PEPPERDINE	1/0/0	6/4/2	2/3/3	2/3/3	0/0/0	CD	13/5/0	CD	CD	17/5/0	CD	10/5/0	CD	6/6/0	CD	8/4/3	CD
at Arizona State	DNT	2/3/1	6/0/4	7/1/2	2/3/2	DNT	14/5/2	DNT	DNT	25/6/0	DNT	3/2/0	DNT	17/15/1	DNT	4/3/2	DNT
BRIGHAM YOUNG	0/2/0	6/1/0	2/0/0	3/4/5	0/0/1	CD	35/3/2	CD	CD	3/3/1	CD	3/2/2	CD	8/3/1	CD	2/4/0	CD
vs. Saint Mary's #	1/4/1	5/5/0	13/0/4	7/2/0	2/0/0	0/0/0	10/4/2	0/0/0	CD	12/2/0	CD	4/2/1	DNT	18/13/1	DNT	2/0/1	DNT
COLORADO STATE*	0/1/0	12/2/4	19/2/2	2/5/6	0/0/0	INJ	14/7/3	CD	CD	12/5/1	INJ	4/3/0	CD	4/4/2	CD	ILL	CD
COLORADO STATE*	INJ	0/0/2	13/1/4	4/3/5	4/1/1	INJ	12/5/2	CD	INJ	28/9/3	INJ	4/3/1	CD	11/8/0	CD	2/0/0	CD
NEVADA*	INJ	3/2/1	0/0/3	10/3/1	3/1/0	INJ	20/10/0	CD	INJ	8/6/3	INJ	0/3/0	CD	16/7/1	CD	5/1/1	CD
NEVADA*	INJ	6/1/0	6/5/3	7/2/3	0/0/0	INJ	20/8/3	CD	CD	7/4/2	INJ	2/1/1	CD	15/6/1	CD	6/0/0	CD
at Utah State*	0/1/0	3/2/2	0/2/2	5/5/2	0/0/0	CD	10/2/2	CD	CD	8/3/1	CD	4/4/0	DNT	13/9/1	DNT	2/2/0	DNT
at Utah State*	2/5/1	2/2/1	16/1/1	7/4/2	13/2/1	CD	INJ	CD	CD	11/3/0	CD	5/3/0	DNT	3/5/0	DNT	0/3/1	DNT
at Air Force*	6/6/2	14/0/5	3/0/4	0/5/6	7/4/5	13/1/2	INJ	3/2/0	3/0/0	18/2/1	0/0/1	4/5/1	DNT	13/7/0	DNT	14/2/0	DNT
at Air Force*	2/7/3	9/4/2	15/3/6	6/4/1	2/3/1	2/0/1	10/7/3	0/0/0	4/2/0	24/2/3	0/0/0	6/2/1	DNT	5/3/0	DNT	6/3/0	DNT
WYOMING*	6/4/2	9/3/1	14/1/1	2/2/3	13/4/6	INJ	13/7/3	0/0/0	0/0/0	16/6/4	2/0/0	8/7/2	0/0/0	4/5/0	CD	INJ	0/0/0
WYOMING*	15/5/2	8/2/1	0/1/4	4/2/3	11/2/4	INJ	26/5/4	2/1/1	6/0/0	10/2/0	0/0/1	8/4/1	0/0/0	8/1/0	CD	INJ	0/0/0

at New Mexico\* (Canceled)

at New Mexico\* (Canceled)

SAN JOSE STATE\*

SAN JOSE STATE\*

at Fresno State\*

at Fresno State\*

BOISE STATE \*

BOISE STATE\*

at UNLV (Postponed)

at UNLV (Postponed)

Red indicates players started. CD — Did Not Play-Coach's Decision. DND - Did Not Dress. DNT - Did Not Travel. INJ — Did Not Play-Injured. SUSP - Suspension. Caps denotes home game. # - Mott Athletics Center (San Luis Obispo, Calif.). \* — Mountain West Game. ` - Mountain West Men's Basketball Championship (Thomas & Mack Center; Las Vegas, Nevada).

## STARTING LINEUPS

F	F	F	G	G	W-L	Record As SDSU Starter	Season	Career*
Mitchell	Mensah	Arop	Pulliam	Schakel	5-1	Aguek Arop	5-2	5-2
F	F	G	G	G		Lamont Butler	2-0	2-0
Mitchell	Mensah	Gomez	Pulliam	Schakel	3-0	Terrell Gomez	5-0	5-0
F	. F	G	G	G		Nathan Mensah	13-4	39-11
Mitchell	Mensah -	Seiko	Pulliam	Schakel	3-2	Matt Mitchell	11-3	71-27
F	. F	G	G	G		Trey Pulliam	13-4	13-4
Arop	Mensah	Seiko	Pulliam	Schakel	0-1	Jordan Schakel	13-4	51-13
G		G	G	G	0.0	Adam Seiko	3-3	3-3
Butler	Mensah	Gomez	Pulliam	Schakel	2-0	Auuiii Jeiku	3-3	0-0

<sup>\* -</sup> Aztec career

# **INDIVIDUAL SUPERLATIVES**

Category	San Diego State	Opponent
Points Scored	35 - Matt Mitchell vs. Brigham Young (12-18-20)	25 - Alonzo Verge Jr., Arizona State (12-10-20)
Field Goals	12 - Matt Mitchell vs. Brigham Young (12-18-20)	8 - Grant Sherfield, Nevada (1-7-21); Alonzo Verge Jr., ASU (12-10-20); Kessler Edwards, Pepperdine (12-6-20)
Field Goals Attempted	17 - Jordan Schakel at Air Force (1-24-21); Matt Mitchell vs. Brigham Young (12-18-20)	20 - Alonzo Verge Jr., Arizona State (12-10-20)
Highest FG Percentage (min. 5 made)	.889 (8-9) - Nathan Mensah vs. Saint Mary's (12-22-20)	.833 (5-6) - Matt Haarms, Brigham Young (12-18-20
Highest FG Percentage (min. 10 made)	.706 (12-17) - Matt Mitchell vs. Brigham Young (12-18-20)	
3-Point Field Goals Made	8 - Jordan Schakel vs. Colorado State (1-4-21)	7 - Alonzo Verge Jr., Arizona State (12-10-20)
3-Point Field Goals Attempted	13 - Jordan Schakel at Air Force (1-24-21)	14 - Alonzo Verge Jr., Arizona State (12-10-20)
3-Point Field Goal Percentage (min. 4 made)	1.000 (4-4) - Terrell Gomez vs. Wyoming (1-28-21)	.667 (4-6) - Desmond Cambridge, Nevada (1-7-21)
3-Point Field Goal Percentage (min. 5 made)	.727 (8-11) - Jordan Schakel vs. Colorado State (1-4-21)	.500 (7-14) - Alonzo Verge Jr., Arizona State (12-10-20)
Free Throws	12 - Matt Mitchell at Arizona State (12-10-20)	8 - four times; last: Steven Ashworth, Utah State (1-16-21)
Free Throws Attempted	15 - Matt Mitchell at Arizona State (12-10-20)	13 - Cody Reily, UCLA (11-25-20)
Free Throw Percentage (min. 7 made)	1.000 (11-11) - Matt Mitchell vs. Nevada (1-9-21)	1.000 (8-8) - Steven Ashworth, Utah State (1-16-21); Josh Christopher, Arizona State (12-10-20)
Free Throw Percentage (min. 10 made)	1.000 (11-11) - Matt Mitchell vs. Nevada (1-9-21)	
Offensive Rebounds	4 - Nathan Mensah at Arizona State (12-10-20)	5 - Neemias Queta, Utah State (1-14-21)
Defensive Rebounds	11 - Nathan Mensah at Arizona State (12-10-20)	11 - Neemias Queta, Utah State (1-14-21); David Roddy, Colorado State (1-2-21)
Total Rebounds	15 - Nathan Mensah at Arizona State (12-10-20)	16 - Neemias Queta, Utah State (1-14-21)
Assists	6 - 5x; last: Lamont Butler vs. Wyoming (1-28-21)	10 - Isaiah Stevens Colorado State (1-4-21)
Blocked Shots	6 - Nathan Mensah vs. Saint Mary's (12-22-20)	5 - Neemias Queta, Utah State (1-16-21)
Steals	5 - Lamont Butler at Utah State (1-16-21)	4 - Chris Joyce, Air Force (1-22-21)
Minutes Played	34:33 - Trey Pulliam vs. Colorado State (1-2-21)	40:00 - Isaiah Stevens, Colorado State (1-4-21); Colbey Ross, Pepperdine (12-6-20)

# **TEAM SUPERLATIVES**

SDSU High	SDSU Low	Category	Opponent High	Opponent Low
98, vs. Wyoming (1-30-21); at Air Force (1-22-21)	45, at Utah State (1-14-21)	Points Scored	71, vs. Wyoming (1-30-21)	41, vs. St. Katherine (12-2-20)
36, vs. Wyoming (1-28-21); at Air Force (1-22-21)	17, at Utah State (1-14-21)	Field Goals	25, vs. Brigham Young (12-18-20)	14, vs. St. Katherine (12-2-20)
66, at Air Force (1-22-21)	43, vs. Saint Mary's (12-22-20)	Field Goals Attempted	58, vs. Saint Mary's (12-22-20); at Arizona State (12-10-20)	40, at Air Force (1-22-21)
.607, vs. Wyoming (1-30-21)	.315 at Utah State (1-14-21)	FG Percentage	.550, at Air Force (1-22-21)	.250, vs. St. Katherine (12-2-20)
16, at Air Force (1-24-21)	2, vs. Pepperdine (12-6-20)	3-Point Field Goals Made	13, at Arizona State (12-10-20)	5, vs. UC Irvine (11-27-20); vs. Saint Mary's (12-22-20)
32, vs. UC Irvine (11-27-20)	16, vs. Nevada (1-7-21)	3-Point Field Goals Attempted	40, vs. Wyoming (1-28-21)	18, vs. UC Irvine (11-27-20)
.533 at Air Force (1-24-21)	.105, vs. Pepperdine (12-6-20)	3-Point Field Goal Percentage	.429, at Air Force (1-22-21)	.227, vs. Saint Mary's (12-22-20)
21, vs. Pepperdine (12-6-20)	4, vs. Wyoming (1-28-21)	Free Throws Made	21, vs. Wyoming (1-30-21)	2, at Utah State (1-14-21)
31, vs. Pepperdine (12-6-20)	8, vs. Wyoming (1-28-21)	Free Throws Attempted	29, vs. Wyoming (1-30-21)	2, at Utah State (1-14-21)
.864, vs. Wyoming (1-30-21); vs. Nevada (1-7-21)	.467, at Utah State (1-16-21)	Free Throw Percentage	1.000, at Utah State (1-14-21)	.500, vs. UC Irvine (11-27-20)
20, at Air Force (1-22-21)	4, vs. Nevada (1-7-21); vs. SKU (12-2-20)	Offensive Rebounds	15, vs. Saint Mary's (12-22-20)	2, at Air Force (1-24-21)
36, vs. St. Katherine (12-2-20)	15, vs. Brigham Young (12-18-20)	Defensive Rebounds	31, vs. Colorado State (1-2-21)	14, vs. Wyoming (1-30-21); at Air Force (1-22-21)
44, at Arizona State (12-10-20)	26, vs. Brigham Young (12-18-20)	Total Rebounds	40, vs. Brigham Young (12-18-20)	17, at Air Force (1-22-21)
26, vs. Wyoming (1-30-21)	11, at Utah State (1-14-21)	Fouls	23, vs. UW (1-30-21); at ASU (12-10-20); vs. Pep. (12-6-20)	12, at Utah State (1-14-21)
1, vs. UW (1-30-21); vs. CSU (1-2-21), vs. BYU (12-18-20)	0, 13 times, last at Air Force (1-24-21)	Fouled Out	2, at Air Force (1-24-21); at Air Force (1-22-21)	0, 7x; last vs. Wyoming (1-28-21)
27, at Air Force (1-22-21)	7 at Utah State (1-16-21)	Assists	16, at Air Force (1-24-21); vs. UN (1-9-21); vs. CSU (1-2-21)	7, vs. Saint Mary's (12-22-20)
17, vs. Colorado State (1-4-21)	8, vs. Wyoming (1-30-21)	Turnovers	27, at Air Force (1-22-21)	9, vs. Nevada (1-7-21)
11, vs. Saint Mary's (12-22-20)	0, vs. Wyoming (1-30-21); vs. UC Irvine (11-	-27-20) Blocked Shots	7, at Utah State (1-16-21)	0, vs. St. Katherine (12-2-20); vs. Saint Mary's (12-22-20)
15, at Air Force (1-22-21)	4, 4x; last: at Air Force (1-24-21)	Steals	10, at Utah State (1-14-21)	1, vs. UCLA (11-25-20)
63 (1st), vs. Wyoming (1-28-21)	20, 3x, last (1st) at Utah State (1-14-21)	Points/Half	45 (2nd), at Air Force (1-22-21)	16 (1st), vs. St. Katherine (12-2-20)
.704 (1st), at Air Force (1-22-21)	.250 (1st), vs. Brigham Young (12-18-20)	FG Percentage/Half	.696 (2nd), at Air Force (1-22-21)	.200 (1st), vs. St. Katherine (12-2-20)
5, at Air Force (1-22-21)	1, vs. Brigham Young (12-18-20)	Double-Figure Scorers	5, vs. Colorado State (1-2-21)	1, vs. St. Katherine (12-2-20); vs. Saint Mary's (12-22-20)
+24, at Air Force (1-24-21)	-14, vs. Brigham Young (12-18-20)	Rebound Margin	+14, vs. Brigham Young (12-18-20)	-24, at Air Force (1-24-21)
+36, at Air Force (1-22-21)	-15, vs. Brigham Young (12-18-20)	Halftime Scoring Margin	+15, vs. Brigham Young (12-18-20)	-36, at Air Force (1-22-21)

## **BIGGEST LEADS/TIME IN LEAD/SPECIALTY STATISTICS**

				SDSU Big	Opp Big			SDSU in	Opp in		P	aint	Of	f TOs	2n	d Ch.	Be	nch
Date	Opponent	SD	SU Result	Lead	Lead	Ties	LC	Lead	Lead	Tied	SD	Орр	SD	Орр	SD	Орр	SD	Орр
Nov. 25	UCLA#	W	73-58	18	6	1	1	! 28:03	11:00	0:57	24	12	14	12	12	9	21	3
Nov. 27	UC IRVINE#	W	77-58	28	3	7	3	! 25:54	8:56	5:10	18	22	26	11	17	6	41	29
Dec. 2	ST. KATERINE	W	83-41	49	4	2	5	! 33:01	2:58	4:01	26	10	26	10	4	2	29	15
Dec. 6	PEPPERDINE (D)	W	65-60	6	16	1	1	6:17	33:04	0:39	30	26	15	11	19	3	19	2
Dec. 10	at Arizona State	W	80-68	20	2	3	10	34:44	3:09	2:07	36	8	16	12	17	7	13	8
Dec. 18	BRIGHAM YOUNG (D)	L	62-72	1	17	2	2	0:24	36:32	3:04	20	30	15	9	4	11	11	22
Dec. 22	vs. Saint Mary's @	W	74-49	29	0	0	0	! 39:46	0:00	0:14	28	24	15	13	10	10	25	12
Jan. 2	COLORADO STATE*	L	67-70	26	3	2	2	38:39	0:39	0:42	12	24	16	9	3	9	23	16
Jan. 4	COLORADO STATE*	W	78-65	29	0	1	0	!39:08	0:00	0:52	24	22	25	18	9	4	23	22
<u>Jan. 7</u>	NEVADA*	W	65-60	7	2	7	6	34:13	0:58	4:49	26	16	8	- 11	4	5	8	4
Jan. 9	NEVADA*	W	69-67	10	2	4	2	38:23	0:21	1:16	28	24	12	9	10	9	14	20
Jan. 14	at Utah State*	L	45-57	3	13	2	2	2:09	36:04	1:47	16	20	16	12	4	6	6	16
Jan. 16	at Utah State* (D)	L	59-64	10	8	7	6	13:56	20:23	5:41	26	18	17	14	3	6	36	28
Jan. 22	at Air Force*	W	98-61	52	1	1	2	! 37:05	0:23	2:32	36	22	39	12	16	2	57	26
<u>Jan. 24</u>	at Air Force*	W	91-59	35	2	1	3	! 37:48	1:24	0:48	28	18	21	7	15	0	39	17
Jan. 28	WYOMING*	W	87-57	41	3	3	1	! 37:30	1:14	1:16	46	14	15	6	13	13	38	19
Jan. 30	WYOMING*	W	98-71	29	1	0	2	! 37:47	1:24	0:49	34	18	14	8	15	4	50	26

Caps denotes home game. ! - Game in which San Diego State never trailed in the second half. D - Game what was played during the day. # - San Diego State Thanksgiving Classic. @ - Mott Athletics Center (San Luis Obispo, Calif.). \* — Mountain West Game. ` - Mountain West Men's Basketball Championship (Thomas & Mack Center; Las Vegas, Nevada).

LEADS AND DEFICITS	SEASON	MOUNTAIN WEST GAME
SDSU Biggest Halftime Lead	36 at Air Force (1-22-21)	36 at Air Force (1-22-21)
SDSU Biggest Halftime Lead Lost	10 at Utah State (1-16-21)	10 at Utah State (1-16-21)
SDSU Biggest Halftime Lead Lost in a Loss	10 at Utah State (1-16-21)	10 at Utah State (1-16-21)
SDSU Biggest Halftime Deficit	15 vs. Brigham Young (12-18-20)	13 at Utah State (1-14-21)
SDSU Biggest Halftime Deficit Overcome	14 vs. Pepperdine (12-6-20)	
SDSU Biggest Halftime Deficit Overcome for Victory	14 vs. Pepperdine (12-6-20)	
SDSU Biggest Lead	52 at Air Force (1-22-21)	52 at Air Force (1-22-21)
SDSU Biggest Lead Lost	26 vs. Colorado State (1-2-21)	26 vs. Colorado State (1-2-21)
SDSU Biggest Lead Lost in a Loss	26 vs. Colorado State (1-2-21)	26 vs. Colorado State (1-2-21)
SDSU Biggest Deficit	17 vs. Brigham Young (12-18-20)	13 at Utah State (1-14-21)
SDSU Biggest Deficit Overcome	17 vs. Brigham Young (12-18-20) tied	8 at Utah State (1-16-21)
SDSU Biggest Deficit Overcome in a Victory	16 vs. Pepperdine (12-6-20)	3 vs. Wyoming (1-28-21)

## MISCELLANEOUS STATISTICS

	SDSII Team	Leader		Games With					Double-Doubles	
SEASON	Points	Rebounds	Assists	10+ Pts	20+Pts	30+Pts	10+Rebs	10+Ast	Point/Reb.	Point/Ast.
Cade Alger										
Aguek Arop		2	1	2						
Jared Barnett										
Triston Broughton										
Tyler Broughton										
Lamont Butler			2	3						
Keith Dinwiddie Jr.				2						
Che Evans										
Terrell Gomez	2		8	8						
Keshad Johnson	1	3		2						
Nathan Mensah	2	8		7			2		2	
Matt Mitchell	5	6	3	15	4	1	1		1	
Derek Morhar										
Trey Pulliam		1	10	1						
Jordan Schakel	8	1	1	12	3					
Adam Seiko			1	2						
Joshua Tomaić		11	1	1						

445	SDSU Team L	eader		Games With					Double-Doubles-	
CAREER	Points	Rebounds	Assists	10+ Pts	20+Pts	30+Pts	10+Rebs	10+Ast	Point/Reb.	Point/Ast
Cade Alger										
Aguek Arop		2	3	4						
Jared Barnett										
Triston Broughton										
Tyler Broughton										
Lamont Butler			2	3						
Keith Dinwiddie Jr.				2						
Che Evans										
Terrell Gomez	2		8	89	37	6		1		1
Keshad Johnson	1	4		2			1			
Nathan Mensah	3	22		17			9		5	
Matt Mitchell	20	20	10	72	12	2	2		2	
Derek Morhar										
Trey Pulliam		1	12	2						
Jordan Schakel	13	9	3	42	3					
Adam Seiko			1	3						
Joshua Tomaić		1	1	2						

DUNKS	Season	Gm. High
Nathan Mensah	12	2
Keshad Johnson	5	2
Matt Mitchell	4	1
Joshua Tomaić	4	1
Aguek Arop	2	1
Chase Alger	1	1
Lamont Butler	1	1
Keith Dinwiddie Jr	1	1
TOTAL	30	5

#### TOP SCORING PERFORMANCES

- 35, Matt Mitchell vs. Brigham Young (12-18-20)
- 28, Jordan Schakel vs. Colorado State\* (1-4-21)
- 26, Matt Mitchell vs. Wyoming\* (1-30-21)
- 25, Jordan Schakel at Arizona State (12-10-20)
- 24, Jordan Schakel at Air Force\* (1-24-21)
- 20, Matt Mitchell vs. Nevada\* (1-9-21)
- 20, Matt Mitchell vs. Nevada\* (1-7-21)
- 19, Terrell Gomez vs. Colorado State\* (1-2-21)
- 18. Jordan Schakel at Air Force\* (1-22-21)
- 18, Nathan Mensah vs. Saint Mary's (12-22-20) 17, Nathan Mensah at Arizona State (12-10-20)
- 17, Jordan Schakel vs. Pepperdine (12-6-20)
- 16, Jordan Schakel vs. Wyoming\* (1-28-21)
- 16. Terrell Gomez at Utah State\* (1-16-21)
- 16, Nathan Mensah vs. Nevada\* (1-7-21)
- 16, Jordan Schakel vs. St. Katherine (12-2-20)
- 15, Keshad Johnson vs. Wyoming\* (1-30-21)
- 15, Terrell Gomez at Air Force\* (1-24-21) 15, Nathan Mensah vs. Nevada\* (1-9-21)
- 15, Matt Mitchell vs. UCLA (11-25-20)

15, Jordan Schakel vs. UCLA (11-25-20)

#### TOP REBOUNDING PERFORMANCES

- 15, Nathan Mensah at Arizona State (12-10-20)
- 13, Nathan Mensah vs. Saint Mary's (12-22-20)
- 10, Matt Mitchell vs. Nevada\* (1-7-21)
- 9, Nathan Mensah at Utah State\* (1-14-21)
- 9, Jordan Schakel vs. Colorado State\* (1-4-21)
- 8. Matt Mitchell vs. Nevada\* (1-9-21)
- 8, Nathan Mensah vs. Colorado State\* (1-4-21)

#### **TOP ASSISTS PERFORMANCES**

- 6, Lamont Butler vs. Wyoming\* (1-28-21)
- 6, terrell Gomez at Air Force\* (1-24-21)
- 6, Trey Pulliam at Air Force\* (1-22-21)
- 6, Trey Pulliam vs. Colorado State\* (1-2-21)
- 6, Trey Pulliam vs. UCLA (11-25-20)
- 5, Lamont Butller at Air Force\* (1-22-21)
- 5, Adam Seiko at Air Force\* (1-22-21)
- 5, Trey Pulliam vs. Colorado State\* (1-4-21) 5, Trey Pulliam vs. Brigham Young (12-18-20)

#### **TOP 3-POINT FG PERFORMANCES**

- 8, Jordan Schakel vs. Colorado State\* (1-4-21)
- 6, Jordan Schakel at Air Force\* (1-24-21)
- 5, Terrell Gomez at Air Force\* (1-24-21)
- 5, Terrell Gomez vs. Colorado State\* (1-2-21)
- 5, Matt Mitchell vs. Brigham Young (12-18-20)
- 5, Jordan Schakel at Arizona State (12-10-20)
- 4, Matt Mitchell vs. Wyoming\* (1-30-21) 4, Terrell Gomez vs. Wyoming\* (1-28-21)
- 4, Adam Seiko at Air Force\* (1-22-21)

- 4, Terrell Gomez at Utah State\* (1-16-21)
- 4, Jordan Schakel vs. Colorado State\* (1-2-21)
- 4, Adam Seiko vs. Colorado State\* (1-2-21)
- 4, Keith Dinwiddie Jr. vs. St. Katherine (12-2-20)

#### TOP STEALS PERFORMANCES

- 5, Lamont Butler at Utah State\* (1-16-21)
- 4, Terrell Gomex at Air Force\* (1-22-21)
- 4, Terrell Gomez vs. Colorado State\* (1-2-21)
- 4, Trey Pulliam vs. St. Katherine (12-2-20)
- 3, Matt Mitchell vs. Wyoming\* (1-28-21)
- 3, Aguek Arop at Air Force\* (1-22-21)
- 3, Lamont Butler at Air Force\* (1-22-21)
- 3, Nathan Mensah at Utah State\* (1-14-21)
- 3, Jordan Schakel at Utah State\* (1-14-21)
- 3, Aguek Arop vs. Brigham Young (12-18-20)
- 3, Joshua Tomaic vs. Pepperdine (12-6-20)

#### **GAMES MISSED**

Keith Dinwiddie Jr.	6
Aguek Arop	4
Keshad Johnson	
Matt Mitchell	
TOTAL	16

<sup>\* -</sup> conference game, ^ - conference tournament game, red - career high

# **SEASON/CAREER HIGHS**

### #0 • KESHAD JOHNSON

	Season	Career
Points	15 vs. Wyoming*, 1-30-21	15 vs. Wyoming*, 1-30-21
Rebounds	7 at Air Force*, 1-24-21	10 vs. Texas Southern, 11-5-19
Assists	3 at Air Force*, 1-24-21	3 at Air Force*, 1-24-21
Steals	1 - 3x; last: at Air Force*, 1-24-21	3 vs. TX Southern, 11-5-19; vs. SD Christian, 12-18-19
Blocked Shots	2 vs. Saint Mary's, 12-22-20	2 vs. Saint Mary's, 12-22-20
Minutes	21:32 vs. Wyoming*, 1-30-21	21:32 vs. Wyoming*, 1-30-21
10+ Scoring Games	2 times (2-0)	2 times (2-0)
10+ Rebounding Games		1 time (1-0)

#### #2 • ADAM SEIKO

	Season	Career
Points	14 at Air Force*, 1-22-21	14 at Air Force*, 1-22-21
Rebounds	5 vs. Saint Mary's, 12-22-20	5 - 2x; last vs. Saint Mary's, 12-22-20
Assists	5 at Air Force*, 1-22-21	5 at Air Force*, 1-22-21
Steals	2 - 3x; last vs. Brigham Young, 12-18-20	3 vs. Jackson State, 11-27-18
Blocked Shots	1 at Air Force*, 1-24-21	1 - 2x; last: at Air Force*, 1-24-21
Minutes	32:26 vs. Nevada*, 1-9-21	32:26 vs. Nevada*, 1-9-21
10+ Scoring Games	2 times (1-1)	3 times (2-1)

#### **#3 • TERRELL GOMEZ**

	Season	Career
Points	19 vs. Colorado State*, 1-2-21	33 vs. Pepperdine+, 11-12-19
Rebounds	5 vs. Nevada*, 1-9-21	6 - 4x; last vs. UC Irvine+, 2-22-20
Assists	6 at Air Force*, 1-24-21	10 vs. UC Davis+, 2-1-18
Steals	4 - 2x; last: at Air Force*, 1-22-21	4 - 4x; last: at Air Force*, 1-22-21
Minutes	30:23 vs. Colorado State*, 1-4-21	43 - 3x; last vs. UC Davis+, 2-23-19
10+ Scoring Games	8 times (6-2)	89 times (39-50)
+ - at CSUN		

#### #4 • TREY PULLIAM

	Season	Career
Points	10 vs. Nevada*, 1-7-21	18 at UNLV*, 1-26-20
Rebounds	5 - 4x; last: at Air Force*, 1-22-21	5 - 5x; last: at Air Force*, 1-22-21
Assists	6 - 3x; last: at Air Force*, 1-22-21	7 vs. LIU, 11-22-19
Steals	4 vs. St. Katherine, 12-2-20	4 vs. St. Katherine, 12-2-20
Blocked Shots	·	1 - 2x; last: vs. Boise State*, 1-11-20
Minutes	34:33 vs. Colorado State*, 1-2-21	34:33 vs. Colorado State*, 1-2-21
10+ Scoring Games	1 time (1-0)	2 times (2-0)

#### **#5 • LAMONT BUTLER**

	Season/Career
Points	13 - 2x; last: vs. Wyoming*, 1-28-21
Rebounds	4 vs. Wyoming*, 1-28-21
Assists	6 vs. Wyoming*, 1-28-21
Steals	5 at Utah State*, 1-16-21
Blocked Shots	1 vs. Pepperdine, 12-6-20
Minutes	25:38 at Air Force*, 1-22-21
10+ Scoring Games	3 times (2-1)

#### #10 • KEITH DINWIDDIE JR.

// IV IXEIII		
	Season/Career	
Points	13 at Air Force*, 1-22-21	
Rebounds	1 - 2x; last: at Air Force*, 1-22-21	
Assists	2 at Air Force*, 1-22-21	
Steals	2 at Air Force*, 1-24-21	
Blocked Shots	<u>'</u>	
Minutes	16:27 vs. St. Katherine, 12-2-20	
10+ Scoring Games	2 (2-0)	

#### #11 • MATT MITCHELL

	C	<b>6</b>	
	Season	Career	
Points	35 vs. Brigham Young, 12-18-20	35 vs. Brigham Young, 12-18-20	
Rebounds	10 vs. Nevada*, 1-7-21	12 vs. New Mexico*, 1-11-20	
Assists	4 vs. Wyoming*, 1-30-21	9 vs. New Mexico*, 1-15-19	
Steals	3 vs. Wyoming*, 1-28-21	5 at Boise State*, 2-16-20	
Blocked Shots	1 - 4x; last: vs. Nevada*, 1-7-21	3 vs. Air Force*, 2-3-18	
Minutes	34:54 vs. Colorado State*, 1-2-21	36:21 vs. Utah State*, 2-1-20	
10+ Scoring Games	15 times (12-3)	72 times (55-17)	
20+ Scoring Games	4 times (3-1)	12 times (11-1)	
30+ Scoring Games	1 time (0-1)	2 times (1-1)	
Double-Doubles	1 time (1-0)	2 times (1-0)	

#### #12 • CHE EVANS

Season/Career
3 at Air Force*, 1-22-21
2 at Air Force*, 1-22-21
1 - 2x; last: vs. Wyoming*, 1-30-21
9:00 at Air Force*, 1-22-21

#### **#20 • JORDAN SCHAKEL**

	Season	Career
Points	28 vs. Colorado State*, 1-4-21	28 vs. Colorado State*, 1-4-21
Rebounds	9 vs. Colorado State*, 1-4-21	9 - 3x; last: vs. Colorado State*, 1-4-21
Assists	4 vs. Wyoming*, 1-28-21	4 vs. Wyoming*, 1-28-21
Steals	3 - 3x; last: at Utah State*, 1-14-21	4 vs. Jackson State, 11-27-18
Blocked Shots	1 - 2x; last: at Utah State*, 1-16-21	1 - 11x; last: at Utah State*, 1-16-21
Minutes	34 at Utah State*, 1-14-21	37 at California, 12-8-18
10+ Scoring Games	12 times (10-2)	42 times (37-5)

#### **#21 • JARED BARNETT**

	Season	Career
Points	2 vs. Wyoming*, 1-28-21	2 - 2x; last: vs. Wyoming*, 1-28-21
Rebounds	1 vs. UC Irvine, 11-27-20	1 vs. UC Irvine, 11-27-20
Assists	1 - 3x; last: vs. Wyoming*, 1-30-21	1 - 5x; last: vs. Wyoming*, 1-30-21
Steals	2x; last: vs. Wyoming*, 1-30-21	2x; last: vs. Wyoming*, 1-30-21
Blocked Shots		1 vs. Texas Southern, 11-5-19
Minutes	3:44 vs. St. Katherine, 12-2-20	4 vs. San Diego Christian, 12-18-19

#### #23 • JOSHUA TOMAIĆ

	Season	Career
Points	10 vs. Pepperdine, 12-6-20	11 at Ohio State+, 1-11-18
Rebounds	7 vs. Wyoming*, 1-28-21	8 vs. Catholic University+, 12-12-17
Assists	3 vs. UC Irvine, 11-27-20	3 vs. UC Irvine, 11-27-20
Steals	3 vs. Pepperdine, 12-6-20	3 vs. Pepperdine, 12-6-20
Blocked Shots	2 vs. Saint Mary's, 12-22-20	2 - 3x; last vs. Saint Mary's, 12-22-20
Minutes	22:45 vs. Wyoming*, 1-30-21	25 vs. Minnesota+, 1-18-18
10+ Scoring Games	1 time (1-0)	2 times (1-1)
+ - at Maryland		

### **#24 • TYLER BROUGHTON**

	Season/ Career	
Points		
Rebounds		
Assists		
Steals		
Blocked Shots		
Minutes	1.01 vs Wvoming* 1.28-21	

#### #31 • NATHAN MENSAH

	Season	Career
Points	18 vs. Saint Mary's, 12-22-20	18 vs. Saint Mary's, 12-22-20
Rebounds	15 at Arizona State, 12-10-20	15 at Arizona State, 12-10-20
Assists	2 vs. Colorado State*, 1-2-21	4 vs. San José State*, 3-2-19
Steals	3 at Utah State*, 1-14-21	3 at Utah State*, 1-14-21
Blocked Shots	6 vs. Saint Mary's, 12-22-20	6 vs. Saint Mary's, 12-22-20
Minutes	27:57 vs. Nevada*, 1-9-21	32 vs. Utah State*, 2-9-19
10+ Scoring Games	7 times (6-1)	17 times (15-2)
10+ Rebounding Games	2 times (2-0)	9 times (9-0)
Double-Doubles	2 times (2-0)	5 times (5-0)

#### **#33 • AGUEK AROP**

	Season	Career
Points	14 at Air Force*, 1-22-21	14, at Air Force*, 1-22-21
Rebounds	7 vs. UC Irvine, 11-27-20	7 vs. UC Irvine, 11-27-20
Assists	3 vs. Pepperdine, 12-6-20	3 - 4x; last vs. Pepperdine, 12-6-20
Steals	3 - 2x; last: at Air Force*, 1-22-21	4, at Colorado State*, 2-12-19
Blocked Shots	2 - 5x; last: vs. Nevada*, 1-9-21	2 - 6x; last: vs. Nevada*, 1-9-21
Minutes	25:45 vs. Pepperdine, 12-6-20	26 vs. (6/6) Nevada*, 2-20-19
10+ Scoring Games	2 times (2-0)	4 times (3-1)

<sup>\* -</sup> Mountain West game

<sup>^ -</sup> Mountain West Tournament game

# **MISCELLANEOUS STATISTICS**

San Diego State's Record When...

	2020-21	Dutcher	SDSU	
Category	Season	Era	Streak	Note
Home	9-2	50-8	Won 5	SDSU is 23-3 in its last 26 and 32-4 in its last 36 home games
Away	3-2	23-16	Won 2	SDSU is 15-2 in ts last 17 road games and 78-45 in its last 123 road games; Aztecs are 75-36 in last 111 road games vs. non-AP top 25 teams.
Neutral	1-0	13-6	Won 1	Aztecs have won 46 of the last 69 games at neutral sites (46-23); Won three of last five meetings with AP Top 25 teams
Scoring First	7-0	59-13	Won 9	SDSU is 176-47 in its last 223 games in which it has scored first. Last loss: vs. UNLV (2-22-20)
Opponent Scores First	6-4	27-17	Won 2	SDSU is 16-5 in its last 21 and 98-43 in its last 141 games in which the opponent has scored first
Leading at Half	12-2	73-11	Won 4	SDSU is 42-3 in its last 45 and 136-19 in its last 155 games when ahead at half; Last loss: at Utah State (1-16-21); 118-7 in last 125 at home when leading at half
Trailing at Half	1-2	11-17	Lost 2	SDSU is 16-28 the last 44 times trailing at the half and 42-57 since the start of 10-11
Tied at Half	1 2	1-2	Won 1	SDSU is 8-5 in last 13 games that have been tied at half
Leading with 5:00 Left	13-1	80-7	Won 7	Won 333 of last 345; 164-game winning streak snapped vs. Boise (2-27-16); Last loss before 164-game winning streak: at UW (1-9-10);
T :: :: :: :: :: :: :: :: : : : : : : :	0.0	0.01	1 .0	35-game streak snapped vs. CSU (1-2-21)
Trailing with 5:00 Left	0-2 0-1	3-21 3-2	Lost 3	SDSU is 10-64 in its last 74; Last win: vs. Colorado State (2-25-20)
Tied with 5:00 Left In Overtime	U-1	3-2	Lost 1 Won 3	SDSU is 6-5 in last 11 outings SDSU is 21-2 in its last 23 in OT; Last loss: at Cincinnati (12-17-14); Won last seven OT home games
iii Overiiiile			WUII 3	3030 IS 21-2 III IIIS IUSI 23 III 01, LUSI 1035. UI CIIICIIIIUII (12-17-14), WOII IUSI SEVEII 01 IIUIIIE QUIIIES
SDSU Outrebounds Opp.	12-0	62-9	Won 14	SDSU is 31-1 in its last 32, 93-16 in its last 109 and 203-35 in its last 238 games.
SDSU is Outrebounded	1-4	20-20	Lost 4	SDSU is 10-5 in its last 15 and 60-50 in its last 110 games when outrebounded; Last win: vs. UC Irvine (11-27-20)
SDSU Commits Fewer TOs	8-4	60-11	Won 3	SDSU is 32-5 in its last 37 and 105-18 in its last 123 when committing fewer turnovers. Last loss: at Utah State (1-16-21)
Opp. Commits Fewer TOs	3-0	20-18	Won 4	SDSU is 83-52 in its last 135 games when committing more turnovers; Last win: vs. Nevada (1-9-21)
SDSU More FT Attempts	9-1	57-6	Won 2	SDSU is 28-1 in its last 29 and 195-31 in its last 226 games in the category. Last loss: at Utah State (1-14-21)
Opp. More FT Attempts	4-3	26-19	Won 2	SDSU is 69-50 in its last 119 games in this category. Last win: vs. Wyoming (1-30-21)
SDSU Shoots Better than Opp.	9-1	72-5	Won 3	SDSU is 44-1 in last 45; 74-5 in last 79; 234-15 in last 249 with higher FG pct. Last loss: at Utah State (1-16-21)
Opp. Shoots Better than SDSU	4-3	13-25	Won 1	SDSU is 47-73 since the start of '10-11 when the opponent has a higher FG pct.; Last win: at Air Force (1-22-21)
SDSU Shoots 50% or Better	6-0	36-1	Won 24	70-game win streak snapped at California (12-8-18). Won 85 straight at home when FG pct. >= 50.0 pct. (last loss: UNLY, 1-26-02)
SDSU Shoots Between 40-50%	7-2	38-15	Lost 1	Since March 3, 2010, SDSU is 133-33 overall and 72-10 at home
SDSU Shoots 40% or Less	0-2	12-14	Lost 3	SDSU is 127-24 when shooting 38.9 pct. or better (since Jan. 31, 2015); SDSU is 102-8 since Feb. 22, 2012, at home when shooting at least 38.9 pct.
Opp. Shoots 50% or Better	1-0	2-10	Won 1	Last win: at Air Force (1-22-21)
Opp. Shoots Between 40-50%	6-3	30-16	Won 2	Suffered six losses last season. Last loss: at Utah State (1-14-21); Last win: vs. Wyoming (1-30-21)
Opp. Shoots 40% or Less	6-1	54-4	Lost 2	SDSU is 32-1 in last 33; 263-34 in last 2967times the opponent has shot 40 pct. or less;. Last loss: at Utah State (1-16-21)
SDSU Bench Outscores Opp.	12-2	49-11	Won 4	SDSU is 28-3 in its last 31 and 176-35 in this category since the beginning of the 2010-11 season; Aztecs are 144-31 in last 175 games
Opp. Bench Outscores SDSU	1-2	35-18	Lost 1	SDSU is 91-52 in this category since the beginning of the 2010-11 season
SDSU Scores Less Than 60	0-2	1-9	Lost 3	SDSU is 24-37 in its last 61 games when scoring less than 60 points; Last win: vs. San Jose State (12-8-19)
SDSU Scores At Least 60 & Less Than 70	3-2	20-13	Won 2	SDSU is 76-36 in its last 112 games. Last loss: vs. Colorado State (1-2-21)
SDSU Scores Between 70-79	4-0	27-5	Won 14	SDSU is 29-5 in last 34, 116-13 in its last 129 when scoring 70-79. Last loss: vs. Fresno State (3-6-19); 38-3 at home in last 41
SDSU Scores Between 80-89	3-0	24-3	Won 17	SDSU is 45-5 in its last 50 games when scoring between 80-89 points
SDSU Scores Between 90-99	3-0	13-0	Won 28	The Aztecs have won 28 straight games and are 38-2 since 1999-2000 when scoring 90+ points
SDSU Scores 100+	3-0	1-0	Won 27	The Aztecs have won 25 straight games when reaching triple digits. SDSU is 4-0 in games where it has scored 100+ points since the 1999-2000 season.
3550 3(3) 35 1 00 1				
Opp. Scores Less Than 60	6-1	45-2	Won 2	SDSU is 47-2 in its last 49 games in the category and 169-15 in the last 184 games; Last loss: at Utah State (1-14-21) SDSU is 128-4 the last 132 home games when holding the opponent to 60 points or less
Opp. Scores Less Than 50	2-0	9-0	Won 13	SDSU is 62-3 in last 65 in this category (losses: at UW, 12-7-14; vs. Wyo., 3-14-15; Little Rock, 11-21-15)
Opp. Scores Between 50-59	4-0	36-1	Won 4	SDSU is 36-1 in its last 37 games and 76-9 in last 85 games in this category; 69-2 in last 71 home games
Opp. Scores Between 60-69	6-1	26-7	Won 1	SDSU is 9-1 in last 10 games; 81-29 in the category since the start of 2010-11.
Opp. Scores Between 70-79	1-2	14-8	Won 1	SDSU is 30-29 in its last 59 games when allowing between 70-79 points
Opp. Scores Between 80-89		1-10	Lost 4	SDSU is 3-15 since the beginning of the 2010-11 season in this category.
Opp. Scores Between 90-99		0-3	Lost 3	SDSU snapped a 24-game losing streak in the category by winning at TCU (3-3-12)
Opp. Scores 100+			Lost 9	The Aztecs are 0-3 in this category since the 1999-2000 season.
Wearing Black	4-2	31-20	Won 2	SDSU is 17-3 in last 20 and 74-51 in its last 125 in the black uniforms; Last worn at home: vs. UNLV (2-22-20)
Wearing Black Wearing Alternate Black (Red Wri		13-1	Won 2	Worn at San Diego, vs. Creighton, at CSU, at USU, at WYO, at Fresno State, at UNLY, at UNM, at AFA at Boise State, vs. UNLY, at NEV, at ASU, vs. SMC
Wearing Red	y, 2*0	2-0	Won 3	Aztecs are 17-5 in their last 22 when wearing red since the start of 2010-11; Last worn: vs. Nevada (1-18-20)
Wearing White	8-2	49-10	Won 5	Last wore on the road at UNIV (3-14-19); Last neutral: vs. Boise (3-6-20); 15-game win streak snapped vs. Utah State (3-7-20)
Wearing Retro White	U-Z	3-1	Won 2	Wore vs. USD and vs. No. 2/3 Kansas in 2015-16; vs. Alabama State, Wyoming, Air Force in 2016-17; vs. Georgia and California, USU, CSU in 2017-18
Wearing Retro White Shorts	3-0	3-1	Won 3	Worle vs. 050 and vs. No. 2/5 Naisas in 2015-16, vs. Alabama State, Wyoning, Air Force in 2016-17, vs. Georgia and California, 050, C50 in 2017-16  Debuted vs. Colorado State (1-4-21)
Wearing Camouflage	U-U	3.0	Lost 1	SDSU lost to No. 9/9 Syracuse (11-11-12)
Wearing Pewter Gray			Won 2	Uniforms made its debut vs. USD (12-15-12): Also worn against UNLV (1-16-13), FS (2-9-13), BSU (3-13-13)
Wearing Turquoise	1-0	4-0	Won 7	Made its debut vs. Bakersfield (11-20-14); Also vs. SD Christian (11-18-15), vs. Savannah St. (11-28-16), vs. McNeese (11-17-17), Jackson St. (11-27-18),
				Tennessee State (11-25-19), UC Irvine (11-27-20)
On Monday	1-0	3-1	Won 2	Aztecs are 15-3 on Monday since the beginning of 2010-11. Last loss: vs. (1/1) Duke (11-19-18)
On Tuesday	1-0	16-5	Won 6	SDSU is 48-12 in its last 60 games played on Tuesday. Last loss: at Utah State (2-26-19)
On Wednesday	2-0	16-5	Won 9	SDSU is 31-9 in last 40 and 61-17 in its last 78 games played on Wednesday
On Thursday	3-1	10-2	Won 1	Aztecs played just 34 Thursday games since the start of the 2010-11 season.
On Friday	2-1	10-1	Won 1	SDSU is 32-6 in its last 38 games played on the day
On Saturday	2-2	25-15	Won 1	SDSU is 79-39 in its last 118 games played on Saturday. Seven-game win streak snapped vs. UNLV (2-22-20)
On Sunday	2-0	6-1	Won 6	The Aztecs have played only 27 Sunday games since the beginning of the 2010-11 campaign (19-8)
In November	2-0	20-4	Won 11	SDSU is 54-13 in November since the beginning of the 2010-11 campaign
In December	4-1	15-6	Won 1	The Aztecs are 59-15 in their last 74 games played in December. Last loss: vs. Brigham Young (12-18-20)
In January	7-3	24-10	Won 4	SDSU is 52-17 in last 69 and 68-21 in last 89 January games
In February		18-5	Won 2	SDSU is 45-18 in its last 63 games played during the month
In March		9-5	Lost 1	The Aztecs are 55-22 in their last 77 March games