# DIEGO STATE BASKETBA

15 NCAA Tournament Appearances (8 times in last 12 years) • Record 14-Time Mountain West Conference Champion

Contacts: Mike May, Senior Associate AD of Communications and Media Relations (e-mail: mmay@sdsu.edu) • Richard Stern, Assistant Media Relations Director (e-mail: rstern@sdsu.edu)

## LIVE COVERAGE

TV / Stream: Yur View Jon Schaeffer (play-by-play) Jason Bott (producer)



## Aztec Radio Network: 101.5 KGB | XTRA 1360

(pregame starts at 6:30 p.m. PT) Ted Leitner (play-by-play) Jon Schaeffer (pre-half-post)



101 KGB

Live Stats: GoAztecs.com

## SCHEDULE / RESULTS

## Record: 5-3 | Home: 4-0, Away: 0-2, Neutral: 1-1 MW Record: 0-0 | Home: 0-0, Away: 0-0

| Date        | SDSU | Орр.  | Opponent (TV/Stream)              | Time/Results |
|-------------|------|-------|-----------------------------------|--------------|
| <u>N.9</u>  | rv/  |       | UC RIVERSIDE (YurView)            | W, 66-53     |
| N.12        | rv/  | rv/   | at Brigham Young (BYUtv)          | L, 66-60     |
| <u>N.18</u> |      |       | ARIZONA STATE (CBSSN)             | W, 65-63     |
| N.20        |      |       | UT ARLINGTON (YurView)            | W, 68-62     |
| N.25        |      |       | ^vs. Georgetown (ESPN2)           | W, 73-56     |
| N.26        |      | 24/25 | ^vs. Southern California (ESPN2)  | L, 58-43     |
| N.30        |      |       | LONG BEACH STATE (Stadium)        | W, 72-47     |
| D.4         |      | 24/24 | at Michigan (CBS)                 | L, 72-58     |
| D.8         |      |       | CAL STATE FULLERTON (YurView)     | 7 p.m. PT    |
| D.17        |      |       | #vs. Saint Mary's (FloSports)     | 8 p.m. MT    |
| D.22        |      |       | UC SAN DIEGO (Stadium)            |              |
| D.28        |      |       | SAN DIEGO CHRISTIAN (YurView)     | •            |
| J.1         |      |       | *at UNLV (CBS)                    | 1 p.m. PT    |
| J.5         |      |       | *FRESNO STATE (FS1)               | 7:30 p.m. PT |
| J.8         |      |       | *NEVADA (CBS)                     | •            |
| <u>J.12</u> |      |       | *at Wyoming (CBSSN)               |              |
| <u>J.15</u> |      |       | *at New Mexico (CBSSN)            |              |
| <u>J.18</u> |      |       | *UNLV (CBSSN)                     | 6 p.m. PT    |
| <u>J.22</u> |      |       | *BOISE STATE (CBSSN)              |              |
| J.26        |      |       | *at Utah State (FS1)              |              |
| <u>J.31</u> |      |       | *NEW MEXICO (FS1)                 | 7 p.m. PT    |
| F.4         |      |       | *at Colorado State (FS1)          | 7 p.m. MT    |
| F.9         |      |       | *at San Jose State (CBSSN)        | 8 p.m. PT    |
| F.12        |      |       | *AIR FORCE (CBSSN)                | 5 p.m. PT    |
| F.15        |      |       | *UTAH STATE (CBSSN)               | 7 p.m. PT    |
| F.19        |      |       | *at Fresno State (CBSSN)          | 7 p.m. PT    |
| F.22        |      |       | *at Boise State (CBSSN)           | 8 p.m. MT    |
| F.25        |      |       | *SAN JOSE STATE (FS1)             | 8 p.m. PT    |
| M.1         |      |       | *COLORADO STATE (CBSSN)           | 7:30 p.m. PT |
| M.5         |      |       | *at Nevada (CBSSN)                | 7:30 p.m. PT |
| M.9         |      |       | +MWT First Round (MWN)            | TBA          |
| M.10        |      |       | +MWT Quarterfinal (CBSSN)         | TBA          |
| M.11        |      |       | +MWT Semifinal (CBSSN)            |              |
| M.12        |      |       | +MWT Championship (CBS)           | TBA          |
|             |      |       | naheim, Calif.).<br>enix, Ariz.). |              |
|             |      |       |                                   |              |

# - Jerry Colangelo Classic (Phoenix, Ariz.).

+ - MW Tournament (Thomas & Mack Center, Las Veaas Nev.) - Mountain West Game.

## GAME 9

## SAN DIEGO STATE AZTECS (5-3) vs. CAL STATE FULLERTON TITANS (4-4)

Wed., Dec. 8 ● 7:05 p.m. PT (tip) ● Steve Fisher Court at Viejas Arena ● San Diego, Calif.



## SAN DIEGO STATE

Head Coach: Brian Dutcher Career Record: 101-34 (5th Season) Record at San Diego State: Same Record vs. CSUF: 0-0



## CAL STATE FULLERTON

Head Coach: Dedrigue Taylor Career Record: 104-141 (9th season) **Record at CSUF: Same** Record vs. SDSU: 0-0

San Diego State leads, 21-10

San Diego State, 9-5

Cal State Fullerton, 1-0

SERIES INFORMATION

Current Streak: San Diego State, W2

In San Diego: San Diego State, 12-4

Last Meeting: SDSU, 82-68, D.9.09

Overall:

In Fullerton:

**Neutral Sites:** 

## OFF THE TOP (through games of Monday, Dec. 6)

- Owners of the nation's third-best winning percentage since the start of the 2019-20 campaign, San Diego State plays its third of four meetings against a Big West opponent this season, when the Aztecs welcome Cal State Fullerton to Viejas Arena on Wednesday evening.
- San Diego State is undefeated in its last 29 games against Big West competition, including victories over UC Riverside (66-53) and Long Beach State (72-47) earlier
- San Diego State will play four teams from the Big West this season, UC Riverside, Long Beach State, Cal State Fullerton and UC San Diego. The Aztecs are a combined 83-32 (.722) against the four schools and have won 31 straight.
- San Diego State has won its four home games this year, is 31-of-34 (.912) at home since the start of the 2019-20 season, and 154-23 (.870) in games played in Viejas Arena since the start of the 2010-11 season.
- In its last 31 home wins, dating to the start of the 2019-20 season, San Diego State owns a scoring margin of +16.9.
- Since the beginning of the 2009-10 campaign, San Diego State's 174-23 home record is ninth nationally (see box below).
- San Diego State continues to be an elite defensive team. Nationally, according to KenPom, the Aztecs are 9th in defensive efficiency, 19th in field goal percentage defense and 32nd in 3-point percentage defense. San Diego State has held six of its eight opponents to less than 39.3 shooting from the field and denied Long Beach State a 3-point field goal on all of its 11 attempts.
- San Diego State will be without sophomore guard Lamont Butler for the second consecutive game. Butler, who had 11 points, three assists and three steals in the Long Beach State, suffered a wrist injury and will miss the Cal State Fullerton contest. For the season, the sophomore is averaging 9.7 points (3rd on the team), 2.1 rebounds and 2.0 assists.
- The last time out, San Diego State lost at No. 24 Michigan, 72-58. The 14-point margin was the second largest for the Aztecs this season having lost to No. 24 Southern California by 15 points in the championship game of the Paycom Wooden Legacy (Nov. 26).
- In its 72-58 loss at Michigan on Dec. 4, San Diego State played its first regular season game in the eastern time zone since Dec. 17, 2014, a 71-62 overtime loss at Cincinnati.
- The Aztecs are 10-1 in their last 11 games immediately following a loss, and in situations where a loss is followed immediately by a home game, San Diego State has won 17 consecutive contests.
- Senior guard Matt Bradley scored a team high 22 points (9-of-16 FG) with four rebounds and two assists and two steals. In his last five games he has shot 42.9 percent (24-of-56) from the field and has four double digit scoring games.
- Senior quard Trey Pulliam played a season and career high 37:29 and scored seven points, added five rebounds, two assists and two steals. It marked the eighth time in his major college career he has grabbed at least five rebounds in a game and was one off his career
- Senior forward Nathan Mensah rejected two shots and moved into tie with San Diego State Hall of Famer Michael Cage for 4th on the program's all-time list. He has multiple blocks in five straight games (14 total) and at least one blocked shot (27 total) in 15 straight games.

## CAREER BLOCKS

Nathan Mensah enters his senior sesaon as as one of just 10 Aztec players with 100 career blocked shots.

| Rk. | Player, Seasons                | GP  | Blks. |
|-----|--------------------------------|-----|-------|
| 1.  | Skylar Spencer, 13-14-15-16    | 144 | 303   |
| 2.  | Leonard Allen, 82-83-84-85     | 116 | 214   |
| 3.  | Malcolm Thomas, 10-11          | 71  | 127   |
| 4.  | Nathan Mensah, 19-20-21-22     | 83  | 118   |
|     | Michael Cage, 81-82-83-84      | 112 | 118   |
| 6.  | Joe McNaull, 91-92-93          | 86  | 114   |
| 7.  | Malik Pope, 15-16-17-18        | 125 | 113   |
| 8.  | Aerick Sanders, 01-02-03-04    | 109 | 105   |
| 9.  | Billy White, 08-09-10-11       | 134 | 102   |
| 10. | Marcelo Correa, 97-98-99-00-01 | 112 | 100   |
|     |                                |     |       |

## **BEST OF THE BEST**

Below is a look at the best record since the start of the 2019-20 campaign.

| _Rk | Team              | W  | L  | Pct. |
|-----|-------------------|----|----|------|
| 1.  | Gonzaga           | 69 | 5  | .932 |
| 2.  | Baylor            | 62 | 6  | .912 |
| 3.  | San Diego State   | 58 | 10 | .853 |
| 4.  | Stephen F. Austin | 51 | 10 | .836 |
| 5.  | Houston           | 59 | 13 | .819 |
| 6.  | Liberty           | 58 | 13 | .817 |
| 7.  | Kansas            | 55 | 13 | .809 |
| 8.  | Belmont           | 59 | 14 | .808 |
| 9.  | Florida State     | 49 | 15 | .766 |
|     | Dayton            | 49 | 15 | .766 |
|     |                   |    |    |      |

## **BEST HOME RECORDS**

Below is a look at the best home records in the nation since the start of the 2009-10 campaian.

| <u>Rk.Te</u> | eam                | W   | L_ | Pct. |
|--------------|--------------------|-----|----|------|
| 1.           | Kansas             | 193 | 11 | .946 |
| 2.           | Gonzaga            | 181 | 13 | .933 |
| 3.           | Kentucky           | 194 | 17 | .919 |
| 4.           | Belmont            | 150 | 14 | .915 |
| 5.           | Duke               | 183 | 18 | .910 |
| 6.           | South Dakota State | 151 | 17 | .899 |
| 7.           | Wichita State      | 177 | 21 | .894 |
| 8.           | Stephen F. Austin  | 166 | 21 | .888 |
| 9.           | San Diego State    | 174 | 23 | .883 |
| 10.          | Louisiana Tech     | 167 | 24 | .874 |

# San Diego State Aztecs:

2021-22 Record: 5-3 (H: 4-0; A: 0-2; N: 1-1) 0-0 MW 14-Time MW Champions, 13 Postseason Berths in Last 15 Years

- SDSU has won at least 19 games in 16 straight seasons SDSU has advanced to the postseason in 13 of the last 15 seasons in which a champions was crowned (2006 NCAA, 2007-09 NIT, 2010-15 NCAA, 2016 NIT, 2018 NCAA, 2021 NCAA).
- SDSU has won 56 of last 59 gms. when leading at the half.
- SDSU has won its last 57 of 59 when having a higher FG pct. SDSU is 9th nationally in winning percentage (.757) since the
- beginning of the 2010-11 season.
- Since its founding in 1999, no men's basketball program has won more Mountain West championships (regular-season and tournament) than San Diego State's 14.
- Since 2006, SDSU's 12 appearances in its conference championship game are the second most in Division I.
- SDSU's 17 MW wins in 2019-20 are the most in MW history.

Keshad Johnson

Forward, 6-7, 210, Jr.-2L Oakland, Calif. (San Leandro HS)

PPG 3FG RPG ΔPG FG FT 2021-22 4.4 0.9 514 0-7 11-19 2020-21 4.0 3.6 0.5 .452 .333 .550 Career Highs: Pts: 15, vs. Wyoming (1-30-21) | Rebs: 13, vs. San Jose State (2-8-21) | Asts: 3, 2x last vs. UT Arlington (11-20-21) Has started the first seven games of the season, his first starts after 42 games coming off th <del>bench</del>... In last 20 gms. had CH 15 pts. vs. Wyo. (1-30-21) & CH 13 rebs. vs. SJSU (2-8-21) & has shot 38-of-79 (.481), 22-of-35 FT (.629) to average 5.1 pts, w/4.0 rebs... Rebs. have jumped from 3.6 in the last two yrs. to 4.4 this year... Played in 50 career gms. (42-8)... Double digit minutes in 23 of last 24 gms... Only scholarship member of the 2019 class.

Adam Seiko

(SAY-coe) Guard, 6-3, 210 Sr.-3L Boston, Mass. (Sierra Canyon HS (Calif.))

**RPG APG** 2021-22 3.5 2.2 0.5 7-24 5-20 2-2 2020-21 14 329 783 42 20 347 Career Highs: Pts: 14. at Air Force (1-22-21) | Rebs: 5. 3x last vs. Boise State (2-25-21) | Asts: 5, 2x last vs. SJSU (2-8-21)

Competed for the Ugandan NT in AfroBasket 2021 this summer & avg 13.0 pts, 3.4 rebs, 2.5 assts.... 31 trevs in his last 28 RS ams... 16 career ams. w/multiple trevs (13-3)... 113 pts in 20-21 are a single season career high... Made a CH six FTs in comeback win vs. Pepperdine (12-6-20)... Only 50 TOs in 1,421 career mins. (1 TO every 28.4 minutes)... 76.7 pct. of career FGs are threes (66-of-86)... Has a career 1.52:1 A/TO ratio.

**Matt Bradley** 

Guard, 6-4, 220, Sr.-TR San Bernardino, Calif. (Wasatch Academy/Cal)

Bryan, Texas (Consolidated HS /Navarro College)

PPG RPG ΔPG FG 2021-22 429 222 744 141 5.1 2.0 2020-21 18.0 4.6 1.7 .455 .364 .821 Career Highs: Pts: 29, vs. Colorado (2-13-21) | Rebs: 10 3x, last at Ariz. St. (1-28-21) | Asts: 6, 3x, vs. Stanford (3-10-21)

On Wooden, Naismith & Jerry West Award Watch Lists... MW Preseason Newcomer of the Year... Scored in double figures in 27 of his last 30 games... 1,402 pts. in 93 career gms (1-of 12 players nationally to score at least 1,290 pts in the previous 3 yrs)... In 2020-21, was 1-of-5 plrs in DI to avg 18.0 ppg, while shooting at least .455 overall, .364 from distance, a minimum of .821 from the line, and grabbing 4.6 rebounds per game.

Trey Pulliam

(pull-EE-um) Guard, 6-3, 180, Sr.-2L

FT PPG RPG APG FG 3FG 2021-22 10.4 3.0 3.4 .397 7-20 14-23 2020-21 7.3 30 27 271 667 Career Highs: Pts: 18, 3x, vs. Boise State (2-25-21) | Rebs: 6, vs Arizona State (11-18-21) | <u>Asts:</u> 8, 2x, last vs. Georgetown (11-25-21)

2020-21 HM All-MW... Has a major college record of 58-10 in his two+ years as an Aztec. Has 11 double-digit scoring efforts in last 19 games after posting 2 in his first 49 games. Last 18 gms.: 10.4 ppg, 3.0 rpg, 3.8 apg, 1.7 spg... Hit GW runner as time expired to lift SDSU past Nev (1-9-21)... First SDSU GW shot at the buzzer since Jamaal Franklin (3-8-12)... Has two B-2-B 10+ pt games this season & four in his career.

amont Butler

Guard, 6-2, 200, So.-1L Moreno Valley, Calif. (Riverside Poly HS) 2021-22 9.7 2.1 2.0 .458 8-17 16-22 2020-21 4.3 1.7 1.5 .396 .290 .667 Career Highs: Pts: 16, vs. Georgetown (11-25-21) | Rebs: 5 2x, last vs. San Jose State (2-10-21) | Asts: 6, vs. Wyoming (1-28-21) CH 16 points vs. Georgetown (11-25)... No double-digit scoring gms. in first 12 gms; 7 in last 20 (7.1 ppg) last season... 41 assists in last 19 ams... Scored in 22 of last 23 ams... Scored 13 points, CH five steals and played 25 minutes in game at USU (1-16-21)... Only SDSU player in the last 25 seasons to post a 13-5 game off the bench... 1st Aztec in the last 26 yrs w/ a perfect shooting night (6-of-6 FG & 3-of-3 3FG vs. Georgetown) w/ those minimums.

# Keith Dinwiddie Jr.

Guard. 6-0. 185. So.-SQ Los Angeles, Calif. (Fairfax Senior HS)

3FG RPG APG FG 2021-22 39 0.8 Λ 4 324 7-24 2020-21 5.1 0.3 0.4 .448 .455 Career Highs: Pts: 13, at Air Force (1-22-21) | Rebs: 2, 2x, last at Michigan (12-4-21) | Asts: 2, at Air Force (1-22-21)

Among all DI players, his 30.7 pts./40 min. was 5th (min. 40 mins.) in 2020-21... Has a three in 9-of-15 appearances & multiple threes in 5 of those 9... A class of 2020's top-50 shooting guards nationally (#47) by Rivals.com... As a senior earned co-POY for both the All-City Open Division & All-CIF LA City Section... As a junior, led team to LA City Section Open Div. title, the #5 state & #22 national ranking.

Demarshay Johnson Jr.

Forward, 6-9, 210, Fr.-HL Richmond, Calif. (Salesian College Prep) 2021-22 Career Highs: Pts: - | Rebs: - | Asts: -

**RPG** APG 3FG

A three-star recruit according to Rivals and 247Sports, who also had him rated as the No. 27 center in the nation... Went 101-12 in high school, including a 37-0 mark in Tri-County Athletic League (TCAL) play... Won three TCAL championships and back-to-back (2017-18 & 2018-19) CIF North Coast Section Division III titles... As a sophomore earned honorable mention All-TCAL distinction as Salesian went 31-1, including 10-0 in league play. Had 13 pts. in last 6 gms of 2021-22 ... Scored his first career points on a dunk and sub-

Cade Alger

(AL-jer like Alger Hiss) Forward, 6-9, 190, So-SQ Ripon, Calif. (Ripon Christian HS/Seattle U)

RPG APG FG 3FG 2021-22 000 000 0.0 0.0 0.0 2020-21 .000 .600 0.0 833 16 0.3 Career Highs: Pts: 6, vs. Wyoming (1-30-21) | Rebs: 2, at Air Force (1-24-21) | Asts:

sequent free throw at Air Force (1-22-21)... Non-scholarship forward who spent 2019-20 as a redshirt at Seattle U... As a HS sr. avgd. 18.0 pts, 13.2 rebs & 3.0 assists & finished with more than 1,000-career points... Named a first-team Front Row Preps All-Region and CalHiSports.com All-State performer as well as D5 Scholar AoY following sr. campaign.

Chad Baker-Mazara

Guard. 6-7. 190. So.-TR Santo Domingo, D.R. (SPIRE Academy/Duquesne)

APG FG 3FG FT **PPG** RPG 2021-22 2-11 12-13 3.5 1.6 0.3 .241 2020-21 9.5 2.9 .438 .417 .813 Career Highs: Pts: 23, at Fordham (1-27-21) | Rebs: 6, 2x, last vs. UC Riverside (11-9-21) | Asts: 2, vs. Rhode Island (2-27-21)

Matched CH w/6 rebs vs. UCR (11-9-21)... Last season was 1-of-15 players nationally to avg. 15.6 pts, 4.7 rebs, 1.9 assists, 1.6 steals and 1.4 blocks per 40 minutes played, 1-of-4 to return this season and the only underclassman... 1-of-2 players in 2020-21 to go at least 5-of-5 from distance, dish out at least five assists and nab at least three steals in a game (vs. Rhode Island - 1-20-21)... When he scores at least 15 points, his team is 4-0.

Diabate

(tuh-HERO dee-ah-BOT-aye) Forward, 6-9, 225, Sr.-TR Bamako, Mali (Teikyo Nagaoka HS/Portland)

2021-22 2.2 2.2 0.0 5-15 0-1 3-6 9.6 5.1 0.4 .551 .667 Career Highs: Pts: 29, at Pepperdine (1-25-20) | Rebs: 11 vs. Santa Clara (2-15-18) | Asts: 2, 2x, last vs. Pacific (1-16-20)

FG 3FG FT

PPG RPG ΔPG

Has appeared in the scoring column in 92-of-99 career games and 71 of the last 74 games in which he's played... 1-of-21 active players who in a min. of 98 games has shot 54.9 percent and grabbed at least 393 rebs... His 54.6 career FG% is the second highest on the team among players who have multiple DI seasons... Did not compete in 2020-21 after opting out of the season.

Joshua Tomaić

(toe-MY-itch) Forward, 6-9, 230, Sr.-1L Lanzarote, Spain (Canarias Academy/Maryland)

RPG 6-9 2021-22 2.3 1.6 0.4 5-17 2-10 2020-21 0.6 505 217 694 4.6 3.3 Career Highs: Pts: 12, vs. San Jose State (2-8-21) | Rebs: 8 vs. Catholic Univ. (12-12-17) | Asts: 3, vs. UC Irvine (11-27-20)

APG

APG

SH 9 pts., 4 rebs. vs. UTA (11/20)... Last 14 gms. of 2020-21: 5.1 ppg, 26-of-45 FGs (57.7 pct.)... Had more points last season (128) than the three previous combined (83)... Had more rebs. last season (93), than previous three season combined (71)... Had 17 assists last season (zero in 71 minutes in 2019-20)... Career 52.1 pct. FG shooter... Has played in 38 straight gms. (36 for SDSU), after playing in 60 of his first 95 gms. at Maryland.

Nathan Mensah (MEN-suh) Forward, 6-10, 230, Sr.-3L Labadi, Accra, Ghana (Findlay Prep (Nev.))

2021-22 7.6 7.5 0.8 535 1-3 500 2020-21 8.1 6.1 0.6 .579 .000 .600 Career Highs: Pts: 18, 2x, last at Brigham Young (11-9-21) Rebs: 15, at Arizona St. (12-10-20) | Asts: 4, vs. San Jose St. (3-2-19)

Has a block in CH 15 strt. ams (27 total blocks)... No. T-4 on SDSU career blocks list (118)... Has won 53 of 68 career starts (.779)... When he shoots at least .500 in a game, SDSU is 43-11... 2020-21 HM All-MW & All-Defensive Team... Recorded 5th double-double with CH 18 pts., 13 rebs. & CH 6 blks. vs. SMC (12-22-20)... Only SDSU player in last 25 seasons to have a game with 18-13-6 in those categories.

Aguek Arop

Forward, 6-6, 220, Sr.-31 (ah-GWUK ah-ROPE) Omaha, Neb. (Omaha South HS)

2021-22 3.3 3.2 0.2 9-17 2-4 0-3 2020-21 4.2 2.3 0.7 485 .154 484 Career Highs: Pts: 14, at Air Force (1-22-21) | Rebs: 7, vs. UC Irvine (11-27-20) | Asts: 3, 4x, last vs. Pepperdine (12-6-20)

Last 15 gms. played: 58 pts. (3.9 ppg), 24-38 (.632) FGs, 37 rebs (25 off.) in 159 mins... Has more or equal offensive to defensive boards in 53 of 79 career gms... Last season, averaged 12.0 pts. and 6.6 rebs. per 40 minutes played... 66-of-115 rebs since 2019-20 are on off. glass... Avg. 4.3 offensive rebounds per 40 minutes last season... Multiple offensive rebounds in 13 of the last 26 games he has played... Has a 7-foot wingspan.

5th year Head Coach / 101-34 • 23rd season at SDSU / 33rd seasons overall

- Only first year coach in the country to guide his team to the NCAA Tournament in 2017-18 season
- At least 21 victories in each of his first 4 seasons as HC. A member of all of SDSU's record 14 MW championships Helped Michigan to 3 NCAA national championship game
- appearances including the program's first national title in 1989.
  - His teams are 84-6 when owning a higher FG pct.
  - His teams are 67-5 when the opponent shoots 40 pct. or less from the floor.
  - His teams are 58-8 at home & 31-3 in its last 34 hm games.

| SCHE        | EDULE/RESULTS                    |              |  |
|-------------|----------------------------------|--------------|--|
| Date        | Opponent (Television/Stree       | ım)          | Note   |
| N.3         | ST. KATHERINE (exhibition)       | W, 65-44     | » SDSU is 3-0 vs. the Firebirds and have won 28 consecutive exhibition contest   |
| N.9         | UC RIVERSIDE (YurView)           | W, 66-53     | » San Diego State is 12-0 all-time; 8-0 in four matchups in Viejas and have an average margin of victory of 21.3 points in those games                 |
| N.12        | at Brigham Young (BYUtv)         | L, 66-60     | » The Aztecs defeated the Cougars 76-71 in its previous game in Provo (11/9/19), but after this loss are just 4-30 all time at BYU                     |
| <u>N.18</u> | ARIZONA STATE (CBSSN)            | W, 65-63     | » ASU leads the series 18-12, incl. 2-1 in the last thre3e in Viejas; the Aztecs won at ASU last season (80-68) when the Sun Devils were ranked No. 23 |
| N.20        | UT ARLINGTON (YurView)           | W, 68-62     | » This was the first meeting between these programs; SDSU is 3-3 at home against Sun Belt Conference teams   |
| N.25        | ^vs. Georgetown (ESPN2)          | W, 73-56     | » San Diego State has evened the series, 1-1, and has won six straight vs. Big East opponents  |
| N.26        | ^vs. Southern California (ESPN2) | L, 43-58     | » USC leads the series 11-3, and snapped SDSU's two game winning streak against the Trojans  |
| N.30        | LONG BEACH STATE (Stadium)       | W, 72-47     | » The Aztecs have won 15 of the last 16 matchups, including the last seven straight; Overall SDSU has a 39-22 advantage in the all-time series         |
| <u>D.4</u>  | at Michigan (CBS)                | L, 58-72     | » The Aztecs are 0-1 against Michigan; Coach Dutcher recruited Coach Howard to Michigan & was on the bench for the team's 1989 national title          |
| D.8         | CAL STATE FULLERTON (YurView)    | 7 p.m. PT    | » San Diego State is 21-10 all-time against Cal State Fullerton; On its home floor SDSU is 12-4 against the Titans                                     |
| D.17        | #vs. Saint Mary's (FloSports)    | 8 p.m. MT    | » The Aztecs have won 6 of the 11 all-time meetings, but are 1-2 on a neutral court, including a 74-49 win at Cal Poly in 2020-21 season               |
| <u>D.22</u> | UC SAN DIEGO (Stadium)           | 6 p.m. PT    | » SDSU leads 11-0 in the all-time series (all games played on the Aztecs home court); This will be the first meeting as Division I opponents           |
| D.28        | SAN DIEGO CHRISTIAN (YurView)    | 6 p.m. PT    | » Aztecs are 9-0 vs. San Diego Christian; SDSU has outscored SDCC 762-to-448 in the series, an average of 84.6-to-54.2 points per game.                |
| <u>J.1</u>  | *at UNLV (CBS)                   | 1 p.m. PT    | » Aztecs are 17-2 in last 19 vs. UNLV (any location); SDSU 11-1 in its last 12 games vs. UNLV at Thomas & Mack Center                                  |
| <u>J.5</u>  | *FRESNO STATE (FS1)              | 7:30 p.m. PT | » San Diego State snapped a three game slide at home to Fresno State in 2019-20, but is 7-3 in last 10 contests vs. the Bulldogs at Viejas             |
| <u>J.8</u>  | *NEVADA (CBS)                    | 1 p.m. PT    | » SDSU is 9-0 vs. Nevada at home in the MW era, including last year's series sweep, and is 11-1 all-time at home vs. the Wolf Pack                     |
| <u>J.12</u> | *at Wyoming (CBSSN)              | 8 p.m. MT    | » Will be the Aztecs' second game in Laramie since Dec. 27, 2017; 9-1 in last ten games vs. Cowboys regardless of location                             |
| <u>J.15</u> | *at New Mexico (CBSSN)           | 7 p.m. MT    | » The 28-point win (85-57 on 1-29-20) in its last game at New Mexico is SDSU's largest in The Pit in 42 all-time games (12-30 record at UNM)           |
| <u>J.18</u> | *UNLV (CBSSN)                    | 6 p.m. PT    | » SDSU had gone 342 days without a loss & had a 26-game win streak snapped the last time UNLV was in Viejas (2-22-20). SDSU is 6-1 in the last 7 in VA |
| J.22        | *BOISE STATE (CBSSN)             | 6:30 p.m. PT | » San Diego State is 7-2 all-time at home against the Broncos & has won the last five in a row at Viejas Arena   |
| <u>J.26</u> | *at Utah State (FS1)             | 9 p.m. MT    | » SDSU is 4-3 at USU in the MW era & last season handed SDSU back-to-back losses for the first time in 48 games (March 6 & 9, 2019)                    |
| <u>J.31</u> | *NEW MEXICO (FS1)                | 7 p.m. PT    | » The Aztecs 25.5 average margin of victory in 2019-20 is largest by any UNM opponent in at least 25 years; 6-1 in last seven vs. UNM at home          |
| <u>F.4</u>  | *at Colorado State (FS1)         | 7 p.m. MT    | » SDSU is 11-4 in its last 15 at CSU. The last two times CSU lost by double digits in Moby Arena, it has been at the hands of the Aztecs               |
| <u>F.9</u>  | *at San Jose State (CBSSM)       | 8 p.m. PT    | » San Diego State's first game in San Jose since 2-2-19; Aztecs are 12-1 in the last 13 vs. SJSU including 5-1 on the Spartans court                   |
| <u>F.12</u> | *AIR FORCE (CBSSN)               | 5 p.m. PT    | » SDSU is 33-6 vs. Air Force in games played in San Diego; Aztecs are 14-0 in Viejas against the Falcons since the 2005 season                         |
| <u>F.15</u> | *UTAH STATE (CBSSN)              | 7 p.m. PT    | » Aztecs overcame 10-pt. 2nd half deficit on 2-1-20; SDSU is 7-0 vs. Utah State at home since Aggies joined the league in '13-14                       |
| <u>F.19</u> | *at Fresno State (CBSSN)         | 7 p.m. PT    | » Dating back to 1941, SDSU is 24-33 in Fresno, but in the 12 games since the Save Mart Center opened the Aztecs are 8-4                               |
| <u>F.22</u> | *at Boise State (CBSSN)          | 8 p.m. MT    | » SDSU broke a three-game winless streak in Boise on 2-16-20, its last trip to at ExtraMile Arena, and is 4-5 all-time in Boise                        |
| F.25        | *SAN JOSE STATE (FS1)            | 8 p.m. PT    | » The Aztecs are 30-8 all-time vs. SJSU at home and 12-1 in their last 13, including nine in a row   |
| <u>M.1</u>  | *COLORADO STATE (CBSSN)          | 7:30 p.m. PT | » SDSU has won six of the last seven meetings; 18-4 vs. Colorado State all-time in Viejas Arena  |
| <u>M.5</u>  | *at Nevada (CBSSN)               | 7:30 p.m. PT | » In its last appearance in Reno (W, 83-76 on 2-29-20), SDSU snapped UNR's 20-game home MW winning streak; Aztecs are 6-5 all-time in Reno             |
|             | iin West Championship (Thomo     |              | •  |
| M.9         |                                  |              | their seventh Mountain West tournament championship.   |
| M.10        | Quarterfinal (CBSSN)» San Diego  |              | ey titles in 2002, 2006, 2010, 2011, 2018, and 2021.   |

- M.11 Semifinal (CBSSN) » SDSU is 37-16 all-time at the MW Championship, representing the best overall record in league history.
- M.12 Championship (CBS) San Diego State has won a Mountain West-high 14 conference crowns (regular season, tournament).
- ^ Payom Wooden Legacy, Anaheim Arena, Anaheim, Calif.; # Jerry Colangelo Classic, Footprint Center, Phoenix, Ariz.; \* Mountain West game. All times are local to the site. Games and times are subject to change.
- Sophomore guard Keith Dinwiddie Jr., has scored 20 points in the last two games, after totaling 11 in the first six contests of the season.
   The 20 points in back-to-back outings mark the highest-two game scoring total of his career.
- Brian Dutcher is in his fifth season as San Diego State's head coach and his 23rd season on the Aztec sidelines. In his four plus seasons as
  head coach, he has led the Aztecs to four conference titles, a 101-34 overall record and has already been named the national coach of the
  year and twice named Mountain West Conference Coach of the Year.

## **SWEET HOME CALIFORNIA**

In the first 12 games of the campaign, UC Riverside (11/9) to San Diego Christian (12/28), the Aztecs will play nine contests in the state of California. Here is how important that is:

- Since the start of the 2010-11 season, San Diego State is 186-35 (.842) in games played in the state of California.
- Since the start of the 2010-11 season, San Diego State is 154-23 (.870) in games played in Viejas Arena.

## IT STARTS WITH DEFENSE

The Aztecs calling card is defense. Entering the Cal State Fullerton game...

- San Diego State is No. 9 in defensive efficiency according to KenPom.
- San Diego State ranks 19th in field goal percentage defense according to KenPom.
- San Diego State is No. 32 in 3-point percentage defense according to KenPom.
- San Diego State is ranked 35th in scoring defense (59.6 ppg), has held its opponents to 60 or fewer points 4 times and has allowed more than 66 points just once this season.
- San Diego State ranks 33rd in the nation in 3-point field goal defense (.272) and held Long Beach State (11/30) without a three on 11
  attempts.

## **MEDIA RELATIONS**

## **MEDIA RELATIONS OFFICE**

Fowler Athletics Center 5302 55th Street, Suite 3014 Son Diego, CA 92182 Office: 619.594.5547 Fox: 619.582.6541

## MIKE MAY

Senior Associate A.D. of Communications and Media Relations

Coaching Staff Interviews E-Mail: mmay@sdsu.edu Office: 619.594.5547 Cell: 619.957.8372

## RICHARD STERN

**Assistant Media Relations Director** 

Student-Athlete Interviews E-Mail: rstern@sdsu.edu Office: 619.594.5548 Cell: 408.318.8111

## SERIES VS. CAL STATE FULLERTON

Series: San Diego State leads, 21-10
Home: 12-4. Away: 9-5. Neutral: 0-1

| Home: 12-4, Away: 9-5, Neutral: 0-1 |                      |       |        |  |
|-------------------------------------|----------------------|-------|--------|--|
| Date SD CSF                         | Location             |       | Score  |  |
| J.18.64                             | San Diego (PG)       | W     | 94-64  |  |
| <u>J.31.64</u>                      | Fullerton            | W     | 89-64  |  |
| D.12.64                             | Fullerton            | W     | 96-71  |  |
| F.13.65                             | San Diego (PG)       | W     | 96-59  |  |
| D.28.65                             | San Diego (PG)       | 2ot-W | 87-86  |  |
| F.5.65                              | Fullerton            | W     | 105-72 |  |
| D.10.66                             | Fullerton            | W     | 80-64  |  |
| D.23.66                             | San Diego (PG)       | W     | 96-68  |  |
| J.6.68                              | *San Diego (PG)      | W     | 87-74  |  |
| F.10.68                             | *Fullerton           | W     | 84-60  |  |
| J.4.69                              | Fullerton            | L     | 59-65  |  |
| F.28.69                             | San Diego (PG)       | L     | 62-76  |  |
| J.2.70                              | Fullerton            | W     | 75-60  |  |
| <u>F.10.70</u>                      | San Diego (PG)       | W     | 112-66 |  |
| J.25.75                             | *San Diego (PG)      | W     | 72-65  |  |
| F.22.75                             | *Fullerton           | L     | 71-72  |  |
| J.24.76                             | *San Diego (PG)      | W     | 63-60  |  |
| <u>F.21.76</u>                      | *Fullerton           | L     | 61-71  |  |
| J.15.77                             | *Fullerton           | W     | 73-70  |  |
| F.5.77                              | *San Diego (PG)      | W     | 61-59  |  |
| J.26.78                             | *San Diego (SA)      | W     | 94-69  |  |
| F.11.78                             | *Fullerton           | W     | 76-70  |  |
| M.3.78                              | ^N-Anaheim (PC) (SF) | L     | 50-64  |  |
| D.18.79                             | San Diego (SA)       | L     | 53-68  |  |
| D.13.80                             | Fullerton            | W     | 70-64  |  |
| D.20.94                             | Fullerton            | ot-L  | 73-83  |  |
| D.5.95                              | San Diego (SA)       | ot-L  | 83-85  |  |
| N.21.98                             | Fullerton            | L     | 76-79  |  |
| J.5.00                              | San Diego (CA)       | L     | 66-72  |  |
| D.21.04                             | San Diego (CA)       | W     | 63-60  |  |
| D.9.09                              | San Diego (VA)       | W     | 82-68  |  |
|                                     | -                    |       |        |  |

PG - Peterson Gym; SA - Sports Arena; CA - Cox Arena; VA - Viejas Arena; PC - PCAA Tournament; SF - Semifinal

## 500, 500, 100 CLUB

Among players who have competed for the Aztecs in the Dutcher/ Fisher era, seven have scored at least 500 points, grabbed at least 500 rebounds and rejected at least 100 shots. (Listed by total blocks)

|                              | Pts.  | Rebs. | Blks. |
|------------------------------|-------|-------|-------|
| Skylar Spencer (2013-16)     | 548   | 652   | 303   |
| Malcolm Thomas (2010-11)     | 792   | 561   | 127   |
| Nathan Mensah (2019-Present) | 568   | 506   | 118   |
| Malik Pope (2015-18)         | 1,111 | 636   | 113   |
| Aerick Sanders (2001-04)     | 806   | 686   | 105   |
| Billy White (2008-11)        | 1,294 | 614   | 102   |
| Marcelo Correa (1997-01)     | 762   | 522   | 100   |

## ELITE LEADERS

Now in his fifth seasons, head coach Brian Dutcher has led the Aztecs to 101 wins, the most by any SDSU coach in his first five campaigns in the 101 seasons of basketball on The Mesa.

Since the start of the 2017-18 season only one first time head coach who was hired that year, has amassed at least 100 victories:

## 1. Brian Dutcher, San Diego State (101)

2. Bob Richey, Furman (95)

- San Diego State's .388 field goal percentage defense is 52nd in the nation.
- San Diego State ranks 53rd in blocked shots per game (4.9).
- San Diego State's 39 blocked shots are 55th in the nation.

## CALIFORNIA DREAMIN' FOR SDSU...CALIFORNIA NIGHTMARE FOR IN-STATE OPPONENTS

- San Diego State opened the 2021-22 season defeating in-state foe in UC Riverside, before falling to Southern California in the championship of the Paycom Wooden Legacy before bouncing back with a victory over Long Beach State.
- Since the start of the Coach Dutcher/Fisher era (1999-2000), the Aztecs are 118-34 (.776) against 24 of the other 25 current Division I schools in California (SDSU has not played Cal Baptist), and have a winning record against all but four of those 24 opponents.
- In the last 90 home games against those same 24 opponents, and also starting in 1999-2000, San Diego State is 79-11 (.877).
- In program history against the 24 schools, the Aztecs are 452-324 (.582) overall.

## **HOME COURT ADVANTAGE**

San Diego State has advanced to the NCAA tournament eight of the last 11 seasons in which a national championship has been crowned, and has an NIT national semifinalist appearance during that span as well. One reason for the success is that Viejas Arena is a very tough place for opponents. Since the start of the 2009-10 campaign, San Diego State has the ninth-highest winning percentage in the country, amassing a 174-23 home record, winning 88.3 percent of its home games during that span.

With the 2021-22 season underway, here are a few of the categories to keep an eye on.

- In its last 201 home games, San Diego State has compiled a 178-23 (.886) mark, including an 85-10 (.895) record against non-conference competition at Viejas Arena.
- Since the start of the 2012-13 campaign, the Aztecs are 129-19 (.872) at home, including a 58-9 (.866) record in non-conference home
  contests during that stretch (55-7 (.887) against non-top 25 non-conference foes).
- The Aztecs are 58-7 (.892) in their last 65 non-conference home games.

## **MORE HOME COOKING**

- Following the Long Beach State victory on Nov. 30, San Diego State is 31-3 at home in its last 34 games, with an average scoring margin
  of +14.9 points. Of the 34 home games, 23 were decided in the Aztecs' favor by at least nine points.
- The Aztecs 11-game non-conference home court win streak, snapped on Dec. 18, 2020, by Brigham Young, is the seventh-longest in school history and longest since a 13-game win streak from Dec. 16, 2000 to Nov. 23, 2002.
- San Diego State is 38-4 in its last 42 home games dating back to Jan. 1, 2019.
- The Aztecs are 31-3 in their 34 Mountain West Conference home games since Jan. 24, 2018.
- San Diego State has never had an undefeated home season as a Division I program. The last time the Aztecs made it through the home
  portion of the schedule unscathed was 1966-67. That season, San Diego State went 16-0 at home en route to a 24-5 record. In the Division
  I era, SDSU has ended the home portion of its schedule with a single loss on seven occasions (1977-78, 2009-10, 2010-11, 2012-13,
  2013-14, 2014-15 and 2019-20).

## **DUTCHER KEEPS THE BALL ROLLING ON**

Brian Dutcher has been on The Mesa for 22 seasons, 18 of them as the top man on San Diego State Hall of Fame Head Coach Steve Fisher's bench. In that time, he experienced 486 victories, 14 Mountain West titles and helped the Aztecs to 15 postseason tournaments, including 10 NCAA appearances and a pair of Sweet 16 berths (2011, 2014).

- Since his ascension to the top job prior to the 2017-18 season, he has captured four Mountain West crowns and guided his team to the championship game in the league tournament each year.
- In his inaugural campaign, in 2017-18, he was the only first-year Division I head coach to guide his team to the NCAA Tournament.
- He is the only head coach in program history to win at least 20 games in each of his first four seasons.
- His 96 wins in his first four seasons are a program record for victories in a coach's first four campaigns.
- His 101 wins to date are the most of any head coach who started at his current institution at the start of the 2017-18 season.

## WHAT TO EXPECT ON WEDNESDAY

Following San Diego State's 72-58 loss at No. 24 Michigan (12/4), the Aztecs look to get back into the win column and the percentages certainly favor SDSU.

- The Aztecs are 10-1 in their last 11 games immediately following a loss.
- In situations where a loss is followed immediately by a home game, San Diego State has won 17 consecutive games.
- Since the start of the 2005-06 season, San Diego State has a 406-146 record (.736).
- Among those 146 defeats, San Diego State has suffered back-to-back losses on only 26 occasions.
- San Diego State, since the start of the 2005-06 season, has won 82.2 percent (120-of-146 games) of the time in games following a loss.

## STREAKS ON THE LINE FOR THE AZTECS ON WEDNESDAY

When the Aztecs play Cal State Fullerton on Wednesday here are the streaks that are on the line for SDSU:

- 29-game winning streak in games against Big West opponents.
- 23-game home court winning streak vs. Big West opponents.
- 13-game winning streak in Viejas Arena.
- 11-game winning streak in games played on Wednesday.
- 2-game winning streak against Cal State Fullerton.

## **LAST TIME OUT**

Michigan 72, San Diego State 58

Dec. 4, 2021 | Crisler Center | Ann Arbor, Mich. | Attn: 12,523

ANN ARBOR, Mich. - Matt Bradley scored 22 points, one off his season high, but it wasn't enough in San Diego State's 72-58 loss at No. 24 Michigan on Saturday afternoon in the Crisler Center.

"I've challenged this team," Aztec head coach Brian Dutcher said. "I've given us a really difficult schedule. We set a game

plan. Michigan had been struggling from three; they were shooting I think 29 percent for the year. (Michigan center Hunter) Dickinson had made one three all year and people basically weren't guarding him. And to his credit, he stepped up and made three today. They (average) five as a team. I think they hit 11 today...11-for-20. So, when you run into a team that shoots that high percentage from three, especially in their home gym, it's hard to get a win."

Aztec senior forward Nathan Mensah had two blocks and moved into a tie with San Diego State Hall of Fame inductee Michael Cage for fourth place on the program's career blocks list with 118.

Dickinson had 23 points and 14 rebounds, freshman Caleb Houstan scored a season-high 17 points for the Wolverines.

The Wolverines (5-3) led by just two points at halftime, coming off a 21-point loss at North Carolina. They bounced back and pulled away with a 17-2 run to take a 64-45 lead.

The Aztecs (5-3) were led by Bradley's 22 points and Keshad Johnson had seven rebounds to lead SDSU.

"We played a solid first half," Dutcher said. "We wore down. Trey (Pulliam) wore down. All the things we put on the board; win the free throw battle, we led that at half (and) won that for the game. Win the rebounding war. We were up two rebounds in the first half, and I think they outrebounded us by three. So, we had some keys to the game. Taking away the three was not one of them. That was intentional. Obviously, we rolled the dice, and they made a lot of threes today and that always wins college games. I don't think we give up more than five a game when we concentrate on that. We had a different set of thoughts about this game. We're going to give them some threes, and to their credit they stepped up and made them."

## **FAMILIAR FACE**

San Diego State coach Brian Dutcher helped recruit Michigan coach Juwan Howard to play for the Wolverines three decades ago when he was an assistant under Steve Fisher. Dutcher 10 seasons as an assistant at Michigan from 1988-89 through 1997-98. He succeeded Fisher at San Diego State in 2017.

## SERIES HISTORY VS. CAL STATE FULLERTON

- San Diego State leads in the all-time series with Cal State Fullerton, 21-10, and will be looking for its 3rd straight win on its home floor
  against the Titans and its 13th in 17 total meetings on its home floor versus CSUF.
- The last match-up, on Dec. 9, 2009, resulted in a 82-68 win for the Aztecs in Viejas Arena, and Kawhi Leonard set career-highs with 23
  points and 18 rebounds in the game.
- The series started in 1964 with the Aztecs winning the first 10 meetings and half of those matchups came on San Diego State's home court. From Feb. 10, 1961 to March 1, 1968, SDSU won nine of 15 meetings, however from Jan. 9, 1970 until Feb. 4, 2078 the teams met 18 times, nine times in San Diego, and the Beach won 14 of those 18 games. In the last 15 meetings, since Dec. 27, 1980, the Aztecs have taken 14 of the last 15 meetings.
- In the three meetings in the Dutcher/Fisher era, the Aztecs have won the last two and done so by an average margin of victory of 8.5 points.
- SDSU is looking for its third straight win in the series on Wednesday and just its 4th in the last 10 matchups, dating back to March 3, 1978.
- All-time series meetings against Cal State Fullerton can be found in the column on page four.

## SAN DIEGO STATE VS. THE BIG WEST

- San Diego State is 231-122 vs. <u>current members</u> of the Big West Conference and has won 29-straight matchups against those conference opponents.
- On its home floor, the Aztecs have won its last 23 games against Big West opponents and have an average margin of victory of 15.6
  points per game.
- The Aztecs are 28-2 at home against members of the Big West since the start of the 1999-00 season. Of those 28 victories, 20 have come
  by 10 or more points, including nine of the last 11.
- This is the third of four matchups against Big West opponents this season. Against those four teams: UC Riverside, Long Beach State, Cal State Fullerton & UC San Diego, the Aztecs are a combined 83-32 (.722) and have won 32 straight.
- Overall San Diego State has won 65.4 percent (231-122) of its games against the current Big West teams (H: 150-48, A: 80-73, N: 1-1).

## **PLAYER TIDBITS**

Senior Guard Matt Bradley

Overall: 14.1 points, 4.4 rebounds, 1.8 assists, 43.5 FG%

**Preseason Mountain West Newcomer of the Year** 

Two-time second-team All-Pac-12 (2019-20 & 2020-21)

- In 2020-21, was 1-of-5 players in Division I to average 18.0 points per game, while shooting at least .455 from the field, .364 from the bonus distance, a minimum of .821 from the line, and grabbing 4.6 rebounds per game.
- 1,292 pts. in 85 career games entering 2021-22 (1-of-12 players nationally to score at least 1,290 points in the last three seasons) & left
  Cal as the No. 21 career scorer.
- Among active Division I players, ranks No. 46 in points per game (15.1), No. 47 in free throws (325), & No. 77 in total points (1,402).
- Included on the Wooden, Naismith & Jerry West Shooting Guard Award watch lists.
- Led the Aztecs w/23 points vs. UC Riverside (11/9) the most in an Aztec debut since Jerome Habel scored 23 points vs. California on Nov. 18, 2006.
- In 12 career games vs. top 25 competition, is shooting .437 (62-of-142) and averaging 16.1 points, 4.4 rebounds and 1.6 assists.
- In 47 road/neutral games in his career, has averaged 13.8 points, 4.3 rebounds & 1.4 assists.
- In the last 57 games (20-37 record) has reached double figures 53 times, but as an Aztecs has done it six times (5-1 record) in eight games.
- In four home games this season (4-0) is averaging 15.5 points, 5.8 rebounds and 1.8 assists while shooting 18-of-41 (.439) from the field.

## Senior Guard Trey Pulliam

Overall: 10.4 points, 3.0 rebounds, 3.4 assists, 1.3 steals, 39.7 FG%

2020-21 Honorable Mention All-Mountain West (media)

In his last 19 games, has averaged 10.4 points, 3.8 assists, and 3.0 rebounds compared to 4.0 points, 2.3 assists and 2.3 rebounds in his
first 49 games as an Aztec.

## AZTEC COACHING STAFF

## **HEAD COACH**

## **BRIAN DUTCHER**

- 5th season as head coach (101-34 record)
- 23rd year at SDSU
- 1989 NCAA champion
- 3 NCAA title game appearances
- 18 NCAA tournament appearances
- 14-time Mountain West champion
- 2020 USA Today National Coach of the Year
- 2020 & 2021 MW Coach of the Year (coaches & media)
- 2020 & 2021 NABC District 17 Coach of the Year
- 2020 USBWA District IX Coach of the Year

## **ASSISTANT COACH**

## **DAVE VELASQUEZ**

- 20th season at San Diego State, 9th as AC
- Started as a student manager in 2002-03, then head manager, walk-on, scholarship athlete, director of player development and now AC

## **ASSISTANT COACH**

## **CHRIS ACKER**

- 3nd season with San Diego State
- 7th year as a Division I AC
- Was 92-9 in six years as HC at Citrus College in Los Angeles
- Won a state title w/ Citrus College in 2008
- Played professionally in both internationally and domestically

## **ASSISTANT COACH**

## **JAYDEE LUSTER**

- 1st season at San Diego State
- 6th season as a Division I AC

## SERIES HISTORY VS. BIG WEST

## vs. CURRENT MEMBERSHIP

vs. BW: 231-122 (H: 150-48, A: 80-73, N: 1-1) Streak: W29 (last: N.30.21 vs. Long Beach State)

|                     | W   | L   |
|---------------------|-----|-----|
| Cal Poly            | 36  | 16  |
| Cal State Fullerton | 21  | 10  |
| CSUN                | 20  | 6   |
| Hawai'i             | 19  | 27  |
| Long Beach State    | 39  | 22  |
| UC Davis            | 3   | 0   |
| UC Irvine           | 11  | 7   |
| UC Riverside        | 12  | 0   |
| UC San Diego        | 11  | 0   |
| UC Santa Barbara    | 59  | 34  |
| TOTAL               | 231 | 122 |
|                     |     |     |

## 2021-22 MW STANDINGS (through Dec. 6, 2021)

|                        | Conference |   |      | Overall |       |
|------------------------|------------|---|------|---------|-------|
|                        | W          | L | Pct. | W L     | Pct   |
| Colorado State (rv/rv) | 0          | 0 | .000 | 9 0     | 1.000 |
| Wyoming (/rv)          | 0          | 0 | .000 | 8 0     | 1.000 |
| Air Force              | 0          | 0 | .000 | 7 1     | .857  |
| Fresno State           | 0          | 0 | .000 | 7 1     | .857  |
| Utah State             | 0          | 0 | .000 | 6 2     | .750  |
| San Diego St.          | 0          | 0 | .000 | 5 3     | .625  |
| New Mexico             | 0          | 0 | .000 | 5 4     | .556  |
| Boise State            | 0          | 0 | .000 | 4 4     | .500  |
| Nevada                 | 0          | 0 | .500 | 4 4     | .500  |
| San Jose State         | 0          | 0 | .000 | 4 4     | .500  |
| UNLV                   | 0          | 0 | .000 | 4 5     | .444  |

## 2021-22 MW PREDICTED ORDER OF FINISH

| Place | Team            | Points (1st place votes) |
|-------|-----------------|--------------------------|
| 1.    | Colorado State  | 207 (11)                 |
| 2.    | San Diego State | 201 (7)                  |
| 3.    | Nevada          | 189 (2)                  |
| 4.    | Boise State     | 147                      |
| 5.    | Utah State      | 127                      |
| 6.    | Fresno State    | 119                      |
| 7.    | UNLV            | 109                      |
| 8.    | New Mexico      | 79                       |
|       | Wyoming         | 79                       |
| 10.   | San Jose State  | 40                       |
| 11    | Air Force       | 23                       |
|       |                 |                          |

## 2020-21 MW PRESEASON AWARDS

## **Preseason All-Conference Team**

David Roddy, Jr., F, Colorado State Isaiah Stevens, Jr., G, Colorado State Orlando Robinson, Jr., F, Fresno State Grant Sherfield, Jr., g, Nevada Bryce Hamilton, Sr., G, UNLY

## Preseason Player of the Year

Grant Sherfield, Jr., g, Nevada

## Preseason Newcomer of the Year

Matt Bradley, Sr., G, San Diego State

## Preseason Freshman of the Year

Keshon Gilbert, G, UNLV

## 2021-22 MW PLAYERS OF THE WEEK

## Player of the Week

| Nov. 15 | Justin Bean, Sr., F, Utah State |
|---------|---------------------------------|
| Nov. 22 | Justin Bean, Sr., F, Utah State |
| Nov. 29 | A.J. Walker, Sr., G, Air Force  |
| Dec. 6  | Graham Ike, So., F, Wyoming     |

## Freshman of the Week

| Nov. 15 | Alvaro Cardenas, G, San Jose State |
|---------|------------------------------------|
| Nov. 22 | Ethan Taylor, G, Air Force         |
|         | Ethan Taylor, G, Air Force         |
|         | Ethan Taylor, G. Air Force         |

- Can play both point and shooting guard & scores from all three levels.
- At the start of this season, among players who began their DI career in 2019-20 and are still competing, his 53 victories and .883 winning
  percentage (53-7) in his first two seasons rank 2nd in the NCAA and his 159 assists are tops among the group.
- Equaled a major college career-best with 8 assists vs. Georgetown (11/25).
- In games in which he has at least 3 assists, the Aztecs are 26-4 (.867) since the start of 2019-20.
- For his career (68 games) has a 2.27:1 assist-to-turnover ratio.
- Has scored in double figures in 8 of his last 14 and 10 of his last 17 games.
- Has played in every game of his major college career (68) and has started in each of the last 36 games.
- In 2019-20 scored a career-high 18 points on 6-of-6 shooting from the floor at UNLV (1/26), becoming the fifth player in the Dutcher/ Fisher era, and first since Zylan Cheatham (vs. Savannah State, 11-28-16), to score at least 18 points without missed a shot from the field (previous four players: Cheatham, Aerick Sanders, Kyle Spain and Billy White).

## Senior Forward Nathan Mensah

Overall: 7.6 points, 7.5 rebounds, 2.3 blocks, 53.5 FG%

2020-21 Honorable Mention All-Mountain West (coaches & media)

2020-21 Mountain West All-Defensive Team

- Enters the Cal State Fullerton game with 118 career blocks (No. T-4 w/ Aztec Hall of Fame inductee Michael Cage on the program's career list) and is nine blocks from equaling Malcolm Thomas (127) for No. 3 on the list.
- Against Long Beach State grabbed 11 rebounds without scoring a point. He is the only Aztec, since the start of the 1996-97 season, to
  grab double digit rebounds in a game but not appear in the scoring column.
- Among active Division I players ranks No. 42 in blocked shot average (1.42) and No. 43 in total blocks (118).
- His 1.42 blocks per game for his career is the fourth highest among Aztecs who have at least 100 rejections in their career and is higher than San Diego State Hall of Fame inductee Michael Cage.
- Has at least one blocked shot (27 total) in 15 straight games, the longest of 3 double digit streaks of his career & has at least one block
  in 18 of his last 19 contests.
- Has blocked 14 shots in the last five games, has multiple blocks in 34-of-83 career games, including in 7 of the last 10.
- With 11 rebounds vs. Long Beach State (11/30) became the seventh player in the Dutcher/Fisher era (since the start of the 1999-00 season) to score 500 points, grab 500 rebounds and block 100 shots as an Aztec.
- Equaled a career-best w/ 18 points at Brigham Young (11/12).
- In 2020-21, was one of three players in Division I to record at least 18 points, 13 rebounds and 6 blocks in a game and among them had
  the best shooting .889 (8-of-9 FGs) & free throw percentage 1.000 (2-of-2).
- One of four players in the nation to have blocked at least 18 shots, have a field goal percentage of at least .535 and is shooting at least .333 from the bonus distance this season.

## **Junior Forward Keshad Johnson**

Overall: 6.1 points, 4.4 rebounds, 0.9 assists, 51.4 FG%

- In 26 career home games (24-2), averages 4.3 points & 3.1 rebounds, with 18 assists, 10 steals and 8 blocked shots.
- In the four home games this season (4-0), averages 7.5 points (12-of-20, 60.0% FG) & 3.8 rebounds, with 6 assists, 4 steals & 2 blocks.
- In his last 15 games he has shot 25-of-53 (.472) FG, 17-of-27 (.630) FT and averaged 4.5 points, 3.5 rebs in 16.8 mins. per outing.
  - In 18 games as a freshman, played double digit minutes three times. In the last two seasons (30 games), has done it 25 times, including
    in 22 of the last 23 games.
- Leads the team in dunks (11), including a single-game team high 4 vs. Long Beach State (11/30).
- Has broken into the starting lineup this year with a starting nod in each of the team's first seven contests.
- Per 40 minutes played for his career, is averaging 11.8 points, 10.0 rebounds, 1.8 assists, 1.0 steals & 1.1 blocks.
- Has played in 25 consecutive games, the longest streak of his collegiate career.

## Senior Guard Adam Seiko

Overall: 3.5 points, 2.2 rebounds, 0.5 assists, 29.2 FG%

- 66-of-86 career buckets (76.7 percent) have been from distance and 189-of-227 shots (83.3 percent) have come from beyond the arc.
- Entering 2021-22 has averaged 1.5:1 assist-to-turnover ratio and 1.48 turnovers per 40 minutes played.
- In 5 games, averaged 13.0 points (.488 FG%, .469 3FG% & 1.000 FT%), 3.4 rebounds, 2.5 assists & 1.2 steals while competing for the Ugandan National Team in AfroBasket 2021.
- Has committed one or fewer turnovers in 84-of-94 (89.4 percent) career games.
- For his career, he averages 1.39 turnovers per 40 minutes played & has a better than 1.5:1 assist to turnover ratio.
- In 46 career home games (41-5), averages 3.2 points & 1.5 rebounds, with 41 assists, and 26 steals.

## BRADLEY INCLUDED ON WOODEN, NAISMITH & JERRY WEST AWARD WATCH LISTS

Senior Matt Bradley has been included on three of the most prestigious watch lists in college basketball.

On Monday it was revealed that he is one of 50 players to be included on the Naismith National Player of the Year watch list.

On Tuesday he was named one of the early favorites to earn the 2022 John R. Wooden Award Men's Player of the Year and is the first Aztecs to garner the honors recognition since Malachi Flynn appeared on the national ballot in 2020.

In 2020-21, his third and final season competing for California, Bradley was 1-of-5 players in Division I to average 18.0 point per game, while shooting at least 45.5 percent from the floor, 36.4 percent from distance, a minimum of 82.1 percent from the line, and grab 4.6 rebounds per game. Except for his rebounding average, those other statistics would have all ranked the top-5 in the Mountain West last year. In addition, the San Bernardino, Calif., native, was one of 23 players in a Power-5 conference to shoot at least 45.5 percent overall and 36.4 percent from the bonus distance in 2020-21 and would have been the only player in the Mountain West to compile those stats last season.

A 2020-21 second-team All-Pac12 performer, he scored in double figures in 21 of the 22 games in which he appeared, finishing with 15+ points 15 times, and 20+ points 11 times, including a career-high 29 points vs. Colorado (2/13). His 11 20+ point games ranked No. 2 in the Pac-12 in 2020-21.

Over a three-year, 85 game career with the Bears, he scored 1,292 points and left California as the program's No. 21 career scorer. The 2021-22 Mountain West Preseason Newcomer of the Year is one of 12 players nationally to score at least 1,290 points in the last three seasons. Bradley is the only player in the Mountain West conference to be included on the watch list.

Just under two weeks ago, Bradley was included on the Naismith Memorial Basketball Hall of Fame's initial watch list for the Jerry West Shooting Guard of the Year Award, the most prestigious individual honor a collegiate shooting guard can earn.

## 021-22 SAN DIEGO STATE ALPHABETICAL ROSTER

| Most Recent Division I Season |                     |         |      |     |      |      |      |     |     |   |  |
|-------------------------------|---------------------|---------|------|-----|------|------|------|-----|-----|---|--|
| No.                           | Name                | Pos.    | Ht.  | Wt. | Yr.  | Exp. | PPG  | RPG | APG | Hometown (High School/Previous School)                            |  |
| 14                            | Cade Alger          | F       | 6-9  | 190 | So.  | SQ   | 1.6  | 0.3 | 0.0 | Ripon, Calif. (Ripon Christian High/Seattle University)           |  |
| 33                            | Aguek Arop          | F       | 6-6  | 220 | Sr.  | 3L   | 4.2  | 2.3 | 0.7 | Omaha, Neb. (Omaha South High)                                    |  |
| 20                            | Chad Baker-Mazar    | a^ G    | 6-7  | 190 | So.  | TR   | 9.5  | 2.9 | 1.1 | Santo Domingo, Dominican Republic (SPIRE Academy (Ohio)/Duquesne) |  |
| 21                            | Jared Barnett       | G       | 6-1  | 145 | Jr.  | SQ   | 0.5  | 0.3 | 0.5 | Los Angeles, Calif. (Westchester High)                            |  |
| 3                             | Matt Bradley^       | G       | 6-4  | 220 | Sr.  | TR   | 18.0 | 4.6 | 1.7 | San Bernardino, Calif. (Wasatch (Utah) Academy/California)        |  |
| 42                            | Triston Broughton   | G       | 6-4  | 190 | So.  | SQ   | 0.0  | 0.0 | 0.0 | Ladera Ranch, Calif. (Tesoro High)                                |  |
| 24                            | Tyler Broughton     | G       | 6-4  | 190 | So.  | SQ   | 0.0  | 0.0 | 0.3 | Ladera Ranch, Calif. (Tesoro High)                                |  |
| 5                             | Lamont Butler       | G       | 6-0  | 200 | So.  | 1L   | 4.3  | 1.7 | 1.5 | Moreno Valley, Calif. (Riverside Poly High)                       |  |
| 22                            | Tahirou Diabate^    | F       | 6-9  | 225 | *Sr. | TR   | 9.6  | 5.1 | 0.4 | Bamako, Mali (Teikyo Nagaoka High (Niigate, Japan)/Portland)      |  |
| 10                            | Keith Dinwiddie Jr. | G       | 6-0  | 185 | So.  | SQ   | 5.1  | 0.3 | 0.4 | Los Angeles, Calif. (Fairfax Senior High)                         |  |
| 11_                           | Demarshay Johnsor   | ı Jr. G | 6-10 | 210 | Fr.  | HS   |      |     |     | Richmond, Calif. (Salesian College Prep)                          |  |
| 0                             | Keshad Johnson      | F       | 6-7  | 210 | Jr.  | 2L   | 4.0  | 2.8 | 0.5 | Oakland, Calif. (San Leandro High)                                |  |
| 13                            | Jaedon LeDee^+      | F       | 6-9  | 240 | Sr.  | TR   | 5.8  | 3.9 | 0.3 | Houston, Texas (The Kindaid School/TCU)                           |  |
| 31                            | Nathan Mensah       | F       | 6-10 | 230 | Sr.  | 3L   | 8.1  | 5.9 | 0.5 | Labadi, Accra, Ghana (Findlay Prep (Nev.))                        |  |
| 32                            | Derek Morhar        | G       | 6-5  | 165 | RFr. | HS   |      |     |     | Calabasas, Calif. (Calabasas High)                                |  |
| 4                             | Trey Pulliam        | G       | 6-3  | 180 | *Sr. | 2L   | 7.3  | 2.4 | 2.7 | Bryan, Texas (Consolidated High/Navarro College)                  |  |
| 2                             | Adam Seiko          | G       | 6-3  | 210 | Sr.  | 3L   | 4.2  | 1.3 | 0.8 | Boston, Mass. (Sierra Canyon High (Calif.))                       |  |
| 23                            | Joshua Tomaic       | F       | 6-9  | 230 | *Sr. | 1L   | 4.6  | 3.3 | 0.6 | Lanzarote, Spain (Canarias Academy/University of Maryland)        |  |
| 25                            | Max Wilson '        | G       | 6-5  | 190 | Fr.  | HS   |      |     |     | Vienna, Va. (Oakton High)   |  |

<sup>\* -</sup> utilizing the extra year of eligibility offered by the NCAA due to COVID-19. + - Will sit out the 2021-22 season due to NCAA transfer rules ^ - Stats from the final full season at his previous Division I institution.

## 2021-22 SAN DIEGO STATE NUMERICAL ROSTER

| Most R | Most Recent Division I Season |       |      |     |      |      |      |     |     |   |  |  |
|--------|-------------------------------|-------|------|-----|------|------|------|-----|-----|---|--|--|
| No.    | Name                          | Pos.  | Ht.  | Wt. | Yr.  | Exp. | PPG  | RPG | APG | Hometown (High School/Previous School)                            |  |  |
| 0      | Keshad Johnson                | F     | 6-7  | 210 | Jr.  | 2L   | 4.0  | 2.8 | 0.5 | Oakland, Calif. (San Leandro High)                                |  |  |
| 2      | Adam Seiko                    | G     | 6-3  | 210 | Sr.  | 3L   | 4.2  | 1.3 | 0.8 | Boston, Mass. (Sierra Canyon High (Calif.))                       |  |  |
| 3      | Matt Bradley^                 | G     | 6-4  | 220 | Sr.  | TR   | 18.0 | 4.6 | 1.7 | San Bernardino, Calif. (Wasatch (Utah) Academy/California)        |  |  |
| 4      | Trey Pulliam                  | G     | 6-3  | 180 | *Sr. | 2L   | 7.3  | 2.4 | 2.7 | Byron, Texas (Consolidated High/Navarro College)                  |  |  |
| 5      | Lamont Butler                 | G     | 6-0  | 200 | So.  | 1L   | 4.3  | 1.7 | 1.5 | Moreno Valley, Calif. (Riverside Poly High)                       |  |  |
| 10     | Keith Dinwiddie               | G     | 6-0  | 185 | So.  | SQ   | 5.1  | 0.3 | 0.4 | Los Angeles, Calif. (Fairfax Senior High)                         |  |  |
| 11_    | Demarshay Johnson             | Jr. G | 6-10 | 210 | Fr.  | HS   |      |     |     | Richmond, Calif. (Salesian College Prep)                          |  |  |
| 13     | Jaedon LeDee^+                | F     | 6-9  | 240 | Sr.  | TR   | 5.8  | 3.9 | 0.3 | Houston, Texas (The Kindaid School/TCU)                           |  |  |
| 14     | Cade Alger                    | F     | 6-9  | 190 | So.  | SQ   | 1.6  | 0.3 | 0.0 | Ripon, Calif. (Ripon Christian High/Seattle University)           |  |  |
| 20     | Chad Baker-Mazaro             | 1^ G  | 6-7  | 190 | So.  | TR   | 9.5  | 2.9 | 1.1 | Santo Domingo, Dominican Republic (SPIRE Academy (Ohio)/Duquesne) |  |  |
| 21     | Jared Barnett                 | G     | 6-1  | 145 | Jr.  | SQ   | 0.5  | 0.3 | 0.5 | Los Angeles, Calif. (Westchester High)                            |  |  |
| 22     | Tahirou Diabate^              | F     | 6-9  | 225 | *Sr. | TR   | 9.6  | 5.1 | 0.4 | Bamako, Mali (Teikyo Nagaoka High (Niigate, Japan)/Portland)      |  |  |
| 23     | Joshua Tomaic                 | F     | 6-9  | 230 | *Sr. | 1L   | 4.6  | 3.3 | 0.6 | Lanzarote, Spain (Canarias Academy/University of Maryland)        |  |  |
| 24     | Tyler Broughtón               | G     | 6-4  | 190 | So.  | SQ   | 0.0  | 0.0 | 0.3 | Ladera Ranch, Calif. (Tesoro High)                                |  |  |
| 25     | Max Wilson                    | G     | 6-5  | 190 | Fr.  | HS   |      |     |     | Vienna, Va. (Oakton High)   |  |  |
| 31     | Nathan Mensah                 | F     | 6-10 | 230 | Sr.  | 3L   | 8.1  | 5.9 | 0.5 | Labadi, Accra, Ghana (Findlay Prep (Nev.))                        |  |  |
| 32     | Derek Morhar                  | G     | 6-5  | 165 | RFr. | HS   |      |     |     | Calabasas, Calif. (Calabasas High)                                |  |  |
| 33     | Aguek Arop                    | F     | 6-6  | 220 | Sr.  | 3L   | 4.2  | 2.3 | 0.7 | Omaha, Neb. (Omaha South High)                                    |  |  |
| 42     | Triston Broughton             | G     | 6-4  | 190 | So.  | SQ   | 0.0  | 0.0 | 0.0 | Ladera Ranch, Calif. (Tesoro High)                                |  |  |

<sup>^ -</sup> Stats from the final full season at his previous Division I institution. \* - utilizing the extra year of eligibility offered by the NCAA due to COVID-19. + - Will sit out the 2021-22 season due to NCAA transfer rules

Brian Dutcher (Minnesota, 1982), Fifth Season (23rd Season Overall at SDSU) Head Coach: **Assistant Coaches:** 

David Velasguez (San Diego State, 2007), Ninth Season (20th Season Overall at SDSU)

Chris Acker (Chaminade, 2004), Third Season (Third Season Overall at SDSU) JayDee Luster (Wyoming, 2011) First Season (First Season Overall at SDSU)


**Assistant to the Head Coach:** Mark Fisher (Michigan, 2001), Ninth Season (20th Season Overall at SDSU) Matt Soria (San Diego State, 2002), 15th Season (22nd Season Overall at SDSU) **Assistant A.D. - Director of Operations: Director of Player Development:** JD Pollock (Kennesaw State, 2009), Fifth Season (Fifth Season Overall at SDSU) **Graduate Assistant:** Michael Sohikish (San Diego State, 2019) Second Season (Sixth Season Overall at SDSU)

## **PRONOUNCIATIONS**

Cade Alger Triston & Tyler Broughton **Keshad** Johnson Nathan Mensah **Trey Pulliam** Joshua **Tomaić** AL-jer (like Alger Hiss) BROUGHT-in **KEY-shawd** MEN-suh tray pull-EE-um toe-MY-itch Aguek Arop Tahirou Diabate Derek Morhar Jaedon LeDee Adam Seiko uh-GWUK uh-ROPE Tah-HERO DEE-uh-bot-aye JAY-den MORE-har SAY-ko

# SDSU BROADCAST ROSTER

Cal State Fullerton at San Diego State | Steve Fisher Court at Viejas Arena | San Diego, Calif. | Dec. 8, 2021



# 0 <u>Keshad Johnson</u>

Forward 6-7, 210, Junior - 2L Oakland, Calif. San Leandro High

PPG: **6.1** RPG: **4.4** APG: **0.9** FG%: **51.4** 3FG: **00.0** FT%: **57.9** 



# Z Adam Seiko

Guard 6-3, 210, Senior - 3L Boston, Mass. Sierra Canyon High (Calif.)

PPG: **3.5** RPG: **2.2** APG: **0.5** FG%: **29.2** 3FG%: **25.0** FT%:**100.0** 



# 3 <u>Matt\_Bra</u>dley

Guard 6-4, 220, Senior - TR San Bernardino, Calif. Wasatch Academy/California

PPG: 14.1 RPG: 5.1 APG: 2.0 FG%: 42.9 3FG%: 22.2 FT%: 74.4



# 4 <u>Trey Pulliam</u>

Guard
6-3, 180, Senior - 2L
Bryan, Texas
Consolidated High/Navarro College
PPG: 10.4 RPG: 3.0 APG: 3.4
FG%: 39.7 3FG%: 35.0 FT%: 60.9



# 5 Lamont Butler

Guard 6-2, 200, Sophomore - 1L Moreno Valley, Calif. Riverside Poly High

PPG: **9.7** RPG: **2.1** APG: **2.0** FG%: **45.8** 3FG%: **47.1** FT%: **72.7** 



# 10 Keith Dinwiddie Jr.

Guard 6-0, 185, Sophomore - SQ Los Angeles, Calif. Fairfax Senior High

PPG: **3.9** RPG: **0.8** APG: **0.4** FG%: **32.4** 3FG%: **29.2** FT%:**100.0** 



# 11 <u>Demarshay Johnson Jr.</u>

Forward 6-9, 210, Freshman - HS Richmond, Calif. Salesian College Prep

PPG: - RPG: - APG: FG%: - 3FG%: - FT%:



# 14 Cade Alaer

Forward 6-9, 190, Sophomore - SQ Ripon, Calif. Ripon Christian High/Seattle U

PPG: **0.0** RPG: **0.0** APG: **0.0** FG%: **00.0** 3FG%: **00.0** FT%: -



# 20 Chad Baker-Mazara

Forward
6-7, 190, Sophomore - TR
Santo Domingo, Dominican Republic
SPIRE Academy/Duquesne

PPG: **3.5** RPG: **1.6** APG: **0.3** FG%: **24.1** 3FG%: **18.2** FT%: **92.3** 



# 21 <u>Jared Barnett</u>

Guard 6-1, 165, Junior - SQ Los Angeles, Calif. Westchester High

PPG: **0.0** RPG: **0.0** APG: **0.0** FG%: **00.0** 3FG%: - FT%: -



# 22 Tahirou Diabate

Forward 6-9, 225, Senior - TR Bamako, Mali Teikyo Nagaoka High/Portland

PPG: **2.2** RPG: **2.2** APG: **0.0** FG%: **33.3** 3FG%: **00.0** FT%: **50.0** 



# 23 Joshua Tomaić

Forward 6-9, 230, Senior - 1L Lanzarote, Canary Islands, Spain Canarias Academy/Maryland

PPG: **2.3** RPG: **1.6** APG: **0.4** FG%: **29.4** 3FG%: **20.0** FT%: **66.7** 



# 31 <u>Nathan Mensah</u>

Forward 6-10, 230, Senior - 3L Labadi, Accra, Ghana Findley Prep (Nev.)

PPG: **7.6** RPG: **7.5** APG: **0.8** FG%: **53.5** 3FG%: **33.3** FT%: **50.0** 



# 33 Aquek Arop

Forward 6-6, 220, Senior - 3L Omaha, Neb. Omaha South High

PPG: **3.3** RPG: **3.2** APG: **0.2** FG%: **52.9** 3FG%: **50.0** FT%: **00.0** 



Head Coach

## **Brian Dutcher**

5th season (101-34, 53-18 MW)
Honors
USA Today National Coach of the Year
2x NABC Divison I District 17 Coach of the Year
USBWA District IX Coach of the Year
2x MW Coach of the Year
Naismith Coach of the Year Finalist



Assistant Coach

Dave Velasquez

9th season (206-72, 108-35 MW) Defensive emphasis

20th season overall at SDSU In 2002-03 was a student manager, then head manager, walk-on, scholarship athlete, director of player development and



Assistant Coach

Chris Acker

3rd season (58-10, 31-4 MW)
Offensive emphasis
7th season as a Division 1 AC

7th season as a Division 1 AC In 6 seasons as HC at Citrus College (92-9), and led Citrus to a California state title in 2008



Assistant Coach

JayDee Luster
1st season (5-3, 0-0 MW)

Recruiting emphasis
6th season as a Division I AC



# **BRIAN DUTCHER**

Head Coach Fifth Season ● 23rd Season Overall at SDSU ● Minnesota, 1982

Brian Dutcher enters his fifth season as San Diego State head coach after four years in which he led the Aztecs to four Mountain West title games, its conference-record 11th, 12th, 13th and 14th Mountain West crowns and two NCAA tournament bids. He is the only coach in the 100-year history of San Diego State men's basketball to win at least 20 games in each of his first four seasons at the helm of the program.

In the COVID-affected season of 2020-21, the Aztecs were once again the cream of the Mountain West crop posting a 23-5 record, including a 14-3 mark in league play. San Diego State won the league's regular season and tournament crowns to earn an automatic bid to the NCAA tournament, where it was a 6-seed. For the second straight year, Dutcher was named Coach of the Year of both the Mountain West and NABC Division I District 17.

The Aztecs opened the season with a win over No. 22 UCLA and just over two weeks later won at No. 23 Arizona State. The team reached the Mountain West title game for the fourth straight season and earned a measure of revenge in the championship game, defeating Utah State, 68-57, the team that had knocked them off in the previous two league title games.

In 2019-20 his squad ripped off a program-record 26 straight wins to open the season and peaked, for eight weeks, at a No. 4 ranking in both the Associated Press and USA Today Coaches top-25 polls, before finishing the regular season at No. 6. The Aztecs went 30-2 on the year, including 17-1 in Mountain West play and Dutcher earned USA Today National Coach of the Year, Mountain West Coach of the Year (in both the coaches and media polls), National Association of Basketball Coaches (NABC) Division I District 17 Coach of the Year and United States Basketball Writers Association (USBWA) District IX Coach of the Year. In addition, he was one of five finalists for the 2020 Werner Ladder Naismith Men's College Coach of the Year Award.

In program history, his team's 30 wins in 2019-20 are the third most in a season and its two defeats are the fewest. SDSU's 17 wins in conference play are the most in program history, and its one loss is the fewest in the Aztecs' Division I era and equals the fewest since 1926-27, when it moved from junior college competition to the National Association of Intercollegiate Athletics (NAIA). San Diego State opened the 2019-20 league slate with a 15-game winning streak which set a new Mountain West record.

Led by junior guard and consensus All-American Malachi Flynn, the team won the Continental Tires Las Vegas Invitational with a blow out victory over Creighton and a 16-point comeback win against lowa in the championship game. A month later, the Aztecs handed Utah a 28-point drubbing in the Basketball Hall of Fame Classic three days after the Utes defeated then No. 6 Kentucky.

In addition to Flynn, forwards Matt Mitchell and Yanni Wetzell and guard KJ Feagin, were recognized by the MW in its postseason awards as well as numerous national outlets.

With the expected return for the postseason of forward Nathan Mensah, who had been sidelined for the final 19 games of the year, San Diego State was poised for a deep run in the NCAA Tournament. The Aztecs were projected to be either a No. 1 or No. 2 seed and some felt were a Final Four team, but the coronavirus pandemic put an end to the postseason and fans were left to wonder what could have been.

In 2017-18, his inaugural season as Aztecs head coach, Dutcher was the only Division I head coach to guide his team to the NCAA Tournament after going 22-10 in the regular season, including winning the 2018 Mountain West Tournament championship.

Dutcher, who took the helm of the program following Steve Fisher's retirement announcement on April 11, 2017, was on The Mesa for all 18 of Fisher's seasons. He held the title of associate head coach/head coach in waiting for the six years prior to his ascension to the top job and is the 15th head coach in the program's history.

Over the course of his 21 years at San Diego State, Dutcher has helped the Aztecs reach the postseason 14 times, including nine trips to the NCAA tournament, win a conference-best 12 Mountain West titles and record 15 seasons of at least 20 victories

Since 2008-09, Dutcher and SDSU twice advanced to the NCAA Sweet 16 (2011, 2014) and NIT semifinal round (2009, 2016), won at least 25 games eight times and captured nine MW championships (six regular season, three tournament)

Dutcher arrived at San Diego State shortly after Fisher was hired on March 26, 1999. In his first year in "America's Finest City," the Aztecs won only five games, but improved upon their win total from the season before. After that, San Diego State posted a 14-14 record in 2000-01, before winning the 2002 MW Championship, earning an NCAA tournament bid, and finishing with a 21-12 record. The 2002-03 campaign saw SDSU receive an NIT invitation, which culminated in the program's first Division I postseason victory.

After helping attract the program's first McDonald's All-American to the 2002-03 squad, Dutcher assisted in securing the signatures of future starters and all-league performers Brandon Heath and Marcus Slaughter. The duo started their first two seasons on The Mesa, leading to the 2005-06 campaign that produced the school's first MW regular-season and tournament title sweep.

The Aztecs advanced to the NCAA tournament and ultimately won a then-school-record 24 games. That appearance led to a string of 10 consecutive postseason berths.

From the 2006-07 campaign through 2008-09, San Diego State registered 20 or more wins and went to three straight NITs. In 2009, the Aztecs advanced to the NIT semifinals and broke the previous school record with 26 victories. That run to the 2009 NIT semifinals was a springboard to the most successful run in SDSU basketball history. Led by future NBA first-round draft pick and two-time NBA champion Kawhi Leonard, the 2009-10 Aztecs won the MW Championship, advanced to the NCAA tournament and fell four points shy of moving on to the second round before finishing with a 25-9 record.

The NCAA experience from the 2009-10 squad proved fruitful in 2010-11, when it returned all five starters, including Leonard, and freshman Jamaal Franklin, who would turn out to be a future MW Player of the Year and NBA draft selection. With Dutcher on staff, SDSU won its first 20 games of the year, shared the MW regular-season title,

and captured the MW tournament crown. The Aztecs moved on to the NCAA tournament as a No. 2 seed and won the program's first Division I NCAA tournament game. San Diego State, which was ranked as high as No. 4 and received first-place votes at one point in the season, advanced to the Sweet 16 and fell to the eventual national champion, finishing with a school-record 34 wins, a mark that still stands today. The Aztecs' also found themselves in the final top-25 polls, ranking sixth in the AP and 11th in the USA Today Coaches Poll. Five months after SDSU's record-setting 2010-11 campaian. the University elevated Dutcher to associate head coach/head coach in waiting.

In his first season with his new title, Dutcher and the Aztecs advanced to the 2012 NCAA fournament as an at-large team and recorded 26 wins. The next season, San Diego State was again an at-large selection to the NCAA tournament, moved on to the round of 32 for the second time in three years and finished with 23 victories.

Another NCAA Sweet 16 run was in the cards in Dutcher's third season as the head coach in waiting. The Aztecs opened the campaign by winning 21 of their first 22 games, including 20 in a row at one point, and were led by seniors Xavier Thames, who would become an NBA draft pick, and Josh Davis. SDSU won the program's second outright Mountain West regular-season title and later swept through two games in Spokane, Washington, to secure its second Sweet 16 appearance in four seasons. San Diego State compiled 31 wins and finished the season ranked 13th in the AP and 12th in the Coaches after rising to as high as fifth nationally in both polls.

The 2014-15 campaign saw the Aztecs spend their fifth straight season in the top 25. In the process of winning 27 games, San Diego State grabbed its second straight MW regular-season crown and earned an at-large invitation to the NCAA tournament where they defeated St. John's in the round of 64. One season later, the Aztecs found themselves in the NIT after winning the MW by three games with a 16-2 record. Nevertheless, San Diego State won three games and qualified for the NIT national semifinals, eventually logging 28 victories.

SDSU completed the 2016-17 slate with a 19-14 record despite experiencing a rash of injuries. The 2016 Hawaiian Airlines Diamond Head Classic champions entered 2017-18 as one of 12 teams to have won at least 19 games in 12 consecutive seasons, which was a sign of things to come in Dutcher's first year.

Dutcher's first roster as head coach featured a pair of seniors that had won multiple Mountain West titles and owned NCAA tournament experience in Trey Kell and Malik Pope.

Prior to coming to SDSU, Dutcher spent 10 seasons on Steve Fisher's bench at Michigan, where the program reached the postseason each year and participated in the NCAA Tournament eight times, including three trips to the Final Four and the championship game including a national championship in 1989.

## Brian Dutcher Year-By-Year (Division I Only)

32-Season Career Totals

|           |                     | Ove    | rall | Conte  | erence |  |
|-----------|---------------------|--------|------|--------|--------|--|
| Year      | School (Position)   | W-L    | Pct. | W-L    | Pct.   | Postseason/Championships   |
| 10 Seasor | ns at Michigan (AC) | 233-98 | .704 | 111-67 | .624   | 8 NCAAs, 10 Postseason Appearances,<br>NCAA Champion (1989), NCAA Runner<br>Un (1992-93) |

|                   |                   |         |      |         |       | 1                                       |
|-------------------|-------------------|---------|------|---------|-------|---|
|                   |                   | Ove     | rall | Confe   | rence |   |
| Year              | School (Position) | W-L     | Pct. | W-L     | Pct.  | Postseason/Championships                |
| 1999-00           | SDSU (Asst. HC)   | 5-23    | .179 | 0-14    | .000  | • • •                                   |
| 2000-01           | SDSU (Asst. HC)   | 14-14   | .500 | 4-10    | .286  |   |
| 2001-02           | SDSU (Asst. HC)   | 21-12   | .636 | 7-7     | .500  | NCAA 1st round; MW Tournament           |
| 2002-03           | SDSU (Asst. HC)   | 16-14   | .533 | 6-8     | .429  | NIT second round                        |
| 2003-04           | SDSU (Asst. HC)   | 14-16   | .467 | 5-9     | .357  |   |
| 2004-05           | SDSU (Asst. HC)   | 11-18   | .379 | 4-10    | .286  |   |
| 2005-06           | SDSU (Asst. HC)   | 24-9    | .727 | 13-3    | .813  | NCAA 1st Round; MW RS, Tournament       |
| 2006-07           | SDSU (Asst. HC)   | 22-11   | .667 | 10-6    | .625  | NIT 2nd Round                           |
| 2007-08           | SDSU (Asst. HC)   | 20-13   | .606 | 9-7     | .563  | NIT 1st Round                           |
| 2008-09           | SDSU (Asst. HC)   | 26-10   | .722 | 11-5    | .688  | NIT Semifinals                          |
| 2009-10           | SDSU (Asst. HC)   | 25-9    | .735 | 11-5    | .688  | NCAA 1st Round; MW Tournament           |
| 2010-11           | SDSU (Asst. HC)   | 34-3    | .919 | 14-2    | .875  | NCAA Sweet 16; MW RS, Tournament        |
| 2011-12           | SDSU (HCIW)       | 26-8    | .765 | 10-4    | .714  | NCAA 2nd Round; MW RS                   |
| 2012-13           | SDSU (HCIW)       | 23-11   | .676 | 9-7     | .563  | NCAA 3rd Round                          |
| 2013-14           | SDSU (HCIW)       | 31-5    | .861 | 16-2    | .889  | NCAA Sweet 16; MW RS                    |
| 2014-15           | SDSU (HCIW)       | 27-9    | .750 | 14-4    | .778  | NCAA 3rd Round; MW Co-RS                |
| 2015-16           | SDSU (HCIW)       | 28-10   | .737 | 16-2    | .889  | NIT Semifinals; MW RS                   |
| 2016-17           | SDSU (HCIW)       | 19-14   | .576 | 9-9     | .500  |   |
| 2017-18           | SDSU (HC)         | 22-11   | .667 | 11-7    | .611  | NCAA 1st Round; MW Tournament           |
| 2018-19           | SDSU (HC)         | 21-13   | .617 | 11-7    | .611  |   |
| 2019-20           | SDSU (HC)         | 30-2    | .966 | 17-1    | .944  | MW Regular Season (postseason canceled) |
| 2020-21           | SDSU (HC)         | 23-5    | .821 | 14-3    | .824  | NCAA 1st Round, MW RS & Tournament      |
| 2021-22           | SDSU (HC)         | 5-3     | .625 |         |       |   |
| 4+ Seasons        | as HC             | 101-34  | .748 | 53-18   | .746  |   |
| 22 Season at SDSU |                   | 487-243 | .667 | 221-132 | .626  | 10 NCAAs, 15 Postseason Appearances     |
|                   |                   | Overall |      | Confe   |       |   |
|                   |                   | W-L     | Pct. | W-L     | Pct.  | Postseason                              |

332-199 .625

18 NCAAs, 25 Postseason Appearances

### Points

Season 10 vs. Arizona State (11/18/21) Career 15 vs. Wyoming (1/30/21)

## Rebounds

Season 7 at Michigan (12/4/21) 7 vs. UT Arlington (11/20/21) Career 13 vs. San Jose State (2/8/21)

## **Assists**

Season 3 vs. UT Arlington (11/20/21)
Career 3 vs. UT Arlington (11/20/21)
3 at Air Force (1/24/21)

## Field Goals

Season 4 vs. Long Beach State (11/30/21) 4 vs. Arizona State (11/18/21)

Career 6 vs. Wyoming (1/30/21)

## Field Goals Attempted

ason 6 at Michigan (12/4/21) 6 vs. Long Beach State (11/30/21) 6 vs. Arizona State (11/18/21) reer 12 vs. Texas Southern (11/5/19)

### **Three-Point Field Goals**

Season

Career 3

3 vs. UC Irvine (11/27/20)

## **Three-Point FG Attempted**

eason 2 at Michigan (12/4/21) 2 vs. Arizona State (11/18/21) 1) areer 7 vs. Texas Southern (11/5/19)

## **Free Throws**

Season 4 vs. UT Arlington (11/20/21) Career 4 vs. UT Arlington (11/20/21)

## Free Throws Attempted

Season 4 vs. UT Arlington (11/20/21)
Career 5 vs. Pepperdine (12/6/20)

## **Steals**

Season 2 vs. Long Beach State (11/30/21)
Career 3 vs. Texas Southern (11/5/19)

## **Blocked Shots**

Season 1 at Michigan (12/4/21)

1 vs. UT Arlington (11/20/21) 1 vs. Arizona State (11/18/21)

Career 2 vs. Saint Mary's (12/22/20)

## Minutes Played

Season 25:10 vs. UT Arlington (11/20/21) Career 25:10 vs. UT Arlington (11/20/21)



# 0 • KESHAD JOHNSON

FORWARD ● 6-7 ● 210 ● JUNIOR - 2L OAKLAND, CALIF. (SAN LEANDRO HIGH) (KEY-shawd)

## **Rankings**

MW - No. T-15 - Offensive Rebounds (1.38/g)

### Duick Hits

- In 2020-21, averaged 11.8 pts., 10.7 rebs., 2.0 assists, 1.6 blocks per 40 minutes played.
- Has earned a starting role in his junior campaign.
- A tremendous jumper whose game is played above the rim.
- A four-star prospect (ESPN) and one of the top-25 high school players in the state of California in his senior season.

## Season Highlights

- Made the first start of his career vs. UC Riverside (11/9), his 43rd game as an Aztec.
- Grabbed a season-best 6 rebounds at Brigham Young (11/12).
- Enjoyed his best college game with 10 pts (4-of-6 FG), 2 asst, 1 steal & 1 block vs. Arizona State (11.718)
- Led the team w/7 rebs & recorded career-highs in minutes (25:10), assists (4) and free throws (4) vs. UT Arlington (11/20)
- Against Georgetown (11/25) scored 8 pts & combined w/ his 18 points in the previous two
  games, it marked the second highest three game scoring stretch of his career. (He scored 29
  points in the three games between Jan. 28-to-Feb. 8 in the 2020-21 season).
- Produced season bests w/ two steals and four field goals vs. Long Beach State (11/30).
- Equaled a season-best w/7 boards at Michigan (12/4).

### Trending

- In 26 career home games (24-2), averages 4.3 points & 3.1 rebounds, with 18 assists, 10 steals and 8 blocked shots.
- In the four home games this season (4-0), averages 7.5 points (12-of-20, 60.0% FG) & 3.8 rebounds, with 6 assists, 4 steals & 2 blocks.
- Has played in 25 consecutive games, the longest streak of his collegiate career.
- Eight starts this year are his first as an Aztec.
- Progressively increased his statistics in each of his three seasons.

|                         | 2021· | -22 0 | AMI | E-BY- | GAN | NE STA | TIST | ICS |   |     |   |    |
|-------------------------|-------|-------|-----|-------|-----|--------|------|-----|---|-----|---|----|
| Opponent                | GS    | MP    | FG  | 3FG   | FT  | O-D-R  | PF   | TP  | Α | TO  | s | В  |
| UC RIVERSIDE            | *     | 18    | 2-4 | 0-1   | 0-3 | 2-0-2  | 2    | 4   | 0 | 2   | 1 | 0  |
| at Brigham Young        | *     | 19    | 1-4 | 0-1   | 1-2 | 2-4-6  | 1    | 3   | 0 | 3   | 0 | 0  |
| ARIZONA STATE           | *     | 23    | 4-6 | 0-2   | 2-2 | 1-2-3  | 3    | 10  | 2 | _1_ | 1 | _1 |
| <u>ut arlington</u>     | *     | 25    | 2-4 | 0-0   | 4-4 | 2-5-7  | 2    | 8   | 3 | 0   | 0 | _1 |
| vs. Georgetown          | *     | 20    | 3-4 | 0-0   | 2-3 | 0-4-4  | 2    | 8   | 0 | 1   | 0 | 0  |
| vs. Southern California | *     | 22    | 1-3 | 0-1   | 1-3 | 1-2-3  | 1    | 3   | 1 | 0   | 0 | 0  |
| LONG BEACH STATE        | *     | 18    | 4-6 | 0-0   | 0-0 | 0-3-3  | 4    | 8   | 1 | 1   | 2 | 0  |
| at Michigan             | *     | 22    | 2-6 | 0-2   | 12  | 3-4-7  | 0    | 5   | 0 | 1   | 0 | _1 |
| CAL STATE FULLERTON     |       |       |     |       |     |        |      |     |   |     |   |    |
| vs. Saint Mary's        |       |       |     |       |     |        |      |     |   |     |   |    |
| UC SAN DIEGO            |       |       |     |       |     |        |      |     |   |     |   |    |
| SAN DIEGO CHRISTIAN     |       |       |     |       |     |        |      |     |   |     |   | _  |
| at UNLV                 |       |       |     |       |     |        |      |     |   |     |   | _  |
| FRESNO STATE            |       |       |     |       |     |        |      |     |   |     |   | _  |
| NEVADA                  |       |       |     |       |     |        |      |     |   |     |   |    |
| at Wyoming              |       |       |     |       |     |        |      |     |   |     |   | _  |
| at New Mexico           |       |       |     |       |     |        |      |     |   |     |   | _  |
| UNLV                    |       |       |     |       |     |        |      |     |   |     |   | _  |
| BOISE STATE             |       |       |     |       |     |        |      |     |   |     |   | _  |
| at Utah State           |       |       |     |       |     |        |      |     |   |     |   |    |
| NEW MEXICO              |       |       |     |       |     |        |      |     |   |     |   |    |
| at Colorado State       |       |       |     |       |     |        |      |     |   |     |   |    |
| at San Jose State       |       |       |     |       |     |        |      |     |   |     |   | _  |
| AIR FORCE               |       |       |     |       |     |        |      |     |   |     |   | _  |
| UTAH STATE              |       |       |     |       |     |        |      |     |   |     |   |    |
| at Fresno State         |       |       |     |       |     |        |      |     |   |     |   |    |
| at Boise State          |       |       |     |       |     |        |      |     |   |     |   |    |
| SAN JOSE STATE          |       |       |     |       |     |        |      |     |   |     |   | _  |
| COLORADO STATE          |       |       |     |       |     |        |      |     |   |     |   | _  |
| at Nevada               |       |       |     |       |     |        |      |     |   |     |   |    |
|                         |       |       |     |       |     |        |      |     |   |     |   |    |

| MISCELLANEOUS S          | STATS/SA           | n diego state | RECORD          |          |
|--------------------------|--------------------|---------------|-----------------|----------|
| 2021-2                   | 22 Season<br>Games | SDSU W/L      | Career<br>Games | SDSU W/L |
| Double-Figure Scoring    | 1                  | 1-0           | 3               | 3-0      |
| 15-Point Games           | 0                  | 0-0           | 1               | 1-0      |
| Double-Figure Rebounding | 0                  | 0-0           | 2               | 2-0      |
| Led SDSU in Scoring      | 0                  | 0-0           | 0               | 0-0      |
| Led SDSU in Rebounding   | 2                  | 1-1           | 6               | 4-2      |
| Led SDSU in Assists      | 0                  | 0-0           | 0               | 0-0      |
| Multiple Steals          | 1                  | 1-0           | 4               | 4-0      |
| One Turnover or Less     | 6                  | 4-2           | 45              | 38-7     |

| Consecutive Games        | Current | Long |
|--------------------------|---------|------|
| Consecutive Games Played | 25      | 25   |
| Scoring A Point          | 16      | 16   |
| One Turnover or Less     | 6       | 27   |

\* - Denotes an active stream

| IUHI | <b>ILUNI</b> | CADEED | STATISTICS  |
|------|--------------|--------|-------------|
| ш    | M 21 11M     | LAKFFR | JIAIIJIII J |

| JUII  | IJUII V | LAREER DI | AIIDIIC | )    |        |      |        |      |      |     |     |      |      |    |    |    |    |     |      |
|-------|---------|-----------|---------|------|--------|------|--------|------|------|-----|-----|------|------|----|----|----|----|-----|------|
| Year  | G-GS    | MinAvg.   | FG-FGA  | Pct. | 3P-3PA | Pct. | FT-FTA | Pct. | OR   | DR  | Reb | Avg. | PF-D | AT | TO | BS | ST | Pts | Avg. |
| 19-20 | 18-0    | 107-5.9   | 12-34   | .353 | 4-18   | .222 | 6-16   | .375 | 12   | 18  | 30  | 1.7  | 12-0 | 4  | 8  | 1  | 5  | 34  | 1.9  |
| 20-21 | 24-0    | 321-13.4  | 33-73   | .452 | 7-21   | .333 | 22-40  | .550 | 25   | 61  | 86  | 3.6  | 26-1 | 16 | 12 | 13 | 6  | 95  | 4.0  |
| 21-22 | 8-8     | 165-20.6  | 19-37   | .514 | 0-7    | .000 | 11-19  | .579 | - 11 | 24  | 35  | 4.4  | 15-0 | 7  | 9  | 3  | 4  | 49  | 6.1  |
| TOTAL | 50-8    | 593-11.9  | 64-144  | .444 | 11-46  | .239 | 39-75  | .520 | 48   | 103 | 151 | 3.0  | 53-1 | 27 | 29 | 17 | 15 | 178 | 3.6  |

**Points** 

6 vs. Arizona State (11/18/21) Season 14 at Air Force (1/22/21) Career

### Rebounds

4 vs. UC Riverside (11/9/21) Season 5 vs. Boise State (2/25/21) 5 vs. Saint Mary's (12/22/20)

5 vs. CS Dominguez Hills (12/12/18)

### **Assists**

1 at Michigan (12/4/21) Season 1 at Brigham Young (11/12/21) 1 vs. UC Riverside (11/9/21)

Career 5 vs. San Jose State (2/8/21)

5 at Air Force (1/22/21)

## Field Goals

2 vs. Georgetown (11/25/21) 2 vs. Arizona State (11/18/21) 2 at Brigham Young (11/12/21) Career 5 at Air Force (1/22/21)

Field Goals Attempted

7 at Brigham Young (11/12/21) Season 8 vs. Wyoming (1/28/21) Career

## **Three-Point Field Goals**

2 vs. Arizona State (11/18/21) 4 at Air Force (1/22/21) 4 vs. Colorado State (1/2/21)

### Three-Point FG Attempted

5 at Michigan (12/4/21)

5 at Brigham Young (11/12/21) Caree 6 at Air Force (1/22/21) 6 vs. Colorado State (1/2/21)

## Free Throws

2 vs. UT Arlington (11/20/21) Season 6 vs. Pepperdine (12/6/20) Career

## Free Throws Attempted

2 vs. UT Arlington (11/20/21) 8 vs. Pepperdine (12/6/20)

## **Steals**

1 at Michigan (12/4/21) Season 1 vs. Georgetown (11/25/21) 1 vs. Arizona State (11/18/21) 1 at Brigham Young (11/12/21) 3 vs. Jackson State (11/27/18) Caree

## **Blocked Shots**

Season Career

1 at New Mexico (2/5/19) 1 at San Jose State (2/2/19)

**Minutes Played** 

32:20 at Michigan (12/4/21) Season 32:26 vs. Nevada (1/9/21)



# 2 ● ADAM SEIKO

GUARD • 6-3 • 210 • SENIOR - 3L BOSTON, MASS. (SIERRA CANYON HIGH (CALIF.)) (SAY-ko)

### **Quick Hits**

- One of the team's top on-ball defenders.
- Can play both point and shooting guard.
- After redshirting in 2017-18, has appeared in 93-of-98 games.
- 66-of-86 career buckets (76.7 percent) have been from distance and 189-of-227 shots (83.3 percent) have come from beyond the three-point line.
- Entering 2021-22 has averaged 1.5:1 assist-to-turnover ratio and 1.48 turnovers per 40 minutes
- In 5 games, averaged 13.0 points (.488 FG%, .469 3FG% & 1.000 FT%), 3.4 rebounds, 2.5 assists & 1.2 steals while competing for the Ugandan National Team in AfroBasket 2021.

## Season Highlights

- Grabbed four rebounds in the season opener vs. UC Riverside (11/9).
- Scored his first points (5) of the season at Brigham Young (11/12).
- Made a pair of threes and totaled a season-best 6 points vs. Arizona State (11/18).
- Logged a season-high 32:20 at Michigan (12/4)

## As a Junior in 2020-21

- Appeared in 27 games and earned the first start of his career vs. Colorado State (1/2).
- Averaged career-bests of 4.2 points and 2.0 rebounds in 20.1 minutes per game.
- Set career-highs with 14 pts and five assists at Air Force (1/22).
- Hit a career-high 26 3-pointers & had seven games in which he hit multiple threes.

## As a Sophomore in 2019-20

- Appeared in 29 games off the bench, including a career-high 23 straight from Nov. 22-to-Feb. 22.
- A team high 71.4 percent of his field goals were from the bonus distance (20-of-28).
- Opened the season with 22 straight games with one turnover of less.

## As a Redshirt Freshman in 2018-19

- Made his collegiate debut vs. Arkansas-Pine Bluff on Nov. 6, 2018, scoring two points in 11 minutes.
- Played at least 10 minutes in 22-of-32 games in which he appeared.
- Scored 13 points off the bench, a 4.3 point average, in the three games (most points off the bench for SDSU) at the Maui Jim Maui Invitational (MJMI), including going 3-for-5 (.600) from 15 three-point range.

## <u>As a Freshman (2017-18)</u>

Utilized his redshirt season.

- Has committed one or fewer turnovers in 84-of-94 (89.4 percent) career games.
- For his career, he averages 1.39 turnovers per 40 minutes played & has a better than 1.5:1 assist to turnover ratio.
- Missed two games (vs. Southern California & Long Beach State) due to a leg injury. It was the first time in his 94 game career that he has missed consecutive games.

|                         | 2021 | -22 t | AMI | E-RA- | GAN | VE 21A | 1151 | ICS |   |    |   |   |
|-------------------------|------|-------|-----|-------|-----|--------|------|-----|---|----|---|---|
| Opponent                | GS   | MP    | FG  | 3FG   | FT  | O-D-R  | PF   | TP  | Α | TO | S | В |
| UC RIVERSIDE            | *    | 29    | 0-2 | 0-2   | 0-0 | 0-4-4  | 1    | 0   | 1 | 1  | 0 | 0 |
| at Brigham Young        | *    | 30    | 2-7 | 1-5   | 0-0 | 0-3-3  | _1_  | 5   | 1 | 0  | 1 | 0 |
| ARIZONA STATE           |      | 22    | 2-4 | 2-4   | 0-0 | 0-1-1  | 1    | 6   | 0 | 0  | 1 | 0 |
| UT ARLINGTON            |      | 16    | 0-4 | 0-3   | 2-2 | 0-1-1  | 0    | 2   | 0 | 0  | 0 | 0 |
| vs. Georgetown          |      | 10    | 2-2 | 1-1   | 0-0 | 0-2-2  | 1    | 5   | 0 | 0  | 1 | 0 |
| vs. Southern California |      | INJ   |     |       |     |        |      |     |   |    |   |   |
| LONG BEACH STATE        |      | INJ   |     |       |     |        |      |     |   |    |   |   |
| at Michigan             | *    | 32    | 1-5 | 1-5   | 0-0 | 1-1-2  | 0    | 3   | 1 | 1  | 1 | 0 |
| CAL STATE FULLERTON     |      |       |     |       |     |        |      |     |   |    |   |   |
| vs. Saint Mary's        |      |       |     |       |     |        |      |     |   |    |   | _ |
| UC SAN DIEGO            |      |       |     |       |     |        |      |     |   |    |   | _ |
| SAN DIEGO CHRISTIAN     |      |       |     |       |     |        |      |     |   |    |   | _ |
| at UNLV                 |      |       |     |       |     |        |      |     |   |    |   |   |
| FRESNO STATE            |      |       |     |       |     |        |      |     |   |    |   |   |
| NEVADA                  |      |       |     |       |     |        |      |     |   |    |   |   |
| at Wyoming              |      |       |     |       |     |        |      |     |   |    |   | _ |
| at New Mexico           |      |       |     |       |     |        |      |     |   |    |   | _ |
| UNLV                    |      |       |     |       |     |        |      |     |   |    |   |   |
| BOISE STATE             |      |       |     |       |     |        |      |     |   |    |   | _ |
| at Utah State           |      |       |     |       |     |        |      |     |   |    |   | _ |
| NEW MEXICO              |      |       |     |       |     |        |      |     |   |    |   | _ |
| at Colorado State       |      |       |     |       |     |        |      |     |   |    |   | _ |
| at San Jose State       |      |       |     |       |     |        |      |     |   |    |   | _ |
| AIR FORCE               |      |       |     |       |     |        |      |     |   |    |   | _ |
| UTAH STATE              |      |       |     |       |     |        |      |     |   |    |   | _ |
| at Fresno State         |      |       |     |       |     |        |      |     |   |    |   | _ |
| at Boise State          |      |       |     |       |     |        |      |     |   |    |   | _ |
| SAN JOSE STATE          |      |       |     |       |     |        |      |     |   |    |   | _ |
| COLORADO STATE          |      |       |     |       |     |        |      |     |   |    |   | _ |
| at Nevada               |      |       |     |       |     |        |      |     |   |    |   | _ |
|                         |      |       |     |       |     |        |      |     |   |    |   |   |

OOOL OO CALLE DV CALLE CTATICTICS

| MISCELLANEOUS STATS/SAN DIEGO STATE RECORD                           |                    |                   |                 |                   |  |  |  |  |  |
|--|--------------------|-------------------|-----------------|-------------------|--|--|--|--|--|
| 2021-  | 22 Season<br>Games | SDSU W/L          | Career<br>Games | SDSU W/L          |  |  |  |  |  |
| Double-Figure Scoring  | 0                  | 0-0               | 3               | 2-1               |  |  |  |  |  |
| 15-Point Games   | 0                  | 0-0               | 0               | 0-0               |  |  |  |  |  |
| Led SDSU in Scoring<br>Led SDSU in Rebounding<br>Led SDSU in Assists | 0<br>0<br>0        | 0-0<br>0-0<br>0-0 | 0<br>0<br>2     | 0-0<br>0-0<br>1-1 |  |  |  |  |  |
| Multiple Steals  | 0                  | 0-0<br>4-2        | 7 83            | 6-1               |  |  |  |  |  |
|  | 6                  |                   |                 |                   |  |  |  |  |  |

| Consecutive Games          | Current | Long |
|----------------------------|---------|------|
| Consecutive Games Played   | 1       | 36   |
| Scoring A Point            | 5       | 9    |
| One Turnover or Less       | 14      | 22   |
| * Donotos an activo etroak |         |      |

## IN THE SDSU RECORD BOOK

SINGLE SEASON

Victories

No. 29 - 27 (2019-20)

## SEIKO CAREER STATISTICS

| Year  | G-GS  | MinAvg.    | FG-FGA | Pct. | 3P-3PA | Pct. | FT-FTA | Pct.  | OR | DR  | Reb | Avg. | PF-D | AT | TO | BS  | ST | Pts | Avg. |
|-------|-------|------------|--------|------|--------|------|--------|-------|----|-----|-----|------|------|----|----|-----|----|-----|------|
| 18-19 | 32-0  | 389-12.2   | 17-40  | .425 | 14-33  | .424 | 21-28  | .750  | 3  | 28  | 31  | 1.0  | 27-0 | 20 | 19 | 1   | 9  | 69  | 2.2  |
| 19-20 | 29-0  | 359-12.4   | 28-65  | .431 | 20-54  | .370 | 7-9    | .778  | 4  | 26  | 30  | 1.0  | 27-0 | 16 | 10 | 0   | 10 | 83  | 2.9  |
| 20-21 | 27-7  | 542-20.1   | 34-98  | .347 | 27-82  | .329 | 18-23  | .783  | 6  | 48  | 54  | 2.0  | 39-0 | 37 | 19 | 0   | 15 | 113 | 4.2  |
| 21-22 | 6-3   | 140-23.3   | 7-24   | .292 | 5-20   | .250 | 2-2    | 1.000 | 1  | 12  | 13  | 2.2  | 4-0  | 3  | 2  | 0   | 4  | 21  | 3.5  |
| TOTAL | 94-10 | 1,430-15.2 | 86-227 | .379 | 66-189 | .349 | 48-62  | .774  | 14 | 114 | 128 | 1.4  | 97-0 | 76 | 50 | - 1 | 38 | 286 | 3.0  |

### Points

Season 23 vs. UC Riverside (11/9/21) Career 29 vs. Colorado (2/13/21)\*

### Rebounds

Season 8 vs. Arizona State (11/18/21)
Career 10 at Arizona State (1/28/21)\*
10 vs. Washington State (1/9/20)\*

10 at Arizona State (2/24/19)\*

### Assists

Season 3 vs. Georgetown (11/25/21) 3 vs. UT Arlington (11/20/21) Career 6 vs. Stanford (3/10/21)\*

6 vs. Washington State (3/2/19)\*

6 vs. Stanford (2/3/19)\*

## Field Goals

Season 9 at Michigan (12/4/21) Career 10 vs. Washington State (1/9/20)\*

### **Field Goals Attempted**

Season 16 at Michigan (12/4/21) 16 vs. Georgetown (11/25/21)

Career 21 vs. Arizona State (12/3/20)\*

## **Three-Point Field Goals**

Season 2 at Michigan (12/4/21) 2 vs. UT Arlinaton (11/20/21)

Career 5 vs. Stanford (2/4/21)\*
5 at Arizona (1/30/21)\*

5 vs. Colorado (2/27/20)\* 5 vs. Pepperdine (11/5/19)\* 5 at Arizona State (2/24/19)\*

## Three-Point FG Attempted

| Season | 5 at Michigan (12/4/21) | 5 vs. Georgetown (11/25/21) | 5 vs. UT Arlington (11/20/21) | Career | 9 vs. Arizona State (12/3/20)\* | 9 at UCLA (1/19/20)\*

## Free Throws

Season 7 vs. UT Arlington (11/20/21) 7 vs. UC Riverside (11/9/21) Career 11 vs. Texas (11/22/19)\*

## **Free Throws Attempted**

Season 10 vs. Arizona State (11/18/21)
Career 11 at Washington (2/20/21)\*
11 at Arizona State (1/28/21)\*
11 at Oregon State (11/25/20)\*
11 vs Harvard (12/29/19)\*

11 vs. Texas (11/22/19)\*

Steals

eason 2 at Michigan (12/4/21) 2 vs. Arizona State (11/18/21)

Career 4 vs. Colorado (3/13/19)\*

## **Blocked Shots**

Season 1 vs. Georgetown (11/25/21) 1 vs. UC Riverside (11/9/21) Career 2 vs. San Francisco (12/5/18)\*

2 at Saint Mary's (12/1/18)\*

Minutes Played

Season 33:16 vs. UT Arlington (11/20/21)
Career 42 vs. Washington (2/27/20)\*

\*-at California



# 3 • MATT BRADLEY

GUARD ● 6-4 ● 220 ● SENIOR - TR SAN BERNARDINO, CALIF. (WASATCH ACADEMY (UTAH)/CALIFORNIA)

2020-21 - Second-Team All-Pac-12

2019-20 - Second-Team All-Pac-12, two-time Pac-12 Player of the Week

### **Rankings**

- NCAA No. 128 Free Throw Attempts (39), No. 142 Free Throws Made (29), No. 292 Free Throw Percentage (.744), No. 312 Points per game (14.1), No. 313 Total Field Goal Attempts (91), No. 318 Defensive Rebounds per Game (4.50), No. 348 Total Points (113)
- <u>MW</u> No. 12 Free Throw Percentage (.744), No. 13 Defensive Rebounds (4.50), No. 14 Scoring (14.13/q), No. 18 Rebounds (5.13/q)

### Quick Hits

- In 2020-21, was 1-of-5 players in Division I to average 18.0 points per game, while shooting at least .455 from the field, .364 from the bonus distance, a minimum of .821 from the line, and grabbing 4.6 rebounds per game.
- 1,292 pts. in 85 career games entering 2021-22 (1-of 12 players nationally to score at least 1,290 points in the last three seasons) & left Cal as the No. 21 career scorer.
- Included on the Wooden, Naismith & Jerry West Shooting Guard Award watch lists.
- A physical nightmare to guard...too strong for most guards and fast for most forwards.
- Among active Division I players, ranks No. 46 in points per game (15.1), No. 47 in free throws (325), & No. 77 in total points (1,402).

## Season Highlights

- Led the Aztecs w/23 points vs. UC Riverside (11/9) the most in an Aztec debut since Jerome Habel scored 23 points vs. California on Nov. 18, 2006.
- vs. UC Riverside, did not attempt a 3-pointer in a game for just the 10th time in his college career and just the second time since his freshman year (2018-19).
- Grabbed a season high 8 rebounds vs. Arizona State (11/18).
- Matched a season-best with 7 FTs and hit his first two 3-pointers vs. UT Arlington (11/20).
- Matched season bests w/ 3 assists & 1 block vs. Georgetown (11/25).
- Had 10 of the Aztecs first 12 points vs. Long Beach State (11/30).
- Led the team w/ 22 points at Michigan (12/4).

## As a Junior at California (2020-21 Season)

<u>Pac-12 Rankings:</u> No. 3 in scoring, No. 8 in free throw percentage, No. 9 in 3-point field goals, No. 24 in 3-point field goal percentage

NCAA Rankings (top-200): No. 66 in points per game, No. 78 in free throws, No. 114 in free throw percentage, No. 115 in free throw attempts, No. 145 in points, No. 198 in field goal percentage

## As a Sophomore at California (2019-20 Season)

<u>Pac-12 Rankings:</u> No. 2 in free throw percentage, No. 5 in scoring, No. 7 in 3-point field goals, No. 8 in minutes, No. 10 in 3-point field goal percentage

NCAA Rankings (top-200): No. 81 in points, No. 84 in free throws, No. 98 in points per game, No. 115 in field goal attempts, No. 144 in field goals, No. 161 in free throw attempts, No. 162 in minutes, No. 169 in 3-point field goals. No. 195 in field goal percentage

## As a Freshman at California (2018-19 Season)

Pac-12 Rankings: No. 1 in 3-point field goal percentage, No. 10 in free throw percentage

## Trending

- In 12 career games vs. top 25 competition, is shooting .437 (62-of-142) and averaging 16.1 points, 4.4 rebounds and 1.6 assists.
- In 4 home games this season is averaging 15.5 points (18-of-41, 43.9% FG), 5.8 rebounds, 1.8 assists & 1.0 steals.
- In the last 57 games (20-37 record) has reached double figures 53 times, including six (5-1) times in eight games as an Aztec.
- Hit the first 3-pointers of the season vs. UT Arlington (11/20); that halted a streak of three consecutive games without at least one made shot from the bonus distance, the longest
  of his career.
- Is one of 10 players in the MW who has gone at least 5-of-5 from the line in a game (was 7-of-7 vs. UT Arlington)
- One of six active guards in Division I to have at least 1,400 points, 400 rebounds and shot .435 for his career.

| Opponent                | GS | MP | FG   | 3FG | FT   | O-D-R | PF | TP | Α | TO. | S | В  |
|-------------------------|----|----|------|-----|------|-------|----|----|---|-----|---|----|
| UC RIVERSIDE            | *  | 33 | 8-13 | 0-0 | 7-9  | 1-1-2 | 1  | 23 | 1 | 3   | 1 | _1 |
| at Brigham Young        | *  | 23 | 4-11 | 0-2 | 0-0  | 2-1-3 | 3  | 8  | 2 | 2   | 0 | 0  |
| ARIZONA STATE           | *  | 30 | 3-11 | 0-4 | 6-10 | 1-7-8 | 3  | 12 | 1 | 1   | 2 | 0  |
| UT ARLINGTON            | *  | 33 | 3-9  | 2-5 | 7-7  | 1-5-6 | 3  | 15 | 3 | 2   | 0 | 0  |
| vs. Georgetown          | *  | 31 | 7-16 | 1-5 | 3-5  | 0-7-7 | 2  | 18 | 3 | 4   | 0 | _1 |
| vs. Southern California | *  | 24 | 1-7  | 0-4 | 1-1  | 0-4-4 | 4  | 3  | 2 | _1_ | 0 | 0  |
| LONG BEACH STATE        | *  | 25 | 4-8  | 1-2 | 3-4  | 0-7-7 | 4  | 12 | 2 | 3   | 1 | 0  |
| at Michigan             | *  | 33 | 9-16 | 2-5 | 2-3  | 0-4-4 | 3  | 22 | 2 | 5   | 2 | 0  |
| CAL STATE FULLERTON     |    |    |      |     |      |       |    |    |   |     |   |    |
| vs. Saint Mary's        |    |    |      |     |      |       |    |    |   |     |   |    |
| UC SAN DIEGO            |    |    |      |     |      |       |    |    |   |     |   | _  |
| SAN DIEGO CHRISTIAN     |    |    |      |     |      |       |    |    |   |     |   |    |
| at UNLV                 |    |    |      |     |      |       |    |    |   |     |   |    |
| FRESNO STATE            |    |    |      |     |      |       |    |    |   |     |   |    |
| NEVADA                  |    |    |      |     |      |       |    |    |   |     |   | _  |
| at Wyoming              |    |    |      |     |      |       |    |    |   |     |   | _  |
| at New Mexico           |    |    |      |     |      |       |    |    |   |     |   |    |
| UNLY                    |    |    |      |     |      |       |    |    |   |     |   |    |
| BOISE STATE             |    |    |      |     |      |       |    |    |   |     |   |    |
| at Utah State           |    |    |      |     |      |       |    |    |   |     |   | _  |
| NEW MEXICO              |    |    |      |     |      |       |    |    |   |     |   | _  |
| at Colorado State       |    |    |      |     |      |       |    |    |   |     |   |    |
| at San Jose State       |    |    |      |     |      |       |    |    |   |     |   |    |
| AIR FORCE               |    |    |      |     |      |       |    |    |   |     |   |    |
| UTAH STATE              |    |    |      |     |      |       |    |    |   |     |   | _  |
| at Fresno State         |    |    |      |     |      |       |    |    |   |     |   | _  |
| at Boise State          |    |    |      |     |      |       |    |    |   |     |   |    |
| SAN JOSE STATE          |    |    |      |     |      |       |    |    |   |     |   |    |
| COLORADO STATE          |    |    |      |     |      |       |    |    |   |     |   |    |
| at Nevada               |    |    |      |     |      |       |    |    |   |     |   | _  |
|                         |    |    |      |     |      |       |    |    |   |     |   |    |

2021-22 GAME-BY-GAME STATISTICS

| MISCELLANEOUS STATS/CSUN & SAN DIEGO STATE RECORD |
|---|
|   |

| 2021-                   | 22 Season |          | Career |              |
|-------------------------|-----------|----------|--------|--------------|
| Category                | Games     | SDSU W/L | Games  | SDSU/Cal W/L |
| Double-Figure Scoring   | 6         | 5-1      | 77     | 30-47        |
| 15-Point Games          | 4         | 3-1      | 47     | 21-26        |
| Led SDSU in Scoring     | 4         | 3-1      | 49     | 18-31        |
| Led SDSU in Rebounding  | 1         | 1-0      | 14     | 6-8          |
| Led SDSU in Assists     | 3         | 1-2      | 18     | 8-10         |
| Multiple Three-Pointers | 2         | 1-1      | 50     | 19-31        |
| One Turnover or Less    | 2         | 1-1      | 32     | 9-23         |

| Consecutive Games          | Current | Long |
|----------------------------|---------|------|
| Consecutive Games Played   | 21      | 70   |
| Without Fouling Out        | 8       | 24   |
| Scoring A Point            | 74      | 74*  |
| At Least One Three-Pointer | 2       | 20   |

| BRADLEY CAREER STATISTICS *- |       |            |           |      |         |      |         |      |    |     |     |      |       | - at Californ | nia |    |    |       |      |
|------------------------------|-------|------------|-----------|------|---------|------|---------|------|----|-----|-----|------|-------|---------------|-----|----|----|-------|------|
| Year                         | G-GS  | MinAvg.    | FG-FGA    | Pct. | 3P-3PA  | Pct. | FT-FTA  | Pct. | OR | DR  | Reb | Avg. | PF-D  | ΑT            | TO  | BS | ST | Pts   | Avg. |
| 18-19*                       | 31-19 | 880-28.0   | 108-263   | .412 | 50-106  | .472 | 68-86   | .763 | 28 | 84  | 112 | 3.4  | 84-3  | 63            | 58  | 11 | 27 | 334   | 10.8 |
| 19-20*                       | 32-30 | 1065-33.2  | 181-414   | .437 | 66-172  | .384 | 131-151 | .868 | 22 | 136 | 158 | 4.9  | 89-3  | 49            | 75  | 7  | 15 | 559   | 17.5 |
| 20-21*                       | 22-19 | 666-30.2   | 130-286   | .455 | 40-110  | .364 | 96-117  | .821 | 23 | 79  | 102 | 4.6  | 59-2  | 37            | 61  | 4  | 8  | 396   | 18.0 |
| 21-22                        | 8-8   | 233-29.1   | 39-91     | .429 | 6-27    | .222 | 29-39   | .744 | 5  | 36  | 41  | 5.1  | 23-0  | 16            | 21  | 2  | 6  | 113   | 14.1 |
| TOTAL                        | 93-76 | 2,843-30.6 | 458-1,054 | .435 | 162-415 | .390 | 324-393 | .824 | 78 | 335 | 413 | 4.4  | 255-8 | 165           | 215 | 24 | 56 | 1,402 | 15.1 |

### Points

Season 16 vs. Long Beach State (11/30/21) Career 18 vs. Boise State (2/25/21) 18 at Fresno State (2/18/21)

18 at UNLV (1/26/20)

## Rebounds

Season 6 vs. Arizona State (11/18/21) Career 6 vs. Arizona State (11/18/21)

### **Assists**

Season 8 vs. Georgetown (11/25/21) Career 8 vs. Georgetown (11/25/21) 8 at UNLV (3/3/21)

## **Field Goals**

Season 7 vs. Long Beach State (11/30/21) 7 vs. UC Riverside (11/9/21) Career 8 at Fresno State (2/18/21)

### Field Goals Attempted

Season 16 vs. UC Riverside (11/9/21) Career 16 vs. UC Riverside (11/9/21)

### Three-Point Field Goals

Season 2 vs. UT Arlington (11/20/21)
Career 2 vs. UT Arlington (11/20/21)
2 vs. Boise State (2/25/21)
2 at Fresno State (2/18/21)
2 at UNLV (1/26/20)

## Three-Point FG Attempted

Season 6 at Brigham Young (11/12/21) Career 6 at Brigham Young (11/12/21)

## **Free Throws**

Season 5 vs. UT Arlington (11/20/21) Career 5 vs. UT Arlington (11/20/21)

### **Free Throws Attempted**

Season 5 vs. UT Arlington (11/20/21) Career 6 at UNLV (1/26/20)

## Steals

Season 2 at Michigan (12/4/21) 2 vs. Long Beach State (11/30/21) Career 4 vs. St. Katherine (12/2/20)

## **Blocked Shots**

Season 1 vs. Georgetown (11/25/21) Career 1 vs. Georgetown (11/25/21) 1 vs. Boise State (1/11/20)

1 vs. San Diego Christian (12/18/19)

## Minutes Played

Season 37:29 at Michigan (12/4/21) Career 37:29 at Michigan (12/4/21)



# 4 • TREY PULLIAM

GUARD ● 6-3 ● 180 ● SENIOR - 2L BRYAN, TEXAS (CONSOLIDATED HIGH/NAVARRO COLLEGE)

2020-21 - Honorable Mention All-Mountain West

## **Rankings**

- NCAA No. 103 Assists-to-Turnover Ratio (2.525:1), No. 227 Minutes per Game (32:22), No. 265 Assists per Game (3.4), No. 261 Total Assists (27)
- MW No. 4 Assist-to-Turnover Ratio (2.25:1), No. T-9 Assists (3.38/g), No. 10 Steals (1.25/g), No. 15 - Minutes (32.36/g)

### Outel Hite

- Can play both point and shooting guard & scores from all three levels.
- Among players who began their DI career in 2019-20 and are still competing at the start of this season, his 53 victories and .883 winning percentage (53-7) in his first two seasons rank 2nd in the NCAA and his 159 assists are tops among the group.
- Competed at Navarro College (Corsicana, Texas) for two seasons where he averaged 11.6 points,
   4.9 assists and 3.6 rebounds in 58 games.
- Reached the NJCAA Division I Region XIV championship game in 2018-19.
- Finished his Navarro career ranked second in assists (283), fifth in steals (101) and 11th in scoring (671).

## Season Highlights

- Scored 15 pts in the season opener vs. UC Riverside (11/9).
- In a career-high 35:55, he scored 12 points at Brigham Young (11/2) and it was the first time in his major college career the team lost when he reached double digits (8-1).
- Snatched a career-best six rebs. vs. Arizona State (11/18).
- Against UT Arlington (11/20) was 5-of-5 from the line, the first time in his major college career
  he had been perfect from the line w/ more than two attempts in a game & the 5 makes are a
  career-high
- Recorded a season-high 16 points on 7-of-9 from the field, including 1-of-1 from the bonus distance and 1-of-2 from the line.
- Played a career-high 37:29 at Michigan (12/4).

## As a Senior (2020-21)

MW Rankings: 1st in assist-to-turnover ratio, 5th in steals, 6th in assists

NCAA Rankings: 43rd assist-to-turnover ratio, 102nd in steals, 117th in assists, 220th in assists per game, 225th in steals per game

## As a Junior (2019-20)

- Made his major college debut vs. Texas Southern (11/5).
- Appeared in all 32 games as a reserve; one of six players who appeared in every contest.
- Scored a season-high 18 points on 6-of-6 shooting from the floor at UNLV (1/26), becoming the
  fifth player in the Dutcher/Fisher era, and first since Zylan Cheatham (vs. Savannah State, 1128-16), to score at least 18 points without missed a shot from the field (previous four players:
  Cheatham, Aerick Sanders, Kyle Spain and Billy White).

## Trending

- For his career (68 games) has a 2.27:1 assist-to-turnover ratio.
- In his last 19 games, has averaged 10.4 points, 3.8 assists, 3.0 rebounds compared to 4.0 points, 2.3 assists and rebounds in his first 49 games as an Aztec.
- Has scored in double figures in eight of his last 12 and 11 of his last 19 games.
- Scored in double figures in back-to-back games to open the season. It was just the third time in his major college career that he has done it.
- Has played in every game of his major college career and has started in each of the last 36 games.

|                         | 2021 | -22 ( | SAME | -BY- | GAN | IE STAT | TIST | ICS |   |    |   |    |
|-------------------------|------|-------|------|------|-----|---------|------|-----|---|----|---|----|
| Opponent                | GS   | MP    | FG   | 3FG  | FT  | O-D-R   | PF   | TP  | Α | TO | s | В  |
| UC RIVERSIDE            | *    | 31    | 7-16 | 1-3  | 0-0 | 1-3-4   | 3    | 15  | 1 | 2  | 0 | 0  |
| at Brigham Young        | *    | 36    | 5-14 | 1-6  | 1-2 | 0-3-3   | 3    | 12  | 4 | 0  | 0 | 0  |
| ARIZONA STATE           | *    | 31    | 1-5  | 0-1  | 2-4 | 0-6-6   | 3    | 4   | 4 | 1  | 1 | 0  |
| UT ARLINGTON            | *    | 31    | 2-6  | 2-2  | 5-5 | 0-1-1   | 4    | -11 | 2 | 1  | 1 | 0  |
| vs. Georgetown          | *    | 35    | 3-9  | 1-3  | 0-2 | 0-1-1   | 2    | 7   | 8 | 1  | 3 | _1 |
| vs. Southern California | *    | 34    | 4-10 | 1-2  | 2-4 | 0-3-3   | 4    | -11 | 1 | 3  | 1 | 0  |
| LONG BEACH STATE        | *    | 24    | 7-9  | 1-1  | 1-2 | 0-1-1   | 2    | 16  | 5 | 2  | 2 | 0  |
| at Michigan             | *    | 37    | 2-9  | 0-2  | 3-4 | 1-4-5   | 4    | 7   | 2 | 2  | 2 | 0  |
| CAL STATE FULLERTON     |      |       |      |      |     |         |      |     |   |    |   |    |
| vs. Saint Mary's        |      |       |      |      |     |         |      |     |   |    |   | _  |
| UC SAN DIEGO            |      |       |      |      |     |         |      |     |   |    |   |    |
| SAN DIEGO CHRISTIAN     |      |       |      |      |     |         |      |     |   |    |   |    |
| at UNLV                 |      |       |      |      |     |         |      |     |   |    |   |    |
| FRESNO STATE            |      |       |      |      |     |         |      |     |   |    |   |    |
| NEVADA                  |      |       |      |      |     |         |      |     |   |    |   | _  |
| at Wyoming              |      |       |      |      |     |         |      |     |   |    |   |    |
| at New Mexico           |      |       |      |      |     |         |      |     |   |    |   |    |
| UNLV                    |      |       |      |      |     |         |      |     |   |    |   |    |
| BOISE STATE             |      |       |      |      |     |         |      |     |   |    |   |    |
| at Utah State           |      |       |      |      |     |         |      |     |   |    |   |    |
| NEW MEXICO              |      |       |      |      |     |         |      |     |   |    |   |    |
| at Colorado State       |      |       |      |      |     |         |      |     |   |    |   |    |
| at San Jose State       |      |       |      |      |     |         |      |     |   |    |   |    |
| AIR FORCE               |      |       |      |      |     |         |      |     |   |    |   | _  |
| UTAH STATE              |      |       |      |      |     |         |      |     |   |    |   | _  |
| at Fresno State         |      |       |      |      |     |         |      |     |   |    |   |    |
| at Boise State          |      |       |      |      |     |         |      |     |   |    |   |    |
| SAN JOSE STATE          |      |       |      |      |     |         |      |     |   |    |   |    |
| COLORADO STATE          |      |       |      |      |     |         |      |     |   |    |   |    |
| at Nevada               |      |       |      |      |     |         |      |     |   |    |   |    |
|                         |      |       |      |      |     |         |      |     |   |    |   |    |

(tray PULL-ee-um)

| MISCELLANEOUS STATS/SAN DIEGO STATE RECORD |                     |          |                 |          |  |  |  |  |  |  |  |
|--|---------------------|----------|-----------------|----------|--|--|--|--|--|--|--|
| 2021-<br>Category                          | ·22 Season<br>Games | SDSU W/L | Career<br>Games | SDSU W/L |  |  |  |  |  |  |  |
| Double-Figure Scoring                      | 5                   | 3-2      | 13              | 11-2     |  |  |  |  |  |  |  |
| 15-Point Games                             | 2                   | 2-0      | 6               | 6-0      |  |  |  |  |  |  |  |
| Led SDSU in Scoring                        | 2                   | 1-1      | 2               | 1-1      |  |  |  |  |  |  |  |
| Led SDSU in Rebounding                     | 0                   | 0-1      | 1               | 0-1      |  |  |  |  |  |  |  |
| Led SDSU in Assists                        | 5                   | 3-1      | 24              | 18-6     |  |  |  |  |  |  |  |
| Multiple Steals                            | 2                   | 2-0      | 16              | 14-2     |  |  |  |  |  |  |  |
| One Turnover or Less                       | 4                   | 3-2      | 48              | 40-8     |  |  |  |  |  |  |  |

| Consecutive Games        | Current | Long |
|--------------------------|---------|------|
| Consecutive Games Played | 68      | 68*  |
| Scoring A Point          | 22      | 22*  |
| One Turnover or Less     | -       | 8    |

<sup>\* -</sup> Denotes an active streak

## IN THE SDSU RECORD BOOK

## SINGLE SEASON

## Vict<u>ories</u>

No. 11 - 30 (2019-20)

## **PULLIAM CAREER STATISTICS**

| IOLL  | IAIII C | ANLLN JIF  | 11131163 |      |        |      |        |      |    |     |     |      |       |     |    |    |    |     |      |
|-------|---------|------------|----------|------|--------|------|--------|------|----|-----|-----|------|-------|-----|----|----|----|-----|------|
| Year  | G-GS    | MinAvg.    | FG-FGA   | Pct. | 3P-3PA | Pct. | FT-FTA | Pct. | OR | DR  | Reb | Avg. | PF-D  | AT  | TO | BS | ST | Pts | Avg. |
| 19-20 | 32-0    | 561-17.5   | 43-98    | .439 | 7-21   | .333 | 14-22  | .636 | 12 | 48  | 60  | 1.9  | 42-1  | 60  | 28 | 2  | 19 | 107 | 3.3  |
| 20-21 | 28-28   | 730-26.1   | 85-207   | .411 | 13-48  | .271 | 20-30  | .667 | 15 | 70  | 85  | 3.0  | 55-0  | 99  | 42 | 0  | 39 | 203 | 7.3  |
| 21-22 | 8-8     | 259-32.4   | 31-78    | .397 | 7-20   | .350 | 14-23  | .609 | 2  | 22  | 24  | 3.0  | 25-0  | 27  | 12 | 1  | 10 | 83  | 10.4 |
| TOTAL | 68-36   | 1.550-22.8 | 159-383  | .415 | 27-89  | .303 | 48-75  | .640 | 29 | 140 | 169 | 2.5  | 122-1 | 186 | 82 | 3  | 68 | 393 | 5.8  |

### Points

Season 16 vs. Georgetown (11/25/21) Career 16 vs. Georgetown (11/25/21)

### Rebounds

Season 4 vs. UT Arlington (11/20/21)
Career 5 vs. San Jose State (2/10/21)
5 vs. San Jose State (2/8/21)

### **Assists**

ason 3 vs. Long Beach State (11/30/21) 3 vs. Georgetown (11/25/21) 3 vs. UT Arlington (11/20/21)

3 vs. Arizona State (11/18/21)
Career 6 vs. Wyoming (1/28/21)

## Field Goals

Season 6 vs. Georgetown (11/25/21) Career 6 vs. Georgetown (11/25/21) 6 at Utah State (1/16/21)

## **Field Goals Attempted**

Season 14 vs. Southern California (11/26/21) Career 10 vs. Arizona State (11/18/21)

## **Three-Point Field Goals**

Season 3 vs. Georgetown (11/25/21)
Career 3 vs. Georgetown (11/25/21)

## **Three-Point FG Attempted**

Season 6 vs. Arizona State (11/18/21) Career 6 vs. Arizona State (11/18/21)

### Free Throws

Season 5 vs. UC Riverside (11/9/12) 5 vs. UC Riverside (11/9/12) 5 vs. Nevada (3/12/21)

## Free Throws Attempted

Season 6 vs. Arizona State (11/18/21) 6 vs. UC Riverside (11/9/12) Career 7 vs. Nevada (3/12/21) 7 at Fresno State (2/20/21)

## Steals

Season 3 vs. Long Beach State (11/30/21) 3 vs. Georgetown (11/25/21) 3 vs. UT Arlington (11/20/21) Career 5 at Utah State (1/16/21)

## **Blocked Shots**

| Season | 1 vs. Long Beach State (11/30/21) | Career | 1 vs. Long Beach State (11/30/21) | 1 vs. Pepperdine (12/6/20) |

## **Minutes Played**

Season 34:50 vs. Southern California (11/26/21) Career 30:00 vs. UT Arlington (11/20/21)



# 5 • LAMONT BUTLER

GUARD ◆ 6-2 ◆ 200 ◆ SOPHOMORE - 1L MORENO VALLEY, CALIF. (RIVERSIDE POLY HIGH)

2020-21 - Mountain West Scholar-Athlete, Academic All-Mountain West

2021-22 - Paycom Wooden Legacy All-Tournament Team

## **Rankings**

- NCAA No. 74 Steals per Game (2.00), No. 146 Total Steals (14)
- MW No. T-3 Steals (2.00/a)

## **Quick Hits**

- A physical point guard, who is equally comfortable getting to the rim, shooting from midrange or dishing the ball to his teammates.
- Rated a four-star recruit by ESPN and three-star talent by Rivals.com and 247Sports.com.
- Named one of the class of 2020's top-50 point guards nationally by ESPN (No. 30).
- Passed NBA Hall of Famer Reggie Miller as Poly's all-time leading scorer with more than 1,800-career points, shooting .432 (642-of-1,485) from the floor, with 559 assists and 271 steals.
- Earned inclusion on the Paycom Wooden Legacy all-tournament team where he averaged 12.5 points, 2.5 rebounds, 2.0 assists & had a 4.0:1 assist to turnover ratio.

### Season Highlights

- Equaled a career-high 5 FTs in the season-opener vs. UC Riverside (11/9).
- Scored a career-best 14 points vs. Arizona State (11/18), including a career-high 2 threes & 5 FTs in 28-50
- Played a career-high 30:00 & led the team w/ 3 steals vs. UT Arlington (11/20).
- Scored a career-best 16 points (6-of-6 FG & 3-of-3 3FG) vs. Georgetown in the semifinal of the
  Paycom Wooden Legacy (the first SDSU player in 26 seasons to post a perfect night shooting
  from the field with at least six field goal attempts and at least three three-point field goal
  attempts).
- Against Long Beach State reached double figure scoring for the third time this year (3-0) & eighth time as an Aztec (7-1).

## As a Freshman (2020-21 Season)

- Is the only player to compile at least 13 points & five steals off the bench (at Utah State on 1/16) for SDSU, regardless of class, in the last 25 years.
- Combine his 13 pts & 5 steals at Utah State & he is just the third San Diego State true freshman
  to have at least that many points and steals in a game since the start of the 1996-97 season
  (Kyle Spain & Richie Williams in 2005-06).
- Was the first Aztec true freshman to start back-to-back games since Nathan Mensah on March 15 & 16, 2019 and is just the third freshman in the previous four seasons to start a game for SDSU (Matt Mitchell & Nathan Mensah).

## **Trending**

- In the Wooden Legacy, shot .500 from the field (10-of-20), including .667 (4-of-6) from the bonus distance, while averaging 12.5 points, 2.5 rebounds, 2.0 assists and 2.0 steals.
- Has appeared in the first 35 games of his college career, including two starts in 2020-21 and five games this year before an injury vs. Long Beach State shelved him.
- The team is 28-7 in games in which he has played, and is 6-1 in his starts, where he is averaging 9.7 points, 2.9 rebounds & 2.7 assists.

|                         | 2021 | -22 ( | GAMI | E-BY- | GAN | AE STA | TIST | ICS |   |    |   |   |
|-------------------------|------|-------|------|-------|-----|--------|------|-----|---|----|---|---|
| Opponent                | GS   | MP    | FG   | 3FG   | FT  | O-D-R  | PF   | TP  | A | TO | s | В |
| UC RIVERSIDE            |      | 16    | 0-1  | 0-0   | 5-6 | 0-1-1  | 3    | 5   | 1 | 2  | 0 | 0 |
| at Brigham Young        |      | 13    | 2-5  | 0-1   | 0-1 | 0-1-1  | 5    | 4   | 0 | 2  | 2 | 0 |
| ARIZONA STATE           | *    | 29    | 4-10 | 2-6   | 4-6 | 0-3-3  | 2    | 14  | 3 | 3  | 2 | 0 |
| UT ARLINGTON            | *    | 30    | 3-7  | 1-2   | 2-3 | 0-4-4  | 2    | 9   | 3 | 5  | 3 | 0 |
| vs. Georgetown          | *    | 20    | 6-6  | 3-3   | 1-2 | 0-2-2  | 4    | 16  | 3 | 1  | 3 | 0 |
| vs. Southern California |      | 35    | 4-14 | 1-3   | 0-0 | 0-3-3  | 1    | 9   | 1 | 0  | 1 | 0 |
| LONG BEACH STATE        | *    | 25    | 3-5  | 1-2   | 4-4 | 0-1-1  | 1    | 11  | 3 | 3  | 3 | 1 |
| at Michigan             |      | INJ   |      |       |     |        |      |     |   |    |   |   |
| CAL STATE FULLERTON     |      |       |      |       |     |        |      |     |   |    |   |   |
| vs. Saint Mary's        |      |       |      |       |     |        |      |     |   |    |   |   |
| UC SAN DIEGO            |      |       |      |       |     |        |      |     |   |    |   |   |
| SAN DIEGO CHRISTIAN     |      |       |      |       |     |        |      |     |   |    |   |   |
| at UNLV                 |      |       |      |       |     |        |      |     |   |    |   |   |
| FRESNO STATE            |      |       |      |       |     |        |      |     |   |    |   |   |
| NEVADA                  |      |       |      |       |     |        |      |     |   |    |   |   |
| at Wyoming              |      |       |      |       |     |        |      |     |   |    |   |   |
| at New Mexico           |      |       |      |       |     |        |      |     |   |    |   |   |
| UNLV                    |      |       |      |       |     |        |      |     |   |    |   |   |
| BOISE STATE             |      |       |      |       |     |        |      |     |   |    |   |   |
| at Utah State           |      |       |      |       |     |        |      |     |   |    |   |   |
| NEW MEXICO              |      |       |      |       |     |        |      |     |   |    |   |   |
| at Colorado State       |      |       |      |       |     |        |      |     |   |    |   |   |
| at San Jose State       |      |       |      |       |     |        |      |     |   |    |   |   |
| AIR FORCE               |      |       |      |       |     |        |      |     |   |    |   |   |
| UTAH STATE              |      |       |      |       |     |        |      |     |   |    |   |   |
| at Fresno State         |      |       |      |       |     |        |      |     |   |    |   |   |
| at Boise State          |      |       |      |       |     |        |      |     |   |    |   |   |
| SAN JOSE STATE          |      |       |      |       |     |        |      |     |   |    |   |   |
| COLORADO STATE          |      |       |      |       |     |        |      |     |   |    |   |   |
| at Nevada               |      |       |      |       |     |        |      |     |   |    |   |   |
|                         |      |       |      |       |     |        |      |     |   |    |   |   |

| MISCELLANEOUS STATS/SDSU RECORD |                    |          |                 |          |  |  |  |  |  |  |  |  |
|---------------------------------|--------------------|----------|-----------------|----------|--|--|--|--|--|--|--|--|
| 2021-<br>Category               | 22 Season<br>Games | SDSU W/L | Career<br>Games | SDSU W/L |  |  |  |  |  |  |  |  |
| Double-Figure Scoring           | 3                  | 3-0      | 8               | 7-1      |  |  |  |  |  |  |  |  |
| Led SDSU in Scoring             | 1                  | 1-0      | 1               | 1-0      |  |  |  |  |  |  |  |  |
| Led SDSU in Rebounding          | 0                  | 0-0      | 0               | 0-0      |  |  |  |  |  |  |  |  |
| Led SDSU in Assists             | ]                  | 1-0      | 5               | 5-0      |  |  |  |  |  |  |  |  |
| Multiple Three-Pointers         | 2                  | 2-0      | 3               | 3-0      |  |  |  |  |  |  |  |  |
| One Turnover or Less            | 2                  | 1-1      | 23              | 20-3     |  |  |  |  |  |  |  |  |
|                                 |                    |          |                 |          |  |  |  |  |  |  |  |  |

| Consecutive Games        | Current | Lor |
|--------------------------|---------|-----|
| Consecutive Games Played | 35      | 3.  |
| Scoring A Point          | 11      | 1   |
| One Turnover or Less     | -       |     |

\* - Denotes an active streak

|      |    | 445555 |            |
|------|----|--------|------------|
| RHTI | FΚ | CVKEEK | STATISTICS |

| POIL  |      | KEEK SIAI | 131143 |      |        |      |        |      |    |    |     |      |      |    |    |    |    |     |      |
|-------|------|-----------|--------|------|--------|------|--------|------|----|----|-----|------|------|----|----|----|----|-----|------|
| Year  | G-GS | MinAvg.   | FG-FGA | Pct. | 3P-3PA | Pct. | FT-FTA | Pct. | OR | DR | Reb | Avg. | PF-D | AT | TO | BS | ST | Pts | Avg. |
| 20-21 | 28-2 | 347-12.4  | 40-101 | .396 | 9-31   | .290 | 32-48  | .667 | 5  | 43 | 48  | 1.7  | 49-1 | 43 | 35 | 1  | 24 | 121 | 4.3  |
| 21-22 | 7-5  | 168-24.0  | 22-48  | .458 | 8-17   | .471 | 16-22  | .727 | 0  | 15 | 15  | 2.1  | 18-1 | 14 | 16 | 1  | 14 | 68  | 9.7  |
| TOTAL | 35-7 | 515-14.7  | 62-149 | .416 | 17-48  | .354 | 48-70  | .686 | 5  | 58 | 63  | 1.8  | 67-2 | 57 | 51 | 2  | 38 | 189 | 5.4  |

### **Points**

Season 12 vs. Long Beach State (11/30/21) Career 13 at Air Force (1/22/21)

### Rebounds

Season 2 at Michigan (12/4/21) 2 vs. Long Beach State (11/30/21) 2 vs. UT Arlington (11/20/21)

Career 2 at Michigan (12/4/21) 2 vs. Long Beach State (11/30/21) 2 vs. UT Arlington (11/20/21)

## <u>Assists</u>

Season 1 vs. Long Beach State (11/30/21) 1 vs. Southern California (11/26/21) 1 at Brigham Young (11/12/21)

Career 2 at Air Force (1/22/21)

## Field Goals

Season 4 vs. Long Beach State (11/30/21)
Career 5 at Air Force (1/22/21)

## **Field Goals Attempted**

Season 9 vs. Long Beach State (11/30/21)
Career 9 vs. Long Beach State (11/30/21)
9 at Air Force (1/22/21)
9 vs. St. Kutherine (12/2/20)

## **Three-Point Field Goals**

Season 2 at Michigan (12/4/21) 2 vs. Long Beach State (11/30/21) Career 4 vs. St. Katherine (12/2/20)

## Three-Point FG Attempted

| Season | 7 vs. Long Beach State (11/30/21) | Career | 8 vs. St. Katherine (12/2/20)

## Free Throws

 Season
 2 vs. Long Beach State (11/30/21)

 Career
 2 vs. Long Beach State (11/30/21)

## **Free Throws Attempted**

| Season | 2 vs. Long Beach State (11/30/21) | Career | 2 vs. Long Beach State (11/30/21) |

## **Steals**

Season 1 at Michigan (12/4/21) 1 vs. Long Beach State (11/30/21) 1 at Brigham Young (11/12/21) 1 vs. UC Riverside (11/9/21) Career 2 at Air Force (1/24/21)

## **Blocked Shots**

Career

Season

Minutes Played

Season 21:03 vs. Long Beach State (11/30/21) Career 21:03 vs. Long Beach State (11/30/21)



# 10 • KEITH DINWIDDIE JR.

GUARD ● 6-0 ● 185 ● SOPHOMORE - SQ LOS ANGELES, CALIF. (FAIRFAX SENIOR HIGH)

## **Quick Hits**

- A shooting guard who can provide instant offense off the bench.
- Named a three-star recruit and one of the class of 2020's top-50 shooting guards nationally (No. 47) by Rivals.com.
- As a HS senior, he earned Western League Most Valuable Player honors as well as co-Player of the Year for both the All-City Open Division & All-CIF LA City Section.
- In two varsity seasons, as a junior and senior, his team went 53-8 overall, including 22-0 in Western League action which resulted in back-to-back league championships.
- As a junior, led his team to the Los Angeles City Section Open Division championship, the No. 5
  ranking in the state and No. 22 in the nation.

## **Season Highlights**

- Played 6 mins in the season opener vs. UC Riverside (11/9) and had one steal.
- Scored his first bucket of the campaign, a 3-pointer, at Brigham Young (11/12).
- Grabbed a career-high 2 rebounds vs. UT Arlington (11/20).
- Scored a season-high 12 points, one off his career best, vs. Long Beach State (11/30).
- Hit multiple 3-pointers in back-to-back games (vs. Long Beach State & at Michigan) for just the second time in his college career. (two in each game).

## As A Freshman (2020-21 Season)

- Made his college debut vs. UC Irvine (11/27) & knocked down two 3-ptrs in just over a
  minute
- Averaged 0.818 points per minutes played, which was tops on the squad.
- Averaged 32.7 points per 40 minutes played.

## Trending

- For his career 70.8 percent of his buckets are from the bonus distance (17-of-24) and 73.0
  percent of his shots (46-of-63) are from downtown.
- His .448 field goal & .455 3-point field goal percentages were the highest among scholarship freshmen last season.
   Has appeared in eight consecutive games to open the season, and including the NCAA tourna-
- nas appeared in eight consecutive games to open the season, and including the MCAA fournament last year, has appeared in nine straight games, a career-high.
   Has played double figure minutes in six of the last seven games, including the last five straight
- with a career-high 21:03 vs. Long Beach State (11/30).
- Per 40 minutes played, is averaging 17.9 points, 2.1 rebounds and 1.6 assists and 1.6 steals in 15 career games.
- In the last two games has averaged 10.0 points (7-of-17 FG, 41.2%), 2.0 rebounds, 1.0 steals and 0.5 assists.

|                         | 7071 | 22 ( | /41111 | וע  | UAII | IL JIA | 1131 | 103 |   |     |    |   |
|-------------------------|------|------|--------|-----|------|--------|------|-----|---|-----|----|---|
| Opponent                | GS   | MP   | FG     | 3FG | FT   | O-D-R  | PF   | TP  | Α | TO  | S  | В |
| UC RIVERSIDE            |      | 6    | 0-1    | 0-0 | 0-0  | 0-0-0  | 1    | 0   | 0 | 0   | 1  | 0 |
| at Brigham Young        |      | 11   | 1-4    | 1-4 | 0-0  | 0-0-0  | 0    | 3   | 1 | 0   | 1  | 0 |
| ARIZONA STATE           |      | 4    | 1-1    | 0-0 | 0-0  | 0-0-0  | 0    | 2   | 0 | 1   | 0  | 0 |
| UT ARLINGTON            |      | 12   | 1-3    | 1-2 | 0-0  | 0-2-2  | 0    | 3   | 0 | 0   | 0  | 0 |
| vs. Georgetown          |      | 18   | 1-3    | 1-1 | 0-0  | 0-0-0  | 2    | 3   | 0 | 1   | 0  | 0 |
| vs. Southern California |      | 20   | 0-5    | 0-4 | 0-0  | 0-0-0  | 2    | 0   | 1 | 1   | 0  | 0 |
| LONG BEACH STATE        |      | 21   | 4-9    | 2-7 | 2-2  | 0-2-2  | _1_  | 12  | 1 | 1   | 1  | 0 |
| at Michigan             |      | 14   | 3-8    | 2-6 | 0-0  | 0-2-2  | 2    | 8   | 0 | _1_ | 1_ | 0 |
| CAL STATE FULLERTON     |      |      |        |     |      |        |      |     |   |     |    | _ |
| vs. Saint Mary's        |      |      |        |     |      |        |      |     |   |     |    |   |
| UC SAN DIEGO            |      |      |        |     |      |        |      |     |   |     |    |   |
| SAN DIEGO CHRISTIAN     |      |      |        |     |      |        |      |     |   |     |    | _ |
| at UNLV                 |      |      |        |     |      |        |      |     |   |     |    | _ |
| FRESNO STATE            |      |      |        |     |      |        |      |     |   |     |    | _ |
| NEVADA                  |      |      |        |     |      |        |      |     |   |     |    |   |
| at Wyoming              |      |      |        |     |      |        |      |     |   |     |    |   |
| at New Mexico           |      |      |        |     |      |        |      |     |   |     |    | _ |
| UNLV                    |      |      |        |     |      |        |      |     |   |     |    | _ |
| BOISE STATE             |      |      |        |     |      |        |      |     |   |     |    | _ |
| at Utah State           |      |      |        |     |      |        |      |     |   |     |    |   |
| NEW MEXICO              |      |      |        |     |      |        |      |     |   |     |    |   |
| at Colorado State       |      |      |        |     |      |        |      |     |   |     |    | _ |
| at San Jose State       |      |      |        |     |      |        |      |     |   |     |    |   |
| AIR FORCE               |      |      |        |     |      |        |      |     |   |     |    | _ |
| UTAH STATE              |      |      |        |     |      |        |      |     |   |     |    |   |
| at Fresno State         |      |      |        |     |      |        |      |     |   |     |    |   |
| at Boise State          |      |      |        |     |      |        |      |     |   |     |    |   |
| SAN JOSE STATE          |      |      |        |     |      |        |      |     |   |     |    | _ |
| COLORADO STATE          |      |      |        |     |      |        |      |     |   |     |    | _ |
| at Nevada               |      |      |        |     |      |        |      |     |   |     |    |   |
|                         |      |      |        |     |      |        |      |     |   |     |    |   |

2021-22 GAME-BY-GAME STATISTICS

## MISCELLANEOUS STATS/SDSU RECORD

| 2021-                   | 22 Season |          | Career |          |
|-------------------------|-----------|----------|--------|----------|
| Category                | Games     | SDSU W/L | Games  | SDSU W/L |
| Double-Figure Scoring   | 1         | 1-0      | 3      | 3-0      |
|                         |           |          |        |          |
| Led SDSU in Scoring     | 0         | 0-0      | 0      | 0-0      |
| Led SDSU in Rebounding  | 0         | 0-0      | 0      | 0-0      |
| Led SDSU in Assists     | 0         | 0-0      | 0      | 0-0      |
| Multiple Three-Pointers | 2         | 1-1      | 5      | 4-1      |
| One Turnover or Less    | 8         | 5-3      | 15     | 11-4     |

| Consecutive Games        | Current | Lor |
|--------------------------|---------|-----|
| Consecutive Games Played | 9       | 9   |
| Scoring A Point          | 2       |     |
| One Turnover or Less     | 15      | 1:  |

\* - Denotes an active streak

## DINWIDDIE IR CARFER STATISTICS

| PIII  | IIPPIE | AIV. AUIVE | FIX SIVII | 21162 |        |      |        |       |     |    |     |      |      |    |    |    |    |     |      |
|-------|--------|------------|-----------|-------|--------|------|--------|-------|-----|----|-----|------|------|----|----|----|----|-----|------|
| Year  | G-GS   | MinAvg.    | FG-FGA    | Pct.  | 3P-3PA | Pct. | FT-FTA | Pct.  | OR  | DR | Reb | Avg. | PF-D | AT | TO | BS | ST | Pts | Avg. |
| 20-21 | 7-0    | 44-6.3     | 13-29     | .448  | 10-22  | .455 | 0-0    | .000  | 1   | 1  | 2   | 0.3  | 1-0  | 3  | 1  | 0  | 2  | 36  | 5.1  |
| 21-22 | 8-0    | 107-13.4   | 11-34     | .324  | 7-24   | .292 | 2-2    | 1.000 | 0   | 6  | 6   | 0.8  | 8-0  | 3  | 5  | 0  | 4  | 31  | 3.9  |
| TOTAL | 15-0   | 151-10.1   | 24-63     | .381  | 17-46  | .370 | 2-2    | 1.000 | - 1 | 7  | 8   | 0.5  | 9-0  | 6  | 6  | 0  | 6  | 67  | 4.5  |

## SEASON/CAREER HIGHS Season Career Rebounds Season Career **Assists** Season Career Field Goals Season Career Field Goals Attempted Career **Three-Point Field Goals** Season Career **Three-Point FG Attempted** Season Career Free Throws Season Career **Free Throws Attempted** Season **Steals** Season Career **Blocked Shots** Career **Minutes Played**

Career



# 11 • DEMARSHAY JOHNSON JR.

FORWARD ● 6-9 ● 225 ● FRESHMAN - HS RICHMOND, CALIF. (SALESIAN COLLEGE PREP)

## **Quick Hits**

- A 2021 graduate of Salesian College Prep in Richmond, Calif.
- A three-star recruit according to Rivals and 247Sports, who also had him rated as the No. 27
  center in the nation.
- In four seasons, he helped his team to a 101-12 record, including a 37-0 mark in Tri-County Athletic League (TCAL) play.
- The program won three TCAL championships and back-to-back (2017-18 & 2018-19) CIF North Coast Section Division III titles.
- As a sophomore earned honorable mention All-TCAL distinction as Salesian went 31-1, including 10-0 in league play.
- As a junior (2019-20) Salesian posted a 25-7 record, were TCAL champions with a 10-0 mark, and reached the semifinals of the CIF North Coast Section Open Division playoffs.
- In each of his first three years, Salesian finished the season nationally ranked No. 16 (2017-18),
   No. 14 (2018-19) and No. 31 (2019-20) according to maxpreps.com.

| 2021-22 GAME-BY-GAME STATISTICS |    |     |    |     |    |       |    |    |      |   |   |  |
|---------------------------------|----|-----|----|-----|----|-------|----|----|------|---|---|--|
| Opponent                        | GS | MP  | FG | 3FG | FT | O-D-R | PF | TP | A TO | s | В |  |
| UC RIVERSIDE                    |    | DNP |    |     |    |       |    |    |      |   |   |  |
| at Brigham Young                |    | DNP |    |     |    |       |    |    |      |   | _ |  |
| ARIZONA STATE                   |    | DNP |    |     |    |       |    |    |      |   | _ |  |
| UT ARLINGTON                    |    | DNP |    |     |    |       |    |    |      |   | _ |  |
| vs. Georgetown                  |    | DND |    |     |    |       |    |    |      |   |   |  |
| vs. Southern California         |    | DNP |    |     |    |       |    |    |      |   | _ |  |
| LONG BEACH STATE                |    | DNP |    |     |    |       |    |    |      |   | _ |  |
| at Michigan                     |    | DNP |    |     |    |       |    |    |      |   | _ |  |
| CAL STATE FULLERTON             |    |     |    |     |    |       |    |    |      |   | _ |  |
| vs. Saint Mary's                |    |     |    |     |    |       |    |    |      |   |   |  |
| UC SAN DIEGO                    |    |     |    |     |    |       |    |    |      |   | _ |  |
| SAN DIEGO CHRISTIAN             |    |     |    |     |    |       |    |    |      |   | _ |  |
| at UNLV                         |    |     |    |     |    |       |    |    |      |   | _ |  |
| FRESNO STATE                    |    |     |    |     |    |       |    |    |      |   | _ |  |
| NEVADA                          |    |     |    |     |    |       |    |    |      |   |   |  |
| at Wyoming                      |    |     |    |     |    |       |    |    |      |   | _ |  |
| at New Mexico                   |    |     |    |     |    |       |    |    |      |   | _ |  |
| UNLV                            |    |     |    |     |    |       |    |    |      |   | _ |  |
| BOISE STATE                     |    |     |    |     |    |       |    |    |      |   | _ |  |
| at Utah State                   |    |     |    |     |    |       |    |    |      |   |   |  |
| NEW MEXICO                      |    |     |    |     |    |       |    |    |      |   | _ |  |
| at Colorado State               |    |     |    |     |    |       |    |    |      |   | _ |  |
| at San Jose State               |    |     |    |     |    |       |    |    |      |   | _ |  |
| AIR FORCE                       |    |     |    |     |    |       |    |    |      |   | _ |  |
| UTAH STATE                      |    |     |    |     |    |       |    |    |      |   |   |  |
| at Fresno State                 |    |     |    |     |    |       |    |    |      |   | _ |  |
| at Boise State                  |    |     |    |     |    |       |    |    |      |   | _ |  |
| SAN JOSE STATE                  |    |     |    |     |    |       |    |    |      |   | _ |  |
| COLORADO STATE                  |    |     |    |     |    |       |    |    |      |   | _ |  |
| at Nevada                       |    |     |    |     |    |       |    |    |      |   |   |  |
|                                 |    |     |    |     |    |       |    |    |      |   |   |  |

| MISCELLANEOUS STATS/SAN DIEGO STATE RECORD |                       |          |       |          |  |  |  |  |  |  |  |  |  |
|--|-----------------------|----------|-------|----------|--|--|--|--|--|--|--|--|--|
| 2021-                                      | 2021-22 Season Career |          |       |          |  |  |  |  |  |  |  |  |  |
| Category                                   | Games                 | SDSU W/L | Games | SDSU W/L |  |  |  |  |  |  |  |  |  |
| Double-Figure Scoring                      | 0                     | 0-0      | 0     | 0-0      |  |  |  |  |  |  |  |  |  |
| 15-Point Games                             | 0                     | 0-0      | 0     | 0-0      |  |  |  |  |  |  |  |  |  |
| 20-Point Games                             | 0                     | 0-0      | 0     | 0-0      |  |  |  |  |  |  |  |  |  |
|  |                       |          |       |          |  |  |  |  |  |  |  |  |  |
| Led SDSU in Scoring                        | 0                     | 0-0      | 0     | 0-0      |  |  |  |  |  |  |  |  |  |
| Led SDSU in Rebounding                     | 0                     | 0-0      | 0     | 0-0      |  |  |  |  |  |  |  |  |  |
| Led SDSU in Assists                        | 0                     | 0-0      | 0     | 0-0      |  |  |  |  |  |  |  |  |  |
|  |                       |          |       |          |  |  |  |  |  |  |  |  |  |
| Multiple Steals                            | 0                     | 0-0      | 0     | 0-0      |  |  |  |  |  |  |  |  |  |
| One Turnover or Less                       | 0                     | 0-0      | 0     | 0-0      |  |  |  |  |  |  |  |  |  |
|  |                       |          |       |          |  |  |  |  |  |  |  |  |  |

| Consecutive Games        | Current | Long |
|--------------------------|---------|------|
| Double-Figure Scoring    | -       |      |
| Consecutive Games Played | -       |      |
| Without Fouling Out      | -       |      |
| With A Steal             | -       |      |
| One Turnover or Less     | -       |      |

<sup>\* -</sup> Denotes an active streak

## JOHNSON JR. CAREER STATISTICS

|       |      | ,,,,,,,,,,,,,,,,,,,,,,,,,,,,,,,,,,,,,,, |        |      |        |      |        |      |    |    |     |      |      |    |    |    |    |     |      |
|-------|------|---|--------|------|--------|------|--------|------|----|----|-----|------|------|----|----|----|----|-----|------|
| Year  | G-GS | MinAvg.                                 | FG-FGA | Pct. | 3P-3PA | Pct. | FT-FTA | Pct. | OR | DR | Reb | Avg. | PF-D | AT | TO | BS | ST | Pts | Avg. |
| 21-22 | 0-0  | 0-0.0                                   | 0-0    | .000 | 0-0    | .000 | 0-0    | .000 | 0  | 0  | 0   | 0.0  | 0-0  | 0  | 0  | 0  | 0  | 0   | 0.0  |

Points

Season

6 vs. Wyoming (1/30/21)

Rebounds

Season Career

2 at Air Force (1/24/21)

Assists

Season Career

Field Goals

Season

Career 2 vs. Wyoming (1/30/21)

2 at Air Force (1/24/21)

Field Goals Attempted

Season 3 vs. Long Beach State (11/30/21) Career 3 vs. Long Beach State (11/30/21) 3 at Air Force (1/24/21)

**Three-Point Field Goals** 

Season Career

**Three-Point FG Attempted** 

Season

Career 2 vs. Long Beach State (11/30/21)

Free Throws

Season

Career 2 vs. Wyoming (1/30/21)

Free Throws Attempted

Season

Career 2 vs. Wyoming (1/30/21) 2 at Air Force (1/24/21)

**Steals** 

Season

Season 1 vs. Long Beach State (11/30/21)

1 vs. Georgetown (11/25/21) Career 1 vs. Long Beach State (11/30/21)

1 vs. Georgetown (11/25/21)

**Blocked Shots** 

Career

**Minutes Played** 

Season 2:53 vs. Long Beach State (11/30/21) Career 3:44 vs. St. Katherine (12/2/20)



# 14 • CADE ALGER

FORWARD ● 6-9 ● 190 ● SOPHOMORE - SQ RIPON, CALIF. (RIPON CHRISTIAN HIGH/SEATTLE U)

2020-21 - Academic All-Mountain West

## **Quick Hits**

 A non-scholarship player whose .833 field goal percentage (5-of-6), without minimums applied, was the highest on the squad in 2020-21.

•

## **Season Highlights**

- Made his season debut vs. Georgetown (11/25) and picked up the first steal of his career.
- Played a season-best 2:53 vs. Long Beach State (11/30), where he matched his career-high with three shots.

## As a Sophomore (2021-22 Season)

• Made his season debut vs. Georgetown (11/25) where he picked up the first steal of his career.

## As a Redshirt Freshman (2020-21 Season)

- Made his collegiate debut vs. UC Irvine (11/27).
- Saw a season-high 3:44 of action vs. St. Katherine (12/2).
- Recorded his first collegiate points at Air Force (1/22).
- Scored four points and grabbed the first two rebounds of his career at Air Force (1/24).
- Went 2-of-2 from the floor & the line against Wyoming (1/30) to set a career-high w/ 6 pts.
- Scored in back-to-back games (at Air Force 1/22 & 1/24) for the first time in his college career.
- Five consecutive appearances (Jan. 22 at Air Force-to-Feb. 8 vs. San Jose State) are a career-high.

## As a Freshman at Seattle U (2019-20 Season)

• Utilized his redshirt season.

## High School

- A graduate of Ripon (Calif.) Christian High School.
- As a senior averaged 18.0 points, 13.2 rebounds and 3.0 assists (according to MaxPreps.com) and finished his career with more than 1,000 points.
- Led his team to a 20-11 record, 10-2 in Trans Valley League (TVL) play, and a berth in the CIF state tournament in 2018-19 and a two-time first-team All-TVL selection.
- In his senior year (2018-19) was named a first-team Front Row Preps All-Region and CalltiSports.
   com All-State performer as well as D5 Scholar Athlete of the Year.
- As a junior, led the team to the CIF Sac-Joaquin Division 6 Section championship, was named Modesto Bee All-District Team and earned the CIF Sac-Joaquin Sportsmanship Award.

| ZUZ1-ZZ GAME-BY-GAME STATISTICS |    |     |     |     |     |       |    |    |   |    |    |   |  |
|---------------------------------|----|-----|-----|-----|-----|-------|----|----|---|----|----|---|--|
| Opponent                        | GS | MP  | FG  | 3FG | FT  | O-D-R | PF | TP | Α | TO | S  | В |  |
| UC RIVERSIDE                    |    | DNP |     |     |     |       |    |    |   |    |    |   |  |
| at Brigham Young                |    | DNP |     |     |     |       |    |    |   |    |    |   |  |
| ARIZONA STATE                   |    | DNP |     |     |     |       |    |    |   |    |    |   |  |
| UT ARLINGTON                    |    | DNP |     |     |     |       |    |    |   |    |    |   |  |
| vs. Georgetown                  |    | 1   | 0-0 | 0-0 | 0-0 | 0-0-0 | 0  | 0  | 0 | 0  | 1_ | 0 |  |
| vs. Southern California         |    | DNP |     |     |     |       |    |    |   |    |    |   |  |
| LONG BEACH STATE                |    | 3   | 0-3 | 0-2 | 0-0 | 0-0-0 | 1  | 0  | 0 | 0  | 1_ | 0 |  |
| at Michigan                     |    | DNP |     |     |     |       |    |    |   |    |    | _ |  |
| CAL STATE FULLERTON             |    |     |     |     |     |       |    |    |   |    |    | _ |  |
| vs. Saint Mary's                |    |     |     |     |     |       |    |    |   |    |    | _ |  |
| UC SAN DIEGO                    |    |     |     |     |     |       |    |    |   |    |    | _ |  |
| SAN DIEGO CHRISTIAN             |    |     |     |     |     |       |    |    |   |    |    | _ |  |
| at UNLV                         |    |     |     |     |     |       |    |    |   |    |    |   |  |
| FRESNO STATE                    |    |     |     |     |     |       |    |    |   |    |    |   |  |
| NEVADA                          |    |     |     |     |     |       |    |    |   |    |    | _ |  |
| at Wyoming                      |    |     |     |     |     |       |    |    |   |    |    | _ |  |
| at New Mexico                   |    |     |     |     |     |       |    |    |   |    |    |   |  |
| UNLV                            |    |     |     |     |     |       |    |    |   |    |    |   |  |
| BOISE STATE                     |    |     |     |     |     |       |    |    |   |    |    | _ |  |
| at Utah State                   |    |     |     |     |     |       |    |    |   |    |    | _ |  |
| NEW MEXICO                      |    |     |     |     |     |       |    |    |   |    |    |   |  |
| at Colorado State               |    |     |     |     |     |       |    |    |   |    |    |   |  |
| at San Jose State               |    |     |     |     |     |       |    |    |   |    |    |   |  |
| AIR FORCE                       |    |     |     |     |     |       |    |    |   |    |    |   |  |
| UTAH STATE                      |    |     |     |     |     |       |    |    |   |    |    | _ |  |
| at Fresno State                 |    |     |     |     |     |       |    |    |   |    |    | _ |  |
| at Boise State                  |    |     |     |     |     |       |    |    |   |    |    |   |  |
| SAN JOSE STATE                  |    |     |     |     |     |       |    |    |   |    |    |   |  |
| COLORADO STATE                  |    |     |     |     |     |       |    |    |   |    |    | _ |  |
| at Nevada                       |    |     |     |     |     |       |    |    |   |    |    | _ |  |
|                                 |    |     |     |     |     |       |    |    |   |    |    |   |  |

2021 22 CAME DV CAME CTATISTICS

(AL-jer)

| MISCELLANEOUS            | STATS/SA  | N DIEGO STAT | TE RECORD |          |
|--------------------------|-----------|--------------|-----------|----------|
| 2020-2                   | 21 Season |              | Career    |          |
| Category                 | Games     | SDSU W/L     | Games     | SDSU W/L |
| Double-Figure Scoring    | 0         | 0-0          | 0         | 0-0      |
| 15-Point Games           | 0         | 0-0          | 0         | 0-0      |
|                          |           |              |           |          |
| Led SDSU in Scoring      | 0         | 0-0          | 0         | 0-0      |
| Led SDSU in Rebounding   | 0         | 0-0          | 0         | 0-0      |
| Led SDSU in Assists      | 0         | 0-0          | 0         | 0-0      |
|                          |           |              |           |          |
| Multiple Three-Pointers  | 0         | 0-0          | 0         | 0-0      |
| One Turnover or Less     | 2         | 2-0          | 10        | 9-1      |
|                          |           |              |           |          |
| Consecutive Games        | Current   | Long         |           |          |
| Consecutive Games Played | 1         | 5            |           |          |
| Without Fouling Out      | 10        | 10*          |           |          |
| Scoring A Point          |           | 2            |           |          |
|                          |           |              |           |          |

At Least One Three-Pointer
One Turnover or Less
\* - Denotes an active streak

**ALGER CAREER STATISTICS** 

| ALVL  | IV AVIV | LLIX JIAII | <u> </u> |      |        |      |        |      |    |    |     |      |      |    |    |    |    |     |      |
|-------|---------|------------|----------|------|--------|------|--------|------|----|----|-----|------|------|----|----|----|----|-----|------|
| Year  | G-GS    | MinAvg.    | FG-FGA   | Pct. | 3P-3PA | Pct. | FT-FTA | Pct. | OR | DR | Reb | Avg. | PF-D | AT | TO | BS | ST | Pts | Avg. |
| 20-21 | 8-0     | 17-2.1     | 5-6      | .833 | 0-0    | .000 | 3-5    | .600 | 2  | 0  | 2   | 0.3  | 1-0  | 0  | 1  | 0  | 0  | 13  | 1.6  |
| 21-22 | 2-0     | 4-2.0      | 0-3      | .000 | 0-2    | .000 | 0-0    | .000 | 0  | 0  | 0   | 0.0  | 1-0  | 0  | 0  | 0  | 2  | 0   | 0.0  |
| TOTAL | 10-0    | 21-2.1     | 5-9      | .556 | 0-2    | .000 | 3-5    | .600 | 2  | 0  | 2   | 0.2  | 2-0  | 0  | 1  | 0  | 2  | 13  | 1.3  |

7 at Michigan (12/4/21) 7 vs. Long Beach State (11/30/21) 23 at Fordham (1/27/21)\* Career

### Rebounds

6 vs. UC Riverside (11/9/21) Career 6 vs. UC Riverside (11/9/21)

6 vs. Rhode Island (2/27/21)\*

## <u>Assists</u>

1 vs. Long Beach State (11/30/21) 1 vs. UT Arlington (11/20/21) 5 vs. Rhode Island (2/27/21)\* Career

## Field Goals

2 at Michigan (12/4/21) 2 vs. Long Beach State (11/30/21) Career 8 at Fordham (1/27/21)\*

**Field Goals Attempted** 

7 vs. Long Beach State (11/30/21) Season Career 15 at Fordham (1/27/21)\*

## **Three-Point Field Goals**

Season 1 at Michigan (12/4/21) 1 vs. Long Beach State (11/30/21) 7 at Fordham (1/27/21)\* Career

## <u>Three-Point FG Attempted</u>

3 vs. Long Beach State (11/30/21) Career 11 at Fordham (1/27/21)\*

## Free Throws

4 vs. UC Riverside (11/9/21) Season Career 8 vs. Rhode Island (2/27/21)\*

## **Free Throws Attempted**

5 vs. UC Riverside (11/9/21) Season 9 vs. Rhode Island (2/27/21)\* Career

## **Steals**

1 vs. Long Beach State (11/30/21)

1 vs. Arizona State (11/18/21)

3 vs. Richmond (3/4/21)\* Career

## **Blocked Shots**

2 vs. Long Beach State (11/30/21) Season 3 vs. Rhode Island (2/27/21)\* Career

## Minutes Played

18:19 vs. Long Beach State (11/30/21) Season Career 34 vs. Rhode Island (2/27/21)\*

\* - at Duquesne



# 20 ● CHAD BAKER-MAZARA

GUARD • 6-7 • 190 • SOPHOMORE - TR SANTO DOMINGO, DOMINICAN REPUBLIC (SPIRE ACADEMY (OHIO)/DUQUESNE)

## **Quick Hits**

- One of 15 players nationally to average 15.6 points, 4.7 rebounds, 1.9 assists, 1.6 steals and 1.4 blocks per 40 minutes played, 1-of-4 to return this season and the only underclassman in
- His 41.7 percent from the bonus distance last year was the second highest for a freshman in Duquesne history, led the team, and would have ranked No. 4 on SDSU's Division I freshman
- One of two players in the nation last year to go at least 5-of-5 from distance, dish out at least five assists and nab at least three steals in a game. Baker-Mazara did it against Rhode Island
- Is believed to be the first Aztecs basketball player to hail from the Dominican Republic.

## Season Highlights

- Made his Aztec debut vs. UC Riverside (11/9) where he equaled his career-best w/ 6 rebs.
- Against UT Arlington (11/20), picked up his first assist as an Aztec.
- Recorded season-bests in points (7), 3-pointers (1), minutes (18) & blocks (2) vs. Long Beach
- Matched his season bests w/7 points & one 3-pointer at Michigan (12/4).

## As a Freshman at Duquesne (2020-21 Season)

A-10 Rankings: 3rd in 3-point field goal percentage. 11th in blocked shots NCAA Rankings: 268 in blocked shots per game

- Has scored 14 of his 28 points on the season in the last two contest
- Per 40 minutes played this season is averaging 11.7 points, 6.7 rebounds, 2.8 blocks and 1.1 steals and assists.
- Has appeared in the scoring column in 20 of his 23 career games, including six of eight games as an Aztec.

|                         | ZUZ I | -22 t | AM  | t-RJ- | GΑN | NE SIA | 1121 | IC |     |     |   |    |
|-------------------------|-------|-------|-----|-------|-----|--------|------|----|-----|-----|---|----|
| Opponent                | GS    | MP    | FG  | 3FG   | FT  | O-D-R  | PF   | TP | Α   | TO  | S | В  |
| UC RIVERSIDE            |       | 14    | 1-4 | 0-1   | 4-5 | 0-6-6  | 0    | 6  | 0   | 0   | 0 | 1  |
| at Brigham Young        |       | 7     | 1-5 | 0-2   | 0-0 | 0-1-1  | 2    | 2  | 0   | 1   | 0 | 0  |
| ARIZONA STATE           |       | 11    | 1-4 | 0-1   | 2-2 | 1-1-2  | _1_  | 4  | 0   | 0   | 1 | _1 |
| UT ARLINGTON            |       | 10    | 0-3 | 0-1   | 2-2 | 0-0-0  | 2    | 2  | 1   | 1   | 0 | 1  |
| vs. Georgetown          |       | 6     | 0-1 | 0-0   | 0-0 | 0-1-1  | 0    | 0  | 0   | 0   | 0 | 0  |
| vs. Southern California |       | 6     | 0-1 | 0-1   | 0-0 | 0-0-0  | _1_  | 0  | 0   | 0   | 0 | 0  |
| LONG BEACH STATE        |       | 18    | 2-7 | 1-3   | 2-2 | 0-2-2  | 0    | 7  | _1_ | _1_ | 1 | 2  |
| at Michigan             |       | 8     | 2-4 | 1-2   | 2-2 | 0-1-1  | _1_  |    | 0   | 0   | 0 | 0  |
| CAL STATE FULLERTON     |       |       |     |       |     |        |      |    |     |     |   |    |
| vs. Saint Mary's        |       |       |     |       |     |        |      |    |     |     |   |    |
| UC SAN DIEGO            |       |       |     |       |     |        |      |    |     |     |   |    |
| SAN DIEGO CHRISTIAN     |       |       |     |       |     |        |      |    |     |     |   |    |
| at UNLV                 |       |       |     |       |     |        |      |    |     |     |   |    |
| FRESNO STATE            |       |       |     |       |     |        |      |    |     |     |   |    |
| NEVADA                  |       |       |     |       |     |        |      |    |     |     |   |    |
| at Wyoming              |       |       |     |       |     |        |      |    |     |     |   |    |
| at New Mexico           |       |       |     |       |     |        |      |    |     |     |   | _  |
| UNLV                    |       |       |     |       |     |        |      |    |     |     |   |    |
| BOISE STATE             |       |       |     |       |     |        |      |    |     |     |   |    |
| at Utah State           |       |       |     |       |     |        |      |    |     |     |   |    |
| NEW MEXICO              |       |       |     |       |     |        |      |    |     |     |   |    |
| at Colorado State       |       |       |     |       |     |        |      |    |     |     |   | _  |
| at San Jose State       |       |       |     |       |     |        |      |    |     |     |   |    |
| AIR FORCE               |       |       |     |       |     |        |      |    |     |     |   |    |
| UTAH STATE              |       |       |     |       |     |        |      |    |     |     |   |    |
| at Fresno State         |       |       |     |       |     |        |      |    |     |     |   |    |
| at Boise State          |       |       |     |       |     |        |      |    |     |     |   | _  |
| SAN JOSE STATE          |       |       |     |       |     |        |      |    |     |     |   |    |
| COLORADO STATE          |       |       |     |       |     |        |      |    |     |     |   |    |
| at Nevada               |       |       |     |       |     |        |      |    |     |     |   |    |
|                         |       |       |     |       |     |        |      |    |     |     |   |    |

2021 22 CAME BY CAME CTATICTICS

(MUH-zar-uh)

## MISCELLANEOUS STATS/SAN DIEGO STATE & DUQUESNE RECORD

| 2021                    | -22 Season |          | Career |               |
|-------------------------|------------|----------|--------|---------------|
| Category                | Games      | SDSU W/L | Games  | SDSU & DU W/L |
| Double-Figure Scoring   | 0          | 0-0      | 5      | 4-1           |
| 15-Point Games          | 0          | 0-0      | 4      | 4-0           |
| Led SDSU in Scoring     | 0          | 0-0      | 3      | 3-0           |
| Led SDSU in Rebounding  | 0          | 0-0      | 0      | 0-0           |
| Led SDSU in Assists     | 0          | 0-0      | 1_     | 1-0           |
| Multiple Three-Pointers | 0          | 0-0      | 6      | 4-2           |
| One Turnover or Less    | 7          | 4-3      | 19     | 9-10          |

| Consecutive Games          | Current | Lone |
|----------------------------|---------|------|
| Consecutive Games Played   | 11      | 11   |
| Without Fouling Out        | 10      | 10   |
| Scoring A Point            | 2       | 10   |
| At Least One Three-Pointer | 2       |      |
| One Turneyer or Less       | 8       | - 1  |

| BAKER-MAZARA CAREER STATISTICS *-at L |       |          |        |      |        |      |        |      |    |    |     |      | at Duquesi | ne |    |    |    |     |      |
|---------------------------------------|-------|----------|--------|------|--------|------|--------|------|----|----|-----|------|------------|----|----|----|----|-----|------|
| Year                                  | G-GS  | MinAvg.  | FG-FGA | Pct. | 3P-3PA | Pct. | FT-FTA | Pct. | OR | DR | Reb | Avg. | PF-D       | AT | TO | BS | ST | Pts | Avg. |
| 20-21*                                | 15-13 | 366-24.4 | 46-105 | .438 | 25-60  | .417 | 26-32  | .813 | 10 | 33 | 43  | 2.9  | 45-4       | 17 | 13 | 13 | 15 | 143 | 9.5  |
| 21-22                                 | 8-0   | 81-10.1  | 7-29   | .241 | 2-11   | .182 | 12-13  | .923 | 1  | 12 | 13  | 1.6  | 7-0        | 2  | 3  | 5  | 2  | 28  | 3.5  |
| TOTAL                                 | 22-12 | AA6-10 A | E2 124 | 204  | 97 71  | 200  | 20 45  | 0//  | 11 | AE | E 4 | 9.4  | EQ 4       | 10 | 14 | 10 | 17 | 171 | 7.4  |

Season

Career 2 vs. San Jose State (2/8/21)

2 vs. Texas Southern (11/5/19)

## Rebounds

1 vs. San Jose State (2/8/21)

1 vs. UC Irvine (11/27/20)

## **Assists**

Season Career

1 vs. Wyoming (1/30/21)

1 at Air Force (1/22/21)

1 vs. St. Katherine (12/2/20)

1 vs. New Mexico (2/11/20)

1 vs. Cal Poly (12/28/19)

### **Field Goals**

Season

Career

1 vs. San Jose State (2/8/21) 1 vs. Wyoming (1/28/21)

1 vs. Texas Southern (11/5/19)

## **Field Goals Attempted**

1 vs. Long Beach State (11/30/21)

1 vs. Georgetown (11/25/21)

2 vs. San Diego Christian (12/18/19)

2 vs. Texas Southern (11/5/19)

## **Three-Point Field Goals**

Season Career

## **Three-Point FG Attempted**

Season

1 vs. San Diego Christian (12/18/19) Career

## **Free Throws**

Season

Career 1 vs. Cal Poly (12/28/19)

## **Free Throws Attempted**

Season

Career 2 vs. Cal Poly (12/28/19)

## <u>Steals</u>

Season Career

1 vs. San Jose State (2/8/21) 1 vs. Wyoming (1/30/21) 1 at Air Force (1/22/21) 1 vs. Texas Southern (11/5/19)

## **Blocked Shots**

Career

## **Minutes Played**

2:53 vs. Long Beach State (11/30/21) Season 4 vs. San Diego Christian (12/18/19)



# 21 • JARED BARNETT

GUARD • 6-1 • 145 • JUNIOR - SQ PLAYA VISTA, CALIF. (WESTCHESTER HIGH)

2020-21 - Mountain West Scholar-Athlete, Academic All-Mountain West

## **Quick Hits**

A non-scholarship player who has appeared in 20 games in two-plus seasons as an Aztec.

- Made his season debut vs. Georgetown (11/25) and attempted his first shot of the campaign.
- Played a season-best 2:53 vs. Long Beach State (11/30).

## As a Junior (2021-22 Season)

Made his season debut vs. Georgetown (11/25) where he attempted his first shot of the campaign.

## As A Sophomore (2020-21 Season)

- Made his season debut vs. UC Irvine (11/27) and grabbed his first collegiate rebound.
- In a season-high 3:44 vs. St. Katherine (12/2) picked up his first assist and attempted his first
- Scored vs. Wyoming (1/28) & vs. San Jose State (2/8).

## As A Freshman (2019-20 Season)

- Made his collegiate debut vs. Texas Southern (11/5).
- Bucket came vs. Texas Southern where he also picked up his steal.

- A 2019 graduate of Westchester High School in Los Angeles, Calif.
- Earned second-team All-Western League honors as a senior after averaging 13.0 points, 6.0 assists and 3.0 rebounds per game.

| UC RIVERSIDE  |                  | 2021 | -22 ( | SAMI | E-BY- | GAN | NE STA | TIST | ICS |   |    |   |   |
|---|------------------|------|-------|------|-------|-----|--------|------|-----|---|----|---|---|
| at Brigham Young DNP  ARIZONA STATE DNP  UT ARLINGTON DNP  ys. Georgetown 1 0-1 0-0 0-0 0-0-0 0 0 0 0 0  LONG BEACH STATE DNP  LONG BEACH STATE 3 0-1 0-0 0-0 0-0-0 0 0 0 0 0   | Opponent         | GS   | MP    | FG   | 3FG   | FT  | O-D-R  | PF   | TP  | Α | TO | s | В |
| ARIZONA STATE   DNP   |                  |      | DNP   |      |       |     |        |      |     |   |    |   |   |
| UT ARLINGTON         DNP           vs. Georgetown         1         0-1         0-0         0-0-0         0 | at Brigham Young |      | DNP   |      |       |     |        |      |     |   |    |   |   |
| vs. Georgetown         1         0-1         0-0         0-0         0-0-0         0         0         0         0           vs. Southern Colifornia         DNP           LONG BEACH STATE         3         0-1         0-0         0-0         0-0         0         0         0         0   | ARIZONA STATE    |      | DNP   |      |       |     |        |      |     |   |    |   |   |
| vs. Southern California DNP LONG BEACH STATE 3 0-1 0-0 0-0 0-0-0 0 0 0 0  | UT ARLINGTON     |      | DNP   |      |       |     |        |      |     |   |    |   |   |
| LONG BEACH STATE 3 0-1 0-0 0-0 0-0-0 0 0 0 0  |                  |      |       | 0-1  | 0-0   | 0-0 | 0-0-0  | 0    | 0   | 0 | 0  | 0 | 0 |
|   |                  |      |       |      |       |     |        |      |     |   |    |   |   |
| at Michigan DMP   |                  |      |       | 0-1  | 0-0   | 0-0 | 0-0-0  | 0    | 0   | 0 | 0  | 0 | 0 |
|   | at Michigan      |      | DNP   |      |       |     |        |      |     |   |    |   |   |
| CAL STATE FULLERTON   |                  |      |       |      |       |     |        |      |     |   |    |   |   |
| vs. Saint Mary's  |                  |      |       |      |       |     |        |      |     |   |    |   |   |
| UC SAN DIEGO  |                  |      |       |      |       |     |        |      |     |   |    |   |   |
| SAN DIEGO CHRISTIAN   |                  |      |       |      |       |     |        |      |     |   |    |   |   |
| at UNLV   |                  |      |       |      |       |     |        |      |     |   |    |   |   |
| FRESNO STATE  |                  |      |       |      |       |     |        |      |     |   |    |   |   |
| <u>NEVADA</u>   |                  |      |       |      |       |     |        |      |     |   |    |   |   |
| at Wyoming  |                  |      |       |      |       |     |        |      |     |   |    |   |   |
| at New Mexico   |                  |      |       |      |       |     |        |      |     |   |    |   |   |
| UNLV  |                  |      |       |      |       |     |        |      |     |   |    |   |   |
| BOISE STATE   |                  |      |       |      |       |     |        |      |     |   |    |   |   |
| at Utah State   |                  |      |       |      |       |     |        |      |     |   |    |   |   |
| NEW MEXICO  |                  |      |       |      |       |     |        |      |     |   |    |   |   |
| at Colorado State   |                  |      |       |      |       |     |        |      |     |   |    |   |   |
| at San Jose State   |                  |      |       |      |       |     |        |      |     |   |    |   |   |
| <u>AIR FORCE</u>  |                  |      |       |      |       |     |        |      |     |   |    |   |   |
| <u>utah state</u>   |                  |      |       |      |       |     |        |      |     |   |    |   |   |
| at Fresno State   |                  |      |       |      |       |     |        |      |     |   |    |   |   |
| at Boise State  |                  |      |       |      |       |     |        |      |     |   |    |   |   |
| SAN JOSE STATE  |                  |      |       |      |       |     |        |      |     |   |    |   |   |
| COLORADO STATE  |                  |      |       |      |       |     |        |      |     |   |    |   |   |
| at Nevada   | at Nevada        |      |       |      |       |     |        |      |     |   |    |   |   |

| 2020-                      | 21 Season |          | Career |          |
|----------------------------|-----------|----------|--------|----------|
| Category                   | Games     | SDSU W/L | Games  | SDSU W/L |
| Double-Figure Scoring      | 0         | 0-0      | 0      | 0-0      |
| 15-Point Games             | 0         | 0-0      | 0      | 0-0      |
| Led SDSU in Scoring        | 0         | 0-0      | 0      | 0-0      |
| Led SDSU in Rebounding     | 0         | 0-0      | 0      | 0-0      |
| Led SDSU in Assists        | 0         | 0-0      | 0      | 0-0      |
| Multiple Three-Pointers    | 0         | 0-0      | 0      | 0-0      |
| One Turnover or Less       | 2         | 2-0      | 20     | 19-1     |
| Consecutive Games          | Current   | Long     |        |          |
| Consecutive Games Played   | 1         | 5        |        |          |
| Without Fouling Out        | 20        | 20*      |        |          |
| Scoring A Point            |           | 1        |        |          |
| At Least One Three-Pointer | -         | <u>-</u> |        |          |
| One Turnover or Less       | 20        | 20*      |        |          |

## **BARNETT CARFFR STATISTICS**

| PAINI | APII A | AILEEL SIF | 11131163 |      |        |      |        |      |    |    |     |      |      |    |    |    |    |     |      |
|-------|--------|------------|----------|------|--------|------|--------|------|----|----|-----|------|------|----|----|----|----|-----|------|
| Year  | G-GS   | MinAvg.    | FG-FGA   | Pct. | 3P-3PA | Pct. | FT-FTA | Pct. | OR | DR | Reb | Avg. | PF-D | AT | TO | BS | ST | Pts | Avg. |
| 19-20 | 10-0   | 16-1.6     | 1-6      | .167 | 0-1    | .000 | 1-2    | .500 | 0  | 0  | 0   | 0.0  | 5-0  | 2  | 2  | 0  | 1  | 3   | 0.3  |
| 20-21 | 8-0    | 17-2.1     | 2-3      | .667 | 0-0    | .000 | 0-0    | .000 | 0  | 2  | 2   | 0.3  | 1-0  | 4  | 3  | 0  | 3  | 4   | 0.5  |
| 21-22 | 2-0    | 4-2.0      | 0-2      | .000 | 0-0    | .000 | 0-0    | .000 | 0  | 0  | 0   | 0.0  | 0-0  | 0  | 0  | 0  | 0  | 0   | 0.0  |
| TOTAL | 20-0   | 37-1 9     | 3-11     | 273  | 0-1    | 000  | 1-2    | 500  | 0  | 2  | 2   | 0.1  | 6-0  | 6  | 5  | 0  | 4  | 7   | 0.4  |

Points

Season 8 vs. Georgetown (11/25/21)
Career 25 at Pepperdine (1/25/20)\*

Rebounds

Season 4 vs. Long Beach State (11/30/21) Career 11 vs. Santa Clara (2/15/18)\*

<u>Assists</u>

Season Career

2 vs. Pacific (1/16/20)\* 2 vs. Grambling (12/15/18)\*

**Field Goals** 

Season 4 vs. Georgetown (11/25/21)
Career 9 at Pepperdine (1/25/20)\*
9 vs. Maine (11/16/19)\*

Field Goals Attempted

Season 7 vs. Georgetown (11/25/21) Career 12 at Pepperdine (1/25/20)\*

**Three-Point Field Goals** 

Season

Career 1 at San Francisco (2/27/20)\* 1 at Pepperdine (1/25/20)\* 1 vs. Pepperdine (2/1/18)\*

**Three-Point FG Attempted** 

Season 1 vs. UC Riverside (11/9/21)
Career 1 vs. UC Riverside (11/9/21)
1 vs. Santa Clara (3/5/20)\*
1 at San Francisco (2/27/20)\*
1 at Pepperdine (1/25/20)\*
1 vs. Pepperdine (2/1/18)\*
1 at San Diego (1/18/18)\*
1 vs. Oklahoma (11/24/17)\*
1 vs. Walla Walla (11/14/17)\*

## **Free Throws**

Season 1 vs. Long Beach State (11/30/21)
1 at Brigham Young (11/12/21)
1 vs. UC Riverside (11/9/21)
Career 6 at Pepperdine (1/25/20)\*
6 at San Diego (2/21/19)\*

Free Throws Attempted

Season 2 vs. Long Beach State (11/30/21) 2 at Brigham Young (11/12/21) 2 vs. UC Riverside (11/9/21) Career 12 vs. Florida A&M (12/16/19)\*

Steals

Season Career

4 vs. Ball State (12/25/19)\*

**Blocked Shots** 

Season 1 vs. Long Beach State (11/30/21) 1 vs. UC Riverside (11/9/21) Career 4 at Saint Mary's (1/30/20)\* 4 at Santa Clara (1/6/18)\*

Minutes Played

Season 11:19 vs. Georgetown (11/25/21)
Career 38 at Santa Clara (1/6/18)\*

\* - at Portland



# 22 • TAHIROU DIABATE

FORWARD • 6-9 • 225 • SENIOR - TR (tuh-HERO DEE-uh-BOT-aye)
BAMAKO, MALI (TEIKYO NAGAOKA HIGH (NIIGATA, JAPAN)/PORTLAND)

## **Quick Hits**

- A transfer who is immediately available and has one year of eligibility remaining.
- Opted out of the 2020-21 season.
- Has appeared in the scoring column in 92-of-99 career games & 66 of the last 69 games in which he has competed
- Speaks five languages: Bambara (native language of Mali), English, French, Spanish and Japanese.

### Season Highlights

- Made his Aztec debut vs. UC Riverside (11/9) with a block, two boards and one point.
- Versus Georgetown (11/25), had his best outing as an Aztec with 8 pts (4-of-7 FG) & 3 rebs (2 on the offensive glass) in 11 mins.
- Grabbed a season-high four rebounds vs. Long Beach State (11/30).

## As A Senior at Portland (2020-21 Season)

Did not compete.

## As A Junior at Portland (2019-20 Season)

WCC Rankings: No. 7 in offensive rebounds, No. 8 in blocks, No. 17 in rebounds

- A starter in all 31 games in which he appeared.
- Shot .500+ in 23 games, including a streak of 15 games from: at San Jose State (11/10)-to-vs.
   San Francisco (1/4).
- Led the team in offensive boards and ranked No. 2 in FG%, blocks, rebounds, defensive boards, FTA. FTM & FGM.

## As A Sophomore at Portland (2018-19 Season)

WCC Rankings: No. 13 in blocks

- Led the team with a .544 FG% and ranked No. 2 in offensive rebounds & blocks.
- Ranked in the top-5 on the squad in steals, rebounds, points, FGA, FGM, FTM.

## As A Freshman at Portland (2017-18 Season)

WCC Rankings: No. T-11 in blocks

- Made his collegiate debut vs. Portland State (11/11).
- Reached double figure scoring eight times, including a season-high 19 points vs. Pepperdine (2/1).

| Opponent                | GS | MP   | FG  | 3FG | FT  | O-D-R | PF  | TP  | Α | TO  | S | В  |
|-------------------------|----|------|-----|-----|-----|-------|-----|-----|---|-----|---|----|
| UC RIVERSIDE            |    | 10   | 0-1 | 0-1 | 1-2 | 0-2-2 | 1   | 1   | 0 | 0   | 0 | 1  |
| at Brigham Young        |    | 10   | 0-1 | 0-0 | 1-2 | 0-3-3 | 1   | - 1 | 0 | 0   | 0 | 0  |
| ARIZONA STATE           |    | 4    | 0-2 | 0-0 | 0-0 | 0-0-0 | _1_ | 0   | 0 | 0   | 0 | 0  |
| UT ARLINGTON            |    | DNP  |     |     |     |       |     |     |   |     |   |    |
| vs. Georgetown          |    | - 11 | 4-7 | 0-0 | 0-0 | 2-1-3 | 2   | 8   | 0 | _1_ | 0 | 0  |
| vs. Southern California |    | 3    | 0-0 | 0-0 | 0-0 | 0-1-1 | 1   | 0   | 0 | 1   | 0 | 0  |
| LONG BEACH STATE        |    | 10   | 1-4 | 0-0 | 1-2 | 2-2-4 | _1_ | 3   | 0 | 0   | 0 | _1 |
| at Michigan             |    | DNT  |     |     |     |       |     |     |   |     |   |    |
| CAL STATE FULLERTON     |    |      |     |     |     |       |     |     |   |     |   |    |
| vs. Saint Mary's        |    |      |     |     |     |       |     |     |   |     |   |    |
| UC SAN DIEGO            |    |      |     |     |     |       |     |     |   |     |   |    |
| SAN DIEGO CHRISTIAN     |    |      |     |     |     |       |     |     |   |     |   |    |
| at UNLV                 |    |      |     |     |     |       |     |     |   |     |   |    |
| FRESNO STATE            |    |      |     |     |     |       |     |     |   |     |   |    |
| NEVADA                  |    |      |     |     |     |       |     |     |   |     |   |    |
| at Wyoming              |    |      |     |     |     |       |     |     |   |     |   |    |
| at New Mexico           |    |      |     |     |     |       |     |     |   |     |   |    |
| UNLV                    |    |      |     |     |     |       |     |     |   |     |   |    |
| BOISE STATE             |    |      |     |     |     |       |     |     |   |     |   |    |
| at Utah State           |    |      |     |     |     |       |     |     |   |     |   |    |
| NEW MEXICO              |    |      |     |     |     |       |     |     |   |     |   |    |
| at Colorado State       |    |      |     |     |     |       |     |     |   |     |   |    |
| at San Jose State       |    |      |     |     |     |       |     |     |   |     |   |    |
| AIR FORCE               |    |      |     |     |     |       |     |     |   |     |   |    |
| UTAH STATE              |    |      |     |     |     |       |     |     |   |     |   |    |
| at Fresno State         |    |      |     |     |     |       |     |     |   |     |   |    |
| at Boise State          |    |      |     |     |     |       |     |     |   |     |   |    |
| SAN JOSE STATE          |    |      |     |     |     |       |     |     |   |     |   |    |
| COLORADO STATE          |    |      |     |     |     |       |     |     |   |     |   |    |
| at Nevada               |    |      |     |     |     |       |     |     |   |     |   |    |

## MISCELLANEOUS STATS/PORTLAND & SAN DIEGO STATE RECORD

| 2021-                   | -22 Season |          | Career |               |
|-------------------------|------------|----------|--------|---------------|
| Category                | Games      | SDSU W/L | Games  | SDSU & UP W/L |
| Double-Figure Scoring   | 0          | 0-0      | 26     | 7-19          |
| 15-Point Games          | 0          | 0-0      | 7      | 2-5           |
|                         |            |          |        |               |
| Led SDSU in Scoring     | 0          | 0-0      | 8      | 1-7           |
| Led SDSU in Rebounding  | 0          | 0-0      | 20     | 4-16          |
| Led SDSU in Assists     | 0          | 0-1      | 1      | 0-1           |
|                         |            |          |        |               |
| Multiple Three-Pointers | 0          | 0-0      | 0      | 0-0           |
| One Turnover or Less    | 6          | 4-2      | 55     | 22-33         |
| Consecutive Games       | Current    | Long     |        |               |

| Consecutive Games          | Current | Long |
|----------------------------|---------|------|
| Consecutive Games Played   | 2       | 74   |
| Without Fouling Out        | 6       | 28   |
| Scoring A Point            | 1       | 35   |
| At Least One Three-Pointer | -       | 1    |
| One Turnover or Less       | 5       | 8    |

<sup>\* -</sup> Denotes an active streak

| DIAB   | <u>ate ca</u> | <u> REER STA</u> | <u> </u> |      |        |      |         |      |     |     |     |      |       |    |     |    |    | * - at Po | rtland |
|--------|---------------|------------------|----------|------|--------|------|---------|------|-----|-----|-----|------|-------|----|-----|----|----|-----------|--------|
| Year   | G-GS          | MinAvg.          | FG-FGA   | Pct. | 3P-3PA | Pct. | FT-FTA  | Pct. | OR  | DR  | Reb | Avg. | PF-D  | ΑT | TO  | BS | ST | Pts       | Avg.   |
| 17-18* | 30-22         | 593-19.8         | 80-142   | .563 | 1-4    | .250 | 30-57   | .526 | 43  | 82  | 125 | 4.2  | 73-2  | 4  | 34  | 24 | 19 | 191       | 6.4    |
| 18-19* | 32-17         | 443-13.8         | 74-136   | .544 | 0-0    | .000 | 33-65   | .508 | 32  | 70  | 102 | 3.2  | 85-2  | 4  | 45  | 24 | 17 | 181       | 5.7    |
| 19-20* | 31-31         | 635-20.5         | 118-214  | .551 | 2-3    | .667 | 61-107  | .570 | 55  | 102 | 157 | 5.1  | 93-5  | 13 | 62  | 25 | 19 | 299       | 9.6    |
| 21-22  | 6-0           | 47-7.8           | 5-15     | .333 | 0-1    | .000 | 3-6     | .500 | 4   | 9   | 13  | 2.2  | 7-0   | 0  | 2   | 2  | 0  | 13        | 2.2    |
| TOTAL  | 99-70         | 1,718-17.4       | 277-507  | .546 | 3-8    | .375 | 127-235 | .540 | 134 | 263 | 397 | 4.0  | 258-9 | 21 | 143 | 75 | 55 | 684       | 6.9    |

## SFASON/CARFFR HIGHS

9 vs. UT Arlington (11/20/21) Season 12 vs. San Jose State (2/8/21)

Rebounds

4 vs. UT Arlington (11/20/21) Season 8 vs. Catholic University (12/12/17)\* Career

**Assists** 

1 at Michigan (12/4/21) Season 1 vs. Southern California (11/26/21) 1 vs. UC Riverside (11/9/21)

3 vs. UC Irvine (11/27/20) Career

Field Goals

2 vs. UT Arlington (11/20/21) Season 5 vs. Pepperdine (12/6/20) Career

Field Goals Attempted

3 vs. Southern California (11/26/21) 3 vs. Georgetown (11/25/21)

3 vs. UC Riverside (11/9/21) 7 at Utah State (1/16/21) Career

## **Three-Point Field Goals**

1 vs. Arizona State (11/18/21) 1 vs. UC Riverside (11/9/21) 1 vs. Arizona State (11/18/21) 1 vs. UC Riverside (11/9/21)

1 vs. Boise State (2/25/21) 1 vs. San Jose State (2/10/21)

1 vs. Colorado State (1/4/21) 1 vs. Brigham Young (12/18/20) 1 vs. UC Irvine (11/27/20)

1 vs. Rutgers (12/17/18)\* 1 vs. Minnesota (1/18/18)\* 1 at Michigan (1/15/18)\*

1 at Ohio State (1/11/18)\* 1 vs. Catholic University 12/12/17)\*

1 vs. Gardner-Webb (12/9/17)\* 1 vs. Jackson State (11/20/17)\*

**Three-Point FG Attempted** 

3 vs. Georgetown (11/25/21) 3 vs. UC Riverside (11/9/21) Career 3 vs. Georgetown (11/25/21) 3 vs. UC Riverside (11/9/21) 3 vs. Boise State (2/25/21) 3 at Utah State (1/14/21) 3 vs. UC Irvine (11/27/20)

Free Throws

5 vs. UT Arlington (11/20/21) Season Career 8 vs. San Jose State (2/8/21)

Free Throws Attempted

6 vs. UT Arlington (11/20/21) Career 10 vs. San Jose State (2/8/21)

Steals Season

Career 3 vs. Pepperdine (12/6/20)

**Blocked Shots** 

3 vs. UC Riverside (11/9/21) Season Career 3 vs. UC Riverside (11/9/21)

Minutes Played

21:55 vs. UT Arlington (11/20/21) Career 25 vs. Minnesota (1/18/18)\*

\*-at Maryland

# 23 • JOSHUA TOMAIĆ FORWARD • 6-9 • 230 • SENIOR - 1L

LANZAROTE, CANARY ISLANDS, SPAIN (CANARIAS ACADEMY/MARYLAND)

2020-21 - Mountain West Scholar-Athlete, Academic All-Mountain West, Aztec Scholar-Athlete

## Rankinas

- NCAA No. 303 Total Blocks (7), No. 318 Blocked Shots per Game (0.88)
- MW No. T-14 Blocked Shots (0.88/g)

## **Quick Hits**

- Is believed to be the first Canarian to compete for an NCAA collegiate basketball program.
- Speaks Spanish, English, German and Croatian.
- Has a 7-1 wing span and can play with his back to the basket, step out and hit from long range as well as run the floor.
- In his first 28 games at SDSU had 128 pts. versus 83 total points in 62 appearances in his three seasons at Maryland and, through his first 24 games as an Aztec had more than doubled his highest single-season point total (57 pts as a freshman in 26 games).

## **Season Highlights**

- Set a career-high with three blocks in the season opener vs. UC Riverside (11/9).
- At Brigham Young (11/12), grabbed a season-best three rebounds.
- Was 5-of-6 from the line, scored 9 points and grabbed 4 boards, all season-bests vs. UT Arlington (11/20).

## As a Senior (2020-21 Season)

- Made Aztec debut vs. No. 22/21 UCLA (11/25) & in 15 minutes grabbed 3 rebs, had one assist and one steal along with 9 pts.
- Set a career-best with 12 points vs. San Jose State (2/8), including going 8-of-10 from the line and equaled his season-high with 7 rebounds.
- .505 FG percentage ranked No. 2 on the team among those with at least double-digit FG attempts.

## As a Junior at Maryland (2019-20 Season)

- Appeared in 16 games, all off the bench.
- Shot .727 (8-of-11) from the floor.
- Scored eight of his 18 points on the season (44.4 percent) in the final three games of the year.
- Played a key role in helping Maryland win a share of the 2020 Big Ten RS championship.

## As A Sophomore at Maryland (2018-19 Season)

- Appeared in 21 games with one starting assignment, vs. Radford.
- Grabbed a season-high five boards vs. North Carolina A&T, which included a season-best two on the offensive glass.

## As A Redshirt Freshman at Maryland (2017-18 Season)

- Appeared in 26 games with one start coming at Indiana.
- Totaled four games with five or more rebounds, including a career-best eight vs. Catholic University.
- In three games, vs. Catholic University, Iowa and Wisconsin, ripped down a season and career-high three offensive rebounds.

## As A Freshman at Maryland (2016-17 Season)

- Utilized his redshirt season.
- Represented Spain in the 2017 FIBA Americas U19 Championships in Cairo, Egypt.

## **Trending**

- Has appeared in a career-high 38 consecutive games, dating back the last two games of his Maryland career in 2019-20.
- Is the only player on the roster to have competed in multiple NCAA tournaments (in 2018-19 at Maryland and 2020-21 with San Diego State).
- In his last eight games against Power Conference teams, has a 6-2 record.

| 2021-22 GAME-BY-GAME STATISTICS |    |      |     |     |     |       |     |    |   |    |   |    |  |
|---------------------------------|----|------|-----|-----|-----|-------|-----|----|---|----|---|----|--|
| Opponent                        | GS | MP   | FG  | 3FG | FT  | O-D-R | PF  | TP | Α | TO | s | В  |  |
| UC RIVERSIDE                    |    | 18   | 1-3 | 1-3 | 1-2 | 0-1-1 | -1  | 4  | 1 | 1  | 0 | 3  |  |
| at Brigham Young                |    | 15   | 0-1 | 0-1 | 0-0 | 0-3-3 | 0   | 0  | 0 | 0  | 0 | 0  |  |
| ARIZONA STATE                   |    | - 11 | 1-2 | 1-1 | 0-0 | 1-0-1 | 1   | 3  | 0 | 1  | 0 | 0  |  |
| UT ARLINGTON                    |    | 22   | 2-2 | 0-0 | 5-6 | 3-1-4 | 2   | 9  | 0 | 3  | 0 | 0  |  |
| vs. Georgetown                  |    | 10   | 0-3 | 0-3 | 0-0 | 0-1-1 | 0   | 0  | 0 | 0  | 0 | _1 |  |
| vs. Southern California         |    | 8    | 0-3 | 0-1 | 0-0 | 0-0-0 | _1_ | 0  | 1 | 0  | 0 | 0  |  |
| LONG BEACH STATE                |    | 17   | 0-1 | 0-1 | 0-0 | 1-0-1 | 2   | 0  | 0 | 0  | 0 | 2  |  |
| at Michigan                     |    | 16   | 1-2 | 0-0 | 0-1 | 1-1-2 | _1_ | 2  | 1 | 1  | 0 | 1  |  |
| CAL STATE FULLERTON             |    |      |     |     |     |       |     |    |   |    |   |    |  |
| vs. Saint Mary's                |    |      |     |     |     |       |     |    |   |    |   |    |  |
| UC SAN DIEGO                    |    |      |     |     |     |       |     |    |   |    |   |    |  |
| SAN DIEGO CHRISTIAN             |    |      |     |     |     |       |     |    |   |    |   |    |  |
| at UNLV                         |    |      |     |     |     |       |     |    |   |    |   |    |  |
| FRESNO STATE                    |    |      |     |     |     |       |     |    |   |    |   |    |  |
| NEVADA                          |    |      |     |     |     |       |     |    |   |    |   |    |  |
| at Wyoming                      |    |      |     |     |     |       |     |    |   |    |   |    |  |
| at New Mexico                   |    |      |     |     |     |       |     |    |   |    |   |    |  |
| UNLV                            |    |      |     |     |     |       |     |    |   |    |   |    |  |
| BOISE STATE                     |    |      |     |     |     |       |     |    |   |    |   |    |  |
| at Utah State                   |    |      |     |     |     |       |     |    |   |    |   |    |  |
| NEW MEXICO                      |    |      |     |     |     |       |     |    |   |    |   |    |  |
| at Colorado State               |    |      |     |     |     |       |     |    |   |    |   |    |  |
| at San Jose State               |    |      |     |     |     |       |     |    |   |    |   |    |  |
| AIR FORCE                       |    |      |     |     |     |       |     |    |   |    |   |    |  |
| UTAH STATE                      |    |      |     |     |     |       |     |    |   |    |   |    |  |
| at Fresno State                 |    |      |     |     |     |       |     |    |   |    |   |    |  |
| at Boise State                  |    |      |     |     |     |       |     |    |   |    |   |    |  |
| SAN JOSE STATE                  |    |      |     |     |     |       |     |    |   |    |   |    |  |
| COLORADO STATE                  |    |      |     |     |     |       |     |    |   |    |   |    |  |
| at Nevada                       |    |      |     |     |     |       |     |    |   |    |   |    |  |
|                                 |    |      |     |     |     |       |     |    |   |    |   |    |  |

(toe-MY-itch)

| MISCELLANEOU          | IS STATS/MA | RYLAND & S | AN DIEGO | STATE RECORD  |
|-----------------------|-------------|------------|----------|---------------|
| 202                   | 1-22 Season |            | Career   |               |
| Category              | Games       | SDSU W/L   | Games    | UM & SDSU W/L |
| Double-Figure Scoring | 0           | 0-0        | 3        | 2-1           |
| 15+ Point Games       | 0           | 0-0        | 0        | 0-0           |

| טטטטונ־ווועטו פ טעטווווע | U | 0-0 | J | Z-1 |
|--------------------------|---|-----|---|-----|
| 15+ Point Games          | 0 | 0-0 | 0 | 0-0 |
|                          |   |     |   |     |
| Led SDSU in Scoring      | 0 | 0-0 | 0 | 0-0 |
| Led SDSU in Rebounding   | 0 | 0-0 | 3 | 3-0 |
| Led SDSU in Assists      | 0 | 0-0 | 1 | 1-0 |
|                          |   |     |   |     |
| 10+ Rebound Games        | 0 | 0-0 | 0 | 0-0 |
|                          |   |     |   |     |

| Consecutive Games        | Current | Long |
|--------------------------|---------|------|
| Consecutive Games Played | 38      | 38*  |
| Without Fouling Out      | 21      | 75   |
| Scoring A Point          | 1       | 14   |
| Double Figure Scoring    | -       | 1    |
| With At Least One Assist | -       | 4    |
| Consecutive Starts       |         | 1    |

<sup>· -</sup> Denotes an active streak

| TOM/   | TOMAIC CAREER STATISTICS *- at Maryland |          |        |      |        |      |        |      |    |     |     |      |       |    |    | <u>Naryland</u> |    |     |      |
|--------|---|----------|--------|------|--------|------|--------|------|----|-----|-----|------|-------|----|----|-----------------|----|-----|------|
| Year   | G-GS                                    | MinAvg.  | FG-FGA | Pct. | 3P-3PA | Pct. | FT-FTA | Pct. | OR | DR  | Reb | Avg. | PF-D  | AT | TO | BS              | ST | Pts | Avg. |
| 17-18* | 26-1                                    | 230-8.8  | 20-31  | .645 | 7-15   | .467 | 10-17  | .588 | 17 | 30  | 47  | 1.8  | 21-0  | 8  | 10 | 6               | 0  | 57  | 2.2  |
| 18-19* | 20-1                                    | 71-3.6   | 4-9    | .444 | 0-1    | .000 | 0-1    | .000 | 5  | 11  | 16  | 0.8  | 10-0  | 0  | 5  | 3               | 0  | 8   | 0.4  |
| 19-20* | 16-0                                    | 71-4.4   | 8-11   | .727 | 0-2    | .000 | 2-4    | .500 | 4  | 4   | 8   | 0.5  | 12-0  | 0  | 0  | 1               | 0  | 18  | 1.1  |
| 20-21  | 28-1                                    | 443-15.8 | 49-97  | .505 | 5-23   | .217 | 25-36  | .694 | 40 | 53  | 93  | 3.3  | 74-1  | 17 | 22 | 12              | 17 | 128 | 4.6  |
| 21-22  | 8-0                                     | 116-14.5 | 5-17   | .294 | 2-10   | .200 | 6-9    | .667 | 6  | 7   | 13  | 1.6  | 8-0   | 3  | 6  | 7               | 0  | 18  | 2.3  |
| TOTAL  | 98-3                                    | 932-9.5  | 86-165 | .521 | 14-51  | .275 | 43-67  | .642 | 72 | 105 | 177 | 1.8  | 125-1 | 28 | 43 | 29              | 17 | 229 | 2.3  |

Season Career

Rebounds

1 vs. Long Beach State (11/30/21) Season 1 vs. Long Beach State (11/30/21) Career

**Assists** 

Season Career 1 vs. San Jose State (2/8/21)

Field Goals

Season Career

**Field Goals Attempted** 

Career 1 vs. Wyoming (1/28/21)

**Three-Point Field Goals** 

Career

**Three-Point FG Attempted** 

Career

Free Throws

Season

Career

Free Throws Attempted

Career

**Steals** Season

Career

**Blocked Shots** 

Career

**Minutes Played** 

1:51 vs. Long Beach State (11/30/21) Season 1:51 vs. Long Beach State (11/30/21)



# 24 • TYLER BROUGHTON

GUARD • 6-4 • 190 • SOPHOMORE - SQ LADERA RANCH, CALIF. (TESORO HIGH)

2020-21 - Mountain West Scholar-Athlete, Academic All-Mountain West

## **Quick Hits**

- A non-scholarship player who is in his second season as an Aztec.
- Twin brother Triston is a member of the San Diego State men's basketball team.
- A member of the 2019-20 practice squad, helping the team to a 30-2 record, its 12th MW crown and as high as a No. 4 ranking before ending the season at No. 6.

## **Season Highlights**

Made his season debut vs. Long Beach State (11/30) and grabbed the first rebound of his career in a career-best 1:51 of action

## As A Freshman (2020-21 Season)

- Made his career debut vs. St. Katherine (12/2).
- Had an assist vs. San Jose State (2/8)

## **High School**

- As a high school senior (2018-19) led the team to the Sea View League (SVL) title averaging 12.0 points and 5.0 assists (according to MaxPreps.com) and named the SVL's Most Valuable Player.
- Competed in CIF Southern Section playoffs in each of his two varsity seasons (2017-18 & 2018-19).
- Competed in the North-South Orange County All-Star basketball game in 2019.


| 2021-22 GAME-BY-GAME STATISTICS |    |     |     |     |     |       |    |    |   |    |   |   |
|---------------------------------|----|-----|-----|-----|-----|-------|----|----|---|----|---|---|
| Opponent                        | GS | MP  | FG  | 3FG | FT  | O-D-R | PF | TP | A | TO | s | В |
| UC RIVERSIDE                    |    | DNP |     |     |     |       |    |    |   |    |   |   |
| at Brigham Young                |    | DNT |     |     |     |       |    |    |   |    |   |   |
| ARIZONA STATE                   |    | DNP |     |     |     |       |    |    |   |    |   |   |
| UT ARLINGTON                    |    | DNP |     |     |     |       |    |    |   |    |   | _ |
| vs. Georgetown                  |    | DNT |     |     |     |       |    |    |   |    |   | _ |
| vs. Southern California         |    | DNT |     |     |     |       |    |    |   |    |   |   |
| LONG BEACH STATE                |    | 2   | 0-0 | 0-0 | 0-0 | 1-0-1 | 0  | 0  | 0 | 1  | 0 | 0 |
| at Michigan                     |    | DNT |     |     |     |       |    |    |   |    |   |   |
| CAL STATE FULLERTON             |    |     |     |     |     |       |    |    |   |    |   | _ |
| vs. Saint Mary's                |    |     |     |     |     |       |    |    |   |    |   | _ |
| UC SAN DIEGO                    |    |     |     |     |     |       |    |    |   |    |   |   |
| SAN DIEGO CHRISTIAN             |    |     |     |     |     |       |    |    |   |    |   |   |
| at UNLV                         |    |     |     |     |     |       |    |    |   |    |   |   |
| FRESNO STATE                    |    |     |     |     |     |       |    |    |   |    |   | _ |
| NEVADA                          |    |     |     |     |     |       |    |    |   |    |   | _ |
| at Wyoming                      |    |     |     |     |     |       |    |    |   |    |   |   |
| at New Mexico                   |    |     |     |     |     |       |    |    |   |    |   |   |
| UNLV                            |    |     |     |     |     |       |    |    |   |    |   |   |
| BOISE STATE                     |    |     |     |     |     |       |    |    |   |    |   | _ |
| at Utah State                   |    |     |     |     |     |       |    |    |   |    |   | _ |
| NEW MEXICO                      |    |     |     |     |     |       |    |    |   |    |   |   |
| at Colorado State               |    |     |     |     |     |       |    |    |   |    |   |   |
| at San Jose State               |    |     |     |     |     |       |    |    |   |    |   | _ |
| AIR FORCE                       |    |     |     |     |     |       |    |    |   |    |   | _ |
| UTAH STATE                      |    |     |     |     |     |       |    |    |   |    |   | _ |
| at Fresno State                 |    |     |     |     |     |       |    |    |   |    |   |   |
| at Boise State                  |    |     |     |     |     |       |    |    |   |    |   | _ |
| SAN JOSE STATE                  |    |     |     |     |     |       |    |    |   |    |   | _ |
| COLORADO STATE                  |    |     |     |     |     |       |    |    |   |    |   | _ |
| at Nevada                       |    |     |     |     |     |       |    |    |   |    |   | _ |
|                                 |    |     |     |     |     |       |    |    |   |    |   |   |

| MISCELLANEOUS STATS/SAN DIEGO STATE RECORD |                   |           |                 |          |  |  |  |  |  |  |  |  |  |
|--|-------------------|-----------|-----------------|----------|--|--|--|--|--|--|--|--|--|
| 2021-2<br>Category                         | 2 Season<br>Games | SDSU W/L  | Career<br>Games | SDSU W/L |  |  |  |  |  |  |  |  |  |
| Double-Figure Scoring                      | 0                 | 0-0       | 0               | 0-0      |  |  |  |  |  |  |  |  |  |
| 15-Point Games                             | 0                 | 0-0       | 0               | 0-0      |  |  |  |  |  |  |  |  |  |
|  |                   |           |                 |          |  |  |  |  |  |  |  |  |  |
| Led SDSU in Scoring                        | 0                 | 0-0       | 0               | 0-0      |  |  |  |  |  |  |  |  |  |
| Led SDSU in Rebounding                     | 0                 | 0-0       | 0               | 0-0      |  |  |  |  |  |  |  |  |  |
| Led SDSU in Assists                        | 00                | 0-0       | 0               | 0-0      |  |  |  |  |  |  |  |  |  |
|  |                   |           |                 |          |  |  |  |  |  |  |  |  |  |
| Multiple Three-Pointers                    | 0                 | 0-0       | 0               | 0-0      |  |  |  |  |  |  |  |  |  |
| One Turnover or Less                       | 1                 | 1-0       | 5               | 5-0      |  |  |  |  |  |  |  |  |  |
|  |                   |           |                 |          |  |  |  |  |  |  |  |  |  |
| Consecutive Games                          | Current           | Long      |                 |          |  |  |  |  |  |  |  |  |  |
| Consecutive Games Played                   | 111               | 3         |                 |          |  |  |  |  |  |  |  |  |  |
| Without Fouling Out                        | 5                 | 5*        |                 |          |  |  |  |  |  |  |  |  |  |
| Scoring A Point                            | -                 | -         |                 |          |  |  |  |  |  |  |  |  |  |
| At Least One Three-Pointer                 |                   |           |                 |          |  |  |  |  |  |  |  |  |  |
| One Turnover or Less                       | 5                 | <u>5*</u> |                 |          |  |  |  |  |  |  |  |  |  |
| * - Denotes an active streak               |                   |           |                 |          |  |  |  |  |  |  |  |  |  |

## TVIED DOGUCUTON CAREER CTATICTICS

| IILE  | ITLER BROUGHION CAREER STATISTICS |         |        |      |        |      |        |      |    |    |     |      |      |    |    |    |    |     |      |
|-------|-----------------------------------|---------|--------|------|--------|------|--------|------|----|----|-----|------|------|----|----|----|----|-----|------|
| Year  | G-GS                              | MinAvg. | FG-FGA | Pct. | 3P-3PA | Pct. | FT-FTA | Pct. | OR | DR | Reb | Avg. | PF-D | ΑT | TO | BS | ST | Pts | Avg. |
| 20-21 | 4-0                               | 3-0.8   | 0-1    | .000 | 0-0    | .000 | 0-0    | .000 | 0  | 0  | 0   | 0.0  | 0-0  | 1  | 0  | 0  | 0  | 0   | 0.0  |
| 21-22 | 2-0                               | 12-6.0  | 0-1    | .000 | 0-0    | .000 | 1-2    | .500 | 1  | 3  | 4   | 2.0  | 1-0  | 0  | 1  | 0  | 0  | 1_  | 0.5  |
| TOTAL | 6-0                               | 15-2.5  | 0-2    | .000 | 0-0    | .000 | 1-2    | .500 | 1  | 3  | 4   | 0.7  | 1-0  | 1  | 1  | 0  | 0  | 1   | 0.2  |

# SEASON/CAREER HIGHS Rebounds Season **Assists** Season Field Goals Season Field Goals Attempted **Three-Point Field Goals Three-Point FG Attempted** Free Throws Season **Free Throws Attempted Steals Blocked Shots** Season Minutes Played



# 25 • MAX WILSON

GUARD ● 6-5 ● 190 ● FRESHMAN- HS RESTON, VA. (OAKTON HIGH)

## **Quick Hits**

A non-scholarship player who is in his first season as an Aztec.

### Hiah Schoo

- A 2020 graduate of Oakton High School in Vienna, Va.
- As a senior at Oakton was an honorable mention All-Northern Virginia (NOVA), second-team All-6D North Region, second-team All-Sun Gazette performer and earned Glory Days Grill Tournament of Champions Most Valuable Player distinction.
- Selected to compete in the NOVA Challenge all-star game.
- Competed for Virginia Elite.
- In 2020-21, attended Deerfield (Mass.) Academy.

| 2021-22 GAME-BY-GAME STATISTICS |    |     |    |     |    |       |    |    |      |   |   |  |  |
|---------------------------------|----|-----|----|-----|----|-------|----|----|------|---|---|--|--|
| Opponent                        | GS | MP  | FG | 3FG | FT | O-D-R | PF | TP | A TO | S | В |  |  |
| UC RIVERSIDE                    |    | DNP |    |     |    |       |    |    |      |   | _ |  |  |
| at Brigham Young                |    | DNT |    |     |    |       |    |    |      |   | _ |  |  |
| ARIZONA STATE                   |    | DNP |    |     |    |       |    |    |      |   |   |  |  |
| UT ARLINGTON                    |    | DNP |    |     |    |       |    |    |      |   | _ |  |  |
| vs. Georgetown                  |    | DNT |    |     |    |       |    |    |      |   | _ |  |  |
| vs. Southern California         |    | DNT |    |     |    |       |    |    |      |   | _ |  |  |
| LONG BEACH STATE                |    | DNP |    |     |    |       |    |    |      |   |   |  |  |
| at Michigan                     |    | DNT |    |     |    |       |    |    |      |   | _ |  |  |
| CAL STATE FULLERTON             |    |     |    |     |    |       |    |    |      |   | _ |  |  |
| vs. Saint Mary's                |    |     |    |     |    |       |    |    |      |   | _ |  |  |
| UC SAN DIEGO                    |    |     |    |     |    |       |    |    |      |   | _ |  |  |
| SAN DIEGO CHRISTIAN             |    |     |    |     |    |       |    |    |      |   | _ |  |  |
| at UNLV                         |    |     |    |     |    |       |    |    |      |   | _ |  |  |
| FRESNO STATE                    |    |     |    |     |    |       |    |    |      |   | _ |  |  |
| NEVADA                          |    |     |    |     |    |       |    |    |      |   | _ |  |  |
| at Wyoming                      |    |     |    |     |    |       |    |    |      |   | _ |  |  |
| at New Mexico<br>UNLV           |    |     |    |     |    |       |    |    |      |   | _ |  |  |
| BOISE STATE                     |    |     |    |     |    |       |    |    |      |   | _ |  |  |
| at Utah State                   |    |     |    |     |    |       |    |    |      |   | _ |  |  |
| NEW MEXICO                      |    |     |    |     |    |       |    |    |      |   | _ |  |  |
| at Colorado State               |    |     |    |     |    |       |    |    |      |   | _ |  |  |
| at San Jose State               |    |     |    |     |    |       |    |    |      |   | _ |  |  |
| AIR FORCE                       |    |     |    |     |    |       |    |    |      |   | _ |  |  |
| UTAH STATE                      |    |     |    |     |    |       |    |    |      |   | _ |  |  |
| at Fresno State                 |    |     |    |     |    |       |    |    |      |   | _ |  |  |
| at Boise State                  |    |     |    |     |    |       |    |    |      |   | _ |  |  |
| SAN JOSE STATE                  |    |     |    |     |    |       |    |    |      |   | _ |  |  |
| COLORADO STATE                  |    |     |    |     |    |       |    |    |      |   | _ |  |  |
| at Nevada                       |    |     |    |     |    |       |    |    |      |   | _ |  |  |
| u                               |    |     |    |     |    |       |    |    |      |   | _ |  |  |
|                                 |    |     |    |     |    |       |    |    |      |   |   |  |  |

| MISCELLANEOUS                | STATS/SA  | N DIEGO STA | TE RECORD |          |
|------------------------------|-----------|-------------|-----------|----------|
| 2021-                        | 22 Season |             | Career    |          |
| Category                     | Games     | SDSU W/L    | Games     | SDSU W/L |
| Double-Figure Scoring        | 0         | 0-0         | 0         | 0-0      |
| 15-Point Games               | 0         | 0-0         | 0         | 0-0      |
|                              |           |             |           |          |
| Led SDSU in Scoring          | 0         | 0-0         | 0         | 0-0      |
| Led SDSU in Rebounding       | 0         | 0-0         | 0         | 0-0      |
| Led SDSU in Assists          | 0         | 0-0         | 0         | 0-0      |
|                              |           |             |           |          |
| Multiple Three-Pointers      | 0         | 0-0         | 0         | 0-0      |
| One Turnover or Less         | 0         | 0-0         | 4         | 4-0      |
|                              |           |             |           |          |
| Consecutive Games            | Current   | Long        |           |          |
| Consecutive Games Played     | -         |             |           |          |
| Without Fouling Out          | -         | -           |           |          |
| Scoring A Point              | -         | -           |           |          |
| At Least One Three-Pointer   |           |             |           |          |
| One Turnover or Less         |           |             |           |          |
| * - Denotes an active streak |           |             |           |          |

| TTIES | WILDON CARLLE STATISTICS |         |        |      |        |      |        |      |    |    |     |      |      |    |    |    |    |     |      |
|-------|--------------------------|---------|--------|------|--------|------|--------|------|----|----|-----|------|------|----|----|----|----|-----|------|
| Year  | G-GS                     | MinAvg. | FG-FGA | Pct. | 3P-3PA | Pct. | FT-FTA | Pct. | OR | DR | Reb | Avg. | PF-D | ΑT | TO | BS | ST | Pts | Avg. |
| 21-22 | 0-0                      | 0-0.0   | 0-0    | .000 | 0-0    | .000 | 0-0    | .000 | 0  | 0  | 0   | 0.0  | 0-0  | 0  | 0  | 0  | 0  | 0   | 0.0  |

Points

Season 18 at Brigham Young (11/12/21) Career 18 at Brigham Young (11/12/21) 18 vs. Saint Mary's (12/22/20)

Rebounds

Season 11 vs. Long Beach State (11/30/21) Career 15 at Arizona State (12/10/20)

**Assists** 

Season 2 vs. Long Beach State (11/30/21) 2 vs. UC Riverside (11/9/21) Career 4 vs. San José State (3/2/19)

Field Goals

Season 6 at Brigham Young (11/12/21) Career 8 vs. Saint Mary's (12/22/20)

Field Goals Attempted

Season 8 vs. UT Arlington (11/20/21)
Career 12 at Arizona State (12/10/20)

**Three-Point Field Goals** 

Season 1 vs. Arizona State (11/18/21) Career 1 vs. Arizona State (11/18/21)

Three-Point FG Attempted

Season 1 at Michigan (12/4/21) 1 vs. Long Beach State (11/30/21) 1 vs. Arizona State (11/18/21) Career 2 at Arizona State (12/10/20)

Free Throws

Season 6 at Brigham Young (11/12/21) Career 8 vs. Nevada (1/7/21)

Free Throws Attempted

Season 12 at Brigham Young (11/12/21)

Career 10 vs. Nevada (1/7/21)

Steals

Season 2 vs. Long Beach State (11/30/21)
Career 3 vs. San Jose State (2/8/21)
3 at Utah State (1/14/21)

**Blocked Shots** 

Season 4 vs. Georgetown (11/25/21) Career 6 vs. Saint Mary's (12/22/20)

Minutes Played

Season 30:29 vs. Arizona State (11/18/21)
Career 32 vs. Utah State (2/9/19)



# 31 • NATHAN MENSAH

FORWARD • 6-10 • 230 • SENIOR - 3L

LABADI, ACCRA, GHANA (FINDLEY PREP (NEV.))
2020-21 - Honorable Mention All-Mountain West, Mountain West All-Defensive Team, Dr. Jim Malik Academic Achievement Award,
Aztec Scholar-Athlete

2019-20 - Aztec Scholar-Athlete; 2018-19 - Aztec Scholar-Athlete

<u>Rankings</u>

- NCAA No. 36 Blocks per Game (2.25), No. 40 Total Blocks (18), No. 114 Defensive Rebounds per Game (5.62), No. 126 - Rebounds per Game (7.5), No. 151 - Total Rebounds (60)
- MW No. 1 Blocks (2.25/g), No. 8 Rebounds (7.50/g), No. 8 Defensive Rebounds (5.63/g), No. 9 - Offensive Rebounds (1.88/q)

### **Quick Hits**

- With 11 rebounds vs. Long Beach State (11/30) became the seventh player in the Dutcher/Fisher era (since the start of the 1999-00 season) to score 500 points, grab 500 rebounds and block 100 shots as an Aztec.
- Enters the Cal State Fullerton game No. T-4 on the program's career blocks list with 118 and is tied Michael Cage (1981-84) at that spot. Is 9 blocks from equaling Malcolm Thomas (2010-11) for No. 3 with 127.

## Season Highlights

- Scored eight points and led all rebounders with 10 boards in the season opener vs. UC Riverside (11/9).
- Led the team, and equaled his career-high with 18 points at Brigham Young (11/12).
- Was a rebound shy of a double double (10 pts, 9 rebs) vs. Arizona State (11/18).
- Blocked a season-high 3 shots vs. UT Arlington (11/20).
- In two games in the Paycom Wooden Legacy averaged 6.0 pts, 6.5 rebounds, 3.5 blocks & 1.0 steals in 25 mins per game and shot .455 from the floor.
- Had seven blocks in two games (50 minutes played) in the Paycom Wooden Legacy, an average of 5.6 blocks per 40 minutes played.
- Snatched a season-best 11 rebounds vs. Long Beach State (11/30).

## As A Junior (2020-21 Season)

<u>MW Rankings:</u> 3rd in blocks, 9th in offensive rebounds, 9th in rebounds, 14th in defensive rebounds <u>NCAA Rankings:</u> 64th in blocks, 97th in blocks per game, 170th in rebounds, 251st in offensive rebounds per game, 314th in rebounds per game, 333rd in double doubles

 Was one of three players in Div. I to record at least 18 points, 13 rebounds and 6 blocks in a game and among them had the best shooting .889 (8-of-9 FGs) & free throw percentage 1.000 (2-of-2).

## As A Sophomore (2019-20 Season)

- Due to an injury, was limited to competition in the first 13 games of the season, all starts.
- Despite the limited number of games he played, his 22 blocks would have still ranked ninth in the MW and extrapolated out to 32 games, he would have led the league with 54 blocks.

## As A Freshman (2018-19 Season)

MW Rankings: 5th in blocks, 10th in offensive rebounds, 16th in rebounds.

- Made his collegiate debut against Arkansas-Pine Bluff.
- 187 rebounds and a team-leading 39 blocks rank eighth and fourth, respectively, in SDSU's Division I freshman record book.

## Trending

- Against Long Beach State grabbed 11 rebounds without scoring a point. He is the only Azter, since
  the start of the 1996-97 season, to grab double digit rebounds in a game but not appear in the
  scoring column.
- His 1.41 blocks per game for his career is the fourth highest among Aztecs who have at least 100 rejections in his career and is higher than San Diego State Hall of Fame inductee Michael Cage.

Has at least one blocked shot (27 total) in 15 straight games, the longest of 3 double digit streaks of his career & has at least one block in 18 of his last 19 contests.

- Has blocked multiple shots in a game 34 times and the Aztecs are 26-8 when he does so.
- One of four players in the nation to have blocked at least 18 shots, have a field goal percentage of at least .535 and is shooting at least .333 from the bonus distance this season.

## IN THE SDSU RECORD BOOK

## CAREER

## Blocked Shots

No. T-4- 118 (Michael Cage)

## **FRESHMAN**

**Blocked shots** 

No. 4 - 39

Rebounds No. 8 - 187

## MENSAH CAREER STATISTICS

|       | ,,,,,, | ********** |         |      |        |      |         |      |     |     |     |      |       |    |    |     |    |     |      |
|-------|--------|------------|---------|------|--------|------|---------|------|-----|-----|-----|------|-------|----|----|-----|----|-----|------|
| Year  | G-GS   | MinAvg.    | FG-FGA  | Pct. | 3P-3PA | Pct. | FT-FTA  | Pct. | OR  | DR  | Reb | Avg. | PF-D  | AT | TO | BS  | ST | Pts | Avg. |
| 18-19 | 34-20  | 642-18.9   | 72-133  | .541 | 0-0    | .000 | 46-65   | .708 | 80  | 107 | 187 | 5.5  | 94-4  | 20 | 22 | 39  | 9  | 190 | 5.6  |
| 19-20 | 13-13  | 263-20.2   | 37-60   | .617 | 0-0    | .000 | 16-25   | .640 | 27  | 62  | 89  | 6.8  | 30-0  | 4  | 14 | 22  | 10 | 90  | 6.9  |
| 20-21 | 28-27  | 600-21.4   | 88-152  | .579 | 0-3    | .000 | 51-85   | .600 | 56  | 114 | 170 | 6.1  | 75-2  | 16 | 32 | 39  | 16 | 227 | 8.1  |
| 21-22 | 8-8    | 198-24.8   | 23-43   | .535 | 1-3    | .333 | 14-28   | .500 | 15  | 45  | 60  | 7.5  | 20-0  | 6  | 15 | 18  | 5  | 61  | 7.6  |
| TOTAL | 83-68  | 1,704-20.5 | 220-388 | .567 | 1-6    | .167 | 127-203 | .626 | 178 | 328 | 506 | 6.1  | 219-6 | 46 | 83 | 118 | 40 | 568 | 6.8  |

|                         | ZUZ 1 | -22 t | AMI | E-R A- | ·GΑΝ | VE 219 | 1121 | IC2 |   |    |   |    |
|-------------------------|-------|-------|-----|--------|------|--------|------|-----|---|----|---|----|
| Opponent                | GS    | MP    | FG  | 3FG    | FT   | O-D-R  | PF   | TP  | Α | TO | S | В  |
| UC RIVERSIDE            | *     | 24    | 4-4 | 0-0    | 0-2  | 1-9-10 | 1    | 8   | 2 | 1  | 1 | 2  |
| at Brigham Young        | *     | 23    | 6-7 | 0-0    | 6-12 | 4-4-8  | 4    | 18  | 0 | 2  | 0 | _1 |
| ARIZONA STATE           | *     | 30    | 3-5 | 1-1    | 3-4  | 2-7-9  | 2    | 10  | 1 | 1  | 0 | _1 |
| UT ARLINGTON            | *     | 21    | 3-8 | 0-0    | 3-5  | 2-2-4  | 3    | 9   | 1 | 5  | 0 | 3  |
| vs. Georgetown          | *     | 23    | 1-5 | 0-0    | 2-2  | 2-4-6  | 2    | 4   | 0 | 2  | 1 | 4  |
| vs. Southern California | *     | 27    | 4-6 | 0-0    | 0-3  | 1-6-7  | 2    | 8   | 0 | 0  | 1 | 3  |
| LONG BEACH STATE        | *     | 22    | 0-3 | 0-1    | 0-0  | 2-9-11 | 4    | 0   | 2 | 2  | 2 | 2  |
| at Michigan             | *     | 26    | 2-5 | 0-1    | 0-0  | 1-4-5  | 2    | 4   | 0 | 2  | 0 | 2  |
| CAL STATE FULLERTON     |       |       |     |        |      |        |      |     |   |    |   |    |
| vs. Saint Mary's        |       |       |     |        |      |        |      |     |   |    |   |    |
| UC SAN DIEGO            |       |       |     |        |      |        |      |     |   |    |   |    |
| SAN DIEGO CHRISTIAN     |       |       |     |        |      |        |      |     |   |    |   |    |
| at UNLV                 |       |       |     |        |      |        |      |     |   |    |   |    |
| FRESNO STATE            |       |       |     |        |      |        |      |     |   |    |   |    |
| NEVADA                  |       |       |     |        |      |        |      |     |   |    |   |    |
| at Wyoming              |       |       |     |        |      |        |      |     |   |    |   |    |
| at New Mexico           |       |       |     |        |      |        |      |     |   |    |   |    |
| UNLV                    |       |       |     |        |      |        |      |     |   |    |   |    |
| BOISE STATE             |       |       |     |        |      |        |      |     |   |    |   |    |
| at Utah State           |       |       |     |        |      |        |      |     |   |    |   |    |
| NEW MEXICO              |       |       |     |        |      |        |      |     |   |    |   |    |
| at Colorado State       |       |       |     |        |      |        |      |     |   |    |   |    |
| at San Jose State       |       |       |     |        |      |        |      |     |   |    |   |    |
| AIR FORCE               |       |       |     |        |      |        |      |     |   |    |   |    |
| UTAH STATE              |       |       |     |        |      |        |      |     |   |    |   |    |
| at Fresno State         |       |       |     |        |      |        |      |     |   |    |   |    |
| at Boise State          |       |       |     |        |      |        |      |     |   |    |   |    |
| SAN JOSE STATE          |       |       |     |        |      |        |      |     |   |    |   |    |
| COLORADO STATE          |       |       |     |        |      |        |      |     |   |    |   |    |
| at Nevada               |       |       |     |        |      |        |      |     |   |    |   |    |
|                         |       |       |     |        |      |        |      |     |   |    |   |    |

(MENSE-ah)

## MISCELLANEOUS STATS/SAN DIEGO STATE RECORD

| 2021-                  | 22 Season |          | Career |          |
|------------------------|-----------|----------|--------|----------|
| Category               | Games     | SDSU W/L | Games  | SDSU W/L |
| Double-Figure Scoring  | 2         | 1-1      | 22     | 19-3     |
| 15-Point Games         | 1         | 0-1      | 6      | 5-1      |
| Double-Doubles         | 0         | 0-0      | 5      | 5-0      |
| 10-Rebounding Games    | 2         | 2-0      | 11     | 11-0     |
| Led SDSU in Scoring    | 1         | 0-1      | 4      | 2-2      |
| Led SDSU in Rebounding | 5         | 3-2      | 29     | 22-7     |
| Led SDSU in Assists    | 11        | 1-0      | 11     | 1-0      |
| One Turnover or Less   | 3         | 2-1      | 59     | 43-16    |

| Consecutive Games        | Current | Long |
|--------------------------|---------|------|
| Double-Figure Scoring    | -       | 4    |
| Double-Figure Rebounding |         | 2    |
| Consecutive Games Played | 36      | 47   |
| Without Fouling Out      | 9       | 22   |
| Scoring A Point          | 1-      | 33   |
| One Turnover or Less     | -       | 15   |

<sup>\*</sup> Denotes an active street

| SEASON/CAREER HIGHS      |
|--------------------------|
| Points                   |
| Season                   |
| Rebounds                 |
| Season                   |
| Assists                  |
| Season                   |
| Field Goals              |
| Season                   |
| Field Goals Attempted    |
| Season                   |
| Three-Point Field Goals  |
| Season                   |
| Three-Point FG Attempted |
| Season                   |
| Free Throws              |
| Season                   |
| Free Throws Attempted    |
| Season                   |
| Steals                   |
| Season                   |
| Blocked Shots            |
| Season                   |
| Minutes Played           |
| Season                   |



# 32 • DEREK MORHAR

GUARD ● 6-5 ● 165 ● REDSHIRT FRESHMAN - HS CALABASAS, CALIF. (CALABASAS HIGH)

(MORE-har)

2020-21 - Mountain West Scholar-Athlete, Academic All-Mountain West, Aztec Scholar-Athlete

## **Quick Hits**

A non-scholarship player who is in his second season as an Aztec.

## As a Freshman (2020-21 Season)

• Utilized his redshirt season.

## **High School**

- Earned high school team's Most Valuable Player as a senior, averaging 17.6 points and 5.5 rebounds, and was twice named the team's Most Improved Player (as a sophomore and a junior).
- A first-team All-Marmonte League performer and Ventura County Basketball Coaches Association all-county selection as a senior.
- Won the Marmonte League championship as a junior, with a 7-1 conference record and competed in the CIF Southern Section playoffs.

| 2021-22 GAME-BY-GAME STATISTICS   |    |     |    |     |    |       |    |    |   |    |   |   |
|-----------------------------------|----|-----|----|-----|----|-------|----|----|---|----|---|---|
| Opponent                          | GS | MP  | FG | 3FG | FT | O-D-R | PF | TP | Α | TO | S | В |
| UC RIVERSIDE                      |    | DNP |    |     |    |       |    |    |   |    |   |   |
| at Brigham Young                  |    | DNT |    |     |    |       |    |    |   |    |   | _ |
| ARIZONA STATE                     |    | DNP |    |     |    |       |    |    |   |    |   | _ |
| UT ARLINGTON                      |    | DNP |    |     |    |       |    |    |   |    |   | _ |
| vs. Georgetown                    |    | DNT |    |     |    |       |    |    |   |    |   |   |
| vs. Southern California           |    | DNT |    |     |    |       |    |    |   |    |   |   |
| LONG BEACH STATE                  |    | DNP |    |     |    |       |    |    |   |    |   |   |
| at Michigan                       |    | DNT |    |     |    |       |    |    |   |    |   |   |
| CAL STATE FULLERTON               |    |     |    |     |    |       |    |    |   |    |   | _ |
| vs. Saint Mary's                  |    |     |    |     |    |       |    |    |   |    |   |   |
| UC SAN DIEGO                      |    |     |    |     |    |       |    |    |   |    |   |   |
| SAN DIEGO CHRISTIAN               |    |     |    |     |    |       |    |    |   |    |   |   |
| at UNLV                           |    |     |    |     |    |       |    |    |   |    |   | _ |
| FRESNO STATE                      |    |     |    |     |    |       |    |    |   |    |   |   |
| NEVADA                            |    |     |    |     |    |       |    |    |   |    |   | _ |
| at Wyoming                        |    |     |    |     |    |       |    |    |   |    |   |   |
| at New Mexico                     |    |     |    |     |    |       |    |    |   |    |   |   |
| UNLV                              |    |     |    |     |    |       |    |    |   |    |   | _ |
| BOISE STATE                       |    |     |    |     |    |       |    |    |   |    |   | _ |
| at Utah State                     |    |     |    |     |    |       |    |    |   |    |   |   |
| NEW MEXICO                        |    |     |    |     |    |       |    |    |   |    |   | _ |
| at Colorado State                 |    |     |    |     |    |       |    |    |   |    |   |   |
| at San Jose State                 |    |     |    |     |    |       |    |    |   |    |   | _ |
| AIR FORCE                         |    |     |    |     |    |       |    |    | _ |    | _ | _ |
| UTAH STATE                        |    |     |    |     |    |       |    |    |   |    |   | — |
| at Fresno State<br>at Boise State |    |     |    |     |    |       |    |    |   |    |   | _ |
| SAN JOSE STATE                    |    |     |    |     |    |       |    |    |   |    |   | — |
| COLORADO STATE                    |    |     |    |     |    |       |    |    |   |    |   | _ |
| at Nevada                         |    |     |    |     |    |       |    |    |   |    |   | — |
| ui nevuuu                         |    |     |    |     |    |       |    |    |   |    |   | — |

2021 22 CAME DV CAME STATISTICS

### MISCELLANEOUS STATS/SAN DIEGO STATE RECORD Career 2021-22 Season SDSU W/L SDSU W/L Category Double-Figure Scoring 0-0 15-Point Games 0-0 0-0 Led SDSU in Scoring 0-0 0-0 Led SDSU in Rebounding 0-0 0-0 Led SDSU in Assists 0-0 0-0 Multiple Three-Pointers 0-0 0-0 One Turnover or Less 0-0

| Consecutive Games          | Current | Long |
|----------------------------|---------|------|
| Consecutive Games Played   | -       |      |
| Without Fouling Out        | -       |      |
| Scoring A Point            | -       |      |
| At Least One Three-Pointer | -       |      |
| One Turnover or Less       | -       |      |

| MORHAR | CAREER | <b>STATISTICS</b> |
|--------|--------|-------------------|
|--------|--------|-------------------|

| 111011 | MAKINK AUKER ANIAHA |         |        |      |        |      |        |      |    |    |     |      |      |    |    |    |    |     |      |
|--------|---------------------|---------|--------|------|--------|------|--------|------|----|----|-----|------|------|----|----|----|----|-----|------|
| Year   | G-GS                | MinAvg. | FG-FGA | Pct. | 3P-3PA | Pct. | FT-FTA | Pct. | OR | DR | Reb | Avg. | PF-D | AT | TO | BS | ST | Pts | Avg. |
| 20-21  | Redshirt            |         |        |      |        |      |        |      |    |    |     |      |      |    |    |    |    |     |      |
| 21-22  | 0-0                 | 0-0.0   | 0-0    | .000 | 0-0    | .000 | 0-0    | .000 | 0  | 0  | 0   | 0.0  | 0-0  | 0  | 0  | 0  | 0  | 0   | 0.0  |

### Points

Season 9 vs. Southern California (11/26/21) 4 at Brigham Young (11/12/21)

Career 14 at Air Force (1/22/21)

## Rebounds

Season 6 vs. Southern California (11/26/21) Career 7 vs. UC Irvine (11/27/20)

## **Assists**

Season 1 at Brigham Young (11/12/21)
Career 3 vs. Pepperdine (12/6/20)
3 at UNLV (3/14/19)
3 at Utah State (2/26/19)
3 at Colorado State (2/12/19)

Field Goals

Season 4 vs. Southern California (11/26/21)
Career 5 at Air Force (1/22/21)

Field Goals Attempted

Season 7 vs. Southern California (11/26/21) Career 9 vs. UCLA (11/25/20) 9 at Brigham Young (11/9/19)

1 vs. Long Beach State (11/30/21)

## **Three-Point Field Goals**

Season

1 vs. Southern California (11/26/21)
Career 1 vs. Long Beach State (11/30/21)
1 vs. Southern California (11/26/21)
1 vs. Nevada (1/7/21)
1 vs. Pepperdine (12/6/20)
1 vs. UNLV (1/26/19)
1 vs. New Mexico (1/15/19)
1 vs. Brown (12/29/18)

## Three-Point FG Attempted

Season 2 vs. Long Beach State (11/30/21) Career 3 vs. Pepperdine (12/6/20)

## **Free Throws**

Season

Career 4 at Air Force (1/22/21) 4 vs. UC Irvine (11/27/20) 4 vs. Brown (12/29/18)

Free Throws Attempted

Season 3 vs. Georgetown (11/25/21)
Career 8 vs. UC Irvine (11/27/20)

## **Steals**

Season 2 vs. Southern California (11/26/21) 2 at Brigham Young (11/12/21) Career 4 at Colorado State (2/12/19)

## **Blocked Shots**

## Season

Career 2 vs. Nevada (1/9/20) 2 vs. Utah State (3/7/20) 2 at UNLV (3/14/19) 2 at Utah State (2/26/19) 2 vs. Air Force (1/30/19) 2 vs. SUN (1/1/19)

## **Minutes Played**

Season 20:48 vs. Southern California (11/26/21)
Career 26 vs. Pepperdine (12/6/20)
26 at Utah State (2/26/19)
26 vs. Nevada (2/20/19)



# 33 • AGUEK AROP

FORWARD ● 6-6 ● 220 ● SENIOR - 3L OMAHA, NEB. (OMAHA SOUTH HIGH) (ah-GWUK ah-ROPE)

## **Rankings**

No. T-11 - Offensive Rebounds (1.67/g)

### Ouick Hite

- Only Aztec in the last two years (2019-20 & 2020-21) to grab more offensive than defensive rebounds (56 offensive, 40 defensive).
- Grabbed 56 offensive rebounds in 496 minutes in the last two seasons, an average of 4.5 offensive boards per 40 minutes played.
- For his Aztec career, spanning 79 games, is the only player on the roster who has more offensive rebounds than defensive boards (100 offensive, 98 defensive).
- Named the 2016 Nebraska Gatorade Player of the Year after leading Omaha South Prep to a Class
  A state title and a 28-1 record as a junior in high school.

## **Season Highlights**

- Made his season debut at Brigham Young (11/12) where he was 2-of-2 from the field (4 pts), grabbed three boards, had two steals and an assist.
- In the Paycom Wooden Legacy averaged 6.5 pts. 4.5 rebs. & 1.5 steals in 17.5 minutes & shot .600 from the floor, incl. his first 3-pointer in the last 15 appearances.

## As a Junior in 2020-21

- Limited to 20 games, including earning his first seven career starts.
- In 9-of-20 games, totaled more offensive than defensive boards, including a season and career-high five offensive boards vs. San Jose State (2/8).
- For the second consecutive season grabbed more offensive (30) than defensive rebounds (16).
- Scored a career-high 14 points at Air Force (1/22) where he went 5-of-5 from the floor and 4-of-6 from the line.

## As a Sophomore in 2019-20

- Due to injury was limited to 22 games, all off the bench.
- From the floor shot 50.0 percent (32-of-64).
- The only Aztec to record more offensive rebounds (26) than defensive boards (24).
- In 11-of-22 games he had either more offensive than defensive rebounds or the two stats were eaual.
- In the final six games of the season went 12-of-17 (70.6 percent) from the floor with 12 rebounds, seven on the offensive glass, four blocks and three steals in 12.4 minutes per game.

## As a Freshman in 2018-19

- Made his collegiate debut in the opener vs. Arkansas Pine-Bluff grabbing 2 boards in nine minutes.
- Had at least one offensive rebound in 10-of-11 games to finish the season.
- Had 83 rebounds in just 453 minutes during the season (7.3 rebounds per 40 minutes).

## **Trending**

- In his last four games has gone 7-of-14 (.500) from the field, including 2-of-3 (.667) from the bonus distance, grabbed 14 rebounds, 7 on the offensive glass, and totaled three steals.
- In 47-of-79 career games, his defensive boards are fewer than or equal to his offensive rebounds.

| 4                       | 4V4 I | -22 ( | AIVI | -ו ע | UAII | IL JIA | וכוו | ICJ |   |    |   |   |
|-------------------------|-------|-------|------|------|------|--------|------|-----|---|----|---|---|
| Opponent                | GS    | MP    | FG   | 3FG  | FT   | O-D-R  | PF   | TP  | Α | TO | S | В |
| UC RIVERSIDE            |       | DNP   |      |      |      |        |      |     |   |    |   |   |
| at Brigham Young        |       | 13    | 2-2  | 0-0  | 0-0  | 1-2-3  | 3    | 4   | 1 | 0  | 2 | 0 |
| ARIZONA STATE           |       | 6     | 0-1  | 0-1  | 0-0  | 2-0-2  | 0    | 0   | 0 | 2  | 0 | 0 |
| UT ARLINGTON            |       | DNP   |      |      |      |        |      |     |   |    |   |   |
| vs. Georgetown          |       | 14    | 2-3  | 0-0  | 0-3  | 2-1-3  | 0    | 4   | 0 | 1  | 1 | 0 |
| vs. Southern California |       | 21    | 4-7  | 1-1  | 0-0  | 3-3-6  | 4    | 9   | 0 | 0  | 2 | 0 |
| LONG BEACH STATE        |       | 10    | 1-3  | 1-2  | 0-0  | 1-0-1  | 1    | 3   | 0 | 0  | 0 | 0 |
| at Michigan             |       | 11    | 0-1  | 0-0  | 0-0  | 1-3-4  | 0    | 0   | 0 | 1  | 0 | 0 |
| CAL STATE FULLERTON     |       |       |      |      |      |        |      |     |   |    |   |   |
| vs. Saint Mary's        |       |       |      |      |      |        |      |     |   |    |   |   |
| UC SAN DIEGO            |       |       |      |      |      |        |      |     |   |    |   |   |
| SAN DIEGO CHRISTIAN     |       |       |      |      |      |        |      |     |   |    |   |   |
| at UNLV                 |       |       |      |      |      |        |      |     |   |    |   |   |
| FRESNO STATE            |       |       |      |      |      |        |      |     |   |    |   |   |
| NEVADA                  |       |       |      |      |      |        |      |     |   |    |   |   |
| at Wyoming              |       |       |      |      |      |        |      |     |   |    |   |   |
| at New Mexico           |       |       |      |      |      |        |      |     |   |    |   |   |
| UNLV                    |       |       |      |      |      |        |      |     |   |    |   |   |
| BOISE STATE             |       |       |      |      |      |        |      |     |   |    |   |   |
| at Utah State           |       |       |      |      |      |        |      |     |   |    |   |   |
| NEW MEXICO              |       |       |      |      |      |        |      |     |   |    |   |   |
| at Colorado State       |       |       |      |      |      |        |      |     |   |    |   |   |
| at San Jose State       |       |       |      |      |      |        |      |     |   |    |   |   |
| AIR FORCE               |       |       |      |      |      |        |      |     |   |    |   |   |
| UTAH STATE              |       |       |      |      |      |        |      |     |   |    |   |   |
| at Fresno State         |       |       |      |      |      |        |      |     |   |    |   |   |
| at Boise State          |       |       |      |      |      |        |      |     |   |    |   |   |
| SAN JOSE STATE          |       |       |      |      |      |        |      |     |   |    |   |   |
| COLORADO STATE          |       |       |      |      |      |        |      |     |   |    |   |   |
| at Nevada               |       |       |      |      |      |        |      |     |   |    |   |   |
|                         |       |       |      |      |      |        |      |     |   |    |   |   |

2021-22 GAMF-BY-GAMF STATISTICS

| MISCELLANEOUS STATS/ SAN DIEGO STATE KECOKD |           |          |        |          |  |  |  |  |  |  |
|---|-----------|----------|--------|----------|--|--|--|--|--|--|
| 2021-                                       | 22 Season |          | Career |          |  |  |  |  |  |  |
| Category                                    | Games     | SDSU W/L | Games  | SDSU W/L |  |  |  |  |  |  |
| Double-Figure Scoring                       | 0         | 0-0      | 4      | 3-1      |  |  |  |  |  |  |
| 15-Point Games                              | 0         | 0-0      | 0      | 0-0      |  |  |  |  |  |  |
|   |           |          |        |          |  |  |  |  |  |  |
| Led SDSU in Scoring                         | 0         | 0-0      | 0      | 0-0      |  |  |  |  |  |  |
| Led SDSU in Rebounding                      | 0         | 0-0      | 2      | 1-1      |  |  |  |  |  |  |
| Lod CDCII in Assists                        | 0         | 0.0      | 3      | 2.1      |  |  |  |  |  |  |

AICCELLANGOUC CTATC /CAN DIFCO CTATE DECODE

| Consecutive Games        | Current | Long |
|--------------------------|---------|------|
| Consecutive Games Played | 3       | 17   |
| Without Fouling Out      | 76      | 76*  |
| Scoring A Point          | 3       | 16   |
| One Turneyer or Less     | 2       | 12   |

<sup>-</sup> Denotes an active strea

Multiple Steals

One Turnover or Less

## **AROP CAREER STATISTICS**

| Year  | G-GS | MinAvg.    | FG-FGA  | Pct. | 3P-3PA | Pct. | FT-FTA | Pct. | OR  | DR | Reb | Avg. | PF-D  | AT | TO | BS | ST | Pts | Avg. |
|-------|------|------------|---------|------|--------|------|--------|------|-----|----|-----|------|-------|----|----|----|----|-----|------|
| 18-19 | 31-0 | 453-14.6   | 37-83   | .446 | 3-15   | .200 | 19-31  | .613 | 34  | 49 | 83  | 2.7  | 48-1  | 30 | 26 | 18 | 17 | 96  | 3.1  |
| 19-20 | 22-0 | 218-9.9    | 32-64   | .500 | 0-6    | .000 | 5-8    | .625 | 26  | 24 | 50  | 2.3  | 23-0  | 8  | 13 | 5  | 8  | 69  | 3.1  |
| 20-21 | 20-7 | 278-13.9   | 33-68   | .485 | 2-13   | .154 | 15-31  | .484 | 30  | 16 | 46  | 2.3  | 45-0  | 13 | 18 | 3  | 14 | 83  | 4.2  |
| 21-22 | 6-0  | 74-12.3    | 9-17    | .529 | 2-4    | .500 | 0-3    | .000 | 10  | 9  | 19  | 3.2  | 8-0   | 1  | 4  | 0  | 5  | 20  | 3.3  |
| TOTAL | 79-7 | 1,023-12.9 | 111-232 | .478 | 7-38   | .184 | 39-73  | .534 | 100 | 98 | 198 | 2.5  | 124-1 | 52 | 61 | 26 | 44 | 268 | 3.4  |

## SEASON/CAREER HIGHS Season Career Rebounds Season Career **Assists** Season Career **Field Goals** Career Field Goals Attempted 1 vs. Long Beach State (11/30/21) Season 1 vs. Long Beach State (11/30/21) **Three-Point Field Goals** Season Career **Three-Point FG Attempted** Career **Free Throws** Season Career **Free Throws Attempted** Season Career **Steals** Career **Blocked Shots** Season Career Minutes Played

Season

Career

1:15 vs. Long Beach State (11/30/21)

1:15 vs. Long Beach State (11/30/21)



# **42** • TRISTON BROUGHTON

GUARD ◆ 6-4 ◆ 190 ◆ SOPHOMORE - SQ LADERA RANCH, CALIF. (TESORO HIGH)

2020-21 - Mountain West Scholar-Athlete, Academic All-Mountain West

## **Quick Hits**

- A non-scholarship player who is in his second season as an Aztec.
- Twin brother Tyler is a member of the San Diego State men's basketball team.
- A member of the 2019-20 practice squad, helping the team to a 30-2 record, its 12th MW crown and as high as a No. 4 ranking before ending the season at No. 6.

## As A Freshman (2020-21 Season)

• Made his career debut vs. St. Katherine (12/2).

### High School

- Named an All-Sea View League performer as a sophomore, junior and senior.
- Helped lead the team to the Sea View League championship as a senior (2018-19) averaging 17.0
  points, 6.0 rebounds and 4.0 assists per game.
- Competed in the CIF Southern Section playoffs in each of his three varsity seasons.
- Member of the championship team at the 2018 So Cal Elite Gary Raya Classic where he earned all-tournament honors.
- · A three-year team captain.

|                         | ZUZI | -22 ( | AMI | C-D I- | UAN | VE 214 | 1191 | IC |   |    |   |   |
|-------------------------|------|-------|-----|--------|-----|--------|------|----|---|----|---|---|
| Opponent                | GS   | MP    | FG  | 3FG    | FT  | O-D-R  | PF   | TP | Α | TO | S | В |
| UC RIVERSIDE            |      | DNP   |     |        |     |        |      |    |   |    |   |   |
| at Brigham Young        |      | DNT   |     |        |     |        |      |    |   |    |   |   |
| ARIZONA STATE           |      | DNP   |     |        |     |        |      |    |   |    |   |   |
| UT ARLINGTON            |      | DNP   |     |        |     |        |      |    |   |    |   |   |
| vs. Georgetown          |      | DNT   |     |        |     |        |      |    |   |    |   |   |
| vs. Southern California |      | DNT   |     |        |     |        |      |    |   |    |   | _ |
| LONG BEACH STATE        |      | 2     | 0-1 | 0-0    | 0-0 | 0-0-0  | 1    | 0  | 0 | 0  | 0 | 0 |
| at Michigan             |      | DNT   |     |        |     |        |      |    |   |    |   |   |
| CAL STATE FULLERTON     |      |       |     |        |     |        |      |    |   |    |   |   |
| vs. Saint Mary's        |      |       |     |        |     |        |      |    |   |    |   | _ |
| UC SAN DIEGO            |      |       |     |        |     |        |      |    |   |    |   | _ |
| SAN DIEGO CHRISTIAN     |      |       |     |        |     |        |      |    |   |    |   | _ |
| at UNLV                 |      |       |     |        |     |        |      |    |   |    |   |   |
| FRESNO STATE            |      |       |     |        |     |        |      |    |   |    |   |   |
| NEVADA                  |      |       |     |        |     |        |      |    |   |    |   | _ |
| at Wyoming              |      |       |     |        |     |        |      |    |   |    |   | _ |
| at New Mexico           |      |       |     |        |     |        |      |    |   |    |   | _ |
| UNLV                    |      |       |     |        |     |        |      |    |   |    |   |   |
| BOISE STATE             |      |       |     |        |     |        |      |    |   |    |   | _ |
| at Utah State           |      |       |     |        |     |        |      |    |   |    |   | _ |
| NEW MEXICO              |      |       |     |        |     |        |      |    |   |    |   | _ |
| at Colorado State       |      |       |     |        |     |        |      |    |   |    |   | _ |
| at San Jose State       |      |       |     |        |     |        |      |    |   |    |   | _ |
| AIR FORCE               |      |       |     |        |     |        |      |    |   |    |   | _ |
| UTAH STATE              |      |       |     |        |     |        |      |    |   |    |   | _ |
| at Fresno State         |      |       |     |        |     |        |      |    |   |    |   | _ |
| at Boise State          |      |       |     |        |     |        |      |    |   |    |   | _ |
| SAN JOSE STATE          |      |       |     |        |     |        |      |    |   |    |   | _ |
| COLORADO STATE          |      |       |     |        |     |        |      |    |   |    |   | _ |
| at Nevada               |      |       |     |        |     |        |      |    |   |    |   | _ |
|                         |      |       |     |        |     |        |      |    |   |    |   |   |

2021-22 GAME-RY-GAME STATISTICS

| MISCELLANEOUS                | STATS/SA  | N DIEGO STA | TE RECORD |          |
|------------------------------|-----------|-------------|-----------|----------|
| 2021-2                       | 22 Season |             | Career    |          |
| Category                     | Games     | SDSU W/L    | Games     | SDSU W/L |
| Double-Figure Scoring        | 0         | 0-0         | 0         | 0-0      |
| 15-Point Games               | 0         | 0-0         | 0         | 0-0      |
|                              |           |             |           |          |
| Led SDSU in Scoring          | 0         | 0-0         | 0         | 0-0      |
| Led SDSU in Rebounding       | 0         | 0-0         | 0         | 0-0      |
| Led SDSU in Assists          | 0         | 0-0         | 0         | 0-0      |
|                              |           |             |           |          |
| Multiple Three-Pointers      | 0         | 0-0         | 0         | 0-0      |
| One Turnover or Less         | 1         | 1-0         | 4         | 4-0      |
|                              |           |             |           |          |
| Consecutive Games            | Current   | Long        |           |          |
| Consecutive Games Played     | 1         | 3           |           |          |
| Without Fouling Out          | 5         | 5*          |           |          |
| Scoring A Point              | -         | -           |           |          |
| At Least One Three-Pointer   |           |             |           |          |
| One Turnover or Less         | 5         | 5*          |           |          |
| * - Denotes an active streak |           |             |           |          |

## TRISTON BROUGHTON CAREER STATISTICS

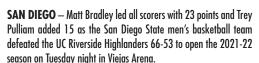
|       |      |         | 11 4/11/ |      |        |      |        |      |    |    |     |      |      |    |    |    |    |     |      |
|-------|------|---------|----------|------|--------|------|--------|------|----|----|-----|------|------|----|----|----|----|-----|------|
| Year  | G-GS | MinAvg. | FG-FGA   | Pct. | 3P-3PA | Pct. | FT-FTA | Pct. | OR | DR | Reb | Avg. | PF-D | AT | TO | BS | ST | Pts | Avg. |
| 20-21 | 4-0  | 3-0.8   | 0-0      | .000 | 0-0    | .000 | 0-0    | .000 | 0  | 0  | 0   | 0.0  | 0-0  | 0  | 0  | 0  | 0  | 0   | 0.0  |
| 21-22 | 1-0  | 2-2.0   | 0-1      | .000 | 0-0    | .000 | 0-0    | .000 | 0  | 0  | 0   | 0.0  | 1-0  | 0  | 0  | 0  | 0  | 0   | 0.0  |
| TOTAL | 5-0  | 5-1.0   | 0-1      | .000 | 0-0    | .000 | 0-0    | .000 | 0  | 0  | 0   | 0.0  | 1-0  | 0  | 0  | 0  | 0  | 0   | 0.0  |



## GAME 1

## San Diego State 66 UC Riverside 53

Nov. 9, 2021 | San Diego, Calif. Vieias Arena | Att: 11.729



"Obviously, it's a very good Riverside team and we knew this would be a test,"Aztecs coach Brian Dutcher said. "We prepared hard for it. They were good, but our defense over the years has been good and it was good again tonight. We knew they had to make a lot of threes to beat us. They caught us in some help situations where they kicked it out. They're well coached and they're disciplined, and they play the right way. We had enough grit and toughness about us to be productive at both ends of the floor. I thought Trey Pulliam did a good job getting to his mid-range game and Matt Bradley attacked the paint well. We played downhill against them and we weren't just stuck on the perimeter. We were aggressive getting downhill to the basket and I thought that helped us."

Bradley's 23 points are the most for an Aztecs (1-0) in his debut since Jerome Habel scored 23 against California on Nov. 18, 2006. Bradley has scored in double figures in 14 straight games.

San Diego State's win over UC Riverside (0-1) was its 12th in as many tries and is the second longest active winning streak for the program against any opponent. It is also the 16th straight victory against an in-state opponent, the 20th straight against a Big West foe and the ninth consecutive season opening win.

The lead changed five times in the first 13 minutes, but a layup by Keshad Johnson with 6:55 to go in the half gave San Diego State a 22-20 lead, one it would not relinquish. The Aztecs used a 10-0 run late in the half to build a double-digit lead and took a 40-30 advantage into halftime.

UC Riverside got the lead down to four points three times in the second half before the Aztecs put the game away and won by 13.

Pulliam reached double figure scoring for the fifth time in the last six games and Nathan Mensah added eight points, 10 rebounds and a pair of blocks. He has 102 blocks in his career and is now tied with Billy White for No. 8 on the program's career blocked shots list.

San Diego State next travels to Brigham Young for a Friday matchup with the Cougars in Provo. The tip is scheduled for 7 p.m. MT.

| <b>UC Riverside</b>   | FG  | 3FG  | FT  | R  | F                                    | TP                                     | Α                                    | TO                                   | S                               | В                               | MP   |
|---|---|--|---|--|--------------------------------------|--|--------------------------------------|--------------------------------------|---------------------------------|---------------------------------|--|
| Moorman II *  | 4-11  | 1-6  | 0-1   | 5  | 4                                    | 9                                      | 2                                    | - 1                                  | 2                               | 0                               | 33   |
| McRae *   | 6-10  | 0-0  | 1-1   | 4  | 2                                    | 13                                     | 1                                    | 1                                    | 0                               | 0                               | 26   |
| Pullin *  | 3-8   | 1-3  | 2-2   | 5  | 2                                    | 9                                      | 4                                    | 5                                    | 0                               | 0                               | 37   |
| Cameron *   | 1-7   | 0-4  | 2-2   | 4  | 4                                    | 4                                      | 1                                    | 3                                    | 1                               | 0                               | 33   |
| Pickett *   | 2-3   | 2-2  | 1-2   | 4  | 4                                    | 7                                      | _1_                                  | 1_                                   | 2                               | 0                               | 36   |
| Mading  | 1-3   | 1-3  | 0-0   | 0  | 0                                    | 3                                      | 0                                    | 1                                    | 0                               | 0                               | 6  |
| Tattersall  | 1-4   | 1-4  | 1-1   | 1  | 2                                    | 4                                      | _1_                                  | 1                                    | 1_                              | 0                               | 12   |
| Martinez  | 2-5   | 0-0  | 0-0   | 3  | 2                                    | 4                                      | 0                                    | 2                                    | 0                               | 0                               | 14   |
| Elkaz   | 0-0   | 0-0  | 0-0   | 0  | _1_                                  | 0                                      | 0                                    | 0                                    | 0                               | 0                               | 3  |
| TEAM  |   |  | 0   |  |                                      |  |                                      | 0                                    |                                 |                                 |  |
| Totals 20-51  | 6-22  | 7-9  | 26  | 21   | 53                                   | 12                                     | 15                                   | 6                                    | 0                               | 0                               | 200  |
|   |   |  |   |  |                                      |  |                                      |                                      |                                 |                                 |  |
|   |   |  |   |  |                                      |  |                                      |                                      |                                 |                                 |  |
| San Diego St  | ate FG  | 3FG  | FT  | R  | F                                    | TP                                     | A                                    | TO                                   | s                               | В                               | MP   |
| Johnson *   | 2-4   | 0-1  | 0-3   | 2  | <b>F</b> 2                           | 4                                      | 0                                    | <b>TO</b> 2                          | <b>S</b>                        | 0                               | 18   |
| Johnson *<br>Mensah *   |   |  |   | 2  |                                      | 4<br>8                                 | 0                                    |                                      |                                 | 0                               | 18<br>24                                     |
| Johnson *   | 2-4   | 0-1  | 0-3   | 2  | 2                                    | 4                                      | 0                                    | 2                                    | 1                               | 0                               | 18   |
| Johnson *<br>Mensah *   | 2-4<br>4-4  | 0-1<br>0-0   | 0-3<br>0-2  | 2  | 2                                    | 4<br>8                                 | 0                                    | 2                                    | 1                               | 0                               | 18<br>24                                     |
| Johnson * Mensah * Seiko *  | 2-4<br>4-4<br>0-2   | 0-1<br>0-0<br>0-2                                    | 0-3<br>0-2<br>0-0   | 2<br>10<br>4                               | 2<br>1                               | 4<br>8<br>0                            | 0<br>2<br>1                          | 2<br>1<br>1                          | 1 1 0                           | 0<br>2<br>0                     | 18<br>24<br>29                               |
| Johnson         *           Mensah         *           Seiko         *           Bradley         *  | 2-4<br>4-4<br>0-2<br>8-13                                     | 0-1<br>0-0<br>0-2<br>0-0                             | 0-3<br>0-2<br>0-0<br>7-9                                    | 2<br>10<br>4<br>2                          | 1 1                                  | 4<br>8<br>0<br>23                      | 0<br>2<br>1                          | 2<br>1<br>1<br>3                     | 1 0 1                           | 0<br>2<br>0                     | 18<br>24<br>29<br>33                         |
| Johnson   *     Mensah   *     Seiko   *     Bradley   *   Pulliam   *  | 2-4<br>4-4<br>0-2<br>8-13<br>7-16                             | 0-1<br>0-0<br>0-2<br>0-0<br>1-3                      | 0-3<br>0-2<br>0-0<br>7-9<br>0-0                             | 2<br>10<br>4<br>2<br>4                     | 2<br>1<br>1<br>1<br>3                | 4<br>8<br>0<br>23<br>15                | 0<br>2<br>1<br>1                     | 2<br>1<br>1<br>3<br>2                | 1<br>1<br>0<br>1                | 0<br>2<br>0<br>1                | 18<br>24<br>29<br>33<br>31                   |
| Johnson         *           Mensah         *           Seiko         *           Bradley         *           Pulliam         *           Tomaic         * | 2-4<br>4-4<br>0-2<br>8-13<br>7-16<br>1-3                      | 0-1<br>0-0<br>0-2<br>0-0<br>1-3<br>1-3               | 0-3<br>0-2<br>0-0<br>7-9<br>0-0<br>1-2                      | 2<br>10<br>4<br>2<br>4                     | 2<br>1<br>1<br>1<br>3                | 4<br>8<br>0<br>23<br>15<br>4           | 0<br>2<br>1<br>1<br>1                | 2<br>1<br>1<br>3<br>2                | 1<br>1<br>0<br>1<br>0           | 0<br>2<br>0<br>1<br>0<br>3      | 18<br>24<br>29<br>33<br>31<br>18             |
| Johnson * Mensah * Seiko * Bradley * Pulliam * Tomaic Butler  | 2-4<br>4-4<br>0-2<br>8-13<br>7-16<br>1-3<br>0-1               | 0-1<br>0-0<br>0-2<br>0-0<br>1-3<br>1-3<br>0-0        | 0-3<br>0-2<br>0-0<br>7-9<br>0-0<br>1-2<br>5-6               | 2<br>10<br>4<br>2<br>4<br>1                | 2<br>1<br>1<br>1<br>3<br>1<br>3      | 4<br>8<br>0<br>23<br>15<br>4<br>5      | 0<br>2<br>1<br>1<br>1<br>1           | 2<br>1<br>1<br>3<br>2<br>1<br>2      | 1<br>1<br>0<br>1<br>0<br>0      | 0<br>2<br>0<br>1<br>0<br>3      | 18<br>24<br>29<br>33<br>31<br>18             |
| Johnson   | 2-4<br>4-4<br>0-2<br>8-13<br>7-16<br>1-3<br>0-1<br>0-1        | 0-1<br>0-0<br>0-2<br>0-0<br>1-3<br>1-3<br>0-0        | 0-3<br>0-2<br>0-0<br>7-9<br>0-0<br>1-2<br>5-6<br>1-2        | 2<br>10<br>4<br>2<br>4<br>1<br>1           | 2<br>1<br>1<br>3<br>1<br>3           | 4<br>8<br>0<br>23<br>15<br>4<br>5      | 0<br>2<br>1<br>1<br>1<br>1<br>1<br>0 | 2<br>1<br>1<br>3<br>2<br>1<br>2<br>0 | 1<br>1<br>0<br>1<br>0<br>0<br>0 | 0<br>2<br>0<br>1<br>0<br>3<br>0 | 18<br>24<br>29<br>33<br>31<br>18<br>16       |
| Johnson * Mensah * Seiko * Bradley * Pulliam * Tomaic Butler Diabate Baker-Mazara   | 2-4<br>4-4<br>0-2<br>8-13<br>7-16<br>1-3<br>0-1<br>0-1<br>1-4 | 0-1<br>0-0<br>0-2<br>0-0<br>1-3<br>1-3<br>0-0<br>0-1 | 0-3<br>0-2<br>0-0<br>7-9<br>0-0<br>1-2<br>5-6<br>1-2<br>4-5 | 2<br>10<br>4<br>2<br>4<br>1<br>1<br>2<br>6 | 2<br>1<br>1<br>1<br>3<br>1<br>3<br>1 | 4<br>8<br>0<br>23<br>15<br>4<br>5<br>1 | 0<br>2<br>1<br>1<br>1<br>1<br>1<br>0 | 2<br>1<br>1<br>3<br>2<br>1<br>2<br>0 | 1<br>1<br>0<br>1<br>0<br>0<br>0 | 0<br>2<br>0<br>1<br>0<br>3<br>0 | 18<br>24<br>29<br>33<br>31<br>18<br>16<br>10 |

Halftime: San Diego State 40, UC Riverside 30. FG%: San Diego State 46.9, UC Riverside 39.2. 3FG%: UC Riverside 27.3, San Diego State 18.2. FT%: UC Riverside 77.8, San Diego State 62.1. Officials: Tony Padilla. James Ford. Johnny Harrinaton. Technicals: none.



## **GAME 2**

## Brigham Young 66 San Diego State 60

Nov. 12, 2021 | Provo, Utah Marriott Center | Att.: 16,470

PROVO, Utah -- Aztec senior Nathan Mensah tied a career-high with 18 points and eight rebounds and classmate Trey Pulliam added 12 points and four assists but it was not enough as Brigham Young defeated San Diego State 66-60 on Friday evening.

"Well, obviously this is a major road game played in second game of the year," Aztec head coach Brian Dutcher said. "And I knew we weren't playing up to what we're going to be down this down the road, but I thought we competed hard enough to keep ourselves in the game and give ourselves a chance to win. We have to execute better at times. But I liked our grit. I liked our fight, like the way we got on the ball after loose balls, got on the floor, dove after it, and competed at a high level. Obviously, the keys of the game were trying to contain Barcello. He made the big basket at the end and to keep Lohner off the glass and he had the big tip and at the end. So we worked hard all game to prevent those things, but at the end those are the two players that made the plays that kind of sealed the victory for them."

In a closely contested game in which neither team led by more than six points, sophomore Keith Dinwiddie Jr. connected on a three-point field goal to give the Aztecs a 54-53 lead with 6:19 to play. It was San Diego State's final lead of th evening.

Brigham Young responded with an 8-2 run. Alex Barcello, who scored a team-high 17 points, scored six points during that spurt that put the Cougars up 61-56.

The Aztecs cut the deficit to three points on two occasions but was unable to draw any closer.

## **NATHAN CAN'T MISS**

As previously mentioned, Nathan Mensah tied a career-high with 18 points on the strength of 6-of-7 shooting from the field. The senior is now 10-for-11 from the floor in his two games this season. He went 4-for-4 from the field in the season opener against UC Riverside.

## **DEFENSE RULES**

San Diego State limited Brigham Young to 38.6 percent field goal shooting. It marked just the second time in the last 43 games (41-2) that the Aztecs have lost when limiting the opposition to 40 percent or less from the field.

| San Diego St  | ate FG   | 3FG   | FT  | R                                    | F_                                   | TP                                     | Α_                                   | TO                              | S                               | В                                    | MP   |
|---|--|---|---|--------------------------------------|--------------------------------------|--|--------------------------------------|---------------------------------|---------------------------------|--------------------------------------|--|
| Johnson *   | 1-4  | 0-1   | 1-2   | 6                                    | 1                                    | 3                                      | 0                                    | 3                               | 0                               | 0                                    | 19   |
| Mensah *  | 6-7  | 0-0   | 6-12  | 8                                    | 4                                    | 18                                     | 0                                    | 2                               | 0                               | _1_                                  | 23   |
| Seiko *   | 2-7  | 1-5   | 0-0   | 3                                    | 1                                    | 5                                      | _1_                                  | 0                               | 1_                              | 0                                    | 30   |
| Bradley *   | 4-11   | 0-2   | 0-0   | 3                                    | 3                                    | 8                                      | 2                                    | 2                               | 0                               | 0                                    | 23   |
| Pulliam *   | 5-14   | 1-6   | 1-2   | 3                                    | 3                                    | 12                                     | 4                                    | 0                               | 0                               | 0                                    | 36   |
| Butler  | 2-5  | 0-1   | 0-1   | 1                                    | 5                                    | 4                                      | 0                                    | 2                               | 2                               | 0                                    | 13   |
| Baker-Mazara  | 1-5  | 0-2   | 0-0   | 1                                    | 2                                    | 2                                      | 0                                    | 1                               | 0                               | 0                                    | 7  |
| <u>Tomaic</u>   | 0-1  | 0-1   | 0-0   | 3                                    | 0                                    | 0                                      | 0                                    | 0                               | 0                               | 0                                    | 15   |
| Diabate   | 0-1  | 0-0   | 1-2   | 3                                    | 1                                    | 1                                      | 0                                    | 0                               | 0                               | 0                                    | 10   |
| Arop  | 2-2  | 0-0   | 0-0   | 3                                    | 3                                    | 4                                      | _1_                                  | 0                               | 2                               | 0                                    | 12   |
| Dinwiddie Jr.   | 1-4  | 1-4   | 0-0   | 0                                    | 0                                    | 3                                      | 1                                    | 0                               | 1                               | 0                                    |  |
| TEAM  |  |   |   | 4                                    |                                      |  |                                      | 1                               |                                 |                                      |  |
| Totals  | 24-61  | 3-22  | 9-19  | 38                                   | 23                                   | 60                                     | 9                                    | -11                             | 6                               | 1                                    | 200  |
|   |  |   |   |                                      |                                      |  |                                      |                                 |                                 |                                      |  |
|   |  |   |   |                                      |                                      |  |                                      |                                 |                                 |                                      |  |
| Brigham You   | ng FG  | 3FG   | FT  | R                                    | F                                    | TP                                     | A                                    | TO                              | s                               | В                                    | MP   |
| Brigham You<br>George *   | ng FG<br>1-3   | <b>3FG</b><br>0-1   | FT<br>2-4   | <b>R</b>                             | F 1                                  | <u>TP</u>                              | <b>A</b>                             | <b>TO</b>                       | <b>S</b>                        | <b>B</b> 2                           | MP<br>17                                     |
|   |  |   |   |                                      |                                      |  |                                      |                                 |                                 |                                      |  |
| George *  | 1-3  | 0-1   | 2-4   | 3                                    | 1                                    | 4                                      | 1                                    | 1                               | 0                               | 2                                    | 17   |
| George *<br>Lohner *  | 1-3<br>3-12  | 0-1<br>0-4  | 2-4<br>1-2  | 3                                    | 1 4                                  | 4<br>7                                 | 1 0                                  | 1<br>2<br>0                     | 0                               | 2                                    | 17<br>31                                     |
| George * Lohner * Baxter *  | 1-3<br>3-12<br>3-4   | 0-1<br>0-4<br>0-0   | 2-4<br>1-2<br>0-0   | 3<br>8<br>4                          | 1 4 2                                | 4<br>7<br>6                            | 0                                    | 1<br>2<br>0                     | 0 0                             | 2<br>0<br>1                          | 17<br>31<br>10                               |
| George  | 1-3<br>3-12<br>3-4<br>2-12                                     | 0-1<br>0-4<br>0-0<br>1-3                                    | 2-4<br>1-2<br>0-0<br>8-8                                    | 3<br>8<br>4<br>3                     | 1 4 2                                | 4<br>7<br>6<br>13                      | 1 0 1 5                              | 1<br>2<br>0                     | 0<br>0<br>0<br>0                | 2<br>0<br>1<br>0                     | 17<br>31<br>10<br>32                         |
| George  | 1-3<br>3-12<br>3-4<br>2-12<br>6-10                             | 0-1<br>0-4<br>0-0<br>1-3<br>3-5                             | 2-4<br>1-2<br>0-0<br>8-8<br>2-2                             | 3<br>8<br>4<br>3                     | 1<br>4<br>2<br>1                     | 4<br>7<br>6<br>13                      | 1<br>0<br>1<br>5                     | 1<br>2<br>0<br>1<br>3           | 0<br>0<br>0<br>0                | 2<br>0<br>1<br>0                     | 17<br>31<br>10<br>32<br>34                   |
| Seorge  | 1-3<br>3-12<br>3-4<br>2-12<br>6-10<br>3-7                      | 0-1<br>0-4<br>0-0<br>1-3<br>3-5<br>0-2                      | 2-4<br>1-2<br>0-0<br>8-8<br>2-2<br>2-4                      | 3<br>8<br>4<br>3<br>2<br>6           | 1<br>4<br>2<br>1<br>1                | 4<br>7<br>6<br>13<br>17<br>8           | 1<br>0<br>1<br>5<br>3<br>0           | 1<br>2<br>0<br>1<br>3           | 0<br>0<br>0<br>0<br>0           | 2<br>0<br>1<br>0<br>0                | 17<br>31<br>10<br>32<br>34<br>24             |
| Seorge   *   Lohner   *   Saxter   *   Lucas   *   Sarcello   *   Knight   Traore   *                                     | 1-3<br>3-12<br>3-4<br>2-12<br>6-10<br>3-7<br>4-6               | 0-1<br>0-4<br>0-0<br>1-3<br>3-5<br>0-2<br>0-0               | 2-4<br>1-2<br>0-0<br>8-8<br>2-2<br>2-4<br>1-1               | 3<br>8<br>4<br>3<br>2<br>6<br>8      | 1<br>4<br>2<br>1<br>1<br>1<br>3      | 4<br>7<br>6<br>13<br>17<br>8<br>9      | 1<br>0<br>1<br>5<br>3<br>0           | 1<br>2<br>0<br>1<br>3<br>1<br>0 | 0<br>0<br>0<br>0<br>1           | 2<br>0<br>1<br>0<br>0                | 17<br>31<br>10<br>32<br>34<br>24<br>27       |
| Seorge   *   Lohner   *   Eaxter   *   Lucas   *   Earcello   *   Knight   Traore   Knell     Seorge     Traore     Knell | 1-3<br>3-12<br>3-4<br>2-12<br>6-10<br>3-7<br>4-6<br>0-3        | 0-1<br>0-4<br>0-0<br>1-3<br>3-5<br>0-2<br>0-0<br>0-3        | 2-4<br>1-2<br>0-0<br>8-8<br>2-2<br>2-4<br>1-1<br>0-0        | 3<br>8<br>4<br>3<br>2<br>6<br>8      | 1<br>4<br>2<br>1<br>1<br>1<br>3<br>3 | 4<br>7<br>6<br>13<br>17<br>8<br>9      | 1<br>0<br>1<br>5<br>3<br>0<br>2      | 1<br>2<br>0<br>1<br>3<br>1<br>0 | 0<br>0<br>0<br>0<br>1<br>0<br>0 | 2<br>0<br>1<br>0<br>0<br>1           | 17<br>31<br>10<br>32<br>34<br>24<br>27<br>14 |
| George * Lohner * Baxter * Lucas * Barcello * Knight Traore Knell Johnson   | 1-3<br>3-12<br>3-4<br>2-12<br>6-10<br>3-7<br>4-6<br>0-3<br>0-0 | 0-1<br>0-4<br>0-0<br>1-3<br>3-5<br>0-2<br>0-0<br>0-3<br>0-0 | 2-4<br>1-2<br>0-0<br>8-8<br>2-2<br>2-4<br>1-1<br>0-0<br>2-2 | 3<br>8<br>4<br>3<br>2<br>6<br>8<br>2 | 1<br>4<br>2<br>1<br>1<br>1<br>3<br>3 | 4<br>7<br>6<br>13<br>17<br>8<br>9<br>0 | 1<br>0<br>1<br>5<br>3<br>0<br>2<br>0 | 1<br>2<br>0<br>1<br>3<br>1<br>0 | 0<br>0<br>0<br>0<br>1<br>0<br>0 | 2<br>0<br>1<br>0<br>0<br>1<br>0<br>0 | 17<br>31<br>10<br>32<br>34<br>24<br>27<br>14 |

Halftime: Brigham Young 32, San Diego State 30. FG%: San Diego State 39.3, Brigham Young 38.6. 3FG%: Brigham Young 22.2, San Diego State 13.6. FT%: Brigham Young 78.3, San Diego State 47.4. Officials: David Hall, Eric Curry, Larry Spaulding. Technicals: none.



# GAME 3 San Diego State 65 Arizona State 63

Nov. 18, 2021 | San Diego, Calif. Viejas Arena | Att.: 12,414

SAN DIEGO — Trey Pulliam made a go-ahead floater in the lane with 1:05 left and San Diego State held off Arizona State 65-63 Thursday night.

"All right. Good game. That's my statement," Aztec head coach Brian Dutcher said. "No, no, it was a hard-fought game. You know, I don't know if either team played up to what the coaches think their potential is, but both teams played hard and they competed at a high level. Sometimes that's enough and it was tonight. We competed and fought and toughed out a win. So we have lessons to learn, we'll get better, but it's an exciting way in front of a fantastic crowd. I forget what this crowd is like when you miss it for a whole year and then to get into the building and have this kind of Aztec support, I don't think anyone in the country has it like this. It was fantastic. You think the back-toback games, we had at BYU 20,000 and 12,000 plus here tonight. That's the kind of atmosphere any kid dreams to play in front of and you know, our team had it back-to-back games."

Lamont Butler scored 14 points for SDSU (2-1), which beat the Sun Devils (2-2) for the second straight year. Matt Bradley scored 12 and Keshad Johnson and Nathan Mensah had 10 each for the

Pulliam's floater gave the Aztecs a 64-63 lead.

ASU missed three 3-pointers in the final 16 seconds, including a desperation shot by Jamiya Neal with three seconds left, after Bradley made one of two free throws.

Marreon Jackson scored 16 and Kimani Lawrence had 14 points and 12 rebounds for ASU.

Arizona State took a 39-30 lead early in the second half before SDSU used a 12-0 run to take the lead. Butler and Adam Seiko had 3-pointers and Mensah a slam dunk after rebounding a missed free throw by Butler.

ASU worked the lead back to four before SDSU came back on 3-pointers by Butler and Seiko. ASU's last lead was 63-61 on Jackson's jumper with 1:43 left.

Both teams shot poorly. SDSU shot 39.2% while ASU shot 37.3%. ASU made only 6 of 28 3-pointers (21.4%) while SDSU made 6 of 21 (28.6%).

ASU led 30-28 at halftime.

| Arizona State   | FG   | 3FG   | FT  | R                               | F                          | TP                               | Α                          | TO                         | S                          | В                     | MP                             |
|---|--|---|---|---------------------------------|----------------------------|----------------------------------|----------------------------|----------------------------|----------------------------|-----------------------|--------------------------------|
| Graham *  | 3-8  | 0-2   | 0-4   | 4                               | 4                          | 6                                | 1                          | 2                          | 0                          | 2                     | 26                             |
| Lawrence *  | 7-10   | 0-0   | 0-0   | 12                              | 2                          | 14                               | 3                          | 2                          | 0                          | - 1                   | 33                             |
| Horne *   | 3-8  | 1-5   | 2-2   | 1                               | 4                          | 9                                | 0                          | 2                          | 0                          | 0                     | 25                             |
| Muhammad *  | 2-8  | 2-5   | 3-3   | 1                               | 2                          | 9                                | 0                          | 0                          | 2                          | 0                     | 30                             |
| Jackson *   | 5-18   | 2-12  | 4-5   | 7                               | 1                          | 16                               | 7                          | 2                          | 3                          | 0                     | 35                             |
| Heath   | 1-5  | 1-3   | 2-2   | 1                               | 2                          | 5                                | 0                          | 2                          | 1                          | 0                     | 14                             |
| Gaffney   | 0-0  | 0-0   | 0-0   | - 1                             | 4                          | 0                                | 1                          | 1                          | 2                          | 1                     | 19                             |
| Neal  | 1-2  | 0-1   | 2-2   | _1_                             | _1_                        | 4                                | _1_                        | 0                          | 0                          | 0                     | 17                             |
| Boakye  | 0-0  | 0-0   | 0-0   | 1                               | 0                          | 0                                | 0                          | 0                          | 0                          | 0                     | 2                              |
| TEAM  |  |   |   | 2                               |                            |                                  |                            | 0                          |                            |                       |                                |
| Totals  | 22-59  | 6-28  | 13-18   | 31                              | 20                         | 63                               | 13                         | 11                         | 8                          | 4                     | 200                            |
|   |  |   |   |                                 |                            |                                  |                            |                            |                            |                       |                                |
| San Diego St  | ite FG   | 3FG   | FT  | R                               | F                          | TP                               | Α                          | TO.                        | S                          | В                     | MP                             |
| Johnson *   | 4-6  | 0-2   | 2-2   | 3                               | 3                          | 10                               | 2                          | 1                          | 1                          | 1                     | 23                             |
| Mensah *  | 3-5  | 1-1   | 3-4   | 9                               | 2                          | 10                               | _1_                        | _1_                        | 0                          | _1_                   | 30                             |
| Bradlev *   |  |   |   | 8                               | 3                          | 12                               | - 1                        | 1                          | 2                          | 0                     | 30                             |
|   | 3-11   | 0-4   | 6-10  |                                 |                            |                                  |                            |                            |                            | U_                    |                                |
| Pulliam *   | 3-11<br>1-5                                    | 0-4<br>0-1                                    | 6-10<br>2-4                                   | 6                               | 3                          | 4                                | 4                          | i                          | 1                          | 0                     | 31                             |
|   |  |   |   |                                 |                            |                                  |                            |                            |                            |                       | 31<br>29                       |
| Pulliam *   | 1-5  | 0-1   | 2-4   | 6                               | 3                          | 4<br>14<br>6                     | 4                          | 1                          | 1                          | 0                     |                                |
| Pulliam * Butler *  | 1-5<br>4-10                                    | 0-1<br>2-6                                    | 2-4<br>4-6                                    | 6                               | 3                          | 4<br>14                          | 4                          | 1 3                        | 1 2                        | 0                     | 29                             |
| Pulliam * Butler * Seiko  | 1-5<br>4-10<br>2-4                             | 0-1<br>2-6<br>2-4                             | 2-4<br>4-6<br>0-0                             | 6<br>3<br>1                     | 3<br>2<br>1                | 4<br>14<br>6                     | 4<br>3<br>0                | 3 0                        | 1<br>2<br>1                | 0 0                   | 29<br>22                       |
| Pulliam * Butler * Seiko Tomaic   | 1-5<br>4-10<br>2-4<br>1-2                      | 0-1<br>2-6<br>2-4<br>1-1                      | 2-4<br>4-6<br>0-0<br>0-0                      | 6<br>3<br>1                     | 3<br>2<br>1                | 4<br>14<br>6<br>3                | 4<br>3<br>0                | 1<br>3<br>0<br>1           | 1<br>2<br>1<br>0           | 0<br>0<br>0           | 29<br>22<br>11<br>11<br>4      |
| Pulliam * Butler * Seiko Tomaic Baker-Mazara                            | 1-5<br>4-10<br>2-4<br>1-2<br>1-4               | 0-1<br>2-6<br>2-4<br>1-1<br>0-1               | 2-4<br>4-6<br>0-0<br>0-0<br>2-2               | 6<br>3<br>1<br>1<br>2           | 3<br>2<br>1<br>1           | 4<br>14<br>6<br>3<br>4           | 4<br>3<br>0<br>0           | 1<br>3<br>0<br>1           | 1<br>2<br>1<br>0           | 0<br>0<br>0<br>0      | 29<br>22<br>11<br>11           |
| Pulliam * Butler * Seiko Tomaic Baker-Mazara Diabate                    | 1-5<br>4-10<br>2-4<br>1-2<br>1-4<br>0-2        | 0-1<br>2-6<br>2-4<br>1-1<br>0-1<br>0-0        | 2-4<br>4-6<br>0-0<br>0-0<br>2-2<br>0-0        | 6<br>3<br>1<br>1<br>2<br>0      | 3<br>2<br>1<br>1<br>1<br>0 | 4<br>14<br>6<br>3<br>4<br>0      | 4<br>3<br>0<br>0<br>0      | 1<br>3<br>0<br>1<br>0      | 1<br>2<br>1<br>0<br>1      | 0<br>0<br>0<br>0<br>0 | 29<br>22<br>11<br>11<br>4      |
| Pulliam * Butler * Seiko Tomaic Baker-Mazara Diabate Dinwiddie Jr.      | 1-5<br>4-10<br>2-4<br>1-2<br>1-4<br>0-2<br>1-1 | 0-1<br>2-6<br>2-4<br>1-1<br>0-1<br>0-0<br>0-0 | 2-4<br>4-6<br>0-0<br>0-0<br>2-2<br>0-0<br>0-0 | 6<br>3<br>1<br>1<br>2<br>0      | 3<br>2<br>1<br>1<br>1<br>0 | 4<br>14<br>6<br>3<br>4<br>0<br>2 | 4<br>3<br>0<br>0<br>0<br>0 | 1<br>3<br>0<br>1<br>0<br>0 | 1<br>2<br>1<br>0<br>1<br>0 | 0<br>0<br>0<br>0<br>0 | 29<br>22<br>11<br>11<br>4<br>3 |
| Pulliam * Butler * Seiko Tomaic Baker-Mazara Diabate Dinwiddie Jr. Arop | 1-5<br>4-10<br>2-4<br>1-2<br>1-4<br>0-2<br>1-1 | 0-1<br>2-6<br>2-4<br>1-1<br>0-1<br>0-0<br>0-0 | 2-4<br>4-6<br>0-0<br>0-0<br>2-2<br>0-0<br>0-0 | 6<br>3<br>1<br>1<br>2<br>0<br>0 | 3<br>2<br>1<br>1<br>1<br>0 | 4<br>14<br>6<br>3<br>4<br>0<br>2 | 4<br>3<br>0<br>0<br>0<br>0 | 1<br>3<br>0<br>1<br>0<br>0 | 1<br>2<br>1<br>0<br>1<br>0 | 0<br>0<br>0<br>0<br>0 | 29<br>22<br>11<br>11<br>4<br>3 |

Halftime: Arizona State 30, San Diego State 28. FG%: San Diego State 39.2, Arizona State 37.3.
3FG%: San Diego State 28.6, Arizona State 21.4. FT%: Arizona State 72.2, San Diego State 67.9. Officials: Randy McCall. Chris Rastatter. Mike Reed. Technicals: Bradley (San Diego State).



## **GAME 4**

## San Diego State 68 UT Arlington 62

Nov. 20, 2021 | San Diego, Calif. Viejas Arena | Att.: 11,903

SAN DIEGO -- Senior Matt Bradley had 15 points and six rebounds and senior Trey Pulliam added 11 points as San Diego State defeated UT Arlington, 68-62, at Viejas Arena on Saturday night.

"We did everything we had to do to try to get them ready to play tonight," Aztec head coach Brian Dutcher said. "It's the first time in a long time where we've actually played live (at shootaround), because I didn't think they were engaged enough and mentally ready to play and that's on me. That's my job as the head coach. One of my job's is to get them ready to play and the other is to put them in a position to win and I have to do a better job of both. I always say it's better to learn in a win rather than a defeat, and that's what we did. We have a lot of lessons to learn."

The Aztecs (3-1) connected on 30-of-34 free throw attempts in the contest. The 30 makes were the most since March 1, 2006 and the 88.2 percent from the line on at least 30 attempts was its highest in the last 26 seasons.

The Mavs (1-4) kept the game close throughout, with San Diego State never building an advantage greater than 10 points.

The game was tied at 46 with 8:38 to play, when the Aztecs went on a 9-0 run. Nathan Mensah and Bradley combined for three free throws and Lamont Butler followed with a three-pointer in transition and Bradley capped the run with a trey of his own.

"We've just got to pay respects to Texas Arlington," senior guard Matt Bradley said. "They came in here and really battled. It was a battle from the start to the end and, I think it took certain plays for us to wake up. They were crashing the glass hard, something we've been working on throughout the season. And I think we've just got to continue to keep our mental (state) right, and just get better every day."

For the fourth game this season, San Diego State held its opponent to under 70 points, and less than 40 percent shooting from the floor. The Aztecs are 65-5 in the Dutcher era (since the start of the 2017-18 season) when they limit the opponents to less than 40 percent shooting and are 31-8 when they hold an opponent to between 60-69 points.

## THE NOTE

San Diego State is now 35-1 the last 36 times it has attempted more free throws than its opponent.

|  |                           |  |  |  | _                                    | _                               |  |                                 |                                      |                                 | _                          |  |
|--|---------------------------|--|--|--|--------------------------------------|---------------------------------|--|---------------------------------|--------------------------------------|---------------------------------|----------------------------|--|
| UT Arling  |                           | FG   | 3FG  | FT   | R                                    | F                               | TP                                     | A_                              | TO_                                  | S                               | В                          | MP   |
| <u>Ehiogu</u>  | *                         | 0-3  | 0-0  | 0-0  | _1_                                  | 4                               | 0                                      | 0                               | 1_                                   | 0                               | 4                          | 20   |
| Young Jr.  | *                         | 0-6  | 0-1  | 0-0  | 10                                   | 0                               | 0                                      | 3                               | 1_                                   | 2                               | 0                          | 26   |
| Levi   | *                         | 2-8  | 0-0  | 1-4  | 4                                    | 2                               | 5                                      | 4                               | 2                                    | 2                               | 0                          | 32   |
| Azore  | *                         | 5-16   | 0-2  | 5-7  | 2                                    | 5                               | 15                                     | 0                               | 4                                    | 1                               | 0                          | 37   |
| Castro   | *                         | 7-15   | 3-7  | 0-0  | 5                                    | 1                               | 17                                     | 2                               | 3                                    | 1                               | 1                          | 35   |
| Wilson   |                           | 2-2  | 0-0  | 0-0  | 2                                    | 5                               | 4                                      | 0                               | - 1                                  | 0                               | 0                          | 12   |
| Hoiberg  |                           | 3-6  | 2-3  | 0-0  | 2                                    | 2                               | 8                                      | 1                               | 0                                    | 0                               | 0                          | 19   |
| Elame  |                           | 5-8  | 0-1  | 1-2  | 3                                    | 4                               | -11                                    | 0                               | - 1                                  | 0                               | 0                          | - 11   |
| Rojas  |                           | 1-1  | 0-0  | 0-0  | 0                                    | 3                               | 2                                      | 0                               | 0                                    | 0                               | 0                          | 8  |
| TEAM   |                           |  |  |  | 5                                    |                                 |  |                                 | 0                                    |                                 |                            |  |
| Totals   |                           | 25-65  | 5-14   | 7-13   | 34                                   | 26                              | 62                                     | 10                              | 13                                   | 56                              | 5                          | 200  |
|  |                           |  |  |  |                                      |                                 |  |                                 |                                      |                                 |                            |  |
|  |                           |  |  |  |                                      |                                 |  |                                 |                                      |                                 |                            |  |
| San Diego  | Sta                       | te FG  | 3FG  | FT   | R                                    | F                               | TP                                     | A                               | TO                                   | s                               | В                          | MP   |
| San Diego<br>Johnson                                       | Sta<br>*                  | te FG<br>2-4   | <b>3FG</b> 0-0                                       | FT 4-4   | <b>R</b> 7                           | <u>F</u> 2                      | <u>TP</u>                              | A 3                             | <b>TO</b>                            | <b>S</b>                        | <u>B</u>                   |  |
|  |                           |  |  |  |                                      |                                 |  |                                 |                                      |                                 |                            | 25   |
| Johnson  | *                         | 2-4  | 0-0  | 4-4  | 7                                    | 2                               | 8                                      | 3                               | 0                                    | 0                               | 1                          | 25<br>21                                     |
| Johnson<br>Mensah  | *                         | 2-4<br>3-8   | 0-0<br>0-0   | 4-4<br>3-5   | 7<br>4                               | 2                               | 8<br>9                                 | 3                               | 0<br>5                               | 0                               | 1                          | 25<br>21<br>33                               |
| Johnson<br>Mensah<br>Bradley                               | *                         | 2-4<br>3-8<br>3-9                                    | 0-0<br>0-0<br>2-5                                    | 4-4<br>3-5<br>7-7                                    | 7<br>4<br>6                          | 3 3                             | 8<br>9<br>15                           | 3<br>1<br>3                     | 0<br>5<br>2                          | 0 0                             | 1<br>3<br>0                | 25<br>21<br>33<br>31                         |
| Johnson<br>Mensah<br>Bradley<br>Pulliam                    | * * *                     | 2-4<br>3-8<br>3-9<br>2-6                             | 0-0<br>0-0<br>2-5<br>2-2                             | 4-4<br>3-5<br>7-7<br>5-5                             | 7<br>4<br>6                          | 2<br>3<br>3<br>4                | 8<br>9<br>15<br>11                     | 3<br>1<br>3<br>2                | 0<br>5<br>2<br>1                     | 0<br>0<br>0                     | 1<br>3<br>0                | 25<br>21<br>33<br>31<br>30                   |
| Johnson<br>Mensah<br>Bradley<br>Pulliam<br>Butler          | * * * * *                 | 2-4<br>3-8<br>3-9<br>2-6<br>3-7                      | 0-0<br>0-0<br>2-5<br>2-2<br>1-2                      | 4-4<br>3-5<br>7-7<br>5-5<br>2-3                      | 7<br>4<br>6<br>1<br>4                | 2<br>3<br>3<br>4<br>2           | 8<br>9<br>15<br>11<br>9                | 3<br>1<br>3<br>2<br>3           | 0<br>5<br>2<br>1<br>5                | 0<br>0<br>0<br>1<br>3           | 1<br>3<br>0<br>0           | 25<br>21<br>33<br>31                         |
| Johnson<br>Mensah<br>Bradley<br>Pulliam<br>Butler<br>Seiko | * * * * *                 | 2-4<br>3-8<br>3-9<br>2-6<br>3-7<br>0-4               | 0-0<br>0-0<br>2-5<br>2-2<br>1-2<br>0-3               | 4-4<br>3-5<br>7-7<br>5-5<br>2-3<br>2-2               | 7<br>4<br>6<br>1<br>4                | 2<br>3<br>3<br>4<br>2           | 8<br>9<br>15<br>11<br>9                | 3<br>1<br>3<br>2<br>3<br>0      | 0<br>5<br>2<br>1<br>5                | 0<br>0<br>0<br>1<br>3           | 1<br>3<br>0<br>0<br>0      | 25<br>21<br>33<br>31<br>30<br>16<br>10       |
| Johnson Mensah Bradley Pulliam Butler Seiko Baker-Mazi     | *     *     *     *     * | 2-4<br>3-8<br>3-9<br>2-6<br>3-7<br>0-4<br>0-3<br>2-2 | 0-0<br>0-0<br>2-5<br>2-2<br>1-2<br>0-3<br>0-1<br>0-0 | 4-4<br>3-5<br>7-7<br>5-5<br>2-3<br>2-2<br>2-2<br>5-6 | 7<br>4<br>6<br>1<br>4<br>1<br>0      | 2<br>3<br>3<br>4<br>2<br>0      | 8<br>9<br>15<br>11<br>9<br>2           | 3<br>1<br>3<br>2<br>3<br>0      | 0<br>5<br>2<br>1<br>5<br>0           | 0<br>0<br>0<br>1<br>3<br>0      | 1<br>3<br>0<br>0<br>0      | 25<br>21<br>33<br>31<br>30<br>16<br>10<br>22 |
| Johnson Mensah Bradley Pulliam Butler Seiko Baker-Mazi     | *     *     *     *     * | 2-4<br>3-8<br>3-9<br>2-6<br>3-7<br>0-4<br>0-3        | 0-0<br>0-0<br>2-5<br>2-2<br>1-2<br>0-3<br>0-1        | 4-4<br>3-5<br>7-7<br>5-5<br>2-3<br>2-2<br>2-2        | 7<br>4<br>6<br>1<br>4<br>1<br>0<br>4 | 2<br>3<br>3<br>4<br>2<br>0<br>2 | 8<br>9<br>15<br>11<br>9<br>2<br>2<br>9 | 3<br>1<br>3<br>2<br>3<br>0<br>1 | 0<br>5<br>2<br>1<br>5<br>0<br>1<br>3 | 0<br>0<br>0<br>1<br>3<br>0<br>0 | 1<br>3<br>0<br>0<br>0<br>0 | 25<br>21<br>33<br>31<br>30<br>16<br>10       |

Halftime: San Diego State 31, UT Arlington 28. FG%: UT Arlington 38.5, San Diego State 34.8. 3FG%: San Diego State 40.0, UT Arlington 35.7. FT%: San Diego State 88.2, UT Arlington 53.8. Officials: Tony Padilla, Glen Mayberry, Shawn Lehigh. Technicals: Johnson, Mensah (San Diego State); Wilson (UT Arlington).



## GAME 5

## San Diego State 73 Georgetown 56

Nov. 25, 2021 | Anaheim, Calif. Anaheim Arena | Att.: 1.402

ANAHEIM, Calif. — Matt Bradley scored 18 points, Lamont Butler added a career-high 16 and the San Diego State Aztecs used a 15-to-1 second half run to pull away from the Georgetown Hoyas and give head coach Brian Dutcher the 100th victory of his career in a 73-56 win in the semifinal game of the Paycom Wooden Legacy in Anaheim Arena.

Coach Dutcher reached the milestone in his 132nd game leading the Aztecs. In comparison, Aztec Hall of Fame coach Steve Fisher reached 100 victories at San Diego State in his 205th game on the Mesa.

San Diego State (4-1) shot a season-high 48.3 percent (29-of-60) from the floor which included seven three pointers. Butler was perfect from the field going 6-of-6, including three 3-pointers. He is the first Aztec in 26 seasons to be perfect from the field, sinking at least six field goals, three from the bonus distance.

The game went back and forth for the first 15 minutes. But tied at 28-28 and 4:07 to go before the intermission, the Aztecs went on a 12-4 run to close the half and take a 40-32 lead into the break. Four players contributed to the run with the last five coming from Adam Seiko, who hit a three at the buzzer. SDSU shot 54.8 percent in the first 20 minutes and had 12 assists on 17 made buckets.

The second half saw SDSU open with a 14-7 spurt to increase the advantage to 15 points, 54-39 with 15:14 to play. Butler contributed 10 points in the run. The game looked to be in hand, but the Hoyas made a run over the following five and a half minutes and cut the lead to 57-53 with 9:39 to play.

However, from there the vaunted Aztec defense took over. San Diego State did not surrender a field goal for the remainder of the game. The Hoyas (2-2) missed seven shots, SDSU forced them into seven turnovers and used a 15-1 run to blow the game open, en route to the 17-point victory.

San Diego State will play for the championship of the Paycom Wooden Legacy on Friday, Nov. 26 against Southern California. Tip is scheduled for 8:30 p.m. and the game will be broadcast on ESPN2.

| Georgetown   | FG   | 3FG   | FT  | R   | F   | TP  | Α  | TO   | S  | В  | MP  |
|--|--|---|---|---|---|---|--|--|--|--|---|
| Ighoefe *  | 0-2  | 0-0   | 0-0   | 7   | 2   | 0   | 0  | 2  | 0  | 3  | 17  |
| Mohammed *   | 8-12   | 1-4   | 3-5   | 4   | 2   | 20  | 0  | 1  | 1  | 0  | 32  |
| Harris *   | 8-17   | 1-6   | 2-2   | 2   | 3   | 19  | 3  | 4  | 2  | 0  | 35  |
| Rice *   | Z-9  | 2-7   | 2-3   | 4   | 2   | 8   | 0  | 0  | 0  | 1  | 29  |
| Carey *  | 0-7  | 0-2   | 4-4   | 9   | 1   | 4   | 3  | 2  | 1  | 0  | 32  |
| Wilson   | 0-0  | 0-0   | 0-1   | 1   | 0   | 0   | 0  | 0  | 0  | 0  | 7   |
| Billingsley  | 1-2  | 0-0   | 1-2   | 1   | 5   | 3   | 0  | 0  | 0  | 0  | 12  |
| Riley  | 0-2  | 0-1   | 0-0   | 1   | 0   | 0   | 0  | 0  | 0  | 0  | 9   |
| Mutombo  | 1-4  | 0-0   | 0-1   | 4   | 1   | 2   | 0  | 1  | 0  | 2  | 13  |
| Beard  | 0-0  | 0-0   | 0-0   | 1   | 0   | 0   | 0  | 1  | 0  | 0  | 4   |
| Holloway   | 0-2  | 0-0   | 0-0   | 1   | 5   | 0   | 0  | 3  | 1_   | 0  | 9   |
| Clark  | 0-0  | 0-0   | 0-0   | _1_   | 0   | 0   | 0  | _1_  | 0  | 0  | 1   |
| TEAM   |  |   |   | 2   |   |   |  | 0  |  |  |   |
| Totals   | 20-57  | 4-20  | 12-18   | 38  | 21  | 56  | 6  | 15   | 5  | 6  | 200   |
|  |  |   |   |   |   |   |  |  |  |  |   |
| San Diego Si   | ate FG   | 3FG   | FT  | R   | F   | TP  | Α  | TO   | s  | В  | MP  |
| San Diego St<br>Johnson *  |  | <b>3FG</b> 0-0  | FT 2-3  | <b>R</b>  | <b>F</b> 2  | <u>TP</u>   | <b>A</b>                                       | <b>TO</b>  | <b>S</b>                                       | <b>B</b>                                       | <u>MP</u><br>20   |
|  | 3-4  |   |   |   |   |   |  |  |  |  |   |
| Johnson *  | 3-4<br>1-5   | 0-0   | 2-3   | 4   | 2   | 8   | 0  | 1  | 0  | 0  | 20  |
| Johnson *<br>Mensah *  | 3-4<br>1-5<br>7-16   | 0-0<br>0-0  | 2-3<br>2-2  | 4   | 2   | 8   | 0  | 1 2  | 0  | 0 4  | 20<br>23  |
| Johnson * Mensah * Bradley *   | 3-4<br>1-5<br>7-16<br>3-9<br>6-6   | 0-0<br>0-0<br>1-5<br>1-3<br>3-3   | 2-3<br>2-2<br>3-5<br>0-2<br>1-2   | 4<br>6<br>7<br>1<br>2   | 2<br>2<br>2<br>2<br>4                               | 8<br>4<br>18<br>7<br>16                               | 0<br>0<br>3<br>8<br>3                          | 1<br>2<br>4<br>1   | 0<br>1<br>0<br>3<br>3                          | 0<br>4<br>1<br>1<br>0                          | 20<br>23<br>31  |
| Johnson * Mensah * Bradley * Pulliam *   | 3-4<br>1-5<br>7-16<br>3-9  | 0-0<br>0-0<br>1-5<br>1-3  | 2-3<br>2-2<br>3-5<br>0-2  | 4<br>6<br>7<br>1  | 2<br>2<br>2<br>2                                    | 8<br>4<br>18<br>7                                     | 0<br>0<br>3<br>8                               | 1<br>2<br>4<br>1   | 0<br>1<br>0<br>3                               | 0<br>4<br>1                                    | 20<br>23<br>31<br>35                                    |
| Johnson * Mensah * Bradley * Pulliam * Butler * Tomaic Seiko   | 3-4<br>1-5<br>7-16<br>3-9<br>6-6<br>0-3<br>2-2                             | 0-0<br>0-0<br>1-5<br>1-3<br>3-3<br>0-3                                    | 2-3<br>2-2<br>3-5<br>0-2<br>1-2   | 4<br>6<br>7<br>1<br>2   | 2<br>2<br>2<br>2<br>4<br>0                          | 8<br>4<br>18<br>7<br>16<br>0<br>5                     | 0<br>0<br>3<br>8<br>3<br>0                     | 1<br>2<br>4<br>1   | 0<br>1<br>0<br>3<br>3<br>0                     | 0<br>4<br>1<br>1<br>0                          | 20<br>23<br>31<br>35<br>20                              |
| Johnson * Mensah * Bradley * Pulliam * Butler * Tomaic Seiko Dinwiddie Jr.                                 | 3-4<br>1-5<br>7-16<br>3-9<br>6-6<br>0-3<br>2-2<br>1-3                      | 0-0<br>0-0<br>1-5<br>1-3<br>3-3<br>0-3<br>1-1                             | 2-3<br>2-2<br>3-5<br>0-2<br>1-2<br>0-0<br>0-0                             | 4<br>6<br>7<br>1<br>2<br>1<br>2                               | 2<br>2<br>2<br>2<br>4<br>0                          | 8<br>4<br>18<br>7<br>16<br>0<br>5                     | 0<br>0<br>3<br>8<br>3<br>0<br>0                | 1<br>2<br>4<br>1<br>1<br>0<br>0                                    | 0<br>1<br>0<br>3<br>3<br>0                     | 0<br>4<br>1<br>1<br>0<br>1<br>0                | 20<br>23<br>31<br>35<br>20<br>10<br>10                  |
| Johnson * Mensah * Bradley * Pulliam * Butler * Tomaic Seiko   | 3-4<br>1-5<br>7-16<br>3-9<br>6-6<br>0-3<br>2-2<br>1-3<br>4-7               | 0-0<br>0-0<br>1-5<br>1-3<br>3-3<br>0-3                                    | 2-3<br>2-2<br>3-5<br>0-2<br>1-2<br>0-0<br>0-0                             | 4<br>6<br>7<br>1<br>2<br>1<br>2<br>0<br>3                     | 2<br>2<br>2<br>2<br>4<br>0<br>1<br>2                | 8<br>4<br>18<br>7<br>16<br>0<br>5<br>3                | 0<br>0<br>3<br>8<br>3<br>0<br>0<br>0           | 1<br>2<br>4<br>1<br>1<br>0<br>0                                    | 0<br>1<br>0<br>3<br>3<br>0<br>1                | 0<br>4<br>1<br>1<br>0<br>1<br>0<br>0           | 20<br>23<br>31<br>35<br>20<br>10                        |
| Johnson * Mensah * Bradley * Pulliam * Butler * Tomaic Seiko Dinwiddie Jr.                                 | 3-4<br>1-5<br>7-16<br>3-9<br>6-6<br>0-3<br>2-2<br>1-3<br>4-7<br>0-1        | 0-0<br>0-0<br>1-5<br>1-3<br>3-3<br>0-3<br>1-1                             | 2-3<br>2-2<br>3-5<br>0-2<br>1-2<br>0-0<br>0-0<br>0-0<br>0-0               | 4<br>6<br>7<br>1<br>2<br>1<br>2<br>0<br>3                     | 2<br>2<br>2<br>4<br>0<br>1<br>2<br>2                | 8<br>4<br>18<br>7<br>16<br>0<br>5<br>3<br>8           | 0<br>0<br>3<br>8<br>3<br>0<br>0<br>0           | 1<br>2<br>4<br>1<br>1<br>0<br>0                                    | 0<br>1<br>0<br>3<br>3<br>0<br>1<br>0<br>0      | 0<br>4<br>1<br>1<br>0<br>1<br>0                | 20<br>23<br>31<br>35<br>20<br>10<br>10<br>18<br>11<br>6 |
| Johnson * Mensah * Bradley * Pulliam * Butler * Tomaic Seiko Dinwiddie Jr. Diabate                         | 3-4<br>1-5<br>7-16<br>3-9<br>6-6<br>0-3<br>2-2<br>1-3<br>4-7<br>0-1<br>2-3 | 0-0<br>0-0<br>1-5<br>1-3<br>3-3<br>0-3<br>1-1<br>1-1<br>0-0               | 2-3<br>2-2<br>3-5<br>0-2<br>1-2<br>0-0<br>0-0<br>0-0                      | 4<br>6<br>7<br>1<br>2<br>1<br>2<br>0<br>3<br>1<br>3           | 2<br>2<br>2<br>4<br>0<br>1<br>2<br>2<br>0           | 8<br>4<br>18<br>7<br>16<br>0<br>5<br>3<br>8<br>0<br>4 | 0<br>0<br>3<br>8<br>3<br>0<br>0<br>0<br>0      | 1<br>2<br>4<br>1<br>1<br>0<br>0<br>1<br>1<br>1<br>0                | 0<br>1<br>0<br>3<br>3<br>0<br>1                | 0<br>4<br>1<br>1<br>0<br>1<br>0<br>0<br>0      | 20<br>23<br>31<br>35<br>20<br>10<br>10<br>18            |
| Johnson * Mensah * Bradley * Pulliam * Butler * Tomaic Seiko Dinwiddie Jr. Diabate Baker-Mazara            | 3-4<br>1-5<br>7-16<br>3-9<br>6-6<br>0-3<br>2-2<br>1-3<br>4-7<br>0-1<br>2-3 | 0-0<br>0-0<br>1-5<br>1-3<br>3-3<br>0-3<br>1-1<br>1-1<br>0-0<br>0-0<br>0-0 | 2-3<br>2-2<br>3-5<br>0-2<br>1-2<br>0-0<br>0-0<br>0-0<br>0-0               | 4<br>6<br>7<br>1<br>2<br>1<br>2<br>0<br>3<br>1<br>3           | 2<br>2<br>2<br>2<br>4<br>0<br>1<br>2<br>2<br>0<br>0 | 8<br>4<br>18<br>7<br>16<br>0<br>5<br>3<br>8<br>0<br>4 | 0<br>0<br>3<br>8<br>3<br>0<br>0<br>0<br>0<br>0 | 1<br>2<br>4<br>1<br>1<br>0<br>0<br>0<br>1<br>1<br>1<br>0           | 0<br>1<br>0<br>3<br>3<br>0<br>1<br>0<br>0<br>0 | 0<br>4<br>1<br>1<br>0<br>1<br>0<br>0<br>0<br>0 | 20<br>23<br>31<br>35<br>20<br>10<br>10<br>18<br>11<br>6 |
| Johnson * Mensah * Bradley * Pulliam * Butler * Tomaic Seiko Dinwiddie Jr. Diabate Baker-Mazara Arop       | 3-4<br>1-5<br>7-16<br>3-9<br>6-6<br>0-3<br>2-2<br>1-3<br>4-7<br>0-1<br>2-3 | 0-0<br>0-0<br>1-5<br>1-3<br>3-3<br>0-3<br>1-1<br>1-1<br>0-0<br>0-0        | 2-3<br>2-2<br>3-5<br>0-2<br>1-2<br>0-0<br>0-0<br>0-0<br>0-0<br>0-0        | 4<br>6<br>7<br>1<br>2<br>1<br>2<br>0<br>3<br>1<br>3<br>0<br>0 | 2<br>2<br>2<br>4<br>0<br>1<br>2<br>2<br>0           | 8<br>4<br>18<br>7<br>16<br>0<br>5<br>3<br>8<br>0<br>4 | 0<br>0<br>3<br>8<br>3<br>0<br>0<br>0<br>0      | 1<br>2<br>4<br>1<br>1<br>0<br>0<br>1<br>1<br>0<br>0<br>1<br>0<br>0 | 0<br>1<br>0<br>3<br>3<br>0<br>1<br>0<br>0      | 0<br>4<br>1<br>1<br>0<br>1<br>0<br>0<br>0      | 20<br>23<br>31<br>35<br>20<br>10<br>10<br>18<br>11<br>6 |
| Johnson * Mensah * Bradley * Pulliam * Butler * Tomaic Seiko Dinwiddie Jr. Diabate Baker-Mazara Arop Alger | 3-4<br>1-5<br>7-16<br>3-9<br>6-6<br>0-3<br>2-2<br>1-3<br>4-7<br>0-1<br>2-3 | 0-0<br>0-0<br>1-5<br>1-3<br>3-3<br>0-3<br>1-1<br>1-1<br>0-0<br>0-0<br>0-0 | 2-3<br>2-2<br>3-5<br>0-2<br>1-2<br>0-0<br>0-0<br>0-0<br>0-0<br>0-0<br>0-3 | 4<br>6<br>7<br>1<br>2<br>1<br>2<br>0<br>3<br>1<br>3           | 2<br>2<br>2<br>2<br>4<br>0<br>1<br>2<br>2<br>0<br>0 | 8<br>4<br>18<br>7<br>16<br>0<br>5<br>3<br>8<br>0<br>4 | 0<br>0<br>3<br>8<br>3<br>0<br>0<br>0<br>0<br>0 | 1<br>2<br>4<br>1<br>1<br>0<br>0<br>0<br>1<br>1<br>1<br>0           | 0<br>1<br>0<br>3<br>3<br>0<br>1<br>0<br>0<br>0 | 0<br>4<br>1<br>1<br>0<br>1<br>0<br>0<br>0<br>0 | 20<br>23<br>31<br>35<br>20<br>10<br>10<br>18<br>11<br>6 |

Halftime: San Diego State 40, Georgetown 32. FG%: San Diego State 48.3, Georgetown 35.1. 3FG%: San Diego State 43.8, Georgetown 20.0. FT%: Georgetown 66.7, San Diego State 47.1. Officials: Pat Driscoll, Darron George, Deron White. Technicals: none.



## GAME 6

## No. 24 Southern California 58 San Diego State 43

Nov. 26, 2021 | Anaheim, Calif Anaheim Arena | Att.: 2,890

ANAHEIM, Calif. - Trey Pulliam scored 11 points, while Lamont Butler and Aguek Arop each had nine, but the No. 24 Southern California Trojans, were able to limit the San Diego State Aztecs to 32.1 percent shooting and defeated SDSU 58-43 in the championship game of the Paycom Wooden Legacy on Friday night.

"It was a defensive struggle in the first half, no question about that," Aztec head coach Brian Dutcher said. "The only separation we gave them was that we missed three one-on-ones in a row and they had a basket right before the half, which gave them a little lead. I tried to encourage the team, a seven-point game at halftime is nothing in college basketball. But we let them come out and get a run on us early in the second half and they built a 15-point lead. We fought, cut it back to eight, but they're a good defensive team, they played good defense on us."

Isaiah Mobley scored 18 points and had 12 rebounds, Drew Peterson added 16 points and Chevez Goodwin finished with 10 as the Trojans improved to 6-0. They held the Aztecs to just 15 points in the first half.

San Diego State (4-2) was held to its lowest-scoring opening half since 14 points against Air Force on Jan. 12, 2019.

The Aztecs had just one first-half assist on six made baskets, and seven total assists in the game. San Diego State also lost the rebounding battle, with USC pulling down 49 to SDSU's 33.

Both teams struggled to score before halftime, but the Trojans went on an 8-0 run in the final 5:29 to lead 22-15 at the break. San Diego State shot just 23.1% from the field in the first half, while USC was not much better at 33.3%.

USC started the second half on a 10-2 run to take a 32-17 lead with 15:56 remaining in the game. The Aztecs didn't reach the 20-point mark until a 3-pointer by Aguek Arop with 15:03 to play.

Boogie Ellis, who started the game leading USC in scoring at 17.0 points per game, was held to just two points on 1-of-6 shooting.

## **BIG PICTURE**

Southern California FG

San Diego State: A three-game winning streak against Top 25 teams came to an end for the Aztecs, who face Long Beach State at home Tuesday before a trip to Ann Arbor to face No. 20 Michigan on Dec. 4.. San Diego State had a 10-2 record in neutral-site games before losing Friday.

| *   | 5-6                                   | 0-0   | 0-4  | 5   | 2  | 10  | 0   | 1             | 0  | 2      | 19  |
|-----|---------------------------------------|---|--|---|--|---|---|---------------|--|--------|---|
| *   | 7-19                                  | 1-5   | 3-8  | 12  | 2  | 18  | _1_   | 0             | 1  | 2      | 37  |
| *   | 1-6                                   | 0-2   | 0-2  | 4   | 3  | 2   | 0   | 1             | 0  | 0      | 35  |
| *   | 6-10                                  | 1-2   | 3-3  | 6   | 3  | 16  | 3   | 3             | 2  | 1      | 36  |
| *   | 3-8                                   | 2-3   | 0-0  | 6   | - 1  | 8   | 4   | 1             | 1  | 0      | 30  |
|     | 1-3                                   | 0-1   | 0-0  | 1   | 1  | 2   | 0   | 2             | 0  | 1      | 12  |
|     | 1-3                                   | 0-0   | 0-0  | 8   | 2  | 2   | - 1   | 0             | 0  | -1     | 20  |
| rs  | 0-2                                   | 0-1   | 0-1  | 3   | 2  | 0   | 1   | 0             | 0  | 0      | 10  |
|     |                                       |   |  | 4   |  |   |   | 0             |  |        |   |
|     | 24-57                                 | 4-14  | 6-18   | 49  | 16   | 58  | 10  | 8             | 4  | 7      | 200   |
|     |                                       |   |  |   |  |   |   |               |  |        |   |
| Sta | te FG                                 | 3FG   | FT   | R   | F  | TP  | Α   | TO.           | S  | В      | MP  |
| *   | 1-3                                   | 0-1   | 1-3  | 3   | 1  | 3   | 1   | 0             | 0  | 0      | 22  |
| *   | 4-6                                   | 0-0   | 0-3  | 7   | 2  | 8   | 0   | 0             | 1  | 3      | 27  |
| *   | 1-7                                   | 0-4   | 1-1  | 4   | 4  | 3   | 2   | 1             | 0  | 0      | 24  |
| *   | 4-10                                  | 1-2   | 2-4  | 3   | 4  | _11_  | _1_   | 3             | _1_  | 0      | 34  |
| *   | 4-14                                  | 1-3   | 0-0  | 3   | 1  | 9   | 1   | 0             | 1_   | 0      | 35  |
| :   | 0-5                                   | 0-4   | 0-0  | 0   | 2  | 0   | 1   | 1             | 0  | 0      | 20  |
|     | 4-7                                   | 1-1   | 0-0  | 6   | 4  | 9   | 0   | 0             | 2  | 0      | 21  |
|     | 0-0                                   | 0-0   | 0-0  | _1_   | _1_  | 0   | 0   | 1             | 0  | 0      | 3   |
| ra  | 0-1                                   | 0-1   | 0-0  | 0   | _1_  | 0   | 0   | 0             | 0  | 0      | 6   |
|     | 0-3                                   | 0-1   | 0-0  | 0   | - 1  | 0   | _1_   | 0             | 0  | 0      | 8   |
|     | 0-0                                   |   |  |   |  |   |   |               |  |        |   |
|     | 0-3                                   |   |  | 6   |  |   |   | 0             |  |        |   |
|     | * * * * * * * * * * * * * * * * * * * | * 7-19 * 1-6 * 6-10 * 3-8 1-3 1-3 1-3 1-3 5 0-2  24-57  State FG * 1-3 * 4-6 * 1-7 * 4-10 * 4-10 - 0-5 q-7 0-0 ra 0-1 | * 7-19 1-5 * 1-6 0-2 * 6-10 1-2 * 6-10 1-2 * 3-8 2-3 1-3 0-0 1-3 0-0 5 0-2 0-1  24-57 4-14  State F6 3F6 * 1-3 0-1 * 4-6 0-0 * 1-7 0-4 * 4-10 1-2 * 4-11 1-3 : 0-5 0-4 4-7 1-1 0-0 0-1 0-1 0-1 | * 7-19 1-5 3-8 * 1-6 0-2 0-2 * 6-10 1-2 3-3 * 3-8 2-3 0-0 1-3 0-1 0-0 1-3 0-0 0-0 1-3 0-0 0-1  * 24-57 4-14 6-18  * 1-3 0-1 1-3 * 4-6 0-0 0-3 * 1-7 0-4 1-1 * 4-10 1-2 2-4 * 4-14 1-3 0-0 1-0 0-0 0-0 1-0 0-0 0-0 1-1 0-1 0-1 | * 7-19 1-5 3-8 12 * 1-6 0-2 0-2 4 * 6-10 1-2 3-3 6 * 3-8 2-3 0-0 6 1-3 0-1 0-0 1 1-3 0-0 0-0 8 75 0-2 0-1 0-1 3 24-57 4-14 6-18 49  Since FG 3FG FT R * 1-3 0-1 1-3 3 * 4-6 0-0 0-3 7 * 1-7 0-4 1-1 4 * 4-10 1-2 2-4 3 * 4-14 1-3 0-0 3 * 4-17 1-1 0-0 6 0-0 0-0 0-0 0 10 1-17 0-1 0-0 0 | * 7-19 1-5 3-8 12 2  * 1-6 0-2 0-2 4 3  * 6-10 1-2 3-3 6 3  * 3-8 2-3 0-0 6 1 1  1-3 0-1 0-0 1 1  1-3 0-0 0-0 8 2  * 1-6 3F6 FT R  * 1-3 0-1 1-3 3 1  * 4-6 0-0 0-3 7 2  * 1-7 0-4 1-1 4 4  * 4-14 1-3 0-0 3 1  * 4-10 1-2 2-4 3 4  * 4-11 1-2 2-4 3 4  * 4-11 1-2 2-4 3 4  * 4-14 1-3 0-0 3 1  * 0-5 0-4 0-0 0-2 2  4-7 1-1 0-0 6 4  10 0-0 0-0 0-1 1  * 1-5 3-8 12 2  * 1-7 0-0 0-1 0-1 0-1 | * 7-19 1-5 3-8 12 2 18 * 1-6 0-2 0-2 4 3 2 * 1-6 0-2 0-2 4 3 2 * 6-10 1-2 3-3 6 3 16 * 3-8 2-3 0-0 6 1 8 1-3 0-1 0-0 1 1 2 1-3 0-0 0-0 8 2 2 2 5 0-2 0-1 0-1 3 2 0  24-57 4-14 6-18 49 16 58  State FG 3FG FT R F TP * 1-3 0-1 1-3 3 1 3 5 1-4 0-0 0-3 7 2 8 * 1-7 0-4 1-1 4 4 3 * 4-10 1-2 2-4 3 4 11 * 4-14 1-3 0-0 3 1 9 * 1-7 0-5 0-4 0-0 0 2 0 47 1-1 0-0 6 4 9 0-0 0-0 0-0 1 1 0 rd 0-1 0-1 0-0 0 1 0 | * 7-19    1-5 | * 7-19    1-5    3-8    12    2    18    1    0     * 1-6    0-2    0-2    4    3    2    0    1     * 6-10    1-2    3-3    6    3    16    3    3     * 3-8    2-3    0-0    6    1    8    4    1     1-1-3    0-1    0-0    1    1    2    0    2     1-3    0-1    0-0    1    1    2    0    2     5    0-2    0-1    0-1    3    2    0    1     24-57    4-14    6-18    49    16    58    10    8     State FG    3FG    FT    R    F    TP    A    TO     * 1-3    0-1    1-3    3    1    3    1    0     * 1-3    0-1    1-3    3    1    3    1    0     * 1-7    0-4    1-1    4    4    3    2    1     * 4-10    1-2    2-4    3    4    11    1    3     * 4-14    1-3    0-0    3    1    9    1    0     - 0-5    0-4    0-0    0    2    0    1    1     - 0-5    0-0    0-0    0    0    0    0 | * 7-19 | * 7-19 1-5 3-8 12 2 18 1 0 1 2 * 1-6 0-2 0-2 4 3 2 0 1 0 0 * 6-10 1-2 3-3 6 3 16 3 3 2 1 * 3-8 2-3 0-0 6 1 8 4 1 1 0 1-3 0-1 0-0 1 1 2 0 2 0 1 1-3 0-1 0-0 1 1 2 0 2 0 1 1-3 0-1 0-0 1 1 2 0 2 0 1 1-3 0-1 0-0 1 3 2 0 1 0 0 1 1-5 0-2 0-1 0-1 3 2 0 1 0 0 0  24-57 4-14 6-18 49 16 58 10 8 4 7  State FG 3FG FT R F TP A TO S B * 1-3 0-1 1-3 3 1 3 1 0 0 0 * 4-10 1-2 2-4 3 4 11 1 3 1 0 * 4-10 1-2 2-4 3 4 11 1 3 1 0 1 -2 1-5 0-4 0-0 0 2 0 1 1 0 0 0 1 -2 1-5 0-4 0-0 0 2 0 1 1 0 0 0 1 -2 1-5 0-4 0-0 0 2 0 1 1 0 0 0 1 0 0 0 0 0 0 0 0 0 1 0 0 0 0 |

Halftime: Southern California 22, San Diego State 15. FG%: Southern California 42.1, San Diego State 32.1. 3FG%: Southern California 28.6, San Diego State 17.6. FT%: San Diego State 36.4, Southern California 33.3. Officials: Larry Spaulding, Deron White, Chris Rastatter. Technicals: name



# GAME 7 San Diego State 72 Long Beach State 47

Nov. 30, 2021 | San Diego, Calif. Viejas Arena | Att.: 11,917

SAN DIEGO - Trey Pulliam scored 16 points, including the first four in an 18-2 run in the first half that gave San Diego State control en route to a 72-47 win against Long Beach State on Tuesday night at Viejas Arena.

"It was nice to have a little breathing room today," Aztecs head coach Brian Dutcher said. "We created a lead, maintained it, built on it, so we weren't playing in a nail-biter like we've played in the last couple of games. It was good to get out on the break; we worked hard on that. I told the guys if we got stops and rebounds, we'd have the opportunity to run. We've been getting stops, but we haven't been rebounding. We did a little better job of rebounding until the very end, and that allowed us to get out on the fast break."

Matt Bradley had 12 points and Keith Dinwiddie scored 12 off the bench for SDSU (5-2), which beat Long Beach State (2-5) for the seventh straight time and the 15th time in 16 games. Lamont Butler scored 11.

Colin Slater led Long Beach State with eight points.

The Aztecs bounced back from a rough performance in a 58-43 loss to No. 20 Southern California on Friday night in the title game of the Wooden Legacy in Anaheim.

San Diego State will play at No. 24 Michigan on Saturday. It will be coach Brian Dutcher's first time back at Crisler Center since he was on the staffs of Bill Frieder and Steve Fisher from the 1988-89 season until Fisher was fired before the 1997-98 season. Dutcher had a hand in recruiting the Fab Five, including Juwan Howard, who is in his third season as Michigan's coach.

Dutcher followed Fisher to SDSU in 1999 and was elevated to head coach after Fisher retired following the 2016-17 season.

The Aztecs trailed 13-12 when they went on an 18-2 run to take control. Pulliam scored the first four points of the run, on a reverse layup off a turnover and a floater after Lamont Butler stole the ball.

Butler and Chad Baker-Mazara made 3-pointers and Keshad Johnson had a windmill slam dunk to make it 28-15. Dinwiddie made two free throws to finish the run.

| Long Beach Sta  | ite FG  | 3FG  | FT   | R  | F   | TP   | Α  | TO   | S  | В  | MP   |
|---|---|--|--|--|---|--|--|--|--|--|--|
| Roberts *   | 2-5   | 0-0  | 1-3  | 6  | 0   | 5  | 0  | 2  | 0  | 0  | 20   |
| Cobb *  | 1-2   | 0-1  | 2-2  | 4  | 0   | 4  | 0  | 1  | 0  | 0  | 20   |
| Murray *  | 3-13  | 0-1  | 0-0  | _1_  | 0   | 6  | 2  | 3  | _1_  | 0  | 26   |
| Jones *   | 3-9   | 0-4  | 0-0  | 4  | 2   | 6  | 0  | 3  | _1_  | _1_  | 24   |
| Traore *  | 3-5   | 0-0  | 0-4  | 7  | 4   | 6  | 1_   | 1_   | 0  | _1_  | 20   |
| <u>Hampton</u>  | 1-5   | 0-1  | 3-5  | 4  | 2   | 5  | 0  | 4  | 1  | 0  | 19   |
| Scott   | 1-1   | 0-0  | 0-0  | 1  | 3   | 2  | 1  | 0  | 0  | 0  | 11   |
| Slater  | 3-8   | 0-2  | 2-2  | _1_  | _1_   | 8  | 0  | 3  | 0  | 0  | 21   |
| Mansel  | 1-2   | 0-0  | 0-2  | 1  | 1   | 2  | 2  | 0  | 0  | 0  | 12   |
| Rotegaard   | 0-1   | 0-1  | 1-2  | _1_  | _1_   | 1_   | 0  | 0  | 0  | 0  | 9  |
| Neal  | 0-3   | 0-1  | 2-2  | 1  | 1   | 2  | 0  | 1  | 1  | 0  | 11   |
| Rhoden  | 0-0   | 0-0  | 0-0  | 0  | 0   | 0  | 0  | 1  | 0  | 0  | 4  |
| <u>Yan</u>  | 0-1   | 0-0  | 0-0  | _1_  | 0   | 0  | 0  | 0  | 0  | 0  | 4  |
| TEAM  |   |  |  | 4  |   |  |  | 0  |  |  |  |
| Totals  | 18-55   | 0-11   | 11-22  | 36   | 15  | 47   | 6  | 19   | 4  | 2  | 200  |
|   |   |  |  |  |   |  |  |  |  |  |  |
| Cam Diama Co  | men EC  | 250  | ET   | D  |   | TD   |  | TO   | c  | D  | AAD  |
| San Diego St  |   | 3FG  | FT 0.0   | R  | <u>F</u>  | TP g   | A  | TO   | S  | <b>B</b>   | MP   |
| Johnson *   | 4-6   | 0-0  | 0-0  | 3  | 4   | 8  | 1  | 1  | 2  | 0  | 18   |
| Johnson *<br>Mensah *   | 4-6<br>0-3  | 0-0<br>0-1   | 0-0  | 3<br>11  | 4   | 8  | 1  | 1 2  | 2  | 0  | 18<br>22   |
| Johnson * Mensah * Bradley *  | 4-6<br>0-3<br>4-8   | 0-0<br>0-1<br>1-2  | 0-0<br>0-0<br>3-4  | 3<br>11<br>7   | 4 4   | 8<br>0<br>12   | 1<br>2<br>2  | 1<br>2<br>3  | 2 2  | 0 0  | 18<br>22<br>25   |
| Johnson * Mensah * Bradley * Pulliam *  | 4-6<br>0-3<br>4-8<br>7-9  | 0-0<br>0-1<br>1-2<br>1-1   | 0-0<br>0-0<br>3-4<br>1-2   | 3<br>11<br>7<br>1                                    | 4 4 4 2   | 8<br>0<br>12<br>16   | 1<br>2<br>2<br>5   | 1<br>2<br>3<br>2   | 2<br>2<br>1<br>2   | 0 0 0  | 18<br>22<br>25<br>24   |
| Johnson * Mensah * Bradley * Pulliam * Butler *   | 4-6<br>0-3<br>4-8<br>7-9  | 0-0<br>0-1<br>1-2<br>1-1<br>1-2  | 0-0<br>0-0<br>3-4  | 3<br>11<br>7   | 4 4   | 8<br>0<br>12   | 1<br>2<br>2  | 1<br>2<br>3  | 2 2  | 0<br>0<br>0<br>0   | 18<br>22<br>25<br>24<br>25   |
| Johnson * Mensah * Bradley * Pulliam *  | 4-6<br>0-3<br>4-8<br>7-9  | 0-0<br>0-1<br>1-2<br>1-1   | 0-0<br>0-0<br>3-4<br>1-2<br>4-4  | 3<br>11<br>7<br>1                                    | 4<br>4<br>4<br>2  | 8<br>0<br>12<br>16   | 1<br>2<br>2<br>5<br>3                                    | 1<br>2<br>3<br>2<br>3                                    | 2<br>2<br>1<br>2<br>3                                    | 0 0 0  | 18<br>22<br>25<br>24<br>25<br>17                                   |
| Johnson * Mensah * Bradley * Pulliam * Butler * Tomaic Dinwiddie  | 4-6<br>0-3<br>4-8<br>7-9<br>3-5<br>0-1                                  | 0-0<br>0-1<br>1-2<br>1-1<br>1-2<br>0-0<br>2-7                                    | 0-0<br>0-0<br>3-4<br>1-2<br>4-4<br>0-0<br>2-2                                    | 3<br>11<br>7<br>1<br>1<br>1<br>2                     | 4<br>4<br>4<br>2<br>1<br>2                                    | 8<br>0<br>12<br>16<br>11<br>0                                | 1<br>2<br>2<br>5<br>3<br>0                               | 1<br>2<br>3<br>2<br>3<br>0                               | 2<br>2<br>1<br>2<br>3<br>0                               | 0<br>0<br>0<br>0<br>1                                    | 22<br>25<br>24<br>25<br>17<br>21                                   |
| Johnson * Mensah * Bradley * Pulliam * Butler * Tomaic Dinwiddie Diabate  | 4-6<br>0-3<br>4-8<br>7-9<br>3-5<br>0-1<br>4-9<br>1-4                    | 0-0<br>0-1<br>1-2<br>1-1<br>1-2<br>0-0<br>2-7<br>0-0                             | 0-0<br>0-0<br>3-4<br>1-2<br>4-4<br>0-0<br>2-2<br>1-2                             | 3<br>11<br>7<br>1<br>1<br>1<br>2<br>4                | 4<br>4<br>4<br>2<br>1<br>2                                    | 8<br>0<br>12<br>16<br>11<br>0                                | 1<br>2<br>2<br>5<br>3<br>0                               | 1<br>2<br>3<br>2<br>3<br>0                               | 2<br>2<br>1<br>2<br>3<br>0                               | 0<br>0<br>0<br>0<br>1<br>2<br>0                          | 22<br>25<br>24<br>25<br>17<br>21                                   |
| Johnson * Mensah * Bradley * Pulliam * Butler * Tomaic Dinwiddie  | 4-6<br>0-3<br>4-8<br>7-9<br>3-5<br>0-1<br>4-9                           | 0-0<br>0-1<br>1-2<br>1-1<br>1-2<br>0-0<br>2-7                                    | 0-0<br>0-0<br>3-4<br>1-2<br>4-4<br>0-0<br>2-2                                    | 3<br>11<br>7<br>1<br>1<br>1<br>2                     | 4<br>4<br>4<br>2<br>1<br>2<br>1                               | 8<br>0<br>12<br>16<br>11<br>0<br>12<br>3                     | 1<br>2<br>2<br>5<br>3<br>0                               | 1<br>2<br>3<br>2<br>3<br>0<br>1                          | 2<br>2<br>1<br>2<br>3<br>0<br>1                          | 0<br>0<br>0<br>0<br>1<br>2                               | 22<br>25<br>24<br>25<br>17<br>21                                   |
| Johnson ** Mensah ** Bradley ** Pulliam ** Butler ** Tomaic Dinwiddie Diabate Baker-Mazara Arop                           | 4-6<br>0-3<br>4-8<br>7-9<br>3-5<br>0-1<br>4-9<br>1-4<br>2-7             | 0-0<br>0-1<br>1-2<br>1-1<br>1-2<br>0-0<br>2-7<br>0-0<br>1-3                      | 0-0<br>0-0<br>3-4<br>1-2<br>4-4<br>0-0<br>2-2<br>1-2<br>2-2                      | 3<br>11<br>7<br>1<br>1<br>1<br>2<br>4<br>2           | 4<br>4<br>4<br>2<br>1<br>2<br>1<br>1<br>0                     | 8<br>0<br>12<br>16<br>11<br>0<br>12<br>3                     | 1<br>2<br>2<br>5<br>3<br>0<br>1<br>0                     | 1<br>2<br>3<br>2<br>3<br>0<br>1                          | 2<br>2<br>1<br>2<br>3<br>0<br>1<br>0                     | 0<br>0<br>0<br>0<br>1<br>2<br>0                          | 18<br>22<br>25<br>24<br>25<br>17<br>21<br>10<br>18                 |
| Johnson * Mensah * Bradley * Pulliam * Butler * Tomaic Dinwiddie Diabate Baker-Mazara                                     | 4-6<br>0-3<br>4-8<br>7-9<br>3-5<br>0-1<br>4-9<br>1-4<br>2-7<br>1-3      | 0-0<br>0-1<br>1-2<br>1-1<br>1-2<br>0-0<br>2-7<br>0-0<br>1-3<br>1-2               | 0-0<br>0-0<br>3-4<br>1-2<br>4-4<br>0-0<br>2-2<br>1-2<br>2-2<br>0-0               | 3<br>11<br>7<br>1<br>1<br>1<br>2<br>4<br>2           | 4<br>4<br>4<br>2<br>1<br>2<br>1<br>0                          | 8<br>0<br>12<br>16<br>11<br>0<br>12<br>3<br>7                | 1<br>2<br>2<br>5<br>3<br>0<br>1<br>0                     | 1<br>2<br>3<br>2<br>3<br>0<br>1<br>0<br>1                | 2<br>2<br>1<br>2<br>3<br>0<br>1<br>0                     | 0<br>0<br>0<br>0<br>1<br>2<br>0<br>1<br>2                | 18<br>22<br>25<br>24<br>25<br>17<br>21<br>10                       |
| Johnson ** Mensah ** Bradley ** Pulliam ** Butler ** Tomaic Dinwiddie Diabate Baker-Mazara Arop Alger                     | 4-6 0-3 4-8 7-9 3-5 0-1 4-9 1-4 2-7 1-3 0-3 0-0                         | 0-0<br>0-1<br>1-2<br>1-1<br>1-2<br>0-0<br>2-7<br>0-0<br>1-3<br>1-2<br>0-2        | 0-0<br>0-0<br>3-4<br>1-2<br>4-4<br>0-0<br>2-2<br>1-2<br>2-2<br>0-0               | 3<br>11<br>7<br>1<br>1<br>2<br>4<br>2<br>1           | 4<br>4<br>4<br>2<br>1<br>2<br>1<br>1<br>0<br>1                | 8<br>0<br>12<br>16<br>11<br>0<br>12<br>3<br>7                | 1<br>2<br>2<br>5<br>3<br>0<br>1<br>0<br>1<br>0           | 1<br>2<br>3<br>2<br>3<br>0<br>1<br>0<br>1<br>0           | 2<br>2<br>1<br>2<br>3<br>0<br>1<br>0<br>1                | 0<br>0<br>0<br>0<br>1<br>2<br>0<br>1<br>2<br>0           | 18<br>22<br>25<br>24<br>25<br>17<br>21<br>10<br>18<br>10<br>3      |
| Johnson ** Mensah ** Bradley ** Pulliam ** Butler ** Tomaic Dinwiddie Diabate Baker-Mazara Arop Alger Barnett             | 4-6 0-3 4-8 7-9 3-5 0-1 4-9 1-4 2-7 1-3 0-3 0-0                         | 0-0<br>0-1<br>1-2<br>1-1<br>1-2<br>0-0<br>2-7<br>0-0<br>1-3<br>1-2<br>0-2        | 0-0<br>0-0<br>3-4<br>1-2<br>4-4<br>0-0<br>2-2<br>1-2<br>2-2<br>0-0<br>0-0        | 3<br>11<br>7<br>1<br>1<br>1<br>2<br>4<br>2<br>1<br>0 | 4<br>4<br>4<br>2<br>1<br>2<br>1<br>1<br>0<br>1<br>1           | 8<br>0<br>12<br>16<br>11<br>0<br>12<br>3<br>7<br>3<br>0      | 1<br>2<br>2<br>5<br>3<br>0<br>1<br>0<br>1<br>0<br>0      | 1<br>2<br>3<br>2<br>3<br>0<br>1<br>0<br>1<br>0<br>0      | 2<br>2<br>1<br>2<br>3<br>0<br>1<br>0<br>1<br>0           | 0<br>0<br>0<br>0<br>1<br>2<br>0<br>1<br>2<br>0<br>0      | 18<br>22<br>25<br>24<br>25<br>17<br>21<br>10<br>18<br>10<br>3      |
| Johnson  Mensah  Bradley  Pulliam  Butler  Tomaic  Dinwiddie  Diabate  Baker-Mazara  Arop  Alger  Barnett  Broughton, Ty. | 4-6 0-3 1-4 1-4 1-3 1-3 1-3 1-3 1-5 1-5 1-5 1-5 1-5 1-5 1-5 1-5 1-5 1-5 | 0-0<br>0-1<br>1-2<br>1-1<br>1-2<br>0-0<br>2-7<br>0-0<br>1-3<br>1-2<br>0-2<br>0-0 | 0-0<br>0-0<br>3-4<br>1-2<br>4-4<br>0-0<br>2-2<br>1-2<br>2-2<br>0-0<br>0-0<br>0-0 | 3<br>11<br>7<br>1<br>1<br>2<br>4<br>2<br>1<br>0<br>0 | 4<br>4<br>4<br>2<br>1<br>2<br>1<br>1<br>0<br>1<br>1<br>0<br>0 | 8<br>0<br>12<br>16<br>11<br>0<br>12<br>3<br>7<br>3<br>0<br>0 | 1<br>2<br>2<br>5<br>3<br>0<br>1<br>0<br>1<br>0<br>0<br>0 | 1<br>2<br>3<br>2<br>3<br>0<br>1<br>0<br>1<br>0<br>0<br>0 | 2<br>2<br>1<br>2<br>3<br>0<br>1<br>0<br>1<br>0<br>1<br>0 | 0<br>0<br>0<br>0<br>1<br>2<br>0<br>1<br>2<br>0<br>0<br>0 | 18<br>22<br>25<br>24<br>25<br>17<br>21<br>10<br>18<br>10<br>3<br>3 |

Halftime: San Diego State 35, Long Beach State 21. FG%: San Diego State 43.3, Long Beach State 32.7. 3FG%: San Diego State 33.3, Long Beach State 00.0. FT%: San Diego State 81.3, Long Beach State 50.0 Officials: Gregory Nixon, Shawn Lehigh, Nate Harris. Technicals: none.



## **GAME 8**

## No. 24 Michigan 72 San Diego State 58

Dec. 4, 2021 | Ann Arbor, Mich. Crisler Center | Att.: 12.523

ANN ARBOR, Mich. - Matt Bradley scored 22 points, one of his season high, but it wasn't enough in San Diego State's 72-58 loss at No. 24 Michigan on Saturday afternoon in the Crisler Center.

"I've challenged this team," Aztecs head coach Brian Dutcher said. "I've given us a really difficult schedule. We set a game plan. Michigan had been struggling from three; they were shooting I think 29 percent for the year. (Michigan center Hunter) Dickinson had made one three all year and people basically weren't guarding him. And to his credit, he stepped up and made three today. They (average) five as a team. I think they hit 11 today...11-for-20. So when you run into a team that shoots that high percentage from three, especially in their home gym, it's hard to get a win."

Aztec senior forward Nathan Mensah had two blocks and moved into a tie with San Diego State Hall of Famer Michael Cage for fourth place on the program's career blocks list with 118.

Dickinson had 23 points and 14 rebounds, freshman Caleb Houstan scored a season-high 17 points for the Wolverines.

The Wolverines (5-3) led by just two points at halftime, coming off a 21-point loss at North Carolina. They bounced back and pulled away with a 17-2 run to take a 64-45 lead.

The Aztecs (5-3) were led by Bradley's 22 points and Keshad Johnson had seven rebounds to lead SDSU.

"We played a solid first half," Dutcher said. "We wore down. Trey (Pulliam) wore down. All the things we put on the board; win the free throw battle, we led that at half (and) won that for the game. Win the rebounding war. We were up two rebounds in the first half, and I think they outrebounded us by three. So, we had some keys to the game. Taking away the three was not one of them. That was intentional. Obviously, we rolled the dice, and they made a lot of threes today and that always wins college games. I don't think we give up more than five a game when we concentrate on that. We had a different set of thoughts about this game. We're going to give them some threes, and to their credit they stepped up and made them."

## FAMILIAR FACE

San Diego State coach Brian Dutcher helped recruit Michigan coach Juwan Howard to play for the Wolverines three decades ago when he was an assistant under Steve Fisher. Dutcher 10 seasons as an assistant at Michigan from 1988-89 through 1997-98. He succeeded Fisher at San Diego State in 2017.

| San Diego  | Sto | ite FG   | 3FG   | FT   | R                                     | F                               | TP                                 | Α                               | TO                              | S                               | В                               | MP  |
|--|-----|--|---|--|---------------------------------------|---------------------------------|------------------------------------|---------------------------------|---------------------------------|---------------------------------|---------------------------------|---|
| Johnson  | *   | 2-6  | 0-2   | 1-2  | 7                                     | 0                               | 5                                  | 0                               | - 1                             | 0                               | 1                               | 22  |
| Mensah   | *   | 2-5  | 0-1   | 0-0  | 5                                     | 2                               | 4                                  | 0                               | 2                               | 0                               | 2                               | 26  |
| Seiko  | *   | 1-5  | 1-5   | 0-0  | 2                                     | 0                               | 3                                  | 1                               | - 1                             | 1                               | 0                               | 32  |
| Bradley  | *   | 9-16   | 2-5   | 2-3  | 4                                     | 3                               | 22                                 | 2                               | 5                               | 2                               | 0                               | 33  |
| Pulliam  | *   | 2-9  | 0-2   | 3-4  | 5                                     | 4                               | 7                                  | 2                               | 2                               | 2                               | 0                               | 37  |
| Dinwiddie Jr.  |     | 3-8  | 2-6   | 0-0  | 2                                     | 2                               | 8                                  | 0                               | 1                               | 1                               | 0                               | 14  |
| Tomaic   |     | 1-2  | 0-0   | 0-1  | 2                                     | 1                               | 2                                  | 1                               | 1                               | 0                               | 1                               | 16  |
| Arop   |     | 0-1  | 0-0   | 0-0  | 4                                     | 0                               | 0                                  | 0                               | 1                               | 0                               | 0                               | - 11  |
| Baker-Mazar  | α   | 2-4  | 1-2   | 2-2  | 1                                     | 1                               | 7                                  | 0                               | 0                               | 0                               | 0                               | 8   |
| TEAM   |     |  |   |  | _1_                                   |                                 |                                    |                                 | 2                               |                                 |                                 |   |
| Totals   |     | 22-56  | 6-23  | 8-12   | 33                                    | 13                              | 58                                 | 6                               | 16                              | 6                               | 4                               | 200   |
|  |     |  |   |  |                                       |                                 |                                    |                                 |                                 |                                 |                                 |   |
| Michigan   |     | FG   | 3FG   | FT   | R                                     | F                               | TP                                 | Α                               | TO                              | S                               | В                               | MP  |
| Michigan<br>Diabate  | *   | <b>FG</b>  | <b>3FG</b><br>0-0                             | FT<br>0-0  | <b>R</b>                              | <b>F</b>                        | <b>TP</b> 2                        | <b>A</b>                        | <b>TO</b>                       | <b>S</b>                        | <b>B</b>                        | <b>MP</b><br>7                              |
|  | *   |  |   |  |                                       |                                 |                                    |                                 |                                 |                                 |                                 |   |
| Diabate  | _   | 1-3  | 0-0   | 0-0  | 0                                     | 0                               | 2                                  | 0                               | 1                               | 0                               | 1                               | 7   |
| <u>Diabate</u><br><u>Dickinson</u>                                   | *   | 1-3<br>10-16   | 0-0<br>3-3                                    | 0-0<br>0-0   | 0                                     | 0                               | 2<br>23                            | 0<br>3                          | 1 0                             | 0                               | 1                               | 7<br>39                                     |
| Diabate<br>Dickinson<br>Jones  | *   | 1-3<br>10-16<br>2-4                                      | 0-0<br>3-3<br>0-1                             | 0-0<br>0-0<br>0-0                                    | 0<br>14<br>1                          | 3                               | 2<br>23<br>4                       | 0<br>3<br>1                     | 1<br>0                          | 0<br>3<br>0                     | 1 1 0                           | 7<br>39<br>17                               |
| Diabate Dickinson Jones Houstan                                      | *   | 1-3<br>10-16<br>2-4<br>6-10                              | 0-0<br>3-3<br>0-1<br>4-5                      | 0-0<br>0-0<br>0-0<br>1-2                             | 0<br>14<br>1<br>5                     | 0<br>3<br>3<br>2                | 2<br>23<br>4<br>14                 | 0<br>3<br>1                     | 1<br>0<br>1<br>2                | 0<br>3<br>0<br>2                | 1 0 0                           | 7<br>39<br>17<br>35                         |
| Diabate Dickinson Jones Houstan Brooks                               | *   | 1-3<br>10-16<br>2-4<br>6-10<br>3-11                      | 0-0<br>3-3<br>0-1<br>4-5<br>2-6               | 0-0<br>0-0<br>0-0<br>1-2<br>2-3                      | 0<br>14<br>1<br>5                     | 0<br>3<br>3<br>2<br>2           | 2<br>23<br>4<br>14<br>10           | 0<br>3<br>1<br>1<br>5           | 1<br>0<br>1<br>2<br>3           | 0<br>3<br>0<br>2<br>3           | 1<br>1<br>0<br>0                | 7<br>39<br>17<br>35<br>39                   |
| Diabate Dickinson Jones Houstan Brooks Johns Jr.                     | *   | 1-3<br>10-16<br>2-4<br>6-10<br>3-11<br>1-2               | 0-0<br>3-3<br>0-1<br>4-5<br>2-6<br>1-2        | 0-0<br>0-0<br>0-0<br>1-2<br>2-3<br>0-0               | 0<br>14<br>1<br>5<br>4                | 0<br>3<br>3<br>2<br>2           | 2<br>23<br>4<br>14<br>10<br>3      | 0<br>3<br>1<br>1<br>5<br>0      | 1<br>0<br>1<br>2<br>3           | 0<br>3<br>0<br>2<br>3<br>0      | 1<br>0<br>0<br>1<br>0           | 7<br>39<br>17<br>35<br>39<br>14             |
| Diabate Dickinson Jones Houstan Brooks Johns Jr. Collins             | *   | 1-3<br>10-16<br>2-4<br>6-10<br>3-11<br>1-2<br>3-7        | 0-0<br>3-3<br>0-1<br>4-5<br>2-6<br>1-2<br>0-0 | 0-0<br>0-0<br>0-0<br>1-2<br>2-3<br>0-0<br>2-6        | 0<br>14<br>1<br>5<br>4<br>0<br>4      | 0<br>3<br>3<br>2<br>2           | 2<br>23<br>4<br>14<br>10<br>3<br>8 | 0<br>3<br>1<br>1<br>5<br>0<br>3 | 1<br>0<br>1<br>2<br>3<br>1      | 0<br>3<br>0<br>2<br>3<br>0      | 1<br>1<br>0<br>0<br>1<br>0      | 7<br>39<br>17<br>35<br>39<br>14<br>24       |
| Diabate Dickinson Jones Houstan Brooks Johns Jr. Collins Williams II | *   | 1-3<br>10-16<br>2-4<br>6-10<br>3-11<br>1-2<br>3-7<br>2-5 | 0-0<br>3-3<br>0-1<br>4-5<br>2-6<br>1-2<br>0-0 | 0-0<br>0-0<br>0-0<br>1-2<br>2-3<br>0-0<br>2-6<br>0-0 | 0<br>14<br>1<br>5<br>4<br>0<br>4<br>6 | 0<br>3<br>3<br>2<br>2<br>1<br>2 | 2<br>23<br>4<br>14<br>10<br>3<br>8 | 0<br>3<br>1<br>1<br>5<br>0<br>3 | 1<br>0<br>1<br>2<br>3<br>1<br>1 | 0<br>3<br>0<br>2<br>3<br>0<br>1 | 1<br>1<br>0<br>0<br>1<br>0<br>0 | 7<br>39<br>17<br>35<br>39<br>14<br>24<br>21 |

Halftime: Michigan 36, San Diego State 34. FG%: Michigan 46.7, San Diego State 39.3. 3FG%: Michigan 55.0, San Diego State 26.1. FT%: San Diego State 66.7, Michigan 45.5. Officials: Kelly Pfeifer, Lewis Garrison, Deldre Carr. Technicals: none.

# SAN DIEGO STATE SCHEDULE/RESULTS

**Record: 5-3** (Home: 4-0, Away: 0-2, Neutral: 1-1) **Mountain West: 0-0** (Home: 0-0, Away: 0-0)

|                | SDSU      |                                  | c.       |          | ***       |          | 88347  |              | San Diego State High                |                              | A., I        |
|----------------|-----------|----------------------------------|----------|----------|-----------|----------|--------|--------------|-------------------------------------|------------------------------|--------------|
| <u>Date</u>    | NR_       | Opponent                         |          | U Result | W-L       | Record   | MW     | Scorer       | Rebounder                           | <u>Assists</u>               | Attendance   |
| Nov. 9         |           | UC RIVERSIDE                     | <u>W</u> | 66-53    | W1        | 1-0      |        | Bradley - 23 | Mensah - 10                         | Mensah - 2                   | 11,729       |
| Nov. 12        | rv/       | at (rv/) Brigham Young           | L_       | 66-60    | <u>L1</u> | 1-1      |        | Mensah - 18  | Mensah - 8                          | Pulliam - 4                  | 16,470       |
| Nov. 18        |           | ARIZONA STATE                    | W        | 65-63    | W1        | 2-1      |        | Butler - 14  | Mensah - 9                          | Pulliam - 4                  | 12,414       |
| Nov. 22        |           | TEXAS ARLINGTON                  | W        | 68-62    | W2        | 3-1      |        | Bradley - 15 | Johnson - 7                         | Johnson, Bradley, Butler - 3 | -            |
| Nov. 25        |           | #vs. Georgetown                  | W        | 73-56    | W3        | 4-1      |        | Bradley - 18 | Bradley - 7                         | Pulliam - 8                  | 1,402        |
| <u>Nov. 26</u> |           | #vs. (24/25) Southern California | L        | 58-43    | []        | 4-2      |        | Pulliam - 11 | Mensah - 7                          | Bradley - 2                  | 2,890        |
| Nov. 30        |           | LONG BEACH STATE                 | W        | 72-47    | W1        | 5-2      |        | Pulliam - 16 | Mensah - 11                         | Pulliam - 5                  | 11,917       |
| Dec. 4         |           | at (24/24) Michigan              | L        | 72-58    | LI        | 5-3      |        | Bradley - 22 | Johnson - 7                         | Bradley, Pulliam - 2         | 12,523       |
| Dec. 8         |           | CAL STATE FULLERTON              |          |          |           |          |        |              |                                     |                              |              |
| Dec. 17        |           | ^vs. Saint Mary's                |          |          |           |          |        |              |                                     |                              |              |
| Dec. 22        |           | UC SAN DIEGO                     |          |          |           |          |        |              |                                     |                              |              |
| Dec. 28        |           | SAN DIEGO CHRISTIAN              |          |          |           |          |        |              |                                     |                              |              |
| Jan. 1         |           | *at UNLY                         |          |          |           |          |        |              |                                     |                              |              |
| Jan. 4         |           | *FRESNO STATE                    |          |          |           |          |        |              |                                     |                              |              |
| Jan. 8         |           | *NEVADA                          |          |          |           |          |        |              |                                     |                              |              |
| Jan. 11        |           | *at Wyoming                      |          |          |           |          |        |              |                                     |                              |              |
| Jan. 15        |           | *at New Mexico                   |          |          |           |          |        |              |                                     |                              |              |
| Jan. 18        |           | *UNLY                            |          |          |           |          |        |              |                                     |                              |              |
| Jan. 22        |           | *BOISE STATE                     |          |          |           |          |        |              |                                     |                              |              |
| Jan. 25        |           | *at Utah State                   |          |          |           |          |        |              |                                     |                              |              |
| Feb. 1         |           | *NEW MEXICO                      |          |          |           |          |        |              |                                     |                              |              |
| Feb. 5         |           | *at Colorado State               |          |          |           |          |        |              |                                     |                              |              |
| Feb. 8         |           | *at San Jose State               |          |          |           |          |        |              |                                     |                              |              |
| Feb. 12        |           | *AIR FORCE                       |          |          |           |          |        |              |                                     |                              |              |
| Feb. 15        |           | *UTAH STATE                      |          |          |           |          |        |              |                                     |                              |              |
| Feb. 19        |           | *at Fresno State                 |          |          |           |          |        |              |                                     |                              |              |
| Feb. 22        |           | *at Boise State                  |          |          |           |          |        |              |                                     |                              |              |
| Feb. 26        |           | *SAN JOSE STATE                  |          |          |           |          |        |              |                                     |                              |              |
| March 1        |           | *COLORADO STATE                  |          |          |           |          |        |              |                                     |                              |              |
| March 5        |           | *at Nevada                       |          |          |           |          |        |              |                                     |                              |              |
| March 9        |           | +Mountain West First Round       |          |          |           |          |        |              |                                     |                              |              |
| March 10       |           |                                  |          |          |           |          |        |              |                                     |                              |              |
|                |           | +Mountain West Quarterfinal      |          |          |           |          |        |              |                                     |                              |              |
| March 11       |           | +Mountain West Semifinal         |          |          |           |          |        |              |                                     |                              |              |
| March 12       | homo gamo | +Mountain West Championship      | Calif /  | Λ Γ4     | - /DL:    | \ * Ht-: | - Wt C | . M          | Ian'a Daekathall Championship (Thom | 0 Mad. Castan Las Valan Name | I-/ CDCII ND |

Caps denotes home game. # - Paycom Wooden Legacy (Anaheim, Calif.). ^ - Footprint Center (Phoenix, Ariz.). \* — Mountain West Game. + - Mountain West Men's Basketball Championship (Thomas & Mack Center; Las Vegas, Nevada). SDSU NR - San Diego State national ranking (Associated Press and USA Today coaches polls at game time). Time to the right of opponent name indicates time remaining on a game-winning shot. D - Indicates game played during the afternoon.

**Record/Attendance Summary** 

|               |   | ~ <i>y</i> |        |         |  |
|---------------|---|------------|--------|---------|--|
|               | G | W-L        | Total  | Average | High                                   |
| Home          | 4 | 3-0        | 47,963 | 11,991  | 12,414 vs. Arizona State (Nov. 18)     |
| Mountain West | 0 | 0-0        | 0      | 0       | 0                                      |
| Away          | 2 | 0-2        | 28,933 | 14,497  | 16,470 at Brigham Young (Nov. 12)      |
| Mountain West | 0 | 0-0        | 0      | 0       | 0                                      |
| Neutral       | 2 | 1-1        | 4,292  | 2,146   | 2,890 vs. Southern Califrnia (Nov. 26) |
| Total         | 8 | 5-3        | 81,248 | 10,156  | 16,470 at Brigham Young (Nov. 12)      |
| Mountain West | 0 | 0-0        | 0      | 0       | 0                                      |

| Win  | /Loss | Ma | rgin |   |   |     |   |   |   |    |    |    |     |    |    |    |    |    |    |    |    |    |    |    |        |     |      |
|------|-------|----|------|---|---|-----|---|---|---|----|----|----|-----|----|----|----|----|----|----|----|----|----|----|----|--------|-----|------|
|      | 1_    | 2  | 3    | 4 | 5 | 6   | 7 | 8 | 9 | 10 | 12 | 13 | 14  | 15 | 16 | 17 | 19 | 20 | 21 | 22 | 23 | 24 | 25 | 35 | 45 =<3 | =<5 | =<10 |
| Win  |       | 1  |      |   |   | 1   |   |   |   |    |    | 1  |     |    |    | 1  |    |    |    |    |    |    | 1  |    |        |     |      |
| Loss |       |    |      |   |   | - 1 |   |   |   |    |    |    | - 1 | 1  |    |    |    |    |    |    |    |    |    |    |        |     |      |

# **SEASON STATISTICS**

Record: 5-3 (Home: 4-0, Away: 0-2, Neutral: 1-1)

|     |                      |      |    |     |      |      | TOTAL |      |     | 3-PTS |      |      |     |       |      | REBO | UNDS |      |     |    |    |     |     |     |     |             |
|-----|----------------------|------|----|-----|------|------|-------|------|-----|-------|------|------|-----|-------|------|------|------|------|-----|----|----|-----|-----|-----|-----|-------------|
| No. | Player               | GP ( | 3S | Min | Avg  | FG   | FGA   | Pct  | 3FG | FGA   | Pct  | FT   | FTA | Pct   | Off  | Def  | Tot  | Avg  | PF  | FO | Α  | TO  | Blk | Stl | Pts | Avg         |
| 03  | BRADLEY, Matt        | 8    | 8  | 233 | 29.1 | 39   | 91    | .429 | 6   | 27    | .222 | 29   | 39  | .744  | 5    | 36   | 41   | 5.1  | 23  | 0  | 16 | 21  | 2   | 6   | 113 | 14.1        |
| 04  | PULLIAM, Trey        | 8    | 8  | 259 | 32.4 | 31   | 78    | .397 | 7   | 20    | .350 | 14   | 23  | .609  | 2    | 22   | 24   | 3.0  | 25  | 0  | 27 | 12  | 1   | 10  | 83  | 10.4        |
| 05  | BUTLER, Lamont       | 7    | 5  | 168 | 24.0 | 22   | 48    | .458 | 8   | 17    | .471 | 16   | 22  | .727  | 0    | 15   | 15   | 2.1  | 18  | 1  | 14 | 16  | 1   | 14  | 68  | 9.7         |
| 31  | MENSAH, Nathan       | 8    | 8  | 198 | 24.8 | 23   | 43    | .535 | 1   | 3     | .333 | 14   | 28  | .500  | 15   | 45   | 60   | 7.5  | 20  | 0  | 6  | 15  | 18  | 5   | 61  | 7.6         |
| 00  | JOHNSON, Keshad      | 8    | 8  | 165 | 20.6 | 19   | 37    | .514 | 0   | 7     | .000 | - 11 | 19  | .579  | - 11 | 24   | 35   | 4.4  | 15  | 0  | 7  | 9   | 3   | 4   | 49  | 6.1         |
| 10  | DINWIDDIE JR., Keith | 8    | 0  | 107 | 13.4 | - 11 | 34    | .324 | 7   | 24    | .292 | 2    | 2   | 1.000 | 0    | 6    | 6    | 0.8  | 8   | 0  | 3  | 5   | 0   | 4   | 31  | 3.9         |
| 20  | BAKER-MAZARA, Chad   | 8    | 0  | 81  | 10.1 | 7    | 29    | .241 | 2   | - 11  | .182 | 12   | 13  | .923  | 1    | 12   | 13   | 1.6  | 7   | 0  | 2  | 3   | 5   | 2   | 28  | 3.5         |
| 02  | SEIKO, Adam          | 6    | 3  | 140 | 23.3 | 7    | 24    | .292 | 5   | 20    | .250 | 2    | 2   | 1.000 | 1    | 12   | 13   | 2.2  | 4   | 0  | 3  | 2   | 0   | 4   | 21  | 3.5         |
| 33  | AROP, Aguek          | 6    | 0  | 74  | 12.3 | 9    | 17    | .529 | 2   | 4     | .500 | 0    | 3   | .000  | 10   | 9    | 19   | 3.2  | 8   | 0  | 1  | 4   | 0   | 5   | 20  | 3.3         |
| 23  | TOMAIC, Joshua       | 8    | 0  | 116 | 14.5 | 5    | 17    | .294 | 2   | 10    | .200 | 6    | 9   | .667  | 6    | 7    | 13   | 1.6  | 8   | 0  | 3  | 6   | 7   | 0   | 18  | 2.3         |
| 22  | DIABATE, Tahirou     | 6    | 0  | 47  | 7.8  | 5    | 15    | .333 | 0   | 1     | .000 | 3    | 6   | .500  | 4    | 9    | 13   | 2.2  | 7   | 0  | 0  | 2   | 2   | 0   | 13  | 2.2         |
| 14  | ALGER, Cade          | 2    | 0  | 4   | 2.0  | 0    | 3     | .000 | 0   | 2     | .000 | 0    | 0   | .000  | 0    | 0    | 0    | 0.0  | 1   | 0  | 0  | 0   | 0   | 2   | 0   | 0.0         |
| 21  | BARNETT, Jared       | 2    | 0  | 4   | 2.0  | 0    | 2     | .000 | 0   | 0     | .000 | 0    | 0   | .000  | 0    | 0    | 0    | 0.0  | 0   | 0  | 0  | 0   | 0   | 0   | 0   | 0.0         |
| 24  | BROUGHTON, Tyler     | 1    | 0  | 2   | 2.0  | 0    | 0     | .000 | 0   | 0     | .000 | 0    | 0   | .000  | 1    | 0    | 1    | 1.0  | 0   | 0  | 0  | 1   | 0   | 0   | 0   | 0.0         |
| 42  | BROUGHTON, Triston   | 1    | 0  | 2   | 2.0  | 0    | 1     | .000 | 0   | 0     | .000 | 0    | 0   | .000  | 0    | 0    | 0    | 0.0  | 1   | 0  | 0  | 0   | 0   | 0   | 0   | 0.0         |
|     | TEAM.                |      |    |     |      |      |       |      |     |       |      |      |     |       | 23   | 10   | 33   | 4.1  | 0   |    |    | 3   |     |     | 0   |             |
|     | SAN DIEGO STATE      | 8    |    |     |      | 178  | 439   | .405 | 40  | 146   | .274 | 109  | 166 | .657  | 79   | 207  | 286  | 35.8 | 145 | 1  | 82 | 99  | 39  | 56  | 505 | 63.1        |
|     | OPPONENTS            | 8    |    |     |      | 179  | 461   | .388 | 40  | 147   | .272 | 79   | 132 | .598  | 90   | 202  | 292  | 36.5 | 151 | 4  | 82 | 105 | 31  | 43  | 477 | <u>59.6</u> |

 SCORE BY PERIODS:
 1st
 2nd
 Total

 SAN DIEGO STATE
 253
 252
 -505

 OPPONENTS
 231
 246
 -477

# **HOME/AWAY STATISTICS**

Home: 4-0

|     |                      |    |    |     |      |    | TOTAL |      |     | 3-PTS |      |    |     |       |     | REBO | UNDS |      |    |    |    |    |     |     |     |      |
|-----|----------------------|----|----|-----|------|----|-------|------|-----|-------|------|----|-----|-------|-----|------|------|------|----|----|----|----|-----|-----|-----|------|
| No. | Player               | GP | GS | Min | Avg  | FG | FGA   | Pct  | 3FG | FGA   | Pct  | FT | FTA | Pct   | Off | Def  | Tot  | Avg  | PF | FO | Α  | TO | Blk | Stl | Pts | Avg  |
| 03  | BRADLEY, Matt        | 4  | 4  | 121 | 30.3 | 18 | 41    | .439 | 3   | 11    | .273 | 23 | 30  | .767  | 3   | 20   | 23   | 5.8  | 11 | 0  | 7  | 9  | 1   | 4   | 62  | 15.5 |
| 10  | DINWIDDIE, Keith     | 1  | 0  | 21  | 21.0 | 4  | 9     | .444 | 2   | 7     | .286 | 2  | 2   | 1.000 | 0   | 2    | 2    | 2.0  | 1  | 0  | 1  | 1  | 0   | 1   | 12  | 12.0 |
| 04  | PULLIAM, Trey        | 4  | 4  | 117 | 29.3 | 17 | 36    | .472 | 4   | 7     | .571 | 8  | 11  | .727  | 1   | 11   | 12   | 3.0  | 12 | 0  | 12 | 6  | 0   | 4   | 46  | 11.5 |
| 05  | BUTLER, Lamont       | 4  | 3  | 100 | 25.0 | 10 | 23    | .435 | 4   | 10    | .400 | 15 | 19  | .789  | 0   | 9    | 9    | 2.3  | 8  | 0  | 10 | 13 | 1   | 8   | 39  | 9.8  |
| 00  | JOHNSON, Keshad      | 4  | 4  | 83  | 20.8 | 12 | 20    | .600 | 0   | 3     | .000 | 6  | 9   | .667  | 5   | 10   | 15   | 3.8  | 11 | 0  | 6  | 4  | 2   | 4   | 30  | 7.5  |
| 31  | MENSAH, Nathan       | 4  | 4  | 99  | 24.8 | 10 | 20    | .500 | 1   | 2     | .500 | 6  | 11  | .545  | 7   | 27   | 34   | 8.5  | 10 | 0  | 6  | 9  | 8   | 3   | 27  | 6.8  |
| 20  | BAKER-MAZARA, Chad   | 4  | 0  | 54  | 13.5 | 4  | 18    | .222 | 1   | 6     | .167 | 10 | 11  | .909  | 1   | 9    | 10   | 2.5  | 3  | 0  | 2  | 2  | 5   | 2   | 19  | 4.8  |
| 23  | TOMAIC, Joshua       | 4  | 0  | 67  | 16.8 | 4  | 8     | .500 | 2   | 5     | .400 | 6  | 8   | .750  | 5   | 2    | 7    | 1.8  | 6  | 0  | 1  | 5  | 5   | 0   | 16  | 4.0  |
| 02  | SEIKO, Adam          | 3  | 1  | 67  | 22.3 | 2  | 10    | .200 | 2   | 9     | .222 | 2  | 2   | 1.000 | 0   | 6    | 6    | 2.0  | 2  | 0  | 1  | 1  | 0   | 1   | 8   | 2.7  |
| 10  | DINWIDDIE JR., Keith | 3  | 0  | 22  | 7.3  | 2  | 5     | .400 | 1   | 2     | .500 | 0  | 0   | .000  | 0   | 2    | 2    | 0.7  | 1  | 0  | 0  | 1  | 0   | 1   | 5   | 1.7  |
| 33  | AROP, Aguek          | 2  | 0  | 15  | 7.5  | 1  | 4     | .250 | 1   | 3     | .333 | 0  | 0   | .000  | 3   | 0    | 3    | 1.5  | 1  | 0  | 0  | 2  | 0   | 0   | 3   | 1.5  |
| 22  | DIABATE, Tahirou     | 3  | 0  | 24  | 8.0  | 1  | 7     | .143 | 0   | 1     | .000 | 2  | 4   | .500  | 2   | 4    | 6    | 2.0  | 3  | 0  | 0  | 0  | 2   | 0   | 4   | 1.3  |
| 42  | BROUGHTON, Triston   | 1  | 0  | 2   | 2.0  | 0  | 1     | .000 | 0   | 0     | .000 | 0  | 0   | .000  | 0   | 0    | 0    | 0.0  | 1  | 0  | 0  | 0  | 0   | 0   | 0   | 0.0  |
| 14  | ALGER, Cade          | 1  | 0  | 3   | 3.0  | 0  | 3     | .000 | 0   | 2     | .000 | 0  | 0   | .000  | 0   | 0    | 0    | 0.0  | 1  | 0  | 0  | 0  | 0   | 1   | 0   | 0.0  |
| 21  | BARNETT, Jared       | 1  | 0  | 3   | 3.0  | 0  | 1     | .000 | 0   | 0     | .000 | 0  | 0   | .000  | 0   | 0    | 0    | 0.0  | 0  | 0  | 0  | 0  | 0   | 0   | 0   | 0.0  |
| 24  | BROUGHTON, Tyler     | 1  | 0  | 2   | 2.0  | 0  | 0     | .000 | 0   | 0     | .000 | 0  | 0   | .000  | 1   | 0    | 1    | 1.0  | 0  | 0  | 0  | 1  | 0   | 0   | 0   | 0.0  |
|     | TEAM                 |    |    |     |      |    |       |      |     |       |      |    |     |       | 8   | 5    | 13   | 3.3  | 0  |    |    | 0  |     |     | 0   |      |
|     | SAN DIEGO STATE      | 4  |    |     |      | 85 | 206   | .413 | 21  | 68    | .309 | 80 | 107 | .748  | 36  | 107  | 143  | 35.8 | 71 | 0  | 46 | 54 | 24  | 29  | 271 | 67.8 |
|     | OPPONENTS            | 4  |    |     |      | 85 | 230   | .370 | 17  | 75    | .227 | 38 | 62  | .613  | 40  | 87   | 127  | 31.8 | 82 | 2  | 41 | 58 | 11  | 24  | 225 | 56.2 |

 SCORE BY PERIODS:
 1st
 2nd
 Total

 SAN DIEGO STATE
 134
 137
 -271

 OPPONENTS
 109
 116
 -225

Away/Neutral: 1-3 (Away: 0-2, Neutral: 1-1)

|     |                      |       |          |    | TOTAL |      |     | 3-PTS |       |    |     |       |     | REBO | UNDS |      |    |    |    |    |     |     |     |      |
|-----|----------------------|-------|----------|----|-------|------|-----|-------|-------|----|-----|-------|-----|------|------|------|----|----|----|----|-----|-----|-----|------|
| No. | Player               | GP GS | Min Avg  | FG | FGA   | Pct  | 3FG | FGA   | Pct   | FT | FTA | Pct   | Off | Def  | Tot  | Avg  | PF | FO | Α  | TO | Blk | Stl | Pts | Avg  |
| 03  | BRADLEY, Matt        | 4 4   | 112 28.0 | 21 | 50    | .420 | 3   | 16    | .188  | 6  | 9   | .667  | 2   | 16   | 18   | 4.5  | 12 | 0  | 9  | 12 | 1   | 2   | 51  | 12.8 |
| 05  | BUTLER, Lamont       | 3 2   | 68 22.7  | 12 | 25    | .480 | 4   | 7     | .571  | 1  | 3   | .333  | 0   | 6    | 6    | 2.0  | 10 | 1  | 4  | 3  | 0   | 6   | 29  | 9.7  |
| 04  | PULLIAM, Trey        | 4 4   | 142 35.5 | 14 | 42    | .333 | 3   | 13    | .231  | 6  | 12  | .500  | 1   | 11   | 12   | 3.0  | 13 | 0  | 15 | 6  | 1   | 6   | 37  | 9.3  |
| 31  | MENSAH, Nathan       | 4 4   | 99 24.8  | 13 | 23    | .565 | 0   | 1     | .000  | 8  | 17  | .471  | 8   | 18   | 26   | 6.5  | 10 | 0  | 0  | 6  | 10  | 2   | 34  | 8.5  |
| 00  | JOHNSON, Keshad      | 4 4   | 82 20.5  | 7  | 17    | .412 | 0   | 4     | .000  | 5  | 10  | .500  | 6   | 14   | 20   | 5.0  | 4  | 0  | 1  | 5  | 1   | 0   | 19  | 4.8  |
| 02  | SEIKO, Adam          | 3 2   | 73 24.3  | 5  | 14    | .357 | 3   | 11    | .273  | 0  | 0   | .000  | 1   | 6    | 7    | 2.3  | 2  | 0  | 2  | 1  | 0   | 3   | 13  | 4.3  |
| 33  | AROP, Aguek          | 4 0   | 59 14.8  | 8  | 13    | .615 | 1   | 1     | 1.000 | 0  | 3   | .000  | 7   | 9    | 16   | 4.0  | 7  | 0  | 1  | 2  | 0   | 5   | 17  | 4.3  |
| 10  | DINWIDDIE Jr., Keith | 4 0   | 64 16.0  | 5  | 20    | .250 | 4   | 15    | .267  | 0  | 0   | .000  | 0   | 2    | 2    | 0.5  | 6  | 0  | 2  | 3  | 0   | 2   | 14  | 3.5  |
| 24  | DIABATE, Tahirou     | 3 0   | 23 7.7   | 4  | 8     | .500 | 0   | 0     | .000  | 1  | 2   | .500  | 2   | 5    | 7    | 2.3  | 4  | 0  | 0  | 2  | 0   | 0   | 9   | 3.0  |
| 20  | BAKER-MAZARA, Chad   | 4 0   | 27 6.8   | 3  | 11    | .273 | 1   | 5     | .200  | 2  | 2   | 1.000 | 0   | 3    | 3    | 0.8  | 4  | 0  | 0  | 1  | 0   | 0   | 9   | 2.3  |
| 23  | TOMAIC, Joshua       | 4 0   | 49 12.3  | 1  | 9     | .111 | 0   | 5     | .000  | 0  | 1   | .000  | 1   | 5    | 6    | 1.5  | 2  | 0  | 2  | 1  | 2   | 0   | 2   | 0.5  |
| 14  | ALGER, Cade          | 1 0   | 1 1.0    | 0  | 0     | .000 | 0   | 0     | .000  | 0  | 0   | .000  | 0   | 0    | 0    | 0.0  | 0  | 0  | 0  | 0  | 0   | 1   | 0   | 0.0  |
| 21  | BARNETT, Jared       | 1 0   | 1 1.0    | 0  | 1     | .000 | 0   | 0     | .000  | 0  | 0   | .000  | 0   | 0    | 0    | 0.0  | 0  | 0  | 0  | 0  | 0   | 0   | 0   | 0.0  |
|     | TEAM                 |       |          |    |       |      |     |       |       |    |     |       | 15  | 5    | 20   | 5.0  | 0  |    |    | 3  |     |     | 0   |      |
|     | SAN DIEGO STATE      | 3     |          | 71 | 177   | .401 | 13  | 55    | .236  | 21 | 47  | .447  | 34  | 76   | 110  | 36.7 | 61 | 1  | 30 | 29 | 11  | 21  | 176 | 58.7 |
|     | OPPONENTS            | 3     |          | 66 | 171   | .386 | 12  | 52    | .231  | 36 | 59  | .610  | 40  | 89   | 129  | 43.0 | 55 | 2  | 28 | 34 | 17  | 10  | 180 | 60.0 |

| <b>SCORE BY PERIODS:</b> | <u>l st</u> | <u>2nd</u> | <u>Total</u> |
|--------------------------|-------------|------------|--------------|
| SAN DIEGO STATE          | 119         | 115        | -234         |
| OPPONENTS                | 122         | 130        | -252         |

# WIN/LOSS STATISTICS

## Wins: 5

|     |                      |       |     |      |     | TOTAL |      |     | 3-PTS |      |    |     |       |     | REBO | UNDS |      |     |    |    |    |     |     |     |             |
|-----|----------------------|-------|-----|------|-----|-------|------|-----|-------|------|----|-----|-------|-----|------|------|------|-----|----|----|----|-----|-----|-----|-------------|
| No. | Player               | GP GS | Min | Avg  | FG  | FGA   | Pct  | 3FG | FGA   | Pct  | FT | FTA | Pct   | Off | Def  | Tot  | Avg  | PF  | FO | Α  | TO | Blk | Stl | Pts | Avg         |
| 03  | BRADLEY, Matt        | 5 5   | 152 | 30.4 | 25  | 57    | .439 | 4   | 16    | .250 | 26 | 35  | .743  | 3   | 27   | 30   | 6.0  | 13  | 0  | 10 | 13 | 2   | 4   | 80  | 16.0        |
| 10  | DINWIDDIE, Keith     | 1 0   | 21  | 21.0 | 4   | 9     | .444 | 2   | 7     | .286 | 2  | 2   | 1.000 | 0   | 2    | 2    | 2.0  | 1   | 0  | 1  | 1  | 0   | 1   | 12  | 12.0        |
| 05  | BUTLER, Lamont       | 5 4   | 120 | 24.0 | 16  | 29    | .552 | 7   | 13    | .538 | 16 | 21  | .762  | 0   | 11   | 11   | 2.2  | 12  | 0  | 13 | 14 | 1   | 11  | 55  | 11.0        |
| 04  | PULLIAM, Trey        | 5 5   | 152 | 30.4 | 20  | 45    | .444 | 5   | 10    | .500 | 8  | 13  | .615  | 1   | 12   | 13   | 2.6  | 14  | 0  | 20 | 7  | 1   | 7   | 53  | 10.6        |
| 00  | JOHNSON, Keshad      | 5 5   | 103 | 20.6 | 15  | 24    | .625 | 0   | 3     | .000 | 8  | 12  | .667  | 5   | 14   | 19   | 3.8  | 13  | 0  | 6  | 5  | 2   | 4   | 38  | 7.6         |
| 31  | MENSAH, Nathan       | 5 5   | 122 | 24.4 | 11  | 25    | .440 | 1   | 2     | .500 | 8  | 13  | .615  | 9   | 31   | 40   | 8.0  | 12  | 0  | 6  | 11 | 12  | 4   | 31  | 6.2         |
| 20  | BAKER-MAZARA, Chad   | 5 0   | 60  | 12.0 | 4   | 19    | .211 | 1   | 6     | .167 | 10 | 11  | .909  | 1   | 10   | -11  | 2.2  | 3   | 0  | 2  | 2  | 5   | 2   | 19  | 3.8         |
| 02  | SEIKO, Adam          | 4 1   | 77  | 19.3 | 4   | 12    | .333 | 3   | 10    | .300 | 2  | 2   | 1.000 | 0   | 8    | 8    | 2.0  | 3   | 0  | 1  | 1  | 0   | 2   | 13  | 3.3         |
| 23  | TOMAIC, Joshua       | 5 0   | 77  | 15.4 | 4   | 11    | .364 | 2   | 8     | .250 | 6  | 8   | .750  | 5   | 3    | 8    | 1.6  | 6   | 0  | 1  | 5  | 6   | 0   | 16  | 3.2         |
| 22  | DIABATE, Tahirou     | 4 0   | 35  | 8.8  | 5   | 14    | .357 | 0   | 1     | .000 | 2  | 4   | .500  | 4   | 5    | 9    | 2.3  | 5   | 0  | 0  | 1  | 2   | 0   | 12  | 3.0         |
| 33  | AROP, Aguek          | 3 0   | 29  | 9.7  | 3   | 7     | .429 | 1   | 3     | .333 | 0  | 3   | .000  | 5   | 1    | 6    | 2.0  | 1   | 0  | 0  | 3  | 0   | 1   | 7   | 2.3         |
| 10  | DINWIDDIE JR., Keith | 4 0   | 40  | 10.0 | 3   | 8     | .375 | 2   | 3     | .667 | 0  | 0   | .000  | 0   | 2    | 2    | 0.5  | 3   | 0  | 0  | 2  | 0   | 1   | 8   | 2.0         |
| 24  | BROUGHTON, Tyler     | 1 0   | 2   | 2.0  | 0   | 0     | .000 | 0   | 0     | .000 | 0  | 0   | .000  | 1   | 0    | 1    | 1.0  | 0   | 0  | 0  | 1  | 0   | 0   | 0   | 0.0         |
| 14  | ALGER, Cade          | 2 0   | 4   | 2.0  | 0   | 3     | .000 | 0   | 2     | .000 | 0  | 0   | .000  | 0   | 0    | 0    | 0.0  | 1   | 0  | 0  | 0  | 0   | 2   | 0   | 0.0         |
| 42  | BROUGHTON, Triston   | 1 0   | 2   | 2.0  | 0   | 1     | .000 | 0   | 0     | .000 | 0  | 0   | .000  | 0   | 0    | 0    | 0.0  | 1   | 0  | 0  | 0  | 0   | 0   | 0   | 0.0         |
| 21  | BARNETT, Jared       | 2 0   | 4   | 2.0  | 0   | 2     | .000 | 0   | 0     | .000 | 0  | 0   | .000  | 0   | 0    | 0    | 0.0  | 0   | 0  | 0  | 0  | 0   | 0   | 0   | 0.0         |
|     | TEAM                 |       |     |      |     |       |      |     |       |      |    |     |       | 13  | 9    | 22   | 4.4  | 0   |    |    | 0  |     |     | 0   |             |
|     | SAN DIEGO STATE      | 5     |     |      | 114 | 266   | .429 | 28  | 84    | .333 | 88 | 124 | .710  | 47  | 135  | 182  | 36.4 | 88  | 0  | 60 | 66 | 31  | 39  | 344 | 68.8        |
| _   | OPPONENTS            | 5     |     |      | 105 | 287   | .366 | 21  | 95    | .221 | 50 | 80  | .625  | 52  | 113  | 165  | 33.0 | 103 | 4  | 47 | 73 | 17  | 29  | 281 | <u>56.2</u> |

 SCORE BY PERIODS:
 1st
 2nd
 Total

 SAN DIEGO STATE
 174
 170
 -344

 OPPONENTS
 141
 140
 -281

Loses: 3

|     |                      |    |    |     |      |      | TOTAL |      |     | 3-PTS |       |    |     |       |     | REBO | UNDS |      |    |    |    |    |     |     |     |             |
|-----|----------------------|----|----|-----|------|------|-------|------|-----|-------|-------|----|-----|-------|-----|------|------|------|----|----|----|----|-----|-----|-----|-------------|
| No. | Player               | GP | GS | Min | Avg  | FG   | FGA   | Pct  | 3FG | FGA   | Pct   | FT | FTA | Pct   | Off | Def  | Tot  | Avg  | PF | FO | Α  | TO | Blk | Stl | Pts | Avg         |
| 03  | BRADLEY, Matt        | 3  | 3  | 81  | 27.0 | 14   | 34    | .412 | 2   | - 11  | .182  | 3  | 4   | .750  | 2   | 9    | 11   | 3.7  | 10 | 0  | 6  | 8  | 0   | 2   | 33  | 11.0        |
| 04  | PULLIAM, Trey        | 3  | 3  | 107 | 35.7 | - 11 | 33    | .333 | 2   | 10    | .200  | 6  | 10  | .600  | 1   | 10   | -11  | 3.7  | 11 | 0  | 7  | 5  | 0   | 3   | 30  | 10.0        |
| 31  | MENSAH, Nathan       | 3  | 3  | 76  | 25.3 | 12   | 18    | .667 | 0   | 1     | .000  | 6  | 15  | .400  | 6   | 14   | 20   | 6.7  | 8  | 0  | 0  | 4  | 6   | 1   | 30  | 10.0        |
| 05  | BUTLER, Lamont       | 2  | 1  | 48  | 24.0 | 6    | 19    | .316 | 1   | 4     | .250  | 0  | 1   | .000  | 0   | 4    | 4    | 2.0  | 6  | 1  | 1  | 2  | 0   | 3   | 13  | 6.5         |
| 33  | AROP, Aguek          | 3  | 0  | 45  | 15.0 | 6    | 10    | .600 | 1   | 1     | 1.000 | 0  | 0   | .000  | 5   | 8    | 13   | 4.3  | 7  | 0  | 1  | 1  | 0   | 4   | 13  | 4.3         |
| 02  | SEIKO, Adam          | 2  | 2  | 63  | 31.5 | 3    | 12    | .250 | 2   | 10    | .200  | 0  | 0   | .000  | 1   | 4    | 5    | 2.5  | 1  | 0  | 2  | 1  | 0   | 2   | 8   | 4.0         |
| 10  | DINWIDDIE Jr., Keith | 3  | 0  | 46  | 15.3 | 4    | 17    | .235 | 3   | 14    | .214  | 0  | 0   | .000  | 0   | 2    | 2    | 0.7  | 4  | 0  | 2  | 2  | 0   | 2   | 11  | 3.7         |
| 00  | JOHNSON, Keshad      | 3  | 3  | 62  | 20.7 | 4    | 13    | .308 | 0   | 4     | .000  | 3  | 7   | .429  | 6   | 10   | 16   | 5.3  | 2  | 0  | 1  | 4  | 1   | 0   | 11  | 3.7         |
| 20  | BAKER-MAZARA, Chad   | 3  | 0  | 21  | 7.0  | 3    | 10    | .300 | 1   | 5     | .200  | 2  | 2   | 1.000 | 0   | 2    | 2    | 0.7  | 4  | 0  | 0  | 1  | 0   | 0   | 9   | 3.0         |
| 23  | TOMAIC, Joshua       | 3  | 0  | 39  | 13.0 | 1    | 6     | .167 | 0   | 2     | .000  | 0  | 1   | .000  | 1   | 4    | 5    | 1.7  | 2  | 0  | 2  | 1  | 1   | 0   | 2   | 0.7         |
| 24  | DIABATE, Tahirou     | 2  | 0  | 12  | 6.0  | 0    | 1     | .000 | 0   | 0     | .000  | 1  | 2   | .500  | 0   | 4    | 4    | 2.0  | 2  | 0  | 0  | 1  | 0   | 0   | 1   | 0.5         |
|     | TEAM                 |    |    |     |      |      |       |      |     |       |       |    |     |       | 10  | 1    | -11  | 3.7  | 0  |    |    | 3  |     |     | 0   |             |
|     | SAN DIEGO STATE      | 3  |    |     |      | 64   | 173   | .370 | 12  | 62    | .194  | 21 | 42  | .500  | 32  | 72   | 104  | 34.7 | 57 | 1  | 22 | 33 | 8   | 17  | 161 | 53.7        |
|     | OPPONENTS            | 3  |    |     |      | 74   | 174   | .425 | 19  | 52    | .365  | 29 | 52  | .558  | 38  | 89   | 127  | 42.3 | 48 | 0  | 35 | 32 | 14  | 14  | 196 | <u>65.3</u> |

 SCORE BY PERIODS:
 1st
 2nd
 Total

 SAN DIEGO STATE
 79
 82
 -161

 OPPONENTS
 90
 106
 -196

# PAYCOM WOODEN LEGACY

Record: 1-1

|     |                    |       |     |      |    | TOTAL |       |     | 3-PTS |       |    |     |      |     | REBO | UNDS |      |    |    |    |    |     |     |     |      |
|-----|--------------------|-------|-----|------|----|-------|-------|-----|-------|-------|----|-----|------|-----|------|------|------|----|----|----|----|-----|-----|-----|------|
| No. | Player             | GP GS | Min | Avg  | FG | FGA   | Pct   | 3FG | FGA   | Pct   | FT | FTA | Pct  | Off | Def  | Tot  | Avg  | PF | FO | Α  | TO | Blk | Stl | Pts | Avg  |
| 05  | BUTLER, Lamont     | 2 2   | 55  | 27.5 | 10 | 20    | .500  | 4   | 6     | .667  | 1  | 2   | .500 | 0   | 5    | 5    | 2.5  | 5  | 0  | 4  | 1  | 0   | 4   | 25  | 12.5 |
| 03  | BRADLEY, Matt      | 2 2   | 56  | 28.0 | 8  | 23    | .348  | 1   | 9     | .111  | 4  | 6   | .667 | 0   | -11  | _11_ | 5.5  | 6  | 0  | 5  | 5  | 1   | 0   | 21  | 10.5 |
| 04  | PULLIAM, Trey      | 2 2   | 69  | 34.5 | 7  | 19    | .368  | 2   | 5     | .400  | 2  | 6   | .333 | 0   | 4    | 4    | 2.0  | 6  | 0  | 9  | 4  | 1   | 4   | 18  | 9.0  |
| 33  | AROP, Aguek        | 2 0   | 35  | 17.5 | 6  | 10    | .600  | 1   | 1     | 1.000 | 0  | 3   | .000 | 5   | 4    | 9    | 4.5  | 4  | 0  | 0  | 1  | 0   | 3   | 13  | 6.5  |
| 31  | MENSAH, Nathan     | 2 2   | 50  | 25.0 | 5  | 11_   | .455  | 0   | 0     | .000  | 2  | 5   | .400 | 3   | 10   | 13   | 6.5  | 4  | 0  | 0  | 2  | 7   | 2   | 12  | 6.0  |
| 00  | JOHNSON, Keshad    | 2 2   | 42  | 21.0 | 4  | 7     | .571  | 0   | 1     | .000  | 3  | 6   | .500 | 1   | 6    | 7    | 3.5  | 3  | 0  | 1  | 1  | 0   | 0   | 11  | 5.5  |
| 02  | SEIKO, Adam        | 1 0   | 10  | 10.0 | 2  | 2     | 1.000 | 1   | 1     | 1.000 | 0  | 0   | .000 | 0   | 2    | 2    | 2.0  | 1  | 0  | 0  | 0  | 0   | 1   | 5   | 5.0  |
| 22  | DIABATE, Tahirou   | 2 0   | 13  | 6.5  | 4  | 7     | .571  | 0   | 0     | .000  | 0  | 0   | .000 | 2   | 2    | 4    | 2.0  | 3  | 0  | 0  | 2  | 0   | 0   | 8   | 4.0  |
| 10  | DINWIDDIE, Keith   | 2 0   | 38  | 19.0 | 1  | 8     | .125  | 1   | 5     | .200  | 0  | 0   | .000 | 0   | 0    | 0    | 0.0  | 4  | 0  | 1  | 2  | 0   | 0   | 3   | 1.5  |
| 23  | TOMAIC, Joshua     | 2 0   | 18  | 9.0  | 0  | 6     | .000  | 0   | 4     | .000  | 0  | 0   | .000 | 0   | 1    | 1    | 0.5  | 1  | 0  | 1  | 0  | 1   | 0   | 0   | 0.0  |
| 21  | BARNETT, Jared     | 1 0   | 1   | 1.0  | 0  | 1     | .000  | 0   | 0     | .000  | 0  | 0   | .000 | 0   | 0    | 0    | 0.0  | 0  | 0  | 0  | 0  | 0   | 0   | 0   | 0.0  |
| 14  | ALGER, Cade        | 1 0   | 1   | 1.0  | 0  | 0     | .000  | 0   | 0     | .000  | 0  | 0   | .000 | 0   | 0    | 0    | 0.0  | 0  | 0  | 0  | 0  | 0   | 1   | 0   | 0.0  |
| 20  | BAKER-MAZARA, Chad | 2 0   | 12  | 6.0  | 0  | 2     | .000  | 0   | 1     | .000  | 0  | 0   | .000 | 0   | 1    | 1    | 0.5  | 1  | 0  | 0  | 0  | 0   | 0   | 0   | 0.0  |
|     | TEAM               |       |     |      |    |       |       |     |       |       |    |     |      | 10  | 5    | 15   | 7.5  | 0  |    |    | 0  |     |     | 0   |      |
|     | SAN DIEGO STATE    | 2     |     |      | 47 | 116   | .405  | 10  | 33    | .303  | 12 | 28  | .429 | 21  | 51   | 72   | 36.0 | 38 | 0  | 21 | 18 | 10  | 15  | 116 | 58.0 |
|     | OPPONENTS          | 2     |     |      | 44 | 114   | .386  | 8   | 34    | .235  | 18 | 36  | .500 | 27  | 60   | 87   | 43.5 | 37 | 2  | 16 | 23 | 13  | 9   | 114 | 57.0 |

| SCORE BY PERIODS: | 1 st | 2nd | Total |
|-------------------|------|-----|-------|
| SAN DIEGO STATE   | 55   | 61  | -116  |
| OPPONENTS         | 54   | 60  | -114  |

## 2021-22 STATISTICS

# **TEAM GAME-BY-GAME**

| Opponent                        | Site/Date | FG-FGA | Pct  | 3P-3PA | Pct  | FT-FTA | Pct  | Off-Def | Tot | PF | AT | TO | ST | BS | 1st-2nd | Pts |
|---------------------------------|-----------|--------|------|--------|------|--------|------|---------|-----|----|----|----|----|----|---------|-----|
| at SDSU                         | H         | 23-49  | .469 | 2-11   | .182 | 18-29  | .621 | 7-27    | 34  | 14 | 7  | 12 | 8  | 4  | 40-26   | 66  |
| UC Riverside                    | 11/25     | 20-51  | .392 | 6-22   | .273 | 7-9    | .778 | 3-23    | 26  | 21 | 12 | 15 |    | 6  | 30-23   | 53  |
| (rv/) SDSU                      | A         | 26-61  | .393 | 3-22   | .136 | 9-19   | .474 | 13-25   | 38  | 23 | 9  | 11 | 6  | 1  | 30-30   | 60  |
| at (rv/) Brigham Young          | 11/12     | 22-57  | .386 | 4-18   | .222 | 18-23  | .783 | 13-29   | 42  | 18 | 12 | 11 | 1  | 4  | 32-34   | 66  |
| at SDSU                         | H         | 20-51  | .392 | 6-21   | .286 | 19-28  | .679 | 10-27   | 37  | 17 | 11 | 11 | 8  | 3  | 28-37   | 65  |
| Arizona State                   | 11/18     | 22-59  | .373 | 6-28   | .214 | 13-18  | .722 | 9-22    | 31  | 20 | 13 | 11 |    | 4  | 30-33   | 63  |
| at SDSU                         | H         | 16-46  | .348 | 6-15   | .400 | 30-34  | .882 | 11-23   | 34  | 18 | 13 | 17 | 4  | 5  | 31-37   | 68  |
| UT Arlington                    | 11/20     | 25-65  | .385 | 5-14   | .357 | 7-13   | .538 | 17-17   | 34  | 26 | 10 | 13 | 6  | 5  | 28-34   | 62  |
| SDSU                            | N         | 29-60  | .483 | 7-16   | .438 | 8-17   | .471 | 11-28   | 39  | 17 | 14 | 12 | 10 | 7  | 40-33   | 73  |
| vs. Georgetown                  | 11/25     | 20-57  | .351 | 4-20   | .200 | 11-18  | .667 | 12-26   | 38  | 21 | 6  | 15 | 5  | 6  | 32-24   | 56  |
| SDSU                            | N         | 18-56  | .321 | 3-17   | .176 | 4-11   | .364 | 10-23   | 33  | 21 | 7  | 6  | 5  | 3  | 15-28   | 43  |
| vs. (24/25) Southern California | n 11/26   | 24-57  | .421 | 4-14   | .286 | 6-18   | .333 | 15-34   | 49  | 16 | 10 | 8  | 4  | 7  | 22-36   | 58  |
| SDSU                            | H         | 26-60  | .443 | 7-21   | .333 | 13-16  | .831 | 8-30    | 38  | 22 | 15 | 14 | 13 | 8  | 35-37   | 72  |
| Long Beach State                | 11/30     | 18-55  | .327 | 0-11   | .000 | 11-22  | .500 | 11-25   | 36  | 15 | 6  | 19 | 4  | 2  | 21-26   | 47  |
| SDSU                            | A         | 22-56  | .393 | 6-23   | .261 | 8-12   | .667 | 9-24    | 33  | 13 | 6  | 16 | 6  | 4  | 34-24   | 58  |
| at (24/24) Michigan             | 12/4      | 28-60  | .467 | 11-20  | .550 | 5-11   | .455 | 10-26   | 36  | 14 | 13 | 13 | 9  |    | 36-36   | 72  |

AIR FORCE\*

<u>UTAH STATE\*</u>

at Fresno State\*

at Boise State\*

SAN JOSE STATE\*

COLORADO STATE\*

at Nevada\*

# INDIVIDUAL GAME-BY-GAME (POINTS/REBOUNDS/ASSISTS)

|                                  | 0                 | 2             | 3               | 4               | 5                | 10                 | 14            | 20                   | 21               | 22                 | 23               | 24                 | 31               | 33         | 42              |  |
|----------------------------------|-------------------|---------------|-----------------|-----------------|------------------|--------------------|---------------|----------------------|------------------|--------------------|------------------|--------------------|------------------|------------|-----------------|--|
| 0                                | Keshad<br>Johnson | Adam<br>Seiko | Matt<br>Bradley | Trey<br>Pulliam | Lamont<br>Butler | Keith<br>Dinwiddie | Cade<br>Alger | Chad<br>Baker-Mazara | Jared<br>Barnett | Tahirov<br>Diabate | Joshua<br>Tomaić | Tyler<br>Broughton | Nathan<br>Mensah | Aguek      | Triston         |  |
| Opponent  UC RIVERSIDE           | 4/2/0             | 0/4/1         | 23/2/1          | 15/4/1          | 5/1/1            | 0/0/0              | (D            | 6/6/0                | CD               | 1/2/0              | 4/1/1            | CD                 | 8/10/2           | Arop<br>CD | Broughton<br>(D |  |
|                                  |                   | 5/3/1         |                 |                 |                  |                    | CD            |                      | CD               | 1/3/0              |                  | DNT                | 18/8/0           | 4/3/1      | DNT             |  |
| at (rv/) Brigham Young           | 3/6/0             |               | 8/3/2           | 12/3/4          | 4/1/0            | 3/0/1              |               | 2/1/0                |                  |                    | 0/3/0            |                    |                  |            |                 |  |
| ARIZONA STATE                    | 10/3/2            | 6/1/0         | 12/8/1          | 4/6/4           | 14/3/3           | 2/0/0              | CD            | 4/2/0                | CD               | 0/0/0              | 3/1/0            | CD                 | 10/9/1           | 0/2/0      | CD              |  |
| UT ARLINGTON                     | 8/7/3             | 2/1/0         | 15/6/3          | 11/1/2          | 9/4/3            | 3/2/0              | CD            | 2/0/1                | CD               | CD                 | 9/4/0            | CD                 | 9/4/1            | CD         | CD              |  |
| vs. Georgetown#                  | 8/4/0             | 5/2/0         | 18/7/3          | 7/1/8           | 16/2/3           | 3/0/0              | 0/0/0         | 0/1/0                | 0/0/0            | 8/3/0              | 0/1/0            | DNT                | 4/6/0            | 4/3/0      | DNT             |  |
| vs. (24/25) Southern California# | 3/3/1             | INJ           | 3/4/2           | 11/3/1          | 9/3/1            | 0/0/1              | CD            | 0/0/0                | CD               | 0/1/0              | 0/0/1            | DNT                | 8/7/0            | 9/6/0      | DNT             |  |
| LONG BEACH STATE                 | 8/3/1             | INJ           | 12/7/2          | 16/1/5          | 11/1/3           | 12/2/1             | 0/0/0         | 7/2/1                | 0/0/0            | 3/4/0              | 0/1/0            | 0/1/0              | 0/11/2           | 3/1/0      | 0/0/0           |  |
| at (24/24) Michigan              | 5/7/0             | 3/2/1         | 22/4/2          | 7/5/2           | INJ              | 8/2/0              | CD            | 7/1/0                | CD               | INJ                | 2/2/1            | DNT                | 4/5/0            | 0/4/0      | DNT             |  |
| CAL STATE FULLERTON              |                   |               |                 |                 |                  |                    |               |                      |                  |                    |                  |                    |                  |            |                 |  |
| vs. Saint Mary's^                |                   |               |                 |                 |                  |                    |               |                      |                  |                    |                  |                    |                  |            |                 |  |
| UC SAN DIEGO                     |                   |               |                 |                 |                  |                    |               |                      |                  |                    |                  |                    |                  |            |                 |  |
| SAN DIEGO CHRISTIAN              |                   |               |                 |                 |                  |                    |               |                      |                  |                    |                  |                    |                  |            |                 |  |
| at UNLV*                         |                   |               |                 |                 |                  |                    |               |                      |                  |                    |                  |                    |                  |            |                 |  |
| FRESNO STATE*                    |                   |               |                 |                 |                  |                    |               |                      |                  |                    |                  |                    |                  |            |                 |  |
| NEVADA*                          |                   |               |                 |                 |                  |                    |               |                      |                  |                    |                  |                    |                  |            |                 |  |
| at Wyoming*                      |                   |               |                 |                 |                  |                    |               |                      |                  |                    |                  |                    |                  |            |                 |  |
| at New Mexico*                   |                   |               |                 |                 |                  |                    |               |                      |                  |                    |                  |                    |                  |            |                 |  |
| UNLV*                            |                   |               |                 |                 |                  |                    |               |                      |                  |                    |                  |                    |                  |            |                 |  |
| BOISE STATE*                     |                   |               |                 |                 |                  |                    |               |                      |                  |                    |                  |                    |                  |            |                 |  |
| at Utah State*                   |                   |               |                 |                 |                  |                    |               |                      |                  |                    |                  |                    |                  |            |                 |  |
| NEW MEXICO*                      |                   |               |                 |                 |                  |                    |               |                      |                  |                    |                  |                    |                  |            |                 |  |
| at Colorado State*               |                   |               |                 |                 |                  |                    |               |                      |                  |                    |                  |                    |                  |            |                 |  |
| at San Jose State*               |                   |               |                 |                 |                  |                    |               |                      |                  |                    |                  |                    |                  |            |                 |  |

Red indicates players started. CD — Did Not Play-Coach's Decision. DND - Did Not Dress. DNT - Did Not Travel. INJ — Did Not Play-Injured. SUSP - Suspension. Caps denotes home game. # - Anaheim Arena (Anaheim, Calif.). ^ - Footprint Center, (Phoenix, Ariz.).
\* - Mountain West Game. ` - Mountain West Men's Basketball Championship (Thomas & Mack Center; Las Vegas, Nevada).

# STARTING LINEUPS

| F       | F      | G      | G       | G       | W-L | Record As SDSU Starter | Season | Career* |
|---------|--------|--------|---------|---------|-----|------------------------|--------|---------|
| Johnson | Mensah | Seiko  | Bradley | Pulliam | 1-2 | Matt Bradley           | 5-3    | 5-3     |
| Johnson | Mensah | Butler | Bradley | Pulliam | 4-1 | Lamont Butler          | 4-1    | 6-1     |
|         |        |        |         |         |     | Keshad Johnson         | 5-3    | 5-3     |
|         |        |        |         |         |     | Nathan Mensah          | 5-3    | 56-15   |
|         |        |        |         |         |     | Trey Pulliam           | 5-3    | 28-8    |
|         |        |        |         |         |     | Adam Seiko             | 1-2    | 5-5     |
|         |        |        |         |         |     | * - Aztec career       |        |         |

## 2021-22 STATISTICS

# **INDIVIDUAL SUPERLATIVES**

| Category                                    | San Diego State  | Opponent   |
|---|--|--|
| Points Scored                               | 23, Matt Bradley vs. UC Riverside (11-9-21)                        | 23, Hunter Dickinson, Michigan (12-4-21)                           |
| Field Goals                                 | 9, Matt Bradley at Michigan (12-4-21)                              | 10, Hunter Dickinson, Michigan (12-4-21)                           |
| Field Goals Attempted                       | 16 - three times; last Matt Bradley at Michigan (12-4-21)          | 19, Isaiah Mobley, Southern California (11-26-21)                  |
| Highest FG Percentage (min. 5 made)         | .857 (6-7), Nathan Mensah at Brigham Young (11-12-21)              | .700 (7-10), Kimani Lawrence, Arizona State (11-18-21)             |
| Highest FG Percentage (min. 10 made)        |  | .625 (10-16), Hunter Dickinson, Michigan (12-4-21)                 |
| 3-Point Field Goals Made                    | 3, Lamont Butler vs. Georgetown (11-25-21)                         | 4, Caleb Houstan, Michigan (12-4-21)                               |
| 3-Point Field Goals Attempted               | 7, Keith Dinwiddie Jr. vs. Long Beach State (11-30-21)             | 12, Marreon Jackson, Arizona State (11-18-21)                      |
| 3-Point Field Goal Percentage (min. 4 made) |  | .800 (4-5) Caleb Houstan, Michigan (12-4-21)                       |
| 3-Point Field Goal Percentage (min. 5 made) |  | •  |
| Free Throws                                 | 7, Matt Bradley two times, last: vs. UT Arlington (11-20-21)       | 8, Te'Jon Lucas, Brigham Young (11-12-21)                          |
| Free Throws Attempted                       | 12, Nathan Mensah at Brigham Young (11-12-21)                      | 8 - two times; last Isaiah Mobley, Southern California (11-26-21)  |
| Free Throw Percentage (min. 7 made)         | 100.0 (7-7), Matt Bradley vs. UT Arlington (11-20-21)              | 100.0 (8-8), Te'Jon Lucas, Brigham Young (11-12-21)                |
| Free Throw Percentage (min. 10 made)        | ·  | ·  |
| Offensive Rebounds                          | 4, Nathan Mensah at Brigham Young (11-12-21)                       | 5 - three times  |
| Defensive Rebounds                          | 9 - two times; last Nahan Mensah vs. Long Beach State (11-30-21)   | 9, Isaiah Mobley, Southern California (11-26-21)                   |
| Total Rebounds                              | 11, Nathan Mensah vs. Long Beach State (11-30-21)                  | 12 - two times; last Isaiah Mobley, Southern California (11-26-21) |
| Assists                                     | 8, Trey Pulliam vs. Georgetown (11-25-21)                          | 7, Marreon Jackson, Arizona State (11-18-21)                       |
| Blocked Shots                               | 4, Nathan Mensah vs. Georgetown (11-25-21)                         | 4, Kaodirichi Alobundu-Ehiogu, UT Arlington (11-20-21)             |
| Steals                                      | 3 - four times; last Lamont Butler vs. Long Beach State (11-30-21) | 3 - two times, last Eli Brooks, Michigan (12-4-21)                 |
| Minutes Played                              | 37:29, Trey Pulliam at Michigan (12-4-21)                          | 39:07, Hunter Dickinson, Michigan (12-4-21)                        |

# **TEAM SUPERLATIVES**

| SDSU High   | SDSU Low  | Category                      | Opponent High  | Opponent Low                                     |
|---|---|-------------------------------|--|--|
| 73, Georgetown (11-25-21)                         | 43, Southern California (11-26-21)                  | Points Scored                 | 72, Michigan (12-4-21)                                 | 47, Long Beach State (11-30-21)                  |
| 29, Georgetown (11-25-21)                         | 16, UT Arlington (11-20-21)                         | Field Goals                   | 28, Michigan (12-4-21)                                 | 18, Long Beach State (11-30-21)                  |
| 61, Brigham Young (11-12-21)                      | 46, UT Arlington (11-20-21)                         | Field Goals Attempted         | 65, UT Arlington (11-20-21)                            | 51, UC Riverside (11-9-21)                       |
| .483, Georgetown (11-25-21)                       | .348, UT Arlington (11-20-21)                       | FG Percentage                 | .467, Michigan (12-4-21)                               | .327, Long Beach State (11-30-21)                |
| 7 - two times; last Long Beach State (11-30-21)   | 2, UC Riverside (11-9-21)                           | 3-Point Field Goals Made      | 11, Michigan (12-4-21)                                 | 0, Long Beach State (11-30-21))                  |
| 23, Michigan (12-4-21)                            | 11, UC Riverside (11-9-21)                          | 3-Point Field Goals Attempted | 28, Arizona State (11-18-21)                           | 11, Long Beach State (11-30-21)                  |
| .438, Georgetown (11-25-21)                       | .136, Brigham Young (11-12-21)                      | 3-Point Field Goal Percentage | .550, Michigan (12-4-21)                               | .000, Long Beach State (11-30-21)                |
| 30, UT Arlington (11-20-21)                       | 4, Southern California (11-26-21)                   | Free Throws Made              | 18, Brigham Young (11-12-21)                           | 5, Michigan (12-4-21)                            |
| 34, UT Arlington (11-20-21)                       | 11, Southern California (11-26-21)                  | Free Throws Attempted         | 18 - four times, last Southern California (11-26-21)   | 9, UC Riverside (11-9-21)                        |
| <u>.882, UT Arlington (11-20-21)</u>              | .364, Southern California (11-26-21)                | Free Throw Percentage         | .783, Brigham Young (11-12-21)                         | .333, Southern California (11-26-21)             |
| 13, Brigham Young (11-12-21)                      | 7, UC Riverside (11-9-21)                           | Offensive Rebounds            | 17, UT Arlington (11-20-21)                            | 3, UC Riverside (11-9-21)                        |
| 30, Long Beach State (11-30-21)                   | 23 - two times; last, Southern California (11-26-21 | ) Defensive Rebounds          | 34, Southern California (11-26-21)                     | 17, UT Arlington (11-20-21)                      |
| 39, Georgetown (11-25-21)                         | 33 - two times; last, Michigan (12-4-21)            | Total Rebounds                | 49, Southern California (11-26-21)                     | 26, UC Riverside (11-9-21)                       |
| 23, Brigham Young (11-12-21)                      | 13, Michigan (12-4-21)                              | Fouls                         | 26, UT Arlington (11-20-21)                            | 14, Michigan (12-4-21)                           |
| 1, Brigham Young (11-12-21)                       | 0 - seven times; last, Michigan (12-4-21)           | Fouled Out                    | 2 - two times; last, Georgetown (11-25-21)             | 0 - six times; last, Michigan (12-4-21)          |
| 15, Long Beach State (11-30-21)                   | 6, Michigan (12-4-21)                               | Assists                       | 13 - two times; last, Michigan (12-4-21)               | 6 - two times; last, Long Beach State (11-30-21) |
| 17, UT Arlington (11-20-21)                       | 6, Southern California (11-26-21)                   | Turnovers                     | 19, Long Beach State (11-30-21)                        | 8, Southern California (11-26-21)                |
| 8 - two times; last Long Beach State (11-30-21)   | 1, Brigham Young (11-12-21)                         | Blocked Shots                 | 7, Southern California (11-26-21)                      | 0, UC Riverside (11-9-21)                        |
| 13, Long Beach State (11-30-21)                   | 4 - two times, last: UT Arlington (11-20-21)        | Steals                        | 9, Michigan (12-4-21)                                  | 1, Brigham Young (11-12-21)                      |
|   |   |                               |  |  |
| 40 (1st) - two times; last, Georgetown (11-25-21) | 15 (1st), Southern California (11-26-21)            | Points/Half                   | 36 - three times; last (1st & 2nd), Michigan (12-4-21) | 21 (1st), Long Beach State (11-30-21)            |
| .548 (1st), Georgetown (11-25-21)                 | .231 (1st), Southern California (11-26-21)          | FG Percentage/Half            | .519 (2nd), Southern California (11-26-21)             | .273 (2nd), Georgetown (11-25-21)                |
| 4 - two times; last Long Beach State (11-30-21)   | 1 - two times; last, Michigan (12-4-21)             | Double-Figure Scorers         | 3 - three times; last, Michigan (12-4-21)              | O, Long Beach State (11-30-21)                   |
| +8, UC Riverside (11-9-21)                        | -16, Southern California (11-26-21)                 | Rebound Margin                | +16, Southern California (11-26-21)                    | -8, UC Riverside (11-9-21)                       |
| +14, Long Beach State (11-30-21)                  | -7, Southern California (11-26-21)                  | Halftime Scoring Margin       | +7, Southern California (11-26-21)                     | -14, Long Beach State (11-30-21)                 |

# **BIGGEST LEADS/TIME IN LEAD/SPECIALTY STATISTICS**

|         |                          |    |           | SDSU Big | Opp Big |      |    | SDSU in | Opp in |      | Po | int | Off | TOs | 2nd | Ch. | Ве | ench |
|---------|--------------------------|----|-----------|----------|---------|------|----|---------|--------|------|----|-----|-----|-----|-----|-----|----|------|
| Date    | Opponent                 | 12 | SU Result | Lead     | Lead    | Ties | LC | Lead    | Lead   | Tied | SD | Орр | SD  | Орр | SD  | Орр | SD | Орр  |
| Nov. 9  | UC RIVERSIDE             | W  | 66-53     | 13       | 5       | 5    | 6  | ! 30:29 | 5:49   | 3:42 | 24 | 22  | 17  | 11  | 12  | 5   | 16 | 11   |
| Nov. 12 | at Brigham Young         | L  | 60-66     | 3        | 6       | 10   | 5  | 4:02    | 27:28  | 8:30 | 28 | 32  | 8   | 13  | 10  | 17  | 14 | 19   |
| Nov. 18 | ARIZONA STATE            | W  | 65-63     | 7        | 9       | 6    | 10 | 23:48   | 13:06  | 3:06 | 28 | 24  | 17  | 8   | 7   | 16  | 15 | 9    |
| Nov. 20 | UT ARLINGTON             | W  | 68-62     | 10       | 5       | 4    | 2  | ! 31:10 | 6:41   | 2:09 | 16 | 28  | 14  | 20  | 11  | 13  | 16 | 25   |
| Nov. 25 | vs. Georgetown#          | W  | 73-56     | 18       | 4       | 6    | 4  | ! 29:03 | 5:17   | 5:40 | 32 | 22  | 18  | 8   | 14  | 10  | 20 | 5    |
| Nov. 26 | vs. Southern California# | L  | 43-58     | 6        | 17      | 1    | 3  | 11:28   | 27:58  | 0:34 | 26 | 32  | 6   | 6   | 7   | 18  | 9  | 4    |
| Nov. 30 | LONG BEACH STATE         | W  | 72-47     | 28       | 1       | 4    | 6  | ! 36:08 | 2:50   | 1:02 | 24 | 32  | 11  | 11  | 10  | 10  | 25 | 20   |
| Dec. 4  | at Michigan              | L  | 58-72     | 3        | 21      | 3    | 7  | 5:12    | 31:03  | 3:45 | 22 | 30  | 10  | 15  | 7   | 12  | 17 | 16   |

Caps denotes home game. ! - Game in which San Diego State never trailed in the second half. D - Game what was played during the day. # - Paycom Wooden Legacy. @ - Foothill Center (Phoenix, Ariz.). \* — Mountain West Game. ` - Mountain West Men's Basketball Championship (Thomas & Mack Center; Las Vegas, Nevada).

# LARGEST SAN DIEGO STATE RUNS (all runs of at least 10-0)

|         |                  |      |       |            | SDSU First | Opponent | SDSU  | SDSU  | SDSU  | Opp.  | Opp.  | Opp.  | San Diego State                        |
|---------|------------------|------|-------|------------|------------|----------|-------|-------|-------|-------|-------|-------|--|
| Date    | Opponent         | Run  | H Tin | ne Elapsed | Scored     | Scored   | FGM-A | 3FG-A | FTM-A | FGM-A | 3FG-A | FTM-A | Points By:                             |
| Nov. 18 | ARIZONA STATE    | 12-0 | 2nd   | 3:43       | 16:32      | 12:49    | 4-5   | 2-2   | 2-4   | 0-4   | 0-1   | 0-0   | Butler 6, Seiko 3, Mensah 2, Pulliam 1 |
| Nov. 25 | vs. Georgetown#  | 10-0 | 2nd   | 1:45       | 16:43      | 14:58    | 4-6   | 2-2   | 0-0   | 0-1   | 0-0   | 0-0   | Butler 8, Arop 2                       |
| Nov. 30 | LONG BEACH STATE | 11-0 | 1st   | 6:48       | 13:28      | 6:40     | 4-11  | 1-4   | 2-2   | 0-7   | 0-2   | 0-0   | Pulliam 4, Butler 3, Dinwiddie Jr. 2,  |
|         |                  |      |       |            |            |          |       |       |       |       |       |       | Baker-Mazara 2                         |

Caps denotes home game. D - Game what was played during the day. # - Paycom Wooden Legacy. @ - Foothill Center (Phoenix, Ariz.). \* — Mountain West Game. ` - Mountain West Men's Basketball Championship (Thomas & Mack Center; Las Vegas, Nevada).

LEADS AND DEFICITS SEASON MOUNTAIN WEST GAME

SDSU Biggest Halftime Lead SDSU Biggest Halftime Lead Lost

SDSU Biggest Halftime Lead Lost in a Loss

SDSU Biggest Halftime Deficit

SDSU Biggest Halftime Deficit Overcome

SDSU Biggest Halftime Deficit Overcome for Victory

SDSU Biggest Lead SDSU Biggest Lead Lost SDSU Biggest Lead Lost in a Loss

SDSU Biggest Deficit
SDSU Biggest Deficit Overcome

SDSU Biggest Deficit Overcome in a Victory

14, vs. Long Beach State (11-30-21)

none none

7, vs. Southern California (11-26-21)

2, vs. Arizona State (11-18-21)

2, vs. Arizona State (11-18-21) 28, vs. Long Beach State (11-30-21)

7, vs. Arizona State (11-18-21) 6, vs. Southern California (11-26-21)

21, at Michigan (12-4-21) 9, vs. Arizona State (11-18-21)

9, vs. Arizona State (11-18-21)

# **MISCELLANEOUS STATISTICS**

|                       | SDSU Team | Leader   |         | Games With |        |        |         |        | Double-Doubles- |            |
|-----------------------|-----------|----------|---------|------------|--------|--------|---------|--------|-----------------|------------|
| SEASON                | Points    | Rebounds | Assists | 10+ Pts    | 20+Pts | 30+Pts | 10+Rebs | 10+Ast | Point/Reb.      | Point/Ast. |
| Cade Alger            |           |          |         |            |        |        |         |        |                 |            |
| Aguek Arop            |           |          |         |            |        |        |         |        |                 |            |
| Chad Baker-Mazara     |           |          |         |            |        |        |         |        |                 |            |
| Jared Barnett         |           |          |         |            |        |        |         |        |                 |            |
| Matt Bradley          | 4         | 1        | 3       | 6          | 2      |        |         |        |                 |            |
| Triston Broughton     |           |          |         |            |        |        |         |        |                 |            |
| Tyler Broughton       |           |          |         |            |        |        |         |        |                 |            |
| Lamont Butler         | 1         |          | 1       | 3          |        |        |         |        |                 |            |
| Tahirou Diabate       |           |          |         |            |        |        |         |        |                 |            |
| Keith Dinwiddie Jr.   |           |          |         | 1          |        |        |         |        |                 |            |
| Che Evans             |           |          |         |            |        |        |         |        |                 |            |
| Demarshay Johnson Jr. |           |          |         |            |        |        |         |        |                 |            |
| Keshad Johnson        |           | 2        | 1       | 1          |        |        |         |        |                 |            |
| Jaedon LeDee          |           |          |         |            |        |        |         |        |                 |            |
| Nathan Mensah         | 1         | 5        | 1       | 2          |        |        | 2       |        |                 |            |
| Derek Morhar          |           |          |         |            |        |        |         |        |                 |            |
| Trey Pulliam          | 2         |          | 5       | 5          |        |        |         |        |                 |            |
| Adam Seiko            |           |          |         |            |        |        |         |        |                 |            |
| Joshua Tomaić         |           |          |         |            |        |        |         |        |                 |            |
| Max Wilson            |           |          |         |            |        |        |         |        |                 |            |

| 440000                | SDSU Team | Leader   |         | Games With |        |        |         |        | Double-Doubles |            |
|-----------------------|-----------|----------|---------|------------|--------|--------|---------|--------|----------------|------------|
| CAREER                | Points    | Rebounds | Assists | 10+ Pts    | 20+Pts | 30+Pts | 10+Rebs | 10+Ast | Point/Reb.     | Point/Ast. |
| Cade Alger            |           |          |         |            |        |        |         |        |                |            |
| Aguek Arop            |           | 2        | 3       | 4          |        |        |         |        |                |            |
| Chad Baker-Mazara     |           |          |         | 5          | 2      |        |         |        |                |            |
| Jared Barnett         |           |          |         |            |        |        |         |        |                |            |
| Matt Bradley          | 4         | 1        | 2       | 77         | 25     |        | 3       |        | 3              |            |
| Triston Broughton     |           |          |         |            |        |        |         |        |                |            |
| Tyler Broughton       |           |          |         |            |        |        |         |        |                |            |
| Lamont Butler         | 1         |          | 1       | 8          |        |        |         |        |                |            |
| Tahirou Diabate       |           |          |         | 26         | ]      |        | 5       |        | 3              |            |
| Keith Dinwiddie Jr.   |           |          |         | 2          |        |        |         |        |                |            |
| Demarshay Johnson Jr. |           |          |         |            |        |        |         |        |                |            |
| Keshad Johnson        |           | 2        | 1       | 3          |        |        |         |        |                |            |
| Jaedon LeDee          |           |          |         |            |        |        |         |        |                |            |
| Nathan Mensah         | 2         | 24       | 1       | 22         |        |        | 11      |        | 5              |            |
| Derek Morhar          |           |          |         |            |        |        |         |        |                |            |
| Trey Pulliam          | 2         | 1        | 25      | 13         |        |        |         |        |                |            |
| Adam Seiko            |           |          |         | 3          |        |        |         |        |                |            |
| Joshua Tomaić         |           |          | 1       | 3          |        |        |         |        |                |            |
| Max Wilson            | •         |          |         | •          | •      | •      |         | •      |                |            |

| DUNKS  | Season   | Gm. High |
|--|----------|----------|
| Keshad Johnson                                     |          | 4        |
| Nathan Mensah                                      |          | 2        |
| Tahirou Diabate                                    | 3        | 3        |
| Lamont Butler                                      | 2        | 2        |
| Chad Baker-Mazara                                  | 2        | 1        |
| Aguek Arop   | <u>l</u> | <u>1</u> |
| TOTAL  | 23       | 5        |
|  |          |          |
| TOP SCORING PERFORMANCES                           |          |          |
| Matt Bradley vs. UC Riverside (11-9-21)            |          |          |
| Matt Bradley at Michigan (12-4-21)                 |          |          |
| Matt Bradley vs. Georgetown (22-25-21)             |          | 18       |
| Nathan Mensah at Brigham Young (11-12-21)          |          |          |
| Trey Pulliam vs. Long Beach State (11-30-21)       |          | 16       |
| Lamont Butler vs. Georgetown (11-25-21)            |          |          |
| Matt Bradley vs. UT Arlington (11-20-21)           |          | 15       |
| Trey Pulliam vs. UC Riverside (11-9-21)            |          |          |
| Lamont Butler vs. Arizona State (11-18-21)         |          | 14       |
| Matt Bradley vs. Long Beach State (11-30-21)       |          | 12       |
| Keith Dinwiddie Jr. vs.Long Beach State (11-30-21) |          | 12       |
| Matt Bradley vs. Arizona State (11-18-21)          |          | 12       |
| Trey Pulliam at Brigham Young (11-12-21)           |          | 12       |
| Trey Pulliam vs. Southern California (11-26-21)    |          |          |
| TOD DEDOLINDING DEDECOMANCES                       |          |          |
|  |          |          |
| Nathan Mensah vs. Long Beach State (11-30-21)      |          | II       |

| NUITIUTI METISUTI VS. UC RIVETSIDE (11-7-21)        | 10 |
|---|----|
| Nathan Mensah vs. Arizona State (11-18-21)          | 9  |
| Matt Bradley at Arizona State (11-18-21)            | 8  |
| Nathan Mensah at Brigham Young (11-12-21)           | 8  |
| Keshad Johnson at Michigan (12-4-21)                | 7  |
| Matt Bradley vs. Long Beach State (11-30-21)        | 7  |
| Nathan Mensah vs. Southern California (11-26-21)    | 7  |
| Matt Bradley vs. Georgetown (11-25-21)              | 7  |
| Keshad Johnson vs. UT Arlington (11-20-21)          | 7  |
| Matt Bradley vs. UT Arlington (11-20-21)            | 7  |
|   |    |
| TOP ASSISTS PERFORMANCES                            |    |
| Trey Pulliam vs. Georgetown (11-25-21)              | 8  |
| Trey Pulliam vs. Long Beach State (11-30-21)        |    |
| Trey Pulliam vs. Arizona State (11-18-21)           | 4  |
| Trey Pulliam at Brigham Young (11-12-21)            | 4  |
|   |    |
| TOP 3-POINT FG PERFORMANCES                         |    |
| Lamont Butler vs. Georgetown (11-25-21)             | 3  |
| Matt Bradley at Michigan (12-4-21)                  | 2  |
| Keith Dinwiddie Jr. at Michigan (12-4-21            | 2  |
| Keith Dinwiddie Jr. vs. Long Beach State (11-30-21) | 2  |
| Matt Bradley vs. UT Arlington (11-20-21)            | 2  |
| Trey Pulliam vs. UT Arlington (11-20-21)            | 2  |
| Lamont Butler vs. Arizona State (11-18-21)          | 2  |
| Adam Seiko vs. Arizona State (11-18-21)             | 2  |
|   |    |

Nathan Mensah vs. UC Riverside (11-9-21) .....

| TOP STEALS PERFORMANCES                       |   |
|---|---|
| Lamont Butler vs. Long Beach State (11-30-21) |   |
| Trey Pulliam vs. Georgetown (11-25-21)        | 3 |
| Lamont Butler vs. Georgetown (11-25-21)       | 3 |
| Lamont Butler vs. UT Arlington (11-20-21)     | 3 |
|   |   |
| GAMES MISSED                                  |   |
| Tahirou Diabate                               | 1 |
| Adam Seiko                                    | 2 |
| Aguek Arop                                    | 1 |
|   |   |

<sup>\* -</sup> conference game. ^ - conference tournament game. red - career high

Lamont Butler ........

## #0 • KESHAD JOHNSON

|                      | Season                            | Career                                  |
|----------------------|-----------------------------------|---|
| Points               | 10 vs. Arizona State, 11-18-21    | 15 vs. Wyoming*, 1-30-21                |
| Rebounds             | 7 - 2x; last at Michigan, 12-4-21 | 13 vs. San Jose State*, 2-8-21          |
| Assists              | 3 vs. UT Arlington, 11-20-21      | 3 - 2x; last vs. UT Arlington, 11-20-21 |
| Steals               | 2 vs. Long Beach State, 11-30-21  | 3 vs. Texas Southern, 11-5-19           |
| Blocked Shots        | 1 - 3x; last at Michigan, 12-4-21 | 2 vs. Saint Mary's, 12-22-20            |
| Minutes              | 25:10 vs. UT Arlington, 11-20-21  | 25:10 vs. UT Arlington, 11-20-2121      |
| 10+ Scoring Games    | 1 time (1-0)                      | 3 times (3-0)                           |
| 10+ Rebounding Games |                                   | 2 times (2-0)                           |

## #2 • ADAM SEIKO

|                   | Season                             | Career                                    |
|-------------------|------------------------------------|---|
| Points            | 6 vs. Arizona State, 11-18-21      | 14 at Air Force*, 1-22-21                 |
| Rebounds          | 4 vs. UC Riverside, 11-9-21        | 5 - 3x; last: vs. Boise State*, 2-25-21   |
| Assists           | 1 - 3x; last at Michigan, 12-4-211 | 5 - 2x; last: vs. San Jose State*, 2-8-21 |
| Steals            | 1- 3x; last at Michigan, 12-4-21   | 3 vs. Jackson State, 11-27-18             |
| Blocked Shots     |                                    | 1 at New Mexico*, 2-5-19                  |
| Minutes           | 32:20 at Michigan, 12-4-21         | 32:26 vs. Nevada*, 1-9-21                 |
| 10+ Scoring Games | <u>.</u>                           | 3 times (2-1)                             |

## **#3 • MATT BRADLEY**

|                   | Season                                | Career                                     |
|-------------------|---------------------------------------|--|
| Points            | 23 vs. UC Riverside, 11-9-21          | 29 vs. Colorado\$, 2-13-21                 |
| Rebounds          | 8 vs. Arizona State, 11-18-21         | 10 - 3x; last: at Arizona State\$, 1-28-21 |
| Assists           | 3 - 2x; last vs. Georgetown, 11-25-21 | 6 - 3x; last: vs. Stanford\$, 3-10-21      |
| Steals            | 2 - 2x, last at Michigan, 12-4-21     | 4 vs. ColoradoS, 2-13-21                   |
| Blocked Shots     | 1 - 2x; last vs. Georgetown, 11-25-21 | 2 - 2x; last vs. San Francisco\$, 12-5-18  |
| Minutes           | 33:16 vs. UT Arlington, 11-20-21      | 42 vs. Washington\$, 1-11-20               |
| 20+ Scoring Games | 2 times (1-1)                         | 25 times (10-15)                           |
| 10+ Scoring Games | 6 times (5-1)                         | 77 times (30-47)                           |

## #4 • TREY PULLIAM

|                   | Season                            | Career                                   |
|-------------------|-----------------------------------|--|
| Points            | 16 vs. Long Beach State, 11-30-21 | 18 - 3x; last: vs. Boise State*, 2-25-21 |
| Rebounds          | 6 vs. Arizona State, 11-18-21     | 6 vs. Arizona State, 11-18-21            |
| Assists           | 8 vs. Georgetown, 11-25-21        | 8 - 2x; last vs. Georgetown, 11-25-21    |
| Steals            | 3 vs. Georgetown, 11-25-21        | 4 vs. St. Katherine, 12-2-20             |
| Blocked Shots     | 1 vs. Georgetown, 11-25-21        | 1 - 3x; last: vs. Georgetown, 11-25-21   |
| Minutes           | 37:25 at Michigan, 12-4-21        | 37:25 at Michigan, 12-4-21               |
| 10+ Scoring Games | 5 times (3-2)                     | 13 times (11-2)                          |

## **#5 • LAMONT BUTLER**

|                   | Season                                      | Career                                     |
|-------------------|---|--|
| Points            | 16 vs. Georgetown, 11-25-21                 | 16 vs. Georgetown, 11-25-21                |
| Rebounds          | 4 vs. UT Arlington, 11-20-21                | 5 - 2x; last: vs. San Jose State*, 2-10-21 |
| Assists           | 3 - 4x; last vs. Long Beach State, 11-30-21 | 6 vs. Wyoming*, 1-28-21                    |
| Steals            | 3 - 3x; last vs. Long Beach State, 11-30-21 |  |
| Blocked Shots     | 1 vs. Long Beach State, 11-30-21            |  |
| Minutes           | 34:50 vs. Southern California, 11-26-21     | 34:50 vs. Southern California, 11-26-21    |
| 10+ Scoring Games | 3 times (3-0)                               | 8 times (7-1)                              |

## #10 • KEITH DINWIDDIE JR.

|                   | Season                                      | Career                               |
|-------------------|---|--------------------------------------|
| Points            | 12 vs. Long Beach State, 11-30-21           | 13 at Air Force*, 1-22-21            |
| Rebounds          | 2 - 3x; last at Michigan, 12-4-21           | 2 - 3x; last at Michigan, 12-4-21    |
| Assists           | 1 - 2x; last vs. Long Beach State, 11-30-21 | 2 at Air Force*, 1-22-21             |
| Steals            | 1 - 3x; last at Michigan, 12-4-21           | 2 at Air Force*, 1-24-21             |
| Blocked Shots     | · · · · · ·                                 | •                                    |
| Minutes           | 21:03 vs. Long Beach State, 11-30-21        | 21:03 vs. Long Beach State, 11-30-21 |
| 10+ Scoring Games | 1 time (1-0)                                | 3 times (3-0)                        |

## #14 • CADE ALGER

|               | Season                              | Career                           |
|---------------|-------------------------------------|----------------------------------|
| Points        |                                     | 6 vs. Wyoming*, 1-30-21          |
| Rebounds      |                                     | 2 at Air Force*, 1-24-21         |
| Assists       |                                     | •                                |
| Steals        | 1 vs. Long Beach State, 11-30-21    | 1 vs. Long Beach State, 11-30-21 |
| Blocked Shots | •                                   | •                                |
| Minutes       | 2:53 vs. Long Beach State, 11-30-21 | 4 vs. Saint Katherine, 12-2-20   |
|               | 2:53 vs. Long Beach State, 11-30-21 | 4 vs. Saint Katherine, 12-2-20   |

## #20 • CHAD BAKER-MAZARA

|                   | Season                                      | Career                                 |
|-------------------|---|--|
| Points            | 7 - 2x; last at Michigan, 12-4-21           | 23 at Fordham#, 1-27-21                |
| Rebounds          | 6 vs. UC Riverside, 11-9-21                 | 6 - 3x; last vs. UC Riverside, 11-9-21 |
| Assists           | 1 - 2x; last vs. Long Beach State, 11-30-21 | 5 vs. Rhode Island#, 1-20-21           |
| Steals            | 1 - 2x; last vs. Long Beach State, 11-30-21 | 3 - 3x; last vs. Richmond#, 3-4-21     |
| Blocked Shots     | 2 vs. Long Beach State, 11-30-21            | 3, vs. Rhode Island#, 2-27-21          |
| Minutes           | 18:19 vs. Long Beach State, 11-30-21        | 34 vs. Rhode Island#, 1-20-21          |
| 10+ Scoring Games | <u> </u>                                    | 5 times (4-1)                          |

## #21 • JARED BARNETT

|                   | Season                              | Career                                   |
|-------------------|-------------------------------------|--|
| Points            |                                     | 2 - 3x; last vs. San Jose State*, 2-8-21 |
| Rebounds          |                                     | 1 - 2x; last vs. San Jose State*, 2-8-21 |
| Assists           |                                     | 1 - 6x; last vs. Syracuse, 3-19-21       |
| Steals            |                                     | 1 - 2x; last vs. Wyoming*, 1-30-21       |
| Blocked Shots     |                                     | 1 vs. Texas Southern, 11-5-19            |
| Minutes           | 2:53 vs. Long Beach State, 11-30-21 | 4 vs. San Diego Christian, 12-18-19      |
| 10+ Scoring Games |                                     |  |

## **#22 • TAHIROU DIABATE**

|                   | Season                                      | Career                                 |
|-------------------|---|--|
| Points            | 8 vs. Georgetown, 11-25-21                  | 25 at Pepperdine@, 1-25-20             |
| Rebounds          | 4 vs. Long Beach State, 11-30-21            | 11 vs. Santa Clara@, 2-15-18           |
| Assists           |   | 2 - 2x; last vs. Pacific@, 1-16-20     |
| Steals            |   | 4 vs. Ball State@, 12-25-19            |
| Blocked Shots     | 1 - 2x; last vs. Long Beach State, 11-30-21 | 4 - 2x; last at Saint Mary's@, 1-30-20 |
| Minutes           | 11:19 vs. Georgetown, 11-25-21              | 38 at Santa Clara@, 1-6-18             |
| 20+ Scoring Games |   | 1 time (0-1)                           |
| 10+ Scoring Games |   | 26 times (7-19)                        |

## #23 • JOSHUA TOMAIC

|                   | Season                            | Career                               |  |
|-------------------|-----------------------------------|--------------------------------------|--|
| Points            | 9 vs. UT Arlington, 11-20-21      | 12 vs. San Jose State*, 2-8-21       |  |
| Rebounds          | 4 vs. UT Arlington, 11-20-21      | 8 vs. Catholic University+, 12-12-17 |  |
| Assists           | 1 - 3x; last at Michigan, 12-4-21 | 3 vs. UC Irvine, 11-27-20            |  |
| Steals            |                                   | 3 vs. Pepperdine, 12-6-20            |  |
| Blocked Shots     | 3 vs. UC Riverside, 11-9-21       | 3 vs. UC Riverside, 11-9-21          |  |
| Minutes           | 21:55 vs. UT Arlington, 11-20-21  | 25 vs. Minnesota+, 1-18-18           |  |
| 10+ Scoring Games |                                   | 3 times (2-1)                        |  |

## #24 • TYLER BROUGHTON

|                   | Season                              | Career                              |  |
|-------------------|-------------------------------------|-------------------------------------|--|
| Points            |                                     |                                     |  |
| Rebounds          | 1 vs. Long Beach State, 11-30-21    |                                     |  |
| Assists           |                                     | 1 vs. San Jose State*, 2-8-21       |  |
| Steals            |                                     | ·                                   |  |
| Blocked Shots     |                                     |                                     |  |
| Minutes           | 1:51 vs. Long Beach State, 11-30-21 | 1:51 vs. Long Beach State, 11-30-21 |  |
| 10+ Scoring Games | •                                   | •                                   |  |

## #31 • NATHAN MENSAH

|                      | Season                                      | Career                                   |
|----------------------|---|--|
| Points               | 18 at Brigham Young, 11-12-21               | 18 - 2x; last at Brigham Young, 11-12-21 |
| Rebounds             | 11 vs. Long Beach State, 11-30-21           | 15 at Arizona State, 12-10-20            |
| Assists              | 2 - 2x; last vs. Long Beach State, 11-30-21 | 4 vs. San José State*, 3-2-19            |
| Steals               | 2 vs. Long Beach State, 11-30-21            | 3 - 2x; last vs. San Jose State*, 2-8-21 |
| Blocked Shots        | 4 vs. Georgetown, 11-25-21                  | 6 vs. Saint Mary's, 12-22-20             |
| Minutes              | 30:29 vs. Arizona State, 11-18-21           | 32 vs. Utah State*, 2-9-19               |
| 10+ Scoring Games    | 2 times (1-1)                               | 22 times (19-3)                          |
| 10+ Rebounding Games | 2 times (2-0)                               | 11 times (11-0)                          |
| Double-Doubles       |   | 5 times (5-0)                            |

## #33 • AGUEK AROP

|                   | Season                                  | Career                               |
|-------------------|---|--------------------------------------|
| Points            | 9, vs. Southern California, 11-26-21    | 14, at Air Force*, 1-22-21           |
| Rebounds          | 6, vs. Southern California, 11-26-21    | 7 vs. UC Irvine, 11-27-20            |
| Assists           | 1 at Brigham Young, 11-12-21            | 3 - 4x; last vs. Pepperdine, 12-6-20 |
| Steals            | 2 - 2x; last vs. Southern Cal, 11-26-21 | 4, at Colorado State*, 2-12-19       |
| Blocked Shots     |   | 2 - 6x; last vs. Nevada*, 1-9-21     |
| Minutes           | 20:48 vs. Southern California, 11-26-21 | 26 vs. (6/6) Nevada*, 2-20-19        |
| 10+ Scoring Games |   | 4 times (3-1)                        |

## **#42 • TRISTON BROUGHTON**

|                   | Season                              | Career                              |  |
|-------------------|-------------------------------------|-------------------------------------|--|
| Points            |                                     |                                     |  |
| Rebounds          |                                     |                                     |  |
| Assists           |                                     |                                     |  |
| Steals            |                                     |                                     |  |
| Blocked Shots     |                                     |                                     |  |
| Minutes           | 1:51 vs. Long Beach State, 11-30-21 | 1:51 vs. Long Beach State, 11-30-21 |  |
| 10+ Scoring Games | •                                   | •                                   |  |

\* - Mountain West game; ^ - Mountain West Tournament game; + - at Maryland; # - at Duquesne; @ - at Portland; \$ - at California

# **MISCELLANEOUS STATISTICS**

San Diego State's Record When...

|   | 2021-22             | Dutcher             | SDSU             |  |
|---|---------------------|---------------------|------------------|--|
| Category  | Season              | Era .               | Streak           | Note   |
| Home  | 4-0<br>0-2          | 57-8<br>26-18       | Won 13<br>Lost 2 | SDSU is 31-3 in its last 34 and 40-4 in its last 44 home games SDSU is 18-4 in its last 22 road games and 81-47 in its last 128 road games; Aztecs are 78-37 in last 115 road games vs. non-AP top 25 teams.   |
| <u>Away</u><br>Neutral  | 1-1                 | 17-8                | Losi 2<br>Lost 1 | Aztecs have won 50 of the last 75 games at neutral sites (50-25); Won three of last six meetings with AP Top 25 teams  |
| Neonai  | 1-1                 | 17-0                | LUSI I           | Aziets liuve woli 30 of the fast 7.3 gaines at neorial sites (30-23), woll three of tast six meetings with AF rup 23 feaths  |
| Scoring First   | 5-3                 | 71-17               | Lost 1           | SDSU is 188-51 in its last 239 games in which it has scored first. Last loss: at Michigan (12-4-21)  |
| Opponent Scores First   |                     | 30-17               | Won 5            | SDSU is 19-5 in its last 24 and 101-43 in its last 144 games in which the opponent has scored first  |
| Leading at Half   | 4-0                 | 87-11               | Won 18           | SDSU is 56-3 in its last 59 and 150-19 in its last 169 games when ahead at half; Last loss; at Utah State (1-16-21); 125-7 in last 132 at home when leading at half  |
| Trailing at Half  | 1-3                 | 12-21               | Lost 2           | SDSU is 17-32 the last 49 times trailing at the half and 43-61 since the start of '10-11   |
| Tied at Half  |                     | 1-2                 | Won 1            | SDSU is 8-5 in last 13 games that have been tied at half   |
|   |                     |                     |                  | ·  |
| Leading with 5:00 Left  | 4-0                 | 93-7                | Won 20           | Won 346 of last 358; 164-game winning streak snapped vs. Boise (2-27-16); Last loss before 164-game winning streak: at UW (1-9-10); 35-game streak snapped vs. CSU (1-2-21)  |
| Trailing with 5:00 Left   | 1-2                 | 5-24                | Lost 2           | SDSU is 12-67 in its last 79; Last win: vs. Arizona State (11-18-21)   |
| Tied with 5:00 Left   | 0-1                 | 3-3                 | Lost 2           | SDSU is 6-6 in last 12 outings   |
| In Overtime   |                     | 1-0                 | Won 4            | SDSU is 22-2 in its last 24 in OT; Last loss: at Cincinnati (12-17-14); Won last eight OT home games   |
| energia di La   |                     |                     |                  |  |
| SDSU Outrebounds Opp.   | 4-0                 | 70-9                | Won 22           | SDSU is 39-1 in its last 40, 101-16 in its last 117 and 211-35 in its last 246 games.  |
| SDSU is Outrebounded  | 0-3                 | 26-24               | Lost 4           | SDSU is 16-9 in its last 25 and 66-54 in its last 120 games when outrebounded; Last win: vs. Utah State (3-13-21)  |
| SDSU Commits Fewer TOs Opp. Commits Fewer TOs                   | 3-1<br>1-1          | 72-13<br>22-19      | Won 1<br>Lost 1  | SDSU is 44-7 in its last 51 and 117-20 in its last 137 when committing fewer turnovers. Last loss: vs. Southern California (11-26-21)  SDSU is 85-53 in its last 138 games when committing more turnovers; Last win: vs. UT Arlington (11-20-21)                     |
| SDSU More FT Attempts   | 3-1                 | 64-7                | Lost 1           | SDSU is 35-25 in its last 136 games when commining more numovers; tast win: vs. at Arington (11-20-21)  SDSU is 35-2 in its last 37 and 202-32 in its last 234 games in the category. Last loss: at Michigan (12-4-21)   |
| Opp. More FT Attempts   | 2-2                 | 34-22               | Won 1            | SDSU is 37-2 in its last 130 games in this category. Last win: vs. Long Beach State (11-30-21)   |
| opp. more i i Anempis   | L-L                 | JT-ZZ               | WUILI            | 15 /7-30 III iis iusi 1300 guines III iiiis Curegory. Lusi wiii. vs. Long beach Julie [11-30-21]   |
| SDSU Shoots Better than Opp.                                    | 4-1                 | 85-6                | Won 3            | SDSU is 57-2 in last 59; 87-6 in last 93; 247-16 in last 263 with higher FG pct. Last loss: at Brigham Young (11-12-21)  |
| Opp. Shoots Better than SDSU                                    | 1-2                 | 15-28               | Lost 2           | SDSU is 49-76 since the start of '10-11 when the opponent has a higher FG pct.; Last win: vs. UT Arlington (11-20-21)  |
| SDSU Shoots 50% or Better                                       |                     | 37-1                | Won 25           | 70-game win streak snapped at California (12-8-18). Won 85 straight at home when FG pct. >= 50.0 pct. (last loss: UNLV, 1-26-02)   |
| SDSU Shoots Between 40-50%                                      | 3-0                 | 46-15               | Won 8            | Since March 3, 2010, SDSU is 141-33 overall and 75-10 at home  |
| SDSU Shoots 40% or Less   | 2-3                 | 18-18               | Lost 2           | SDSU is 138-25 when shooting 38.9 pct. or better (since Jan. 31, 2015); SDSU is 108-9 since Feb. 22, 2012, at home when shooting at least 38.9 pct.  |
|   |                     |                     |                  |  |
| Opp. Shoots 50% or Better                                       |                     | 2-11                | Lost 1           | Last win: at Air Force (1-22-21)   |
| Opp. Shoots Between 40-50%                                      | 0-2                 | 32-18               | Lost 2           | Last loss: at Michigan (12-4-21); Last win: vs. Wyoming (3-11-21)  |
| Opp. Shoots 40% or Less   | 5-1                 | 67-5                | Won 4            | SDSU is 45-2 in last 47; 276-35 in last 311 times the opponent has shot 40 pct. or less;. Last loss: at Brigham Young (11-12-21)   |
|   |                     |                     |                  |  |
| SDSU Bench Outscores Opp.                                       | 4-2                 | 60-13               | Lost 1           | SDSU is 39-5 in its last 44 and 187-37 in this category since the beginning of the 2010-11 season; Aztecs are 155-33 in last 188 games   |
| Opp. Bench Outscores SDSU                                       | 1-1                 | 39-20               | Won 1            | SDSU is 95-54 in this category since the beginning of the 2010-11 season   |
| CDCII Coore I oo Thou (0  | 0.0                 | 1.11                | L F              | CDCII : 04.20 : 34 lag /2  |
| SDSU Scores Less Than 60  | 0-2<br>0 3-1        | 1-11                | Lost 5           | SDSU is 24-39 in its last 63 games when scoring less than 60 points; Last win: vs. San Jose State (12-8-19) SDSU is 83-38 in its last 121 games. Last loss: at Brigham Young (11-12-21)  |
| SDSU Scores At Least 60 & Less Than 7 SDSU Scores Between 70-79 | <u>0 3-1</u><br>2-0 | 27-15<br>34-5       | Won 2<br>Won 21  | SDSU is 36-5 in last 41, 123-13 in its last 136 when scoring 70-79. Last loss: vs. Fresno State (3-6-19); 41-3 at home in last 44  |
| SDSU Scores Between 80-89                                       | <u>Z-U</u>          | 25-3                | Won 18           | SDSU is 46-5 in its last 51 games when scoring between 80-89 points  |
| SDSU Scores Between 90-99                                       |                     | 13-0                | Won 28           | The Aztecs have won 28 straight games and are 38-2 since 1999-2000 when scoring 90+ points   |
| SDSU Scores 100+  |                     | 1-0                 | Won 27           | The Aztecs have won 27 straight games when reaching triple digits. SDSU is 4-0 in games where it has scored 100+ points since the 1999-2000 season.  |
| 3500 510.05 100 1   |                     |                     | 11011 27         |  |
| Opp. Scores Less Than 60  | 2-1                 | 53-3                | Won 1            | SDSU is 55-3 in its last 58 games in the category and 177-16 in the last 193 games; Last loss: vs. Southern California (11-26-21)  |
|   |                     |                     |                  | SDSU is 131-4 the last 135 home games when holding the opponent to 60 points or less   |
| Opp. Scores Less Than 50  | 1-0                 | 10-0                | Won 14           | SDSU is 63-3 in last 66 in this category (losses: at UW, 12-7-14; vs. Wyo., 3-14-15; Little Rock, 11-21-15)  |
| Opp. Scores Between 50-59                                       | 2-1                 | 44-3                | Lost 1           | SDSU is 44-3 in its last 47 games and 84-11 in last 95 games in this category; 73-2 in last 75 home games  |
| Opp. Scores Between 60-69                                       | 2-1                 | 31-8                | Won 2            | SDSU is 14-2 in last 16 games; 86-30 in the category since the start of 2010-11.   |
| Opp. Scores Between 70-79                                       | 1-0                 | 15-10               | Lost 2           | SDSU is 31-31 in its last 62 games when allowing between 70-79 points  |
| Opp. Scores Between 80-89                                       |                     | 1-10                | Lost 4           | SDSU is 3-15 since the beginning of the 2010-11 season in this category.   |
| Opp. Scores Between 90-99                                       |                     | 0-3                 | Lost 3           | SDSU snapped a 24-game losing streak in the category by winning at TCU (3-3-12)  |
| Opp. Scores 100+  |                     |                     | Lost 9           | The Aztecs are 0-3 in this category since the 1999-2000 season.  |
| Wassing Blade   |                     | 22.00               | W 4              | CDCU - 10.2 - Lot 20177 (71.5 - Lot 107.5 do blod  |
| Wearing Black Wearing Alternate Black (Red Writi                | ina) 0-2            | 33-20<br>13-3       | Won 4<br>Lost 2  | SDSU is 19-3 in last 22 and 76-51 in its last 127 in the black uniforms; Last worn at home: vs. UNLY (2-22-20)  Worn at San Diego, vs. Greighton, at CSU, at USU, at WYO, at Fresno State, at UNLY, at UNM, at AFA at Boise State, vs. UNLY, at NEY, at ASU, vs. SMC |
| Wearing Red   | y, U-Z              | 2-0                 | Won 3            | Aztecs are 17-5 in their last 22 when wearing red since the start of 2010-11; Last worn: vs. Nevada (1-18-20)  |
| Wearing White   | 4-1                 | 61-12               | Won 1            | 32-3 in last 35; Last wore on the road at Fresno State (2-20-21); Last neutral: vs. Southern California (11-26-21); 15-game win streak ended vs. Utah State (3-7-20)   |
| Wearing Retro White   |                     | 3-1                 | Won 2            | Wore vs. USD and vs. No. 2/3 Kansas in 2015-16; vs. Alabama State, Wyoming, Air Force in 2016-17; vs. Georgia and California, USU, CSU in 2017-18  |
| Wearing Retro White Shorts                                      |                     | 7-0                 | Won 7            | Debuted vs. Colorado State (1-4-21)  |
| Wearing Camouflage  |                     |                     | Lost 1           | SDSU lost to No. 9/9 Syracuse (11-11-12)   |
| Wearing Pewter Gray   |                     |                     | Won 2            | Uniforms made its debut vs. USD (12-15-12); Also worn against UNLV (1-16-13), FS (2-9-13), BSU (3-13-13)   |
| Wearing Turquoise   | 1-0                 | 5-0                 | Won 8            | Made its debut vs. Bakersfield (11-20-14); Also vs. SD Christian (11-18-15), vs. Savannah St. (11-28-16), vs. McNeese (11-17-17), Jackson St. (11-27-18),  |
|   |                     |                     |                  | Tennessee State (11-25-19), UC Irvine (11-27-20), UT Arlington (11-20-21)  |
|   |                     |                     |                  |  |
| On Monday   |                     | 4-1                 | Won 3            | Aztecs are 16-3 on Monday since the beginning of 2010-11. Last loss: vs. (1/1) Duke (11-19-18)   |
| On Tuesday  | 2-0                 | 18-5                | Won 8            | SDSU is 50-12 in its last 62 games played on Tuesday. Last loss: at Utah State (2-26-19)   |
| On Wednesday  |                     | 18-5                | Won 11           | SDSU is 33-9 in last 42 and 63-17 in its last 80 games played on Wednesday   |
| On Thursday   | 2-0                 | 15-2                | Won 6            | Aztecs played just 39 Thursday games since the start of the 2010-11 season.  |
| On Friday   | 0-2                 | 11-4                | Lost 3           | SDSU is 33-9 in its last 42 games played on the day  SDSU is 83-40 in its last 123 games played on Saturday. Seven-game win streak snapped vs. UNLV (2-22-20)  |
| On Saturday On Sunday   | 1-1                 | <u>29-16</u><br>6-1 | Lost 1<br>Won 6  | SUSU is 83-40 in its last 123 games played on Saturday. Seven-game win streak snapped vs. UNLY (2-22-20)  The Azters have played only 27 Sunday games since the beginning of the 2010-11 campaign (19-8)   |
| On Sunday   |                     | 0-1                 | WOII D           | The Aziers have played only 27 Somaly games since the beginning Of the 2010-11 campaign (17-0)   |
| In November   | 5-2                 | 25-6                | Won 1            | SDSU is 59-15 in November since the beginning of the 2010-11 campaign  |
| In December   | 0-1                 | 15-7                | Lost 1           | The Aztecs are 59-16 in their last 75 games played in December. Last loss: at Michigan (12-4-21)   |
| In January  | V-I                 | 24-10               | Won 4            | SDSU is 52-17 in last 69 and 68-21 in last 89 January games  |
| In February   |                     | 24-5                | Won 8            | SDSU is 51-18 in its last 69 games played during the month   |
| In March  |                     | 13-6                | Lost 1           | The Aztecs are 59-23 in their last 82 March games  |
| -   |                     |                     |                  |  |