DIEGO STATE BASKETBA

15 NCAA Tournament Appearances (8 times in last 12 years) • Record 14-Time Mountain West Conference Champion Contacts: Mike May, Senior Associate AD of Communications and Media Relations (e-mail: mmay@sdsu.edu) • Richard Stern, Assistant Media Relations Director (e-mail: rstern@sdsu.edu)

LIVE COVERAGE

TV/Stream: CBS

Tom McCarthy (play-by-play) Bill Raftery (commentary) Bill Thayer (producer)

Aztec Radio Network: XTRA 1360

(pregame starts at 12:30 p.m. ET on XTRA) Jon Schaeffer (play-by-play)



Live Stats: GoAztecs.com

SCHEDULE / RESULTS

Record: 5-2 | Home: 4-0, Away: 0-1, Neutral: 1-1 MW Record: 0-0 | Home: 0-0, Away: 0-0

Date	SDSU	Opp.	Opponent (TV/Stream)	Time/Results
N.9	rv/		UC RIVERSIDE (YurView)	
<u>N.12</u>	_rv/	rv/		
<u>N.18</u>			ARIZONA STATE (CBSSN)	
<u>N.20</u>			UT ARLINGTON (YurView)	W, 68-62
<u>N.25</u>			^vs. Georgetown (ESPN2)	W, 73-56
<u>N.26</u>		24/25	^vs. Southern California (ESPN2)	L, 58-43
<u>N.30</u>			LONG BEACH STATE (Stadium)	W, 72-47
D.4		24/24	at Michigan (CBS)	1 p.m. ET
D.8			CAL STATE FULLERTON (YurView)	
<u>D.17</u>			#vs. Saint Mary's (FloSports)	8 p.m. MT
<u>D.22</u>			UC SAN DIEGO (Stadium)	<u>6 p.m. PT</u>
<u>D.28</u>			SAN DIEGO CHRISTIAN (YurView)	<u>6 p.m. PT</u>
<u>J.1</u>			*at UNLV (CBS)	1 p.m. PT
<u>J.5</u>			*FRESNO STATE (FS1)	7:30 p.m. PT
<u>J.8</u>			*NEVADA (CBS)	
<u>J.12</u>			*at Wyoming (CBSSN)	
<u>J.15</u>			*at New Mexico (CBSSN)	
<u>J.18</u>			*UNLV (CBSSN)	
<u>J.22</u>			*BOISE STATE (CBSSN)	6:30 p.m. PT
<u>J.26</u>			*at Utah State (FS1)	
J.31			*NEW MEXICO (FS1)	
<u>F.</u> 4			*at Colorado State (FS1)	
<u>F.9</u>			*at San Jose State (CBSSN)	-
<u>F.12</u>			*AIR FORCE (CBSSN)	
<u>F.15</u>			*UTAH STATE (CBSSN)	
<u>F.19</u>			*at Fresno State (CBSSN)	7 p.m. PT
<u>F.22</u>			*at Boise State (CBSSN)	
<u>F.25</u>			*SAN JOSE STATE (FS1)	
<u>M.1</u>			*COLORADO STATE (CBSSN)	7:30 p.m. PT
<u>M.5</u>			*at Nevada (CBSSN)	
M.9			+MWT First Round (MWN)	TBA
M.10			+MWT Quarterfinal (CBSSN)	
<u>M.11</u>			+MWT Semifinal (CBSSN)	TBA
M.12			+MWT Championship (CBS)	
^ - Pavco	m Wooden	Leaacy (Ar	naheim. Calif.).	

Paycom Wooden Legacy (Anaheim, Calif.). # - Jerry Colangelo Classic (Phoenix, Ariz.).

+ - MW Tournament (Thomas & Mack Center, Las Veaas Nev.) - Mountain West Game.

GAME 8

SAN DIEGO STATE AZTECS (5-2) of No. 24/24 MICHIGAN WOLVERINES (4-3)

Sat., Dec. 4 • 1:05 p.m. PT (tip) • Crisler Arena • Ann Arbor, Mich.



Head Coach: Brian Dutcher Career Record: 101-33 (5th Season) Record at San Diego State: Same



Head Coach: Juwan Howard Career Record: 46-20 (3rd season) Record at UM: Same Record vs. SDSU: 0-0

BEST WINNING PERCENTAGE VS. TOP 25

OFF THE TOP (through games of Wednesday, Dec. 1) Owners of the nation's third-best winning percentage since the start of the 2019-20 campaign, San Diego State plays its first game at a Big Ten Conference school since Dec. 3. 1996, when the Aztecs played at Northwestern in an 82-70 victory.

- The game is a homecoming of sorts for Brian Dutcher. The Aztec head coach helped the Wolverines win 239 games in 10 seasons as an assistant from 1988-89 through 1997-98. Dutcher, the 2021 USA Today National Coach of the Year and the two-time reigning Mountain West Coach of the Year, was an assistant on the 1989 UM national championship team and was an assistant for every game Steve Fisher won as a head coach, at both Michiaan and San Dieao State.
- San Diego State is 7-2 in its last nine games against "major conference" competition, including victories over Arizona State (Pac-12) and Georgetown (Big East) this season.
- The Aztecs are 18-3 in its last 21 road wins and own a scoring margin of +12.4 during that stretch.
- Since the beginning of the 2019-20 campaign, San Diego State's 17-3 road record is second nationally (Gonzaga is 17-1).
- San Diego State is 4-2 in its last six games against Big Ten competition.
- Once again this season, the Aztecs appear to be an elite defensive team. The Aztecs are 4th in three-point field goal percentage defense (22.8), 23rd in scoring defense (57.9) and 27th in field goal percentage defense (40.7 percent). San Diego State has held six of its seven opponents to less than 39.3 shooting from the field.
- San Diego State will be without sophomore guard Lamont Butler. Butler, who had 11 points, three assists and three steals in the victory Tuesday, suffered a wrist injury and will miss the contest in Ann Arbor. For the season, the sophomore is averaging 9.7 points (3rd on the team). 2.1 rebounds and 2.0 assists.
- The last time out, San Diego State defeated Long Beach State, 72-47. The 25-point margin was the second largest for the Aztecs over The Beach since 1976 (SDSU had won the previous three encounters by a total of nine points).
- SDSU held Long Beach State without a three-point field goal (0-11) in a game for the first time since Dec. 5, 2014.
- The Aztecs posted season highs with seven three-point field goals (tied), 15 assists, 13 steals and eight blocked shots (tied).
- Senior guard Trey Pulliam scored a game-high and season high 16 points (7-9 field goals) and added five assists and two steals. It marked his fifth double-digit scoring game of the season and the 13th of his career.
- Senior guard Matt Bradley scored 10 of SDSU's first 12 points en route to a 12-point, 7-rebound performance. The senior has 28 rebounds in his last five games (5.6 rpg).
- Senior forward Nathan Mensah had a rather strange game against Long Beach State. He was held scoreless, but pulled down a season-high 11 rebounds and added two blocked shots. He has multiple blocks in four straight games (12 total) and now has 116 for his career (5th on the school's all-time list).

CAREER BLOCKS

Nathan Mensah enters his senior sesaon as as one of just 10 Aztec players with 100 career blocked shots.

Rk.	Player, Seasons	GP	Blks.
1.	Skyler Spencer, 13-14-15-16	144	303
2.	Leonard Allen, 82-83-84-85	116	214
3.	Malcolm Thomas, 10-11	71	127
4.	Michael Cage, 81-82-83-84	112	118
5.	Nathan Mensah, 19-20-21-22	82	116
6.	Joe McNaull, 91-92-93	86	114
7.	Malik Pope, 15-16-17-18	125	113
8.	Aerick Sanders, 01-02-03-04	109	105
9.	Billy White, 08-09-10-11	134	102
10.	Marcelo Correa, 97-98-99-00-01	112	100

BEST OF THE BEST

Below is a look at the best record since the start of the 2019-20 campaign.

<u>Rk.</u>	Team	W	L	Pct.
1.	Gonzaga	69	4	.945
2.	Baylor	61	6	.910
3.	San Diego State	58	9	.866
4.	Stephen F. Austin	49	10	.831
5.	Houston	57	13	.814
6.	Liberty	56	13	.812
7.	Kansas	54	13	.806
8.	Belmont	57	14	.803
9.	Florida State	49	14	.778
10.	two tied at	50	15	.769

BEST ROAD RECORDS

Below is a look at the best road records in the nation since the start of the 2009-10 campaian.

<u>Rk.Te</u>	am	W	L	Pct.
1.	Gonzaga	100	22	.820
2.	Wichita State	99	37	.728
3.	Saint Mary's	85	38	.691
4.	Kansas	85	42	.669
5.	Villanova	92	51	.643
6.	Belmont	119	71	.626
7.	San Diego State	88	53	.624
8.	Vermont	118	72	.621
9.	two tied at	97	62	.610

Here are the best winning percentages vs. the top 25 since the start of the 2017-18 season (min. 10 aames):

Rk.Te	am	W	L	Pct.
1.	Virginia	21	10	.677
2.	Gonzaga	16	8	.667
3.	Michigan State	28	16	.636
4.	Duke	22	13	.629
5.	Oregon	11	7	.611
6.	Kansas	28	18	.609
7.	Villanova	18	12	.600
8.	San Diego State	7	5	.583
9.	Florida State	18	13	.581
10.	Michigan	23	17	.575

2021-22 Record: 5-	ego State Az 2 (H: 4-0; A: 0-1; N: 1-1) 0-0 MW ions, 13 Postseason Berths in Last 1.	 SDSU has won 56 of last 59 ams. when lea 	 3 of the last 15 sea- (2006 NCAA, 2007- NCAA, 2021 NCAA). 4 Since its founding in 1999, no men's basketball program has won more Mountain West championships (regular-season and tournament) than San Diego State's 14. 4 Since 2006, SDSU's 12 appearances in its conference champi- onship game are the second most in Division I. 4 SDSU's 17 MW wins in 2019-20 are the most in MW history. 	
Fol	Keshad Johnson (KEY-shawd) rward, 6-7, 210, Jr2L ıkland, Calif. (San Leandro HS)	PPG RPG APG FG 3FG FT 2021-22 6.3 4.0 1.0 .548 0-5 10-17 2020-21 4.0 3.6 0.5 .452 .333 .550 Career Highs: Pts: 15, vs. Wyoming (1-30-21) Rebs: 13, vs. San Jose State (2-8-21) Asts; 3, 2x last vs. UT Arlington (11-20-21)	Has started the first seven games of the season, his first starts after 42 games coming off the bench In last 14 gms. had CH 15 pts. vs. Wyo. (1-30-21) & CH 13 rebs. vs. SJSU (2-8-21) & has shot 26-of-51 (.510), 17-of-27 FT (.630) to average 4.7 pts, w/3.2 rebs Rebs. have jumped from 2.8 in the last two yrs. to 4.0 this year Played in 49 career gms. (42-7) Double digit minutes in 22 of last 23 gms Only scholarship member of the 2019 class.	
Gu	Adam Seiko Jard, 6-3, 210 Sr3L Iston, Mass. (Sierra Canyon HS (Calif.))	PPG RPG APG FG 3FG FT 2021-22 3.6 2.2 0.4 6-19 4-15 2-2 2020-21 4.2 2.0 1.4 .347 .329 .783 Career Highs: Pts: 14, at Air Force (1-22-21) <u>Rebs:</u> 5, 3x lasts: 5, 2x last vs. SJSU (2-8-21)	Competed for the Ugandan NT in AfroBasket 2021 this summer & avg 13.0 pts, 3.4 rebs, 2.5 assts 30 treys in his last 28 RS gms 187 career gms. w/multiple treys (15-2) 113 pts in 20-21 are a single season career high Made a CH six FIs in comeback win vs. Pepperdine (12-6-20) Only 49 TOs in 1,389 career mins. (1 TO every 28.3 minutes) 76.5 pct. of career FGs are threes (65-of-88) Has a career 1.53:1 A/TO ratio.	
Gu	Aatt Bradley Jard, 6-4, 220, SrTR n Bernardino, Calif. (Wasatch Academy/Cal)	PPG RPG APG FG 3FG FT 2021-22 13.0 5.3 2.0 4.00 4-22 .750 2020-21 18.0 4.6 1.7 .455 .364 .821 Career Highs: Pts: 29, vs. Colorado (2-13-21) <u>Robs:</u> 10, 3x, last at Ariz. 5t. (1-28-21) <u>Asts:</u> 6, 3x, vs. StanFord (3-10-21)	On Wooden, Naismith & Jerry West Award Watch Lists MW Preseason Newcomer of the Year Scored in double figures in 26 of his last 29 games 1,380 pts. in 92 career gms (1-of 12 players nationally to score at least 1,290 pts in the previous 3 yrs) <u>In 2020-21</u> , was 1-of-5 ptrs in DI to avg 18.0 ppg, while shooting at least455 overall,364 from distance, a minimum of .821 from the line, and grabbing 4.6 rebounds per game.	
Gu	rey Pulliam (pull-EE-um) yard, 6-3, 180, Sr2L yan, Texas (Consolidated HS /Navarro College)	PPG RPG APG FG 3FG FT 2021-22 10.9 2.7 3.6 4.20 7.18 11-19 2020-21 7.3 3.0 2.7 4.11 2.71 .667 Career Highs: Pts: 18, 3x, vs. Boise State (2-25-21) Rebs: 6, vs. Arizona State (11-18-21) Ass: 8, 2x, lost vs. Georgetown (11-25-21)	2020-21 HM All-MW Has a major college record of 58-9 in his two+ years as an Aztec Has 11 double-digit scoring efforts in last 18 games after posting 2 in his first 49 games Last 15 gms.: 11.0 ppg, 2.8 rpg, 3.8 apg, 1.6 spg Hit GW runner as time expired to lift SDSU past Nev (1-9-21) First SDSU GW shot at the buzzer since Jamaal Franklin (3-8- 12) Had B-2-B 10+ pt games to start the season, the 3rd time in his career.	
Gu	amont Butler Jard, 6-2, 200, So1L Joreno Valley, Calif. (Riverside Poly HS)	PPG RPG APG FG 3FG FT 2021-22 9.7 2.1 2.0 .458 8-17 16-22 2020-21 4.3 1.7 1.5 .396 .290 .667 Career Highs: Pts: 16, vs. Georgetown (11-25-21) Rebs: 5, 2x, last vs. San Jose State (2-10-21) <u>Asts:</u> 6, vs. Wyoming (1-28-21)	CH 16 points vs. Georgetown (11-25) <u>No double-digit scoring gms. in first 12 gms; 7 in last 20 (7.1 ppg) last season</u> 41 assists in last 19 gms Scored in 22 of last 23 gms Scored 13 points, CH five steals and played 25 minutes in game at USU (1-16-21) Only SDSU player in the last 25 seasons to post a 13-5 game off the bench 1st Aztec in the last 26 yrs w/ a perfect shooting night (6-0f-6 FG & 3-of-3 3FG vs. Georgetown) w/ those minimums.	
Gu	Keith Dinwiddie Jr. Jard, 6-0, 185, SoSQ s Angeles, Calif. (Fairfax Senior HS)	PPG RPG APG FG 3FG FT 2021-22 3.3 0.6 0.4 .308 5-18 2-2 2020-21 5.1 0.3 0.4 .448 .455 - Career Highs: Pts: 13, at Air Force (1-22-21) <u>Rebs:</u> 2, vs. Long Beach State (11-30-21) <u>Asts:</u> 2, dir Force (1-22-21)	Among all D1 players, his 30.7 pts./40 min. was 5th (min. 40 mins.) in 2020-21 Has a three in 8-of-14 appearances & multiple threes in 4 of those 8 A class of 2020's top-50 shooting guards nationally (#47) by Rivals.com As a senior earned co-POY for both the All-City Open Division & All-CIF LA City Section As a junior, led team to LA City Section Open Div. title, the #5 state & #22 national ranking.	
Fo	Demarshay Johnson Jr. rward, 6-9, 210, FrHL chmond, Calif. (Salesian College Prep)	PPG RPG APG FG 3FG FT 2021-22 -	A three-star recruit according to Rivals and 247Sports, who also had him rated as the No. 27 center in the nation Went 101-12 in high school, including a 37-0 mark in Tri-County Athletic League (TCAL) play Won three TCAL championships and back-to-back (2017-18 & 2018-19) CIF North Coast Section Division III titles As a sophomore earned honorable mention All-TCAL distinction as Salesian went 31-1, including 10-0 in league play.	
Fol	Cade Alger (AL-jer like Alger Hiss) rward, 6-9, 190, So-SQ pon, Calif. (Ripon Christian HS/Seattle U)	PPG RPG APG FG 3FG FT 2021-22 0.0 0.0 0.0 0.00 - 2020-21 1.6 0.3 0.0 .833 .000 - Career Highs: Pts: 6, vs. Wyoming (1-30-21) Rebs: 2, at Air Force (1-24-21) Asts: - -	Had 13 pts. in last 6 gms of 2021-22 Scored his first career points on a dunk and sub- sequent free throw at Air Force (1-22-21) Non-scholarship forward who spent 2019-20 as a redshirt at Seattle U As a HS sr. avgd. 18.0 pts, 13.2 rebs & 3.0 assists & finished with more than 1,000-career points Named a first-team Front Row Preps All-Region and CalHiSports.com All-State performer as well as D5 Scholar AoY following sr. campaign.	
Gu	had Baker-Mazara Jard, 6-7, 190, SoTR Into Domingo, D.R. (SPIRE Academy/Duquesne)	PPG RPG APG FG 3FG FT 2021-22 3.0 1.7 0.3 .200 1-9 10-11 2020-21 9.5 2.9 1.1 .438 .417 .813 Career Highs: Pts: 23, at Fordham (1-27-21) Rebs: 6, 2x, last vs. UC Riverside (11-9-21) Asts: 2, vs. Rhode Island (2-27-21)	Matched CH w/6 rebs vs. UCR (11-9-21) Last season was 1-of-15 players nationally to avg. 15.6 pts, 4.7 rebs, 1.9 assists, 1.6 steals and 1.4 blocks per 40 minutes played, 1-of-4 to return this season and the only underclassman 1-of-2 players in the nation last year to go at least 5-of-5 from distance, dish out at least five assists and nab at least three steals in a game (vs. Rhode Island - 1-20-21) When he scores at least 15 points, his team is 4-0.	
Fol	Cahirou Diabate (tuh-HERO dee-ah-BOT-aye) rward, 6-9, 225, SrTR umako, Mali (Teikyo Nagaoka HS/Portland)	PPG RPG APG FG 3FG FT 2021-22 2.2 2.2 0.0 5-15 0-1 3-6 2019-20 9.6 5.1 0.4 .551 .667 .570 Career Highs: Pts: 29, at Pepperdine (1-25-20) <u>Rebs:</u> 11, vs. Santa Clara (2-15-18) <u>Asts:</u> 2, x, last vs. Pacific (1-16-20)	Has appeared in the scoring column in 92-of-99 career games and 71 of the last 74 games in which he's played 1-of-21 active players who in a min. of 98 games has shot 54.9 percent and grabbed at least 393 rebs His 54.6 career FG% is the second highest on the team among players who have multiple DI seasons Did not compete in 2020-21 after opting out of the season.	
Fol	oshua Tomaić (toe-MY-itch) nzarote, Spain (Canarias Academy/Maryland)	PPG RPG APG FG 3FG FT 2021-22 2.3 1.6 0.3 4.15 2-10 6-8 2020-21 4.6 3.3 0.6 .505 .217 .694 Career Highs: Pts: 12, vs. San Jose State (2-8-21) Rebs: 8, vs. Catholic Univ. (12-12-17) Asts: 3, vs. UC Irvine (11-27-20)	SH 9 pts., 4 rebs. vs. UTA (11/20) Last 14 gms. of 2020-21: 5.1 ppg, 26-of-45 FGs (57.7 pct.) Had more points last season (128) than the three previous combined (83) Had more rebs. last season (93), than previous three season combined (71) Had 17 assists last season (zero in 71 minutes in 2019-20) Career 52.5 pct. FG shooter Has played in 37 straight gms. (35 for SDSU), after playing in 60 of his first 95 gms. at Maryland.	
Fol	Jathan Mensah rward, 6-10, 230, Sr3L (MEN-suh) badi, Accra, Ghana (Findlay Prep (Nev.))	PPG RPG APG FG 3FG FT 2021-22 8.1 7.9 0.9 553 1-2 500 2020-21 8.1 6.1 0.6 579 .000 .600 Career Highs: Pts: 18, 2x, last at Brigham Young (11-9-21) Rebs: 15, at Arizona St. (12-10-20) Asts: 4, vs. San Jose St. (3-2-19)	Has a block in CH 14 strt. gms (25 total) <u>No. 5 on SDSU career blocks list (116)</u> Has 49 points in his last six gms. (8.2 ppg) 26 FTA in last 6 games (2nd highest 6-gm. total of 82-gm. career) 2020-21 HM All-MW & All-Defensive Team Recorded 5th double-dou- ble with CH 18 pts., 13 rebs. & CH 6 blks. vs. SMC (12-22-20) <u>Only SDSU player in last</u> 25 seasons to have a game with 18-13-6 in those categories	
 Fo	Aguek Arop rward, 6-6, 220, Sr3L (ah-GWUK ah-ROPE) naha, Neb. (Omaha South HS)	PPG RPG APG FG 3FG FT 2021-22 4.0 3.0 0.2 9-16 2-4 0-3 2020-21 4.2 2.3 0.7 .485 .154 .484 Career Highs: Pts: 14, at Air Force (1-22-21) Rebs: 7, vs. UC Irvine (11-27-20) Asts: 3, 4x, last vs. Pepperdine (12-6-20)	Last 14 gms. played: 58 pts. (4.1 ppg), 24-37 (.649) FGs, 33 rebs (24 off.) in 148 mins Has 103 points in his last 25 gms played Last season, averaged 12.0 pts. and 6.6 rebs. per 40 minutes played <u>65-of-111 rebs since 2019-20 are on off. glass</u> Avg. 4.3 offensive rebounds per 40 minutes last season Multiple offensive rebounds in 13 of the last 25 games he has played Has a 7-foot wingspan Good mid-range game.	
HC	 Only first year coach in the country to guide his team to the NCAA Tournament in 2017-18 season. At least 21 victories in each of his first 4 seasons as HC. A member of all of SDSU's record 14 MW championships. Helped Michigan to 3 NCAA national championship game 			

at Michigan

Note Note 02 Species of Clefvision/Stream] Note N3 ST. KUHERINE (asknow) W 65-54 > SDDI 30 St. the Friebrick and have on 28 consecutive exhibition context N2 UC RYESDIE (notion) W 65-53 > Sam Diago State is 12-0 all-time, 50 lon four matchups in Vieigs and have an average margin of victory of 21.3 points in those games N2 UC RYESDIE (notion) W 65-63 > Sam Diago State is 12-0 all-time, 20 long is in Provo (11/2/19), but offer this loss are joint 4-30 all time at BYU N3 SAL Back State Equation (W 64-62 > Nis was the first meeting between these programs, SDUB 3-3.3 all home against Sam Bell Conference teams. N2-0 UT AKLINGTON rotion, W 43-56 > Sam Diago State has evened the series 11-3, and samped SDUS have game winning streak against the Trojans. N3-0 UDHO BEACH STATE Content W 72-74 > The Astes S Wolverines have nerver met; Goodh Duchdrug the lost seven streak (D) SDU Is a 3-92 colventage in the ell-line series N3-0 UDHO BEACH STATE Content W 72-74 > The Astes S Wolverines have nerver met; Goodh Duchdrug the lost seven streak (D) SU Is a 3-92 colventage in the lost mean streak (D) against in the seven at 12-9 and in the seven streak (D) and the seven at 12-9 and interverine (Doch Duchdrug the Astes have wort 11 for WIR (D) the Astes seven at 12-9 and interverine (Doch Duchdrug the Astes have wort 11 for WIR (D) the Astes th	SCH	EDULE/RESULTS		
N.3 S1 KATHERINE (instance) W, 65:44 > SDSU is 3-0 vs. the Firebirds and have won 28 consecutive exhibition contest N.9 UC RVESDIDE (invent) W, 65:53 > Son Diego State is 12:0 all time; 8-0 in four mothups in Pries and Have and and under the State serve at 25U lost secons (20:44) and it time at BYU N.11 At RZONA STATE (coron) W, 65:53 > ASU leads the serves 11:12; and 2-11 in the periods game in Prave (11/9/19), but after this loss are just 4:30 all time at BYU N.20 UT ARLINGTON Interven W, 65:62 > This was the first meeting between these programs: SDSU is 3-3 at home against Sun Belt Conference teams N.20 UT ARLINGTON Interven W, 72:56 > Son Diego State have evened the saries, 1-1, and the won six straight vs. glig Gat opponents N.25 ^xs. Georgradown coixen W, 72:47 > The Actes: New not 50 of the lost 16 and stupped SDSU's two game winning strateh Oward to Michigan & wos an who bench for the team's 1989 notional title N.30 LONG BEACH STATE FULLERION Invention P.m. PT > The Actes: New now react: ConcO Durbar reactivel ConcOrthowerd to Michigan & wos an who bench for the team's 1989 notional title N.41 CONG SDATE FULLERION Invention P.m. PT > The Actes: New now react SDU SD SDU Is 12-40 angeinst the Titunes N.42 V/C SAN DIEGO CONSTANT Sp.m. PT > SDSU leads 11-0 in the all-time series (all gamos played on the Actes Str			am)	Note
N1.12 at Brigham Young (mmod) 1, 66-60 > The Actess defeated the Cougans 76-71 in its previous game in Provo (11/9/19), but after this loss are just 4-30 al time at BYU N1.8 ARZONA STATE (cross) W, 65-63 > K50 leads the series 11-12, ind. 21-1 in the leaf three 3en in Viegis; the Actes won at K3U leat seeson (80-63) when the Sun Dewrls were ranked No. 23 N2-0 VIE. Georgetom (cross) W, 75-56 > Son Diego Stete how evend the series 11-3, and mapped SDSU's two game winning streak ogainst the Irojans N2-0 UINE BEACH STATE (cross) W, 72-47 > The Actess New won 15 of the lea1 16 matchups, including the leat seven straight, Overall SDSU has a 39-22 advantage in the all-time series N3-0 LONG BEACH STATE (cross) Y and The Actess & Wolverines how event the series (coll Durker accurited Coach Howard to Biologin at wos on the beach for the team's 1989 national title D1-7 #YS. Soint Mary's informat B p.m. PT > The Actess Nerve won 6 of the 11 all-time meetings, but are 1-2 on a reutral court, including a 74-49 win at Cal Poly in 2020-21 season D.22 UC SAN DIEGO Chesterin B p.m. PT > Actess are 9-2.9. Son Diego State snopped on the Actes home court). This will be the first meeting as Division 1 opponents. D.23 UC SAN DIEGO CHRISTIAN Accelute B p.m. PT > Actess are 9-2.9. Son Diego State snopped on the Actes are snow son. Son Diego State snopped on the Actes and series, on average of 84.46-54.2 apointsthe frame. <td>N.3</td> <td>••</td> <td></td> <td>» SDSU is 3-0 vs. the Firebirds and have won 28 consecutive exhibition contest</td>	N.3	••		» SDSU is 3-0 vs. the Firebirds and have won 28 consecutive exhibition contest
N18 ARIZONA STAFE (ussue) W, 65 63 > A SU leads the series 18-12, ind, 2-1 in the last threads in Vieips; the Aztess wound ASU last senson (80-68) when the Sun Devils were ranked No. 23 N20 UT ARUNGTON (norman) W, 65 63 > Nite wors the first meeting between these programs; SDSU is 3-3 or home against Sun Bell Conference teams N25 ^-vs. Georgetown mean W, 73-56 > Son Diago State has evened the series, 1-1, and has won xix straight vs. Big East appenents N26 ^-vs. Solergetown mean W, 72-47 > The Aztess have even 15 of the lost 16 matchups, including the last seven straight; Overall SDSU has a 39-22 advantage in the all-time series D.4 at Michigan cass 1 p.m. ET > The Aztess have won 15 of the lost 16 matchups, including the last seven straight; Overall SDSU has a 39-22 advantage in the all-time series D.17 #vs. Soint Marry's instance 8 p.m. MT > The Aztess A Volverines have even of 16 of the 11 all-time meetings, but ore 1-2 on a neutral cart, including a 24-49 win at Cal Poly in 2020-21 sesson D.21 #vs. Soint Marry's instance 6 p.m. PT > Son Diego Christion; SDSU has call cart for the series 1-2 on a neutral cart, including a 24-49 win at Cal Poly in 2020-21 sesson D.22 SAN DIEGO CINSTIAN Inclume 6 p.m. PT > Aztess are 9-0 vs. Son Diego Christion; SDSU has outscored SDC 762-to-448 in the series, en overage 68 Ad-61-o54.2 points per game. 1.1 * at	N.9	UC RIVERSIDE (YurView)	W, 66-53	» San Diego State is 12-0 all-time; 8-0 in four matchups in Viejas and have an average margin of victory of 21.3 points in those games
N.20 UT ARLINGTON (nuture) W, 68.62 > This was the first meeting between these programs; SOSU is 3.3 at home against Sun Belt Conference teams N.25 ^xs, Seargetown (seve) W, 73.56 > San Diego State has evened the series, 1.1, and has won six straight vs. Big East opponents N.26 ^xs, Southern California (seve) L, 43.58 > USC leads the series 11.3, and snapped SDSU's two game winning streak against the Tojans N.30 LONG BEACH STATE Evalues W, 72.47 > The Aztess A Wolverines have never met; Cook Duckter recruited Cook Howard to Michingen & was on the bench for the team's 1989 notional title 0.4 of Michingan cass 1 p.m. FT > The Aztess A Wolverines have never met; Cook Duckter recruited Cook Howard to Michingen & was on the bench for the team's 1989 notional title 0.17 & Fxs. Saint Mary's modernal 8 p.m. M > The Aztes is New won 6 of the 11 all-time meetings, but are 1.2 on a neutral court, including a 74-49 win at Cal Poly in 2020-21 season 0.22 UC SAN DIEGO CHRISTIAN metrod 6 p.m. PT > SOSU leads 11-0 in the all-time series (all games played on the Aztes in the Azte	<u>N.12</u>	at Brigham Young (BYUTV)	L, 66-60	» The Aztecs defeated the Cougars 76-71 in its previous game in Provo (11/9/19), but after this loss are just 4-30 all time at BYU
N25 ^vs. Georgetown (gevz) W, 73-56 » San Diego State has evened the series, 1-1, and has won six straight vs. Big East opponents. N26 ^vs. Southern California (cavez) L, 43-58 » USC leads the series, 11-3, and snapped SDSU's two game winning streak against the Tojans. N30 LONG BEACH STATE Statement W, 72-47 » The Aztess have won 15 of the last 16 matchugs, including the last seven straight, Vorrall SDSU has a 39-22 advantage in the all-time series. 0.4 at Michigan caso 1 p.m. FT » The Aztess A Wolvernies have never met: Coach Dutcher recruited Coach Howard to Michigan & was on the bench for the team's 1989 national title. 0.4 CAL STATE FULLERTON fruction 7 p.m. PT » San Diego State are 2-10 all time exerts. Collections: On its home foor SDSU is 12-4 against the Titans. 0.17 #5s. Saint Mary's indexemb 8 p.m. MT » The Aztess have won 6 of the 11 all-time meetings, but are 1-2 on a neutral court, including a 74-49 win at Cal Poly in 2020-21 season 0.22 UC SAN DIEGO Contemo 6 p.m. PT » SDSU leads 11-2 in list 11 with so autscored SUC 726-1-448 in the series, on average of 84.64-54.2, points per game. 1.1 "ot UNLY coso 1 p.m. PT » Aztes ore 9-0 vs. Son Diego Cate intoris. SDSU Ho as autscore in 2019-20, but is 7-3 in lost 10 contexts vs. the Bulldogs at Viejas 1.2 "ot UNLY coso 1 p.m. PT > SDSU is 9-0 vs. Nevada at home	<u>N.18</u>	ARIZONA STATE (CBSSN)	W, 65-63	» ASU leads the series 18-12, incl. 2-1 in the last thre3e in Viejas; the Aztecs won at ASU last season (80-68) when the Sun Devils were ranked No. 23
N26 ^vs. Southern California (19792) 1, 43-58 » USC leads the series 11-3, and snapped SDSU's two game winning streak against the Trojons N.30 LONG BEACH STATE (statum) W, 72-47 » The Aztecs & Molverines have never met; Codeh Dutcher recurited (code). Howerd to Michigan & was on the bench for the team's 1989 notional title 0.4 at Michigan (cs) 1 p.m. ET » The Aztecs & Molverines have never met; Codeh Dutcher recurited (code). Howerd to Michigan & was on the bench for the team's 1989 notional title 0.8 CAL STATE FULLERTON (nutries) 7 p.m. PT » San Diego State ore 21-10 all-time against CS Fullentor; On its home floor SDSU is 12-4 against the Transmotional or 74-49 win et all Poly in 2020-21 season 0.21 UCAN DIEGO (statem) 6 p.m. PT » SanDiego Christion; SDSU has outscored SDCC 762-to-448 in the series, an average of 84.6-to-54.2 points per game. 1.1 "at UNUV (csis) 1 p.m. PT » Aztecs are P-0 vs. San Diego Christion; SDSU has outscored SDCC 762-to-448 in the series, an average of 84.6-to-54.2 points per game. 1.1 "at UNUV (csis) 1 p.m. PT » Aztecs are p-0 vs. San Diego Christion; SDSU has outscored SDCC 762-to-448 in the series, an average of 84.6-to-54.2 points per game. 1.2 "Proteins" 7.30 p.m. PT » San Diego State snapped a three game slide at home to the 20.9 but sit 7.3 in lest 10 contests vs. the Buildogs at Viejos 1.8 "NEVAD Cosis)	N.20	UT ARLINGTON (YurView)	W, 68-62	» This was the first meeting between these programs; SDSU is 3-3 at home against Sun Belt Conference teams
N.30 LONG BEACH STATE Crudient) W, 72-47 > The Aztecs have won 15 of the last 16 matchups, including the last seven straight; Overall SDSU has a 39-22 advantage in the all-time series D.4 at Michigan (cs) 1 p.m. FI > The Aztecs & Wolverines have never met; Coach Dutcher recruited Coach Howard to Michigan & was on the bench for the team's 1989 national title D.8 CAL STATE FULLERTON (tw/two) 7 p.m. PT > Son Diego State are 21-10 all-time against CS Fullerton; On its home floor SDSU is 12-4 against the Titons D.17 #vs. Saim Mary's fictourn) 8 p.m. NT > The Aztecs have won 6 of the 11 all-time meetings, but re 1-2 on a neutral court, including a 74-49 win at Cal Poly in 2020-21 season D.22 UC SAN DIEGO (Subtemit) 6 p.m. PT > Xates are 9-0 vs. San Diago Christin; SDSU has outscored SDC 762-to-448 in the series, on average of 84.6-to-54.2 points per game. 1.5 "If WINV (cs) 1 p.m. PT > Xates are 9-0 vs. San Diago Christin; SDSU has outscored SDC 762-to-448 in the series, on average of 84.6-to-54.2 points per game. 1.5 "FRESNO STATE (csum) 9 p.m. NT > San Diego State snopped a three game slide at home to Fresson State in 2019-20, but is 7-3 in last 10 contests vs. the Bolldogs at Viejos 1.8 "NEVADA (cso) 1 p.m. PT > SDSU is 9-0 vs. Nevada at home in the MW era, including last year's series sweep, and is 11-1 all-time at home vs. the Wolf Pack 1.12 "of Wy	<u>N.25</u>	^vs. Georgetown (ESPN2)	W, 73-56	» San Diego State has evened the series, 1-1, and has won six straight vs. Big East opponents
D.4 at Michigan (xs) 1 p.m. FT > The Azters & Wolverines have never met, Cooch Dutcher recruited Cooch Howard to Michigan & was on the bench for the team's 1989 national title D.8 CAL STATE FULLERTON (nurlew) 7 p.m. PT > San Diego State are 21-10 all-time against CS Fullerton; On its home floor SDSU is 12-4 against the Titons D.17 #vs. Saint Mary's (neueno) 8 p.m. MT > The Azters have won 6 of the 11 all-time meetings, but are 1-2 on a neutral court, including a 74-49 win at Cal Poly in 2020-21 season D.22 UC SAN DIEGO Chemistino 6 p.m. PT > SDSU leads 11-0 in the all-time series (all games played on the Azters home court); This will be the first meeting as Division 1 opponents D.28 SAN DIEGO CHRISTIAN (nurlew) 6 p.m. PT > Azters are 9-0 vs. San Diego Christian; SDSU has outscored SDCC 76-21-a648 in the series, an overage of 84.6-to-54.2 points per game. 1.1 "at UNIV (ross) 1 p.m. PT > Azters are 17-2 in last 19 vs. UNIV (any location); SDSU 11-1 in its last 12 games vs. UNIV at Thomas & Mack Center 1.25 "FREXNO STATE (rsi) 7.30 p.m. MT > SDSU is 9-0 vs. Nevado at home in the MW era, including last year's series sweep, and is 11-1 all-time at home vs. the Wolf Pack 1.12 "at Woming cassan 8 p.m. MT > Will be the Azter's second game in Laramies ince Dec. 27, 2017; 9-1 in last ten games V. Gowbays regardless of location	N.26	^vs. Southern California (ESPN2)	L, 43-58	» USC leads the series 11-3, and snapped SDSU's two game winning streak against the Trojans
D.8 CAL STATE FULLERTON (number) 7 p.m. PT » San Diego State are 21-10 all-time against CS Fullertor; On its home floor SDSU is 12-4 against the Titans D.17 #vs. Saint Mary's (nuspens) 8 p.m. MT » The Aztecs have won 6 of the 11 all-time meetings, but are 1-2 on a neutral court, including a 74-49 win at Cal Poly in 2020-21 season D.22 UC SAN DIEGO CHRISTIAN (number) 6 p.m. PT » SDSU leads 11-0 in the all-time series (all games played on the Aztecs home court); This will be the first meeting as Division 1 opponents D.28 SAN DIEGO CHRISTIAN (number) 6 p.m. PT » Aztecs are 9-0 vs. San Diego Christion; SDSU has outscored SDCC 762-to-448 in the series, an average of 84.6-to-54.2 points per game. 1.1 "ar UNIV (csis) 1 p.m. PT » Aztecs are 17-2 in last 19 vs. UNIV (uny location); SDSU 11-1 in its last 12 games vs. UNIV at Thomas & Mack Center 1.5 "FRESNO STATE (rsis) 7.30 p.m. PT » Son Diego State anapped a three game slide at home to Fresno State in 2019-20, but is 7-3 in last 10 contests vs. the Wolf Pack 1.12 "ot Working (csiss) 1 p.m. PT » SDSU bis 0-9 vs. Nevada at home in the MW era, including last year's series sweep, and is 11-1 all-time at home vs. the Wolf Pack 1.12 "to Working (csiss) 7 p.m. MT Will be the Aztecs' second game in Laramie innee Divers on State in State in States in State (csis State (csis on Divers)) 7 p.m. MT 1.12 <	N.30	LONG BEACH STATE (Stadium)	W, 72-47	» The Aztecs have won 15 of the last 16 matchups, including the last seven straight; Overall SDSU has a 39-22 advantage in the all-time series
D.17 #vs. Saint Mary's (Hisperb) 8 p.m. MT > The Aztecs have won 6 of the 11 all-time meetings, but are 1-2 on a neutral court, including a 74-49 win at Cal Poly in 2020-21 season D.22 UC SAN DIEGO (ThisTIAN (Textine)) 6 p.m. PT > SDSU leads 11-0 in the all-time series (all games played on the Aztecs home court); This will be the first meeting as Division 1 opponents D.28 SAN DIEGO (THISTIAN (Textine)) 6 p.m. PT > Aztecs are 9-0 vs. San Diego Christian; SDSU has outscored SDCC 762-to-448 in the series, an average of 84.6-to-54.2 points per game. 1.1 *ot UNLY (csp) 1 p.m. PT > Aztecs are 17-2 in last 19 vs. UNLV (any location); SDSU 11-1 in its last 12 games vs. UNLV at Thomos & Mack Center 1.5 *FRESNO STATE (csp) 7:30 p.m. PT > Son Diego State snapped a three game slide at home to Fresno State in 2019-20, but is 7-3 in last 10 contests vs. the Bulldogs at Viejas 1.8 *NEVADA (csp) 1 p.m. PT > SDSU is 9-0 vs. Nevada at home in the MW era, including last year's series sweep, and is 11-1 all-time at home vs. the Wolf Pack 1.12 *at Wyoming (csson 7 p.m. MT > The 28-point win (85-57 on 1-29-20) in its last game at New Aixo is SDSU's largest in The Pt in 42 all-time games (12.30 record at UNM) 1.18 *UNUV (csson 6 p.m. PT > SDSU be 40 yeas 84 bad a 26 game win streak snapped the last time UNW wei Viejas Zarecon 1.22 *BOISE STATE (csson) 6	D.4	at Michigan (CBS)	1 p.m. ET	» The Aztecs & Wolverines have never met; Coach Dutcher recruited Coach Howard to Michigan & was on the bench for the team's 1989 national title
D.22 UC SAN DIEGO (Stadeun) 6 p.m. PT > SDSU leads 11-0 in the all-time series (all games played on the Aztecs home court); This will be the first meeting as Division 1 opponents D.28 SAN DIEGO (HRISTIAN (number) 6 p.m. PT > Aztecs are 9-0 vs. San Diego Christian; SDSU has outscored SDCC 762-to-448 in the series, an average of 84.6-to-54.2 points per game. J.1 "at UNLV (css) 1 p.m. PT > Aztecs are 17-2 in last 19 vs. UNLV (any location); SDSU 11-1 in its last 12 games vs. UNLV at Thomas & Mack Center J.5 "FRESNO STATE (rss) 7:30 p.m. PT > San Diego State snapped a three game slide at home to fresno State in 2019-20, but is 7-3 in last 10 contests vs. the Bulldogs at Viejas J.12 "at Wyoming (csss) 8 p.m. MT > Will be the Aztecs' second game in Laramie since Dec. 27, 2017; 9-1 in last ten games vs. Cowboys regardless of location J.15 "at New Mexico (csss) 7 p.m. MT > The 28-point vin (85-57 on 1-29-20) in its last game at New Mexico is SDSU's largest in The Pt in 42 all-time games (12-30 record at UNM) J.12 "at UNEV (cssin) 6 p.m. PT SDSU had gane 342 days without a loss & had a 26-game win streak snapped the last time UNU vas in Viejas (2-22-20). SDSU is 6-1 in the last 7 in VA J.22 "BOISE STATE (cssin) 6.30 p.m. PT S an Diego State is 7-2 all-time at home eaginst the Broncos & has won the last fire in a row at Viejas Arena J.24 "at Utho State (rs	D.8	CAL STATE FULLERTON (YurView)	7 p.m. PT	» San Diego State are 21-10 all-time against CS Fullerton; On its home floor SDSU is 12-4 against the Titans
D.28 SAN DIEGO CHRISTIAN (twittee) 6 p.m. PT * Artecs are 9-0 vs. San Diego Christian; SDSU has outscored SDCC 762-to-448 in the series, an average of 84.6-to-54.2 points per game. J.1 *at UNLV (tas) 1 p.m. PT * Artecs are 17-2 in last 19 vs. UNLV (uny location); SDSU 11-1 in its last 12 games vs. UNLV at Thomas & Mack Center J.5 *FRESNO STATE (rsi) 7:30 p.m. PT * San Diego State snapped a three game slide at home to Fresno State in 2019-20, but is 7-3 in last 10 contests vs. the Bulldogs at Viejas J.8 *NEVADA (rss) 1 p.m. PT * SDSU is 9-0 vs. Nevada at home in the MW era, including last year's series sweep, and is 11-1 all-time at home vs. the Wolf Pack J.12 *at Wyoming (rsssu) 8 p.m. MT * Will be the Aztecs' second game in Laramie since Dec. 27, 2017; 9-1 in last ten games vs. Cowbays regardless of location J.18 *UNLV (rsssu) 6 p.m. PT * SDSU had gone 342 days without a loss & had a 26-game win streek snapped the last time UNUV ws in Viejas (2-22-20). SDSU is 6-1 in the last 7 in VA J.22 *BOISE STATE (rsssu) 6:30 p.m. PT * Son Diego State is 7-2 all-time at home against the Broncos & has won the last five in a row at Viejas Arena J.26 *at Utah State (rsssu) 9 p.m. MT * Son Diego State is 7-2 all-time at home against the Broncos & has won the last five in a row at Viejas Arena J.26 *at Utah State (rsssu) 9 p.m. MT *	D.17	#vs. Saint Mary's (FloSports)	8 p.m. MT	» The Aztecs have won 6 of the 11 all-time meetings, but are 1-2 on a neutral court, including a 74-49 win at Cal Poly in 2020-21 season
J.1 *td UNLY (css) 1 p.m. PT » Aztecs are 17-2 in last 19 vs. UNLY (any location); SDSU 11-1 in its last 12 games vs. UNLY at Thomas & Mack Center J.5 *FRESNO STATE (csi) 7:30 p.m. PT » San Diego State snapped a three game slide at home to Fresno State in 2019-20, but is 7-3 in last 10 contests vs. the Bulldags at Viejas J.8 *NEVADA (csis) 1 p.m. PT » SDSU is 9-0 vs. Nevada at home in the MW era, including last year's series sweep, and is 11-1 all-time at home vs. the Wolf Pack J.12 *at Wyoming (cssm) 8 p.m. MT w Will be the Aztecs' second game in Laramie since Dec. 27, 2017; 9-1 in last ten games vs. Cowboys regardless of location J.15 *at New Mexico (cssm) 7 p.m. MT » The 28-point win (85-57 on 1-29-20) in its last game at New Mexico is SDSU's largest in The Pit in 42 all-time games (12-30 record at UNM) J.18 *UNLY (cssm) 6 p.m. PT » SDSU had gone 342 days without a loss & had a 26-game win streek snapped the last five in a row at Viejas Arena J.22 *BOISE STATE (cssm) 6:30 p.m. PT » San Diego State is 7-2 all-time at home equints the Broncos & has won the last five in a row at Viejas Arena J.24 *at Utah State (cssm) 7 p.m. MT » SDSU is 4-3 at USU in the MW era & last season handed SDSU back-to-back losses for the first time in 48 games (March 6 & 9, 2019) J.31 *NEW MEXICO (cssn) 7 p.m. MT » SDSU is 13-14 in its las	D.22	UC SAN DIEGO (Stadium)	6 p.m. PT	» SDSU leads 11-0 in the all-time series (all games played on the Aztecs home court); This will be the first meeting as Division I opponents
1.5 *FRESNO STATE (#31) 7:30 p.m. PT » San Diego State snapped a three game slide at home to Fresno State in 2019-20, but is 7-3 in last 10 contests vs. the Bulldags at Viejas 1.8 *NEVADA (#35) 1 p.m. PT » SDSU is 9-0 vs. Nevada at home in the MW era, including last year's series sweep, and is 11-1 all-time at home vs. the Wolf Pack 1.12 *at Wyoning (#35%) 8 p.m. MT » Will be the Aztecs' second game in Laramie since Dec. 27, 2017; 9-1 in last ten games vs. Cowboys regardless of location 1.15 *at New Mexico (#35%) 7 p.m. MT » The 28-point win (85-57 on 1-29-20) in its last game at New Mexico is SDSU's largest in The Pit in 42 all-time games (12-30 record at UNM) 1.18 *UNLV (#55%) 6 p.m. PT » SDSU had gone 342 days without a loss & had a 26-game win streak snapped the last time UNUV was in Viejas (2-22-20). SDSU is 6-1 in the last 7 in VA 1.22 *BOISE STATE (#55%) 6 p.m. PT » San Diego State is 7-2 all-time at home against the Broncos & has won the last five in a row at Viejas Arena 1.26 *at Utoh State (#51) 7 p.m. MT » SDSU is 4-3 at USU in the MW era & last season handed SDSU back-to-back losses for the first time in 48 games (March 6 & 9, 2019) 1.31 *NEW MEXICO (#51) 7 p.m. PT » The Aztecs 25.5 average margin of victory in 2019-20 is largest by any UNM opponent in at least 25 years; 6-1 in last seven vs. UNM at home E4 *at Colorado State (#51) <td>D.28</td> <td>SAN DIEGO CHRISTIAN (YurView)</td> <td>6 p.m. PT</td> <td>» Aztecs are 9-0 vs. San Diego Christian; SDSU has outscored SDCC 762-to-448 in the series, an average of 84.6-to-54.2 points per game.</td>	D.28	SAN DIEGO CHRISTIAN (YurView)	6 p.m. PT	» Aztecs are 9-0 vs. San Diego Christian; SDSU has outscored SDCC 762-to-448 in the series, an average of 84.6-to-54.2 points per game.
1.8 *NEVADA (cds) 1 p.m. PT > SDSU is 9-0 vs. Nevada at home in the MW era, including last year's series sweep, and is 11-1 all-time at home vs. the Wolf Pack 1.12 *at Wyoming (cdssn) 8 p.m. MT > Will be the Aztecs' second game in Laramie since Dec. 27, 2017; 9-1 in last ten games vs. Cowboys regardless of location 1.15 *at New Mexico (cdssn) 7 p.m. MT > The 28-point win (85-57 on 1-29-20) in its last game at New Mexico is SDSU's largest in The Pit in 42 all-time games (12-30 record at UNM) 1.18 *UNLV (cdssn) 6 p.m. PT > SDSU had gone 342 days without a loss & had a 26-game win streak snapped the last time UNLV was in Viejas (2-22-20). SDSU is 6-1 in the last 7 in VA 1.22 *BOISE STATE (cdssn) 6:30 p.m. PT > San Diego State is 7-2 all-time at home against the Broncos & has won the last five in a row at Viejas Arena 1.26 *at Utah State (rssn) 9 p.m. MT > SDSU is 4-3 at USU in the MW era & last season handed SDSU back-to-back losses for the first time in 48 games (March 6 & 9, 2019) 1.31 *NEW MEXICO (rssn) 7 p.m. PT > The Aztecs 25.5 average margin of victory in 2019-20 is largest by any UNM opponent in at least 25 years; 6-1 in last seven vs. UNM at home E4 *at Colorado State (rssn) 7 p.m. MT > SDSU is 1-4 in its last 15 at CSU. The last two times CSU lost by double digits in Moby Arena, it has been at the hands of the Aztecs E5 *at Colorado State	<u>J.1</u>	*at UNLV (CBS)	1 p.m. PT	» Aztecs are 17-2 in last 19 vs. UNLV (any location); SDSU 11-1 in its last 12 games vs. UNLV at Thomas & Mack Center
J.12*at Wyoming (cssm)8 p.m. MT* Will be the Aztecs' second game in Laramie since Dec. 27, 2017; 9-1 in last ten games vs. Cowboys regardless of locationJ.15*at New Mexico (cssm)7 p.m. MT* The 28-point win (85-57 on 1-29-20) in its last game at New Mexico is SDSU's largest in The Pit in 42 all-time games (12-30 record at UNM)J.18*UNLV (cssm)6 p.m. PT* SDSU had gone 342 days without a loss & had a 26-game win streak snapped the last time UNUV was in Viejas (2-22-20). SDSU is 6-1 in the last 7 in VAJ.22*BOISE STATE (cssm)6:30 p.m. PT* San Diego State is 7-2 all-time at home against the Broncos & has won the last five in a row at Viejas ArenaJ.26*at Utah State (rssi)9 p.m. MT* SDSU is 4-3 at USU in the MW era & last season handed SDSU back-to-back losses for the first time in 48 games (March 6 & 9, 2019)J.31*NEW MEXICO (rssi)7 p.m. PT* The Aztecs 25-5 average margin of victory in 2019-20 is largest by any UNM opponent in at least 25 years; 6-1 in last seven vs. UNM at homeE.4*at Colorado State (rssi)7 p.m. MT* SDSU is 11-4 in its last 15 at CSU. The last two times CSU lost by double digits in Moby Arena, it has been at the hands of the AztecsE.9*at San Jose State (cssm)8 p.m. PT* San Diego State's first game in San Diego; Aztecs are 12-1 in the last 13 vs. SJSU including 5-1 on the Spartans courtE.12*AIR FORCE (cssm)5 p.m. PT* SDSU is 33-6 vs. Air Force in games played in San Diego; Aztecs are 14-0 in Viejas against the Falcons since the 2005 seasonE.15* UTAH STATE (cssm)7 p.m. PT* Aztecs overcame 10-pt. 2nd half deficit on 2-1-20; SDSU is 7-0 vs. Utah State at home since Ag	<u>J.5</u>	*FRESNO STATE (FS1)	7:30 p.m. PT	» San Diego State snapped a three game slide at home to Fresno State in 2019-20, but is 7-3 in last 10 contests vs. the Bulldogs at Viejas
J.15* at New Mexico ((assin)7 p.m. MT> The 28-point win (85-57 on 1-29-20) in its last game at New Mexico is SDSU's largest in The Pit in 42 all-time games (12-30 record at UNM)J.18* UNLV ((assin)6 p.m. PT> SDSU had gone 342 days without a loss & had a 26-game win streak snapped the last time UNLV was in Viejas (2-22-20). SDSU is 6-1 in the last 7 in VAJ.22* BOISE STATE ((assin)6:30 p.m. PT> San Diego State is 7-2 all-time at home against the Broncos & has won the last five in a row at Viejas ArenaJ.26* at Utah State ((st))9 p.m. MT> SDSU is 4-3 at USU in the MW era & last season handed SDSU back-to-back losses for the first time in 48 games (March 6 & 9, 2019)J.31* NEW MEXICO ((st))7 p.m. PT> The Aztecs 25.5 average margin of victory in 2019-20 is largest by any UNM opponent in at least 25 years; 6-1 in last seven vs. UNM at homeF.4* at Colorado State (st))7 p.m. MT> SDSU is 11-4 in its last 15 at CSU. The last two times CSU lost by double digits in Moby Arena, it has been at the hands of the AztecsF.9* at San Jose State (cassin)8 p.m. PT> San Diego State's first game in San Jose since 2-2-19; Aztecs are 12-1 in the last 13 vs. SJSU including 5-1 on the Spartans courtE12* AIR FORCE (cassin)5 p.m. PT> SDSU is 33-6 vs. Air Force in games played in San Diego; Aztecs are 14-0 in Viejas against the Falcons since the 2005 seasonE15* UTAH STATE (cassin)7 p.m. PT> Dating back to 1941, SDSU is 24-33 in Fresno, but in the 12 games since the Save Mart Center opened the Aztecs are 8-4E22* at Boise State (cassin)8 p.m. MT> SDSU broke a three-game winless streak in Boise on 2-16-20, i	<u>J.8</u>	*NEVADA (CBS)	1 p.m. PT	» SDSU is 9-0 vs. Nevada at home in the MW era, including last year's series sweep, and is 11-1 all-time at home vs. the Wolf Pack
J.18*UNLV (csssu)6 p.m. PT> SDSU had gone 342 days without a loss & had a 26-game win streak snapped the last time UNLV was in Viejas (2-22-20). SDSU is 6-1 in the last 7 in VAJ.22*BOISE STATE (csssu)6:30 p.m. PT> San Diego State is 7-2 all-time at home against the Broncos & has won the last five in a row at Viejas ArenaJ.26*'at Utah State (rsi)9 p.m. MT> SDSU is 4-3 at USU in the MW era & last season handed SDSU back-to-back losses for the first time in 48 games (March 6 & 9, 2019)J.31*'NEW MEXICO (rsi)7 p.m. PT> The Aztecs 25.5 average margin of victory in 2019-20 is largest by any UNM opponent in at least 25 years; 6-1 in last seven vs. UNM at homeF.4*at Colorado State (rsi)7 p.m. MT> SDSU is 11-4 in its last 15 at CSU. The last two times CSU lost by double digits in Moby Arena, it has been at the hands of the AztecsF.9*at San Jose State (cassu)8 p.m. PT> San Diego State's first game in San Jose since 2-2-19; Aztecs are 12-1 in the last 13 vs. SJSU including 5-1 on the Spartans courtF.12*AIR FORCE (cassu)5 p.m. PT> SDSU is 33-6 vs. Air Force in games played in San Diego; Aztecs are 14-0 in Viejas against the Falcons since the 2005 seasonF.15*UTAH STATE (cassu)7 p.m. PT> Aztecs overcame 10-pt. 2nd half deficit on 2-1-20; SDSU is 7-0 vs. Utah State at home since Aggies joined the league in '13-14F.19*at Fresno State (cassu)7 p.m. PT> Dating back to 1941, SDSU is 24-33 in Fresno, but in the 12 games since the Save Mart Center opened the Aztecs are 8-4F.22*at Boise State (cassu)8 p.m. MT> SDSU broke a three-game winless streak in Boise on 2-16-20, its last trip to at Extra	J.12	*at Wyoming (CBSSN)	8 p.m. MT	» Will be the Aztecs' second game in Laramie since Dec. 27, 2017; 9-1 in last ten games vs. Cowboys regardless of location
J.22 *BOISE STATE ((355M) 6:30 p.m. PT > San Diego State is 7-2 all-time at home against the Broncos & has won the last five in a row at Viejas Arena J.26 *at Utah State ((51) 9 p.m. MT > SDSU is 4-3 at USU in the MW era & last season handed SDSU back-to-back losses for the first time in 48 games (March 6 & 9, 2019) J.31 *NEW MEXICO ((51) 7 p.m. PT > The Aztecs 25.5 average margin of victory in 2019-20 is largest by any UNM opponent in at least 25 years; 6-1 in last seven vs. UNM at home E4 *at Colorado State ((51) 7 p.m. MT > SDSU is 11-4 in its last 15 at CSU. The last two times CSU lost by double digits in Moby Arena, it has been at the hands of the Aztecs F.9 *at San Jose State ((655M) 8 p.m. PT > San Diego State's first game in San Jose since 2-2-19; Aztecs are 12-1 in the last 13 vs. SJSU including 5-1 on the Spartans court F.12 *AIR FORCE ((655M) 5 p.m. PT > SDSU is 33-6 vs. Air Force in games played in San Diego; Aztecs are 14-0 in Viejas against the Falcons since the 2005 season F.15 *UTAH STATE ((655M) 7 p.m. PT > Aztecs overcame 10-pt. 2nd half deficit on 2-1-20; SDSU is 7-0 vs. Utah State at home since Aggies joined the league in '13-14 F.19 *at Fresno State ((655M) 7 p.m. PT > Dating back to 1941, SDSU is 24-33 in Fresno, but in the 12 games since the Save Mart Center opened the Aztecs are 8-4 F.22 *at Boise State ((655M)	<u>J.15</u>	*at New Mexico (CBSSN)	7 p.m. MT	» The 28-point win (85-57 on 1-29-20) in its last game at New Mexico is SDSU's largest in The Pit in 42 all-time games (12-30 record at UNM)
J.26 *at Utah State (ISSI) 9 p.m. MT » SDSU is 4-3 at USU in the MW era & last season handed SDSU back-to-back losses for the first time in 48 games (March 6 & 9, 2019) J.31 *NEW MEXICO (ISSI) 7 p.m. PT » The Aztecs 25.5 average margin of victory in 2019-20 is largest by any UNM opponent in at least 25 years; 6-1 in last seven vs. UNM at home F.4 *at Colorado State (ISSI) 7 p.m. MT » SDSU is 11-4 in its last 15 at CSU. The last two times CSU lost by double digits in Moby Arena, it has been at the hands of the Aztecs F.9 *at San Jose State (ISSM) 8 p.m. PT » San Diego State's first game in San Jose since 2-2-19; Aztecs are 12-1 in the last 13 vs. SJSU including 5-1 on the Spartans court F.12 *AIR FORCE (ISSM) 5 p.m. PT » SDSU is 33-6 vs. Air Force in games played in San Diego; Aztecs are 14-0 in Viejas against the Falcons since the 2005 season F.15 *UTAH STATE (ISSM) 7 p.m. PT » Aztecs overcame 10-pt. 2nd half deficit on 2-1-20; SDSU is 7-0 vs. Utah State at home since Aggies joined the league in '13-14 F.19 *at Fresno State (ISSM) 7 p.m. PT » Dating back to 1941, SDSU is 24-33 in Fresno, but in the 12 games since the Save Mart Center opened the Aztecs are 8-4 F.22 *at Boise State (ISSM) 8 p.m. MT » SDSU broke a three-game winless streak in Boise on 2-16-20, its last trip to at ExtraMile Arena, and is 4-5 all-time in Boise F.25 *SAN JOSE STATE (IS	<u>J.18</u>	*UNLV (CBSSN)	6 p.m. PT	» SDSU had gone 342 days without a loss & had a 26-game win streak snapped the last time UNLV was in Viejas (2-22-20). SDSU is 6-1 in the last 7 in VA
J.31 *NEW MEXICO (rs1) 7 p.m. PT » The Aztecs 25.5 average margin of victory in 2019-20 is largest by any UNM opponent in at least 25 years; 6-1 in last seven vs. UNM at home E4 *at Colorado State (rs1) 7 p.m. MT » SDSU is 11-4 in its last 15 at CSU. The last two times CSU lost by double digits in Moby Arena, it has been at the hands of the Aztecs E9 *at San Jose State (rssn) 8 p.m. PT » San Diego State's first game in San Jose since 2-2-19; Aztecs are 12-1 in the last 13 vs. SJSU including 5-1 on the Spartans court E12 *AIR FORCE (rssn) 5 p.m. PT » SDSU is 33-6 vs. Air Force in games played in San Diego; Aztecs are 14-0 in Viejas against the Falcons since the 2005 season E15 *UTAH STATE (rssn) 7 p.m. PT » Aztecs overcame 10-pt. 2nd half deficit on 2-1-20; SDSU is 7-0 vs. Utah State at home since Aggies joined the league in '13-14 F19 *at Fresno State (rssn) 7 p.m. PT » Dating back to 1941, SDSU is 24-33 in Fresno, but in the 12 games since the Save Mart Center opened the Aztecs are 8-4 F22 *at Boise State (rssn) 8 p.m. MT » SDSU broke a three-game winless streak in Boise on 2-16-20, its last trip to at ExtraMile Arena, and is 4-5 all-time in Boise F25 *SAN JOSE STATE (rssn) 8 p.m. PT » The Aztecs are 30-8 all-time vs. SJSU at home and 12-1 in their last 13, including nine in a row M.1 *COLORADO STATE (rssn) 7:30 p.m. PT	<u>J.22</u>	*BOISE STATE (CBSSN)	6:30 p.m. PT	» San Diego State is 7-2 all-time at home against the Broncos & has won the last five in a row at Viejas Arena
F.4 *at Colorado State (FS1) 7 p.m. MT > SDSU is 11-4 in its last 15 at CSU. The last two times CSU lost by double digits in Moby Arena, it has been at the hands of the Aztecs F.9 *at San Jose State (GSSN) 8 p.m. PT > San Diego State's first game in San Jose since 2-2-19; Aztecs are 12-1 in the last 13 vs. SJSU including 5-1 on the Spartans court F.12 *AIR FORCE (GSSN) 5 p.m. PT > SDSU is 33-6 vs. Air Force in games played in San Diego; Aztecs are 14-0 in Viejas against the Falcons since the 2005 season F.15 *UTAH STATE (GSSN) 7 p.m. PT > Aztecs overcame 10-pt. 2nd half deficit on 2-1-20; SDSU is 70-vs. Utah State at home since Aggies joined the league in '13-14 F.19 *at Fresno State (GSSN) 7 p.m. PT > Dating back to 1941, SDSU is 24-33 in Fresno, but in the 12 games since the Save Mart Center opened the Aztecs are 8-4 F.22 *at Boise State (GSSN) 8 p.m. MT > SDSU broke a three-game winless streak in Boise on 2-16-20, its last trip to at ExtraMile Arena, and is 4-5 all-time in Boise F.25 *SAN JOSE STATE (FS1) 8 p.m. PT > The Aztecs are 30-8 all-time vs. SJSU at home and 12-1 in their last 13, including nine in a row M.1 *COLORADO STATE (GSSN) 7:30 p.m. PT > SDSU has won six of the last seven meetings; 18-4 vs. Colorado State all-time in Viejas Arena	<u>J.26</u>	*at Utah State (FS1)	9 p.m. MT	» SDSU is 4-3 at USU in the MW era & last season handed SDSU back-to-back losses for the first time in 48 games (March 6 & 9, 2019)
F.9 *at San Jose State (cassin) 8 p.m. PT » San Diego State's first game in San Jose since 2-2-19; Aztecs are 12-1 in the last 13 vs. SJSU including 5-1 on the Spartans court F.12 *AIR FORCE (cassin) 5 p.m. PT » SDSU is 33-6 vs. Air Force in games played in San Diego; Aztecs are 14-0 in Viejas against the Falcons since the 2005 season F.15 *UTAH STATE (cassin) 7 p.m. PT » Aztecs overcame 10-pt. 2nd half deficit on 2-1-20; SDSU is 7-0 vs. Utah State at home since Aggies joined the league in '13-14 F.19 *at Fresno State (cassin) 7 p.m. PT » Dating back to 1941, SDSU is 24-33 in Fresno, but in the 12 games since the Save Mart Center opened the Aztecs are 8-4 F.22 *at Boise State (cassin) 8 p.m. MT » SDSU broke a three-game winless streak in Boise on 2-16-20, its last trip to at ExtraMile Arena, and is 4-5 all-time in Boise F.25 *SAN JOSE STATE (rssin) 8 p.m. PT » The Aztecs are 30-8 all-time vs. SJSU at home and 12-1 in their last 13, including nine in a row M.1 *COLORADO STATE (cassin) 7:30 p.m. PT » SDSU has won six of the last seven meetings; 18-4 vs. Colorado State all-time in Viejas Arena	<u>J.31</u>	*NEW MEXICO (FS1)	7 p.m. PT	» The Aztecs 25.5 average margin of victory in 2019-20 is largest by any UNM opponent in at least 25 years; 6-1 in last seven vs. UNM at home
F.12 *AIR FORCE (CBSSN) 5 p.m. PT » SDSU is 33-6 vs. Air Force in games played in San Diego; Aztecs are 14-0 in Viejas against the Falcons since the 2005 season F.15 *UTAH STATE (CBSSN) 7 p.m. PT » Aztecs overcame 10-pt. 2nd half deficit on 2-1-20; SDSU is 7-0 vs. Utah State at home since Aggies joined the league in '13-14 F.19 *at Fresno State (CBSSN) 7 p.m. PT » Dating back to 1941, SDSU is 24-33 in Fresno, but in the 12 games since the Save Mart Center opened the Aztecs are 8-4 F.22 *at Boise State (CBSSN) 8 p.m. MT » SDSU broke a three-game winless streak in Boise on 2-16-20, its last trip to at ExtraMile Arena, and is 4-5 all-time in Boise F.25 *SAN JOSE STATE (CBSSN) 8 p.m. PT » The Aztecs are 30-8 all-time vs. SJSU at home and 12-1 in their last 13, including nine in a row M.1 *COLORADO STATE (CBSSN) 7:30 p.m. PT » SDSU has won six of the last seven meetings; 18-4 vs. Colorado State all-time in Viejas Arena	<u>F.</u> 4	*at Colorado State (FS1)	7 p.m. MT	» SDSU is 11-4 in its last 15 at CSU. The last two times CSU lost by double digits in Moby Arena, it has been at the hands of the Aztecs
F.15 * UTAH STATE ((355N) 7 p.m. PT » Aztecs overcame 10-pt. 2nd half deficit on 2-1-20; SDSU is 7-0 vs. Utah State at home since Aggies joined the league in '13-14 F.19 * at Fresno State ((355N) 7 p.m. PT » Dating back to 1941, SDSU is 24-33 in Fresno, but in the 12 games since the Save Mart Center opened the Aztecs are 8-4 F.22 * at Boise State ((355N) 8 p.m. MT » SDSU broke a three-game winless streak in Boise on 2-16-20, its last trip to at ExtraMile Arena, and is 4-5 all-time in Boise F.25 * SAN JOSE STATE ((751) 8 p.m. PT » The Aztecs are 30-8 all-time vs. SJSU at home and 12-1 in their last 13, including nine in a row M.1 * COLORADO STATE ((355N) 7:30 p.m. PT » SDSU has won six of the last seven meetings; 18-4 vs. Colorado State all-time in Viejas Arena	F.9	*at San Jose State (CBSSN)	8 p.m. PT	» San Diego State's first game in San Jose since 2-2-19; Aztecs are 12-1 in the last 13 vs. SJSU including 5-1 on the Spartans court
F.19 * at Fresno State (csssi) 7 p.m. PT » Dating back to 1941, SDSU is 24-33 in Fresno, but in the 12 games since the Save Mart Center opened the Aztecs are 8-4 F.22 * at Boise State (csssi) 8 p.m. MT » SDSU broke a three-game winless streak in Boise on 2-16-20, its last trip to at ExtraMile Arena, and is 4-5 all-time in Boise F.25 * SAN JOSE STATE (rssi) 8 p.m. PT » The Aztecs are 30-8 all-time vs. SJSU at home and 12-1 in their last 13, including nine in a row M.1 * COLORADO STATE (csssi) 7:30 p.m. PT » SDSU brok svon six of the last seven meetings; 18-4 vs. Colorado State all-time in Viejas Arena	<u>F.12</u>	*AIR FORCE (CBSSN)	5 p.m. PT	» SDSU is 33-6 vs. Air Force in games played in San Diego; Aztecs are 14-0 in Viejas against the Falcons since the 2005 season
F.22 * at Boise State (cssssi) 8 p.m. MT > SDSU broke a three-game winless streak in Boise on 2-16-20, its last trip to at ExtraMile Arena, and is 4-5 all-time in Boise F.25 *SAN JOSE STATE (csssi) 8 p.m. PT > The Aztecs are 30-8 all-time vs. SJSU at home and 12-1 in their last 13, including nine in a row M.1 *COLORADO STATE (csssi) 7:30 p.m. PT > SDSU has won six of the last seven meetings; 18-4 vs. Colorado State all-time in Viejas Arena	<u>F.15</u>	*UTAH STATE (CBSSN)	7 p.m. PT	» Aztecs overcame 10-pt. 2nd half deficit on 2-1-20; SDSU is 7-0 vs. Utah State at home since Aggies joined the league in '13-14
F.25 *SAN JOSE STATE (r51) 8 p.m. PT > The Aztecs are 30-8 all-time vs. SJSU at home and 12-1 in their last 13, including nine in a row M.1 *COLORADO STATE (r0550) 7:30 p.m. PT >> SDSU has won six of the last seven meetings; 18-4 vs. Colorado State all-time in Viejas Arena	<u>F.19</u>	*at Fresno State (CBSSN)	7 p.m. PT	» Dating back to 1941, SDSU is 24-33 in Fresno, but in the 12 games since the Save Mart Center opened the Aztecs are 8-4
M.1 *COLORADO STATE (CBSSN) 7:30 p.m. PT » SDSU has won six of the last seven meetings; 18-4 vs. Colorado State all-time in Viejas Arena	<u>F.22</u>	*at Boise State (CBSSN)	8 p.m. MT	» SDSU broke a three-game winless streak in Boise on 2-16-20, its last trip to at ExtraMile Arena, and is 4-5 all-time in Boise
	F.25	*SAN JOSE STATE (FS1)	8 p.m. PT	» The Aztecs are 30-8 all-time vs. SJSU at home and 12-1 in their last 13, including nine in a row
	<u>M.1</u>	*COLORADO STATE (CBSSN)	7:30 p.m. PT	» SDSU has won six of the last seven meetings; 18-4 vs. Colorado State all-time in Viejas Arena
	<u>M.5</u>	*at Nevada (cbssn)	7:30 p.m. PT	

Mountain West Championship (Thomas & Mack Center; Las Vegas, Nev.)

M.9 First Round (MWN) » The Aztecs will be in search of their seventh Mountain West tournament championship.

M.10 Quarterfinal (CBSSN)» San Diego State has won tourney titles in 2002, 2006, 2010, 2011, 2018, and 2021.

M.11 Semifinal (CBSSN) » SDSU is 37-16 all-time at the MW Championship, representing the best overall record in league history.

M.12 Championship (CBS)» San Diego State has won a Mountain West-high 14 conference crowns (regular season, tournament).

^ - Payom Wooden Legacy, Anaheim Arena, Anaheim, Calif.; # - Jerry Colangelo Classic, Footprint Center, Phoenix, Ariz.; * - Mountain West game. All times are local to the site. Games and times are subject to change.

Sophomore guard Keith Dinwiddie Jr., who entered the game with 11 points this season, tallied 12 points on the strength of a pair of
three-point field goals. It marked the third double-digit scoring game of his career.

Brian Dutcher is in his fifth season as San Diego State's head coach and his 23rd season on the Aztec sidelines. In his four plus seasons as
head coach, he has led the Aztecs to four conference titles, a 101-33 overall record and has already been named the national coach of the
year and twice named Mountain West Conference Coach of the Year.

ROAD (AND NEUTRAL) WARRIORS

With San Diego State playing its fourth road/neutral contest of the season, at Michigan on Saturday, here are some road and neutral site facts about SDSU:

- Since the start of the 2009-10 season, San Diego State's 88-53 (.624) record in road games is the seventh best in the nation.
- Since the start of the 2009-10 season, San Diego State's 140-79 (.639) record in road/neutral games is the eighth best in the nation.
- In 2019-20, the Aztecs' 16 road/neutral road wins were the most in the nation.

IT STARTS WITH DEFENSE

The Aztecs calling card is defense. Entering the Michigan game...

- San Diego State is ranked 23rd in scoring defense (57.9 ppg), has held its opponents to 60 or fewer points 4 times and has not allowed more than 66 points in any game.
- San Diego State ranks fourth in the nation in 3-point field goal defense (.228), leads the Mountain West and held Long Beach State without
 a three on 11 attempts.
- San Diego State's .377 field goal percentage defense is 27th in the nation and is second in the Mountain West.
- San Diego State ranks 45th in blocked shots per game (5.0) & leads the Mountain West.
- San Diego State's 35 blocked shots are 57th in the nation & is second in the Mountain West.

MEDIA RELATIONS

MEDIA RELATIONS OFFICE

Fowler Athletics Center 5302 55th Street, Suite 3014 San Diego, CA 92182 Office: 619.594.5547 Fax: 619.582.6541

MIKE MAY

Senior Associate A.D. of Communications and Media Relations Coaching Staff Interviews E-Mail: mmay@sdsu.edu Office: 619.594.5547 Cell: 619.957.8372

RICHARD STERN

Assistant Media Relations Director Student-Athlete Interviews E-Mail: rstern@sdsu.edu Office: 619.594.5548 Cell: 408.318.8111

500, 500, 100 CLUB

Among players who have competed for the Aztecs in the Dutcher/Fisher era, seven players have scored at least 500 point, grabbed at least 500 rebounds and rejected at least 100 shots. (Listed by total blocks)

	Pts.	Rebs.	Blks.
Skylar Spencer (2013-16)	548	652	303
Malcolm Thomas (2010-11)	792	561	127
Nathan Mensah (2019-Present)	564	501	116
Malik Pope (2015-18)	1,111	636	113
Aerick Sanders (2001-04)	806	686	105
Billy White (2008-11)	1,294	614	102
Marcelo Correa (1997-01)	762	522	100

ELITE LEADERS

Now in his fifth seasons, head coach Brian Dutcher has led the Aztecs to 101 wins, the most by any SDSU coach in his first five campaigns in the 101 seasons of basketball on The Mesa.

Since the start of the 2017-18 season only one first time head coach who was hired that year, has amassed at least 100 victories:

1. Brian Dutcher, San Diego State (101)

2. Bob Richey, Furman (94)

30-WIN SEASONS IN CALIFORNIA (since 2010-11)

California schools that have compiled 30 win seasons since the start of the 2010-11 campaign.



AP APPEARANCES (since 2010-11)

California schools ranked by total number of appearances.

<u>Rk.</u>	Team	No.
1.	San Diego State	88
2.	UCLA	52
3.	Saint Mary's	39
4.	USC	15
5.	California	11

STAY CONNECTED

- ► Athletics Website: goaztecs.com
- ► Twitter: @GoAztecs / @Aztec_MBB
- ► Facebook: facebook.com/goaztecs
- ► Instagram: @goaztecs
- YouTube: youtube.com/goaztecscom

DUTCHER KEEPS THE BALL ROLLING ON

Brian Dutcher has been on The Mesa for 22 seasons, 18 of them as the top man on San Diego State Hall of Fame Head Coach Steve Fisher's bench. In that time he experienced 486 victories, 14 Mountain West titles and helped the Aztecs to 15 postseason tournaments, including 10 NCAA appearances and a pair of Sweet 16 berths (2011, 2014).

- Since his ascension to the top job prior to the 2017-18 season, he has captured four Mountain West crowns and guided his team to the championship game in the league tournament each year.
- In his inaugural campaign, in 2017-18, he was the only first-year Division I head coach to guide his team to the NCAA Tournament.
- He is the only head coach in program history to win at least 20 games in each of his first four seasons.
- His 96 wins in his first four seasons are a program record for victories in a coach's first four campaigns.
- His 101 wins to date are the most of any head coach who started at his current institution at the start of the 2017-18 season.

STREAKS ON THE LINE FOR THE AZTECS ON SATURDAY

When the Aztecs play Michigan on Saturday here are the streaks that are on the line for SDSU:

- 5-game winning streak in Saturday games.
- 1-game winning streak against Big Ten teams

LAST TIME OUT

San Diego State 72, Long Beach State 47

Nov. 30, 2021 | Steve Fisher Court at Viejas Arena | San Diego, Calif. | Attn: 11,917

SAN DIEGO - Trey Pulliam scored 16 points, including the first four in an 18-2 run in the first half that gave San Diego State control en route to a 72-47 win against Long Beach State on Tuesday night at Viejas Arena.

"It was nice to have a little breathing room today," Aztecs head coach Brian Dutcher said. "We created a lead, maintained it, built on it, so we weren't playing in a nail-biter like we've played in the last couple of games. It was good to get out on the break; we worked hard on that. I told the guys if we got stops and rebounds, we'd have the opportunity to run. We've been getting stops, but we haven't been rebounding. We did a little better job of rebounding until the very end, and that allowed us to get out on the fast break."

Matt Bradley had 12 points and Keith Dinwiddie scored 12 off the bench for SDSU (5-2), which beat Long Beach State (2-5) for the seventh straight time and the 15th time in 16 games. Lamont Butler scored 11.

Colin Slater led Long Beach State with eight points.

The Aztecs bounced back from a rough performance in a 58-43 loss to No. 20 Southern California on Friday night in the title game of the Wooden Legacy in Anaheim.

San Diego State will play at No. 24 Michigan on Saturday. It will be coach Brian Dutcher's first time back at Crisler Center since he was on the staffs of Bill Frieder and Steve Fisher from the 1988-89 season until Fisher was fired before the 1997-98 season. Dutcher had a hand in recruiting the Fab Five, including Juwan Howard, who is in his third season as Michigan's coach.

Dutcher followed Fisher to SDSU in 1999 and was elevated to head coach after Fisher retired following the 2016-17 season. The Aztecs trailed 13-12 when they went on an 18-2 run to take control. Pulliam scored the first four points of the run, on

a reverse layup off a turnover and a floater after Lamont Butler stole the ball. Butler and Chad Baker-Mazara made 3-pointers and Keshad Johnson had a windmill slam dunk to make it 28-15. Dinwid-

die made two free throws to finish the run.

SAN DIEGO STATE VS. THE BIG TEN

- San Diego State is 8-7 vs. current members of the Big Ten Conference and won its last matchup against the conference (83-73 vs. Iowa, 11-29-19) and is 4-2 vs. the conference since the 1996-97 season.
- On the opponents home floor, the Aztecs are 3-2 against the Big Ten, and have an average margin of victory of 5.3 points per game in those three wins.
- The Aztecs are 3-3 at home and 2-2 in neutral site games against members of the Big Ten.
- Of the team's eight overall victories, four have come by 10 or more points and all among the last five wins (beginning with an 83-63 win
 over Northwestern in Nov. 24, 1995).
- This is the first matchups against a Big Ten opponent since the 2019-20 season. In the championship game of the 2019 Las Vegas Invitational, SDSU rallied from a 16-point first half deficit to defeat Iowa 83-73. Malachi Flynn scored 28 points in the second half to lead the Aztecs to the victory.
- Overall San Diego State has won 53.3 percent (8-7) of its games against the current Big Ten teams (H: 3-3, A: 3-2, N: 2-2).

PLAYER TIDBITS

Senior Guard Matt Bradley

Overall: 13.0 points, 5.3 rebounds, 2.0 assists, 40.0 FG%

Preseason Mountain West Newcomer of the Year Two-time second-team All-Pac-12 (2019-20 & 2020-21)

Iwo-fime second-feam All-Pac-12 (2019-20 & 2020-21)

- In 2020-21, was 1-of-5 players in Division I to average 18.0 points per game, while shooting at least .455 from the field, .364 from the bonus distance, a minimum of .821 from the line, and grabbing 4.6 rebounds per game.
- 1,292 pts. in 85 career games entering 2021-22 (1-of-12 players nationally to score at least 1,290 points in the last three seasons) & left Cal as the No. 21 career scorer.
- Among active Division I players, ranks No. 77 in points (1,380), No. 48 in points per game (15.0) & No. 49 in free throws made (323).
- Included on the Wooden, Naismith & Jerry West Shooting Guard Award watch lists.
- Led the Aztecs w/23 points vs. UC Riverside (11/9) the most in an Aztec debut since Jerome Habel scored 23 points vs. California on Nov. 18, 2006.
- In 11 career games vs. top 25 competition, is shooting .421 (53-of-126) and averaging 15.5 points, 4.5 rebounds and 1.5 assists.
- In 46 road/neutral games in his career, has averaged 13.6 points, 4.3 rebounds & 1.4 assists.

 In the last 56 games (20-36 record) has reached double figures 52 times, but as an Aztecs has done it five times (5-0 record) in seven games.

Senior Guard Trey Pulliam

Overall: 10.9 points, 2.7 rebounds, 3.6 assists, 42.0 FG%

- 2020-21 Honorable Mention All-Mountain West (media)
- In his last 18 games, has averaged 10.6 points, 3.9 assists, 2.9 rebounds compared to 4.0 points, 2.3 assists and rebounds in his first 49 games as an Aztec.
- Can play both point and shooting guard & scores from all three levels.
- At the start of this season, among players who began their DI career in 2019-20 and are still competing, his 53 victories and .883 winning percentage (53-7) in his first two seasons rank 2nd in the NCAA and his 159 assists are tops among the group.
- Equaled a major college career-best with 8 assists vs. Georgetown (11/25).
- In games in which he has at least 3 assists, the Aztecs are 28-6 since the start of 2019-20.
- For his career (67 games) has a 2.3:1 assist-to-turnover ratio.
- Has scored in double figures in 9 of his last 12 and 10 of his last 16 games.
- Has played in every game of his major college career (67) and has started in each of the last 35 games.
- In 2019-20 scored a career-high 18 points on 6-of-6 shooting from the floor at UNLV (1/26), becoming the fifth player in the Dutcher/ Fisher era, and first since Zylan Cheatham (vs. Savannah State, 11-28-16), to score at least 18 points without missed a shot from the field (previous four players: Cheatham, Aerick Sanders, Kyle Spain and Billy White).

Senior Forward Nathan Mensah

- Overall: 8.1 points, 7.9 rebounds, 2.3 blocks, 55.3 FG% 2020-21 Honorable Mention All-Mountain West (coaches & media) 2020-21 Mountain West All-Defensive Team
- Enters the Michigan game with 116 career blocks (No. 5 on the program's career list) and is two blocks from equaling Michael Cage (118) for No. 4 on the list.
- Against Long Beach State grabbed 11 rebounds without scoring a point. He is the only Aztec, since the start of the 1996-97 season, to grab double digit rebounds in a game but not appear in the scoring column.
- Among active Division I players ranks No. 41 in blocked shot average (1.41) and No. 42 in total blocks (116).
- His 1.41 blocks per game for his career is the fourth highest among Aztecs who have at least 100 rejections in their career and is higher than San Diego State Hall of Fame inductee Michael Cage.
- Has at least one blocked shot in 13 straight games & 16 of his last 17 contests and in 5-of-7 games this season has multiple rejections.
- Has blocked 12 shots in the last four games, has at least one blocked shot in 14 straight games & 17 of his last 18 contests.
- With 11 rebounds vs. Long Beach State (11/30) became the seventh player in the Dutcher/Fisher era (since the start of the 1999-00 season) to score 500 points, grab 500 rebounds and block 100 shots as an Aztec.
- Equaled a career-best w/18 points at Brigham Young (11/12).
- In 2020-21, was one of three players in Division I to record at least 18 points, 13 rebounds and 6 blocks in a game and among them had the best shooting .889 (8-of-9 FGs) & free throw percentage 1.000 (2-of-2).
- Is the only player in the nation to have blocked at least 16 shots, have a field goal percentage of at least .550 and is shooting at least .500 from the bonus distance this season.

Sophomore Guard Lamont Butler

Paycom Wooden Legacy All-Tournament Team

- Overall: 9.7 points, 2.1 rebounds, 2.0 assists, 2.0 steals, 45.8 FG%
- Scored a career-best 16 points (6-of-6 FG & 3-of-3 3FG) vs. Georgetown (11/25) in the semifinal of the Paycom Wooden Legacy (the
 first SDSU player in 26 seasons to post a perfect night shooting from the field with at least six field goal attempts and at least three
 3--point field goal attempts).
- Was the only freshman to appear in all 28 games last year & earned his first two starts at Air Force (1/22/21 & 1/24/21), and this season has played in all seven games, including earning a starting assignment in each of the last five contests.
- His 13 points at Utah State (1/16/21) are the most by a San Diego State true freshman since Matt Mitchell scored 17 points at Air Force on Feb. 21, 2018.
- Combine his 13 pts & 5 steals at Utah State (1/16/21) and he is just the third San Diego State true freshman to have at least that many points and steals in a game since the start of the 1996-97 season (Kyle Spain & Richie Williams in 2005-06).
- Is the first Aztec true freshman to start back-to-back games (1/22/21 & 1/24/21 vs. Air Force) since Nathan Mensah on Match 15 & 16 in the 2018-19 season and is just the third freshman in the last four-plus seasons to start a game for SDSU (Matt Mitchell & Nathan Mensah).
- Is the only player to compile at least 13 points & 5 five rebounds off the bench (at Utah State on 1/16/21) for SDSU, regardless of class, in the last 25 years.
- Passed NBA Hall of Famer Reggie Miller as Riverside Poly High School's all-time leading scorer with more than 1,800-career points, shooting .432 (642-of-1,485) from the floor, with 559 assists and 271 steals.
- The team is 28-7 in games in which he has played, and is 6-1 in his starts, where he is averaging 9.7 points, 2.9 rebounds & 2.7 assists.

Junior Forward Keshad Johnson

Overall: 6.3 points, 4.0 rebounds, 1.0 assists, 54.8 FG%

- In two career games versus top-25 competition, is shooting .400, averaging 3.0 rebounds & 1.5 assists.
- In road/neutral games, averages 9.5 points, 9.7 rebounds, 1.4 assists & 1.2 blocks per 40 minutes played.
- In his last 14 games he has shot 26-of-51 (.510) FG, 17-of-27 (.630) FT and averaged 4.7 points, 3.2 rebs in 16.2 mins. per outing.
 In 18 games as a freshman, played double digit minutes three times. In the last two seasons (30 games), has done it 25 times, including in 22 of the last 23 games.
- Leads the team in dunks (9), including a single-game team high 4 vs. Long Beach State (11/30).
- Has broken into the starting line up this year with a starting nod in each of the team's first seven contests.
- Per 40 minutes played for his career, is averaging 12.0 points, 9.9 rebounds, 1.9 assists & 1.1 blocks.

AZTEC COACHING STAFF

HEAD COACH

BRIAN DUTCHER

- 5th season as head coach (101-33 record)
- 23rd year at SDSU
- 1989 NCAA champion
- 3 NCAA title game appearances
- 18 NCAA tournament appearances
- 14-time Mountain West champion
- 2020 USA Today National Coach of the Year
- 2020 & 2021 MW Coach of the Year (coaches & media)
- 2020 & 2021 NABC District 17 Coach of the Year
- 2020 USBWA District IX Coach of the Year

ASSISTANT COACH

DAVE VELASQUEZ

- 20th season at San Diego State, 9th as AC
- Started as a student manager in 2002-03, then head manager, walk-on, scholarship athlete, director of player development and now AC

ASSISTANT COACH

CHRIS ACKER

- 3nd season with San Diego State
- 7th year as a Division I AC
- Was 92-9 in six years as HC at Citrus College in Los Angeles
- Won a state title w/ Citrus College in 2008
- Played professionally in both internationally and domestically

ASSISTANT COACH

JAYDEE LUSTER

- 1st season at San Diego State
- 6th season as a Division I AC

SERIES HISTORY VS. BIG TEN

vs. CURRENT MEMBERSHIP

vs. B10: 8-7 (H: 3-3, A: 3-2, N: 2-2) Streak: W1 (last: N.29.19 vs. Iowa)

	W	L
Illinois	0	1
Indiana	0	1
lowa	1	0
Maryland		
Michigan		
Michigan State	0	1
Minnesota	0	2
Nebraska	1	0
Northwestern	2	0
Ohio State	2	1
Penn State		
Purdue	2	1
Rutgers		
Wisconsin		
TOTAL	8	7

2021-22 MW STANDINGS (through Dec. 1, 2021)

	Conference			Overall		
	W	L	Pct.	W	L	Pct
Colorado State (rv/rv)	0	0	.000	8	0	1.000
Wyoming	0	0	.000	6	0	1.000
Air Force	0	0	.000	6	1	.857
Fresno State	0	0	.000	6	1	.857
Utah State (/rv)	0	0	.000	6	1	.857
San Diego St.	0	0	.000	5	2	.714
New Mexico	0	0	.000	5	3	.625
Nevada	0	0	.500	4	4	.500
UNLV	0	0	.000	4	4	.500
San Jose State	0	0	.000	3	3	.500
Boise State	0	0	.000	3	4	.429

2021-22 MW PREDICTED ORDER OF FINISH

Place	Team	Points (1st place votes)
1.	Colorado State	. 207 (11)
2.	San Diego State	201 (7)
3.	Nevada	189 (2)
4.	Boise State	147
5.	Utah State	127
6.	Fresno State	119
7.	UNLV	109
8.	New Mexico	79
	Wyoming	79
10.	San Jose State	40
11.	Air Force	23

2020-21 MW PRESEASON AWARDS

Preseason All-Conference Team

David Roddy, Jr., F, Colorado State Isaiah Stevens, Jr., G, Colorado State Orlando Robinson, Jr., F, Fresno State Grant Sherfield, Jr., g, Nevada Bryce Hamilton, Sr., G, UNLV

Preseason Player of the Year Grant Sherfield, Jr., g, Nevada

Preseason Newcomer of the Year Matt Bradley, Sr., G, San Diego State

Preseason Freshman of the Year

Keshon Gilbert, G, UNLV

2021-22 MW PLAYERS OF THE WEEK

Player of the Week

Nov. 15	Justin Bean, Sr., F, Utah State
	Justin Bean, Sr., F, Utah State
	A.J. Walker, Sr., G, Air Force

Freshman of the Week

Nov. 15	Alvaro Cardenas, G, San Jose State
Nov. 22	Ethan Taylor, G, Air Force
Nov. 29	Ethan Taylor, G, Air Force

Starting with the Arizona State game, the Aztecs will play eight of its next 10 contests in the state of California. Here is how important that is: • Since the start of the 2010-11 season, San Diego State is 186-35 in games played in the state of California.

Since the start of the 2010-11 season, San Diego State is 154-23 in games played in Viejas Arena.

AZTECS INK TWO 4-STAR PROSPECTS

SAN DIEGO – One of the most exciting days of the year is National Signing Day and fans of San Diego State men's basketball have a lot to be excited about. The Aztecs have inked a pair of 4-start recruits in Elijah Saunders and Miles Byrd. Head men's basketball coach Brian Dutcher made the announcement on Wednesday afternoon.

Saunders is a 6-8, 220 pound forward who will graduate from Sunnyslope High School in Phoenix, Ariz., this year. He is a 4-star recruit, nationally ranked No. 115 at his position and No. 23 at power forward and No. 8 in Arizona according to 247Sports, who has a big body and is equally comfortable down on the block as well as beyond the 3-point line. Saunders can run the floor, has a quick release, and scores with his back to the basket as well as off the bounce. He has shown the ability to attack closeouts, handle the ball, & finish thru contact.

As a junior, the No. 145 ranked recruit in the nation, according to Rivals, averaged 15.7 points, 6.5 rebounds, and 2.0 assists in 22 games according to Maxpreps. Sunnyslope finished the season on an 11-game winning streak and were 21-1 overall on its way to the 2021 Arizona Interscholastic Association (AIA) Conference 6A Boys Basketball State Championship and were ranked No. 4 in the state. Saunders was named to The Arizona Republic All-Arizona team.

In 2019-20, Saunders sophomore season, Sunnyslope was 23-6, including 9-3 in 5A League action. The team finished the year ranked No. 11 in the state. In his freshman year, Saunders played at Rancho Solano Prep in Scottsdale, Ariz., and averaged 5.8 points and 3.6 rebounds.

Saunders chose San Diego State over 24 other offers, including Miami, Notre Dame, South Carolina, St. John's and Virginia, as well as Mountain West programs UNLV, New Mexico, Nevada, Fresno State and San Jose State.

Byrd is a 6-7, 185-pound shooting guard who will graduate this year from Lincoln High School in Stockton, Calif. A four-star prospect, according to 247 Sports, Byrd is nationally rated as the No. 162 recruit, the No. 20 shooting guard and No. 15 in California. The lefty is the prototypical Aztec shooting guard.

He averaged a team-leading 19.0 points, 3.5 steals and 2.2 blocks in an eight-game COVID-19 shortened 2020-21 season. His 5.7 rebounds and 3.5 assists ranked second on the squad.

In a 28-game sophomore campaign his numbers were 12.3 points, 6.4 rebounds, 2.8 assists, 2.4 steals per game. Per 32 minutes played, he averaged 17.8 points, 9.3 rebounds, 4.0 assists, and 3.2 steals. Lincoln posted a 25-4 overall record, including 10-2 in Tri-City Athletic League play and competed in the CIF-Sac Joaquin Section 2020 Division I Boys Basketball Championship. Combined he shot better than 40 percent from the floor over the last two seasons.

His father, Calvin Byrd, is a former college basketball player and coach, most recently working at The University of the Pacific in Stockton. Byrd chose the Aztecs over ten other programs, including Washington, California, Stanford, Villanova, Saint Mary's, and Minnesota, as well

as Mountain West programs Colorado State, New Mexico, and San Jose State.

AZTECS PREDICTED TO FINISH SECOND IN PRESEASON MEDIA POLL

- San Diego State has won a Mountain West-record 14 titles in men's basketball (eight regular season & six tournament), six more that any
 other Mountain West program, and despite that winning both the regular season and tournament crowns last season, has been predicted
 to finish in second by a poll of the media that regularly cover the conference.
- SDSU has been predicted to finish either first or second in the Mountain West media's preseason poll in each of the last eight years. It is also
 the 13th time in the last 17 years that San Diego State has been picked first or second in the Mountain West's preseason poll. The Aztecs
 have garnered at least one first-place vote in the preseason poll in seven of the last eight years.
- Complete Mountain West media preseason predicted order of finish is located in the column on page 4.

BRADLEY INCLUDED ON WOODEN, NAISMITH & JERRY WEST AWARD WATCH LISTS

Senior Matt Bradley has been included on three of the most prestigious watch lists in college basketball.

On Monday it was revealed that he is one of 50 players to be included on the Naismith National Player of the Year watch list.

On Tuesday he was named one of the early favorites to earn the 2022 John R. Wooden Award Men's Player of the Year and is the first Aztecs to garner the honors recognition since Malachi Flynn appeared on the national ballot in 2020.

In 2020-21, his third and final season competing for California, Bradley was 1-of-5 players in Division I to average 18.0 point per game, while shooting at least 45.5 percent from the floor, 36.4 percent from distance, a minimum of 82.1 percent from the line, and grab 4.6 rebounds per game. Except for his rebounding average, those other statistics would have all ranked the top-5 in the Mountain West last year. In addition, the San Bernardino, Calif., native, was one of 23 players in a Power-5 conference to shoot at least 45.5 percent overall and 36.4 percent from the bonus distance in 2020-21 and would have been the only player in the Mountain West to compile those stats last season.

A 2020-21 second-team All-Pac12 performer, he scored in double figures in 21 of the 22 games in which he appeared, finishing with 15+ points 15 times, and 20+ points 11 times, including a career-high 29 points vs. Colorado (2/13). His 11 20+ point games ranked No. 2 in the Pac-12 in 2020-21.

Over a three-year, 85 game career with the Bears, he scored 1,292 points and left California as the program's No. 21 career scorer. The 2021-22 Mountain West Preseason Newcomer of the Year is one of 12 players nationally to score at least 1,290 points in the last three seasons.

Bradley is the only player in the Mountain West conference to be included on the watch list. Just under two weeks ago, Bradley was included on the Naismith Memorial Basketball Hall of Fame's initial watch list for the Jerry West

Just under two weeks ago, Bradley was included on the Naismith Memorial Basketball Hall of Fame's initial watch list for the Jerry West Shooting Guard of the Year Award, the most prestigious individual honor a collegiate shooting guard can earn.

SWEET HOME CALIFORNIA

Beginning with the Arizona State game, the Aztecs will play eight of its next 10 contests in the state of California. Here is how important that

2021-22 SAN DIEGO STATE ALPHABETICAL ROSTER

Most R	ecent Division I S	eason								
No.	Name	Pos.	Ht.	Wt.	Yr.	Exp.	PPG	RPG	APG	Hometown (High School/Previous School)
14	Cade Alger	F	6-9	190	So.	SQ	1.6	0.3	0.0	Ripon, Calif. (Ripon Christian High/Seattle University)
33	Aguek Arop	F	6-6	220	Sr.	3L	4.2	2.3	0.7	Omaha, Neb. (Omaha South High)
20	Chad Baker-Mazar	a^ G	6-7	190	So.	TR	9.5	2.9	1.1	Santo Domingo, Dominican Republic (SPIRE Academy (Ohio)/Duquesne)
21	Jared Barnett	G	6-1	145	Jr.	SQ	0.5	0.3	0.5	Los Angeles, Calif. (Westchester High)
3	Matt Bradley^	G	6-4	220	Sr.	TR	18.0	4.6	1.7	San Bernardino, Calif. (Wasatch (Utah) Academy/California)
42	Triston Broughton	G	6-4	190	So.	SQ	0.0	0.0	0.0	Ladera Ranch, Calif. (Tesoro High)
24	Tyler Broughton	G	6-4	190	So.	SQ	0.0	0.0	0.3	Ladera Ranch, Calif. (Tesoro High)
5	Lamont Butler	G	6-0	200	So.	11	4.3	1.7	1.5	Moreno Valley, Calif. (Riverside Poly High)
22	Tahirov Diabate^	F	6-9	225	*Sr.	TR	9.6	5.1	0.4	Bamako, Mali (Teikyo Nagaoka High (Niigate, Japan)/Portland)
10	Keith Dinwiddie Jr.	G	6-0	185	So.	SQ	5.1	0.3	0.4	Los Angeles, Calif. (Fairfax Senior High)
	Demarshay Johnson	ı Jr. G	6-10	210	Fr.	HS				Richmond, Calif. (Salesian College Prep)
0	Keshad Johnson	F	6-7	210	Jr.	2L	4.0	2.8	0.5	Oakland, Calif. (San Leandro High)
13	Jaedon LeDee^+	F	6-9	240	Sr.	TR	5.8	3.9	0.3	Houston, Texas (The Kindaid School/TCU)
31	Nathan Mensah	F	6-10	230	Sr.	3L	8.1	5.9	0.5	Labadi, Accra, Ghana (Findlay Prep (Nev.))
32	Derek Morhar	G	6-5	165	RFr.	HS				Calabasas, Calif. (Calabasas High)
4	Trey Pulliam	G	6-3	180	*Sr.	2L	7.3	2.4	2.7	Bryan, Texas (Consolidated High/Navarro College)
2	Adam Seiko	G	6-3	210	Sr.	3L	4.2	1.3	0.8	Boston, Mass. (Sierra Canyon High (Calif.))
23	Joshua Tomaic	F	6-9	230	*Sr.	1L	4.6	3.3	0.6	Lanzarote, Spain (Canarias Academy/University of Maryland)
25	Max Wilson ′	G	6-5	190	Fr.	HS				Vienna, Va. (Oakton High)

^ - Stats from the final full season at his previous Division I institution. * - utilizing the extra year of eligibility offered by the NCAA due to COVID-19. + - Will sit out the 2021-22 season due to NCAA transfer rules

2021-22 SAN DIEGO STATE NUMERICAL ROSTER

Most R	ecent Division I Se	ason								
No.	Name	Pos.	Ht.	Wt.	Yr.	Exp.	PPG	RPG	APG	Hometown (High School/Previous School)
0	Keshad Johnson	F	6-7	210	Jr.	2L	4.0	2.8	0.5	Oakland, Calif. (San Leandro High)
2	Adam Seiko	G	6-3	210	Sr.	3L	4.2	1.3	0.8	Boston, Mass. (Sierra Canyon High (Calif.))
3	Matt Bradley^	G	6-4	220	Sr.	TR	18.0	4.6	1.7	San Bernardino, Calif. (Wasatch (Utah) Academy/California)
4	Trey Pulliam	G	6-3	180	*Sr.	2L	7.3	2.4	2.7	Byron, Texas (Consolidated High/Navarro College)
5	Lamont Butler	G	6-0	200	So.	11	4.3	1.7	1.5	Moreno Valley, Calif. (Riverside Poly High)
10	Keith Dinwiddie	G	6-0	185	So.	SQ	5.1	0.3	0.4	Los Angeles, Calif. (Fairfax Senior High)
	Demarshay Johnson	Jr. G	6-10	210	Fr.	HS				Richmond, Calif. (Salesian College Prep)
13	Jaedon LeDee^+	F	6-9	240	Sr.	TR	5.8	3.9	0.3	Houston, Texas (The Kindaid School/TCU)
14	Cade Alger	F	6-9	190	So.	SQ	1.6	0.3	0.0	Ripon, Calif. (Ripon Christian High/Seattle University)
20	Chad Baker-Mazara	ı^ G	6-7	190	So.	TR	9.5	2.9	1.1	Santo Domingo, Dominican Republic (SPIRE Academy (Ohio)/Duquesne)
21	Jared Barnett	G	6-1	145	Jr.	SQ	0.5	0.3	0.5	Los Angeles, Calif. (Westchester High)
22	Tahirou Diabate^	F	6-9	225	*Sr.	TR	9.6	5.1	0.4	Bamako, Mali (Teikyo Nagaoka High (Niigate, Japan)/Portland)
23	Joshua Tomaic	F	6-9	230	*Sr.	1L	4.6	3.3	0.6	Lanzarote, Spain (Canarias Academy/University of Maryland)
24	Tyler Broughtón	G	6-4	190	So.	SQ	0.0	0.0	0.3	Ladera Ranch, Calif. (Tesoro High)
25	Max Wilson	G	6-5	190	Fr.	HS				Vienna, Va. (Oakton High)
31	Nathan Mensah	F	6-10	230	Sr.	3L	8.1	5.9	0.5	Labadi, Accra, Ghana (Findlay Prep (Nev.))
32	Derek Morhar	G	6-5	165	RFr.	HS				Calabasas, Calif. (Calabasas High)
33	Aguek Arop	F	6-6	220	Sr.	3L	4.2	2.3	0.7	Omaha, Neb. (Omaha South High)
42	Triston Broughton	G	6-4	190	So.	SQ	0.0	0.0	0.0	Ladera Ranch, Calif. (Tesoro High)

^ - Stats from the final full season at his previous Division I institution. * - utilizing the extra year of eligibility offered by the NCAA due to COVID-19. + - Will sit out the 2021-22 season due to NCAA transfer rules

Brian Dutcher (Minnesota, 1982), Fifth Season (23rd Season Overall at SDSU) David Velasquez (San Diego State, 2007), Ninth Season (20th Season Overall at SDSU) Chris Acker (Chaminade, 2004), Third Season (Third Season Overall at SDSU) JayDee Luster (Wyoming, 2011) First Season (First Season Overall at SDSU) Mark Fisher (Michigan, 2001), Ninth Season (20th Season Overall at SDSU) Mart Soria (San Diego State, 2002), 15th Season (22nd Season Overall at SDSU) JD Pollock (Kennesaw State, 2009), Fifth Season (Fifth Season Overall at SDSU) Michael Sohikish (San Diego State, 2019) Second Season (Sixth Season Overall at SDSU)

PRONOUNCIATIONS

Graduate Assistant:

Cade **Alger** AL-jer (like Alger Hiss)

Head Coach:

Assistant Coaches:

Assistant to the Head Coach:

Assistant A.D. - Director of Operations: Director of Player Development:

Aguek Arop uh-GWUK uh-ROPE Triston & Tyler **Broughton** BROUGHT-in **Tahirou Diabate**

Tah-HERO DEE-uh-bot-aye

Keshad Johnson KEY-shawd Nathan **Mensah** MEN-suh


tray pul

Trey Pulliam tray pull-EE-um

Adam **Seiko** SAY-ko Joshua **Tomaić** toe-MY-itch

Jaedon LeDee JAY-den Derek **Morhar** MORE-har

SDSU BROADCAST ROSTER San Diego State at Michigan | Crisler Arena | Ann Arbor, Mich. | Dec. 4, 2021



0 Keshad Johnson Forward

6-7, 210, Junior - 2L Oakland, Calif. San Leandro High PPG: 6.3 RPG: 4.0 APG: 1.0 FG%: 54.8 3FG: 0.0 FT%: 58.8



#4 Trey Pulliam Guard 6-3, 180, Senior - 2L Bryan, Texas Consolidated High/Navarro College PPG: 10.9 RPG: 2.7 APG: 3.6 FG%: 42.0 3FG%: 38.9 FT%: 57.9



#11 Demarshay Johnson Jr. Forward

6-9, 210, Freshman - HS Richmond, Calif. Salesian College Prep - RPG: PPG: - APG:

- 3FG%: FG%: - FT%:



21 Jared Barnett Guard

6-1, 165, Junior - SQ Los Angeles, Calif. Westchester High PPG: 0.0 RPG: 0.0 APG: 0.0 FG%: 00.0 3FG%: - FT%:



#31 Nathan Mensah

Forward 6-10, 230, Senior - 3L Labadi, Accra, Ghana Findley Prep (Nev.) PPG: 8.1 RPG: 7.9 APG: 0.9 FG%: 55.3 3FG%: 50.0 FT%: 50.0



Assistant Coach Dave Velasquez 9th season (206-71, 108-35 MW) **Defensive emphasis** 20th season overall at SDSU In 2002-03 was a student manager, then head manager, walk-on, scholarship athlete, director of player development and now AC



2 Adam Seiko

Guard 6-3, 210, Senior - 3L Boston, Mass. Sierra Canyon High (Calif.) PPG: 3.6 RPG: 2.2 APG: 0.4 FG%: 31.6 3FG%: 26.7 FT%:100.0

#5 Lamont Butler

Guard 6-2, 200, Sophomore - 1L Moreno Valley, Calif. **Riverside Poly High**

PPG: 9.7 RPG: 2.1 APG: 2.0 FG%: 45.8 3FG%: 47.1 FT%: 72.7


#14 Cade Alaer Forward 6-9, 190, Sophomore - SQ

Ripon, Calif. Ripon Christian High/Seattle U PPG: 0.0 RPG: 0.0 APG: 0.0

Tahirov Diabate Forward 6-9, 225, Senior - TR Bamako, Mali Teikyo Nagaoka High/Portland PPG: 2.2 RPG: 2.2 APG: 0.0 FG%: 33.3 3FG%: 00.0 FT%: 50.0

33 Aquek Arop Forward 6-6, 220, Senior - 31 Omaha, Neb. Omaha South High PPG: 4.0 RPG: 3.0 APG: 0.2 FG%: 56.3 3FG%: 50.0 FT%: 00.0

Assistant Coach Chris Acker 3rd season (58-9, 31-4 MW) Offensive emphasis 7th season as a Division 1 AC In 6 seasons as HC at Citrus College (92-9), and led Citrus to a California state title in 2008













#3

Matt Bradlev

Guard 6-4, 220, Senior - TR San Bernardino, Calif. Wasatch Academy/California

PPG: 13.0 RPG: 5.3 APG: 2.0 FG%: 40.0 3FG%: 18.2 FT%: 75.0

10 Keith Dinwiddie Jr. Guard

6-0, 185, Sophomore - SQ Los Angeles, Calif. Fairfax Senior High PPG: 4.2 RPG: 0.6 APG: 0.4 FG%: 30.8 3FG%: 27.8 FT%:100.0

20 Chad Baker-Mazara Forward 6-7, 190, Sophomore - TR Santo Domingo, Dominican Republic SPIRE Academy/Duquesne

PPG: 3.0 RPG: 1.7 APG: 0.3 FG%: 20.0 3FG%: 11.1 FT%: 90.9

23 Joshua Tomaić Forward

6-9, 230, Senior - 1L Lanzarote, Canary Islands, Spain Canarias Academy/Maryland PPG: 2.3 RPG: 1.6 APG: 0.3 FG%: 26.7 3FG%: 20.0 FT%: 75.0

Head Coach

Brian Dutcher 5th season (101-33, 53-18 MW) Honors USA Today National Coach of the Year 2x NABC Divison I District 17 Coach of the Year **IISBWA** District IX Couch of the Year 2x MW Coach of the Year Naismith Coach of the Year Finalist

Assistant Coach

JayDee Luster 1st season (5-2, 0-0 MW) **Recruiting emphasis** 6th season as a Division I AC





22

FG%: 00.0 3FG%: 00.0 FT%:

BRIAN DUTCHER

Head Coach Fifth Season • 23rd Season Overall at SDSU • Minnesota, 1982

Brian Dutcher enters his fifth season as San Diego State head coach after four years in which he led the Aztecs to four Mountain West title games, its conference-record 11th, 12th, 13th and 14th Mountain West crowns and two NCAA tournament bids. He is the only coach in the 100-year history of San Diego State men's basketball to win at least 20 games in each of his first four seasons at the helm of the program.

In the COVID-affected season of 2020-21, the Aztecs were once again the cream of the Mountain West crop posting a 23-5 record, including a 14-3 mark in league play. San Diego State won the league's regular season and tournament crowns to earn an automatic bid to the NCAA tournament, where it was a 6-seed. For the second straight year, Dutcher was named Coach of the Year of both the Mountain West and NABC Division I District 17.

The Aztecs opened the season with a win over No. 22 UCLA and just over two weeks later won at No. 23 Arizona State. The team reached the Mountain West title game for the fourth straight season and earned a measure of revenae in the championship game, defeating Utah State, 68-57, the team that had knocked them off in the previous two league title games.

In 2019-20 his squad ripped off a program-record 26 straight wins to open the season and peaked, for eight weeks, at a No. 4 ranking in both the Associated Press and USA Today Coaches top-25 polls, before finishing the regular season at No. 6. The Aztecs went 30-2 on the year, including 17-1 in Mountain West play and Dutcher earned USA Today National Coach of the Year, Mountain West Coach of the Year (in both the coaches and media polls). National Association of Basketball Coaches (NABC) Division I District 17 Coach of the Year and United States Basketball Writers Association (USBWA) District IX Coach of the Year. In addition, he was one of five finalists for the 2020 Werner Ladder Naismith Men's College Coach of the Year Award.

In program history, his team's 30 wins in 2019-20 are the third most in a season and its two defeats are the fewest. SDSU's 17 wins in conference play are the most in program history, and its one loss is the fewest in the Aztecs' Division I era and equals the fewest since 1926-27, when it moved from junior college competition to the National Association of Intercollegiate Athletics (NAIA). San Diego State opened the 2019-20 league slate with a 15-game winning streak which set a new Mountain West record.

Led by junior guard and consensus All-American Malachi Flynn, the team won the Continental Tires Las Vegas Invitational with a blow out victory over Creighton and a 16-point comeback win against Iowa in the championship game. A month later, the Aztecs handed Utah a 28-point drubbing in the Basketball Hall of Fame Classic three days after the Utes defeated then No. 6 Kentucky.

In addition to Flynn, forwards Matt Mitchell and Yanni Wetzell and guard KJ Feagin, were recognized by the MW in its postseason awards as well as numerous national outlets.

With the expected return for the postseason of forward Nathan Mensah, who had been sidelined for the final 19 games of the year, San Diego State was poised for a deep run in the NCAA Tournament. The Aztecs were projected to be either a No. 1 or No. 2 seed and some felt were a Final Four team, but the coronavirus pandemic put an end to the postseason and fans were left to wonder what could have been.

In 2017-18, his inaugural season as Aztecs head coach, Dutcher was the only Division I head coach to guide his team to the NCAA Tournament after going 22-10 in the regular season, including winning the 2018 Mountain West Tournament championship.

Dutcher, who took the helm of the program following Steve Fisher's retirement announcement on April 11, 2017, was on The Mesa for all 18 of Fisher's seasons. He held the title of associate head coach/head coach in waiting for the six years prior to his ascension to the top job and is the 15th head coach in the program's history.

Over the course of his 21 years at San Diego State, Dutcher has helped the Aztecs reach the postseason 14 times, including nine trips to the NCAA tournament, win a conference-best 12 Mountain West titles and record 15 seasons of at least 20 victories.

Since 2008-09, Dutcher and SDSU twice advanced to the NCAA Sweet 16 (2011, 2014) and NIT semifinal round (2009, 2016), won at least 25 games eight times and captured nine MW championships (six regular season, three tournament)

Dutcher arrived at San Diego State shortly after Fisher was hired on March 26, 1999. In his first year in "America's Finest City," the Aztecs won only five games, but improved upon their win total from the season before. After that, San Diego State posted a 14-14 record in 2000-01, before winning the 2002 MW Championship, earning an NCAA tournament bid. and finishina with a 21-12 record. The 2002-03 campaian saw SDSU receive an NIT invitation. which culminated in the program's first Division I postseason victory.

After helping attract the program's first McDonald's All-American to the 2002-03 squad, Dutcher assisted in securing the signatures of future starters and all-league performers Brandon Heath and Marcus Slaughter. The duo started their first two seasons on The Mesa, leading to the 2005-06 campaign that produced the school's first MW regular-season and tournament title sweep.

The Aztecs advanced to the NCAA tournament and ultimately won a then-school-record 24 games. That appearance led to a string of 10 consecutive postseason berths.

From the 2006-07 campaign through 2008-09, San Diego State registered 20 or more wins and went to three straight NITs. In 2009, the Aztecs advanced to the NIT semifinals and broke the previous school record with 26 victories. That run to the 2009 NIT semifinals was a springboard to the most successful run in SDSU basketball history. Led by future NBA first-round draft pick and two-time NBA champion Kawhi Leonard, the 2009-10 Aztecs won the MW Championship, advanced to the NCAA tournament and fell four points shy of moving on to the second round before finishing with a 25-9 record.

The NCAA experience from the 2009-10 squad proved fruitful in 2010-11, when it returned all five starters, including Leonard, and freshman Jamaal Franklin, who would turn out to be a future MW Player of the Year and NBA draft selection. With Dutcher on staff, SDSU won its first 20 aames of the year, shared the MW regular-season title. and captured the MW tournament crown. The Aztecs moved on to the NCAA tournament as a No. 2 seed and won the program's first Division I NCAA tournament game. San Diego State, which was ranked as high as No. 4 and received first-place votes at one point in the season, advanced to the Sweet 16 and fell to the eventual national champion, finishing with a school-record 34 wins, a mark that still stands today. The Aztecs' also found themselves in the final top-25 polls, ranking sixth in the AP and 11th in the USA Today Coaches Poll. Five months after SDSU's record-setting 2010-11 campaian, the University elevated Dutcher to associate head coach/head coach in waiting.

In his first season with his new title, Dutcher and the Aztecs advanced to the 2012 NCAA tournament as an at-large team and recorded 26 wins. The next season, San Diego State was again an at-large selection to the NCAA tournament, moved on to the round of 32 for the second time in three years and finished with 23 victories.

Another NCAA Sweet 16 run was in the cards in Dutcher's third season as the head coach in waiting. The Aztecs opened the campaign by winning 21 of their first 22 games, including 20 in a row at one point, and were led by seniors Xavier Thames, who would become an NBA draft pick, and Josh Davis. SDSU won the program's second outright Mountain West regular-season title and later swept through two games in Spokane, Washington, to secure its second Sweet 16 appearance in four seasons. San Diego State compiled 31 wins and finished the season ranked 13th in the AP and 12th in the Coaches after rising to as high as fifth nationally in both polls.

The 2014-15 campaign saw the Aztecs spend their fifth straight season in the top 25. In the process of winning 27 games, San Diego State grabbed its second straight MW regular-season crown and earned an at-large invitation to the NCAA tournament where they defeated St. John's in the round of 64. One season later, the Aztecs found themselves in the NIT after winning the MW by three games with a 16-2 record. Nevertheless, San Diego State won three games and qualified for the NIT national semifinals, eventually logging 28 victories.

SDSU completed the 2016-17 slate with a 19-14 record despite experiencing a rash of injuries. The 2016 Hawaiian Airlines Diamond Head Classic champions entered 2017-18 as one of 12 teams to have won at least 19 aames in 12 consecutive seasons, which was a sign of things to come in Dutcher's first year.

Dutcher's first roster as head coach featured a pair of seniors that had won multiple Mountain West titles and owned NCAA tournament experience in Trey Kell and Malik Pope.

Prior to coming to SDSU, Dutcher spent 10 seasons on Steve Fisher's bench at Michigan, where the program reached the postseason each year and participated in the NCAA Tournament eight times, including three trips to the Final Four and the championship game including a national championship in 1989.

Brian Dutcher Year-By-Year (Division | Only)

		-,	(-			- / /
		Ove	rall	Confe	erence	
Year	School (Position)	W-L	Pct.	W-L	Pct.	Postseason/Championships
10 Seasons	at Michigan (AC)	233-98	.704	111-67	.624	8 NCAAs, 10 Postseason Appearances,
						NCAA Champion (1989), NCAA Runner
						Up (1992, 93)
		Ove	rall	Confe	erence	
Year	School (Position)	W-L	Pct.	W-L	Pct.	Postseason/Championships
1999-00	SDSU (Asst. HC)	5-23	.179	0-14	.000	
2000-01	SDSU (Asst. HC)	14-14	.500	4-10	.286	
2001-02	SDSU (Asst. HC)	21-12	.636	7-7	.500	NCAA 1st round; MW Tournament
2002-03	SDSU (Asst. HC)	16-14	.533	6-8	.429	NIT second round
2003-04	SDSU (Asst. HC)	14-16	.467	5-9	.357	
2004-05	SDSU (Asst. HC)	11-18	.379	4-10	.286	
2005-06	SDSU (Asst. HC)	24-9	.727	13-3	.813	NCAA 1st Round; MW RS, Tournament
2006-07	SDSU (Asst. HC)	22-11	.667	10-6	.625	NIT 2nd Round
2007-08	SDSU (Asst. HC)	20-13	.606	9-7	.563	NIT 1st Round
2008-09	SDSU (Asst. HC)	26-10	.722	11-5	.688	NIT Semifinals
2009-10	SDSU (Asst. HC)	25-9	.735	11-5	.688	NCAA 1st Round; MW Tournament
2010-11	SDSU (Asst. HC)	34-3	.919	14-2	.875	NCAA Sweet 16; MW RS, Tournament
2011-12	SDSU (HCIW)	26-8	.765	10-4	.714	NCAA 2nd Round; MW RS
2012-13	SDSU (HCIW)	23-11	.676	9-7	.563	NCAA 3rd Round
2013-14	SDSU (HCIW)	31-5	.861	16-2	.889	NCAA Sweet 16; MW RS
2014-15	SDSU (HCIW)	27-9	.750	14-4	.778	NCAA 3rd Round; MW Co-RS
2015-16	SDSU (HCIW)	28-10	.737	16-2	.889	NIT Semifinals; MW RS

NCAA 1st Round: MW Tournament

MW Regular Season (postseason canceled) NCAA 1st Round, MW RS & Tournament

10 NCAAs, 15 Postseason Appearances

Overall Conference W-L W-L Pct. Pct. Postseason 32-Season Career Totals 332-199 .625

720-340 .679

19-14

22-11

21-13

30-2

23-5

5-2

101-33

487-242

.576

.667

.617

.966

.821

714

.754

.668

9-9

11-7

11-7

17-1

14-3

53-18

221-132 .626

.500

.611

.611 .944

.824

.746

2016-17

2017-18

2018-19

2019-20

2020-21

2021-22

4+ Seasons as HC

22 Season at SDSU

SDSU (HCIW)

SDSU (HC)

SDSU (HC)

SDSU (HC)

SDSU (HC)

SDSU (HC)

18 NCAAs, 25 Postseason Appearances

n		
ч	010	1
		L

I VIIII J	
Season	10 vs. Arizona State (11/18/21)
Career	15 vs. Wyoming (1/30/21)

Rebounds

7 vs. UT Arlington (11/20/21) Season 13 vs. San Jose State (2/8/21) Career

Assists

3 vs. UT Arlington (11/20/21) Season Career 3 vs. UT Arlington (11/20/21) 3 at Air Force (1/24/21)

Field Goals

Season	4 vs. Long Beach State (11/30/21)
	4 vs. Arizona State (11/18/21)
Career	6 vs. Wvoming (1/30/21)

Field Goals Attempted

Season	6 vs. Long Beach State (11/30/21)
	6 vs. Arizona State (11/18/21)
Career	12 vs. Texas Southern (11/5/19)

Three-Point Field Goals

Season 3 vs. UC Irvine (11/27/20) Career

Three-Point FG Attempted

Season 2 vs. Arizona State (11/18/21) 1) 7 vs. Texas Southern (11/5/19) Career

Free Throws

Season	4 vs. UT Arlington (11/20/21)	
Career	4 vs UT Arlington (11/20/21)	

Free Throws Attempted

Season	4 vs. UT Arlington (11/20/21)
Career	5 vs. Pepperdine (12/6/20)

Steals


2 vs. Long Beach State (11/30/21) Season Career 3 vs. Texas Southern (11/5/19)

Blocked Shots

Season	1 vs. UT Arlington (11/20/21)
	1 vs. Arizona State (11/18/21)
Career	2 vs. Saint Mary's (12/22/20)

Minutes Played

Season	25:	0 vs. UT Arlington (11/20/21)
Career	25:1	0 vs. UT Arlington (11/20/21)



Quick Hits

٠

• KESHAD JOHNSON

FORWARD • 6-7 • 210 • JUNIOR - 2L OAKLAND, CALIF. (SAN LEANDRO HIGH)

• In 2020-21, averaged 11.8 pts., 10.7 rebs., 2.0 assists, 1.6 blocks per 40 minutes played.

Has played in 24 consecutive games, the longest streak of his collegiate career.

Progressively increased his statistics in each of his three seasons.

(KEY-shawd)

2021-22 GAME-BY-GAME STATISTICS

 In 2020-21, averaged 11.8 pts., 10.7 rebs., 2.0 assists, 1.6 blocks per 40 minutes played. 	-					0.1.11					
Has earned a starting role in his junior campaign.	Opponent	GS	MP	FG	3FG		O-D-R	PF	TP	A TO	S B
	UC RIVERSIDE	*	18	2-4	0-1	0-3	2-0-2	2	4	0 2	1 0
 A tremendous jumper whose game is played above the rim. 	<u>at Brigham Young</u>	*	19	1-4	0-1	1-2	2-4-6	1	3	0 3	0 0
• A four-star prospect (ESPN) and one of the top-25 high school players in the state of California in	ARIZONA STATE	*	23	4-6	0-2	2-2	1-2-3	3	10	2 1	1 1
his senior season.	UT ARLINGTON	*	25	2-4	0-0		2-5-7	2	8	3 0	0 1
	vs. Georgetown	*	20	3-4	0-0		0-4-4	2	8	0 1	0 0
	<u>vs. Southern California</u>	*	22	1-3	• •	1-3	1-2-3	1	3	1 0	0 0
<u>Season Highlights</u>	LONG BEACH STATE	*	18	4-6	0-0	0-0	0-3-3	4	8	1 1	2 0
 Made the first start of his career vs. UC Riverside (11/9), his 43rd game as an Aztec. 	at Michigan										
	CAL STATE FULLERTON										
 Grabbed a season-best 6 rebounds at Brigham Young (11/12). 	<u>vs. Saint Mary's</u>										
• Enjoyed his best college game with 10 pts (4-of-6 FG), 2 asst, 1 steal & 1 block vs. Arizona State	UC SAN DIEGO										
(11/18).	SAN DIEGO CHRISTIAN										
	<u>at UNLV</u>										
 Led the team w/7 rebs & recorded career-highs in minutes (25:10), assists (4) and free throws 	FRESNO STATE										
(4) vs. UT Arlington (11/20)	NEVADA										
 Against Georgetown (11/25) scored 8 pts & combined w/ his 18 points in the previous two 	at Wyoming										
	at New Mexico										
games, it marked the second highest three game scoring stretch of his career. (He scored 29	UNLV										
points in the three games between Jan. 28-to-Feb. 8 in the 2020-21 season).	BOISE STATE										
 Produced season bests w/ two steals and four field goals vs. Long Beach State (11/30). 	<u>at Utah State</u>										
• Troubled season besis w/ two stears and tool field godis vs. Long beach state (11/ 50).	NEW MEXICO										
	at Colorado State										
Trending	<u>at San Jose State</u>										
`	AIR FORCE										
• In two career games versus top-25 competition, is shooting .400, averaging 3.0 rebounds & 1.5	UTAH STATE										
assists.	at Fresno State										
- In such (such a) and a success of a state of 7 scheme is 1.4 such as 1.2 blocks are 40 scienters	at Boise State										
• In road/neutral games, averages 9.5 points, 9.7 rebounds, 1.4 assists & 1.2 blocks per 40 minutes	SAN JOSE STATE										
played.	COLORADO STATE										
	at Nevada										
 Has played in 24 consecutive games, the longest streak of his collegigate career. 											

MISCELLANEOUS STATS/SAN DIEGO STATE RECORD

2021-2	22 Season		Career	
Category	Games	SDSU W/L	Games	SDSU W/L
Double-Figure Scoring	1	1-0	3	3-0
15-Point Games	0	0-0	1	1-0
Double-Figure Rebounding	0	0-0	2	2-0
Led SDSU in Scoring	0	0-0	0	0-0
Led SDSU in Rebounding	1	1-0	5	4-1
Led SDSU in Assists	0	0-0	0	0-0
Multiple Steals	1	1-0	4	4-0
One Turnover or Less	5	4-1	44	38-6

Consecutive Games	Current	Long
Consecutive Games Played	24	24*
Scoring A Point	15	15*
One Turnover or Less	5	27
One Turnover or Less * - Denotes an active streak	5	

IOHNSON CARFER STATISTICS

		WILFEL AI	ALLALING	,															
Year	G-GS	MinAvg.	FG-FGA	Pct.	3P-3PA	Pct.	FT-FTA	Pct.	OR	DR	Reb	Avg.	PF-D	AT	TO	BS	ST	Pts	Avg.
19-20	18-0	107-5.9	12-34	.353	4-18	.222	6-16	.375	12	18	30	1.7	12-0	4	8	1	5	34	1.9
20-21	24-0	321-13.4	33-73	.452	7-21	.333	22-40	.550	25	61	86	3.6	26-1	16	12	13	6	95	4.0
21-22	7-7	143-20.4	17-31	.548	0-5	.000	10-17	.588	8	20	28	4.0	15-0	7	8	2	4	44	6.3
TOTAL	49-7	571-11.7	62-138	.449	11-44	.250	38-73	.521	45	99	144	2.9	53-1	27	28	16	15	173	3.5

r units	
Season	6 vs. Arizona State (11/18/21)
Career	14 at Air Force (1/22/21)
Reboun	ds

Season	4 vs. UC Riverside (11/9/21)
Career	5 vs. Boise State (2/25/21)
	5 vs. Saint Mary's (12/22/20)
	5 vs. CS Dominguez Hills (12/12/13

Assists

Season	1 at Brigham Young (11/12/21)
	1 vs. UC Riverside (11/9/21)
Career	5 vs. San Jose State (2/8/21)
	5 at Air Force (1/22/21)

Field Goal

Season	2 vs. Georgetown (11/25/21)
	2 vs. Arizona State (11/18/21)
	2 at Brigham Young (11/12/21)
Career	5 at Air Force (1/22/21)

Field Goals Attempted

7 at Brigham Young (11/12/21) Season Career 8 vs. Wyoming (1/28/21)

Three-Point Field Goals

2 vs. Arizona State (11/18/21) Season Career 4 at Air Force (1/22/21) 4 vs. Colorado State (1/2/21)

Three-Point FG Attempted

5 at Brigham Young (11/12/21) Season 6 at Air Force (1/22/21) Career 6 vs. Colorado State (1/2/21)

Free Throws

2 vs. UT Arlington (11/20/21) Season Career 6 vs. Pepperdine (12/6/20)

Free Throws Attempted

Season	2 vs. UT Arlington (11/20/21)
Career	8 vs. Pepperdine (12/6/20)
Steals	

Season 1 vs. Georgetown (11/25/21) 1 vs. Arizona State (11/18/21) 1 at Brigham Young (11/12/21) 3 vs. Jackson State (11/27/18) Career

Blocked Shots

Season 1 at New Mexico (2/5/19) Career 1 at San Jose State (2/2/19)

Minutes Played

30:14 at Brigham Young (11/12/21) Season 32:26 vs. Nevada (1/9/21) Career

One of the team's top on-ball defenders.

Can play both point and shooting guard.

After redshirting in 2017-18, has appeared in 93-of-98 games.

percent) have come from beyond the three-point line.

65-of-85 career buckets (76.4 percent) have been from distance and 184-of-222 shots (82.9

Entering 2021-22 has averaged 1.5:1 assist-to-turnover ratio and 1.48 turnovers per 40 minutes

In 5 games, averaged 13.0 points (.488 FG%, .469 3FG% & 1.000 FT%), 3.4 rebounds, 2.5 assists

& 1.2 steals while competing for the Ugandan National Team in AfroBasket 2021.

Made a pair of threes and totaled a season-best 6 points vs. Arizona State (11/18).

• Appeared in 27 games and earned the first start of his career vs. Colorado State (1/2). Averaged career-bests of 4.2 points and 2.0 rebounds in 20.1 minutes per game.

Hit a career-high 26 3-pointers & had seven games in which he hit multiple threes.

A team high 71.4 percent of his field goals were from the bonus distance (20-of-28).

Has committed one or fewer turnovers in 83-of-93 (89.2 percent) career games.

• Appeared in 29 games off the bench, including a career-high 23 straight from Nov. 22-to-Feb. 22.

Scored 13 points off the bench, a 4.3 point average, in the three games (most points off the

bench for SDSU) at the Maui Jim Maui Invitational (MJMI), including going 3-for-5 (.600) from

For his career, he averages 1.4 turnovers per 40 minutes played & has a better than 1.5:1 assist

Missed the last two games due to a leg injury. It is the first time in his 93 game career that he has

Grabbed four rebounds in the season opener vs. UC Riverside (11/9).

Scored his first points (5) of the season at Brigham Young (11/12).

Set career-highs with 14 pts and five assists at Air Force (1/22).

Opened the season with 22 straight games with one turnover of less.

Played at least 10 minutes in 22-of-32 games in which he appeared.

Quick Hits

played.

Season Highlights

As a Junior in 2020-21

As a Sophomore in 2019-20

three-point range.

to turnover ratio.

missed consecutive games.

As a Freshman (2017-18) • Utilized his redshirt season.

As a Redshirt Freshman in 2018-19

•

.

•

٠

•

.

.

•

.

•

•

•

Trending

•

2 • ADAM SEIKO

$GUARD \bullet 6-3 \bullet 210 \bullet SENIOR - 3L$ BOSTON, MASS. (SIERRA CANYON HIGH (CALIF.))



2021-22 GAME-BY-GAME STATISTICS

	Opponent	GS	MP	FG	3FG	FT	O-D-R	PF	TP	A	TO	S	B
	UC RIVERSIDE	*	29	0-2	0-2	0-0	0-4-4	1	0	1	1	0	0
	<u>at Brigham Young</u>	*	30	2-7	1-5	0-0	0-3-3	1	5	1	0	1	0
	ARIZONA STATE		22	2-4	2-4	0-0	0-1-1	1	6	0	0	1	0
	UT ARLINGTON		16	0-4	0-3	2-2	0-1-1	0	2	0	0	0	0
	vs. Georgetown		10	2-2	1-1	0-0	0-2-2	1	5	0	0	1	0
5	vs. Southern California		INJ										
	LONG BEACH STATE		INJ										
	at Michigan												
'	CAL STATE FULLERTON												
	vs. Saint Mary's												
	UC SAN DIEGO												
	SAN DIEGO CHRISTIAN												
	at UNLV												
	FRESNO STATE												
	NEVADA												
	at Wyoming												
	at New Mexico												
	UNLV												
	BOISE STATE												
	at Utah State												
	NEW MEXICO												
	at Colorado State												
	at San Jose State												
	AIR FORCE												
	UTAH STATE												
	at Fresno State												
	at Boise State												
	SAN JOSE STATE												
	COLORADO STATE												
	at Nevada												

Made his collegiate debut vs. Arkansas-Pine Bluff on Nov. 6, 2018, scoring two points in 11 minutes. MISCELLANEOUS STATS/SAN DIEGO STATE RECORD

2021-	22 Season		Career	
	Games	SDSU W/L	Games	SDSU W/L
Double-Figure Scoring	0	0-0	3	2-1
15-Point Games	0	0-0	0	0-0
Led SDSU in Scoring	0	0-0	0	0-0
Led SDSU in Rebounding	0	0-0	0	0-0
Led SDSU in Assists	0	0-0	2	1-1
Multiple Steals	0	0-0	7	6-1
One Turnover or Less	5	4-1	82	64-18

Consecutive Games	Current	Long
Consecutive Games Played	36	36*
Scoring A Point	4	9
One Turnover or Less	13	22
* - Denotes an active streak		

IN THE SDSU RECORD BOOK

CINC		СГА	COL	ī.
SING	LC	DE#	SON	L
	_			-

10	
<u>Victories</u>	
No. 29 - 27 (2019-20)	

CEIKO CADEED CTATICTICC

JEIN	J CAN	<u>eer Jiaiij</u>																	
Year	G-GS	MinAvg.	FG-FGA	Pct.	3P-3PA	Pct.	FT-FTA	Pct.	OR	DR	Reb	Avg.	PF-D	AT	TO	BS	ST	Pts	Avg.
18-19	32-0	389-12.2	17-40	.425	14-33	.424	21-28	.750	3	28	31	1.0	27-0	20	19	1	9	69	2.2
19-20	29-0	359-12.4	28-65	.431	20-54	.370	7-9	.778	4	26	30	1.0	27-0	16	10	0	10	83	2.9
20-21	27-7	542-20.1	34-98	.347	27-82	.329	18-23	.783	6	48	54	2.0	39-0	37	19	0	15	113	4.2
<u>21-22</u>	5-2	108-21.6	6-19	.316	4-15	.267	2-2	1.000	0	11	11	2.2	4-0	2	1	0	3	18	3.6
TOTAL	93-9	1.398-15.0	85-222	.383	65-184	.353	48-62	.774	13	113	126	1.4	97-0	75	49	1	37	283	3.0

SFASON/CARFFR HIGHS

Points

Season	23 vs. UC Riverside (11/9/21)
Career	29 vs. Colorado (2/13/21)*

Rebounds

Sea	son	8 vs. Arizona State (11/18/21)
Car	eer	10 at Arizona State (1/28/21)*
		10 vs. Washington State (1/9/20)
		10 at Arizona State (2/24/19)*

Acciete

Season	3 vs. Georgetown (11/25/21)
	3 vs. UT Arlington (11/20/21)
Career	6 vs. Stanford (3/10/21)*
	6 vs. Washington State (3/2/19)*
	6 vs. Stanford (2/3/19)*

Field Goals

Season	8 vs. UC Riverside (11/9/21)
Career	10 vs. Washington State (1/9/20)*

Field Goals Attempted

Season	16 vs. Georgetown (11/25/21)
Career	21 vs. Arizona State (12/3/20)*

Three-Point Field Goals

Season	2 vs. UT Arlington (11/20/21)
Career	5 vs. Stanford (2/4/21)*
	5 at Arizona (1/30/21)*
	5 vs. Colorado (2/27/20)*
	5 vs. Pepperdine (11/5/19)*
	5 at Arizona State (2/24/19)*

Three-Point FG Attempted

5 vs. Georgetown (11/25/21)
5 vs. UT Arlington (11/20/21)
9 vs. Arizona State (12/3/20)*
9 at UCLA (1/19/20)*

Free Throws

Season	7 vs. UT Arlington (11/20/21)
	7 vs. UC Riverside (11/9/21)
Career	11 vs. Texas (11/22/19)*

Free Throws Attempted

Season	10 vs. Arizona State (11/18/21)
Career	11 at Washington (2/20/21)*
	11 at Arizona State (1/28/21)*
	11 at Oregon State (11/25/20)*
	11 vs Harvard (12/29/19)*
	11 vs. Texas (11/22/19)*

Steals

2 vs. Arizona State (11/18/21) Season Career 4 vs. Colorado (3/13/19)*

Blocked Shots

Season	1 vs. Georgetown (11/25/21)
	1 vs. UC Riverside (11/9/21)
Career	2 vs. San Francisco (12/5/18)*
	2 at Saint Mary's (12/1/18)*

Minutes Played

Season	33:16 vs. UT Arlington (11/20/21)
Career	42 vs. Washington (2/27/20)*

*-at California



MATT BRADLEY 3

 $GUARD \bullet 6-4 \bullet 220 \bullet SENIOR - TR$ SAN BERNARDINO, CALIF. (WASATCH ACADEMY (UTAH)/CALIFORNIA)

2020-21 - Second-Team All-Pac-12 2019-20 - Second-Team All-Pac-12, two-time Pac-12 Player of the Week

Rankings

- NCAA No. 107 Free Throw Attempts (36), No. 110 Free Throws Made (27), No. 278 Free Throw Percentage (.750). No. 314 - Defensive Rebounds per Game (4.57)
- MW No. 12 Free throw Percentage (.750), No. 13 Defensive Rebounds (4.57) , No. 15 -• Rebounds (5.3/q), No. 16 - Scoring (13.0/q)

Quick Hits

- In 2020-21, was 1-of-5 players in Division I to average 18.0 points per game, while shooting at least .455 from the field. .364 from the bonus distance, a minimum of .821 from the line, and grabbing 4.6 rebounds per game.
- 1,292 pts. in 85 career games entering 2021-22 (1-of 12 players nationally to score at least 1,290 points in the last three seasons) & left Cal as the No. 21 career scorer.
 - Included on the Wooden, Naismith & Jerry West Shooting Guard Award watch lists.
- A physical nightmare to guard...too strong for most guards and fast for most forwards.

Season Highlights

•

- Led the Aztecs w/23 points vs. UC Riverside (11/9) the most in an Aztec debut since Jerome Habel scored 23 points vs. California on Nov. 18, 2006.
- vs. UC Riverside, did not attempt a 3-pointer in a game for just the 10th time in his college career and just the second time since his freshman year (2018-19).
- Grabbed a season high 8 rebounds vs. Arizona State (11/18).
- Matched a season-best with 7 FTs and hit his first two 3-pointers vs. UT Arlington (11/20).
- Matched season bests w/ 3 assists & 1 block vs. Georgetown (11/25). •
- Had 10 of the Aztecs first 12 points vs. Long Beach State (11/30). •

As a Junior at California (2020-21 Season)

Pac-12 Rankings: No. 3 in scoring, No. 8 in free throw percentage, No. 9 in 3-point field goals, No. 24 in 3-point field goal percentage

NCAA Rankings (top-200): No. 66 in points per game, No. 78 in free throws, No. 114 in free throw MISCELLANEOUS STATS/CSUN & SAN DIEGO STATE RECORD percentage, No. 115 in free throw attempts, No. 145 in points, No. 198 in field goal percentage

As a Sophomore at California (2019-20 Season)

Pac-12 Rankings: No. 2 in free throw percentage, No. 5 in scoring, No. 7 in 3-point field goals, No. 8 in minutes, No. 10 in 3-point field goal percentage

NCAA Rankings (top-200): No. 81 in points, No. 84 in free throws, No. 98 in points per game, No. 115 in field goal attempts, No. 144 in field goals, No. 161 in free throw attempts, No. 162 in minutes, No. 169 in 3-point field goals, No. 195 in field goal percentage

As a Freshman at California (2018-19 Season)

Pac-12 Rankings: No. 1 in 3-point field goal percentage, No. 10 in free throw percentage

Trending

- In 11 career games vs. top 25 competition, is shooting .421 (53-of-126) and averaging 15.5 points, 4.5 rebounds and 1.5 assists. •
 - In 46 road/neutral games in his career, has averaged 13.6 points, 4.3 rebounds & 1.4 assists.
- In the last 56 games (20-36 record) has reached double figures 52 times, but as an Aztecs has done it five times (5-0 record) in seven games. •
 - Hit the first 3-pointers of the season vs. UT Arlington (11/20); that halted a streak of three consecutive games without at least one made shot from the bonus distance, the longest
- of his career. Is one of 10 players in the MW who has gone at least 5-of-5 from the line in a game (was 7-of-7 vs. UT Arlington) •
- Has scored in double figures in 5-of-7 contests, which leads the team.

BRAD	BRADLEY CAREER STATISTICS *- at California																		
Year	G-GS	MinAvg.	FG-FGA	Pct.	3P-3PA	Pct.	FT-FTA	Pct.	OR	DR	Reb	Avg.	PF-D	AT	TO	BS	ST	Pts	Avg.
18-19*	31-19	880-28.0	108-263	.412	50-106	.472	68-86	.763	28	84	112	3.4	84-2	63	58	11	27	334	10.8
19-20*	32-30	1065-33.2	181-414	.437	66-172	.384	131-151	.868	22	136	158	4.9	89-3	49	75	7	15	559	17.5
20-21*	22-19	666-30.2	130-286	.455	40-110	.364	96-117	.821	23	79	102	4.6	59-2	37	61	4	8	396	18.0
<u>21-22</u>	7-7	199-28.6	30-75	.400	4-22	.182	27-36	.750	5	32	37	5.3	20-0	14	16	2	4	91	13.0
TOTAL	92-75	2,810-30.5	449-1,038	.433	160-410	.390	322-390	.826	78	331	409	4.4	252-7	163	210	24	54	1,380	15.0

2021-22 GAME-BY-GAME STATISTICS

	2021	~~ \			0/111							
Opponent	GS	MP	FG	3FG	FT	O-D-R	PF	TP	A	TO	s	B
UC RIVERSIDE	*	33	8-13	0-0	7-9	1-1-2	1	23	1	3	1	1
at Brigham Young	*	23	4-11	0-2	0-0	2-1-3	3	8	2	2	0	0
ARIZONA STATE	*	30	3-11	0-4	6-10	1-7-8	3	12	1	1	2	0
UT ARLINGTON	*	33	3-9	2-5	7-7	1-5-6	3	15	3	2	0	0
vs. Georgetown	*	31	7-16	1-5	3-5	0-7-7	2	18	3	4	0	1
vs. Southern California	*	24	1-7	0-4	1.1	0-4-4	4	3	2	1	0	0
LONG BEACH STATE	*	25	4-8	1-2	3-4	0-7-7	4	12	2	3	1	0
<u>at Michigan</u>												
CAL STATE FULLERTON												
<u>vs. Saint Mary's</u>												
UC SAN DIEGO												
SAN DIEGO CHRISTIAN												
<u>at UNLV</u>												
FRESNO STATE												
NEVADA												
at Wyoming												
at New Mexico												
UNLV												
BOISE STATE												
<u>at Utah State</u>												
NEW MEXICO												
at Colorado State												
<u>at San Jose State</u>												
AIR FORCE												
UTAH STATE												
at Fresno State												
at Boise State												
SAN JOSE STATE												
COLORADO STATE												
at Nevada												

	2021-	22 Season		Career	
	Category	Games	SDSU W/L	Games	SDSU/Cal W/L
	Double-Figure Scoring	5	5-0	76	30-46
2	15-Point Games	3	3-0	46	21-25
	Led SDSU in Scoring	3	3-0	48	18-30
	Led SDSU in Rebounding	1	1-0	14	6-8
	Led SDSU in Assists	2	1-1	17	8-9
	Multiple Three-Pointers	1	1-0	49	19-30
	One Turnover or Less	2	1-1	32	9-23

Consecutive Games	Current	Long
Consecutive Games Played	20	70
Without Fouling Out	7	24
Scoring A Point	73	73*
At Least One Three-Pointer	1	20

I UIIII S	
Season	16 vs. Long Beach State (11/30/21)
Career	18 vs. Boise State (2/25/21)
	18 at Fresno State (2/18/21)
	18 at UNLV (1/26/20)

Rebounds

Season	6 vs. Arizona State (11/18/21)
Career	6 vs. Arizona State (11/18/21)

Accists

Season	8 vs. Georgetown (11/25/21)
Career	8 vs. Georgetown (11/25/21)
	8 at UNLV (3/3/21)

Field Goal

Season	7 vs. Long Beach State (11/30/21)
	7 vs. UC Riverside (11/9/21)
Career	8 at Fresno State (2/18/21)

Field Goals Attempted

Season	16 vs. UC Riverside (11/9/21)
Career	16 vs. UC Riverside (11/9/21)

Three-Point Field Goals

2 vs. UT Arlington (11/20/21) Season Career 2 vs. UT Arlington (11/20/21) 2 vs. Boise State (2/25/21) 2 at Fresno State (2/18/21) 2 at UNLV (1/26/20)

Three-Point FG Attempted

Season	6 at Brigham Young (11/12/21)
Career	6 at Brigham Young (11/12/21)

Free Throws

5 vs. UT Arlington (11/20/21) Season Career 5 vs. UT Arlington (11/20/21)

Free Throws Attempted

Season	5 vs. UT Arlington (11/20/21)
Career	6 at UNLV (1/26/20)

Steals

Season	2 vs. Long Beach State (11/30/21)
Career	4 vs. St. Katherine (12/2/20)

Blocked Shots

1 vs. Georgetown (11/25/21) Season 1 vs. Georgetown (11/25/21) Career 1 vs. Boise State (1/11/20) 1 vs. San Diego Christian (12/18/19)

Minutes Played

35:55 at Brigham Young (11/12/21) Season 35:55 at Brigham Young (11/12/21) Career

4 TREY PULLIAM

GUARD ● 6-3 ● 180 ● SENIOR - 2L BRYAN, TEXAS (CONSOLIDATED HIGH/NAVARRO COLLEGE)

2020-21 - Honorable Mention All-Mountain West

Rankings

- NCAA No. 71- Assists-to-Turnover Ratio (2.50:1), No. 221 Assists per Game (3.6), No. 221 -• Total Assists (25), No. 298 - Minutes per Game (31:38)
- MW No. T-3 Assist-to-Turnover Ratio (2.50:1), No. 8 Assists (3.57/g), No. 12 Steals (1.14/g), No. 15 - Minutes (31.63/g)

Quick Hits

- Can play both point and shooting guard & scores from all three levels. ٠
- Among players who began their DI career in 2019-20 and are still competing at the start of this season, his 53 victories and .883 winning percentage (53-7) in his first two seasons rank 2nd in the NCAA and his 159 assists are tops among the group.
 - Competed at Navarro College (Corsicana, Texas) for two seasons where he averaged 11.6 points, 4.9 assists and 3.6 rebounds in 58 games.
- Reached the NJCAA Division I Region XIV championship game in 2018-19. •
- Finished his Navarro career ranked second in assists (283), fifth in steals (101) and 11th in scoring (671).

Season Highlights

- Scored 15 pts in the season opener vs. UC Riverside (11/9). •
- In a career-high 35:55, he scored 12 points at Brigham Young (11/2) and it was the first time in his major college career the team lost when he reached double digits (8-1). •
 - Snatched a career-best six rebs. vs. Arizona State (11/18).
- Against UT Arlington (11/20) was 5-of-5 from the line, the first time in his major college career he had been perfect from the line w/ more than two attempts in a game & the 5 makes are a career-high.
- Recorded a season-high 16 points on 7-of-9 from the field, including 1-of-1 from the bonus distance and 1-of-2 from the line.

As a Senior (2020-21)

MW Rankings: 1st in assist-to-turnover ratio, 5th in steals, 6th in assists NCAA Rankings: 43rd assist-to-turnover ratio, 102nd in steals, 117th in assists, 220th in assists per game, 225th in steals per game

As a Junior (2019-20)

- Made his major college debut vs. Texas Southern (11/5).
- Appeared in all 32 games as a reserve; one of six players who appeared in every contest. • • Scored a season-high 18 points on 6-of-6 shooting from the floor at UNLV (1/26), becoming the fifth player in the Dutcher/Fisher era, and first since Zylan Cheatham (vs. Savannah State, 11-28-16), to score at least 18 points without missed a shot from the field (previous four players: Cheatham, Aerick Sanders, Kyle Spain and Billy White).

Trendina

- For his career (67 games) has a 2.3:1 assist-to-turnover ratio.
- In his last 18 games, has averaged 10.6 points, 3.9 assists, 2.9 rebounds compared to 4.0 points, 2.3 assists and rebounds in his first 49 games as an Aztec.
- Has scored in double figures in nine of his last 12 and 10 of his last 16 games. •
- Scored in double figures in back-to-back games to open the season. It was just the third time in his major college career that he has done it.
- Has played in every game of his major college career and has started in each of the last 35 games.

(tray PULL-ee-um)

2021-22 GAME-BY-GAME STATISTICS FG 3FG FT O-D-R PF MP Opponent TP A TO UC RIVERSIDE 31 7-16 1-3 0-0 1-3-4 3 15 at Brigham Young 36 5-14 1-6 1-2 0-3-3 12 ARIZONA STATE 1-5 0-1 2-4 0-6-6 31 UT ARLINGTON 31 2-6 2-2 5-5 0-1-1 11 - 4 3-9 1-3 0-2 0-1-1 vs. Georgetown 35 vs. Southern California 34 4-10 1-2 2-4 0-3-3 11 LONG BEACH STATE 24 7-9 1-1 1-2 0-1-1 16 <u>at Michigan</u> CAL STATE FULLERTON vs. Saint Mary's UC SAN DIEGO SAN DIEGO CHRISTIAN at UNLV FRESNO STATE NEVADA at Wyoming <u>at New Mexico</u> UNLV BOISE STATE at Utah State NEW MEXICO at Colorado State at San Jose State AIR FORCE UTAH STATE at Fresno State at Boise State SAN JOSE STATE **COLORADO STATE** at Nevada

MISCELLANEOUS STATS/SAN DIEGO STATE RECORD

2021-2	22 Season		Career	
Category	Games	SDSU W/L	Games	SDSU W/L
Double-Figure Scoring	5	3-2	13	11-2
15-Point Games	2	2-0	6	6-0
Led SDSU in Scoring	2	1-1	2	1-1
Led SDSU in Rebounding	0	0-1	1	0-1
Led SDSU in Assists	4	3-1	24	18-6
Multiple Steals	2	2-0	16	14-2
One Turnover or Less	4	3-1	47	40-7

Consecutive Games	Current	Long
Consecutive Games Played	67	67*
Scoring A Point	21	21*
One Turnover or Less	-	8
* - Denotes an active streak		

IN THF	SDSU	RECORD	BOOK
IN THE	2020	NECOND	DOOK

SINGLE SEASON	
Victories	
11 11 00 (0010 00)	

No. 11 - 30 (2019-20)

PULLIAM CAREER STATISTICS

Year	G-GS	MinAvg.	FG-FGA	Pct.	3P-3PA	Pct.	FT-FTA	Pct.	OR	DR	Reb	Avg.	PF-D	AT	TO	BS	ST	Pts	Avg.
19-20	32-0	561-17.5	43-98	.439	7-21	.333	14-22	.636	12	48	60	1.9	42-1	60	28	2	19	107	3.3
20-21	28-28	730-26.1	85-207	.411	13-48	.271	20-30	.667	15	70	85	3.0	55-0	99	42	0	39	203	7.3
<u>21-22</u>	7-7	222-31.7	29-69	.420	7-18	.389	11-19	.579	1	18	19	2.7	21-0	25	10	1	8	76	10.9
TOTAL	67-35	1,513-22.6	157-374	.420	27-87	.310	45-71	.634	28	136	164	2.4	118-1	184	80	3	66	386	5.8

-		
P	oin	ł
	UIII	L

Season	16 vs. Georgetown (11/25/21)
Career	16 vs. Georgetown (11/25/21)

Rebounds

RCDOOR	MJ
Season	4 vs. UT Arlington (11/20/21)
Career	5 vs. San Jose State (2/10/21)
	5 vs. San Jose State (2/8/21)

Assist

MJJJJJJ	
Season	3 vs. Long Beach State (11/30/21)
	3 vs. Georgetown (11/25/21)
	3 vs. UT Arlington (11/20/21)
	3 vs. Arizona State (11/18/21)
Career	6 vs. Wyoming (1/28/21)

Field Goals

	, and
Season	6 vs. Georgetown (11/25/21)
Career	6 vs. Georgetown (11/25/21)
	6 at Utah State (1/16/21)

Field Goals Attempted

Season14 vs. Southern California (11/26/21)Career10 vs. Arizona State (11/18/21)

Three-Point Field Goals

Season	3 vs. Georgetown (11/25/21)
Career	3 vs. Georgetown (11/25/21)

Three-Point FG Attempted

Season	6 vs. Arizona State (11/18/21)

Career 6 vs. Arizona State (11/18/21)

Free Throws

Season	5 vs. UC Riverside (11/9/12)
Career	5 vs. UC Riverside (11/9/12)
	5 vs. Nevada (3/12/21)

Free Throws Attempted

Season	6 vs. Arizona State (11/18/21)
	6 vs. UC Riverside (11/9/12)
Career	7 vs. Nevada (3/12/21)
	7 at Fresno State (2/20/21)

<u>Steals</u>

Season	3 vs. Long Beach State (11/30/21)
	3 vs. Georgetown (11/25/21)
	3 vs. UT Arlington (11/20/21)
Career	5 at Utah State (1/16/21)

Blocked Shots

 Season
 1 vs. Long Beach State (11/30/21)

 Career
 1 vs. Long Beach State (11/30/21)

 1 vs. Pepperdine (12/6/20)

Minutes Played

 Season
 34:50 vs. Southern California (11/26/21)

 Career
 30:00 vs. UT Arlington (11/20/21)



5 • LAMONT BUTLER

GUARD • 6-2 • 200 • SOPHOMORE - 1L MORENO VALLEY, CALIF. (RIVERSIDE POLY HIGH)

2020-21 - Mountain West Scholar-Athlete, Academic All-Mountain West 2021-22 - Paycom Wooden Legacy All-Tournament Team

<u>Rankings</u>

NCAA - No. 81 - Steals per Game (2.00), No. 89 - Total Steals (14)
 MW - No. T-3 - Steals (2.00/a)

• <u>INLVV</u> - INO. 1-3 - Steals (2.

Quick Hits

- A physical point guard, who is equally comfortable getting to the rim, shooting from midrange or dishing the ball to his teammates.
- Rated a four-star recruit by ESPN and three-star talent by Rivals.com and 247Sports.com.
- Named one of the class of 2020's top-50 point guards nationally by ESPN (No. 30).
- Passed NBA Hall of Famer Reggie Miller as Poly's all-time leading scorer with more than 1,800-career points, shooting .432 (642-of-1,485) from the floor, with 559 assists and 271 steals.
- Earned inclusion on the Paycom Wooden Legacy all-tournament team where he averaged 12.5 points, 2.5 rebounds, 2.0 assists & had a 4.0:1 assist to turnover ratio.

<u>Season Highlights</u>

- Equaled a career-high 5 FTs in the season-opener vs. UC Riverside (11/9).
- Scored a career-best 14 points vs. Arizona State (11/18), including a career-high 2 threes & 5 FTs in 28:50.
 - Played a career-high 30:00 & led the team w/ 3 steals vs. UT Arlington (11/20).
- Scored a career-best 16 points (6-of-6 FG & 3-of-3 3FG) vs. Georgetown in the semifinal of the
 Paycom Wooden Legacy (the first SDSU player in 26 seasons to post a perfect night shooting
 from the field with at least six field goal attempts and at least three three-point field goal
 attempts).
 - Against Long Beach State reached double figure scoring for the third time this year (3-0) & eighth time as an Aztec (7-1).

As a Freshman (2020-21 Season)

- Is the only player to compile at least 13 points & five steals off the bench (at Utah State on 1/16) for SDSU, regardless of class, in the last 25 years.
- Combine his 13 pts & 5 steals at Utah State & he is just the third San Diego State true freshman to have at least that many points and steals in a game since the start of the 1996-97 season (Kyle Spain & Richie Williams in 2005-06).
- Was the first Aztec true freshman to start back-to-back games since Nathan Mensah on March 15 & 16, 2019 and is just the third freshman in the previous four seasons to start a game for SDSU (Matt Mitchell & Nathan Mensah).

<u>Trending</u>

.

- In the Wooden Legacy, shot .500 from the field (10-of-20), including .667 (4-of-6) from the bonus distance, while averaging 12.5 points, 2.5 rebounds, 2.0 assists and 2.0 steals.
- Has appeared in all 35 games of his college career, including two starts in 2020-21 and in each of the last five games.
- The team is 28-7 in games in which he has played, and is 6-1 in his starts, where he is averaging 9.7 points, 2.9 rebounds & 2.7 assists.

2021-22 GAME-BY-GAME STATISTICS

4	2021	-22 (JAIVII	C-D I-	UAN	IE SIA	1121	iC3				
Opponent	GS	MP	FG	3FG	FT	O-D-R	PF	TP	Α	TO	s	В
UC RIVERSIDE		16	0-1	0-0	5-6	0-1-1	3	5	1	2	0	0
at Brigham Young		13	2-5	0-1	0-1	0-1-1	5	4	0	2	2	0
ARIZONA STATE	*	29	4-10	2-6	4-6	0-3-3	2	14	3	3	2	0
UT ARLINGTON	*	30	3-7	1-2	2-3	0-4-4	2	9	3	5	3	0
vs. Georgetown	*	20	6-6	3-3	1-2	0-2-2	4	16	3	1	3	0
vs. Southern California	*	35	4-14	1-3	0-0	0-3-3	1	9	1	0	1	0
LONG BEACH STATE	*	25	3-5	1-2	4-4	0-1-1	1	11	3	3	3	1
at Michigan												_
CAL STATE FULLERTON												
vs. Saint Mary's												_
UC SAN DIEGO												
SAN DIEGO CHRISTIAN												
at UNLV												_
FRESNO STATE												
NEVADA												_
at Wyoming												
at New Mexico												
UNLV												_
BOISE STATE												
<u>at Utah State</u>												
NEW MEXICO												
at Colorado State												
<u>at San Jose State</u>												
AIR FORCE												
UTAH STATE												
at Fresno State												
at Boise State												
SAN JOSE STATE												
COLORADO STATE												
at Nevada												

MISCELLANEOUS STATS/SDSU RECORD

2021-	22 Season		Career	
Category	Games	SDSU W/L	Games	SDSU W/L
Double-Figure Scoring	3	3-0	8	7-1
Led SDSU in Scoring	1	1-0	1	1-0
Led SDSU in Rebounding	0	0-0	0	0-0
Led SDSU in Assists	1	1-0	5	5-0
Multiple Three-Pointers	2	2-0	3	3-0
One Turnover or Less	2	1-1	23	20-3

onsecutive Games	Current	Long
onsecutive Games Played	35	35*
coring A Point	11	11*
ne Turnover or Less	-	5

- Denotes an active stread

BUTLER CAREER STATISTICS

Year	G-GS	MinAvg.	FG-FGA	Pct.	3P-3PA	Pct.	FT-FTA	Pct.	OR	DR	Reb	Avg.	PF-D	AT	TO	BS	ST	Pts	Avg.
20-21	28-2	347-12.4	40-101	.396	9-31	.290	32-48	.667	5	43	48	1.7	49-1	43	35	1	24	121	4.3
21-22	7-5	168-24.0	22-48	.458	8-17	.471	16-22	.727	0	15	15	2.1	18-1	14	16	1	14	68	9.7
TOTAL	35-7	515-14.7	62-149	.416	17-48	.354	48-70	.686	5	58	63	1.8	67-2	57	51	2	38	189	5.4

Points

 Season
 12 vs. Long Beach State (11/30/21)

 Career
 13 at Air Force (1/22/21)

<u>Rebounds</u>

Season	2 vs. Long Beach State (11/30/21)
	2 vs. UT Arlington (11/20/21)
Career	2 vs. Long Beach State (11/30/21)
	2 vs. UT Arlington (11/20/21)
	•

<u>Assists</u>

 Season
 1 vs. Long Beach State (11/30/21)

 1 vs. Southern California (11/26/21)

 1 at Brigham Young (11/12/21)

 Career
 2 at Air Force (1/22/21)

Field Goals

Season 4 vs. Long Beach State (11/30/21) Career 5 at Air Force (1/22/21)

Field Goals Attempted

 Season
 9 vs. Long beach State (11/30/21)

 Career
 9 vs. Long Beach State (11/30/21)

 9 at Air Force (1/22/21)
 9 vs. St. Katherine (12/2/20)

Three-Point Field Goals

Season2 vs. Long Beach State (11/30/21)Career4 vs. St. Katherine (12/2/20)

Three-Point FG Attempted

Season 7 vs. Long Beach State (11/30/21) Career 8 vs. St. Katherine (12/2/20)

Free Throws

Season2 vs. Long Beach State (11/30/21)Career2 vs. Long Beach State (11/30/21)

Free Throws Attempted

Season2 vs. Long Beach State (11/30/21)Career2 vs. Long Beach State (11/30/21)

Steals

Season	1 vs. Long Beach State (11/30/21)
	1 at Brigham Young (11/12/21)
	1 vs. UC Riverside (11/9/21)
Career	2 at Air Force (1/24/21)

Blocked Shots

Season

Career

Minutes Played

Season 21:03 vs. Long Beach State (11/30/21) Career 21:03 vs. Long Beach State (11/30/21)



10 • KEITH DINWIDDIE JR.

GUARD • 6-0 • 185 • SOPHOMORE - SQ LOS ANGELES, CALIF. (FAIRFAX SENIOR HIGH)

Quick Hits

- A shooting guard who can provide instant offense off the bench.
- Named a three-star recruit and one of the class of 2020's top-50 shooting guards nationally (No. 47) by Rivals.com.
- As a HS senior, he earned Western League Most Valuable Player honors as well as co-Player of the Year for both the All-City Open Division & All-CIF LA City Section.
- In two varsity seasons, as a junior and senior, his team went 53-8 overall, including 22-0 in Western League action which resulted in back-to-back league championships.
- As a junior, led his team to the Los Angeles City Section Open Division championship, the No. 5 ranking in the state and No. 22 in the nation.

Season Highlights

- Played 6 mins in the season opener vs. UC Riverside (11/9) and had one steal.
- Scored his first bucket of the campaign, a 3-pointer, at Brigham Young (11/12).
- Grabbed a career-high 2 rebounds vs. UT Arlington (11/20).
- Scored a season-high 12 points, one off his career best, vs. Long Beach State (11/30).

As A Freshman (2020-21 Season)

- Made his college debut vs. UC Irvine (11/27) & knocked down two 3-ptrs in just over a minute.
 - Averaged 0.818 points per minutes played, which was tops on the squad.
- Averaged 32.7 points per 40 minutes played.

Trending

- For his career 71.4 percent of his buckets are from the bonus distance (15-of-21) and 72.7 percent of his shots (40-of-55) are from downtown.
- His .448 field goal & .455 3-point field goal percentages were the highest among scholarship freshmen last season.
- Has appeared in seven consecutive games to open the season, and including the NCAA tournament last year, has appeared in eight straight games, a career-high.
- Has played double figure minutes in five of the last six games, including the last four straight with a career-high 21:03 vs. Long Beach State (11/30).
- Per 40 minutes played, is averaging 17.4 points, 1.8 rebounds and assists and 1.5 steals in 14 career games.

2021-22 GAME-BY-GAME STATISTICS

			7.011		0/11/			100				
Opponent	GS	MP	FG	3FG	FT	O-D-R	PF	TP	A	TO	s	B
UC RIVERSIDE		6	0-1	0-0	0-0	0-0-0	1	0	0	0	1	0
at Brigham Young		11	1-4	1-4	0-0	0-0-0	0	3	1	0	1	0
ARIZONA STATE		4	1-1	0-0	0-0	0-0-0	0	2	0	1	0	0
UT ARLINGTON		12	1-3	1-2	0-0	0-2-2	0	3	0	0	0	0
vs. Georgetown		18	1-3	1-1	0-0	0-0-0	2	3	0	1	0	0
vs. Southern California		20	0-5	0-4	0-0	0-0-0	2	0	1	1	0	0
LONG BEACH STATE		21	4-9	2-7	2-2	0-2-2	1	12	1	1	1	0
at Michigan												
CAL STATE FULLERTON												
vs. Saint Mary's												_
UC SAN DIEGO												_
SAN DIEGO CHRISTIAN												_
at UNLV												
FRESNO STATE												
NEVADA												_
at Wyoming												_
at New Mexico												_
UNLV												
BOISE STATE												
at Utah State												_
NEW MEXICO												_
at Colorado State												_
at San Jose State												
AIR FORCE												
UTAH STATE												_
at Fresno State												_
at Boise State												
SAN JOSE STATE												
COLORADO STATE												
at Nevada												
					-							_

MISCELLANEOUS STATS/SDSU RECORD

2021-	22 Season		Career	
Category	Games	SDSU W/L	Games	SDSU W/L
Double-Figure Scoring	1	1-0	3	3-0
Led SDSU in Scoring	0	0-0	0	0-0
Led SDSU in Rebounding	0	0-0	0	0-0
Led SDSU in Assists	0	0-0	0	0-0
Multiple Three-Pointers	1	1-0	4	4-0
One Turnover or Less	7	5-2	14	11-3

Consecutive Games	Current	Long
Consecutive Games Played	8	8*
Scoring A Point	1	3
One Turnover or Less	14	14*
* - Denotes an active streak		

DINWIDDIE JR. CAREER STATISTICS

Year	G-GS	MinAvg.	FG-FGA	Pct.	3P-3PA	Pct.	FT-FTA	Pct.	OR	DR	Reb	Avg.	PF-D	AT	TO	BS	ST	Pts	Avg.
20-21	7-0	44-6.3	13-29	.448	10-22	.455	0-0	.000	1	1	2	0.3	1-0	3	1	0	2	36	5.1
21-22	7-0	92-13.1	8-26	.308	5-18	.278	2-2	1.000	0	4	4	0.6	6-0	3	4	0	3	23	3.3
TOTAL	14-0	136-9.7	21-55	.382	15-40	.375	2-2	1.000	1	5	6	0.4	7-0	6	5	0	5	59	4.2

Points Season Career

Rebounds Season

Career

Assists Season Career

<u>Field Goals</u> Season Career

Field Goals Attempted Season Career

Three-Point Field Goals Season Career

Three-Point FG Attempted Season Career

Free Throws Season Career

Free Throws Attempted Season Career

<u>Steals</u> Season Career

Blocked Shots Season Career

Minutes Played Season Career



• DEMARSHAY JOHNSON JR.

FORWARD • 6-9 • 225 • FRESHMAN - HS RICHMOND, CALIF. (SALESIAN COLLEGE PREP)

<u>Quick Hits</u>

- A 2021 graduate of Salesian College Prep in Richmond, Calif.
- A three-star recruit according to Rivals and 247Sports, who also had him rated as the No. 27 center in the nation.
- In four seasons, he helped his team to a 101-12 record, including a 37-0 mark in Tri-County Athletic League (TCAL) play.
- The program won three TCAL championships and back-to-back (2017-18 & 2018-19) CIF North Coast Section Division III titles.
- As a sophomore earned honorable mention All-TCAL distinction as Salesian went 31-1, including 10-0 in league play.
- As a junior (2019-20) Salesian posted a 25-7 record, were TCAL champions with a 10-0 mark, and reached the semifinals of the CIF North Coast Section Open Division playoffs.
- In each of his first three years, Salesian finished the season nationally ranked No. 16 (2017-18), No. 14 (2018-19) and No. 31 (2019-20) according to maxpreps.com.

2021-22 GAME-BY-GAME STATISTICS

Opponent	GS	MP	FG	3FG	FT	O-D-R	PF	TP	A TO	S	B
UC RIVERSIDE		DNP									
at Brigham Young		DNP									
ARIZONA STATE		DNP									
UT ARLINGTON		DNP									
vs. Georgetown		DND									_
vs. Southern California		DNP									
LONG BEACH STATE		DNP									
at Michigan											_
CAL STATE FULLERTON											
<u>vs. Saint Mary's</u>											
UC SAN DIEGO											
SAN DIEGO CHRISTIAN											
at UNLV											
FRESNO STATE											
NEVADA											
at Wyoming											
at New Mexico											
UNLV											
BOISE STATE											
<u>at Utah State</u>											
NEW MEXICO											
at Colorado State											
at San Jose State											
AIR FORCE											
UTAH STATE											
at Fresno State											
at Boise State											
SAN JOSE STATE											
COLORADO STATE											
at Nevada											

MISCELLANEOUS STATS/SAN DIEGO STATE RECORD

2021-	22 Season		Career	
Category	Games	SDSU W/L	Games	SDSU W/L
Double-Figure Scoring	0	0-0	0	0-0
15-Point Games	0	0-0	0	0-0
20-Point Games	0	0-0	0	0-0
Led SDSU in Scoring	0	0-0	0	0-0
Led SDSU in Rebounding	0	0-0	0	0-0
Led SDSU in Assists	0	0-0	0	0-0
Multiple Steals	0	0-0	0	0-0
One Turnover or Less	0	0-0	0	0-0

Consecutive	Games	Current	Lona
conseconte	ounics	Corrent	Long

Double-Figure Scoring	-	-
Consecutive Games Played	-	
Without Fouling Out	-	
With A Steal	-	
One Turnover or Less	-	
* - Denotes an active streak		

JOHNSON JR. CAREER STATISTICS

Year	G-GS	MinAvg.	FG-FGA	Pct.	3P-3PA	Pct.	FT-FTA	Pct.	OR	DR	Reb	Avg.	PF-D	AT	TO	BS	ST	Pts	Avg.
21-22	0-0	0-0.0	0-0	.000	0-0	.000	0-0	.000	0	0	0	0.0	0-0	0	0	0	0	0	0.0

Points Season Career 6 vs. Wyoming (1/30/21)

Rebounds

Season

Career 2 at Air Force (1/24/21)

Assists Season Career

Field Goals

Season Career 2 vs. Wyoming (1/30/21) 2 at Air Force (1/24/21)

Field Goals Attempted

 Season
 3 vs. Long Beach State (11/30/21)

 Career
 3 vs. Long Beach State (11/30/21)

 3 at Air Force (1/24/21)

Three-Point Field Goals

Season Career

Three-Point FG Attempted

Season Career 2 vs. Long Beach State (11/30/21)

Free Throws

Season Career 2 vs. Wyoming (1/30/21)

Free Throws Attempted

2 vs. Wyoming (1/30/21)
2 at Air Force (1/24/21)

Steals

Seasor

Career

 Season
 1 vs. Long Beach State (11/30/21)

 1 vs. Georgetown (11/25/21)

 Career
 1 vs. Long Beach State (11/30/21)

 1 vs. Georgetown (11/25/21)

 1 vs. Georgetown (11/25/21)

Blocked Shots

Season Career

Minutes Played

Season	2:53 vs. Long Beach State (11/30/21)
Career	3:44 vs. St. Katherine (12/2/20)

14 • CADE ALGER

FORWARD • 6-9 • 190 • SOPHOMORE - SQ RIPON, CALIF. (RIPON CHRISTIAN HIGH/SEATTLE U)

2020-21 - Academic All-Mountain West

Quick Hits

 A non-scholarship player whose .833 field goal percentage (5-of-6), without minimums applied, was the highest on the squad in 2020-21.

Season Highlights

- Made his season debut vs. Georgetown (11/25) and picked up the first steal of his career.
- Played a season-best 2:53 vs. Long Beach State (11/30), where he matched his career-high with three shots.

As a Sophomore (2021-22 Season)

• Made his season debut vs. Georgetown (11/25) where he picked up the first steal of his career.

As a Redshirt Freshman (2020-21 Season)

- Made his collegiate debut vs. UC Irvine (11/27).
- Saw a season-high 3:44 of action vs. St. Katherine (12/2).
- Recorded his first collegiate points at Air Force (1/22).
- Scored four points and grabbed the first two rebounds of his career at Air Force (1/24).
- Went 2-of-2 from the floor & the line against Wyoming (1/30) to set a career-high w/ 6 pts.
- Scored in back-to-back games (at Air Force 1/22 & 1/24) for the first time in his college career.
- Five consecutive appearances (Jan. 22 at Air Force-to-Feb. 8 vs. San Jose State) are a career-high.

As a Freshman at Seattle U (2019-20 Season)

Utilized his redshirt season.

High School

- A graduate of Ripon (Calif.) Christian High School.
- As a senior averaged 18.0 points, 13.2 rebounds and 3.0 assists (according to MaxPreps.com) and finished his career with more than 1,000 points.
- Led his team to a 20-11 record, 10-2 in Trans Valley League (TVL) play, and a berth in the CIF state tournament in 2018-19 and a two-time first-team All-TVL selection.
- In his senior year (2018-19) was named a first-team Front Row Preps All-Region and CalHiSports. com All-State performer as well as D5 Scholar Athlete of the Year.
- As a junior, led the team to the CIF Sac-Joaquin Division 6 Section championship, was named Modesto Bee All-District Team and earned the CIF Sac-Joaquin Sportsmanship Award.

	2021-	-22 6	JAM	E-BY-	GAN	AE STA	TIST	ICS				
Opponent	GS	MP	FG	3FG	FT	O-D-R	PF	TP	A	TO	s	
UC RIVERSIDE		DNP										
at Brigham Young		DNP										
ARIZONA STATE		DNP										
UT ARLINGTON		DNP										
vs. Georgetown		1	0-0	0-0	0-0	0-0-0	0	0	0	0	1	(
vs. Southern California		DNP										
LONG BEACH STATE		3	0-3	0-2	0-0	0-0-0	1	0	0	0	1	(
at Michigan												
CAL STATE FULLERTON												
vs. Saint Mary's												
UC SAN DIEGO												
SAN DIEGO CHRISTIAN												
at UNLV												
FRESNO STATE												
NEVADA												
at Wyoming												
at New Mexico												
UNLV												
BOISE STATE												
at Utah State												
NEW MEXICO												
at Colorado State												
at San Jose State												
AIR FORCE												
UTAH STATE												
at Fresno State												
at Boise State												
SAN JOSE STATE												
COLORADO STATE												
at Nevada												

0001 00 CALLE DV CALLE CTATICTICS

(AL-jer)

MISCELLANEOUS STATS/SAN DIEGO STATE RECORD

2020-2	21 Season		Career	
Category	Games	SDSU W/L	Games	SDSU W/L
Double-Figure Scoring	0	0-0	0	0-0
15-Point Games	0	0-0	0	0-0
Led SDSU in Scoring	0	0-0	0	0-0
Led SDSU in Rebounding	0	0-0	0	0-0
Led SDSU in Assists	0	0-0	0	0-0
Multiple Three-Pointers	0	0-0	0	0-0
One Turnover or Less	2	2-0	10	9-1

Consecutive Games	Current	Long
Consecutive Games Played	1	5
Without Fouling Out	10	10*
Scoring A Point	-	2
At Least One Three-Pointer	-	
One Turnover or Less	10	10*
* - Denotes an active streak		

ALGER CAREER STATISTICS

Year	G-GS	MinAvg.	FG-FGA	Pct.	3P-3PA	Pct.	FT-FTA	Pct.	OR	DR	Reb	Avg.	PF-D	AT	TO	BS	ST	Pts	Avg.
20-21	8-0	17-2.1	5-6	.833	0-0	.000	3-5	.600	2	0	2	0.3	1-0	0	1	0	0	13	1.6
21-22	2-0	4-2.0	0-3	.000	0-2	.000	0-0	.000	0	0	0	0.0	1-0	0	0	0	2	0	0.0
TOTAL	10-0	21-2.1	5-9	.556	0-2	.000	3-5	.600	2	0	2	0.2	2-0	0	1	0	2	13	1.3

Points

Season 7 vs. Long Beach State (11/30/21) 23 at Fordham (1/27/21)* Career

Rebound

Season	6 vs. UC Riverside (11/9/21)
Career	6 vs. UC Riverside (11/9/21)
	6 vs. Rhode Island (2/27/21)*

Assists 1 vs. Long Beach State (11/30/21) Season 1 vs. UT Arlington (11/20/21)

Career 5 vs. Rhode Island (2/27/21)*

Field Goals

2 vs. Long Beach State (11/30/21) Season 8 at Fordham (1/27/21)* Career

Field Goals Attempted

7 vs. Long Beach State (11/30/21) Season Career 15 at Fordham (1/27/21)*

Three-Point Field Goals

1 vs. Long Beach State (11/30/21) Season Career 7 at Fordham (1/27/21)*

Three-Point FG Attempted

3 vs. Long Beach State (11/30/21) Season 11 at Fordham (1/27/21)* Career

Free Throws

Season	4 vs. UC Riverside (11/9/21)
Career	8 vs. Rhode Island (2/27/21)*

Free Throws Attempted

Season	5 vs. UC Riverside (11/9/21)
Career	9 vs. Rhode Island (2/27/21)*

Steals

1 vs. Long Beach State (11/30/21) Season 1 vs. Arizona State (11/18/21) 3 vs. Richmond (3/4/21)* Career

Blocked Shots

Season 2 vs. Long Beach State (11/30/21) Career 3 vs. Rhode Island (2/27/21)*

Minutes Played

18:19 vs. Long Beach State (11/30/21) Season Career 34 vs. Rhode Island (2/27/21)*

- at Duquesne



Quick Hits

the group.

record book.

(1/20/21).

Season Highlights

State (11/30).

Is believed to be the first Aztecs basketball player to hail from the Dominican Republic.

• Made his Aztec debut vs. UC Riverside (11/9) where he equaled his career-best w/ 6 rebs.

Has appeared in the scoring column in 19 of his 22 career games, including the first four games

• Per 40 minutes played this season is averaging 11.7 points, 6.7 rebounds, 2.8 blocks and 1.1

Against UT Arlington (11/20), picked up his first assist as an Aztec.

A-10 Rankings: 3rd in 3-point field goal percentage. 11th in blocked shots

As a Freshman at Duquesne (2020-21 Season)

NCAA Rankings: 268 in blocked shots per game

•

•

•

Trendina

as an Aztec.

steals and assists.

20 • CHAD BAKER-MAZARA

GUARD • 6-7 • 190 • SOPHOMORE - TR ς

(MUH-zar-uh)

SANTO	DOMINGO,	DOMINICAN	REPUBLIC	(SPIRE	ACADEMY	(OHIO)/DUQUESN	E)

2021-22 GAME-BY-GAME STATISTICS One of 15 players nationally to average 15.6 points, 4.7 rebounds, 1.9 assists, 1.6 steals and FG 3FG FT O-D-R PF Opponent UC RIVERSIDE GS MP TP A TO 1.4 blocks per 40 minutes played, 1-of-4 to return this season and the only underclassman in 1-4 0-1 4-5 0-6-6 0 14 6 0 at Brigham Young 1-5 0-2 0-0 0-1-1 • His 41.7 percent from the bonus distance last year was the second highest for a freshman in ARIZONA STATE 1-4 0-1 2-2 1-1-2 11 Duguesne history, led the team, and would have ranked No. 4 on SDSU's Division I freshman UT ARLINGTON 10 0-3 0-1 2-2 0-0-0 0 0-1 0-0 0-0 0-1-1 vs. Georgetown 6 0 0 0 vs. Southern California 0-1 0-1 0-0 0-0-0 ٥ One of two players in the nation last year to go at least 5-of-5 from distance, dish out at least LONG BEACH STATE 18 2-7 1-3 2-2 0-2-2 at Michigan five assists and nab at least three steals in a game. Baker-Mazara did it against Rhode Island CAL STATE FULLERTON vs. Saint Mary's UC SAN DIEGO SAN DIEGO CHRISTIAN at UNLV FRESNO STATE NEVADA at Wyoming at New Mexico Recorded season-bests in points (7), 3-pointers (1), minutes (18) & blocks (2) vs. Long Beach UNLV BOISE STATE at Utah State NEW MEXICO at Colorado State at San Jose State AIR FORCE UTAH STATE at Fresno State at Boise State SAN JOSE STATE COLORADO STATE at Nevada

MISCELLANEOUS STATS/SAN DIEGO STATE & DUQUESNE RECORD

2021-	22 Season		Career	
Category	Games	SDSU W/L	Games	SDSU & DU W/L
Double-Figure Scoring	0	0-0	5	4-1
15-Point Games	0	0-0	4	4-0
Led SDSU in Scoring	0	0-0	3	3-0
Led SDSU in Rebounding	0	0-0	0	0-0
Led SDSU in Assists	0	0-0	1	1-0
Multiple Three-Pointers	0	0-0	6	4-2
One Turnover or Less	6	4-2	18	9-9

Consecutive Games	Current	Long
Consecutive Games Played	10	10*
Without Fouling Out	9	9*
Scoring A Point	1	17
At Least One Three-Pointer	1	4
One Turnover or Less	7	11

BAKI	ER-MA	ZARA CAR	REER STA	TISTIC	S												*-	at Duquesi	ne
Year	G-GS	MinAvg.	FG-FGA	Pct.	3P-3PA	Pct.	FT-FTA	Pct.	OR	DR	Reb	Avg.	PF-D	AT	TO	BS	ST	Pts	Avg.
20-21*	15-13	366-24.4	46-105	.438	25-60	.417	26-32	.813	10	33	43	2.9	45-4	17	13	13	15	143	9.5
21-22	7-0	72-10.4	5-25	.200	1-9	.111	10-11	.909	1	11	12	1.7	6-0	2	3	5	2	21	3.0
ΤΟΤΛΙ	22-13	438-19 9	51-130	392	26-69	377	36-43	837	11	44	55	25	51-4	10	16	18	17	164	75

Points

Season Career 2 vs. San Jose State (2/8/21) 2 vs. Texas Southern (11/5/19)

Rebounds Season

Career 1 vs. San Jose State (2/8/21) 1 vs. UC Irvine (11/27/20)

<u>Assists</u>

Season Career 1 vs. Wyoming (1/30/21) 1 at Air Force (1/22/21) 1 vs. St. Katherine (12/2/20) 1 vs. New Mexico (2/11/20) 1 vs. Cal Poly (12/28/19)

Field Goals

Season Career 1 vs. San Jose State (2/8/21) 1 vs. Wyoming (1/28/21) 1 vs. Texas Southern (11/5/19)

Field Goals Attempted

 Season
 1 vs. Long Beach State (11/30/21)

 1 vs. Georgetown (11/25/21)

 Career
 2 vs. San Diego Christian (12/18/19)

 2 vs. Texas Southern (11/5/19)

Three-Point Field Goals

Season

Career

Three-Point FG Attempted

Season	
Career	1 vs. San Diego Christian (12/18/19)

Free Throws

Season Career 1 vs. Cal Poly (12/28/19)

Free Throws Attempted

Season Career 2 vs. Cal Poly (12/28/19)

Season Career

on	
er	1 vs. San Jose State (2/8/21)
	1 vs. Wyoming (1/30/21)
	1 at Air Force (1/22/21)
	1 vs. Texas Southern (11/5/19)

Blocked Shots

Season Career

Minutes Played

 Season
 2:53 vs. Long Beach State (11/30/21)

 Career
 4 vs. San Diego Christian (12/18/19)



21 • JARED BARNETT

GUARD • 6-1 • 145 • JUNIOR - SQ Playa Vista, Calif. (Westchester High)

2020-21 - Mountain West Scholar-Athlete, Academic All-Mountain West

<u>Quick Hits</u>

A non-scholarship player who has appeared in 20 games in two-plus seasons as an Aztec.

Season Highlights

- Made his season debut vs. Georgetown (11/25) and attempted his first shot of the campaign.
- Played a season-best 2:53 vs. Long Beach State (11/30).

As a Junior (2021-22 Season)

• Made his season debut vs. Georgetown (11/25) where he attempted his first shot of the campaign.

As A Sophomore (2020-21 Season)

- Made his season debut vs. UC Irvine (11/27) and grabbed his first collegiate rebound.
- In a season-high 3:44 vs. St. Katherine (12/2) picked up his first assist and attempted his first shot of the season.
- Scored vs. Wyoming (1/28) & vs. San Jose State (2/8).

As A Freshman (2019-20 Season)

- Made his collegiate debut vs. Texas Southern (11/5).
- Bucket came vs. Texas Southern where he also picked up his steal.

<u>High School</u>

- A 2019 graduate of Westchester High School in Los Angeles, Calif.
- Earned second-team All-Western League honors as a senior after averaging 13.0 points, 6.0 assists and 3.0 rebounds per game.

Double-Figure Scoring	0	0-0	
15-Point Games	0	0-0	
Led SDSU in Scoring	0	0-0	
Led SDSU in Rebounding	0	0-0	
Led SDSU in Assists	0	0-0	
Multiple Three-Pointers	0	0-0	
One Turnover or Less	2	2-0	

Games

2020-21 Season

MISCELLANEOUS STATS/SAN DIEGO STATE RECORD

SDSU W/I

Caree

Games

20

SDSU W/L

0-0

0-0

0-0

<u>0-0</u> <u>0-0</u> <u>0-0</u>

19-1

at Nevada

Category

Consecutive Games	Current	Long
Consecutive Games Played	1	5
Without Fouling Out	20	20*
Scoring A Point	-	1
At Least One Three-Pointer	-	
One Turnover or Less	20	20*

BARNETT CAREER STATISTICS

Year	G-GS	MinAvg.	FG-FGA	Pct.	3P-3PA	Pct.	FT-FTA	Pct.	OR	DR	Reb	Avg.	PF-D	AT	TO	BS	ST	Pts	Avg.
19-20	10-0	16-1.6	1-6	.167	0-1	.000	1-2	.500	0	0	0	0.0	5-0	2	2	0	1	3	0.3
20-21	8-0	17-2.1	2-3	.667	0-0	.000	0-0	.000	0	2	2	0.3	1-0	4	3	0	3	4	0.5
<u>21-22</u>	2-0	4-2.0	0-2	.000	0-0	.000	0-0	.000	0	0	0	0.0	0-0	0	0	0	0	0	0.0
TOTAL	20-0	37-1.9	3-11	.273	0-1	.000	1-2	.500	0	2	2	0.1	6-0	6	5	0	4	7	0.4

2021-22 GAME-BY-GAME STATISTICS

Opponent	GS	MP	FG	3FG	FT	O-D-R	PF	TP	۵	TO	s	В
UC RIVERSIDE		DNP		0.0	••	U D K			-	10		-
at Brigham Young		DNP										_
ARIZONA STATE		DNP										_
UT ARLINGTON		DNP										_
vs. Georgetown		1	0-1	0-0	0-0	0-0-0	0	0	0	0	0	0
vs. Southern California		DNP										_
LONG BEACH STATE		3	0-1	0-0	0-0	0-0-0	0	0	0	0	0	0
at Michigan												_
CAL STATE FULLERTON												
<u>vs. Saint Mary's</u>												
UC SAN DIEGO												
SAN DIEGO CHRISTIAN												_
at UNLV												
FRESNO STATE												
NEVADA												
at Wyoming												
at New Mexico												
UNLV												
BOISE STATE												_
at Utah State												
NEW MEXICO												
at Colorado State												_
at San Jose State AIR FORCE												_
UTAH STATE												_
at Fresno State												-
at Boise State												_
SAN JOSE STATE												-
COLORADO STATE												-
CULUKADU SIAIE												

1 01113	
Season	8 vs. Georgetown (11/25/21)
Career	25 at Pepperdine (1/25/20)*

Rebounds

Season	4 vs. Long Beach State (11/30/21)
Career	11 vs. Santa Clara (2/15/18)*

Assists

Season Career 2 vs. Pacific (1/16/20)* 2 vs. Grambling (12/15/18)*

Field Goals

Season	4 vs. Georgetown (11/25/21)
Career	9 at Pepperdine (1/25/20)*
	9 vs. Maine (11/16/19)*

Field Goals Attempted

Season	7 vs. Georgetown (11/25/21)
Caroor	12 at Pennerdine (1/25/20)*

Three-Point Field Goals

Season Career 1 at San Francisco (2/27/20)* 1 at Pepperdine (1/25/20)* 1 vs. Pepperdine (2/1/18)*

Three-Point FG Attempted

Season	1 vs. UC Riverside (11/9/21)
Career	1 vs. UC Riverside (11/9/21)
	1 vs. Santa Clara (3/5/20)*
	1 at San Francisco (2/27/20)*
	1 at Pepperdine (1/25/20)*
	1 vs. Pepperdine (2/1/18)*
	1 at San Diego (1/18/18)*
	1 vs. Oklahoma (11/24/17)*
	1 vs. Walla Walla (11/14/17)*

Free Throws

Season	1 vs. Long Beach State (11/30/21)
	1 at Brigham Young (11/12/21)
	1 vs. UC Riverside (11/9/21)
Career	6 at Pepperdine (1/25/20)*
	6 at San Diego (2/21/19)*

Free Throws Attempted

2 vs. Long Beach State (11/30/21)
2 at Brigham Young (11/12/21)
2 vs. UC Riverside (11/9/21)
12 vs. Florida A&M (12/16/19)*

Steals

Season 4 vs. Ball State (12/25/19)* Career

Blocked Shots

Season	1 vs. Long Beach State (11/30/21) 1 vs. UC Riverside (11/9/21)
Career	4 at Saint Mary's (1/30/20)* 4 at Santa Clara (1/6/18)*

Minutes Played

Season 11:	9 vs. Georgetown (11/25/21)
Career 38	at Santa Clara (1/6/18)*

* - at Portland

Opted out of the 2020-21 season.

the offensive glass) in 11 mins.

As A Senior at Portland (2020-21 Season)

As A Junior at Portland (2019-20 Season)

A starter in all 31 games in which he appeared.

As A Sophomore at Portland (2018-19 Season)

As A Freshman at Portland (2017-18 Season)

Quick Hits

he has competed.

Season Highlights

• Did not compete.

San Francisco (1/4).

WCC Rankings: No. 13 in blocks

FTA, FTM & FGM.

•

•

•

٠

•

•

•

22 • TAHIROU DIABATE

FRESNO STATE

NEVADA

at Wyomina

BOISE STATE at Utah State

NEW MEXICO

at Colorado State

at San Jose State AIR FORCE

UTAH STATE

at Fresno State

at New Mexico UNLV

FORWARD • 6-9 • 225 • SENIOR - TR

(tuh-HERO DEE-uh-BOT-aye)

BAMAKO, MALI (TEIKYO NAGAOKA HIGH (NIIGATA, JAPAN)/PORTLAND)

2021-22 GAME-BY-GAME STATISTICS MP FG 3FG FT O-D-R PF Opponent UC RIVERSIDE GS TP A TO 10 0-1 0-1 1-2 0-2-2 0 0 0-1 0-0 1-2 0-3-3 at Brigham Young 10 ARIZONA STATE 4 0-2 0-0 0-0 0-0-0 UT ARLINGTON DNP 4-7 0-0 0-0 2-1-3 vs. Georgetown 11 vs. Southern California 0-0 0-0 0-0 0-1-1 LONG BEACH STATE 10 1-4 0-0 1-2 2-2-4 ٥ ۵ at Michiaan CAL STATE FULLERTON vs. Saint Mary's UC SAN DIEGO SAN DIEGO CHRISTIAN at UNLV

13	A rieshman ar Fornana (2017-10 Season)					
N	C Rankings: No. T-11 in blocks	2021-	22 Season		Career	
	Made his collegiate debut vs. Portland State (11/11).	<u>Category</u>	Games	SDSU W/L	Games	SDSU & UP W/L
	0	Double-Figure Scoring	0	0-0	26	7-19
	Reached double figure scoring eight times, including a season-high 19 points vs. Pepperdine $(2/1)$.	15-Point Games	0	0-0	1	2-5
		Led SDSU in Scoring	0	0-0	8	1-7
		Led SDSU in Rebounding	0	0-0	20	4-16
		Led SDSU in Assists	0	0-1	1	0-1
		Multiple Three-Pointers	0	0-0	0	0-0
		One Turnover or Less	6	4-2	55	22-33

Consecutive Games	Current	Long
Consecutive Games Played	2	74
Without Fouling Out	6	28
Scoring A Point	1	35
At Least One Three-Pointer	-	1
One Turnover or Less	5	8
* 0		

tes an active stre

DIABA	TE	CA	REER	STAT	ISTICS	
	-			-		

VIAD	AIE CA	AREER JIA																<u> </u>	rfland
Year	G-GS	MinAvg.	FG-FGA	Pct.	3P-3PA	Pct.	FT-FTA	Pct.	OR	DR	Reb	Avg.	PF-D	AT	TO	BS	ST	Pts	Avg.
17-18*	30-22	593-19.8	80-142	.563	1-4	.250	30-57	.526	43	82	125	4.2	73-2	4	34	24	19	191	6.4
18-19*	32-17	443-13.8	74-136	.544	0-0	.000	33-65	.508	32	70	102	3.2	85-2	4	45	24	17	181	5.7
19-20*	31-31	635-20.5	118-214	.551	2-3	.667	61-107	.570	55	102	157	5.1	93-5	13	62	25	19	299	9.6
21-22	6-0	47-7.8	5-15	.333	0-1	.000	3-6	.500	4	9	13	2.2	7-0	0	2	2	0	13	2.2
TOTAL	99-70	1.718-17.4	277-507	.546	3-8	.375	127-235	.540	134	263	397	4.0	258-9	21	143	75	55	684	6.9



A transfer who is immediately available and has one year of eligibility remaining.

Made his Aztec debut vs. UC Riverside (11/9) with a block, two boards and one point.

Grabbed a season-high four rebounds vs. Long Beach State (11/30).

WCC Rankings: No. 7 in offensive rebounds, No. 8 in blocks, No. 17 in rebounds

• Led the team with a .544 FG% and ranked No. 2 in offensive rebounds & blocks. • Ranked in the top-5 on the squad in steals, rebounds, points, FGA, FGM, FTM.

Has appeared in the scoring column in 92-of-99 career games & 66 of the last 69 games in which

Speaks five languages: Bambara (native language of Mali), English, French, Spanish and Japanese.

Versus Georgetown (11/25), had his best outing as an Aztec with 8 pts (4-of-7 FG) & 3 rebs (2 on

Shot .500+ in 23 games, including a streak of 15 games from: at San Jose State (11/10)-to-vs.

Led the team in offensive boards and ranked No. 2 in FG%, blocks, rebounds, defensive boards,

at Boise State				
SAN JOSE STATE				
COLORADO STATE				
at Nevada				
MICCELLANEOLIC	΄ ςτλτς /DΛ	στιλιή ο ςλι	A DILCOS	
MISCELLANEOUS	STATS/PO	RTLAND & SAI	N DIEGO S	DIATE RECORD
	STATS/PO -22 Season	RTLAND & SAI	A DIEGO S Career	DIATE RECORD
		RTLAND & SAI		SDSU & UP W/I
2021	-22 Season		Career	
2021 Category	-22 Season Games	SDSU W/L	Career Games	SDSU & UP W/I
2021 <u>Category</u> Double-Figure Scoring	-22 Season Games O	SDSU W/L 0-0	Career Games	SDSU & UP W/I 7-19
2021 <u>Category</u> Double-Figure Scoring	-22 Season Games O	SDSU W/L 0-0	Career Games	SDSU & UP W/I 7-19
2021 <u>Category</u> Double-Figure Scoring 15-Point Games	-22 Season Games 0 0	SDSU W/L 0-0 0-0	Career Games 26 7	SDSU & UP W/I 7-19 2-5
2021 Category Double-Figure Scoring 15-Point Games Led SDSU in Scoring	-22 Season Games 0 0	SDSU W/L 0-0 0-0 0-0	Career Games 26 7 8	SDSU & UP W/I 7-19 2-5 1-7

SFASON/CARFFR HIGHS

Season Career	9 vs. UT Arlington (11/20/21) 12 vs. San Jose State (2/8/21)
Reboun	ds
Season	4 vs. UT Arlington (11/20/21)
Career	8 vs. Catholic University (12/12/

Assists

Season	1 vs. Southern California (11/26/21)
	1 vs. UC Riverside (11/9/21)
Career	3 vs. UC Irvine (11/27/20)

[/]17)[×]

Field Goals

Season	2 vs.	UT Arlington	(11/20/21)
Career	5 vs.	Pepperdine	(12/6/20)

Field Goals Attempted

Season	3 vs. Southern California (11/26/21)
	3 vs. Georgetown (11/25/21)
	3 vs. UC Riverside (11/9/21)
Career	7 at Utah State (1/16/21)

Three-Point Field Goals

Season	1 vs. Arizona State (11/18/21)
	1 vs. UC Riverside (11/9/21)
Career	1 vs. Arizona State (11/18/21)
	1 vs. UC Riverside (11/9/21)
	1 vs. Boise State (2/25/21)
	1 vs. San Jose State (2/10/21)
	1 vs. Colorado State (1/4/21)
	1 vs. Brigham Young (12/18/20)
	1 vs. UC Irvine (11/27/20)
	1 vs. Rutgers (12/17/18)*
	1 vs. Minnesota (1/18/18)*
	1 at Michigan (1/15/18)*
	1 at Ohio State (1/11/18)*
	1 vs. Catholic University 12/12/17
	1 vs. Gardner-Webb (12/9/17)*
	1 vs. Jackson State (11/20/17)*

Three-Point FG Attempted

Season	3 vs. Georgetown (11/25/21)
	3 vs. UC Riverside (11/9/21)
Career	3 vs. Georgetown (11/25/21)
	3 vs. UC Riverside (11/9/21)
	3 vs. Boise State (2/25/21)
	3 at Utah State (1/14/21)
	3 vs. UC Irvine (11/27/20)

Free Throws

5 vs. UT Arlington (11/20/21) Season 8 vs. San Jose State (2/8/21) Career

Free Throws Attempted

6 vs. UT Arlington (11/20/21) Season Career 10 vs. San Jose State (2/8/21)

Steals

Season Career 3 vs. Pepperdine (12/6/20)

Blocked Shots

3 vs. UC Riverside (11/9/21) Season 3 vs. UC Riverside (11/9/21) Career

Minutes Played

21:55 vs. UT Arlington (11/20/21) Season 25 vs. Minnesota (1/18/18)* Career

*-at Maryland

23 • JOSHUA TOMAIĆ

FORWARD • 6-9 • 230 • SENIOR - 1L LANZAROTE, CANARY ISLANDS, SPAIN (CANARIAS ACADEMY/MARYLAND)

2020-21 - Mountain West Scholar-Athlete, Academic All-Mountain West, Aztec Scholar-Athlete

Rankinas

NCAA - No. 347 - Blocked Shots per Game (0.86) MW - No. 13 - Blocked Shots (0.86/a)

Quick Hits

- Is believed to be the first Canarian to compete for an NCAA collegiate basketball program. •
- Speaks Spanish, English, German and Croatian.
- Has a 7-1 wing span and can play with his back to the basket, step out and hit from long range as well as run the floor.
 - In his first 28 games at SDSU had 128 pts. versus 83 total points in 62 appearances in his three seasons at Maryland and, through his first 24 games as an Aztec had more than doubled his highest single-season point total (57 pts as a freshman in 26 games).

Season Highlights

- Set a career-high with three blocks in the season opener vs. UC Riverside (11/9).
- At Brigham Young (11/12), grabbed a season-best three rebounds.
- Was 5-of-6 from the line, scored 9 points and grabbed 4 boards, all season-bests vs. UT Arlington (11/20).

As a Senior (2020-21 Season)

- Made Aztec debut vs. No. 22/21 UCLA (11/25) & in 15 minutes grabbed 3 rebs, had one assist and one steal along with 9 pts.
- Set a career-best with 12 points vs. San Jose State (2/8), including going 8-of-10 from the line and equaled his season-high with 7 rebounds.
- .505 FG percentage ranked No. 2 on the team among those with at least double-digit FG attempts.

As a Junior at Maryland (2019-20 Season)

- Appeared in 16 games, all off the bench.
- Shot .727 (8-of-11) from the floor.
- Scored eight of his 18 points on the season (44.4 percent) in the final three games of the year. •
- Played a key role in helping Maryland win a share of the 2020 Big Ten RS championship.

As A Sophomore at Maryland (2018-19 Season)

- Appeared in 21 games with one starting assignment, vs. Radford.
- Grabbed a season-high five boards vs. North Carolina A&T, which included a season-best two on the offensive glass.

As A Redshirt Freshman at Maryland (2017-18 Season)

- Appeared in 26 games with one start coming at Indiana.
- Totaled four games with five or more rebounds, including a career-best eight vs. Catholic University.
- In three games, vs. Catholic University, Iowa and Wisconsin, ripped down a season and career-high three offensive rebounds.

As A Freshman at Maryland (2016-17 Season)

- Utilized his redshirt season.
- Represented Spain in the 2017 FIBA Americas U19 Championships in Cairo, Egypt.

Trending

- Has appeared in a career-high 37 consecutive games, dating back the last two games of his Maryland career in 2019-20.
- Is the only player on the roster to play against Big Ten competition, compiling a 23-17 record while at Maryland (2018-20), but in five games against Michigan is 1-4.
- Is the only player on the roster to have competed in multiple NCAA tournaments (in 2018-19 at Maryland and 2020-21 with San Diego State).
- In his last seven games against Power Conference teams, has a 6-1 record, including 2-1 with San Diego State.

TOMAIĆ CAREER STATISTICS *- at Mary													Maryland						
Year	G-GS	MinAvg.	FG-FGA	Pct.	3P-3PA	Pct.	FT-FTA	Pct.	OR	DR	Reb	Avg.	PF-D	AT	TO	BS	ST	Pts	Avg.
17-18*	26-1	230-8.8	20-31	.645	7-15	.467	10-17	.588	17	30	47	1.8	21-0	8	10	6	0	57	2.2
18-19*	20-1	71-3.6	4-9	.444	0-1	.000	0-1	.000	5	11	16	0.8	10-0	0	5	3	0	8	0.4
19-20*	16-0	71-4.4	8-11	.727	0-2	.000	2-4	.500	4	4	8	0.5	12-0	0	0	1	0	18	1.1
20-21	28-1	443-15.8	49-97	.505	5-23	.217	25-36	.694	40	53	93	3.3	74-1	17	22	12	17	128	4.6
21-22	7-0	101-14.4	4-15	.267	2-10	.200	6-8	.750	5	6	11	1.6	7-0	2	5	6	0	16	2.3
TOTAL	97-3	916-9.4	85-163	.521	14-51	.275	43-66	.652	71	104	175	1.8	124-1	27	42	28	17	227	2.3

2021-22 GAME-BY-GAME STATISTICS

(toe-MY-itch)

Opponent	GS	MP	FG	3FG	FT	O-D-R	PF	TP	A	TO	s	B
UC RIVERSIDE		18	1-3	1-3	1-2	0-1-1	1	4	1	1	0	3
at Brigham Young		15	0-1	0-1	0-0	0-3-3	0	0	0	0	0	0
ARIZONA STATE		11	1-2	1-1	0-0	1-0-1	1	3	0	1	0	0
UT ARLINGTON		22	2-2	0-0	5-6	3-1-4	2	9	0	3	0	0
vs. Georgetown		10	0-3	0-3	0-0	0-1-1	0	0	0	0	0	1
vs. Southern California		8	0-3	0-1	0-0	0-0-0	1	0	1	0	0	0
LONG BEACH STATE		17	0-1	0-1	0-0	1-0-1	2	0	0	0	0	2
at Michigan												_
CAL STATE FULLERTON												_
vs. Saint Mary's												
UC SAN DIEGO												
SAN DIEGO CHRISTIAN												
at UNLV												_
FRESNO STATE												_
NEVADA												
at Wyoming												
at New Mexico												
UNLV												_
BOISE STATE												_
at Utah State												
NEW MEXICO												
at Colorado State												_
at San Jose State												
AIR FORCE												
UTAH STATE												
at Fresno State												
at Boise State												
SAN JOSE STATE												
COLORADO STATE												
at Nevada												

MISCELLANEOUS STATS/MARYLAND & SAN DIEGO STATE RECORD

2021-	22 Season		Career	
Category	Games	SDSU W/L	Games	UM & SDSU W/L
Double-Figure Scoring	0	0-0	3	2-1
15+ Point Games	0	0-0	0	0-0
Led SDSU in Scoring	0	0-0	0	0-0
Led SDSU in Rebounding	0	0-0	3	3-0
Led SDSU in Assists	0	0-0	1	1-0
10+ Rebound Games	0	0-0	0	0-0

Consecutive Games	Current	Long
Consecutive Games Played	37	37*
Without Fouling Out	20	75
Scoring A Point	-	14
Double Figure Scoring	-	1
With At Least One Assist	-	4
Consecutive Starts	-	1
* - Denotes an active streak		

eason	18 at Brigham Young (11/12/21)
areer	18 at Brigham Young (11/12/21)
	18 vs. Saint Mary's (12/22/20)

Rebounds

11 vs. Long Beach State (11/30/21) Season 15 at Arizona State (12/10/20) Career

<u>Assists</u>

2 vs. Long Beach State (11/30/21) Season 2 vs. UC Riverside (11/9/21) 4 vs. San José State (3/2/19) Career

Field Goals

6 at Brigham Young (11/12/21) Season Career 8 vs. Saint Mary's (12/22/20)

Field Goals Attempted

Season	8 vs. UT Arlington (11/20/21)	
Career	12 at Arizona State (12/10/20)	

Three-Point Field Goals

1 vs. Arizona State (11/18/21) Season Career 1 vs. Arizona State (11/18/21)

Three-Point FG Attempted

1 vs. Long Beach State (11/30/21) Season 1 vs. Arizona State (11/18/21) Caree 2 at Arizona State (12/10/20)

Free Throws

6 at Brigham Young (11/12/21) Season 8 vs. Nevada (1/7/21) Career

Free Throws Attempted

12 at Brigham Young (11/12/21) Season Career 10 vs. Nevada (1/7/21)

Steals

Season	2 vs. Long Beach State (11/30/21)
Career	3 vs. San Jose State (2/8/21)
	3 at Utah State (1/14/21)

Blocked Shots

4 vs. Georgetown (11/25/21) Season Career 6 vs. Saint Mary's (12/22/20)

Minutes Played

30:29 vs. Arizona State (11/18/21) Season 32 vs. Utah State (2/9/19) Career

IN THE SDSU RECORD BOOK

CAREER

- **Blocked Shots**
- No. 5 116 FRESHMAN

Blocked shots No 4 - 39 Rebounds

No. 8 - 187

MENCAL CADEED STATISTICS

IVILIN	<u> </u>	ANEEN JIA																	
Year	G-GS	MinAvg.	FG-FGA	Pct.	3P-3PA	Pct.	FT-FTA	Pct.	OR	DR	Reb	Avg.	PF-D	AT	TO	BS	ST	Pts	Avg.
18-19	34-20	642-18.9	72-133	.541	0-0	.000	46-65	.708	80	107	187	5.5	94-4	20	22	39	9	190	5.6
19-20	13-13	263-20.2	37-60	.617	0-0	.000	16-25	.640	27	62	89	6.8	30-0	4	14	22	10	90	6.9
20-21	28-27	600-21.4	88-152	.579	0-3	.000	51-85	.600	56	114	170	6.1	75-2	16	32	39	16	227	8.1
21-22	7-7	172-24.6	21-38	.553	1-2	.500	14-28	.500	14	41	55	7.9	18-0	6	13	16	5	57	8.1
TOTAL	82-67	1678-20.5	218	383569	1-5	.200	127-203	.626	177	324	501	6.1	217-6	46	81	116	40	564	6.9



NATHAN MENSAH

FORWARD • 6-10 • 230 • SENIOR - 3L

LABADI, ACCRA, GHANA (FINDLEY PREP (NEV.))

2020-21 - Honorable Mention All-Mountain West, Mountain West All-Defensive Team, Dr. Jim Malik Academic Achievement Award, Aztec Scholar-Athlete

Opponent

UC RIVERSIDE

at Brigham Young

ARIZONA STATE

2019-20 - Aztec Scholar-Athlete; 2018-19 - Aztec Scholar-Athlete

Rankings

- NCAA No. 37 Blocks per Game (2.29), No. 39 Total Blocks (16), No. 90 Defensive Rebounds per Game (5.86), No. 101 - Rebounds per Game (7.9), No. 126 - Total Rebounds (55), No. 288 - Free Throw Attempts (28), No. 316 - Offensive Rebounds per Game (2.00)
- MW No. 1 Blocks (2.29/g), No. 7 Rebounds (7.86/g), No. 7 Defensive Rebounds (5.86/q), No. 9 - Offensive Rebounds (2.00/q)

Quick Hits

- With 11 rebounds vs. Long Beach State (11/30) became the seventh player in the Dutcher/Fisher era (since the start of the 1999-00 season) to score 500 points, grab 500 rebounds and block 100 shots as an Aztec.
- Enters the Michigan game No. 5 on the program's career blocks list with 116 and is two rejections from tying Michael Cage (1981-84) for No. 4 (118).

Season Highlights

- Scored eight points and led all rebounders with 10 boards in the season opener vs. UC Riverside (11/9).
- Led the team, and equaled his career-high with 18 points at Brigham Young (11/12).
- Was a rebound shy of a double double (10 pts, 9 rebs) vs. Arizona State (11/18).
- Blocked a season-high 3 shots vs. UT Arlington (11/20).
- In two games in the Paycom Wooden Legacy averaged 6.0 pts, 6.5 rebounds, 3.5 blocks & 1.0 steals in 25 mins per aame and shot .455 from the floor.
- Had seven blocks in two games (50 minutes played) in the Paycom Wooden Legacy, an average of 5.6 blocks per 40 minutes played.
- Snatched a season-best 11 rebounds vs. Long Beach State (11/30).

As A Junior (2020-21 Season)

MW Rankings: 3rd in blocks, 9th in offensive rebounds, 9th in rebounds, 14th in defensive rebounds NCAA Rankings: 64th in blocks, 97th in blocks per game, 170th in rebounds, 251st in offensive rebounds per game, 314th in rebounds per game, 333rd in double doubles

Was one of three players in Div. I to record at least 18 points, 13 rebounds and 6 blocks in a game and among them had the best shooting .889 (8-of-9 FGs) & free throw percentage 1.000 (2-of-2).

As A Sophomore (2019-20 Season)

- Due to an injury, was limited to competition in the first 13 games of the season, all starts.
- Despite the limited number of games he played, his 22 blocks would have still ranked ninth in the MW and extrapolated out to 32 games, he would have led the league with 54 blocks.

As A Freshman (2018-19 Season)

- MW Rankings: 5th in blocks, 10th in offensive rebounds, 16th in rebounds.
- Made his collegiate debut against Arkansas-Pine Bluff.
- 187 rebounds and a team-leading 39 blocks rank eighth and fourth, respectively, in SDSU's Division I freshman record book.

Trending

- Against Long Beach State grabbed 11 rebounds without scoring a point. He is the only Aztec, since *-Denotes an active stread the start of the 1996-97 season, to grab double digit rebounds in a game but not appear in the scoring column.
- Has at least one blocked shot in 13 straight games & 16 of his last 17 contests and in 5-of-7 games this season has multiple rejections.
- His 1.41 blocks per game for his career is the fourth highest among Aztecs who have at least 100 rejections in his career and is higher than San Diego State Hall of Fame inductee Michael Caae.
 - Has blocked multiple shots in a game 33 times and the Aztecs are 26-7 when he does so.
 - Is the only player in the nation to have blocked at least 16 shots, have a field goal percentage of at least .550 and is shooting at least .500 from the bonus distance this season.

UT ARLINGTON	*	21	3-8	0-0	3-5	2-2-4	3	9	1	5	0	3
vs. Georgetown	*	23	1-5	0-0	2-2	2-4-6	2	4	0	2	1	4
vs. Southern California	*	27	4-6	0-0	0-3	1-6-7	2	8	0	0	1	3
LONG BEACH STATE	*	22	0-3	0-1	0-0	2-9-11	4	0	2	2	2	2
<u>at Michigan</u>												
CAL STATE FULLERTON												
vs. Saint Mary's												
UC SAN DIEGO												
SAN DIEGO CHRISTIAN												
<u>at UNLV</u>												
FRESNO STATE												
NEVADA												
at New Mexico												
UNLV												
BOISE STATE												
<u>at Utah State</u>												
NEW MEXICO												
at Colorado State												
<u>at San Jose State</u>												
AIR FORCE												
UTAH STATE												
at Fresno State												
at Boise State												
SAN JOSE STATE												
COLORADO STATE												
at Nevada												

2021-22 GAME-BY-GAME STATISTICS

4-4 0-0 0-2 1-9-10

<u>30 3-5 1-1 3-4 2-7-9 2 10</u>

6-7 0-0 6-12 4-4-8

24

23

FG 3FG FT O-D-R PF TP

1

4 18 0 2 0

MISCELLANEOUS STATS/SAN DIEGO STATE RECORD

	2021-	22 Season		Career	
1	Category	Games	SDSU W/L	Games	SDSU W/L
	Double-Figure Scoring	2	1-1	22	19-3
	15-Point Games	1	0-1	6	5-1
	Double-Doubles	0	0-0	5	5-0
	10-Rebounding Games	2	2-0	11	11-0
ļ	Led SDSU in Scoring	1	0-1	4	2-2
	Led SDSU in Rebounding	5	3-2	29	22-7
	Led SDSU in Assists	1	1-0	1	1-0

59 One Turnover or Less 2-1 43-16

Consecutive Games	Current	Long
Double-Figure Scoring	-	4
Double-Figure Rebounding	1	2
Consecutive Games Played	35	47
Without Fouling Out	8	22
Scoring A Point	-	33
One Turnover or Less	-	15



A TO

1

Р.	7	HT.	
г	U	ш	ш

I VIII J	
Season	9 vs. Southern California (11/26/21)
	4 at Brigham Young (11/12/21)
Career	14 at Air Force (1/22/21)

<u>Rebounds</u>

Season6 vs. Southern California (11/26/21)Career7 vs. UC Irvine (11/27/20)

<u>Assists</u>

RJJIJIJ	
Season	1 at Brigham Young (11/12/21)
Career	3 vs. Pepperdine (12/6/20)
	3 at UNLV (3/14/19)
	3 at Utah State (2/26/19)
	3 at Colorado State (2/12/19)

Field Goals

Season 4 vs. Southern California (11/26/21) Career 5 at Air Force (1/22/21)

Field Goals Attempted

Season	7 vs. Southern California (11/26/21)
Career	9 vs. UCLA (11/25/20)
	9 at Brigham Young (11/9/19)

Three-Point Field Goals

Season	1 vs. Long Beach State (11/30/21)
	1 vs. Southern California (11/26/21)
Career	1 vs. Long Beach State (11/30/21)
	1 vs. Southern California (11/26/21)
	1 vs. Nevada (1/7/21)
	1 vs. Pepperdine (12/6/20)
	1 vs. UNLV (1/26/19)
	1 vs. New Mexico (1/15/19)
	1 vs. Brown (12/29/18)

Three-Point FG Attempted

Season	2 vs. Long Beach State (11/30/21)
Career	3 vs. Pepperdine (12/6/20)

Free Throws

Season	
Career	4 at Air Force (1/22/21)
	4 vs. UC Irvine (11/27/20)
	4 vs. Brown (12/29/18)

Free Throws Attempted

Season	3 vs. Georgetown (11/25/21)
Career	8 vs. UC Irvine (11/27/20)

Steals

Season	2 vs. Southern California (11/26/21)
	2 at Brigham Young (11/12/21)
Career	4 at Colorado State (2/12/19)

Blocked Shots

eason	
areer	2 vs. Nevada (1/9/20)
	2 vs. Utah State (3/7/20)
	2 at UNLV (3/14/19)
	2 at Utah State (2/26/19)
	2 vs. Air Force (1/30/19)
	2 vs. CSUN (1/1/19)

Minutes Played

Season	20:48 vs. Southern California (11/26/21)
Career	26 vs. Pepperdine (12/6/20)
	26 at Utah State (2/26/19)
	26 vs. Nevada (2/20/19)

33 • AGUEK AROP

FORWARD • 6-6 • 220 • SENIOR - 3L OMAHA, NEB. (OMAHA SOUTH HIGH)

(ah-GWUK ah-ROPE)

<u>Quick Hits</u>

- Only Aztec in the last two years (2019-20 & 2020-21) to grab more offensive than defensive rebounds (56 offensive, 40 defensive).
- Grabbed 56 offensive rebounds in 496 minutes in the last two seasons, an average of 4.5 offensive boards per 40 minutes played.
- For his Aztec career, spanning 78 games, is the only player on the roster who has more offensive rebounds than defensive boards (99 offensive, 95 defensive).
- Named the 2016 Nebraska Gatorade Player of the Year after leading Omaha South Prep to a Class A state title and a 28-1 record as a junior in high school.

Season Highlights

- Made his season debut at Brigham Young (11/12) where he was 2-of-2 from the field (4 pts), grabbed three boards, had two steals and an assist.
- In the Paycom Wooden Legacy averaged 6.5 pts. 4.5 rebs. & 1.5 steals in 17.5 minutes & shot .600
 from the floor, incl. his first 3-pointer in the last 15 appearances.

As a Junior in 2020-21

- Limited to 20 games, including earning his first seven career starts.
- In 9-of-20 games, totaled more offensive than defensive boards, including a season and career-high five offensive boards vs. San Jose State (2/8).
- For the second consecutive season grabbed more offensive (30) than defensive rebounds (16).
- Scored a career-high 14 points at Air Force (1/22) where he went 5-of-5 from the floor and 4-of-6 from the line.

As a Sophomore in 2019-20

- Due to injury was limited to 22 games, all off the bench.
- From the floor shot 50.0 percent (32-of-64).
- The only Aztec to record more offensive rebounds (26) than defensive boards (24).
- In 11-of-22 games he had either more offensive than defensive rebounds or the two stats were equal.
- In the final six games of the season went 12-of-17 (70.6 percent) from the floor with 12 rebounds, seven on the offensive glass, four blocks and three steals in 12.4 minutes per game.

As a Freshman in 2018-19

- Made his collegiate debut in the opener vs. Arkansas Pine-Bluff grabbing 2 boards in nine minutes.
- Had at least one offensive rebound in 10-of-11 games to finish the season.
- Had 83 rebounds in just 453 minutes during the season (7.3 rebounds per 40 minutes).

Trending

- In his last three games has gone 7-of-13 (.538) from the field, including 2-of-3 (.667) from the 5 bonus distance, grabbed 10 rebounds, 6 on the offensive glass, and totaled three steals.
- In 47-of-78 career games, his defensive boards are fewer than or equal to his offensive rebounds.

2	2021	-22 G	SAME	-BY-	GAN	NE STAT	TIST	ICS				
Opponent	GS	MP	FG	3FG	FT	O-D-R	PF	TP	A	TO	s	B
UC RIVERSIDE		DNP										
at Brigham Young		13	2-2	0-0	0-0	1-2-3	3	4	1	0	2	0
ARIZONA STATE		6	0-1	0-1	0-0	2-0-2	0	0	0	2	0	0
UT ARLINGTON		DNP										
<u>vs. Georgetown</u>		14	2-3	0-0	0-3	2-1-3	0	4	0	1	1	0
vs. Southern California		21	4-7	1-1	0-0	3-3-6	4	9	0	0	2	0
LONG BEACH STATE		10	1-3	1-2	0-0	1-0-1	1	3	0	0	0	0
at Michigan												
CAL STATE FULLERTON												
vs. Saint Mary's												
UC SAN DIEGO												
SAN DIEGO CHRISTIAN												
at UNLV												
FRESNO STATE												
NEVADA												
at Wyoming												
at New Mexico												
UNLV												
BOISE STATE												
at Utah State												
NEW MEXICO												
at Colorado State												
at San Jose State												
AIR FORCE												
UTAH STATE												
at Fresno State												
at Boise State												
SAN JOSE STATE												
COLORADO STATE												
at Nevada												

MISCELLANEOUS STATS/SAN DIEGO STATE RECORD

2021-	22 Season		Career	
Category	Games	SDSU W/L	Games	SDSU W/L
Double-Figure Scoring	0	0-0	4	3-1
15-Point Games	0	0-0	0	0-0
Led SDSU in Scoring	0	0-0	0	0-0
Led SDSU in Rebounding	0	0-0	2	1-1
Led SDSU in Assists	0	0-0	3	2-1
Multiple Steals	2	0-2	7	4-3
One Turnover or Less	5	3-2	62	45-17

onsecutive Games	Current	Long
onsecutive Games Played	3	17
/ithout Fouling Out	76	76*

Without Fouling Out	76	76*
Scoring A Point	3	16
One Turnover or Less	3	12
* - Denotes an active streak		

AROP CAREER STATISTICS

ANUI		<u>ler Jianj</u>																	
Year	G-GS	MinAvg.	FG-FGA	Pct.	3P-3PA	Pct.	FT-FTA	Pct.	OR	DR	Reb	Avg.	PF-D	AT	TO	BS	ST	Pts	Avg.
18-19	31-0	453-14.6	37-83	.446	3-15	.200	19-31	.613	34	49	83	2.7	48-1	30	26	18	17	96	3.1
19-20	22-0	218-9.9	32-64	.500	0-6	.000	5-8	.625	26	24	50	2.3	23-0	8	13	5	8	69	3.1
20-21	20-7	278-13.9	33-68	.485	2-13	.154	15-31	.484	30	16	46	2.3	45-0	13	18	3	14	83	4.2
21-22	5-0	63-12.6	9-16	.563	2-4	.500	0-3	.000	9	6	15	3.0	8-0	1	3	0	5	20	4.0
TOTAL	78-7	1,012-13.0	111-231	.481	7-38	.184	39-73	.534	99	95	194	2.5	124-1	52	60	26	44	268	3.4



GAME 1 San Diego State 66 UC Riverside 53

Nov. 9, 2021 | San Diego, Calif. Viejas Arena | Att: 11,729

SAN DIEGO — Matt Bradley led all scorers with 23 points and Trey Pulliam added 15 as the San Diego State men's basketball team defeated the UC Riverside Highlanders 66-53 to open the 2021-22 season on Tuesday night in Viejas Arena.

"Obviously, it's a very good Riverside team and we knew this would be a test,"Aztecs coach Brian Dutcher said. "We prepared hard for it. They were good, but our defense over the years has been good and it was good again tonight. We knew they had to make a lot of threes to beat us. They caught us in some help situations where they kicked it out. They're well coached and they're disciplined, and they play the right way. We had enough grit and toughness about us to be productive at both ends of the floor. I thought Trey Pulliam did a good job getting to his mid-range game and Matt Bradley attacked the paint well. We played downhill against them and we weren't just stuck on the perimeter. We were aggressive getting downhill to the basket and I thought that helped us."

Bradley's 23 points are the most for an Aztecs (1-0) in his debut since Jerome Habel scored 23 against California on Nov. 18, 2006. Bradley has scored in double figures in 14 straight games.

San Diego State's win over UC Riverside (0-1) was its 12th in as many tries and is the second longest active winning streak for the program against any opponent. It is also the 16th straight victory against an in-state opponent, the 20th straight against a Big West foe and the ninth consecutive season opening win.

The lead changed five times in the first 13 minutes, but a layup by Keshad Johnson with 6:55 to go in the half gave San Diego State a 22-20 lead, one it would not relinquish. The Aztecs used a 10-0 run late in the half to build a double-digit lead and took a 40-30 advantage into halftime.

UC Riverside got the lead down to four points three times in the second half before the Aztecs put the game away and won by 13.

Pulliam reached double figure scoring for the fifth time in the last six games and Nathan Mensah added eight points, 10 rebounds and a pair of blocks. He has 102 blocks in his career and is now tied with Billy White for No. 8 on the program's career blocked shots list.

San Diego State next travels to Brigham Young for a Friday matchup with the Cougars in Provo. The tip is scheduled for 7 p.m. MT.

UC Riversi	de	FG	3FG	FT	R	F	TP	Α	TO	S	B	MP
Moorman II	*	4-11	1-6	0-1	5	4	9	2	1	2	0	33
McRae	*	6-10	0-0	1-1	4	2	13	1	1	0	0	26
Pullin	*	3-8	1-3	2-2	5	2	9	4	5	0	0	37
Cameron	*	1-7	0-4	2-2	4	4	4	1	3	1	0	33
Pickett	*	2-3	2-2	1-2	4	4	7	1	1	2	0	36
Mading		1-3	1-3	0-0	0	0	3	0	1	0	0	6
Tattersall		1-4	1-4	1-1	1	2	4	1	1	1	0	12
Martinez		2-5	0-0	0-0	3	2	4	0	2	0	0	14
Elkaz		0-0	0-0	0-0	0	1	0	0	0	0	0	3
TEAM				0					0			
Totals 20-5	51	6-22	7-9	26	21	53	12	15	6	0	0	200
	51	6-22	7-9	26	21	53	12	15	6	0	0	200
			7-9 3FG	26 FT	21 R	53 F	12 TP	15 A	6 TO	0 S	0 B	200 MP
Totals 20-5									-	-	-	
Totals 20-5 San Diego	Sta	te FG	3FG	FT	R	F	TP	A	TO	s	В	MP
Totals 20-5 San Diego Johnson	Sta *	te FG 2-4	3FG 0-1	FT 0-3	R 2	F	TP 4	A 0	TO 2	S	B	<u>MP</u> 18
Totals 20-5 San Diego Johnson Mensah	Sta *	te FG 2-4 4-4	3FG 0-1 0-0	FT 0-3 0-2	R 2 10	F 2	TP 4	A 0 2	TO 2	S	B 0 2	<u>MP</u> 18 24
Totals 20-5 San Diego Johnson Mensah Seiko	Sta * *	te FG 2-4 4-4 0-2	3FG 0-1 0-0 0-2	FT 0-3 0-2 0-0	R 2 10 4	F 2 1	TP 4 8 0	A 0 2 1	TO 2 1	S 1 1 0	B 0 2 0	MP 18 24 29
San Diego Johnson Mensah Seiko Bradley	Sta * *	te FG 2-4 4-4 0-2 8-13	3FG 0-1 0-0 0-2 0-0	FT 0-3 0-2 0-0 7-9	R 2 10 4 2	F 2 1 1	TP 4 8 0 23	A 0 2 1	TO 2 1 3	S 1 1 0	B 0 2 0 1	MP 18 24 29 33
Totals 20-5 San Diego Johnson Mensah Seiko Bradley Pulliam	Sta * *	te FG 2-4 4-4 0-2 8-13 7-16	3FG 0-1 0-0 0-2 0-0 1-3	FT 0-3 0-2 0-0 7-9 0-0	R 2 10 4 2 4	F 2 1 1 3	TP 4 8 0 23 15	A 0 2 1 1 1	TO 2 1 1 3 2	S 1 0 1 0	B 0 2 0 1 0	MP 18 24 29 33 31
Totals 20-5 San Diego Johnson Mensah Seiko Bradley Pulliam Tomaic	Sta * *	te FG 2-4 4-4 0-2 8-13 7-16 1-3	3FG 0-1 0-0 0-2 0-0 1-3 1-3	FT 0-3 0-2 0-0 7-9 0-0 1-2	R 2 10 4 2 4 1	F 2 1 1 1 3	TP 4 8 0 23 15 4	A 0 2 1 1 1 1	TO 2 1 1 3 2 1	S 1 0 1 0 0	B 0 2 0 1 0 3	MP 18 24 29 33 31 18
Totals 20-5 San Diego Johnson Mensah Seiko Bradley Pulliam Tomaic Butler	<u>Sta</u> * * *	te FG 2-4 4-4 0-2 8-13 7-16 1-3 0-1	3FG 0-1 0-0 0-2 0-0 1-3 1-3 1-3 0-0	FT 0-3 0-2 0-0 7-9 0-0 1-2 5-6	R 2 10 4 2 4 1 1	F 2 1 1 3 1 3	TP 4 8 0 23 15 4 5	A 0 2 1 1 1 1 1 1	TO 2 1 1 3 2 1 2	S 1 1 0 1 0 0 0	B 0 2 0 1 0 3 0	MP 18 24 29 33 31 18 16
Totals 20-5 San Diego Johnson Mensah Seiko Bradley Pulliam Tomaic Butler Diabate	<u>Sta</u> * * *	te FG 2-4 4-4 0-2 8-13 7-16 1-3 0-1 0-1	3FG 0-1 0-0 0-2 0-0 1-3 1-3 1-3 0-0 0-1	FT 0-3 0-2 0-0 7-9 0-0 1-2 5-6 1-2	R 2 10 4 2 4 1 1 2	F 2 1 1 3 1 3 1	TP 4 8 0 23 15 4 5 1	A 0 2 1 1 1 1 1 1 0	TO 2 1 1 3 2 1 2 1 2 0	S 1 0 1 0 0 0 0 0	B 0 2 0 1 0 3 0	MP 18 24 29 33 31 18 16 10
Totals 20-5 San Diego Johnson Mensah Seiko Bradley Pulliam Tomaic Butler Diabate Baker-Mazai	<u>Sta</u> * * *	te FG 2-4 4-4 0-2 8-13 7-16 1-3 0-1 0-1 1-4	3FG 0-1 0-0 0-2 0-0 1-3 1-3 1-3 0-0 0-1 0-1	FT 0-3 0-2 0-0 7-9 0-0 1-2 5-6 1-2 4-5	R 2 10 4 2 4 1 1 2 6	F 2 1 1 3 1 3 1 0	TP 4 8 0 23 15 4 5 1 6	A 0 2 1 1 1 1 1 1 0 0	TO 2 1 3 2 1 2 1 2 0 0	S 1 0 1 0 0 0 0 0 0 0	B 0 2 0 1 0 3 0 1 1	MP 18 24 29 33 31 18 16 10 14

Halftime: San Diego State 40, UC Riverside 30. FG%: San Diego State 46.9, UC Riverside 39.2. 3FG%: UC Riverside 27.3, San Diego State 18.2. FT%: UC Riverside 77.8, San Diego State 62.1. Officials: Tony Padilla, James Ford, Johnny Harrington. Technicals: none.



Y

<u>GAME 2</u> Brigham Young 66 San Diego State 60

Nov. 12, 2021 | Provo, Utah Marriott Center | Att.: 16,470

PROVO, Utah -- Aztec senior Nathan Mensah tied a career-high with 18 points and eight rebounds and classmate Trey Pulliam added 12 points and four assists but it was not enough as Brigham Young defeated San Diego State 66-60 on Friday evening.

"Well, obviously this is a major road game played in second game of the year," Aztec head coach Brian Dutcher said. "And I knew we weren't playing up to what we're going to be down this down the road, but I thought we competed hard enough to keep ourselves in the game and give ourselves a chance to win. We have to execute better at times. But I liked our grit. I liked our fight, like the way we got on the ball after loose balls, got on the floor, dove after it, and competed at a high level. Obviously, the keys of the game were trying to contain Barcello. He made the big basket at the end and to keep Lohner off the glass and he had the big tip and at the end. So we worked hard all game to prevent those things, but at the end those are the two players that made the plays that kind of sealed the victory for them."

In a closely contested game in which neither team led by more than six points, sophomore Keith Dinwiddie Jr. connected on a three-point field goal to give the Aztecs a 54-53 lead with 6:19 to play. It was San Diego State's final lead of th evening.

Brigham Young responded with an 8-2 run. Alex Barcello, who scored a team-high 17 points, scored six points during that spurt that put the Cougars up 61-56.

The Aztecs cut the deficit to three points on two occasions but was unable to draw any closer.

NATHAN CAN'T MISS

As previously mentioned, Nathan Mensah tied a career-high with 18 points on the strength of 6-of-7 shooting from the field. The senior is now 10-for-11 from the floor in his two games this season. He went 4-for-4 from the field in the season opener against UC Riverside.

DEFENSE RULES

San Diego State limited Brigham Young to 38.6 percent field goal shooting. It marked just the second time in the last 43 games (41-2) that the Aztecs have lost when limiting the opposition to 40 percent or less from the field.

	tate	G	3FG	FT	R	F	TP	Α	TO	S	В	MP
Johnson *		-4	0-1	1-2	6	1	3	0	3	0	0	19
Mensah *	· 6	-7	0-0	6-12	8	4	18	0	2	0	1	23
Seiko *	2	-7	1-5	0-0	3	1	5	1	0	1	0	30
Bradley *	· 4-	11	0-2	0-0	3	3	8	2	2	0	0	23
Pulliam *	5-	14	1-6	1-2	3	3	12	4	0	0	0	36
Butler	2	-5	0-1	0-1	1	5	4	0	2	2	0	13
Baker-Mazara	1	-5	0-2	0-0	1	2	2	0	1	0	0	7
Tomaic	(-1	0-1	0-0	3	0	0	0	0	0	0	15
Diabate	0	-1	0-0	1-2	3	1	1	0	0	0	0	10
Arop	2	-2	0-0	0-0	3	3	4	1	0	2	0	12
Dinwiddie Jr.	1	-4	1-4	0-0	0	0	3	1	0	1	0	11
TEAM					4				1			
Totals	24-0	51	3-22	9-19	38	23	60	9	11	6	1	200
Brigham You	ing l	G	3FG	FT	R	F	TP	Α	TO	s	В	MP
Brigham You George		-3	3FG 0-1	FT 2-4	R 3	F	TP 4	A	TO	S 0	B 2	<u>MP</u> 17
George *	ំា	-3										
<u>George</u> * Lohner*	1 3-	-3	0-1	2-4	3	1	4	1	1	0	2	17
George * Lohner * Baxter *	1 3-	-3 12 -4	0-1 0-4	2-4 1-2	3	1	4	1 0	1	0	2	17
George * Lohner * Baxter *	3- 3- 2-	-3 12 -4 12	0-1 0-4 0-0	2-4 1-2 0-0	3 8 4	1 4 2	4 7 6	1 0 1	1 2 0	0 0 0	2 0 1	17 31 10
George * Lohner * Baxter * Lucas * Barcello *	3- 3- 2- 6-	-3 12 -4 12	0-1 0-4 0-0 1-3	2-4 1-2 0-0 8-8	3 8 4 3	1 4 2 1	4 7 6 13	1 0 1 5	1 2 0 1	0 0 0	2 0 1 0	17 31 10 32
George * Lohner * Baxter * Lucas * Barcello * Knight	3- 3- 2- 6-	-3 12 -4 12 10	0-1 0-4 0-0 1-3 3-5	2-4 1-2 0-0 8-8 2-2	3 8 4 3 2	1 4 2 1 1	4 7 6 13 17	1 0 1 5 3	1 2 0 1 3	0 0 0 0	2 0 1 0 0	17 31 10 32 34
George * Lohner * Baxter * Lucas *	1 3- 3- 3- 3- 3- 3- 3- 4- 3- 4- 4- 4- 4- 4- 4- 4- 4- 4- 4- 4- 4- 4-	-3 12 -4 12 10 -7	0-1 0-4 0-0 1-3 3-5 0-2	2-4 1-2 0-0 8-8 2-2 2-4	3 8 4 3 2 6	1 4 2 1 1 1	4 7 6 13 17 8	1 0 1 5 3 0	1 2 0 1 3 1	0 0 0 1 0	2 0 1 0 0 0	17 31 10 32 34 24
George * Lohner * Baxter * Lucas * Barcello * Knight Traore Knell	1 3- 2- 6- 3 4 0	-3 12 -4 12 10 -7 -6	0-1 0-4 0-0 1-3 3-5 0-2 0-0	2-4 1-2 0-0 8-8 2-2 2-4 1-1	3 8 4 3 2 6 8	1 4 2 1 1 1 3	4 7 6 13 17 8 9	1 0 1 5 3 0 2	1 2 0 1 3 1 0	0 0 0 1 0 0	2 0 1 0 0 1 0	17 31 10 32 34 24 27
George * Lohner * Baxter * Lucas * Barcello * Knight Traore	1 3- 2- 6- 3 4 0 0	-3 12 -4 12 10 -7 -6 -3	0-1 0-4 0-0 1-3 3-5 0-2 0-0 0-3	2-4 1-2 0-0 8-8 2-2 2-4 1-1 0-0	3 8 4 3 2 6 8 8 2	1 4 2 1 1 1 3 3	4 7 6 13 17 8 9 0	1 0 1 5 3 0 2 0	1 2 0 1 3 1 0 1	0 0 0 1 0 0 0 0	2 0 1 0 0 1 0 0 0	17 31 10 32 34 24 27 14
George * Lohner * Baxter * Lucas * Barcello * Knight Traore Knell Johnson	1 3- 2- 6- 3 4 0 0	-3 12 -4 12 10 -7 -6 -3 -0	0-1 0-4 0-0 1-3 3-5 0-2 0-0 0-3 0-0	2-4 1-2 0-0 8-8 2-2 2-4 1-1 0-0 2-2	3 8 4 3 2 6 8 8 2 0	1 4 2 1 1 1 3 3 1	4 7 6 13 17 8 9 9 0 2	1 0 1 5 3 0 2 0 0 0	1 2 0 1 3 1 0 1 1	0 0 0 1 0 0 0 0	2 0 1 0 0 1 0 0 0 0 0	17 31 10 32 34 24 27 14 7

Halftime: Brigham young 32, San Diego State 30. FG%: San Diego State 39.3, Brigham Young 38.6. 3FG%: Brigham Young 22.2, San Diego State 13.6. FT%: Brigham Young 78.3, San Diego State 47.4. Officials: David Hall, Eric Curry, Larry Spaulding. Technicals: none.



GAME 3 San Diego State 65 Arizona State 63

Nov. 18, 2021 | San Diego, Calif. Viejas Arena | Att.: 12,414

SAN DIEGO — Trey Pulliam made a go-ahead floater in the lane with 1:05 left and San Diego State held off Arizona State 65-63 Thursday night.

"All right. Good game. That's my statement," Aztec head coach Brian Dutcher said. "No, no, it was a hard-fought game. You know, I don't know if either team played up to what the coaches think their potential is, but both teams played hard and they competed at a high level. Sometimes that's enough and it was tonight. We competed and fought and toughed out a win. So we have lessons to learn, we'll get better, but it's an exciting way in front of a fantastic crowd. I forget what this crowd is like when you miss it for a whole year and then to get into the building and have this kind of Aztec support, I don't think anyone in the country has it like this. It was fantastic. You think the back-toback games, we had at BYU 20,000 and 12,000 plus here tonight. That's the kind of atmosphere any kid dreams to play in front of and you know, our team had it backto-back games."

Lamont Butler scored 14 points for SDSU (2-1), which beat the Sun Devils (2-2) for the second straight year. Matt Bradley scored 12 and Keshad Johnson and Nathan Mensah had 10 each for the Aztecs.

Pulliam's floater gave the Aztecs a 64-63 lead.

ASU missed three 3-pointers in the final 16 seconds, including a desperation shot by Jamiya Neal with three seconds left, after Bradley made one of two free throws.

Marreon Jackson scored 16 and Kimani Lawrence had 14 points and 12 rebounds for ASU.

Arizona State took a 39-30 lead early in the second half before SDSU used a 12-0 run to take the lead. Butler and Adam Seiko had 3-pointers and Mensah a slam dunk after rebounding a missed free throw by Butler.

ASU worked the lead back to four before SDSU came back on 3-pointers by Butler and Seiko. ASU's last lead was 63-61 on Jackson's jumper with 1:43 left.

Both teams shot poorly. SDSU shot 39.2% while ASU shot 37.3%. ASU made only 6 of 28 3-pointers (21.4%) while SDSU made 6 of 21 (28.6%).

ASU led 30-28 at halftime.

Arizona State	e FG	3FG	FT	R	F	TP	Α	TO	S	B	MP
<u>Graham *</u>	3-8	0-2	0-4	4	4	6	1	2	0	2	26
Lawrence *	7-10	0-0	0-0	12	2	14	3	2	0	1	33
Horne *	3-8	1-5	2-2	1	4	9	0	2	0	0	25
<u>Muhammad</u> *	2-8	2-5	3-3	1	2	9	0	0	2	0	30
Jackson *	5-18	2-12	4-5	7	1	16	7	2	3	0	35
Heath	1-5	1-3	2-2	1	2	5	0	2	1	0	14
Gaffney	0-0	0-0	0-0	1	4	0	1	1	2	1	19
Neal	1-2	0-1	2-2	1	1	4	1	0	0	0	17
Boakye	0-0	0-0	0-0	1	0	0	0	0	0	0	2
TEAM				2				0			
Totals	22-59	6-28	13-18	31	20	63	13	11	8	4	200
<u>San Diego St</u>		3FG	FT	R	F	TP	A	TO	S	B	MP
Johnson *	4-6	0-2	2-2	3	3	10	2	1	1	1	23
<u>Mensah</u> *	3-5]-]	3-4	9	2	10	1	1	0	1	30
<u>Bradley *</u>	3-11	0-4	6-10	8	3	12	1	1	2	0	30
<u>Pulliam *</u>	1-5	0-1	2-4	6	3	4	4	1	1	0	31
<u>Butler *</u>	4-10	2-6	4-6	3	2	14	3	3	2	0	29
<u>Seiko</u>	2-4	2-4	0-0	1	1	6	0	0	1	0	22
Tomaic	1-2	1-1	0-0	1	1	3	0	1	0	0	11
Baker-Mazara	1-4	0-1	2-2	2	1	4	0	0	1	1	11
Diabate	0-2	0-0	0-0	0	0	0	0	0	0	0	4
Dinwiddie Jr.	1-1	0-0	0-0	0	0	2	0	1	0	0	3
Arop	0-1	0-1	0-0	2	0	0	0	2	0	0	6
TEAM				2				0			
Totals	20-51	6-21	19-28	37	17	65	11	11	8	3	200

Halftime: Arizona State 30, San Diego State 28. FG%: San Diego State 39.2, Arizona State 37.3. 3FG%: San Diego State 28.6, Arizona State 21.4. FT%: Arizona State 72.2, San Diego State 67.9. Officials: Randy McCall, Chris Rastatter, Mike Reed. Technicals: Bradley (San Diego State).



GAME 4 San Diego State 68 UT Arlington 62

Nov. 20, 2021 | San Diego, Calif. Viejas Arena | Att.: 11,903

SAN DIEGO -- Senior Matt Bradley had 15 points and six rebounds and senior Trey Pulliam added 11 points as San Diego State defeated UT Arlington, 68-62, at Viejas Arena on Saturday night.

"We did everything we had to do to try to get them ready to play tonight," Aztec head coach Brian Dutcher said. "It's the first time in a long time where we've actually played live (at shootaround), because I didn't think they were engaged enough and mentally ready to play and that's on me. That's my job as the head coach. One of my job's is to get them ready to play and the other is to put them in a position to win and I have to do a better job of both. I always say it's better to learn in a win rather than a defeat, and that's what we did. We have a lot of lessons to learn."

The Aztecs (3-1) connected on 30-of-34 free throw attempts in the contest. The 30 makes were the most since March 1, 2006 and the 88.2 percent from the line on at least 30 attempts was its highest in the last 26 seasons.

The Mavs (1-4) kept the game close throughout, with San Diego State never building an advantage greater than 10 points.

The game was tied at 46 with 8:38 to play, when the Aztecs went on a 9-0 run. Nathan Mensah and Bradley combined for three free throws and Lamont Butler followed with a three-pointer in transition and Bradley capped the run with a trey of his own.

"We've just got to pay respects to Texas Arlington," senior guard Matt Bradley said. "They came in here and really battled. It was a battle from the start to the end and, I think it took certain plays for us to wake up. They were crashing the glass hard, something we've been working on throughout the season. And I think we've just got to continue to keep our mental (state) right, and just get better every day."

For the fourth game this season, San Diego State held its opponent to under 70 points, and less than 40 percent shooting from the floor. The Aztecs are 65-5 in the Dutcher era (since the start of the 2017-18 season) when they limit the opponents to less than 40 percent shooting and are 31-8 when they hold an opponent to between 60-69 points.

THE NOTE

San Diego State is now 35-1 the last 36 times it has attempted more free throws than its opponent.

UT Arling	ton	FG	3FG	FT	R	F	TP	A	TO	s	В	MP
Ehioqu	*	0-3	0-0	0-0	1	4	0	0	1	0	4	20
Young Jr.	*	0-6	0-1	0-0	10	0	0	3	1	2	0	26
Levi	*	2-8	0-0	1-4	4	2	5	4	2	2	0	32
Azore	*	5-16	0-2	5-7	2	5	15	0	4	1	0	37
Castro	*	7-15	3-7	0-0	5	1	17	2	3	1	1	35
Wilson		2-2	0-0	0-0	2	5	4	0	1	0	0	12
Hoiberg		3-6	2-3	0-0	2	2	8	1	0	0	0	19
Elame		5-8	0-1	1-2	3	4	11	0	1	0	0	11
Rojas		1-1	0-0	0-0	0	3	2	0	0	0	0	8
TEAM					5				0			
Totals		25-65	5-14	7-13	34	26	62	10	13	56	5	200
<u>San Diego</u>	sto	ite FG	3FG	FT	R	F	TP	A	TO	s	B	MP
<u>San Diego</u> Johnson	sto *	<u>ite FG</u> 2-4	3FG 0-0	FT 4-4	R 7	F 2	<u>TP</u> 8	A 3	TO 0	S 0	B 1	<u>MP</u> 25
<u>Johnson</u> Mensah	*					2		3 1	0 5			25 21
Johnson	*	2-4	0-0	4-4	7	2	8	3	0	0	1	25
<u>Johnson</u> Mensah	*	2-4 3-8	0-0 0-0	4-4 3-5	7	2	8 9	3 1	0 5	0	1	25 21
Johnson Mensah Bradley Pulliam Butler	* * *	2-4 3-8 3-9	0-0 0-0 2-5	4-4 3-5 7-7	7 4 6	2 3 3	8 9 15	3 1 3	0 5 2	0 0 0	1 3 0	25 21 33
Johnson Mensah Bradley Pulliam	* * * *	2-4 3-8 3-9 2-6	0-0 0-0 2-5 2-2	4-4 3-5 7-7 5-5	7 4 6	2 3 3 4	8 9 15 11	3 1 3 2	0 5 2 1	0 0 0 1	1 3 0 0	25 21 33 31
Johnson Mensah Bradley Pulliam Butler	* * * *	2-4 3-8 3-9 2-6 3-7	0-0 0-0 2-5 2-2 1-2	4-4 3-5 7-7 5-5 2-3	7 4 6 1 4	2 3 3 4 2	8 9 15 11 9	3 1 3 2 3	0 5 2 1 5	0 0 0 1 3	1 3 0 0 0	25 21 33 31 30
Johnson Mensah Bradley Pulliam Butler Seiko	* * * *	2-4 3-8 3-9 2-6 3-7 0-4	0-0 0-0 2-5 2-2 1-2 0-3	4-4 3-5 7-7 5-5 2-3 2-2	7 4 6 1 4	2 3 3 4 2 0	8 9 15 11 9 2	3 1 3 2 3 0	0 5 2 1 5 0	0 0 1 3 0	1 3 0 0 0 0	25 21 33 31 30 16
Johnson Mensah Bradley Pulliam Butler Seiko Baker-Mazi	* * * *	2-4 3-8 3-9 2-6 3-7 0-4 0-3	0-0 0-0 2-5 2-2 1-2 0-3 0-1	4-4 3-5 7-7 5-5 2-3 2-2 2-2	7 4 6 1 4 1 0	2 3 3 4 2 0 2	8 9 15 11 9 2 2	3 1 3 2 3 0 1	0 5 2 1 5 0	0 0 1 3 0 0	1 3 0 0 0 0 0	25 21 33 31 30 16 10
Johnson Mensah Bradley Pulliam Butler Seiko Baker-Mazi Tomaic	* * * *	2-4 3-8 3-9 2-6 3-7 0-4 0-3 2-2	0-0 0-0 2-5 2-2 1-2 0-3 0-1 0-0	4-4 3-5 7-7 5-5 2-3 2-2 2-2 2-2 5-6	7 4 6 1 4 1 0 4	2 3 3 4 2 0 2 2 2	8 9 15 11 9 2 2 9	3 1 3 2 3 0 1 0	0 5 2 1 5 0 1 3	0 0 1 3 0 0 0	1 3 0 0 0 0 0 1 0	25 21 33 31 30 16 10 22

Halftime: San Diego State 31, UT Arlington 28. FG%: UT Arlington 38.5, San Diego State 34.8. 3FG%: San Diego State 40.0, UT Arlington 35.7. FT%: San Diego State 88.2, UT Arlington 53.8. Officials: Tony Padilla, Glen Mayberry, Shawn Lehigh. Technicals: Johnson, Mensah (San Diego State); Wilson (UT Arlington).



GAME 5 San Diego State 73 Georgetown 56

Nov. 25, 2021 | Anaheim, Calif. Anaheim Arena | Att.: 1,402

ANAHEIM, Calif. – Matt Bradley scored 18 points, Lamont Butler added a career-high 16 and the San Diego State Aztecs used a 15to-1 second half run to pull away from the Georgetown Hoyas and give head coach Brian Dutcher the 100th victory of his career in a 73-56 win in the semifinal game of the Paycom Wooden Legacy in Anaheim Arena.

2021-22 RECAPS AND BOX SCORES

Coach Dutcher reached the milestone in his 132nd game leading the Aztecs. In comparison, Aztec Hall of Fame coach Steve Fisher reached 100 victories at San Diego State in his 205th game on the Mesa.

San Diego State (4-1) shot a season-high 48.3 percent (29-of-60) from the floor which included seven three pointers. Butler was perfect from the field going 6-of-6, including three 3-pointers. He is the first Aztec in 26 seasons to be perfect from the field, sinking at least six field goals, three from the bonus distance.

The game went back and forth for the first 15 minutes. But tied at 28-28 and 4:07 to go before the intermission, the Aztecs went on a 12-4 run to close the half and take a 40-32 lead into the break. Four players contributed to the run with the last five coming from Adam Seiko, who hit a three at the buzzer. SDSU shot 54.8 percent in the first 20 minutes and had 12 assists on 17 made buckets.

The second half saw SDSU open with a 14-7 spurt to increase the advantage to 15 points, 54-39 with 15:14 to play. Butler contributed 10 points in the run. The game looked to be in hand, but the Hoyas made a run over the following five and a half minutes and cut the lead to 57-53 with 9:39 to play.

However, from there the vaunted Aztec defense took over. San Diego State did not surrender a field goal for the remainder of the game. The Hoyas (2-2) missed seven shots, SDSU forced them into seven turnovers and used a 15-1 run to blow the game open, en route to the 17-point victory.

San Diego State will play for the championship of the Paycom Wooden Legacy on Friday, Nov. 26 against Southern California. Tip is scheduled for 8:30 p.m. and the game will be broadcast on ESPN2.

Georaetown	FG	3FG	FT	R	F	TP	Α	TO	s	В	MP
lahoefe *	0-2	0-0	0-0	7	2	0	0	2	0	3	17
Mohammed *	8-12	1-4	3-5	4	2	20	0	1	1	0	32
Harris *	8-17	1-6	2-2	2	3	19	3	4	2	0	35
Rice *	2-9	2-7	2-3	4	2	8	0	0	0	1	29
<u>Carey</u> *	0-7	0-2	4-4	9	1	4	3	2	1	0	32
Wilson	0-0	0-0	0-1	1	0	0	0	0	0	0	7
Billingsley	1-2	0-0	1-2	1	5	3	0	0	0	0	12
Riley	0-2	0-1	0-0	1	0	0	0	0	0	0	9
Mutombo	1-4	0-0	0-1	4	1	2	0	1	0	2	13
Beard	0-0	0-0	0-0	1	0	0	0	1	0	0	4
Holloway	0-2	0-0	0-0	1	5	0	0	3	1	0	9
<u>Clark</u>	0-0	0-0	0-0	1	0	0	0	1	0	0	1
TEAM				2				0			
Totals	20-57	4-20	12-18	38	21	56	6	15	5	6	200
San Diego St	ate FG	3FG	FT	R	F	TP	A	TO	s	В	MP
<u>San Diego St</u> Johnson *	ate FG 3-4	3FG 0-0	FT 2-3	R 4	F 2	<u>TP</u> 8	A 0	TO	S 0	B	<u>MP</u> 20
Johnson * Mensah * Bradley *	3-4	0-0	2-3	4	2 2 2	8	0	1	0 1 0	0	20
Johnson * Mensah * Bradley * Pulliam *	3-4 1-5 7-16 3-9	0-0 0-0 1-5 1-3	2-3 2-2 3-5 0-2	4 6 7 1	2 2 2 2	8 4 18 7	0 0 3 8	1 2 4 1	0 1 0 3	0 4 1 1	20 23 31 35
Johnson * Mensah * Bradley * Pulliam * Butler *	3-4 1-5 7-16 3-9 6-6	0-0 0-0 1-5 1-3 3-3	2-3 2-2 3-5 0-2 1-2	4 6 7 1 2	2 2 2 2 2 4	8 4 18 7 16	0 0 3 8 3	1 2 4 1 1	0 1 0 3 3	0 4 1	20 23 31 35 20
Johnson * Mensah * Bradley * Pulliam * Butler * Tomaic	3-4 1-5 7-16 3-9 6-6 0-3	0-0 0-0 1-5 1-3	2-3 2-2 3-5 0-2	4 6 7 1 2 1	2 2 2 2	8 4 18 7 16 0	0 0 3 8 3 0	1 2 4 1	0 1 0 3	0 4 1 1	20 23 31 35 20 10
Johnson * Mensah * Bradley * Pulliam * Butler * Tomaic Seiko	3-4 1-5 7-16 3-9 6-6 0-3 2-2	0-0 0-0 1-5 1-3 3-3 0-3 1-1	2-3 2-2 3-5 0-2 1-2 0-0 0-0	4 6 7 1 2 1 2	2 2 2 2 4 0	8 4 18 7 16 0 5	0 0 3 8 3 0 0	1 2 4 1 1	0 1 3 3 0 1	0 4 1 1 0 1 0	20 23 31 35 20
Johnson * Mensah * Bradley * Pulliam * Butler * Tomaic Seiko Dinwiddie Jr.	3-4 1-5 7-16 3-9 6-6 0-3 2-2 1-3	0-0 0-0 1-5 1-3 3-3 0-3 1-1 1-1	2-3 2-2 3-5 0-2 1-2 0-0 0-0 0-0	4 6 7 1 2 1 2 0	2 2 2 2 4 0 1 2	8 4 18 7 16 0 5 3	0 0 3 8 3 0 0 0	1 2 4 1 1 0 0 1	0 1 3 3 0 1 0	0 4 1 0 1 0 0 0	20 23 31 35 20 10 10 10
Johnson * Mensah * Bradley * Pulliam * Butler * Tomaic Seiko Dinwiddie Jr. Diabate	3-4 1-5 7-16 3-9 6-6 0-3 2-2 1-3 4-7	0-0 0-0 1-5 1-3 3-3 0-3 1-1 1-1 1-1 0-0	2-3 2-2 3-5 0-2 1-2 0-0 0-0 0-0 0-0 0-0	4 6 7 1 2 1 2 0 3	2 2 2 4 0 1 2 2 4 2 2 2 2 2	8 4 18 7 16 0 5 3 8	0 0 3 8 3 0 0 0 0 0	1 2 4 1 1 0 0 1 1	0 1 3 3 0 1 0 0	0 4 1 1 0 1 0 0 0 0	20 23 31 35 20 10 10 18 11
Johnson * Mensah * Bradley * Pulliam * Butler * Tomaic Seiko Dinwiddie Jr.	3-4 1-5 7-16 3-9 6-6 0-3 2-2 1-3 4-7 0-1	0-0 0-0 1-5 1-3 3-3 0-3 1-1 1-1 1-1 0-0 0-0	2-3 2-2 3-5 0-2 1-2 0-0 0-0 0-0 0-0 0-0 0-0	4 6 7 1 2 1 2 0 3 1	2 2 2 4 0 1 2 2 4 0 1 2 2 0	8 4 18 7 16 0 5 3 8 8 0	0 0 3 8 3 0 0 0 0 0 0 0	1 2 4 1 1 0 0 1 1 0	0 1 3 3 0 1 0 0 0 0	0 4 1 0 1 0 0 0 0 0	20 23 31 35 20 10 10 10 18 11 6
Johnson * Mensah * Bradley * Pulliam * Butler * Tomaic Seiko Dinwiddie Jr. Diabate	3-4 1-5 7-16 3-9 6-6 0-3 2-2 1-3 4-7	0-0 0-0 1-5 1-3 3-3 0-3 1-1 1-1 1-1 0-0	2-3 2-2 3-5 0-2 1-2 0-0 0-0 0-0 0-0 0-0 0-0 0-0 0-0 0-0 0	4 6 7 1 2 1 2 0 3 1 3 1 3	2 2 2 4 0 1 2 2 2 2 0 0 0	8 4 18 7 16 0 5 3 8 8 0 4	0 0 3 8 3 0 0 0 0 0 0 0 0 0	1 2 4 1 0 0 1 1 1 0 1	0 1 3 3 0 1 0 0 0 0 1	0 4 1 0 0 1 0 0 0 0 0 0	20 23 31 35 20 10 10 18 11
Johnson * Mensah * Bradley * Pulliam * Butler * Tomaic Seiko Dinwiddie Jr. Diabate Baker-Mazara	3-4 1-5 7-16 3-9 6-6 0-3 2-2 1-3 4-7 0-1 2-3 0-0	0-0 0-0 1-5 1-3 3-3 0-3 1-1 1-1 0-0 0-0 0-0 0-0 0-0 0-0	2-3 2-2 3-5 0-2 1-2 0-0 0-0 0-0 0-0 0-0 0-0 0-3 0-0	4 6 7 1 2 1 2 0 3 1 3 0	2 2 2 4 0 1 2 2 2 0 0 0 0 0	8 4 18 7 16 0 5 3 8 0 4 0	0 0 3 8 3 0 0 0 0 0 0 0 0 0 0 0 0	1 2 4 1 0 0 1 1 0 1 0 1 0	0 1 3 3 0 1 0 0 0 0 1 1 1	0 4 1 0 1 0 0 0 0 0 0 0 0 0	20 23 31 35 20 10 10 10 10 10 10 14 11 6 14
Johnson * Mensah * Bradley * Pulliam * Butler * Tomaic Seiko Dinwiddie Jr. Diabate Baker-Mazara Arop Alger Barnett	3-4 1-5 7-16 3-9 6-6 0-3 2-2 1-3 4-7 0-1 2-3	0-0 0-0 1-5 1-3 3-3 0-3 1-1 1-1 1-1 0-0 0-0 0-0 0-0	2-3 2-2 3-5 0-2 1-2 0-0 0-0 0-0 0-0 0-0 0-0 0-0 0-0 0-0 0	4 6 7 1 2 1 2 0 3 1 3 0 0 0	2 2 2 4 0 1 2 2 2 2 0 0 0	8 4 18 7 16 0 5 3 8 8 0 4	0 0 3 8 3 0 0 0 0 0 0 0 0 0	1 2 4 1 0 0 1 1 0 1 0 1 0 0 0	0 1 3 3 0 1 0 0 0 0 1	0 4 1 0 0 1 0 0 0 0 0 0	20 23 31 35 20 10 10 10 18 11 6 14
Johnson * Mensah * Bradley * Pulliam * Butler * Tomaic Seiko Dinwiddie Jr. Diabate Baker-Mazara Arop Alger	3-4 1-5 7-16 3-9 6-6 0-3 2-2 1-3 4-7 0-1 2-3 0-0	0-0 0-0 1-5 1-3 3-3 0-3 1-1 1-1 0-0 0-0 0-0 0-0 0-0 0-0	2-3 2-2 3-5 0-2 1-2 0-0 0-0 0-0 0-0 0-0 0-0 0-3 0-0	4 6 7 1 2 1 2 0 3 1 3 0	2 2 2 4 0 1 2 2 2 0 0 0 0 0	8 4 18 7 16 0 5 3 8 0 4 0	0 0 3 8 3 0 0 0 0 0 0 0 0 0 0 0 0	1 2 4 1 0 0 1 1 0 1 0 1 0	0 1 3 3 0 1 0 0 0 0 1 1	0 4 1 0 1 0 0 0 0 0 0 0 0 0	20 23 31 35 20 10 10 10 10 10 10 14 11 6 14

Halftime: San Diego State 40, Georgetown 32. FG%: San Diego State 48.3, Georgetown 35.1. 3FG%: San Diego State 43.8, Georgetown 20.0. FT%: Georgetown 66.7, San Diego State 47.1. Officials: Pat Driscoll, Darron George, Deron White. Technicals: none.



<u>GAME 6</u> No. 24 Southern California 58 San Diego State 43

Nov. 26, 2021 | Anaheim, Calif Anaheim Arena | Att.: 2,890

ANAHEIM, Calif. - Trey Pulliam scored 11 points, while Lamont Butler and Aguek Arop each had nine, but the No. 24 Southern California Trojans, were able to limit the San Diego State Aztecs to 32.1 percent shooting and defeated SDSU 58-43 in the championship game of the Paycom Wooden Legacy on Friday night.

"It was a defensive struggle in the first half, no question about that," Aztec head coach Brian Dutcher said. "The only separation we gave them was that we missed three one-on-ones in a row and they had a basket right before the half, which gave them a little lead. I tried to encourage the team, a seven-point game at halftime is nothing in college basketball. But we let them come out and get a run on us early in the second half and they built a 15-point lead. We fought, cut it back to eight, but they're a good defensive team, they played good defense on us."

Isaiah Mobley scored 18 points and had 12 rebounds, Drew Peterson added 16 points and Chevez Goodwin finished with 10 as the Trojans improved to 6-0. They held the Aztecs to just 15 points in the first half.

San Diego State (4-2) was held to its lowest-scoring opening half since 14 points against Air Force on Jan. 12, 2019.

The Aztecs had just one first-half assist on six made baskets, and seven total assists in the game. San Diego State also lost the rebounding battle, with USC pulling down 49 to SDSU's 33.

Both teams struggled to score before halftime, but the Trojans went on an 8-0 run in the final 5:29 to lead 22-15 at the break. San Diego State shot just 23.1% from the field in the first half, while USC was not much better at 33.3%.

USC started the second half on a 10-2 run to take a 32-17 lead with 15:56 remaining in the game. The Aztecs didn't reach the 20-point mark until a 3-pointer by Aguek Arop with 15:03 to play.

Boogie Ellis, who started the game leading USC in scoring at 17.0 points per game, was held to just two points on 1-of-6 shooting.

BIG PICTURE

San Diego State: A three-game winning streak against Top 25 teams came to an end for the Aztecs, who face Long Beach State at home Tuesday before a trip to Ann Arbor to face No. 20 Michigan on Dec. 4. . San Diego State had a 10-2 record in neutral-site games before losing Friday.

Southern Califo	rnia FG	3FG	FT	R	F	TP	Α	TO	S	В	MP
Goodwin *	5-6	0-0	0-4	5	2	10	0	1	0	2	19
Mobley *	7-19	1-5	3-8	12	2	18	1	0	1	2	37
<u>Ellis</u> *	1-6	0-2	0-2	4	3	2	0	1	0	0	35
Peterson *	6-10	1-2	3-3	6	3	16	3	3	2	1	36
Anderson *	3-8	2-3	0-0	6	1	8	4	1	1	0	30
Agbonkpolo	1-3	0-1	0-0	1	1	2	0	2	0	1	12
Morgan	1-3	0-0	0-0	8	2	2	1	0	0	1	20
Dixon-Waters	0-2	0-1	0-1	3	2	0	1	0	0	0	10
TEAM				4				0			
Totals	24-57	4-14	6-18	49	16	58	10	8	4	7	200
San Diego St		3FG	FT	R	F	TP	A	TO	S	B	MP
Johnson *	1-3	0-1	1-3	3	1	3	1	0	0	0	22
<u>Mensah</u> *	4-6	0-0	0-3	7	2	8	0	0	1	3	27
<u>Bradley</u> *	1-7	0-4	1-1	4	4	3	2	1	0	0	24
<u>Pulliam *</u>	4-10	1-2	2-4	3	4	11	1	3	1	0	34
<u>Butler *</u>	4-14	1-3	0-0	3	1	9	1	0	1	0	35
Dinwiddie Jr.	0-5	0-4	0-0	0	2	0	1	1	0	0	20
Arop	4-7	1-1	0-0	6	4	9	0	0	2	0	21
Diabate	0-0	0-0	0-0	1	1	0	0	1	0	0	3
<u>Baker-Mazara</u>	0-1	0-1	0-0	0	1	0	0	0	0	0	6
Tomaic	0-3	0-1	0-0	0	1	0	1	0	0	0	8
TEAM				6				0			
Totals	18-56	3-17	4-11	33	21	43	7	6	5	3	200

Halftime: Southern California 22, San Diego State 15. FG%: Southern California 42.1, San Diego State 32.1. 3FG%: Southern California 28.6, San Diego State 17.6. FT%: San Diego State 36.4, Southern California 33.3. Officials: Larry Spaulding, Deron White, Chris Rastatter. Technicals: none.



GAME 7 San Diego State 72 Long Beach State 47

Nov. 30, 2021 | San Diego, Calif. Viejas Arena | Att.: 11,917

SAN DIEGO - Trey Pulliam scored 16 points, including the first four in an 18-2 run in the first half that gave San Diego State control en route to a 72-47 win against Long Beach State on Tuesday night at Viejas Arena.

"It was nice to have a little breathing room today," Aztecs head coach Brian Dutcher said. "We created a lead, maintained it, built on it, so we weren't playing in a nail-biter like we've played in the last couple of games. It was good to get out on the break; we worked hard on that. I told the guys if we got stops and rebounds, we'd have the opportunity to run. We've been getting stops, but we haven't been rebounding. We did a little better job of rebounding until the very end, and that allowed us to get out on the fast break."

Matt Bradley had 12 points and Keith Dinwiddie scored 12 off the bench for SDSU (5-2), which beat Long Beach State (2-5) for the seventh straight time and the 15th time in 16 games. Lamont Butler scored 11.

Colin Slater led Long Beach State with eight points.

The Aztecs bounced back from a rough performance in a 58-43 loss to No. 20 Southern California on Friday night in the title game of the Wooden Legacy in Anaheim.

San Diego State will play at No. 24 Michigan on Saturday. It will be coach Brian Dutcher's first time back at Crisler Center since he was on the staffs of Bill Frieder and Steve Fisher from the 1988-89 season until Fisher was fired before the 1997-98 season. Dutcher had a hand in recruiting the Fab Five, including Juwan Howard, who is in his third season as Michigan's coach.

Dutcher followed Fisher to SDSU in 1999 and was elevated to head coach after Fisher retired following the 2016-17 season.

The Aztecs trailed 13-12 when they went on an 18-2 run to take control. Pulliam scored the first four points of the run, on a reverse layup off a turnover and a floater after Lamont Butler stole the ball.

Butler and Chad Baker-Mazara made 3-pointers and Keshad Johnson had a windmill slam dunk to make it 28-15. Dinwiddie made two free throws to finish the run.

Long Beach Sta	ite FG	3FG	FT	R	F	TP	A	TO	S	B	MP
Roberts *	2-5	0-0	1-3	6	0	5	0	2	0	0	20
Cobb *	1-2	0-1	2-2	4	0	4	0	1	0	0	20
Murray *	3-13	0-1	0-0	1	0	6	2	3	1	0	26
Jones *	3-9	0-4	0-0	4	2	6	0	3	1	1	24
Traore *	3-5	0-0	0-4	7	4	6	1	1	0	1	20
Hampton	1-5	0-1	3-5	4	2	5	0	4	1	0	19
Scott	1-1	0-0	0-0	1	3	2	1	0	0	0	11
Slater	3-8	0-2	2-2	1	1	8	0	3	0	0	21
Mansel	1-2	0-0	0-2	1	1	2	2	0	0	0	12
Rotegaard	0-1	0-1	1-2	1	1	1	0	0	0	0	9
Neal	0-3	0-1	2-2	1	1	2	0	1	1	0	11
Rhoden	0-0	0-0	0-0	0	0	0	0	1	0	0	4
Yan	0-1	0-0	0-0	1	0	0	0	0	0	0	4
TEAM				4				0			
Totals	18-55	0-11	11-22	36	15	47	6	19	4	2	200
San Diego St				-	-					-	
	rate ru	316	FT	R	F	TP	Α	TO	S	B	MP
Johnson *		3FG 0-0	0-0	<u>R</u> 3	4	<u>TP</u> 8	A 1	<u>10</u>	2	<u> </u>	<u>MP</u> 18
	4-6										
Johnson *	4-6 0-3	0-0	0-0	3	4	8	1	1	2	0	18
<u>Johnson</u> * Mensah*	4-6 0-3 4-8	0-0 0-1	0-0	3	4	8 0	1 2	1	2	0	18
Johnson * Mensah * Bradley *	4-6 0-3 4-8 7-9	0-0 0-1 1-2	0-0 0-0 3-4	3 11 7	4 4 4	8 0 12	1 2 2	1 2 3	2 2 1	0 0 0	18 22 25
Johnson * Mensah * Bradley * Pulliam *	4-6 0-3 4-8 7-9	0-0 0-1 1-2 1-1	0-0 0-0 3-4 1-2	3 11 7 1	4 4 4 2	8 0 12 16	1 2 2 5	1 2 3 2	2 2 1 2	0 0 0 0 0	18 22 25 24
Johnson * Mensah * Bradley * Pulliam * Butler *	4-6 0-3 4-8 7-9 3-5	0-0 0-1 1-2 1-1 1-2	0-0 0-0 3-4 1-2 4-4	3 11 7 1 1	4 4 4 2 1	8 0 12 16 11	1 2 2 5 3	1 2 3 2 3	2 2 1 2 3	0 0 0 0 1	18 22 25 24 25
Johnson * Mensah * Bradley * Pulliam * Butler * Tomaic	4-6 0-3 4-8 7-9 3-5 0-1	0-0 0-1 1-2 1-1 1-2 0-0	0-0 0-0 3-4 1-2 4-4 0-0	3 11 7 1 1 1	4 4 4 2 1 2	8 0 12 16 11 0	1 2 5 3 0	1 2 3 2 3 0	2 2 1 2 3 0	0 0 0 0 1 2	18 22 25 24 25 17
Johnson * Mensah * Bradley * Pulliam * Butler * Tomaic Dinwiddie	4-6 0-3 4-8 7-9 3-5 0-1 4-9	0-0 0-1 1-2 1-1 1-2 0-0 2-7	0-0 0-0 3-4 1-2 4-4 0-0 2-2	3 11 7 1 1 1 2	4 4 4 2 1 2 1	8 0 12 16 11 0 12	1 2 5 3 0 1	1 2 3 2 3 0 1	2 2 1 2 3 0 1	0 0 0 0 1 2 0	18 22 25 24 25 17 21
Johnson * Mensah * Bradley * Pulliam * Butler * Tomaic Dinwiddie Diabate	4-6 0-3 4-8 7-9 3-5 0-1 4-9 1-4	0-0 0-1 1-2 1-1 1-2 0-0 2-7 0-0	0-0 0-0 3-4 1-2 4-4 0-0 2-2 1-2	3 11 7 1 1 1 1 2 4	4 4 2 1 2 1 1 1	8 0 12 16 11 0 12 3	1 2 5 3 0 1 0	1 2 3 2 3 0 1 0	2 2 1 2 3 0 1 0	0 0 0 1 2 0 1	18 22 25 24 25 17 21 10
Johnson * Mensah * Bradley * Pulliam * Butler * Tomaic Dinwiddie Diabate Baker-Mazara	4-6 0-3 4-8 7-9 3-5 0-1 4-9 1-4 2-7	0-0 0-1 1-2 1-1 1-2 0-0 2-7 0-0 1-3	0-0 0-0 3-4 1-2 4-4 0-0 2-2 1-2 2-2	3 11 7 1 1 1 1 2 4 2	4 4 2 1 2 1 1 1 0	8 0 12 16 11 0 12 3 7	1 2 5 3 0 1 0 1	1 2 3 2 3 0 1 0 1	2 2 1 2 3 0 1 0 1	0 0 0 1 2 0 1 2	18 22 25 24 25 17 21 10 18
Johnson * Mensah * Bradley * Pulliam * Butler * Tomaic Dinwiddie Diabate Baker-Mazara Arop	4-6 0-3 4-8 7-9 3-5 0-1 4-9 1-4 2-7 1-3	0-0 0-1 1-2 1-1 1-2 0-0 2-7 0-0 1-3 1-2	0-0 0-0 3-4 1-2 4-4 0-0 2-2 1-2 1-2 2-2 0-0	3 11 7 1 1 1 1 2 4 2 1	4 4 2 1 2 1 1 0 1	8 0 12 16 11 0 12 3 7 7 3	1 2 5 3 0 1 0 1 0	1 2 3 2 3 0 1 0 1 0	2 2 1 2 3 0 1 0 1 0	0 0 0 1 2 0 1 2 0 1 2 0	18 22 25 24 25 17 21 10 18 10
Johnson * Mensah * Bradley * Pulliam * Butler * Tomaic Dinwiddie Diabate Baker-Mazara Arop Alger	4-6 0-3 4-8 7-9 3-5 0-1 4-9 1-4 2-7 1-3 0-3 0-0	0-0 0-1 1-2 1-1 1-2 0-0 2-7 0-0 1-3 1-2 0-2	0-0 0-0 3-4 1-2 4-4 0-0 2-2 1-2 2-2 2-2 0-0 0-0	3 11 7 1 1 1 2 4 2 1 0	4 4 2 1 2 1 1 0 1 1	8 0 12 16 11 0 12 3 7 7 3 0	1 2 5 3 0 1 0 1 0 0 0 0	1 2 3 2 3 0 1 0 1 0 1 0 0	2 2 1 2 3 0 1 0 1 0 1 0 1	0 0 0 1 2 0 1 2 0 1 2 0 0 0	18 22 25 24 25 17 21 10 18 10 3
Johnson * Mensah * Bradley * Pulliam * Butler * Tomaic Dinwiddie Diabate Baker-Mazara Arop Alger Barnett	4-6 0-3 4-8 7-9 3-5 0-1 4-9 1-4 2-7 1-3 0-3 0-0	0-0 0-1 1-2 1-1 1-2 0-0 2-7 0-0 1-3 1-2 0-2 0-0	0-0 0-0 3-4 1-2 4-4 0-0 2-2 1-2 1-2 2-2 0-0 0-0 0-0 0-0	3 11 7 1 1 1 2 4 2 1 0 0	4 4 2 1 2 1 1 0 1 1 0	8 0 12 16 11 0 12 3 7 3 0 0 0	1 2 5 3 0 1 0 1 0 0 0 0	1 2 3 2 3 0 1 0 1 0 0 0 0 0	2 2 1 2 3 0 1 0 1 0 1 0 1 0	0 0 0 1 2 0 1 2 0 1 2 0 0 0 0 0	18 22 25 24 25 17 21 10 10 18 10 3 3 3
Johnson * Mensah * Bradley * Pulliam * Butler * Tomaic Dinwiddie Diabate Baker-Mazara Arop Alger Barnett Broughton, Ty.	4-6 - 0-3 - 4-8 - 7-9 - 3-5 - 0-1 - 4-9 1-4 2-7 1-3 0-3 0-0 0-0 0-0	0-0 0-1 1-2 1-1 1-2 0-0 2-7 0-0 1-3 1-2 0-2 0-2 0-0 0-0 0-0	0-0 0-0 3-4 1-2 4-4 0-0 2-2 1-2 2-2 0-0 0-0 0-0 0-0 0-0 0-0	3 11 7 1 1 1 2 4 2 1 0 0 1	4 4 2 1 2 1 1 0 1 1 0 0 0	8 0 12 16 11 0 12 3 7 3 0 0 0 0	1 2 5 3 0 1 0 1 0 0 0 0 0	1 2 3 2 3 0 1 0 1 0 0 0 0 0 0	2 2 1 2 3 0 1 0 1 0 1 0 1 0 0	0 0 0 1 2 0 1 2 0 1 2 0 0 0 0 0 0	18 22 25 24 25 17 21 10 18 10 3 3 2

Halftime: San Diego State 35, Long Beach State 21. FG%: San Diego State 43.3, Long Beach State 32.7. 3FG%: San Diego State 33.3, Long Beach State 00.0. FT%: San Diego State 81.3, Long Beach State 50.0 Officials: Gregory Nixon, Shawn Lehigh, Nate Harris. Technicals: none.

SAN DIEGO STATE SCHEDULE/RESULTS

Record: 5-2 (Home: 4-0, Away: 0-1, Neutral: 1-1) Mountain West: 0-0 (Home: 0-0, Away: 0-0)

_	SDSU							San Diego State High		
Date	NR	Opponent	SDSU Result	W-L	Record	MW	Scorer	Rebounder	Assists	<u>Attendance</u>
Nov. 9	rv/	UC RIVERSIDE	W 66-53	W1	1-0		Bradley - 23	Mensah - 10	Mensah - 2	<u>11,729</u>
Nov. 12	rv/	at (rv/) Brigham Young	L 66-60	LI	1-1		Mensah - 18	Mensah - 8	Pulliam - 4	<u> 16,470</u>
<u>Nov. 18</u>		ARIZONA STATE	W 65-63	WI	2-1		Butler - 14	Mensah - 9	Pulliam - 4	12,414
Nov. 22		TEXAS ARLINGTON	W 68-62	W2	3-1		Bradley - 15	Johnson - 7	Johnson, Bradley, Butler - 3	<u>11,903</u>
Nov. 25		#vs. Georgetown	W 73-56	W3	4-1		Bradley - 18	Bradley - 7	Pulliam - 8	1,402
<u>Nov. 26</u>		#vs. (24/25) Southern California	L 58-43	LI	4-2		Pulliam - 11	Mensah - 7	Bradley - 2	<u>2,890</u>
<u>Nov. 30</u>		LONG BEACH STATE	W 72-47	WI	5-2		Pulliam - 16	Mensah - 11	Pulliam - 5	11,917
Dec. 4		at Michigan								
Dec. 8		CAL STATE FULLERTON								
Dec. 17		^vs. Saint Mary's								
Dec. 22		UC SAN DIEGO								
Dec. 28		SAN DIEGO CHRISTIAN								
Jan. 1		*at UNLV								
Jan. 4		*FRESNO STATE								
Jan. 8		*NEVADA								
Jan. 11		*at Wyoming								
Jan. 15		*at New Mexico								
Jan. 18		*UNLV								
Jan. 22		*BOISE STATE								
Jan. 25		*at Utah State								
Feb. 1		*NEW MEXICO								
Feb. 5		*at Colorado State								
Feb. 8		*at San Jose State								
Feb. 12		*AIR FORCE								
Feb. 15		*UTAH STATE								
Feb. 19		*at Fresno State								
Feb. 22		*at Boise State								
Feb. 26		*SAN JOSE STATE								
March 1		*COLORADO STATE								
March 5		*at Nevada								
March 9		+Mountain West First Round								
March 10		+Mountain West Quarterfinal								
March 11 March 11		+Mountain West Semifinal								
March 12		+Mountain West Championship								

Caps denotes home game. # - Paycom Wooden Legacy (Anaheim, Calif.). ^ - Footprint Center (Phoenix, Ariz.). * – Mountain West Game. + - Mountain West Men's Basketball Championship (Thomas & Mack Center; Las Vegas, Nevada). SDSU NR - San Diego State national ranking (Associated Press and USA Today coaches polls at game time). Time to the right of opponent name indicates time remaining on a game-winning shot. D - Indicates game played during the afternoon.

Record/Attendance Summary

	G	Ŵ-L	Total	Average	High
Home	4	3-0	47,963	11,991	12,414 vs. Arizona State (Nov. 18)
Mountain West	0	0-0	0	0	0
Away	1	0-1	16,470	16,470	16,470 at Brigham Young (Nov. 12)
Mountain West	0	0-0	0	0	0
Neutral	2	1-1	4,292	2,146	2,890 vs. Southern Califrnia (Nov. 26)
Total	7	5-2	68,725	9,818	16,470 at Brigham Young (Nov. 12)
Mountain West	0	0-0	0	0	0

Win/Loss Margin

	1	2	3	4	5	6	7	8	9	10	12	13	14	15	16	17	19	20	21	22	23	24	25	35	45	=<3	=<	<5	=<10	
Win		1				1						1				1							1							
Loss						1								1																

SEASON STATISTICS

Record: 5-2 (Home: 4-0, Away: 0-1, Neutral: 1-1)

							TOTAL			3-PTS						REBO	UNDS									
No.	Player	GP	GS	Min	Avg	FG	FGA	Pct	3FG	FGA	Pct	FT	FTA	Pct	Off	Def	Tot	Avg	PF	FO	Α	TO	Blk	Stl	Pts	Avg
03	BRADLEY, Matt	7	7	200	28.6	30	75	.400	4	22	.182	27	36	.750	5	32	37	5.3	20	0	14	16	2	4	91	13.0
10	DINWIDDIE, Keith	1	0	21	21.0	4	9	.444	2	7	.286	2	2	1.000	0	2	2	2.0	1	0	1	1	0	1	12	12.0
<u>04</u>	PULLIAM, Trey	7	7	222	31.7	29	69	.420	7	18	.389	11	19	.579	1	18	19	2.7	21	0	25	10	1	8	76	10.9
05	BUTLER, Lamont	7	5	168	24.0	22	48	.458	8	17	.471	16	22	.727	0	15	15	2.1	18	1	14	16	1	14	68	9.7
31	MENSAH, Nathan	7	7	172	24.6	21	38	.553	1	2	.500	14	28	.500	14	41	55	7.9	18	0	6	13	16	5	57	8.1
00	JOHNSON, Keshad	7	7	143	20.4	17	31	.548	0	5	.000	10	17	.588	8	20	28	4.0	15	0	7	8	2	4	44	6.3
33	AROP, Aguek	5	0	63	12.6	9	16	.563	2	4	.500	0	3	.000	9	6	15	3.0	8	0	1	3	0	5	20	4.0
02	SEIKO, Adam	5	2	108	21.6	6	19	.316	4	15	.267	2	2	1.000	0	11	11	2.2	4	0	2	1	0	3	18	3.6
<u>20</u>	BAKER-MAZARA, Chad	7	0	73	10.4	5	25	.200	1	9	.111	10	11	.909	1	11	12	1.7	6	0	2	3	5	2	21	3.0
23	TOMAIC, Joshua	7	0	100	14.3	4	15	.267	2	10	.200	6	8	.750	5	6	11	1.6	7	0	2	5	6	0	16	2.3
22	DIABATE, Tahirou	6	0	47	7.8	5	15	.333	0	1	.000	3	6	.500	4	9	13	2.2	7	0	0	2	2	0	13	2.2
10	DINWIDDIE JR., Keith	6	0	71	11.8	4	17	.235	3	11	.273	0	0	.000	0	2	2	0.3	5	0	2	3	0	2	11	1.8
14	ALGER, Cade	2	0	4	2.0	0	3	.000	0	2	.000	0	0	.000	0	0	0	0.0	1	0	0	0	0	2	0	0.0
21	BARNETT, Jared	2	0	4	2.0	0	2	.000	0	0	.000	0	0	.000	0	0	0	0.0	0	0	0	0	0	0	0	0.0
42	BROUGHTON, Triston	1	0	2	2.0	0	1	.000	0	0	.000	0	0	.000	0	0	0	0.0	1	0	0	0	0	0	0	0.0
24	BROUGHTON, Tyler	1	0	1	1.0	0	0	.000	0	0	.000	0	0	.000	1	0	1	1.0	0	0	0	1	0	0	1	0.0
	TEAM														22	10	32	4.6	0			1			0	
	SAN DIEGO STATE	7				156	383	.407	34	123	.276	101	154	.656	70	183	253	36.1	132	1	76	83	35	50	447	63.9
	OPPONENTS	7				151	401	.377	29	127	.228	74	121	.612	80	176	256	36.6	137	4	69	92	28	34	405	57.9

SCORE BY PERIODS:	<u>1 st</u>	<u>2nd</u>	<u>Total</u>
SAN DIEGO STATE	219	228	-447
OPPONENTS	195	210	-405

HOME/AWAY STATISTICS

Home: 4-0

							TOTAL			3-PTS						REBO	UNDS									
No.	Player	GP	GS	Min	Avg	FG	FGA	Pct	3FG	FGA	Pct	FT	FTA	Pct	Off	Def	Tot	Avg	PF	FO	Α	TO	Blk	Stl	Pts	Avg
03	BRADLEY, Matt	4	4	121	30.3	18	41	.439	3	11	.273	23	30	.767	3	20	23	5.8	11	0	7	9	1	4	62	15.5
10	DINWIDDIE, Keith	1	0	21	21.0	4	9	.444	2	7	.286	2	2	1.000	0	2	2	2.0	1	0	1	1	0	1	12	12.0
04	PULLIAM, Trey	4	4	117	29.3	17	36	.472	4	7	.571	8	11	.727	1	11	12	3.0	12	0	12	6	0	4	46	11.5
05	BUTLER, Lamont	4	3	100	25.0	10	23	.435	4	10	.400	15	19	.789	0	9	9	2.3	8	0	10	13	1	8	39	9.8
00	JOHNSON, Keshad	4	4	83	20.8	12	20	.600	0	3	.000	6	9	.667	5	10	15	3.8	11	0	6	4	2	4	30	7.5
<u>31</u>	MENSAH, Nathan	4	4	99	24.8	10	20	.500	1	2	.500	6	11	.545	7	27	34	8.5	10	0	6	9	8	3	27	6.8
<u>20</u>	BAKER-MAZARA, Chad	4	0	54	13.5	4	18	.222	1	6	.167	10	11	.909	1	9	10	2.5	3	0	2	2	5	2	19	4.8
<u>23</u>	TOMAIC, Joshua	4	0	67	16.8	4	8	.500	2	5	.400	6	8	.750	5	2	7	1.8	6	0	1	5	5	0	16	4.0
02	SEIKO, Adam	3	1	67	22.3	2	10	.200	2	9	.222	2	2	1.000	0	6	6	2.0	2	0	1	1	0	1	8	2.7
10	DINWIDDIE JR., Keith	3	0	22	7.3	2	5	.400	1	2	.500	0	0	.000	0	2	2	0.7	1	0	0	1	0	1	5	1.7
33	AROP, Aguek	2	0	15	7.5	1	4	.250	1	3	.333	0	0	.000	3	0	3	1.5	1	0	0	2	0	0	3	1.5
22	DIABATE, Tahirou	3	0	24	8.0	1	7	.143	0	1	.000	2	4	.500	2	4	6	2.0	3	0	0	0	2	0	4	1.3
42	BROUGHTON, Triston	1	0	2	2.0	0	1	.000	0	0	.000	0	0	.000	0	0	0	0.0	1	0	0	0	0	0	0	0.0
14	ALGER, Cade	1	0	3	3.0	0	3	.000	0	2	.000	0	0	.000	0	0	0	0.0	1	0	0	0	0	1	0	0.0
21	BARNETT, Jared	1	0	3	3.0	0	1	.000	0	0	.000	0	0	.000	0	0	0	0.0	0	0	0	0	0	0	0	0.0
24	BROUGHTON, Tyler	1	0	2	2.0	0	0	.000	0	0	.000	0	0	.000	1	0	1	1.0	0	0	0	1	0	0	0	0.0
	TEAM														8	5	13	3.3	0			0			0	
	SAN DIEGO STATE	4				85	206	.413	21	68	.309	80	107	.748	36	107	143	35.8	71	0	46	54	24	29	271	67.8
	OPPONENTS	4				85	230	.370	17	75	.227	38	62	.613	40	87	127	31.8	82	2	41	58	11	24	225	56.2

SCORE BY PERIODS:	<u>l st</u>	<u>2nd</u>	<u>Total</u>
SAN DIEGO STATE	134	137	-271
OPPONENTS	109	116	-225

Away/Neutral: 1-2 (Away: 0-1, Neutral: 1-1)

							TOTAL			3-PTS						REBO	UNDS									
No.	Player	GP	GS	Min	Avg	FG	FGA	Pct	3FG	FGA	Pct	FT	FTA	Pct	Off	Def	Tot	Avg	PF	FO	Α	TO	Blk	Stl	Pts	Avg
31	MENSAH, Nathan	3	3	73	24.3	11	18	.611	0	0	.000	8	17	.471	7	14	21	7.0	8	0	0	4	8	2	30	10.0
<u>04</u>	PULLIAM, Trey	3	3	105	35.0	12	33	.364	3	11	.273	3	8	.375	0	7	7	2.3	9	0	13	4	1	4	30	10.0
03	BRADLEY, Matt	3	3	79	26.3	12	34	.353	1	11	.091	4	6	.667	2	12	14	4.7	9	0	7	7	1	0	29	9.7
05	BUTLER, Lamont	3	2	68	22.7	12	25	.480	4	7	.571	1	3	.333	0	6	6	2.0	10	1	4	3	0	6	29	9.7
<u>33</u>	AROP, Aguek	3	0	48	16.0	8	12	.667	1	1	1.000	0	3	.000	6	6	12	4.0	7	0	1	1	0	5	17	5.7
02	SEIKO, Adam	2	1	41	20.5	4	9	.444	2	6	.333	0	0	.000	0	5	5	2.5	2	0	1	0	0	2	10	5.0
00	JOHNSON, Keshad	3	3	60	20.0	5	11	.455	0	2	.000	4	8	.500	3	10	13	4.3	4	0	1	4	0	0	14	4.7
<u>22</u>	DIABATE, Tahirou	3	0	23	7.7	4	8	.500	0	0	.000	1	2	. 00	2	5	7	2.3	4	0	0	2	0	0	9	3.0
10	DINWIDDIE, Keith	3	0	49	16.3	2	12	.167	2	9	.222	0	0	.000	0	0	0	0.0	4	0	2	2	0	1	6	2.0
20	BAKER-MAZARA, Chad	3	0	19	6.3	1	7	.143	0	3	.000	0	0	.000	0	2	2	0.7	3	0	0	1	0	0	2	0.7
21	BARNETT, Jared	1	0	1	1.0	0	1	.000	0	0	.000	0	0	.000	0	0	0	0.0	0	0	0	0	0	0	0	0.0
14	ALGER, Cade	1	0	1	1.0	0	0	.000	0	0	.000	0	0	.000	0	0	0	0.0	0	0	0	0	0	1	0	0.0
<u>23</u>	TOMAIC, Joshua	3	0	33	11.0	0	7	.000	0	5	.000	0	0	.000	0	4	4	1.3	1	0	1	0	1	0	0	0.0
	TEAM														14	5	19	6.3	0			1			0	
	SAN DIEGO STATE	3				71	177	.401	13	55	.236	21	47	.447	34	76	110	36.7	61	1	30	29	11	21	176	58.7
	OPPONENTS	3				66	171	.386	12	52	.231	36	59	.610	40	89	129	43.0	55	2	28	34	17	10	180	60.0

SCORE BY PERIODS:	<u>] st</u>	<u>2nd</u>	Total
SAN DIEGO STATE	85	91	-176
OPPONENTS	86	94	-180

WIN/LOSS STATISTICS

Wins: 5

							TOTAL			3-PTS						REBO	UNDS									
No.	Player	GP	GS	Min	Avg	FG	FGA	Pct	3FG	FGA	Pct	FT	FTA	Pct	Off	Def	Tot	Avg	PF	FO	A	TO	Blk	Stl	Pts	Avg
03	BRADLEY, Matt	5	5	152	30.4	25	57	.439	4	16	.250	26	35	.743	3	27	30	6.0	13	0	10	13	2	4	80	16.0
10	DINWIDDIE, Keith	1	0	21	21.0	4	9	.444	2	7	.286	2	2	1.000	0	2	2	2.0	1	0	1	1	0	1	12	12.0
<u>05</u>	BUTLER, Lamont	5	4	120	24.0	16	29	.552	7	13	.538	16	21	.762	0	11	11	2.2	12	0	13	14	1	11	55	11.0
<u>04</u>	PULLIAM, Trey	5	5	152	30.4	20	45	.444	5	10	.500	8	13	.615	1	12	13	2.6	14	0	20	7	1	7	53	10.6
00	JOHNSON, Keshad	5	5	103	20.6	15	24	.625	0	3	.000	8	12	.667	5	14	19	3.8	13	0	6	5	2	4	38	7.6
31	MENSAH, Nathan	5	5	122	24.4	11	25	.440	1	2	.500	8	13	.615	9	31	40	8.0	12	0	6	11	12	4	31	6.2
20	BAKER-MAZARA, Chad	5	0	60	12.0	4	19	.211	1	6	.167	10	11	.909	1	10	11	2.2	3	0	2	2	5	2	19	3.8
02	SEIKO, Adam	4	1	77	19.3	4	12	.333	3	10	.300	2	2	1.000	0	8	8	2.0	3	0	1	1	0	2	13	3.3
<u>23</u>	TOMAIC, Joshua	5	0	77	15.4	4	11	.364	2	8	.250	6	8	.750	5	3	8	1.6	6	0	1	5	6	0	16	3.2
22	DIABATE, Tahirou	4	0	35	8.8	5	14	.357	0	1	.000	2	4	.500	4	5	9	2.3	5	0	0	1	2	0	12	3.0
33	AROP, Aguek	3	0	29	9.7	3	7	.429	1	3	.333	0	3	.000	5	1	6	2.0	1	0	0	3	0	1	7	2.3
10	DINWIDDIE JR., Keith	4	0	40	10.0	3	8	.375	2	3	.667	0	0	.000	0	2	2	0.5	3	0	0	2	0	1	8	2.0
24	BROUGHTON, Tyler	1	0	2	2.0	0	0	.000	0	0	.000	0	0	.000	1	0	1	1.0	0	0	0	1	0	0	0	0.0
14	ALGER, Cade	2	0	4	2.0	0	3	.000	0	2	.000	0	0	.000	0	0	0	0.0	1	0	0	0	0	2	0	0.0
42	BROUGHTON, Triston	1	0	2	2.0	0	1	.000	0	0	.000	0	0	.000	0	0	0	0.0	1	0	0	0	0	0	0	0.0
21	BARNETT, Jared	2	0	4	2.0	0	2	.000	0	0	.000	0	0	.000	0	0	0	0.0	0	0	0	0	0	0	0	0.0
	TEAM														13	9	22	4.4	0			0			0	
	SAN DIEGO STATE	5				114	266	.429	28	84	.333	88	124	.710	47	135	182	36.4	88	0	60	66	31	39	344	<u>68.8</u>
	OPPONENTS	5				105	287	.366	21	95	.221	50	80	.625	52	113	165	33.0	103	4	47	73	17	29	281	56.2

SCORE BY PERIODS:	<u>l st</u>	<u>2nd</u>	<u>Total</u>
SAN DIEGO STATE	174	170	-344
OPPONENTS	141	140	-281

Loses: 2

						TOTAL			3-PTS						REBO	UNDS									
No.	Player	GP GS	Min	Avg	FG	FGA	Pct	3FG	FGA	Pct	FT	FTA	Pct	Off	Def	Tot	Avg	PF	FO	A	TO	Bik	Stl	Pts	Avg
<u>31</u>	MENSAH, Nathan	22	50	25.0	10	13	.769	0	0	.000	6	15	.400	5	10	15	7.5	6	0	0	2	4	1	26	13.0
04	PULLIAM, Trey	22	70	35.0	9	24	.375	2	8	.250	3	6	.500	0	6	6	3.0	7	0	5	3	0	1	23	11.5
<u>33</u>	AROP, Aguek	20	34	17.0	6	9	.667	1	1	1.000	0	0	.000	4	5	9	4.5	7	0	1	0	0	4	13	6.5
05	BUTLER, Lamont	2 1	48	24.0	6	19	.316	1	4	.250	0	1	.000	0	4	4	2.0	6	1	1	2	0	3	13	6.5
03	BRADLEY, Matt	22	48	24.0	5	18	.278	0	6	.000	1	1	1.000	2	5	7	3.5	7	0	4	3	0	0	11	5.5
02	SEIKO, Adam	11	31	31.0	2	7	.286	1	5	.200	0	0	.000	0	3	3	3.0	1	0	1	0	0	1	5	5.0
00	JOHNSON, Keshad	2 2	40	20.0	2	7	.286	0	2	.000	2	5	.400	3	6	9	4.5	2	0	1	3	0	0	6	3.0
10	DINWIDDIE, Keith	2 0	31	15.5	1	9	.111	1	8	.125	0	0	.000	0	0	0	0.0	2	0	2	1	0	1	3	1.5
<u>20</u>	BAKER-MAZARA, Chad	20	13	6.5	1	6	.167	0	3	.000	0	0	.000	0	1	1	0.5	3	0	0	1	0	0	2	1.0
<u>22</u>	DIABATE, Tahirou	2 0	12	6.0	0	1	.000	0	0	.000	1	2	.500	0	4	4	2.0	2	0	0	1	0	0	1	0.5
<u>23</u>	TOMAIC, Joshua	20	23	11.5	0	4	.000	0	2	.000	0	0	.000	0	3	3	1.5	1	0	1	0	0	0	0	0.0
	TEAM													9	1	10	5.0	0			1			0	
	SAN DIEGO STATE	2			42	117	.359	6	39	.154	13	30	.433	23	48	71	35.5	44	1	16	17	4	11	103	51.5
-	OPPONENTS	2			46	114	.404	8	32	.250	24	41	.585	28	63	91	45.5	34	0	22	19	11	5	124	62.0
sco	RE BY PERIODS:] s1	,	2nd	То	tal																			
-	DIEGO STATE	45	-	58		03																			
	DIEDU SIATE	54		70		24																			
UII	MENIJ	74	r	10	- 1	127																			

PAYCOM WOODEN LEGACY

Record: 1-1

							TOTAL			3-PTS						REBO	UNDS									
No.	Player	GP	GS	Min	Avg	FG	FGA	Pct	3FG	FGA	Pct	FT	FTA	Pct	Off	Def	Tot	Avg	PF	FO	A	TO	Blk	Stl	Pts	Avg
05	BUTLER, Lamont	2	2	55	27.5	10	20	.500	4	6	.667	1	2	.500	0	5	5	2.5	5	0	4	1	0	4	25	12.5
03	BRADLEY, Matt	2	2	56	28.0	8	23	.348	1	9	.111	4	6	.667	0	11	11	5.5	6	0	5	5	1	0	21	10.5
04	PULLIAM, Trey	2	2	69	34.5	7	19	.368	2	5	.400	2	6	.333	0	4	4	2.0	6	0	9	4	1	4	18	9.0
33	AROP, Aguek	2	0	35	17.5	6	10	.600	1	1	1.000	0	3	.000	5	4	9	4.5	4	0	0	1	0	3	13	6.5
<u>31</u>	MENSAH, Nathan	2	2	50	25.0	5	11	.455	0	0	.000	2	5	.400	3	10	13	6.5	4	0	0	2	7	2	12	6.0
00	JOHNSON, Keshad	2	2	42	21.0	4	7	.571	0	1	.000	3	6	.500	1	6	7	3.5	3	0	1	1	0	0	11	5.5
02	SEIKO, Adam	1	0	10	10.0	2	2	1.000	1	1	1.000	0	0	.000	0	2	2	2.0	1	0	0	0	0	1	5	5.0
<u>22</u>	DIABATE, Tahirou	2	0	13	6.5	4	7	.571	0	0	.000	0	0	.000	2	2	4	2.0	3	0	0	2	0	0	8	4.0
10	DINWIDDIE, Keith	2	0	38	19.0	1	8	.125	1	5	.200	0	0	.000	0	0	0	0.0	4	0	1	2	0	0	3	1.5
<u>23</u>	TOMAIC, Joshua	2	0	18	9.0	0	6	.000	0	4	.000	0	0	.000	0	1	1	0.5	1	0	1	0	1	0	0	0.0
<u>21</u>	BARNETT, Jared	1	0	1	1.0	0	1	.000	0	0	.000	0	0	.000	0	0	0	0.0	0	0	0	0	0	0	0	0.0
14	ALGER, Cade	1	0	1	1.0	0	0	.000	0	0	.000	0	0	.000	0	0	0	0.0	0	0	0	0	0	1	0	0.0
20	BAKER-MAZARA, Chad	2	0	12	6.0	0	2	.000	0	1	.000	0	0	.000	0	1	1	0.5	1	0	0	0	0	0	0	0.0
	TEAM														10	5	15	7.5	0			0			0	
	SAN DIEGO STATE	2				47	116	.405	10	33	.303	12	28	.429	21	51	72	36.0	38	0	21	18	10	15	116	<u>58.0</u>
	OPPONENTS	2				44	114	.386	8	34	.235	18	36	.500	27	60	87	43.5	37	2	16	23	13	9	114	57.0

SCORE BY PERIODS:	1 st	2nd	Total
SAN DIEGO STATE	55	61	-116
OPPONENTS	54	60	-114

TEAM GAME-BY-GAME

Opponent	Site/Date	FG-FGA	Pct	3P-3PA	Pct	FT-FTA	Pct	Off-Def	Tot	PF	AT	TO	ST	BS	1 st-2nd	Pts
at SDSU	H	23-49	.469	2-11	.182	18-29	.621	7-27	34	14	7	12	8	4	40-26	66
UC Riverside	11/25	20-51	.392	6-22	.273	7-9	.778	3-23	26	21	12	15	0	6	30-23	53
(rv/) SDSU	A	26-61	.393	3-22	.136	9-19	.474	13-25	38	23	9	11	6	1	30-30	60
at (rv/) Brigham Young	11/12	22-57	.386	4-18	.222	18-23	.783	13-29	42	18	12	11	1	4	32-34	66
at SDSU	H	20-51	.392	6-21	.286	19-28	.679	10-27	37	17	11	11	8	3	28-37	65
Arizona State	11/18	22-59	.373	6-28	.214	13-18	.722	9-22	31	20	13	11	8	4	30-33	63
at SDSU	H	16-46	.348	6-15	.400	30-34	.882	11-23	34	18	13	17	4	5	31-37	68
UT Arlington	11/20	25-65	.385	5-14	.357	7-13	.538	17-17	34	26	10	13	6	5	28-34	62
SDSU	N	29-60	.483	7-16	.438	8-17	.471	11-28	39	17	14	12	10	7	40-33	73
vs. Georgetown	11/25	20-57	.351	4-20	.200	11-18	.667	12-26	38	21	6	15	5	6	32-24	56
SDSU	N	18-56	.321	3-17	.176	4-11	.364	10-23	33	21	7	6	5	3	15-28	43
vs. (24/25) Southern Californi	a 11/26	24-57	.421	4-14	.286	6-18	.333	15-34	49	16	10	8	4	7	22-36	58
at SDSU	H	26-60	.443	7-21	.333	13-16	.831	8-30	38	22	15	14	13	8	35-37	72
Long Beach State	11/30	18-55	.327	0-11	.000	11-22	.500	11-25	36	15	6	19	4	2	21-26	47

INDIVIDUAL GAME-BY-GAME (POINTS/REBOUNDS/ASSISTS)

Opponent	0 Keshad Johnson	2 Adam Seiko	3 Matt Bradley	4 Trey Pulliam	5 Lamont Butler	10 Keith Dinwiddie	14 Cade Alger	20 Chad Baker-Mazara	21 Jared Barnett	22 Tahirov Diabate	23 Joshua Tomaić	24 Tyler Broughton	31 Nathan Mensah	33 Aguek Arop	42 Triston Broughton
UC RIVERSIDE	4/2/0	0/4/1	23/2/1	15/4/1	5/1/1	0/0/0	CD	6/6/0	CD	1/2/0	4/1/1	CD	8/10/2	CD.	CD
at (rv/) Brigham Young	3/6/0	5/3/1	8/3/2	12/3/4	4/1/0	3/0/1	CD	2/1/0	CD	1/3/0	0/3/0	DNT	18/8/0	4/3/1	DNT
ARIZONA STATE	10/3/2	6/1/0	12/8/1	4/6/4	14/3/3	2/0/0	CD	4/2/0	CD	0/0/0	3/1/0	CD	10/9/1	0/2/0	CD
UT ARLINGTON	8/7/3	2/1/0	15/6/3	11/1/2	9/4/3	3/2/0	CD	2/0/1	CD	CD	9/4/0	CD	9/4/1	CD	CD
vs. Georgetown#	8/4/0	5/2/0	18/7/3	7/1/8	16/2/3	3/0/0	0/0/0	0/1/0	0/0/0	8/3/0	0/1/0	DNT	4/6/0	4/3/0	DNT
vs. (24/25) Southern California#	3/3/1	INJ	3/4/2	11/3/1	9/3/1	0/0/1	CD	0/0/0	CD	0/1/0	0/0/1	DNT	8/7/0	9/6/0	DNT
LONG BEACH STATE	8/3/1	INJ	12/7/2	16/1/5	11/1/3	12/2/1	0/0/0	7/2/1	0/0/0	3/4/0	0/1/0	0/1/0	0/11/2	3/1/0	0/0/0
at Michigan															
CAL STATE FULLERTON															
vs. Saint Mary's^															
UC SAN DIEGO															
SAN DIEGO CHRISTIAN															
at UNLV*															
FRESNO STATE*															
NEVADA*															
at Wyoming*															
at New Mexico*															
UNLV*															
BOISE STATE*															
at Utah State*															
NEW MEXICO*															
at Colorado State*															
at San Jose State*															
AIR FORCE*															
UTAH STATE*															
at Fresno State*															
at Boise State*															
SAN JOSE STATE*															
COLORADO STATE*															
at Nevada*															

Red indicates players started. CD — Did Not Play-Coach's Decision. DND - Did Not Dress. DNT - Did Not Travel. INJ — Did Not Play-Injured. SUSP - Suspension. Caps denotes home game. # - Anaheim Arena (Anaheim, Calif.). ^ - Footprint Center, (Phoenix, Ariz.). * - Mountain West Game. ` - Mountain West Men's Basketball Championship (Thomas & Mack Center; Las Vegas, Nevada).

STARTING LINEUPS

F Johnson Johnson	F Mensah Mensah	G Seiko Butler	G Bradley Bradley	G Pulliam Pulliam	W-L 1-1 4-1	Record As SDSU Starter Matt Bradley Lamont Butler	Season 5-2 4-1	Career * 5-2 6-1
						Keshad Johnson Nathan Mensah	5-2 5-2	6-1 5-2 56-14
						Trey Pulliam	5-2	28-7

Adam Seiko * - Aztec career 1-1

5-4

INDIVIDUAL SUPERLATIVES

Category	San Diego State	Opponent
Points Scored	23, Matt Bradley vs. UC Riverside (11-9-21)	20, Aminu Mohammed, Georgetown (11-25-21)
Field Goals	8, Matt Bradley vs. UC Riverside (11-9-21)	8 - two times; last Aminu Mohammed & Dante Harris, Georgetown (11-25-21)
Field Goals Attempted	16 - two times; last Matt Bradley vs. Georgetown (11-25-21)	19, Isaiah Mobley, Southern California (11-26-21)
Highest FG Percentage (min. 5 made)	.857 (6-7), Nathan Mensah at Brigham Young (11-12-21)	.700 (7-10), Kimani Lawrence, Arizona State (11-18-21)
Highest FG Percentage (min. 10 made)		
3-Point Field Goals Made	3, Lamont Butler vs. Georgetown (11-25-21)	3 - two times, last: Pedro Castro, UT Arlington (11-20-21)
3-Point Field Goals Attempted	7, Keith Dinwiddie Jr. vs. Long Beach State (11-30-21)	12, Marreon Jackson, Arizona State (11-18-21)
3-Point Field Goal Percentage (min. 4 made)		
3-Point Field Goal Percentage (min. 5 made)		
Free Throws	7, Matt Bradley two times, last: vs. UT Arlington (11-20-21)	8, Te'Jon Lucas, Brigham Young (11-12-21)
Free Throws Attempted	12, Nathan Mensah at Brigham Young (11-12-21)	8 - two times; last Isaiah Mobley, Southern California (11-26-21)
Free Throw Percentage (min. 7 made)	100.0 (7-7), Matt Bradley vs. UT Arlington (11-20-21)	100.0 (8-8), 8, Te'Jon Lucas, Brigham Young (11-12-21)
Free Throw Percentage (min. 10 made)		
Offensive Rebounds	4, Nathan Mensah at Brigham Young (11-12-21)	5 - three times
Defensive Rebounds	9 - two times; last Nahan Mensah vs. Long Beach State (11-30-21)	9, Isaiah Mobley, Southern California (11-26-21)
Total Rebounds	11, Nathan Mensah vs. Long Beach State (11-30-21)	12 - two times; last Isaiah Mobley, Southern California (11-26-21)
Assists	8, Trey Pulliam vs. Georgetown (11-25-21)	7, Marreon Jackson, Arizona State (11-18-21)
Blocked Shots	4, Nathan Mensah vs. Georgetown (11-25-21)	4, Kaodirichi Alobundu-Ehiogu, UT Arlington (11-20-21)
Steals	3 - four times; last Lamont Butler vs. Long Beach State (11-30-21)	3, Marreon Jackson, Arizona State (11-18-21)
Minutes Played	35:55, Trey Pulliam at Brigham Young (11-12-21)	37:11, Zyon Pullim, UC Riverside (11-9-21)

TEAM SUPERLATIVES

SDSU Hiah	SDSU Low	Category	Opponent High	Opponent Low
73, Georgetown (11-25-21)	43. Southern California (11-26-21)	Points Scored	66, Brigham Young (11-12-21)	47, Long Beach State (11-30-21)
29, Georgetown (11-25-21)	16, UT Arlington (11-20-21)	Field Goals	26, UT Arlington (11-20-21)	18, Long Beach State (11-30-21)
61, Brigham Young (11-12-21)	46, UT Arlington (11-20-21)	Field Goals Attempted	65, UT Arlington (11-20-21)	51, UC Riverside (11-9-21)
.483, Georgetown (11-25-21)	.348, UT Arlington (11-20-21)	FG Percentage	.421. Southern California (11-26-21)	.327, Long Beach State (11-30-21)
7 - two times; last Long Beach State (11-30-21)	2. UC Riverside (11-9-21)	3-Point Field Goals Made	6 - two times, last Arizona State (11-18-21)	0, Long Beach State (11-30-21))
22, Brigham Young (11-12-21)	-,	3-Point Field Goals Attempted	28. Arizona State (11-18-21)	11, Long Beach State (11-30-21)
.438. Georaetown (11-25-21)		3-Point Field Goal Percentage	.392. UC Riverside (11-9-21)	.000, Long Beach State (11-30-21)
30, UT Arlington (11-20-21)	4, Southern California (11-26-21)	Free Throws Made	18, Brigham Young (11-12-21)	6, Southern California (11-26-21)
34, UT Arlington (11-20-21)	11, Southern California (11-26-21)	Free Throws Attempted	18 - four times, last Southern California (11-26-21)	9. UC Riverside (11-9-21)
.882, UT Arlington (11-20-21)	.364, Southern California (11-26-21)	Free Throw Percentage	.783, Brigham Young (11-12-21)	.333, Southern California (11-26-21)
13, Brigham Young (11-12-21)	7, UC Riverside (11-9-21)	Offensive Rebounds	17, UT Arlington (11-20-21)	3. UC Riverside (11-9-21)
30, Long Beach State (11-30-21)	23 - two times: last, Southern California (11-26-21)		34. Southern California (11-26-21)	17, UT Arlington (11-20-21)
39, Georgetown (11-25-21)	33, Southern California (11-26-21)	Total Rebounds	49. Southern California (11-26-21)	26. UC Riverside (11-9-21)
23, Brigham Young (11-12-21)	14, UC Riverside (11-9-21)	Fouls	26, UT Arlington (11-20-21)	15, Long Beach State (11-30-21)
1, Brigham Young (11-12-21)	0 - six times; last, Long Beach State (11-30-21) Fouled Out	2 - two times; last, Georgetown (11-25-21)	0 - five times; last, Long Beach State (11-30-21)
15, Long Beach State (11-30-21)	7 - two times; last, Southern California (11-26-		13, Arizona State (11-18-21)	6 - two times; last, Long Beach State (11-30-21)
17, UT Arlington (11-20-21)	6, Southern California (11-26-21)	Turnovers	19, Long Beach State (11-30-21)	8, Southern California (11-26-21)
8 - two times; last Long Beach State (11-30-21)	1, Brigham Young (11-12-21)	Blocked Shots	7, Southern California (11-26-21)	0, UC Riverside (11-9-21)
13, Long Beach State (11-30-21)	4 - two times, last: UT Arlington (11-20-21)	Steals	8, Arizona State (11-18-21)	1, Brigham Young (11-12-21)
	•			
40 (1st) - two times; last, Georgetown (11-25-21)	15 (1st), Southern California (11-26-21)	Points/Half	36 (2nd), Southern California (11-26-21)	21 (1st), Long Beach State (11-30-21)
.548 (1st), Georgetown (11-25-21)	.231 (1st), Southern California (11-26-21)	FG Percentage/Half	.519 (2nd), Southern California (11-26-21)	.273 (2nd), Georgetown (11-25-21)
4 - two times; last Long Beach State (11-30-21)	1, Southern California (11-26-21)	Double-Figure Scorers	3 - two times; last, Southern California (11-26-21)	0, Long Beach State (11-30-21)
+8, UC Riverside (11-9-21)	-16, Southern California (11-26-21)	Rebound Margin	+16, Southern California (11-26-21)	-8, UC Riverside (11-9-21)
	-7, Southern California (11-26-21)	•	+7. Southern California (11-26-21)	
+14, Long Beach State (11-30-21)	-7, Southern California (11-26-21)	Halftime Scoring Margin	+7, Southern California (11-26-21)	-14, Long Beach State (11-30-21)

Date	Opponent	SD)SU Result	SDSU Big Lead	Opp Big Lead	Ties	LC	SDSU in Lead	Opp in Lead	Tied	Pa SD	int Opp	Off SD	TOs Opp	2nd SD	Ch. Opp	Be SD	nch Opp
Nov. 9	UC RIVERSIDE	W	66-53	13	5	5	6	! 30:29	5:49	3:42	24	22	17	11	12	5	16	11
Nov. 12	at Brigham Young	L	60-66	3	6	10	5	4:02	27:28	8:30	28	32	8	13	10	17	14	19
Nov. 18	ARIZONA STATE	W	65-63	7	9	6	10	23:48	13:06	3:06	28	24	17	8	7	16	15	9
Nov. 20	UT ARLINGTON	W	68-62	10	5	4	2	! 31:10	6:41	2:09	16	28	14	20	11	13	16	25
Nov. 25	vs. Georgetown#	W	73-56	18	4	6	4	! 29:03	5:17	5:40	32	22	18	8	14	10	20	5
Nov. 26	vs. Southern California#	L	43-58	6	17	1	3	11:28	27:58	0:34	26	32	6	6	7	18	9	4
Nov. 30	LONG BEACH STATE	W	72-47	28	1	4	6	! 36:08	2:50	1:02	24	32	11	11	10	10	25	20

Caps denotes home game. ! - Game in which San Diego State never trailed in the second half. D - Game what was played during the day. # - Paycom Wooden Legacy. @ - Foothill Center (Phoenix, Ariz.). * - Mountain West Game. ` - Mountain West Men's Basketball Championship (Thomas & Mack Center; Las Vegas, Nevada).

LARGEST SAN DIEGO STATE RUNS (all runs of at least 10-0)

					SDSU First	Opponent	SDSU	SDSU	SDSU	Opp.	Opp.	Opp.	San Diego State
Date	Opponent	Run	H Tim	e Elapsed	Scored	Scored	FGM-A	3FG-A	FTM-A	FGM-A	3FG-A	FTM-A	Points By:
Nov. 18	ARIZONA STATE	12-0	2nd	3:43	16:32	12:49	4-5	2-2	2-4	0-4	0-1	0-0	Butler 6, Seiko 3, Mensah 2, Pulliam 1
Nov. 25	vs. Georgetown#	10-0	2nd	1:45	16:43	14:58	4-6	2-2	0-0	0-1	0-0	0-0	Butler 8, Arop 2
Nov. 30	LONG BEACH STATE	11-0	1 st	6:48	13:28	6:40	4-11	1-4	2-2	0-7	0-2	0-0	Pulliam 4, Butler 3, Dinwiddie Jr. 2,
													Baker-Mazara 2

Caps denotes home game. D - Game what was played during the day. # - Paycom Wooden Legacy. @ - Foothill Center (Phoenix, Ariz.). * - Mountain West Game. ` - Mountain West Men's Basketball Championship (Thomas & Mack Center; Las Vegas, Nevada).

LEADS AND DEFICITS	SEASON	MOUNTAIN WEST GAME
SDSU Biggest Halftime Lead	14, vs. Long Beach State (11-30-21)	
SDSU Biggest Halftime Lead Lost	none	
SDSU Biggest Halftime Lead Lost in a Loss	none	
SDSU Biggest Halftime Deficit	7, vs. Southern California (11-26-21)	
SDSU Biggest Halftime Deficit Overcome	2, vs. Arizona State (11-18-21)	
SDSU Biggest Halftime Deficit Overcome for Victory	2, vs. Arizona State (11-18-21)	
SDSU Biggest Lead	28, vs. Long Beach State (11-30-21)	
SDSU Biggest Lead Lost	7, vs. Arizona State (11-18-21)	
SDSU Biggest Lead Lost in a Loss	6, vs. Southern California (11-26-21)	
SDSU Biggest Deficit	17, vs. Southern California (11-26-21))	
SDSU Biggest Deficit Overcome	9, vs. Arizona State (11-18-21)	
SDSU Biggest Deficit Overcome in a Victory	9, vs. Arizona State (11-18-21)	

MISCELLANEOUS STATISTICS

	SDSU Team	Leader		Games With					Double-Doubles	
SEASON	Points	Rebounds	Assists	10+ Pts	20+Pts	30+Pts	10+Rebs	10+Ast	Point/Reb.	Point/Ast.
Cade Alger										
Aguek Arop										
Chad Baker-Mazara										
Jared Barnett										
Matt Bradley	3	1	2	5	1					
Triston Broughton										
Tyler Broughton										
Lamont Butler	1		1	3						
Tahirou Diabate										
Keith Dinwiddie Jr.				1						
Che Evans										
Demarshay Johnson Jr.										
Keshad Johnson		1	1	1						
Jaedon LeDee										
Nathan Mensah	1	5	1	2			2			
Derek Morhar										
Trey Pulliam	2		4	5						
Adam Seiko										
Joshua Tomaić										
Max Wilson										

	SDSU Team	Leader		Games With					Double-Doubles	
CAREER	Points	Rebounds	Assists	10+ Pts	20+Pts	30+Pts	10+Rebs	10+Ast	Point/Reb.	Point/Ast.
Cade Alger										
Aguek Arop		2	3	4						
Chad Baker-Mazara				5	2					
Jared Barnett										
Matt Bradley	3	1	2	76	24		3		3	
Triston Broughton										
Tyler Broughton										
Lamont Butler	1		1	8						
<u>Tahirou Diabate</u>				26	1		5		3	
Keith Dinwiddie Jr.				2						
<u>Demarshay Johnson Jr.</u>										
Keshad Johnson		1	1	3						
Jaedon LeDee										
Nathan Mensah	2	24	1	22			11		5	
Derek Morhar										
Trey Pulliam	2	1	24	13						
Adam Seiko				3						
Joshua Tomaić			1	3						
Max Wilson										

DUNKS	Season	Gm. High
Keshad Johnson	9	4
Nathan Mensah	4	2
Tahirov Diabate		3
Lamont Butler		2
Chad Baker-Mazara		1
Aguek Arop		1
TOTAL	15	<u>1</u> 5
TOP SCORING PERFORMANCES		
Matt Bradley vs. UC Riverside (11-9-21)		23
Matt Bradley vs. Georgetown (22-25-21)		18
Nathan Mensah at Brigham Young (11-12-21)		18
Trey Pulliam vs. Long Beach State (11-30-21)		16
Lamont Butler vs. Georgetown (11-25-21)		16
Matt Bradley vs. UT Arlington (11-20-21)		
Trey Pulliam vs. UC Riverside (11-9-21)		15
Lamont Butler vs. Arizona State (11-18-21)		14
Matt Bradley vs. Long Beach State (11-30-21)		12
Keith Dinwiddie Jr. vs.Long Beach State (11-30-21)		12
Matt Bradley vs. Arizona State (11-18-21)		12
Trey Pulliam at Brigham Young (11-12-21)		12
Trey Pulliam vs. Southern California (11-26-21)		11
TOP REBOUNDING PERFORMANCES		
Nathan Mensah vs. Long Beach State (11-30-21)		11
Nathan Mensah vs. UC Riverside (11-9-21)		10

Nathan Mensah vs. Arizona State (11-18-21)	9
Matt Bradley at Arizona State (11-18-21)	8
Nathan Mensah at Brigham Young (11-12-21)	8
Matt Bradley vs. Long Beach State (11-30-21)	7
Nathan Mensah vs. Southern California (11-26-21)	7
Matt Bradley vs. Georgetown (11-25-21)	7
Keshad Johnson vs. UT Arlington (11-20-21)	7
Matt Bradley vs. UT Arlington (11-20-21)	

TOP ASSISTS PERFORMANCES

Trey Pulliam vs. Georgetown (11-25-21)	8
Trey Pulliam vs. Long Beach State (11-30-21)	
Trey Pulliam vs. Arizona State (11-18-21)	
Trey Pulliam at Brigham Young (11-12-21)	
1 2 2, 1	

TOP 3-POINT FG PERFORMANCES

Lamont Butler vs. Georgetown (11-25-21)	3
Keith Dinwiddie Jr. vs. Long Beach State (11-30-21)	
Matt Bradley vs. UT Arlington (11-20-21)	2
Trey Pulliam vs. UT Arlington (11-20-21)	2
Lamont Butler vs. Arizona State (11-18-21)	
Adam Seiko vs. Arizona State (11-18-21)	2

TOP STEALS PERFORMANCES

Lamont Butler vs. Long Beach State (11-30-21)
Trey Pulliam vs. Georgetown (11-25-21)
Lamont Butler vs. Georgetown (11-25-21)

Lamont Butler vs. UT Arlington (11-20-21).....

..3

GAMES MISSED

.....3

.....3

GAMES MISSED	
Adam Seiko	2
Tahirou Diabate	
Aguek Arop	
TOTAL	4

* - conference game. ^ - conference tournament game. red - career high

#0 • KESHAD JOHNSON

	Season	Career
Points	10 vs. Arizona State, 11-18-21	15 vs. Wyoming*, 1-30-21
Rebounds	7 vs. UT Arlington, 11-20-21	13 vs. San Jose State*, 2-8-21
Assists	3 vs. UT Arlington, 11-20-21	3 - 2x; last vs. UT Arlington, 11-20-21
Steals	2 vs. Long Beach State, 11-30-21	3 vs. Texas Southern, 11-5-19
Blocked Shots	1 - 2x; last vs. UT Arlington, 11-20-21	2 vs. Saint Mary's, 12-22-20
Minutes	25:10 vs. UT Arlington, 11-20-21	25:10 vs. UT Arlington, 11-20-2121
10+ Scoring Games	1 time (1-0)	3 times (3-0)
10+ Rebounding Games		2 times (2-0)

#2 • ADAM SEIKO

	Season	Career
Points	6 vs. Arizona State, 11-18-21	14 at Air Force*, 1-22-21
Rebounds	4 vs. UC Riverside, 11-9-21	5 - 3x; last: vs. Boise State*, 2-25-21
Assists	1 - 2x; last at Brigham Young, 11-12-21	5 - 2x; last: vs. San Jose State*, 2-8-21
Steals	1- 2x; last vs. Arizona State, 11-18-21	3 vs. Jackson State, 11-27-18
Blocked Shots		1 at New Mexico*, 2-5-19
Minutes	30:14 at Brigham Young, 11-12-21	32:26 vs. Nevada*, 1-9-21
10+ Scoring Games		3 times (2-1)

#3 • MATT BRADLEY

	Season	Career
Points	23 vs. UC Riverside, 11-9-21	29 vs. Colorado\$, 2-13-21
Rebounds	8 vs. Arizona State, 11-18-21	10 - 3x; last: at Arizona State\$, 1-28-21
Assists	3 - 2x; last vs. Georgetown, 11-25-21	6 - 3x; last: vs. Stanford\$, 3-10-21
Steals	2 vs. Arizona State, 11-18-21	4 vs. Colorado\$, 2-13-21
Blocked Shots	1 - 2x; last vs. Georgetown, 11-25-21	2 - 2x; last vs. San Francisco\$, 12-5-18
Minutes	33:16 vs. UT Arlington, 11-20-21	42 vs. Washington\$, 1-11-20
20+ Scoring Games	1 time (1-0)	24 times (10-14)
10+ Scoring Games	5 times (5-0)	76 times (30-46)

#4 • TREY PULLIAM

	Season	Career
Points	16 vs. Long Beach State, 11-30-21	18 - 3x; last: vs. Boise State*, 2-25-21
Rebounds	6 vs. Arizona State, 11-18-21	6 vs. Arizona State, 11-18-21
Assists	8 vs. Georgetown, 11-25-21	8 - 2x; last vs. Georgetown, 11-25-21
Steals	3 vs. Georgetown, 11-25-21	4 vs. St. Katherine, 12-2-20
Blocked Shots	1 vs. Georgetown, 11-25-21	1 - 3x; last: vs. Georgetown, 11-25-21
Minutes	35:55 at Brigham Young, 11-12-21	35:55 at Brigham Young, 11-12-21
10+ Scoring Games	5 times (3-2)	13 times (11-2)

#5 • LAMONT BUTLER

	Season	Career
Points	16 vs. Georgetown, 11-25-21	16 vs. Georgetown, 11-25-21
Rebounds	4 vs. UT Arlington, 11-20-21	5 - 2x; last: vs. San Jose State*, 2-10-21
Assists	3 - 4x; last vs. Long Beach State, 11-30-21	6 vs. Wyoming*, 1-28-21
Steals	3 - 3x; last vs. Long Beach State, 11-30-21	5 at Utah State*, 1-16-21
Blocked Shots	1 vs. Long Beach State, 11-30-21	1 vs. Pepperdine, 12-6-20
Minutes	34:50 vs. Southern California, 11-26-21	34:50 vs. Southern California, 11-26-21
10+ Scoring Games	3 times (3-0)	8 times (7-1)

#10 • KEITH DINWIDDIE JR.

	Season	Career
Points	12 vs. Long Beach State, 11-30-21	13 at Air Force*, 1-22-21
Rebounds	2 - 2x; last vs. Long Beach State, 11-30-21	2 - 2x; last vs. Long Beach State, 11-30-21
Assists	1 - 2x; last vs. Long Beach State, 11-30-21	2 at Air Force*, 1-22-21
Steals	1 - 2x; last vs. Long Beach State, 11-30-21	2 at Air Force*, 1-24-21
Blocked Shots		
Minutes	21:03 vs. Long Beach State, 11-30-21	21:03 vs. Long Beach State, 11-30-21
10+ Scoring Games	1 time (1-0)	3 times (3-0)

#14 • CADE ALGER

	Season	Career
Points		6 vs. Wyoming*, 1-30-21
Rebounds		2 at Air Force*, 1-24-21
Assists		
Steals	1 vs. Long Beach State, 11-30-21	1 vs. Long Beach State, 11-30-21
Blocked Shots	•	•
Minutes	2:53 vs. Long Beach State, 11-30-21	4 vs. Saint Katherine, 12-2-20

#20 • CHAD BAKER-MAZARA

	Season	Career
Points	7 vs. Long Beach State, 11-30-21	23 at Fordham#, 1-27-21
Rebounds	6 vs. UC Riverside, 11-9-21	6 - 3x; last vs. UC Riverside, 11-9-21
Assists	1 - 2x; last vs. Long Beach State, 11-30-21	5 vs. Rhode Island#, 1-20-21
Steals	1 - 2x; last vs. Long Beach State, 11-30-21	3 - 3x; last vs. Richmond#, 3-4-21
Blocked Shots	2 vs. Long Beach State, 11-30-21	3, vs. Rhode Island#, 2-27-21
Minutes	18:19 vs. Long Beach State, 11-30-21	34 vs. Rhode Island#, 1-20-21
10+ Scoring Games		5 times (4-1)

#21 • JARED BARNETT

	Season	Career
Points		2 - 3x; last: vs. San Jose State*, 2-8-21
Rebounds		1 - 2x; last: vs. San Jose State*, 2-8-21
Assists		1 - 6x; last: vs. Syracuse, 3-19-21
Steals		1 - 2x; last: vs. Wyoming*, 1-30-21
Blocked Shots		1 vs. Texas Southern, 11-5-19
Minutes	2:53 vs. Long Beach State, 11-30-21	4 vs. San Diego Christian, 12-18-19
10+ Scoring Games		

#22 • TAHIROU DIABATE

Season	Career
8 vs. Georgetown, 11-25-21	25 at Pepperdine@, 1-25-20
4 vs. Long Beach State, 11-30-21	11 vs. Santa Clara@, 2-15-18
	2 - 2x; last: vs. Pacific@, 1-16-20
	4 vs. Ball State@, 12-25-19
1 - 2x; last vs. Long Beach State, 11-30-21	4 - 2x; last: at Saint Mary's@, 1-30-20
11:19 vs. Georgetown, 11-25-21	38 at Santa Clara@, 1-6-18
• •	1 time (0-1)
	26 times (7-19)
	8 vs. Georgetown, 11-25-21 4 vs. Long Beach State, 11-30-21 1 - 2x; last vs. Long Beach State, 11-30-21

#23 • JOSHUA TOMAIC

	Season	Career
Points	9 vs. UT Arlington, 11-20-21	12 vs. San Jose State*, 2-8-21
Rebounds	4 vs. UT Arlington, 11-20-21	8 vs. Catholic University+, 12-12-17
Assists	1 - 2x; last: vs Southern Cal, 11-26-21	3 vs. UC Irvine, 11-27-20
Steals		3 vs. Pepperdine, 12-6-20
Blocked Shots	3 vs. UC Riverside, 11-9-21	3 vs. UC Riverside, 11-9-21
Minutes	21:55 vs. UT Arlington, 11-20-21	25 vs. Minnesota+, 1-18-18
10+ Scoring Games	•	3 times (2-1)

#24 • TYLER BROUGHTON

	Season	Career
Points		
Rebounds	1 vs. Long Beach State, 11-30-21	
Assists	- ·	1 vs. San Jose State*, 2-8-21
Steals		
Blocked Shots		
Minutes	1:51 vs. Long Beach State, 11-30-21	1:51 vs. Long Beach State, 11-30-21
10+ Scoring Games	- ·	• •

#31 • NATHAN MENSAH

	Season	Career
Points	18 at Brigham Young, 11-12-21	18 - 2x; last at Brigham Young, 11-12-21
Rebounds	11 vs. Long Beach State, 11-30-21	15 at Arizona State, 12-10-20
Assists	2 - 2x; last vs. Long Beach State, 11-30-21	4 vs. San José State*, 3-2-19
Steals	2 vs. Long Beach State, 11-30-21	3 - 2x; last: vs. San Jose State*, 2-8-21
Blocked Shots	4 vs. Georgetown, 11-25-21	6 vs. Saint Mary's, 12-22-20
Minutes	30:29 vs. Arizona State, 11-18-21	32 vs. Utah State*, 2-9-19
10+ Scoring Games	2 times (1-1)	22 times (19-3)
10+ Rebounding Games	2 times (2-0)	11 times (11-0)
Double-Doubles		5 times (5-0)

#33 • AGUEK AROP

	Season	Career
Points	9, vs. Southern California, 11-26-21	14, at Air Force*, 1-22-21
Rebounds	6, vs. Southern California, 11-26-21	7 vs. UC Irvine, 11-27-20
Assists	1 at Brigham Young, 11-12-21	3 - 4x; last vs. Pepperdine, 12-6-20
Steals	2 - 2x; last vs. Southern Cal, 11-26-21	4, at Colorado State*, 2-12-19
Blocked Shots		2 - 6x; last: vs. Nevada*, 1-9-21
Minutes	20:48 vs. Southern California, 11-26-21	26 vs. (6/6) Nevada*, 2-20-19
10+ Scoring Games		4 times (3-1)

#42 • TRISTON BROUGHTON

	Season	Career	
Points			
Rebounds			
Assists			
Steals			
Blocked Shots			
Minutes	1:51 vs. Long Beach State, 11-30-21	1:51 vs. Long Beach State, 11-30-21	
10+ Scoring Games			

* - Mountain West game; ^ - Mountain West Tournament game; + - at Maryland; # - at Duquesne; @ - at Portland; \$ - at California

MISCELLANEOUS STATISTICS

San Diego State's Record When...

	1-22	Dutcher	SDSU	Nete
<u>Category Se</u> Home	ason 4-0	<u>Era</u> 57-8	Streak Won 13	Note SDSU is 31-3 in its last 34 and 40-4 in its last 44 home aames
Away	0-1	26-17	Lost 1	SDSU is 31-3 in its last 34 and 40-4 in its last 44 nome games SDSU is 18-3 in its last 21 road games and 81-46 in its last 127 road games; Aztecs are 78-37 in last 115 road games vs. non-AP top 25 teams.
Neutral	1-1	17-8	Lost 1	Azters have won 50 of the last 75 games at neutral sites (50-25); Won three of last six meetings with AP Top 25 teams
Scoring First	5-2	71-16	Won1	SDSU is 188-50 in its last 238 games in which it has scored first. Last loss: vs. Southern California (11-26-21)
Opponent Scores First		30-17	Won 5	SDSU is 19-5 in its last 24 and 101-43 in its last 144 games in which the opponent has scored first
Leading at Half	<u>4-0</u> 1-2	87-11	Won 18	SDSU is 56-3 in its last 59 and 150-19 in its last 169 games when ahead at half; Last loss: at Utah State (1-16-21); 125-7 in last 132 at home when leading at half
<u>Trailing at Half</u> Tied at Half	1-2	<u>12-20</u> 1-2	Lost 1 Won 1	SDSU is 17-31 the last 48 times trailing at the half and 43-60 since the start of '10-11 SDSU is 8-5 in last 13 games that have been tied at half
		1-2	WUIII	
Leading with 5:00 Left	4-0	93-7	Won 20	Won 346 of last 358; 164-game winning streak snapped vs. Boise (2-27-16); Last loss before 164-game winning streak: at UW (1-9-10); 35-game streak snapped vs. CSU (1-2-21)
Trailing with 5:00 Left]-]	5-23	Lost 1	SDSU is 12-66 in its last 78; Last win: vs. Arizona State (11-18-21)
Tied with 5:00 Left	0-1	3-3	Lost 2	SDSU is 6-6 in last 12 outings
In Overtime		1-0	Won 4	SDSU is 22-2 in its last 24 in OT; Last loss: at Cincinnati (12-17-14); Won last eight OT home games
SDSU Outrebounds Opp.	4-0	70-9	Won 22	SDSU is 39-1 in its last 40, 101-16 in its last 117 and 211-35 in its last 246 games.
SDSU is Outrebounded	0-2	26-23	Lost 3	SDSU is 16-8 in its last 24 and 66-53 in its last 119 games when outrebounded; Last win: vs. Utah State (3-13-21)
SDSU Commits Fewer TOs	3-1	72-13	Won 1	SDSU is 44-7 in its last 51 and 117-20 in its last 137 when committing fewer turnovers. Last loss: vs. Southern California (11-26-21)
Opp. Commits Fewer TOs	1-0	22-18	Won 6	SDSU is 85-52 in its last 17 games when committing more turnovers; Last win: vs. UT Arlington (11-20-21)
SDSU More FT Attempts	3-0	64-6	Won 9	SDSU is 35-1 in its last 36 and 202-31 in its last 233 games in the category. Last loss: at Utah State (1-14-21)
Opp. More FT Attempts	2-2	34-22	Won 1	SDSU is 77-53 in its last 130 games in this category. Last win: vs. Long Beach State (11-30-21)
SDSU Shoots Better than Opp.	4-1	85-6	Won 3	SDSU is 57-2 in last 59; 87-6 in last 93; 247-16 in last 263 with higher FG pct. Last loss: at Brigham Young (11-12-21)
Opp. Shoots Better than SDSU	<u>4-1</u>]-]	15-27	Lost 1	SDSU is 57-2 in last 57, 67-6 in last 73, 247-16 in last 263 with higher FG pct.; Last vins: vs. UT Arlington (11-22-21)
SDSU Shoots 50% or Better		37-1	Won 25	70-game win streak snapped at California (12-8-18). Won 85 straight at home when FG pct. >= 50.0 pct. (last loss: UNLV, 1-26-02)
SDSU Shoots Between 40-50%	3-0	46-15	Won 8	Since March 3, 2010, SDSU is 141-33 overall and 75-10 at home
SDSU Shoots 40% or Less	2-2	18-17	Lost 1	SDSU is 138-24 when shooting 38.9 pct. or better (since Jan. 31, 2015); SDSU is 108-8 since Feb. 22, 2012, at home when shooting at least 38.9 pct.
Opp. Shoots 50% or Better	0-1	2-11	Lost 1	Last win: at Air Force (1-22-21)
Opp. Shoots Between 40-50% Opp. Shoots 40% or Less	<u>0-1</u> 5-1	<u>32-17</u> 67-5	Lost 1 Won 4	Last loss: at Southern California (11-26-21); Last win: vs. Wyoming (3-11-21) SDSU is 45-2 in last 47; 276-35 in last 311 times the opponent has shot 40 pct. or less;. Last loss: at Brigham Young (11-12-21)
	J-1	0/-5	WUII 4	
SDSU Bench Outscores Opp.	4-1	60-12	Won 1	SDSU is 39-4 in its last 43 and 187-36 in this category since the beginning of the 2010-11 season; Aztecs are 155-32 in last 187 games
Opp. Bench Outscores SDSU	1-1	39-20	Won 1	SDSU is 95-54 in this category since the beginning of the 2010-11 season
SDSU Scores Less Than 60 SDSU Scores At Least 60 & Less Than 70	0-1	1-10	Lost 4	SDSU is 24-38 in its last 62 games when scoring less than 60 points; Last win: vs. San Jose State (12-8-19) SDSU is 83-38 in its last 121 games. Last loss: at Brigham Young (11-12-21)
SDSU Scores Between 70-79	<u>3-1</u> 2-0	<u>27-15</u> 34-5	Won 2 Won 21	SDSU is 65-36 in last 41, 123-13 in its last 136 when scoring 70-79. Last loss: vs. Fresno State (3-6-19); 41-3 at home in last 44
SDSU Scores Between 80-89	2-0	25-3	Won 18	SDSU is 36-5 in its last 51 games when scoring between 80-89 points
SDSU Scores Between 90-99		13-0	Won 28	The Aztecs have won 28 straight games and are 38-2 since 1999-2000 when scoring 90+ points
SDSU Scores 100+		1-0	Won 27	The Aztecs have won 27 straight games when reaching triple digits. SDSU is 4-0 in games where it has scored 100+ points since the 1999-2000 season.
Opp. Scores Less Than 60	2-1	53-3	Won 1	SDSU is 55-3 in its last 58 games in the category and 177-16 in the last 193 games; Last loss: vs. Southern California (11-26-21) SDSU is 131-4 the last 135 home games when holding the opponent to 60 points or less
Opp. Scores Less Than 50	1-0	10-0	Won 14	SDSU is 63-3 in last 66 in this category (losses: at UW, 12-7-14; vs. Wyo., 3-14-15; Little Rock, 11-21-15)
Opp. Scores Between 50-59	2-1	44-3	Lost 1	SDSU is 44-3 in its last 47 games and 84-11 in last 95 games in this category; 73-2 in last 75 home games
Opp. Scores Between 60-69	2-1	31-8	Won 2	SDSU is 14-2 in last 16 games; 86-30 in the category since the start of 2010-11.
Opp. Scores Between 70-79		15-9	Lost 1	SDSU is 31-30 in its last 61 games when allowing between 70-79 points
Opp. Scores Between 80-89		1-10	Lost 4	SDSU is 3-15 since the beginning of the 2010-11 season in this category.
Opp. Scores Between 90-99		0-3	Lost 3	SDSU snapped a 24-game losing streak in the category by winning at TCU (3-3-12)
Opp. Scores 100+			Lost 9	The Aztecs are 0-3 in this category since the 1999-2000 season.
Wearing Black		33-20	Won 4	SDSU is 19-3 in last 22 and 76-51 in its last 127 in the black uniforms; Last worn at home: vs. UNLV (2-22-20)
Wearing Alternate Black (Red Writing)	0-1	13-2	Lost 1	Worn at San Diego, vs. Creighton, at CSU, at USU, at WYO, at Fresno State, at UNLY, at UNM, at AFA at Boise State, vs. UNLY, at NEV, at ASU, vs. SMC
Wearing Red		2-0	Won 3	Aztecs are 17-5 in their last 22 when wearing red since the start of 2010-11; Last worn: vs. Nevada (1-18-20)
Wearing White	4-1	61-12	Won 1	32-3 in last 35; Last wore on the road at Fresno State (2-20-21); Last neutral: vs. Southern California (11-26-21); 15-game win streak ended vs. Utah State (3-7-20)
Wearing Retro White		3-1	Won 2	Wore vs. USD and vs. No. 2/3 Kansas in 2015-16; vs. Alabama State, Wyoming, Air Force in 2016-17; vs. Georgia and California, USU, CSU in 2017-18
Wearing Retro White Shorts		7-0	Won 7	Debuted vs. Colorado State (1-4-21)
Wearing Camouflage Wearing Pewter Gray			Lost 1 Won 2	SDSU lost to No. 9/9 Syracuse (11-11-12) Uniforms made its debut vs. USD (12-15-12); Also worn against UNLV (1-16-13), FS (2-9-13), BSU (3-13-13)
Wearing Turquoise	1-0	5-0	Won 2 Won 8	Made its debut vs. 030 (12-13-12); Also worn against OKLY (1-10-13), F3 (2-2-13), D30 (3-13-13) Made its debut vs. Bakersfield (11-20-14): Also vs. SD Christian (11-18-15), vs. Savannah St. (11-28-16), vs. McNeese (11-17-17), Jackson St. (11-27-18).
	10	50	Woll 0	Tennessee State (11-25-19), UC Irvine (11-27-20), UT Arlington (11-20-21)
On Monday		4-1	Won 3	Azters are 16-3 on Monday since the beginning of 2010-11. Last loss: vs. (1/1) Duke (11-19-18)
On Tuesday	2-0	18-5	Won 8	SDSU is 50-12 in its last 62 games played on Tuesday. Last loss: at Utah State (2-26-19)
<u>On Wednesday</u> On Thursday	2-0	<u>18-5</u> 15-2	Won 11 Won 6	SDSU is 33-9 in last 42 and 63-17 in its last 80 games played on Wednesday Aztecs played just 39 Thursday games since the start of the 2010-11 season.
On Friday	0-2	13-2	Lost 3	SDSU is 33-9 in its last 42 games played on the day
On Saturday	1-0	29-15	Won 5	SDSU is 33-39 in its last 122 games played on Saturday. Seven-game win streak snapped vs. UNLV (2-22-20)
		6-1	Won 6	The Aztecs have played only 27 Sunday games since the beginning of the 2010-11 campaign (19-8)
On Sunday				
On Sunday				
On Sunday	5-2	25-6	Won 1	SDSU is 59-15 in November since the beginning of the 2010-11 compaign
On Sunday In November In December	5-2	<u>25-6</u> 15-6	Won 1 Won 1	The Aztecs are 59-15 in their last 74 games played in December. Last loss: vs. Brigham Young (12-18-20)
On Sunday	5-2	25-6	Won 1	