SAN DIEGO STATE BASKETBALL

15 NCAA Tournament Appearances (8 times in last 12 years) • Record 14-Time Mountain West Conference Champion

Contacts: Mike May, Senior Associate AD of Communications and Media Relations (e-mail: mmay@sdsu.edu) • Richard Stern, Assistant Media Relations Director (e-mail: rstern@sdsu.edu)

GAME 12 | MOUNTAIN WEST CONFERENCE OPENER

SAN DIEGO STATE

Head Coach: Brian Dutcher

Record vs. UNLV: 6-2

Career Record: 104-34 (5th Season)

Record at San Diego State: Same

LIVE COVERAGE

TV/Stream: CBS

Rich Waltz (play-by-play) Clark Kellogg (analyst) Kimani Morales (producer)



SAN DIEGO STATE AZTECS (8-3, 0-0 MW) AT UNLV RUNNIN' REBELS (8-5, 0-0 MW)

Sat., Jan. 1 • 1:10 p.m. PT (tip with a possible 5 minute slide) • Thomas & Mack Center • Las Vegas, Nev.



(pregame starts at 12:30 p.m. PT) Jon Schaeffer (play-by-play/pre-half-post)



101KGB

Live Stats: GoAztecs.com

SCHEDULE / RESULTS

Record: 8-3 | Home: 6-0, Away: 0-2, Neutral: 2-1 MW Record: 0-0 | Home: 0-0, Away: 0-0

Date	SDSU	Opp.	Opponent (TV/Stream)	Time/Results
N.9	rv/		UC RIVERSIDE (YurView)	
<u>N.12</u>	rv/	rv/	at Brigham Young (BYUtv)	
<u>N.18</u>			ARIZONA STATE (CBSSN)	
N.20			UT ARLINGTON (YurView)	
N.25			^vs. Georgetown (ESPN2)	
<u>N.26</u>		24/25	^vs. Southern California (ESPN2)	L, 43-58
<u>N.30</u>			LONG BEACH STATE (Stadium)	W, 72-47
D.4		24/24	at Michigan (CBS)	L, 58-72
D.8			CAL STATE FULLERTON (YurView)	
D.17		/rv	#vs. Saint Mary's (FloSports)	W, 63-53
D.22			UC SAN DIEGO (Stadium)	W, 78-57
D.28			SAN DIEGO CHRISTIAN (YurView)	Canceled
J.1			*at UNLV (CBS)	1 p.m. PT
<u>J.5</u>			*FRESNO STATE (FS1)	7:30 p.m. PT
<u>J.8</u>			*NEVADA (CBS)	
<u>J.12</u>			*at Wyoming (CBSSN)	
<u>J.15</u>			*at New Mexico (CBSSN)	
<u>J.18</u>			*UNLV (CBSSN)	
<u>J.22</u>			*BOISE STATE (CBSSN)	
<u>J.26</u>			*at Utah State (FS1)	
<u>J.31</u>			*NEW MEXICO (FS1)	7 p.m. PT
<u>F.</u> 4			*at Colorado State (FS1)	
<u>F.9</u>			*at San Jose State (CBSSN)	<u>8 p.m. PT</u>
<u>F.12</u>			*AIR FORCE (CBSSN)	5 p.m. PT
<u>F.15</u>			*UTAH STATE (CBSSN)	
<u>F.19</u>			*at Fresno State (CBSSN)	7 p.m. PT
F.22			*at Boise State (CBSSN)	8 p.m. MT
<u>F.25</u>			*SAN JOSE STATE (FS1)	
M.1			*COLORADO STATE (CBSSN)	7:30 p.m. PT
M.5			*at Nevada (CBSSN)	7:30 p.m. PT
<u>M.9</u>			+MWT First Round (MWN)	TBA
M.10			+MWT Quarterfinal (CBSSN)	
M.11			+MWT Semifinal (CBSSN)	
M.12			+MWT Championship (CBS)	
^ - Pavco	m Wooden	Leaacy (Ar	naheim, Calif.).	

^ - Paycom Wooden Legacy (Anaheim, Calif.).

- Jerry Colangelo Classic (Phoenix, Ariz.).

- Mountain West Game. + - MW Tournament (Thomas & Mack Center, Las Vegas Nev.)

OFF THE TOP (through games of Tuesday, Dec. 28)

- Owners of the nation's eighth-best winning percentage since the start of the 2009-10 campaign and back-to-back Mountain West regular-season crowns, San Diego State opens defense of its 2020-21 Mountain West title on Saturday afternoon with a 1 p.m. tip off against the UNLV Runnin' Rebels in the Thomas & Mack Center in Las Vegas.

UNLV

Head Coach: Kevin Kruger

Record at UNLV: Same

Record vs. SDSU: 0-0

Career Record: 8-5 (1st season)

- San Diego State has won its last nine Mountain West games including a 5-0 mark in conference road contest and the last win in that streak came at the Thomas & Mack Center when the Aztecs clinched the 2020-21 Mountain West regular season title.
 Since the beginning of the 2019-20 campaign, San Diego State's 61-10 record is
- Since the beginning of the 2019-20 campaign, san brego states of -10 record is the third best in the nation (see box below).
 San Diego State continues to be an elite defensive team. Nationally, according to KenPom, the Aztecs are 9th in defensive efficiency, 16th
- San Diego state continues to be an eitre aerensive ream. Nationally, according to Kenrom, the Aztecs are stin in defensive erriciency, 1 bin in field goal percentage defense and 41st in 3-point percentage defense. San Diego State has held nine of its 11 opponents to less than 39.3 shooting from the field and denied Long Beach State (11/30) a 3-point field goal on all its 11 attempts.
- The last time out, San Diego State defeated UC San Diego 78-57 in Viejas Arena. The victory was the 12th straight in the series, but the
 first with both schools competing as Division I programs.
- In holding UC San Diego to 39.2 percent shooting, SDSU improved to 48-2 in the last 50 games in which it has held the opposition to 40 percent or less field goal shooting.
- San Diego State outrebounded UC San Diego, 33-29, and has won 25 straight games when owning an advantage in the category.
- SDSU is 60-2 the last 62 times it has shot better than its opponent and the Aztecs are 66-3 the last 69 times it has held its opponent to less than 60 points.
- The Aztecs and Rebels are meeting for the 76th time in series history with SDSU holding a 38-37 advantage in the all-time series. The
 Aztecs once trailed the series, 26-6, but is 32-11 against the Rebels in the last 43 meetings.
- San Diego State is 11-1 in its last 12 games at UNLV in Thomas & Mack Center. Since March 5, 2014, San Diego State is 11-1 against the Rebels in TMC, while the rest of the country is 42-78.
- Since the start of the 2008-09 season, no Division I team has won more road games against a single opponent than San Diego State's 16
 victories over UNLV at Thomas & Mack Center. Saint Mary's (at Loyola Marymount) and Vermont (vs. Hartford) are second with 13 wins.
- San Diego State's 38 victories at Thomas & Mack Center since the start of the 2008-09 campaign (22 neutral and 16 road wins) are the
 most by any team in any building in which it has not played at least one home game. Villanova is second with 31 victories at Madison
 Square Garden.
- Senior guard Trey Pulliam has reached double figure scoring in 7-of-11 games this season, including a game-high 15 points vs. Saint
 Mary's in the Jerry Colangelo Classic. He won the game's Most Valuable Player in that contest adding six assists and a steal to his 15
 points. In the last five outings, he has shot 46.7 percent (21-of-45) with 23 assists, 16 rebounds, 10 steals and one block. In the four
 games since his backcourt running mate Lamont Butler went down, he has played 142 of a possible 160 minutes, the most minutes in a
 four-game stretch in his major college career. He has averaged 10.3 points, 3.8 rebounds, 4.5 assists and 2.0 steals in those three games.

CAREER BLOCKS

Nathan Mensah enters his senior sesaon as as one of just 10 Aztec players with 100 career blocked shots.

Rk.	Player, Seasons	GP	Blks.
1.	Skylar Spencer, 13-14-15-16	144	303
2.	Leonard Allen, 82-83-84-85	116	214
3.	Malcolm Thomas, 10-11	71	127
4.	Nathan Mensah, 19-20-21-22	86	126
5.	Michael Cage, 81-82-83-84	112	118
6.	Joe McNaull, 91-92-93	86	114
7.	Malik Pope, 15-16-17-18	125	113
8.	Aerick Sanders, 01-02-03-04	109	105
9.	Billy White, 08-09-10-11	134	102
10.	Marcelo Correa, 97-98-99-00-01	112	100

BEST OF THE BEST

Below is a look at the best record since the start of the 2019-20 campaign.

<u>Rk.</u>	Team	W	L	Pct.
1.	Gonzaga	72	5	.935
2.	Baylor	65	6	.915
3.	San Diego State	61	10	.859
4.	Kansas	58	13	.817
5.	Belmont	62	14	.816
	Houston	62	14	.816
7.	Stephen F. Austin	52	12	.813
8.	Liberty	61	16	.792
9.	Southern California	59	17	.776
10.	Florida State	50	16	.758

HOME AWAY FROM HOME

Below is a list of most victories by a team in a venue since the start of the 2008-09 campaign in which the team has not played a home game.

<u>Rk.</u>	Team	Venue	N-A	Wins
1.	SDSU	TMC	22-16	- 38
2.	Villanova	MSG	21-10	31
3.	Gonzaga	0A	28-0	28
4.	NM State	0A	25-0	25
5.	Saint Mary's	0A	21-0	21
6.	lona	TUC	10-10	20
	New Mexico	TMC	10-10	20

N-A - indicates how many of the victories have been on a neutral and away.

TMC - Thomas & Mack Center, TUC - Times Union Center MSG - Madison Square Garden, OA - Orleans Arena

San Diego State Az 2021-22 Record: 8-3 (H: 6-0; A: 0-2; N: 2-1) 0-0 MW 14-Time MW Champions, 13 Postseason Berths in Last 1	 SDSU has won 59 of last 62 ams. when led 	 3 of the last 15 sea- (2006 NCAA, 2007- NCAA, 2021 NCAA). 4 Since its founding in 1999, no men's basketball program has won more Mountain West championships (regular-season and tournament) than San Diego State's 14. 4 Since 2006, SDSU's 12 appearances in its conference champi- onship game are the second most in Division I. 4 SDSU's 17 MW wins in 2019-20 are the most in MW history. 		
Keshad Johnson (KEY-shawd) Forward, 6-7, 210, Jr2L Oakland, Calif. (San Leandro HS)	PPG RPG APG FG 3FG FT 2021-22 6.4 4.2 1.3 .549 1-10 13-24 2020-21 4.0 3.6 0.5 .452 .333 .550 Career Highs: Pis: 15, vs. Wyoming (1-30-21) Rebs: 13, vs. San Jose State (2-8-21) Asts: 4, vs. UC San Diego (12-22-21)	Has started all 11 games of the season, after 42 games coming off the bench Plays his game above the rim Had CH 15 pts. vs. Wyo. (1-30-21), 13 rebs. vs. SJSU (2-8-21) & 4 assts. vs. UCSD (12-22-21) In his last 9 games is shooting .581 (25-of-43) to avg. 7.0 pts w/ 4.2 boards & 1.6 assists Rebs. have jumped from 3.6 in the last two yrs. to 4.2 this year Played in 55 career gms. (45-8) Double digit minutes in 26 of last 27 gms.		
2 Adam Seiko Guard, 6-3, 210 Sr3L Boston, Mass. (Sierra Canyon HS (Calif.))	PPG RPG APG FG 3FG FT 2021-22 6.1 2.1 0.8 .432 .441 2-3 2020-21 4.2 2.0 1.4 .347 .329 .783 Career Highs: Pts: 14, at Air Force (1-22-21) Rebs: 5, 3x last vs. Boise State (2-25-21) Asts: 5, 2x last vs. SJSU (2-8-21)	Competed for the Ugandan NT in AfroBasket 2021 this summer & avg 13.0 pts, 3.4 rebs, 2.5 assts 41 treys in his last 31 RS gms 19 career gms. w/multiple treys (16-3) Made 10 straight 3s from CSUF (12-8) to UCSD (12-22) Made a CH six FTs in comeback win vs. Pepperdine (12-6-20) Only 51 TOs in 1,517 career mins. (1 TO every 29.7 minutes) 77.6 pct. of career FGs are threes (76-of-98) Has a career 1.57:1 A/TO ratio.		
3 Matt Bradley Guard, 6-4, 220, SrTR San Bernardino, Calif. (Wasatch Academy/Cal)	PPG RPG APG FG 3FG FT 2021-22 14.7 4.5 2.5 .422 .275 .787 2020-21 18.0 4.6 1.7 .455 .364 .821 Career Highs: Pts: 29, vs. Colorado (2-13-21) <u>Rebs:</u> 10, 3x, last at Ariz. St. (1-28-21) <u>Asts:</u> 6, 4x, last vs. UC San Diego (12-22-21)	On Wooden, Naismith & Jerry West Award Watch Lists MW Preseason Newcomer of the Year Scored in double figures in 30 of his last 33 games 1,451 pts. in 96 career gms (1-of 12 players nationally to score at least 1,290 pts in the previous 3 yrs) <u>In 2020-21</u> , was 1-of-5 ptrs in DI to avg 18.0 ppg, while shooting at least .455 overall,364 from distance, a minimum of .821 from the line, and grabbing 4.6 rebounds per game.		
Guard, 6-3, 180, Sr21 Bryan, Texas (Consolidated HS /Navarro College)	PPG RPG APG FG 3FG FT 2021-22 10.6 3.1 3.9 .410 .385 .690 2020-21 7.3 3.0 2.7 .411 .271 .677 Career Highs: Pts: 18, 3x, vs. Boise State (2-25-21) Rebs: 7, vs. (S Fullerton (12-8-21) Asts: 8, 2x, last vs. Georgetown (11-25-21)	2020-21 HM All-MW Has a major college record of 60-10 in his two+ years as an Aztec Has 13 double-digit scoring efforts in last 21 games after posting 2 in his first 49 games Last 22 gms. : 10.5 ppg, 3.0 rpg, 4.0 apg, 1.8 spg Hit GW runner as time expired to lift SDSU past Nev (1-9-21) First SDSU GW shot at the buzzer since Jamaal Franklin (3-8-12) Only player in D1 w/ at least 61 wins and 202 assists since the start of 2019-20		
5 Lamont Butler Guard, 6-2, 200, So1L Moreno Valley, Calif. (Riverside Poly HS)	PPG RPG APG FG 3FG FT 2021-22 9.7 2.1 2.0 .458 8-17 16-22 2020-21 4.3 1.7 1.5 .396 .290 .667 Career Highs: Pts: 16, vs. Georgetown (11-25-21) <u>Rebs:</u> 5, 2x, last vs. San Jose State (2-10-21) <u>Ads:</u> 6, vs. Wyoming (1-28-21)	CH 16 points vs. Georgetown (11-25) <u>No double-digit scoring gms. in first 12 gms; 7 in last 20 (7.1 ppg) last season</u> 41 assists in last 19 gms Scored in 22 of last 23 gms Scored 13 points, CH five steals and played 25 minutes in game at USU (1-16-21) Only SDSU player in the last 25 seasons to post a 13-5 game off the bench 1st Aztec in the last 26 yrs w/ a perfect shooting night (6-of-6 FG & 3-of-3 3FG vs. Georgetown) w/ those minimums.		
10 Keith Dinwiddie Jr. Guard, 6-0, 185, SoSQ Los Angeles, Calif. (Fairfax Senior HS)	PPG RPG APG FG 3FG FT 2021-22 3.5 0.9 0.4 .333 .296 2-2 2020-21 5.1 0.3 0.4 .448 .455 - Career Highs: Pts: 13, at Air Force (1-22-21) Rebs: 2, 3x, last vs. Saint Mary's (12-17-21) Asts: 2, at Air Force (1-22-21)	Among all D1 players, his 30.7 pts./40 min. was 5th (min. 40 mins.) in 2020-21 Has a 3 in 10-of-18 appearances & multiple 3s in 5 of those 10 7of-11 gms w/ double digit minutes this year compared to 2-of-7 last year. A class of 2020's top-50 shooting guards nationally (#47) by Rivals.com As a senior earned co-POY for both the All-City Open Division & All-CIF LA City Section As a junior, led team to LA City Section Open Div. title.		
Demarshay Johnson Jr. Forward, 6-9, 210, FrHL Richmond, Calif. (Salesian College Prep)	PPG RPG APG FG 3FG FT 2021-22 -	A three-star recruit according to Rivals and 247Sports, who also had him rated as the No. 27 center in the nation Went 101-12 in high school, including a 37-0 mark in Tri-County Athletic League (TCAL) play Won three TCAL championships and back-to-back (2017-18 & 2018-19) CIF North Coast Section Division III titles As a sophomore earned honorable mention All-TCAL distinction as Salesian went 31-1, including 10-0 in league play.		
T4 Forward, 6-9, 190, So-SQ Ripon, Calif. (Ripon Christian HS/Seattle U)	PPG RPG APG FG 3FG FT 2021-22 0.0 0.0 0.0 0.3 0-2 - 2020-21 1.6 0.3 0.0 833 .000 .600 Career Highs: Pts: 6, vs. Wyoming (1-30-21) Rebs: 2, at Air Force (1-24-21) Asts: - -	Had 13 pts. in last 6 gms of 2021-22 Scored his first career points on a dunk and sub- sequent free throw at Air Force (1-22-21) Non-scholarship forward who spent 2019-20 as a redshirt at Seattle U As a HS sr. avgd. 18.0 pts, 13.2 rebs & 3.0 assists & finished with more than 1,000-career points Named a first-team Front Row Preps All-Region and CalHiSports.com All-State performer as well as D5 Scholar AoY following sr. campaign.		
20 Chad Baker-Mazara Guard, 6-7, 190, SoTR Santo Domingo, D.R. (SPIRE Academy/Duquesne)	PPG RPG APG FG 3FG FT 2021-22 3.8 1.5 0.5 .310 4-15 12-13 2020-21 9.5 2.9 1.1 .438 .417 .813 Career Highs: PIS: 23, at Fordham (1-27-21) Rebs: 6, 2x, last vs. UC Riverside (11-9-21) Asts: 2, 3x, last vs. UC San Diego (12-22-21)	Matched CH w/6 rebs vs. UCR (11-9-21) & two assists vs UCSD (12-22-21) <u>Last season was</u> <u>1-of-15 players nationally to avg. 15.6 pts</u> , <u>4.7 rebs</u> , <u>1.9 assists</u> , <u>1.6 steals and 1.4 blocks</u> <u>per 40 minutes played</u> , <u>1-of-4 to return this season and the only underclassman</u> <u>1-of-2</u> players in 2020-21 to go at least 5-of-5 from distance, dish out at least five assists and nab at least three steals in a game (vs. Rhode Island - 1-20-21) When he scores at least 15		
222 Tahirou Diabate (tuh-HERO dee-ah-BOT-aye) Forward, 6-9, 225, SrTR Bamako, Mali (Teikyo Nagaoka H5/Portland)	PPG RPG APG FG 3FG FT 2021-22 2.1 2.0 0.0 6-16 0-1 3-6 2019-20 9.6 5.1 0.4 .551 .667 .570 Career Highs: Pis: 29, at Pepperdine (1-25-20) <u>Rebs:</u> 11, vs. Santa Clara (2-15-18) <u>Asts:</u> 2, 2x, last vs. Pacific (1-16-20)	Has appeared in the scoring column in 93-of-100 career games and 72 of the last 75 games in which he's played 1-of-3 active players who in a min. of 100 games has shot 54.7 percent from the field, 37.5 percent from the bonus distance and grabbed at least 398 rebs His 54.7 career F6% is the second highest on the team among players who have multiple DI seasons Did not compete in 2020-21 after opting out of the season.		
23 Joshua Tomaić Forward, 6-9, 230, Sr11 (toe-MY-itch) Lanzarote, Spain (Canarias Academy/Maryland)	PPG RPG APG FG 3FG FT 2021-22 2.5 1.8 0.5 9-24 4-14 6-11 2020-21 4.6 3.3 0.6 .505 .217 .694 Career Highs: Pis: 12, vs. San Jose State (2-8-21) [Res: 8, vs. UC Irvine (11-27-20)	SH 9 pts., 4 rebs. vs. UTA (11/20) Last 14 gms. of 2020-21: 5.1 ppg, 26-of-45 FGs (57.7 pct.) <u>Had more points (128) and rebs. (93) last season than the three previous combined 83 & 71, respectivley</u> Had 17 assists last season (zero in 71 minutes in 2019-20) Career 52.3 pct. FG shooter Has played in 40 straight gms. (38 for SDSU), after playing in 60 of his first 95 gms. at Maryland.		
31 Nathan Mensah Forward, 6-10, 230, Sr3L (MEN-suh) Labadi, Accra, Ghana (Findlay Prep (Nev.))	PPG RPG APG FG 3FG FT 2021-22 8.3 8.3 0.7 .514 1-3 .500 2020-21 8.1 6.1 0.6 .579 .000 .600 Career Highs: Pts: 19, vs. UC San Diego (12-22-21) Rebs: 15, at Arizona St. (12-10-20) <u>Asts:</u> 4, vs. San Jose St. (3-2-19)	Has a block in CH 18 strt. gms (35 total blocks) <u>No. 4 on SDSU career blocks list (126)</u> Has won 56 of 71 career starts (.789) When he shoots at least .500, SDSU is 44-11 (.800) <u>2020-21 HM All-MW & All-Defensive Team</u> Recorded 5th double-double with CH 18 pts., 13 rebs. & CH 6 blks. vs. SMC (12-22-20) <u>Only SDSU player in last 25</u> seasons to have a game with 18-13-6 in those categories Multiple blocks in last 8 games.		
33 Aguek Arop Forward, 6-6, 220, Sr3L (ah-GWUK ah-ROPE) Omaha, Neb. (Omaha South HS)	PPG RPG APG FG 3FG FT 2021-22 3.3 3.0 0.3 11-24 2.4 2.6 2020-21 4.2 2.3 0.7 .485 .154 .484 Career Highs: Pts: 14, at Air Force (1-22-21) Rebs: 7, vs. UC Irvine (11-27-20) Asts: 3, 4x, last vs. Pepperdine (12-6-20)	Last 17 gms. played: 64 pts. (3.8 ppg), 26-45 (.578) FGs, 42 rebs (28 off.) in 177 mins Has more or equal offensive to defensive boards in 55 of 81 career gms Last season, averaged 12.0 pts. and 6.6 rebs. per 40 minutes played <u>69-of-120 rebs since 2019-20</u> <u>are on off. glass</u> Avg. 4.3 offensive rebounds per 40 minutes last season Multiple offensive rebounds in 14 of the last 28 games he has played Has a 7-foot wingspan.		
 Only first year coach in the country to guide his team to the NCAA Tournament in 2017-18 season. Only first year coach in the country to guide his team to the NCAA Tournament in 2017-18 season. At least 21 victories in each of his first 4 seasons as HC. At least 21 victories in each of his first 4 seasons as HC. At least 21 victories in each of his first 4 seasons as HC. At least 21 victories in each of his first 4 seasons as HC. Helped Michigan to 3 NCAA national championship game 				

SAN DIEGO STATE PLAYER NOTES Thomas & Mack Center | Las Vegas, Nev. | Jan. 1, 2022

Date	Opponent (Television/Stree	um)	Note
١.3	ST. KATHERINE (exhibition)	W, 65-44	» SDSU is 3-0 vs. the Firebirds and have won 28 consecutive exhibition contest
.9	UC RIVERSIDE (YurView)	W, 66-53	» San Diego State is 12-0 all-time; 8-0 in four matchups in Viejas and have an average margin of victory of 21.3 points in those games
.12	at Brigham Young (BYUIV)	L, 60-66	» The Aztecs defeated the Cougars 76-71 in its previous game in Provo (11/9/19), but after this loss are just 4-30 all time at BYU
.18	ARIZONA STATE (CBSSN)	W, 65-63	» ASU leads the series 18-12, incl. 2-1 in the last thre3e in Viejas; the Aztecs won at ASU last season (80-68) when the Sun Devils were ranked No. 2
.20	UT ARLINGTON (YurView)	W, 68-62	» This was the first meeting between these programs; SDSU is 3-3 at home against Sun Belt Conference teams
.25	^vs. Georgetown (ESPN2)	W, 73-56	» San Diego State has evened the series, 1-1, and has won six straight vs. Big East opponents
.26	^vs. Southern California (ESPN2)	L, 43-58	» USC leads the series 11-3, and snapped SDSU's two game winning streak against the Trojans
.30	LONG BEACH STATE (Stadium)	W, 72-47	» The Aztecs have won 15 of the last 16 matchups, including the last seven straight; Overall SDSU has a 39-22 advantage in the all-time series
.4	at Michigan (CBS)	L, 58-72	» The Aztecs are 0-1 against Michigan; Coach Dutcher recruited Coach Howard to Michigan & was on the bench for the team's 1989 national title
.8	CAL STATE FULLERTON (YurView)	W, 66-56	» San Diego State is 22-10 all-time against Cal State Fullerton; On its home floor, SDSU is 13-4 against the Titans
.17	#vs. Saint Mary's (FloSports)	W, 63-53	» The Aztecs have won 7 of the 13 all-time meetings & improve to 2-2 on a neutral court following back-to-back win in the last two seasons
.22	UC SAN DIEGO (Stadium)	W, 78-57	» SDSU improves 12-0 in the all-time series (all games played on the Aztecs home court); SDSU leads the series 1-0 as Division I opponents
28	SAN DIEGO CHRISTIAN (YurView)	Canceled	» Aztecs are 9-0 vs. San Diego Christian; SDSU has outscored SDCC 762-to-448 in the series, an average of 84.6-to-54.2 points per game.
	*at UNLV (CBS)	1 p.m. PT	» Aztecs are 17-2 in last 19 vs. UNLV (any location); SDSU 11-1 in its last 12 games vs. UNLV at Thomas & Mack Center
5	*FRESNO STATE (FS1)	7:30 p.m. PT	» San Diego State snapped a three game slide at home to Fresno State in 2019-20, but is 7-3 in last 10 contests vs. the Bulldogs at Viejas
3	*NEVADA (CBS)	1 p.m. PT	» SDSU is 9-0 vs. Nevada at home in the MW era, including last year's series sweep, and is 11-1 all-time at home vs. the Wolf Pack
12	*at Wyoming (CBSSN)	8 p.m. MT	» Will be the Aztecs' second game in Laramie since Dec. 27, 2017; 9-1 in last ten games vs. Cowboys regardless of location
15	*at New Mexico (CBSSN)	7 p.m. MT	» The 28-point win (85-57 on 1-29-20) in its last game at New Mexico is SDSU's largest in The Pit in 42 all-time games (12-30 record at UNM)
8	*UNLV (CBSSN)	6 p.m. PT	» SDSU had gone 342 days without a loss & had a 26-game win streak snapped the last time UNLV was in Viejas (2-22-20). SDSU is 6-1 in the last 7 in VA
22	*BOISE STATE (CBSSN)	6:30 p.m. PT	» San Diego State is 7-2 all-time at home against the Broncos & has won the last five in a row at Viejas Arena
26	*at Utah State (FS1)	9 p.m. MT	» SDSU is 4-3 at USU in the MW era & last season handed SDSU back-to-back losses for the first time in 48 games (March 6 & 9, 2019)
31	*NEW MEXICO (FS1)	7 p.m. PT	» The Aztecs 25.5 average margin of victory in 2019-20 is largest by any UNM opponent in at least 25 years; 6-1 in last seven vs. UNM at home
ļ	*at Colorado State (FS1)	7 p.m. MT	» SDSU is 11-4 in its last 15 at CSU. The last two times CSU lost by double digits in Moby Arena, it has been at the hands of the Aztecs
)	*at San Jose State (CBSSN)	8 p.m. PT	» San Diego State's first game in San Jose since 2-2-19; Aztecs are 12-1 in the last 13 vs. SJSU including 5-1 on the Spartans court
2	*AIR FORCE (CBSSN)	5 p.m. PT	» SDSU is 33-6 vs. Air Force in games played in San Diego; Aztecs are 14-0 in Viejas against the Falcons since the 2005 season
5	*UTAH STATE (CBSSN)	7 p.m. PT	» Aztecs overcame 10-pt. 2nd half deficit on 2-1-20; SDSU is 7-0 vs. Utah State at home since Aggies joined the league in '13-14
9	*at Fresno State (CBSSN)	7 p.m. PT	» Dating back to 1941, SDSU is 24-33 in Fresno, but in the 12 games since the Save Mart Center opened the Aztecs are 8-4
2	*at Boise State (CBSSN)	8 p.m. MT	» SDSU broke a three-game winless streak in Boise on 2-16-20, its last trip to at ExtraMile Arena, and is 4-5 all-time in Boise
5	*SAN JOSE STATE (FS1)	8 p.m. PT	» The Aztecs are 30-8 all-time vs. SJSU at home and 12-1 in their last 13, including nine in a row
1	*COLORADO STATE (CBSSN)	7:30 p.m. PT	» SDSU has won six of the last seven meetings; 18-4 vs. Colorado State all-time in Viejas Arena
.5	*at Nevada (cbssn)	7:30 p.m. PT	» In its last appearance in Reno (W, 83-76 on 2-29-20), SDSU snapped UNR's 20-game home MW winning streak; Aztecs are 6-5 all-time in Reno

M.9 First Round (MWN) » The Aztecs will be in search of their seventh Mountain West tournament championship.

M.10 Quarterfinal (CBSSN) » San Diego State has won tourney titles in 2002, 2006, 2010, 2011, 2018, and 2021.

M.11 Semifinal (CBSSM) » SDSU is 37-16 all-time at the MW Championship, representing the best overall record in league history.

M.12 Championship (CBS) » San Diego State has won a Mountain West-high 14 conference crowns (regular season, tournament).

^ - Payom Wooden Legacy, Anaheim Arena, Anaheim, Calif.; # - Jerry Colangelo Classic, Footprint Center, Phoenix, Ariz.; * - Mountain West game. All times are local to the site. Games and times are subject to change.

In two career games at UNLV, he averages 11.0 points on 8-of-13 shooting from the field (.615), 2-of-4 from the bonus distance with 9 assists, two steals and four rebounds.

- Senior guard Matt Bradley quietly scored 13 points, including three 3-pointers to go along with six assists, five rebounds and two steals. In his last seven games he has shot 42.9 percent (39-of-91) from the field and has six double digit scoring games, including back-to-back 22-point efforts at No. 24 Michigan and vs. Cal State Fullerton.
- Senior forward Nathan Mensah rejected two shots against UC San Diego, is No. 4 on the program's career blocks list (box below) and is one
 block from equaling Malcolm Thomas for 3rd on the program's all-time list. He has multiple blocks in eight straight games (22 total) and at
 least one blocked shot (35 total) in his last 18 games. In four career games against UNLV, Mensah has averaged 7.8 points (9-of-17 FGs), 5.8
 rebounds and 1.0 blocks in 20.0 minutes per contest. Set a career-high with 19 points on 9-of-12 FGs against UC San Diego.
- Senior guard Adam Seiko has scored 42 points in the last five games, after totaling 13 in the first four contests of the season. He scored a season-high 12 points on the strength of a career-high four three-point field goals (4-4 3FGs) against Saint Mary's and sandwiched that between a pair of 11-point contests vs. Cal State Fullerton & vs. UC San Diego. His output vs. Saint Mary's was just the ninth time in the Dutcher/Fisher era that an SDSU player has been perfect from three-point range, minimum four attempts, in a game. In the last three contests Seiko was at one point 10-of-10 from the bonus distance. In his career, when he hits at least two treys in a game, the Aztecs are 16-3.
- San Diego State will more than likely be without sophomore guard Lamont Butler for the fifth consecutive game. Butler, who had 11 points, three assists and three steals in the Long Beach State, suffered a wrist injury and missed both the Michigan and Cal State Fullerton contests. For the season, the sophomore is averaging 9.7 points (3rd on the team), 2.1 rebounds and 2.0 assists.
- Brian Dutcher is in his fifth season as San Diego State's head coach and his 23rd season on the Aztec sidelines. In his four plus seasons
 as head coach, he has led the Aztecs to four conference titles, a 104-34 overall record and has already been named the national coach of
 the year and twice named Mountain West Conference Coach of the Year. Among first time head coaches who started in the 2017-18 season,
 Dutcher's 104 wins are the most and he is the only head coach in the group to reach triple-digit victories.

MEDIA RELATIONS

MEDIA RELATIONS OFFICE

Fowler Athletics Center 5302 55th Street, Suite 3014 San Diego, CA 92182 Office: 619.594.5547 Fax: 619.582.6541

MIKE MAY

Senior Associate A.D. of Communications and Media Relations Coaching Staff Interviews E-Mail: mmay@sdsu.edu Office: 619.594.5547

Cell: 619.957.8372

RICHARD STERN

Assistant Media Relations Director Student-Athlete Interviews E-Mail: rstern@sdsu.edu Office: 619.594.5548 Cell: 408.318.8111

SERIES VS. UNLV

SERIES VS. UNLV					
Series:	San	Dieg	jo State leads, 38-37		
Home	(Vie	ejas A	Arena) s & Mack Center)	17-1	3 (14-7)
Away	(Th	oma	s & Mack Center)	20-22	2 (19-16)
Neutr	al				1-2
SDSU a	is To	op 2	5 Team 9-3	3 (H: 3-)	2, A: 6-1)
vs. Top	25	UN	5 Team 9-3 LV Team 2-7 (H: 2-2	2, A: 0-3	3, N: 0-2)
MWC E	ra .		San Diego S	tate lea	ds, 34-20
			ILV	2 (H: 2-	
Date	SD	LV			Score
<u>J.8.66</u>			San Diego (PG)	W	91-62
F.3.67			Las Vegas	L	64-68
<u>M.11.67</u>			<u> </u>		88-71
D.27.68		17	Las Vegas (NV)		74-101
M.15.75		<u>17</u> 5	+N-Tempe		<u>80-90</u> 113-118
D.11.76		10	San Diego (SA)	<u>L</u>	
<u>D.10.77</u> J.4.79		10	Las Vegas San Diego (SA)	<u>L</u>	<u>95-101</u> 80-85
F.17.79			1 V -	W	94-91
J.11.80			Las Vegas Las Vegas	Ľ	86-88
F.5.80			San Diego (SA)	Ĺ	86-98
J.17.81			San Diego (SA)	Ĺ	77-78
F.20.81			Las Vegas	ī	67-68
J.2.82			Las Vegas	L	71-77
F.6.82			San Diego (SA)	W	81-68
M.14.85		9	+N-Salt Lake City	L	80-85
D.20.85		12	Las Vegas (LV)		85-105
D.30.91			Las Vegas	L	72-88
<u>D.12.92</u>		22	San Diego (PG)	L	77-89
J.9.97			*Las Vegas	L	59-79
<u>F.8.97</u>			*San Diego (SA)	L	71-78
J.22.00			*Las Vegas	L	55-83
M.2.00			*San Diego (CA)	L	64-85
<u>M.9.00</u>			^Las Vegas (QF)	L	72-77
J.27.01			*Las Vegas	ot-L	72-82
F.24.01			*San Diego (CA)	W	83-66
J.26.02			*San Diego (CA) (:02.4)		79-80
F.23.02			*Las Vegas	ot-L	76-83
<u>M.09.02</u>			^Las Vegas (CH)	<u> </u>	78-75
F.11.03			*San Diego (CA)	L	64-79
M.8.03			*Las Vegas (d)	L	67-83
<u>M.13.03</u>			^Las Vegas (QF)	L	67-83
J.17.04 <u>F.17.04</u>			*San Diego (CA) (d) *Las Vegas	VV L	83-78 <u>65-68</u>
J.15.05			*Las Vegas	W	81-73
<u>F.12.05</u>			*San Diego (CA) (d)	ot-L	<u>91-73</u>
J.14.06			*San Diego (CA)	W	83-67
F.16.06			*Las Vegas	Ŵ	81-70
<u>M.10.06</u>			^N-Denver (SF)	Ŵ	63-60
J.23.07			*Las Vegas	Ľ	61-68
F.13.07			*San Diego (CA)	W	67-52
J.26.08			*San Diego (CA) (d)	L	69-72
F.26.08			*Las Vegas	L	58-68
F.3.09			*Las Vegas	ot-W	68-66
M.7.09			*San Diego (CA)	W	57-46
<u>M.12.09</u>			^Las Vegas (QF) (d)	W	71-57
J.13.10			*Las Vegas	L	66-76
F.13.10		23	*San Diego (VA) (d)	W	68-58
<u>M.13.10</u>			^Las Vegas (CH) (d)	W	55-45
J.12.11	6		*San Diego (VA)	W	55-49
F.12.11	6		*Las Vegas	W	63-57
<u>M.11.11</u>	7		^Las Vegas (SF) (:04.9)		74-72
J.14.12	22	12	*San Diego (VA) (d) (:0		69-67
<u>F.11.12</u>	13	14	*Las Vegas (d)	L	63-65
J.16.13	15		*San Diego (VA)	L	75-82

IT STARTS WITH DEFENSE

The Aztecs' calling card is defense. Entering the UNLV game...

- San Diego State is No. 9 in adjusted defensive efficiency according to KenPom.
- San Diego State ranks 16th in effective field goal percentage defense according to KenPom.
 - San Diego State is No. 41 in 3-point percentage defense according to KenPom.
 - San Diego State is ranked 18th in scoring defense (58.5 ppg), has held its opponents to 60 or fewer points 7 times and has allowed more than 66 points just once this season.
 - San Diego State ranks 48th in the nation and No. 2 the Mountain West in 3-point field goal defense (.289) and held Long Beach State (11/30) without a three on 11 attempts.
 - San Diego State's .387 field goal percentage defense is 34th in the nation & leads the Mountain West.
 - San Diego State ranks 49th & 2nd in the Mountain West in blocked shots per game (4.8).
 - San Diego State's 53 total blocked shots are 63rd in the nation & the third most in the Mountain West.

ROAD (AND NEUTRAL) WARRIORS

With San Diego State playing its sixth road/neutral contest of the season, at UNLV on Saturday, here are some road and neutral site facts about SDSU:

- Since the start of the 2009-10 season, San Diego State's 88-54 (.620) record in road games is the eighth best in the nation.
- Since the start of the 2009-10 season, San Diego State's 141-80 (.638) record in road/neutral games is the eighth best in the nation.
- In 2019-20, the Aztecs' 16 road/neutral road wins were the most in the nation.

WHAT HAPPENS IN LAS VEGAS... IS USUALLY GOOD FOR SAN DIEGO STATE

- Overall, San Diego State has a 38-37 lead in the all-time series with UNLY. At one time, the Aztecs trailed 26-6 in the series, but is 32-11 in the last 43 meetings between the teams.
- Since the start of the 2008-09 campaign, San Diego State has 35 victories at Thomas & Mack Center. That is the most victories by any
 school in the nation in any venue in which they have not played a home game during that span. In second place is Villanova in Madison
 Square Garden with 31 victories.
- San Diego State is 11-1 in its last 12 games at UNLV (games played at Thomas & Mack Center).
- San Diego State is 17-2 in the last 19 games played between the Aztecs and Rebels.
- Brian Dutcher has been on the sidelines for 34 of San Diego State's 38 victories in the series. While Dutcher has been on the Aztec sidelines
 for the 34 series wins, the victories have come against nine different UNLV head coaches (Bill Bayno, Max Good, Charlie Spoonhour, Jay
 Spoonhour, Lon Kruger, Dave Rice, Todd Simon, Marvin Menzies and T.J. Otzelberger).

STREAKS ON THE LINE FOR THE AZTECS ON SATURDAY

When the Aztecs play at UNLV on Saturday here are the streaks that are on the line for SDSU:

- 14-game winning streak in games against Mountain West opponents.
- 11-game regular-season winning streak against Mountain West opposition.
- 5-game road winning streak against Mountain West teams.
- 4-game winning streak against UNLV in Las Vegas.
- 3-game winning streak in games played in the Pacific Time Zone.

KEYS TO VICTORY

San Diego State is 7-0 this season when leading at the half. (SDSU is 153-19 (.890) in the last 172)

- San Diego State is 7-0 this season when leading with five minutes to play. (SDSU is 349-12 (.967) in the last 361)
- San Diego State 7-3 this season when scoring first. (SDSU is 190-51. (.788) in the last 241)
- San Diego State is 7-0 this season when it outrebounded its opponent. (SDSU is 214-35 (.859) in the last 249)
- San Diego State is 7-1 this season when it shoots a higher field goal percentage. (SDSU is 250-16 (.943) in the last 265)
- San Diego State is 8-1 this season when it limits its opponent to a 40% or lower shooting percentage. (SDSU is 279-35 (.889) in the last 314)
- San Diego State is 5-1 this season when it holds its opponent to under 60 points. (SDSU is 66-3 (.957) in the last 69)
- San Diego State is 4-1 this season when it commits fewer turnovers than its opponent. (SDSU is 118-20 (.855) in the last 138)

San Diego State is 6-0 this season in home games and has won 15 straight. (SDSU is 42-4 (.913) in its last 46)

AZTECS DON'T MISS A BEAT WITH DUTCHER

Brian Dutcher has been on The Mesa for 23 seasons, 18 of them as the top man on San Diego State Hall of Fame Head Coach Steve Fisher's bench. In that time, he experienced 384 victories, 10 Mountain West titles and helped the Aztecs to 13 postseason tournaments, including 10 NCAA appearances and a pair of Sweet 16 berths (2011, 2014).

- Since his ascension to the top job prior to the 2017-18 season, he has captured four Mountain West crowns and guided his team to the championship game in the league tournament each year.
- In his inaugural campaign, in 2017-18, he was the only first-year Division I head coach to guide his team to the NCAA Tournament.
- He is the only head coach in program history to win at least 20 games in each of his first four seasons.
- His 96 wins in his first four seasons are a program record for victories in a coach's first four campaigns.
- His 104 wins to date are the most of any first-time head coach who started at his current institution at the start of the 2017-18 season, and he is the only one in that group who has reached triple digit wins.

MOUNTAIN WEST OPENERS

Facing its 2021-22 Mountain West Conference opener in Las Vegas on Saturday, here are some San Diego State Mountain West opener info

- In its 22 previous openers to Mountain West play, the Aztecs have a 14-8 record.
- San Diego State is 7-3 when its league opener is on the road.
- San Diego State head coach Brian Dutcher is 1-3 in league openers, with three of those four games being played on the road.
- San Diego State and UNLV have played once in a league opener, in 2011-12 in Viejas Arena, SDSU defeated the Runnin' Rebels 69-67 on
 a Jamaal Franklin layup with three-tenths of a second to go in regulation.

CALIFORNIA DREAMIN' FOR SDSU...CALIFORNIA NIGHTMARE FOR IN-STATE OPPONENTS

- San Diego State opened the 2021-22 season defeating in-state foe in UC Riverside and played six of its 11 non-conference games against California opponents, going 5-1 in those contests.
- Since the start of the Coach Dutcher/Fisher era (1999-2000), the Aztecs are 120-34 (.779) against 24 of the other 25 current Division I schools in California (SDSU has not played Cal Baptist), and have a winning record against all but four of those 24 opponents.
- In the last 92 home games against those same 24 opponents, and starting in 1999-2000, San Diego State is 81-11 (.880).
- In program history against the 24 schools, the Aztecs are 454-324 (.584) overall.

SWEET HOME CALIFORNIA

In the first 11 games of the campaign, from UC Riverside (11/9) to UC San Diego (12/22), the Aztecs will play eight contests in the state of California. Here is how important that is:

- Since the start of the 2010-11 season, San Diego State is 188-35 (.843) in games played in the state of California.
- Since the start of the 2010-11 season, San Diego State is 156-23 (.872) in games played in Viejas Arena.

HOME COURT ADVANTAGE

San Diego State has advanced to the NCAA tournament eight of the last 11 seasons in which a national championship has been crowned, and has an NIT national semifinalist appearance during that span as well. One reason for the success is that Viejas Arena is a very tough place for opponents. Since the start of the 2009-10 campaign, San Diego State has the ninth-highest winning percentage in the country, amassing a 175-23 home record, winning 88.4 percent of its home games during that span.

With the 2021-22 season underway, here are a few of the categories to keep an eye on.

- In its last 203 home games, San Diego State has compiled a 180-23 (.887) mark, including an 87-10 (.897) record against non-conference competition at Viejas Arena.
- Since the start of the 2012-13 campaign, the Aztecs are 131-19 (.873) at home, including a 60-9 (.870) record in non-conference home contests during that stretch (57-7 (.891) against non-top 25 non-conference foes).
- The Aztecs are 60-7 (.896) in their last 67 non-conference home games.

MORE HOME COOKING

- Following the UC San Diego victory on Dec. 22, San Diego State is 33-3 (.917) at home in its last 36 games, with an average scoring margin
 of +14.9 points. Of the 36 home games, 25 were decided in the Aztecs' favor by at least nine points.
- The Aztecs 11-game non-conference home court win streak, snapped on Dec. 18, 2020, by Brigham Young, is the seventh-longest in school
 history and longest since a 13-game win streak from Dec. 16, 2000 to Nov. 23, 2002.
- San Diego State is 40-4 (.909) in its last 44 home games dating back to Jan. 1, 2019.
- The Aztecs are 31-3 (.912) in their 34 Mountain West Conference home games since Jan. 24, 2018.

LAST TIME OUT

San Diego State 78, UC San Diego 57 Dec. 22, 2021 | Steve Fisher Court at Viejas Arena | San Diego, Calif. | Attn: 10,912

SAN DIEGO – Four Aztecs scored in double figures led by Nathan Mensah's career-high 19 points as the San Diego State men's basketball team cruised to a 78-57 victory over the UC San Diego Tritons 78-57 on Wednesday night at Viejas Arena.

"We shot the ball very well," Aztec head coach Brain Dutcher said. "I think it's the third or fourth game in a row where we really shot the three well. And when we do that, we're a lot more dangerous offensively. It opens everything up. Nathan Mensah was good around the basket today. He had the same looks against Saint Mary's and couldn't get them to fall. But to his credit, he kept his confidence up. We kept the confidence up in him. We went to him early and often and he found a way to put (the ball) in the basket and be dangerous around there. We got contributions from everybody. Seiko shot it well again. I think his streak ended at 10 threes in a row over three games. Keshad Johnson was dangerous around the basket; he made a three. Matt Bradley again played well. (We moved) the ball. I think we had 23 assists, which had to be a season high for us. So we're playing better offensively."

Mensah scored the game's first bucket, six of the team's first 10 points and finished the night 9-of-12 from the floor and 1-of-2 from the line. He added a game-high nine rebounds and blocked two shots. It was the 18th consecutive game the Accra, Ghana native has had at least one blocked shot and the eighth straight with multiple blocked shots.

In the first 20 minutes, San Diego State (8-3) hit 19-of-33 field goals for a season-best 57.6 percent for the half and finished the game shooting 54.1 percent (33-of-61), also a season high.

The Aztecs had 23 assists on 33 made baskets and hit a season-high nine 3-pointers. They outrebounded the Tritons 33-to-29, including 8-to-7 on the offensive glass and had a 7-to-2 advantage in second-chance points. SDSU forced 18 UCSD turnovers which they converted into 21 points.

The Aztecs used a 10-0 run in the first half to turn a seven-point game, 33-26 with 4:07 to go before halftime into a 17-point advantage with just under a 1:30 to go before intermission and took a 15 point, 45-30, lead into the break.

The Aztecs maintained its double-digit lead throughout the second half, with UC San Diego (6-5) get as close as 10 points at 55-45 with just under 12 minutes to play, but SDSU then went on a 14-0 run over nearly eight minutes to blow the game open and cruised to the 21-point victory.

Joining Mensah in double figures were Keshad Johnson with 13 points on 6-of-8 from the field, including 1-of-2 from distance. He added seven rebounds, four assists and a career-best with three blocks. Matt Bradley also finished with 13 points, five rebounds, six assists and two steals. Adam Seiko wound up with 11 points, two assists, a steal.

The Tritons had three players in double figures led by Jake Kosakowski who finished with 18 points on six 3-pointers.

SERIES HISTORY VS. UNLV

- This is the 76th meeting between UNLV and San Diego State with the Aztecs owning a 38-37 advantage in the all-time series. The Aztecs once trailed the series, 26-6, (SDSU is 32-11 since that time) and the last time the series was last tied, prior to last year (37-37) & in 2019-20 (36-36) was entering the 1975 game at 2-2.
- Since 2014, San Diego State has won 17 of the 19 meetings (17-2) with the Runnin' Rebels (regardless of location).
- Since the start of the 2008-09 season, no Division I team has won more road games against a single opponent than San Diego State's 16
 victories over UNLV at Thomas & Mack Center. SDSU's 26 total victories over the Rebels during that time period equals the national lead

SERIES VS. UNLV (continued)					
Date SD LV	Location		Score		
F.16.13	*Las Vegas	L	70-72		
J.18.14 10	*San Diego (VA) (d)	W	63-52		
M.5.14 10	*Las Vegas	W	73-64		
<u>M.14.14 8</u>	^Las Vegas (SF)	W	59-51		
J.17.15	*San Diego (VA) (d)	W	53-47		
M.4.15	*Las Vegas	W	60-58		
<u>M.12.15</u>	^Las Vegas (QF)	W	67-64		
J.30.16	*Las Vegas	W	67-52		
M.5.16	*San Diego (VA)	W	<u>92-56</u>		
J.17.17	*Las Vegas	W	64-51		
F.19.17	*San Diego (VA) (d)	W	77-64		
<u>M.8.17</u>	^Las Vegas (1R) (d)	ot-W	<u>62-52</u>		
J.27.18	*Las Vegas	L	78-88		
<u>F.17.18</u>	*San Diego (VA) (d)	W	94-56		
J.26.19	*San Diego (VA)	W	94-77		
F.23.19	*Las Vegas	W	60-59		
<u>M.14.19</u>	^Las Vegas (QF) (d)	W	63-55		
J.26.20 4	*Las Vegas (d)	W	71-67		
<u>F.22.20</u> 4	*San Diego (VA)	L	63-66		
<u>M.3.21 19</u>	*Las Vegas %	W	71-62		

d - day; PG - Peterson Gym, SA - Sports Arena; CA - Cox Arena, VA - Viejas Arena; 1R - First Round; QF - Quarterfinal; SF - Semifinal: CH - Champpionship; NV - Nevada Souther Tournament; + - NCAA DI Tournament; ''' - NCAA DII Tournament; * - conference game; ^ - conference tournament; % - clinched outright regular-season title.

AZTEC COACHING STAFF

HEAD COACH

BRIAN DUTCHER

- 5th season as head coach (104-34 record, 53-18 MW)
- 23rd year at SDSU
- 1989 NCAA champion
- 3 NCAA title game appearances
- 18 NCAA tournament appearances
- 14-time Mountain West champion
- 2020 USA Today National Coach of the Year
- 2020 & 2021 MW Coach of the Year (coaches & media)
- 2020 & 2021 NABC District 17 Coach of the Year
- 2020 USBWA District IX Coach of the Year

ASSISTANT COACH

DAVE VELASQUEZ

- 9th season as assistant coach (209-72 record, 108-35 MW)
- 20th season at San Diego State, 9th as AC
- Started as a student manager in 2002-03, then head manager, walk-on, scholarship athlete, director of player development and now AC

ASSISTANT COACH

CHRIS ACKER

- 3rd season as assistant coach (61-10 record, 31-4 MW)
- 7th year as a Division I AC
- Was 92-9 in six years as HC at Citrus College in Los Angeles
- Won a state title w/ Citrus College in 2008
- Played professionally in both internationally and domestically

ASSISTANT COACH

JAYDEE LUSTER

- 1st season as assistant coach (8-3 record)
- 6th season as a Division I AC

2021-22 MW STANDINGS (through Dec. 28, 2021)

	Co	nfere	nce	(Overall
	W	L	Pct.	W	L Pc
Boise State	1	0	1.000	10	4 .714
Colorado State (23/23)	0	0	.000	10	0 1.000
Wyoming	0	0	.000	11	2 .846
San Diego State	0	0	.000	8	3.727
Utah State	0	0	.000	9	4 .692
Air Force	0	0	.000	7	4 .636
UNLV	0	0	.000	8	5 .615
Nevada	0	0	.500	6	4 .600
San Jose State	0	0	.000	6	5 .545
New Mexico	0	0	.000	7	6 .538
Fresno State	0	1	.000	10	4.714

SERIES HISTORY VS. MOUNTAIN WEST

vs. CURRENT MEMBERSHIP

vs. MW: 396-304 (H: 232-89, A: 130-195, N: 34-20) Streak: W14 (last: M.13.21 vs. Utah State)

	All-Time	MWC*	
School	W-L	W-L	Streak
Air Force	61-24	31-14	Won 5
Boise State	17-7	16-7	Won 6
Colorado State	46-42	34-15	Won 1
Fresno State	66-56	12-8	Won 4
Nevada	22-6	17-3	Won 6
New Mexico	42-48	25-22	Won 2
San Jose State	43-35	13-1	Won 7
UNLV	38-37	34-20	Won 1
Utah State	14-8	14-5	Won 1
Wyoming	47-41	29-17	Won 7
TOTALS	396-304	225-112	Won 14

2021-22 MW PLAYERS OF THE WEEK

Player of the Week

Nov. 15	Justin Bean, Sr., F, Utah State
Nov. 22	Justin Bean, Sr., F, Utah State
Nov. 29	A.J. Walker, Sr., G, Air Force
Dec. 6	Graham Ike, So., F, Wyoming
Dec. 13	David Roddy, Jr., F, Colorado State
Dec. 20	Grant Sherfield, Jr., G, Nevada
	Hunter Maldonado, Sr., G, Wyoming

Freshman of the Week

Nov. 15	Alvaro Cardenas, G, San Jose State
Nov. 22	Ethan Taylor, G, Air Force
Nov. 29	Ethan Taylor, G, Air Force
Dec. 6	Ethan Taylor, G, Air Force
Dec. 13	Tyson Degenhart, F, Boise State
	Tyson Degenhart, F, Boise State
	Tyson Degenhart, F, Boise State

2021-22 MW PREDICTED ORDER OF FINISH

Place	Team	Points (1st place votes)
1.	Colorado State	. 207 (11)
2.	San Diego State	201 (7)
3.	Nevada	189 (2)
4.	Boise State	147
5.	Utah State	127
6.	Fresno State	119
7.	UNLV	109
8.	New Mexico	79
	Wyoming	79
10.	San Jose State	40
11.	Air Force	23

for victories over a single opponent.

- Brian Dutcher has been on the SDSU sidelines for 34 of SDSU's 38 victories in the series. Those 34 wins have come against nine different UNLV head coaches (Bill Bayno, Max Good, Charlie Spoonhour, Jay Spoonhour, Lon Kruger, Dave Rice, Todd Simon and Marvin Menzies & T.J. Otzelberger).
- Since the start of the 2008-09 season, only Kansas has won more games in a building the NCAA does not consider its home venue than
 the Aztecs 32 victories in Thomas & Mack Center. Kansas has 40 victories in the T-Mobile Center, but 10 of those are considered home
 games.
- The Aztecs are 10-1 vs. UNLV in the Thomas & Mack Center since March 5, 2014. That is the most victories by a visiting team vs. the Runnin' Rebels during that span (Nevada is second with five).
- Since Jan. 1, 2013, San Diego State owns a 18-6 record against the Runnin' Rebels at the Thomas & Mack Center.
- These programs have met 12 times when SDSU has been ranked in the AP top-25, regardless of location, and the Aztecs are 9-3 in those
 games, including 6-1 as the visiting team.
- Matt Bradley has only played UNUV once, but shot 50.0 percent (7-of-14, including knocking down three 3-pointers) for 23 points. Trey Pulliam set his major college single game scoring mark, 18 points at UNLV (1-26-20) and has equaled it twice since then. He along with Nathan Mensah are averaging over 7.0 points per game against the Runnin Rebels. Adam Seiko has played more games against UNLV than any player currently on the Aztecs roster (6 games). All-time series meetings against UNLV can be found in the columns on page four and five. Career stats of current San Diego State student-athletes against the Runnin' Rebels are located below.

Player	Record	GP	GS	MinAvg.	FG-A	Pct.	3FG-A	Pct.	FT-A	Pct.	OR	DR	TR	RPG	Ast.	TO	Blk.	Stl.	Pts.	PPG
Matt Bradley	1-0	1	1	37-37.0	7-14	.500	3-7	.429	6-8	.750	1	4	5	5.0	1	2	1	0	23	23.0
Nathan Mensah	4-0	4	4	80-20.0	9-17	.529	0-0	.000	13-17	.765	10	13	23	5.8	0	3	4	0	31	7.8
Trey Pulliam	2-1	3	1	65-21.7	8-14	.571	2-4	.500	4-7	.571	1	6	7	2.3	10	5	0	2	22	7.3
Aguek Arop	3-1	4	0	59-14.8	7-11	.636	1-2	.500	0-3	.000	3	7	10	2.5	6	5	4	2	15	3.8
Keshad Johnson	2-0	2	0	20-10.0	1-4	.250	1-2	.500	2-2	1.000	1	3	4	2.0	0	0	0	0	5	2.5
Adam Seiko	5-1	6	0	57-9.5	3-9	.333	3-8	.375	5-6	.833	0	9	9	1.5	2	3	0	1	14	2.3
Joshua Tomaic	1-0	1	0	15-15.0	1-3	.333	0-0	.000	0-0	.000	1	3	4	4.0	0	1	0	0	2	2.0
Lamont Butler	1-0	1	0	9-9.0	0-4	.000	0-0	.000	0-0	.000	2	2	2	2.0	1	1	0	1	0	0.0

LAST TIME VS. UNLV

San Diego State 71, UNLV 62

March 3, 2021 | Thomas & Mack Center | Las Vegas, Nev. | Attn: 50

LAS VEGAS — Winning their 11th straight game and the Mountain West Conference regular-season title was just another step for the No. 19 San Diego State Aztecs.

"The most meaningful basketball is still ahead of us," coach Brian Dutcher said after SDSU beat UNLV 71-62 Wednesday behind 19 points from Matt Mitchell and 16 from Jordan Schakel.

Nathan Mensah scored 14 points for the Aztecs (20-4, 14-3 MWC), who used a 14-0 run spanning halftime to take control. They get a week of rest before returning to Las Vegas as the No. 1 seed in the conference tournament.

With its NCAA Net Ranking at a season-high No. 17, SDSU appears to have done enough to get an at-large berth in the NCAA Tournament if it doesn't win the conference tourney and secure the MWC's automatic bid.

"What this team accomplished this season was really special because of the circumstances we had to do it in," Dutcher said. "We started back in September with one coach in gloves and a mask, one basketball, one player, and we couldn't rebound the ball for the player. And to think a few months later we're celebrating a conference championship. It's a credit to everybody in our program."

The Aztecs gave Dutcher an ice shower afterward. "I'm still picking ice out of my ear," the coach said.

The Aztecs controlled their own destiny during the last week after the MWC awarded them a pair of forfeit victories over New Mexico for a series that wasn't played because the Lobos had injuries but no COVID-19 cases. Those forfeit victories don't count in SDSU's overall or formal conference record but will count for seeding and conference championship implications. SDSU swept two home games against Boise State during the weekend.

David Jenkins Jr. scored 32 points for UNLV (11-13, 8-9), while leading scorer Bryce Hamilton was held to nine points, nine under his average, and fouled out with 1:41 to go.

SDSU opened a 16-point lead in the second half before UNLV cut it to eight points. The Aztecs responded with a 9-0 burst for a 62-45 lead, with Mensah getting a slam dunk and making four free throws and Schakel hitting a 3. Schakel finished with a career-high nine rebounds, just missing his first career double-double.

SDSU scored the final seven points of the first half as part of a 14-5 run and led at halftime for the 12th straight game, 35-28.

The Azters continued the run by scoring the first seven points of the second half to run the lead to 42-28. Schakel hit a 3-pointer, Mensah scored inside, and Mitchell had a nice spin move for a layup, drew a foul and made the three throw.

Trailing 23-21, the Aztecs got five points in five seconds. Schakel hit a 3-pointer and Mitchell stole the inbound pass and dunked for a 26-23 lead.

UNLV tied it at 28 when Moses Wood hit a 3-pointer and Hamilton made a baseline jumper. SDSU then closed the half on a 3-pointer and two free throws by Schakel and two free throws by Adam Seiko.

UNLV's David Jenkins Jr. had 14 points in the first half, including four 3-pointers. He made three 3-pointers in the first four minutes for UNLV's first nine points.

SDSU was 30-2 last year and most likely would have received a No. 2 seed in the NCAA Tournament before it was canceled due to the coronavirus pandemic.

"It's nice after everything we've been through," Schakel said. "It's been a long, long journey. Hopefully we'll make it to the tournament and play for the guys who didn't get the chance last year. It would have been really special last year."

BIG PICTURE

<u>SDSU:</u> Mitchell, a senior, moved past three players and into sixth place on the Aztecs' all-time scoring list with 1,408 points. ... This is the first time in school history the Aztecs have won consecutive outright regular-season conference titles.

<u>UNLV:</u> Hamilton came in leading the Runnin' Rebels with 18.5 points per game but had a tough time getting going. He had only four points at halftime while committing three fouls.

SAN DIEGO STATE VS. THE MOUNTAIN WEST CONFERENCE

- San Diego State is 396-304 vs. current members of the Big West Conference and has won 14-straight matchups against its conference
 opponents.
- On its home floor, the Aztecs have a 232-89 record against the Mountain West and have won its last nine games against the league and have an average margin of victory of 16.2 points per game in those contests.
- The Aztecs are 93-92 away from home against members of the Mountain West since the start of the 1999-00 season. Of those 93 victories, 48 have come by 10 or more points, including 8 of the last 10.
- Overall San Diego State has won 56.6 percent (396-304) of its games against the current Mountain West teams (H: 232-89, A: 130-195, N: 34-20).

PLAYER TIDBITS

Senior Guard Matt Bradley

- Overall: 14.7 points, 4.5 rebounds, 2.5 assists, 42.2 FG% Preseason Mountain West Newcomer of the Year Two-time second-team All-Pac-12 (2019-20 & 2020-21)
- In 2020-21, was 1-of-5 players in Division I to average 18.0 points per game, while shooting at least .455 from the field, .364 from the bonus distance, a minimum of .821 from the line, and grabbing 4.6 rebounds per game.
- 1,292 pts. in 85 career games entering 2021-22 (1-of-12 players nationally to score at least 1,290 points in the last three seasons) & left Cal as the No. 21 career scorer.
- Among active Division I players, ranks No. 44 in points per game (15.1), No. 45 in free throws (332), & No. 69 in total points (1,451).
- Included on the Wooden, Naismith & Jerry West Shooting Guard Award watch lists.
- Led the Aztecs w/23 points vs. UC Riverside (11/9) the most in an Aztec debut since Jerome Habel scored 23 points vs. California on Nov. 18, 2006.
- In 2 road games this season is averaging 15.0 points, 3.5 rebounds, 2.0 assists and 1.0 steals in 28.0 minutes.
- In 5 career games (4-1) against Mountain West opponents, has averaged 16.0 points (24-of-47 FG, .511; 10-of-21 3FG, .476 & 22-of-26 FT, .846), with 3.6 rebounds, 1.8 assists & 0.6 steals.
- In the last 60 games (23-37 record) has reached double figures 56 times, including nine times (8-1) in 11 games as an Aztec.
- One of five active guards in Division I, whose first collegiate season was in 2018-19, to have at least 1,450 points, 420 rebounds and shot .434 for his career.

Senior Guard Trey Pulliam

Overall: 10.6 points, 3.1 rebounds, 4.0 assists, 1.5 steals, 41.0FG%

- 2020-21 Honorable Mention All-Mountain West (media)
- In his last 22 games, has averaged 10.5 points, 4.0 assists, 3.0 rebounds compared to 4.0 points, 2.3 assists and 2.3 rebounds in his first 49 games as an Aztec.
- Can play both point and shooting guard & scores from all three levels.
- In 22 career games vs. Mountain West competition, is averaging 7.2 points, on 42.5 percent shooting (68-of-160) with 3.0 rebounds, 3.4 assists and 1.4 steals.
- His combined 30 points vs. Cal State Fullerton (12/8) & Saint Mary's (12/17) is the highest two-game output of his major college career.
- At the start of this season, among players who began their DI career in 2019-20 and are still competing, his 53 victories and .883 winning
 percentage (53-7) in his first two seasons rank 2nd in the NCAA and his 159 assists are tops among the group.
- Equaled a major college career-bests with 8 assists vs. Georgetown (11/25) and 7 rebounds vs. Cal State Fullerton (12/8).
- In games in which he has at least 3 assists, the Aztecs are 29-4 (.879) since the start of 2019-20.
- For his career (71 games) has a 2.17:1 assist-to-turnover ratio.
- 13 of his 15-career double figure scoring games have come in the last 22 contests.
- Has played in every game of his major college career (71) and has started in each of the last 39 games.
- In 2019-20 scored a career-high 18 points on 6-of-6 shooting from the floor at UNLV (1/26), becoming the fifth player in the Dutcher/ Fisher era, and first since Zylan Cheatham (vs. Savannah State, 11-28-16), to score at least 18 points without missing a shot from the field (previous four players: Cheatham, Aerick Sanders, Kyle Spain and Billy White).

Sophomore Guard Lamont Butler

Paycom Wooden Legacy All-Tournament Team

Overall: 9.7 points, 2.1 rebounds, 2.0 assists, 2.0 steals, 45.8 FG%

- Scored a career-best 16 points (6-of-6 FG & 3-of-3 3FG) vs. Georgetown (11/25) in the semifinal of the Paycom Wooden Legacy (the
 first SDSU player in 26 seasons to post a perfect night shooting from the field with at least six field goal attempts and at least three
 3--point field goal attempts).
- Was the only freshman to appear in all 28 games last year & earned his first two starts at Air Force (1/22/21 & 1/24/21), and this season has played in all seven games, including earning a starting assignment in each of the last five contests.
- His 13 points at Utah State (1/16/21) are the most by a San Diego State true freshman since Matt Mitchell scored 17 points at Air Force on Feb. 21, 2018.
- Combine his 13 pts & 5 steals at Utah State (1/16/21) and he is just the third San Diego State true freshman to have at least that many
 points and steals in a game since the start of the 1996-97 season (Kyle Spain & Richie Williams in 2005-06).
- Is the first Aztec true freshman to start back-to-back games (1/22/21 & 1/24/21 vs. Air Force) since Nathan Mensah on Match 15 & 16 in the 2018-19 season and is just the third freshman in the last four-plus seasons to start a game for SDSU (Matt Mitchell & Nathan Mensah).
- Is the only player to compile at least 13 points & 5 five rebounds off the bench (at Utah State on 1/16/21) for SDSU, regardless of class, in the last 25 years.
- Passed NBA Hall of Famer Reggie Miller as Riverside Poly High School's all-time leading scorer with more than 1,800-career points, shooting .432 (642-of-1,485) from the floor, with 559 assists and 271 steals.
- The team is 28-7 in games in which he has played, and is 6-1 in his starts, where he is averaging 9.7 points, 2.9 rebounds & 2.7 assists.

500, 500, 100 CLUB

Among players who have competed for the Aztecs in the Dutcher/ Fisher era, seven have scored at least 500 points, grabbed at least 500 rebounds and rejected at least 100 shots. (Listed by total blocks)

Pts.	Rebs.	<u>Blks.</u>
548	652	303
792	561	127
598	537	126
1,111	636	113
806	686	105
1,294	614	102
762	522	100
	548 792 598 1,111 806 1,294	548 652 792 561 598 537 1,111 636 806 686 1,294 614

ELITE LEADERS

Now in his fifth season, head coach Brian Dutcher has led the Aztecs to 104 wins, the most by any SDSU coach in his first four-plus campaigns in the 101 seasons of men's basketball on The Mesa.

Since the start of the 2017-18 season only one first time head coach who was hired that year, has amassed at least 100 victories:

1. Brian Dutcher, San Diego State (104) 2. Bob Pichov, Eurman (07)

2. Bob Richey, Furman (97)

30-WIN SEASONS IN CALIFORNIA (since 2010-11)

California schools that have compiled 30 win seasons since the start of the 2010-11 campaign.

San Diego State (3)
34-3 (2010-11)
31-5 (2013-14)
30-2 (2019-20)
Saint Mary's (1)
30-6 (2017-18)
UCLA (1)

31-5 (2016-17)

AP APPEARANCES (since 2010-11)

California schools ranked by total number of appearances.

Rk.	Team	No.
1.	San Diego State	88
2.	UCLA	55
3.	Saint Mary's	39
4.	USC	23
5.	California	11

STAY CONNECTED

- ► Athletics Website: goaztecs.com
- ► Twitter: @GoAztecs / @Aztec_MBB
- ► Facebook: facebook.com/goaztecs
- ► Instagram: @goaztecs
- YouTube: youtube.com/goaztecscom

AZTECS IN THE MOUNTAIN WEST (through games of Dec. 28)

TEAM RANKINGS

Scoring Offense (No. 10)
Scoring Defense (No. 3)
Scoring Margin (No. 6)+6.3/g
Field Goal Percentage (No. 11)
Field Goal Percentage Defense (No. 1)
Three-Point Field Goal Percentage (No. 8)
Three-Point Field Goal Percentage Defense (No. 2)
Free Throw Percentage (No. 10)
Rebounding Offense (No. 7)
Rebounding Defense (No. 7)
Rebounding Margin (No. 7)+0.4/g
Offensive Rebounds per Game (No. 5)
Defensive Rebounds per Game (No. 8)
Assists (No. 11)
Assist-to-Turnover Ratio (No. 9)
Turnover Margin (No. 5)+1.4/g
Steals (No. 1)
Blocked Shots (No. 2)

PLAYER RANKINGS

<u>Matt Bradley (Guard)</u>	
Free Throw Percentage (No. 6)	
Scoring (No. 13)	
Field Goal Percentage (No. 14)	

Nathan Mensah (Forward)

2.4/g								
5.8/g								
8.3/g								
2.5/g								
Trey Pulliam (Guard)								
1.87:1								
1.5/g								
3.91/g								

2020-21 MW PRESEASON AWARDS

Preseason All-Conference Team

Minutes (No. 9)

David Roddy, Jr., F, Colorado State Isaiah Stevens, Jr., G, Colorado State Orlando Robinson, Jr., F, Fresno State Grant Sherfield, Jr., g, Nevada Brvce Hamilton, Sr., G. UNLV

Preseason Player of the Year

Grant Sherfield, Jr., g, Nevada

Preseason Newcomer of the Year Matt Bradley, Sr., G, San Diego State

Preseason Freshman of the Year

Keshon Gilbert, G, UNLV

Senior Forward Nathan Mensah

Overall: 8.3 points, 8.3 rebounds, 2.4 blocks, 51.4 FG%

2020-21 Honorable Mention All-Mountain West (coaches & media) 2020-21 Mountain West All-Defensive Team

- Enters the UNLY game with 126 career blocks (No. 4 on the program's career list) and is one block from equaling Malcolm Thomas (127) • for No. 3 on the list.
- One of two players in the nation, who in 11 games or less has blocked at least 26 shots, has a field goal percentage of at least .514, and grabbed at least 91 rebounds and if you add in one made 3-pointer, he is the only player in the nation to have those stats.
- Against Long Beach State grabbed 11 rebounds without scoring a point. He is the only Aztec, since the start of the 1996-97 season, to grab double digit rebounds in a game but not appear in the scoring column.
- Among active Division I players ranks No. 45 in blocked shot average (1.47) and No. 41 in total blocks (126).
- His 1.47 blocks per game for his career is the fourth highest among Aztecs who have at least 100 rejections in their career and is higher than San Diego State Hall of Fame inductee Michael Cage.
- Has at least one blocked shot (35 total) in 18 straight games, the longest of 3 double-digit streaks of his career & has at least one block in 21 of his last 22 contests.
- Has blocked multiple shots in each of the last eight games, a total of 37 times in his career and the Aztecs are 29-8 in those games.
- With 11 rebounds vs. Long Beach State (11/30) became the seventh player in the Dutcher/Fisher erg (since the start of the 1999-00 season) to score 500 points, grab 500 rebounds and block 100 shots as an Aztec.
- Established a career-best w/ 19 points (9-of-12 FGs) vs. UC San Diego (12/22).
- In 2020-21, was one of three players in Division I to record at least 18 points, 13 rebounds and 6 blocks in a game and among them had the best shooting .889 (8-of-9 FGs) & free throw percentage 1.000 (2-of-2).
- Has 13 rebounds vs. Saint Mary's and in his career when he grabs double digit boards, the Aztecs are 12-0. •
- In the last four games, is averaging 9.0 rebounds, 8.5 points, 2.5 blocks and 1.0 steals.

Junior Forward Keshad Johnson

33.2/a

Overall: 6-4 points, 4.2 rebounds, 1.3 assists, 54.9 FG%

- In his last 9 games he has shot 25-of-43 FG (.581), 12-of-19 (.632) FT and averaged 7.0 points & 4.2 rebs. in 22.5 mins. per outing.
- In 18 games as a freshman, played double digit minutes three times. In the last two seasons (39 games), has done it 31 times, including • in 26 of the last 27 games.
- In 11 career Mountain West road games (9-2 record) he is shooting 42.3 percent (11-of-26) with 4 blocks, 6 assists, 3 steals and is averaging 3.0 points & 3.0 rebounds per game.
- Leads the team in dunks (14), including a single-game team high 4 vs. Long Beach State (11/30).
- Has broken into the starting lineup this year with an opening tip nod in each of the team's first 11 contests.
- Per 40 minutes played for his career, is averaging 11.8 points, 9.6 rebounds, 2.0 assists, 1.1 steals & 1.2 blocks.
- Has played in 28 consecutive games, the longest streak of his collegiate career. •

Senior Guard Adam Seiko

Overall: 6.1 points, 2.1 rebounds, 0.8 steals, 43.2 FG%

- 76-of-98 career buckets (77.6 percent) have been from distance and 203-of-247 shots (82.2 percent) have come from beyond the three-point line.
- Entering 2021-22 has averaged 1.5:1 assist-to-turnover ratio and 1.48 turnovers per 40 minutes played.
 - In 5 games competing for the Ugandan National Team in AfroBasket 2021, averaged 13.0 points (.488 FG%, .469 3FG% & 1.000 FT%), 3.4 rebounds, 2.5 assists & 1.2 steals.
- His 4-of-4 shooting from beyond the arc vs. Saint Mary's (12/17) marks the ninth time in the Dutcher/Fisher era that an SDSU player has been perfect from three-point range, minimum four attempts, in a game.
- From Cal State Fullerton (12/8) to UC San Diego (12/22), he knocked down 10 consecutive 3-pointers.
- Has 19 career games with multiple 3-pointers & the Aztecs are 16-3 in those games and have won 9 straight.
- Has committed one or fewer turnovers in 87-of-97 (89.7 percent) career games and he has two or fewer turnovers in 96 career games.
- For his career, he averages 1.3 turnovers per 40 minutes played & has a better than 1.57:1 assist to turnover ratio.
- San Diego State is 36-10 in games in which Seiko has at least one 3-pointer and is 34-7 when he shoots at least 50.0 percent from the field.
- Missed two games (vs. Southern California & Long Beach State) due to a leg injury. It was the first time in his 97-game career that he has missed consecutive games.

BRADLEY INCLUDED ON WOODEN, NAISMITH & JERRY WEST AWARD WATCH LISTS

Senior Matt Bradley has been included on three of the most prestigious watch lists in college basketball.

On Monday it was revealed that he is one of 50 players to be included on the Naismith National Player of the Year watch list.

On Tuesday he was named one of the early favorites to earn the 2022 John R. Wooden Award Men's Player of the Year and is the first Aztecs to garner the honors recognition since Malachi Flynn appeared on the national ballot in 2020.

In 2020-21, his third and final season competing for California, Bradley was 1-of-5 players in Division I to average 18.0 point per game, while shooting at least 45.5 percent from the floor, 36.4 percent from distance, a minimum of 82.1 percent from the line, and grab 4.6 rebounds per game. Except for his rebounding average, those other statistics would have all ranked the top-5 in the Mountain West last year. In addition, the San Bernardino, Calif., native, was one of 23 players in a Power-5 conference to shoot at least 45.5 percent overall and 36.4 percent from the bonus distance in 2020-21 and would have been the only player in the Mountain West to compile those stats last season.

A 2020-21 second-team All-Pac12 performer, he scored in double figures in 21 of the 22 games in which he appeared, finishing with 15+ points 15 times, and 20+ points 11 times, including a career-high 29 points vs. Colorado (2/13). His 11 20+ point games ranked No. 2 in the Pac-12 in 2020-21.

Over a three-year, 85 game career with the Bears, he scored 1,292 points and left California as the program's No. 21 career scorer. The 2021-22 Mountain West Preseason Newcomer of the Year is one of 12 players nationally to score at least 1.290 points in the last three seasons. Bradley is the only player in the Mountain West conference to be included on the watch list.

Just under two weeks ago, Bradley was included on the Naismith Memorial Basketball Hall of Fame's initial watch list for the Jerry West Shooting Guard of the Year Award, the most prestigious individual honor a collegiate shooting guard can earn.

AZTECS INK TWO 4-STAR PROSPECTS

SAN DIEGO - One of the most exciting days of the year is National Signing Day and fans of San Diego State men's basketball have a lot to be excited about. The Aztecs have inked a pair of 4-start recruits in Elijah Saunders and Miles Byrd. Head men's basketball coach Brian Dutcher made the announcement on Wednesday afternoon.

Saunders is a 6-8, 220-pound forward who will araduate from Sunnyslope High School in Phoenix, Ariz., this year. He is a 4-star recruit. nationally ranked No. 115 at his position and No. 23 at power forward and No. 8 in Arizona according to 247Sports, who has a big body and is equally comfortable down on the block as well as beyond the 3-point line. Saunders can run the floor, has a quick release, and scores with his back to the basket as well as off the bounce. He has shown the ability to attack closeouts, handle the ball, & finish thru contact.

As a junior, the No. 145 ranked recruit in the nation, according to Rivals, averaged 15.7 points, 6.5 rebounds, and 2.0 assists in 22 games according to Maxpreps. Sunnyslope finished the season on an 11-game winning streak and were 21-1 overall on its way to the 2021 Arizona Interscholastic Association (AIA) Conference 6A Boys Basketball State Championship and were ranked No. 4 in the state. Saunders was named to The Arizona Republic All-Arizona team.

In 2019-20, Saunders sophomore season, Sunnyslope was 23-6, including 9-3 in 5A League action. The team finished the year ranked No.

11 in the state. In his freshman year, Saunders played at Rancho Solano Prep in Scottsdale, Ariz., and averaged 5.8 points and 3.6 rebounds. Saunders chose San Diego State over 24 other offers, including Miami, Notre Dame, South Carolina, St. John's and Virginia, as well as Mountain West programs UNLY, New Mexico, Nevada, Fresno State and San Jose State.

Byrd is a 6-7. 185-pound shooting award who will graduate this year from Lincoln High School in Stockton. Calif. A four-star prospect. according to 247 Sports, Byrd is nationally rated as the No. 162 recruit, the No. 20 shooting guard and No. 15 in California. The lefty is the prototypical Aztec shooting quard.

He averaged a team-leading 19.0 points, 3.5 steals and 2.2 blocks in an eight-game COVID-19 shortened 2020-21 season. His 5.7 rebounds and 3.5 assists ranked second on the sauad.

In a 28-game sophomore campaign his numbers were 12.3 points, 6.4 rebounds, 2.8 assists, 2.4 steals per game. Per 32 minutes played, he averaged 17.8 points, 9.3 rebounds, 4.0 assists, and 3.2 steals. Lincoln posted a 25-4 overall record, including 10-2 in Tri-City Athletic League play and competed in the CIF-Sac Joaquin Section 2020 Division I Boys Basketball Championship. Combined he shot better than 40 percent from the floor over the last two seasons.

His father, Calvin Byrd, is a former college basketball player and coach, most recently working at The University of the Pacific in Stockton. Byrd chose the Aztecs over ten other programs, including Washington, California, Stanford, Villanova, Saint Mary's, and Minnesota, as well as Mountain West programs Colorado State, New Mexico, and San Jose State.

AZTECS PREDICTED TO FINISH SECOND IN PRESEASON MEDIA POLL

- San Diego State has won a Mountain West-record 14 titles in men's basketball (eight regular season & six tournament), six more than any other Mountain West program, and despite that winning both the regular season and tournament crowns last season, has been predicted to finish in second by a poll of the media that regularly cover the conference.
- SDSU has been predicted to finish either first or second in the Mountain West media's preseason poll in each of the last eight years. It is also ٠ the 13th time in the last 17 years that San Diego State has been picked first or second in the Mountain West's preseason poll. The Aztecs have garnered at least one first-place vote in the preseason poll in seven of the last eight years.
- Complete Mountain West media preseason predicted order of finish is located in the column on page 6.

AZTECS IN THE ASSOCIATION

Kawhi Leonard - Los Angeles Clippers

2011 NBA Draft - San Antonio Spurs (Round 1, Pick 15)

Games	Pts	Reb.	Ast.	FG%	3FG%	FT%	eFG%	
576	19.2	6.4	2.9	49.3	38.4	85.8	54.7	
NBA Cham NBA Finals All-NBA Fir All-NBA Se NBA Defen NBA All-De NBA All-De NBA All-Sto NBA All-Sto NBA Finalis	pion - 20 MVP - 2 st Team cond Tea sive Play fensive 1 fensive 1 fensive 2 ar - 2016 ar MVP -)14, '19 014, '19 - 2016, ' m - 201 /er of th /er of th First Teau Second T 5, '17, '1 2020) (17, '21 9, '20 e Year - n - 201 eam - 2 9, '20,	2015, '1 5, '16, '1 014, '19,	6 7	0.0	ו.יינ	
NBA All-Rookie First Team - 2012								
Jalen McDaniels - Charolotte Hornets								

2019 NBA Draft - Charlotte Hornets (Round 2, Pick 52)

Games	Pts	Reb.	Ast.	FG%	3FG%	FT%	eFG%	
91	6.9	3.7	1.1	48.4	36.6	70.3	55.6	
Malachi Elvan - Toronto Rantors								

2020 NBA Draft - Totonto Raptors (Round 1, Pick 29)

Games	Pts	Reb.	Ast.	FG%	3FG%	FT%	eFG%
69	6.2	2.1	2.3	37.1	31.6	77.8	44.9

Jordan Schakel - Washington Wizards

2021 NBA Draft - Washington Wizards (Free Agent Signing)

Games	Pts	Reb.	Ast.	FG%	3FG%	FT%	eFG%
1	0.0	2.0	0.0	00.0	00.0	00.0	00.0

2021-22 SAN DIEGO STATE ALPHABETICAL ROSTER

Most R	ecent Division I S	eason								
No.	Name	Pos.	Ht.	Wt.	Yr.	Exp.	PPG	RPG	APG	Hometown (High School/Previous School)
14	Cade Alger	F	6-9	190	So.	SQ	1.6	0.3	0.0	Ripon, Calif. (Ripon Christian High/Seattle University)
33	Aguek Arop	F	6-6	220	Sr.	3L	4.2	2.3	0.7	Omaha, Neb. (Omaha South High)
20	Chad Baker-Mazaı	a^ G	6-7	190	So.	TR	9.5	2.9	1.1	Santo Domingo, Dominican Republic (SPIRE Academy (Ohio)/Duquesne)
21	Jared Barnett	G	6-1	145	Jr.	SQ	0.5	0.3	0.5	Los Angeles, Calif. (Westchester High)
3	Matt Bradley^	G	6-4	220	Sr.	TR	18.0	4.6	1.7	San Bernardino, Calif. (Wasatch (Utah) Academy/California)
42	Triston Broughton	G	6-4	190	So.	SQ	0.0	0.0	0.0	Ladera Ranch, Calif. (Tesoro High)
24	Tyler Broughton	G	6-4	190	So.	SQ	0.0	0.0	0.3	Ladera Ranch, Calif. (Tesoro High)
5	Lamont Butler	G	6-0	200	So.	1L	4.3	1.7	1.5	Moreno Valley, Calif. (Riverside Poly High)
22	Tahirov Diabate^	F	6-9	225	*Sr.	TR	9.6	5.1	0.4	Bamako, Mali (Teikyo Nagaoka High (Niigate, Japan)/Portland)
10	Keith Dinwiddie Jr.	G	6-0	185	So.	SQ	5.1	0.3	0.4	Los Angeles, Calif. (Fairfax Senior High)
11	Demarshay Johnso	n Jr. G	6-10	210	Fr.	HS				Richmond, Calif. (Salesian College Prep)
0	Keshad Johnson	F	6-7	210	Jr.	2L	4.0	2.8	0.5	Oakland, Calif. (San Leandro High)
13	Jaedon LeDee^+	F	6-9	240	Sr.	TR	5.8	3.9	0.3	Houston, Texas (The Kindaid School/TCU)
31	Nathan Mensah	F	6-10	230	Sr.	3L	8.1	5.9	0.5	Labadi, Accra, Ghana (Findlay Prep (Nev.))
4	Trey Pulliam	G	6-3	180	*Sr.	2L	7.3	2.4	2.7	Bryan, Texas (Consolidated High/Navarro College)
2	Adam Seiko	G	6-3	210	Sr.	3L	4.2	1.3	0.8	Boston, Mass. (Sierra Canyon High (Calif.))
23	Joshua Tomaić	F	6-9	230	*Sr.	1L	4.6	3.3	0.6	Lanzarote, Spain (Canarias Academy/University of Maryland)
25	Max Wilson	G	6-5	190	Fr.	HS				Vienna, Va. (Oakton High)

^ - Stats from the final full season at his previous Division I institution. * - utilizing the extra year of eligibility offered by the NCAA due to COVID-19. + - Will sit out the 2021-22 season due to NCAA transfer rules

2021-22 SAN DIEGO STATE NUMERICAL ROSTER

Most	Recent	Division	I	Season
	ILOCOIII	PITISION		3043011

NOSTR	ecent Division 1 Se	ason								
No.	Name	Pos.	Ht.	Wt.	Yr.	Exp.	PPG	RPG	APG	Hometown (High School/Previous School)
0	Keshad Johnson	F	6-7	210	Jr.	2L	4.0	2.8	0.5	Oakland, Calif. (San Leandro High)
2	Adam Seiko	G	6-3	210	Sr.	3L	4.2	1.3	0.8	Boston, Mass. (Sierra Canyon High (Calif.))
3	Matt Bradley^	G	6-4	220	Sr.	TR	18.0	4.6	1.7	San Bernardino, Calif. (Wasatch (Utah) Academy/California)
4	Trey Pulliam	G	6-3	180	*Sr.	2L	7.3	2.4	2.7	<u>Byron, Texas (Consolidated High/Navarro College)</u>
5	Lamont Butler	G	6-0	200	So.	11	4.3	1.7	1.5	Moreno Valley, Calif. (Riverside Poly High)
10	Keith Dinwiddie	G	6-0	185	So.	SQ	5.1	0.3	0.4	Los Angeles, Calif. (Fairfax Senior High)
11	Demarshay Johnson	Jr. G	6-10	210	Fr.	HS				Richmond, Calif. (Salesian College Prep)
13	Jaedon LeDee^+	F	6-9	240	Sr.	TR	5.8	3.9	0.3	Houston, Texas (The Kindaid School/TCU)
14	Cade Alger	F	6-9	190	So.	SQ	1.6	0.3	0.0	Ripon, Calif. (Ripon Christian High/Seattle University)
20	Chad Baker-Mazara	ı^ G	6-7	190	So.	TR	9.5	2.9	1.1	Santo Domingo, Dominican Republic (SPIRE Academy (Ohio)/Duquesne)
21	Jared Barnett	G	6-1	145	Jr.	SQ	0.5	0.3	0.5	Los Angeles, Calif. (Westchester High)
22	Tahirou Diabate^	F	6-9	225	*Sr.	TR	9.6	5.1	0.4	Bamako, Mali (Teikyo Nagaoka High (Niigate, Japan)/Portland)
23	Joshua Tomaić	F	6-9	230	*Sr.	1L	4.6	3.3	0.6	Lanzarote, Spain (Canarias Academy/University of Maryland)
24	Tyler Broughton	G	6-4	190	So.	SQ	0.0	0.0	0.3	Ladera Ranch, Calif. (Tesoro High)
25	Max Wilson	G	6-5	190	Fr.	HS				Vienna, Va. (Oakton High)
31	Nathan Mensah	F	6-10	230	Sr.	3L	8.1	5.9	0.5	Labadi, Accra, Ghana (Findlay Prep (Nev.))
33	Aguek Arop	F	6-6	220	Sr.	3L	4.2	2.3	0.7	Omaha, Neb. (Omaha South High)
42	Triston Broughton	G	6-4	190	So.	SQ	0.0	0.0	0.0	Ladera Ranch, Calif. (Tesoro High)
	-									

^ - Stats from the final full season at his previous Division I institution. * - utilizing the extra year of eligibility offered by the NCAA due to COVID-19. + - Will sit out the 2021-22 season due to NCAA transfer rules

Head Coach: Assistant Coaches:	Brian Dutcher (Minnesota, 1982), Fifth Season (23rd Season Overall at SDSU) David Velasquez (San Diego State, 2007), Ninth Season (20th Season Overall at SDSU) Chris Acker (Chaminade, 2004), Third Season (Third Season Overall at SDSU)
	JayDee Luster (Wyoming, 2011) First Season (First Season Overall at SDSU)
Assistant to the Head Coach:	Mark Fisher (Michigan, 2001), Ninth Season (20th Season Overall at SDSU)
Assistant A.D Director of Operations:	Matt Soria (San Diego State, 2002), 15th Season (22nd Season Overall at SDSU)
Director of Player Development:	JD Pollock (Kennesaw State, 2009), Fifth Season (Fifth Season Overall at SDSU)
Graduate Assistant:	Michael Sohikish (San Diego State, 2019) Second Season (Sixth Season Overall at SDSU)
PRONOUNCIATIONS	

Cade **Alger** AL-jer (like Alger Hiss)

Aguek Arop uh-GWUK uh-ROPE **Tahirou Diabate** Tah-HERO DEE-uh-BOT-aye

Triston & Tyler **Broughton** BROUGHT-in **Keshad** Johnson KEY-shawd **Jaedon** LeDee

JAY-den

Trey Pulliam tray pull-EE-um

Nathan **Mensah**

MENSE-ah

Adam **Seiko** SAY-coe

Joshua **Tomaić** toe-MY-itch


SDSU BROADCAST ROSTER UNLV vs. San Diego State | Thomas and Mack Center | Las Vegas, Nev. | Jan. 1, 2022

2

Guard

Adam Seiko

6-3, 210, Senior - 3L



0 Keshad Johnson Forward 6-7, 210, Junior - 2L Oakland, Calif. San Leandro High PPG: 6.4 RPG: 4.2 APG: 1.3 FG%: 54.9 3FG: 10.0 FT%: 54.2



#4 Trey Pulliam Guard 6-3, 180, Senior - 2L Bryan, Texas Consolidated High/Navarro College PPG: 10.6 RPG: 3.1 APG: 3.9 FG%: 41.0 3FG%: 38.5 FT%: 67.7



11 Demarshay Johnson Jr. Forward

6-9, 210, Freshman - HS Richmond, Calif. Salesian College Prep - RPG: PPG: - APG: - 3FG%: FG%: - FT%:



21 Jared Barnett Guard

6-1, 165, Junior - SQ Los Angeles, Calif. Westchester High PPG: 0.0 RPG: 0.0 APG: 0.0 FG%: 00.0 3FG%: - FT%:



31 Nathan Mensah

Forward 6-10, 230, Senior - 3L Labadi, Accra, Ghana Findley Prep (Nev.) PPG: 8.3 RPG: 8.3 APG: 0.7 FG%: 51.4 3FG%: 33.3 FT%: 50.0



Assistant Coach Dave Velasquez 9th season (209-72, 108-35 MW) **Defensive emphasis** 20th season overall at SDSU In 2002-03 was a student manager, then head manager, walk-on, scholarship athlete, director of player development and now AC



Boston, Mass. Sierra Canyon High (Calif.) PPG: 6.1 RPG: 2.1 APG: 0.8 FG%: 43.2 3FG%: 44.1 FT%: 66.7

#5 Lamont Butler Guard

6-2, 200, Sophomore - 1L Moreno Valley, Calif. **Riverside Poly High** PPG: 9.7 RPG: 2.1 APG: 2.0

#14 Cade Alaer Forward


6-9, 190, Sophomore - SQ Ripon, Calif. Ripon Christian High/Seattle U PPG: 0.0 RPG: 0.0 APG: 0.0 FG%: 00.0 3FG%: 00.0 FT%:

22 Tahirov Diabate Forward 6-9, 225, Senior - TR Bamako, Mali Teikyo Nagaoka High/Portland PPG: 2.1 RPG: 2.0 APG: 0.0 FG%: 37.5 3FG%: 00.0 FT%: 50.0

33 Aquek Arop Forward 6-6, 220, Senior - 3L Omaha, Neb. Omaha South High PPG: 3.3 RPG: 3.0 APG: 0.3 FG%: 45.8 3FG%: 50.0 FT%: 33.3

Assistant Coach Chris Acker 3rd season (61-10, 31-4 MW) Offensive emphasis 7th season as a Division 1 AC In 6 seasons as HC at Citrus College (92-9), and led Citrus to a California state title in 2008













#3

Matt Bradlev Guard

6-4, 220, Senior - TR San Bernardino, Calif. Wasatch Academy/California

PPG: 14.7 RPG: 4.5 APG: 2.5 FG%: 42.2 3FG%: 27.5 FT%: 78.7

10 Keith Dinwiddie Jr. Guard

6-0, 185, Sophomore - SQ Los Angeles, Calif. Fairfax Senior High PPG: 3.5 RPG: 0.9 APG: 0.4 FG%: 33.3 3FG%: 29.6 FT%:100.0

20 Chad Baker-Mazara Forward 6-7, 190, Sophomore - TR Santo Domingo, Dominican Republic SPIRE Academy/Duquesne

PPG: 3.8 RPG: 1.5 APG: 0.5 FG%: 31.0 3FG%: 26.7 FT%: 92.3

23 Joshua Tomaić Forward

6-9, 230, Senior - 1L Lanzarote, Canary Islands, Spain Canarias Academy/Maryland PPG: 2.5 RPG: 1.8 APG: 0.5 FG%: 37.5 3FG%: 28.6 FT%: 54.5

Head Coach

Brian Dutcher 5th season (104-34, 53-18 MW) Honors USA Today National Coach of the Year 2x NABC Divison I District 17 Coach of the Year **IISBWA** District IX Couch of the Year 2x MW Coach of the Year Naismith Coach of the Year Finalist

Assistant Coach

JayDee Luster 1st season (8-3, 0-0 MW) **Recruiting emphasis** 6th season as a Division I AC









BRIAN DUTCHER

Head Coach Fifth Season • 23rd Season Overall at SDSU • Minnesota, 1982

Brian Dutcher enters his fifth season as San Diego State head coach after four years in which he led the Aztecs to four Mountain West title games, its conference-record 11th, 12th, 13th and 14th Mountain West crowns and two NCAA tournament bids. He is the only coach in the 100-year history of San Diego State men's basketball to win at least 20 games in each of his first four seasons at the helm of the program.

In the COVID-affected season of 2020-21, the Aztecs were once again the cream of the Mountain West crop posting a 23-5 record, including a 14-3 mark in league play. San Diego State won the league's regular season and tournament crowns to earn an automatic bid to the NCAA tournament, where it was a 6-seed. For the second straight year, Dutcher was named Coach of the Year of both the Mountain West and NABC Division I District 17.

The Aztecs opened the season with a win over No. 22 UCLA and just over two weeks later won at No. 23 Arizona State. The team reached the Mountain West title game for the fourth straight season and earned a measure of revenge in the championship game, defeating Utah State, 68-57, the team that had knocked them off in the previous two league title games.

In 2019-20 his squad ripped off a program-record 26 straight wins to open the season and peaked, for eight weeks, at a No. 4 ranking in both the Associated Press and USA Today Coaches top-25 polls, before finishing the regular season at No. 6. The Aztecs went 30-2 on the year, including 17-1 in Mountain West play and Dutcher earned USA Today National Coach of the Year, Mountain West Coach of the Year (in both the coaches and media polls), National Association of Basketball Coaches (NABC) Division I District 17 Coach of the Year and United States Basketball Writers Association (USBWA) District IX Coach of the Year. In addition, he was one of five finalists for the 2020 Werner Ladder Naismith Men's College Coach of the Year Award.

In program history, his team's 30 wins in 2019-20 are the third most in a season and its two defeats are the fewest. SDSU's 17 wins in conference play are the most in program history, and its one loss is the fewest in the Aztecs' Division I era and equals the fewest since 1926-27, when it moved from junior college competition to the National Association of Intercollegiate Athletics (NAIA). San Diego State opened the 2019-20 league slate with a 15-game winning streak which set a new Mountain West record.

Led by junior guard and consensus All-American Malachi Flynn, the team won the Continental Tires Las Vegas Invitational with a blow out victory over Creighton and a 16-point comeback win against Iowa in the championship game. A month later, the Aztecs handed Utah a 28-point drubbing in the Basketball Hall of Fame Classic three days after the Utes defeated then No. 6 Kentucky.

In addition to Flynn, forwards Matt Mitchell and Yanni Wetzell and guard KJ Feagin, were recognized by the MW in its postseason awards as well as numerous national outlets.

With the expected return for the postseason of forward Nathan Mensah, who had been sidelined for the final 19 games of the year, San Diego State was poised for a deep run in the NCAA Tournament. The Aztecs were projected to be either a No. 1 or No. 2 seed and some felt were a Final Four team, but the coronavirus pandemic put an end to the postseason and fans were left to wonder what could have been.

In 2017-18, his inaugural season as Aztecs head coach, Dutcher was the only Division I head coach to guide his team to the NCAA Tournament after going 22-10 in the regular season, including winning the 2018 Mountain West Tournament championship.

Dutcher, who took the helm of the program following Steve Fisher's retirement announcement on April 11, 2017, was on The Mesa for all 18 of Fisher's seasons. He held the title of associate head coach/head coach in waiting for the six years prior to his ascension to the top job and is the 15th head coach in the program's history.

Over the course of his 21 years at San Diego State, Dutcher has helped the Aztecs reach the postseason 14 times, including nine trips to the NCAA tournament, win a conference-best 12 Mountain West titles and record 15 seasons of at least 20 victories.

Since 2008-09, Dutcher and SDSU twice advanced to the NCAA Sweet 16 (2011, 2014) and NIT semifinal round (2009, 2016), won at least 25 games eight times and captured nine MW championships (six regular season, three tournament).

Dutcher arrived at San Diego State shortly after Fisher was hired on March 26, 1999. In his first year in "America's Finest City," the Aztecs won only five games, but improved upon their win total from the season before. After that, San Diego State posted a 14-14 record in 2000-01, before winning the 2002 MW Championship, earning an NCAA tournament bid, and finishing with a 21-12 record. The 2002-03 campaign saw SDSU receive an NIT invitation, which culminated in the program's first Division I postseason victory.

After helping attract the program's first McDonald's All-American to the 2002-03 squad, Dutcher assisted in securing the signatures of future starters and all-league performers Brandon Heath and Marcus Slaughter. The duo started their first two seasons on The Mesa, leading to the 2005-06 campaign that produced the school's first MW regular-season and tournament title sweep.

The Aztecs advanced to the NCAA tournament and ultimately won a then-school-record 24 games. That appearance led to a string of 10 consecutive postseason berths.

From the 2006-07 campaign through 2008-09, San Diego State registered 20 or more wins and went to three straight NITs. In 2009, the Aztecs advanced to the NIT semifinals and broke the previous school record with 26 victories. That run to the 2009 NIT semifinals was a springboard to the most successful run in SDSU basketball history. Led by future NBA first-round draft pick and two-time NBA champion Kawhi Leonard, the 2009-10 Aztecs won the MW Championship, advanced to the NCAA tournament and fell four points shy of moving on to the second round before finishing with a 25-9 record.

The NCAA experience from the 2009-10 squad proved fruitful in 2010-11, when it returned all five starters, including Leonard, and freshman Jamaal Franklin, who would turn out to be a future MW Player of the Year and NBA draft selection. With Dutcher on staff, SDSU won its first 20 games of the year, shared the MW regular-season title,

and captured the MW tournament crown. The Aztecs moved on to the NCAA tournament as a No. 2 seed and won the program's first Division I NCAA tournament game. San Diego State, which was ranked as high as No. 4 and received first-place votes at one point in the season, advanced to the Sweet 16 and fell to the eventual national champion, finishing with a school-record 34 wins, a mark that still stands today. The Aztecs' also found themselves in the final top-25 polls, ranking sixth in the AP and 11th in the USA Today Coaches Poll. Five months after SDSU's record-setting 2010-11 campaign, the University elevated Dutcher to associate head coach/head coach in waiting.

In his first season with his new title, Dutcher and the Aztecs advanced to the 2012 NCAA tournament as an at-large team and recorded 26 wins. The next season, San Diego State was again an at-large selection to the NCAA tournament, moved on to the round of 32 for the second time in three years and finished with 23 victories.

Another NCAA Sweet 16 run was in the cards in Dutcher's third season as the head coach in waiting. The Aztecs opened the campaign by winning 21 of their first 22 games, including 20 in a row at one point, and were led by seniors Xavier Thames, who would become an NBA draft pick, and Josh Davis. SDSU won the program's second outright Mountain West regular-season title and later swept through two games in Spokane, Washington, to secure its second Sweet 16 appearance in four seasons. San Diego State compiled 31 wins and finished the season ranked 13th in the AP and 12th in the Coaches after rising to as high as fifth nationally in both polls.

The 2014-15 campaign saw the Aztecs spend their fifth straight season in the top 25. In the process of winning 27 games, San Diego State grabbed its second straight MW regular-season crown and earned an at-large invitation to the NCAA tournament where they defeated St. John's in the round of 64. One season later, the Aztecs found themselves in the NIT after winning the MW by three games with a 16-2 record. Nevertheless, San Diego State won three games and qualified for the NIT national semifinals, eventually logging 28 victories.

SDSU completed the 2016-17 slate with a 19-14 record despite experiencing a rash of injuries. The 2016 Hawaiian Airlines Diamond Head Classic champions entered 2017-18 as one of 12 teams to have won at least 19 games in 12 consecutive seasons, which was a sign of things to come in Dutcher's first year.

Dutcher's first roster as head coach featured a pair of seniors that had won multiple Mountain West titles and owned NCAA tournament experience in Trey Kell and Malik Pope.

Prior to coming to SDSU, Dutcher spent 10 seasons on Steve Fisher's bench at Michigan, where the program reached the postseason each year and participated in the NCAA Tournament eight times, including three trips to the Final Four and the championship game including a national championship in 1989.

Brian Dutcher Year-By-Year (Division I Only)

SDSU (HC)

SDSU (HC)

SDSU (HC)

SDSU (HC)

SDSU (HC)

22-11

21-13

30-2

23-5

8-3

104-34

491-243

.667

.617

.966

.821

.727

.754

.669

2017-18

2018-19

2019-20

2020-21

2021-22

32-Sea

4+ Seasons as HC

22 Season at SDSU

						.,,
V	C.I I (D	Ove W-L			erence	Destances (Chamaismakina
<u>Year</u> 10 Seasons	School (Position) at Michigan (AC)	233-98	Pct. .704	<u>W-L</u> 111-67	Pct. .624	Postseason/Championships 8 NCAAs, 10 Postseason Appearances,
	5.0					NCAA Champion (1989), NCAA Runner Up (1992, 93)
		Ove	rall	Confe	erence	
Year	School (Position)	W-L	Pct.	W-L	Pct.	Postseason/Championships
1999-00	SDSU (Asst. HC)	5-23	.179	0-14	.000	
2000-01	SDSU (Asst. HC)	14-14	.500	4-10	.286	
2001-02	SDSU (Asst. HC)	21-12	.636	7-7	.500	NCAA 1st round; MW Tournament
2002-03	SDSU (Asst. HC)	16-14	.533	6-8	.429	NIT second round
2003-04	SDSU (Asst. HC)	14-16	.467	5-9	.357	
2004-05	SDSU (Asst. HC)	11-18	.379	4-10	.286	
2005-06	SDSU (Asst. HC)	24-9	.727	13-3	.813	NCAA 1st Round; MW RS, Tournament
2006-07	SDSU (Asst. HC)	22-11	.667	10-6	.625	NIT 2nd Round
2007-08	SDSU (Asst. HC)	20-13	.606	9-7	.563	NIT 1st Round
2008-09	SDSU (Asst. HC)	26-10	.722	11-5	.688	NIT Semifinals
2009-10	SDSU (Asst. HC)	25-9	.735	11-5	.688	NCAA 1st Round; MW Tournament
2010-11	SDSU (Asst. HC)	34-3	.919	14-2	.875	NCAA Sweet 16; MW RS, Tournament
2011-12	SDSU (HCIW)	26-8	.765	10-4	.714	NCAA 2nd Round; MW RS
2012-13	SDSU (HCIW)	23-11	.676	9-7	.563	NCAA 3rd Round
2013-14	SDSU (HCIW)	31-5	.861	16-2	.889	NCAA Sweet 16; MW RS
2014-15	SDSU (HCIW)	27-9	.750	14-4	.778	NCAA 3rd Round; MW Co-RS
2015-16	SDSU (HCIW)	28-10	.737	16-2	.889	NIT Semifinals; MW RS
2016-17	SDSU (HCIW)	19-14	.576	9-9	.500	

NCAA 1st Round; MW Tournament

MW Regular Season (postseason canceled) NCAA 1st Round, MW RS & Tournament

10 NCAAs, 15 Postseason Appearances

	Ove	rall	Confe	rence	
	W-L	Pct.	W-L	Pct.	Postseason
ison Career Totals	723-341	.680	332-199	.625	18 NCAAs, 25 Postseason Appearances

11-7

11-7

17-1

14-3

53-18

221-132

.611

.611

.944

.824

.746

.626

Points

Season	13 vs. UC San Diego (12/22/21)
Career	15 vs. Wyoming (1/30/21)

Rebounds

Season	7 vs. UC San Diego (12/22/21)
	7 at Michigan (12/4/21)
	7 vs. UT Arlington (11/20/21)
Career	13 vs. San Jose State (2/8/21)

<u>Assists</u>

4 vs. UC San Diego (12/22/21) Season 4 vs. UC San Diego (12/22/21) Career

Field Goals

6 vs. UC San Diego (12/22/21) Season 6 vs. UC San Diego (12/22/21) Career 6 vs. Wyoming (1/30/21)

Field Goals Attempted

Season	8 vs. UC San Diego (12/22/21)
Career	12 vs. Texas Southern (11/5/19)

Three-Point Field Goals

1 vs. UC San Diego (12/22/21) Season Career 3 vs. UC Irvine (11/27/20)

Three-Point FG Attempted

- Season 2 vs. UC San Diego (12/22/21) 2 at Michigan (12/4/21) 2 vs. Arizona State (11/18/21) 1)
- Career 7 vs. Texas Southern (11/5/19)

Free Throws

Season	4 vs. UT Arlington (11/20/21)
Career	4 vs. UT Arlington (11/20/21)

Free Throws Attempted

Season	4 vs. UT Arlington (11/20/21)
Career	5 vs. Pepperdine (12/6/20)

Steals


Season 2 vs. Saint Mary's (12/17/21) 2 vs. Long Beach State (11/30/21) 3 vs. Texas Southern (11/5/19) Career

Blocked Shots

Season	3 vs. UC San Diego (12/22/21)
Career	3 vs. UC San Diego (12/22/21)

Minutes Played

30:24 vs. Saint Mary's (12/17/21) Season 30:24 vs. Saint Mary's (12/17/21) Career



11 starts this year are his first as an Aztec.

Quick Hits

Season Highlights

• •

٠

•

.

•

.

.

•

•

•

.

•

•

•

Trending

KESHAD JOHNSON

FORWARD • 6-7 • 210 • JUNIOR - 2L OAKLAND, CALIF. (SAN LEANDRO HIGH)

In 2020-21, averaged 11.8 pts., 10.7 rebs., 2.0 assists, 1.6 blocks per 40 minutes played.

In 15 career away games (11-4 record) he is shooting 38.9 percent (14-of-36) with 5 blocks, 6

In games he's played vs. UNLV, both in Thomas & Mack, the Aztecs are 2-0.

Has played in 28 consecutive games, the longest streak of his collegiate career.

assists, 3 steals and is averaging 2.7 points & 3.1 rebounds per game.

Progressively increased his statistics in each of his three seasons.

(KEY-shawd)

2021-22 GAME-BY-GAME STATISTICS

	In 2020-21, averaged 11.8 pts., 10.7 rebs., 2.0 assists, 1.6 blocks per 40 minutes played.				7.0112		0/111	12 91/1	101	100			
	Has earned a starting role in his junior campaign.	Opponent	GS	MP	FG	3FG	FT	O-D-R	PF	TP	A T	<u>0 S</u>	B
	A tremendous leaper whose game is played above the rim.	UC RIVERSIDE	*	18	2-4	0-1	0-3	2-0-2	2	4	0	2 1	0
		at Brigham Young ARIZONA STATE	*	<u>19</u> 23	1-4	0-1	<u>1-2</u> 2-2	<u>2-4-6</u> 1-2-3	<u> </u>	10		3 0	<u> </u>
	A four-star prospect (ESPN) and one of the top-25 high school players in the state of California in	UT ARLINGTON	*	25	<u>4-0</u> 2-4		4-4	2-5-7	<u> </u>	0	2		
	his senior season.	vs. Georgetown	*	20	3-4	0-0		0-4-4	2	 	0	1 0	-
		vs. Southern California	*	20	1-3	0-1	1-3	1-2-3	1	3	1	0 0	0
	ason Highlights	LONG BEACH STATE	*	18	4-6	0-0	0-0	0-3-3	4	8	i	1 2	Ŏ
	Made the first start of his career vs. UC Riverside (11/9), his 43rd game as an Aztec.	at Michigan	*	22	2-6	0-2	12	3-4-7	0	5	0	1 0	1
		CAL STATE FULLERTON	*	16	1-3	0-1	0-0	0-2-2	4	2	3	21	1
)	Grabbed a season-best 6 rebounds at Brigham Young (11/12).	<u>vs. Saint Mary's</u>	*	30	2-3	0-0	2-3	0-2-2	0	6	0	1 2	0
	Enjoyed his best college game with 10 pts (4-of-6 FG), 2 asst, 1 steal & 1 block vs. Arizona State	UC SAN DIEGO	*	27	6-8	1-2	0-2	1-6-7	0	13	4	10	3
	(11/18).	SAN DIEGO CHRISTIAN	Ca	nceled									
	Led the team w/7 rebs & recorded career-highs in minutes (25:10), assists (4) and free throws	at UNLV											
		FRESNO STATE											
	(4) vs. UT Arlington (11/20)	NEVADA											
	Against Georgetown (11/25) scored 8 pts & combined w/ his 18 points in the previous two	<u>at Wyoming</u> at New Mexico											
	games, it marked the second highest three game scoring stretch of his career. (He scored 29	UNIV											
	points in the three games between Jan. 28-to-Feb. 8 in the 2020-21 season).	BOISE STATE											
		at Utah State											_
	Produced season bests w/ two steals and four field goals vs. Long Beach State (11/30).	NEW MEXICO								-			
	Equaled a season-best w/7 boards at Michigan (12/4).	at Colorado State									-		
	Played a career-high 30:24 vs. Saint Mary's (12/17).	at San Jose State											
	Set career-bests in FGs (6), assists (4), FTs (4) & blocks (3) vs. UC San Diego (12/22) as well as	AIR FORCE											
		UTAH STATE											
	scoring a season-high 13 pts.	at Fresno State											
		at Boise State											
re	ending	SAN JOSE STATE											
	Leads the team with 14 dunks including a single-game high 4 vs. Long Beach State (11/30).	COLORADO STATE at Nevada											
	In names he's played vs. IINIV both in Thomas & Mark, the Azters are 2-0												

TE RECORD
١

2021-2	2 Season		Career	
Category	Games	SDSU W/L	Games	SDSU W/L
Double-Figure Scoring	2	2-0	4	4-0
15-Point Games	0	0-0	1	1-0
Double-Figure Rebounding	0	0-0	2	2-0
Led SDSU in Scoring	0	0-0	0	0-0
Led SDSU in Rebounding	2]-]	6	4-2
Led SDSU in Assists	1	1-0	1	1-0
Multiple Steals	2	2-0	5	5-0
One Turnover or Less	8	6-2	47	40-7

Consecutive Games	Current	Long
Consecutive Games Played	28	28*
Scoring A Point	19	19*
One Turnover or Less	2	27
* - Denotes an active streak	-	-

OHNS	ON	CAREER	STATISTICS

I

	19011	WILFEL AI	ALLALING																
Year	G-GS	MinAvg.	FG-FGA	Pct.	3P-3PA	Pct.	FT-FTA	Pct.	OR	DR	Reb	Avg.	PF-D	AT	TO	BS	ST	Pts	Avg.
19-20	18-0	107-5.9	12-34	.353	4-18	.222	6-16	.375	12	18	30	1.7	12-0	4	8	1	5	34	1.9
20-21	24-0	321-13.4	33-73	.452	7-21	.333	22-40	.550	25	61	86	3.6	26-1	16	12	13	6	95	4.0
21-22	11-11	238-21.6	28-51	.549	1-10	.100	13-24	.542	12	34	46	4.2	19-0	14	13	7	7	70	6.4
TOTAL	53-11	666-12.6	73-158	.462	12-49	.245	41-80	.513	49	113	162	3.1	57-1	34	33	21	18	199	3.8

Points

12 vs. Saint Mary's (12/17/21) Season 14 at Air Force (1/22/21) Career

Rebounds

Season	4 vs. UC Riverside (11/9/21)
Career	5 vs. Boise State (2/25/21)
	5 vs. Saint Mary's (12/22/20)
	5 vs. CS Dominguez Hills (12/12/

'18)

Quick Hits

As a Junior in 2020-21

As a Sophomore in 2019-20

As a Redshirt Freshman in 2018-19

.

.

.

•

•

•

Assists

Season	2 vs. UC San Diego (12/22/21)
Career	5 vs. San Jose State (2/8/21)
	5 at Air Force (1/22/21)

Field Goals

4 vs. UC San Diego (12/22/21) Season 4 vs. Saint Mary's (12/17/21) 4 vs. Cal State Fullerton (12/8/21) Caree 5 at Air Force (1/22/21)

Field Goals Attempted

Season 10 vs. UC San Diego (12/22/21) 10 vs. UC San Diego (12/22/21) Career

Three-Point Field Goals

Season	4 vs. Saint Mary's (12/17/21)
Career	4 vs. Saint Mary's (12/17/21)
	4 at Air Force (1/22/21)
	4 vs. Colorado State (1/2/21)

Three-Point FG Attempted

6 vs. UC San Diego (12/22/21)
6 vs. UC San Diego (12/22/21)
6 at Air Force (1/22/21)
6 vs. Colorado State (1/2/21)

Free Throw

Season	2 vs. UT Arlington (11/20/21)
Career	6 vs. Pepperdine (12/6/20)

Free Throws Attempted

Season	2 vs. UT Arlington (11/20/21)
Career	8 vs. Pepperdine (12/6/20)

Steals

Season	2 vs. Cal State Fullerton (12/8/21)
Career	3 vs. Jackson State (11/27/18)

Blocked Shots

Season 1 at New Mexico (2/5/19) Career 1 at San Jose State (2/2/19)

Minutes Played

34:30 vs. Cal State Fullerton (12/8/21) Season Career 34:30 vs. Cal State Fullerton (12/8/21)

IN THE SDSU RECORD BOOK

SINGLE SEASON

Victori	es	
No. 29 -	27 (2019-20)

<u>SEIK(</u>) CARI	<u>EER STATIS</u>	TICS																
Year	G-GS	MinAvg.	FG-FGA	Pct.	3P-3PA	Pct.	FT-FTA	Pct.	OR	DR	Reb	Avg.	PF-D	AT	TO	BS	ST	Pts	Avg.
18-19	32-0	389-12.2	17-40	.425	14-33	.424	21-28	.750	3	28	31	1.0	27-0	20	19	1	9	69	2.2
19-20	29-0	359-12.4	28-65	.431	20-54	.370	7-9	.778	4	26	30	1.0	27-0	16	10	0	10	83	2.9
20-21	27-7	542-20.1	34-98	.347	27-82	.329	18-23	.783	6	48	54	2.0	39-0	37	19	0	15	113	4.2
<u>21-22</u>	9-6	236-26.2	19-44	.432	15-34	.441	2-3	.667	3	16	19	2.1	7-0	7	3	0	7	55	6.1
TOTAL	97-13	1,526-15.7	98-247	.397	76-203	.374	48-63	.762	16	118	134	1.4	100-0	80	51	1	41	320	3.3



One of the team's top on-ball defenders. Can play both point and shooting guard.

Set career-highs with 14 pts and five assists at Air Force (1/22).

Opened the season with 22 straight games with one turnover of less.

• Appeared in 27 games and earned the first start of his career vs. Colorado State (1/2).

Averaged career-bests of 4.2 points and 2.0 rebounds in 20.1 minutes per game.

Hit a career-high 26 3-pointers & had seven games in which he hit multiple threes.

2 • ADAM SEIKO

$GUARD \bullet 6-3 \bullet 210 \bullet SENIOR - 3L$ BOSTON, MASS. (SIERRA CANYON HIGH (CALIF.))

	One of the team's top on-ball defenders.	-									_		
	Can play both point and shooting guard.	Opponent	GS	MP	FG	3FG	FT	O-D-R	PF	TP	A T	<u>) s</u>	B
_		UC RIVERSIDE	*	29	0-2	0-2	0-0	0-4-4	1	0	1	1 0	0
	After redshirting in 2017-18, has appeared in 97-of-103 games.	<u>at Brigham Young</u>	*	30	2-7		0-0	0-3-3	1	5	1	0 1	0
	76-of-98 career buckets (77.6 percent) have been from distance and 203-of-247 shots (82.2	ARIZONA STATE		22	2-4		0-0	0-1-1	1	6	0	0 1	0
	percent) have come from beyond the three-point line.	UT ARLINGTON		16	0-4			0-1-1	0	2	0	00	0
	Entering 2021-22 has averaged 1.5:1 assist-to-turnover ratio and 1.48 turnovers per 40 minutes	vs. Georgetown		10	2-2	1-1	0-0	0-2-2			0	0 1	0
		vs. Southern California		INJ									
	played.	LONG BEACH STATE	*	INJ									
	In 5 games, averaged 13.0 points (.488 FG%, .469 3FG% & 1.000 FT%), 3.4 rebounds, 2.5 assists	at Michigan	*	32	1-5		0-0	1-1-2		3	<u> </u>	1 1	
	& 1.2 steals while competing for the Ugandan National Team in AfroBasket 2021.	CAL STATE FULLERTON	*	35	4-6		0-0	1-2-3	0	11	+	0 2	
_	1 0 0	<u>vs. Saint Mary's</u> UC SAN DIEGO	*	32	4-4		0-1	0-2-2	2	12		1 0	
	His 4-of-4 shooting from beyond the arc vs. Saint Mary's (12/17) marks the ninth time in the				4-10	3-6	0-0	1-0-1			1	<u>U I</u>	
	Dutcher/Fisher era that an SDSU player has been perfect from three-point range, minimum four	SAN DIEGO CHRISTIAN at UNIV	Can	iceled									
	attempts, in a game.	FRESNO STATE											—
		NEVADA											
~		at Wyomina											
se	ason Highlights	at New Mexico											_
Ð	Grabbed four rebounds in the season opener vs. UC Riverside (11/9).	UNLV											
	Scored his first points (5) of the season at Brigham Young (11/12).	BOISE STATE		-								-	
	Made a pair of threes and totaled a season-best 6 points vs. Arizona State (11/18).	at Utah State		-		-			-	-	-		
		NEW MEXICO											
	Logged a season-high 32:20 at Michigan (12/4).	at Colorado State											
	Scored a season-best 11 pts vs. Cal State Fullerton (12/8) & added season-highs in buckets (4),	at San Jose State											
	3-pointers (3), steals (2) and assists (1).	AIR FORCE											
	Scored a season-high 12 points on 4-of-4 shooting from the bonus distance vs. Saint Mary's	UTAH STATE											
		at Fresno State											
	(12/17).	at Boise State											
	Hit his first three 3-pointers against UC San Diego (12/22) and went on to score in double figures	SAN JOSE STATE											
	for the third straight game, the longest such streak in his career.	COLORADO STATE											
	tor the third straight guille, the foligest soch sheak III IIS (01661.	<u>at Nevada</u>											

2021-22 GAME-BY-GAME STATISTICS

MISCELLANEOUS STATS/SAN DIEGO STATE RECORD

2021-	22 Season		Career	
	Games	SDSU W/L	Games	SDSU W/L
Double-Figure Scoring	3	3-0	6	5-1
15-Point Games	0	0-0	0	0-0
Led SDSU in Scoring	0	0-0	0	0-0
Led SDSU in Rebounding	0	0-0	0	0-0
Led SDSU in Assists	0	0-0	2	1-1
Multiple Steals	1	1-0	8	7-1
One Turnover or Less	9	7-2	86	67-19

Consecutive Games	Current	Long
Consecutive Games Played	4	36
Scoring A Point	8	9
One Turnover or Less	17	22
At least One Three-Pointer	4	5
* - Denotes an active streak		

Played at least 10 minutes in 22-of-32 agmes in which he appeared. • Scored 13 points off the bench, a 4.3 point average, in the three games (most points off the bench for SDSU) at the Maui Jim Maui Invitational (MJMI), including going 3-for-5 (.600) from three-point range.

Made his collegiate debut vs. Arkansas-Pine Bluff on Nov. 6, 2018, scoring two points in 11 minutes.

Appeared in 29 games off the bench, including a career-high 23 straight from Nov. 22-to-Feb. 22. A team high 71.4 percent of his field goals were from the bonus distance (20-of-28).

As a Freshman (2017-18) Utilized his redshirt season.

Trending

- Is one of seven active players who have appeared in at least 95 games and average 1.3 or less turnovers and one or more steals per 40 minutes played.
- Made 10 consecutive 3-pointers from the Cal State Fullerton game to the UC San Diego contest.
- Has committed one or fewer turnovers in 87-of-97 (89.7 percent) career games and he has two or fewer turnovers in 96 career games.
- . Has 19 career games with multiple 3-pointers & the Aztecs are 16-3 in those games and have won 6 straight.
- For his career, he averages 1.3 turnovers per 40 minutes played & has a better than 1.57:1 assist to turnover ratio. •
- His 4-of-4 shooting from beyond the arc vs. Saint Mary's (12/17) marks the ninth time in the Dutcher/Fisher era that an SDSU player has been perfect from three-point range, minimum four attempts, in a game.
- San Diego State is 36-10 in games in which Seiko has at least one 3-pointer and is 34-7 when he shoots at least 50.0 percent from the field.
- Missed two games (vs. Southern California & Long Beach State) due to a leg injury. It is the only time in his 97-game career that he has missed consecutive games. •
- Has scored in double figures in each of the last three games, the longest such streak of his collegiate career.

(SAY-coe)

Points

Season	23 vs. UC Riverside (11/9/21)	
Career	29 vs. Colorado (2/13/21)*	

Rebounds

8 vs. Arizona State (11/18/21) Season Career 10 at Arizona State (1/28/21)* 10 vs. Washington State (1/9/20)* 10 at Arizona State (2/24/19)*

Assists

6 vs. UC San Diego (12/22/21) Season Career 6 vs. UC San Diego (12/22/21) 6 vs. Stanford (3/10/21)* 6 vs. Washington State (3/2/19)* 6 vs. Stanford (2/3/19)*

Field Goals

9 at Michigan (12/4/21) Season Career 10 vs. Washington State (1/9/20)*

Field Goals Attempted

18 vs. Cal State Fullerton (12/8/21) Season Career 21 vs. Arizona State (12/3/20)*

Three-Point Field Goals

3 vs. UC San Diego (12/22/21) Season Career 5 vs. Stanford (2/4/21)* 5 at Arizona (1/30/21)* 5 vs. Colorado (2/27/20)* 5 vs. Pepperdine (11/5/19)* 5 at Arizona State (2/24/19)*

Three-Point FG Attempted

6 vs. UC San Diego (12/22/21) Season 9 vs. Arizona State (12/3/20)* Career 9 at UCLA (1/19/20)*

Free Throws

Season	7 vs. UT Arlington (11/20/21)
	7 vs. UC Riverside (11/9/21)
Career	11 vs. Texas (11/22/19)*

Free Throws Attempted

Season	10 vs. Arizona State (11/18/21)
Career	11 at Washington (2/20/21)*
	11 at Arizona State (1/28/21)*
	11 at Oregon State (11/25/20)*
	11 vs Harvard (12/29/19)*
	11 vs. Texas (11/22/19)*

Steals

Season	2 vs. UC San Diego (12/22/21)
	2 vs. Saint Mary's (12/17/21)
	2 at Michigan (12/4/21)
	2 vs. Arizona State (11/18/21)
Career	4 vs. Colorado (3/13/19)*

Blocked Shots

Season	1 vs. Georgetown (11/25/21)
	1 vs. UC Riverside (11/9/21)
Career	2 vs. San Francisco (12/5/18)*
	2 at Saint Mary's (12/1/18)*

Minutes Played

36:11 vs. Saint Mary's (12/17/21) Season 42 vs. Washington (2/27/20)* Career

*-at California



MATT BRADLEY 3

 $GUARD \bullet 6-4 \bullet 220 \bullet SENIOR - TR$ SAN BERNARDINO, CALIF. (WASATCH ACADEMY (UTAH)/CALIFORNIA)

2020-21 - Second-Team All-Pac-12 2019-20 - Second-Team All-Pac-12, two-time Pac-12 Player of the Week

Rankings (through the games of Dec. 28)

- NCAA No. 177 Free Throws Made (37), No. 178 Free Throw Percentage (.787), No. 207 -Free Throw Attempts (47), No. 231 - Points per game (14.7), No. 240 - Total Field Goal Attempts (135), No. 271 - Field Goal Percentage (.422), No. 302 - Total Points (162), No. 329 - Field Goals Made (57)
 - MW No. 6 Free Throw Percentage (.787), No. 13 Scoring (14.7/g), No. 14 Field Goal Percentage (.422)

Quick Hits

- In 2020-21, was 1-of-5 players in Division I to average 18.0 points per game, while shooting at least .455 from the field, .364 from the bonus distance, a minimum of .821 from the line, and grabbing 4.6 rebounds per game.
- 1,292 pts. in 85 career games entering 2021-22 (1-of 12 players nationally to score at least 1,290 • points in the last three seasons) & left Cal as the No. 21 career scorer.
- Included on the Wooden, Naismith & Jerry West Shooting Guard Award watch lists.
- A physical nightmare to guard...too strong for most guards and fast for most forwards.
- Among active Division I players, ranks No. 44 in points per game (15.1), No. 45 in free throws (332), & No. 69 in total points (1,451).

Season Highlights

•

- Led the Aztecs w/23 points vs. UC Riverside (11/9) the most in an Aztec debut since Jerome Habel scored 23 points vs. California on Nov. 18, 2006.
- vs. UC Riverside, did not attempt a 3-pointer in a game for just the 10th time in his college career and just the second time since his freshman year (2018-19).
- Grabbed a season high 8 rebounds vs. Arizona State (11/18).
- Matched a season-best with 7 FTs and hit his first two 3-pointers vs. UT Arlington (11/20).
- Matched season bests w/ 3 assists & 1 block vs. Georgetown (11/25).
- Had 10 of the Aztecs first 12 points vs. Long Beach State (11/30).
- Had back-to-back 22 point efforts (at Michigan 12/4 & vs. Cal State Fullerton 12/8).
- Played a season-high 36:11 vs. Saint Mary's (12/17).
- Matched his career-best w/ 6 assists vs. UC San Diego (12/22).

As a Junior at California (2020-21 Season)

Pac-12 Rankings: No. 3 in scoring, No. 8 in free throw percentage, No. 9 in 3-point field goals, No. 24 in 3-point field goal percentage

NCAA Rankings (top-200): No. 66 in points per game, No. 78 in free throws, No. 114 in free throw percentage, No. 115 in free throw attempts, No. 145 in points, No. 198 in field goal percentage

As a Sophomore at California (2019-20 Season)

Pac-12 Rankings: No. 2 in free throw percentage, No. 5 in scoring, No. 7 in 3-point field goals, No. 8 in minutes, No. 10 in 3-point field goal percentage

NCAA Rankings (top-200): No. 81 in points, No. 84 in free throws, No. 98 in points per game, No. 115 in field goal attempts, No. 144 in field goals, No. 161 in free throw attempts, No. 162 in minutes, No. 169 in 3-point field goals, No. 195 in field goal percentage

As a Freshman at California (2018-19 Season)

Pac-12 Rankings: No. 1 in 3-point field goal percentage, No. 10 in free throw percentage

Trending

- In 2 road games this season is averaging 15.0 points, 3.5 rebounds, 2.0 assists and 1.0 steals in 28.0 minutes.
- In 5 career games (4-1) against Mountain West opponents, has averaged 16.0 points (24-of-47 FG, .511; 10-of-21 3FG, .476 & 22-of-26 FT, .846), with 3.6 rebounds, 1.8 assists & 0.6 steals.
- In the last 60 games (23-37 record) has reached double figures 56 times, including nine times (8-1) in 11 games as an Aztec.
- Hit the first 3-pointers of the season vs. UT Arlington (11/20); that halted a streak of three consecutive games without at least one made shot from the bonus distance, the longest of his career.
- One of five active guards in Division I, whose first collegiate season was in 2018-19, to have at least 1,450 points, 420 rebounds and shot .434 for his career.

DDADLEV CADEED CTATICTICS

DKAL	<u>JET C</u>	<u>AKEEK SIA</u>															*	- at Calitorr	nia
Year	G-GS	MinAvg.	FG-FGA	Pct.	3P-3PA	Pct.	FT-FTA	Pct.	OR	DR	Reb	Avg.	PF-D	AT	TO	BS	ST	Pts	Avg.
18-19*	31-19	880-28.0	108-263	.412	50-106	.472	68-86	.763	28	84	112	3.4	84-3	63	58	11	27	334	10.8
19-20*	32-30	1065-33.2	181-414	.437	66-172	.384	131-151	.868	22	136	158	4.9	89-3	49	75	7	15	559	17.5
20-21*	22-19	666-30.2	130-286	.455	40-110	.364	96-117	.821	23	79	102	4.6	59-2	37	61	4	8	396	18.0
21-22	11-11	336-30.5	57-135	.422	11-40	.275	37-47	.787	8	42	50	4.5	26-0	27	29	2	11	162	14.7
TOTAL	96-79	2,945-30.7	476-1098	.434	167-428	.390	332-401	.828	81	341	422	4.4	258-8	176	223	24	61	1,451	15.1

2021-22 GAME-BY-GAME STATISTICS

Opponent	GS	MP	FG	3FG	FT	O-D-R	PF	TP	Α	TO	S	B
UC RIVERSIDE	*	33	8-13	0-0	7-9	1-1-2	1	23	1	3	1	1
at Brigham Young	*	23	4-11	0-2	0-0	2-1-3	3	8	2	2	0	0
ARIZONA STATE	*	30	3-11	0-4	6-10	1-7-8	3	12	1	1	2	0
UT ARLINGTON	*	33	3-9	2-5	7-7	1-5-6	3	15	3	2	0	0
vs. Georgetown	*	31	7-16	1-5	3-5	0-7-7	2	18	3	4	0	1
vs. Southern California	*	24	1-7	0-4	1-1	0-4-4	4	3	2	1	0	0
LONG BEACH STATE	*	25	4-8	1-2	3-4	0-7-7	4	12	2	3	1	0
at Michigan	*	33	9-16	2-5	2-3	0-4-4	3	22	2	5	2	0
CAL STATE FULLERTON	*	35	8-18	2-4	4-4	1-1-2	1	22	3	2	1	0
vs. Saint Mary's	*	36	5-14	0-3	4-4	1-1-2	1	14	2	3	2	0
UC SAN DIEGO	*	31	5-12	3-6	0-0	1-4-5	1	13	6	3	2	0
SAN DIEGO CHRISTIAN	Ca	nceled										
at UNLV												
FRESNO STATE												
NEVADA												
at Wyoming												_
at New Mexico												
UNLV												
BOISE STATE												
<u>at Utah State</u>												
NEW MEXICO												_
at Colorado State												
at San Jose State												
AIR FORCE												
UTAH STATE												
at Fresno State												_
at Boise State												
SAN JOSE STATE												
COLORADO STATE												
<u>at Nevada</u>												

MISCELLANEOUS STATS/CSUN & SAN DIEGO STATE RECORD

202	1-22 Season		Career	
Category	Games	SDSU W/L	Games	SDSU/Cal W/L
Double-Figure Scoring	9	8-1	80	33-47
15-Point Games	5	4-1	48	22-26
Led SDSU in Scoring	5	4-1	50	19-31
Led SDSU in Rebounding	1	1-0	14	6-8
Led SDSU in Assists	4	2-2	19	9-10
Multiple Three-Pointers	4	3-1	52	21-31
One Turnover or Less	2	1-1	32	9-23

Consecutive Games	Current	Long
Consecutive Games Played	24	70
Without Fouling Out	11	24
Scoring A Point	77	77*
At Least One Three-Pointer	1	20

Season	16 vs. Long Beach State (11/30/21)
Career	18 vs. Boise State (2/25/21)
	18 at Fresno State (2/18/21)
	18 at UNLV (1/26/20)

Rebounds

Season	7 vs. Cal State Fullerton (12/8/21)
Career	7 vs. Cal State Fullerton (12/8/21)

Assists

8 vs. Georgetown (11/25/21) Season Career 8 vs. Georgetown (11/25/21) 8 at UNLV (3/3/21)

Field Goals

7 vs. Long Beach State (11/30/21) Season 7 vs. UC Riverside (11/9/21) Caree 8 at Fresno State (2/18/21)

Field Goals Attempted

16 vs. UC Riverside (11/9/21) Season Career 16 vs. UC Riverside (11/9/21)

Three-Point Field Goals

2 vs. UT Arlington (11/20/21) Season Career 2 vs. UT Arlington (11/20/21) 2 vs. Boise State (2/25/21) 2 at Fresno State (2/18/21) 2 at UNLV (1/26/20)

Three-Point FG Attempted

6 at Brigham Young (11/12/21) Season Career 6 at Brigham Young (11/12/21)

Free Throws

5 vs. UT Arlington (11/20/21) Season Career 5 vs. UT Arlington (11/20/21)

Free Throws Attempted

5 vs. UT Arlington (11/20/21) Season Career 6 at UNLV (1/26/20)

Steals

4 vs. Cal State Fullerton (12/8/21) Season Career 4 vs. Cal State Fullerton (12/8/21)

4 vs. St. Katherine (12/2/20)

Blocked Shots

Season	1 vs. Cal State Fullerton (12/8/21)
	1 vs. Georgetown (11/25/21)
Career	1 vs. Cal State Fullerton (12/8/21)
	1 vs. Georgetown (11/25/21)
	1 vs. Boise State (1/11/20)
	1 vs. San Diego Christian (12/18/19)

Minutes Played

Season Career	37:29 at Michigan (12/4/21) 37:29 at Michigan (12/4/21)	

IN THE SDSU RECORD BOOK

SINGLE SEASON	
Vistoria	

Victories No. 11 - 30 (2019-20)

DIIIIIAM CADEED CTATICTICC

FULL		ANEEN JI <i>f</i>																	
Year	G-GS	MinAvg.	FG-FGA	Pct.	3P-3PA	Pct.	FT-FTA	Pct.	OR	DR	Reb	Avg.	PF-D	AT	TO	BS	ST	Pts	Avg.
19-20	32-0	561-17.5	43-98	.439	7-21	.333	14-22	.636	12	48	60	1.9	42-1	60	28	2	19	107	3.3
20-21	28-28	730-26.1	85-207	.411	13-48	.271	20-30	.667	15	70	85	3.0	55-0	99	42	0	39	203	7.3
<u>21-22</u>	11-11	365-33.2	43-105	.410	10-26	.385	21-31	.677	2	32	34	3.1	32-0	43	23	2	16	117	10.6
TOTAL	71-39	1,656-23.3	171-410	.417	30-95	.316	55-83	.663	29	150	179	2.5	129-1	202	93	4	74	427	6.0



4 TREY PULLIAM

GUARD ● 6-3 ● 180 ● SENIOR - 2L BRYAN, TEXAS (CONSOLIDATED HIGH/NAVARRO COLLEGE)

2020-21 - Honorable Mention All-Mountain West

Rankings (through the games of Dec. 28)

- NCAA No. 150 Minutes per Game (33:10), No. 148 Assists-to-Turnover Ratio (1.87:1), No. 156 - Assists per Game (3.9), No. 180 - Total Assists (43), No. 288 - Steals per Game (1.5), No. 325 - Total Steals (16)
- MW No. 6 Assist-to-Turnover Ratio (1.87:1), No. 8 Steals (1.45/g), No. 8 Assists (3.91/g), No. 9 - Minutes (33.2/g)

Quick Hits

- Can play both point and shooting guard & scores from all three levels.
- At the start of the 2021-22 season, among players who began their DI career in 2019-20 and are still competing, his 53 victories and .883 winning percentage (53-7) in his first two seasons rank 2nd in the NCAA and his 159 assists are tops among the group.
- . Competed at Navarro College (Corsicana, Texas) for two seasons where he averaged 11.6 points, 4.9 assists and 3.6 rebounds in 58 games.
- Reached the NJCAA Division I Region XIV championship game in 2018-19.
- Finished his Navarro career ranked second in assists (283), fifth in steals (101) and 11th in scoring (671).

Season Highlights

- Scored 15 pts in the season opener vs. UC Riverside (11/9).
- In a career-high 35:55, he scored 12 points at Brigham Young (11/2) and it was the first time in his major college career the team lost when he reached double digits (8-1).
 - Snatched a career-best six rebs. vs. Arizona State (11/18).
- . Against UT Arlington (11/20) was 5-of-5 from the line, the first time in his major college career he had been perfect from the line w/ more than two attempts in a game & the 5 makes are a career-high
- Recorded a season-high 16 points on 7-of-9 from the field, including 1-of-1 from the bonus distance and 1-of-2 from the line.
- Played a career-high 37:29 at Michigan (12/4).
- Grabbed a career-best 7 boards vs. Cal State Fullerton (12/8).
- Totaled 15 points each in the two games against vs. Cal State Fullerton (12/8) & Saint Mary's • (12/17).
- Led the team with 7 assists vs. UC San Diego (12/22). .

As a Senior (2020-21)

MW Rankings: 1st in assist-to-turnover ratio, 5th in steals, 6th in assists NCAA Rankings: 43rd assist-to-turnover ratio, 102nd in steals, 117th in assists, 220th in assists per game, 225th in steals per game

As a Junior (2019-20)

- Made his major college debut vs. Texas Southern (11/5). •
 - Appeared in all 32 games as a reserve; one of six players who appeared in every contest.
- Scored a season-high 18 points on 6-of-6 shooting from the floor at UNLV (1/26), becoming the fifth player in the Dutcher/Fisher era, and first since Zylan Cheatham (vs. Savannah State, 11-28-16), to score at least 18 points without missed a shot from the field (previous four players: Cheatham, Aerick Sanders, Kyle Spain and Billy White).

Trending

.

- For his career (71 games) has a 2.17:1 assist-to-turnover ratio.
- His 30 points in the two games vs. Cal State Fullerton & Saint Mary's, is the highest two-game output of his major college career. •
 - In his last 22 games, has averaged 10.5 points, 4.0 assists, 3.0 rebounds compared to 4.0 points, 2.3 assists and 2.3 rebounds in his first 49 games as an Aztec.
 - 13 of his 15 career double figure scoring games have come in the last 22 contests.
 - Has played in every game of his major college career and has started in each of the last 39 games.
- In 22 career games vs. Mountain West competition is averaging 7.2 points, on 42.5 percent shooting (68-of-160) with 3.0 rebounds, 3.4 assists and 1.4 steals. •
 - When he reaches double figure scoring, SDSU is 13-2 in his Aztec career.
- In his SDSU career, when he totals at least four assists in a game, the Aztecs are 18-4.
- Has played 30+ minutes in 10-of-11 games this year, including six in a row to start the season. •

2021-22 GAME-BY-GAME STATISTICS FG 3FG FT O-D-R PF MP Opponent TP A TO UC RIVERSIDE 31 7-16 1-3 0-0 1-3-4 3 15 2 at Brigham Young 36 5-14 1-6 1-2 0-3-3 12 ARIZONA STATE 1-5 0-1 2-4 0-6-6 31 4 UT ARLINGTON 31 2-6 2-2 5-5 0-1-1 11 4 3-9 1-3 0-2 0-1-1 vs. Georgetown 35 vs. Southern California 34 4-10 1-2 2-4 0-3-3 11 LONG BEACH STATE 24 7-9 1-1 1-2 0-1-1 16 at Michigan 37 2-9 0-2 3-4 1-4-5 7 CAL STATE FULLERTON 37 5-10 1-3 4-4 0-7-7 15 36 6-11 1-1 2-2 vs. Saint Mary's 0-1-1 15 UC SAN DIEGO 33 1-6 1-2 1-2 0-2-2 4 SAN DIEGO CHRISTIAN Canceled at UNLV FRESNO STATE NEVADA at Wyoming at New Mexico UNLV BOISE STATE at Utah State NEW MEXICO at Colorado State at San Jose State AIR FORCE UTAH STATE at Fresno State

MISCELLANEOUS STATS/SAN DIEGO STATE RECORD

at Boise State

at Nevada

SAN JOSE STATE

COLORADO STATE

2021-	22 Season		Career	
Category	Games	SDSU W/L	Games	SDSU W/L
Double-Figure Scoring	7	5-2	15	13-2
15-Point Games	4	4-0	8	8-0
Led SDSU in Scoring	3	2-1	3	3-1
Led SDSU in Rebounding	0	0-1	1	0-1
Led SDSU in Assists	8	6-2	28	21-7
Multiple Steals	3	3-0	17	15-2
One Turnover or Less	4	3-2	48	40-8

Consecutive Games	Current	Long
Consecutive Games Played	71	71*
Scoring A Point	25	25*
One Turnover or Less	-	8
* - Denotes an active streak		

(tray pull-EE-yum)

Season	16 vs. Georgetown (11/25/21)
Career	16 vs. Georgetown (11/25/21)

Season	4 vs. UT Arlington (11/20/21)
Career	5 vs. San Jose State (2/10/21)
	5 vs. San Jose State (2/8/21)

Assists	
Season	3 vs. Long Beach State (11/30/21)
	3 vs. Georgetown (11/25/21)
	3 vs. UT Arlington (11/20/21)
	3 vs. Arizona State (11/18/21)
Career	6 vs. Wyoming (1/28/21)

riela Goals	
vs. Georgetown (11/25/21)	
vs. Georgetown (11/25/21)	
at Utah State (1/16/21)	

Field Goals Attempted

Season	14 vs. Southern California (11/26/21)	
Career	10 vs. Arizona State (11/18/21)	

Three-Point Field Goals

3 vs. Georgetown (11/25/21) Season 3 vs. Georgetown (11/25/21) Career

Three-Point FG Attempted

THE CC I	VIIII I V AITCINPICU	
Season	6 vs. Arizona State (11/18/21)	

Free Throws

Season	5 vs. UC Riverside (11/9/12)
Career	5 vs. UC Riverside (11/9/12)
	5 vs. Nevada (3/12/21)

Free Throws Attempted

Season	6 vs. Arizona State (11/18/21) 6 vs. UC Riverside (11/9/12)
Career	7 vs. Nevada (3/12/21) 7 at Fresno State (2/20/21)

Steals

Season	3 vs. Long Beach State (11/30/21)
	3 vs. Georgetown (11/25/21)
	3 vs. UT Arlington (11/20/21)
Career	5 at Utah State (1/16/21)

Blocked Shots

Season	1 vs. Long Beach State (11/30/21)
Career	1 vs. Long Beach State (11/30/21)
	1 vs. Pepperdine (12/6/20)
Career	• • • •

Minutes Played

Season	34:50 vs. Southern California (11/26/2
Career	30:00 vs. UT Arlington (11/20/21)



5 • LAMONT BUTLER

GUARD • 6-2 • 200 • SOPHOMORE - 1L MORENO VALLEY, CALIF. (RIVERSIDE POLY HIGH)

2020-21 - Mountain West Scholar-Athlete, Academic All-Mountain West 2021-22 - Paycom Wooden Legacy All-Tournament Team

Quick Hits

- A physical point guard, who is equally comfortable getting to the rim, shooting from midrange or • dishing the ball to his teammates.
- Rated a four-star recruit by ESPN and three-star talent by Rivals.com and 247Sports.com.
- Named one of the class of 2020's top-50 point guards nationally by ESPN (No. 30). .

Passed NBA Hall of Famer Reggie Miller as Poly's all-time leading scorer with more than 1,800-career points, shooting .432 (642-of-1,485) from the floor, with 559 assists and 271 steals.

Earned inclusion on the Paycom Wooden Legacy all-tournament team where he averaged 12.5 points, 2.5 rebounds, 2.0 assists & had a 4.0:1 assist to turnover ratio.

Season Highlights

- Equaled a career-high 5 FTs in the season-opener vs. UC Riverside (11/9).
- . Scored a career-best 14 points vs. Arizona State (11/18), including a career-high 2 threes & 5 FTs in 28:50.
 - Played a career-high 30:00 & led the team w/ 3 steals vs. UT Arlington (11/20).
- Scored a career-best 16 points (6-of-6 FG & 3-of-3 3FG) vs. Georgetown in the semifinal of the • Paycom Wooden Legacy (the first SDSU player in 26 seasons to post a perfect night shooting from the field with at least six field goal attempts and at least three three-point field goal attempts).
- Against Long Beach State reached double figure scoring for the third time this year (3-0) & • eighth time as an Aztec (7-1).

As a Freshman (2020-21 Season)

- Is the only player to compile at least 13 points & five steals off the bench (at Utah State on 1/16) for SDSU, regardless of class, in the last 25 years.
- Combine his 13 pts & 5 steals at Utah State & he is just the third San Diego State true freshman • to have at least that many points and steals in a game since the start of the 1996-97 season (Kyle Spain & Richie Williams in 2005-06).
- Was the first Aztec true freshman to start back-to-back games since Nathan Mensah on March 15 & 16, 2019 and is just the third freshman in the previous four seasons to start a game for SDSU (Matt Mitchell & Nathan Mensah).

Trending

- In the Wooden Legacy, shot .500 from the field (10-of-20), including .667 (4-of-6) from the bonus distance, while averaging 12.5 points, 2.5 rebounds, 2.0 assists and 2.0 steals.
- Appeared in the first 35 games of his college career, including two starts in 2020-21 and five • games this year before an injury vs. Long Beach State shelved him.
- The team is 28-7 in games in which he has played, and is 6-1 in his starts, where he is averaging 9.7 points, 2.9 rebounds & 2.7 assists.

2021-22 GAME-BY-GAME STATISTICS

			<i>91</i> um									
Opponent	GS	MP	FG	3FG	FT	O-D-R	PF	TP	A	TO	S	В
UC RIVERSIDE		16	0-1	0-0	5-6	0-1-1	3	5	1	2	0	0
at Brigham Young		13	2-5	0-1	0-1	0-1-1	5	4	0	2	2	0
ARIZONA STATE	*	29	4-10	2-6	4-6	0-3-3	2	14	3	3	2	0
UT ARLINGTON	*	30	3-7	1-2	2-3	0-4-4	2	9	3	5	3	0
vs. Georgetown	*	20	6-6	3-3	1-2	0-2-2	4	16	3	1	3	0
vs. Southern California	*	35	4-14	1-3	0-0	0-3-3	1	9	1	0	1	0
LONG BEACH STATE	*	25	3-5	1-2	4-4	0-1-1	1	11	3	3	3	1
at Michigan		INJ										
CAL STATE FULLERTON		INJ										
vs. Saint Mary's		INJ										
UC SAN DIEGO		INJ										
SAN DIEGO CHRISTIAN	Ca	nceled										
at UNLV												
FRESNO STATE												
NEVADA												
at Wyoming												
at New Mexico												
UNLV												
BOISE STATE												
<u>at Utah State</u>												
NEW MEXICO												
at Colorado State												
at San Jose State												
AIR FORCE												
UTAH STATE												
at Fresno State												
at Boise State												
SAN JOSE STATE												
COLORADO STATE												
<u>at Nevada</u>												

MISCELLANEOUS STATS/SDSU RECORD

2021-	22 Season		Career	
Category	Games	SDSU W/L	Games	SDSU W/L
Double-Figure Scoring	3	3-0	8	7-1
Led SDSU in Scoring	1	1-0	1	1-0
Led SDSU in Rebounding	0	0-0	0	0-0
Led SDSU in Assists	1	1-0	5	5-0
Multiple Three-Pointers	2	2-0	3	3-0
One Turnover or Less	2	1-1	23	20-3
	2	<u>2-0</u> 1-1	3 23	

Consecutive Games	Current	Long
Consecutive Games Played	35	35*
Scoring A Point	11	11*
One Turnover or Less	-	5
* 0		

- Denotes an active stread

RIITIFR CARFFR STATISTICS

Year	G-GS	MinAvg.	FG-FGA	Pct.	3P-3PA	Pct.	FT-FTA	Pct.	OR	DR	Reb	Avg.	PF-D	AT	TO	BS	ST	Pts	Avg.
20-21	28-2	347-12.4	40-101	.396	9-31	.290	32-48	.667	5	43	48	1.7	49-1	43	35	1	24	121	4.3
<u>21-22</u>	7-5	168-24.0	22-48	.458	8-17	.471	16-22	.727	0	15	15	2.1	18-1	14	16	1	14	68	9.7
TOTAL	35-7	515-14.7	62-149	.416	17-48	.354	48-70	.686	5	58	63	1.8	67-2	57	51	2	38	189	5.4

Points

 Season
 12 vs. Long Beach State (11/30/21)

 Career
 13 at Air Force (1/22/21)

Rebounds

 Rebounds

 Season
 2 vs. Saint Mary's (12/17/21)

 2 at Michigan (12/4/21)
 2 vs. Long Beach State (11/30/21)

 2 vs. UT Arlington (11/20/21)
 2 vs. Saint Mary's (12/17/21)

 2 at Michigan (12/4/21)
 2 vs. Long Beach State (11/30/21)

 2 vs. Long Beach State (11/30/21)
 2 vs. Long Beach State (11/30/21)

 2 vs. Long Beach State (11/30/21)
 2 vs. UT Arlington (11/20/21)

<u>Assists</u>

 Assists
 Yes
 UC San Diego (12/22/21)

 1 vs. UC San Diego (12/22/21)
 1 vs. Long Beach State (11/30/21)

 1 vs. Southern California (11/26/21)
 1 at Brigham Young (11/12/21)

 Career
 2 at Air Force (1/22/21)

Field Goals

 Season
 4 vs. Long Beach State (11/30/21)

 Career
 5 at Air Force (1/22/21)

Field Goals Attempted

 Season
 9 vs. Long Beach State (11/30/21)

 Career
 9 vs. Long Beach State (11/30/21)

 9 at Air Force (1/22/21)
 9 vs. St. Katherine (12/2/20)

Three-Point Field Goals

Season	2 at Michigan (12/4/21)
	2 vs. Long Beach State (11/30/21)
Career	4 vs. St. Katherine (12/2/20)

Three-Point FG Attempted

 Season
 7 vs. Long Beach State (11/30/21)

 Career
 8 vs. St. Katherine (12/2/20)

Free Throws

Season2 vs. Long Beach State (11/30/21)Career2 vs. Long Beach State (11/30/21)

Free Throws Attempted

Season	2 vs. Long Beach State (11/30/21)
Career	2 vs. Long Beach State (11/30/21)

<u>Steals</u>

Season	1 at Michigan (12/4/21)
	1 vs. Long Beach State (11/30/21)
	1 at Brigham Young (11/12/21)
	1 vs. UC Riverside (11/9/21)
Career	2 at Air Force (1/24/21)

Blocked Shots

Season Career

Minutes Played

 Season
 21:03 vs. Long Beach State (11/30/21)

 Career
 21:03 vs. Long Beach State (11/30/21)



10 • KEITH DINWIDDIE JR.

GUARD • 6-0 • 185 • SOPHOMORE - SQ LOS ANGELES, CALIF. (FAIRFAX SENIOR HIGH)

Quick Hits

- A shooting guard who can provide instant offense off the bench.
- Named a three-star recruit and one of the class of 2020's top-50 shooting guards nationally (No. 47) by Rivals.com.
- As a HS senior, he earned Western League Most Valuable Player honors as well as co-Player of the Year for both the All-City Open Division & All-CIF LA City Section.
- In two varsity seasons, as a junior and senior, his team went 53-8 overall, including 22-0 in Western League action which resulted in back-to-back league championships.
- As a junior, led his team to the Los Angeles City Section Open Division championship, the No. 5 ranking in the state and No. 22 in the nation.

Season Highlights

- Played 6 mins in the season opener vs. UC Riverside (11/9) and had one steal.
- Scored his first bucket of the campaign, a 3-pointer, at Brigham Young (11/12).
- Grabbed a career-high 2 rebounds vs. UT Arlington (11/20).
- Scored a season-high 12 points, one off his career best, vs. Long Beach State (11/30).
 Hit multiple 3-pointers in back-to-back games (vs. Long Beach State & at Michigan) for just the
- second time in his college career. (two in each game).
 Matched his career-best with two rebounds vs. Saint Mary's (12/17)

As A Freshman (2020-21 Season)

- Made his college debut vs. UC Irvine (11/27) & knocked down two 3-ptrs in just over a minute.
- Averaged 0.818 points per minutes played, which was tops on the squad.
- Averaged 32.7 points per 40 minutes played.

<u>Trending</u>

- For his career 66.7 percent of his buckets are from the bonus distance (18-of-27) and 69.0
 percent of his shots (49-of-71) are from downtown.
- His .448 field goal & .455 3-point field goal percentages were the highest among scholarship freshmen last season.
- Has appeared in 11 consecutive games to open the season, and including the NCAA tournament last year, has appeared in 12 straight games, a career-high.
- Has played double figure minutes in six of the last eight games, including a run of five straight and a career-high 21:03 vs. Long Beach State (11/30).
- Per 40 minutes played, is averaging 16.5 points, 2.7 rebounds and 1.6 assists and 1.3 steals in 17 career games.
- In five games in which he has hit multiple 3-pointers during his career, the Aztecs are 4-1.

2021-22 GAME-BY-GAME STATISTICS

-		_	-		-	-						
Opponent	GS I	MP	FG	3FG	FT	O-D-R	PF	TP	A	TO	S	B
UC RIVERSIDE		6	0-1	0-0	0-0	0-0-0	1	0	0	0	1	0
at Brigham Young		11	1-4	1-4	0-0	0-0-0	0	3	1	0	1	0
ARIZONA STATE		4	1-1	0-0	0-0	0-0-0	0	2	0	1	0	0
UT ARLINGTON		12	1-3	1-2	0-0	0-2-2	0	3	0	0	0	0
vs. Georgetown		18	1-3	1-1	0-0	0-0-0	2	3	0	1	0	0
vs. Southern California		20	0-5	0-4	0-0	0-0-0	2	0	1	1	0	0
LONG BEACH STATE		21	4-9	2-7	2-2	0-2-2	1	12	1	1	1	0
at Michigan		14	3-8	2-6	0-0	0-2-2	2	8	0	1	1	0
CAL STATE FULLERTON		5	0-1	0-1	0-0	0-1-1	2	0	0	1	0	0
vs. Saint Mary's		8	1-4	0-0	0-0	0-2-2	1	2	0	0	0	0
UC SAN DIEGO		16	2-3	1-2	0-0	0-1-1	1	5	1	1	0	0
SAN DIEGO CHRISTIAN	Cance	eled										
at UNLV												
FRESNO STATE												
NEVADA												
at Wyoming												
at New Mexico												
UNLV												
BOISE STATE												
at Utah State												
NEW MEXICO												
at Colorado State												
at San Jose State												
AIR FORCE												
UTAH STATE												
at Fresno State												
at Boise State												_
SAN JOSE STATE												
COLORADO STATE												
at Nevada												

MISCELLANEOUS STATS/SDSU RECORD

2021-	22 Season		Career	
Category	Games	SDSU W/L	Games	SDSU W/L
Double-Figure Scoring	1	1-0	3	3-0
Led SDSU in Scoring	0	0-0	0	0-0
Led SDSU in Rebounding	0	0-0	0	0-0
Led SDSU in Assists	0	0-0	0	0-0
Multiple Three-Pointers	2	1-1	5	4-1
One Turnover or Less	11	8-3	18	14-4

Consecutive Games	Current	Long
Consecutive Games Played	12	12*
Scoring A Point	2	3
One Turnover or Less	12	12*
* - Denotes an active streak		

DINWIDDIE JR. CAREER STATISTICS

Year	G-GS	MinAvg.	FG-FGA	Pct.	3P-3PA	Pct.	FT-FTA	Pct.	OR	DR	Reb	Avg.	PF-D	AT	TO	BS	ST	Pts	Avg.
20-21	7-0	44-6.3	13-29	.448	10-22	.455	0-0	.000	1	1	2	0.3	1-0	3	1	0	2	36	5.1
21-22	11-0	135-12.3	14-42	.333	8-27	.296	2-2	1.000	0	10	10	0.9	12-0	4	7	0	4	38	3.5
TOTAL	18-0	179-9.9	27-71	.380	18-49	.367	2-2	1.000	1	11	12	0.7	13-0	7	8	0	6	74	4.1

Points Season Career

Rebounds Season Career

Assists Season Career

Field Goals Season Career

Field Goals Attempted Season Career

Three-Point Field Goals Season Career

Three-Point FG Attempted Season Career

Free Throws Season Career

Free Throws Attempted Season Career

<u>Steals</u> Season Career

Blocked Shots Season Career

<u>Minutes Played</u> Season Career



• DEMARSHAY JOHNSON JR.

FORWARD • 6-9 • 225 • FRESHMAN - HS Richmond, Calif. (Salesian College Prep)

<u>Quick Hits</u>

•

- A 2021 graduate of Salesian College Prep in Richmond, Calif.
- A three-star recruit according to Rivals and 247Sports, who also had him rated as the No. 27 center in the nation.
- In four seasons, he helped his team to a 101-12 record, including a 37-0 mark in Tri-County Athletic League (TCAL) play.
- The program won three TCAL championships and back-to-back (2017-18 & 2018-19) CIF North Coast Section Division III titles.
- As a sophomore earned honorable mention All-TCAL distinction as Salesian went 31-1, including 10-0 in league play.
 - As a junior (2019-20) Salesian posted a 25-7 record, were TCAL champions with a 10-0 mark, and reached the semifinals of the CIF North Coast Section Open Division playoffs.
- In each of his first three years, Salesian finished the season nationally ranked No. 16 (2017-18), No. 14 (2018-19) and No. 31 (2019-20) according to maxpreps.com.

2021-22 GAME-BY-GAME STATISTICS

Opponent	GS MP	FG	3FG	FT	O-D-R	PF	TP	A TO	s	B
UC RIVERSIDE	DNP									
at Brigham Young	DNP									
ARIZONA STATE	DNP									_
UT ARLINGTON	DNP									
vs. Georgetown	DND									
vs. Southern California	DND									
LONG BEACH STATE	DNP									_
at Michigan	DND									_
CAL STATE FULLERTON	DNP									
<u>vs. Saint Mary's</u>	DNP									
UC SAN DIEGO	DNP									
SAN DIEGO CHRISTIAN	Canceled									
at UNLV										
FRESNO STATE										
NEVADA										_
at Wyoming										
at New Mexico										
UNLV										_
BOISE STATE										
<u>at Utah State</u>										_
NEW MEXICO										
at Colorado State										_
at San Jose State										_
AIR FORCE										
UTAH STATE										_
at Fresno State										
at Boise State										
SAN JOSE STATE										
COLORADO STATE										
<u>at Nevada</u>										_

MISCELLANEOUS STATS/SAN DIEGO STATE RECORD

2021-	22 Season		Career	
Category	Games	SDSU W/L	Games	SDSU W/L
Double-Figure Scoring	0	0-0	0	0-0
15-Point Games	0	0-0	0	0-0
20-Point Games	0	0-0	0	0-0
Led SDSU in Scoring	0	0-0	0	0-0
Led SDSU in Rebounding	0	0-0	0	0-0
Led SDSU in Assists	0	0-0	0	0-0
Multiple Steals	0	0-0	0	0-0
One Turnover or Less	0	0-0	0	0-0

Avg.

0.0

Consecutive Games	Current	Long

Double-Figure Scoring	-	-
Consecutive Games Played	-	
Without Fouling Out	-	
With A Steal	-	
One Turnover or Less	-	
* - Denotes an active streak		

JOHNSON JR. CAREER STATISTICS Year G-GS Min.-Avg. FG-FGA Pct. 3P-3PA Pct. FT-FTA Pct. OR DR PF-D AT TO BS ST Pts Reb Avg. 0-0 0 21-22 0-0 0-0.0 0-0 .000 0 0 0.0 0 0 0 0 0 .000 0-0 .000 0-0

Points Season Career 6 vs. Wyoming (1/30/21)

, J.,

Rebounds Season

Career 2 at Air Force (1/24/21)

Assists Season Career

Field Goals

Season Career

er 2 vs. Wyoming (1/30/21) 2 at Air Force (1/24/21)

Field Goals Attempted

Season	3 vs. Long Beach State (11/30/21)
Career	3 vs. Long Beach State (11/30/21)
	3 at Air Force (1/24/21)

Three-Point Field Goals

Season Career

Three-Point FG Attempted

Season Career 2 vs. Long Beach State (11/30/21)

Free Throws

Season Career 2 vs. Wyoming (1/30/21)

Free Throws Attempted

ison	
reer	2 vs. Wyoming (1/30/21)
	2 at Air Force (1/24/21)

Steals

Sec Car

Season 1 vs. Long Beach State (11/30/21) 1 vs. Georgetown (11/25/21) Career 1 vs. Long Beach State (11/30/21) 1 vs. Georgetown (11/25/21) 1 vs. Georgetown (11/25/21)

Blocked Shots

Season Career

Minutes Played

Season		vs. Long Beach State (11/30/21)
Career	3:44	4 vs. St. Katherine (12/2/20)

14 • CADE ALGER

FORWARD • 6-9 • 190 • SOPHOMORE - SQ RIPON, CALIF. (RIPON CHRISTIAN HIGH/SEATTLE U)

2020-21 - Academic All-Mountain West

<u>Quick Hits</u>

 A non-scholarship player whose .833 field goal percentage (5-of-6), without minimums applied, was the highest on the squad in 2020-21.

Season Highlights

- Made his season debut vs. Georgetown (11/25) and picked up the first steal of his career.
- Played a season-best 2:53 vs. Long Beach State (11/30), where he matched his career-high with three shots.

As a Sophomore (2021-22 Season)

• Made his season debut vs. Georgetown (11/25) where he picked up the first steal of his career.

As a Redshirt Freshman (2020-21 Season)

- Made his collegiate debut vs. UC Irvine (11/27).
- Saw a season-high 3:44 of action vs. St. Katherine (12/2).
- Recorded his first collegiate points at Air Force (1/22).
- Scored four points and grabbed the first two rebounds of his career at Air Force (1/24).
- Went 2-of-2 from the floor & the line against Wyoming (1/30) to set a career-high w/ 6 pts.
- Scored in back-to-back games (at Air Force 1/22 & 1/24) for the first time in his college career.
- Five consecutive appearances (Jan. 22 at Air Force-to-Feb. 8 vs. San Jose State) are a career-high.

As a Freshman at Seattle U (2019-20 Season)

Utilized his redshirt season.

High School

- A graduate of Ripon (Calif.) Christian High School.
- As a senior averaged 18.0 points, 13.2 rebounds and 3.0 assists (according to MaxPreps.com) and finished his career with more than 1,000 points.
- Led his team to a 20-11 record, 10-2 in Trans Valley League (TVL) play, and a berth in the CIF state tournament in 2018-19 and a two-time first-team All-TVL selection.
- In his senior year (2018-19) was named a first-team Front Row Preps All-Region and CalHiSports. com All-State performer as well as D5 Scholar Athlete of the Year.
- As a junior, led the team to the CIF Sac-Joaquin Division 6 Section championship, was named Modesto Bee All-District Team and earned the CIF Sac-Joaquin Sportsmanship Award.

4	2021-22 (JAIM	יוע־ב	UAN	IL JIA	1131	IC.				
Opponent	GS MP	FG	3FG	FT	O-D-R	PF	TP	Α	TO	s	B
UC RIVERSIDE	DNP										
at Brigham Young	DNP										
ARIZONA STATE	DNP										
UT ARLINGTON	DNP										
vs. Georgetown	1	0-0	0-0	0-0	0-0-0	0	0	0	0	1	0
vs. Southern California	DNP										
LONG BEACH STATE	3	0-3	0-2	0-0	0-0-0	1	0	0	0	1	0
at Michigan	DNP										
CAL STATE FULLERTON	DNP										
vs. Saint Mary's	DNP										
UC SAN DIEGO	1	0-0	0-0	0-0	0-0-0	0	0	0	1	0	0
SAN DIEGO CHRISTIAN	Canceled										
at UNLV											
FRESNO STATE											
NEVADA											
at Wyoming											
at New Mexico											
UNLV											
BOISE STATE											
<u>at Utah State</u>											
NEW MEXICO											
at Colorado State											
at San Jose State											
AIR FORCE											
UTAH STATE											
at Fresno State											
at Boise State											
SAN JOSE STATE											
COLORADO STATE											
at Nevada											

MISCELLANEOUS STATS/SAN DIEGO STATE RECORD

)	2020-2	21 Season		Career	
	Category	Games	SDSU W/L	Games	SDSU W/L
	Double-Figure Scoring	0	0-0	0	0-0
	15-Point Games	0	0-0	0	0-0
	Led SDSU in Scoring	0	0-0	0	0-0
	Led SDSU in Rebounding	0	0-0	0	0-0
	Led SDSU in Assists	0	0-0	0	0-0
	Multiple Three-Pointers	0	0-0	0	0-0
	One Turnover or Less	3	3-0	11	10-1

Consecutive Games	Current	Long
Consecutive Games Played	1	5
Without Fouling Out	11	11*
Scoring A Point	-	2
At Least One Three-Pointer	-	
One Turnover or Less	11	11*
* - Denotes an active streak		

ALGER CAREER STATISTICS

Year	G-GS	MinAvg.	FG-FGA	Pct.	3P-3PA	Pct.	FT-FTA	Pct.	OR	DR	Reb	Avg.	PF-D	AT	TO	BS	ST	Pts	Avg.
20-21	8-0	17-2.1	5-6	.833	0-0	.000	3-5	.600	2	0	2	0.3	1-0	0	1	0	0	13	1.6
<u>21-22</u>	3-0	5-1.7	0-3	.000	0-2	.000	0-0	.000	0	0	0	0.0	1-0	0	1	0	2	0	0.0
TOTAL	11-0	22-2.0	5-9	.556	0-2	.000	3-5	.600	2	0	2	0.2	2-0	0	2	0	2	13	1.2



2021-22 GAME-RV-GAME STATISTICS

(AL-jer)

Points 1 -

Season 7 at Michigan (12/4/21) 7 vs. Long Beach State (11/30/21) 23 at Fordham (1/27/21)* Career

Rebounds

Season	6 vs. UC Riverside (11/9/21)
Career	6 vs. UC Riverside (11/9/21)
	6 vs. Rhode Island (2/27/21)*

Assists

2 vs. UC San Diego (12/22/21) Season 2 vs. Cal State Fullerton (12/8/21) Career 5 vs. Rhode Island (2/27/21)*

Field Goals

3 vs. UC San Diego (12/22/21) Season 2 vs. Long Beach State (11/30/21) Career 8 at Fordham (1/27/21)*

Field Goals Attempted

7 vs. Long Beach State (11/30/21) Season Career 15 at Fordham (1/27/21)*

Three-Point Field Goals

1 vs. Saint Mary's (12/17/21) Season 1 vs. Cal State Fullerton (12/8/21) 1 at Michigan (12/4/21) 1 vs. Long Beach State (11/30/21) Career 7 at Fordham (1/27/21)*

Three-Point FG Attempted

Season	3 vs. Long Beach State (11/30/21)
Career	11 at Fordham (1/27/21)*

Free Throws

4 vs. UC Riverside (11/9/21) Season Career 8 vs. Rhode Island (2/27/21)*

Free Throws Attempted

5 vs. UC Riverside (11/9/21) Season Career 9 vs. Rhode Island (2/27/21)*

Steals

Season 2 vs. UC San Diego (12/22/21) Career 3 vs. Richmond (3/4/21)*

Blocked Shots

2 vs. Long Beach State (11/30/21) Season Career 3 vs. Rhode Island (2/27/21)*

Minutes Played

18:19 vs. Long Beach State (11/30/21) Season 34 vs. Rhode Island (2/27/21)* Career

* - at Duquesne



Quick Hits

output as an Aztec.

steals and 2.2 assists.

an Aztec.

Has scored 28 of his 42 points on the season in the last five contests and is the best 5-game

Per 40 minutes played this season is averaging 15.1 points, 6.1 rebounds, 1.8 blocks and 1.4

Has appeared in the scoring column in 23 of his 26 career games, including nine of 11 games as

In eight career road games averages 8.1 points, 2.1 rebounds & 0.5 assists, steals and blocks

while shooting 23-of-58 (.397) from the field, 13-of-32 (.406) from beyond the arc and 6-of-9 (.667) from the line and established his career-high of 8 field goals at Fordham (1/27/21).

In 14 career games in which he has made at least one 3-pointer his team is 10-4, including 3-1

as an Aztec, and in those games he is shooting .537 from the bonus distance (29-of-54).

•

•

•

•

•

•

Trending

•

•

•

•

CHAD BAKER-MAZAR

GUARD • 6-7 • 190 • SOPHOMORE - TR SANTO DOMINGO, DOMINICAN REPUBLIC (SPIRE ACADEMY (OHIO)/DUQUESNE)

(MUH-zar-uh)

2021-22 GAME-BY-GAME STATISTICS

			2021-	22 U	JAMI	:- B X-	GAN	NE SIA	1121	S			
	One of 15 players nationally to average 15.6 points, 4.7 rebounds, 1.9 assists, 1.6 steals and	0	GS	MD	50	210	FT	O-D-R	DE	TD	A TO	ç	р
	1.4 blocks per 40 minutes played, 1-of-4 to return this season and the only underclassman in	Opponent UC RIVERSIDE	63	14	1-4	3FG 0-1	4-5	0-6-6	0	<u> </u>	<u>A IU</u>	<u> </u>	D
	the group.	at Brigham Young		7	1-5	0-2	0-0	0-1-1	2	2	0 1	0	0
	His 41.7 percent from the bonus distance last year was the second highest for a freshman in	ARIZONA STATE		11	1-4	0-1	2-2	1-1-2	1	4	0 0	1	1
	Duquesne history, led the team, and would have ranked No. 4 on SDSU's Division I freshman	UT ARLINGTON		10	0-3	0-1	2-2	0-0-0	2	2	1 1	0	1
		vs. Georgetown		6	0-1	0-0	0-0	0-1-1	0	0	0 0	0	0
	record book.	vs. Southern California		6	0-1	0-1	0-0	0-0-0	1	0	0 0	0	0
	One of two players in the nation last year to go at least 5-of-5 from distance, dish out at least	LONG BEACH STATE		18	2-7	1-3	2-2	0-2-2	0	_7_	1 1	1	2
	five assists and nab at least three steals in a game. Baker-Mazara did it against Rhode Island	<u>at Michigan</u>		8	2-4	1-2		0-1-1		_7	0 0	0	_0
	(1/20/21).	CAL STATE FULLERTON		13	2-5	1-2		0-3-3			2 1	0	_0_
		<u>vs. Saint Mary's</u> UC SAN DIEGO		10	<u>1-2</u> 3-6	<u>1-1</u> 0-1	0-0	<u>0-1-1</u> 0-0-0	2	3	00 20		
	Is believed to be the first Aztecs basketball player to hail from the Dominican Republic.	SAN DIEGO CHRISTIAN	Can	rceled	3-0	0-1	0-0	0-0-0		0	<u> </u>	<u> </u>	
		at UNLV	Cui	iceieu									—
Se	ason Highlights	FRESNO STATE											_
,	Made his Aztec debut vs. UC Riverside (11/9) where he equaled his career-best w/ 6 rebs.	NEVADA											_
	Against UT Arlington (11/20), picked up his first assist as an Aztec.	at Wyoming					-					-	_
		at New Mexico											_
	Recorded season-bests in points (7), 3-pointers (1), minutes (18) & blocks (2) vs. Long Beach	UNLV											
	State (11/30).	BOISE STATE											
	Matched his season bests w/7 points & one 3-pointer at Michigan (12/4).	<u>at Utah State</u>											_
	Set season-highs in FGs (3) & assists (2) vs. UC San Diego (12/22).	NEW MEXICO											
	Jei seusoirinigiis in 103 (J) & ussisis (Z) VS. OC Juli Diego (12/22).	at Colorado State											—
_		at San Jose State AIR FORCE											—
As	<u>a Freshman at Duquesne (2020-21 Season)</u>	UTAH STATE											
4-1	10 Rankings: 3rd in 3-point field goal percentage. 11th in blocked shots	at Fresno State											_
NC	AA Rankings: 268 in blocked shots per game	at Boise State											_
	in numings. 200 m stocked stors por game	SAN JOSE STATE											_
	ŀ	COLORADO STATE											_
	ending	at Nevada											_
	Has scored 28 of his 12 points on the sources in the last five contests and is the best 5 arms												

MISCELLANEOUS STATS/SAN DIEGO STATE & DUQUESNE RECORD

2021-	22 Season		Career	
Category	Games	SDSU W/L	Games	SDSU & DU W/L
Double-Figure Scoring	0	0-0	5	4-1
15-Point Games	0	0-0	4	4-0
Led SDSU in Scoring	0	0-0	3	3-0
Led SDSU in Rebounding	0	0-0	0	0-0
Led SDSU in Assists	0	0-0	1	1-0
Multiple Three-Pointers	0	0-0	6	4-2
One Turnover or Less	10	7-3	22	12-10

Consecutive Games	Current	Long
Consecutive Games Played	14	14*
Without Fouling Out	13	13*
Scoring A Point	5	17
At Least One Three-Pointer	-	4
One Turnover or Less	11	11*

BAKI	R-MA	ZARA CAR	REER STAT	TISTIC	S												* -	at Duques	ine
Year	G-GS	MinAvg.	FG-FGA	Pct.	3P-3PA	Pct.	FT-FTA	Pct.	OR	DR	Reb	Avg.	PF-D	AT	TO	BS	ST	Pts	Avg.
20-21*	15-13	366-24.4	46-105	.438	25-60	.417	26-32	.813	10	33	43	2.9	45-4	17	13	13	15	143	9.5
21-22	11-0	110-10.0	13-42	.310	4-15	.267	12-13	.923	1	16	17	1.5	10-0	6	4	5	4	42	3.8
ΤΟΤΛΙ	26-13	477-18 3	50-147	401	20-75	387	38-45	844	11	10	60	23	55-4	23	17	18	10	185	71

Points

Season Career 2 vs. San Jose State (2/8/21) 2 vs. Texas Southern (11/5/19)

Rebounds Seasor

1 vs. San Jose State (2/8/21) Career 1 vs. UC Irvine (11/27/20)

Assists

Season 1 vs. Wyoming (1/30/21) Career 1 at Air Force (1/22/21) 1 vs. St. Katherine (12/2/20) 1 vs. New Mexico (2/11/20) 1 vs. Cal Poly (12/28/19)

Field Goals

Season Career 1 vs. San Jose State (2/8/21) 1 vs. Wyoming (1/28/21) 1 vs. Texas Southern (11/5/19)

Field Goals Attempted

1 vs. Long Beach State (11/30/21) Season 1 vs. Georgetown (11/25/21) 2 vs. San Diego Christian (12/18/19) Career 2 vs. Texas Southern (11/5/19)

Three-Point Field Goals

Season

Career

Three-Point FG Attempted

Season	
Career	1 vs. San Diego Christian (12/18/19)

Free Throws

Season Career 1 vs. Cal Poly (12/28/19)

Free Throws Attempted

Season Career 2 vs. Cal Poly (12/28/19)

Steals Seas Care

on	
er	1 vs. San Jose State (2/8/21)
	1 vs. Wyoming (1/30/21)
	1 at Air Force (1/22/21)
	1 vs. Texas Southern (11/5/19)

Blocked Shots

Season Career

Minutes Played

2:53 vs. Long Beach State (11/30/21) Season 4 vs. San Diego Christian (12/18/19) Career



21 • JARED BARNETT

$GUARD \bullet 6-1 \bullet 145 \bullet JUNIOR - SQ$ PLAYA VISTA, CALIF. (WESTCHESTER HIGH)

2020-21 - Mountain West Scholar-Athlete, Academic All-Mountain West

A non-scholarship player who has appeared in 20 games in two-plus seasons as an Aztec.

Season Highlights

- Made his season debut vs. Georgetown (11/25) and attempted his first shot of the campaign.
- Played a season-best 2:53 vs. Long Beach State (11/30).

As a Junior (2021-22 Season)

• Made his season debut vs. Georgetown (11/25) where he attempted his first shot of the campaign.

As A Sophomore (2020-21 Season)

- Made his season debut vs. UC Irvine (11/27) and grabbed his first collegiate rebound. .
- In a season-high 3:44 vs. St. Katherine (12/2) picked up his first assist and attempted his first shot of the season.
- Scored vs. Wyoming (1/28) & vs. San Jose State (2/8).

As A Freshman (2019-20 Season)

- Made his collegiate debut vs. Texas Southern (11/5). ٠
- Bucket came vs. Texas Southern where he also picked up his steal.

High School

- A 2019 graduate of Westchester High School in Los Angeles, Calif.
- Earned second-team All-Western League honors as a senior after averaging 13.0 points, 6.0 assists and 3.0 rebounds per game.

MISCELLA	NEOUS STATS/SAN	DIEGO ST	ATE RECORI
<u></u>	2020-21 Season	CDCII W//I	Career

Category	Games	SDSU W/L	Games	SDSU W/L
Double-Figure Scoring	0	0-0	0	0-0
15-Point Games	0	0-0	0	0-0
Led SDSU in Scoring	0	0-0	0	0-0
Led SDSU in Rebounding	0	0-0	0	0-0
Led SDSU in Assists	0	0-0	0	0-0
Multiple Three-Pointers	0	0-0	0	0-0
One Turnover or Less	3	3-0	21	20-1

Consecutive Games	Current	Long
Consecutive Games Played	1	5
Without Fouling Out	21	21*
Scoring A Point	-	1
At Least One Three-Pointer	-	
One Turnover or Less	21	21*

BARNETT CAREER STATISTICS

Year	G-GS	MinAvg.	FG-FGA	Pct.	3P-3PA	Pct.	FT-FTA	Pct.	OR	DR	Reb	Avg.	PF-D	AT	TO	BS	ST	Pts	Avg.
19-20	10-0	16-1.6	1-6	.167	0-1	.000	1-2	.500	0	0	0	0.0	5-0	2	2	0	1	3	0.3
20-21	8-0	17-2.1	2-3	.667	0-0	.000	0-0	.000	0	2	2	0.3	1-0	4	3	0	3	4	0.5
21-22	3-0	6-2.0	0-2	.000	0-0	.000	0-0	.000	0	0	0	0.0	0-0	0	0	0	0	0	0.0
TOTAL	21-0	39-1.9	3-11	.273	0-1	.000	1-2	.500	0	2	2	0.1	6-0	6	5	0	4	7	0.3

2021-22 GAME-BY-GAME STATISTICS

Opponent	GS MP	FG	3FG	FT	O-D-R	PF	TP	A	TO	s	B
UC RIVERSIDE	DNP										
at Brigham Young	DNP										
ARIZONA STATE	DNP										
UT ARLINGTON	DNP										
vs. Georgetown	1	0-1	0-0	0-0	0-0-0	0	0	0	0	0	0
vs. Southern California	DNP										
LONG BEACH STATE	3	0-1	0-0	0-0	0-0-0	0	0	0	0	0	0
at Michigan	DNP										
CAL STATE FULLERTON	DNP										
vs. Saint Mary's	DNT										
UC SAN DIEGO	2	0-0	0-0	0-0	0-0-0	0	0	0	0	0	0
SAN DIEGO CHRISTIAN	Canceled										
at UNLV											
FRESNO STATE											
NEVADA											
at Wyoming											
at New Mexico											
UNLV											
BOISE STATE											
at Utah State											
NEW MEXICO											
at Colorado State											
at San Jose State											
AIR FORCE											
UTAH STATE											
at Fresno State											
at Boise State											
SAN JOSE STATE											
COLORADO STATE											
at Nevada											

Quick Hits

Points

- Season 8 vs. Georgetown (11/25/21) 25 at Pepperdine (1/25/20)* Career
- Rebounds

/30/21)
18)*

Assists

Season	
Career	2 vs. Pacific (1/16/20)*
	2 vs. Grambling (12/15/18)*

Field Goals

Season	4 vs. Georgetown (11/25/21)
Career	9 at Pepperdine (1/25/20)*
	9 vs. Maine (11/16/19)*

Field Goals Attempted

Season	7 vs. Georgetown (11/25/21)
Career	12 at Pepperdine (1/25/20)*

Three-Point Field Goals

Season Career 1 at San Francisco (2/27/20)* 1 at Pepperdine (1/25/20)* 1 vs. Pepperdine (2/1/18)*

Three-Point FG Attempted

Season	1 vs. UC Riverside (11/9/21)
Career	1 vs. UC Riverside (11/9/21)
	1 vs. Santa Clara (3/5/20)*
	1 at San Francisco (2/27/20)*
	1 at Pepperdine (1/25/20)*
	1 vs. Pepperdine (2/1/18)*
	1 at San Diego (1/18/18)*
	1 vs. Oklahoma (11/24/17)*
	1 vs. Walla Walla (11/14/17)*

Free Throws

Season	1 vs. Long Beach State (11/30/21)
	1 at Brigham Young (11/12/21)
	1 vs. UC Riverside (11/9/21)
Career	6 at Pepperdine (1/25/20)*
	6 at San Diego (2/21/19)*

Free Throws Attempted

Season	2 vs. Long Beach State (11/30/21)
	2 at Brigham Young (11/12/21)
	2 vs. UC Riverside (11/9/21)
Career	12 vs. Florida A&M (12/16/19)*

Steals

Season Career 4 vs. Ball State (12/25/19)*

Blocked Shots

Season	1 vs. UC San Diego (12/22/21)
	1 vs. Long Beach State (11/30/21)
	1 vs. UC Riverside (11/9/21)
Career	4 at Saint Mary's (1/30/20)*
	4 at Santa Clara (1/6/18)*

Minutes Played

Season	11:	9 vs. Georgetown (11/25/21)
Career	38 (ıt Santa Clara (1/6/18)*

* - at Portland

As A Freshman at Portland (2017-18 Season)

Made his collegiate debut vs. Portland State (11/11).

A transfer who is immediately available and has one year of eligibility remaining.

• Led the team with a .544 FG% and ranked No. 2 in offensive rebounds & blocks. • Ranked in the top-5 on the squad in steals, rebounds, points, FGA, FGM, FTM.

Reached double figure scoring eight times, including a season-high 19 points vs. Pepperdine (2/1).

In 4 career games against Mountain West opposition (2-2) is averaging 5.5 points (9-of-13 FG,

the first time in his collegiate career that he has missed consecutive games.

Did not play from Dec. 4 (at Michigan) to Dec. 17 (vs. Saint Mary's), a span of three games. It's

One of four active 6-9 or taller players who began their collegiate career in 2017-18 to have a career field goal percentage of at least .547, 3-point percentage of at least .375 and a minimum

Quick Hits

WCC Rankings: No. 13 in blocks

WCC Rankings: No. T-11 in blocks

.692) and 3.5 rebounds.

of 398 rebounds.

•

•

•

•

۰

•

Trending

22 • TAHIROU DIABATE

FORWARD \bullet 6-9 \bullet 225 \bullet SENIOR - TR BAMAKO, MALI (TEIKYO NAGAOKA HIGH (NIIGATA, JAPAN)/PORTLAND)

(tuh-HERO DEE-uh-BOT-aye)

2021-22 GAME-BY-GAME STATISTICS

	A number who is inimediately available and has one year of engineering remaining.											
	Opted out of the 2020-21 season.	Opponent	GS MP	FG	3FG	FT	O-D-R	PF	TP	A TO	<u>0 S</u>	B
	Has appeared in the scoring column in 92-of-99 career games & 66 of the last 69 games in which	UC RIVERSIDE	10		0-1	1-2	0-2-2	<u> </u>		0	0 0	1
	11 5 5 5	at Brigham Young	10		0-0		0-3-3	<u> </u>		0	0 0	0
	he has competed.	ARIZONA STATE	4	0-2	0-0	0-0	0-0-0			0	0 0	0
	Speaks five languages: Bambara (native language of Mali), English, French, Spanish and Japanese.	UT ARLINGTON	DNF									
		vs. Georgetown	11	4-7	0-0		2-1-3	_2_		0	10	0
	and the t	vs. Southern California	3	0-0	0-0		0-1-1	느		0	10	0
Se	<u>ason Highlights</u>	LONG BEACH STATE	10		0-0	1-2	2-2-4			0	0 0	1
	Made his Aztec debut vs. UC Riverside (11/9) with a block, two boards and one point.	at Michigan	IN.									
	Versus Georgetown (11/25), had his best outing as an Aztec with 8 pts (4-of-7 FG) & 3 rebs (2 on	CAL STATE FULLERTON	IN.									
		<u>vs. Saint Mary's</u>	DNF									
	the offensive glass) in 11 mins.	UC SAN DIEGO	5	1-1	0-0	0-0	1-0-1	0		0	0 0	1
	Grabbed a season-high four rebounds vs. Long Beach State (11/30).	SAN DIEGO CHRISTIAN	Canceleo									
		at UNLV										
_		FRESNO STATE										
As	<u>s A Senior at Portland (2020-21 Season)</u>	NEVADA										
	Did not compete.	at Wyoming										
		at New Mexico										
		UNLV										
As	s A Junior at Portland (2019-20 Season)	BOISE STATE										
W	CC Rankings: No. 7 in offensive rebounds, No. 8 in blocks, No. 17 in rebounds	<u>at Utah State</u>										
	A starter in all 31 games in which he appeared.	NEW MEXICO										
	o 11	at Colorado State										
	Shot .500+ in 23 games, including a streak of 15 games from: at San Jose State (11/10)-to-vs.	at San Jose State										
	San Francisco (1/4).	AIR FORCE										
	Led the team in offensive boards and ranked No. 2 in FG%, blocks, rebounds, defensive boards,	UTAH STATE										
		at Fresno State										
	FTA, FTM & FGM.	at Boise State										
		SAN JOSE STATE										
۸.	A Sophomore at Portland (2018-19 Season)	COLORADO STATE										
	A Sopnomore at Portiana (2010-19 Season)	at Nevada										

MISCELLANEOUS STATS/PORTLAND & SAN DIEGO STATE RECORD

2021-	22 Season		Career	
Category	Games	SDSU W/L	Games	SDSU & UP W/L
Double-Figure Scoring	0	0-0	26	7-19
15-Point Games	0	0-0	7	2-5
Led SDSU in Scoring	0	0-0	8	1-7
Led SDSU in Rebounding	0	0-0	20	4-16
Led SDSU in Assists	0	0-1	1	0-1
Multiple Three-Pointers	0	0-0	0	0-0
One Turnover or Less	7	6-2	56	23-33

Consecutive Games	Current	Long
Consecutive Games Played	1	74
Without Fouling Out	7	28
Scoring A Point	2	35
At Least One Three-Pointer	-	1
One Turnover or Less	6	8

* - Denotes an active stread

DIAB	AIE CA	KEEK SIA	IISTICS															* - at Po	rtland
Year	G-GS	MinAvg.	FG-FGA	Pct.	3P-3PA	Pct.	FT-FTA	Pct.	OR	DR	Reb	Avg.	PF-D	AT	TO	BS	ST	Pts	Avg.
17-18*	30-22	593-19.8	80-142	.563	1-4	.250	30-57	.526	43	82	125	4.2	73-2	4	34	24	19	191	6.4
18-19*	32-17	443-13.8	74-136	.544	0-0	.000	33-65	.508	32	70	102	3.2	85-2	4	45	24	17	181	5.7
19-20*	31-31	635-20.5	118-214	.551	2-3	.667	61-107	.570	55	102	157	5.1	93-5	13	62	25	19	299	9.6
<u>21-22</u>	7-0	52-7.4	6-16	.375	0-1	.000	3-6	.500	5	9	14	2.0	7-0	0	2	3	0	15	2.1
TOTAL	100-70	1.723-17.2	278-508	.547	3-8	.375	127-235	.540	135	263	398	4.0	258-9	21	143	76	55	686	6.9

FASON/CARFFR HIGHS

w	I	ш	

I UIII J	
Season	9 vs. UT Arlington (11/20/21)
Career	12 vs. San Jose State (2/8/21)
Rebound	ds
Season	4 vs. Cal State Fullerton (12/8/2
	4 vs. UT Arlington (11/20/21)
Career	8 vs. Catholic University (12/12/1
	,,,,,,,,,,,,,,,,,,,,,,,,,,,,,,,,,,,,,,,

Assists	
Season	1 vs. UC San Diego (12/22/21)
	1 vs. Cal State Fullerton (12/8/21)
	1 at Michigan (12/4/21)
	1 vs. Southern California (11/26/21)
	1 vs. UC Riverside (11/9/21)
Career	3 vs. UC Irvine (11/27/20)

ET LL O

TICIU O	Vui J
Season	2 vs. Cal State Fullerton (12/8/21)
	2 vs. UT Arlington (11/20/21)
Career	5 vs. Pepperdine (12/6/20)

Field Goals Attempted

5 vs. Cal State Fullerton (12/8/21) Season Career 7 at Utah State (1/16/21)

Three-Point Field Goals

1 vs. Saint Mary's (12/17/21) Season 1 vs. Cal State Fullerton (12/8/21) 1 vs. Arizona State (11/18/21) 1 vs. UC Riverside (11/9/21) Career 1 vs. Cal State Fullerton (12/8/21) 1 vs. Arizona State (11/18/21) 1 vs. UC Riverside (11/9/21) 1 vs. Boise State (2/25/21) 1 vs. San Jose State (2/10/21) 1 vs. Colorado State (1/4/21) 1 vs. Brigham Young (12/18/20) 1 vs. UC Irvine (11/27/20) 1 - seven times at Maryland

Three-Point FG Attempted

Season	3 vs. Cal State Fullerton (12/8/21)
	3 vs. Georgetown (11/25/21)
	3 vs. UC Riverside (11/9/21)
Career	3 vs. Cal State Fullerton (12/8/21)
	3 vs. Georgetown (11/25/21)
	3 vs. UC Riverside (11/9/21)
	3 vs. Boise State (2/25/21)
	3 at Utah State (1/14/21)
	3 vs. UC Irvine (11/27/20)

Free Throws

5 vs. UT Arlington (11/20/21) Season Career 8 vs. San Jose State (2/8/21)

Free Throws Attempted

6 vs. UT Arlington (11/20/21) Season Career 10 vs. San Jose State (2/8/21)

Steals

1 vs. Cal State Fullerton (12/8/21) Season 3 vs. Pepperdine (12/6/20) Career

Blocked Shots

3 vs. UC Riverside (11/9/21) Season 3 vs. UC Riverside (11/9/21) Career

Minutes Played

29:20 vs. Cal State Fullerton (12/8/21) Season 29:20 vs. Cal State Fullerton (12/8/21) Career *-at Maryland

23 • JOSHUA TOMAIĆ (toe-MY-itch)

FORWARD • 6-9 • 230 • SENIOR - 1L LANZAROTE, CANARY ISLANDS, SPAIN (CANARIAS ACADEMY/MARYLAND)

Opponen

2020-21 - Mountain West Scholar-Athlete, Academic All-Mountain West, Aztec Scholar-Athlete

Quick Hits

1)

7)*

- Is believed to be the first Canarian to compete for an NCAA collegiate basketball program. •
- Speaks Spanish, English, German and Croatian.
- Has a 7-1 wing span and can play with his back to the basket, step out and hit from long range as well as run the floor.
- In his first 28 games at SDSU had 128 pts. versus 83 total points in 62 appearances in his three seasons at Maryland and, through his first 24 games as an Aztec had more than doubled his highest single-season point total (57 pts as a freshman in 26 games).

Season Highlights

- Set a career-high with three blocks in the season opener vs. UC Riverside (11/9).
- At Brigham Young (11/12), grabbed a season-best three rebounds.
- Was 5-of-6 from the line, scored 9 points and grabbed 4 boards, all season-bests vs. UT Arlington (11/20).
- Logged a career-high 29:20 vs. Cal State Fullerton (12/8).
- Hit a 3-pointer in back-to-back agmes (Cal State Fullerton & vs. Saint Mary's), trailing only a three-game streak at Maryland from 1/11/18-to-1/18/18.

As a Senior (2020-21 Season)

- Made Aztec debut vs. No. 22/21 UCLA (11/25) & in 15 minutes grabbed 3 rebs, had one assist and one steal along with 9 pts.
- Set a career-best with 12 points vs. San Jose State (2/8), including going 8-of-10 from the line and equaled his season-high with 7 rebounds.
- .505 FG percentage ranked No. 2 on the team among those with at least double-digit FG attempts.

As a Junior at Maryland (2019-20 Season)

- Appeared in 16 games, all off the bench.
- Shot .727 (8-of-11) from the floor.
- Scored eight of his 18 points on the season (44.4 percent) in the final three games of the year.
- Played a key role in helping Maryland win a share of the 2020 Big Ten RS championship.

As A Sophomore at Maryland (2018-19 Season)

- Appeared in 21 games with one starting assignment, vs. Radford.
- Grabbed a season-high five boards vs. North Carolina A&T, which included a season-best two on the offensive glass.

As A Redshirt Freshman at Maryland (2017-18 Season)

- Appeared in 26 games with one start coming at Indiana.
- Totaled four games with five or more rebounds, including a career-best eight vs. Catholic University. In three games, vs. Catholic University, Iowa and Wisconsin, ripped down a season and career-high three offensive rebounds.

As A Freshman at Maryland (2016-17 Season)

- Utilized his redshirt season.
- Represented Spain in the 2017 FIBA Americas U19 Championships in Cairo, Egypt. •

Trending

•

•

•

- Has appeared in a career-high 41 consecutive games, dating back the last two games of his Maryland career in 2019-20.
- Is the only player on the roster to have competed in multiple NCAA tournaments (in 2018-19 at Maryland and 2020-21 with San Diego State).
- In games in which he has grabbed a minimum of 4 rebounds, his team is 17-4 & he is averaging 6.0 points on 44-of-69 shooting (.638) in those contests.
- In his last eight games against Power Conference teams, has a 6-2 record.

TOM	AIĆ CAI	REER STAT	ISTICS															* - at l	Maryland
Year	G-GS	MinAvg.	FG-FGA	Pct.	3P-3PA	Pct.	FT-FTA	Pct.	OR	DR	Reb	Avg.	PF-D	AT	TO	BS	ST	Pts	Avg.
17-18*	26-1	230-8.8	20-31	.645	7-15	.467	10-17	.588	17	30	47	1.8	21-0	8	10	6	0	57	2.2
18-19*	20-1	71-3.6	4-9	.444	0-1	.000	0-1	.000	5	11	16	0.8	10-0	0	5	3	0	8	0.4
19-20*	16-0	71-4.4	8-11	.727	0-2	.000	2-4	.500	4	4	8	0.5	12-0	0	0	1	0	18	1.1
20-21	28-1	443-15.8	49-97	.505	5-23	.217	25-36	.694	40	53	93	3.3	74-1	17	22	12	17	128	4.6
21-22	11-0	165-15.0	9-24	.375	4-14	.286	6-11	.545	9	11	20	1.8	12-0	5	8	7	2	28	2.5
TOTAL	101-3	981-9.7	90-172	.523	16-55	.291	43-69	.623	75	109	184	1.8	129-1	30	45	29	19	239	2.4

FG 3FG UC RIVERSIDE 18 1-3 1-3 1-2 0-1-1 at Brigham Young ARIZONA STATE 0-1 0-1 0-0 0-3-3 15 0 0

MP

2021-22 GAME-BY-GAME STATISTICS

FT O-D-R PF

TP

AKIZONA SIAIE		1-2	1-1	0-0	1-0-1		3	0		0	0
UT ARLINGTON	22	2-2	0-0	5-6	3-1-4	2	9	0	3	0	0
vs. Georgetown	10	0-3	0-3	0-0	0-1-1	0	0	0	0	0	1
vs. Southern California	8	0-3	0-1	0-0	0-0-0	1	0	1	0	0	0
LONG BEACH STATE	17	0-1	0-1	0-0	1-0-1	2	0	0	0	0	2
at Michigan	16	1-2	0-0	0-1	1-1-2	1	2	1	1	0	1
CAL STATE FULLERTON	29	2-5	1-3	0-2	2-2-4	1	5	1	1	1	0
vs. Saint Mary's	8	1-1	1-1	0-0	0-0-0	3	3	0	1	1	0
UC SAN DIEGO	12	1-1	0-0	0-0	1-2-3	0	2	1	0	0	0
SAN DIEGO CHRISTIAN	Canceled										
at UNLV											
FRESNO STATE											
NEVADA											
at Wyoming											
at New Mexico											
UNLV											_
BOISE STATE											_
at Utah State											_
NEW MEXICO											_
at Colorado State											
at San Jose State											
AIR FORCE											
UTAH STATE											
at Fresno State											
at Boise State											
SAN JOSE STATE											
COLORADO STATE						_		_			
at Nevada											_

MISCELLANEOUS STATS/MARYLAND & SAN DIEGO STATE RECORD

2021-	22 Season		Career	
Category	Games	SDSU W/L	Games	UM & SDSU W/L
Double-Figure Scoring	0	0-0	3	2-1
15+ Point Games	0	0-0	0	0-0
Led SDSU in Scoring	0	0-0	0	0-0
Led SDSU in Rebounding	0	0-0	3	3-0
Led SDSU in Assists	0	0-0	1	1-0
10+ Rebound Games	0	0-0	0	0-0

Consecutive Games	Current	Long
Consecutive Games Played	41	41*
Without Fouling Out	24	75
Scoring A Point	4	14
Double Figure Scoring	-	1
With At Least One Assist	1	4
Consecutive Starts	-	1
* Donotos an astivo stroak		

an active stre

Points

Season 19 vs. UC San Diego (12/22/21) Career 19 vs. UC San Diego (12/22/21)

D.

Season	13 vs. Saint Mary's (12/17/21)
Career	15 at Arizona State (12/10/20)

Assists

Season	2 vs. Cal State Fullerton (12/8/21)
	2 vs. Long Beach State (11/30/21)
	2 vs. UC Riverside (11/9/21)
Caroor	A vs. San José State (3/2/19)

Field Goals

9 vs. UC San Diego (12/22/21) Season Career 9 vs. UC San Diego (12/22/21)

Field Goals Attempted

Season	12 vs. UC San Diego (12/22/21)
Career	12 vs. UC San Diego (12/22/21)
	12 at Arizona State (12/10/20)

Three-Point Field Goals

1 vs. Arizona State (11/18/21) Season Career 1 vs. Arizona State (11/18/21)

Three-Point FG Attempted

1 at Michigan (12/4/21) 1 vs. Long Beach State (11/30/21) 1 vs. Arizona State (11/18/21) Career 2 at Arizona State (12/10/20)

Free Throws

6 at Brigham Young (11/12/21) Season Career 8 vs. Nevada (1/7/21)

Free Throws Attempted

12 at Brigham Young (11/12/21) Season Career 10 vs. Nevada (1/7/21)

Steals

2 vs. Saint Mary's (12/17/21) Season 2 vs. Cal State Fullerton (12/8/21) 2 vs. Long Beach State (11/30/21) Caree 3 vs. San Jose State (2/8/21) 3 at Utah State (1/14/21)

Blocked Shots

4 vs. Georgetown (11/25/21) Season 6 vs. Saint Mary's (12/22/20) Career

Minutes Played

31:41 vs. Cal State Fullerton (12/8/21) Season 32 vs. Utah State (2/9/19) Career

IN THE SDSU RECORD BOOK

- CAREER
- **Blocked Shots**
- No. 4 126
- FRESHMAN
- Blocked Shots No. 4 - 39
- Rebounds
- No. 8 187

MACNICALL CADEED CTATICTICS

MEN	<u>SAH (</u>	<u>AKEEK SIA</u>																	
Year	G-GS	MinAvg.	FG-FGA	Pct.	3P-3PA	Pct.	FT-FTA	Pct.	OR	DR	Reb	Avg.	PF-D	AT	TO	BS	ST	Pts	Avg.
18-19	34-20	642-18.9	72-133	.541	0-0	.000	46-65	.708	80	107	187	5.5	94-4	20	22	39	9	190	5.6
19-20	13-13	263-20.2	37-60	.617	0-0	.000	16-25	.640	27	62	89	6.8	30-0	4	14	22	10	90	6.9
20-21	28-27	600-21.4	88-152	.579	0-3	.000	51-85	.600	56	114	170	6.1	75-2	16	32	39	16	227	8.1
<u>21-22</u>	11-11	285-25.9	36-70	.514	1-3	.333	18-36	.500	27	64	91	8.3	25-0	8	21	26	9	91	8.3
TOTAL	86-71	1,791-20.8	233-415	.561	1-6	.167	131-211	.621	190	347	537	6.2	224-6	48	89	126	44	598	7.0



NATHAN MENSAH

FORWARD • 6-10 • 230 • SENIOR - 3L

LABADI, ACCRA, GHANA (FINDLEY PREP (NEV.))

2020-21 - Honorable Mention All-Mountain West, Mountain West All-Defensive Team, Dr. Jim Malik Academic Achievement Award, Aztec Scholar-Athlete

Opponent

UC RIVERSIDE

at Brigham Young

2019-20 - Aztec Scholar-Athlete; 2018-19 - Aztec Scholar-Athlete

Rankings (through the games of Dec. 28)

NCAA - No. 32 - Blocks per Game (2.4), No. 32 - Total Blocks (26), No. 62 - Rebounds per Game (8.3), No. 85 - Defensive Rebounds per Game (5.8), No. 106 - Total Rebounds (91), No. 149- Offensive Rebounds per Game (2.5)

MW - No. 1 - Blocks (2.36/g), No. 5 - Defensive Rebounds (5.82/g), No. 5 - Rebounds (8.3/g), No. 6 - Offensive Rebounds (2.45/q)

Quick Hits

- With 11 rebounds vs. Long Beach State (11/30) became the seventh player in the Dutcher/Fisher era (since the start of the 1999-00 season) to score 500 points, grab 500 rebounds and block 100 shots as an Aztec.
- Enters the UNLV game No. 4 on the program's career blocks list with 126 (No. 41 among active D1 players) and is one block from equaling Malcolm Thomas (2010-11) for No. 3 with 127.
- Against Long Beach State grabbed 11 rebounds without scoring a point. He is the only Aztec, since the start of the 1996-97 season, to grab double-digit rebounds in a game but not appear in the scoring column.

Season Highlights

- Scored eight points and led all rebounders with 10 boards in the season opener vs. UC Riverside (11/9).
- Led the team, and equaled his career-high with 18 points at Brigham Young (11/12).
- Was a rebound shy of a double double (10 pts, 9 rebs) vs. Arizona State (11/18). .
 - Blocked a season-high 3 shots vs. UT Arlington (11/20).
- In two games in the Paycom Wooden Legacy averaged 6.0 pts, 6.5 rebounds, 3.5 blocks & 1.0 steals in 25 mins per game and shot .455 from the floor.
- Had seven blocks in two games (50 minutes played) in the Paycom Wooden Legacy, an average of 5.6 blocks per 40 minutes played.
- Snatched a then season-best 11 rebounds vs. Long Beach State (11/30).
- Pulled down a season-high 13 boards vs. Saint Mary's (12/17).
- Set a career-best with 19 points vs. UC San Diego (12/22) where he sank a single-game high 9 FGs. •

As A Junior (2020-21 Season)

MW Rankings: 3rd in blocks, 9th in offensive rebounds, 9th in rebounds, 14th in defensive rebounds NCAA Rankings: 64th in blocks, 97th in blocks per game, 170th in rebounds, 251st in offensive rebounds per game, 314th in rebounds per game, 333rd in double doubles

 Was one of three players in Div. I to record at least 18 points, 13 rebounds and 6 blocks in a game (vs. Saint Mary's, 12/22) and among them had the best shooting .889 (8-of-9 FGs) & free throw percentage 1.000 (2-of-2).

As A Sophomore (2019-20 Season)

- Due to an injury, was limited to competition in the first 13 games of the season, all starts.
- Despite the limited number of games he played, his 22 blocks would have still ranked ninth in the MW and extrapolated out to 32 games, he would have led the league with 54 blocks.

As A Freshman (2018-19 Season)

<u>MW Rankings:</u> 5th in blocks, 10th in offensive rebounds, 16th in rebounds.

- Made his collegiate debut against Arkansas-Pine Bluff.
- 187 rebounds and a team-leading 39 blocks rank eighth and fourth, respectively, in SDSU's Division I freshman record book. •

Trending

- One of two players in the nation, who in 11 aames or less has blocked at least 26 shots, has a field agal percentage of at least 5.14, and arabbed at least 91 rebounds and if you add in one made 3-pointer, he is the only player in the nation to have those stats.
- Has at least one blocked shot (35 total) in 18 straight games, the longest of 3 double-digit streaks of his career & has at least one block in 21 of his last 22 contests.
- His 1.46 blocks per game for his career is the fourth highest among Aztecs who have at least 100 rejections in his career and is higher than San Diego State Hall of Fame inductee Michael Caae.
- Has recorded multiple blocks in each of the last eight games for a total of 22 swats in that time (2.75 blocks per contest).
- Has blocked multiple shots in a game 37 times and the Aztecs are 29-8 when he does so.
- In the last four games, is averaging 9.0 rebounds, 8.5 points, 2.5 blocks and 1.0 steals.

2021-22 GAME-BY-GAME STATISTICS FG 3FG FT O-D-R PF TP A TO 24 4-4 0-0 0-2 1-9-10 23 6-7 0-0 6-12 4-4-8 4 18 0 2 0

(MENSE-ah)

ARIZONA STATE	*	30	3-5	1-1	3-4	2-7-9	2	10	1	1	0	1
UT ARLINGTON	*	21	3-8	0-0	3-5	2-2-4	3	9	1	5	0	3
vs. Georgetown	*	23	1-5	0-0	2-2	2-4-6	2	4	0	2	1	4
<u>vs. Southern California</u>	*	27	4-6	0-0	0-3	1-6-7	2	8	0	0	1	3
LONG BEACH STATE	*	22	0-3	0-1	0-0	2-9-11	4	0	2	2	2	2
<u>at Michigan</u>	*	26	2-5	0-1	0-0	1-4-5	2	4	0	2	0	2
CAL STATE FULLERTON	*	32	2-5	0-0	2-4	5-4-9	1	6	2	4	2	3
vs. Saint Mary's	*	30	2-10	0-0	1-2	5-8-13	3	5	0	2	2	3
UC SAN DIEGO	*	26	9-12	0-0	1-2	2-7-9	1	19	0	0	0	2
SAN DIEGO CHRISTIAN	Can	celed										_
<u>at UNLV</u>												
FRESNO STATE												
NEVADA												
at Wyoming												
at New Mexico												_
UNLV												
BOISE STATE												
<u>at Utah State</u>												
NEW MEXICO												
at Colorado State												_
at San Jose State												
AIR FORCE												
UTAH STATE												
at Fresno State												
at Boise State												_
SAN JOSE STATE												
COLORADO STATE												
at Nevada												

MISCELLANEOUS STATS/SAN DIEGO STATE RECORD

2021-	22 Season		Career	
Category	Games	SDSU W/L	Games	SDSU W/L
Double-Figure Scoring	3	2-1	23	20-3
15-Point Games	2	1-1	7	6-1
Double-Doubles	0	0-0	5	5-0
10-Rebounding Games	3	3-0	12	12-0
Led SDSU in Scoring	2	1-1	5	3-2
Led SDSU in Rebounding	8	6-2	32	25-7
Led SDSU in Assists	1	1-0	1	1-0

3-1 44-16 One Turnover or Less 60

Consecutive Games	Current	Lond
Double-Figure Scoring	1	l
Double-Figure Rebounding	1	1
Consecutive Games Played	39	47
Without Fouling Out	12	22
Scoring A Point	4	33
One Turnover or Less	1	15
* Demotes an active stands		

POINTS	
Season	9 vs. Southern California (11/26/21)
	4 at Brigham Young (11/12/21)
Career	14 at Air Force (1/22/21)

Rebounds

6 vs. Southern California (11/26/21) Season Career 7 vs. UC Irvine (11/27/20)

ASSISTS	
Season	1 vs. Saint Mary's (12/17/21)
	1 at Brigham Young (11/12/21)
Career	3 vs. Pepperdine (12/6/20)
	3 at UNLV (3/14/19)
	3 at Utah State (2/26/19)
	3 at Colorado State (2/12/19)

Field Goals

4 vs. Southern California (11/26/21) Season Career 5 at Air Force (1/22/21)

Field Goals Attempted

Season	7 vs. Southern California (11/26/21)
Career	9 vs. UCLA (11/25/20)
	9 at Brigham Young (11/9/19)

Three-Point Field Goals

1 vs. Long Beach State (11/30/21) Season 1 vs. Southern California (11/26/21) 1 vs. Long Beach State (11/30/21) Career 1 vs. Southern California (11/26/21) 1 vs. Nevada (1/7/21) 1 vs. Pepperdine (12/6/20) 1 vs. UNLV (1/26/19) 1 vs. New Mexico (1/15/19) 1 vs. Brown (12/29/18)

Three-Point FG Attempted

Season	2 vs. Long Beach State (11/30/21)
Career	3 vs. Pepperdine (12/6/20)

Free Throw

Season	1 vs. UC San Diego (12/22/21)
	1 vs. Saint Mary's (12/17/21)
Career	4 at Air Force (1/22/21)
	4 vs. UC Irvine (11/27/20)
	4 vs. Brown (12/29/18)

Free Throws Attempted

Season	3 vs.	Georgetown (11/25/21)
Caroor	0.10	IIC Invine (11/27/20)

rvine (11/2//20)

Steals

2 vs. UC San Diego (12/22/21) Season 2 vs. Saint Mary's (12/17/21) 2 vs. Southern California (11/26/21) 2 at Brigham Young (11/12/21) 4 at Colorado State (2/12/19) Career

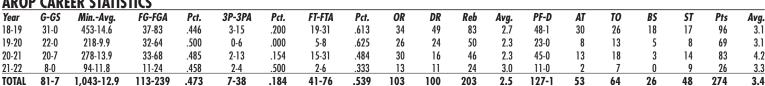
Blocked Shots

eason	
areer	2 vs. Nevada (1/9/20)
	2 vs. Utah State (3/7/20)
	2 at UNLV (3/14/19)
	2 at Utah State (2/26/19)
	2 vs. Air Force (1/30/19)
	2 vs. CSUN (1/1/19)

Minutes Played

20:48 vs. Southern California (11/26/21)
26 vs. Pepperdine (12/6/20)
26 at Utah State (2/26/19)
26 vs. Nevada (2/20/19)

AROP CAREER STATISTICS





Due to injury was limited to 22 games, all off the bench.

From the floor shot 50.0 percent (32-of-64).

Quick Hits

Season Highlights

As a Junior in 2020-21

•

.

•

• •

•

Trending

SDSU is 41-13.

eaual.

As a Freshman in 2018-19

•

FORWARD • 6-6 • 220 • SENIOR - 3L

(ah-GWUK ah-ROPE)

2021-22 GAME-BY-GAME STATISTICS

	Only Aztec in the last two years (2019-20 & 2020-21) to grab more offensive than defensive											
	rebounds (56 offensive, 40 defensive).	Opponent	GS MP	FG	3FG	FT	O-D-R	PF	TP	AT	10 S	ы в
		UC RIVERSIDE	DNP									
	Grabbed 56 offensive rebounds in 496 minutes in the last two seasons, an average of 4.5 offensive	at Brigham Young	13	2-2	0-0	0-0	1-2-3	3	4	1	0 2	<u>1 0</u>
	boards per 40 minutes played.	ARIZONA STATE	6	0-1	0-1	0-0	2-0-2	0	0	0	2 0) ()
	For his Aztec career, spanning 80 games, is the only player on the roster who has more offensive	UT ARLINGTON	DNP									
	rebounds than defensive boards (103 offensive, 100 defensive).	vs. Georgetown	14	2-3	0-0	0-3	2-1-3	0	4	0	11	I 0
		vs. Southern California	21	4-7	1-1	0-0	3-3-6	4	9		0 2	<u> </u>
	Named the 2016 Nebraska Gatorade Player of the Year after leading Omaha South Prep to a Class	LONG BEACH STATE	10	1-3	1-2	0-0	1-0-1	1	3			<u>) (</u>
	A state title and a 28-1 record as a junior in high school.	at Michigan	11	0-1	0-0	0-0	1-3-4	0	0	_0_	10) ()
		CAL STATE FULLERTON	INJ									
		<u>vs. Saint Mary's</u>	11	1-5	0-0	1-2	3-2-5	1	3	<u> </u>	2 2	<u>? 0</u>
e	ason Highlights	UC SAN DIEGO		1-2	0-0]-]	0-0-0	2	3		1 2	<u>20</u>
,	Made his season debut at Brigham Young (11/12) where he was 2-of-2 from the field (4 pts),	SAN DIEGO CHRISTIAN	Canceled									
	grabbed three boards, had two steals and an assist.	at UNLV										
		FRESNO STATE										
'	In the Paycom Wooden Legacy averaged 6.5 pts. 4.5 rebs. & 1.5 steals in 17.5 minutes & shot .600	NEVADA										
	from the floor, incl. his first 3-pointer in the last 15 appearances.	at Wyoming										
		at New Mexico UNLV										
	a Junior in 2020-21	BOISE STATE										
13		at Utah State										
•	Limited to 20 games, including earning his first seven career starts.	NEW MEXICO										
,	In 9-of-20 games, totaled more offensive than defensive boards, including a season and ca-	at Colorado State										
	reer-high five offensive boards vs. San Jose State (2/8).	at San Jose State										
		AIR FORCE										
•	For the second consecutive season grabbed more offensive (30) than defensive rebounds (16).	UTAH STATE										
•	Scored a career-high 14 points at Air Force (1/22) where he went 5-of-5 from the floor and 4-of-6	at Fresno State										
	from the line.	at Boise State										
		SAN JOSE STATE										
		COLORADO STATE										
ls	<u>a Sophomore in 2019-20</u>	at Nevada								-	-	
	Due in the terminant limited as 00 menues all effects beauty									-	-	

MISCELLANEOUS STATS/SAN DIEGO STATE RECORD

2021-	22 Season		Career	
Category	Games	SDSU W/L	Games	SDSU W/L
Double-Figure Scoring	0	0-0	4	3-1
15-Point Games	0	0-0	0	0-0
Led SDSU in Scoring	0	0-0	0	0-0
Led SDSU in Rebounding	0	0-0	2	1-1
Led SDSU in Assists	0	0-0	3	2-1
Multiple Steals	4	2-2	9	6-3
One Turnover or Less	6	4-2	63	46-17

	In his last four games played has gone 8-of-19 (.421) from the field, including 2-of-3 (.667)	Consecutive Games	Current	Long
	from the bonus distance, grabbed 19 rebounds, 10 on the offensive glass, and totaled five steals.	Consecutive Games Played	2	17
			78	78*
•	In 48-of-80 career games, his defensive boards are fewer than or equal to his offensive rebounds.	Scoring A Point	5	16

In 48-ot-80 career games, his detensive boards are tewer than or equal to his ottensive rebounds.	Scoring A Point	5	16
When he totals more offensive than defensive boards in a game (27 times), SDSU is 22-5 and in	One Turnover or Less	1	12
names where his offensive rehounds are greater than or equal his defensive numbers (54 times)			

OMAHA, NEB. (OMAHA SOUTH HIGH)

Only Aztec in the last two years (2019-20 & 2020-21) to grab more offensive than defensive

In 11-of-22 games he had either more offensive than defensive rebounds or the two stats were

In the final six games of the season went 12-of-17 (70.6 percent) from the floor with 12 rebounds, seven on the offensive glass, four blocks and three steals in 12.4 minutes per game.

Made his collegiate debut in the opener vs. Arkansas Pine-Bluff grabbing 2 boards in nine minutes.

games where his offensive rebounds are greater than or equal his defensive numbers (54 times)

Had 83 rebounds in just 453 minutes during the season (7.3 rebounds per 40 minutes).

The only Aztec to record more offensive rebounds (26) than defensive boards (24).

Had at least one offensive rebound in 10-of-11 games to finish the season.



GAME 1 San Diego State 66 UC Riverside 53

Nov. 9, 2021 | San Diego, Calif. Viejas Arena | Att: 11,729

SAN DIEGO — Matt Bradley led all scorers with 23 points and Trey Pulliam added 15 as the San Diego State men's basketball team defeated the UC Riverside Highlanders 66-53 to open the 2021-22 season on Tuesday night in Viejas Arena.

"Obviously, it's a very good Riverside team and we knew this would be a test,"Aztecs coach Brian Dutcher said. "We prepared hard for it. They were good, but our defense over the years has been good and it was good again tonight. We knew they had to make a lot of threes to beat us. They caught us in some help situations where they kicked it out. They're well coached and they're disciplined, and they play the right way. We had enough grit and toughness about us to be productive at both ends of the floor. I thought Trey Pulliam did a good job getting to his mid-range game and Matt Bradley attacked the paint well. We played downhill against them and we weren't just stuck on the perimeter. We were aggressive getting downhill to the basket and I thought that helped us."

Bradley's 23 points are the most for an Aztecs (1-0) in his debut since Jerome Habel scored 23 against California on Nov. 18, 2006. Bradley has scored in double figures in 14 straight games.

San Diego State's win over UC Riverside (0-1) was its 12th in as many tries and is the second longest active winning streak for the program against any opponent. It is also the 16th straight victory against an in-state opponent, the 20th straight against a Big West foe and the ninth consecutive season opening win.

The lead changed five times in the first 13 minutes, but a layup by Keshad Johnson with 6:55 to go in the half gave San Diego State a 22-20 lead, one it would not relinquish. The Aztecs used a 10-0 run late in the half to build a double-digit lead and took a 40-30 advantage into halftime.

UC Riverside got the lead down to four points three times in the second half before the Aztecs put the game away and won by 13.

Pulliam reached double figure scoring for the fifth time in the last six games and Nathan Mensah added eight points, 10 rebounds and a pair of blocks. He has 102 blocks in his career and is now tied with Billy White for No. 8 on the program's career blocked shots list.

San Diego State next travels to Brigham Young for a Friday matchup with the Cougars in Provo. The tip is scheduled for 7 p.m. MT.

UC Riversi	de	FG	3FG	FT	R	F	TP	Α	TO	S	B	MP
Moorman II	*	4-11	1-6	0-1	5	4	9	2	1	2	0	33
McRae	*	6-10	0-0	1-1	4	2	13	1	1	0	0	26
Pullin	*	3-8	1-3	2-2	5	2	9	4	5	0	0	37
Cameron	*	1-7	0-4	2-2	4	4	4	1	3	1	0	33
Pickett	*	2-3	2-2	1-2	4	4	7	1	1	2	0	36
Mading		1-3	1-3	0-0	0	0	3	0	1	0	0	6
Tattersall		1-4	1-4	1-1	1	2	4	1	1	1	0	12
Martinez		2-5	0-0	0-0	3	2	4	0	2	0	0	14
Elkaz		0-0	0-0	0-0	0	1	0	0	0	0	0	3
TEAM				0					0			
Totals 20-5	51	6-22	7-9	26	21	53	12	15	6	0	0	200
	51	6-22	7-9	26	21	53	12	15	6	0	0	200
			7-9 3FG	26 FT	21 R	53 F	12 TP	15 A	6 TO	0 S	0 B	200 MP
Totals 20-5									-	-	-	
Totals 20-5 San Diego	Sta	te FG	3FG	FT	R	F	TP	A	TO	s	В	MP
Totals 20-5 San Diego Johnson	Sta *	te FG 2-4	3FG 0-1	FT 0-3	R 2	F	TP 4	A 0	TO 2	S	B	<u>MP</u> 18
Totals 20-5 San Diego Johnson Mensah	Sta *	te FG 2-4 4-4	3FG 0-1 0-0	FT 0-3 0-2	R 2 10	F 2	TP 4	A 0 2	TO 2	S	B 0 2	<u>MP</u> 18 24
Totals 20-5 San Diego Johnson Mensah Seiko	Sta * *	te FG 2-4 4-4 0-2	3FG 0-1 0-0 0-2	FT 0-3 0-2 0-0	R 2 10 4	F 2 1	TP 4 8 0	A 0 2 1	TO 2 1	S 1 1 0	B 0 2 0	MP 18 24 29
San Diego Johnson Mensah Seiko Bradley	Sta * *	te FG 2-4 4-4 0-2 8-13	3FG 0-1 0-0 0-2 0-0	FT 0-3 0-2 0-0 7-9	R 2 10 4 2	F 2 1 1	TP 4 8 0 23	A 0 2 1	TO 2 1 3	S 1 1 0	B 0 2 0 1	MP 18 24 29 33
Totals 20-5 San Diego Johnson Mensah Seiko Bradley Pulliam	Sta * *	te FG 2-4 4-4 0-2 8-13 7-16	3FG 0-1 0-0 0-2 0-0 1-3	FT 0-3 0-2 0-0 7-9 0-0	R 2 10 4 2 4	F 2 1 1 3	TP 4 8 0 23 15	A 0 2 1 1 1	TO 2 1 1 3 2	S 1 0 1 0	B 0 2 0 1 0	MP 18 24 29 33 31
Totals 20-5 San Diego Johnson Mensah Seiko Bradley Pulliam Tomaic	Sta * *	te FG 2-4 4-4 0-2 8-13 7-16 1-3	3FG 0-1 0-0 0-2 0-0 1-3 1-3	FT 0-3 0-2 0-0 7-9 0-0 1-2	R 2 10 4 2 4 1	F 2 1 1 1 3	TP 4 8 0 23 15 4	A 0 2 1 1 1 1	TO 2 1 1 3 2 1	S 1 0 1 0 0	B 0 2 0 1 0 3	MP 18 24 29 33 31 18
Totals 20-5 San Diego Johnson Mensah Seiko Bradley Pulliam Tomaic Butler	<u>Sta</u> * * *	te FG 2-4 4-4 0-2 8-13 7-16 1-3 0-1	3FG 0-1 0-0 0-2 0-0 1-3 1-3 1-3 0-0	FT 0-3 0-2 0-0 7-9 0-0 1-2 5-6	R 2 10 4 2 4 1	F 2 1 1 3 1 3	TP 4 8 0 23 15 4 5	A 0 2 1 1 1 1 1 1	TO 2 1 1 3 2 1 2	S 1 1 0 1 0 0 0	B 0 2 0 1 0 3 0	MP 18 24 29 33 31 18 16
Totals 20-5 San Diego Johnson Mensah Seiko Bradley Pulliam Tomaic Butler Diabate	<u>Sta</u> * * *	te FG 2-4 4-4 0-2 8-13 7-16 1-3 0-1 0-1	3FG 0-1 0-0 0-2 0-0 1-3 1-3 1-3 0-0 0-1	FT 0-3 0-2 0-0 7-9 0-0 1-2 5-6 1-2	R 2 10 4 2 4 1 1 2	F 2 1 1 3 1 3 1	TP 4 8 0 23 15 4 5 1	A 0 2 1 1 1 1 1 1 0	TO 2 1 1 3 2 1 2 1 2 0	S 1 0 1 0 0 0 0 0	B 0 2 0 1 0 3 0	MP 18 24 29 33 31 18 16 10
Totals 20-5 San Diego Johnson Mensah Seiko Bradley Pulliam Tomaic Butler Diabate Baker-Mazai	<u>Sta</u> * * *	te FG 2-4 4-4 0-2 8-13 7-16 1-3 0-1 0-1 1-4	3FG 0-1 0-0 0-2 0-0 1-3 1-3 1-3 0-0 0-1 0-1	FT 0-3 0-2 0-0 7-9 0-0 1-2 5-6 1-2 4-5	R 2 10 4 2 4 1 1 2 6	F 2 1 1 3 1 3 1 0	TP 4 8 0 23 15 4 5 1 6	A 0 2 1 1 1 1 1 1 0 0	TO 2 1 3 2 1 2 1 2 0 0	S 1 0 1 0 0 0 0 0 0 0	B 0 2 0 1 0 3 0 1 1	MP 18 24 29 33 31 18 16 10 14

Halftime: San Diego State 40, UC Riverside 30. FG%: San Diego State 46.9, UC Riverside 39.2. 3FG%: UC Riverside 27.3, San Diego State 18.2. FT%: UC Riverside 77.8, San Diego State 62.1. Officials: Tony Padilla, James Ford, Johnny Harrington. Technicals: none.



Y

<u>GAME 2</u> Brigham Young 66 San Diego State 60

Nov. 12, 2021 | Provo, Utah Marriott Center | Att.: 16,470

PROVO, Utah -- Aztec senior Nathan Mensah tied a career-high with 18 points and eight rebounds and classmate Trey Pulliam added 12 points and four assists but it was not enough as Brigham Young defeated San Diego State 66-60 on Friday evening.

"Well, obviously this is a major road game played in second game of the year," Aztec head coach Brian Dutcher said. "And I knew we weren't playing up to what we're going to be down this down the road, but I thought we competed hard enough to keep ourselves in the game and give ourselves a chance to win. We have to execute better at times. But I liked our grit. I liked our fight, like the way we got on the ball after loose balls, got on the floor, dove after it, and competed at a high level. Obviously, the keys of the game were trying to contain Barcello. He made the big basket at the end and to keep Lohner off the glass and he had the big tip and at the end. So we worked hard all game to prevent those things, but at the end those are the two players that made the plays that kind of sealed the victory for them."

In a closely contested game in which neither team led by more than six points, sophomore Keith Dinwiddie Jr. connected on a three-point field goal to give the Aztecs a 54-53 lead with 6:19 to play. It was San Diego State's final lead of th evening.

Brigham Young responded with an 8-2 run. Alex Barcello, who scored a team-high 17 points, scored six points during that spurt that put the Cougars up 61-56.

The Aztecs cut the deficit to three points on two occasions but was unable to draw any closer.

NATHAN CAN'T MISS

As previously mentioned, Nathan Mensah tied a career-high with 18 points on the strength of 6-of-7 shooting from the field. The senior is now 10-for-11 from the floor in his two games this season. He went 4-for-4 from the field in the season opener against UC Riverside.

DEFENSE RULES

San Diego State limited Brigham Young to 38.6 percent field goal shooting. It marked just the second time in the last 43 games (41-2) that the Aztecs have lost when limiting the opposition to 40 percent or less from the field.

San Diego	Stat	e FG	3FG	FT	R	F	TP	Α	TO	S	В	MP
Johnson	*	1-4	0-1	1-2	6	1	3	0	3	0	0	19
Mensah	*	6-7	0-0	6-12	8	4	18	0	2	0	1	23
Seiko	*	2-7	1-5	0-0	3	1	5	1	0	1	0	30
Bradley	*	4-11	0-2	0-0	3	3	8	2	2	0	0	23
Pulliam	*	5-14	1-6	1-2	3	3	12	4	0	0	0	36
Butler		2-5	0-1	0-1	1	5	4	0	2	2	0	13
Baker-Maza	ra	1-5	0-2	0-0	1	2	2	0	1	0	0	7
Tomaic		0-1	0-1	0-0	3	0	0	0	0	0	0	15
Diabate		0-1	0-0	1-2	3	1	1	0	0	0	0	10
Arop		2-2	0-0	0-0	3	3	4	1	0	2	0	12
Dinwiddie Ji		1-4	1-4	0-0	0	0	3	1	0	1	0	11
TEAM					4				1			
Totals	2	24-61	3-22	9-19	38	23	60	9	11	6	1	200
Brigham Y	ounq	FG	3FG	FT	R	F	TP	Α	TO	s	В	MP
<u>Brigham Y</u> George	oung *	FG 1-3	3FG 0-1	FT 2-4	R 3	F	TP 4	A	TO	S 0	B 2	<u>MP</u> 17
<mark>Brigham Y</mark> George Lohner												
George Lohner	*	1-3	0-1	2-4	3	1	4	1	1	0	2	17
George Lohner Baxter	*	1-3 3-12	0-1 0-4	2-4 1-2	3	1	4	1 0	1	0	2	17
George	* * *	1-3 3-12 3-4	0-1 0-4 0-0	2-4 1-2 0-0	3 8 4	1 4 2	4 7 6	1 0 1	1 2 0	0 0 0	2 0 1	17 31 10
George Lohner Baxter Lucas Barcello	* * *	1-3 3-12 3-4 2-12	0-1 0-4 0-0 1-3	2-4 1-2 0-0 8-8	3 8 4 3	1 4 2 1	4 7 6 13	1 0 1 5	1 2 0 1	0 0 0 0 0	2 0 1 0	17 31 10 32
George Lohner Baxter Lucas Barcello Knight	* * *	1-3 3-12 3-4 2-12 6-10	0-1 0-4 0-0 1-3 3-5	2-4 1-2 0-0 8-8 2-2	3 8 4 3 2	1 4 2 1 1	4 7 6 13 17	1 0 1 5 3	1 2 0 1 3	0 0 0 0 1	2 0 1 0 0	17 31 10 32 34
George Lohner Baxter Lucas	* * *	1-3 3-12 3-4 2-12 6-10 3-7	0-1 0-4 0-0 1-3 3-5 0-2	2-4 1-2 0-0 8-8 2-2 2-4	3 8 4 3 2 6	1 4 2 1 1 1	4 7 6 13 17 8	1 0 1 5 3 0	1 2 0 1 3 1	0 0 0 1 0	2 0 1 0 0 0	17 31 10 32 34 24
George Lohner Baxter Lucas Barcello Knight Traore Knell	* * *	1-3 3-12 3-4 2-12 6-10 3-7 4-6	0-1 0-4 0-0 1-3 3-5 0-2 0-0	2-4 1-2 0-0 8-8 2-2 2-4 1-1	3 8 4 3 2 6 8	1 4 2 1 1 1 3	4 7 6 13 17 8 9	1 0 1 5 3 0 2	1 2 0 1 3 1 0	0 0 0 1 0 0	2 0 1 0 0 1 0	17 31 10 32 34 24 27 14 7
George Lohner Baxter Lucas Barcello Knight Traore	* * *	1-3 3-12 3-4 2-12 6-10 3-7 4-6 0-3	0-1 0-4 0-0 1-3 3-5 0-2 0-0 0-0 0-3	2-4 1-2 0-0 8-8 2-2 2-4 1-1 0-0	3 8 4 3 2 6 8 8 2	1 4 2 1 1 1 3 3	4 7 6 13 17 8 9 0	1 0 1 5 3 0 2 0	1 2 0 1 3 1 0 1	0 0 0 1 0 0 0	2 0 1 0 0 1 0 0 0	17 31 10 32 34 24 27 14
George Lohner Baxter Lucas Barcello Knight Traore Knell Johnson	* * *	1-3 3-12 3-4 2-12 6-10 3-7 4-6 0-3 0-0	0-1 0-4 0-0 1-3 3-5 0-2 0-0 0-3 0-0	2-4 1-2 0-0 8-8 2-2 2-4 1-1 0-0 2-2	3 8 4 3 2 6 8 8 2 0	1 4 2 1 1 1 3 3 1	4 7 6 13 17 8 9 9 0 2	1 0 1 5 3 0 2 0 0 0	1 2 0 1 3 1 0 1 1	0 0 0 1 0 0 0 0	2 0 1 0 0 1 0 0 0 0 0	17 31 10 32 34 24 27 14 7

Halftime: Brigham Young 32, San Diego State 30. FG%: San Diego State 39.3, Brigham Young 38.6. 3FG%: Brigham Young 22.2, San Diego State 13.6. FT%: Brigham Young 78.3, San Diego State 47.4. Officials: David Hall, Eric Curry, Larry Spaulding. Technicals: none.



GAME 3 San Diego State 65 Arizona State 63

Nov. 18, 2021 | San Diego, Calif. Viejas Arena | Att.: 12,414

SAN DIEGO — Trey Pulliam made a go-ahead floater in the lane with 1:05 left and San Diego State held off Arizona State 65-63 Thursday night.

"All right. Good game. That's my statement," Aztec head coach Brian Dutcher said. "No, no, it was a hard-fought game. You know, I don't know if either team played up to what the coaches think their potential is, but both teams played hard and they competed at a high level. Sometimes that's enough and it was tonight. We competed and fought and toughed out a win. So we have lessons to learn, we'll get better, but it's an exciting way in front of a fantastic crowd. I forget what this crowd is like when you miss it for a whole year and then to get into the building and have this kind of Aztec support, I don't think anyone in the country has it like this. It was fantastic. You think the back-toback games, we had at BYU 20,000 and 12,000 plus here tonight. That's the kind of atmosphere any kid dreams to play in front of and you know, our team had it backto-back games."

Lamont Butler scored 14 points for SDSU (2-1), which beat the Sun Devils (2-2) for the second straight year. Matt Bradley scored 12 and Keshad Johnson and Nathan Mensah had 10 each for the Aztecs.

Pulliam's floater gave the Aztecs a 64-63 lead.

ASU missed three 3-pointers in the final 16 seconds, including a desperation shot by Jamiya Neal with three seconds left, after Bradley made one of two free throws.

Marreon Jackson scored 16 and Kimani Lawrence had 14 points and 12 rebounds for ASU.

Arizona State took a 39-30 lead early in the second half before SDSU used a 12-0 run to take the lead. Butler and Adam Seiko had 3-pointers and Mensah a slam dunk after rebounding a missed free throw by Butler.

ASU worked the lead back to four before SDSU came back on 3-pointers by Butler and Seiko. ASU's last lead was 63-61 on Jackson's jumper with 1:43 left.

Both teams shot poorly. SDSU shot 39.2% while ASU shot 37.3%. ASU made only 6 of 28 3-pointers (21.4%) while SDSU made 6 of 21 (28.6%).

ASU led 30-28 at halftime.

Arizona Sta	te FG	3FG	FT	R	F	TP	A	TO	S	B	MP
Graham	* 3-8	0-2	0-4	4	4	6	1	2	0	2	26
Lawrence	7-10	0-0	0-0	12	2	14	3	2	0	1	33
Horne	* <u>3-8</u>	1-5	2-2	1	4	9	0	2	0	0	25
<u>Muhammad</u>	[*] 2-8	2-5	3-3	1	2	9	0	0	2	0	30
Jackson	D-10	2-12	4-5	7	1	16	7	2	3	0	35
<u>Heath</u>	1-5	1-3	2-2	1	2	5	0	2	1	0	14
<u>Gaffney</u>	0-0	0-0	0-0	1	4	0	1	1	2	1	19
Neal	1-2	0-1	2-2	1	1	4	1	0	0	0	17
Boakye	0-0	0-0	0-0	1	0	0	0	0	0	0	2
TEAM				2				0			
Totals	22-59	6-28	13-18	31	20	63	13	11	8	4	200
<u>San Diego S</u>	tate FG	3FG	FT	R	F	TP	Α	TO	S	B	MP
Johnson	4-6	0-2	2-2	3	3	10	2	1	1	1	23
Mensah	3-3	1-1	3-4	9	2	10	1	1	0	1	30
Bradley	3-11	0-4	6-10	8	3	12	1	1	2	0	30
Pulliam	1-5	0-1	2-4	6	3	4	4	1	1	0	31
Butler	4-10	2-6	4-6	3	2	14	3	3	2	0	29
<u>Seiko</u>	2-4	2-4	0-0	1	1	6	0	0	1	0	22
Tomaic	1-2	1-1	0-0	1	1	3	0	1	0	0	11
<u>Baker-Mazara</u>	1-4	0-1	2-2	2	1	4	0	0	1	1	11
Diabate	0-2	0-0	0-0	0	0	0	0	0	0	0	4
	01										
<u>Dinwiddie Jr.</u>	1-1	0-0	0-0	0	0	2	0	1	0	0	3
<u>Dinwiddie Jr.</u> Arop			0-0 0-0	0 2	<u>0</u> 0	<u>2</u> 0	0	1	0	0	<u>3</u>
	1.1	0-0									

Halftime: Arizona State 30, San Diego State 28. FG%: San Diego State 39.2, Arizona State 37.3. 3FG%: San Diego State 28.6, Arizona State 21.4. FT%: Arizona State 72.2, San Diego State 67.9. Officials: Randy McCall, Chris Rastatter, Mike Reed. Technicals: Bradley (San Diego State).



GAME 4 San Diego State 68 UT Arlington 62

Nov. 20, 2021 | San Diego, Calif. Viejas Arena | Att.: 11,903

SAN DIEGO -- Senior Matt Bradley had 15 points and six rebounds and senior Trey Pulliam added 11 points as San Diego State defeated UT Arlington, 68-62, at Viejas Arena on Saturday night.

"We did everything we had to do to try to get them ready to play tonight," Aztec head coach Brian Dutcher said. "It's the first time in a long time where we've actually played live (at shootaround), because I didn't think they were engaged enough and mentally ready to play and that's on me. That's my job as the head coach. One of my job's is to get them ready to play and the other is to put them in a position to win and I have to do a better job of both. I always say it's better to learn in a win rather than a defeat, and that's what we did. We have a lot of lessons to learn."

The Aztecs (3-1) connected on 30-of-34 free throw attempts in the contest. The 30 makes were the most since March 1, 2006 and the 88.2 percent from the line on at least 30 attempts was its highest in the last 26 seasons.

The Mavs (1-4) kept the game close throughout, with San Diego State never building an advantage greater than 10 points.

The game was tied at 46 with 8:38 to play, when the Aztecs went on a 9-0 run. Nathan Mensah and Bradley combined for three free throws and Lamont Butler followed with a three-pointer in transition and Bradley capped the run with a trey of his own.

"We've just got to pay respects to Texas Arlington," senior guard Matt Bradley said. "They came in here and really battled. It was a battle from the start to the end and, I think it took certain plays for us to wake up. They were crashing the glass hard, something we've been working on throughout the season. And I think we've just got to continue to keep our mental (state) right, and just get better every day."

For the fourth game this season, San Diego State held its opponent to under 70 points, and less than 40 percent shooting from the floor. The Aztecs are 65-5 in the Dutcher era (since the start of the 2017-18 season) when they limit the opponents to less than 40 percent shooting and are 31-8 when they hold an opponent to between 60-69 points.

THE NOTE

San Diego State is now 35-1 the last 36 times it has attempted more free throws than its opponent.

UT Arling	ton	FG	3FG	FT	R	F	TP	A	TO	s	В	MP
Ehioqu	*	0-3	0-0	0-0	1	4	0	0	1	0	4	20
Young Jr.	*	0-6	0-1	0-0	10	0	0	3	1	2	0	26
Levi	*	2-8	0-0	1-4	4	2	5	4	2	2	0	32
Azore	*	5-16	0-2	5-7	2	5	15	0	4	1	0	37
Castro	*	7-15	3-7	0-0	5	1	17	2	3	1	1	35
Wilson		2-2	0-0	0-0	2	5	4	0	1	0	0	12
Hoiberg		3-6	2-3	0-0	2	2	8	1	0	0	0	19
Elame		5-8	0-1	1-2	3	4	11	0	1	0	0	11
Rojas		1-1	0-0	0-0	0	3	2	0	0	0	0	8
TEAM					5				0			
Totals		25-65	5-14	7-13	34	26	62	10	13	56	5	200
<u>San Diego</u>	sto	ite FG	3FG	FT	R	F	TP	A	TO	s	B	MP
<u>San Diego</u> Johnson	sto *	<u>ite FG</u> 2-4	3FG 0-0	FT 4-4	R 7	F 2	<u>TP</u> 8	A 3	TO 0	S 0	B 1	<u>MP</u> 25
<u>Johnson</u> Mensah	*					2		3 1	0 5			25 21
Johnson	*	2-4	0-0	4-4	7	2	8	3	0	0	1	25
<u>Johnson</u> Mensah	*	2-4 3-8	0-0 0-0	4-4 3-5	7	2	8 9	3 1	0 5	0	1	25 21
Johnson Mensah Bradley Pulliam Butler	* * *	2-4 3-8 3-9	0-0 0-0 2-5	4-4 3-5 7-7	7 4 6	2 3 3	8 9 15	3 1 3	0 5 2	0 0 0	1 3 0	25 21 33
Johnson Mensah Bradley Pulliam	* * * *	2-4 3-8 3-9 2-6	0-0 0-0 2-5 2-2	4-4 3-5 7-7 5-5	7 4 6	2 3 3 4	8 9 15 11	3 1 3 2	0 5 2 1	0 0 0 1	1 3 0 0	25 21 33 31
Johnson Mensah Bradley Pulliam Butler	* * * *	2-4 3-8 3-9 2-6 3-7	0-0 0-0 2-5 2-2 1-2	4-4 3-5 7-7 5-5 2-3	7 4 6 1 4	2 3 3 4 2	8 9 15 11 9	3 1 3 2 3	0 5 2 1 5	0 0 0 1 3	1 3 0 0 0	25 21 33 31 30
Johnson Mensah Bradley Pulliam Butler Seiko	* * * *	2-4 3-8 3-9 2-6 3-7 0-4	0-0 0-0 2-5 2-2 1-2 0-3	4-4 3-5 7-7 5-5 2-3 2-2	7 4 6 1 4	2 3 3 4 2 0	8 9 15 11 9 2	3 1 3 2 3 0	0 5 2 1 5 0	0 0 1 3 0	1 3 0 0 0 0	25 21 33 31 30 16
Johnson Mensah Bradley Pulliam Butler Seiko Baker-Mazi	* * * *	2-4 3-8 3-9 2-6 3-7 0-4 0-3	0-0 0-0 2-5 2-2 1-2 0-3 0-1	4-4 3-5 7-7 5-5 2-3 2-2 2-2	7 4 6 1 4 1 0	2 3 3 4 2 0 2	8 9 15 11 9 2 2	3 1 3 2 3 0 1	0 5 2 1 5 0	0 0 1 3 0 0	1 3 0 0 0 0 0	25 21 33 31 30 16 10
Johnson Mensah Bradley Pulliam Butler Seiko Baker-Mazi Tomaic	* * * *	2-4 3-8 3-9 2-6 3-7 0-4 0-3 2-2	0-0 0-0 2-5 2-2 1-2 0-3 0-1 0-0	4-4 3-5 7-7 5-5 2-3 2-2 2-2 2-2 5-6	7 4 6 1 4 1 0 4	2 3 3 4 2 0 2 2 2	8 9 15 11 9 2 2 9	3 1 3 2 3 0 1 0	0 5 2 1 5 0 1 3	0 0 1 3 0 0 0	1 3 0 0 0 0 0 1 0	25 21 33 31 30 16 10 22

Halftime: San Diego State 31, UT Arlington 28. FG%: UT Arlington 38.5, San Diego State 34.8. 3FG%: San Diego State 40.0, UT Arlington 35.7. FT%: San Diego State 88.2, UT Arlington 53.8. Officials: Tony Padilla, Glen Mayberry, Shawn Lehigh. Technicals: Johnson, Mensah (San Diego State); Wilson (UT Arlington).



GAME 5 San Diego State 73 Georgetown 56

Nov. 25, 2021 | Anaheim, Calif. Anaheim Arena | Att.: 1,402

ANAHEIM, Calif. – Matt Bradley scored 18 points, Lamont Butler added a career-high 16 and the San Diego State Aztecs used a 15to-1 second half run to pull away from the Georgetown Hoyas and give head coach Brian Dutcher the 100th victory of his career in a 73-56 win in the semifinal game of the Paycom Wooden Legacy in Anaheim Arena.

2021-22 RECAPS AND BOX SCORES

Coach Dutcher reached the milestone in his 132nd game leading the Aztecs. In comparison, Aztec Hall of Fame coach Steve Fisher reached 100 victories at San Diego State in his 205th game on the Mesa.

San Diego State (4-1) shot a season-high 48.3 percent (29-of-60) from the floor which included seven three pointers. Butler was perfect from the field going 6-of-6, including three 3-pointers. He is the first Aztec in 26 seasons to be perfect from the field, sinking at least six field goals, three from the bonus distance.

The game went back and forth for the first 15 minutes. But tied at 28-28 and 4:07 to go before the intermission, the Aztecs went on a 12-4 run to close the half and take a 40-32 lead into the break. Four players contributed to the run with the last five coming from Adam Seiko, who hit a three at the buzzer. SDSU shot 54.8 percent in the first 20 minutes and had 12 assists on 17 made buckets.

The second half saw SDSU open with a 14-7 spurt to increase the advantage to 15 points, 54-39 with 15:14 to play. Butler contributed 10 points in the run. The game looked to be in hand, but the Hoyas made a run over the following five and a half minutes and cut the lead to 57-53 with 9:39 to play.

However, from there the vaunted Aztec defense took over. San Diego State did not surrender a field goal for the remainder of the game. The Hoyas (2-2) missed seven shots, SDSU forced them into seven turnovers and used a 15-1 run to blow the game open, en route to the 17-point victory.

San Diego State will play for the championship of the Paycom Wooden Legacy on Friday, Nov. 26 against Southern California. Tip is scheduled for 8:30 p.m. and the game will be broadcast on ESPN2.

Georaetown	FG	3FG	FT	R	F	TP	Α	TO	s	В	MP
lahoefe *	0-2	0-0	0-0	7	2	0	0	2	0	3	17
Mohammed *	8-12	1-4	3-5	4	2	20	0	1	1	0	32
Harris *	8-17	1-6	2-2	2	3	19	3	4	2	0	35
Rice *	2-9	2-7	2-3	4	2	8	0	0	0	1	29
<u>Carey</u> *	0-7	0-2	4-4	9	1	4	3	2	1	0	32
Wilson	0-0	0-0	0-1	1	0	0	0	0	0	0	7
Billingsley	1-2	0-0	1-2	1	5	3	0	0	0	0	12
Riley	0-2	0-1	0-0	1	0	0	0	0	0	0	9
Mutombo	1-4	0-0	0-1	4	1	2	0	1	0	2	13
Beard	0-0	0-0	0-0	1	0	0	0	1	0	0	4
Holloway	0-2	0-0	0-0	1	5	0	0	3	1	0	9
<u>Clark</u>	0-0	0-0	0-0	1	0	0	0	1	0	0	1
TEAM				2				0			
Totals	20-57	4-20	12-18	38	21	56	6	15	5	6	200
San Diego St	ate FG	3FG	FT	R	F	TP	A	TO	s	В	MP
<u>San Diego St</u> Johnson *	ate FG 3-4	3FG 0-0	FT 2-3	R 4	F 2	<u>TP</u> 8	A 0	TO	S 0	B	<u>MP</u> 20
Johnson * Mensah * Bradley *	3-4	0-0	2-3	4	2 2 2	8	0	1	0 1 0	0	20
Johnson * Mensah * Bradley * Pulliam *	3-4 1-5 7-16 3-9	0-0 0-0 1-5 1-3	2-3 2-2 3-5 0-2	4 6 7 1	2 2 2 2	8 4 18 7	0 0 3 8	1 2 4 1	0 1 0 3	0 4 1 1	20 23 31 35
Johnson * Mensah * Bradley * Pulliam * Butler *	3-4 1-5 7-16 3-9 6-6	0-0 0-0 1-5 1-3 3-3	2-3 2-2 3-5 0-2 1-2	4 6 7 1 2	2 2 2 2 2 4	8 4 18 7 16	0 0 3 8 3	1 2 4 1 1	0 1 0 3 3	0 4 1	20 23 31 35 20
Johnson * Mensah * Bradley * Pulliam * Butler * Tomaic	3-4 1-5 7-16 3-9 6-6 0-3	0-0 0-0 1-5 1-3	2-3 2-2 3-5 0-2	4 6 7 1 2 1	2 2 2 2	8 4 18 7 16 0	0 0 3 8 3 0	1 2 4 1	0 1 0 3	0 4 1 1	20 23 31 35 20 10
Johnson * Mensah * Bradley * Pulliam * Butler * Tomaic Seiko	3-4 1-5 7-16 3-9 6-6 0-3 2-2	0-0 0-0 1-5 1-3 3-3 0-3 1-1	2-3 2-2 3-5 0-2 1-2 0-0 0-0	4 6 7 1 2 1 2	2 2 2 2 4 0	8 4 18 7 16 0 5	0 0 3 8 3 0 0	1 2 4 1 1	0 1 3 3 0 1	0 4 1 1 0 1 0	20 23 31 35 20
Johnson * Mensah * Bradley * Pulliam * Butler * Tomaic Seiko Dinwiddie Jr.	3-4 1-5 7-16 3-9 6-6 0-3 2-2 1-3	0-0 0-0 1-5 1-3 3-3 0-3 1-1 1-1	2-3 2-2 3-5 0-2 1-2 0-0 0-0 0-0	4 6 7 1 2 1 2 0	2 2 2 2 4 0 1 2	8 4 18 7 16 0 5 3	0 0 3 8 3 0 0 0	1 2 4 1 1 0 0 1	0 1 3 3 0 1 0	0 4 1 0 1 0 0 0	20 23 31 35 20 10 10 10
Johnson * Mensah * Bradley * Pulliam * Butler * Tomaic Seiko Dinwiddie Jr. Diabate	3-4 1-5 7-16 3-9 6-6 0-3 2-2 1-3 4-7	0-0 0-0 1-5 1-3 3-3 0-3 1-1 1-1 1-1 0-0	2-3 2-2 3-5 0-2 1-2 0-0 0-0 0-0 0-0 0-0	4 6 7 1 2 1 2 0 3	2 2 2 4 0 1 2 2 4 2 2 2 2 2	8 4 18 7 16 0 5 3 8	0 0 3 8 3 0 0 0 0 0	1 2 4 1 1 0 0 1 1	0 1 3 3 0 1 0 0	0 4 1 1 0 1 0 0 0 0	20 23 31 35 20 10 10 18 11
Johnson * Mensah * Bradley * Pulliam * Butler * Tomaic Seiko Dinwiddie Jr.	3-4 1-5 7-16 3-9 6-6 0-3 2-2 1-3 4-7 0-1	0-0 0-0 1-5 1-3 3-3 0-3 1-1 1-1 1-1 0-0 0-0	2-3 2-2 3-5 0-2 1-2 0-0 0-0 0-0 0-0 0-0 0-0	4 6 7 1 2 1 2 0 3 1	2 2 2 4 0 1 2 2 4 0 1 2 2 0	8 4 18 7 16 0 5 3 8 8 0	0 0 3 8 3 0 0 0 0 0 0 0	1 2 4 1 1 0 0 1 1 0	0 1 3 3 0 1 0 0 0 0	0 4 1 0 1 0 0 0 0 0	20 23 31 35 20 10 10 10 18 11 6
Johnson * Mensah * Bradley * Pulliam * Butler * Tomaic Seiko Dinwiddie Jr. Diabate	3-4 1-5 7-16 3-9 6-6 0-3 2-2 1-3 4-7	0-0 0-0 1-5 1-3 3-3 0-3 1-1 1-1 1-1 0-0	2-3 2-2 3-5 0-2 1-2 0-0 0-0 0-0 0-0 0-0 0-0 0-0 0-0 0-0 0	4 6 7 1 2 1 2 0 3 1 3 1 3	2 2 2 4 0 1 2 2 2 2 0 0 0	8 4 18 7 16 0 5 3 8 8 0 4	0 0 3 8 3 0 0 0 0 0 0 0 0 0	1 2 4 1 0 0 1 1 1 0 1	0 1 3 3 0 1 0 0 0 0 1	0 4 1 0 0 1 0 0 0 0 0 0	20 23 31 35 20 10 10 18 11
Johnson * Mensah * Bradley * Pulliam * Butler * Tomaic Seiko Dinwiddie Jr. Diabate Baker-Mazara	3-4 1-5 7-16 3-9 6-6 0-3 2-2 1-3 4-7 0-1 2-3 0-0	0-0 0-0 1-5 1-3 3-3 0-3 1-1 1-1 0-0 0-0 0-0 0-0 0-0 0-0	2-3 2-2 3-5 0-2 1-2 0-0 0-0 0-0 0-0 0-0 0-0 0-0 0-3 0-0	4 6 7 1 2 1 2 0 3 1 3 0	2 2 2 4 0 1 2 2 2 0 0 0 0 0	8 4 18 7 16 0 5 3 8 0 4 0	0 0 3 8 3 0 0 0 0 0 0 0 0 0 0 0 0	1 2 4 1 0 0 1 1 0 1 0 1 0	0 1 3 3 0 1 0 0 0 0 1 1	0 4 1 0 1 0 0 0 0 0 0 0 0 0	20 23 31 35 20 10 10 10 10 10 10 14 11 6 14
Johnson * Mensah * Bradley * Pulliam * Butler * Tomaic Seiko Dinwiddie Jr. Diabate Baker-Mazara Arop Alger Barnett	3-4 1-5 7-16 3-9 6-6 0-3 2-2 1-3 4-7 0-1 2-3	0-0 0-0 1-5 1-3 3-3 0-3 1-1 1-1 1-1 0-0 0-0 0-0 0-0	2-3 2-2 3-5 0-2 1-2 0-0 0-0 0-0 0-0 0-0 0-0 0-0 0-0 0-0 0	4 6 7 1 2 1 2 0 3 1 3 0 0 0	2 2 2 4 0 1 2 2 2 2 0 0 0	8 4 18 7 16 0 5 3 8 8 0 4	0 0 3 8 3 0 0 0 0 0 0 0 0 0	1 2 4 1 0 0 1 1 0 1 0 1 0 0 0	0 1 3 3 0 1 0 0 0 0 1	0 4 1 0 0 1 0 0 0 0 0 0	20 23 31 35 20 10 10 10 18 11 6 14
Johnson * Mensah * Bradley * Pulliam * Butler * Tomaic Seiko Dinwiddie Jr. Diabate Baker-Mazara Arop Alger	3-4 1-5 7-16 3-9 6-6 0-3 2-2 1-3 4-7 0-1 2-3 0-0	0-0 0-0 1-5 1-3 3-3 0-3 1-1 1-1 0-0 0-0 0-0 0-0 0-0 0-0	2-3 2-2 3-5 0-2 1-2 0-0 0-0 0-0 0-0 0-0 0-0 0-0 0-3 0-0	4 6 7 1 2 1 2 0 3 1 3 0	2 2 2 4 0 1 2 2 2 0 0 0 0 0	8 4 18 7 16 0 5 3 8 0 4 0	0 0 3 8 3 0 0 0 0 0 0 0 0 0 0 0 0	1 2 4 1 0 0 1 1 0 1 0 1 0	0 1 3 3 0 1 0 0 0 0 1 1	0 4 1 0 1 0 0 0 0 0 0 0 0 0	20 23 31 35 20 10 10 10 10 10 10 14 11 6 14

Halftime: San Diego State 40, Georgetown 32. FG%: San Diego State 48.3, Georgetown 35.1. 3FG%: San Diego State 43.8, Georgetown 20.0. FT%: Georgetown 66.7, San Diego State 47.1. Officials: Pat Driscoll, Darron George, Deron White. Technicals: none.



<u>GAME 6</u> No. 24 Southern California 58 San Diego State 43

Nov. 26, 2021 | Anaheim, Calif Anaheim Arena | Att.: 2,890

ANAHEIM, Calif. - Trey Pulliam scored 11 points, while Lamont Butler and Aguek Arop each had nine, but the No. 24 Southern California Trojans, were able to limit the San Diego State Aztecs to 32.1 percent shooting and defeated SDSU 58-43 in the championship game of the Paycom Wooden Legacy on Friday night.

"It was a defensive struggle in the first half, no question about that," Aztec head coach Brian Dutcher said. "The only separation we gave them was that we missed three one-on-ones in a row and they had a basket right before the half, which gave them a little lead. I tried to encourage the team, a seven-point game at halftime is nothing in college basketball. But we let them come out and get a run on us early in the second half and they built a 15-point lead. We fought, cut it back to eight, but they're a good defensive team, they played good defense on us."

Isaiah Mobley scored 18 points and had 12 rebounds, Drew Peterson added 16 points and Chevez Goodwin finished with 10 as the Trojans improved to 6-0. They held the Aztecs to just 15 points in the first half.

San Diego State (4-2) was held to its lowest-scoring opening half since 14 points against Air Force on Jan. 12, 2019.

The Aztecs had just one first-half assist on six made baskets, and seven total assists in the game. San Diego State also lost the rebounding battle, with USC pulling down 49 to SDSU's 33.

Both teams struggled to score before halftime, but the Trojans went on an 8-0 run in the final 5:29 to lead 22-15 at the break. San Diego State shot just 23.1% from the field in the first half, while USC was not much better at 33.3%.

USC started the second half on a 10-2 run to take a 32-17 lead with 15:56 remaining in the game. The Aztecs didn't reach the 20-point mark until a 3-pointer by Aguek Arop with 15:03 to play.

Boogie Ellis, who started the game leading USC in scoring at 17.0 points per game, was held to just two points on 1-of-6 shooting.

BIG PICTURE

San Diego State: A three-game winning streak against Top 25 teams came to an end for the Aztecs, who face Long Beach State at home Tuesday before a trip to Ann Arbor to face No. 20 Michigan on Dec. 4. . San Diego State had a 10-2 record in neutral-site games before losing Friday.

Southern Califo	rnia FG	3FG	FT	R	F	TP	Α	TO	S	В	MP
Goodwin *	5-6	0-0	0-4	5	2	10	0	1	0	2	19
Mobley *	7-19	1-5	3-8	12	2	18	1	0	1	2	37
<u>Ellis</u> *	1-6	0-2	0-2	4	3	2	0	1	0	0	35
Peterson *	6-10	1-2	3-3	6	3	16	3	3	2	1	36
Anderson *	3-8	2-3	0-0	6	1	8	4	1	1	0	30
Agbonkpolo	1-3	0-1	0-0	1	1	2	0	2	0	1	12
Morgan	1-3	0-0	0-0	8	2	2	1	0	0	1	20
Dixon-Waters	0-2	0-1	0-1	3	2	0	1	0	0	0	10
TEAM				4				0			
Totals	24-57	4-14	6-18	49	16	58	10	8	4	7	200
San Diego St		3FG	FT	R	F	TP	A	TO	S	B	MP
Johnson *	1-3	0-1	1-3	3	1	3	1	0	0	0	22
<u>Mensah</u> *	4-6	0-0	0-3	7	2	8	0	0	1	3	27
<u>Bradley</u> *	1-7	0-4	1-1	4	4	3	2	1	0	0	24
<u>Pulliam *</u>	4-10	1-2	2-4	3	4	11	1	3	1	0	34
<u>Butler *</u>	4-14	1-3	0-0	3	1	9	1	0	1	0	35
Dinwiddie Jr.	0-5	0-4	0-0	0	2	0	1	1	0	0	20
Arop	4-7	1-1	0-0	6	4	9	0	0	2	0	21
Diabate	0-0	0-0	0-0	1	1	0	0	1	0	0	3
<u>Baker-Mazara</u>	0-1	0-1	0-0	0	1	0	0	0	0	0	6
Tomaic	0-3	0-1	0-0	0	1	0	1	0	0	0	8
TEAM				6				0			
Totals	18-56	3-17	4-11	33	21	43	7	6	5	3	200

Halftime: Southern California 22, San Diego State 15. FG%: Southern California 42.1, San Diego State 32.1. 3FG%: Southern California 28.6, San Diego State 17.6. FT%: San Diego State 36.4, Southern California 33.3. Officials: Larry Spaulding, Deron White, Chris Rastatter. Technicals: none.



<u>GAME 7</u> San Diego State 72 Long Beach State 47

Nov. 30, 2021 | San Diego, Calif. Viejas Arena | Att.: 11,917

SAN DIEGO - Trey Pulliam scored 16 points, including the first four in an 18-2 run in the first half that gave San Diego State control en route to a 72-47 win against Long Beach State on Tuesday night at Viejas Arena.

"It was nice to have a little breathing room today," Aztecs head coach Brian Dutcher said. "We created a lead, maintained it, built on it, so we weren't playing in a nail-biter like we've played in the last couple of games. It was good to get out on the break; we worked hard on that. I told the guys if we got stops and rebounds, we'd have the opportunity to run. We've been getting stops, but we haven't been rebounding. We did a little better job of rebounding until the very end, and that allowed us to get out on the fast break."

Matt Bradley had 12 points and Keith Dinwiddie scored 12 off the bench for SDSU (5-2), which beat Long Beach State (2-5) for the seventh straight time and the 15th time in 16 games. Lamont Butler scored 11.

Colin Slater led Long Beach State with eight points.

The Aztecs bounced back from a rough performance in a 58-43 loss to No. 20 Southern California on Friday night in the title game of the Wooden Legacy in Anaheim.

San Diego State will play at No. 24 Michigan on Saturday. It will be coach Brian Dutcher's first time back at Crisler Center since he was on the staffs of Bill Frieder and Steve Fisher from the 1988-89 season until Fisher was fired before the 1997-98 season. Dutcher had a hand in recruiting the Fab Five, including Juwan Howard, who is in his third season as Michigan's coach.

Dutcher followed Fisher to SDSU in 1999 and was elevated to head coach after Fisher retired following the 2016-17 season.

The Aztecs trailed 13-12 when they went on an 18-2 run to take control. Pulliam scored the first four points of the run, on a reverse layup off a turnover and a floater after Lamont Butler stole the ball.

Butler and Chad Baker-Mazara made 3-pointers and Keshad Johnson had a windmill slam dunk to make it 28-15. Dinwiddie made two free throws to finish the run.

Long Beach S	tate	FG	3FG	FT	R	F	TP	Α	TO	S	B	MP
Roberts	*	2-5	0-0	1-3	6	0	5	0	2	0	0	20
Cobb	*	1-2	0-1	2-2	4	0	4	0	1	0	0	20
Murray	*	3-13	0-1	0-0	1	0	6	2	3	1	0	26
Jones	*	3-9	0-4	0-0	4	2	6	0	3	1	1	24
Traore	*	3-5	0-0	0-4	7	4	6	1	1	0	1	20
Hampton		1-5	0-1	3-5	4	2	5	0	4	1	0	19
Scott		1-1	0-0	0-0	1	3	2	1	0	0	0	11
<u>Slater</u>		3-8	0-2	2-2	1	1	8	0	3	0	0	21
Mansel		1-2	0-0	0-2	1	1	2	2	0	0	0	12
<u>Rotegaard</u>		0-1	0-1	1-2	1	1	1	0	0	0	0	9
Neal		0-3	0-1	2-2	1	1	2	0	1	1	0	11
Rhoden		0-0	0-0	0-0	0	0	0	0	1	0	0	4
Yan		0-1	0-0	0-0	1	0	0	0	0	0	0	4
TEAM					4				0			
Totals	1	8-55	0-11	11-22	36	15	47	6	19	4	2	200
San Diego	Stat	e FG	3FG	FT	R	F	TP	A	TO	s	В	MP
Johnson	*	4-6	0-0	0-0	3	4	8	1	1	2	0	18
Mensah	*	0-3	0-1	0-0	11	4	0	2	2	2	0	22
Bradlev	*	4-8	1-2	3-4	7	4	12	2	3	1	0	25
Pulliam	*	7-9	1-1	1-2	1	2	16	5	2	2	0	24
Butler	*	3-5	1-2	4-4	1	1	11	3	3	3	1	25
Tomaic		0-1	0-0	0-0	1	2	0	0	0	0	2	17
Dinwiddie		4-9	2-7	2-2	2	1	12	1	1	1	0	21
Diabate		1-4	0-0	1-2	4	1	3	0	0	0	1	10
Baker-Mazar	α	2-7	1-3	2-2	2	0	7	1	1	1	2	18
Arop		1-3	1-2	0-0	1	1	3	0	0	0	0	10
Alger		0-3	0-2	0-0	0	1	0	0	0	1	0	3
Barnett		0-0	0-0	0-0	0	0	0	0	0	0	0	3
Broughton, T	y	0-0	0-0	0-0	1	0	0	0	1	0	0	2
Broughton, T		0-1	0-0	0-0	0	1	0	0	0	0	0	2
TEAM				_	4				0			
Totals	1	8-56	3-17	4-11	33	21	43	7	6	5	3	200

Halftime: San Diego State 35, Long Beach State 21. FG%: San Diego State 43.3, Long Beach State 32.7. 3FG%: San Diego State 33.3, Long Beach State 00.0. FT%: San Diego State 81.3, Long Beach State 50.0 Officials: Gregory Nixon, Shawn Lehigh, Nate Harris. Technicals: none



GAME 8 No. 24 Michigan 72 San Diego State 58

Dec. 4, 2021 | Ann Arbor, Mich. Crisler Center | Att.: 12,523

ANN ARBOR, Mich. - Matt Bradley scored 22 points, one of his season high, but it wasn't enough in San Diego State's 72-58 loss at No. 24 Michigan on Saturday afternoon in the Crisler Center.

"I've challenged this team," Aztecs head coach Brian Dutcher said. "I've given us a really difficult schedule. We set a game plan. Michigan had been struggling from three; they were shooting I think 29 percent for the year. (Michigan center Hunter) Dickinson had made one three all year and people basically weren't guarding him. And to his credit, he stepped up and made three today. They (average) five as a team. I think they hit 11 today...11-for-20. So when you run into a team that shoots that high percentage from three, especially in their home gym, it's hard to get a win."

Aztec senior forward Nathan Mensah had two blocks and moved into a tie with San Diego State Hall of Famer Michael Cage for fourth place on the program's career blocks list with 118.

Dickinson had 23 points and 14 rebounds, freshman Caleb Houstan scored a season-high 17 points for the Wolverines.

The Wolverines (5-3) led by just two points at halftime, coming off a 21-point loss at North Carolina. They bounced back and pulled away with a 17-2 run to take a 64-45 lead.

The Aztecs (5-3) were led by Bradley's 22 points and Keshad Johnson had seven rebounds to lead SDSU.

"We played a solid first half," Dutcher said. "We wore down. Trey (Pulliam) wore down. All the things we put on the board; win the free throw battle, we led that at half (and) won that for the game. Win the rebounding war. We were up two rebounds in the first half, and I think they outrebounded us by three. So, we had some keys to the game. Taking away the three was not one of them. That was intentional. Obviously, we rolled the dice, and they made a lot of threes today and that always wins college games. I don't think we give up more than five a game when we concentrate on that. We had a different set of thoughts about this game. We're going to give them some threes, and to their credit they stepped up and made them."

FAMILIAR FACE

San Diego State coach Brian Dutcher helped recruit Michigan coach Juwan Howard to play for the Wolverines three decades ago when he was an assistant under Steve Fisher. Dutcher 10 seasons as an assistant at Michigan from 1988-89 through 1997-98. He succeeded Fisher at San Diego State in 2017.

San Diego St	ate FG	3FG	FT	R	F	TP	A	TO	S	В	MP
Johnson *	2-6	0-2	1-2	7	0	5	0	1	0	1	22
<u>Mensah</u> *	2-5	0-1	0-0	5	2	4	0	2	0	2	26
Seiko *	1-5	1-5	0-0	2	0	3	1	1	1	0	32
Bradley *	9-16	2-5	2-3	4	3	22	2	5	2	0	33
Pulliam *	2-9	0-2	3-4	5	4	7	2	2	2	0	37
<u>Dinwiddie Jr.</u>	3-8	2-6	0-0	2	2	8	0	1	1	0	14
Tomaic	1-2	0-0	0-1	2	1	2	1	1	0	1	16
Arop	0-1	0-0	0-0	4	0	0	0	1	0	0	11
Baker-Mazara	2-4	1-2	2-2	1	1	7	0	0	0	0	8
TEAM				1				2			
Totals	22-56	6-23	8-12	33	13	58	6	16	6	4	200
Michigan	FG	3FG	FT	R	F	TP	A	TO	s	В	MP
<u>Michigan</u> Diabate *		3FG 0-0	FT 0-0	R 0	F O	TP 2	A 0	TO 1	S 0	B 1	<u>MP</u> 7
Diabate *	1-3								-	-	
Diabate * Dickinson *	1-3 10-16	0-0	0-0	0	0	2	0	1	0	1	7
Diabate * Dickinson * Jones *	1-3 10-16 2-4	0-0 3-3	0-0 0-0	0	0	2 23	0	1 0	0	1	7 39
Diabate * Dickinson * Jones * Houstan *	1-3 10-16 2-4 6-10	0-0 3-3 0-1	0-0 0-0 0-0	0	0 3 3	2 23 4	0 3 1	1 0 1	0 3 0	1 1 0	7 39 17
Diabate * Dickinson * Jones * Houstan * Brooks *	1-3 10-16 2-4 6-10	0-0 3-3 0-1 4-5	0-0 0-0 0-0 1-2	0 14 1 5	0 3 3 2	2 23 4 14	0 3 1	1 0 1 2	0 3 0 2	1 1 0 0	7 39 17 35
Diabate * Dickinson * Jones * Houstan * Brooks * Johns Jr.	1-3 10-16 2-4 6-10 3-11	0-0 3-3 0-1 4-5 2-6	0-0 0-0 0-0 1-2 2-3	0 14 1 5 4	0 3 3 2 2 2	2 23 4 14 10	0 3 1 1 5	1 0 1 2 3	0 3 0 2 3	1 1 0 0 1	7 39 17 35 39
Diabate * Dickinson * Jones * Houstan * Brooks * Johns Jr. Collins	1-3 10-16 2-4 6-10 3-11 1-2	0-0 3-3 0-1 4-5 2-6 1-2	0-0 0-0 0-0 1-2 2-3 0-0	0 14 1 5 4 0	0 3 3 2 2 1	2 23 4 14 10 3	0 3 1 1 5 0	1 0 1 2 3 1	0 3 0 2 3 0	1 1 0 0 1 0	7 39 17 35 39 14
Diabate * Dickinson * Jones * Houstan * Brooks * Johns Jr. Collins Williams II	1-3 10-16 2-4 6-10 3-11 1-2 3-7	0-0 3-3 0-1 4-5 2-6 1-2 0-0	0-0 0-0 0-0 1-2 2-3 0-0 2-6	0 14 1 5 4 0 4	0 3 3 2 2 1 2	2 23 4 14 10 3 8	0 3 1 1 5 0 3	1 0 1 2 3 1 1	0 3 0 2 3 0 1	1 1 0 0 1 0 0	7 39 17 35 39 14 24
<u>Diabate</u> * <u>Dickinson*</u> Jones* Houstan*	1-3 10-16 2-4 6-10 3-11 1-2 3-7 2-5	0-0 3-3 0-1 4-5 2-6 1-2 0-0 1-2	0-0 0-0 1-2 2-3 0-0 2-6 0-0	0 14 1 5 4 0 4 6	0 3 3 2 2 1 2 1 2 1	2 23 4 14 10 3 8 5	0 3 1 1 5 0 3 0	1 0 1 2 3 1 1 2	0 3 0 2 3 0 1 0	1 1 0 0 1 0 0 0 0	7 39 17 35 39 14 24 21

Halftime: Michigan 36, San Diego State 34. FG%: Michigan 46.7, San Diego State 39.3. 3FG%: Michigan 55.0, San Diego State 26.1. FT%: San Diego State 66.7, Michigan 45.5. Officials: Kelly Pfeifer, Lewis Garrison, Deldre Carr. Technicals: none.



<u>GAME 9</u> San Diego State 66 Cal State Fullerton 56

Dec. 8, 2021 | San Diego, Calif. Viejas Arena | Att.: 11,823

SAN DIEGO - Three Aztecs scored in double figures and the San Diego State men's basketball team hit a season-best eight three pointers in a 66-56 victory over the Cal State Fullerton Titans on Wednesday night in Viejas Arena.

"I know I've said this before and I'm going say it again. 'It's hard to win a college basketball game,'" Aztec head coach Brian Dutcher said. "I don't care where you're playing, who you're playing, it's hard to win a game. And to our credit, we found a way to win. Everybody deals with adversity. You know, not having Lamont (Butler); Tairou (Daibate) is out; AG (Aguek Arop), he couldn't go. At pregame meal today, Josh (Tomaic) said he didn't think he could play because his hip was bothering him. He missed two days of practice and just went to walk-through today and he found a way to gut it out and give us valuable minutes when Keshad got in foul trouble. So, can we play better? 100 percent we can play better. But did we play good enough to win tonight? Yes, we did. And so, I'm happy with that."

Matt Bradley led the offensive charge with his second consecutive game with 22 points. He also chipped in with a share of the team lead with three assists and added two rebounds and a steal. Trey Pulliam finished with 15 points, career-bests with seven boards and four steals as well as three assists and a block. Adam Seiko with 11 points, his first double digit scoring effort of the year and chipped in with three rebounds, two steals and an assist.

Leading by a point, 52-51 with 3:57 to play, Bradley took over. He made the second and third of three straight buckets from the San Bernardino native, and he then assisted on a Seiko 3-pointer to give San Diego State (6-3) a six-point cushion which it pushed to double digits by the final horn.

The Aztecs limited the Cal State Fullerton (4-5) to 38.9 percent shooting in the game; the sixth time in eight games this season SDSU has held its opponent to less than 40 percent from the floor. San Diego State equaled a season-best with 15 assists and used those on 24 made baskets.

Both its 11 steals and 16 turnovers forced are the second most in a game this year by the Aztecs and led to 21 points for San Diego State.

The Titan offense was led by Tray Maddox Jr.'s 15 points and Vincent Lee topped the squad with seven rebounds.

Cal State Full	erton FG	3FG	FT	R	F	TP	Α	TO	S	B	MP
Lee *	3-4	0-0	1-2	7	2	7	1	1	0	0	35
Anosike *	4-9	0-1	1-2	6	4	9	3	4	1	0	34
Maddox Jr., T *	6-14	3-8	0-0	0	4	15	1	2	1	0	29
Milstead *	1-4	0-2	2-2	0	4	4	3	2	1	0	17
San Antonio *	1-3	1-2	0-0	2	0	3	1	1	1	0	20
Wrightsell Jr.	0-5	0-3	2-2	4	2	2	0	5	1	0	26
Maddox Jr., D	4-8	3-5	0-0	3	3	11	1	0	1	0	22
Doumbia	0-1	0-1	0-0	0	0	0	0	1	1	0	6
Laku	1-1	0-0	0-0	0	0	2	0	0	0	0	5
Harris	1-5	0-0	1-2	2	0	3	0	0	1	0	6
TEAM				5				0			
Totals	21-54	7-22	7-10	29	19	56	10	16	8	0	200
Iorais	21 34	1 22	/ 10	47	17	30	10	10		•	200
		3FG	FT	r R	F	TP	A	то	s	В	MP
San Diego St Johnson *					.,				-	-	MP
<u>San Diego St</u>	ate FG	3FG	FT	R	F	TP	A	то	s	-	
San Diego St Johnson *	ate FG 1-3	3FG 0-1	FT 0-0	R	F	TP 2	A 3	TO 2	S	B	<u>MP</u> 16
San Diego St Johnson * Mensah * Seiko *	ate FG 1-3 2-5	3FG 0-1 0-0	FT 0-0 2-4	R 2 9	F 4	TP 2 6	A 3 2	TO 2 4	S 1 2	B 1 3	MP 16 32
San Diego St Johnson * Mensah * Seiko *	ate FG 1-3 2-5 4-6	3FG 0-1 0-0 3-4	FT 0-0 2-4 0-0	R 2 9 3	F 4 1 0	TP 2 6 11	A 3 2 1	TO 2 4 0	S 1 2 2	B 1 3 0	MP 16 32 35
San Diego St Johnson * Mensah * Seiko * Bradley *	ate FG 1-3 2-5 4-6 8-18	3FG 0-1 0-0 3-4 2-4	FT 0-0 2-4 0-0 4-4	R 2 9 3 2	F 4 1 0	TP 2 6 11 22	A 3 2 1 3	TO 2 4 0 2	s 1 2 2 1	B 1 3 0	MP 16 32 35 35
San Diego St Johnson * Mensah * Seiko * Bradley * Pulliam *	ate FG 1-3 2-5 4-6 8-18 5-10	3FG 0-1 0-0 3-4 2-4 1-3	FT 0-0 2-4 0-0 4-4 4-4	R 2 9 3 2 7	F 4 1 0 1 2	TP 2 6 11 22 15	A 3 2 1 3 3	TO 2 4 0 2 5	S 1 2 2 1 4	B 1 3 0 0	MP 16 32 35 35 37
San Diego St Johnson * Mensah * Seiko * Bradley * Pulliam * Tomaic	ate FG 1-3 2-5 4-6 8-18 5-10 2-5	3FG 0-1 0-0 3-4 2-4 1-3 1-3	FT 0-0 2-4 0-0 4-4 4-4 4-4 0-2	R 2 9 3 2 7 4	F 4 1 0 1 2 1	TP 2 6 11 22 15 5	A 3 2 1 3 3 1	TO 2 4 0 2 5 1	S 1 2 2 1 4 1	B 1 3 0 0 1 0	MP 16 32 35 35 35 37 29
San Diego St Johnson * Mensah * Seiko * Bradley * Pulliam * Tomaic Dinwiddie	ate FG 1-3 2-5 4-6 8-18 5-10 2-5 0-1	3FG 0-1 0-0 3-4 2-4 1-3 1-3 0-1	FT 0-0 2-4 0-0 4-4 4-4 0-2 0-0	R 2 9 3 2 7 4 1	F 4 1 0 1 2 1	TP 2 6 11 22 15 5 0	A 3 2 1 3 3 1 0	TO 2 4 0 2 5 1	S 1 2 1 4 1 0	B 1 3 0 0 1 0 1 0 0	MP 16 32 35 35 37 29 5
San Diego St Johnson * Mensah * Seiko * Bradley * Pulliam * Tomaic Dinwiddie Baker-Mazara *	ate FG 1-3 2-5 4-6 8-18 5-10 2-5 0-1	3FG 0-1 0-0 3-4 2-4 1-3 1-3 0-1	FT 0-0 2-4 0-0 4-4 4-4 0-2 0-0	R 2 9 3 2 7 4 1 3	F 4 1 0 1 2 1	TP 2 6 11 22 15 5 0	A 3 2 1 3 3 1 0	TO 2 4 0 2 5 1 1 1	S 1 2 1 4 1 0	B 1 3 0 0 1 0 1 0 0	MP 16 32 35 35 37 29 5

Halftime: San Diego State 32, Cal State Fullerton 22. FG%: San Diego State 45.3, Cal State Fullerton 38.9. 3FG%: San Diego State 44.4, Cal State Fullerton 31.8. FT%: San Diego State 71.4, Cal State Fullerton 70.0 Officials: Mike Scyphers, Frank Harvey III, Casey McCellan. Technicals: none.



<u>GAME 10</u> San Diego State 63 Saint Mary's 53

Dec. 17, 2021 | Phoenix, Ariz. Footpring Center| Att.: 1,500

PHOENIX – Senior guard Trey Pulliam was one of three Aztecs in double figures and for the eighth time in 10 games San Diego State's men's basketball team limited its opponent to under 40 percent shooting in a 63-53 victory over the Saint Mary's Gaels at the Footprint Center.

Pulliam led all scorers with 15 points on 6-of-11 shooting from the field, including going 1-of-1 from the bonus distance and was 2-of-2 from the line. In addition, he totaled a game-high six assists and had a steal. Matt Bradley recorded 14 points to go along with two assists, two rebounds and two steals and Adam Seiko equaled a career-best four 3-pointers on four attempts and finished with a season-high 12 points.

Leading 26-25 at the half, San Diego State (7-3) came out in the second half and built an 11-point advantage, 46-35 with 14:23 to play. It looked like SDSU would run away with the game, but Saint Mary's (10-3) had other ideas.

The Gaels went on a 13-3 run over the next seven minutes to slice the Aztecs' lead to a single point, 49-48 with 7:33 to go.

SDSU then sank five free throws followed by a Seiko three to push its advantage back to nine points. Saint Mary's then hit five unanswered points to cut its deficit to four, 57-53 with 2:49 left. From there Bradley hit a layup, and Pulliam added two free throws and another layup to secure the 63-53 victory.

Senior Forward Nathan Mensah dominated on the defensive end finishing with 13 rebounds, five points and three blocks. In two games against Saint Mary's, in the last two years, Mensah scored 23 points, grabbed 26 rebounds and blocked nine shots.

San Diego State returns to action on Wednesday, Dec. 22, when it hosts UC San Diego in Viejas Arena.

San Diego	Sta	te FG	3FG	FT	R	F	TP	A	TO	S	В	MP
Johnson	*	2-3	0-0	2-3	2	0	6	0	1	2	0	30
Mensah	*	2-10	0-0	1-2	13	3	5	0	2	2	3	30
Seiko	*	4-4	4-4	0-1	2	2	13	1	1	0	0	32
Bradley	*	5-14	0-3	4-4	2	1	14	2	3	2	0	36
Pulliam	*	6-11	1-1	2-2	1	3	15	6	4	1	0	37
Dinwiddie Jr	r.	1-4	0-0	0-0	2	1	2	0	0	0	0	8
Tomaic		1-1	1-1	0-0	0	3	3	0	1	1	0	8
Arop		1-5	0-0	1-2	5	1	3	1	2	2	0	11
Baker-Maza	ra	1-2	1-1	0-0	1	2	3	0	0	0	0	8
TEAM					7				0			
I LAIM												
Totals		23-54	7-10	10-14	35	16	63	10	14	10	3	200
		23-54	7-10	10-14	35	16	63	10	14	10	3	200
		23-54 FG	7-10 3FG	FT	R	F	TP	A	14 TO	10 S	B	MP
Totals	*				R 4	F	TP 12	A 2	TO 4	S	-	<u>MP</u> 29
Totals Saint Mary		FG	3FG	FT	R	F	TP 12 3	A	то	s	B	<u>MP</u> 29 38
Totals Saint Mary Tass	*	FG 4-7	3FG	FT 4-4	R 4	F	TP 12	A 2	TO 4	S	B 3	<u>MP</u> 29
Totals Saint Mary Tass Bowen	*	FG 4-7 1-4	3FG 0-0 1-2	FT 4-4 0-0	R 4	F 3	TP 12 3	A 2 2	TO 4	S 0 2	B 3	<u>MP</u> 29 38
Totals Saint Mary Tass Bowen Johnson	* * *	FG 4-7 1-4 2-6	3FG 0-0 1-2 0-0	FT 4-4 0-0 0-2	R 4 8 7	F 3 0 4	TP 12 3 4	A 2 2 0	TO 4 0	S 0 2 0	B 3 0	MP 29 38 23
Totals Saint Mary Tass Bowen Johnson Kuhse	* * *	FG 4-7 1-4 2-6 6-14	3FG 0-0 1-2 0-0 1-3	FT 4-4 0-0 0-2 0-0	R 4 8 7 3	F 3 0 4 3	TP 12 3 4 13	A 2 2 0 2	TO 4 0 1 2	S 0 2 0 0	B 3 0 0 0	MP 29 38 23 31
Totals Saint Mary Tass Bowen Johnson Kuhse Ducas	* * * *	FG 4-7 1-4 2-6 6-14 1-6	3FG 0-0 1-2 0-0 1-3 1-5	FT 4-4 0-0 0-2 0-2 0-0 2-2	R 4 8 7 3 6	F 3 0 4 3 3	TP 12 3 4 13 5	A 2 2 0 2 0	TO 4 0 1 2	S 0 2 0 0 0	B 3 0 0 0 0	MP 29 38 23 31 29
Totals Saint Mary Tass Bowen Johnson Kuhse Ducas Fotu	* * * *	FG 4-7 1-4 2-6 6-14 1-6 0-4	3FG 0-0 1-2 0-0 1-3 1-5 0-3	FT 4-4 0-0 0-2 0-0 2-2 2-4	R 4 8 7 3 6	F 3 0 4 3 3 1	TP 12 3 4 13 5 2	A 2 2 0 2 0 2 0 0	TO 4 0 1 2 1 4	S 0 2 0 0 0 0	B 3 0 0 0 0 0 0	MP 29 38 23 31 29 12
Totals Saint Mary Tass Bowen Johnson Kuhse Ducas Fotu Marciulionis	* * * *	FG 4-7 1-4 2-6 6-14 1-6 0-4 4-9	3FG 0-0 1-2 0-0 1-3 1-5 0-3 1-5	FT 4-4 0-0 0-2 0-0 2-2 2-4 0-0	R 4 8 7 3 6 1 2	F 3 0 4 3 3 1 3	TP 12 3 4 13 5 2 9	A 2 2 0 2 0 0 0 0 0	TO 4 0 1 2 1 4 1	S 0 2 0 0 0 0 0 4	B 3 0 0 0 0 0 0 0 0	MP 29 38 23 31 29 12 26
Totals Saint Mary Tass Bowen Johnson Kuhse Ducas Fotu Marciulionis Mullins	* * * *	FG 4-7 1-4 2-6 6-14 1-6 0-4 4-9 1-2	3FG 0-0 1-2 0-0 1-3 1-5 0-3 1-5 1-5 1-2	FT 4-4 0-0 0-2 0-0 2-2 2-4 0-0 2-2	R 4 8 7 3 6 1 2 0	F 3 0 4 3 3 1 3 0	TP 12 3 4 13 5 2 9 9 5	A 2 2 0 2 0 0 0 0 0 0 0	TO 4 0 1 2 1 4 1 0	S 0 2 0 0 0 0 0 4 1	B 3 0 0 0 0 0 0 0 0 0 0	MP 29 38 23 31 29 12 26 11

Halftime: San Diego State 26, Saint Mary's 25. FG%: San Diego State 42.6, Saint Mary's 36.5. 3FG%: San Diego State 70.0, Saint Mary's 25.0. FT%: San Diego State 71.4, Saint Mary's 71.4. Officials: Keith Kimble, DJ Carstensen, Rob Riley. Technicals: none.



GAME 11 San Diego State 78 UC san Diego 57

Dec. 22, 2021 | San Diego, Calif. Viejas Arena | Att.: 10,912

SAN DIEGO — Four Aztecs scored in double figures led by Nathan Mensah's career-high 19 points as the San Diego State men's basketball team cruised to a 78-57 victory over the UC San Diego Tritons 78-57 on Wednesday night at Viejas Arena.

"We shot the ball very well," Aztec head coach Brain Dutcher said. "I think it's the third or fourth game in a row where we really shot the three well. When we do that, we're a lot more dangerous. It opens everything up. Nathan Mensah was good around the basket today. He had the same looks against Saint Mary's and couldn't get them to fall. But to his credit, he kept his confidence up."

Mensah scored the game's first bucket, six of the team's first 10 points and finished the night 9-of-12 from the floor and 1-of-2 from the line. He added a game-high nine rebounds and blocked two shots. It was the 18th consecutive game the Accra, Ghana native has had at least one blocked shot and the eighth straight with multiple blocked shots.

In the first 20 minutes, San Diego State (8-3) hit 19-of-33 field goals for a season-best 57.6 percent for the half and finished the game shooting 54.1 percent (33-of-61), also a season high.

The Aztecs had 23 assists on 33 made baskets and hit a season-high nine 3-pointers. They outrebounded the Tritons 33-to-29, including 8-to-7 on the offensive glass and had a 7-to-2 advantage in second-chance points. SDSU forced 18 UCSD turnovers which they converted into 21 points.

SDSU used a 10-0 run in the first half to turn a seven-point game, 33-26 with 4:07 to go before halftime into a 17-point advantage with just under a 1:30 to go before intermission and took a 15 point, 45-30 lead into the break.

The Aztecs maintained its double-digit lead throughout the second half, with UC San Diego (6-5) get as close as 10 points with just under 12 minutes to play, but SDSU then went on a 14-0 run to blow the game open and cruised to the 21-point victory.

Joining Mensah in double figures were Keshad Johnson with 13 points on 6-of-8 from the field, including 1-of-2 from distance. He added seven rebounds, four assists and a career-best with three blocks. Matt Bradley also finished with 13 points, five rebounds, six assists and two steals. Adam Seiko wound up with 11 points, two assists, a steal.

UC San Diego	FG	3FG	FT	R	F	TP	Α	TO	S	B	MP
Rocak *	4-15	0-1	2-2	6	2	10	2	4	0	0	27
Nwaokorie *	4-6	1-3	0-0	4	5	9	0	4	1	0	21
Pope *	2-5	1-1	5-5	4	0	10	0	1	0	1	31
Killingsworth *	2-5	0-2	0-0	6	2	4	2	2	0	0	32
Roquemore *	1-4	0-2	1-1	1	1	3	4	2	1	0	32
Kosakowski	6-9	6-9	0-1	1	0	18	0	3	0	0	26
Gray	0-1	0-0	0-0	0	0	0	2	0	0	0	13
Vulikic	1-6	1-4	0-0	0	1	3	2	0	0	0	16
Pearson Jr.	0-0	0-0	0-0	0	0	0	0	0	1	0	1
DeGraaf	0-0	0-0	0-0	0	0	0	1	0	0	0	1
TEAM				7				2			
Totals	20-51	9-22	8-9	29	11	57	13	18	3	1	200
San Diego St	ate FG	3FG	FT	R	F	TP	A	TO	s	В	MP
Johnson *	6-8	1-2	0-2	7	0	13	4	1	0	3	27
Mensah *	9-12	0-0	1-2	9	1	10	0	•	•	•	~ /
	7-12	0-0	1-2	9		19	0	0	0	2	26
Seiko *	4-10	3-6	0-0	9	1	19	2	0	1	2	<u>26</u> 30
<u>Seiko *</u> Bradley *								0			
<u>Bradley *</u> Pulliam *	4-10 5-12 1-6	3-6 3-6 1-2	0-0	1	1	11 13 4	2 6 7	0	1	0	30
<u>Bradley</u> *	4-10 5-12	3-6 3-6	0-0	1	1	11 13	2	0	1 2	0	<u>30</u> 31
<u>Bradley *</u> Pulliam *	4-10 5-12 1-6	3-6 3-6 1-2	0-0 0-0 1-1	1 5 2 1 0	1 1 2	11 13 4 5 6	2 6 7	0 3 2	1 2 1	0 0 0	30 31 33
<u>Bradley *</u> Pulliam * Dinwiddie Jr.	4-10 5-12 1-6 2-3 3-6 1-1	3-6 3-6 1-2 1-2 0-1 0-0	0-0 0-0 1-1 0-0 0-0 0-0	1 5 2 1 0 3	1 1 2 1 0 0	11 13 4 5 6 2	2 6 7 1 2 1	0 3 2 1 0 0	1 2 1 0 2 0	0 0 0 0 0 0	30 31 33 16 10 12
<u>Bradley *</u> Pulliam * Dinwiddie Jr. Baker-Mazara	4-10 5-12 1-6 2-3 3-6 1-1 1-2	3-6 3-6 1-2 1-2 0-1	0-0 0-0 1-1 0-0 0-0	1 5 2 1 0 3 0	1 1 2 1 0 0 2	11 13 4 5 6 2 3	2 6 7 1 2 1 0	0 3 2 1 0 0	1 2 1 0 2 0 2	0 0 0 0 0 0 0 0	30 31 33 16 10 12 8
<u>Bradley *</u> <u>Pulliam *</u> <u>Dinwiddie Jr.</u> <u>Baker-Mazara</u> Tomaic	4-10 5-12 1-6 2-3 3-6 1-1 1-2 1-2 1-1	3-6 3-6 1-2 1-2 0-1 0-0	0-0 0-0 1-1 0-0 0-0 0-0	1 5 2 1 0 3 0 1	1 1 2 1 0 0 2 0	11 13 4 5 6 2	2 6 7 1 2 1 0 0	0 3 2 1 0 0 1 0	1 2 1 0 2 0 2 0	0 0 0 0 0 0 0 0 1	30 31 33 16 10 12 8 5
Bradley * Pulliam * Dinwiddie Jr. Baker-Mazara Tomaic Arop	4-10 5-12 1-6 2-3 3-6 1-1 1-2	3-6 3-6 1-2 1-2 0-1 0-0 0-0	0-0 0-0 1-1 0-0 0-0 0-0 0-0 1-1	1 5 2 1 0 3 0	1 1 2 1 0 0 2	11 13 4 5 6 2 3	2 6 7 1 2 1 0	0 3 2 1 0 0	1 2 1 0 2 0 2	0 0 0 0 0 0 0 0	30 31 33 16 10 12 8
Bradley * Pulliam * Dinwiddie Jr. Baker-Mazara Tomaic Arop Diabate	4-10 5-12 1-6 2-3 3-6 1-1 1-2 1-2 1-1	3-6 3-6 1-2 1-2 0-1 0-0 0-0 0-0 0-0	0-0 0-0 1-1 0-0 0-0 0-0 1-1 0-0	1 5 2 1 0 3 0 1	1 1 2 1 0 0 2 0 0 0 0	11 13 4 5 6 2 3 2	2 6 7 1 2 1 0 0 0 0 0	0 3 2 1 0 0 1 0	1 2 1 0 2 0 2 0	0 0 0 0 0 0 0 0 1 0 0	30 31 33 16 10 12 8 5 2 2 1
Serka Bradley * Pulliam * Dinwiddie Jr. Baker-Mazara Tomaic Arop Diabate Barnett Alger Broughton, Ty.	4-10 5-12 1-6 2-3 3-6 1-1 1-2 1-1 1-2 0-0	3-6 3-6 1-2 1-2 0-1 0-0 0-0 0-0 0-0 0-0	0-0 0-0 1-1 0-0 0-0 0-0 1-1 0-0 0-0 0-0	1 5 2 1 0 3 0 1 0 0 1 0 0	1 1 2 1 0 0 2 0 0	11 13 4 5 6 2 3 3 2 0	2 6 7 1 2 1 0 0 0	0 3 2 1 0 0 1 0 0 1 0 0	1 2 1 2 0 2 0 2 0 0	0 0 0 0 0 0 0 0 1 0	30 31 33 16 10 12 8 5 5 2
Bradley * Pulliam * Dinwiddie Jr. Baker-Mazara Tomaic Arop Diabate Barnett Alger	4-10 5-12 1-6 2-3 3-6 1-1 1-2 1-1 0-0 0-0	3-6 3-6 1-2 1-2 0-1 0-0 0-0 0-0 0-0 0-0 0-0 0-0	0-0 0-0 1-1 0-0 0-0 0-0 1-1 0-0 0-0 0-0	1 5 2 1 0 3 0 1 0 0	1 1 2 1 0 0 2 0 0 0 0	11 13 4 5 6 2 3 2 2 0 0	2 6 7 1 2 1 0 0 0 0 0	0 3 2 1 0 0 1 0 0 1 0 0	1 2 1 0 2 0 2 0 0 0 0 0	0 0 0 0 0 0 0 0 1 0 0	30 31 33 16 10 12 8 5 2 2 1

Halftime: San Diego State 45, UC San Diego 30. FG%: San Diego State 54.1, UC San Diego 39.2. 3FG%: San Diego State 47.4, UC San Diego 40.9. FT%: UC San Diego 88.9, San Diego State 42.9. Officials: Eric Curry, Scott Brown, Ryan Holmes. Technicals: none.

SAN DIEGO STATE SCHEDULE/RESULTS

Record: 8-3 (Home: 6-0, Away: 0-2, Neutral: 2-1) Mountain West: 0-0 (Home: 0-0, Away: 0-0)

Date	SDSU NR	Opponent	CDCI	J Result	W-L	Record	MW	Scorer	San Diego State High Rebounder	Assists	Attendance
Nov. 9	 rv/	UC RIVERSIDE	W	66-53	W1	1-0		Bradley - 23	Mensah - 10	Mensah - 2	11,729
Nov. 12	rv/	at (rv/) Brigham Young	Ľ	60-66	1	1-1		Mensah - 18	Mensah - 8	Pulliam - 4	16,470
Nov. 18	,	ARIZONA STATE	Ŵ	65-63	W1	2-1		Butler - 14	Mensah - 9	Pulliam - 4	12,414 (c)
Nov. 22		TEXAS ARLINGTON	W	68-62	W2	3-1		Bradley - 15	Johnson - 7	Johnson, Bradley, Butler - 3	11,903
Nov. 25		#vs. Georgetown	W	73-56	W3	4-1		Bradley - 18	Bradley - 7	Pulliam - 8	1,402
Nov. 26		#vs. (24/25) Southern California	Ľ	43-58	LI	4-2		Pulliam - 11	Mensah - 7	Bradley - 2	2,890
Nov. 30		LONG BEACH STATE	W	72-47	WI	5-2		Pulliam - 16	Mensah - 11	Pulliam - 5	11,917
Dec. 4		at (24/24) Michigan	Ľ	58-72	LI	5-3		Bradley - 22	Johnson - 7	Bradley, Pulliam - 2	12,523
Dec. 8		CAL STATE FULLERTON	W	66-56	WI	6-3		Bradley - 22	Mensah - 9	Bradley, Johnson, Pulliam - 3	11,823
Dec. 17		^vs. (/rv) Saint Mary's	W	63-53	W2	7-3		Pulliam - 15	Mensah - 13	Pulliam - 6	1,500
Dec. 22		UC SAN DIEGO	W	78-57	W3	8-3		Mensah - 19	Mensah - 9	Pulliam - 7	10,912
Dec. 28		SAN DIEGO CHRISTIAN	Cana	eled							,
Jan. 1		*at UNLV									
Jan. 4		*FRESNO STATE									
Jan. 8		*NEVADA									
Jan. 11		*at Wyoming									
Jan. 15		*at New Mexico									
Jan. 18		*UNLY									
Jan. 22		*BOISE STATE									
Jan. 25		*at Utah State									
Feb. 1		*NEW MEXICO									
Feb. 5		*at Colorado State									
Feb. 8		*at San Jose State									
Feb. 12		*AIR FORCE									
Feb. 15		*UTAH STATE									
Feb. 19		*at Fresno State									
Feb. 22		*at Boise State									
Feb. 26		*SAN JOSE STATE									
March 1		*COLORADO STATE									
March 5		*at Nevada									
March 9		+Mountain West First Round									
March 10		+Mountain West Quarterfinal									
March 11		+Mountain West Semifinal									
March 12		+Mountain West Championship									

Caps denotes home game. # - Paycom Wooden Legacy (Anaheim, Calif.). ^ - Footprint Center (Phoenix, Ariz.). * – Mountain West Game. + - Mountain West Men's Basketball Championship (Thomas & Mack Center; Las Vegas, Nevada). SDSU NR - San Diego State national ranking (Associated Press and USA Today coaches polls at game time). Time to the right of opponent name indicates time remaining on a game-winning shot. D - Indicates game played during the afternoon.

Record/Attendance Summary

-	G	Ŵ-L	Total	Average	High
Home	6	6-0	70,698	11,783	12,414 vs. Arizona State (Nov. 18)
Mountain West	0	0-0	0	0	0
Αωαγ	2	0-2	28,933	14,497	16,470 at Brigham Young (Nov. 12)
Mountain West	0	0-0	0	0	0
Neutral	3	2-1	5,792	1,931	2,890 vs. Southern Califrnia (Nov. 26)
Total	11	8-3	105,423	9,584	16,470 at Brigham Young (Nov. 12)
Mountain West	0	0-0	0	0	0

Win/Loss Margin

	1	2	3	4	5	6	7	8	9	10	11	12	13	14	15	16	17	19	20	21	22	23	24	25	=<3	=<5	=<10
Win		1				1				2			1				1			1				1	1	1	5
Loss						1								1	1											1	2

SEASON STATISTICS

Record: 8-3 (Home: 6-0, Away: 0-2, Neutral: 2-1)

							TOTAL			3-PTS						REBO	UNDS									
No.	Player	GP	GS	Min	Avg	FG	FGA	Pct	3FG	FGA	Pct	FT	FTA	Pct	Off	Def	Tot	Avg	PF	FO	A	TO	Blk	Stl	Pts	Avg
03	BRADLEY, Matt	11	11	336	30.5	57	135	.422	11	40	.275	37	47	.787	8	42	50	4.5	26	0	27	29	2	11	162	14.7
04	PULLIAM, Trey	11	11	365	33.2	43	105	.410	10	26	.385	21	31	.677	2	32	34	3.1	32	0	43	23	2	16	117	10.6
<u>05</u>	BUTLER, Lamont	7	5	168	24.0	22	48	.458	8	17	.471	16	22	.727	0	15	15	2.1	18	1	14	16	1	14	68	9.7
<u>31</u>	MENSAH, Nathan	11	11	285	25.9	36	70	.514	1	3	.333	18	36	.500	27	64	91	8.3	25	0	8	21	26	9	91	8.3
00	JOHNSON, Keshad	11	11	238	21.6	28	51	.549	1	10	.100	13	24	.542	12	34	46	4.2	19	0	14	13	7	7	70	6.4
<u>02</u>	SEIKO, Adam	9	6	236	26.2	19	44	.432	15	34	.441	2	3	.667	3	16	19	2.1	7	0	7	3	0	7	55	6.1
<u>20</u>	BAKER-MAZARA, Chad	11	0	110	10.0	13	42	.310	4	15	.267	12	13	.923	1	16	17	1.5	10	0	6	4	5	4	42	3.8
10	DINWIDDIE JR., Keith	11	0	135	12.3	14	42	.333	8	27	.296	2	2	1.000	0	10	10	0.9	12	0	4	7	0	4	38	3.5
<u>33</u>	AROP, Aguek	8	0	94	11.8	11	24	.458	2	4	.500	2	6	.333	13	11	24	3.0	11	0	2	7	0	9	26	3.3
23	TOMAIC, Joshua	11	0	165	15.0	9	24	.375	4	14	.286	6	11	.545	9	11	20	1.8	12	0	5	8	7	2	28	2.5
22	DIABATE, Tahirou	7	0	52	7.4	6	16	.375	0	1	.000	3	6	.500	5	9	14	2.0	7	0	0	2	3	0	15	2.1
14	ALGER, Cade	3	0	5	1.7	0	3	.000	0	2	.000	0	0	.000	0	0	0	0.0	1	0	0	1	0	2	0	0.0
21	BARNETT, Jared	3	0	6	2.0	0	2	.000	0	0	.000	0	0	.000	0	0	0	0.0	0	0	0	0	0	0	0	0.0
24	BROUGHTON, Tyler	2	0	3	1.5	0	0	.000	0	0	.000	0	0	.000	2	0	2	1.0	0	0	0	1	0	0	0	0.0
42	BROUGHTON, Triston	1	0	2	2.0	0	1	.000	0	0	.000	0	0	.000	0	0	0	0.0	1	0	0	0	0	0	0	0.0
	TEAM														25	20	45	4.1	0			3			0	
SAN	DIEGO STATE	11				258	607	.425	64	193	.332	132	201	.657	107	280	387	35.2	181	1	130	138	53	85	712	64.7
<u>OPP</u>	ONENTS	11				239	618	.387	61	211	.289	104	165	.630	117	266	383	34.8	198	5	111	153	35	61	643	<u>58.5</u>

SCORE BY PERIODS:	<u>l st</u>	<u>2nd</u>	<u>Total</u>
SAN DIEGO STATE	356	356	-712
OPPONENTS	308	335	- 643

HOME/AWAY STATISTICS

Home: 6-0

							TOTAL			3-PTS						REBO	UNDS									
No.	Player	GP (<u> SS</u>	Min	Avg	FG	FGA	Pct	3FG	FGA	Pct	FT	FTA	Pct	Off	Def	Tot	Avg	PF	FO	Α	TO	Blk	Stl	Pts	Avg
03	BRADLEY, Matt	6	6	188	31.3	31	71	.437	8	21	.381	27	34	.794	5	25	30	5.0	13	0	16	14	1	7	97	16.2
04	PULLIAM, Trey	6	6	187	31.2	23	52	.442	6	12	.500	13	17	.765	1	20	21	3.5	16	0	22	13	1	9	65	10.8
<u>05</u>	BUTLER, Lamont	4	3	100	25.0	10	23	.435	4	10	.400	15	19	.789	0	9	9	2.3	8	0	10	13	1	8	39	9.8
31	MENSAH, Nathan	6	6	157	26.2	21	37	.568	1	2	.500	9	17	.529	14	38	52	8.7	12	0	8	13	13	5	52	8.7
00	JOHNSON, Keshad	6	6	126	21.0	19	31	.613	1	6	.167	6	11	.545	6	18	24	4.0	15	0	13	7	6	5	45	7.5
<u>02</u>	SEIKO, Adam	5	3	131	26.2	10	26	.385	8	19	.421	2	2	1.000	2	8	10	2.0	3	0	4	1	0	4	30	6.0
<u>20</u>	BAKER-MAZARA, Chad	6	0	75	12.5	9	29	.310	2	9	.222	10	11	.909	1	12	13	2.2	4	0	6	3	5	4	30	5.0
<u>23</u>	TOMAIC, Joshua	6	0	108	18.0	7	14	.500	3	8	.375	6	10	.600	8	6	14	2.3	7	0	3	6	5	1	23	3.8
10	DINWIDDIE JR., Keith	6	0	62	10.3	8	18	.444	4	12	.333	2	2	1.000	0	6	6	1.0	5	0	2	4	0	2	22	3.7
33	AROP, Aguek	3	0	23	7.7	2	6	.333	1	3	.333	1	1	1.000	3	0	3	1.0	3	0	0	3	0	2	6	2.0
22	DIABATE, Tahirou	4	0	29	7.3	2	8	.250	0	1	.000	2	4	.500	3	4	7	1.8	3	0	0	0	3	0	6	1.5
24	BROUGHTON, Tyler	2	0	3	1.5	0	0	.000	0	0	.000	0	0	.000	2	0	2	1.0	0	0	0	1	0	0	0	0.0
21	BARNETT, Jared	2	0	5	2.5	0	1	.000	0	0	.000	0	0	.000	0	0	0	0.0	0	0	0	0	0	0	0	0.0
<u>42</u>	BROUGHTON, Triston	1	0	2	2.0	0	1	.000	0	0	.000	0	0	.000	0	0	0	0.0	1	0	0	0	0	0	0	0.0
14	ALGER, Cade	2	0	4	2.0	0	3	.000	0	2	.000	0	0	.000	0	0	0	0.0	1	0	0	1	0	1	0	0.0
	TEAM														8	10	18	3.0	0			0			0	
<u>SAN</u>	DIEGO STATE	6				142	320	.444	38	105	.362	93	128	.727	53	156	209	34.8	91	0	84	79	35	48	415	<u>69.2</u>
<u>OPP</u>	ONENTS	6				126	335	.376	33	119	.277	53	81	.654	57	128	185	30.8	112	3	64	92	12	35	338	<u>56.3</u>

SCORE BY PERIODS:	<u>1 st</u>	<u>2nd</u>	<u>Total</u>
SAN DIEGO STATE	211	204	-415
OPPONENTS	161	177	- 338

Away/Neutral: 2-3 (Away: 0-2, Neutral: 2-1)

						TOTAL			3-PTS						REBO	UNDS									
No.	Player	GP GS	Min	Avg	FG	FGA	Pct	3FG	FGA	Pct	FT	FTA	Pct	Off	Def	Tot	Avg	PF	FO	Α	TO	Blk	Stl	Pts	Avg
03	BRADLEY, Matt	55	148	29.6	26	64	.406	3	19	.158	10	13	.769	3	17	20	4.0	13	0	11	15	1	4	65	13.0
04	PULLIAM, Trey	55	178	35.6	20	53	.377	4	14	.286	8	14	.571	1	12	13	2.6	16	0	21	10	1	7	52	10.4
05	BUTLER, Lamont	32	68	22.7	12	25	.480	4	7	.571	1	3	.333	0	6	6	2.0	10	1	4	3	0	6	29	9.7
31	MENSAH, Nathan	55	128	25.6	15	33	.455	0	1	.000	9	19	.474	13	26	39	7.8	13	0	0	8	13	4	39	7.8
02	SEIKO, Adam	4 3	105	26.3	9	18	.500	7	15	.467	0	1	.000	1	8	9	2.3	4	0	3	2	0	3	25	6.3
00	JOHNSON, Keshad	55	112	22.4	9	20	.450	0	4	.000	7	13	.538	6	16	22	4.4	4	0	1	6	1	2	25	5.0
33	AROP, Aguek	50	71	14.2	9	18	.500	1	1	1.000	1	5	.200	10	11	21	4.2	8	0	2	4	0	7	20	4.0
10	DINWIDDIE Jr., Keith	50	73	14.6	6	24	.250	4	15	.267	0	0	.000	0	4	4	0.8	7	0	2	3	0	2	16	3.2
24	DIABATE, Tahirou	30	23	7.7	4	8	.500	0	0	.000	1	2	.500	2	5	7	2.3	4	0	0	2	0	0	9	3.0
20	BAKER-MAZARA, Chad	50	35	7.0	4	13	.308	2	6	.333	2	2	1.000	0	4	4	0.8	6	0	0	1	0	0	12	2.4
<u>23</u>	TOMAIC, Joshua	50	57	11.4	2	10	.200	1	6	.167	0	1	.000	1	5	6	1.2	5	0	2	2	2	1	5	1.0
14	ALGER, Cade	1 0	1	1.0	0	0	.000	0	0	.000	0	0	.000	0	0	0	0.0	0	0	0	0	0	1	0	0.0
21	BARNETT, Jared	10	1	1.0	0	1	.000	0	0	.000	0	0	.000	0	0	0	0.0	0	0	0	0	0	0	0	0.0
	TEAM													17	10	27	5.4	0			3			0	
<u>SAN</u>	DIEGO STATE	5			116	287	.404	26	88	.295	39	73	.534	54	124	178	35.6	90	1	46	59	18	37	297	59.4
OPP	ONENTS	5			113	283	.399	28	92	.304	51	84	.607	60	138	198	39.6	86	2	47	61	23	26	305	61.0

SCORE BY PERIODS:	<u>1 st</u>	<u>2nd</u>	<u>Total</u>
SAN DIEGO STATE	145	152	- 297
OPPONENTS	147	158	- 305

WIN/LOSS STATISTICS

Wins: 8

							TOTAL			3-PTS						REBO	UNDS									
No.	Player	GP	GS	Min	Avg	FG	FGA	Pct	3FG	FGA	Pct	FT	FTA	Pct	Off	Def	Tot	Avg	PF	FO	A	TO	Blk	Stl	Pts	Avg
03	BRADLEY, Matt	8	8	255	31.9	43	101	.426	9	29	.310	34	43	.791	6	33	39	4.9	16	0	21	21	2	9	129	16.1
05	BUTLER, Lamont	5	4	120	24.0	16	29	.552	7	13	.538	16	21	.762	0	11	11	2.2	12	0	13	14	1	11	55	11.0
<u>04</u>	PULLIAM, Trey	8	8	258	32.2	32	72	.444	8	16	.500	15	21	.714	1	22	23	2.9	21	0	36	18	2	13	87	10.9
<u>31</u>	MENSAH, Nathan	8	8	209	26.1	24	52	.462	1	2	.500	12	21	.571	21	50	71	8.9	17	0	8	17	20	8	61	7.6
00	JOHNSON, Keshad	8	8	176	22.0	24	38	.632	1	6	.167	10	17	.588	6	24	30	3.8	17	0	13	9	6	7	59	7.4
<u>02</u>	SEIKO, Adam	7	4	173	24.7	16	32	.500	13	24	.542	2	3	.667	2	12	14	2.0	6	0	5	2	0	5	47	6.7
<u>20</u>	BAKER-MAZARA, Chad	8	0	89	11.1	10	32	.313	3	10	.300	10	11	.909	1	14	15	1.9	6	0	6	3	5	4	33	4.1
10	DINWIDDIE JR., Keith	8	0	89	11.1	10	25	.400	5	13	.385	2	2	1.000	0	8	8	1.0	8	0	2	5	0	2	27	3.4
<u>23</u>	TOMAIC, Joshua	8	0	126	15.8	8	18	.444	4	12	.333	6	10	.600	8	7	15	1.9	10	0	3	7	6	2	26	3.3
22	DIABATE, Tahirou	5	0	40	8.0	6	15	.400	0	1	.000	2	4	.500	5	5	10	2.0	5	0	0	1	3	0	14	2.8
33	AROP, Aguek	5	0	49	9.8	5	14	.357	1	3	.333	2	6	.333	8	3	11	2.2	4	0	1	6	0	5	13	2.6
<u>21</u>	BARNETT, Jared	3	0	6	2.0	0	2	.000	0	0	.000	0	0	.000	0	0	0	0.0	0	0	0	0	0	0	0	0.0
<u>24</u>	BROUGHTON, Tyler	2	0	3	1.5	0	0	.000	0	0	.000	0	0	.000	2	0	2	1.0	0	0	0	1	0	0	0	0.0
42	BROUGHTON, Triston	1	0	2	2.0	0	1	.000	0	0	.000	0	0	.000	0	0	0	0.0	1	0	0	0	0	0	0	0.0
14	ALGER, Cade	3	0	5	1.7	0	3	.000	0	2	.000	0	0	.000	0	0	0	0.0	1	0	0	1	0	2	0	0.0
	TEAM														15	19	34	4.3	0			0			0	
SAN	DIEGO STATE	8				194	434	.447	52	131	.397	111	159	.698	75	208	283	35.4	124	0	108	105	45	68	551	68.9
<u>OPP</u>	ONENTS	8				165	444	.372	42	159	.264	75	113	.664	79	177	256	32.0	150	5	76	121	21	47	447	<u>55.9</u>

SCORE BY PERIODS:	<u>l st</u>	2nd	Total
SAN DIEGO STATE	277	274	-551
OPPONENTS	218	229	-447

Loses: 3

							TOTAL			3-PTS						REBO	UNDS									
No.	Player	GP	GS	Min	Avg	FG	FGA	Pct	3FG	FGA	Pct	FT	FTA	Pct	Off	Def	Tot	Avg	PF	FO	Α	TO	Blk	Sti	Pts	Avg
<u>03</u>	BRADLEY, Matt	3	3	81	27.0	14	34	.412	2	11	.182	3	4	.750	2	9	11	3.7	10	0	6	8	0	2	33	11.0
04	PULLIAM, Trey	3	3	107	35.7	11	33	.333	2	10	.200	6	10	.600	1	10	11	3.7	11	0	7	5	0	3	30	10.0
31	MENSAH, Nathan	3	3	76	25.3	12	18	.667	0	1	.000	6	15	.400	6	14	20	6.7	8	0	0	4	6	1	30	10.0
05	BUTLER, Lamont	2	1	48	24.0	6	19	.316	1	4	.250	0	1	.000	0	4	4	2.0	6	1	1	2	0	3	13	6.5
33	AROP, Aguek	3	0	45	15.0	6	10	.600	1	1	1.000	0	0	.000	5	8	13	4.3	7	0	1	1	0	4	13	4.3
02	SEIKO, Adam	2	2	63	31.5	3	12	.250	2	10	.200	0	0	.000	1	4	5	2.5	1	0	2	1	0	2	8	4.0
10	DINWIDDIE Jr., Keith	3	0	46	15.3	4	17	.235	3	14	.214	0	0	.000	0	2	2	0.7	4	0	2	2	0	2	11	3.7
00	JOHNSON, Keshad	3	3	62	20.7	4	13	.308	0	4	.000	3	7	.429	6	10	16	5.3	2	0	1	4	1	0	11	3.7
20	BAKER-MAZARA, Chad	3	0	21	7.0	3	10	.300	1	5	.200	2	2	1.000	0	2	2	0.7	4	0	0	1	0	0	9	3.0
23	TOMAIC, Joshua	3	0	39	13.0	1	6	.167	0	2	.000	0	1	.000	1	4	5	1.7	2	0	2	1	1	0	2	0.7
24	DIABATE, Tahirou	2	0	12	6.0	0	1	.000	0	0	.000	1	2	.500	0	4	4	2.0	2	0	0	1	0	0	1	0.5
	TEAM														10	1	11	3.7	0			3			0	
<u>SAN</u>	DIEGO STATE	3				64	173	.370	12	62	.194	21	42	.500	32	72	104	34.7	57	1	22	33	8	17	161	<u>53.7</u>
<u>OPP</u>	ONENTS	3				74	174	.425	19	52	.365	29	52	.558	38	89	127	42.3	48	0	35	32	14	14	196	<u>65.3</u>
																				-						

SCORE BY PERIODS:	<u>1 st</u>	<u>2nd</u>	<u>Total</u>
SAN DIEGO STATE	79	82	- 161
OPPONENTS	90	106	- 196

PAYCOM WOODEN LEGACY

Record: 1-1

							TOTAL			3-PTS						REBO	UNDS									
No.	Player	GP	GS	Min	Avg	FG	FGA	Pct	3FG	FGA	Pct	FT	FTA	Pct	Off	Def	Tot	Avg	PF	FO	A	TO	Blk	Stl	Pts	Avg
05	BUTLER, Lamont	2	2	55	27.5	10	20	.500	4	6	.667	1	2	.500	0	5	5	2.5	5	0	4	1	0	4	25	12.5
03	BRADLEY, Matt	2	2	56	28.0	8	23	.348	1	9	.111	4	6	.667	0	11	11	5.5	6	0	5	5	1	0	21	10.5
04	PULLIAM, Trey	2	2	69	34.5	7	19	.368	2	5	.400	2	6	.333	0	4	4	2.0	6	0	9	4	1	4	18	9.0
33	AROP, Aguek	2	0	35	17.5	6	10	.600	1	1	1.000	0	3	.000	5	4	9	4.5	4	0	0	1	0	3	13	6.5
31	MENSAH, Nathan	2	2	50	25.0	5	11	.455	0	0	.000	2	5	.400	3	10	13	6.5	4	0	0	2	7	2	12	6.0
00	JOHNSON, Keshad	2	2	42	21.0	4	7	.571	0	1	.000	3	6	.500	1	6	7	3.5	3	0	1	1	0	0	11	5.5
02	SEIKO, Adam	1	0	10	10.0	2	2	1.000	1	1	1.000	0	0	.000	0	2	2	2.0	1	0	0	0	0	1	5	5.0
22	DIABATE, Tahirou	2	0	13	6.5	4	7	.571	0	0	.000	0	0	.000	2	2	4	2.0	3	0	0	2	0	0	8	4.0
10	DINWIDDIE, Keith	2	0	38	19.0	1	8	.125	1	5	.200	0	0	.000	0	0	0	0.0	4	0	1	2	0	0	3	1.5
23	TOMAIC, Joshua	2	0	18	9.0	0	6	.000	0	4	.000	0	0	.000	0	1	1	0.5	1	0	1	0	1	0	0	0.0
21	BARNETT, Jared	1	0	1	1.0	0	1	.000	0	0	.000	0	0	.000	0	0	0	0.0	0	0	0	0	0	0	0	0.0
14	ALGER, Cade	1	0	1	1.0	0	0	.000	0	0	.000	0	0	.000	0	0	0	0.0	0	0	0	0	0	1	0	0.0
20	BAKER-MAZARA, Chad	2	0	12	6.0	0	2	.000	0	1	.000	0	0	.000	0	1	1	0.5	1	0	0	0	0	0	0	0.0
	TEAM														10	5	15	7.5	0			0			0	
SAN	DIEGO STATE	2				47	116	.405	10	33	.303	12	28	.429	21	51	72	36.0	38	0	21	18	10	15	116	58.0
OPP	ONENTS	2				44	114	.386	8	34	.235	18	36	.500	27	60	87	43.5	37	2	16	23	13	9	114	<u>57.0</u>

SCORE BY PERIODS:	l st	2nd	Total
SAN DIEGO STATE	55	61	- 116
OPPONENTS	54	60	- 114

JERRY COLANGELO CLASSIC

Record: 1-0 (Neutral: 1-0)

						TOTAL			3-PTS						REBO	UNDS									
No.	Player	GP GS	Min	Avg	FG	FGA	Pct	3FG	FGA	Pct	FT	FTA	Pct	Off	Def	Tot	Avg	PF	FO	Α	TO	Blk	Stl	Pts	Avg
04	PULLIAM, Trey	1 1	36	36.0	6	11	.545	1	1	1.000	2	2	1.000	0	1	1	1.0	3	0	6	4	0	1	15	15.0
03	BRADLEY, Matt	11	36	36.0	5	14	.357	0	3	.000	4	4	1.000	1	1	2	2.0	1	0	2	3	0	2	14	14.0
02	SEIKO, Adam	1 1	32	32.0	4	4	1.000	4	4	1.000	0	1	.000	0	2	2	2.0	2	0	1	1	0	0	12	12.0
00	JOHNSON, Keshad	1 1	30	30.0	2	3	.667	0	0	.000	2	3	.667	0	2	2	2.0	0	0	0	1	0	2	6	6.0
31	MENSAH, Nathan	11	29	29.0	2	10	.200	0	0	.000	1	2	.500	5	8	13	13.0	3	0	0	2	3	2	5	5.0
<u>23</u>	TOMAIC, Joshua	1 0	8	8.0	1	1	1.000	1	1	1.000	0	0	.000	0	0	0	0.0	3	0	0	1	0	1	3	3.0
<u>33</u>	AROP, Aguek	1 0	12	12.0	1	5	.200	0	0	.000	1	2	.500	3	2	5	5.0	1	0	1	2	0	2	3	3.0
<u>20</u>	BAKER-MAZARA, Chad	10	8	8.0	1	2	.500	1	1	1.000	0	0	.000	0	1	1	1.0	2	0	0	0	0	0	3	3.0
10	DINWIDDIE Jr., Keith	1 0	9	9.0	1	4	.250	0	0	.000	0	0	.000	0	2	2	2.0	1	0	0	0	0	0	2	2.0
	TEAM													2	5	7	7.0	0			0			0	
SAN	DIEGO STATE	1			23	54	.426	7	10	.700	10	14	.714	11	24	35	35.0	16	0	10	14	3	10	63	63.0
<u>OPP</u>	ONENTS	1			19	52	.365	5	20	.250	10	14	.714	10	23	33	33.0	17	0	6	14	3	7	53	<u>53.0</u>

SCORE BY PERIODS:	1 st	2nd	Total
SAN DIEGO STATE	26	37	- 63
OPPONENTS	25	28	- 53

TEAM GAME-BY-GAME

Opponent	Site/Date	FG-FGA	Pct	3P-3PA	Pct	FT-FTA	Pct	Off-Def	Tot	PF	AT	TO	ST	BS	1 st-2nd	Pts
at SDSU	H	23-49	.469	2-11	.182	18-29	.621	7-27	34	14	7	12	8	4	40-26	66
UC Riverside	11/25	20-51	.392	6-22	.273	7-9	.778	3-23	26	21	12	15	0	6	30-23	53
(rv/) SDSU	A	26-61	.393	3-22	.136	9-19	.474	13-25	38	23	9	11	6	1	30-30	60
at (rv/) Brigham Young	11/12	22-57	.386	4-18	.222	18-23	.783	13-29	42	18	12	11	1	4	32-34	66
at SDSU	H	20-51	.392	6-21	.286	19-28	.679	10-27	37	17	11	11	8	3	28-37	65
Arizona State	11/18	22-59	.373	6-28	.214	13-18	.722	9-22	31	20	13	11	8	4	30-33	63
at SDSU	H	16-46	.348	6-15	.400	30-34	.882	11-23	34	18	13	17	4	5	31-37	68
UT Arlington	11/20	25-65	.385	5-14	.357	7-13	.538	17-17	34	26	10	13	6	5	28-34	62
SDSU	N	29-60	.483	7-16	.438	8-17	.471	11-28	39	17	14	12	10	7	40-33	73
vs. Georgetown	11/25	20-57	.351	4-20	.200	11-18	.667	12-26	38	21	6	15	5	6	32-24	56
SDSU	N	18-56	.321	3-17	.176	4-11	.364	10-23	33	21	7	6	5	3	15-28	43
vs. (24/25) Southern Californi	a 11/26	24-57	.421	4-14	.286	6-18	.333	15-34	49	16	10	8	4	7	22-36	58
SDSU	H	26-60	.443	7-21	.333	13-16	.831	8-30	38	22	15	14	13	8	35-37	72
Long Beach State	11/30	18-55	.327	0-11	.000	11-22	.500	11-25	36	15	6	19	4	2	21-26	47
SDSU	A	22-56	.393	6-23	.261	8-12	.667	9-24	33	13	6	16	6	4	34-24	58
at (24/24) Michigan	12/4	28-60	.467	11-20	.550	5-11	.455	10-26	36	14	13	13	9	3	36-36	72
at SDSU	H	24-53	.453	8-18	.444	10-14	.714	9-24	33	12	15	16	11	5	32-34	66
Cal State Fullerton	12/8	21-54	.389	7-22	.318	7-10	.700	10-19	29	19	10	16	8	0	22-34	56
SDSU	N	23-54	.426	7-10	.700	10-14	.714	11-24	35	16	10	14	10	3	26-37	63
vs. (/rv) Saint Mary's	12/17	19-52	.365	2-50	.250	10-14	.714	10-23	33	17	6	14	3	3	25-28	53
at SDSU	H	33-61	.541	9-19	.474	3-7	.429	8-25	33	8	23	9	8	6	45-33	78
UC San Diego	12/22	20-51	.392	9-22	.409	8-9	.889	7-22	29	11	13	18	3	1	30-27	57

INDIVIDUAL GAME-BY-GAME (POINTS/REBOUNDS/ASSISTS)

	0 Keshad	2 Adam	3 Matt	4 Trey	5 Lamont	10 Keith	14 Cade	20 Chad	21 Jared	22 Tahirov	23 Joshua	24 Tyler	31 Nathan	33 Aguek	42 Triston	
Opponent	Johnson	Seiko	Bradley	Pulliam	Butler	Dinwiddie	Alger	Baker-Mazara	Barnett	Diabate	Tomaić	Broughton	Mensah	Arop	Broughton	
UC RIVERSIDE	4/2/0	0/4/1	23/2/1	15/4/1	5/1/1	0/0/0	CD	6/6/0	CD	1/2/0	4/1/1	CD	8/10/2	CD	CD	
at (rv/) Brigham Young	3/6/0	5/3/1	8/3/2	12/3/4	4/1/0	3/0/1	CD	2/1/0	CD	1/3/0	0/3/0	DNT	18/8/0	4/3/1	DNT	
ARIZONA STATE	10/3/2	6/1/0	12/8/1	4/6/4	14/3/3	2/0/0	CD	4/2/0	CD	0/0/0	3/1/0	CD	10/9/1	0/2/0	CD	
UT ARLINGTON	8/7/3	2/1/0	15/6/3	11/1/2	9/4/3	3/2/0	CD	2/0/1	CD	CD	9/4/0	CD	9/4/1	CD	CD	
vs. Georgetown#	8/4/0	5/2/0	18/7/3	7/1/8	16/2/3	3/0/0	0/0/0	0/1/0	0/0/0	8/3/0	0/1/0	DNT	4/6/0	4/3/0	DNT	
vs. (24/25) Southern California#	3/3/1	INJ	3/4/2	11/3/1	9/3/1	0/0/1	CD	0/0/0	CD	0/1/0	0/0/1	DNT	8/7/0	9/6/0	DNT	
LONG BEACH STATE	8/3/1	INJ	12/7/2	16/1/5	11/1/3	12/2/1	0/0/0	7/2/1	0/0/0	3/4/0	0/1/0	0/1/0	0/11/2	3/1/0	0/0/0	
at (24/24) Michigan	5/7/0	3/2/1	22/4/2	7/5/2	INJ	8/2/0	CD	7/1/0	CD	INJ	2/2/1	DNT	4/5/0	0/4/0	DNT	
CAL STATE FULLERTON	2/2/3	11/3/1	22/2/3	15/7/3	INJ	0/1/0	CD	5/3/2	CD	INJ	5/4/1	CD	6/9/2	INJ	CD	
vs. (/rv) Saint Mary's^	6/2/0	12/2/1	14/2/2	15/1/6	INJ	2/2/0	CD	3/1/0	DNT	CD	3/0/0	DNT	5/13/0	3/5/1	DNT	
UC SAN DIEGO	13/7/4	11/1/2	13/5/6	4/2/7	INJ	5/1/1	0/0/0	6/0/2	0/0/0	2/1/0	2/3/1	0/1/0	19/9/0	3/0/0	CD	
SAN DIEGO CHRISTIAN																
at UNLV*																
FRESNO STATE*																
NEVADA*																
at Wyoming*																
at New Mexico*																
UNLV*																
BOISE STATE*																
at Utah State*																
NEW MEXICO*																
at Colorado State*																
at San Jose State*																
AIR FORCE*																
UTAH STATE*																
at Fresno State*																
at Boise State*																
SAN JOSE STATE*																
COLORADO STATE*																
at Nevada*																

Red indicates players started. CD — Did Not Play-Coach's Decision. DND - Did Not Dress. DNT - Did Not Travel. INJ — Did Not Play-Injured. SUSP - Suspension. Caps denotes home game. # - Anaheim Arena (Anaheim, Calif.). ^ - Footprint Center, (Phoenix, Ariz.). * - Mountain West Game. ` - Mountain West Men's Basketball Championship (Thomas & Mack Center; Las Vegas, Nevada).

STARTING LINEUPS

F Johnson Johnson	F Mensah Mensah	G Seiko Butler	G Bradley Bradley	G Pulliam Pulliam	W-L 4-2 4-1	Record As SDSU Starter Matt Bradley Lamont Butler	Season 8-3 4-1	Career* 8-3 6-1
			·			Keshad Johnson Nathan Mensah	8-3 8-3	8-3 59-15
						Trey Pulliam	8-3	31-8

Adam Seiko

* - Aztec career

4-2

8-5

INDIVIDUAL SUPERLATIVES

Category	San Diego State	Opponent
Points Scored	23, Matt Bradley vs. UC Riverside (11-9-21)	23, Hunter Dickinson, Michigan (12-4-21)
Field Goals	9 - two times: last Nathan Mensah vs. UC San Diego (12-22-21)	10, Hunter Dickinson, Michigan (12-4-21)
Field Goals Attempted	18, Matt Bradley vs. Cal State Fullerton (12-8-21)	19, Isaiah Mobley, Southern California (11-26-21)
Highest FG Percentage (min. 5 made)	.857 (6-7), Nathan Mensah at Brigham Young (11-12-21)	.700 (7-10), Kimani Lawrence, Arizona State (11-18-21)
Highest FG Percentage (min. 10 made)		.625 (10-16), Hunter Dickinson, Michigan (12-4-21)
3-Point Field Goals Made	4, Adam Seiko vs. Saint Mary's (12-17-21)	6, Jake Kosakowski, UC San Diego (12-22-21)
3-Point Field Goals Attempted	7, Keith Dinwiddie Jr. vs. Long Beach State (11-30-21)	12, Marreon Jackson, Arizona State (11-18-21)
3-Point Field Goal Percentage (min. 4 made)	100.0 (4-4), Adam Seiko vs. Saint Mary's (12-17-21)	.800 (4-5) Caleb Houstan, Michigan (12-4-21)
3-Point Field Goal Percentage (min. 5 made)		.667 (6-9) Jake Kosakowski, UC San Diego (12-22-21)
Free Throws	7, Matt Bradley two times, last: vs. UT Arlington (11-20-21)	8, Te'Jon Lucas, Brigham Young (11-12-21)
Free Throws Attempted	12, Nathan Mensah at Brigham Young (11-12-21)	8 - two times; last Isaiah Mobley, Southern California (11-26-21)
Free Throw Percentage (min. 7 made)	100.0 (7-7), Matt Bradley vs. UT Arlington (11-20-21)	100.0 (8-8), Te'Jon Lucas, Brigham Young (11-12-21)
Free Throw Percentage (min. 10 made)		
Offensive Rebounds	5 - two times; last Nathan Mensah vs. Saint Mary's (12-17-21)	5 - three times; last Montez Young Jr., UT Arlington (11-20-21)
Defensive Rebounds	9 - two times; last Nahan Mensah vs. Long Beach State (11-30-21)	9, Isaiah Mobley, Southern California (11-26-21)
Total Rebounds	13, Nathan Mensah vs. Saint Mary's (12-17-21)	12 - two times; last Isaiah Mobley, Southern California (11-26-21)
Assists	8, Trey Pulliam vs. Georgetown (11-25-21)	7, Marreon Jackson, Arizona State (11-18-21)
Blocked Shots	4, Nathan Mensah vs. Georgetown (11-25-21)	4, Kaodirichi Alobundu-Ehiogu, UT Arlington (11-20-21)
Steals	4, Trey Pulliam vs. Cal State Fullerton (12-8-21)	4, Augustas Marciulionis, Saint Mary's (12-17-21)
Minutes Played	37:29, Trey Pulliam at Michigan (12-4-21)	39:07, Hunter Dickinson, Michigan (12-4-21)

TEAM SUPERLATIVES

		6.1		0
SDSU High	SDSU Low	Category	Opponent High	Opponent Low
78, UC San Diego (12-22-21)	43, Southern California (11-26-21)	Points Scored	72, Michigan (12-4-21)	47, Long Beach State (11-30-21)
33, UC San Diego (12-22-21)	16, UT Arlington (11-20-21)	Field Goals	28, Michigan (12-4-21)	18, Long Beach State (11-30-21)
<u>61 - two times; last, UC San Diego (12-22-21)</u>	46, UT Arlington (11-20-21)	Field Goals Attempted	65, UT Arlington (11-20-21)	51 - two times; last, UC San Diego (12-22-21)
.541, UC San Diego (12-22-21)	.348, UT Arlington (11-20-21)	FG Percentage	.467, Michigan (12-4-21)	.327, Long Beach State (11-30-21)
9, UC San Diego (12-22-21)	2, UC Riverside (11-9-21)	3-Point Field Goals Made	11, Michigan (12-4-21)	0, Long Beach State (11-30-21)
23, Michigan (12-4-21)	10, Saint Mary's (12-17-21)	3-Point Field Goals Attempted	28, Arizona State (11-18-21)	11, Long Beach State (11-30-21)
.700, Saint Mary's (12-17-21)	.136, Brigham Young (11-12-21)	3-Point Field Goal Percentage	.550, Michigan (12-4-21)	.000, Long Beach State (11-30-21)
30, UT Arlington (11-20-21)	3, UC San Diego (12-22-21)	Free Throws Made	18, Brigham Young (11-12-21)	5, Michigan (12-4-21)
34, UT Arlington (11-20-21)	7, UC San Diego (12-22-21)	Free Throws Attempted	18 - four times; last, Southern California (11-26-21)	9 - two times; last, UC San Diego (12-22-21)
.882, UT Arlington (11-20-21)	.364, Southern California (11-26-21)	Free Throw Percentage	.889, UC San Diego (12-22-21)	.333, Southern California (11-26-21)
13, Brigham Young (11-12-21)	7, UC Riverside (11-9-21)	Offensive Rebounds	17, UT Arlington (11-20-21)	3, UC Riverside (11-9-21)
30, Long Beach State (11-30-21)	23 - two times; last, Southern California (11-26-2	1) Defensive Rebounds	34, Southern California (11-26-21)	17, UT Arlington (11-20-21)
39, Georgetown (11-25-21)	33 - four times; last, UC San Diego (12-22-2) Total Rebounds	49, Southern California (11-26-21)	26, UC Riverside (11-9-21)
23, Brigham Young (11-12-21)	8, UC San Diego (12-22-21)	Fouls	26, UT Arlington (11-20-21)	11, UC San Diego (12-22-21)
1, Brigham Young (11-12-21)	0 - 10 times; last, UC San Diego (12-22-21)	Fouled Out	2 - two times; last, Georgetown (11-25-21)	0 - eight times; last, Saint Mary's (12-17-21)
23, UC San Diego (12-22-21)	6, Michigan (12-4-21)	Assists	13 - three times; last, UC San Diego (12-22-21)	6 - three times; last, Saint Mary's (12-17-21)
17, UT Arlington (11-20-21)	6, Southern California (11-26-21)	Turnovers	19, Long Beach State (11-30-21)	8, Southern California (11-26-21)
8 - two times; last, Long Beach State (11-30-21)	1, Brigham Young (11-12-21)	Blocked Shots	7, Southern California (11-26-21)	0, two times; last: CSUF (12-8-21)
13, Long Beach State (11-30-21)	4 - two times; last, UT Arlington (11-20-21)	Steals	9, Michigan (12-4-21)	1, Brigham Young (11-12-21)
	· · · •			
45 (1st), UC San Diego (12-22-21)	15 (1st), Southern California (11-26-21)	Points/Half	36 - three times; last (1st & 2nd), Michigan (12-4-21)	21 (1st), Long Beach State (11-30-21)
.576 (1st), UC San Diego (12-22-21)	.231 (1st), Southern California (11-26-21)	FG Percentage/Half	.519 (2nd), Southern California (11-26-21)	.273 (2nd), Georgetown (11-25-21)
4 - three times; last, UC San Diego (12-22-21)	1 - two times; last, Michigan (12-4-21)	Double-Figure Scorers	3 - four times; last, UC San Diego (12-22-21)	0, Long Beach State (11-30-21)
+8, UC Riverside (11-9-21)	-16, Southern California (11-26-21)	Rebound Margin	+16, Southern California (11-26-21)	-8, UC Riverside (11-9-21)
+15, UC San Diego (12-22-21)	-7, Southern California (11-26-21)	Halftime Scoring Margin	+7, Southern California (11-26-21)	-15, UC San Diego (12-22-21)
.,	,		,	.,

				SDSU Big	Opp Big			SDSU in	Opp in		Pa	int	Off	TOs	2nd	Ch.	Be	nch
Date	Opponent	SDS	U Result	Lead	Lead	Ties	LC	Lead	Lead	Tied	SD	Орр	SD	Орр	SD	Орр	SD	Орр
Nov. 9	UC RIVERSIDE	W	66-53	13	5	5	6	! 30:29	5:49	3:42	24	22	17	11	12	5	16	11
Nov. 12	at Brigham Young	L	60-66	3	6	10	5	4:02	27:28	8:30	28	32	8	13	10	17	14	19
Nov. 18	ARIZONA STATE	W	65-63	7	9	6	10	23:48	13:06	3:06	28	24	17	8	7	16	15	9
Nov. 20	UT ARLINGTON	W	68-62	10	5	4	2	! 31:10	6:41	2:09	16	28	14	20	11	13	16	25
Nov. 25	vs. Georgetown#	W	73-56	18	4	6	4	! 29:03	5:17	5:40	32	22	18	8	14	10	20	5
Nov. 26	vs. Southern California#	L	43-58	6	17	1	3	11:28	27:58	0:34	26	32	6	6	7	18	9	4
Nov. 30	LONG BEACH STATE	W	72-47	28	1	4	6	! 36:08	2:50	1:02	24	32	11	11	10	10	25	20
Dec. 4	at Michigan	L	58-72	3	21	3	7	5:12	31:03	3:45	22	30	10	15	7	12	17	16
Dec. 8	CAL STATE FULLERTON	W	66-56	14	0	3	0	! 38:30	0:00	1:30	22	20	21	9	5	6	10	18
Dec. 17	vs. Saint Mary's@	W	63-53	11	5	8	5	! 27:12	6:42	6:06	30	28	7	14	12	11	11	16
Dec. 22	UC SAN DIEGO	W	78-57	27	0	0	0	! 39:40	0:00	0:20	36	22	21	11	7	2	18	21

Caps denotes home game. !- Game in which San Diego State never trailed in the second half. D - Game what was played during the day. # - Paycom Wooden Legacy. @ - Footprint Center (Phoenix, Ariz.). * — Mountain West Game. `- Mountain West Men's Basketball Championship (Thomas & Mack Center; Las Vegas, Nevada).

LARGEST SAN DIEGO STATE RUNS (all runs of at least 10-0)

Date	Opponent	Run	H Tin	1e Elapsed	SDSU First Scored	Opponent Scored	SDSU FGM-A	SDSU 3FG-A	SDSU FTM-A	Opp. FGM-A	Opp. 3FG-A	Opp. FTM-A	San Diego State Points By:
Nov. 18	ARIZONA STATE	12-0	2nd	3:43	16:32	12:49	4-5	2-2	2-4	0-4	0-1	0-0	Butler 6, Seiko 3, Mensah 2, Pulliam 1
Nov. 25	vs. Georgetown#	10-0	2nd	1:45	16:43	14:58	4-6	2-2	0-0	0-1	0-0	0-0	Butler 8, Arop 2
Nov. 30	LONG BEACH STATE	11-0	1 st	6:48	13:28	6:40	4-11	1-4	2-2	0-7	0-2	0-0	Pulliam 4, Butler 3, Dinwiddie Jr. 2,
													Baker-Mazara 2
Dec. 17	vs. Saint Mary's@	11-0	l st	5:12	13:50	8:38	5-11	1-1	0-0	0-5	0-3	0-2	Tomaic, 3, Arop 2, Dinwiddie Jr. 2,
													Mensah 2, Pulliam 2
Dec. 22	UC SAN DIEGO	10-0	1 st	3:02	4:07	1:05	4-6	1-1	1-1	0-2	0-1	0-0	Bradley 3, Mensah 3, Johnson 2,
													Tomaic 2
		14-0	2nd	7:53	11:36	3:43	5-12	2-5	2-4	0-6	0-0	0-0	Bradley 5, Pulliam 4, Arop 3, Mensah 2

Caps denotes home game. D - Game what was played during the day. # - Paycom Wooden Legacy. @ - Footprint Center (Phoenix, Ariz.). * - Mountain West Game. ` - Mountain West Men's Basketball Championship (Thomas & Mack Center; Las Vegas, Nevada).

LEADS AND DEFICITS	SEASON	MOUNTAIN WEST GAME
SDSU Biggest Halftime Lead	15, vs. UC San Diego (12-22-21)	
SDSU Biggest Halftime Lead Lost	none	
SDSU Biggest Halftime Lead Lost in a Loss	none	
SDSU Biggest Halftime Deficit	7, vs. Southern California (11-26-21)	
SDSU Biggest Halftime Deficit Overcome	2, vs. Arizona State (11-18-21)	
SDSU Biggest Halftime Deficit Overcome for Victory	2, vs. Arizona State (11-18-21)	
SDSU Biggest Lead	28, vs. Long Beach State (11-30-21)	
SDSU Biggest Lead Lost	7, vs. Arizona State (11-18-21)	
SDSU Biggest Lead Lost in a Loss	6, vs. Southern California (11-26-21)	
SDSU Biggest Deficit	21, at Michigan (12-4-21)	
SDSU Biggest Deficit Overcome	9, vs. Arizona State (11-18-21)	
SDSU Biggest Deficit Overcome in a Victory	9, vs. Arizona State (11-18-21)	

MISCELLANEOUS STATISTICS

	SDSU Team	Leader		Games With					Double-Doubles-	
SEASON	Points	Rebounds	Assists	10+ Pts	20+Pts	30+Pts	10+Rebs	10+Ast	Point/Reb.	Point/Ast.
Cade Alger										
Aguek Arop										
Chad Baker-Mazara										
Jared Barnett										
Matt Bradley	5	1	4	9	3					
Triston Broughton										
Tyler Broughton										
Lamont Butler	1		1	3						
Tahirov Diabate										
Keith Dinwiddie Jr.				1						
Demarshay Johnson Jr.										
Keshad Johnson		2	2	2						
Jaedon LeDee										
Nathan Mensah	2	8	1	3			3			
Trey Pulliam	3		8	7						
Adam Seiko				3						
Joshua Tomaić										
Max Wilson										

	SDSU Team	Leader		Games With					Double-Doubles-	
CAREER	Points	Rebounds	Assists	10+ Pts	20+Pts	30+Pts	10+Rebs	10+Ast	Point/Reb.	Point/Ast.
Cade Alger										
Aguek Arop		2	3	4						
Chad Baker-Mazara				5	2					
Jared Barnett										
Matt Bradley	5	1	4	80	26		3		3	
Triston Broughton										
Tyler Broughton										
Lamont Butler	1		1	8						
Tahirou Diabate				26	1		5		3	
Keith Dinwiddie Jr.				2						
Demarshay Johnson Jr.										
Keshad Johnson		2	2	4						
Jaedon LeDee										
Nathan Mensah	3	27	1	23			12		5	
Trey Pulliam	3	1	28	15						
Adam Seiko				6						
Joshua Tomaić			1	3						
Max Wilson										

DUNKS	Season	Gm. High
Keshad Johnson	14	4
Nathan Mensah	7	2
Chad Baker-Mazara	3	1
Tahirov Diabate	3	3
Lamont Butler	2	2
Aguek Arop	1	1
Matt Bradley	<u>l</u>	1 5
TOTAL	31	5
TOP SCORING PERFORMANCES Matt Bradley vs. UC Riverside (11-9-21)		23
Matt Bradley vs. Cal State Fulleron (12-8-21)		
Matt Bradley at Michigan (12-4-21)		
Nathan Mensah vs. UC San Diego (12-22-21)		
Matt Bradley vs. Georgetown (22-25-21)		
Nathan Mensah at Brigham Young (11-12-21)		
Trey Pulliam vs. Long Beach State (11-30-21)		
Lamont Butler vs. Georgetown (11-25-21)		
Trey Pulliam vs. Saint Mary's)12-17-21)		
Trey Pulliam vs. Cal State Fulleron (12-8-21)		
Matt Bradley vs. UT Arlington (11-20-21)		
Trey Pulliam vs. UC Riverside (11-9-21)		
Matt Bradley vs. Saint Mary's (12-17-21)		
Lamont Butler vs. Arizona State (11-18-21)		
Matt Bradley vs. UC San Diego (12-22-21)		
Keshad Johnson vs. UC San Diego (12-22-21)		

Adam Seiko vs. Saint Mary's (12-17-21)	12
Matt Bradley vs. Long Beach State (11-30-21)	12
Keith Dinwiddie Jr. vs.Long Beach State (11-30-21)	
Matt Bradley vs. Arizona State (11-18-21)	
Trey Pulliam at Brigham Young (11-12-21)	
TOP REBOUNDING PERFORMANCES	
Nathan Mensah vs. Saint Mary's (12-17-21)	13
Nathan Mensah vs. Long Beach State (11-30-21)	
Nathan Mensah vs. UC Riverside (11-9-21)	10
Nathan Mensah vs. UC San Diego (12-22-21)	
Nathan Mensah vs. Cal State Fulleron (12-8-21)	
Nathan Mensah vs. Arizona State (11-18-21)	9
Matt Bradley at Arizona State (11-18-21)	8
Nathan Mensah at Brigham Young (11-12-21)	
Keshad Johnson vs. UC San Diego (12-22-21)	
Trey Pulliam vs. Cal State Fulleron (12-8-21)	
Keshad Johnson at Michigan (12-4-21)	
Matt Bradley vs. Long Beach State (11-30-21)	
Nathan Mensah vs. Southern California (11-26-21)	
Matt Bradley vs. Georgetown (11-25-21)	
Keshad Johnson vs. UT Arlington (11-20-21)	
Matt Bradley vs. UT Arlington (11-20-21)	7
TOP ASSISTS PERFORMANCES	
Trey Pulliam vs. Georgetown (11-25-21)	8
Trey Pulliam vs. UC San Diego (12-22-21)	7

Matt Bradley vs. UC San Diego (12-22-21) Trey Pulliam vs. Saint Mary's (12-17-21)	
Trey Pulliam vs. Long Beach State (11-30-21)	
TOP 3-POINT FG PERFORMANCES	
Adam Seiko vs. Saint Mary's (12-17-21)	4
Matt Bradley vs. UC San Diego (12-22-21)	
Adam Seiko vs. UC San Diego (12-22-21)	
Adam Seiko vs. Cal State Fulleron (12-8-21)	
Lamont Butler vs. Georgetown (11-25-21)	
TOP STEALS PERFORMANCES	
Trey Pulliam vs. Cal State Fulleron (12-8-21)	4
Lamont Butler vs. Long Beach State (11-30-21)	3
Trev Pulliam vs. Georgetown (11-25-21)	

To formati to. car stato ronoron (12 o 21)	
Lamont Butler vs. Long Beach State (11-30-21)	3
Trey Pulliam vs. Georgetown (11-25-21)	3
Lamont Butler vs. Georgetown (11-25-21)	
Lamont Butler vs. UT Arlington (11-20-21)	3

GAMES MISSED

0/11/120 11/1	UUUU	
Lamont But	er	4
	ate	
Adam Seiko.		2
Aquek Arop		1
Jared Barne	#	1
TOTAL		10

 \ast - conference game. ^ - conference tournament game. red - career high

#0 • KESHAD JOHNSON

	Season	Career
Points	13 vs. UC San Diego, 12-22-21	15 vs. Wyoming*, 1-30-21
Rebounds	7 - 3x; last vs. UC San Diego, 12-22-21	13 vs. San Jose State*, 2-8-21
Assists	4 vs. UC San Diego, 12-22-21	4 vs. UC San Diego, 12-22-21
Steals	2 - 2x; last vs. Saint Mary's, 12-17-21	3 vs. Texas Southern, 11-5-19
Blocked Shots	1 - 4x; last vs. CSUF, 12-8-21	2 vs. Saint Mary's, 12-22-20
Minutes	30:24 vs. Saint Mary's, 12-17-21	30:24 vs. Saint Mary's, 12-17-21
10+ Scoring Games	2 time (2-0)	4 times (4-0)
10+ Rebounding Games	2 times (2-0)	

#2 • ADAM SEIKO

	Season	Career
Points	12 vs. Saint Mary's, 12-17-21	14 at Air Force*, 1-22-21
Rebounds	4 vs. UC Riverside, 11-9-21	5 - 3x; last vs. Boise State*, 2-25-21
Assists	2 vs. UC San Diego, 12-22-21	5 - 2x; last vs. San Jose State*, 2-8-21
Steals	2 vs. Cal State Fullerton, 12-8-21	3 vs. Jackson State, 11-27-18
Blocked Shots		1 at New Mexico*, 2-5-19
Minutes	34:30 vs. Cal State Fullerton, 12-8-21	34:30 vs. Cal State Fullerton, 12-8-21
10+ Scoring Games	3 time (3-0)	6 times (5-1)

#3 • MATT BRADLEY

	Season	Career
Points	23 vs. UC Riverside, 11-9-21	29 vs. Colorado~, 2-13-21
Rebounds	8 vs. Arizona State, 11-18-21	10 - 3x; last at Arizona State~, 1-28-21
Assists	6 vs. UC San Diego, 12-22-21	6 - 4x; last vs. UC San Diego, 12-22-21
Steals	2 - 4x, last vs. UC San Diego, 12-22-21	4 vs. Colorado~, 2-13-21
Blocked Shots	1 - 2x; last vs. Georgetown, 11-25-21	2 - 2x; last vs. San Francisco~, 12-5-18
Minutes	36:11 vs. Saint Mary's, 12-17-21	42 vs. Washington~, 1-11-20
20+ Scoring Games	3 times (2-1)	26 times (11-15)
10+ Scoring Games	9 times (8-1)	80 times (33-47)

#4 • TREY PULLIAM

	Season	Career
Points	16 vs. Long Beach State, 11-30-21	18 - 3x; last vs. Boise State*, 2-25-21
Rebounds	7 vs. Cal State Fullerton, 12-8-21	7 vs. Cal State Fullerton, 12-8-21
Assists	8 vs. Georgetown, 11-25-21	8 - 2x; last vs. Georgetown, 11-25-21
Steals	4 vs. Cal State Fullerton, 12-8-21	4 - 2x; last vs. Cal State Fullerton, 12-8-21
Blocked Shots	1 - 2x; last vs. CSUF, 12-8-21	1 - 3x; last vs. Georgetown, 11-25-21
Minutes	37:25 at Michigan, 12-4-21	37:25 at Michigan, 12-4-21
10+ Scoring Games	7 times (5-2)	15 times (13-2)

#5 • LAMONT BUTLER

	Season	Career
Points	16 vs. Georgetown, 11-25-21	16 vs. Georgetown, 11-25-21
Rebounds	4 vs. UT Arlington, 11-20-21	5 - 2x; last vs. San Jose State*, 2-10-21
Assists	3 - 4x; last vs. Long Beach State, 11-30-21	6 vs. Wyoming*, 1-28-21
Steals	3 - 3x; last vs. Long Beach State, 11-30-21	5 at Utah State*, 1-16-21
Blocked Shots	1 vs. Long Beach State, 11-30-21	1 - 2x; last vs. Long Beach State, 11-30-21
Minutes	34:50 vs. Southern California, 11-26-21	34:50 vs. Southern California, 11-26-21
10+ Scoring Games	3 times (3-0)	8 times (7-1)

#10 • KEITH DINWIDDIE JR.

	Season	Career
Points	12 vs. Long Beach State, 11-30-21	13 at Air Force*, 1-22-21
Rebounds	2 - 4x; last vs. Saint Mary's, 12-17-21	2 - 4x; last vs. Saint Mary's, 12-17-21
Assists	1 - 4x; last vs. UC San Diego, 12-22-21	2 at Air Force*, 1-22-21
Steals	1 - 4x; last at Michigan, 12-4-21	2 at Air Force*, 1-24-21
Blocked Shots		
Minutes	21:03 vs. Long Beach State, 11-30-21	21:03 vs. Long Beach State, 11-30-21
10+ Scoring Games	1 time (1-0)	3 times (3-0)

#14 • CADE ALGER

	Season	Career
Points		6 vs. Wyoming*, 1-30-21
Rebounds		2 at Air Force*, 1-24-21
Assists		
Steals	1 vs. Long Beach State, 11-30-21	1 vs. Long Beach State, 11-30-21
Blocked Shots	-	
Minutes	2:53 vs. Long Beach State, 11-30-21	4 vs. Saint Katherine, 12-2-20

#20 • CHAD BAKER-MAZARA

	Season	Career
Points	7 - 2x; last at Michigan, 12-4-21	23 at Fordham#, 1-27-21
Rebounds	6 vs. UC Riverside, 11-9-21	6 - 2x; last vs. UC Riverside, 11-9-21
Assists	2 - 2x; last vs. UC San Diego, 12-22-21	5 vs. Rhode Island#, 1-20-21
Steals	2 vs. UC San Diego, 12-22-21	3 - 3x; last vs. Richmond#, 3-4-21
Blocked Shots	2 vs. Long Beach State, 11-30-21	3 vs. Rhode Island#, 2-27-21
Minutes	18:19 vs. Long Beach State, 11-30-21	34 vs. Rhode Island#, 1-20-21
10+ Scoring Games	-	5 times (4-1)

#21 • JARED BARNETT

	Season	Career
Points		2 - 3x; last vs. San Jose State*, 2-8-21
Rebounds		1 - 2x; last vs. San Jose State*, 2-8-21
Assists		1 - 6x; last vs. Syracuse, 3-19-21
Steals		1 - 4x; last vs. San Jose State*, 2-8-21
Blocked Shots		
Minutes	2:53 vs. Long Beach State, 11-30-21	4 - 3x; last: at Air Force*, 1-22-21
10+ Scoring Games		

#22 • TAHIROU DIABATE

	Season	Career
Points	8 vs. Georgetown, 11-25-21	25 at Pepperdine@, 1-25-20
Rebounds	4 vs. Long Beach State, 11-30-21	11 vs. Santa Clara@, 2-15-18
Assists	-	2 - 2x; last vs. Pacific@, 1-16-20
Steals		4 vs. Ball State@, 12-25-19
Blocked Shots	1 - 3x; last vs. UC San Diego, 12-22-21	4 - 2x; last at Saint Mary's@, 1-30-20
Minutes	11:19 vs. Georgetown, 11-25-21	38 at Santa Clara@, 1-6-18
20+ Scoring Games		1 time (0-1)
10+ Scoring Games		26 times (7-19)
Double-Doubles		3 times (0-3)

#23 • JOSHUA TOMAIC

	Season	Career
Points	9 vs. UT Arlington, 11-20-21	12 vs. San Jose State*, 2-8-21
Rebounds	4 - 2x; last vs. CSUF, 12-8-21	8 vs. Catholic University+, 12-12-17
Assists	1 - 4x; last vs. UC San Diego, 12-22-21	3 vs. UC Irvine, 11-27-20
Steals	1 - 2x; last vs. Saint Mary's, 12-17-21	3 vs. Pepperdine, 12-6-20
Blocked Shots	3 vs. UC Riverside, 11-9-21	3 vs. UC Riverside, 11-9-21
Minutes	29:20 vs. Cal State Fullerton, 12-8-21	29:20 vs. Cal State Fullerton, 12-8-21
10+ Scoring Games		3 times (2-1)

#24 • TYLER BROUGHTON

	Season	Career
Points		
Rebounds	1 vs. UC San Diego, 12-22-21	1 vs. UC San Diego, 12-22-21
Assists	-	1 vs. San Jose State*, 2-8-21
Steals		
Blocked Shots		
Minutes	0:59 vs. vs. UC San Diego, 12-22-21	1:19 vs. San Jose State*, 2-8-21
10+ Scoring Games		

#31 • NATHAN MENSAH

	Season	Career
Points	19 vs. UC San Diego, 12-22-21	19 vs. UC San Diego, 12-22-21
Rebounds	13 vs. Saint Mary's, 12-17-21	15 at Arizona State, 12-10-20
Assists	2 - 3x; last vs. CSUF, 12-8-21	4 vs. San José State*, 3-2-19
Steals	2 - 3x; last vs. Saint Mary's, 12-17-21	3 - 2x; last vs. San Jose State*, 2-8-21
Blocked Shots	4 vs. Georgetown, 11-25-21	6 vs. Saint Mary's, 12-22-20
Minutes	31:41 vs. Cal State Fullerton, 12-8-21	32 vs. Utah State*, 2-9-19
10+ Scoring Games	3 times (2-1)	23 times (20-3)
10+ Rebounding Games	3 times (3-0)	12 times (12-0)
Double-Doubles		5 times (5-0)

#33 • AGUEK AROP

	Season	Career	
Points	9, vs. Southern California, 11-26-21	14, at Air Force*, 1-22-21	
Rebounds	6, vs. Southern California, 11-26-21	7 vs. UC Irvine, 11-27-20	
Assists	1 - 2x; last vs. Saint Mary's, 12-17-21	3 - 4x; last vs. Pepperdine, 12-6-20	
Steals	2 - 4x; last vs. UC San Diego, 12-22-21	4, at Colorado State*, 2-12-19	
Blocked Shots		2 - 6x; last vs. Nevada*, 1-9-21	
Minutes	20:48 vs. Southern California, 11-26-21	26 vs. Nevada*, 2-20-19	
10+ Scoring Games		4 times (3-1)	

* - Mountain West game; ^ - Mountain West Tournament game; + - at Maryland; # - at Duquesne; @ - at Portland; ~ - at California.

MISCELLANEOUS STATISTICS

San Diego State's Record When...

	21-22	Dutcher	SDSU	
- · ·	Season	Era	Streak	
lome way	<u>6-0</u> 0-2	<u>59-8</u> 26-18	Won 15 Lost 2	SDSU is 33-3 in its last 36 and 42-4 in its last 46 home games SDSU is 18-4 in its last 22 road games and 81-47 in its last 128 road games; Aztecs are 78-37 in last 115 road games vs. non-AP top 25 teams.
Neutral	2-1	18-8	Won 1	Aztecs have won 51 of the last 76 games at neutral sites (51-26); Won three of last six meetings with AP Top 25 teams
Scoring First	7-3	73-17	Won 2	SDSU is 190-51 in its last 241 games in which it has scored first. Last loss: at Michigan (12-4-21)
Opponent Scores First	1-0	31-17	Won 6	SDSU is 20-5 in its last 25 and 102-43 in its last 145 games in which the opponent has scored first
Leading at Half Trailing at Half	<u>7-0</u> 1-3	<u>90-11</u> 12-21	Won 21 Lost 2	SDSU is 59-3 in its last 62 and 153-19 in its last 172 games when ahead at half; Last loss: at Utah State (1-16-21); 127-7 in last 134 at home when leading at half SDSU is 17-32 the last 49 times trailing at the half and 43-61 since the start of '10-11
Tied at Half	1-3	12-21	Won 1	SDSU is 17-32 the tast 44 times training at the nair and 43-61 since the start of 10-11 SDSU is 8-5 in last 13 aames that have been tied at half
		14		
Leading with 5:00 Left	7-0	96-7	Won 23	Won 349 of last 361; 164-game winning streak snapped vs. Boise (2-27-16); Last loss before 164-game winning streak: at UW (1-9-10); 35-game streak snapped vs. CSU (1-2-21)
Trailing with 5:00 Left	1-2	5-24	Lost 2	SDSU is 12-67 in its last 79; Last win: vs. Arizona State (11-18-21)
Tied with 5:00 Left	0-1	3-3	Lost 2	SDSU is 6-6 in last 12 outings
In Overtime		1-0	Won 4	SDSU is 22-2 in its last 24 in OT; Last loss: at Cincinnati (12-17-14); Won last eight OT home games
SDSU Outrebounds Opp.	7-0	73-9	Won 25	SDSU is 42-1 in its last 43, 104-16 in its last 120 and 214-35 in its last 249 games
SDSU is Outrebounded	0-3	26-24	Lost 4	SDSU is 16-9 in its last 25 and 66-54 in its last 120 games when outrebounded; Last win: vs. Utah State (3-13-21)
SDSU Commits Fewer TOs	4-1	73-13	Won 2	SDSU is 45-7 in its last 52 and 118-20 in its last 138 when committing fewer turnovers. Last loss: vs. Southern California (11-26-21)
Opp. Commits Fewer TOs	1-1	22-19	Lost 1	SDSU is 85-53 in its last 138 games when committing more turnovers; Last win: vs. UT Arlington (11-20-21)
SDSU More FT Attempts	4-1	65-7	Won 1	SDSU is 36-2 in its last 38 and 203-32 in its last 235 games in the category. Last loss: at Michigan (12-4-21)
Opp. More FT Attempts	3-2	35-22	Won 2	SDSU is 78-53 in its last 131 games in this category. Last win: vs. UC San Diego (12-22-21)
SDSU Shoots Better than Opp.	7-1	88-6	Won 6	SDSU is 60-2 in last 62; 90-6 in last 96; 250-16 in last 266 with higher FG pct. Last loss: at Brigham Young (11-12-21)
Opp. Shoots Better than SDSU	1-2	15-28	Lost 2	SDSU is 40-7 in last 62, 90-6 in last 96, 200-16 in last 206 with higher FG pct. Last vin: vs. UT Arlington (11-20-21)
SDSU Shoots 50% or Better	1-0	38-1	Won 26	70-game win streak snapped at California (12-8-18). Won 85 straight at home when FG pct. >= 50.0 pct. (last loss: UNLY, 1-26-02)
SDSU Shoots Between 40-50%	5-0	48-15	Won 10	Since March 3, 2010, SDSU is 143-33 overall and 76-10 at home
SDSU Shoots 40% or Less	2-3	18-18	Lost 2	SDSU is 141-26 when shooting 38.9 pct. or better (since Jan. 31, 2015); SDSU is 109-8 since Feb. 22, 2012, at home when shooting at least 38.9 pct.
o cl 50% p				
Opp. Shoots 50% or Better	0.2	2-11	Lost 1	Last win: at Air Force (1-22-21)
Opp. Shoots Between 40-50% Opp. Shoots 40% or Less	0-2 8-1	32-18 70-5	Lost 2 Won 7	Last loss: at Michigan (12-4-21); Last win: vs. Wyoming (3-11-21) SDSU is 48-2 in last 50; 279-35 in last 314 times the opponent has shot 40 pct. or less;. Last loss: at Brigham Young (11-12-21)
	0-1	70-5	WUII 7	
SDSU Bench Outscores Opp.	4-2	60-13	Lost 1	SDSU is 39-5 in its last 44 and 187-37 in this category since the beginning of the 2010-11 season; Aztecs are 155-33 in last 188 games
Opp. Bench Outscores SDSU	4-1	42-20	Won 4	SDSU is 98-54 in this category since the beginning of the 2010-11 season
SDSU Scores Less Than 60	0-2	1-11	Lost 5	SDSU is 24-39 in its last 63 games when scoring less than 60 points; Last win: vs. San Jose State (12-8-19)
DSU Scores At Least 60 & Less Than 70	5-1	29-15	Won 4	SDSU is 85-38 in its last 123 games. Last loss: at Brigham Young (11-12-21); SDSU has won 22 straight games when scoring at least 65 points and 55-1 since March 15, 2019
SDSU Scores Between 70-79	3-0	35-5	Won 22	SDSU is 37-5 in last 42, 124-13 in its last 137 when scoring 70-79. Last loss: vs. Fresno State (3-6-19); 42-3 at home in last 45
SDSU Scores Between 80-89 SDSU Scores Between 90-99		25-3 13-0	Won 18 Won 28	SDSU is 46-5 in its last 51 games when scoring between 80-89 points The Aztecs have won 28 straight games and are 38-2 since 1999-2000 when scoring 90+ points
SDSU Scores 100+		1-0	Won 20 Won 27	The Aztecs have won 20 straight games when reaching triple digits. SDSU is 4-0 in games where it has scored 100+ points since the 1999-2000 season.
Opp. Scores Less Than 60	5-1	56-3	Won 4	SDSU is 66-3 in its last 69 games in the category; Last loss: vs. Southern California (11-26-21)
	1.0	10.0		SDSU has won 48 straight home games when holding its opponent to 60 or fewer points; SDSU is 127-3 the last 130 home games when holding the opponent to 60 points or less
Opp. Scores Less Than 50	1-0	10-0	Won 14	SDSU is 63-3 in last 66 in this category (losses: at UW, 12-7-14; vs. Wyo., 3-14-15; Little Rock, 11-21-15)
Opp. Scores Between 50-59 Opp. Scores Between 60-69	<u>4-1</u> 2-1	<u>46-3</u> 31-8	Won 2 Won 2	SDSU is 46-3 in its last 49 games and 86-11 in last 97 games in this category; 74-2 in last 76 home games SDSU is 14-2 in last 16 games; 86-30 in the category since the start of 2010-11.
Opp. Scores Between 70-79	1-0	15-10	Lost 2	SDSU is 31-31 in its last 62 games when allowing between 70-79 points
Opp. Scores Between 80-89	10	1-10	Lost 4	SDSU is 3-15 since the beginning of the 2010-11 sector in this category.
Opp. Scores Between 90-99		0-3	Lost 3	SDSU snapped a 24-game losing streak in the category by winning at TCU (3-3-12)
Opp. Scores 100+			Lost 9	The Aztecs are 0-3 in this category since the 1999-2000 season.
Wearing Black	1.0	33-20	Won 4	SDSU is 19-3 in last 22 and 76-51 in its last 127 in the black uniforms; Last worn at home: vs. UNLV (2-22-20)
Wearing Alternate Black (Red Writing)	1-2	14-3	Won 1	Worn at San Diego, vs. Creighton, at CSU, at USU, at WYO, at Fresno State, at UNLY, at UNM, at AFA at Boise State, vs. UNLY, at NEV, at ASU, vs. SMC
Wearing Red Wearing White	6-1	<u>2-0</u> 63-12	Won 3 Won 3	Aztecs are 17-5 in their last 22 when wearing red since the start of 2010-11; Last worn: vs. Nevada (1-18-20) 34-3 in last 37; Last wore on the road at Fresno State (2-20-21); Last neutral: vs. Southern California (11-26-21); 15-game win streak ended vs. Utah State (3-7-20)
Wearing Retro White	0-1	3-1	Won 2	Wore vs. USD and vs. No. 2/3 Kansas in 2015-16: vs. Alabama State. Wyomina. Air Force in 2016-17: vs. Georaia and California. USU. (SU in 2017-18
Wearing Retro White Shorts		7-0	Won 7	Debuted vs. Colorado State (1-4-21)
Wearing Camouflage			Lost 1	SDSU lost to No. 9/9 Syracuse (11-11-12)
Wearing Pewter Gray			Won 2	Uniforms made its debut vs. USD (12-15-12); Also worn against UNLV (1-16-13), FS (2-9-13), BSU (3-13-13)
Wearing Turquoise	1-0	5-0	Won 8	Made its debut vs. Bakersfield (11-20-14); Also vs. SD Christian (11-18-15), vs. Savannah St. (11-28-16), vs. McNeese (11-17-17), Jackson St. (11-27-18),
				Tennessee State (11-25-19), UC Irvine (11-27-20), UT Arlington (11-20-21)
On Monday		4-1	Won 3	Aztecs are 16-3 on Monday since the beginning of 2010-11. Last loss: vs. (1/1) Duke (11-19-18)
On Tuesday	2-0	18-5	Won 8	SDSU is 50-12 in its last 62 games played on Tuesday. Last loss: at Utah State (2-26-19)
On Wednesday	2-0	20-5	Won 13	SDSU is 35-9 in last 44 and 65-17 in its last 82 games played on Wednesday
On Thursday	2-0	15-2	Won 6	Aztecs played just 39 Thursday games since the start of the 2010-11 season.
	1-2	12-4	Won 1	SDSU is 34-9 in its last 43 games played on the day
On Friday	1-1	29-16	Lost 1	SDSU is 83-40 in its last 123 games played on Saturday. Seven-game win streak snapped vs. UNLV (2-22-20)
On Saturday	1-1			The Aztecs have played only 27 Sunday games since the beginning of the 2010-11 campaign (19-8)
On Friday On Saturday On Sunday	1-1	6-1	Won 6	the Aziets have played only 27 sonday games since the beginning of the 2010-11 campaign (17-0)
On Saturday On Sunday		6-1		
On Saturday On Sunday In November	5-2	6-1 25-6	Won 1	SDSU is 59-15 in November since the beginning of the 2010-11 campaign
On Saturday On Sunday In November In December		6-1 25-6 18-7	Won 1 Won 3	SDSU is 59-15 in November since the beginning of the 2010-11 campaign The Aztecs are 62-16 in their last 78 games played in December. Last loss: at Michigan (12-4-21)
On Saturday On Sunday In November	5-2	6-1 25-6	Won 1	SDSU is 59-15 in November since the beginning of the 2010-11 campaign