# SAN DIEGO STATE BASKETBALL

15 NCAA Tournament Appearances (8 times in last 12 years) • Record 14-Time Mountain West Conference Champion

Contacts: Mike May, Senior Associate AD of Communications and Media Relations (e-mail: mmay@sdsu.edu) • Richard Stern, Assistant Media Relations Director (e-mail: rstern@sdsu.edu)

#### LIVE COVERAGE

TV/Stream: FloSports
Ty Collins (play-by-play)
Bill Herenda (analyst)

**FLOSPORTS** 

#### Aztec Radio Network: 101.5 KGB | XTRA 1360

(pregame starts at 7:30 p.m. MT) Ted Leitner (play-by-play) Jon Schaeffer (pre-half-post)



101 **(GB** 

Live Stats: GoAztecs.com

#### SCHEDULE / RESULTS

#### Record: 6-3 | Home: 5-0, Away: 0-2, Neutral: 1-1 MW Record: 0-0 | Home: 0-0, Away: 0-0

	101014		indicate of the age of o	
Date	SDSU	Орр.	Opponent (TV/Stream)	Time/Results
<u>N.9</u>	rv/		UC RIVERSIDE (YurView)	W, 66-53
N.12	rv/	rv/	at Brigham Young (BYUtv)	
<u>N.18</u>			ARIZONA STATE (CBSSN)	W, 65-63
N.20			UT ARLINGTON (YurView)	W, 68-62
N.25			^vs. Georgetown (ESPN2)	W, 73-56
N.26		24/25	^vs. Southern California (ESPN2)	L, 43-58
N.30			LONG BEACH STATE (Stadium)	W, 72-47
D.4		24/24	at Michigan (CBS)	L, 58-72
D.8			CAL STATE FULLERTON (YurView)	W, 66-56
D.17		/rv	#vs. Saint Mary's (FloSports)	8 p.m. MT
D.22			UC SAN DIEGO (Stadium)	6 p.m. PT
D.28			SAN DIEGO CHRISTIAN (YurView)	6 p.m. PT
<u>J.1</u>			*at UNLV (CBS)	1 p.m. PT
<u>J.5</u>			*FRESNO STATE (FS1)	7:30 p.m. PT
J.8			*NEVADA (CBS)	
<u>J.12</u>			*at Wyoming (CBSSN)	
<u>J.15</u>			*at New Mexico (CBSSN)	7 p.m. MT
<u>J.18</u>			*UNLV (CBSSN)	6 p.m. PT
J.22			*BOISE STATE (CBSSN)	6:30 p.m. PT
J.26			*at Utah State (FS1)	9 p.m. MT
<u>J.31</u>			*NEW MEXICO (FS1)	7 p.m. PT
<u>F.4</u>			*at Colorado State (FS1)	7 p.m. MT
<u>F.9</u>			*at San Jose State (CBSSN)	8 p.m. PT
<u>F.12</u>			*AIR FORCE (CBSSN)	5 p.m. PT
<u>F.15</u>			*UTAH STATE (CBSSN)	
<u>F.19</u>			*at Fresno State (CBSSN)	7 p.m. PT
F.22			*at Boise State (CBSSN)	8 p.m. MT
F.25			*SAN JOSE STATE (FS1)	8 p.m. PT
M.1			*COLORADO STATE (CBSSN)	7:30 p.m. PT
M.5			*at Nevada (CBSSN)	7:30 p.m. PT
M.9			+MWT First Round (MWN)	TBA
<u>M.10</u>			+MWT Quarterfinal (CBSSN)	TBA
M.11			+MWT Semifinal (CBSSN)	TBA
<u>M.12</u>			+MWT Championship (CBS)	TBA

^ - Paycom Wooden Legacy (Anaheim, Calif.). # - Jerry Colangelo Classic (Phoenix, Ariz.).

\* - Mountain West Game. + - MW Tournament (Thomas & Mack Center, Las Vegas Nev.)

#### GAME 10

#### SAN DIEGO STATE AZTECS (6-3) vs. (--/rv) SAINT MARY'S COLLEGE GAELS (10-2)

Fri., Dec. 17 • 8 p.m. MT • Footprint Center • Phoenix, Ariz.



#### SAN DIEGO STATE

Head Coach: Brian Dutcher Career Record: 102-34 (5th Season) Record at San Diego State: Same Record vs. SMC: 1-0



#### SAINT MARY'S COLLEGE

Head Coach: Randy Bennett Career Record: 463-194 (21st season) Record at SMC: Same Record vs. SDSU: 5-4

#### **OFF THE TOP** (through games of Tuesday, Dec. 14)

- Owners of the nation's ninth-best winning percentage in regular season neutral site games since the start of the 2009-10 campaign, San Diego State plays its third of three neutral site games this season, when the Aztecs face off against Saint Mary's at Footprint Center in Phoenix, Ariz. on Friday evening.
- San Diego State has won 8 of its last 11 games against the West Coast Conference
  and is 2-0 during that span in neutral site games, including last year's 74-49 victory over the Gaels at Cal Poly. In that game, Nathan Mensah finished with 18
  points, 13 rebounds and 6 blocks. He was one of three players last year to post that
- SERIES INFORMATION
  Overall: Tied, 6

Current Streak: San Diego State, W2
In San Diego: San Diego State, 3-2
In Moraga: Tied, 2-2
Neutral Sites: Saint Mary's, 2-1
Last Meeting: SDSU, 74-49, D.22.20

- stat line and among them had the best shooting .889 (8-of-9 FGs) & free throw percentage 1.000 (2-of-2).
- San Diego State will play two teams from the West Coast Conference this season, Brigham Young and Saint Mary's. Since the start of the 2009-10 season, SDSU is 21-6 against West Coast Conference opposition, including 2-1 vs. the Gaels. In those three games, the Aztecs are outscoring Saint Mary's by an average of 5.7 points per game.
- Since the beginning of the 2009-10 campaign, San Diego State's 25-9 regular season neutral court record is ninth nationally (see box below).
- San Diego State continues to be an elite defensive team. Nationally, according to KenPom, the Aztecs are 9th in defensive efficiency, 17th
  in field goal percentage defense and 31st in 3-point percentage defense. San Diego State has held seven of its nine opponents to less than
  39.3 shooting from the field and denied Long Beach State a 3-point field goal on all its 11 attempts.
- San Diego State will be without sophomore guard Lamont Butler for the third consecutive game. Butler, who had 11 points, three assists
  and three steals in the Long Beach State, suffered a wrist injury and missed both the Michigan and Cal State Fullerton contests. For the
  season, the sophomore is averaging 9.7 points (3rd on the team), 2.1 rebounds and 2.0 assists.
- The last time out, San Diego State defeated Cal State Fullerton, 66-56. The victory was the 30th straight against the current slate of Big West teams and its third consecutive win over the Titans.
- Senior guard Matt Bradley scored a team high 22 points (9-of-18 FG) with two rebounds and three assists and a steal. In his last five
  games he has shot 43.2 percent (32-of-74) from the field and has five double digit scoring games, including back-to-back 22-point efforts
  in the last two contests.
- Senior guard Trey Pulliam has reached double figure scoring in 6-of-9 games this season. In the last three outings, he has shot 50.0
  percent (14-of-28) with 10 assists, eight steals and one block. In the two games since Lamont Butler went down, he has played 73 of a
  possible 80 minutes, the most minutes in a two-game stretch in his major college career. Against Cal State Fullerton, he had 15 points,
  four steals and three assists to go along with a career-high seven rebounds.
- Senior forward Nathan Mensah rejected three shots against Cal State Fullerton and passed San Diego State Hall of Famer Michael Cage
  for 4th on the program's all-time list. He has multiple blocks in six straight games (17 total) and at least one blocked shot (30 total) in
  his last 16 games.
- Senior guard Adam Seiko, has scored 19 points in the last three games, after totaling 13 in the first four contests of the season. His three
   3-pointers vs. Cal State Fullerton were his most in a game since a four 3-point effort at Air Force on Jan. 22, 2021. In his career, when he

#### **CAREER BLOCKS**

Nathan Mensah enters his senior sesaon as as one of just 10 Aztec players with 100 career blacked shots.

Rk.	Player, Seasons	GP	Blks
1.	Skylar Spencer, 13-14-15-16	144	303
2.	Leonard Allen, 82-83-84-85	116	214
3.	Malcolm Thomas, 10-11	71	127
4.	Nathan Mensah, 19-20-21-22	84	121
5.	Michael Cage, 81-82-83-84	112	118
6.	Joe McNaull, 91-92-93	86	114
7.	Malik Pope, 15-16-17-18	125	113
8.	Aerick Sanders, 01-02-03-04	109	105
9.	Billy White, 08-09-10-11	134	102
10.	Marcelo Correa, 97-98-99-00-01	112	100

#### **BEST OF THE BEST**

Below is a look at the best record since the start of the 2019-20 campaign.

Rk.	Team	W	L	Pct.
1.	Gonzaga	70	5	.933
2.	Baylor	63	6	.913
3.	San Diego State	59	10	.855
4.	Stephen F. Austin	52	10	.839
5.	Kansas	57	13	.814
6.	Belmont	60	14	.811
7.	Houston	59	14	.808
8.	Liberty	58	14	.806
9.	Southern California	57	17	.770
10.	Winthrop	53	16	.768

#### **BEST NEUTRAL RECORDS**

Below is a look at the best neutral site regular-season records in the nation since the start of the 2009-10 campaign.

<u>lk.Te</u>	eam	W	L_	Pct.
1.	Duke	46	6	.885
2.	Villanova	37	9	.804
3.	Virginia	25	7	.781
	Colorado State	25	7	.781
5.	Gonzaga	41	12	.774
6.	Kansas	34	10	.773
7.	Baylor	30	9	.769
8.	Florida State	31	11	.738
9.	San Diego State	25	9	.735
10.	West Virginia	41	15	.732

### San Diego State Aztecs: 2021-22 Record: 6-3 (H: 5-0; A: 0-2; N: 1-1) 0-0 MW 14-Time MW Champions, 13 Postseason Berths in Last 15 Years

- SDSU has won at least 19 games in 16 straight seasons SDSU has advanced to the postseason in 13 of the last 15 seasons in which a champions was crowned (2006 NCAA, 2007-09 NIT, 2010-15 NCAA, 2016 NIT, 2018 NCAA, 2021 NCAA).
- SDSU has won 57 of last 60 gms. when leading at the half.
- SDSU has won its last 58 of 60 when having a higher FG pct.

beginning of the 2009-10 season.

- Since its founding in 1999, no men's basketball program has won more Mountain West championships (regular-season and tournament) than San Diego State's 14.
- Since 2006, SDSU's 12 appearances in its conference championship game are the second most in Division I.
- SDSU's 17 MW wins in 2019-20 are the most in MW history.

			•	SDSU	J is 8th n	ationally	in winning	percento	age (.754) since the
0	Keshad Johnson (KEY-shawd) Forward, 6-7, 210, Jr2L Oakland, Calif. (San Leandro HS)	2021-22 2020-21 <b>Career Hi</b> ç San Jose Sto	-		, ,		.333 1)   <u>Rebs:</u>	13, vs.	Has started the fir last 21 gms. had C 39-of-82 (.476), 2 from 3.6 in the last minutes in 24 of la
7	Adam Seiko	2021-22 2020-21	<b>PPG</b> 4.6 4.2	2.3 2.0	0.6 1.4	.367 .347	3FG 8-24 .329	.783	Competed for the 2.5 assts 34 tre

2021-22

2020-21

irst nine games of the season, after 42 games coming off the bench... In CH 15 pts. vs. Wyo. (1-30-21) & CH 13 rebs. vs. SJSU (2-8-21) & has shot 22-of-35 FT (.629) to average 4.9 pts, w/3.9 rebs... Rebs. have jumped ıst two yrs. to 4.1 this year... Played in 51 career gms. (43-8)... Double digit last 25 gms... Only scholarship member of the 2019 class. e Ugandan NT in AfroBasket 2021 this summer & avg 13.0 pts, 3.4 rebs,

treys in his last 29 RS gms... 17 career gms. w/multiple treys (14-3)... are a single season career high... Made a CH six FTs in comeback win vs. Pepperdine (12-6-20)... Only 50 TOs in 1,455 career mins. (1 TO every 29.1 minutes)... Career Highs: Pts: 14, at Air Force (1-22-21) | Rebs: 5, 3x last vs. Boise State (2-25-21) | Asts: 5, 2x last vs. SJSU (2-8-21) 76.7 pct. of career FGs are threes (69-of-90)... Has a career 1.54:1 A/TO ratio. RPG ΔPG FG 3FG

On Wooden, Naismith & Jerry West Award Watch Lists... MW Preseason Newcomer of the Year... Scored in double figures in 28 of his last 31 games... 1,424 pts. in 94 career gms (1-of 12 players nationally to score at least 1,290 pts in the previous 3 yrs)... In 2020-21, <u>was 1-of-5 plrs in DI to avg 18.0 ppg, while shooting at least .455 overall, .364 from</u> distance, a minimum of .821 from the line, and grabbing 4.6 rebounds per game.

2020-21 HM All-MW... Has a major college record of 59-10 in his two+ years as an Aztec. Has 12 double-digit scoring efforts in last 20 games after posting 2 in his first 49 games. Last 19 gms.: 10.6 ppg, 3.2 rpg, 3.7 apg, 1.8 spg... Hit GW runner as time expired to lift SDSU past Nev (1-9-21)... First SDSU GW shot at the buzzer since Jamaal Franklin (3-8-12)... Has two B-2-B 10+ pt games this season & four in his career.

CH 16 points vs. Georgetown (11-25)... No double-digit scoring gms. in first 12 gms; 7 in last 20 (7.1 ppg) last season... 41 assists in last 19 ams... Scored in 22 of last 23 ams... Scored 13 points, CH five steals and played 25 minutes in game at USU (1-16-21)... Only SDSU player in the last 25 seasons to post a 13-5 game off the bench... 1st Aztec in the last 26 yrs w/ a perfect shooting night (6-of-6 FG & 3-of-3 3FG vs. Georgetown) w/ those minimums.

Among all DI players, his 30.7 pts./40 min. was 5th (min. 40 mins.) in 2020-21... Has a three in 9-of-16 appearances & multiple threes in 5 of those 9... A class of 2020's top-50 shooting guards nationally (#47) by Rivals.com... As a senior earned co-POY for both the All-City Open Division & All-CIF LA City Section... As a junior, led team to LA City Section Open Div. title, the #5 state & #22 national ranking.

A three-star recruit according to Rivals and 247Sports, who also had him rated as the No. 27 center in the nation... Went 101-12 in high school, including a 37-0 mark in Tri-County Athletic League (TCAL) play... Won three TCAL championships and back-to-back (2017-18 & 2018-19) CIF North Coast Section Division III titles... As a sophomore earned honorable mention All-TCAL distinction as Salesian went 31-1, including 10-0 in league play.

Had 13 pts. in last 6 gms of 2021-22 ... Scored his first career points on a dunk and subsequent free throw at Air Force (1-22-21)... Non-scholarship forward who spent 2019-20 as a redshirt at Seattle U... As a HS sr. avgd. 18.0 pts, 13.2 rebs & 3.0 assists & finished with more than 1,000-career points... Named a first-team Front Row Preps All-Region and CalHiSports.com All-State performer as well as D5 Scholar AoY following sr. campaign.

Matched CH w/6 rebs vs. UCR (11-9-21)... Last season was 1-of-15 players nationally to avg. 15.6 pts, 4.7 rebs, 1.9 assists, 1.6 steals and 1.4 blocks per 40 minutes played, 1-of-4 to return this season and the only underclassman... 1-of-2 players in 2020-21 to go at least 5-of-5 from distance, dish out at least five assists and nab at least three steals in a game (vs. Rhode Island - 1-20-21)... When he scores at least 15 points, his team is 4-0.

Has appeared in the scoring column in 92-of-99 career games and 71 of the last 74 games in which he's played... 1-of-21 active players who in a min. of 98 games has shot 54.9 percent and grabbed at least 393 rebs... His 54.6 career FG% is the second highest on the team among players who have multiple DI seasons... Did not compete in 2020-21 after opting out of the season.

SH 9 pts., 4 rebs. vs. UTA (11/20)... Last 14 gms. of 2020-21: 5.1 ppg, 26-of-45 FGs (57.7 pct.)... Had more points last season (128) than the three previous combined (83)... Had more rebs. last season (93), than previous three season combined (71)... Had 17 assists last season (zero in 71 minutes in 2019-20)... Career 52.1 pct. FG shooter... Has played in 39 straight gms. (37 for SDSU), after playing in 60 of his first 95 gms. at Maryland.

Has a block in CH 16 strt. ams (30 total blocks)... No. 4 on SDSU career blocks list (121)... Has won 54 of 69 career starts (.783)... When he shoots at least .500 in a game, SDSU is 43-11... 2020-21 HM All-MW & All-Defensive Team... Recorded 5th double-double with CH 18 pts., 13 rebs. & CH 6 blks. vs. SMC (12-22-20)... Only SDSU player in last 25 seasons to have a game with 18-13-6 in those categories.

Last 15 gms. played: 58 pts. (3.9 ppg), 24-38 (.632) FGs, 37 rebs (25 off.) in 159 mins... Has more or equal offensive to defensive boards in 53 of 79 career gms... Last season, averaged 12.0 pts. and 6.6 rebs. per 40 minutes played... 66-of-115 rebs since 2019-20 are on off. glass... Avg. 4.3 offensive rebounds per 40 minutes last season... Multiple offensive rebounds in 13 of the last 26 games he has played... Has a 7-foot wingspan.

### Guard, 6-4, 220, Sr.-TR San Bernardino, Calif. (Wasatch Academy/Cal)

Guard, 6-2, 200, So.-1L

Guard. 6-0. 185. So.-SQ

Forward, 6-9, 210, Fr.-HL

Cade Alger

Forward, 6-9, 190, So-SQ

Guard. 6-7. 190. So.-TR

Trey Pulliam (pull-EE-yum)

Boston, Mass. (Sierra Canyon HS (Calif.))

Matt Bradlev

Guard, 6-3, 180, Sr.-2L Bryan, Texas (Consolidated HS /Navarro College)

amont Butler

Moreno Valley, Calif. (Riverside Poly HS)

Los Angeles, Calif. (Fairfax Senior HS)

Richmond, Calif. (Salesian College Prep)

Ripon, Calif. (Ripon Christian HS/Seattle U)

Chad Baker-Mazara

Santo Domingo, D.R. (SPIRE Academy/Duquesne)

(tuh-HERO dee-ah-BOT-aye) Forward, 6-9, 225, Sr.-TR

Bamako, Mali (Teikyo Nagaoka HS/Portland)

Tahirou Diabate

Joshua Tomaić

Forward, 6-10, 230, Sr.-3L

Keith Dinwiddie Jr.

Demarshay Johnson Jr.

(AL-jer like Alger Hiss)

2021-22 10.9 3.4 3.3 2020-21 7.3 30 27 Career Highs: Pts: 18, 3x, vs. Boise State (2-25-21) | Rebs: 7, vs CS Fullerton (12-8-21) | <u>Asts:</u> 8, 2x, last vs. Georgetown (11-25-21)

PPG

150

18.0

PPG

48 2.1

4.6 1.7 .455

RPG APG

Career Highs: Pts: 29, vs. Colorado (2-13-21) | Rebs: 10

3x, last at Ariz. St. (1-28-21) | Asts: 6, 3x, vs. Stanford (3-10-21)

2021-22 9.7 2.1 2.0 .458 8-17 16-22 2020-21 4.3 1.7 1.5 .290 .667 .396

431

FG 3FG

.409

411

258

.364 .821

8-23 .667

271

767

FT

Career Highs: Pts: 16, vs. Georgetown (11-25-21) | Rebs: 5 2x, last vs. San Jose State (2-10-21) | Asts: 6, vs. Wyoming (1-28-21) **RPG** APG FG

2021-22 3.4 0.8 0.3 314 280 2020-21 5.1 0.3 0.4 .448 .455 Career Highs: Pts: 13, at Air Force (1-22-21) | Rebs: 2, 2x, last at Michigan (12-4-21) | Asts: 2, at Air Force (1-22-21)

RPG APG 3FG 2021-22

Career Highs: Pts: - | Rebs: - | Asts: -

RPG APG 3FG FG 2021-22 000 000 0.0 0.0 0.0 .600 2020-21 0.0 833 000 16 0.3 Career Highs: Pts: 6, vs. Wyoming (1-30-21) | Rebs: 2, at Air Force (1-24-21) | Asts:

APG FG 3FG FT **PPG** RPG 3.7 1.8 0.4 .265 9.5 2.9 438 .417 1.1

2021-22 3-13 12-13 2020-21 .813 Career Highs: Pts: 23, at Fordham (1-27-21) | Rebs: 6, 2x, last vs. UC Riverside (11-9-21) Asts: 2, 2x, last vs. CF Fullerton (12-8-21)

PPG RPG ΔPG FG 3FG 2021-22 2.2 2.2 0.0 5-15 0-1 9.6 5.1 0.4 .551 .667

FT 3-6 Career Highs: Pts: 29, at Pepperdine (1-25-20) | Rebs: 11 vs. Santa Clara (2-15-18) | Asts: 2, 2x, last vs. Pacific (1-16-20)

RPG 6-11 2021-22 2.6 1.9 0.4 7-22 3-13 2020-21 505 217 694 4.6 3.3 0.6 Career Highs: Pts: 12, vs. San Jose State (2-8-21) | Rebs: 8 vs. Catholic Univ. (12-12-17) | Asts: 3, vs. UC Irvine (11-27-20)

(toe-MY-itch) Forward, 6-9, 230, Sr.-1L Lanzarote, Spain (Canarias Academy/Maryland) Nathan Mensah

Labadi, Accra, Ghana (Findlay Prep (Nev.))

APG 2021-22 7.4 77 09 521 1-3 500 2020-21 8.1 6.1 0.6 .579 .000 Career Highs: Pts: 18, 2x, last at Brigham Young (11-9-21)

Irvine (11-27-20) | Asts: 3, 4x, last vs. Pepperdine (12-6-20)

.600 Rebs: 15, at Arizona St. (12-10-20) | Asts: 4, vs. San Jose St. (3-2-19) APG FG

0-3 484 Career Highs: Pts: 14, at Air Force (1-22-21) | Rebs: 7, vs. UC

Aguek Arop Forward, 6-6, 220, Sr.-31 (ah-GWUK ah-ROPE) Omaha, Neb. (Omaha South HS)

5th year Head Coach / 102-34 • 23rd season at SDSU / 33rd seasons overall

2021-22

2020-21

3.3 3.2 0.2 9-17

4.2 2.3 0.7 .485

(MEN-suh)

Only first year coach in the country to guide his team to the NCAA Tournament in 2017-18 season

2-4

.154

At least 21 victories in each of his first 4 seasons as HC. A member of all of SDSU's record 14 MW championships Helped Michigan to 3 NCAA national championship game appearances including the program's first national title in 1989.

- His teams are 85-6 when owning a higher FG pct.
- His teams are 68-5 when the opponent shoots 40 pct. or less from the floor.
- His teams are 59-8 at home & 32-3 in its last 35 hm games.

RED indicates probable starter, BLACK indicates reserve, GOLD indicates player is injured and is not expected to play. Shooting percentages are calculated once 25 attempts are made in a category.

SCHI	EDULE/RESULTS		
Date	Opponent (Television/Stre	am)	Note
N.3	ST. KATHERINE (exhibition)	W, 65-44	» SDSU is 3-0 vs. the Firebirds and have won 28 consecutive exhibition contest
N.9	UC RIVERSIDE (YurView)	W, 66-53	» San Diego State is 12-0 all-time; 8-0 in four matchups in Viejas and have an average margin of victory of 21.3 points in those games
N.12	at Brigham Young (BYUtv)	L, 60-66	» The Aztecs defeated the Cougars 76-71 in its previous game in Provo (11/9/19), but after this loss are just 4-30 all time at BYU
N.18	ARIZONA STATE (CBSSN)	W, 65-63	» ASU leads the series 18-12, incl. 2-1 in the last thre3e in Viejas; the Aztecs won at ASU last season (80-68) when the Sun Devils were ranked No. 23
N.20	UT ARLINGTON (YurView)	W, 68-62	» This was the first meeting between these programs; SDSU is 3-3 at home against Sun Belt Conference teams
N.25	^vs. Georgetown (ESPN2)	W, 73-56	» San Diego State has evened the series, 1-1, and has won six straight vs. Big East opponents
N.26	^vs. Southern California (ESPN2)	L, 43-58	» USC leads the series 11-3, and snapped SDSU's two game winning streak against the Trojans
N.30	LONG BEACH STATE (Stadium)	W, 72-47	» The Aztecs have won 15 of the last 16 matchups, including the last seven straight; Overall SDSU has a 39-22 advantage in the all-time series
D.4	at Michigan (CBS)	L, 58-72	» The Aztecs are 0-1 against Michigan; Coach Dutcher recruited Coach Howard to Michigan & was on the bench for the team's 1989 national title
D.8	CAL STATE FULLERTON (YurView)	W, 66-56	» San Diego State is 22-10 all-time against Cal State Fullerton; On its home floor, SDSU is 13-4 against the Titans
D.17	#vs. Saint Mary's (FloSports)	8 p.m. MT	» The Aztecs have won 6 of the 12 all-time meetings, but are 1-2 on a neutral court following a 74-49 win at Cal Poly in 2020-21 season
D.22	UC SAN DIEGO (Stadium)	6 p.m. PT	» SDSU leads 11-0 in the all-time series (all games played on the Aztecs home court); This will be the first meeting as Division I opponents
D.28	SAN DIEGO CHRISTIAN (YurView)	6 p.m. PT	» Aztecs are 9-0 vs. San Diego Christian; SDSU has outscored SDCC 762-to-448 in the series, an average of 84.6-to-54.2 points per game.
<u>J.1</u>	*at UNLV (CBS)	1 p.m. PT	» Aztecs are 17-2 in last 19 vs. UNLV (any location); SDSU 11-1 in its last 12 games vs. UNLV at Thomas & Mack Center
<u>J.5</u>	*FRESNO STATE (FS1)	7:30 p.m. PT	» San Diego State snapped a three game slide at home to Fresno State in 2019-20, but is 7-3 in last 10 contests vs. the Bulldogs at Viejas
<u>J.8</u>	*NEVADA (CBS)	1 p.m. PT	» SDSU is 9-0 vs. Nevada at home in the MW era, including last year's series sweep, and is 11-1 all-time at home vs. the Wolf Pack
<u>J.12</u>	*at Wyoming (CBSSN)	8 p.m. MT	» Will be the Aztecs' second game in Laramie since Dec. 27, 2017; 9-1 in last ten games vs. Cowboys regardless of location
<u>J.15</u>	*at New Mexico (CBSSN)	7 p.m. MT	» The 28-point win (85-57 on 1-29-20) in its last game at New Mexico is SDSU's largest in The Pit in 42 all-time games (12-30 record at UNM)
<u>J.18</u>	*UNLV (CBSSN)	6 p.m. PT	» SDSU had gone 342 days without a loss & had a 26-game win streak snapped the last time UNLY was in Viejas (2-22-20). SDSU is 6-1 in the last 7 in VA
J.22	*BOISE STATE (CBSSN)	6:30 p.m. PT	» San Diego State is 7-2 all-time at home against the Broncos & has won the last five in a row at Viejas Arena
J.26	*at Utah State (FS1)	9 p.m. MT	» SDSU is 4-3 at USU in the MW era & last season handed SDSU back-to-back losses for the first time in 48 games (March 6 & 9, 2019)
J.31	*NEW MEXICO (FS1)	7 p.m. PT	» The Aztecs 25.5 average margin of victory in 2019-20 is largest by any UNM opponent in at least 25 years; 6-1 in last seven vs. UNM at home
F.4	*at Colorado State (FS1)	7 p.m. MT	» SDSU is 11-4 in its last 15 at CSU. The last two times CSU lost by double digits in Moby Arena, it has been at the hands of the Aztecs
<u>F.9</u>	*at San Jose State (CBSSN)	8 p.m. PT	» San Diego State's first game in San Jose since 2-2-19; Aztecs are 12-1 in the last 13 vs. SJSU including 5-1 on the Spartans court
<u>F.12</u>	*AIR FORCE (CBSSN)	5 p.m. PT	» SDSU is 33-6 vs. Air Force in games played in San Diego; Aztecs are 14-0 in Viejas against the Falcons since the 2005 season
<u>F.15</u>	*UTAH STATE (CBSSN)	7 p.m. PT	» Aztecs overcame 10-pt. 2nd half deficit on 2-1-20; SDSU is 7-0 vs. Utah State at home since Aggies joined the league in '13-14
<u>F.19</u>	*at Fresno State (CBSSN)	7 p.m. PT	» Dating back to 1941, SDSU is 24-33 in Fresno, but in the 12 games since the Save Mart Center opened the Aztecs are 8-4
F.22	*at Boise State (CBSSN)	8 p.m. MT	» SDSU broke a three-game winless streak in Boise on 2-16-20, its last trip to at ExtraMile Arena, and is 4-5 all-time in Boise
F.25	*SAN JOSE STATE (FS1)	8 p.m. PT	» The Aztecs are 30-8 all-time vs. SJSU at home and 12-1 in their last 13, including nine in a row
<u>M.1</u>	*COLORADO STATE (CBSSN)	7:30 p.m. PT	» SDSU has won six of the last seven meetings; 18-4 vs. Colorado State all-time in Viejas Arena
M.5	*at Nevada (cBSSN)	7:30 p.m. PT	» In its last appearance in Reno (W, 83-76 on 2-29-20), SDSU snapped UNR's 20-game home MW winning streak; Aztecs are 6-5 all-time in Reno
Mounto	ain West Championship (Thomo	ıs & Mack Cente	r; Las Vegas, Nev.)
M.9	First Round (MWN) » The Azt	ecs will be in search	of their seventh Mountain West tournament championship.
M.10	Quarterfinal (CBSSN) » San Dieg	jo State has won to	urney titles in 2002, 2006, 2010, 2011, 2018, and 2021.
	a di la anau.		annual and the second of the s

M.11 Semifinal (CBSSN) SDSU is 37-16 all-time at the MW Championship, representing the best overall record in league history.

M.12 Championship (CBS) » San Diego State has won a Mountain West-high 14 conference crowns (regular season, tournament).

^ - Payom Wooden Legacy, Anaheim Arena, Anaheim, Calif.; # - Jerry Colangelo Classic, Footprint Center, Phoenix, Ariz.; \* - Mountain West game. All times are local to the site. Games and times are subject to change.

hits at least two treys in a game, the Aztecs are 14-3.

Brian Dutcher is in his fifth season as San Diego State's head coach and his 23rd season on the Aztec sidelines. In his four plus seasons
as head coach, he has led the Aztecs to four conference titles, a 102-34 overall record and has already been named the national coach of
the year and twice named Mountain West Conference Coach of the Year. Among first time head coaches who started in the 2017-18 season,
Dutcher's 102 wins are the most and he is the only head coach in the group to reach triple digit victories.

#### IT STARTS WITH DEFENSE

The Aztecs' calling card is defense. Entering the Saint Mary's game...

- San Diego State is No. 9 in defensive efficiency according to KenPom.
- San Diego State ranks 17th in field goal percentage defense according to KenPom.
- San Diego State is No. 31 in 3-point percentage defense according to KenPom.
- San Diego State is ranked 25th in scoring defense (59.2 ppg), has held its opponents to 60 or fewer points 5 times and has allowed more than 66 points just once this season.
- San Diego State ranks 32nd in the nation in 3-point field goal defense (.278) and held Long Beach State (11/30) without a three on 11 attempts.
- San Diego State's .388 field goal percentage defense is 44th in the nation.
- San Diego State ranks 48th in blocked shots per game (4.9).
- San Diego State's 44 total blocked shots are 62nd in the nation.

#### CALIFORNIA DREAMIN' FOR SDSU...CALIFORNIA NIGHTMARE FOR IN-STATE OPPONENTS

• San Diego State opened the 2021-22 season defeating in-state foe in UC Riverside, before falling to Southern California in the championship

#### **MEDIA RELATIONS**

#### **MEDIA RELATIONS OFFICE**

Fowler Athletics Center 5302 55th Street, Suite 3014 San Diego, CA 92182 Office: 619.594.5547 Fax: 619.582.6541

#### MIKE MAY

Senior Associate A.D. of Communications and Media Relations

Coaching Staff Interviews E-Mail: mmay@sdsu.edu Office: 619.594.5547 Cell: 619.957.8372

#### RICHARD STERN

**Assistant Media Relations Director** 

Student-Athlete Interviews E-Mail: rstern@sdsu.edu Office: 619.594.5548 Cell: 408.318.8111

#### SERIES VS. SAINT MARY'S COLLEGE

Series: Tied, 6-6

Home: 3-2, Away: 2-2, Neutral: 1-2

Location		Score
San Diego (PG)	W	94-64
San Diego (AG)	L	<u>58-81</u>
San Diego (PG)	W	80-55
Moraga (so)	ot-W	72-67
Moraga	L	66-80
San Diego (CA)	L	64-73
Moraga (SI)	W	74-73
N-Anaheim (d) (WC)	L	64-69
N-Anaheim (d) (WC)	L	64-67
~San Diego (CA) (QF)	W	70-66
Moraga	L	58-80
San Diego (VA)	W	69-55
N-San Luis Obispo, Calif.	W	74-49
	San Diego (PG) San Diego (AG) San Diego (PG) Moraga (so) Moraga San Diego (CA) Moraga (SI) N-Anaheim (d) (WC) N-Anaheim (d) (WC) ~San Diego (CA) (QF) Moraga San Diego (VA)	San Diego (PG) W San Diego (AG) L San Diego (PG) W Moraga (so) ot-W Moraga L San Diego (CA) L Moraga (SI) W N-Anaheim (d) (WC) L N-Anaheim (d) (WC) L ~San Diego (CA) (QF) W Moraga L San Diego (VA) W

d - day; so - season opener; PG - Peterson Gym; AG - Aztec Gym; CA - Cox Arena; VA - Viejas Arena; SI - Shamrock Invite; WC - Wooden Classic; ~ - NIT; QF - Quarterfinal

#### SERIES HISTORY VS. WEST COAST CONFERENCE

#### vs. CURRENT MEMBERSHIP

vs. WCC: 137-157 (H: 89-55, A: 39-96, N: 9-6) Streak: L1 (last: N.12.21 at Brigham Young)

W	L
25	50
2	2
33	26
13	12
18	35
3	5
6	6
32	19
4	2
1	0
137	157
	2 33 13 18 3 6 32 4

#### 500, 500, 100 CLUB

Among players who have competed for the Aztecs in the Dutcher/ Fisher era, seven have scored at least 500 points, grabbed at least 500 rebounds and rejected at least 100 shots. (Listed by total blocks)

	Pts.	Rebs.	Blks.
Skylar Spencer (2013-16)	548	652	303
Malcolm Thomas (2010-11)	792	561	127
Nathan Mensah (2019-Present)	574	515	121
Malik Pope (2015-18)	1,111	636	113
Aerick Sanders (2001-04)	806	686	105
Billy White (2008-11)	1,294	614	102
Marcelo Correa (1997-01)	762	522	100

#### FLITE LEADERS

Now in his fifth seasons, head coach Brian Dutcher has led the Aztecs to 102 wins, the most by any SDSU coach in his first four-plus campaigns in the 101 seasons of men's basketball on The Mesa.

Since the start of the 2017-18 season only one first time head coach who was hired that year, has amassed at least 100 victories:

#### 1. Brian Dutcher, San Diego State (102)

2. Bob Richey, Furman (96)

- of the Paycom Wooden Legacy before bouncing back with victories over Long Beach State & Cal State Fullerton.
- Since the start of the Coach Dutcher/Fisher era (1999-2000), the Aztecs are 119-34 (.778) against 24 of the other 25 current Division I schools in California (SDSU has not played Cal Baptist), and have a winning record against all but four of those 24 opponents.
- In the last 91 home games against those same 24 opponents, and starting in 1999-2000, San Diego State is 80-11 (.879).
- In program history against the 24 schools, the Aztecs are 453-324 (.583) overall.

#### **DUTCHER KEEPS THE BALL ROLLING ON**

Brian Dutcher has been on The Mesa for 23 seasons, 18 of them as the top man on San Diego State Hall of Fame Head Coach Steve Fisher's bench. In that time, he experienced 384 victories, 10 Mountain West titles and helped the Aztecs to 13 postseason tournaments, including 10 NCAA appearances and a pair of Sweet 16 berths (2011, 2014).

- Since his ascension to the top job prior to the 2017-18 season, he has captured four Mountain West crowns and guided his team to the championship game in the league tournament each year.
- In his inaugural campaign, in 2017-18, he was the only first-year Division I head coach to guide his team to the NCAA Tournament.
- He is the only head coach in program history to win at least 20 games in each of his first four seasons.
- His 96 wins in his first four seasons are a program record for victories in a coach's first four campaigns.
- His 102 wins to date are the most of any head coach who started at his current institution at the start of the 2017-18 season.

#### **KEYS TO VICTORY**

San Diego State is 5-0 this season when leading at the half. (SDSU is 151-19 in the last 170).

San Diego State is 5-0 this season when leading with five minutes to play. (SDSU is 347-12 in the last 359).

San Diego State 6-3 this season when scoring first. (SDSU is 189-51 in the last 240).

San Diego State is 5-0 this season when it outrebounds its opponent. (SDSU is 212-35 in the last 247).

San Diego State is 5-1 this season when it shoots a higher field goal percentage. (SDSU is 248-16 in the last 264).

San Diego State is 6-1 this season when it limits its opponent to a 40% or lower shooting percentage. (SDSU is 277-35 in the last 312).

San Diego State is 3-1 this season when it holds its opponent to under 60 points. (SDSU is 64-3 in the last 67).

San Diego State is 3-1 this season when it commits fewer turnovers than its opponent (SDSU is 117-20 in the last 137).

#### **LAST TIME OUT**

San Diego State 66, Cal State Fullerton 56

Dec. 8, 2021 | Steve Fisher Court at Viejas Arena | San Diego, Calif. | Attn: 11,823

SAN DIEGO - Three Aztecs scored in double figures and the San Diego State men's basketball team hit a season-best eight three pointers in a 66-56 victory over the Cal State Fullerton Titans on Wednesday night in Viejas Arena.

"I know I've said this before and I'm gonna say it again. 'It's hard to win a college basketball game,'" Aztec head coach Brian Dutcher said.
"I don't care where you're playing, who you're playing, it's hard to win a game. And to our credit, we found a way to win. Everybody deals with adversity. You know, not having Lamont (Butler); Tahirou (Diabate) is out; AG (Aguek Arop), he couldn't go. At pregame meal today, Josh (Tomaic) said he didn't think he could play because his hip was bothering him. He missed two days of practice and just went to walk-through today and he found a way to gut it out and give us valuable minutes when Keshad got in foul trouble. So, can we play better? 100 percent we can play better. But did we play good enough to win tonight? Yes, we did. And so, I'm happy with that."

Matt Bradley led the offensive charge with his second consecutive game with 22 points. He also chipped in with a share of the team lead with three assists and added two rebounds and a steal. Trey Pulliam finished with 15 points, career-bests with seven boards and four steals as well as three assists and a block. Adam Seiko with 11 points, his first double digit scoring effort of the year and chipped in with three rebounds, two steals and an assist.

Leading by a point, 52-51 with 3:57 to play, Bradley took over. He made the second and third of three straight buckets from the San Bernardino native, and he then assisted on a Seiko 3-pointer to give San Diego State (6-3) a six-point cushion which it pushed to double digits by the final horn.

The Aztecs limited the Cal State Fullerton (4-5) to 38.9 percent shooting in the game; the sixth time in eight games this season SDSU has held its opponent to less than 40 percent from the floor. San Diego State equaled a season-best with 15 assists and used those on 24 made baskets.

Both its 11 steals and 16 turnovers forced are the second most in a game this year by the Aztecs and led to 21 points for San Diego State. The Titan offense was led by Tray Maddox Jr.'s 15 points and Vincent Lee topped the squad with seven rebounds.

San Diego State returns to action on Friday, Dec. 17 against Saint Mary's in a neutral site game at the Footprint Center in Phoenix, Ariz., as a part of the Jerry Colangelo Classic. The game is scheduled to tip off at 8 p.m. MT and will be broadcast on FloSports.

#### **SERIES HISTORY VS. SAINT MARY'S**

- San Diego State and Saint Mary's are tied 6-6 in the all-time series and will be looking to earn its second straight neutral site victory over the Gaels after a 74-49 victory at Cal Poly on Dec. 22, 2020.
- A win over Saint Mary's on Friday would be the team's third in a row overall against the Gaels and the first time either team has strung
  together three wins since the teams first matchup on Feb. 3, 1961.
- Since the series began in the 1960-61 season, there have been two breaks of at least 20 years (1960-61-to-1982-83 and 1983-84-to-2003-04) and most recently a 10-year break 2010-11-to-2020-21, which was halted snapped last year.
- In the three neutral site meetings, the Gaels have defeated San Diego State by an average of 4.0 points (64-69 on Dec. 8, 2007 & 64-67 on Dec. 13, 2008), while SDSU won last year's matchup by a 25-point margin (74-49).
- The Aztecs two previous back-to-back wins against the Gaels came on Jan. 6, 1983 & Nov. 28, 1983, and Dec. 1, 2010 & Dec. 22, 2020.
- All-time series meetings between San Diego State and Saint Mary's can be found in the column on page four.
- Below are current Aztecs' career stat lines vs. Saint Mary's.

Player	Record	GP G	SS	MinAvg.	FG-A	Pct.	3FG-A	Pct.	FT-A	Pct.	OR	DR	TR	RPG	Ast.	T0	Blk.	Stl.	Pts.	PPG
Nathan Mensal	h 1-0	1	1	25-25.0	8-9	.889	0-0	.000	2-2	1.000	3	10	13	13.0	1	2	6	0	18	18.0
Matt Bradley	0-2	2	2	68-34.0	9-25	.360	5-7	.714	6-6	1.000	3	4	7	3.5	5	1	3	0	29	14.5
Trey Pulliam	1-0	1	1	20-20.0	3-5	.600	0-1	.000	1-2	.500	0	2	2	2.0	0	0	0	0	7	7.0
Tahirou Diabat	e 0-4	4	3	91-22.8	11-24	.458	1-1	.000	4-8	.500	3	17	20	5.0	1	8	4	1	26	6.5
Adam Seiko	1-0	1	0	16-16.0	1-3	.333	1-3	.333	2-2	1.000	1	4	5	5.0	0	- 1	0	0	5	5.0
Joshua Tomaic	1-0	- 1	0	15-15.0	2-3	.667	0-0	.000	0-0	.000	0	2	2	2.0	1	- 1	2	0	4	4.0

Aguek Arop	1-0	1	1	19-19.0	1-5	.200	0-1	.000	0-0	.000	0	0	0	0.0	1	0	0	0	2	2.0
Lamont Butler	1-0	1	0	9-9.0	1-2	.500	0-1	.000	0-0	.000	0	0	0	0.0	0	1	0	1	2	2.0
Keshad Johnson	1-0	1	0	13-13.0	0-0	.000	0-0	.000	1-2	.500	0	4	4	4.0	1	1	2	1	1	1.0
Keith Dinwiddie J	r. 1-0	1	0	2-2.0	0-0	.000	0-0	.000	0-0	.000	0	0	0	0.0	0	0	0	0	0	0.0

#### SAN DIEGO STATE VS. THE WEST COAST CONFERENCE

- San Diego State is 11-5 in its last 16 vs. current members of the West Coast Conference, including three of the last four vs. Saint Mary's.
- In the Dutcher era, the Aztecs have emerged the victor in seven of its 10 games against WCC opponents and has an average margin of victory of 10.3 points per game.
- San Diego State is facing its second of two WCC teams this season, after a 60-66 loss at Brigham Young on Nov. 12, 2021, in Provo, Utah.
- Overall San Diego State is 137-158 (H: 90-56, A: 39-96, N: 8-6) vs. current WCC teams.

#### **LAST TIME VS. SAINT MARY'S**

San Diego State 74, Saint Mary's 49

Dec. 22, 2020 | Mott Athletics Center | San Luis Obispo, Calif. | Attn: 0

SAN LUIS OBISPO, Calif. -- Nathan Mensah recorded a career-high 18 points, 13 rebounds and a career-best six blocked shots to lead San Diego State to a 74-49 win over Saint Mary's on Tuesday night in a game played at a neutral site. With the win, San Diego State has won 11 straight games against teams from the state of California.

"We played a solid defensive game," Aztec coach Brian Dutcher said. "I couldn't be more proud of how we defended and then the ball started going in a little bit. I mean, we all know the offensive woes we had against BYU. But (tonight) we played with a little better rhythm offensively and made some jump shots. Nathan (Mensah), obviously...I couldn't be any prouder of him. Nate made a big difference at the defensive end; anchored our defense. (Offensively) we shared the ball; we add scoring from a lot of different people, and just a really hardfought, good win for the Aztecs tonight."

Mensah is the only Aztec player in at least 25 seasons to produce an 18-13-6 stat line in those three categories.

Terrell Gomez had 13 points for San Diego State (6-1). Jordan Schakel added 12 points. Matt Mitchell had 10 points.

Mensah hit the first bucket of the game and the Aztecs never looked back. San Diego State dominated the first half, shooting 14-of-23 (.609) from the floor and 5-of-9 (.556) from the bonus distance, and led 40-20 at halftime. The Gaels' 20 points in the first half marked a season low, shooting just 7-for-28.

Up 21-10 with 10:37 to play in the opening stanza, the Aztecs doubled its advantage in just over two and a half minutes. In the run, Gomez scored the first seven points with Mensah and Lamont Butler finishing it, and SDSU led by 22 points, 32-10, with 7:59 to go.

In the second half, the Aztecs didn't take their foot off the pedal. The hot shooting from the floor continued as SDSU went 10-of-20 (.500) and when Saint Mary's fouled, made the Gaels pay at the line going 12-of-16 (.750) in the second stanza.

For the game San Diego State shot 24-of-43 (.558), including 7-of-17 (.412) from beyond the three-point line and went 19-of-24 from the line (.792).

The Gaels (8-2) were riding an eight-game winning streak coming into the game but shot just 31 percent (11-of-30) from the floor, 5-of-22 (.227) from beyond the arc and were just 8-of-15 (.533) from the charity stripe.

Logan Johnson tied his career high with 15 points for Saint Mary's.

#### **PLAYER TIDBITS**

Senior Guard Matt Bradley

Overall: 15.0 points, 4.8 rebounds, 2.1 assists, 43.1 FG%

**Preseason Mountain West Newcomer of the Year** 

Two-time second-team All-Pac-12 (2019-20 & 2020-21)

- In 2020-21, was 1-of-5 players in Division I to average 18.0 points per game, while shooting at least .455 from the field, .364 from the bonus distance, a minimum of .821 from the line, and grabbing 4.6 rebounds per game.
- 1,292 pts. in 85 career games entering 2021-22 (1-of-12 players nationally to score at least 1,290 points in the last three seasons) & left Cal as the No. 21 career scorer.
- Among active Division I players, ranks No. 43 in points per game (15.1), No. 46 in free throws (329), & No. 76 in total points (1,424).
- Included on the Wooden, Naismith & Jerry West Shooting Guard Award watch lists.
- Led the Aztecs w/23 points vs. UC Riverside (11/9) the most in an Aztec debut since Jerome Habel scored 23 points vs. California on Nov. 18, 2006.
- In 2 career games against Saint Mary's is averaging 14.5 points, 3.5 rebounds, 2.5 assists & b1.5 blocks & is shooting 71.4 percent (5-of-7) from distance.
- In 13 career neutral site games is averaging 13.4 points (58-of-139, 41.7% FG), 5.0 rebounds & 1.7 assists.
- In the last 57 games (21-37 record) has reached double figures 54 times, but as an Aztecs has done it seven times (6-1 record) in nine
  games
- One of five active guards in Division I, whose first collegiate season was in 2018-19, to have at least 1,424 points, 415 rebounds and shot .435 for his career.

#### Senior Guard Trey Pulliam

Overall: 10.9 points, 3.4 rebounds, 3.3 assists, 1.6 steals, 40.9 FG%

2020-21 Honorable Mention All-Mountain West (media)

- In his last 20 games, has averaged 10.6 points, 3.8 assists, 3.2 rebounds compared to 4.0 points, 2.3 assists and 2.3 rebounds in his first 49 games as an Aztec.
- Can play both point and shooting guard & scores from all three levels.
- At the start of this season, among players who began their DI career in 2019-20 and are still competing, his 53 victories and .883 winning
  percentage (53-7) in his first two seasons rank 2nd in the NCAA and his 159 assists are tops among the group.
- Equaled a major college career-bests with 8 assists vs. Georgetown (11/25) and 7 rebounds vs. Cal State Fullerton (12/8).
- In 13 career neutral site games, SDSU is 10-3 in those contests, is averaging 6.4 points, 3.0 assists, 2.2 rebounds and has a 2.79:1
  assist-to-turnover ratio.
- In games in which he has at least 3 assists, the Aztecs are 27-4 (.871) since the start of 2019-20.
- For his career (69 games) has a 2.2:1 assist-to-turnover ratio.

#### AZTEC COACHING STAFF

#### **HEAD COACH**

### **BRIAN DUTCHER**

- 5th season as head coach (102-34 record)
- 23rd year at SDSU
- 1989 NCAA champion
- 3 NCAA title game appearances
- 18 NCAA tournament appearances
- ▶ 14-time Mountain West champion
- 2020 USA Today National Coach of the Year
- 2020 & 2021 MW Coach of the Year (coaches & media)
- 2020 & 2021 NABC District 17 Coach of the Year
- 2020 USBWA District IX Coach of the Year

#### **ASSISTANT COACH**

#### **DAVE VELASQUEZ**

- 20th season at San Diego State, 9th as AC
- Started as a student manager in 2002-03, then head manager, walk-on, scholarship athlete, director of player development and now AC

#### **ASSISTANT COACH**

#### **CHRIS ACKER**

- 3nd season with San Diego State
- 7th year as a Division I AC
- Was 92-9 in six years as HC at Citrus College in Los Angeles
- Won a state title w/ Citrus College in 2008
- Played professionally in both internationally and domestically

#### **ASSISTANT COACH**

#### **JAYDEE LUSTER**

- 1st season at San Diego State
- 6th season as a Division I AC

#### 2021-22 MW STANDINGS (through Dec. 14, 2021)

	Con	feren	ice	Overall						
	W	L	Pct.	W L	Pct					
Colorado State (23/23)	0	0	.000	10 0	1.000					
Wyoming	0	0	.000	9 1	.900					
Fresno State	0	0	.000	8 2	.800					
Air Force	0	0	.000	7 2	.778					
Utah State	0	0	.000	7 3	.700					
San Diego State	0	0	.000	6 3	.667					
Boise State	0	0	.000	7 4	.636					
San Jose State	0	0	.000	5 4	.556					
New Mexico	0	0	.000	6 5	.545					
UNLV	0	0	.000	6 5	.545					
Nevada	0	0	.500	4 4	.500					

#### 2021-22 MW PREDICTED ORDER OF FINISH

Place	Team	Points (1st place votes)
1.	Colorado State	207 (11)
2.	San Diego State	201 (7)
3.	Nevada	189 (2)
4.	Boise State	147
5.	Utah State	127
6.	Fresno State	119
7.	UNLV	109
8.	New Mexico	79
	Wyoming	79
10.	San Jose State	40
11	Air Force	23

#### 2020-21 MW PRESEASON AWARDS

#### **Preseason All-Conference Team**

David Roddy, Jr., F, Colorado State Isaiah Stevens, Jr., G, Colorado State Orlando Robinson, Jr., F, Fresno State Grant Sherfield, Jr., g, Nevada Bryce Hamilton, Sr., G, UNLY

#### Preseason Player of the Year

Grant Sherfield, Jr., g, Nevada

#### <u>Preseason Newcomer of the Year</u> Matt Bradley, Sr., G, San Diego State

*p* . . . .

Preseason Freshman of the Year Keshon Gilbert, G, UNLV

#### 2021-22 MW PLAYERS OF THE WEEK

#### Player of the Week

Nov. 15	Justin Bean, Sr., F, Utah State
Nov. 22	Justin Bean, Sr., F, Utah State
	A.J. Walker, Sr., G. Air Force
Dec. 6	Graham Ike, So., F, Wyoming
	David Roddy Jr. F Colorado State

#### Freshman of the Week

Nov. 15	Alvaro Cardenas, G, San Jose State
Nov. 22	Ethan Taylor, G, Air Force
	Ethan Taylor, G, Air Force
Dec. 6	Ethan Taylor, G, Air Force
Dec. 13	Tvson Degenhart, F. Boise State

- 12 of his 14 career double figure scoring games have come in the last 20 contests.
- Has played in every game of his major college career (69) and has started in each of the last 37 games.
- In 2019-20 scored a career-high 18 points on 6-of-6 shooting from the floor at UNLV (1/26), becoming the fifth player in the Dutcher/ Fisher era, and first since Zylan Cheatham (vs. Savannah State, 11-28-16), to score at least 18 points without missing a shot from the field (previous four players: Cheatham, Aerick Sanders, Kyle Spain and Billy White).

#### Senior Forward Nathan Mensah

Overall: 7.4 points, 7.7 rebounds, 2.3 blocks, 52.1 FG%

2020-21 Honorable Mention All-Mountain West (coaches & media)

2020-21 Mountain West All-Defensive Team

- Enters the Saint Mary's game with 121 career blocks (No. 4 on the program's career list) and is six blocks from equaling Malcolm Thomas
  (127) for No. 3 on the list.
- The only forward in the nation, who in less than 10 games has blocked at least 21 shots, has a field goal percentage of at least .520, has
  made a 3-pointer and grabbed at least 69 rebounds.
- Against Long Beach State grabbed 11 rebounds without scoring a point. He is the only Aztec, since the start of the 1996-97 season, to
  grab double digit rebounds in a game but not appear in the scoring column.
- Among active Division I players ranks No. 42 in blocked shot average (1.44) and No. 44 in total blocks (121).
- His 1.44 blocks per game for his career is the fourth highest among Aztecs who have at least 100 rejections in their career and is higher than San Diego State Hall of Fame inductee Michael Cage.
- Has at least one blocked shot (30 total) in 16 straight games, the longest of 3 double digit streaks of his career & has at least one block
  in 19 of his last 20 contests.
- Has blocked multiple shots in each of the last six games, 35 times in his career and the Aztecs are 27-8 in those games.
- With 11 rebounds vs. Long Beach State (11/30) became the seventh player in the Dutcher/Fisher era (since the start of the 1999-00 season) to score 500 points, grab 500 rebounds and block 100 shots as an Aztec.
- Equaled a career-best w/ 18 points at Brigham Young (11/12).
- In 2020-21, was one of three players in Division I to record at least 18 points, 13 rebounds and 6 blocks in a game and among them had
  the best shooting .889 (8-of-9 FGs) & free throw percentage 1.000 (2-of-2).

#### Junior Forward Keshad Johnson

Overall: 5.7 points, 4.1 rebounds, 1.1 assists, 50.0FG%

- In 9 career neutral site games he is shooting 47.4 percent (9-of-19) with 4 blocks, 3 assists, 2 steals and is averaging 2.9 points & 2.7 rebounds per game.
- In his last 15 games he has shot 25-of-53 (.472) FG, 17-of-27 (.630) FT and averaged 4.5 points, 3.5 rebs in 16.8 mins. per outing.
- In 18 games as a freshman, played double digit minutes three times. In the last two seasons (36 games), has done it 30 times, including
  in 23 of the last 25 games.
- Leads the team in dunks (11), including a single-game team high 4 vs. Long Beach State (11/30).
- Has broken into the starting lineup this year with a starting nod in each of the team's first nine contests.
- Per 40 minutes played for his career, is averaging 11.7 points, 9.9 rebounds, 1.9 assists, 1.0 steals & 1.2 blocks.
- Has played in 26 consecutive games, the longest streak of his collegiate career.

#### Senior Guard Adam Seiko

Overall: 4.6 points, 2.3 rebounds, 0.9 steals, 36.7 FG%

- 69-of-90 career buckets (76.7 percent) have been from distance and 193-of-233 shots (82.8 percent) have come from beyond the arc.
- Entering 2021-22 has averaged 1.5:1 assist-to-turnover ratio and 1.48 turnovers per 40 minutes played.
- In 5 games, averaged 13.0 points (.488 FG%, .469 3FG% & 1.000 FT%), 3.4 rebounds, 2.5 assists & 1.2 steals while competing for the Ugandan National Team in AfroBasket 2021.
- Has committed one or fewer turnovers in 85-of-95 (89.5 percent) career games and he has two or fewer turnovers in 94 career games.
- For his career, he averages 1.39 turnovers per 40 minutes played & has a better than 1.5:1 assist to turnover ratio.
- Has 17 career games with multiple 3-pointers & the Aztecs are 14-3 in those games and have won 7 straight.
- In 17 neutral site games (12-5) in his career is shooting 45.2 percent (14-of-31) from the field, including 40.7 percent (11-of-27) from the bonus distance.
- San Diego State is 34-10 in games in which Seiko has at least one 3-pointer and is 33-7 when he shoots at least 50.0 percent from the field.
- Missed two games (vs. Southern California & Long Beach State) due to a leg injury. It was the first time in his 95 game career that he has missed consecutive games.

#### BRADLEY INCLUDED ON WOODEN, NAISMITH & JERRY WEST AWARD WATCH LISTS

Senior Matt Bradley has been included on three of the most prestigious watch lists in college basketball.

On Monday it was revealed that he is one of 50 players to be included on the Naismith National Player of the Year watch list.

On Tuesday he was named one of the early favorites to earn the 2022 John R. Wooden Award Men's Player of the Year and is the first Aztecs to garner the honors recognition since Malachi Flynn appeared on the national ballot in 2020.

In 2020-21, his third and final season competing for California, Bradley was 1-of-5 players in Division I to average 18.0 point per game, while shooting at least 45.5 percent from the floor, 36.4 percent from distance, a minimum of 82.1 percent from the line, and grab 4.6 rebounds per game. Except for his rebounding average, those other statistics would have all ranked the top-5 in the Mountain West last year. In addition, the San Bernardino, Calif., native, was one of 23 players in a Power-5 conference to shoot at least 45.5 percent overall and 36.4 percent from the bonus distance in 2020-21 and would have been the only player in the Mountain West to compile those stats last season.

A 2020-21 second-team All-Pac12 performer, he scored in double figures in 21 of the 22 games in which he appeared, finishing with 15+ points 15 times, and 20+ points 11 times, including a career-high 29 points vs. Colorado (2/13). His 11 20+ point games ranked No. 2 in the Pac-12 in 2020-21.

Over a three-year, 85 game career with the Bears, he scored 1,292 points and left California as the program's No. 21 career scorer. The 2021-22 Mountain West Preseason Newcomer of the Year is one of 12 players nationally to score at least 1,290 points in the last three seasons. Bradley is the only player in the Mountain West conference to be included on the watch list.

Just under two weeks ago, Bradley was included on the Naismith Memorial Basketball Hall of Fame's initial watch list for the Jerry West Shooting Guard of the Year Award, the most prestigious individual honor a collegiate shooting guard can earn.

#### 021-22 SAN DIEGO STATE ALPHABETICAL ROSTER

Most R	Recent Division I S	eason								
No.	Name	Pos.	Ht.	Wt.	Yr.	Exp.	PPG	RPG	APG	Hometown (High School/Previous School)
14	Cade Alger	F	6-9	190	So.	SQ	1.6	0.3	0.0	Ripon, Calif. (Ripon Christian High/Seattle University)
33	Aguek Arop	F	6-6	220	Sr.	3L	4.2	2.3	0.7	Omaha, Neb. (Omaha South High)
20	Chad Baker-Mazar	a^ G	6-7	190	So.	TR	9.5	2.9	1.1	Santo Domingo, Dominican Republic (SPIRE Academy (Ohio)/Duquesne)
21	Jared Barnett	G	6-1	145	Jr.	SQ	0.5	0.3	0.5	Los Angeles, Calif. (Westchester High)
3	Matt Bradley^	G	6-4	220	Sr.	TR	18.0	4.6	1.7	San Bernardino, Calif. (Wasatch (Utah) Academy/California)
42	Triston Broughton	G	6-4	190	So.	SQ	0.0	0.0	0.0	Ladera Ranch, Calif. (Tesoro High)
24	Tyler Broughton	G	6-4	190	So.	SQ	0.0	0.0	0.3	Ladera Ranch, Calif. (Tesoro High)
5	Lamont Butler	G	6-0	200	So.	1L	4.3	1.7	1.5	Moreno Valley, Calif. (Riverside Poly High)
22	Tahirou Diabate^	F	6-9	225	*Sr.	TR	9.6	5.1	0.4	Bamako, Mali (Teikyo Nagaoka High (Niigate, Japan)/Portland)
10	Keith Dinwiddie Jr.	G	6-0	185	So.	SQ	5.1	0.3	0.4	Los Angeles, Calif. (Fairfax Senior High)
11_	Demarshay Johnson	ı Jr. G	6-10	210	Fr.	HS				Richmond, Calif. (Salesian College Prep)
0	Keshad Johnson	F	6-7	210	Jr.	2L	4.0	2.8	0.5	Oakland, Calif. (San Leandro High)
13	Jaedon LeDee^+	F	6-9	240	Sr.	TR	5.8	3.9	0.3	Houston, Texas (The Kindaid School/TCU)
31	Nathan Mensah	F	6-10	230	Sr.	3L	8.1	5.9	0.5	Labadi, Accra, Ghana (Findlay Prep (Nev.))
32	Derek Morhar	G	6-5	165	RFr.	HS				Calabasas, Calif. (Calabasas High)
4	Trey Pulliam	G	6-3	180	*Sr.	2L	7.3	2.4	2.7	Bryan, Texas (Consolidated High/Navarro College)
2	Adam Seiko	G	6-3	210	Sr.	3L	4.2	1.3	0.8	Boston, Mass. (Sierra Canyon High (Calif.))
23	Joshua Tomaić	F	6-9	230	*Sr.	1L	4.6	3.3	0.6	Lanzarote, Spain (Canarias Academy/University of Maryland)
25	Max Wilson	G	6-5	190	Fr.	HS				Vienna, Va. (Oakton High)

<sup>\* -</sup> utilizing the extra year of eligibility offered by the NCAA due to COVID-19. + - Will sit out the 2021-22 season due to NCAA transfer rules ^ - Stats from the final full season at his previous Division I institution.

#### 2021-22 SAN DIEGO STATE NUMERICAL ROSTER

Most R	Most Recent Division I Season											
No.	Name	Pos.	Ht.	Wt.	Yr.	Exp.	PPG	PPG RPG		Hometown (High School/Previous School)		
0	Keshad Johnson	F	6-7	210	Jr.	ŽL	4.0	2.8	0.5	Oakland, Calif. (San Leandro High)		
2	Adam Seiko	G	6-3	210	Sr.	3L	4.2	1.3	0.8	Boston, Mass. (Sierra Canyon High (Calif.))		
3	Matt Bradley^	G	6-4	220	Sr.	TR	18.0	4.6	1.7	San Bernardino, Calif. (Wasatch (Utah) Academy/California)		
4	Trey Pulliam	G	6-3	180	*Sr.	2L	7.3	2.4	2.7	Byron, Texas (Consolidated High/Navarro College)		
5	Lamont Butler	G	6-0	200	So.	1L	4.3	1.7	1.5	Moreno Valley, Calif. (Riverside Poly High)		
10	Keith Dinwiddie	G	6-0	185	So.	SQ	5.1	0.3	0.4	Los Angeles, Calif. (Fairfax Senior High)		
11_	Demarshay Johnson	Jr. G	6-10	210	Fr.	HS				Richmond, Calif. (Salesian College Prep)		
13	Jaedon LeDee^+	F	6-9	240	Sr.	TR	5.8	3.9	0.3	Houston, Texas (The Kindaid School/TCU)		
14	Cade Alger	F	6-9	190	So.	SQ	1.6	0.3	0.0	Ripon, Calif. (Ripon Christian High/Seattle University)		
20	Chad Baker-Mazaro	1^ G	6-7	190	So.	TR	9.5	2.9	1.1	Santo Domingo, Dominican Republic (SPIRE Academy (Ohio)/Duquesne)		
21	Jared Barnett	G	6-1	145	Jr.	SQ	0.5	0.3	0.5	Los Angeles, Calif. (Westchester High)		
22	Tahirou Diabate^	F	6-9	225	*Sr.	TR	9.6	5.1	0.4	Bamako, Mali (Teikyo Nagaoka High (Niigate, Japan)/Portland)		
23	Joshua Tomaić	F	6-9	230	*Sr.	1L	4.6	3.3	0.6	Lanzarote, Spain (Canarias Academy/University of Maryland)		
24	Tyler Broughton	G	6-4	190	So.	SQ	0.0	0.0	0.3	Ladera Ranch, Calif. (Tesoro High)		
25	Max Wilson	G	6-5	190	Fr.	HS				Vienna, Va. (Oakton High)		
31	Nathan Mensah	F	6-10	230	Sr.	3L	8.1	5.9	0.5	Labadi, Accra, Ghana (Findlay Prep (Nev.))		
32	Derek Morhar	G	6-5	165	RFr.	HS				Calabasas, Calif. (Calabasas High)		
33	Aguek Arop	F	6-6	220	Sr.	3L	4.2	2.3	0.7	Omaha, Neb. (Omaha South High)		
42	Triston Broughton	G	6-4	190	So.	SQ	0.0	0.0	0.0	Ladera Ranch, Calif. (Tesoro High)		

<sup>^ -</sup> Stats from the final full season at his previous Division I institution. \* - utilizing the extra year of eligibility offered by the NCAA due to COVID-19. + - Will sit out the 2021-22 season due to NCAA transfer rules

Brian Dutcher (Minnesota, 1982), Fifth Season (23rd Season Overall at SDSU) Head Coach: **Assistant Coaches:** 

David Velasguez (San Diego State, 2007), Ninth Season (20th Season Overall at SDSU)

Chris Acker (Chaminade, 2004), Third Season (Third Season Overall at SDSU) JayDee Luster (Wyoming, 2011) First Season (First Season Overall at SDSU) Mark Fisher (Michigan, 2001), Ninth Season (20th Season Overall at SDSU)

**Assistant A.D. - Director of Operations:** Matt Soria (San Diego State, 2002), 15th Season (22nd Season Overall at SDSU) **Director of Player Development:** JD Pollock (Kennesaw State, 2009), Fifth Season (Fifth Season Overall at SDSU) **Graduate Assistant:** Michael Sohikish (San Diego State, 2019) Second Season (Sixth Season Overall at SDSU)

JAY-den

Tah-HERO DEE-uh-BOT-aye

**PRONOUNCIATIONS** 

uh-GWUK uh-ROPE

**Assistant to the Head Coach:** 


Cade Alger Triston & Tyler Broughton **Keshad** Johnson Nathan Mensah **Trey Pulliam** Joshua **Tomaić** AL-jer (like Alger Hiss) BROUGHT-in **KEY-shawd** MENSE-ah tray pull-EE-um toe-MY-itch Aguek Arop Tahirou Diabate Derek Morhar Jaedon LeDee Adam Seiko

MORE-har

SAY-coe

# SDSU BROADCAST ROSTER

Saint Mary's College vs. San Diego State | Footprint Center | Phoenix, Ariz. | Dec. 17, 2021



# 0 <u>Keshad Johnson</u>

Forward 6-7, 210, Junior - 2L Oakland, Calif. San Leandro High

PPG: **5.7** RPG: **4.1** APG: **1.1** FG%: **50.0** 3FG: **00.0** FT%: **57.9** 



# 2 Adam Seiko

Guard 6-3, 210, Senior - 3L Boston, Mass. Sierra Canyon High (Calif.)

PPG: **4.6** RPG: **2.3** APG: **0.6** FG%: **36.7** 3FG%: **33.3**FT%: **100.0** 



# 3 <u>Matt</u> Bradley

Guard 6-4, 220, Senior - TR San Bernardino, Calif. Wasatch Academy/California

PPG: 15.0 RPG: 4.8 APG: 2.1 FG%: 43.1 3FG%: 25.8 FT%: 76.7



# 4 <u>Trey Pulliam</u>

Guard
6-3, 180, Senior - 2L
Bryan, Texas
Consolidated High/Navarro College
PPG: 10.9 RPG: 3.4 APG: 3.3
FG%: 40.9 3FG%: 34.8 FT%: 66.7



# 5 Lamont Butler

Guard 6-2, 200, Sophomore - 1L Moreno Valley, Calif. Riverside Poly High

PPG: **9.7** RPG: **2.1** APG: **2.0** FG%: **45.8** 3FG%: **47.1** FT%: **72.7** 



# 10 Keith Dinwiddie Jr.

Guard 6-0, 185, Sophomore - SQ Los Angeles, Calif. Fairfax Senior High

PPG: **3.4** RPG: **0.8** APG: **0.3** FG%: **31.4** 3FG%: **28.0** FT%:**100.0** 



# 11 Demarshay Johnson Jr.

Forward 6-9, 210, Freshman - HS Richmond, Calif. Salesian College Prep

PPG: - RPG: - APG: FG%: - 3FG%: - FT%:



# 14 Cade Alaer

Forward 6-9, 190, Sophomore - SQ Ripon, Calif. Ripon Christian High/Seattle U

PPG: **0.0** RPG: **0.0** APG: **0.0** FG%: **00.0** 3FG%: **00.0** FT%: -



# 20 Chad Baker-Mazara

Forward
6-7, 190, Sophomore - TR
Santo Domingo, Dominican Republic
SPIRE Academy/Duquesne

PPG: **3.7** RPG: **1.8** APG: **0.4** FG%: **26.5** 3FG%: **23.1** FT%: **92.3** 



# 21 Jared Barnett

Guard 6-1, 165, Junior - SQ Los Angeles, Calif. Westchester High

PPG: **0.0** RPG: **0.0** APG: **0.0** FG%: **00.0** 3FG%: - FT%: -



# 22 Tahirov Diabate

Forward 6-9, 225, Senior - TR Bamako, Mali Teikyo Nagaoka High/Portland

PPG: **2.2** RPG: **2.2** APG: **0.0** FG%: **33.3** 3FG%: **00.0** FT%: **50.0** 



# 23 Joshua Tomaić

Forward 6-9, 230, Senior - 1L Lanzarote, Canary Islands, Spain Canarias Academy/Maryland

PPG: **2.6** RPG: **1.9** APG: **0.4** FG%: **31.8** 3FG%: **23.1** FT%: **54.5** 



# 31 Nathan Mensah

Forward 6-10, 230, Senior - 3L Labadi, Accra, Ghana Findley Prep (Nev.)

PPG: **7.4** RPG: **7.7** APG: **0.9** FG%: **52.1** 3FG%: **33.3** FT%: **50.0** 



# 33 Aquek Arop

Forward 6-6, 220, Senior - 3L Omaha, Neb. Omaha South High

PPG: **3.3** RPG: **3.2** APG: **0.2** FG%: **52.9** 3FG%: **50.0** FT%: **00.0** 



Head Coach

### Brian Dutcher

5th season (102-34, 53-18 MW)
Honors
USA Today National Coach of the Year
2x NABC Divison I District 17 Coach of the Year
USBWA District IX Coach of the Year
2x MW Coach of the Year
Naismith Coach of the Year Finalist



Assistant Coach

Dave Velasquez

9th season (207-72, 108-35 MW)

Defensive emphasis

20th season overall at SDSU

In 2002-03 was a student manager, then head manager, walk-on, scholarship athlete, director of player development and now AC



**Assistant Coach** 

Chris Acker 3rd season (59-10, 31-4 MW)

Offensive emphasis
7th season as a Division 1 AC
In 6 seasons as HC at Citrus College (929), and led Citrus to a California state title



Assistant Coach

JayDee Luster
1st season (6-3, 0-0 MW)
Recruiting emphasis
6th season as a Division I AC



## **BRIAN DUTCHER**

Head Coach Fifth Season ● 23rd Season Overall at SDSU ● Minnesota, 1982

Brian Dutcher enters his fifth season as San Diego State head coach after four years in which he led the Aztecs to four Mountain West title games, its conference-record 11th, 12th, 13th and 14th Mountain West crowns and two NCAA tournament bids. He is the only coach in the 100-year history of San Diego State men's basketball to win at least 20 games in each of his first four seasons at the helm of the program.

In the COVID-affected season of 2020-21, the Aztecs were once again the cream of the Mountain West crop posting a 23-5 record, including a 14-3 mark in league play. San Diego State won the league's regular season and tournament crowns to earn an automatic bid to the NCAA tournament, where it was a 6-seed. For the second straight year, Dutcher was named Coach of the Year of both the Mountain West and NABC Division I District 17.

The Aztecs opened the season with a win over No. 22 UCLA and just over two weeks later won at No. 23 Arizona State. The team reached the Mountain West title game for the fourth straight season and earned a measure of revenge in the championship game, defeating Utah State, 68-57, the team that had knocked them off in the previous two league title games.

In 2019-20 his squad ripped off a program-record 26 straight wins to open the season and peaked, for eight weeks, at a No. 4 ranking in both the Associated Press and USA Today Coaches top-25 polls, before finishing the regular season at No. 6. The Aztecs went 30-2 on the year, including 17-1 in Mountain West play and Dutcher earned USA Today National Coach of the Year, Mountain West Coach of the Year (in both the coaches and media polls), National Association of Basketball Coaches (NABC) Division I District 17 Coach of the Year and United States Basketball Writers Association (USBWA) District IX Coach of the Year. In addition, he was one of five finalists for the 2020 Werner Ladder Naismith Men's College Coach of the Year Award.

In program history, his team's 30 wins in 2019-20 are the third most in a season and its two defeats are the fewest. SDSU's 17 wins in conference play are the most in program history, and its one loss is the fewest in the Aztecs' Division I era and equals the fewest since 1926-27, when it moved from junior college competition to the National Association of Intercollegiate Athletics (NAIA). San Diego State opened the 2019-20 league slate with a 15-game winning streak which set a new Mountain West record.

Led by junior guard and consensus All-American Malachi Flynn, the team won the Continental Tires Las Vegas Invitational with a blow out victory over Creighton and a 16-point comeback win against lowa in the championship game. A month later, the Aztecs handed Utah a 28-point drubbing in the Basketball Hall of Fame Classic three days after the Utes defeated then No. 6 Kentucky.

In addition to Flynn, forwards Matt Mitchell and Yanni Wetzell and guard KJ Feagin, were recognized by the MW in its postseason awards as well as numerous national outlets.

With the expected return for the postseason of forward Nathan Mensah, who had been sidelined for the final 19 games of the year, San Diego State was poised for a deep run in the NCAA Tournament. The Aztecs were projected to be either a No. 1 or No. 2 seed and some felt were a Final Four team, but the coronavirus pandemic put an end to the postseason and fans were left to wonder what could have been.

In 2017-18, his inaugural season as Aztecs head coach, Dutcher was the only Division I head coach to guide his team to the NCAA Tournament after going 22-10 in the regular season, including winning the 2018 Mountain West Tournament championship.

Dutcher, who took the helm of the program following Steve Fisher's retirement announcement on April 11, 2017, was on The Mesa for all 18 of Fisher's seasons. He held the title of associate head coach/head coach in waiting for the six years prior to his ascension to the top job and is the 15th head coach in the program's history.

Over the course of his 21 years at San Diego State, Dutcher has helped the Aztecs reach the postseason 14 times, including nine trips to the NCAA tournament, win a conference-best 12 Mountain West titles and record 15 seasons of at least 20 victories.

Since 2008-09, Dutcher and SDSU twice advanced to the NCAA Sweet 16 (2011, 2014) and NIT semifinal round (2009, 2016), won at least 25 games eight times and captured nine MW championships (six regular season, three tournament).

Dutcher arrived at San Diego State shortly after Fisher was hired on March 26, 1999. In his first year in "America's Finest City," the Aztecs won only five games, but improved upon their win total from the season before. After that, San Diego State posted a 14-14 record in 2000-01, before winning the 2002 MW Championship, earning an NCAA tournament bid, and finishing with a 21-12 record. The 2002-03 campaign saw SDSU receive an NIT invitation, which culminated in the program's first Division I postseason victory.

After helping attract the program's first McDonald's All-American to the 2002-03 squad, Dutcher assisted in securing the signatures of future starters and all-league performers Brandon Heath and Marcus Slaughter. The duo started their first two seasons on The Mesa, leading to the 2005-06 campaign that produced the school's first MW regular-season and tournament title sweep.

The Aztecs advanced to the NCAA tournament and ultimately won a then-school-record 24 games. That appearance led to a string of 10 consecutive postseason berths.

From the 2006-07 campaign through 2008-09, San Diego State registered 20 or more wins and went to three straight NITs. In 2009, the Aztecs advanced to the NIT semifinals and broke the previous school record with 26 victories. That run to the 2009 NIT semifinals was a springboard to the most successful run in SDSU basketball history. Led by future NBA first-round draft pick and two-time NBA champion Kawhi Leonard, the 2009-10 Aztecs won the MW Championship, advanced to the NCAA tournament and fell four points shy of moving on to the second round before finishing with a 25-9 record.

The NCAA experience from the 2009-10 squad proved fruitful in 2010-11, when it returned all five starters, including Leonard, and freshman Jamaal Franklin, who would turn out to be a future MW Player of the Year and NBA draft selection. With Dutcher on staff, SDSU won its first 20 games of the year, shared the MW regular-season title,

and captured the MW tournament crown. The Aztecs moved on to the NCAA tournament as a No. 2 seed and won the program's first Division I NCAA tournament game. San Diego State, which was ranked as high as No. 4 and received first-place votes at one point in the season, advanced to the Sweet 16 and fell to the eventual national champion, finishing with a school-record 34 wins, a mark that still stands today. The Aztecs' also found themselves in the final top-25 polls, ranking sixth in the AP and 11th in the USA Today Coaches Poll. Five months after SDSU's record-setting 2010-11 campaian. the University elevated Dutcher to associate head coach/head coach in waiting.

In his first season with his new title, Dutcher and the Aztecs advanced to the 2012 NCAA tournament as an at-large team and recorded 26 wins. The next season, San Diego State was again an at-large selection to the NCAA tournament, moved on to the round of 32 for the second time in three years and finished with 23 victories.

Another NCAA Sweet 16 run was in the cards in Dutcher's third season as the head coach in waiting. The Aztecs opened the campaign by winning 21 of their first 22 games, including 20 in a row at one point, and were led by seniors Xavier Thames, who would become an NBA draft pick, and Josh Davis. SDSU won the program's second outright Mountain West regular-season title and later swept through two games in Spokane, Washington, to secure its second Sweet 16 appearance in four seasons. San Diego State compiled 31 wins and finished the season ranked 13th in the AP and 12th in the Coaches after rising to as high as fifth nationally in both polls.

The 2014-15 campaign saw the Aztecs spend their fifth straight season in the top 25. In the process of winning 27 games, San Diego State grabbed its second straight MW regular-season crown and earned an at-large invitation to the NCAA tournament where they defeated St. John's in the round of 64. One season later, the Aztecs found themselves in the NIT after winning the MW by three games with a 16-2 record. Nevertheless, San Diego State won three games and qualified for the NIT national semifinals, eventually logging 28 victories.

SDSU completed the 2016-17 slate with a 19-14 record despite experiencing a rash of injuries. The 2016 Hawaiian Airlines Diamond Head Classic champions entered 2017-18 as one of 12 teams to have won at least 19 games in 12 consecutive seasons, which was a sign of things to come in Dutcher's first year.

Dutcher's first roster as head coach featured a pair of seniors that had won multiple Mountain West titles and owned NCAA tournament experience in Trey Kell and Malik Pope.

Prior to coming to SDSU, Dutcher spent 10 seasons on Steve Fisher's bench at Michigan, where the program reached the postseason each year and participated in the NCAA Tournament eight times, including three trips to the Final Four and the championship game including a national championship in 1989.

#### Brian Dutcher Year-By-Year (Division I Only)

32-Season Career Totals

		Ove	rall	Conte	erence	
Year	School (Position)	W-L	Pct.	W-L	Pct.	Postseason/Championships
10 Seasons	at Michigan (AC)	233-98	.704	111-67	.624	8 NCAAs, 10 Postseason Appearances, NCAA Champion (1989), NCAA Runner Un (1992-93)

						7 . 7
		Ove	rall	Confe	rence	
Year	School (Position)	W-L	Pct.	W-L	Pct.	Postseason/Championships
1999-00	SDSU (Asst. HC)	5-23	.179	0-14	.000	• • •
2000-01	SDSU (Asst. HC)	14-14	.500	4-10	.286	
2001-02	SDSU (Asst. HC)	21-12	.636	7-7	.500	NCAA 1st round; MW Tournament
2002-03	SDSU (Asst. HC)	16-14	.533	6-8	.429	NIT second round
2003-04	SDSU (Asst. HC)	14-16	.467	5-9	.357	
2004-05	SDSU (Asst. HC)	11-18	.379	4-10	.286	
2005-06	SDSU (Asst. HC)	24-9	.727	13-3	.813	NCAA 1st Round; MW RS, Tournament
2006-07	SDSU (Asst. HC)	22-11	.667	10-6	.625	NIT 2nd Round
2007-08	SDSU (Asst. HC)	20-13	.606	9-7	.563	NIT 1st Round
2008-09	SDSU (Asst. HC)	26-10	.722	11-5	.688	NIT Semifinals
2009-10	SDSU (Asst. HC)	25-9	.735	11-5	.688	NCAA 1st Round; MW Tournament
2010-11	SDSU (Asst. HC)	34-3	.919	14-2	.875	NCAA Sweet 16; MW RS, Tournament
2011-12	SDSU (HCIW)	26-8	.765	10-4	.714	NCAA 2nd Round; MW RS
2012-13	SDSU (HCIW)	23-11	.676	9-7	.563	NCAA 3rd Round
2013-14	SDSU (HCIW)	31-5	.861	16-2	.889	NCAA Sweet 16; MW RS
2014-15	SDSU (HCIW)	27-9	.750	14-4	.778	NCAA 3rd Round; MW Co-RS
2015-16	SDSU (HCIW)	28-10	.737	16-2	.889	NIT Semifinals; MW RS
2016-17	SDSU (HCIW)	19-14	.576	9-9	.500	
2017-18	SDSU (HC)	22-11	.667	11-7	.611	NCAA 1st Round; MW Tournament
2018-19	SDSU (HC)	21-13	.617	11-7	.611	
2019-20	SDSU (HC)	30-2	.966	17-1	.944	MW Regular Season (postseason canceled)
2020-21	SDSU (HC)	23-5	.821	14-3	.824	NCAA 1st Round, MW RS & Tournament
2021-22	SDSU (HC)	6-3	.667			
4+ Seasons	as HC	102-34	.750	53-18	.746	
22 Season a	rt SDSU	489-243	.668	221-132	.626	10 NCAAs, 15 Postseason Appearances
		Overall			rence	
		W-L	Pct.	W-L	Pct.	Postseason

332-199 .625

18 NCAAs, 25 Postseason Appearances

721-341 .679

#### Points

Season 10 vs. Arizona State (11/18/21) Career 15 vs. Wyoming (1/30/21)

#### Rebounds

Season 7 at Michigan (12/4/21) 7 vs. UT Arlington (11/20/21) Career 13 vs. San Jose State (2/8/21)

#### **Assists**

Season 3 vs. Cal State Fullerton (12/8/21)
3 vs. UT Arlington (11/20/21)
Career 3 vs. UT Arlington (11/20/21)
3 at Air Force (1/24/21)

#### Field Goals

Season 4 vs. Long Beach State (11/30/21) 4 vs. Arizona State (11/18/21) Career 6 vs. Wyoming (1/30/21)

#### **Field Goals Attempted**

eason 6 at Michigan (12/4/21) 6 vs. Long Beach State (11/30/21) 6 vs. Arizona State (11/18/21)

6 vs. Arizona State (11/18/21)
Career 12 vs. Texas Southern (11/5/19)

#### **Three-Point Field Goals**

Season

Career 3 vs. UC Irvine (11/27/20)

#### **Three-Point FG Attempted**

Season 2 at Michigan (1½/4/21) 2 vs. Arizona State (11/18/21) 1) Career 7 vs. Texas Southern (11/5/19)

#### Free Throws

Season 4 vs. UT Arlington (11/20/21) Career 4 vs. UT Arlington (11/20/21)

#### Free Throws Attempted

Season 4 vs. UT Arlington (11/20/21)
Career 5 vs. Pepperdine (12/6/20)

#### <u>Steals</u>


Season 2 vs. Long Beach State (11/30/21)
Career 3 vs. Texas Southern (11/5/19)

#### **Blocked Shots**

| Season | 1 vs. Cal State Fullerton (12/8/21) | 1 at Michigan (12/4/21) | 1 vs. UT Arlington (11/20/21) | 1 vs. Arizona State (11/18/21) | Career | 2 vs. Saint Mary's (12/22/20) |

#### Minutes Played

Season 25:10 vs. UT Arlington (11/20/21) Career 25:10 vs. UT Arlington (11/20/21)



# 0 • KESHAD JOHNSON

FORWARD • 6-7 • 210 • JUNIOR - 2L OAKLAND, CALIF. (SAN LEANDRO HIGH)

(KEY-shawd)

#### **Quick Hits**

- In 2020-21, averaged 11.8 pts., 10.7 rebs., 2.0 assists, 1.6 blocks per 40 minutes played.
- Has earned a starting role in his junior campaign.
- A tremendous leaper whose game is played above the rim.
- A four-star prospect (ESPN) and one of the top-25 high school players in the state of California in his senior season.

#### **Season Highlights**

- Made the first start of his career vs. UC Riverside (11/9), his 43rd game as an Aztec.
- Grabbed a season-best 6 rebounds at Brigham Young (11/12).
- Enjoyed his best college game with 10 pts (4-of-6 FG), 2 asst, 1 steal & 1 block vs. Arizona State (11/18)
- Led the team w/ 7 rebs & recorded career-highs in minutes (25:10), assists (4) and free throws (4) vs. UT Arlington (11/20)
- Against Georgetown (11/25) scored 8 pts & combined w/ his 18 points in the previous two
  games, it marked the second highest three game scoring stretch of his career. (He scored 29
  points in the three games between Jan. 28-to-Feb. 8 in the 2020-21 season).
- Produced season bests w/ two steals and four field goals vs. Long Beach State (11/30).
- Equaled a season-best w/7 boards at Michigan (12/4).

#### Trending

- Leads the team with 11 dunks including a single-game high 4 vs. Long Beach State (11/30).
- In 9 career neutral site games he is shooting 47.4 percent (9-of-19) with 4 blocks, 3 assists, 2 steals
  and is averaging 2.9 points & 2.7 rebounds per game.
- Has played in 26 consecutive games, the longest streak of his collegiate career.
- Nine starts this year are his first as an Aztec.
- Progressively increased his statistics in each of his three seasons.

2021-22 GAME-BY-GAME STATISTICS													
Opponent	GS	MP	FG	3FG	FT	O-D-R	PF	TP	Α	TO	s	В	
UC RIVERSIDE	*	18	2-4	0-1	0-3	2-0-2	2	4	0	2	1	0	
at Brigham Young	*	19	1-4	0-1	1-2	2-4-6	-1	3	0	3	0	0	
ARIZONA STATE	*	23	4-6	0-2	2-2	1-2-3	3	10	2	- 1	1	1	
UT ARLINGTON	*	25	2-4	0-0	4-4	2-5-7	2	8	3	0	0	_1	
vs. Georgetown	*	20	3-4	0-0	2-3	0-4-4	2	8	0	1	0	0	
vs. Southern California	*	22	1-3	0-1	1-3	1-2-3	1	3	1	0	0	0	
LONG BEACH STATE	*	18	4-6	0-0	0-0	0-3-3	4	8	1	1	2	0	
at Michigan	*	22	2-6	0-2	12	3-4-7	0	5	0	1	0	_1	
CAL STATE FULLERTON	*	16	1-3	0-1	0-0	0-2-2	4	2	3	2	1	_1	
vs. Saint Mary's													
UC SAN DIEGO													
SAN DIEGO CHRISTIAN													
at UNLV													
FRESNO STATE													
NEVADA													
at Wyoming													
at New Mexico													
UNLV													
BOISE STATE													
at Utah State													
NEW MEXICO													
at Colorado State													
at San Jose State													
AIR FORCE													
UTAH STATE													
at Fresno State													
at Boise State													
SAN JOSE STATE													
COLORADO STATE												_	
at Nevada													

MISCELLANEOUS	MISCELLANEOUS STATS/SAN DIEGO STATE RECORD												
2021-	22 Season		Career										
Category	Games	SDSU W/L	Games	SDSU W/L									
Double-Figure Scoring	1	1-0	3	3-0									
15-Point Games	0	0-0	1	1-0									
Double-Figure Rebounding	0	0-0	2	2-0									
Led SDSU in Scoring	0	0-0	0	0-0									
Led SDSU in Rebounding	2	1-1	6	4-2									
Led SDSU in Assists	1	1-0	1	1-0									
Multiple Steals	1	1-0	4	4-0									
One Turnover or Less	6	4-2	45	38-7									

Consecutive Games	Current	Long
Consecutive Games Played	26	26
Scoring A Point	17	17
One Turnover or Less		27

\* - Denotes an active streat

INUNC	AN CAE	EED C	ΓΔΤΙςΤΙζ
IUHNN		CEFK 1	

JUILI	130H V	CANEER DI	AIIDIIC	)															
Year	G-GS	MinAvg.	FG-FGA	Pct.	3P-3PA	Pct.	FT-FTA	Pct.	OR	DR	Reb	Avg.	PF-D	AT	TO	BS	ST	Pts	Avg.
19-20	18-0	107-5.9	12-34	.353	4-18	.222	6-16	.375	12	18	30	1.7	12-0	4	8	1	5	34	1.9
20-21	24-0	321-13.4	33-73	.452	7-21	.333	22-40	.550	25	61	86	3.6	26-1	16	12	13	6	95	4.0
21-22	9-9	181-20.1	20-40	.500	0-8	.000	11-19	.579	- 11	26	37	4.1	19-0	10	- 11	4	5	51	5.7
ΤΟΤΔΙ	51-9	609-11.9	65-147	.442	11-47	.234	39-75	.520	48	105	153	3.0	57-1	30	31	18	16	180	3.5

**Points** 

Season

11 vs. Cal State Fullerton (12/8/21) 14 at Air Force (1/22/21) Career

#### Rebounds

4 vs. UC Riverside (11/9/21) Season 5 vs. Boise State (2/25/21) 5 vs. Saint Mary's (12/22/20)

5 vs. CS Dominguez Hills (12/12/18)

#### **Assists**

1 vs. Cal State Fullerton (12/8/21) 1 at Michigan (12/4/21)

1 at Brigham Young (11/12/21) 1 vs. UC Riverside (11/9/21) 5 vs. San Jose State (2/8/21) Career

5 at Air Force (1/22/21)

#### Field Goals

4 vs. Cal State Fullerton (12/8/21) 5 at Air Force (1/22/21)

Field Goals Attempted

7 at Brigham Young (11/12/21) Season Career 8 vs. Wyoming (1/28/21)

#### **Three-Point Field Goals**

3 vs. Cal State Fullerton (12/8/21) Season Career 4 at Air Force (1/22/21) 4 vs. Colorado State (1/2/21)

**Three-Point FG Attempted** 

5 at Michigan (12/4/21) 5 at Brigham Young (11/12/21) 6 at Air Force (1/22/21) Career 6 vs. Colorado State (1/2/21)

2 vs. UT Arlington (11/20/21) Career 6 vs. Pepperdine (12/6/20)

#### **Free Throws Attempted**

2 vs. UT Arlington (11/20/21) Season 8 vs. Pepperdine (12/6/20) Career

#### Steals

2 vs. Cal State Fullerton (12/8/21) Season Career 3 vs. Jackson State (11/27/18)

#### **Blocked Shots**

Season

1 at New Mexico (2/5/19) Career 1 at San Jose State (2/2/19)

34:30 vs. Cal State Fullerton (12/8/21) Season 34:30 vs. Cal State Fullerton (12/8/21)



# 2 ● ADAM SEIKO

**GUARD** • 6-3 • 210 • SENIOR - 3L BOSTON, MASS. (SIERRA CANYON HIGH (CALIF.)) (SAY-coe)

#### **Quick Hits**

- One of the team's top on-ball defenders.
- Can play both point and shooting guard.
- After redshirting in 2017-18, has appeared in 95-of-101 games.
- 69-of-90 career buckets (76.7 percent) have been from distance and 193-of-233 shots (82.8 percent) have come from beyond the three-point line.
- Entering 2021-22 has averaged 1.5:1 assist-to-turnover ratio and 1.48 turnovers per 40 minutes
- In 5 games, averaged 13.0 points (.488 FG%, .469 3FG% & 1.000 FT%), 3.4 rebounds, 2.5 assists & 1.2 steals while competing for the Ugandan National Team in AfroBasket 2021.

#### Season Highlights

- Grabbed four rebounds in the season opener vs. UC Riverside (11/9).
- Scored his first points (5) of the season at Brigham Young (11/12).
- Made a pair of threes and totaled a season-best 6 points vs. Arizona State (11/18).
- Logged a season-high 32:20 at Michigan (12/4).
- Scored a season-best 11 pts vs. Cal State Fullerton (12/8) & added season-highs in buckets (4), 3-pointers (3), steals (2) and assists (1).

#### As a Junior in 2020-21

- Appeared in 27 games and earned the first start of his career vs. Colorado State (1/2).
- Averaged career-bests of 4.2 points and 2.0 rebounds in 20.1 minutes per game.
- Set career-highs with 14 pts and five assists at Air Force (1/22).
- Hit a career-high 26 3-pointers & had seven games in which he hit multiple threes.

#### As a Sophomore in 2019-20

- Appeared in 29 games off the bench, including a career-high 23 straight from Nov. 22-to-Feb. 22.
- A team high 71.4 percent of his field goals were from the bonus distance (20-of-28).
- Opened the season with 22 straight games with one turnover of less.

#### As a Redshirt Freshman in 2018-19

- Made his collegiate debut vs. Arkansas-Pine Bluff on Nov. 6, 2018, scoring two points in 11 minutes.
- Played at least 10 minutes in 22-of-32 games in which he appeared.
- Scored 13 points off the bench, a 4.3 point average, in the three games (most points off the bench for SDSU) at the Maui Jim Maui Invitational (MJMI), including going 3-for-5 (.600) from three-point range.

#### As a Freshman (2017-18)

Utilized his redshirt season.

- Has committed one or fewer turnovers in 85-of-95 (89.5 percent) career games and he has two or fewer turnovers in 94 career games.
- Has 17 career games with multiple 3-pointers & the Aztecs are 14-3 in those games and have won
- For his career, he averages 1.4 turnovers per 40 minutes played & has a better than 1.54:1 assist to turnover ratio.
- In 17 neutral site games (12-5) in his career is shooting 45.2 percent (14-of-31) from the field, including 40.7 percent (11-of-27) from the bonus distance.
- San Diego State is 34-10 in games in which Seiko has at least one 3-pointer and is 33-7 when he shoots at least 50.0 percent from the field
- Missed two games (vs. Southern California & Long Beach State) due to a leg injury. It was the first time in his 95 game career that he has missed consecutive games.

### IN THE SDSU RECORD BOOK

SINGLE SEASON

**Victories** 

No. 29 - 27 (2019-20)

#### SEIKO CAREER STATISTICS

	- 4/1/1/																		
Year	G-GS	MinAvg.	FG-FGA	Pct.	3P-3PA	Pct.	FT-FTA	Pct.	OR	DR	Reb	Avg.	PF-D	AT	TO	BS	ST	Pts	Avg.
18-19	32-0	389-12.2	17-40	.425	14-33	.424	21-28	.750	3	28	31	1.0	27-0	20	19	1	9	69	2.2
19-20	29-0	359-12.4	28-65	.431	20-54	.370	7-9	.778	4	26	30	1.0	27-0	16	10	0	10	83	2.9
20-21	27-7	542-20.1	34-98	.347	27-82	.329	18-23	.783	6	48	54	2.0	39-0	37	19	0	15	113	4.2
21-22	7-4	175-25.0	11-30	.367	8-24	.333	2-2	1.000	2	14	16	2.3	4-0	4	2	0	6	32	4.6
TOTAL	95-11	1465-15.4	90-233	.386	69-193	.358	48-62	.774	15	116	131	1.4	97-0	77	50	1	40	297	3.1

	2021	-22 0	AM	-BY-	GAN	NE STA	TIST	ICS				
Opponent	GS	MP	FG	3FG	FT	O-D-R	PF	TP	A	TO	s	В
UC RIVERSIDE	*	29	0-2	0-2	0-0	0-4-4	1	0	1	1	0	0
at Brigham Young	*	30	2-7	1-5	0-0	0-3-3	1	5	1	0	1	0
ARIZONA STATE		22	2-4	2-4	0-0	0-1-1	1	6	0	0	1	0
UT ARLINGTON		16	0-4	0-3	2-2	0-1-1	0	2	0	0	0	0
vs. Georgetown		10	2-2	1-1	0-0	0-2-2	_1_	5	0	0	1	0
vs. Southern California		INJ										_
LONG BEACH STATE		INJ										_
at Michigan	*	32	1-5	1-5	0-0	1-1-2	0	3	1	1	1	0
CAL STATE FULLERTON	*	35	4-6	3-4	0-0	1-2-3	0	11	1	0	2	0
vs. Saint Mary's												_
UC SAN DIEGO												_
SAN DIEGO CHRISTIAN												
at UNLV												
FRESNO STATE												
NEVADA												_
at Wyoming												_
at New Mexico												_
UNLY												
BOISE STATE												
at Utah State												_
NEW MEXICO												_
at Colorado State												_
at San Jose State												
AIR FORCE												
UTAH STATE												_
at Fresno State												_
at Boise State												_
SAN JOSE STATE												_
COLORADO STATE												
at Nevada												_

MISCELLANEOUS STATS/SAN DIEGO STATE RECORD													
2021-	22 Season Games	SDSU W/L	Career Games	SDSU W/L									
Double-Figure Scoring	1	1-0	4	3-1									
15-Point Games	0	0-0	0	0-0									
Led SDSU in Scoring	0	0-0	0	0-0									
Led SDSU in Rebounding	0	0-0	0	0-0									
Led SDSU in Assists	0	0-0	2	1-1									
Multiple Steals	1	1-0	8	7-1									
A T I	-	г о	0.4	/ - 10									

MICCELLANGOUS STATE /CAN DIFCO STATE DECORD

Consecutive Games	Current	Long
Consecutive Games Played	2	36
Scoring A Point	6	9
One Turnover or Less	15	22
* Danatas an activo etroak		

Points

Season 23 vs. UC Riverside (11/9/21) Career 29 vs. Colorado (2/13/21)\*

#### Rebounds

Season 8 vs. Arizona State (11/18/21)
Career 10 at Arizona State (1/28/21)\*
10 vs. Washington State (1/9/20)\*
10 at Arizona State (2/24/19)\*

**Assists** 

Career

Season 3 vs. Cal State Fullerton (12/8/21) 3 vs. Georgetown (11/25/21)

3 vs. UT Arlington (11/20/21) 6 vs. Stanford (3/10/21)\*

6 vs. Washington State (3/2/19)\* 6 vs. Stanford (2/3/19)\*

Field Goals

Season 9 at Michigan (12/4/21)
Career 10 vs. Washington State (1/9/20)\*

Field Goals Attempted

Season 18 vs. Cal State Fullerton (12/8/21)
Career 21 vs. Arizona State (12/3/20)\*

**Three-Point Field Goals** 

Season 2 vs. Cal State Fullerton (12/8/21)

2 at Michigan (12/4/21) 2 vs. UT Arlington (11/20/21)

Career 5 vs. Stanford (2/4/21)\*
5 at Arizona (1/30/21)\*
5 vs. Colorado (2/27/20)\*
5 vs. Pepperdine (11/5/19)\*

5 at Arizona State (2/24/19)\*

9 vs. Arizona State (12/3/20)\* 9 at UCLA (1/19/20)\*

Free Throws

Season 7 vs. UT Arlington (11/20/21) 7 vs. UC Riverside (11/9/21) Career 11 vs. Texas (11/22/19)\*

**Free Throws Attempted** 

Season 10 vs. Arizona State (11/18/21)
Career 11 at Washington (2/20/21)\*
11 at Arizona State (11/28/21)\*
11 at Oregon State (11/25/20)\*
11 vs. Harvard (12/29/19)\*
11 vs. Texas (11/22/19)\*

Steals

Season 2 at Michigan (12/4/21) 2 vs. Arizona State (11/18/21) Career 4 vs. Colorado (3/13/19)\*


**Blocked Shots** 

Season 1 vs. Georgetown (11/25/21) 1 vs. UC Riverside (11/9/21) Career 2 vs. San Francisco (12/5/18)\* 2 at Saint Mary's (12/1/18)\*

Minutes Played

Season 34:55 vs. Cal State Fullerton (12/8/21)
Career 42 vs. Washington (2/27/20)\*

\*-at California



## 3 • MATT BRADLEY

GUARD ● 6-4 ● 220 ● SENIOR - TR SAN BERNARDINO, CALIF. (WASATCH ACADEMY (UTAH)/CALIFORNIA)

2020-21 - Second-Team All-Pac-12

2019-20 - Second-Team All-Pac-12, two-time Pac-12 Player of the Week

#### **Rankings**

- NCÃA No. 142 Free Throws Made (33), No. 158 Free Throw Attempts (43), No. 218 Points per game (15.0), No. 236 - Free Throw Percentage (.767), No. 270 - Field Goal Percentage (.431), No. 287 - Total Field Goal Attempts (109), No. 346 - Total Points (135), No. 349 - Total Field Goals Made (47)
- MW No. 10 Free Throw Percentage (.767), No. 13 Scoring (15.00/g), No. 15 Field Goal Percentage (.431)

#### **Quick Hits**

- In 2020-21, was 1-of-5 players in Division I to average 18.0 points per game, while shooting at least .455 from the field, .364 from the bonus distance, a minimum of .821 from the line, and grabbing 4.6 rebounds per game.
- 1,292 pts. in 85 career games entering 2021-22 (1-of 12 players nationally to score at least 1,290 points in the last three seasons) & left Cal as the No. 21 career scorer.
- Included on the Wooden, Naismith & Jerry West Shooting Guard Award watch lists.
- A physical nightmare to guard...too strong for most guards and fast for most forwards.
- Among active Division I players, ranks No. 43 in points per game (15.1), No. 46 in free throws (329), & No. 76 in total points (1,424).

#### Season Highlights

- Led the Aztecs w/23 points vs. UC Riverside (11/9) the most in an Aztec debut since Jerome Habel scored 23 points vs. California on Nov. 18, 2006.
- vs. UC Riverside, did not attempt a 3-pointer in a game for just the 10th time in his college career and just the second time since his freshman year (2018-19).
- Grabbed a season high 8 rebounds vs. Arizona State (11/18).
- Matched a season-best with 7 FTs and hit his first two 3-pointers vs. UT Arlington (11/20).
- Matched season bests w/ 3 assists & 1 block vs. Georgetown (11/25).
- Had 10 of the Aztecs first 12 points vs. Long Beach State (11/30).
- Had back-to-back 22 point efforts (at Michigan 12/4 & vs. Cal State Fullerton 12/8)

#### As a Junior at California (2020-21 Season)

<u>Pac-12 Rankings:</u> No. 3 in scoring, No. 8 in free throw percentage, No. 9 in 3-point field goals, No. 24 in 3-point field goal percentage

NCAA Rankings (top-200): No. 66 in points per game, No. 78 in free throws, No. 114 in free throw percentage, No. 115 in free throw attempts, No. 145 in points, No. 198 in field goal percentage

#### As a Sophomore at California (2019-20 Season)

<u>Pac-12 Rankings:</u> No. 2 in free throw percentage, No. 5 in scoring, No. 7 in 3-point field goals, No. 8 in minutes, No. 10 in 3-point field goal percentage

NCAA Rankings (top-200): No. 81 in points, No. 84 in free throws, No. 98 in points per game, No. 115 in field goal attempts, No. 144 in field goals, No. 161 in free throw attempts, No. 162 in minutes, No. 169 in 3-point field goals, No. 195 in field goal percentage

ZUZI-ZZ UAME-DI-UAME SIATISTICS													
Opponent	GS	MP	FG	3FG	FT	O-D-R	PF	TP	Α	TO	s	В	
UC RIVERSIDE	*	33	8-13	0-0	7-9	1-1-2	1	23	1	3	1	1	
at Brigham Young	*	23	4-11	0-2	0-0	2-1-3	3	8	2	2	0	0	
ARIZONA STATE	*	30	3-11	0-4	6-10	1-7-8	3	12	1	1	2	0	
UT ARLINGTON	*	33	3-9	2-5	7-7	1-5-6	3	15	3	2	0	0	
vs. Georgetown	*	31	7-16	1-5	3-5	0-7-7	2	18	3	4	0	_1	
vs. Southern California	*	24	1-7	0-4	1-1	0-4-4	4	3	2	1	0	0	
LONG BEACH STATE	*	25	4-8	1-2	3-4	0-7-7	4	12	2	3	1	0	
at Michigan	*	33	9-16	2-5	2-3	0-4-4	3	22	2	5	2	0	
CAL STATE FULLERTON	*	35	8-18	2-4	4-4	1-1-2	1	22	3	2	1	0	
vs. Saint Mary's													
UC SAN DIEGO												_	
SAN DIEGO CHRISTIAN													
at UNLV													
FRESNO STATE													
NEVADA												_	
at Wyoming												_	
at New Mexico													
UNLV													
BOISE STATE													
at Utah State												_	
NEW MEXICO													
at Colorado State													
at San Jose State													
AIR FORCE													
UTAH STATE													
at Fresno State												_	
at Boise State													
SAN JOSE STATE													
COLORADO STATE													
at Nevada													

2021-22 GAMF-BY-GAMF STATISTICS

#### MISCELLANEOUS STATS/CSUN & SAN DIEGO STATE RECORD

2021-	22 Season		Career	
Category	Games	SDSU W/L	Games	SDSU/Cal W/L
Double-Figure Scoring	7	6-1	78	31-47
15-Point Games	5	4-1	48	22-26
Led SDSU in Scoring	5	4-1	50	19-31
Led SDSU in Rebounding	1	1-0	14	6-8
Led SDSU in Assists	4	2-2	19	9-10
Multiple Three-Pointers	3	2-1	51	20-31
One Turnover or Less	2	1-1	32	9-23

	Consecutive Games	Current	Lon
5	Consecutive Games Played	22	7
	Without Fouling Out	9	2
•	Scoring A Point	75	75
	At Least One Three-Pointer	3	2

#### As a Freshman at California (2018-19 Season)

<u>Pac-12 Rankings:</u> No. 1 in 3-point field goal percentage, No. 10 in free throw percentage

#### Trendina

- In 2 career games against Saint Mary's is averaging 14.5 points, 3.5 rebounds, 2.5 assists & b1.5 blocks & is shooting 71.4 percent (5-of-7) from distance.
- In 13 career neutral site games is averaging 13.4 points (58-of-139, 41.7% FG), 5.0 rebounds & 1.7 assists.
- In the last 57 games (21-37 record) has reached double figures 54 times, including seven (6-1) times in eight games as an Aztec.
- Hit the first 3-pointers of the season vs. UT Arlington (11/20); that halted a streak of three consecutive games without at least one made shot from the bonus distance, the longest
  of his career.
- One of five active quards in Division I, whose first collegiate season was in 2018-19, to have at least 1,424 points, 415 rebounds and shot .435 for his career.

BRADLEY CAREER STATISTICS *- at													- at Californ	nia					
Year	G-GS	MinAvg.	FG-FGA	Pct.	3P-3PA	Pct.	FT-FTA	Pct.	OR	DR	Reb	Avg.	PF-D	ΑT	TO	BS	ST	Pts	Avg.
18-19*	31-19	880-28.0	108-263	.412	50-106	.472	68-86	.763	28	84	112	3.4	84-3	63	58	11	27	334	10.8
19-20*	32-30	1065-33.2	181-414	.437	66-172	.384	131-151	.868	22	136	158	4.9	89-3	49	75	7	15	559	17.5
20-21*	22-19	666-30.2	130-286	.455	40-110	.364	96-117	.821	23	79	102	4.6	59-2	37	61	4	8	396	18.0
21-22	9-9	268-29.8	47-109	.431	8-31	.258	33-43	.767	6	37	43	4.8	24-0	19	23	2	7	135	15.0
TOTAL	94-77	2,878-30.6	466-1,072	.435	164-419	.391	328-397	.826	79	336	415	4.4	256-8	168	217	24	57	1,424	15.1

16 vs. Long Beach State (11/30/21) Season 18 vs. Boise State (2/25/21) 18 at Fresno State (2/18/21) 18 at UNLV (1/26/20)

Rebounds

7 vs. Cal State Fullerton (12/8/21) Season Career 7 vs. Cal State Fullerton (12/8/21)

**Assists** 

8 vs. Georgetown (11/25/21) Season Career 8 vs. Georgetown (11/25/21) 8 at UNLV (3/3/21)

Field Goals

7 vs. Long Beach State (11/30/21) Season 7 vs. UC Riverside (11/9/21) 8 at Fresno State (2/18/21)

Field Goals Attempted

16 vs. UC Riverside (11/9/21) Season Career 16 vs. UC Riverside (11/9/21)

**Three-Point Field Goals** 

2 vs. UT Arlington (11/20/21) Season Career 2 vs. UT Arlington (11/20/21) 2 vs. Boise State (2/25/21) 2 at Fresno State (2/18/21) 2 at UNLV (1/26/20)

Three-Point FG Attempted

6 at Brigham Young (11/12/21) Season Career 6 at Brigham Young (11/12/21)

Free Throws

5 vs. UT Arlington (11/20/21) 5 vs. UT Arlington (11/20/21)

**Free Throws Attempted** 

5 vs. UT Arlington (11/20/21) Season Career 6 at UNLV (1/26/20)

Steals

Season

4 vs. Cal State Fullerton (12/8/21) Season Career 4 vs. Cal State Fullerton (12/8/21)

4 vs. St. Katherine (12/2/20)

**Blocked Shots** 1 vs. Cal State Fullerton (12/8/21)

1 vs. Georgetown (11/25/21) 1 vs. Cal State Fullerton (12/8/21) Career 1 vs. Georgetown (11/25/21) 1 vs. Boise State (1/11/20) 1 vs. San Diego Christian (12/18/19)

Minutes Played

37:29 at Michigan (12/4/21) Season Career 37:29 at Michigan (12/4/21)

TREY PULLIAM

GUARD • 6-3 • 180 • SENIOR - 2L BRYAN, TEXAS (CONSOLIDATED HIGH/NAVARRO COLLEGE)

2020-21 - Honorable Mention All-Mountain West

#### **Rankings**

- NCAA No. 175 Assists-to-Turnover Ratio (1.76:1), No. 182 Minutes per Game (32:83), No. 237 - Steals per Game (1.56), No. 260 - Assists per Game (3.3), No. 278 - Total Steals (14), No. 295 - Total Assists (30)
- MW No. 6 Assist-to-Turnover Ratio (1.76:1), No. 8 Steals (1.56/g), No. 10 Assists (3.33/q), No. 10 - Minutes (32.83/q)

- Can play both point and shooting guard & scores from all three levels.
- Among players who began their DI career in 2019-20 and are still competing at the start of this season, his 53 victories and .883 winning percentage (53-7) in his first two seasons rank 2nd in the NCAA and his 159 assists are tops among the group.
- Competed at Navarro College (Corsicana, Texas) for two seasons where he averaged 11.6 points, 4.9 assists and 3.6 rebounds in 58 games.
- Reached the NJCAA Division I Region XIV championship game in 2018-19.
- Finished his Navarro career ranked second in assists (283), fifth in steals (101) and 11th in scoring (671).

#### **Season Highlights**

- Scored 15 pts in the season opener vs. UC Riverside (11/9).
- In a career-high 35:55, he scored 12 points at Brigham Young (11/2) and it was the first time in his major college career the team lost when he reached double digits (8-1).
- Snatched a career-best six rebs. vs. Arizona State (11/18).
- Against UT Arlington (11/20) was 5-of-5 from the line, the first time in his major college career he had been perfect from the line w/ more than two attempts in a game & the 5 makes are a
- Recorded a season-high 16 points on 7-of-9 from the field, including 1-of-1 from the bonus distance and 1-of-2 from the line.
- Played a career-high 37:29 at Michigan (12/4).
- Grabbed a career-best 7 boards vs. Cal State Fullerton (12/8).

#### As a Senior (2020-21)

MW Rankings: 1st in assist-to-turnover ratio, 5th in steals, 6th in assists

NCAA Rankings: 43rd assist-to-turnover ratio, 102nd in steals, 117th in assists, 220th in assists per game, 225th in steals per game

#### As a Junior (2019-20)

- Made his major college debut vs. Texas Southern (11/5).
- Appeared in all 32 games as a reserve; one of six players who appeared in every contest.
- Scored a season-high 18 points on 6-of-6 shooting from the floor at UNLV (1/26), becoming the fifth player in the Dutcher/Fisher era, and first since Zylan Cheatham (vs. Savannah State, 11-28-16), to score at least 18 points without missed a shot from the field (previous four players: Cheatham, Aerick Sanders, Kyle Spain and Billy White).

ZUZ1-ZZ WAME-D1-WAME STATISTICS													
Opponent	GS	MP	FG	3FG	FT	O-D-R	PF	TP	Α	TO	S	В	
UC RIVERSIDE	*	31	7-16	1-3	0-0	1-3-4	3	15	1	2	0	0	
at Brigham Young	*	36	5-14	1-6	1-2	0-3-3	3	12	4	0	0	0	
ARIZONA STATE	*	31	1-5	0-1	2-4	0-6-6	3	4	4	1	1	0	
UT ARLINGTON	*	31	2-6	2-2	5-5	0-1-1	4	11	2	1	1	0	
vs. Georgetown	*	35	3-9	1-3	0-2	0-1-1	2	7	8	1	3	_1	
vs. Southern California	*	34	4-10	1-2	2-4	0-3-3	4	11	1	3	1_	0	
LONG BEACH STATE	*	24	7-9	1-1	1-2	0-1-1	2	16	5	2	2	0	
at Michigan	*	37	2-9	0-2	3-4	1-4-5	4	7	2	2	2	0	
CAL STATE FULLERTON	*	37	5-10	1-3	4-4	0-7-7	2	15	3	5	4	1	
vs. Saint Mary's												_	
UC SAN DIEGO												_	
SAN DIEGO CHRISTIAN												_	
at UNLV													
FRESNO STATE													
NEVADA												_	
at Wyoming												_	
at New Mexico												_	
UNLV													
BOISE STATE												_	
at Utah State												_	
NEW MEXICO												_	
at Colorado State													
at San Jose State													
AIR FORCE												_	
UTAH STATE												_	
at Fresno State												_	
at Boise State												_	
SAN JOSE STATE													
COLORADO STATE												_	
at Nevada												_	

2021 22 CAME BY CAME STATISTICS

(tray pull-EE-yum)

MISCELLANEOUS	MISCELLANEOUS STATS/SAN DIEGO STATE RECORD												
2021-	22 Season Games	SDSU W/L	Career Games	SDSU W/L									
Double-Figure Scoring	6	4-2	14	12-2									
15-Point Games	3	3-0	7	7-0									
Led SDSU in Scoring	2	1-1	2	1-1									
Led SDSU in Rebounding	0	0-1	1	0-1									
Led SDSU in Assists	6	4-2	26	19-7									
Multiple Steals	3	3-0	17	15-2									
One Turnover or Less	4	3-2	48	40-8									

•	Consecutive Games	Current	Lon
	Consecutive Games Played	69	69
:	Scoring A Point	23	23
	One Turnover or Less	-	

<sup>\* -</sup> Denotes an active streak

#### **Trending**

- For his career (69 games) has a 2.17:1 assist-to-turnover ratio.
- In his last 20 games, has averaged 10.6 points, 3.8 assists, 3.2 rebounds compared to 4.0 points, 2.3 assists and 2.3 rebounds in his first 49 games as an Aztec.
- 12 of his 14 career double figure scoring games have come in the last 20 contests.
- Scored in double figures in back-to-back games to open the season. It was, at the time, just the third time in his major college career that he had done it.
- Has played in every game of his major college career and has started in each of the last 37 games.
- In 13 career neutral site games, SDSU is 10-3 in those contests, is averaging 6.4 points, 3.0 assists, 2.2 rebounds and has a 2.79:1 assist-to-turnover ratio,

#### IN THE SDSU RECORD BOOK

#### SINGLE SEASON

#### **Victories**

No. 11 - 30 (2019-20)

#### PIIIIIAM CARFFR STATISTICS

IOLL	IAIII C	MNLLN JIP	41131163																
Year	G-GS	MinAvg.	FG-FGA	Pct.	3P-3PA	Pct.	FT-FTA	Pct.	OR	DR	Reb	Avg.	PF-D	AT	TO	BS	ST	Pts	Avg.
19-20	32-0	561-17.5	43-98	.439	7-21	.333	14-22	.636	12	48	60	1.9	42-1	60	28	2	19	107	3.3
20-21	28-28	730-26.1	85-207	.411	13-48	.271	20-30	.667	15	70	85	3.0	55-0	99	42	0	39	203	7.3
21-22	9-9	296-32.9	36-88	.409	8-23	.348	18-27	.667	2	29	31	3.4	27-0	30	17	2	14	98	10.9
TOTAL	69-37	1587-23.0	164-393	.417	28-92	.304	52-79	.658	29	147	176	2.6	124-1	189	87	4	72	408	5.9

#### Points

Season 16 vs. Georgetown (11/25/21) Career 16 vs. Georgetown (11/25/21)

#### Rebounds

Season 4 vs. UT Arlington (11/20/21)
Career 5 vs. San Jose State (2/10/21)
5 vs. San Jose State (2/8/21)

#### <u>Assists</u>

ason 3 vs. Long Beach State (11/30/21) 3 vs. Georgetown (11/25/21) 3 vs. UT Arlington (11/20/21) 3 vs. Arizona State (11/18/21)

Career 6 vs. Wyoming (1/28/21)

#### Field Goals

Season 6 vs. Georgetown (11/25/21) Career 6 vs. Georgetown (11/25/21) 6 at Utah State (1/16/21)

**Field Goals Attempted** 

Season 14 vs. Southern California (11/26/21) Career 10 vs. Arizona State (11/18/21)

#### **Three-Point Field Goals**

Season 3 vs. Georgetown (11/25/21)
Career 3 vs. Georgetown (11/25/21)

**Three-Point FG Attempted** 

Season 6 vs. Arizona State (11/18/21) Career 6 vs. Arizona State (11/18/21)

#### Free Throws

Season 5 vs. UC Riverside (11/9/12) 5 vs. UC Riverside (11/9/12) 5 vs. Nevada (3/12/21)

#### Free Throws Attempted

Season 6 vs. Arizona State (11/18/21) 6 vs. UC Riverside (11/9/12) Career 7 vs. Nevada (3/12/21) 7 at Fresno State (2/20/21)

#### Steals

Season 3 vs. Long Beach State (11/30/21) 3 vs. Georgetown (11/25/21) 3 vs. UT Arlington (11/20/21) Career 5 at Utah State (1/16/21)

#### **Blocked Shots**

| Season | 1 vs. Long Beach State (11/30/21) | Career | 1 vs. Long Beach State (11/30/21) | 1 vs. Pepperdine (12/6/20) |

#### **Minutes Played**

Season 34:50 vs. Southern California (11/26/21) Career 30:00 vs. UT Arlington (11/20/21)



## 5 • LAMONT BUTLER

GUARD ◆ 6-2 ◆ 200 ◆ SOPHOMORE - 1L MORENO VALLEY, CALIF. (RIVERSIDE POLY HIGH)

2020-21 - Mountain West Scholar-Athlete, Academic All-Mountain West

2021-22 - Paycom Wooden Legacy All-Tournament Team

#### **Rankings**

- NCAA No. 59 Steals per Game (2.00), No. 278 Total Steals (14)
- MW No. 3 Steals (2.00/q)

#### **Quick Hits**

- A physical point guard, who is equally comfortable getting to the rim, shooting from midrange or dishing the ball to his teammates.
- Rated a four-star recruit by ESPN and three-star talent by Rivals.com and 247Sports.com.
- Named one of the class of 2020's top-50 point guards nationally by ESPN (No. 30).
- Passed NBA Hall of Famer Reggie Miller as Poly's all-time leading scorer with more than 1,800-career points, shooting .432 (642-of-1,485) from the floor, with 559 assists and 271 steals.
- Earned inclusion on the Paycom Wooden Legacy all-tournament team where he averaged 12.5 points, 2.5 rebounds, 2.0 assists & had a 4.0:1 assist to turnover ratio.

#### Season Highlights

- Equaled a career-high 5 FTs in the season-opener vs. UC Riverside (11/9).
- Scored a career-best 14 points vs. Arizona State (11/18), including a career-high 2 threes & 5 FTs in 28-50
- Played a career-high 30:00 & led the team w/ 3 steals vs. UT Arlington (11/20).
- Scored a career-best 16 points (6-of-6 FG & 3-of-3 3FG) vs. Georgetown in the semifinal of the
  Paycom Wooden Legacy (the first SDSU player in 26 seasons to post a perfect night shooting
  from the field with at least six field goal attempts and at least three three-point field goal
  attempts)
- Against Long Beach State reached double figure scoring for the third time this year (3-0) & eighth time as an Aztec (7-1).

#### As a Freshman (2020-21 Season)

- Is the only player to compile at least 13 points & five steals off the bench (at Utah State on 1/16) for SDSU, regardless of class, in the last 25 years.
- Combine his 13 pts & 5 steals at Utah State & he is just the third San Diego State true freshman
  to have at least that many points and steals in a game since the start of the 1996-97 season
  (Kyle Spain & Richie Williams in 2005-06).
- Was the first Aztec true freshman to start back-to-back games since Nathan Mensah on March 15 & 16, 2019 and is just the third freshman in the previous four seasons to start a game for SDSU (Matt Mitchell & Nathan Mensah).

#### **Trending**

- In the Wooden Legacy, shot .500 from the field (10-of-20), including .667 (4-of-6) from the bonus distance, while averaging 12.5 points, 2.5 rebounds, 2.0 assists and 2.0 steals.
- Appeared in the first 35 games of his college career, including two starts in 2020-21 and five games this year before an injury vs. Long Beach State shelved him.
- The team is 28-7 in games in which he has played, and is 6-1 in his starts, where he is averaging 9.7 points, 2.9 rebounds & 2.7 assists.

	2021	-22 (	GAMI	E-BY-	Gan	NE STA	TIST	ICS				
Opponent	GS	MP	FG	3FG	FT	O-D-R	PF	TP	Α	TO	s	В
<u>uc riverside</u>		16	0-1	0-0	5-6	0-1-1	3	5	1	2	0	0
at Brigham Young		13	2-5	0-1	0-1	0-1-1	5	4	0	2	2	0
ARIZONA STATE	*	29	4-10	2-6	4-6	0-3-3	2	14	3	3	2	0
UT ARLINGTON	*	30	3-7	1-2	2-3	0-4-4	2	9	3	5	3	0
vs. Georgetown	*	20	6-6	3-3	1-2	0-2-2	4	16	3	1	3	0
vs. Southern California	*	35	4-14	1-3	0-0	0-3-3	1	9	1	0	1	0
LONG BEACH STATE	*	25	3-5	1-2	4-4	0-1-1	1	11	3	3	3	1
at Michigan		INJ										
CAL STATE FULLERTON		INJ										
vs. Saint Mary's												
UC SAN DIEGO												
SAN DIEGO CHRISTIAN												
at UNLV												
FRESNO STATE												
NEVADA												
at Wyoming												
at New Mexico												
UNLV												
BOISE STATE												
at Utah State												
NEW MEXICO												
at Colorado State												
at San Jose State												
AIR FORCE												
UTAH STATE												
at Fresno State												
at Boise State												
SAN JOSE STATE												
COLORADO STATE												
at Nevada												

MISCELLANEOUS	STATS/SE	SU RECORD		
2021-	22 Season		Career	
Category	Games	SDSU W/L	Games	SDSU W/L
Double-Figure Scoring	3	3-0	8	7-1
Led SDSU in Scoring	1	1-0	1	1-0
Led SDSU in Rebounding	0	0-0	0	0-0
Led SDSU in Assists	1	1-0	5	5-0
Multiple Three-Pointers	2	2-0	3	3-0
One Turnover or Less	2	1-1	23	20-3
Consecutive Games	Current	Long		
Consecutive Games Played	35	35*		

11\*

One Turnover or Less
\* - Denotes an active streak

Scoring A Point

#### **BUTLER CAREER STATISTICS**

POIL	FIX AV	IVERIV AIVI	131143																
Year	G-GS	MinAvg.	FG-FGA	Pct.	3P-3PA	Pct.	FT-FTA	Pct.	OR	DR	Reb	Avg.	PF-D	AT	TO	BS	ST	Pts	Avg.
20-21	28-2	347-12.4	40-101	.396	9-31	.290	32-48	.667	5	43	48	1.7	49-1	43	35	1	24	121	4.3
21-22	7-5	168-24.0	22-48	.458	8-17	.471	16-22	.727	0	15	15	2.1	18-1	14	16	1	14	68	9.7
TOTAL	35-7	515-14.7	62-149	.416	17-48	.354	48-70	.686	5	58	63	1.8	67-2	57	51	2	38	189	5.4

**Points** 

Season 12 vs. Long Beach State (11/30/21) Career 13 at Air Force (1/22/21)

#### Rebounds

Season 2 at Michigan (12/4/21) 2 vs. Long Beach State (11/30/21) 2 vs. UT Arlington (11/20/21)

Career 2 at Michigan (12/4/21) 2 vs. Long Beach State (11/30/21) 2 vs. UT Arlington (11/20/21)

#### <u>Assists</u>

Season 1 vs. Long Beach State (11/30/21) 1 vs. Southern California (11/26/21)

1 at Brigham Young (11/12/21)
Career 2 at Air Force (1/22/21)

#### Field Goals

Season 4 vs. Long Beach State (11/30/21)
Career 5 at Air Force (1/22/21)

#### Field Goals Attempted

Season 9 vs. Long Beach State (11/30/21)
Career 9 vs. Long Beach State (11/30/21)
9 at Air Force (1/22/21)
9 vs. St. Kutherine (12/2/20)

#### **Three-Point Field Goals**

Season 2 at Michigan (12/4/21) 2 vs. Long Beach State (11/30/21) Career 4 vs. St. Katherine (12/2/20)

Three-Point FG Attempted

Season 7 vs. Long Beach State (11/30/21)
Career 8 vs. St. Katherine (12/2/20)

#### Free Throws

| Season | 2 vs. Long Beach State (11/30/21) | Career | 2 vs. Long Beach State (11/30/21)

#### **Free Throws Attempted**

| Season | 2 vs. Long Beach State (11/30/21) | Career | 2 vs. Long Beach State (11/30/21) |

#### **Steals**

Season 1 at Michigan (12/4/21) 1 vs. Long Beach State (11/30/21) 1 at Brigham Young (11/12/21) 1 vs. UC Riverside (11/9/21) Career 2 at Air Force (1/24/21)

#### **Blocked Shots**

Season Career

Minutes Played

Season 21:03 vs. Long Beach State (11/30/21) Career 21:03 vs. Long Beach State (11/30/21)



# 10 • KEITH DINWIDDIE JR.

GUARD ● 6-0 ● 185 ● SOPHOMORE - SQ LOS ANGELES, CALIF. (FAIRFAX SENIOR HIGH)

#### **Quick Hits**

- A shooting guard who can provide instant offense off the bench.
- Named a three-star recruit and one of the class of 2020's top-50 shooting guards nationally (No. 47) by Rivals.com.
- As a HS senior, he earned Western League Most Valuable Player honors as well as co-Player of the Year for both the All-City Open Division & All-CIF LA City Section.
- In two varsity seasons, as a junior and senior, his team went 53-8 overall, including 22-0 in Western League action which resulted in back-to-back league championships.
- As a junior, led his team to the Los Angeles City Section Open Division championship, the No. 5
  ranking in the state and No. 22 in the nation.

#### **Season Highlights**

- Played 6 mins in the season opener vs. UC Riverside (11/9) and had one steal.
- Scored his first bucket of the campaign, a 3-pointer, at Brigham Young (11/12).
- Grabbed a career-high 2 rebounds vs. UT Arlington (11/20).
- Scored a season-high 12 points, one off his career best, vs. Long Beach State (11/30).
- Hit multiple 3-pointers in back-to-back games (vs. Long Beach State & at Michigan) for just the second time in his college career. (two in each game).

#### As A Freshman (2020-21 Season)

- Made his college debut vs. UC Irvine (11/27) & knocked down two 3-ptrs in just over a
  minute
- Averaged 0.818 points per minutes played, which was tops on the squad.
- Averaged 32.7 points per 40 minutes played.

#### Trending

- For his career 70.8 percent of his buckets are from the bonus distance (17-of-24) and 73.4
  percent of his shots (47-of-64) are from downtown.
- His .448 field goal & .455 3-point field goal percentages were the highest among scholarship freshmen last season.
- Has appeared in nine consecutive games to open the season, and including the NCAA tournament last year, has appeared in 10 straight games, a career-high.
- Has played double figure minutes in six of the last eight games, including a run of five straight and a career-high 21:03 vs. Long Beach State (11/30).
- Per 40 minutes played, is averaging 17.3 points, 2.3 rebounds and 1.5 assists and 1.5 steals in 16 career agmes.
- In the last three games has averaged 6.7 points (7-of-18 FG, 38.9%), 1.7 rebounds, 0.7 steals and 0.3 assists
- In five games in which he has hit multiple 3-pointers, the Aztecs are 4-1 during his career.

			// LIIII									
Opponent	GS	MP	FG	3FG	FT	O-D-R	PF	TP	Α	то	S	В
UC RIVERSIDE		6	0-1	0-0	0-0	0-0-0	1	0	0	0	1	0
at Brigham Young		- 11	1-4	1-4	0-0	0-0-0	0	3	1	0	1	0
ARIZONA STATE		4	1-1	0-0	0-0	0-0-0	0	2	0	1	0	0
UT ARLINGTON		12	1-3	1-2	0-0	0-2-2	0	3	0	0	0	0
vs. Georgetown		18	1-3	1-1	0-0	0-0-0	2	3	0	1	0	0
vs. Southern California		20	0-5	0-4	0-0	0-0-0	2	0	1	1	0	0
LONG BEACH STATE		21	4-9	2-7	2-2	0-2-2	1	12	1	1	1	0
at Michigan		14	3-8	2-6	0-0	0-2-2	2	8	0	1	1_	0
CAL STATE FULLERTON		5	0-1	0-1	0-0	0-1-1	2	0	0	1	0	0
vs. Saint Mary's												
UC SAN DIEGO												
SAN DIEGO CHRISTIAN												_
at UNLV												_
FRESNO STATE												_
NEVADA												
at Wyoming												
at New Mexico												
UNLV												_
BOISE STATE												_
at Utah State												
NEW MEXICO												
at Colorado State												_
at San Jose State												_
AIR FORCE												
<u>UTAH STATE</u>												_
at Fresno State												
at Boise State												_
SAN JOSE STATE												_
COLORADO STATE												
at Nevada												

2021-22 GAME-BY-GAME STATISTICS

#### MISCELLANEOUS STATS/SDSU RECORD

2021-	22 Season		Career	
Category	Games	SDSU W/L	Games	SDSU W/L
Double-Figure Scoring	1	1-0	3	3-0
Led SDSU in Scoring	0	0-0	0	0-0
Led SDSU in Rebounding	0	0-0	0	0-0
Led SDSU in Assists	0	0-0	0	0-0
Multiple Three-Pointers	2	1-1	5	4-1
One Turnover or Less	9	6-3	16	12-4

Consecutive Games	Current	Lone
Consecutive Games Played	10	10
Scoring A Point	-	
One Turnover or Less	16	16

\* - Denotes an active streak

#### DINWIDDIE IR CARFER STATISTICS

PIIII	TIPPIL	JIV. CAILE	LIX JIAII	31143															
Year	G-GS	MinAvg.	FG-FGA	Pct.	3P-3PA	Pct.	FT-FTA	Pct.	OR	DR	Reb	Avg.	PF-D	ΑT	TO	BS	ST	Pts	Avg.
20-21	7-0	44-6.3	13-29	.448	10-22	.455	0-0	.000	1	1	2	0.3	1-0	3	1	0	2	36	5.1
21-22	9-0	111-12.3	11-35	.314	7-25	.280	2-2	1.000	0	7	7	0.8	10-0	3	6	0	4	31	3.4
TOTAL	16-0	155-9.7	24-64	.375	17-47	.362	2-2	1.000	- 1	8	9	0.6	11-0	6	7	0	6	67	4.2

### SEASON/CAREER HIGHS Season Career Rebounds Season Career **Assists** Season Career Field Goals Season Career Field Goals Attempted Career **Three-Point Field Goals** Season Career **Three-Point FG Attempted** Season Career Free Throws Season Career **Free Throws Attempted** Season **Steals** Season Career **Blocked Shots** Career **Minutes Played**

Career



## 11 • DEMARSHAY JOHNSON JR.

FORWARD ● 6-9 ● 225 ● FRESHMAN - HS RICHMOND, CALIF. (SALESIAN COLLEGE PREP)

#### **Quick Hits**

- A 2021 graduate of Salesian College Prep in Richmond, Calif.
- A three-star recruit according to Rivals and 247Sports, who also had him rated as the No. 27
  center in the nation.
- In four seasons, he helped his team to a 101-12 record, including a 37-0 mark in Tri-County Athletic League (TCAL) play.
- The program won three TCAL championships and back-to-back (2017-18 & 2018-19) CIF North Coast Section Division III titles.
- As a sophomore earned honorable mention All-TCAL distinction as Salesian went 31-1, including 10-0 in league play.
- As a junior (2019-20) Salesian posted a 25-7 record, were TCAL champions with a 10-0 mark, and reached the semifinals of the CIF North Coast Section Open Division playoffs.
- In each of his first three years, Salesian finished the season nationally ranked No. 16 (2017-18),
   No. 14 (2018-19) and No. 31 (2019-20) according to maxpreps.com.

	ZUZ 1-Z	. ע ט	AIVI	C-D I-	UAIV	IE SIA	וכוו	ıcı			
Opponent	GS	MP	FG	3FG	FT	O-D-R	PF	TP	а то	s	В
UC RIVERSIDE		ONP									
at Brigham Young		ONP									
ARIZONA STATE	1	ONP									
UT ARLINGTON		ONP									
vs. Georgetown		OND									
vs. Southern California		OND									_
LONG BEACH STATE	[	ONP									_
at Michigan	[	OND									_
CAL STATE FULLERTON	[	ONP									_
vs. Saint Mary's											
UC SAN DIEGO											
SAN DIEGO CHRISTIAN											_
at UNLV											_
FRESNO STATE											_
NEVADA											
at Wyoming											_
at New Mexico											_
UNLV											_
BOISE STATE											_
at Utah State											_
NEW MEXICO											_
at Colorado State											_
at San Jose State											_
<u>air force</u>											
UTAH STATE											_
at Fresno State											_
at Boise State											_
SAN JOSE STATE											_
COLORADO STATE											_
at Nevada											_

2021-22 GAME-RY-GAME STATISTICS

MISCELLANEOUS	STATS/SA	IN DIEGO STAT	TE RECORD	
2021-	22 Season		Career	
Category	Games	SDSU W/L	Games	SDSU W/L
Double-Figure Scoring	0	0-0	0	0-0
15-Point Games	0	0-0	0	0-0
20-Point Games	0	0-0	0	0-0
Led SDSU in Scoring	0	0-0	0	0-0
Led SDSU in Rebounding	0	0-0	0	0-0
Led SDSU in Assists	0	0-0	0	0-0
Multiple Steals	0	0-0	0	0-0
One Turnover or Less	0	0-0	0	0-0

Consecutive Games	Current	Long
Double-Figure Scoring	-	
Consecutive Games Played	-	
Without Fouling Out	-	
With A Steal	-	
One Turnover or Less	-	

<sup>\* -</sup> Denotes an active streak

#### JOHNSON JR. CAREER STATISTICS

		1110 47 1111																	
Year	G-GS	MinAvg.	FG-FGA	Pct.	3P-3PA	Pct.	FT-FTA	Pct.	OR	DR	Reb	Avg.	PF-D	AT	TO	BS	ST	Pts	Avg.
21-22	0-0	0-0.0	0-0	.000	0-0	.000	0-0	.000	0	0	0	0.0	0-0	0	0	0	0	0	0.0

Points

Season

Career 6 vs. Wyoming (1/30/21)

Rebounds

Season Career

2 at Air Force (1/24/21)

<u>Assists</u>

Season Career

Lareer

**Field Goals** 

Season

Career 2 vs. Wyoming (1/30/21)

2 at Air Force (1/24/21)

Field Goals Attempted

Season 3 vs. Long Beach State (11/30/21) Career 3 vs. Long Beach State (11/30/21) 3 at Air Force (1/24/21)

**Three-Point Field Goals** 

Season Career

**Three-Point FG Attempted** 

Season

Career 2 vs. Long Beach State (11/30/21)

**Free Throws** 

Season

Career 2 vs. Wyoming (1/30/21)

Free Throws Attempted

Season

Career 2 vs. Wyoming (1/30/21) 2 at Air Force (1/24/21)

**Steals** 

Season

Season 1 vs. Long Beach State (11/30/21) 1 vs. Georgetown (11/25/21)

Career 1 vs. Long Beach State (11/30/21)

1 vs. Georgetown (11/25/21)

**Blocked Shots** 

Career

**Minutes Played** 

Season 2:53 vs. Long Beach State (11/30/21) Career 3:44 vs. St. Katherine (12/2/20)



## 14 • CADE ALGER

FORWARD • 6-9 • 190 • SOPHOMORE - SQ RIPON, CALIF. (RIPON CHRISTIAN HIGH/SEATTLE U)

2020-21 - Academic All-Mountain West

#### **Quick Hits**

 A non-scholarship player whose .833 field goal percentage (5-of-6), without minimums applied, was the highest on the squad in 2020-21.

•

#### **Season Highlights**

- Made his season debut vs. Georgetown (11/25) and picked up the first steal of his career.
- Played a season-best 2:53 vs. Long Beach State (11/30), where he matched his career-high with three shots.

#### As a Sophomore (2021-22 Season)

• Made his season debut vs. Georgetown (11/25) where he picked up the first steal of his career.

#### As a Redshirt Freshman (2020-21 Season)

- Made his collegiate debut vs. UC Irvine (11/27).
- Saw a season-high 3:44 of action vs. St. Katherine (12/2).
- Recorded his first collegiate points at Air Force (1/22).
- Scored four points and grabbed the first two rebounds of his career at Air Force (1/24).
- Went 2-of-2 from the floor & the line against Wyoming (1/30) to set a career-high w/6 pts.
- Scored in back-to-back games (at Air Force 1/22 & 1/24) for the first time in his college career.
- Five consecutive appearances (Jan. 22 at Air Force-to-Feb. 8 vs. San Jose State) are a career-high.

#### As a Freshman at Seattle U (2019-20 Season)

Utilized his redshirt season.

#### **High School**

- A graduate of Ripon (Calif.) Christian High School.
- As a senior averaged 18.0 points, 13.2 rebounds and 3.0 assists (according to MaxPreps.com) and finished his career with more than 1,000 points.
- Led his team to a 20-11 record, 10-2 in Trans Valley League (TVL) play, and a berth in the CIF state tournament in 2018-19 and a two-time first-team All-TVL selection.
- In his senior year (2018-19) was named a first-team Front Row Preps All-Region and CalHiSports.
   com All-State performer as well as D5 Scholar Athlete of the Year.
- As a junior, led the team to the CIF Sac-Joaquin Division 6 Section championship, was named Modesto Bee All-District Team and earned the CIF Sac-Joaquin Sportsmanship Award.

Quonent GS MP FG 3FG FT O-D-R PF TP A TO S I														
Opponent	GS	MP	FG	3FG	FT	O-D-R	PF	TP	Α	TO	S	В		
UC RIVERSIDE		DNP												
at Brigham Young		DNP												
ARIZONA STATE		DNP												
UT ARLINGTON		DNP												
vs. Georgetown		1_	0-0	0-0	0-0	0-0-0	0	0	0	0	1_	0		
vs. Southern California		DNP												
LONG BEACH STATE		3	0-3	0-2	0-0	0-0-0	-1	0	0	0	1	0		
at Michigan		DNP												
CAL STATE FULLERTON		DNP												
vs. Saint Mary's														
UC SAN DIEGO														
SAN DIEGO CHRISTIAN														
at UNLV														
FRESNO STATE														
NEVADA														
at Wyoming														
at New Mexico														
UNLV														
BOISE STATE														
at Utah State														
NEW MEXICO														
at Colorado State														
at San Jose State														
AIR FORCE														
UTAH STATE														
at Fresno State														
at Boise State														
SAN JOSE STATE														
COLORADO STATE														
at Nevada														

OOOL OO CAME DV CAME CTATICTICS

(AL-jer)

#### MISCELLANEOUS STATS/SAN DIEGO STATE RECORD 2020-21 Season Career SDSU W/I Double-Figure Scoring 0-0 0-0 15-Point Games 0-0 0-0 Led SDSU in Scoring 0-0 0-0 Led SDSU in Rebounding 0-0 0-0 Led SDSU in Assist 0-0 0-0 **Multiple Three-Pointers** 0-0 0-0 One Turnover or Less 2-0 **Consecutive Games** Long Consecutive Games Played Without Fouling Out 10\* 10 Scoring A Point

10\*

10

ΛI	CED	CADEED	STATISTICS	
4	UTER	LAKFFR	JIAIIJIII J	

ALVL	IV AVIV	LLIX JIAII	<u> </u>																
Year	G-GS	MinAvg.	FG-FGA	Pct.	3P-3PA	Pct.	FT-FTA	Pct.	OR	DR	Reb	Avg.	PF-D	ΑT	TO	BS	ST	Pts	Avg.
20-21	8-0	17-2.1	5-6	.833	0-0	.000	3-5	.600	2	0	2	0.3	1-0	0	1	0	0	13	1.6
21-22	2-0	4-2.0	0-3	.000	0-2	.000	0-0	.000	0	0	0	0.0	1-0	0	0	0	2	0	0.0
TOTAL	10-0	21-2.1	5-9	.556	0-2	.000	3-5	.600	2	0	2	0.2	2-0	0	1	0	2	13	1.3

At Least One Three-Pointer
One Turnover or Less
\* - Denotes an active streak

7 at Michigan (12/4/21) 7 vs. Long Beach State (11/30/21) 23 at Fordham (1/27/21)\* Career

Rebounds

6 vs. UC Riverside (11/9/21) Career 6 vs. UC Riverside (11/9/21)

6 vs. Rhode Island (2/27/21)\*

<u>Assists</u>

2 vs. Cal State Fullerton (12/8/21) Career 5 vs. Rhode Island (2/27/21)\*

Field Goals

2 vs. Cal State Fullerton (12/8/21) Season 2 at Michigan (12/4/21) 2 vs. Long Beach State (11/30/21) Career 8 at Fordham (1/27/21)\*

**Field Goals Attempted** 

7 vs. Long Beach State (11/30/21) Season Career 15 at Fordham (1/27/21)\*

**Three-Point Field Goals** 

1 vs. Cal State Fullerton (12/8/21) 1 at Michigan (12/4/21) 1 vs. Long Beach State (11/30/21)

Career 7 at Fordham (1/27/21)\*

Three-Point FG Attempted

3 vs. Long Beach State (11/30/21) Season 11 at Fordham (1/27/21)\* Career

Free Throws

4 vs. UC Riverside (11/9/21) Season Career 8 vs. Rhode Island (2/27/21)\*

**Free Throws Attempted** 

5 vs. UC Riverside (11/9/21) Season Career 9 vs. Rhode Island (2/27/21)\*

<u>Steals</u>

1 vs. Long Beach State (11/30/21) Season 1 vs. Arizona State (11/18/21)

3 vs. Richmond (3/4/21)\* Career

**Blocked Shots** 

2 vs. Long Beach State (11/30/21) Career 3 vs. Rhode Island (2/27/21)\*

Minutes Played

18:19 vs. Long Beach State (11/30/21) Season 34 vs. Rhode Island (2/27/21)\*

\* - at Duquesne



# 20 ● CHAD BAKER-MAZARA

SAN JOSE STATE

COLORADO STATE

at Nevada

GUARD • 6-7 • 190 • SOPHOMORE - TR SANTO DOMINGO, DOMINICAN REPUBLIC (SPIRE ACADEMY (OHIO)/DUQUESNE)

#### **Quick Hits**

- One of 15 players nationally to average 15.6 points, 4.7 rebounds, 1.9 assists, 1.6 steals and 1.4 blocks per 40 minutes played, 1-of-4 to return this season and the only underclassman in
- His 41.7 percent from the bonus distance last year was the second highest for a freshman in Duquesne history, led the team, and would have ranked No. 4 on SDSU's Division I freshman
- One of two players in the nation last year to go at least 5-of-5 from distance, dish out at least five assists and nab at least three steals in a game. Baker-Mazara did it against Rhode Island
- Is believed to be the first Aztecs basketball player to hail from the Dominican Republic.

#### Season Highlights

- Made his Aztec debut vs. UC Riverside (11/9) where he equaled his career-best w/ 6 rebs.
- Against UT Arlington (11/20), picked up his first assist as an Aztec.
- Recorded season-bests in points (7), 3-pointers (1), minutes (18) & blocks (2) vs. Long Beach State (11/30).
- Matched his season bests w/7 points & one 3-pointer at Michigan (12/4).

#### As a Freshman at Duquesne (2020-21 Season)

A-10 Rankings: 3rd in 3-point field goal percentage. 11th in blocked shots NCAA Rankings: 268 in blocked shots per game

- Has scored 19 of his 33 points on the season in the last three contests and is the best 3-game output of his career as an Aztec.
- Per 40 minutes played this season is averaging 14.2 points, 6.9 rebounds, 2.2 blocks and 0.9 steals and 1.7 assists.
- Has appeared in the scoring column in 21 of his 24 career games, including seven of nine games
- When his team wins a neutral site contest, is averaging 13.0 points, 2.3 rebounds, 1.0 assist while shooting 55.6 percent (15-of-27) from the field, including 57.1 percent (8-of-14) from beyond the arc.

Opponent	GS	MP	FG	3FG	FT	O-D-R	PF	TP	Α	TO	S	В
UC RIVERSIDE		14	1-4	0-1	4-5	0-6-6	0	6	0	0	0	1
at Brigham Young		7	1-5	0-2	0-0	0-1-1	2	2	0	_1_	0	0
ARIZONA STATE		- 11	1-4	0-1	2-2	1-1-2	1	4	0	0	1	_1
UT ARLINGTON		10	0-3	0-1	2-2	0-0-0	2	2	1	1	0	_1
vs. Georgetown		6	0-1	0-0	0-0	0-1-1	0	0	0	0	0	0
vs. Southern California		6	0-1	0-1	0-0	0-0-0	_1_	0	0	0	0	0
LONG BEACH STATE		18	2-7	1-3	2-2	0-2-2	0	7	1	1	1	2
at Michigan		8	2-4	1-2	2-2	0-1-1	1	7	0	0	0	0
CAL STATE FULLERTON		13	2-5	1-2	0-0	0-3-3	1	5	2	1	0	0
vs. Saint Mary's												
UC SAN DIEGO												_
SAN DIEGO CHRISTIAN												
at UNLV												
FRESNO STATE												
NEVADA												
at Wyoming												
at New Mexico												_
UNLV												_
BOISE STATE												
at Utah State												
NEW MEXICO												
at Colorado State												_
at San Jose State												_
AIR FORCE												
UTAH STATE												
at Fresno State												_
at Boise State												

2021-22 GAME-BY-GAME STATISTICS

(MUH-zar-uh)

#### MISCELLANEOUS STATS/SAN DIEGO STATE & DUQUESNE RECORD

2021-	22 Season		Career	
Category	Games	SDSU W/L	Games	SDSU & DU W/L
Double-Figure Scoring	0	0-0	5	4-1
15-Point Games	0	0-0	4	4-0
Led SDSU in Scoring	0	0-0	3	3-0
Led SDSU in Rebounding	0	0-0	0	0-0
Led SDSU in Assists	0	0-0	1	1-0
Multiple Three-Pointers	0	0-0	6	4-2
One Turnover or Less	8	5-3	20	10-10

Consecutive Games	Current	Lone
Consecutive Games Played	12	12
Without Fouling Out	11	11
Scoring A Point	3	10
At Least One Three-Pointer	3	
One Turneyer or Less	Q	- 1

BAKER-MAZARA CAREER STATISTICS *- at Duquesne											пе								
Year	G-GS	MinAvg.	FG-FGA	Pct.	3P-3PA	Pct.	FT-FTA	Pct.	OR	DR	Reb	Avg.	PF-D	AT	TO	BS	ST	Pts	Avg.
20-21*	15-13	366-24.4	46-105	.438	25-60	.417	26-32	.813	10	33	43	2.9	45-4	17	13	13	15	143	9.5
21-22	9-0	93-10.3	9-34	.265	3-13	.231	12-13	.923	1	15	16	1.8	8-0	4	4	5	2	33	3.7
TOTAL	94 19	450 10 1	EE 120	204	20 72	20/	20 45	011	11	40	50	2.5	E2 /	91	17	10	17	174	7 2

Season

Career 2 vs. San Jose State (2/8/21)

2 vs. Texas Southern (11/5/19)

#### Rebounds

1 vs. San Jose State (2/8/21)

1 vs. UC Irvine (11/27/20)

#### **Assists**

Season Career

1 vs. Wyoming (1/30/21)

1 at Air Force (1/22/21)

1 vs. St. Katherine (12/2/20)

1 vs. New Mexico (2/11/20)

1 vs. Cal Poly (12/28/19)

#### **Field Goals**

Season

Career

1 vs. San Jose State (2/8/21) 1 vs. Wyoming (1/28/21)

1 vs. Texas Southern (11/5/19)

**Field Goals Attempted** 

1 vs. Long Beach State (11/30/21)

1 vs. Georgetown (11/25/21) 2 vs. San Diego Christian (12/18/19)

2 vs. Texas Southern (11/5/19)

#### **Three-Point Field Goals**

Season Career

#### **Three-Point FG Attempted**

Season

1 vs. San Diego Christian (12/18/19) Career

#### Free Throws

Season

Career 1 vs. Cal Poly (12/28/19)

#### **Free Throws Attempted**

Season

Career 2 vs. Cal Poly (12/28/19)

#### <u>Steals</u>

Season

Career 1 vs. San Jose State (2/8/21) 1 vs. Wyoming (1/30/21) 1 at Air Force (1/22/21)

1 vs. Texas Southern (11/5/19)

#### **Blocked Shots**

Career

#### **Minutes Played**

2:53 vs. Long Beach State (11/30/21) Season 4 vs. San Diego Christian (12/18/19)



# 21 • JARED BARNETT

GUARD • 6-1 • 145 • JUNIOR - SQ PLAYA VISTA, CALIF. (WESTCHESTER HIGH)

2020-21 - Mountain West Scholar-Athlete, Academic All-Mountain West

#### **Quick Hits**

A non-scholarship player who has appeared in 20 games in two-plus seasons as an Aztec.

- Made his season debut vs. Georgetown (11/25) and attempted his first shot of the campaign.
- Played a season-best 2:53 vs. Long Beach State (11/30).

#### As a Junior (2021-22 Season)

Made his season debut vs. Georgetown (11/25) where he attempted his first shot of the campaign.

#### As A Sophomore (2020-21 Season)

- Made his season debut vs. UC Irvine (11/27) and grabbed his first collegiate rebound.
- In a season-high 3:44 vs. St. Katherine (12/2) picked up his first assist and attempted his first
- Scored vs. Wyoming (1/28) & vs. San Jose State (2/8).

#### As A Freshman (2019-20 Season)

- Made his collegiate debut vs. Texas Southern (11/5).
- Bucket came vs. Texas Southern where he also picked up his steal.

- A 2019 graduate of Westchester High School in Los Angeles, Calif.
- Earned second-team All-Western League honors as a senior after averaging 13.0 points, 6.0 assists and 3.0 rebounds per game.

	2021	-22 (	BAM	E-BY-	GAN	ae sta	TIST	ICS				
Opponent	GS	MP	FG	3FG	FT	O-D-R	PF	TP	Α	TO	S	В
UC RIVERSIDE		DNP										
at Brigham Young		DNP										
ARIZONA STATE		DNP										
UT ARLINGTON		DNP										
vs. Georgetown		1_	0-1	0-0	0-0	0-0-0	0	0	0	0	0	0
vs. Southern California		DNP										
LONG BEACH STATE		3	0-1	0-0	0-0	0-0-0	0	0	0	0	0	0
at Michigan		DNP										
CAL STATE FULLERTON		DNP										
vs. Saint Mary's												
UC SAN DIEGO												
SAN DIEGO CHRISTIAN												
at UNLV												
FRESNO STATE												
NEVADA												
at Wyoming												
at New Mexico												
UNLV												
BOISE STATE												
at Utah State												
NEW MEXICO												
at Colorado State												
at San Jose State												
AIR FORCE												
UTAH STATE												
at Fresno State												
at Boise State												
SAN JOSE STATE												
COLORADO STATE												
at Nevada												

MISCELLANEOUS	STATS/SA	N DIEGO STA	TE RECORD	
2020-	21 Season		Career	
Category	Games	SDSU W/L	Games	SDSU W/L
Double-Figure Scoring	0	0-0	0	0-0
15-Point Games	0	0-0	0	0-0
Led SDSU in Scoring	0	0-0	0	0-0
Led SDSU in Rebounding		0-0	0	0-0
Led SDSU in Assists	0	0-0	0	0-0
u la late and				
Multiple Three-Pointers	0	0-0	0	0-0
One Turnover or Less	22	2-0	20	19-1
Consecutive Games	Current	Long		
Consecutive Games Played	1	5		
Without Fouling Out	20	20*		
Scoring A Point		1		
At Least One Three-Pointer	-			
One Turnover or Less	20	20*		
One Turnover or Less	20	20*		

#### **BARNETT CARFFR STATISTICS**

PAINI	APII A	AILEEIL SIA	11121162																
Year	G-GS	MinAvg.	FG-FGA	Pct.	3P-3PA	Pct.	FT-FTA	Pct.	OR	DR	Reb	Avg.	PF-D	AT	TO	BS	ST	Pts	Avg.
19-20	10-0	16-1.6	1-6	.167	0-1	.000	1-2	.500	0	0	0	0.0	5-0	2	2	0	1	3	0.3
20-21	8-0	17-2.1	2-3	.667	0-0	.000	0-0	.000	0	2	2	0.3	1-0	4	3	0	3	4	0.5
21-22	2-0	4-2.0	0-2	.000	0-0	.000	0-0	.000	0	0	0	0.0	0-0	0	0	0	0	0	0.0
TOTAL	20-0	37-1 9	3-11	273	0-1	000	1-2	500	0	2	2	0.1	6-0	6	5	0	4	7	0.4

Points

Season 8 vs. Georgetown (11/25/21)
Career 25 at Pepperdine (1/25/20)\*

Rebounds

Season 4 vs. Long Beach State (11/30/21) Career 11 vs. Santa Clara (2/15/18)\*

<u>Assists</u>

Season

Career 2 vs. Pacific (1/16/20)\* 2 vs. Grambling (12/15/18)\*

**Field Goals** 

Season 4 vs. Georgetown (11/25/21)
Career 9 at Pepperdine (1/25/20)\*
9 vs. Maine (11/16/19)\*

Field Goals Attempted

Season 7 vs. Georgetown (11/25/21) Career 12 at Pepperdine (1/25/20)\*

**Three-Point Field Goals** 

Season

Career 1 at San Francisco (2/27/20)\*
1 at Pepperdine (1/25/20)\*
1 vs. Pepperdine (2/1/18)\*

Three-Point FG Attempted

Season 1 vs. UC Riverside (11/9/21)
Career 1 vs. UC Riverside (11/9/21)
1 vs. Santa Clara (3/5/20)\*
1 at San Francisco (2/27/20)\*
1 at Pepperdine (1/25/20)\*
1 vs. Pepperdine (2/1/18)\*
1 at San Diego (1/18/18)\*
1 vs. Oklahoma (11/24/17)\*
1 vs. Walla Walla (11/14/17)\*

#### **Free Throws**

Season 1 vs. Long Beach State (11/30/21)
1 at Brigham Young (11/12/21)
1 vs. UC Riverside (11/9/21)
Career 6 at Pepperdine (1/25/20)\*
6 at San Diego (2/21/19)\*

Free Throws Attempted

Season 2 vs. Long Beach State (11/30/21) 2 at Brigham Young (11/12/21) 2 vs. UC Riverside (11/9/21) Career 12 vs. Florida A&M (12/16/19)\*

Steals

Season Career

4 vs. Ball State (12/25/19)\*

**Blocked Shots** 

Season 1 vs. Long Beach State (11/30/21) 1 vs. UC Riverside (11/9/21) Career 4 at Saint Mary's (1/30/20)\* 4 at Santa Clara (1/6/18)\*

Minutes Played

Season 11:19 vs. Georgetown (11/25/21) Career 38 at Santa Clara (1/6/18)\*

\* - at Portland



# 22 • TAHIROU DIABATE

FORWARD • 6-9 • 225 • SENIOR - TR (tuh-HERO DEE-uh-BOT-aye)
BAMAKO, MALI (TEIKYO NAGAOKA HIGH (NIIGATA, JAPAN)/PORTLAND)

#### **Quick Hits**

- A transfer who is immediately available and has one year of eligibility remaining.
- Opted out of the 2020-21 season.
- Has appeared in the scoring column in 92-of-99 career games & 66 of the last 69 games in which
  he has competed
- Speaks five languages: Bambara (native language of Mali), English, French, Spanish and Japanese.

#### Season Highlights

- Made his Aztec debut vs. UC Riverside (11/9) with a block, two boards and one point.
- Versus Georgetown (11/25), had his best outing as an Aztec with 8 pts (4-of-7 FG) & 3 rebs (2 on the offensive glass) in 11 mins.
- Grabbed a season-high four rebounds vs. Long Beach State (11/30).
- Has missed the last two games due to medical concerns.

#### As A Senior at Portland (2020-21 Season)

Did not compete.

#### As A Junior at Portland (2019-20 Season)

WCC Rankings: No. 7 in offensive rebounds, No. 8 in blocks, No. 17 in rebounds

- A starter in all 31 games in which he appeared.
- Shot .500+ in 23 games, including a streak of 15 games from: at San Jose State (11/10)-to-vs. San Francisco (1/4).
- Led the team in offensive boards and ranked No. 2 in FG%, blocks, rebounds, defensive boards, FTA, FTM & FGM.

#### As A Sophomore at Portland (2018-19 Season)

WCC Rankings: No. 13 in blocks

- Led the team with a .544 FG% and ranked No. 2 in offensive rebounds & blocks.
- Ranked in the top-5 on the squad in steals, rebounds, points, FGA, FGM, FTM.

#### As A Freshman at Portland (2017-18 Season)

WCC Rankings: No. T-11 in blocks

- Made his collegiate debut vs. Portland State (11/11).
- Reached double figure scoring eight times, including a season-high 19 points vs. Pepperdine (2/1).

#### Trending

In 4 career games against Saint Mary's is averaging 6.5 points (11-of-14, .458 FG), 5.0 rebounds. 1.0 blocka nd 0.3 assists.

2021-22 GAME-BY-GAME STATISTICS												
Opponent	GS	MP	FG	3FG	FT	O-D-R	PF	TP	Α	TO	s	В
UC RIVERSIDE		10	0-1	0-1	1-2	0-2-2	1	1	0	0	0	_1
at Brigham Young		10	0-1	0-0	1-2	0-3-3	1	- 1	0	0	0	0
ARIZONA STATE		4	0-2	0-0	0-0	0-0-0	_1_	0	0	0	0	0
UT ARLINGTON		DNP										_
vs. Georgetown		- 11	4-7	0-0	0-0	2-1-3	2	8	0	1	0	0
vs. Southern California		3	0-0	0-0	0-0	0-1-1	1	0	0	1	0	0
LONG BEACH STATE		10	1-4	0-0	1-2	2-2-4	_1_	3	0	0	0	_1
at Michigan		INJ										_
CAL STATE FULLERTON		INJ										_
vs. Saint Mary's												
UC SAN DIEGO												
SAN DIEGO CHRISTIAN												
at UNLV												
FRESNO STATE												
NEVADA												
at Wyoming												
at New Mexico												
UNLV												
BOISE STATE												
at Utah State												
NEW MEXICO												
at Colorado State												
at San Jose State												
AIR FORCE												
UTAH STATE												
at Fresno State												
at Boise State												
SAN JOSE STATE												_
COLORADO STATE												
at Nevada												

OOOL OO CALLE BY CALLE CTATICTICS

#### MISCELLANEOUS STATS/PORTLAND & SAN DIEGO STATE RECORD

2021	-22 Season		Career	
Category	Games	SDSU W/L	Games	SDSU & UP W/L
Double-Figure Scoring	0	0-0	26	7-19
15-Point Games	0	0-0	7	2-5
Led SDSU in Scoring	0	0-0	8	1-7
Led SDSU in Rebounding	0	0-0	20	4-16
Led SDSU in Assists	0	0-1	1	0-1
Multiple Three-Pointers	0	0-0	0	0-0
One Turnover or Less	6	4-2	55	22-33

Consecutive Games	Current	Long
Consecutive Games Played	2	74
Without Fouling Out	6	28
Scoring A Point	1	35
At Least One Three-Pointer	-	1
One Turnover or Less	5	8

<sup>\* -</sup> Denotes an active streak

DIAB	DIABATE CAREER STATISTICS *- at Port														rtland_				
Year	G-GS	MinAvg.	FG-FGA	Pct.	3P-3PA	Pct.	FT-FTA	Pct.	OR	DR	Reb	Avg.	PF-D	ΑT	TO	BS	ST	Pts	Avg.
17-18*	30-22	593-19.8	80-142	.563	1-4	.250	30-57	.526	43	82	125	4.2	73-2	4	34	24	19	191	6.4
18-19*	32-17	443-13.8	74-136	.544	0-0	.000	33-65	.508	32	70	102	3.2	85-2	4	45	24	17	181	5.7
19-20*	31-31	635-20.5	118-214	.551	2-3	.667	61-107	.570	55	102	157	5.1	93-5	13	62	25	19	299	9.6
21-22	6-0	47-7.8	5-15	.333	0-1	.000	3-6	.500	4	9	13	2.2	7-0	0	2	2	0	13	2.2
TOTAL	99-70	1,718-17.4	277-507	.546	3-8	.375	127-235	.540	134	263	397	4.0	258-9	21	143	75	55	684	6.9

Points

Season 9 vs. UT Arlington (11/20/21) Career 12 vs. San Jose State (2/8/21)

Rebounds

Season 4 vs. Cal State Fullerton (12/8/21)

4 vs. UT Arlington (11/20/21) 8 vs. Catholic University (12/12/17)\*

Career
Assists

Career

Season 1 vs. Cal State Fullerton (12/8/21) 1 at Michigan (12/4/21) 1 vs. Southern California (11/26/21)

1 vs. UC Riverside (11/9/21) 3 vs. UC Irvine (11/27/20)

Field Goals

Season 2 vs. Cal State Fullerton (12/8/21)

2 vs. UT Arlington (11/20/21) 5 vs. Pepperdine (12/6/20)

Field Goals Attempted

Season 5 vs. Cal State Fullerton (12/8/21)
Career 7 at Utah State (1/16/21)

**Three-Point Field Goals** 

Season 1 vs. Cal State Fullerton (12/8/21)
1 vs. Arizona State (11/18/21)
1 vs. UC Riverside (11/9/21)
Coreer 1 vs. Cal State Fullerton (12/8/21)

1 vs. Cal State Fullerton (12/8/21) 1 vs. Arizona State (11/18/21)

1 vs. UC Riverside (11/9/21) 1 vs. Boise State (2/25/21) 1 vs. San Jose State (2/10/21)

1 vs. Colorado State (1/4/21) 1 vs. Brigham Young (12/18/20)

1 vs. UC Irvine (11/27/20) 1 vs. Rutgers (12/17/18)\*

1 vs. Minnesota (1/18/18)\* 1 at Michigan (1/15/18)\*

1 at Ohio State (1/11/18)\* 1 vs. Catholic University 12/12/17)\*

1 vs. Gardner-Webb (12/9/17)\* 1 vs. Jackson State (11/20/17)\*

Three-Point FG Attempted

| Season | 3 vs. Cal State Fullerton (12/8/21) | 3 vs. Georgetown (11/25/21) | 3 vs. UC Riverside (11/9/21) | 3 vs. Cal State Fullerton (12/8/21) | 3 vs. Georgetown (11/25/21) | 3 vs. UC Riverside (11/9/21) | 3 vs. Boise State (2/25/21) |

3 vs. UC Irvine (11/27/20)

Free Throws

Season 5 vs. UT Arlington (11/20/21) Career 8 vs. San Jose State (2/8/21)

3 at Utah State (1/14/21)

Free Throws Attempted

son 6 vs. UT Arlington (11/20/21) eer 10 vs. San Jose State (2/8/21)

<u>Steals</u>

Season 1 vs. Cal State Fullerton (12/8/21) Career 3 vs. Pepperdine (12/6/20)

**Blocked Shots** 

Season 3 vs. UC Riverside (11/9/21) Career 3 vs. UC Riverside (11/9/21)

Minutes Played

Season 29:20 vs. Cal State Fullerton (12/8/21) Career 29:20 vs. Cal State Fullerton (12/8/21)

\*-at Maryland



# 23 • JOSHUA TOMAIĆ

FORWARD ● 6-9 ● 230 ● SENIOR - 1L LANZAROTE, CANARY ISLANDS, SPAIN (CANARIAS ACADEMY/MARYLAND)

2020-21 - Mountain West Scholar-Athlete, Academic All-Mountain West, Aztec Scholar-Athlete

#### **Rankings**

- NCAA No. 303 Total Blocks (7), No. 318 Blocked Shots per Game (0.88)
- MW No. 15 Blocked Shots (0.78/g)

#### **Quick Hits**

- Is believed to be the first Canarian to compete for an NCAA collegiate basketball program.
- Speaks Spanish, English, German and Croatian.
- Has a 7-1 wing span and can play with his back to the basket, step out and hit from long range
  as well as run the floor.
- In his first 28 games at SDSU had 128 pts. versus 83 total points in 62 appearances in his three seasons at Maryland and, through his first 24 games as an Aztec had more than doubled his highest single-season point total (57 pts as a freshman in 26 games).

#### **Season Highlights**

- Set a career-high with three blocks in the season opener vs. UC Riverside (11/9).
- At Brigham Young (11/12), grabbed a season-best three rebounds.
- Was 5-of-6 from the line, scored 9 points and grabbed 4 boards, all season-bests vs. UT Arlington (11/20)
- Logged a career-high 29:20 vs. Cal State Fullerton (12/8).

#### As a Senior (2020-21 Season)

- Made Aztec debut vs. No. 22/21 UCLA (11/25) & in 15 minutes grabbed 3 rebs, had one assist
  and one steal along with 9 pts.
- Set a career-best with 12 points vs. San Jose State (2/8), including going 8-of-10 from the line and
  equaled his season-high with 7 rebounds.
- .505 FG percentage ranked No. 2 on the team among those with at least double-digit FG attempts.

#### As a Junior at Maryland (2019-20 Season)

- Appeared in 16 games, all off the bench.
- Shot .727 (8-of-11) from the floor.
- Scored eight of his 18 points on the season (44.4 percent) in the final three games of the year.
- Played a key role in helping Maryland win a share of the 2020 Big Ten RS championship.

#### As A Sophomore at Maryland (2018-19 Season)

- Appeared in 21 games with one starting assignment, vs. Radford.
- Grabbed a season-high five boards vs. North Carolina A&T, which included a season-best two on the offensive glass.

#### As A Redshirt Freshman at Maryland (2017-18 Season)

- Appeared in 26 games with one start coming at Indiana.
- Totaled four games with five or more rebounds, including a career-best eight vs. Catholic University.
- In three games, vs. Catholic University, Iowa and Wisconsin, ripped down a season and career-high three offensive rebounds.

#### As A Freshman at Maryland (2016-17 Season)

- Utilized his redshirt season.
- Represented Spain in the 2017 FIBA Americas U19 Championships in Cairo, Egypt.

#### Trending

- Has appeared in a career-high 39 consecutive games, dating back the last two games of his Maryland career in 2019-20.
- Is the only player on the roster to have competed in multiple NCAA tournaments (in 2018-19 at Maryland and 2020-21 with San Diego State).
- In games in which he has grabbed a minimum of 4 rebounds, his team is 17-4 & he is averaging 6.0 points on 44-of-69 shooting (.638).
- In his last eight games against Power Conference teams, has a 6-2 record.
- In four games against West Coast Conference opponents is shooting 57.1 percent from the field and averaging 4.3 points, 3.0 rebounds with 5 steals, 3 assists and 2 blocks.

	2021-	-22 (	AM	E-BY-	GAN	NE STA	TIST	ICS				
Opponent	GS	MP	FG	3FG	FT	O-D-R	PF	TP	Α	TO	s	В
UC RIVERSIDE		18	1-3	1-3	1-2	0-1-1	1	4	1	1	0	3
at Brigham Young		15	0-1	0-1	0-0	0-3-3	0	0	0	0	0	0
ARIZONA STATE		- 11	1-2	1-1	0-0	1-0-1	1	3	0	1	0	0
UT ARLINGTON		22	2-2	0-0	5-6	3-1-4	2	9	0	3	0	0
vs. Georgetown		10	0-3	0-3	0-0	0-1-1	0	0	0	0	0	_1
vs. Southern California		8	0-3	0-1	0-0	0-0-0	1	0	1	0	0	0
LONG BEACH STATE		17	0-1	0-1	0-0	1-0-1	2	0	0	0	0	2
at Michigan		16	1-2	0-0	0-1	1-1-2	1	2	1	1	0	1
CAL STATE FULLERTON		29	2-5	1-3	0-2	2-2-4	1	5	1	1	1	0
vs. Saint Mary's												
UC SAN DIEGO												
SAN DIEGO CHRISTIAN												
at UNLV												
FRESNO STATE												
NEVADA												
at Wyoming												
at New Mexico												
UNLV												
BOISE STATE												
at Utah State												
NEW MEXICO												
at Colorado State												
at San Jose State												
AIR FORCE												
UTAH STATE												
at Fresno State												
at Boise State												
SAN JOSE STATE												
COLORADO STATE												
at Nevada												

(toe-MY-itch)

#### MISCELLANEOUS STATS/MARYLAND & SAN DIEGO STATE RECORD

2021-	22 Season		Career	
Category	Games	SDSU W/L	Games	UM & SDSU W/L
Double-Figure Scoring	0	0-0	3	2-1
15+ Point Games	0	0-0	0	0-0
Led SDSU in Scoring	0	0-0	0	0-0
Led SDSU in Rebounding	0	0-0	3	3-0
Led SDSU in Assists	0	0-0	1	1-0
10+ Rebound Games	0	0-0	0	0-0

Consecutive Games	Current	Long
Consecutive Games Played	39	39*
Without Fouling Out	22	75
Scoring A Point	2	14
Double Figure Scoring	-	1
With At Least One Assist	1	4
Consecutive Starts	-	1

<sup>\* -</sup> Denotes an active streak

TOMAIC CAREER STATISTICS *- at Maryle														Maryland					
Year	G-GS	MinAvg.	FG-FGA	Pct.	3P-3PA	Pct.	FT-FTA	Pct.	OR	DR	Reb	Avg.	PF-D	AT	TO	BS	ST	Pts	Avg.
17-18*	26-1	230-8.8	20-31	.645	7-15	.467	10-17	.588	17	30	47	1.8	21-0	8	10	6	0	57	2.2
18-19*	20-1	71-3.6	4-9	.444	0-1	.000	0-1	.000	5	11	16	0.8	10-0	0	5	3	0	8	0.4
19-20*	16-0	71-4.4	8-11	.727	0-2	.000	2-4	.500	4	4	8	0.5	12-0	0	0	1	0	18	1.1
20-21	28-1	443-15.8	49-97	.505	5-23	.217	25-36	.694	40	53	93	3.3	74-1	17	22	12	17	128	4.6
21-22	9-0	146-16.2	7-22	.318	3-13	.231	6-11	.545	8	9	17	1.9	9-0	4	7	7	1	23	2.6
TOTAL	99-3	961-9.7	88-170	.518	15-54	.278	43-69	.623	74	107	181	1.8	126-1	29	44	29	18	234	2.4

Points

Season 18 at Brigham Young (11/12/21) Career 18 at Brigham Young (11/12/21) 18 vs. Saint Mary's (12/22/20)

Rebounds

| Season | 11 vs. Long Beach State (11/30/21) | Career | 15 at Arizona State (12/10/20)

<u>Assists</u>

Season 2 vs. Cal State Fullerton (12/8/21) 2 vs. Long Beach State (11/30/21) 2 vs. UC Riverside (11/9/21) Career 4 vs. San José State (3/2/19)

Field Goals

Season 6 at Brigham Young (11/12/21) Career 8 vs. Saint Mary's (12/22/20)

Field Goals Attempted

Season 8 vs. UT Arlington (11/20/21) Career 12 at Arizona State (12/10/20)

**Three-Point Field Goals** 

Season 1 vs. Arizona State (11/18/21) Career 1 vs. Arizona State (11/18/21)

**Three-Point FG Attempted** 

Season 1 at Michigan (12/4/21)
1 vs. Long Beach State (11/30/21)
1 vs. Arizona State (11/18/21)
Career 2 at Arizona State (12/10/20)

Free Throws

Season 6 at Brigham Young (11/12/21)
Career 8 vs. Nevada (1/7/21)

Free Throws Attempted

Season 12 at Brigham Young (11/12/21) Career 10 vs. Nevada (1/7/21)

**Steals** 

| Season | 2 vs. Cal State Fullerton (12/8/21) | 2 vs. Long Beach State (11/30/21) | Career | 3 vs. San Jose State (2/8/21) | 3 at Utah State (1/14/21) |

**Blocked Shots** 

Season 4 vs. Georgetown (11/25/21)
Career 6 vs. Saint Mary's (12/22/20)

Minutes Played

CAREER

No. 4 - 121

**FRESHMAN** 

**Blocked Shots** 

Season 31:41 vs. Cal State Fullerton (12/8/21)
Gareer 32 vs. Utah State (2/9/19)



# 31 • NATHAN MENSAH

FORWARD • 6-10 • 230 • SENIOR - 3L

LABADI, ACCRA, GHANA (FINDLEY PREP (NEV.))
2020-21 - Honorable Mention All-Mountain West, Mountain West All-Defensive Team, Dr. Jim Malik Academic Achievement Award,
Aztec Scholar-Athlete

Opponent

UC RIVERSIDE

at Brigham Young

ARIZONA STATE

UT ARLINGTON

UNLV Boise State

2019-20 - Aztec Scholar-Athlete; 2018-19 - Aztec Scholar-Athlete

Rankings

- NCAA No. 32 Blocks per Game (2.33), No. 39 Total Blocks (21), No. 113 Rebounds per Game (7.7), No. 126 - Defensive Rebounds per Game (5.44), No. 163 - Total Rebounds (69), No. 235 - Offensive Rebounds per Game (2.22)
- <u>MW</u> No. 1 Blocks (2.33/g), No. 5 Defensive Rebounds (5.44/g), No. 8 Rebounds (7.67/a), No. 8 Offensive Rebounds (2.22/q)

#### Quick Hits

- With 11 rebounds vs. Long Beach State (11/30) became the seventh player in the Dutcher/Fisher
  era (since the start of the 1999-00 season) to score 500 points, grab 500 rebounds and block 100
  shots as an Aztec.
- Enters the Saint Mary's game No. 4 on the program's career blocks list with 121 and is 6 blocks from equaling Malcolm Thomas (2010-11) for No. 3 with 127.

#### Season Highlights

- Scored eight points and led all rebounders with 10 boards in the season opener vs. UC Riverside (11/9).
- Led the team, and equaled his career-high with 18 points at Brigham Young (11/12).
- Was a rebound shy of a double double (10 pts, 9 rebs) vs. Arizona State (11/18).
- Blocked a season-high 3 shots vs. UT Arlington (11/20).
- In two games in the Paycom Wooden Legacy averaged 6.0 pts, 6.5 rebounds, 3.5 blocks & 1.0 steals in 25 mins per game and shot .455 from the floor.
- Had seven blocks in two games (50 minutes played) in the Paycom Wooden Legacy, an average of 5.6 blocks per 40 minutes played.
- Snatched a season-best 11 rebounds vs. Long Beach State (11/30).

#### As A Junior (2020-21 Season)

<u>MW Rankings:</u> 3rd in blocks, 9th in offensive rebounds, 9th in rebounds, 14th in defensive rebounds <u>NCAA Rankings:</u> 64th in blocks, 97th in blocks per game, 170th in rebounds, 251st in offensive rebounds per game, 314th in rebounds per game, 333rd in double doubles

Was one of three players in Div. I to record at least 18 points, 13 rebounds and 6 blocks in a game
(vs. Saint Mary's, 12/22) and among them had the best shooting .889 (8-of-9 FGs) & free throw
percentage 1.000 (2-of-2).

#### As A Sophomore (2019-20 Season)

- Due to an injury, was limited to competition in the first 13 games of the season, all starts.
- Despite the limited number of games he played, his 22 blocks would have still ranked ninth in the MW and extrapolated out to 32 games, he would have led the league with 54 blocks.

#### As A Freshman (2018-19 Season)

MW Rankings: 5th in blocks, 10th in offensive rebounds, 16th in rebounds.

- Made his collegiate debut against Arkansas-Pine Bluff.
- 187 rebounds and a team-leading 39 blocks rank eighth and fourth, respectively, in SDSU's Division I freshman record book.

#### **Trending**

- The only forward in the nation, who in less than 10 games has blocked at least 21 shots, has a field goal percentage of at least .520, has made a 3-pointer and grabbed at least 69 rebounds.
- . Has at least one blocked shot (30 total) in 16 straight games, the longest of 3 double digit streaks of his career & has at least one block in 19 of his last 20 contests.
- His 1.44 blocks per game for his career is the fourth highest among Aztecs who have at least 100 rejections in his career and is higher than San Diego State Hall of Fame inductee
  Michael Cage.
- Has blocked multiple shots in a game 35 times and the Aztecs are 27-8 when he does so.
- Against Long Beach State grabbed 11 rebounds without scoring a point. He is the only Aztec, since the start of the 1996-97 season, to grab double digit rebounds in a game but not appear in the scoring column.

#### vs. Georgetown 1-5 0-0 2-2 2-4-6 vs. Southern California LONG BEACH STATE 27 4-6 0-0 0-3 1-6-7 22 0-3 0-1 0-0 2-9-11 at Michigan 2-5 0-1 0-0 1-4-5 CAL STATE FULLERTON 2-5 0-0 2-4 vs. Saint Mary's UC SAN DIEGO SAN DIEGO CHRISTIAN at UNLV FRESNO STATE NEVADA at Wyoming at New Mexico

2021-22 GAME-BY-GAME STATISTICS

3-8 0-0 3-5

FT O-D-R PF

4-4-8

2-7-9

2-2-4

10

0-0 0-2 1-9-10

FG 3FG

6-7 0-0 6-12

30 3-5 1-1 3-4

21

(MENSE-ah)

at Utah State
NEW MEXICO
at Colorado State
at San Jose State
AIR FORCE
UTAH STATE
at Fresno State

at Boise State
SAN JOSE STATE
COLORADO STATE

MISCELLANEOUS STATS/SAN DIEGO STATE RECORD

#### 2021-22 Season Career SDSU W/I Games Games **Double-Figure Scoring** 19-3 15-Point Games 0-1 5-1 5-0 Double-Doubles 0-0 10-Rebounding Games 2-0 11-0 Led SDSU in Scoring 0-1 2-2 Led SDSU in Rebounding 23-7 Led SDSU in Assists 1-0 1-0 2-1 43-16 One Turnover or Less

Consecutive Games	Current	Long
Double-Figure Scoring	-	4
Double-Figure Rebounding	-	2
Consecutive Games Played	37	47
Without Fouling Out	10	22
Scoring A Point	2	33
One Turnover or Less	-	15

<sup>\* -</sup> Denotes an active streak

Blocked Shots	
No. 4 - 39	
Rebounds	
N 0 107	

IN THE SDSU RECORD BOOK

#### MENSAH CAREER STATISTICS

	,,,,,,																		
Year	G-GS	MinAvg.	FG-FGA	Pct.	3P-3PA	Pct.	FT-FTA	Pct.	OR	DR	Reb	Avg.	PF-D	AT	TO	BS	ST	Pts	Avg.
18-19	34-20	642-18.9	72-133	.541	0-0	.000	46-65	.708	80	107	187	5.5	94-4	20	22	39	9	190	5.6
19-20	13-13	263-20.2	37-60	.617	0-0	.000	16-25	.640	27	62	89	6.8	30-0	4	14	22	10	90	6.9
20-21	28-27	600-21.4	88-152	.579	0-3	.000	51-85	.600	56	114	170	6.1	75-2	16	32	39	16	227	8.1
21-22	9-9	229-25.4	25-48	.521	1-3	.333	16-32	.500	20	49	69	7.7	21-0	8	19	21	7	67	7.4
TOTAL	84-69	1735-20.7	222-393	.565	1-6	.167	129-207	.623	183	332	515	6.1	220-6	48	87	121	42	574	6.8

#### Points

Season 9 vs. Southern California (11/26/21) 4 at Brigham Young (11/12/21)

areer 14 at Air Force (1/22/21)

#### Rebounds

Season 6 vs. Southern California (11/26/21) Career 7 vs. UC Irvine (11/27/20)

#### **Assists**

Season 1 at Brigham Young (11/12/21)
Career 3 vs. Pepperdine (12/6/20)
3 at UNLV (3/14/19)
3 at Utah State (2/26/19)
3 at Colorado State (2/12/19)

#### Field Goals

Season

Season 4 vs. Southern California (11/26/21) Career 5 at Air Force (1/22/21)

#### Field Goals Attempted

Season 7 vs. Southern California (11/26/21) Career 9 vs. UCLA (11/25/20) 9 at Brigham Young (11/9/19)

1 vs. Long Beach State (11/30/21)

#### **Three-Point Field Goals**

1 vs. Southern California (11/26/21)
Career 1 vs. Long Beach State (11/30/21)
1 vs. Southern California (11/26/21)
1 vs. Nevada (1/7/21)
1 vs. Pepperdine (12/6/20)
1 vs. UNLV (1/26/19)
1 vs. New Mexico (1/15/19)

Three-Point FG Attempted

Season 2 vs. Long Beach State (11/30/21) Career 3 vs. Pepperdine (12/6/20)

1 vs. Brown (12/29/18)

#### **Free Throws**

Season Career

er 4 at Air Force (1/22/21) 4 vs. UC Irvine (11/27/20) 4 vs. Brown (12/29/18)

#### **Free Throws Attempted**

Season 3 vs. Georgetown (11/25/21)
Career 8 vs. UC Irvine (11/27/20)

#### **Steals**

Season 2 vs. Southern California (11/26/21) 2 at Brigham Young (11/12/21) Career 4 at Colorado State (2/12/19)

#### **Blocked Shots**

#### Season Career

2 vs. Nevada (1/9/20) 2 vs. Utah State (3/7/20) 2 at UNLV (3/14/19) 2 at Utah State (2/26/19) 2 vs. Air Force (1/30/19) 2 vs. CSUN (1/1/19)

#### Minutes Played

Season 20:48 vs. Southern California (11/26/21)
Career 26 vs. Pepperdine (12/6/20)
26 at Utah State (2/26/19)
26 vs. Nevada (2/20/19)

# 33 • AGUEK AROP

FORWARD ● 6-6 ● 220 ● SENIOR - 3L OMAHA, NEB. (OMAHA SOUTH HIGH) (ah-GWUK ah-ROPE)

#### **Quick Hits**

- Only Aztec in the last two years (2019-20 & 2020-21) to grab more offensive than defensive rebounds (56 offensive, 40 defensive).
- Grabbed 56 offensive rebounds in 496 minutes in the last two seasons, an average of 4.5 offensive boards per 40 minutes played.
- For his Aztec career, spanning 79 games, is the only player on the roster who has more offensive rebounds than defensive boards (100 offensive, 98 defensive).
- Named the 2016 Nebraska Gatorade Player of the Year after leading Omaha South Prep to a Class
  A state title and a 28-1 record as a junior in high school.

#### Season Highlights

- Made his season debut at Brigham Young (11/12) where he was 2-of-2 from the field (4 pts), grabbed three boards, had two steals and an assist.
- In the Paycom Wooden Legacy averaged 6.5 pts. 4.5 rebs. & 1.5 steals in 17.5 minutes & shot .600 from the floor, incl. his first 3-pointer in the last 15 appearances.

#### As a Junior in 2020-21

- Limited to 20 games, including earning his first seven career starts.
- In 9-of-20 games, totaled more offensive than defensive boards, including a season and career-high five offensive boards vs. San Jose State (2/8).
- For the second consecutive season grabbed more offensive (30) than defensive rebounds (16).
- Scored a career-high 14 points at Air Force (1/22) where he went 5-of-5 from the floor and 4-of-6 from the line.

#### As a Sophomore in 2019-20

- Due to injury was limited to 22 games, all off the bench.
- From the floor shot 50.0 percent (32-of-64).
- The only Aztec to record more offensive rebounds (26) than defensive boards (24).
- In 11-of-22 games he had either more offensive than defensive rebounds or the two stats were
  equal
- In the final six games of the season went 12-of-17 (70.6 percent) from the floor with 12 rebounds, seven on the offensive glass, four blocks and three steals in 12.4 minutes per game.

#### As a Freshman in 2018-19

- Made his collegiate debut in the opener vs. Arkansas Pine-Bluff grabbing 2 boards in nine minutes.
- Had at least one offensive rebound in 10-of-11 games to finish the season.
- Had 83 rebounds in just 453 minutes during the season (7.3 rebounds per 40 minutes).

#### Trending

- In his last four games played has gone 7-of-14 (.500) from the field, including 2-of-3 (.667) from the bonus distance, grabbed 14 rebounds, 7 on the offensive glass, and totaled three steals.
- In 47-of-79 career games, his defensive boards are fewer than or equal to his offensive rebounds.

	4V4 I	-22 (	AIMI	-ו ע	UAII	IL JIA	וכוו	IC)				
Opponent	GS	MP	FG	3FG	FT	O-D-R	PF	TP	Α	TO	S	В
UC RIVERSIDE		DNP										
at Brigham Young		13	2-2	0-0	0-0	1-2-3	3	4	1	0	2	0
ARIZONA STATE		6	0-1	0-1	0-0	2-0-2	0	0	0	2	0	0
UT ARLINGTON		DNP										
vs. Georgetown		14	2-3	0-0	0-3	2-1-3	0	4	0	1	1	0
vs. Southern California		21	4-7	1-1	0-0	3-3-6	4	9	0	0	2	0
LONG BEACH STATE		10	1-3	1-2	0-0	1-0-1	_1_	3	0	0	0	0
at Michigan		- 11	0-1	0-0	0-0	1-3-4	0	0	0	1	0	0
CAL STATE FULLERTON		INJ										
vs. Saint Mary's												
UC SAN DIEGO												
SAN DIEGO CHRISTIAN												
at UNLV												
FRESNO STATE												
NEVADA												
at Wyoming												
at New Mexico												
UNLV												
BOISE STATE												
at Utah State												
NEW MEXICO												
at Colorado State												_
at San Jose State												_
AIR FORCE												
UTAH STATE												
at Fresno State												
at Boise State												_
SAN JOSE STATE												_
COLORADO STATE												
at Nevada												

2021-22 GAMF-BY-GAMF STATISTICS

#### MISCELLANEOUS STATS/SAN DIEGO STATE RECORD

22 Season		Career	
Games	SDSU W/L	Games	SDSU W/L
0	0-0	4	3-1
0	0-0	0	0-0
0	0-0	0	0-0
0	0-0	2	1-1
0	0-0	3	2-1
2	0-2	7	4-3
5	3-2	62	45-17
		Games         SDSU W/L           0         0-0           0         0-0           0         0-0           0         0-0           0         0-0           2         0-2	Games         SDSU W/L         Games           0         0-0         4           0         0-0         0           0         0-0         0           0         0-0         2           0         0-0         3           2         0-2         7

Consecutive Games	Current	Lor
Consecutive Games Played	3	1
Without Fouling Out	76	70
Scoring A Point	3	1
One Turnover or Less	3	1

\* - Denotes an active streak

#### **AROP CAREER STATISTICS**

Year	G-GS	MinAvg.	FG-FGA	Pct.	3P-3PA	Pct.	FT-FTA	Pct.	OR	DR	Reb	Avg.	PF-D	AT	TO	BS	ST	Pts	Avg.
18-19	31-0	453-14.6	37-83	.446	3-15	.200	19-31	.613	34	49	83	2.7	48-1	30	26	18	17	96	3.1
19-20	22-0	218-9.9	32-64	.500	0-6	.000	5-8	.625	26	24	50	2.3	23-0	8	13	5	8	69	3.1
20-21	20-7	278-13.9	33-68	.485	2-13	.154	15-31	.484	30	16	46	2.3	45-0	13	18	3	14	83	4.2
21-22	6-0	74-12.3	9-17	.529	2-4	.500	0-3	.000	10	9	19	3.2	8-0	1	4	0	5	20	3.3
TOTAL	79-7	1,023-12.9	111-232	.478	7-38	.184	39-73	.534	100	98	198	2.5	124-1	52	61	26	44	268	3.4



### GAME 1

#### San Diego State 66 UC Riverside 53

Nov. 9, 2021 | San Diego, Calif. Vieias Arena | Att: 11.729



"Obviously, it's a very good Riverside team and we knew this would be a test,"Aztecs coach Brian Dutcher said. "We prepared hard for it. They were good, but our defense over the years has been good and it was good again tonight. We knew they had to make a lot of threes to beat us. They caught us in some help situations where they kicked it out. They're well coached and they're disciplined, and they play the right way. We had enough grit and toughness about us to be productive at both ends of the floor. I thought Trey Pulliam did a good job getting to his mid-range game and Matt Bradley attacked the paint well. We played downhill against them and we weren't just stuck on the perimeter. We were aggressive getting downhill to the basket and I thought that helped us."

Bradley's 23 points are the most for an Aztecs (1-0) in his debut since Jerome Habel scored 23 against California on Nov. 18, 2006. Bradley has scored in double figures in 14 straight games.

San Diego State's win over UC Riverside (0-1) was its 12th in as many tries and is the second longest active winning streak for the program against any opponent. It is also the 16th straight victory against an in-state opponent, the 20th straight against a Big West foe and the ninth consecutive season opening win.

The lead changed five times in the first 13 minutes, but a layup by Keshad Johnson with 6:55 to go in the half gave San Diego State a 22-20 lead, one it would not relinquish. The Aztecs used a 10-0 run late in the half to build a double-digit lead and took a 40-30 advantage into halftime.

UC Riverside got the lead down to four points three times in the second half before the Aztecs put the game away and won by 13.

Pulliam reached double figure scoring for the fifth time in the last six games and Nathan Mensah added eight points, 10 rebounds and a pair of blocks. He has 102 blocks in his career and is now tied with Billy White for No. 8 on the program's career blocked shots list.

San Diego State next travels to Brigham Young for a Friday matchup with the Cougars in Provo. The tip is scheduled for 7 p.m. MT.

<b>UC Riverside</b>	FG	3FG	FT	R	F	TP	Α	TO	S	В	MP
Moorman II *	4-11	1-6	0-1	5	4	9	2	1	2	0	33
McRae *	6-10	0-0	1-1	4	2	13	_1_	_1_	0	0	26
Pullin *	3-8	1-3	2-2	5	2	9	4	5	0	0	37
Cameron *	1-7	0-4	2-2	4	4	4	1	3	1	0	33
Pickett *	2-3	2-2	1-2	4	4	7	1	1	2	0	36
Mading	1-3	1-3	0-0	0	0	3	0	1	0	0	6
<u>Tattersall</u>	1-4	1-4	1-1	1	2	4	_1_	_1_	1	0	12
Martinez	2-5	0-0	0-0	3	2	4	0	2	0	0	14
Elkaz	0-0	0-0	0-0	0	_1_	0	0	0	0	0	3
TEAM			0					0			
Totals 20-51	6-22	7-9	26	21	53	12	15	6	0	0	200
San Diego St	ate FG	3FG	FT	R	F	TP	Α	TO	s	В	MP
Johnson *	2-4	0-1	0-3	2	<b>F</b> 2	4	0	<b>TO</b> 2	<b>S</b>	0	18
Johnson * Mensah *				2		4 8	0			0	18 24
Johnson *	2-4	0-1	0-3	2	2	4	0	2	1	0	18
Johnson * Mensah *	2-4 4-4	0-1 0-0	0-3 0-2	2	2	4 8	0	2	1	0	18 24
Johnson * Mensah * Seiko *	2-4 4-4 0-2	0-1 0-0 0-2	0-3 0-2 0-0	2 10 4	2 1	4 8 0	0 2 1	2 1 1	1 1 0	0 2 0	18 24 29
Johnson         *           Mensah         *           Seiko         *           Bradley         *	2-4 4-4 0-2 8-13	0-1 0-0 0-2 0-0	0-3 0-2 0-0 7-9	2 10 4 2	1 1	4 8 0 23	0 2 1	2 1 1 3	1 0 1	0 2 0	18 24 29 33
Johnson   *     Mensah   *     Seiko   *     Bradley   *   Pulliam   *	2-4 4-4 0-2 8-13 7-16	0-1 0-0 0-2 0-0 1-3	0-3 0-2 0-0 7-9 0-0	2 10 4 2 4	2 1 1 1 3	4 8 0 23 15	0 2 1 1	2 1 1 3 2	1 1 0 1	0 2 0 1	18 24 29 33 31
Johnson         *           Mensah         *           Seiko         *           Bradley         *           Pulliam         *           Tomaic         *	2-4 4-4 0-2 8-13 7-16 1-3	0-1 0-0 0-2 0-0 1-3 1-3	0-3 0-2 0-0 7-9 0-0 1-2	2 10 4 2 4	2 1 1 1 3	4 8 0 23 15 4	0 2 1 1 1	2 1 1 3 2	1 1 0 1 0	0 2 0 1 0 3	18 24 29 33 31 18
Johnson * Mensah * Seiko * Bradley * Pulliam * Tomaic Butler	2-4 4-4 0-2 8-13 7-16 1-3 0-1	0-1 0-0 0-2 0-0 1-3 1-3 0-0	0-3 0-2 0-0 7-9 0-0 1-2 5-6	2 10 4 2 4 1	2 1 1 1 3 1 3	4 8 0 23 15 4 5	0 2 1 1 1 1	2 1 3 2 1 2	1 1 0 1 0 0	0 2 0 1 0 3	18 24 29 33 31 18 16
Johnson	2-4 4-4 0-2 8-13 7-16 1-3 0-1 0-1	0-1 0-0 0-2 0-0 1-3 1-3 0-0	0-3 0-2 0-0 7-9 0-0 1-2 5-6 1-2	2 10 4 2 4 1 1	2 1 1 3 1 3	4 8 0 23 15 4 5	0 2 1 1 1 1 1 0	2 1 1 3 2 1 2 0	1 0 1 0 0 0	0 2 0 1 0 3 0	18 24 29 33 31 18 16
Johnson * Mensah * Seiko * Bradley * Pulliam * Tomaic Butler Diabate Baker-Mazara	2-4 4-4 0-2 8-13 7-16 1-3 0-1 0-1 1-4	0-1 0-0 0-2 0-0 1-3 1-3 0-0 0-1	0-3 0-2 0-0 7-9 0-0 1-2 5-6 1-2 4-5	2 10 4 2 4 1 1 2 6	2 1 1 1 3 1 3 1	4 8 0 23 15 4 5 1	0 2 1 1 1 1 1 0	2 1 1 3 2 1 2 0	1 0 1 0 0 0 0	0 2 0 1 0 3 0	18 24 29 33 31 18 16 10

Halftime: San Diego State 40, UC Riverside 30. FG%: San Diego State 46.9, UC Riverside 39.2. 3FG%: UC Riverside 27.3, San Diego State 18.2. FT%: UC Riverside 77.8, San Diego State 62.1. Officials: Tony Padilla. James Ford. Johnny Harrinaton. Technicals: none.



### GAME 2

#### Brigham Young 66 San Diego State 60

Nov. 12, 2021 | Provo, Utah Marriott Center | Att.: 16,470

PROVO, Utah -- Aztec senior Nathan Mensah tied a career-high with 18 points and eight rebounds and classmate Trey Pulliam added 12 points and four assists but it was not enough as Brigham Young defeated San Diego State 66-60 on Friday evening.

"Well, obviously this is a major road game played in second game of the year," Aztec head coach Brian Dutcher said. "And I knew we weren't playing up to what we're going to be down this down the road, but I thought we competed hard enough to keep ourselves in the game and give ourselves a chance to win. We have to execute better at times. But I liked our grit. I liked our fight, like the way we got on the ball after loose balls, got on the floor, dove after it, and competed at a high level. Obviously, the keys of the game were trying to contain Barcello. He made the big basket at the end and to keep Lohner off the glass and he had the big tip and at the end. So we worked hard all game to prevent those things, but at the end those are the two players that made the plays that kind of sealed the victory for them."

In a closely contested game in which neither team led by more than six points, sophomore Keith Dinwiddie Jr. connected on a three-point field goal to give the Aztecs a 54-53 lead with 6:19 to play. It was San Diego State's final lead of th evening.

Brigham Young responded with an 8-2 run. Alex Barcello, who scored a team-high 17 points, scored six points during that spurt that put the Cougars up 61-56.

The Aztecs cut the deficit to three points on two occasions but was unable to draw any closer.

#### **NATHAN CAN'T MISS**

As previously mentioned, Nathan Mensah tied a career-high with 18 points on the strength of 6-of-7 shooting from the field. The senior is now 10-for-11 from the floor in his two games this season. He went 4-for-4 from the field in the season opener against UC Riverside.

#### **DEFENSE RULES**

San Diego State limited Brigham Young to 38.6 percent field goal shooting. It marked just the second time in the last 43 games (41-2) that the Aztecs have lost when limiting the opposition to 40 percent or less from the field.

San Diego S	tate FG	3FG	FT	R	F	TP	Α	TO	S	В	MP
Johnson 3	1-4	0-1	1-2	6	1	3	0	3	0	0	19
Mensah '	* 6-7	0-0	6-12	8	4	18	0	2	0	_1_	23
Seiko '	2-7	1-5	0-0	3	1	5	_1_	0	1	0	30
Bradley 3	* 4-11	0-2	0-0	3	3	8	2	2	0	0	23
Pulliam <sup>3</sup>	* 5-14	1-6	1-2	3	3	12	4	0	0	0	36
Butler	2-5	0-1	0-1	_1_	5	4	0	2	2	0	13
Baker-Mazara	1-5	0-2	0-0	_1_	2	2	0	_1_	0	0	7
Tomaic	0-1	0-1	0-0	3	0	0	0	0	0	0	15
Diabate	0-1	0-0	1-2	3	1	1_	0	0	0	0	10
Arop	2-2	0-0	0-0	3	3	4	1	0	2	0	12
Dinwiddie Jr.	1-4	1-4	0-0	0	0	3	_1_	0	_1_	0	11
TEAM				4				_1_			
Totals	24-61	3-22	9-19	38	23	60	9	11	6	1	200
IOTAIS	24-0 I	3-77	7-17	30	23	00	7		0		200
							-		-	-	
Brigham You	ıng FG	3FG	FT	R	F	TP	A	TO	s	В	MP
Brigham You George	ing FG	<b>3FG</b> 0-1	FT 2-4	<b>R</b>	<b>F</b>	<b>TP</b> 4	<b>A</b>	<b>TO</b>	<b>S</b>	<b>B</b>	MP 17
Brigham You	ing FG	3FG	FT	R	F 1 4	TP	A	TO	s	В	MP
Brigham You George	ing FG 1-3 3-12	<b>3FG</b> 0-1	FT 2-4	R 3 8 4	<b>F</b>	TP 4 7 6	<b>A</b>	<b>TO</b>	<b>S</b>	<b>B</b>	MP 17
Brigham You George 2 Lohner 2 Baxter 2 Lucas 3	1-3 3-12 3-4 2-12	3FG 0-1 0-4 0-0 1-3	FT 2-4 1-2 0-0 8-8	R 3 8 4 3	F 1 4	TP 4 7 6 13	A 1 0 1 5	1 2 0	<b>S</b> 0	<b>B</b> 2 0 1 0	MP 17 31 10 32
Brigham You George Lohner Baxter Lucas Barcello	1-3 3-12 3-4 2-12	3FG 0-1 0-4 0-0	FT 2-4 1-2 0-0	R 3 8 4	F 1 4 2	TP 4 7 6	A 1 0 1 5	TO 1 2 0	\$ 0 0	<b>B</b> 2 0 1	MP 17 31 10
Brigham You George 2 Lohner 2 Baxter 2 Lucas 3	ing FG 1-3 3-12 3-4 2-12	3FG 0-1 0-4 0-0 1-3	FT 2-4 1-2 0-0 8-8	R 3 8 4 3	F 1 4 2 1	TP 4 7 6 13 17 8	A 1 0 1 5 3 0	1 2 0	\$ 0 0 0	<b>B</b> 2 0 1 0	MP 17 31 10 32
Brigham You George Lohner Baxter Lucas Barcello	* 1-3 * 3-12 * 3-4 * 2-12 * 6-10	3FG 0-1 0-4 0-0 1-3 3-5	FT 2-4 1-2 0-0 8-8 2-2	R 3 8 4 3	F 1 4 2 1	TP 4 7 6 13 17	A 1 0 1 5	TO 1 2 0 1 3	\$ 0 0 0	B 2 0 1 0 0 0	MP 17 31 10 32 34
Brigham You George 2 Lohner 2 Baxter 2 Lucas 3 Barcello 3 Knight	* 1-3 * 3-12 * 3-4 * 2-12 * 6-10 3-7	3FG 0-1 0-4 0-0 1-3 3-5 0-2	FT 2-4 1-2 0-0 8-8 2-2 2-4	R 3 8 4 3 2 6	F 1 4 2 1	TP 4 7 6 13 17 8	A 1 0 1 5 3 0	10 1 2 0 1 3	S 0 0 0 0	B 2 0 1 0 0	MP 17 31 10 32 34 24
Brigham You George 2 Lohner 2 Baxter 2 Lucas 3 Barcello 3 Knight 1	* 1-3 * 3-12 * 3-4 * 2-12 * 6-10 3-7 4-6	3FG 0-1 0-4 0-0 1-3 3-5 0-2 0-0	FT 2-4 1-2 0-0 8-8 2-2 2-4 1-1	R 3 8 4 3 2 6 8	F 1 4 2 1 1 1 3	TP 4 7 6 13 17 8 9	A 1 0 1 5 3 0	TO 1 2 0 1 3 1 0	\$ 0 0 0 0 1	B 2 0 1 0 0	MP 17 31 10 32 34 24 27 14 7
Brigham You George Lohner Baxter Lucas Barcello Knight Traore Knell	* 1-3 * 3-12 * 3-4 * 2-12 * 6-10 3-7 4-6 0-3	3FG 0-1 0-4 0-0 1-3 3-5 0-2 0-0 0-3	FT 2-4 1-2 0-0 8-8 2-2 2-4 1-1 0-0	R 3 8 4 3 2 6 8	F 1 4 2 1 1 1 3 3	TP 4 7 6 13 17 8 9 0	A 1 0 1 5 3 0 2	10 2 0 1 3 1 0	\$ 0 0 0 0 1 0	B 2 0 1 0 0 1 0	MP 17 31 10 32 34 24 27
Brigham You George Lohner Baxter Lucas Barcello Knight Traore Knell Johnson	* 1-3 * 3-12 * 3-4 * 2-12 * 6-10 3-7 4-6 0-3	3FG 0-1 0-4 0-0 1-3 3-5 0-2 0-0 0-3 0-0	FT 2-4 1-2 0-0 8-8 2-2 2-4 1-1 0-0 2-2	R 3 8 4 3 2 6 8 2	F 1 4 2 1 1 1 3 3	TP 4 7 6 13 17 8 9 0 2	A 1 0 1 5 3 0 2 0	TO 1 2 0 1 3 1 0 1 1 1	\$ 0 0 0 0 1 0 0	B 2 0 1 0 0 1 0 0	MP 17 31 10 32 34 24 27 14 7

Halftime: Brigham Young 32, San Diego State 30. FG%: San Diego State 39.3, Brigham Young 38.6. 3FG%: Brigham Young 22.2, San Diego State 13.6. FT%: Brigham Young 78.3, San Diego State 47.4. Officials: David Hall, Eric Curry, Larry Spaulding. Technicals: none.



# GAME 3 San Diego State 65 Arizona State 63

Nov. 18, 2021 | San Diego, Calif. Viejas Arena | Att.: 12,414

SAN DIEGO — Trey Pulliam made a go-ahead floater in the lane with 1:05 left and San Diego State held off Arizona State 65-63 Thursday night.

"All right. Good game. That's my statement," Aztec head coach Brian Dutcher said. "No, no, it was a hard-fought game. You know, I don't know if either team played up to what the coaches think their potential is, but both teams played hard and they competed at a high level. Sometimes that's enough and it was tonight. We competed and fought and toughed out a win. So we have lessons to learn, we'll get better, but it's an exciting way in front of a fantastic crowd. I forget what this crowd is like when you miss it for a whole year and then to get into the building and have this kind of Aztec support, I don't think anyone in the country has it like this. It was fantastic. You think the back-toback games, we had at BYU 20,000 and 12,000 plus here tonight. That's the kind of atmosphere any kid dreams to play in front of and you know, our team had it back-to-back games."

Lamont Butler scored 14 points for SDSU (2-1), which beat the Sun Devils (2-2) for the second straight year. Matt Bradley scored 12 and Keshad Johnson and Nathan Mensah had 10 each for the Aztecs.

Pulliam's floater gave the Aztecs a 64-63 lead.

ASU missed three 3-pointers in the final 16 seconds, including a desperation shot by Jamiya Neal with three seconds left, after Bradley made one of two free throws.

Marreon Jackson scored 16 and Kimani Lawrence had 14 points and 12 rebounds for ASU.

Arizona State took a 39-30 lead early in the second half before SDSU used a 12-0 run to take the lead. Butler and Adam Seiko had 3-pointers and Mensah a slam dunk after rebounding a missed free throw by Butler.

ASU worked the lead back to four before SDSU came back on 3-pointers by Butler and Seiko. ASU's last lead was 63-61 on Jackson's jumper with 1:43 left.

Both teams shot poorly. SDSU shot 39.2% while ASU shot 37.3%. ASU made only 6 of 28 3-pointers (21.4%) while SDSU made 6 of 21 (28.6%).

ASU led 30-28 at halftime.

Arizona Sta	te	FG	3FG	FT	R	F	TP	Α	TO	S	В	MP
Graham	*	3-8	0-2	0-4	4	4	6	1	2	0	2	26
Lawrence	*	7-10	0-0	0-0	12	2	14	3	2	0	1	33
Horne	*	3-8	1-5	2-2	- 1	4	9	0	2	0	0	25
Muhammad	*	2-8	2-5	3-3	1	2	9	0	0	2	0	30
Jackson	*	5-18	2-12	4-5	7	1	16	7	2	3	0	35
Heath		1-5	1-3	2-2	- 1	2	5	0	2	1	0	14
Gaffney		0-0	0-0	0-0	1	4	0	- 1	- 1	2	- 1	19
Neal		1-2	0-1	2-2	_1_	_1_	4	_1_	0	0	0	17
Boakye		0-0	0-0	0-0	1	0	0	0	0	0	0	2
TEAM					2				0			
Totals		22-59	6-28	13-18	31	20	63	13	11	8	4	200
San Diego S			3FG	FT	R	F	TP	A	TO_	S	В	MP
Jounzon	*	4-6	0-2	2-2	3	3	10	2	1	1	1	23
mensan	*	3-5	1-1	3-4	9	2	10	1	1	0	1	30
bradiey	*	3-11	0-4	6-10	8	3	12	1	1	2	0	30
ruiliam	*	1-5	0-1	2-4	6	3	4	4	1_	1	0	31
DUITEL	*	4-10	2-6	4-6	3	2	14	3	3	2	0	29
<u>Seiko</u>		2-4	2-4	0-0	_1_	_1_	6	0	0	1	0	22
Tomaic		1-2	1-1	0-0	_1_	_1_	3	0	_1_	0	0	11
Baker-Mazara	_	1-4	0-1	2-2	2	1	4	0	0	1_	1	11
Diabate		0-2	0-0	0-0	0	0	0	0	0	0	0	4
Dinwiddie Jr.		1-1	0-0	0-0	0	0	2	0	1	0	0	3
Arop		0-1	0-1	0-0	2	0	0	0	2	0	0	6
TEAM					2				0			
Totals		20-51	6-21	19-28	37	17	65	11	11	8	3	200

Halftime: Arizona State 30, San Diego State 28. FG%: San Diego State 39.2, Arizona State 37.3.
3FG%: San Diego State 28.6, Arizona State 21.4. FT%: Arizona State 72.2, San Diego State 67.9. Officials: Randy McCall. Chris Rastatter, Mike Reed. Technicals: Bradley (San Diego State).



### **GAME 4**

#### San Diego State 68 UT Arlington 62

Nov. 20, 2021 | San Diego, Calif. Viejas Arena | Att.: 11,903

SAN DIEGO -- Senior Matt Bradley had 15 points and six rebounds and senior Trey Pulliam added 11 points as San Diego State defeated UT Arlington, 68-62, at Viejas Arena on Saturday night.

"We did everything we had to do to try to get them ready to play tonight," Aztec head coach Brian Dutcher said. "It's the first time in a long time where we've actually played live (at shootaround), because I didn't think they were engaged enough and mentally ready to play and that's on me. That's my job as the head coach. One of my job's is to get them ready to play and the other is to put them in a position to win and I have to do a better job of both. I always say it's better to learn in a win rather than a defeat, and that's what we did. We have a lot of lessons to learn."

The Aztecs (3-1) connected on 30-of-34 free throw attempts in the contest. The 30 makes were the most since March 1, 2006 and the 88.2 percent from the line on at least 30 attempts was its highest in the last 26 seasons.

The Mavs (1-4) kept the game close throughout, with San Diego State never building an advantage greater than 10 points.

The game was tied at 46 with 8:38 to play, when the Aztecs went on a 9-0 run. Nathan Mensah and Bradley combined for three free throws and Lamont Butler followed with a three-pointer in transition and Bradley capped the run with a trey of his own.

"We've just got to pay respects to Texas Arlington," senior guard Matt Bradley said. "They came in here and really battled. It was a battle from the start to the end and, I think it took certain plays for us to wake up. They were crashing the glass hard, something we've been working on throughout the season. And I think we've just got to continue to keep our mental (state) right, and just get better every day."

For the fourth game this season, San Diego State held its opponent to under 70 points, and less than 40 percent shooting from the floor. The Aztecs are 65-5 in the Dutcher era (since the start of the 2017-18 season) when they limit the opponents to less than 40 percent shooting and are 31-8 when they hold an opponent to between 60-69 points.

#### THE NOTE

San Diego State is now 35-1 the last 36 times it has attempted more free throws than its opponent.

					_	_					_	
UT Arling		FG	3FG	FT	R	F	TP	A_	TO_	S	В	MP
<u>Ehiogu</u>	*	0-3	0-0	0-0	_1_	4	0	0	1_	0	4	20
Young Jr.	*	0-6	0-1	0-0	10	0	0	3	1_	2	0	26
Levi	*	2-8	0-0	1-4	4	2	5	4	2	2	0	32
Azore	*	5-16	0-2	5-7	2	5	15	0	4	1	0	37
Castro	*	7-15	3-7	0-0	5	1	17	2	3	1	1	35
Wilson		2-2	0-0	0-0	2	5	4	0	1_	0	0	12
Hoiberg		3-6	2-3	0-0	2	2	8	- 1	0	0	0	19
Elame		5-8	0-1	1-2	3	4	-11	0	- 1	0	0	- 11
Rojas		1-1	0-0	0-0	0	3	2	0	0	0	0	8
TEAM					5				0			
Totals		25-65	5-14	7-13	34	26	62	10	13	56	5	200
San Diego	Sta	te FG	3FG	FT	R	F	TP	A	TO	s	В	MP
San Diego Johnson	Sta *	te FG 2-4	<b>3FG</b> 0-0	FT 4-4	<b>R</b> 7	<b>F</b> 2	<u>TP</u>	<b>A</b>	<b>TO</b>	<b>S</b>	<b>B</b>	<u>MP</u> 25
												25
Johnson	*	2-4	0-0	4-4	7	2	8	3	0	0	1	
Johnson Mensah	*	2-4 3-8	0-0 0-0	4-4 3-5	7 4	2	8 9	3	0 5	0	1	25 21 33
Johnson Mensah Bradley	*	2-4 3-8 3-9	0-0 0-0 2-5	4-4 3-5 7-7	7 4 6	3 3	8 9 15	3 1 3	0 5 2	0 0	1 3 0	25 21 33 31
Johnson Mensah Bradley Pulliam	* * *	2-4 3-8 3-9 2-6	0-0 0-0 2-5 2-2	4-4 3-5 7-7 5-5	7 4 6	2 3 3 4	8 9 15 11	3 1 3 2	0 5 2 1	0 0 0	1 3 0	25 21 33 31 30
Johnson Mensah Bradley Pulliam Butler	* * * * *	2-4 3-8 3-9 2-6 3-7	0-0 0-0 2-5 2-2 1-2	4-4 3-5 7-7 5-5 2-3	7 4 6 1 4	2 3 3 4 2	8 9 15 11 9	3 1 3 2 3	0 5 2 1 5	0 0 0 1 3	1 3 0 0	25 21 33 31
Johnson Mensah Bradley Pulliam Butler Seiko	* * * * *	2-4 3-8 3-9 2-6 3-7 0-4	0-0 0-0 2-5 2-2 1-2 0-3	4-4 3-5 7-7 5-5 2-3 2-2	7 4 6 1 4	2 3 3 4 2	8 9 15 11 9	3 1 3 2 3 0	0 5 2 1 5	0 0 0 1 3	1 3 0 0 0	25 21 33 31 30 16 10
Johnson Mensah Bradley Pulliam Butler Seiko Baker-Mazi	*     *     *     *     *	2-4 3-8 3-9 2-6 3-7 0-4 0-3 2-2	0-0 0-0 2-5 2-2 1-2 0-3 0-1 0-0	4-4 3-5 7-7 5-5 2-3 2-2 2-2 5-6	7 4 6 1 4 1 0	2 3 3 4 2 0	8 9 15 11 9 2	3 1 3 2 3 0	0 5 2 1 5 0	0 0 0 1 3 0	1 3 0 0 0	25 21 33 31 30 16 10 22
Johnson Mensah Bradley Pulliam Butler Seiko Baker-Mazi	*     *     *     *     *	2-4 3-8 3-9 2-6 3-7 0-4 0-3	0-0 0-0 2-5 2-2 1-2 0-3 0-1	4-4 3-5 7-7 5-5 2-3 2-2 2-2	7 4 6 1 4 1 0 4	2 3 3 4 2 0 2	8 9 15 11 9 2 2 9	3 1 3 2 3 0 1	0 5 2 1 5 0 1 3	0 0 0 1 3 0 0	1 3 0 0 0 0	25 21 33 31 30 16 10

Halftime: San Diego State 31, UT Arlington 28. FG%: UT Arlington 38.5, San Diego State 34.8. 3FG%: San Diego State 40.0, UT Arlington 35.7. FT%: San Diego State 88.2, UT Arlington 53.8. Officials: Tony Padilla, Glen Mayberry, Shawn Lehigh. Technicals: Johnson, Mensah (San Diego State); Wilson (UT Arlington).



### **GAME 5**

#### San Diego State 73 Georgetown 56

Nov. 25, 2021 | Anaheim, Calif. Anaheim Arena | Att.: 1,402

ANAHEIM, Calif. — Matt Bradley scored 18 points, Lamont Butler added a career-high 16 and the San Diego State Aztecs used a 15-to-1 second half run to pull away from the Georgetown Hoyas and give head coach Brian Dutcher the 100th victory of his career in a 73-56 win in the semifinal game of the Paycom Wooden Legacy in Anaheim Arena.

Coach Dutcher reached the milestone in his 132nd game leading the Aztecs. In comparison, Aztec Hall of Fame coach Steve Fisher reached 100 victories at San Diego State in his 205th game on the Mesa.

San Diego State (4-1) shot a season-high 48.3 percent (29-of-60) from the floor which included seven three pointers. Butler was perfect from the field going 6-of-6, including three 3-pointers. He is the first Aztec in 26 seasons to be perfect from the field, sinking at least six field goals, three from the bonus distance.

The game went back and forth for the first 15 minutes. But tied at 28-28 and 4:07 to go before the intermission, the Aztecs went on a 12-4 run to close the half and take a 40-32 lead into the break. Four players contributed to the run with the last five coming from Adam Seiko, who hit a three at the buzzer. SDSU shot 54.8 percent in the first 20 minutes and had 12 assists on 17 made buckets.

The second half saw SDSU open with a 14-7 spurt to increase the advantage to 15 points, 54-39 with 15:14 to play. Butler contributed 10 points in the run. The game looked to be in hand, but the Hoyas made a run over the following five and a half minutes and cut the lead to 57-53 with 9:39 to play.

However, from there the vaunted Aztec defense took over. San Diego State did not surrender a field goal for the remainder of the game. The Hoyas (2-2) missed seven shots, SDSU forced them into seven turnovers and used a 15-1 run to blow the game open, en route to the 17-point victory.

San Diego State will play for the championship of the Paycom Wooden Legacy on Friday, Nov. 26 against Southern California. Tip is scheduled for 8:30 p.m. and the game will be broadcast on ESPN2.

Georgetown	FG	3FG	FT	R	F	TP	Α	TO	s	В	MP
Ighoefe *	0-2	0-0	0-0	7	2	0	0	2	0	3	17
Mohammed *	8-12	1-4	3-5	4	2	20	0	1	1	0	32
Harris *	8-17	1-6	2-2	2	3	19	3	4	2	0	35
Rice *	Z-9	2-7	2-3	4	2	8	0	0	0	1	29
Carey *	0-7	0-2	4-4	9	1	4	3	2	1	0	32
Wilson	0-0	0-0	0-1	1	0	0	0	0	0	0	7
Billingsley	1-2	0-0	1-2	1	5	3	0	0	0	0	12
Riley	0-2	0-1	0-0	1	0	0	0	0	0	0	9
Mutombo	1-4	0-0	0-1	4	1	2	0	1	0	2	13
Beard	0-0	0-0	0-0	1	0	0	0	1	0	0	4
Holloway	0-2	0-0	0-0	1	5	0	0	3	1_	0	9
<u>Clark</u>	0-0	0-0	0-0	_1_	0	0	0	_1_	0	0	1
TEAM				2				0			
Totals	20-57	4-20	12-18	38	21	56	6	15	5	6	200
San Diego St	ate FG	3FG	FT	R	F	TP	A	TO	S	В	MP
San Diego St Johnson *	ate FG	<b>3FG</b> 0-0	FT 2-3	<b>R</b> 4	<b>F</b> 2	<u>TP</u>	<b>A</b>	<b>TO</b>	<b>S</b>	<b>B</b>	<u>MP</u> 20
	3-4										
Johnson * Mensah * Bradley *	3-4	0-0	2-3	4	2	8	0	1	0 1 0	0	20
Johnson * Mensah *	3-4 1-5	0-0 0-0	2-3 2-2	4	2	8	0	1 2	0	0	20 23
Johnson * Mensah * Bradley *	3-4 1-5 7-16 3-9 6-6	0-0 0-0 1-5 1-3 3-3	2-3 2-2 3-5 0-2 1-2	4 6 7 1 2	2 2 2 2 4	8 4 18 7 16	0 0 3 8 3	1 2 4 1	0 1 0 3 3	0 4 1 1 0	20 23 31
Johnson * Mensah * Bradley * Pulliam * Butler * Tomaic	3-4 1-5 7-16 3-9 6-6 0-3	0-0 0-0 1-5 1-3 3-3 0-3	2-3 2-2 3-5 0-2	4 6 7 1 2	2 2 2 2	8 4 18 7 16 0	0 0 3 8	1 2 4 1 1 0	0 1 0 3	0 4 1	20 23 31 35
Johnson * Mensah * Bradley * Pulliam * Butler * Tomaic Seiko	3-4 1-5 7-16 3-9 6-6 0-3 2-2	0-0 0-0 1-5 1-3 3-3 0-3	2-3 2-2 3-5 0-2 1-2	4 6 7 1 2	2 2 2 2 4 0	8 4 18 7 16 0 5	0 0 3 8 3 0	1 2 4 1	0 1 0 3 3 0	0 4 1 1 0	20 23 31 35 20
Johnson * Mensah * Bradley * Pulliam * Butler * Tomaic Seiko Dinwiddie Jr.	3-4 1-5 7-16 3-9 6-6 0-3 2-2 1-3	0-0 0-0 1-5 1-3 3-3 0-3 1-1	2-3 2-2 3-5 0-2 1-2 0-0 0-0	4 6 7 1 2 1 2	2 2 2 2 4 0	8 4 18 7 16 0 5	0 0 3 8 3 0 0	1 2 4 1 1 0 0	0 1 0 3 3 0	0 4 1 1 0 1 0	20 23 31 35 20 10 10
Johnson * Mensah * Bradley * Pulliam * Butler * Tomaic Seiko	3-4 1-5 7-16 3-9 6-6 0-3 2-2 1-3 4-7	0-0 0-0 1-5 1-3 3-3 0-3	2-3 2-2 3-5 0-2 1-2 0-0 0-0	4 6 7 1 2 1 2 0 3	2 2 2 2 4 0 1 2	8 4 18 7 16 0 5 3	0 0 3 8 3 0 0 0	1 2 4 1 1 0 0	0 1 0 3 3 0 1	0 4 1 1 0 1 0 0	20 23 31 35 20 10
Johnson * Mensah * Bradley * Pulliam * Butler * Tomaic Seiko Dinwiddie Jr.	3-4 1-5 7-16 3-9 6-6 0-3 2-2 1-3 4-7 0-1	0-0 0-0 1-5 1-3 3-3 0-3 1-1 1-1 0-0	2-3 2-2 3-5 0-2 1-2 0-0 0-0 0-0 0-0	4 6 7 1 2 1 2 0 3	2 2 2 4 0 1 2 2	8 4 18 7 16 0 5 3 8	0 0 3 8 3 0 0 0	1 2 4 1 1 0 0 0	0 1 0 3 3 0 1 0 0	0 4 1 1 0 1 0 0	20 23 31 35 20 10 10 18 11 6
Johnson * Mensah * Bradley * Pulliam * Butler * Tomaic Seiko Dinwiddie Jr. Diabate Baker-Mazara Arop	3-4 1-5 7-16 3-9 6-6 0-3 2-2 1-3 4-7 0-1 2-3	0-0 0-0 1-5 1-3 3-3 0-3 1-1 1-1 0-0 0-0	2-3 2-2 3-5 0-2 1-2 0-0 0-0 0-0 0-0 0-0	4 6 7 1 2 1 2 0 3 1 3	2 2 2 4 0 1 2 2 0	8 4 18 7 16 0 5 3 8 0 4	0 0 3 8 3 0 0 0 0	1 2 4 1 1 0 0 1 1 1 0	0 1 0 3 3 0 1 0 0	0 4 1 1 0 1 0 0 0	20 23 31 35 20 10 10 18 11 6
Johnson * Mensah * Bradley * Pulliam * Butler * Tomaic Seiko Dinwiddie Jr. Diabate Baker-Mazara	3-4 1-5 7-16 3-9 6-6 0-3 2-2 1-3 4-7 0-1 2-3 0-0	0-0 0-0 1-5 1-3 3-3 0-3 1-1 1-1 0-0 0-0 0-0	2-3 2-2 3-5 0-2 1-2 0-0 0-0 0-0 0-0 0-0 0-3	4 6 7 1 2 1 2 0 3 1 3	2 2 2 2 4 0 1 2 2 0 0	8 4 18 7 16 0 5 3 8 0 4	0 0 3 8 3 0 0 0 0 0	1 2 4 1 1 0 0 0 1 1 1 0	0 1 0 3 3 0 1 0 0 0	0 4 1 1 0 1 0 0 0 0	20 23 31 35 20 10 10 18 11 6
Johnson * Mensah * Bradley * Pulliam * Tomaic * Seiko * Dinwiddie Jr. Diabate * Baker-Mazara * Arop * Alger * Barnett	3-4 1-5 7-16 3-9 6-6 0-3 2-2 1-3 4-7 0-1 2-3	0-0 0-0 1-5 1-3 3-3 0-3 1-1 1-1 0-0 0-0	2-3 2-2 3-5 0-2 1-2 0-0 0-0 0-0 0-0 0-0	4 6 7 1 2 1 2 0 3 1 3 0 0	2 2 2 4 0 1 2 2 0	8 4 18 7 16 0 5 3 8 0 4	0 0 3 8 3 0 0 0 0	1 2 4 1 1 0 0 1 1 0 0 1 0	0 1 0 3 3 0 1 0 0	0 4 1 1 0 1 0 0 0	20 23 31 35 20 10 10 18 11 6
Johnson * Mensah * Bradley * Pulliam * Butler * Tomaic Seiko Dinwiddie Jr. Diabate Baker-Mazara Arop Alger	3-4 1-5 7-16 3-9 6-6 0-3 2-2 1-3 4-7 0-1 2-3 0-0	0-0 0-0 1-5 1-3 3-3 0-3 1-1 1-1 0-0 0-0 0-0	2-3 2-2 3-5 0-2 1-2 0-0 0-0 0-0 0-0 0-0 0-3	4 6 7 1 2 1 2 0 3 1 3	2 2 2 2 4 0 1 2 2 0 0	8 4 18 7 16 0 5 3 8 0 4	0 0 3 8 3 0 0 0 0 0	1 2 4 1 1 0 0 0 1 1 1 0	0 1 0 3 3 0 1 0 0 0	0 4 1 1 0 1 0 0 0 0	20 23 31 35 20 10 10 18 11 6

Halftime: San Diego State 40, Georgetown 32. FG%: San Diego State 48.3, Georgetown 35.1. 3FG%: San Diego State 43.8, Georgetown 20.0. FT%: Georgetown 66.7, San Diego State 47.1. Officials: Pat Driscoll, Darron George, Deron White. Technicals: none.



### GAME 6

#### No. 24 Southern California 58 San Diego State 43

Nov. 26, 2021 | Anaheim, Calif. Anaheim Arena | Att.: 2.890

ANAHEIM, Calif. - Trey Pulliam scored 11 points, while Lamont Butler and Aguek Arop each had nine, but the No. 24 Southern California Trojans, were able to limit the San Diego State Aztecs to 32.1 percent shooting and defeated SDSU 58-43 in the championship game of the Paycom Wooden Legacy on Friday night.

"It was a defensive struggle in the first half, no question about that," Aztec head coach Brian Dutcher said. "The only separation we gave them was that we missed three one-on-ones in a row and they had a basket right before the half, which gave them a little lead. I tried to encourage the team, a seven-point game at halftime is nothing in college basketball. But we let them come out and get a run on us early in the second half and they built a 15-point lead. We fought, cut it back to eight, but they're a good defensive team, they played good defense on us."

Isaiah Mobley scored 18 points and had 12 rebounds, Drew Peterson added 16 points and Chevez Goodwin finished with 10 as the Trojans improved to 6-0. They held the Aztecs to just 15 points in the first half.

San Diego State (4-2) was held to its lowest-scoring opening half since 14 points against Air Force on Jan. 12, 2019.

The Aztecs had just one first-half assist on six made baskets, and seven total assists in the game. San Diego State also lost the rebounding battle, with USC pulling down 49 to SDSU's 33.

Both teams struggled to score before halftime, but the Trojans went on an 8-0 run in the final 5:29 to lead 22-15 at the break. San Diego State shot just 23.1% from the field in the first half, while USC was not much better at 33.3%.

USC started the second half on a 10-2 run to take a 32-17 lead with 15:56 remaining in the game. The Aztecs didn't reach the 20-point mark until a 3-pointer by Aguek Arop with 15:03 to play.

Boogie Ellis, who started the game leading USC in scoring at 17.0 points per game, was held to just two points on 1-of-6 shooting.

#### **BIG PICTURE**

San Diego State: A three-game winning streak against Top 25 teams came to an end for the Aztecs, who face Long Beach State at home Tuesday before a trip to Ann Arbor to face No. 20 Michigan on Dec. 4.. San Diego State had a 10-2 record in neutral-site games before losing Friday.

Southern California FG 3FG FT R F TP A TO S

Goodwin	*	5-6	0-0	0-4	5	2	10	0	1	0	2	19
Mobley	*	7-19	1-5	3-8	12	2	18	1	0	1	2	37
Ellis	*	1-6	0-2	0-2	4	3	2	0	1	0	0	35
Peterson	*	6-10	1-2	3-3	6	3	16	3	3	2	1	36
Anderson	*	3-8	2-3	0-0	6	_1_	8	4	1	1	0	30
<u>Agbonkpolo</u>		1-3	0-1	0-0	1	1	2	0	2	0	1	12
Morgan		1-3	0-0	0-0	8	2	2	1	0	0	_1_	20
Dixon-Waters		0-2	0-1	0-1	3	2	0	1	0	0	0	10
TEAM					4				0			
Totals	2	24-57	4-14	6-18	49	16	58	10	8	4	7	200
c D: c			050									
San Diego S	tat		3FG	<u>FT</u>	R	F_	TP	Α_	<u>TO</u>	<u> </u>	<u>B</u>	MP
<u>Johnson</u>	*	1-3	0-1	1-3	3	1	3	_1_	0	0	0	22
Mensah	*	4-6	0-0	0-3	7	2	8	0	0	1	3	27
Mensah Bradley	*											
Mensah Bradley		4-6	0-0	0-3	7	2	8	0	0	1	3	27
Mensah Bradley Pulliam	*	4-6 1-7	0-0 0-4	0-3 1-1	7 4	2	8	0	0	1 0	3	27 24
Mensah Bradley Pulliam	*	4-6 1-7 4-10	0-0 0-4 1-2	0-3 1-1 2-4	7 4 3	2	8 3 11	0	0 1 3	1 0 1	3 0 0	27 24 34
Mensah Bradley Pulliam Butler	*	4-6 1-7 4-10 4-14	0-0 0-4 1-2 1-3	0-3 1-1 2-4 0-0	7 4 3	2 4 4	8 3 11 9	0 2 1	0 1 3	1 0 1	3 0 0	27 24 34 35
Mensah Bradley Pulliam Butler Dinwiddie Jr.	*	4-6 1-7 4-10 4-14 0-5	0-0 0-4 1-2 1-3 0-4	0-3 1-1 2-4 0-0 0-0	7 4 3 3 0	2 4 4 1 2	8 3 11 9	0 2 1 1	0 1 3 0	1 0 1 1 0	3 0 0 0	27 24 34 35 20
Mensah Bradley Pulliam Butler Dinwiddie Jr. Arop	*	4-6 1-7 4-10 4-14 0-5 4-7	0-0 0-4 1-2 1-3 0-4 1-1	0-3 1-1 2-4 0-0 0-0 0-0	7 4 3 3 0 6	2 4 4 1 2	8 3 11 9 0 9	0 2 1 1 1 0	0 1 3 0	1 0 1 1 0 2	3 0 0 0 0	27 24 34 35 20 21
Mensah Bradley Pulliam Butler Dinwiddie Jr. Arop Diabate	*	4-6 1-7 4-10 4-14 0-5 4-7 0-0	0-0 0-4 1-2 1-3 0-4 1-1 0-0	0-3 1-1 2-4 0-0 0-0 0-0 0-0	7 4 3 3 0 6	2 4 4 1 2 4	8 3 11 9 0 9	0 2 1 1 0 0	0 1 3 0 1 0	1 0 1 1 0 2	3 0 0 0 0 0	27 24 34 35 20 21
Mensah Bradley Pulliam Butler Dinwiddie Jr. Arop Diabate Baker-Mazara	*	4-6 1-7 4-10 4-14 0-5 4-7 0-0	0-0 0-4 1-2 1-3 0-4 1-1 0-0 0-1	0-3 1-1 2-4 0-0 0-0 0-0 0-0 0-0	7 4 3 3 0 6 1	2 4 4 1 2 4	8 3 11 9 0 9	0 2 1 1 1 0 0	0 1 3 0 1 0	1 0 1 1 0 2 0	3 0 0 0 0 0	27 24 34 35 20 21 3 6

Halftime: Southern California 22, San Diego State 15. FG%: Southern California 42.1, San Diego State 32.1. 3FG%: Southern California 28.6, San Diego State 17.6. FT%: San Diego State 36.4, Southern California 33.3. Officials: Larry Spaulding, Deron White, Chris Rastatter. Technicals: name



### GAME 7

#### San Diego State 72 Long Beach State 47

Nov. 30, 2021 | San Diego, Calif. Viejas Arena | Att.: 11,917

SAN DIEGO - Trey Pulliam scored 16 points, including the first four in an 18-2 run in the first half that gave San Diego State control en route to a 72-47 win against Long Beach State on Tuesday night at Vieias Arena.

"It was nice to have a little breathing room today," Aztecs head coach Brian Dutcher said. "We created a lead, maintained it, built on it, so we weren't playing in a nail-biter like we've played in the last couple of games. It was good to get out on the break; we worked hard on that. I told the guys if we got stops and rebounds, we'd have the opportunity to run. We've been getting stops, but we haven't been rebounding. We did a little better job of rebounding until the very end, and that allowed us to get out on the fast break."

Matt Bradley had 12 points and Keith Dinwiddie scored 12 off the bench for SDSU (5-2), which beat Long Beach State (2-5) for the seventh straight time and the 15th time in 16 games. Lamont Butler scored 11.

Colin Slater led Long Beach State with eight points.

The Aztecs bounced back from a rough performance in a 58-43 loss to No. 20 Southern California on Friday night in the title game of the Wooden Legacy in Anaheim.

San Diego State will play at No. 24 Michigan on Saturday. It will be coach Brian Dutcher's first time back at Crisler Center since he was on the staffs of Bill Frieder and Steve Fisher from the 1988-89 season until Fisher was fired before the 1997-98 season. Dutcher had a hand in recruiting the Fab Five, including Juwan Howard, who is in his third season as Michigan's coach.

Dutcher followed Fisher to SDSU in 1999 and was elevated to head coach after Fisher retired following the 2016-17 season.

The Aztecs trailed 13-12 when they went on an 18-2 run to take control. Pulliam scored the first four points of the run, on a reverse layup off a turnover and a floater after Lamont Butler stole the ball.

Butler and Chad Baker-Mazara made 3-pointers and Keshad Johnson had a windmill slam dunk to make it 28-15. Dinwiddie made two free throws to finish the run.

Long Beach Stat		3FG	FT	R	F	TP	Α_	TO	S	В	MP
Roberts *	2-5	0-0	1-3	6	0	5	0	2	0	0	20
Copp *	1-2	0-1	2-2	4	0	4	0	1	0	0	20
Murray *	3-13	0-1	0-0	_1_	0	6	2	3	1_	0	26
Jones *	3-9	0-4	0-0	4	2	6	0	3	_1_	_1_	24
Traore *	3-5	0-0	0-4	7	4	6	_1_	_1_	0	_1_	20
<u>Hampton</u>	1-5	0-1	3-5	4	2	5	0	4	1_	0	19
Scott	1-1	0-0	0-0	1	3	2	1	0	0	0	11
Slater	3-8	0-2	2-2	1	1	8	0	3	0	0	21
Mansel	1-2	0-0	0-2	1	1	2	2	0	0	0	12
Rotegaard	0-1	0-1	1-2	_1_	_1_	_1_	0	0	0	0	9
Neal	0-3	0-1	2-2	1	1	2	0	1	1	0	11
Rhoden	0-0	0-0	0-0	0	0	0	0	1	0	0	4
Yan	0-1	0-0	0-0	_1_	0	0	0	0	0	0	4
TEAM				4				0			
Totals	18-55	0-11	11-22	36	15	47	6	19	4	2	200
San Diego Sto	nte FG	3FG	FT	R	F	TP	Δ	то	s	В	MP
San Diego Ste		3FG 0-0	FT 0-0	R 3	<b>F</b>	<u>TP</u>	A 1	<b>TO</b>	<b>S</b>	<b>B</b>	MP 18
Johnson *	4-6 0-3	3FG 0-0 0-1	FT 0-0 0-0	3	<b>F</b> 4	<b>TP</b> 8	A 1 2	<b>TO</b>	\$ 2 2	<b>B</b> 0	18
Johnson * Mensah *	4-6 0-3	0-0 0-1	0-0		4	8	1 2	1 2	2	0	18 22
Johnson * Mensah *	4-6	0-0	0-0	3	4	8 0 12	1 2 2	1 2 3	2 2	0	18 22 25
Johnson * Mensah * Bradley *	4-6 0-3 4-8	0-0 0-1 1-2	0-0 0-0 3-4	3 11 7	4 4	8	1 2	1 2	2	0 0	18 22 25 24
Johnson         *           Mensah         *           Bradley         *           Pulliam         *	4-6 0-3 4-8 7-9	0-0 0-1 1-2 1-1	0-0 0-0 3-4 1-2	3 11 7	4 4 2	8 0 12 16	1 2 2 5	1 2 3 2	2 2 1 2	0 0 0	18 22 25
Johnson * Mensah * Bradley * Pulliam * Butler *	4-6 0-3 4-8 7-9 3-5	0-0 0-1 1-2 1-1 1-2	0-0 0-0 3-4 1-2 4-4	3 11 7 1	4 4 4 2	8 0 12 16	1 2 2 5 3	1 2 3 2 3	2 2 1 2 3	0 0 0 0	18 22 25 24 25
Johnson * Mensah * Bradley * Pulliam * Butler * Tomaic	4-6 0-3 4-8 7-9 3-5 0-1	0-0 0-1 1-2 1-1 1-2 0-0	0-0 0-0 3-4 1-2 4-4 0-0	3 11 7 1 1	4 4 4 2 1 2	8 0 12 16 11 0	1 2 2 5 3	1 2 3 2 3 0	2 2 1 2 3 0	0 0 0 0 1 2	18 22 25 24 25 17
Johnson * Mensah * Bradley * Pulliam * Butler * Tomaic Dinwiddie	4-6 0-3 4-8 7-9 3-5 0-1 4-9	0-0 0-1 1-2 1-1 1-2 0-0 2-7	0-0 0-0 3-4 1-2 4-4 0-0 2-2	3 11 7 1 1 1 2	4 4 4 2 1 2	8 0 12 16 11 0	1 2 2 5 3 0	1 2 3 2 3 0 1	2 2 1 2 3 0	0 0 0 0 1 2	18 22 25 24 25 17 21
Johnson * Mensah * Bradley * Pulliam * Butler * Tomaic Dinwiddie Diabate	4-6 0-3 4-8 7-9 3-5 0-1 4-9 1-4	0-0 0-1 1-2 1-1 1-2 0-0 2-7 0-0	0-0 0-0 3-4 1-2 4-4 0-0 2-2 1-2	3 11 7 1 1 1 2 4	4 4 4 2 1 2 1	8 0 12 16 11 0 12 3	1 2 2 5 3 0 1	1 2 3 2 3 0 1	2 2 1 2 3 0 1	0 0 0 0 1 2 0	18 22 25 24 25 17 21
Johnson * Mensah * Bradley * Pulliam * Butler * Tomaic Dinwiddie Diabate Baker-Mazara	4-6 0-3 4-8 7-9 3-5 0-1 4-9 1-4 2-7	0-0 0-1 1-2 1-1 1-2 0-0 2-7 0-0 1-3	0-0 0-0 3-4 1-2 4-4 0-0 2-2 1-2 2-2	3 11 7 1 1 1 2 4	4 4 4 2 1 2 1 1 0	8 0 12 16 11 0 12 3	1 2 2 5 3 0 1 0	1 2 3 2 3 0 1 0	2 2 1 2 3 0 1 0	0 0 0 0 1 2 0	18 22 25 24 25 17 21 10 18 10
Johnson * Mensah * Bradley * Pulliam * Butler * Tomaic Dinwiddie Diabate Baker-Mazara Arop	4-6 0-3 4-8 7-9 3-5 0-1 4-9 1-4 2-7 1-3	0-0 0-1 1-2 1-1 1-2 0-0 2-7 0-0 1-3 1-2	0-0 0-0 3-4 1-2 4-4 0-0 2-2 1-2 2-2 0-0	3 11 7 1 1 1 2 4 2	4 4 4 2 1 2 1 0	8 0 12 16 11 0 12 3 7	1 2 2 5 3 0 1 0	1 2 3 2 3 0 1 0	2 2 1 2 3 0 1 0	0 0 0 0 1 2 0 1 2	18 22 25 24 25 17 21 10 18
Johnson * Mensah * Bradley * Pulliam * Butler * Tomaic Dinwiddie Diabate Baker-Mazara Arop Alger	4-6 0-3 4-8 7-9 3-5 0-1 4-9 1-4 2-7 1-3 0-3	0-0 0-1 1-2 1-1 1-2 0-0 2-7 0-0 1-3 1-2 0-2	0-0 0-0 3-4 1-2 4-4 0-0 2-2 1-2 2-2 0-0	3 11 7 1 1 1 2 4 2 1	4 4 4 2 1 2 1 0 1	8 0 12 16 11 0 12 3 7	1 2 2 5 3 0 1 0 1 0	1 2 3 2 3 0 1 0 1 0	2 2 1 2 3 0 1 0 1	0 0 0 0 1 2 0 1 2 0	18 22 25 24 25 17 21 10 18 10
Johnson * Mensah * Bradley * Pulliam * Butler * Tomaic Dinwiddie Diabate Baker-Mazara Arop Alger Barnett	4-6 0-3 4-8 7-9 3-5 0-1 4-9 1-4 2-7 1-3 0-3	0-0 0-1 1-2 1-1 1-2 0-0 2-7 0-0 1-3 1-2 0-2	0-0 0-0 3-4 1-2 4-4 0-0 2-2 1-2 2-2 0-0 0-0	3 11 7 1 1 1 2 4 2 1 0	4 4 4 2 1 2 1 1 0 1 1	8 0 12 16 11 0 12 3 7 3 0	1 2 2 5 3 0 1 0 1 0 0	1 2 3 2 3 0 1 0 1 0 0	2 2 1 2 3 0 1 0 1 0	0 0 0 0 1 2 0 1 2 0 0	18 22 25 24 25 17 21 10 18 10 3
Johnson * Mensah * Bradley * Pulliam * Butler * Tomaic Dinwiddie Diabate Baker-Mazara Arop Alger Barnett Broughton, Ty.	4-6 0-3 4-8 7-9 3-5 0-1 4-9 1-4 2-7 1-3 0-3 0-0	0-0 0-1 1-2 1-1 1-2 0-0 2-7 0-0 1-3 1-2 0-2 0-0	0-0 0-0 3-4 1-2 4-4 0-0 2-2 1-2 2-2 0-0 0-0 0-0	3 11 7 1 1 2 4 2 1 0 0	4 4 4 2 1 2 1 1 0 1 1 0	8 0 12 16 11 0 12 3 7 3 0 0	1 2 2 5 3 0 1 0 1 0 0 0	1 2 3 2 3 0 1 0 1 0 0 0	2 2 1 2 3 0 1 0 1 0 1	0 0 0 0 1 2 0 1 2 0 0	18 22 25 24 25 17 21 10 18 10 3 3

Halftime: San Diego State 35, Long Beach State 21. FG%: San Diego State 43.3, Long Beach State 32.7. 3FG%: San Diego State 33.3, Long Beach State 00.0. FT%: San Diego State 81.3, Long Beach State 50.0 Officials: Gregory Nixon, Shawn Lehigh, Nate Harris. Technicals: none.



### **GAME 8**

### No. 24 Michigan 72 San Diego State 58

Dec. 4, 2021 | Ann Arbor, Mich Crisler Center | Att.: 12.523

ANN ARBOR, Mich. - Matt Bradley scored 22 points, one of his season high, but it wasn't enough in San Diego State's 72-58 loss at No. 24 Michigan on Saturday afternoon in the Crisler Center.

"I've challenged this team," Aztecs head coach Brian Dutcher said. "I've given us a really difficult schedule. We set a game plan. Michigan had been struggling from three; they were shooting I think 29 percent for the year. (Michigan center Hunter) Dickinson had made one three all year and people basically weren't guarding him. And to his credit, he stepped up and made three today. They (average) five as a team. I think they hit 11 today...11-for-20. So when you run into a team that shoots that high percentage from three, especially in their home gym, it's hard to get a win."

Aztec senior forward Nathan Mensah had two blocks and moved into a tie with San Diego State Hall of Famer Michael Cage for fourth place on the program's career blocks list with 118.

Dickinson had 23 points and 14 rebounds, freshman Caleb Houstan scored a season-high 17 points for the Wolverines.

The Wolverines (5-3) led by just two points at halftime, coming off a 21-point loss at North Carolina. They bounced back and pulled away with a 17-2 run to take a 64-45 lead.

The Aztecs (5-3) were led by Bradley's 22 points and Keshad Johnson had seven rebounds to lead SDSU.

"We played a solid first half," Dutcher said. "We wore down. Trey (Pulliam) wore down. All the things we put on the board; win the free throw battle, we led that at half (and) won that for the game. Win the rebounding war. We were up two rebounds in the first half, and I think they outrebounded us by three. So, we had some keys to the game. Taking away the three was not one of them. That was intentional. Obviously, we rolled the dice, and they made a lot of threes today and that always wins college games. I don't think we give up more than five a game when we concentrate on that. We had a different set of thoughts about this game. We're going to give them some threes, and to their credit they stepped up and made them."

#### FAMILIAR FACE

San Diego State coach Brian Dutcher helped recruit Michigan coach Juwan Howard to play for the Wolverines three decades ago when he was an assistant under Steve Fisher. Dutcher 10 seasons as an assistant at Michigan from 1988-89 through 1997-98. He succeeded Fisher at San Diego State in 2017.

San Diego S	tate FG	3FG	FT	R	F	TP	Α	TO	S	В	MP
Johnson 3	* 2-6	0-2	1-2	7	0	5	0	- 1	0	- 1	22
Mensah 3	2-5	0-1	0-0	5	2	4	0	2	0	2	26
Seiko ³	1-5	1-5	0-0	2	0	3	1	1	1	0	32
Bradley 3	9-16	2-5	2-3	4	3	22	2	5	2	0	33
Pulliam <sup>3</sup>	* 2-9	0-2	3-4	5	4	7	2	2	2	0	37
Dinwiddie Jr.	3-8	2-6	0-0	2	2	8	0	_1_	1	0	14
Tomaic	1-2	0-0	0-1	2	1	2	1	1	0	1	16
Arop	0-1	0-0	0-0	4	0	0	0	1	0	0	11
Baker-Mazara	2-4	1-2	2-2	1	1	7	0	0	0	0	8
TEAM				_1_				2			
Totals	22-56	6-23	8-12	33	13	58	6	16	6	4	200
Michigan	FG	3FG	FT	R	F	TP	Α	TO	S	В	MP
Diabate 3	1-3	0-0	0-0	0	0	2	0	- 1	0	1	7
Dickinson 3	10-16	3-3	0-0	14	3	23	3	0	3	1	39
Jones '	2-4	0-1	0-0	_1_	3	4	_1_	_1_	0	0	17
Houstan 3	6-10	4-5	1-2	5	2	14	1	2	2	0	35
Brooks 3	* 3-11	2-6	2-3	4	2	10	5	3	3	1	39
Johns Jr.	1-2	1-2	0-0	0	1_	3	0	_1_	0	0	14
Collins	3-7	0-0	2-6	4	2	8	3	_1_	_1_	0	24
Williams II	2-5	1-2	0-0	6	_1_	5	0	2	0	0	21
Jackson	0-2	0-1	0-0	0	0	0	0	0	0	0	3
TEAM		11 20	£ 11	2	14	70	19	2	2		200

Halftime: Michigan 36, San Diego State 34. FG%: Michigan 46.7, San Diego State 39.3. 3FG%: Michigan 55.0, San Diego State 26.1. FT%: San Diego State 66.7, Michigan 45.5. Officials: Kelly Pfeifer, Lewis Garrison, Deldre Carr. Technicals: none.



# GAME 9 San Diego State 66 Cal State Fullerton 56

Dec. 8, 2021 | San Diego, Calif. Vieias Arena | Att.: 11.823

SAN DIEGO - Three Aztecs scored in double figures and the San Diego State men's basketball team hit a season-best eight three pointers in a 66-56 victory over the Cal State Fullerton Titans on Wednesday night in Viejas Arena.

"I know I've said this before and I'm going say it again. 'It's hard to win a college basketball game,'" Aztec head coach Brian Dutcher said. "I don't care where you're playing, who you're playing, it's hard to win a game. And to our credit, we found a way to win. Everybody deals with adversity. You know, not having Lamont (Butler); Tairou (Daibate) is out; AG (Aguek Arop), he couldn't go. At pregame meal today, Josh (Tomaic) said he didn't think he could play because his hip was bothering him. He missed two days of practice and just went to walk-through today and he found a way to gut it out and give us valuable minutes when Keshad got in foul trouble. So, can we play better? 100 percent we can play better. But did we play good enough to win tonight? Yes, we did. And so, I'm happy with that."

Matt Bradley led the offensive charge with his second consecutive game with 22 points. He also chipped in with a share of the team lead with three assists and added two rebounds and a steal. Trey Pulliam finished with 15 points, career-bests with seven boards and four steals as well as three assists and a block. Adam Seiko with 11 points, his first double digit scoring effort of the year and chipped in with three rebounds, two steals and an assist.

Leading by a point, 52-51 with 3:57 to play, Bradley took over. He made the second and third of three straight buckets from the San Bernardino native, and he then assisted on a Seiko 3-pointer to give San Diego State (6-3) a six-point cushion which it pushed to double digits by the final horn.

The Aztecs limited the Cal State Fullerton (4-5) to 38.9 percent shooting in the game; the sixth time in eight games this season SDSU has held its opponent to less than 40 percent from the floor. San Diego State equaled a season-best with 15 assists and used those on 24 made baskets.

Both its 11 steals and 16 turnovers forced are the second most in a game this year by the Aztecs and led to 21 points for San Diego State.

The Titan offense was led by Tray Maddox Jr.'s 15 points and Vincent Lee topped the squad with seven rebounds.

Cal State Fu												
	ılle	rton FG	3FG	FT	R	F	TP	Α	TO	S	В	MP
Lee	*	3-4	0-0	1-2	7	2	7	1	1	0	0	35
Anosike	*	4-9	0-1	1-2	6	4	9	3	4	1	0	34
Maddox Jr., T	*	6-14	3-8	0-0	0	4	15	1	2	1	0	29
Milstead	*	1-4	0-2	2-2	0	4	4	3	2	1	0	17
San Antonio	*	1-3	1-2	0-0	2	0	3	1	1	1	0	20
Wrightsell Jr.		0-5	0-3	2-2	4	2	2	0	5	1	0	26
Maddox Jr.,	D	4-8	3-5	0-0	3	3	-11	- 1	0	1	0	22
Doumbia		0-1	0-1	0-0	0	0	0	0	1	1	0	6
Laku		1-1	0-0	0-0	0	0	2	0	0	0	0	5
Harris		1-5	0-0	1-2	2	0	3	0	0	1	0	6
ΓΕΑΜ					5				0			
Totals		21-54	7-22	7-10	29	19	56	10	16	8	0	200
San Diego	۲ŧ۶	ate FG	3FG	FT	R	F	TP	Α	TO	S	В	MP
Johnson	*	1-3	0-1	0-0	2	4	2	3	2	1	1	16
Johnson Mensah	*		0-1 0-0		2 9	4 1	2 6	3		1 2	1	16 32
	*	1-3		0-0					2	<u> </u>	3	
Mensah	*	1-3 2-5	0-0	0-0 2-4	9	1	6		2	2		32
Mensah Seiko	*	1-3 2-5 4-6	0-0 3-4	0-0 2-4 0-0	9	1 0	6 11	2	2 4 0	2	0	32 35
Mensah Seiko Bradley	* *	1-3 2-5 4-6 8-18	0-0 3-4 2-4	0-0 2-4 0-0 4-4	9 3 2	0	6 11 22	1 3	2 4 0 2	2 2	0	32 35 35
Mensah Seiko Bradley Pulliam	* *	1-3 2-5 4-6 8-18 5-10	0-0 3-4 2-4 1-3	0-0 2-4 0-0 4-4 4-4	9 3 2 7	1 0 1 2	6 11 22 15	2 1 3 3	2 4 0 2 5	2 2 1 4	0 0	32 35 35 37
Mensah Seiko Bradley Pulliam Tomaic	* * *	1-3 2-5 4-6 8-18 5-10 2-5	0-0 3-4 2-4 1-3 1-3	0-0 2-4 0-0 4-4 4-4 0-2	9 3 2 7 4	1 0 1 2	6 11 22 15 5	2 1 3 3	2 4 0 2 5	2 2 1 4	0 0 1 0	32 35 35 37 29
Mensah Seiko Bradley Pulliam Tomaic Dinwiddie	* * *	1-3 2-5 4-6 8-18 5-10 2-5 0-1	0-0 3-4 2-4 1-3 1-3 0-1	0-0 2-4 0-0 4-4 4-4 0-2 0-0	9 3 2 7 4	1 0 1 2 1	6 11 22 15 5 0	2 1 3 3 1 0	2 4 0 2 5	2 2 1 4 1	0 0 1 0	32 35 35 37 29 5
Mensah Seiko Bradley Pulliam Tomaic Dinwiddie Baker-Mazar	* * *	1-3 2-5 4-6 8-18 5-10 2-5 0-1	0-0 3-4 2-4 1-3 1-3 0-1	0-0 2-4 0-0 4-4 4-4 0-2 0-0	9 3 2 7 4 1 3	1 0 1 2 1	6 11 22 15 5 0	2 1 3 3 1 0	2 4 0 2 5 1 1	2 2 1 4 1	0 0 1 0	32 35 35 37 29 5

Halltime: San Diego State 32, Cal State Fullerton 22. FG%: San Diego State 45.3, Cal State Fullerton 38.9. 3FG%: San Diego State 44.4, Cal State Fullerton 31.8. FT%: San Diego State 71.4, Cal State Fullerton 70.0 Officials: Mike Scyphers, Frank Harvey III, Casey McCellan. Technicals: none

## SAN DIEGO STATE SCHEDULE/RESULTS

**Record: 6-3** (Home: 5-0, Away: 0-2, Neutral: 1-1) **Mountain West: 0-0** (Home: 0-0, Away: 0-0)

Date	SDSU NR	Opponent	SDSI	J Result	W-L	Record	MW	Scorer	San Diego State High <b>Rebounder</b>	Assists	Attendance
Nov. 9	rv/	UC RIVERSIDE	W	66-53	WI	1-0	MVV	Bradley - 23	Mensah - 10	Mensah - 2	11,729
Nov. 12	rv/	at (rv/) Brigham Young	ï	60-66	נו	1-1		Mensah - 18	Mensah - 8	Pulliam - 4	16,470
Nov. 12	14/	ARIZONA STATE	w	65-63	WI	2-1		Butler - 14	Mensah - 9	Pulliam - 4	12,414 (c
Nov. 22		TEXAS ARLINGTON	w	68-62	W2	3-1		Bradley - 15	Johnson - 7	Johnson, Bradley, Butler - 3	11,903
Nov. 25		#vs. Georgetown	W	73-56	W3	4-1		Bradley - 18	Bradley - 7	Pulliam - 8	1,402
Nov. 26		#vs. (24/25) Southern California	L	43-58	LI	4-2		Pulliam - 11	Mensah - 7	Bradley - 2	2,890
Nov. 30		LONG BEACH STATE	W	72-47	WI	5-2		Pulliam - 16	Mensah - 11	Pulliam - 5	11,917
101. 30 Dec. 4		at (24/24) Michigan	"	58-72	LI	5-3		Bradley - 22	Johnson - 7	Bradley, Pulliam - 2	12,523
)ec. 8		CAL STATE FULLERTON	W	66-56	WI	6-3		Bradley - 22	Mensah - 9	Bradley, Johnson, Pulliam - 3	11,823
Dec. 17		^vs. (/rv) Saint Mary's	**	00-30	WI	0-3		Di uuley - ZZ	monsun - 7	Diudiey, Johnson, Fundin - 3	11,023
Dec. 17 Dec. 22		UC SAN DIEGO									
Dec. 28		SAN DIEGO CHRISTIAN									
Jan. 1		*at UNLY									
lan. 4		*FRESNO STATE									
an. 8		*NEVADA									
lan. 11		*at Wyoming									
lan. 15		*at New Mexico									
Jan. 18		*UNLY									
Jan. 22		*BOISE STATE									
Jan. 25		*at Utah State									
Feb. 1		*NEW MEXICO									
Feb. 5		*at Colorado State									
Feb. 8		*at San Jose State									
Feb. 12		*AIR FORCE									
Feb. 15		*UTAH STATE									
Feb. 19		*at Fresno State									
Feb. 22		*at Boise State									
eb. 26		*SAN JOSE STATE									
Varch 1		*COLORADO STATE									
March 5		*at Nevada									
March 9		+Mountain West First Round									
warch 9 Warch 10											
		+Mountain West Quarterfinal									
March 11		+Mountain West Semifinal									
March 12	homo gar	+Mountain West Championship # - Paycom Wooden Legacy (Anaheim,	Cal:£ \ ^	Contorint C	r (Dhaaniy A-i-	\ * Mau=+=:	n Wast Carre	Mountain West Ma	n's Daskathall Championskii /Tk-	umas O Mask Contou Las Voc M	۲۳/ CDCII ND

Caps denotes home game. # - Paycom Wooden Legacy (Anaheim, Calif.). ^ - Footprint Center (Phoenix, Ariz.). \* — Mountain West Game. + - Mountain West Men's Basketball Championship (Thomas & Mack Center; Las Vegas, Nevada). SDSU NR - San Diego State national ranking (Associated Press and USA Today coaches polls at game time). Time to the right of opponent name indicates time remaining on a game-winning shot. D - Indicates game played during the afternoon.

**Record/Attendance Summary** 

	G	Ŵ-L	Total	Average	High
Home	5	5-0	59,786	11,957	12,414 vs. Arizona State (Nov. 18)
Mountain West	0	0-0	0	0	0
Away	2	0-2	28,933	14,497	16,470 at Brigham Young (Nov. 12)
Mountain West	0	0-0	0	0	0
Neutral	2	1-1	4,292	2,146	2,890 vs. Southern Califrnia (Nov. 26)
Total	9	6-3	93,011	10,335	16,470 at Brigham Young (Nov. 12)
Mountain West	0	0-0	0	0	0

Win,	/Loss	: Ma	rgin																								
	1	2	3	4	5	6	7	8	9	10	-11	12	13	14	15	16	17	19	20	21	22	23	24	25	=<3	=<5	=<10
Win		1				1				1			1				1							1	1	1	3
loss						1								- 1	- 1												1

## **SEASON STATISTICS**

**Record: 6-3** (Home: 5-0, Away: 0-2, Neutral: 1-1)

							TOTAL			3-PTS						REBO	UNDS									
No.	Player	GP (	S	Min	Avg	FG	FGA	Pct	3FG	FGA	Pct	FT	FTA	Pct	Off	Def	Tot	Avg	PF	FO	Α	TO	Blk	Stl	Pts	Avg
03	BRADLEY, Matt	9	9	268	29.8	47	109	.431	8	31	.258	33	43	.767	6	37	43	4.8	24	0	19	23	2	7	135	15.0
04	PULLIAM, Trey	9	9	296	32.9	36	88	.409	8	23	.348	18	27	.667	2	29	31	3.4	27	0	30	17	2	14	98	10.9
05	BUTLER, Lamont	7	5	168	24.0	22	48	.458	8	17	.471	16	22	.727	0	15	15	2.1	18	1	14	16	1	14	68	9.7
31	MENSAH, Nathan	9	9	229	25.4	25	48	.521	1	3	.333	16	32	.500	20	49	69	7.7	21	0	8	19	21	7	67	7.4
00	JOHNSON, Keshad	9	9	181	20.1	20	40	.500	0	8	.000	- 11	19	.579	- 11	26	37	4.1	19	0	10	-11	4	5	51	5.7
20	BAKER-MAZARA, Chad	9	0	93	10.3	9	34	.265	3	13	.231	12	13	.923	1	15	16	1.8	8	0	4	4	5	2	33	3.7
02	SEIKO, Adam	7	4	175	25.0	- 11	30	.367	8	24	.333	2	2	1.000	2	14	16	2.3	4	0	4	2	0	6	32	4.6
10	DINWIDDIE JR., Keith	9	0	111	12.3	- 11	35	.314	7	25	.280	2	2	1.000	0	7	7	0.8	10	0	3	6	0	4	31	3.4
23	TOMAIC, Joshua	9	0	146	16.2	7	22	.318	3	13	.231	6	- 11	.545	8	9	17	1.9	9	0	4	7	7	1	23	2.6
33	AROP, Aguek	6	0	74	12.3	9	17	.529	2	4	.500	0	3	.000	10	9	19	3.2	8	0	1	4	0	5	20	3.3
22	DIABATE, Tahirou	6	0	47	7.8	5	15	.333	0	1	.000	3	6	.500	4	9	13	2.2	7	0	0	2	2	0	13	2.2
14	ALGER, Cade	2	0	4	2.0	0	3	.000	0	2	.000	0	0	.000	0	0	0	0.0	1	0	0	0	0	2	0	0.0
21	BARNETT, Jared	2	0	4	2.0	0	2	.000	0	0	.000	0	0	.000	0	0	0	0.0	0	0	0	0	0	0	0	0.0
24	BROUGHTON, Tyler	1	0	2	2.0	0	0	.000	0	0	.000	0	0	.000	1	0	1	1.0	0	0	0	1	0	0	0	0.0
42	BROUGHTON, Triston	1	0	2	2.0	0	1	.000	0	0	.000	0	0	.000	0	0	0	0.0	1	0	0	0	0	0	0	0.0
	TEAM														23	12	35	3.9	0			3			0	
SAN	DIEGO STATE	9				202	492	.411	48	164	.293	119	180	.661	88	231	319	35.4	157	1	97	115	44	67	571	63.4
<u>OPP</u>	ONENTS	9				200	515	.388	47	169	.278	86	142	.606	100	221	321	35.7	170	4	92	121	31	51	533	<u>59.2</u>

SCORE BY PERIODS:	<u>l st</u>	2nd	Total
SAN DIEGO STATE	285	286	- 571
OPPONENTS	253	280	- 533

## **HOME/AWAY STATISTICS**

Home: 6-0

							TOTAL			3-PTS						REBO	UNDS									
No.	Player	GP (	S	Min	Avg	FG	FGA	Pct	3FG	FGA	Pct	FT	FTA	Pct	Off	Def	Tot	Avg	PF	FO	Α	TO	Blk	Stl	Pts	Avg
03	BRADLEY, Matt	6	6	187	31.2	33	75	.440	6	20	.300	30	39	.769	4	28	32	5.3	14	0	13	15	2	5	102	17.0
04	PULLIAM, Trey	6	6	189	31.5	25	55	.455	6	13	.462	12	17	.706	1	19	20	3.3	16	0	23	12	2	11	68	11.3
05	BUTLER, Lamont	5	4	120	24.0	16	29	.552	7	13	.538	16	21	.762	0	11	- 11	2.2	12	0	13	14	1	11	55	11.0
00	JOHNSON, Keshad	6	6	119	19.8	16	27	.593	0	4	.000	8	12	.667	5	16	21	3.5	17	0	9	7	3	5	40	6.7
31	MENSAH, Nathan	6	6	153	25.5	13	30	.433	1	2	.500	10	17	.588	14	35	49	8.2	13	0	8	15	15	6	37	6.2
02	SEIKO, Adam	5	2	112	22.4	8	18	.444	6	14	.429	2	2	1.000	1	10	- 11	2.2	3	0	2	1	0	4	24	4.8
20	BAKER-MAZARA, Chad	6	0	72	12.0	6	24	.250	2	8	.250	10	- 11	.909	1	13	14	2.3	4	0	4	3	5	2	24	4.0
23	TOMAIC, Joshua	6	0	107	17.8	6	16	.375	3	11	.273	6	10	.600	7	5	12	2.0	7	0	2	6	6	1	21	3.5
10	DINWIDDIE JR., Keith	6	0	65	10.8	7	18	.389	4	- 11	.364	2	2	1.000	0	5	5	0.8	6	0	1	4	0	2	20	3.3
22	DIABATE, Tahirou	4	0	35	8.8	5	14	.357	0	1	.000	2	4	.500	4	5	9	2.3	5	0	0	1	2	0	12	3.0
33	AROP, Aguek	3	0	29	9.7	3	7	.429	1	3	.333	0	3	.000	5	1	6	2.0	1	0	0	3	0	1	7	2.3
24	BROUGHTON, Tyler	1	0	2	2.0	0	0	.000	0	0	.000	0	0	.000	1	0	1	1.0	0	0	0	1	0	0	0	0.0
21	BARNETT, Jared	2	0	4	2.0	0	2	.000	0	0	.000	0	0	.000	0	0	0	0.0	0	0	0	0	0	0	0	0.0
42	BROUGHTON, Triston	1	0	2	2.0	0	1	.000	0	0	.000	0	0	.000	0	0	0	0.0	1	0	0	0	0	0	0	0.0
14	ALGER, Cade	2	0	4	2.0	0	3	.000	0	2	.000	0	0	.000	0	0	0	0.0	1	0	0	0	0	2	0	0.0
	TEAM														13	- 11	24	4.0	0			0			0	
SAN	DIEGO STATE	6				138	319	.433	36	102	.353	98	138	.710	56	159	215	35.8	100	0	75	82	36	50	410	68.3
<u>OPP</u>	ONENTS	6				126	341	.370	28	117	.239	57	90	.633	62	132	194	32.3	122	4	57	89	17	37	337	<u>56.2</u>

 SCORE BY PERIODS:
 1st
 2nd
 Total

 SAN DIEGO STATE
 206
 204
 - 410

 OPPONENTS
 163
 174
 - 337

Away/Neutral: 1-3 (Away: 0-2, Neutral: 1-1)

					TOTAL			3-PTS						REBO	UNDS									
No.	Player	GP GS	Min Av	FG.	FGA	Pct	3FG	FGA	Pct	FT	FTA	Pct	Off	Def	Tot	Avg	PF	FO	Α	TO	Blk	Stl	Pts	Avg
03	BRADLEY, Matt	4 4	112 28.	21	50	.420	3	16	.188	6	9	.667	2	16	18	4.5	12	0	9	12	1	2	51	12.8
04	PULLIAM, Trey	4 4	142 35.	14	42	.333	3	13	.231	6	12	.500	1	11	12	3.0	13	0	15	6	1	6	37	9.3
31	MENSAH, Nathan	4 4	99 24.	3 13	23	.565	0	1	.000	8	17	.471	8	18	26	6.5	10	0	0	6	10	2	34	8.5
05	BUTLER, Lamont	3 2	68 22.	12	25	.480	4	7	.571	1	3	.333	0	6	6	2.0	10	1	4	3	0	6	29	9.7
00	JOHNSON, Keshad	4 4	82 20.	5 7	17	.412	0	4	.000	5	10	.500	6	14	20	5.0	4	0	1	5	1	0	19	4.8
33	AROP, Aguek	4 0	59 14.	8	13	.615	1	1	1.000	0	3	.000	7	9	16	4.0	7	0	1	2	0	5	17	4.3
10	DINWIDDIE Jr., Keith	4 0	64 16.	) 5	20	.250	4	15	.267	0	0	.000	0	2	2	0.5	6	0	2	3	0	2	14	3.5
02	SEIKO, Adam	3 2	73 24.	3 5	14	.357	3	- 11	.273	0	0	.000	1	6	7	2.3	2	0	2	1	0	3	13	4.3
24	DIABATE, Tahirou	3 0	23 7.	4	8	.500	0	0	.000	1	2	.500	2	5	7	2.3	4	0	0	2	0	0	9	3.0
20	BAKER-MAZARA, Chad	4 0	27 6.	3	11	.273	1	5	.200	2	2	1.000	0	3	3	0.8	4	0	0	1	0	0	9	2.3
23	TOMAIC, Joshua	4 0	49 12.	3 1	9	.111	0	5	.000	0	1	.000	1	5	6	1.5	2	0	2	1	2	0	2	0.5
14	ALGER, Cade	1 0	1 1.	0	0	.000	0	0	.000	0	0	.000	0	0	0	0.0	0	0	0	0	0	1	0	0.0
21	BARNETT, Jared	1 0	1 1.	0	1	.000	0	0	.000	0	0	.000	0	0	0	0.0	0	0	0	0	0	0	0	0.0
	TEAM												15	5	20	5.0	0			3			0	
SAN	DIEGO STATE	3		71	177	.401	13	55	.236	21	47	.447	34	76	110	36.7	61	1	30	29	11	21	176	58.7
OPP	ONENTS	3		66	171	.386	12	52	.231	36	59	.610	40	89	129	43.0	55	2	28	34	17	10	180	60.0

<b>SCORE BY PERIODS:</b>	<u>l st</u>	2nd	Total
SAN DIEGO STATE	119	115	- 234
OPPONENTS	122	130	- 252

## WIN/LOSS STATISTICS

#### Wins: 6

						TOTAL			3-PTS						REBO	UNDS									
No.	Player	GP GS	Min	Avg	FG	FGA	Pct	3FG	FGA	Pct	FT	FTA	Pct	Off	Def	Tot	Avg	PF	FO	Α	TO	Blk	Stl	Pts	Avg
03	BRADLEY, Matt	6 6	187	31.2	33	75	.440	6	20	.300	30	39	.769	4	28	32	5.3	14	0	13	15	2	5	102	17.0
04	PULLIAM, Trey	6 6	189	31.5	25	55	.455	6	13	.462	12	17	.706	1	19	20	3.3	16	0	23	12	2	11	68	11.3
05	BUTLER, Lamont	5 4	120	24.0	16	29	.552	7	13	.538	16	21	.762	0	-11	- 11	2.2	12	0	13	14	1	11	55	11.0
00	JOHNSON, Keshad	6 6	119	19.8	16	27	.593	0	4	.000	8	12	.667	5	16	21	3.5	17	0	9	7	3	5	40	6.7
31	MENSAH, Nathan	6 6	153	25.5	13	30	.433	1	2	.500	10	17	.588	14	35	49	8.2	13	0	8	15	15	6	37	6.2
02	SEIKO, Adam	5 2	112	22.4	8	18	.444	6	14	.429	2	2	1.000	1	10	- 11	2.2	3	0	2	1	0	4	24	4.8
20	BAKER-MAZARA, Chad	6 0	72	12.0	6	24	.250	2	8	.250	10	11	.909	1	13	14	2.3	4	0	4	3	5	2	24	4.0
23	TOMAIC, Joshua	6 0	107	17.8	6	16	.375	3	- 11	.273	6	10	.600	7	5	12	2.0	7	0	2	6	6	1	21	3.5
10	DINWIDDIE JR., Keith	6 0	65	10.8	7	18	.389	4	- 11	.364	2	2	1.000	0	5	5	0.8	6	0	1	4	0	2	20	3.3
22	DIABATE, Tahirou	4 0	35	8.8	5	14	.357	0	1	.000	2	4	.500	4	5	9	2.3	5	0	0	1	2	0	12	3.0
33	AROP, Aguek	3 0	29	9.7	3	7	.429	1	3	.333	0	3	.000	5	1	6	2.0	1	0	0	3	0	1	7	2.3
24	BROUGHTON, Tyler	1 0	2	2.0	0	0	.000	0	0	.000	0	0	.000	1	0	1	1.0	0	0	0	1	0	0	0	0.0
21	BARNETT, Jared	2 0	4	2.0	0	2	.000	0	0	.000	0	0	.000	0	0	0	0.0	0	0	0	0	0	0	0	0.0
42	BROUGHTON, Triston	1 0	2	2.0	0	1	.000	0	0	.000	0	0	.000	0	0	0	0.0	1	0	0	0	0	0	0	0.0
14	ALGER, Cade	2 0	4	2.0	0	3	.000	0	2	.000	0	0	.000	0	0	0	0.0	1	0	0	0	0	2	0	0.0
	TEAM													13	11	24	4.0	0			0			0	
SAN	DIEGO STATE	6			138	319	.433	36	102	.353	98	138	.710	56	159	215	35.8	100	0	75	82	36	50	410	68.3
OPP	ONENTS	6			126	341	.370	28	117	.239	57	90	.633	62	132	194	32.3	122	4	57	89	17	37	337	56.2

 SCORE BY PERIODS:
 1st
 2nd
 Total

 SAN DIEGO STATE
 206
 204
 - 410

 OPPONENTS
 163
 174
 - 337

#### Loses: 3

							TOTAL			3-PTS						REBO	UNDS									
No.	Player	GP	GS	Min	Avg	FG	FGA	Pct	3FG	FGA	Pct	FT	FTA	Pct	Off	Def	Tot	Avg	PF	FO	Α	TO	Blk	Stl	Pts	Avg
03	BRADLEY, Matt	3	3	81	27.0	14	34	.412	2	- 11	.182	3	4	.750	2	9	11	3.7	10	0	6	8	0	2	33	11.0
04	PULLIAM, Trey	3	3	107	35.7	11	33	.333	2	10	.200	6	10	.600	1	10	11	3.7	11	0	7	5	0	3	30	10.0
31	MENSAH, Nathan	3	3	76	25.3	12	18	.667	0	1	.000	6	15	.400	6	14	20	6.7	8	0	0	4	6	1	30	10.0
05	BUTLER, Lamont	2	1	48	24.0	6	19	.316	1	4	.250	0	1	.000	0	4	4	2.0	6	1	1	2	0	3	13	6.5
33	AROP, Aguek	3	0	45	15.0	6	10	.600	1	1	1.000	0	0	.000	5	8	13	4.3	7	0	1	1	0	4	13	4.3
02	SEIKO, Adam	2	2	63	31.5	3	12	.250	2	10	.200	0	0	.000	1	4	5	2.5	1	0	2	1	0	2	8	4.0
10	DINWIDDIE Jr., Keith	3	0	46	15.3	4	17	.235	3	14	.214	0	0	.000	0	2	2	0.7	4	0	2	2	0	2	- 11	3.7
00	JOHNSON, Keshad	3	3	62	20.7	4	13	.308	0	4	.000	3	7	.429	6	10	16	5.3	2	0	1	4	1	0	11	3.7
20	BAKER-MAZARA, Chad	3	0	21	7.0	3	10	.300	1	5	.200	2	2	1.000	0	2	2	0.7	4	0	0	1	0	0	9	3.0
23	TOMAIC, Joshua	3	0	39	13.0	1	6	.167	0	2	.000	0	1_	.000	1	4	5	1.7	2	0	2	1	1	0	2	0.7
24	DIABATE, Tahirou	2	0	12	6.0	0	1	.000	0	0	.000	1	2	.500	0	4	4	2.0	2	0	0	1	0	0	1	0.5
	TEAM														10	1	11	3.7	0			3			0	
SAN	DIEGO STATE	3				64	173	.370	12	62	.194	21	42	.500	32	72	104	34.7	57	1	22	33	8	17	161	53.7
<b>OPP</b>	ONENTS	3				74	174	.425	19	52	.365	29	52	.558	38	89	127	42.3	48	0	35	32	14	14	196	65.3

 SCORE BY PERIODS:
 1st
 2nd
 Total

 SAN DIEGO STATE
 79
 82
 - 161

 OPPONENTS
 90
 106
 - 196

## PAYCOM WOODEN LEGACY

Record: 1-1

						TOTAL			3-PTS						REBO	UNDS									
No.	Player	GP GS	Min	Avg	FG	FGA	Pct	3FG	FGA	Pct	FT	FTA	Pct	Off	Def	Tot	Avg	PF	FO	Α	TO	Blk	Stl	Pts	Avg
05	BUTLER, Lamont	2 2	55	27.5	10	20	.500	4	6	.667	1	2	.500	0	5	5	2.5	5	0	4	1	0	4	25	12.5
03	BRADLEY, Matt	2 2	56	28.0	8	23	.348	1	9	.111	4	6	.667	0	-11	-11	5.5	6	0	5	5	1	0	21	10.5
04	PULLIAM, Trey	2 2	69	34.5	7	19	.368	2	5	.400	2	6	.333	0	4	4	2.0	6	0	9	4	1	4	18	9.0
33	AROP, Aguek	2 0	35	17.5	6	10	.600	1	1	1.000	0	3	.000	5	4	9	4.5	4	0	0	1	0	3	13	6.5
31	MENSAH, Nathan	2 2	50	25.0	5	11_	.455	0	0	.000	2	5	.400	3	10	13	6.5	4	0	0	2	7	2	12	6.0
00	JOHNSON, Keshad	2 2	42	21.0	4	7	.571	0	1	.000	3	6	.500	1	6	7	3.5	3	0	1	1	0	0	11	5.5
02	SEIKO, Adam	1 0	10	10.0	2	2	1.000	1	1	1.000	0	0	.000	0	2	2	2.0	1	0	0	0	0	1	5	5.0
22	DIABATE, Tahirou	2 0	13	6.5	4	7	.571	0	0	.000	0	0	.000	2	2	4	2.0	3	0	0	2	0	0	8	4.0
10	DINWIDDIE, Keith	2 0	38	19.0	1	8	.125	1	5	.200	0	0	.000	0	0	0	0.0	4	0	1	2	0	0	3	1.5
23	TOMAIC, Joshua	2 0	18	9.0	0	6	.000	0	4	.000	0	0	.000	0	1	1	0.5	1	0	1	0	1	0	0	0.0
21	BARNETT, Jared	1 0	1	1.0	0	1	.000	0	0	.000	0	0	.000	0	0	0	0.0	0	0	0	0	0	0	0	0.0
14	ALGER, Cade	1 0	1	1.0	0	0	.000	0	0	.000	0	0	.000	0	0	0	0.0	0	0	0	0	0	1	0	0.0
20	BAKER-MAZARA, Chad	2 0	12	6.0	0	2	.000	0	1	.000	0	0	.000	0	1	1	0.5	1	0	0	0	0	0	0	0.0
	TEAM													10	5	15	7.5	0			0			0	
SAN	DIEGO STATE	2			47	116	.405	10	33	.303	12	28	.429	21	51	72	36.0	38	0	21	18	10	15	116	58.0
OPP	ONENTS	2			44	114	.386	8	34	.235	18	36	.500	27	60	87	43.5	37	2	16	23	13	9	114	57.0

SCORE BY PERIODS:	1 st	2nd	Total
SAN DIEGO STATE	55	61	- 116
OPPONENTS	54	60	- 114

### 2021-22 STATISTICS

## **TEAM GAME-BY-GAME**

Opponent	Site/Date	FG-FGA	Pct	3P-3PA	Pct	FT-FTA	Pct	Off-Def	Tot	PF	AT	TO	ST	BS	1st-2nd	Pts
at SDSU UC Riverside	H 11/25	23-49 20-51	.469 .392	2-11 6-22	.182 .273	18-29 7-9	.621 .778	7-27 3-23	34 26	14 21	7 12	12 15	8	4	40-26 30-23	66 53
(rv/) SDSU	A	26-61	.393	3-22	.136	9-19	.474	13-25	38	23	9	11	6	1	30-30	60
at (rv/) Brigham Young	11/12	22-57	.386	4-18	.222	18-23	.783	13-29	42	18	12	11	1	4	32-34	66
at SDSU	H	20-51	.392	6-21	.286	19-28	.679	10-27	37	17	11	11	8	3	28-37	65
Arizona State	11/18	22-59	.373	6-28	.214	13-18	.722	9-22	31	20	13	11		4	30-33	63
at SDSU	H	16-46	.348	6-15	.400	30-34	.882	11-23	34	18	13	17	4	5	31-37	68
UT Arlington	11/20	25-65	.385	5-14	.357	7-13	.538	17-17	34	26	10	13	6	5	28-34	62
SDSU	N	29-60	.483	7-16	.438	8-17	.471	11-28	39	17	14	12	10	7	40-33	73
vs. Georgetown	11/25	20-57	.351	4-20	.200	11-18	.667	12-26	38	21	6	15	5	6	32-24	56
SDSU	N	18-56	.321	3-17	.176	4-11	.364	10-23	33	21	7	6	5	3	15-28	43
vs. (24/25) Southern Californi	a 11/26	24-57	.421	4-14	.286	6-18	.333	15-34	49	16	10	8	4	7	22-36	58
SDSU	H	26-60	.443	7-21	.333	13-16	.831	8-30	38	22	15	14	13	8	35-37	72
Long Beach State	11/30	18-55	.327	0-11	.000	11-22	.500	11-25	36	15	6	19	4	2	21-26	47
SDSU	A	22-56	.393	6-23	.261	8-12	.667	9-24	33	13	6	16	6	4	34-24	58
at (24/24) Michigan	12/4	28-60	.467	11-20	.550	5-11	.455	10-26	36	14	13	13	9	3	36-36	72
at SDSU	H	24-53	.453	8-18	.444	10-14	.714	9-24	33	12	15	16	11	5	32-34	66
Cal State Fullerton	12/8	21-54	.389	7-22	.318	7-10	.700	10-19	29	19	10	16	8	0	22-34	56

AIR FORCE\*

<u>UTAH STATE\*</u>
at Fresno State\*
at Boise State\*

SAN JOSE STATE\*
COLORADO STATE\*
at Nevada\*

## INDIVIDUAL GAME-BY-GAME (POINTS/REBOUNDS/ASSISTS)

Opponent	Keshad Johnson	Adam Seiko	Matt Bradley	Trey Pulliam	Lamont Butler	Keith Dinwiddie	Cade Alger	Chad Baker-Mazara	Jared Barnett	Tahirou Diabate	Joshua Tomaić	Tyler Broughton	Nathan Mensah	Aguek Arop	Triston Broughton
UC RIVERSIDE	4/2/0	0/4/1	23/2/1	15/4/1	5/1/1	0/0/0	CD	6/6/0	CD	1/2/0	4/1/1	CD	8/10/2	CD	CD
at (rv/) Brigham Young	3/6/0	5/3/1	8/3/2	12/3/4	4/1/0	3/0/1	CD	2/1/0	CD	1/3/0	0/3/0	DNT	18/8/0	4/3/1	DNT
ARIZONA STATE	10/3/2	6/1/0	12/8/1	4/6/4	14/3/3	2/0/0	CD	4/2/0	CD	0/0/0	3/1/0	CD	10/9/1	0/2/0	CD
UT ARLINGTON	8/7/3	2/1/0	15/6/3	11/1/2	9/4/3	3/2/0	CD	2/0/1	CD	CD	9/4/0	CD	9/4/1	CD	CD
vs. Georgetown#	8/4/0	5/2/0	18/7/3	7/1/8	16/2/3	3/0/0	0/0/0	0/1/0	0/0/0	8/3/0	0/1/0	DNT	4/6/0	4/3/0	DNT
vs. (24/25) Southern California#	3/3/1	INJ	3/4/2	11/3/1	9/3/1	0/0/1	CD	0/0/0	CD	0/1/0	0/0/1	DNT	8/7/0	9/6/0	DNT
LONG BEACH STATE	8/3/1	INJ	12/7/2	16/1/5	11/1/3	12/2/1	0/0/0	7/2/1	0/0/0	3/4/0	0/1/0	0/1/0	0/11/2	3/1/0	0/0/0
at (24/24) Michigan	5/7/0	3/2/1	22/4/2	7/5/2	INJ	8/2/0	CD	7/1/0	CD	INJ	2/2/1	DNT	4/5/0	0/4/0	DNT
CAL STATE FULLERTON	2/2/3	11/3/1	22/2/3	15/7/3	INJ	0/1/0	CD	5/3/2	CD	INJ	5/4/1	CD	6/9/2	INJ	CD
vs. (/rv) Saint Mary's^															
UC SAN DIEGO															
SAN DIEGO CHRISTIAN															
at UNLV*															
FRESNO STATE*															
NEVADA*															
at Wyoming*															
at New Mexico*															
UNLV*															
BOISE STATE*															
at Utah State*															
NEW MEXICO*															
at Colorado State*															
at San Jose State*															

Red indicates players started. CD — Did Not Play-Coach's Decision. DND - Did Not Dress. DNT - Did Not Travel. INJ — Did Not Play-Injured. SUSP - Suspension. Caps denotes home game. # - Anaheim Arena (Anaheim, Calif.). ^ - Footprint Center, (Phoenix, Ariz.).
\* - Mountain West Game. ` - Mountain West Men's Basketball Championship (Thomas & Mack Center; Las Vegas, Nevada).

### STARTING LINEUPS

F	F	G	G	G	W-L	Record As SDSU Starter	Season	Career*
Johnson	Mensah	Seiko	Bradley	Pulliam	2-2	Matt Bradley	6-3	6-3
Johnson	Mensah	Butler	Bradley	Pulliam	4-1	Lamont Butler	4-1	6-1
						Keshad Johnson	6-3	6-3
						Nathan Mensah	6-3	57-15
						Trey Pulliam	6-3	29-8
						Adam Seiko	2-2	6-5
						* - Aztec career		

## **INDIVIDUAL SUPERLATIVES**

Category	San Diego State	Opponent
Points Scored	23, Matt Bradley vs. UC Riverside (11-9-21)	23, Hunter Dickinson, Michigan (12-4-21)
Field Goals	9, Matt Bradley at Michigan (12-4-21)	10, Hunter Dickinson, Michigan (12-4-21)
Field Goals Attempted	18, Matt Bradley vs. Cal State Fullerton (12-8-21)	19, Isaiah Mobley, Southern California (11-26-21)
Highest FG Percentage (min. 5 made)	.857 (6-7), Nathan Mensah at Brigham Young (11-12-21)	.700 (7-10), Kimani Lawrence, Arizona State (11-18-21)
Highest FG Percentage (min. 10 made)		.625 (10-16), Hunter Dickinson, Michigan (12-4-21)
3-Point Field Goals Made	3, Adam Seiko vs. CSUF (12-8-21); Lamont Butler vs. Georgetown (11-25-21)	4, Caleb Houstan, Michigan (12-4-21)
3-Point Field Goals Attempted	7, Keith Dinwiddie Jr. vs. Long Beach State (11-30-21)	12, Marreon Jackson, Arizona State (11-18-21)
3-Point Field Goal Percentage (min. 4 made)		.800 (4-5) Caleb Houstan, Michigan (12-4-21)
3-Point Field Goal Percentage (min. 5 made)		
Free Throws	7, Matt Bradley two times, last: vs. UT Arlington (11-20-21)	8, Te'Jon Lucas, Brigham Young (11-12-21)
Free Throws Attempted	12, Nathan Mensah at Brigham Young (11-12-21)	8 - two times; last Isaiah Mobley, Southern California (11-26-21)
Free Throw Percentage (min. 7 made)	100.0 (7-7), Matt Bradley vs. UT Arlington (11-20-21)	100.0 (8-8), Te'Jon Lucas, Brigham Young (11-12-21)
Free Throw Percentage (min. 10 made)		
Offensive Rebounds	5, Nathan Mensah vs. Cal State Fullerton (12-8-21)	5 - three times
Defensive Rebounds	9 - two times; last Nahan Mensah vs. Long Beach State (11-30-21)	9, Isaiah Mobley, Southern California (11-26-21)
Total Rebounds	11, Nathan Mensah vs. Long Beach State (11-30-21)	12 - two times; last Isaiah Mobley, Southern California (11-26-21)
Assists	8, Trey Pulliam vs. Georgetown (11-25-21)	7, Marreon Jackson, Arizona State (11-18-21)
Blocked Shots	4, Nathan Mensah vs. Georgetown (11-25-21)	4, Kaodirichi Alobundu-Ehiogu, UT Arlington (11-20-21)
Steals	4, Trey Pulliam vs. Cal State Fullerton (12-8-21)	3 - two times, last Eli Brooks, Michigan (12-4-21)
Minutes Played	37:29, Trey Pulliam at Michigan (12-4-21)	39:07, Hunter Dickinson, Michigan (12-4-21)

## **TEAM SUPERLATIVES**

CDCII III I	CDCILI		0	•
SDSU High	SDSU Low	Category	Opponent High	Opponent Low
73, Georgetown (11-25-21)	43, Southern California (11-26-21)	Points Scored	72, Michigan (12-4-21)	47, Long Beach State (11-30-21)
29, Georgetown (11-25-21)	16, UT Arlington (11-20-21)	Field Goals	28, Michigan (12-4-21)	18, Long Beach State (11-30-21)
61, Brigham Young (11-12-21)	46, UT Arlington (11-20-21)	Field Goals Attempted	65, UT Arlington (11-20-21)	51, UC Riverside (11-9-21)
.483, Georgetown (11-25-21)	.348, UT Arlington (11-20-21)	FG Percentage	.467, Michigan (12-4-21)	.327, Long Beach State (11-30-21)
8, Cal State Fullerton (12-8-21)	2, UC Riverside (11-9-21)	3-Point Field Goals Made	11, Michigan (12-4-21)	O, Long Beach State (11-30-21)
23, Michigan (12-4-21)	11, UC Riverside (11-9-21)	3-Point Field Goals Attempted	28, Arizona State (11-18-21)	11, Long Beach State (11-30-21)
.444 Cal State Fullerton (12-8-21)	.136, Brigham Young (11-12-21)	3-Point Field Goal Percentage	.550, Michigan (12-4-21)	.000, Long Beach State (11-30-21)
30, UT Arlington (11-20-21)	4, Southern California (11-26-21)	Free Throws Made	18, Brigham Young (11-12-21)	5, Michigan (12-4-21)
34, UT Arlington (11-20-21)	11, Southern California (11-26-21)	Free Throws Attempted	18 - four times, last Southern California (11-26-21)	9, UC Riverside (11-9-21)
.882, UT Arlington (11-20-21)	.364, Southern California (11-26-21)	Free Throw Percentage	.783, Brigham Young (11-12-21)	.333, Southern California (11-26-21)
13, Brigham Young (11-12-21)	7, UC Riverside (11-9-21)	Offensive Rebounds	17, UT Arlington (11-20-21)	3, UC Riverside (11-9-21)
30, Long Beach State (11-30-21)	23 - two times; last, Southern California (11-26-2	1) Defensive Rebounds	34, Southern California (11-26-21)	17, UT Arlington (11-20-21)
39, Georgetown (11-25-21)	33 - three times; last, Cal State Fullerton (12-	8-21) Total Rebounds	49, Southern California (11-26-21)	26, UC Riverside (11-9-21)
23, Brigham Young (11-12-21)	12, Cal State Fullerton (12-8-21)	Fouls	26, UT Arlington (11-20-21)	14, Michigan (12-4-21)
1, Brigham Young (11-12-21)	0 - eight times; last, Cal State Fullerton (12-8	-21) Fouled Out	2 - two times; last, Georgetown (11-25-21)	0 - seven times; last, Cal State Fullerton (12-8-21)
15, two times; last: Cal State Fullerton (12-8-21)	6, Michigan (12-4-21)	Assists	13 - two times; last, Michigan (12-4-21)	6 - two times; last, Long Beach State (11-30-21)
17, UT Arlington (11-20-21)	6, Southern California (11-26-21)	Turnovers	19, Long Beach State (11-30-21)	8, Southern California (11-26-21)
8 - two times; last Long Beach State (11-30-21)	1, Brigham Young (11-12-21)	Blocked Shots	7, Southern California (11-26-21)	0, two times; last: CSUF (12-8-21)
13, Long Beach State (11-30-21)	4 - two times, last: UT Arlington (11-20-21)	Steals	9, Michigan (12-4-21)	1, Brigham Young (11-12-21)
40 (1st) - two times; last, Georgetown (11-25-21)	15 (1st), Southern California (11-26-21)	Points/Half	36 - three times; last (1st & 2nd), Michigan (12-4-21)	) 21 (1st), Long Beach State (11-30-21)
.548 (1st), Georgetown (11-25-21)	.231 (1st), Southern California (11-26-21)	FG Percentage/Half	.519 (2nd), Southern California (11-26-21)	.000 - two times
4 - two times; last Long Beach State (11-30-21)	1 - two times; last, Michigan (12-4-21)	Double-Figure Scorers	3 - three times; last, Michigan (12-4-21)	O, Long Beach State (11-30-21)
+8, UC Riverside (11-9-21)	-16, Southern California (11-26-21)	Rebound Margin	+16, Southern California (11-26-21)	-8, UC Riverside (11-9-21)
+14, Long Beach State (11-30-21)	-7, Southern California (11-26-21)	Halftime Scoring Margin	+7, Southern California (11-26-21)	-14, Long Beach State (11-30-21)

## **BIGGEST LEADS/TIME IN LEAD/SPECIALTY STATISTICS**

				SDSU Big	Opp Big			SDSU in	Opp in		Pa	int	Off	TOs	2nd	Ch.	Ве	nch
Date	Opponent	SDS	SU Result	Lead	Lead	Ties	LC	Lead	Lead	Tied	SD	Орр	SD	Орр	SD	Орр	SD	Орр
Nov. 9	UC RIVERSIDE	W	66-53	13	5	5	6	! 30:29	5:49	3:42	24	22	17	11	12	5	16	11
Nov. 12	at Brigham Young	L	60-66	3	6	10	5	4:02	27:28	8:30	28	32	8	13	10	17	14	19
Nov. 18	ARIZONA STATE	W	65-63	7	9	6	10	23:48	13:06	3:06	28	24	17	8	7	16	15	9
Nov. 20	UT ARLINGTON	W	68-62	10	5	4	2	! 31:10	6:41	2:09	16	28	14	20	11	13	16	25
Nov. 25	vs. Georgetown#	W	73-56	18	4	6	4	! 29:03	5:17	5:40	32	22	18	8	14	10	20	5
Nov. 26	vs. Southern California#	L	43-58	6	17	1	3	11:28	27:58	0:34	26	32	6	6	7	18	9	4
Nov. 30	LONG BEACH STATE	W	72-47	28	1	4	6	! 36:08	2:50	1:02	24	32	11	11	10	10	25	20
Dec. 4	at Michigan	L	58-72	3	21	3	7	5:12	31:03	3:45	22	30	10	15	7	12	17	16
Dec. 8	CAL STATE FULLERTON	W	66-56	14	0	3	0	! 38:30	0:00	1:30	22	20	21	9	5	6	10	18

Caps denotes home game. ! - Game in which San Diego State never trailed in the second half. D - Game what was played during the day. # - Paycom Wooden Legacy. @ - Foothill Center (Phoenix, Ariz.). \* — Mountain West Game. ` - Mountain West Men's Basketball Championship (Thomas & Mack Center; Las Vegas, Nevada).

### LARGEST SAN DIEGO STATE RUNS (all runs of at least 10-0)

Date	Opponent	Run	H Tiı	me Elapsed	SDSU First Scored	Opponent Scored	SDSU FGM-A	SDSU 3FG-A	SDSU FTM-A	Opp. FGM-A	Opp. 3FG-A	Opp. FTM-A	San Diego State Points By:
Nov. 18	ARIZONA STATE	12-0	2nd	3:43	16:32	12:49	4-5	2-2	2-4	0-4	0-1	0-0	Butler 6, Seiko 3, Mensah 2, Pulliam 1
Nov. 25	vs. Georgetown#	10-0	2nd	1:45	16:43	14:58	4-6	2-2	0-0	0-1	0-0	0-0	Butler 8, Arop 2
Nov. 30	LONG BEACH STATE	11-0	1st	6:48	13:28	6:40	4-11	1-4	2-2	0-7	0-2	0-0	Pulliam 4, Butler 3, Dinwiddie Jr. 2,
													Raker-Mazara 2

Caps denotes home game. D - Game what was played during the day. # - Paycom Wooden Legacy. @ - Foothill Center (Phoenix, Ariz.). \* — Mountain West Game. ` - Mountain West Men's Basketball Championship (Thomas & Mack Center; Las Vegas, Nevada).

LEADS AND DEFICITS SEASON MOUNTAIN WEST GAME

SDSU Biggest Halftime Lead SDSU Biggest Halftime Lead Lost

SDSU Biggest Halftime Lead Lost in a Loss

SDSU Biggest Halftime Deficit SDSU Biggest Halftime Deficit Overcome

SDSU Biggest Halftime Deficit Overcome for Victory

SDSU Biggest Lead SDSU Biggest Lead Lost SDSU Biggest Lead Lost in a Loss SDSU Biggest Deficit

SDSU Biggest Deficit Overcome

SDSU Biggest Deficit Overcome in a Victory

14, vs. Long Beach State (11-30-21)

none

7, vs. Southern California (11-26-21)

2, vs. Arizona State (11-18-21) 2, vs. Arizona State (11-18-21)

28, vs. Long Beach State (11-30-21) 7, vs. Arizona State (11-18-21)

6, vs. Southern California (11-26-21)

21, at Michigan (12-4-21) 9, vs. Arizona State (11-18-21)

9, vs. Arizona State (11-18-21)

## **MISCELLANEOUS STATISTICS**

	SDSU Team	Leader		Games With					Double-Doubles	
SEASON	Points	Rebounds	Assists	10+ Pts	20+Pts	30+Pts	10+Rebs	10+Ast	Point/Reb.	Point/Ast
Cade Alger										
Aguek Arop										
Chad Baker-Mazara										
Jared Barnett										
Matt Bradley	5	1	4	7	3					
Triston Broughton										
Tyler Broughton										
Lamont Butler	1		1	3						
Tahirou Diabate										
Keith Dinwiddie Jr.				1						
Che Evans										
Demarshay Johnson Jr.										
Keshad Johnson		2	2	1						
Jaedon LeDee										
Nathan Mensah	1	6	1	2			2			
Derek Morhar										
Trey Pulliam	2		6	6						
Adam Seiko				1						
Joshua Tomaić										
Max Wilson										

CADEED	SDSU Team	Leader		Games With					Double-Doubles-	
CAREER	Points	Rebounds	Assists	10+ Pts	20+Pts	30+Pts	10+Rebs	10+Ast	Point/Reb.	Point/Ast.
Cade Alger										
Aguek Arop		2	3	4						
Chad Baker-Mazara				5	2					
Jared Barnett										
Matt Bradley	5	1	4	78	26		3		3	
Triston Broughton										
Tyler Broughton										
Lamont Butler	1		1	8						
Tahirou Diabate				26	1		5		3	
Keith Dinwiddie Jr.				2						
Demarshay Johnson Jr.										
Keshad Johnson		2	2	3						
Jaedon LeDee										
Nathan Mensah	2	25	1	22			11		5	
Derek Morhar										
Trey Pulliam	2	1	26	14						
Adam Seiko				4						
Joshua Tomaić			1	3						

DUNKS	Season	Gm. High
Keshad Johnson	11	4
Nathan Mensah	5	2
Tahirou Diabate	3	3
Lamont Butler	2	2
Chad Baker-Mazara	2	1
Aguek Arop	1	1
Matt Bradley	1	1
TOTAL	25	5
Matt Bradley vs. UC Riverside (11-9-21)		
Matt Bradley vs. Cal State Fulleron (12-8-21)		
Matt Bradley at Michigan (12-4-21)		
Matt Bradley vs. Georgetown (22-25-21)		
Nathan Mensah at Brigham Young (11-12-21)		
Trey Pulliam vs. Long Beach State (11-30-21)		
Lamont Butler vs. Georgetown (11-25-21)		
Trey Pulliam vs. Cal State Fulleron (12-8-21)		15
Matt Bradley vs. UT Arlington (11-20-21)		
Trey Pulliam vs. UC Riverside (11-9-21)		
Lamont Butler vs. Arizona State (11-18-21)		
Matt Bradley vs. Long Beach State (11-30-21)		
Keith Dinwiddie Jr. vs.Long Beach State (11-30-21)		12
Matt Bradley vs. Arizona State (11-18-21)		
Trey Pulliam at Brigham Young (11-12-21)		
Adam Seiko vs. Cal State Fulleron (12-8-21)		11

irey Pullam vs. Southern California (11-26-21)
TOP REBOUNDING PERFORMANCES
Nathan Mensah vs. Long Beach State (11-30-21)
Nathan Mensah vs. UC Riverside (11-9-21)10
Nathan Mensah vs. Cal State Fulleron (12-8-21)9
Nathan Mensah vs. Arizona State (11-18-21)9
Matt Bradley at Arizona State (11-18-21)8
Nathan Mensah at Brigham Young (11-12-21)8
Trey Pulliam vs. Cal State Fulleron (12-8-21)
Keshad Johnson at Michigan (12-4-21)7
Matt Bradley vs. Long Beach State (11-30-21)7
Nathan Mensah vs. Southern California (11-26-21)7
Matt Bradley vs. Georgetown (11-25-21)7
Keshad Johnson vs. UT Arlington (11-20-21)7
Matt Bradley vs. UT Arlington (11-20-21)7
TOP ASSISTS PERFORMANCES
TOP ASSISTS PERFORMANCES Trey Pulliam vs. Georgetown (11-25-21)
Trey Pulliam vs. Long Beach State (11-30-21)5
Trey Pulliam vs. Arizona State (11-18-21)4
Trey Pulliam at Brigham Young (11-12-21)4
TOP 3-POINT FG PERFORMANCES
Adam Seiko vs. Cal State Fulleron (12-8-21)
Lamont Butler vs. Georgetown (11-25-21)
Matt Bradley vs. Cal State Fulleron (12-8-21)2

Matt Bradley at Michigan (12-4-21)	2
Keith Dinwiddie Jr. at Michigan (12-4-21)	2
Keith Dinwiddie Jr. vs. Long Beach State (11-30-21)	2
Matt Bradley vs. UT Arlington (11-20-21)	2
Trey Pulliam vs. UT Arlington (11-20-21)	2
Lamont Butler vs. Arizona State (11-18-21)	
Adam Seiko vs. Arizona State (11-18-21)	2
TOP STEALS PERFORMANCES	
Trey Pulliam vs. Cal State Fulleron (12-8-21)	4
Lamont Butler vs. Long Beach State (11-30-21)	
Trey Pulliam vs. Georgetown (11-25-21)	3
Lamont Butler vs. Georgetown (11-25-21)	3
Lamont Butler vs. UT Arlington (11-20-21)	3

GAMES MISSED	
Lamont Butler	2
Tahirou Diabate	2
Adam Seiko	2
Aquek Arop	
TOTAL	7

<sup>\* -</sup> conference game. ^ - conference tournament game. red - career high

#### **#0 • KESHAD JOHNSON**

	Season	Career
Points	10 vs. Arizona State, 11-18-21	15 vs. Wyoming*, 1-30-21
Rebounds	7 - 2x; last: at Michigan, 12-4-21	13 vs. San Jose State*, 2-8-21
Assists	3 - 2x; last: vs. CSUF, 12-8-21	3 - 3x; last: vs. Cal State Fullerton, 12-8-21
Steals	2 vs. Long Beach State, 11-30-21	3 vs. Texas Southern, 11-5-19
Blocked Shots	1 - 4x; last: vs. CSUF, 12-8-21	2 vs. Saint Mary's, 12-22-20
Minutes	25:10 vs. UT Arlington, 11-20-21	25:10 vs. UT Arlington, 11-20-2121
10+ Scoring Games	1 time (1-0)	3 times (3-0)
10+ Rehounding Games	2 times (2-0)	

#### #2 • ADAM SEIKO

	Season	Career
Points	11 vs. Cal State Fullerton, 12-8-21	14 at Air Force*, 1-22-21
Rebounds	4 vs. UC Riverside, 11-9-21	5 - 3x; last: vs. Boise State*, 2-25-21
Assists	1 - 4x; last: vs. CSUF, 12-8-21	5 - 2x; last: vs. San Jose State*, 2-8-21
Steals	2 vs. Cal State Fullerton, 12-8-21	3 vs. Jackson State, 11-27-18
Blocked Shots		1 at New Mexico*, 2-5-19
Minutes	34:30 vs. Cal State Fullerton, 12-8-21	34:30 vs. Cal State Fullerton, 12-8-21
10+ Scoring Games	1 time (1-0)	4 times (3-1)

#### **#3 • MATT BRADLEY**

	Season	Career
Points	23 vs. UC Riverside, 11-9-21	29 vs. Colorado~, 2-13-21
Rebounds	8 vs. Arizona State, 11-18-21	10 - 3x; last: at Arizona State~, 1-28-21
Assists	3 - 3x; last: vs. CSUF, 12-8-21	6 - 3x; last: vs. Stanford~, 3-10-21
Steals	2 - 2x, last: at Michigan, 12-4-21	4 vs. Colorado~, 2-13-21
Blocked Shots	1 - 2x; last: vs. Georgetown, 11-25-21	2 - 2x; last: vs. San Francisco~, 12-5-18
Minutes	34:55 vs. Cal State Fullerton, 12-8-21	42 vs. Washington~, 1-11-20
20+ Scoring Games	3 times (2-1)	26 times (11-15)
10+ Scoring Games	7 times (6-1)	78 times (31-47)

#### #4 • TREY PULLIAM

	Season	Career
Points	16 vs. Long Beach State, 11-30-21	18 - 3x; last: vs. Boise State*, 2-25-21
Rebounds	7 vs. Cal State Fullerton, 12-8-21	7 vs. Cal State Fullerton, 12-8-21
Assists	8 vs. Georgetown, 11-25-21	8 - 2x; last vs. Georgetown, 11-25-21
Steals	4 vs. Cal State Fullerton, 12-8-21	4 - 2x; last: vs. Cal State Fullerton, 12-8-21
Blocked Shots	1 - 2x; last: vs. CSUF, 12-8-21	1 - 3x; last: vs. Georgetown, 11-25-21
Minutes	37:25 at Michigan, 12-4-21	37:25 at Michigan, 12-4-21
10+ Scoring Games	6 times (4-2)	14 times (12-2)

#### **#5 • LAMONT BUTLER**

	Season	Career
Points	16 vs. Georgetown, 11-25-21	16 vs. Georgetown, 11-25-21
Rebounds	4 vs. UT Arlington, 11-20-21	5 - 2x; last: vs. San Jose State*, 2-10-21
Assists	3 - 4x; last vs. Long Beach State, 11-30-21	
Steals	3 - 3x; last vs. Long Beach State, 11-30-21	5 at Utah State*, 1-16-21
Blocked Shots	1 vs. Long Beach State, 11-30-21	1 - 2x; last: vs. Long Beach State, 11-30-21
Minutes	34:50 vs. Southern California, 11-26-21	34:50 vs. Southern California, 11-26-21
10+ Scoring Games	3 times (3-0)	8 times (7-1)

#### #10 • KEITH DINWIDDIE JR.

	Season	Career
Points	12 vs. Long Beach State, 11-30-21	13 at Air Force*, 1-22-21
Rebounds	2 - 3x; last at Michigan, 12-4-21	2 - 3x; last at Michigan, 12-4-21
Assists	1 - 3x; last vs. Long Beach State, 11-30-21	2 at Air Force*, 1-22-21
Steals	1 - 4x; last at Michigan, 12-4-21	2 at Air Force*, 1-24-21
Blocked Shots	•	·
Minutes	21:03 vs. Long Beach State, 11-30-21	21:03 vs. Long Beach State, 11-30-21
10+ Scoring Games	1 time (1-0)	3 times (3-0)

#### #14 • CADE ALGER

#14 CADE ALOUR			
	Season	Career	
Points		6 vs. Wyoming*, 1-30-21	
Rebounds		2 at Air Force*, 1-24-21	
Assists			
Steals	1 vs. Long Beach State, 11-30-21	1 vs. Long Beach State, 11-30-21	
Blocked Shots		•	
Minutes	2:53 vs. Long Roach State 11-30-21	4 vs. Saint Katherine 12-2-20	

#### #20 • CHAD BAKER-MAZARA

	Season	Career
Points	7 - 2x; last at Michigan, 12-4-21	23 at Fordham#, 1-27-21
Rebounds	6 vs. UC Riverside, 11-9-21	6 - 2x; last vs. UC Riverside, 11-9-21
Assists	2 vs. Cal State Fullerton, 12-8-21	5 vs. Rhode Island#, 1-20-21
Steals	1 - 2x; last vs. Long Beach State, 11-30-21	3 - 3x; last vs. Richmond#, 3-4-21
Blocked Shots	2 vs. Long Beach State, 11-30-21	3 vs. Rhode Island#, 2-27-21
Minutes	18:19 vs. Long Beach State, 11-30-21	34 vs. Rhode Island#, 1-20-21
10+ Scoring Games	-	5 times (4-1)

#### **#21 • JARED BARNETT**

	Season	Career
Points		2 - 3x; last vs. San Jose State*, 2-8-21
Rebounds		1 - 2x; last vs. San Jose State*, 2-8-21
Assists		1 - 6x; last vs. Syracuse, 3-19-21
Steals		1 - 4x; last vs. San Jose State*, 2-8-21
Blocked Shots		
Minutes	2:53 vs. Long Beach State, 11-30-21	4 - 3x; last: at Air Force*, 1-22-21
10+ Scoring Games		·

#### **#22 • TAHIROU DIABATE**

	Season	Career
Points	8 vs. Georgetown, 11-25-21	25 at Pepperdine@, 1-25-20
Rebounds	4 vs. Long Beach State, 11-30-21	11 vs. Santa Clara@, 2-15-18
Assists		2 - 2x; last vs. Pacific@, 1-16-20
Steals		4 vs. Ball State@, 12-25-19
Blocked Shots	1 - 2x; last vs. Long Beach State, 11-30-21	4 - 2x; last at Saint Mary's@, 1-30-20
Minutes	11:19 vs. Georgetown, 11-25-21	38 at Santa Clara@, 1-6-18
20+ Scoring Games		1 time (0-1)
10+ Scoring Games		26 times (7-19)
Double-Doubles		3 times (0-3)

#### #23 • JOSHUA TOMAIC

	Season	Career
Points	9 vs. UT Arlington, 11-20-21	12 vs. San Jose State*, 2-8-21
Rebounds	4 - 2x; last: vs. CSUF, 12-8-21	8 vs. Catholic University+, 12-12-17
Assists	1 - 3x; last: vs. CSUF, 12-8-21	3 vs. UC Irvine, 11-27-20
Steals	1 vs. Cal State Fullerton, 12-8-21	3 vs. Pepperdine, 12-6-20
Blocked Shots	3 vs. UC Riverside, 11-9-21	3 vs. UC Riverside, 11-9-21
Minutes	29:20 vs. Cal State Fullerton, 12-8-21	29:20 vs. Cal State Fullerton, 12-8-21
10+ Scoring Games		3 times (2-1)

#### #31 • NATHAN MENSAH

	Season	Career	
Points	18 at Brigham Young, 11-12-21	18 - 2x; last: at Brigham Young, 11-12-21	
Rebounds	11 vs. Long Beach State, 11-30-21	15 at Arizona State, 12-10-20	
Assists	2 - 3x; last: vs. CSUF, 12-8-21	4 vs. San José State*, 3-2-19	
Steals	2 - 2x; last: vs. CSUF, 12-8-21	3 - 2x; last vs. San Jose State*, 2-8-21	
Blocked Shots	4 vs. Georgetown, 11-25-21	6 vs. Saint Mary's, 12-22-20	
Minutes	31:41 vs. Cal State Fullerton, 12-8-21	32 vs. Utah State*, 2-9-19	
10+ Scoring Games	2 times (1-1)	22 times (19-3)	
10+ Rebounding Games	2 times (2-0)	11 times (11-0)	
Double-Doubles		5 times (5-0)	

#### #33 • AGUEK AROP

	Season	Career
Points	9, vs. Southern California, 11-26-21	14, at Air Force*, 1-22-21
Rebounds	6, vs. Southern California, 11-26-21	7 vs. UC Irvine, 11-27-20
Assists	1 at Brigham Young, 11-12-21	3 - 4x; last: vs. Pepperdine, 12-6-20
Steals	2 - 2x; last: vs. Southern Cal, 11-26-21	4, at Colorado State*, 2-12-19
Blocked Shots		2 - 6x; last: vs. Nevada*, 1-9-21
Minutes	20:48 vs. Southern California, 11-26-21	26 vs. Nevada*, 2-20-19
10+ Scoring Games		4 times (3-1)

\* - Mountain West game; ^ - Mountain West Tournament game; + - at Maryland; # - at Duquesne; @ - at Portland; ~ - at California.

## **MISCELLANEOUS STATISTICS**

San Diego State's Record When...

Section   Sect		2021-22	Dutcher	SDSU	
Section   1	Category	Season	Era	Streak	Note
Indeed					
Section   1.5					
Queens A compared   19.17   West   29.00   18.15 as in the 22 and 19.25 as in lace of the 15.25 in the 15.25 and 19.25 as in 15.25 a	Neutral	1-1	1/-8	Lost I	Azlecs have won 50 of the last 75 games at neutral sites (50-25); Won three of last six meetings with AP lop 25 feams
Queens A compared   19.17   West   29.00   18.15 as in the 22 and 19.25 as in lace of the 15.25 in the 15.25 and 19.25 as in 15.25 a	Cearing First	4.9	79 17	Wan 1	CDCII is 100 51 in its last 240 games in which it has cored first last loss at Michigan /12 4 21\
Limiting a Field		0-3			
Tabling at High   13   12   20   12   20   20   20   20   20		5.0			
The content of the					
Indiag with 100 Lpt  1		1-0			
Tenling with 500 Left	nou ur riur			110111	Joseph Colonia in Cognition and in the book model in the
Tenling with 500 Left	Leading with 5:00 Left	5-0	94-7	Won 21	Won 347 of last 359; 164-game winning streak snapped vs. Boise (2-27-16); Last loss before 164-game winning streak: at UW (1-9-10); 35-game streak snapped vs. CSU (1-2-21)
10	Trailing with 5:00 Left	1-2	5-24	Lost 2	
SPEC   Overhelevench Opp.   1-9   71-7   78   78   72   SPEC   1-9   1 m for 21   1921 of a m for 118 and 273.5 in fine 1242 games   1921 of a m for 128 games when contributed for sixt in v. Unit Smith (2-1)	Tied with 5:00 Left	0-1	3-3	Lost 2	SDSU is 6-6 in last 12 outings
1993 is Ontworked   0.3   26-24   Lord 4   2992 is 16 in the 12 for all 65-5 in the 128 games when controlworks (are view. N. University 17-12)   Total 1   1995 is 17-13   Total 1   1995 is 1995 i	In Overtime		1-0	Won 4	SDSU is 22-2 in its last 24 in OT; Last loss: at Cincinnati (12-17-14); Won last eight OT home games
1993 is Ontworked   0.3   26-24   Lord 4   2992 is 16 in the 12 for all 65-5 in the 128 games when controlworks (are view. N. University 17-12)   Total 1   1995 is 17-13   Total 1   1995 is 1995 i					
\$100   Commit New Total   \$1	SDSU Outrebounds Opp.				
The content of the					
\$500   See 1 Allemany   \$4.1   \$6.7   \$7.0   \$500   \$8.4   \$7.0   \$500   \$8.4   \$7.0   \$7.0   \$8.0   \$7.0   \$9.0   \$8.4   \$7.0   \$9.0   \$8.4   \$7.0   \$9.0					
1999   More P. Hamayer   2,2   34.72   Wen   500   550   57.5   min for 1370 games in the category, least wite x, long Beach Date (11.300   17.22   17.22   17.22   17.23   18.21   17.22   17.24   18.21   17.24   18.21   17.24   18.21   18.22   18.25					
SSEC					
1985 Search Edition   1-12	Upp. More FI Attempts	2-2	34-22	Won I	SUSU is //-53 in its last 130 games in this category. Last win: vs. Long Beach State (11-30-21)
1985 Search Edition   1-12	CDCII Choote Dottor 4 0	<i>E</i> 1	01.1	We- A	CDCH is 50.9 in last 60, 90.6 in last 60, 90.0 16 in last 96, 90.0 16 in last 96, with higher 50 and last last 100 in last 100 100 100 100 100 100 100 100 100 10
2593 Sector 5 Near - 1					
9509 Shorts 450 ct tes 2 3 18 18 Lot 2 2011 Lot 1 Lot		1-2			
9509 Seemes 140 See Leas		4-0			
Degs   Shoots   Sife   Selected   Opts					
Disp. Shorted Most Care   General Processing   Company	טכעכ זווטטווז אייטיוונ טכעכ	<u> </u>	10-10	LU31 Z	אר. ט שוויים ואריים אוויים ווויים אוויים או
Disp. Shorted Most Care   General Processing   Company	Onn Shoots 50% or Better		2-11	Inst 1	last win: at Air Force (1-92-91)
Special Book of Users   Spec		0-2			
SSU B banch Outcomer Opp.   42					SDSU is 46-2 in last 48: 277-35 in last 312 times the opponent has shot 40 pct. or less Last loss: at Brigham Young (11-12-21)
Spile   Service   Less Than 6.0   Co.					
SSUS Scores Less Tlann 60	SDSU Bench Outscores Opp.	4-2	60-13	Lost 1	SDSU is 39-5 in its last 44 and 187-37 in this category since the beginning of the 2010-11 season; Aztecs are 155-33 in last 188 games
\$300 Stores Reluced 60 & Less Time 70	Opp. Bench Outscores SDSU	2-1	40-20	Won 2	SDSU is 96-54 in this category since the beginning of the 2010-11 season
\$300 Stores Reluced 60 & Less Time 70					
SSSUS Scarse Between 80-79					
SSPUS Scarces Relevemen 80-99					
SSUS   Scores Between 90-99		2-0			
1-0					
Opp. Scores Less Than 60					
SSU Ibs vou All Straight home games when holding its opponent to 60 or fever points; SSU Is 127.3 in else to 130 home games when holding the appearent to 60 or fever points; SSU Is 127.3 in else to 130 home games when holding the appearent to 60 points or less 0pp. Scores Between 50-59	2D20 2coses 100+		1-0	Won 27	ine Aziecs nave won 27 straight games when reaching triple aights. Subu is 4-0 in games where it has scored 100+ points since the 1997-2000 season.
SSU Ibs vou All Straight home games when holding its opponent to 60 or fever points; SSU Is 127.3 in else to 130 home games when holding the appearent to 60 or fever points; SSU Is 127.3 in else to 130 home games when holding the appearent to 60 points or less 0pp. Scores Between 50-59	Onn Scores Loss Than 60	2 1	5/1.2	Won 2	SDSII is 64.3 in its loct 67 games in the cotogons loct loce; vs. Southern California (11.26.21)
Special Services   Special   Speci	opp. Scores Less Hull do	J-1	74-7	WUII Z	
Sport   Server   Sport   Spo	Onn Scores Less Than 50	1-0	10-0	Won 14	
Opp. Scores Between 60-69					
Opp. Scores Between 70-79         1-0         15-10         Lost 2         SDSU is 31-31 in its lost 62 games when allowing between 70-79 points           Opp. Scores Between 80-89         1-10         Lost 4         SDSU is 3-15 since the beginning of the 2010-11 season in this category. Py winning at TUU (3-3-12)           Opp. Scores 100+         Lost 9         The Aztec are 0-3 in this category since the 1999-2000 season.           Wearing Block         33-20         Won 4         SDSU is 9-9 in large great in the category by winning at TUU (3-3-12)           Wearing Alternate Block (Red Writing)         0-2         13-3         Lost 2         Worn or Son Dieso, vs. Creighton, at CSU, at USU, at VINO, or Fresso State, at UNIUX, at UNIX, at UNIX, at NEW, at A B at 8 beise State, vs. UNIX (2-22-20)           Wearing Ref         2-0         Won 3         Aztes care 17-5 in their lost 22 when wearing set is since the start of 2010-11; Lost worn: vs. Newda (1-18-20)         Wearing Vino at Test worn: vs. Newda (1-18-20)           Wearing Retro White         3-1         Won 2         33-3 in lost 36; Lost wore on the road at Fresso State (2-20-21); Lost neutral: vs. Southern Californic (11-52-21); Sgame win streek ended vs. Utah State (37-20)           Wearing Retro White Shorts         7-0         Won 7         Debuted vs. Colorado State (1-4-21)         SSUS (13-13-13)         SSUS (13-13-13)         SSUS (13-13-13)         SSUS (13-13-13)         SSUS (13-13-13)         SSUS (13-13-13)         Wearing Californic (11-1					
Dipp. Scores Between 90-99					
Dept. Scores 100+   Lost 9   The Aztecs are 0-3 in this category since the 1999-2000 season.			1-10	Lost 4	SDSU is 3-15 since the beginning of the 2010-11 season in this category.
Wearing Alternate Black   33-20   Won 4   SDSU is 19-3 in last 22 and 76-51 in its last 127 in the black uniforms; Last worn at home: vs. UNILY (2-22-20)	Opp. Scores Between 90-99		0-3	Lost 3	SDSU snapped a 24-game losing streak in the category by winning at TCU (3-3-12)
Wearing Alternate Black (Red Writing)   0-2   13-3   Lost 2   Worn at San Diego, vs. Creighton, at CSU, at USU, at UNM, at FAF an Boise State, vs. UNLV, at NEV, at ASU, vs. SMC	Opp. Scores 100+			Lost 9	The Aztecs are 0-3 in this category since the 1999-2000 season.
Wearing Alternate Black (Red Writing)   0-2   13-3   Lost 2   Worn at San Diego, vs. Creighton, at CSU, at USU, at UNM, at FAF an Boise State, vs. UNLV, at NEV, at ASU, vs. SMC					
Wearing Red					SDSU is 19-3 in last 22 and 76-51 in its last 127 in the black uniforms; Last worn at home: vs. UNLV (2-22-20)
Wearing White   S-1   62-12   Won 2   33-3 in last 36; Last wore on the road at Fresno State (2-20-21); Last neutral: vs. Southern California (11-26-21); 15-game win streak ended vs. Utah State (3-7-20)		ng) 0-2			
Wearing Retro White         3-1         Won 2         Wore vs. USD and vs. No. 2/3 Kansas in 2015-16; vs. Alabama State, Wyoming, Air Force in 2016-17; vs. Georgia and California, USU, CSU in 2017-18           Wearing Retro White Shorts         7-0         Won 7         Debuted vs. Colorado State (1-4-21)           Wearing Camouflage         Lost 1         SDSU lost to No. 9/9 Syracuse (11-11-12)           Wearing Pewter Gray         Won 2         Uniforms made its debut vs. USD (12-15-12); Also worn against UNLV (1-16-13), FS (2-9-13), BSU (3-13-13)           Wearing Turquoise         1-0         5-0         Won 8         Made its debut vs. Backersfield (11-20-14); Also vs. SD Christian (11-18-15), vs. Savannah St. (11-28-16), vs. McNeese (11-17-17), Jackson St. (11-27-18), Tennessee State (11-25-19), UC Irvine (11-27-20), UT Arlington (11-20-21)           On Tuesday         4-1         Won 3         Aztecs are 16-3 on Monday since the beginning of 2010-11. Last loss: vs. (1/1) Duke (11-19-18)           On Tuesday         2-0         18-5         Won 8         SDSU is 50-12 in its last 62 games played on Tuesday. Lost loss: at Utah State (2-26-19)           On Mednesday         1-0         19-5         Won 12         SDSU is 34-9 in last 43 and 64-17 in its last 81 games played on Wednesday           On Thursday         2-0         15-2         Won 1         Aztecs played just 39 Thursday games since the start of the 2010-11 season.           On Saturday         0-2         11-4					
Wearing Retro White Shorts		)-I			
Varing Comouflage   Lost 1   SDSU lost to No. 9/9 Syracuse (11-11-12)   Wearing Pewter Gray   Won 2   Uniforms made its debut vs. USD (12-15-12); Also worn against UNLV (1-16-13), FS (2-9-13), BSU (3-13-13)					
Wearing Pewter Gray   Won 2   Uniforms made its debut vs. USD (12-15-12); Also worn against UNLV (1-16-13), F5 (2-9-13), BSU (3-13-13)			7-0		
Wearing Turquoise 1-0 5-0 Won 8 Made its debut vs. Bakersfield (11-20-14); Also vs. SD Christian (11-18-15), vs. Savannah St. (11-28-16), vs. McNeese (11-17-17), Jackson St. (11-27-18),  Tennessee State (11-25-19), UC Irvine (11-27-20), UT Arlington (11-20-21)  On Monday 2-0 18-5 Won 8 SDSU is 50-12 in its last 62 games played on Tuesday. Last loss: vs. (1/1) Duke (11-19-18)  On Tuesday 0 1-0 19-5 Won 12 SDSU is 34-9 in last 43 and 64-17 in its last 81 games played on Wednesday On Thursday 2-0 15-2 Won 6 Aztecs played just 39 Thursday games since the start of the 2010-11 season.  On Friday 0-2 11-4 Lost 3 SDSU is 33-9 in its last 42 games played on the day On Saturday 0 1-1 29-16 Lost 1 SDSU is 83-40 in its last 123 games played on Saturday. Seven-game win streak snapped vs. UNLV (2-22-20)  On Sunday 6-1 Won 6 The Aztecs have played only 27 Sunday games since the beginning of the 2010-11 campaign (19-8)  In November 5-2 25-6 Won 1 SDSU is 59-15 in November since the beginning of the 2010-11 campaign In December 1-1 16-7 Won 1 The Aztecs are 60-16 in their last 76 games played in December. Last loss: at Michigan (12-4-21) In January 24-10 Won 4 SDSU is 51-18 in its last 69 games played during the month					
Tennessee State (11-25-19), UC Irvine (11-27-20), UT Arlington (11-20-21)  On Monday  4-1 Won 3 Aztecs are 16-3 on Monday since the beginning of 2010-11. Last loss: vs. (1/1) Duke (11-19-18)  On Tuesday  2-0 18-5 Won 8 SDSU is 50-12 in its last 62 games played on Tuesday. Last loss: at Utah State (2-26-19)  On Wednesday  1-0 19-5 Won 12 SDSU is 34-9 in last 43 and 64-17 in its last 81 games played on Wednesday  On Thursday  2-0 15-2 Won 6 Aztecs played just 39 Thursday games since the start of the 2010-11 season.  On Friday  0-2 11-4 Lost 3 SDSU is 33-9 in its last 42 games played on the day  On Saturday  1-1 29-16 Lost 1 SDSU is 83-40 in its last 123 games played on Saturday. Seven-game win streak snapped vs. UNLV (2-22-20)  On Sunday  6-1 Won 6 The Aztecs have played only 27 Sunday games since the beginning of the 2010-11 campaign (19-8)  In November  5-2 25-6 Won 1 SDSU is 59-15 in November since the beginning of the 2010-11 campaign  In December  1-1 16-7 Won 1 The Aztecs are 60-16 in their last 76 games played in December. Last loss: at Michigan (12-4-21)  In January  24-10 Won 4 SDSU is 51-18 in its last 69 games played during the month		1_0	5-0		
On Monday  4-1 Won 3 Aztecs are 16-3 on Monday since the beginning of 2010-11. Last loss: vs. (1/1) Duke (11-19-18)  On Tuesday  2-0 18-5 Won 8 SDSU is 50-12 in its last 62 games played on Tuesday. Last loss: at Uttoh State (2-26-19)  On Wednesday  1-0 19-5 Won 12 SDSU is 34-9 in last 43 and 64-17 in its last 81 games played on Wednesday  On Thursday  2-0 15-2 Won 6 Aztecs played just 39 Thursday games since the start of the 2010-11 season.  On Friday  0-2 11-4 Lost 3 SDSU is 33-9 in its last 42 games played on the day  On Saturday  1-1 29-16 Lost 1 SDSU is 83-40 in its last 123 games played on Saturday. Seven-game win streak snapped vs. UNIV (2-22-20)  On Sunday  6-1 Won 6 The Aztecs have played only 27 Sunday games since the beginning of the 2010-11 campaign (19-8)  In November  5-2 25-6 Won 1 SDSU is 59-15 in November since the beginning of the 2010-11 campaign  In December  1-1 16-7 Won 1 The Aztecs are 60-16 in their last 76 games played in December. Last loss: at Michigan (12-4-21)  In January  24-10 Won 4 SDSU is 51-18 in its last 69 games played during the month	wearing for quoise	1-0	J-0	WOILO	
On Tuesday 2-0 18-5 Won 8 SDSU is 50-12 in its last 62 games played on Tuesday. Last loss: at Utah State (2-26-19) On Wednesday 1-0 19-5 Won 12 SDSU is 34-9 in last 43 and 64-17 in its last 81 games played on Wednesday On Thursday 2-0 15-2 Won 6 Aztecs played just 39 Thursday games since the start of the 2010-11 season. On Friday 0-2 11-4 Lost 3 SDSU is 33-9 in its last 42 games played on the day On Saturday 1-1 29-16 Lost 1 SDSU is 83-40 in its last 123 games played on Saturday. Seven-game win streak snapped vs. UNIV (2-22-20) On Sunday 6-1 Won 6 The Aztecs have played only 27 Sunday games since the beginning of the 2010-11 campaign (19-8)  In November 5-2 25-6 Won 1 SDSU is 59-15 in November since the beginning of the 2010-11 campaign In December 1-1 16-7 Won 1 The Aztecs are 60-16 in their lost 76 games played in December. Lost loss: at Michigan (12-4-21) In January 24-10 Won 4 SDSU is 52-17 in last 69 and 68-21 in last 89 January games In February 24-5 Won 8 SDSU is 51-18 in its last 69 games played during the month					
On Tuesday 2-0 18-5 Won 8 SDSU is 50-12 in its last 62 games played on Tuesday. Last loss: at Utah State (2-26-19) On Wednesday 1-0 19-5 Won 12 SDSU is 34-9 in last 43 and 64-17 in its last 81 games played on Wednesday On Thursday 2-0 15-2 Won 6 Aztecs played just 39 Thursday games since the start of the 2010-11 season. On Friday 0-2 11-4 Lost 3 SDSU is 33-9 in its last 42 games played on the day On Saturday 1-1 29-16 Lost 1 SDSU is 83-40 in its last 123 games played on Saturday. Seven-game win streak snapped vs. UNIV (2-22-20) On Sunday 6-1 Won 6 The Aztecs have played only 27 Sunday games since the beginning of the 2010-11 campaign (19-8)  In November 5-2 25-6 Won 1 SDSU is 59-15 in November since the beginning of the 2010-11 campaign In December 1-1 16-7 Won 1 The Aztecs are 60-16 in their lost 76 games played in December. Lost loss: at Michigan (12-4-21) In January 24-10 Won 4 SDSU is 52-17 in last 69 and 68-21 in last 89 January games In February 24-5 Won 8 SDSU is 51-18 in its last 69 games played during the month	On Monday		4-1	Won 3	Aztecs are 16-3 on Monday since the beginning of 2010-11. Last loss: vs. (1/1) Duke (11-19-18)
On Wednesday  1-0 19-5 Won 12 SDSU is 34-9 in last 43 and 64-17 in its last 81 games played on Wednesday  On Thursday  2-0 15-2 Won 6 Aztecs played just 39 Thursday games since the start of the 2010-11 season.  On Friday  0-2 11-4 Lost 3 SDSU is 33-9 in its last 42 games played on the day  On Saturday  1-1 29-16 Lost 1 SDSU is 83-40 in its last 123 games played on Saturday. Seven-game win streak snapped vs. UNLV (2-22-20)  On Sunday  1-1 Won 6 The Aztecs have played only 27 Sunday games since the beginning of the 2010-11 campaign (19-8)  In November  5-2 25-6 Won 1 SDSU is 59-15 in November since the beginning of the 2010-11 campaign  In December  1-1 16-7 Won 1 The Aztecs are 60-16 in their last 76 games played in December. Last loss: at Michigan (12-4-21)  In January  24-10 Won 4 SDSU is 52-17 in last 69 and 68-21 in last 89 January games  In February  3-24-5 Won 8 SDSU is 51-18 in its last 69 games played during the month	On Tuesday	2-0			
On Thursday On Saturday On Saturday On Sunday	On Wednesday				
On Saturday  1-1 29-16 Lost 1 SDSU is 83-40 in its last 123 games played on Saturday. Seven-game win streak snapped vs. UNLV (2-22-20)  On Sunday  6-1 Won 6 The Aztecs have played only 27 Sunday games since the beginning of the 2010-11 campaign (19-8)  In November 5-2 25-6 Won 1 SDSU is 59-15 in November since the beginning of the 2010-11 campaign  In December 1-1 16-7 Won 1 The Aztecs are 60-16 in their last 76 games played in December. Last loss: at Michigan (12-4-21)  In January 24-10 Won 4 SDSU is 52-17 in last 69 and 68-21 in last 89 January games  In February  30-10 SDSU is 51-18 in its last 69 games played during the month	On Thursday	2-0		Won 6	
On Sunday  6-1 Won 6 The Azters have played only 27 Sunday games since the beginning of the 2010-11 campaign (19-8)  In November 5-2 25-6 Won 1 SDSU is 59-15 in November since the beginning of the 2010-11 campaign  In December 1-1 16-7 Won 1 The Azters are 60-16 in their last 76 games played in December. Last loss: at Michigan (12-4-21)  In January 24-10 Won 4 SDSU is 52-17 in last 69 and 68-21 in last 89 January games  In February 24-5 Won 8 SDSU is 51-18 in its last 69 games played during the month	On Friday				
In November 5-2 25-6 Won 1 SDSU is 59-15 in November since the beginning of the 2010-11 campaign In December 1-1 16-7 Won 1 The Aztecs are 60-16 in their last 76 games played in December. Last loss: at Michigan (12-4-21) In January 24-10 Won 4 SDSU is 52-17 in last 69 and 68-21 in last 89 January games In February 24-5 Won 8 SDSU is 51-18 in its last 69 games played during the month	On Saturday	1-1			
In December 1-1 16-7 Won 1 The Aztecs are 60-16 in their last 76 games played in December. Last loss: at Michigan (12-4-21) In January 24-10 Won 4 SDSU is 52-17 in last 69 and 68-21 in last 89 January games In February 24-5 Won 8 SDSU is 51-18 in its last 69 games played during the month	On Sunday		6-1	Won 6	The Aztecs have played only 27 Sunday games since the beginning of the 2010-11 campaign (19-8)
In December 1-1 16-7 Won 1 The Aztecs are 60-16 in their last 76 games played in December. Last loss: at Michigan (12-4-21) In January 24-10 Won 4 SDSU is 52-17 in last 69 and 68-21 in last 89 January games In February 24-5 Won 8 SDSU is 51-18 in its last 69 games played during the month			05 1		COCHE COLOR N. L. C. d. L. C. (d. 0010.1)
In January 24-10 Won 4 SDSU is 52-17 in last 69 and 68-21 in last 89 January games In February 24-5 Won 8 SDSU is 51-18 in its last 69 games played during the month					
In February 24-5 Won 8 SDSU is 51-18 in its last 69 games played during the month		1-1			
III MUICH 13-0 LUST I THE AZIECU LIE 37-Z3 III HIEH IUSI OZ MUICH GUIHES					
	III MULUI		13-0	LUSI I	THE ACTECS HE 37-23 III HIER IUSI OZ MULCI YUNES