SAN DIEGO STATE BASKETBALL

15 NCAA Tournament Appearances (8 times in last 12 years) • Record 14-Time Mountain West Conference Champion

Contacts: Mike May, Senior Associate AD of Communications and Media Relations (e-mail: mmay@sdsu.edu) • Richard Stern, Assistant Media Relations Director (e-mail: rstern@sdsu.edu)

LIVE COVERAGE

TV/Stream: ESPN2

Roxy Bernstein (play-by-play) Corey Williams (commentary) Dave Feldman (producer)



Aztec Radio Network: 101.5 KGB / XTRA 1360

(pregame starts at 8:30 p.m. PT on XTRA)
Ted Leitner (play-by-play)
Jon Schaeffer (pre. half. post)



101KGB

Live Stats: GoAztecs.com

SCHEDULE / RESULTS

Record: 3-1 | Home: 3-0, Away: 0-1, Neutral: 0-0 MW Record: 0-0 | Home: 0-0, Away: 0-0

IATAA I	vecoi a	0-0	nome. 0-0, Away. 0-0	
<u>Date</u>	SDSU	Орр.	Opponent (TV/Stream)	Time/Results
<u>N.9</u>	rv/		UC RIVERSIDE (YurView)	W, 66-53
<u>N.12</u>	_rv/	rv/	at Brigham Young (BYUtv)	L, 66-60
<u>N.18</u>			ARIZONA STATE (CBSSN)	W, 65-63
			UT ARLINGTON (YurView)	
N.25			^vs. Georgetown (ESPN2)	9 p.m. PT
N.26			vs. USC/Saint Joseph's (ESPN Netv	works) TBA
<u>N.30</u>			LONG BEACH STATE (Stadium)	7 p.m. PT
D.4			at Michigan (CBS)	1 p.m. ET
D.8			CAL STATE FULLERTON (YurView)	7 p.m. PT
<u>D.17</u>			#vs. Saint Mary's (FloSports)	8 p.m. MT
D.22			UC SAN DIEGO (Stadium)	6 p.m. PT
D.28			SAN DIEGO CHRISTIAN (YurView)	<u>6 p.m. PT</u>
<u>J.1</u>			*at UNLV (CBS) *FRESNO STATE (FS1)	1 p.m. PT
J.5			*FRESNO STATE (FS1)	7:30 p.m. PT
J.8			*NEVADA (CBS)	1 p.m. PT
<u>J.12</u>			*at Wyoming (CBSSN)	
<u>J.15</u>			*at New Mexico (CBSSN)	
<u>J.18</u>			*UNLV (CBSSN)	
J.22			*BOISE STATE (CBSSN)	
J.26			*at Utah State (FS1)	9 p.m. MT
<u>J.31</u>			*NEW MEXICO (FS1)	
<u>F.4</u>			*at Colorado State (FS1)	
<u>F.9</u>			*at San Jose State (CBSSN)	8 p.m. PT
F.12			*AIR FORCE (CBSSN)	5 p.m. PT
F.15			*UTAH STATE (CBSSN)	
F.19			*at Fresno State (CBSSN)	
F.22			*at Boise State (CBSSN)	
F.25			*SAN JOSE STATE (FS1)	
M.1			*COLORADO STATE (CBSSN)	7:30 p.m. PT
M.5			*at Nevada (CBSSN)	
M.9			+MWT First Round (MWN)	
M.10			+MWT Quarterfinal (CBSSN)	
M.11			+MWT Semifinal (CBSSN)	
M.12			+MWT Championship (CBS)	
A Daves	W J	I /A	nahoim Calif)	

^ - Paycom Wooden Legacy (Anaheim, Calif.). # - Jerry Colangelo Classic (Phoenix, Ariz.).

* - Mountain West Game. + - MW Tournament (Thomas & Mack Center, Las Vegas Nev.)

GAME 5 | PAYCOM WOODEN LEGACY - SEMIFINAL

SAN DIEGO STATE AZTECS (3-1) vs. GEORGETOWN HOYAS (2-1)

Thur., Nov. 25 • 9:05 p.m. PT (tip) • Anaheim Arena • Anaheim, Calif.



SAN DIEGO STATE

Head Coach: Brian Dutcher Career Record: 99-32 (5th Season) Record at San Diego State: Same Record vs. GU: 0-0



GEORGETOWN

Head Coach: Patrick Ewing Career Record: 64-60 (5th season) Record at Georgetown: Same Record vs. SDSU: 0-0

OFF THE TOP (through games of Monday, Nov. 22)

- San Diego State, the two-time outright defending Mountain West Conference regular season champions, takes aim at another exempt championship when the Aztecs open play against Georgetown on Thanksgiving evening in Anaheim, Calif.
- Against the Hoyas, fourth-year head coach Brian Dutcher looks to secure his 100th career victory as head coach, in his 132nd game. The national coach of the year is looking to become the fastest Aztec coach to 100 victories (by comparison, Steve Fisher owned a 100-105 record at the time of his 100th victory on The Mesa).
- Since the 2014 campaign, San Diego State has claimed three exempt event championships the 2013 DirecTV Wooden Legacy, the 2016 Hawaii Airlines Diamond Head Classic and the 2019 Continental Tire Las Vegas Invitational.
- San Diego State and Georgetown are meeting for just the second time in school history. The 20th-ranked and NCAA finalist Hoyas defeated the Aztecs, 71-53, on Dec. 5, 1981 in Washington D.C. Michael Cage, a sophomore at the time, had nine points and 12 rebounds for SDSU.
- San Diego State has won five consecutive games against teams that have called
 the Big East home at the time of the game. Two of those five victories during the
 streak came against AP Top 25 teams. Also, of note, this is the eight straight time
 that a San Diego State-Big East Conference member matchup has occurred on a
 neutral floor.
- San Diego State's five-game win streak against the Big East is the second-longest active streak nationally (Michigan State, 6). See upper right box
- San Diego State has been one of the best neutral site teams nationally. Since the
- start of the 2019-20 campaign, among teams that have played at least 10 neutral site games, San Diego State's 9-2 record (81.8 percent) is tied for the fifth best mark in the country. See chart below
- Last time out, San Diego State put together another strong defensive effort, limiting UT Arlington to 38.5 percent field goal shooting en route to a workmanlike 68-62 victory on Saturday night at Viejas Arena. The Aztecs are 43-2 the last 45 times it has held the opposition to 40 percent or less from the field.
- San Diego State made 30 free throws, its highest total since the Aztecs made 31 against Wyoming on March 1, 2006. SDSU is now 35-1
 the last 36 times it has attempted more free throws than its opponent.
- The Aztecs made 30-of-34 free throw attempts (88.2 percent). That is the highest free throw percentage for San Diego State in a game with at least 30 free throw attempts in at least the last 26 seasons.
- Senior guard Matt Bradley scored a team-high 15 points, making all seven of his free throw attempts, and added six rebounds and
 three assists. This marked the 41st time in his career that he has been perfect from the free throw line in a game. He has now reached

CAREER BLOCKS

Nathan Mensah enters his senior sesaon as as one of just 10 Aztec players with 100 career blocked shots.

Rk.	Player, Seasons	GP	Blks
1.	Skyler Spencer, 13-14-15-16	144	303
2.	Leonard Allen, 82-83-84-85	116	214
3.	Malcolm Thomas, 10-11	71	127
4.	Michael Cage, 81-82-83-84	112	118
5.	Joe McNaull, 91-92-93	86	114
6.	Malik Pope, 15-16-17-18	125	113
7.	Nathan Mensah, 19-20-21-22	79	107
8.	Aerick Sanders, 01-02-03-04	109	105
9.	Billy White, 08-09-10-11	134	102
10.	Marcelo Correa, 97-98-99-00-01	112	100

BEST OF THE BEST

Below is a look at the best record since the start of the 2019-20 campaign.

Rk.	Team	W	L	Pct.
1.	Gonzaga	67	3	.957
2.	Baylor	58	6	.906
3.	San Diego State	56	8	.875
4.	Stephen F. Austin	47	9	.839
5.	Houston	55	12	.821
6.	Kansas	52	12	.813
7.	Belmont	55	13	.809
8.	Liberty	54	13	.806
9.	Florida State	48	13	.787
10.	Winthrop	49	15	.766

LONGEST ACTIVE WIN STRK. V. BIG EAST

San Diego State's five-game win streak against Big East opponents is the second-longest active streak nationally. Below is a look at the top five active streaks.

Rk.	Team	No.	Date Started
_1.	Michigan State	6	N.28.14
2.	San Diego State	5	N.29.13
	Indiana	5	N.14.18
4.	Georgetown	4	M.10.21

BIG EAST CHAMPS

San Diego State has won its last five games against teams that called the Big Easst Conference home at the time of the game. Below is a look at recent Aztec matchups with the conference.

Date	Upponent	Kesult
N.29.13	vs. (20) Creighton	W, 86-80
D.1.13	vs. (25) Marquette	W, 67-59
M.20.15	vs. Saint John's	W, 76-64
N.20.18	vs. Xavier	W, 79-74
N.28.19	vs. Creighton	W, 83-52

BEST NEUTRAL REC.

Below is a look at the best neutral site record in the nation since the start of the 2019-20 campaign (minimum 10 games played).

Rk.Te	eam	W	L	Pct.
1.	Houston	12	1	.923
2.	St. Bonaventure	10	1	.909
3.	Gonzaga	17	2	.895
4.	Baylor	13	2	.867
5.	San Diego State	9	2	.818
	Oregon State	9	2	.818
7.	Florida State	8	2	.800
8.	six tied at			.750

San Diego State Aztecs: 2021-22 Record: 3-1 (H: 3-0; A: 0-1; N: 0-0) 0-0 MW 14-Time MW Champions, 13 Postseason Berths in Last 15 Years Keshad Johnson 2021-22 2020-21 Forward, 6-7, 210, Jr.-2L

- SDSU has won at least 19 games in 16 straight seasons SDSU has advanced to the postseason in 13 of the last 15 seasons in which a champions was crowned (2006 NCAA, 2007-09 NIT, 2010-15 NCAA, 2016 NIT, 2018 NCAA, 2021 NCAA).
- SDSU has won 54 of last 57 gms. when leading at the half.
- SDSU has won its last 55 of 57 when having a higher FG pct. SDSU is 9th nationally in winning percentage (.757) since the

2-2

783

beginning of the 2010-11 season.

- Since its founding in 1999, no men's basketball program has won more Mountain West championships (regular-season and tournament) than San Diego State's 14.
- Since 2006, SDSU's 12 appearances in its conference championship game are the second most in Division I.
- SDSU's 17 MW wins in 2019-20 are the most in MW history.

Has started the first four games of the season, his first starts after 42 games coming of PPG 3FG **RPG** APG FG FT the bench... In last 12 gms. of 2020-21, had CH 15 pts. vs. Wyo. (1-30-21) and CH 13 4.5 1.3 9-18 0-4 7-11 rebs. vs. SJSU (2-8-21)... Attempted a FT in 17 of the last 20 gms... 84 rebounds in last 4.0 3.6 0.5 .452 .333 .550 Career Highs: Pts: 15, vs. Wyoming (1-30-21) | Rebs: 13, vs. 20 gms. (4.2 rpg)... Played in 46 career gms. (40-6)... Played 9+ minutes in the final 15 Oakland, Calif. (San Leandro HS) gms last year... Only scholarship member of the 2019 class... A four-star prospect by ESPN. San Jose State (2-8-21) | Asts: 3, 2x last vs. UT Arlington (11-20-21)

RPG Adam Seiko 2021-22 3.3 2.3 0.5 4-17 3-14 (SAY-coe) 2020-21 14 379 42 20 347 Guard, 6-3, 210 Sr.-3L Career Highs: Pts: 14, at Air Force (1-22-21) | Rebs: 5, 3x Boston, Mass. (Sierra Canyon HS (Calif.)) last vs. Boise State (2-25-21) | Asts: 5, 2x last vs. SJSU (2-8-21)

Competed for the Ugandan NT in AfroBasket 2021 this summer & avg 13.0 pts, 3.4 rebs, 2.5 assts.... 27 trevs in his last 23 RS ams... 17 career ams. w/multiple trevs (15-2)... 113 pts in 20-21 are a single season career high... Made a CH six FTs in comeback win vs. Pepperdine (12-6-20)... Only 50 TOs in 1,379 career mins. (1 TO every 27.6 minutes)... 77.1 pct. of career FGs are threes (64-of-83)... Has a career 1.53:1 A/TO ratio.

Matt Bradley Guard, 6-4, 220, Sr.-TR

PPG RPG ΔPG FG 2021-22 409 2-11 769 145 48 1.8 2020-21 18.0 4.6 1.7 .455 .364 .821 Career Highs: Pts: 29, vs. Colorado (2-13-21) | Rebs: 10 3x, last at Ariz. St. (1-28-21) | Asts: 6, 3x, vs. Stanford (3-10-21)

On Wooden, Naismith & Jerry West Award Watch Lists... MW Preseason Newcomer of the Year... Scored in double figures in 24 of his last 26 games... 1,347 pts. in 89 career gms (1-of 12 players nationally to score at least 1,290 pts in the previous 3 yrs)... In 2020-21, was 1-of-5 plrs in DI to avg 18.0 ppg, while shooting at least .455 overall, .364 from distance, a minimum of .821 from the line, and grabbing 4.6 rebounds per game.

Guard, 6-3, 180, Sr.-2L Bryan, Texas (Consolidated HS /Navarro College)

Trey Pulliam (pull-EE-um)

San Bernardino, Calif. (Wasatch Academy/Cal)

RPG APG FG 3FG PPG 2021-22 10.5 3.5 2.8 .366 4-12 8-11 2020-21 7.3 30 27 411 271 667 Career Highs: Pts: 18, 3x, vs. Boise State (2-25-21) | Rebs: 6 vs. Arizona State (11-18-21) | Asts: 8, at UNLV (3-3-21)

2020-21 HM All-MW... Has a major college record of 56-8 in his two+ years as an Aztec. Has 9 double-digit scoring efforts in last 15 games after posting 2 in his first 49 games. Last 15 gms.: 10.4 ppg, 3.1 rpg, 3.8 apg, 1.7 spg... Hit GW runner as time expired to lift SDSU past Nev (1-9-21)... First SDSU GW shot at the buzzer since Jamaal Franklin (3-8-12)... Had B-2-B 10+ pt games to start the season, the 3rd time in his career.

Lamont Butler

Guard, 6-2, 200, So.-1L Moreno Valley, Calif. (Riverside Poly HS) 2021-22 8.0 2.3 1.8 9-23 3-9 11-16 2020-21 4.3 1.7 1.5 .290 .667 .396 Career Highs: Pts: 14, vs. Arizona State (11-18-21) | Rebs: 5 2x, last vs. San Jose State (2-10-21) | Asts: 6, vs. Wyoming (1-28-21)

CH 14 points vs. Arizona State (11-18-21)... No double-digit scoring gms. in first 12 gms; 5 in last 17 (6.5 ppg) last season... 37 assists in last 17 gms... Scored in 19 of last 20 gms... Scored 13 points, CH five steals and played 25 minutes in game at USU (1-16-21)... Only SDSU player in the last 25 seasons to post a 13-5 game off the bench... Only Frosh from last year's team to appear in every game of his career (32 in total).

Keith Dinwiddie Jr.

Guard. 6-0. 185. So.-SQ Los Angeles, Calif. (Fairfax Senior HS)

RPG APG FG 2021-22 በ 3 20 0.5 3_9 2-6 2020-21 5.1 0.3 0.4 .448 .455 Career Highs: Pts: 13, at Air Force (1-22-21) | Rebs: last at Air Force (1-22-21) | Asts: 2, at Air Force (1-22-21)

Among all DI players, his 30.7 pts./40 min. was 5th (min. 40 mins.) in 2020-21... Has 44 points in 77 mins... Has a three in 8-of-11 appearances & multiple threes in 5 of those 8... A class of 2020's top-50 shooting guards nationally (#47) by Rivals.com... As a senior earned co-POY for both the All-City Open Division & All-CIF LA City Section... As a junior, led team to LA City Section Open Div. title, the #5 state & #22 national ranking.

Demarshay Johnson Jr.

Forward, 6-9, 210, Fr.-HL Richmond, Calif. (Salesian College Prep)

3FG **RPG** APG 2021-22 Career Highs: Pts: - | Rebs: - | Asts:

A three-star recruit according to Rivals and 247Sports, who also had him rated as the No. 27 center in the nation... Went 101-12 in high school, including a 37-0 mark in Tri-County Athletic League (TCAL) play... Won three TCAL championships and back-to-back (2017-18 & 2018-19) CIF North Coast Section Division III titles... As a sophomore earned honorable mention All-TCAL distinction as Salesian went 31-1, including 10-0 in league play. Had 13 pts. in last 6 gms of 2021-22 ... Scored his first career points on a dunk and

Cade Alger

(AL-jer like Alger Hiss) Forward, 6-9, 190, So-SQ Ripon, Calif. (Ripon Christian HS/Seattle U)

RPG APG 3FG FG 2021-22 2020-21 .833 .000 .600 0.3 0.0 16 Career Highs: Pts: 6, vs. Wyoming (1-30-21) | Rebs: 2, at Air Force (1-24-21) | Asts:

subsequent free throw at Air Force (1-22-21)... Non-scholarship forward who spent 2019-20 as a redshirt at Seattle U... As a sr. avgd. 18.0 pts, 13.2 rebs & 3.0 assists & finished with more than 1,000-career points... Named a first-team Front Row Preps All-Region and CalHiSports.com All-State performer as well as D5 Scholar AoY following sr. campaign.

Chad Baker-Mazara

Guard. 6-7. 190. So.-TR Santo Domingo, D.R. (SPIRE Academy/Duquesne)

APG FG 3FG FT **PPG** RPG 2021-22 8-9 3.5 2.3 0.3 3-16 0-5 2020-21 9.5 2.9 .438 .417 .813 1.1 Career Highs: Pts: 23, at Fordham (1-27-21) | Rebs: 6, 2x, last vs. UC Riverside (11-9-21) | Asts: 2, vs. Rhode Island (2-27-21)

Matched CH w/6 rebs vs. UCR (11-9-21)... Last season was 1-of-15 players nationally to avg. 15.6 pts, 4.7 rebs, 1.9 assists, 1.6 steals and 1.4 blocks per 40 minutes played, 1-of-4 to return this season and the only underclassman... 1-of-2 plrs in the nation last year to go at least 5-of-5 from distance, dish out at least five assists and nab at least three steals in a game (vs. Rhode Island - 1-20-21)... When he scores at least 15 points, his team is 4-0.

Tahirou Diabate

(tuh-HERO dee-ah-BOT-aye) Forward, 6-9, 225, Sr.-TR Bamako, Mali (Teikyo Nagaoka HS/Portland)

2021-22 0.7 1.7 0.0 0-4 0-1 2-4 9.6 5.1 0.4 .551 .667 Career Highs: Pts: 29, at Pepperdine (1-25-20) | Rebs: 11 vs. Santa Clara (2-15-18) | Asts: 2, 2x, last vs. Pacific (1-16-20)

FG 3FG FT

RPG ΔPG

PPG

Has appeared in the scoring column in 90-of-96 career games and 69 of the last 71 games in which he's played... 1-of-20 active players who in a min. of 96 games has shot 54.5 percent and grabbed at least 385 rebs... His 55.1 career FG% is the second highest on the team among players who have multiple DI seasons... Did not compete in 2020-21 after opting out of the season.

Joshua Tomaić

(toe-MY-itch) Forward, 6-9, 230, Sr.-1L Lanzarote, Spain (Canarias Academy/Maryland)

2021-22 4.0 2.3 0.3 4-8 2-5 6-8 2020-21 0.6 505 217 694 4.6 3.3 Career Highs: Pts: 12, vs. San Jose State (2-8-21) | Rebs: 8 vs. Catholic Univ. (12-12-17) | Asts: 3, vs. UC Irvine (11-27-20)

APG

9 pts., 4 rebs. vs. UTA (Sat.)... Last 14 gms. of 2020-21: 5.1 ppg, 26-of-45 FGs (57.7 pct.)... Had more points last season (128) than the three previous combined (83)... Had more rebs. last season (93), than last three season combined (71)... Had 17 assists last season (had zero in 71 minutes in 2019-20)... Career 54.5 pct. FG shooter... Has played in 34 straight gms. (32 for SDSU), after playing in 60 of his first 95 gms. at Maryland.

Nathan Mensah (MEN-suh) Forward, 6-10, 230, Sr.-3L Labadi, Accra, Ghana (Findlay Prep (Nev.))

2021-22 1-1 12-23 11.3 7.8 1.0 16-24 2020-21 8.1 6.1 0.6 .579 .000 .600 Career Highs: Pts: 18, 2x, last at Brigham Young (11-9-21) Rebs: 15, at Arizona St. (12-10-20) | Asts: 4, vs. San Jose St. (3-2-19)

APG

Has a block in CH tying 11 strt. gms (16 total)... No. 7 on SDSU career blocks list (107)... Has 37 points in his last three gms. (12.3 ppg)... 21 FTA in last 3 games (highest 3-gm. total of 79-gm. career)... 2020-21 HM All-MW & All-Defensive Team... Recorded 5th double-double with CH 18 pts., 13 rebs. & CH 6 blks. vs. SMC (12-22-20)... Only SDSU player in last 25 seasons to have a game with 18-13-6 in those categories.

Aguek Arop

Forward, 6-6, 220, Sr.-31 (ah-GWUK ah-ROPE) Omaha, Neb. (Omaha South HS)

2021-22 2.0 2.5 0.5 .667 0-1 2020-21 4.2 2.3 0.7 485 .154 Career Highs: Pts: 14, at Air Force (1-22-21) | Rebs: 7, vs. UC Irvine (11-27-20) | Asts: 3, 4x, last vs. Pepperdine (12-6-20)

Played at BYU, vs. ASU... Last 15 gms. played: 57 pts. (3.8 ppg), 24-37 (64.9 pct.) FGs, 3 blocks in 160 mins.... Has 89 points in his last 22 gms played... Last season, averaged 12.0 pts. and 6.6 rebs. per 40 minutes played... 59-of-100 rebs since 2019-20 are on off. glass. Avg. 4.3 offensive rebounds per 40 minutes last season... Multiple offensive rebounds in 11 of the last 22 games he has played... Has a 7-foot wingspan... Good mid-range game.

► Only first year coach in the country to guide his team to the NCAA Tournament in 2017-18 season

3FG

FG

- ► At least 21 victories in each of his first 4 seasons as HC. A member of all of SDSU's record 14 MW championships.
 Helped Michigan to 3 NCAA national championship game
- appearances including the program's first national title in 1989. ► His teams are 83-6 when owning a higher FG pct.
- ► His teams are 66-5 when the opponent shoots 40 pct. or less from the floor.
- ► His teams are 57-8 at home & 30-3 in its last 33 hm games.

5th year Head Coach / 99-32

23rd season at SDSU / 33rd seasons overall

RED indicates probable starter, BLACK indicates reserve, GOLD indicates player is injured and is not expected to play. Shooting percentages are calculated once 25 attempts are made in a category.

SCHE	DULE/RESULTS		
Date	Opponent (Television/Stre	ım)	Note
<u>N.3</u>	ST. KATHERINE (exhibition)	W, 65-44	» SDSU is 3-0 vs. the Firebirds and have won 28 consecutive exhibition contest
N.9	UC RIVERSIDE (YurView)	W, 66-53	» San Diego State is 12-0 all-time; 8-0 in four matchups in Viejas and have an average margin of victory of 21.3 points in those games
N.12	at Brigham Young (BYUtv)	L, 66-60	» The Aztecs defeated the Cougars 76-71 in its previous game in Provo (11/9/19), but after this loss are just 4-30 all time at BYU
<u>N.18</u>	ARIZONA STATE (CBSSN)	W, 65-63	» ASU leads the series 18-12, incl. 2-1 in the last thre3e in Viejas; the Aztecs won at ASU last season (80-68) when the Sun Devils were ranked No. 23
N.20	UT ARLINGTON (YurView)	W, 68-62	» This was the first meeting between these programs; SDSU is 3-3 at home against Sun Belt Conference teams
N.25	^vs. Georgetown (ESPN2)	9 p.m. PT	» The Hoyas won the only meeting, a 71-53 victory in Washington D.C. during the 1981-82 season
N.26	^vs. USC/Saint Joseph's (ESPN2/ES	PNU) TBA	» USC leads the series 10-3, but SDSU has taken the last two meeting (in the 2011-12 & 2012-13 seasons); SDSU & Saint Joseph's have never met
N.30	LONG BEACH STATE (Stadium)	7 p.m. PT	» The Aztecs have won 14 of the last 15 matchups, including the last six straight; Overall SDSU has a 38-22 advantage in the all-time series
D.4	at Michigan (CBS)	1 p.m. ET	» The Aztecs have won 6 of the 11 all-time meetings, but are 1-2 on a neutral court, including a 74-49 win at Cal Poly in 2020-21 season
D.8	CAL STATE FULLERTON (YurView)	7 p.m. PT	» San Diego State are 21-10 all-time against CS Fullerton; On its home floor SDSU is 12-4 against the Titans
D.17	#vs. Saint Mary's (FloSports)	8 p.m. MT	» The Aztecs have won 6 of the 11 all-time meetings, but are 1-2 on a neutral court, including a 74-49 win at Cal Poly in 2020-21 season
D.22	UC SAN DIEGO (Stadium)	6 p.m. PT	» SDSU leads 11-0 in the all-time series (all games played on the Aztecs home court); This will be the first meeting as Division I opponents
D.28	SAN DIEGO CHRISTIAN (YurView)	6 p.m. PT	» Aztecs are 9-0 vs. San Diego Christian; SDSU has outscored SDCC 762-to-448 in the series, an average of 84.6-to-54.2 points per game.
<u>J.1</u>	*at UNLV (CBS)	1 p.m. PT	» Aztecs are 17-2 in last 19 vs. UNLV (any location); SDSU 11-1 in its last 12 games vs. UNLV at Thomas & Mack Center
<u>J.5</u>	*FRESNO STATE (FS1)	7:30 p.m. PT	» San Diego State snapped a three game slide at home to Fresno State in 2019-20, but is 7-3 in last 10 contests vs. the Bulldogs at Viejas
J.8	*NEVADA (CBS)	1 p.m. PT	» SDSU is 9-0 vs. Nevada at home in the MW era, including last year's series sweep, and is 11-1 all-time at home vs. the Wolf Pack
<u>J.12</u>	*at Wyoming (CBSSN)	8 p.m. MT	» Will be the Aztecs' second game in Laramie since Dec. 27, 2017; 9-1 in last ten games vs. Cowboys regardless of location
<u>J.15</u>	*at New Mexico (CBSSN)	7 p.m. MT	» The 28-point win (85-57 on 1-29-20) in its last game at New Mexico is SDSU's largest in The Pit in 42 all-time games (12-30 record at UNM)
<u>J.18</u>	*UNLV (CBSSN)	6 p.m. PT	» SDSU had gone 342 days without a loss & had a 26-game win streak snapped the last time UNLV was in Viejas (2-22-20). SDSU is 6-1 in the last 7 in VA
J.22	*BOISE STATE (CBSSN)	6:30 p.m. PT	» San Diego State is 7-2 all-time at home against the Broncos & has won the last five in a row at Viejas Arena
J.26	*at Utah State (FS1)	9 p.m. MT	» SDSU is 4-3 at USU in the MW era & last season handed SDSU back-to-back losses for the first time in 48 games (March 6 & 9, 2019)
J.31	*NEW MEXICO (FS1)	7 p.m. PT	» The Aztecs 25.5 average margin of victory in 2019-20 is largest by any UNM opponent in at least 25 years; 6-1 in last seven vs. UNM at home
F.4	*at Colorado State (FS1)	7 p.m. MT	» SDSU is 11-4 in its last 15 at CSU. The last two times CSU lost by double digits in Moby Arena, it has been at the hands of the Aztecs
F.9	*at San Jose State (CBSSN)	8 p.m. PT	» San Diego State's first game in San Jose since 2-2-19; Aztecs are 12-1 in the last 13 vs. SJSU including 5-1 on the Spartans court
F.12	*AIR FORCE (CBSSN)	5 p.m. PT	» SDSU is 33-6 vs. Air Force in games played in San Diego; Aztecs are 14-0 in Viejas against the Falcons since the 2005 season
F.15	*UTAH STATE (CBSSN)	7 p.m. PT	» Aztecs overcame 10-pt. 2nd half deficit on 2-1-20; SDSU is 7-0 vs. Utah State at home since Aggies joined the league in '13-14
F.19	*at Fresno State (CBSSN)	7 p.m. PT	» Dating back to 1941, SDSU is 24-33 in Fresno, but in the 12 games since the Save Mart Center opened the Aztecs are 8-4
F.22	*at Boise State (CBSSN)	8 p.m. MT	» SDSU broke a three-game winless streak in Boise on 2-16-20, its last trip to at ExtraMile Arena, and is 4-5 all-time in Boise
F.25	*SAN JOSE STATE (FS1)	8 p.m. PT	» The Aztecs are 30-8 all-time vs. SJSU at home and 12-1 in their last 13, including nine in a row
M.1	*COLORADO STATE (CBSSN)	7:30 p.m. PT	» SDSU has won six of the last seven meetings; 18-4 vs. Colorado State all-time in Viejas Arena
M.5	*at Nevada (CBSSN)	7:30 p.m. PT	» In its last appearance in Reno (W, 83-76 on 2-29-20), SDSU snapped UNR's 20-game home MW winning streak; Aztecs are 6-5 all-time in Reno
	in West Championship (Thom	•	
M.9			their seventh Mountain West tournament championship.
M 10			: 2002 2004 2010 2011 2019 J 2021

- M.10 Quarterfinal (CBSSN) San Diego State has won tourney titles in 2002, 2006, 2010, 2011, 2018, and 2021.
- M.11 Semifinal (CBSSN) » SDSU is 37-16 all-time at the MW Championship, representing the best overall record in league history.
- M.12 Championship (CBS)» San Diego State has won a Mountain West-high 14 conference crowns (regular season, tournament).
- ^ Payom Wooden Legacy, Anaheim Arena, Anaheim, Calif.; # Jerry Colangelo Classic, Footprint Center, Phoenix, Ariz.; * Mountain West game. All times are local to the site. Games and times are subject to change.

double figures in three of SDSU's four games this season.

- Senior guard Trey Pulliam scored 11 points, reaching double figures for the third time this season and 11th time in his career (San Diego State is 10-1 in those games).
- Sophomore guard Lamont Butler had a stat stuffer game, posting nine points, four rebounds, three assists and three steals.
- Senior forward Nathan Mensah had nine points, four rebounds and three blocked shots in the victory. Mensah has posted at least eight
 points in all four games this season and tied a career-high by extending his games with at least one blocked shot to 11. Mensah has 107 career
 blocked shots and moved into seventh place on the school's all-time list.
- Brian Dutcher is in his fifth season as San Diego State's head coach and his 23rd season on the Aztec sidelines. In his four plus seasons as
 head coach, he has led the Aztecs to four conference titles, a 99-32 overall record and has already been named the national coach of the year
 and twice named Mountain West Conference Coach of the Year.

ROAD (AND NEUTRAL) WARRIORS

With San Diego State playing its second and third road/neutral game of the season in the Paycom Wooden Legacy, here are some road and neutral site facts about SDSU:

- Since the start of the 2010-11 season, San Diego State's 128-70 (.646) record in road/neutral games is the eighth best in the nation.
- In 2019-20, the Aztecs' 16 road/neutral road wins were the most in the nation.
- In 2020-21 San Diego State was 4-1 in neutral site games and 10-3 in road & neutral site contests.

SWEET HOME CALIFORNIA

Beginning with the Arizona State game, the Aztecs will play eight of its next 10 contests in the state of California. Here is how important that is:

- Since the start of the 2010-11 season, San Diego State is 184-34 in games played in the state of California.
- Since the start of the 2010-11 season, San Diego State is 153-23 in games played in Viejas Arena.

MEDIA RELATIONS

MEDIA RELATIONS OFFICE

Fowler Athletics Center 5302 55th Street, Suite 3014 Son Diego, CA 92182 Office: 619.594.5547 Fox: 619.582.6541

MIKE MAY

Senior Associate A.D. of Communications and Media Relations

Coaching Staff Interviews E-Mail: mmay@sdsu.edu Office: 619.594.5547 Cell: 619.957.8372

RICHARD STERN

Assistant Media Relations Director

Student-Athlete Interviews E-Mail: rstern@sdsu.edu Office: 619.594.5548 Cell: 408.318.8111

SERIES VS. GEORGETOWN

Series: Georgetown leads, 1-0

Home: 0-0, Away: 0-1, Neutral: 0-0

Date	SD GU	Location		Score
D.5.81	20	Washington DC (d)	L	53-71

d - day game; The number below the team initial refers to the Associated Press ranking at the time of the game.

SERIES HISTORY VS. BIG EAST

vs. CURRENT MEMBERSHIP

vs. BE: 5-15 (H: 1-6, A: 0-8, N: 4-1) Streak: W5 (last: N.28.19 vs. Creighton)

	W	L
Butler		
Creighton	3	4
DePaul	0	2
Georgetown	0	1
Marquette	1	3
Providence	0	2
Seton Hall		
St. John's		
Villanova	0	3
Xavier	1	0
TOTAL	5	15

SAN DIEGO STATE IN THE WOODEN LEGACY

Record: 6-3

N.26.17

2013-14 Champions

2010 14 Champions						
2007-08 ·	<u>- (0-1)</u> **					
D.8.07	vs. Saint Mary's	L	64-69			
2008-09	- (0-1) **					
D.13.08	vs. Saint Mary's	L	64-67			
2012-13	- (1-0) +					
D.1.12	vs. (-/24) UCLA	W	78-69			
2013-14	- Champion (3-0) ^					
N.28.13	vs. College of Charleston	W	72-52			
N.29.13	vs. (12/18) Creighton	W	86-80			
D.1.13	vs. (25/-) Marquette	W	67-59			
2017-18 - (2-1) #						
N.23.17	vs. Sacramento State	W	89-52			
N.23.17	vs. Georgia	W	75-68			

** - Wooden Classic (Honda Center, Anaheim, Calif.)

vs. Washington State

- + Wooden Legacy ((Honda Center, Anaheim, Calif.)
- ^ DirecTV Wooden Legacy (Titan Gym, Fullerton, Calif.; Honda Center, Anaheim, Calif.)
- # Wooden Legacy (Titan Gym, Fullerton, Calif.)

CALIFORNIA DREAMIN' FOR SDSU...CALIFORNIA NIGHTMARE FOR IN-STATE OPPONENTS

- San Diego State opened the 2021-22 season defeating in-state foe in UC Riverside, 66-53 and could face Southern California on Friday.
- Since the start of the Coach Dutcher/Fisher era (1999-2000), the Aztecs are 117-33 (.780) against 24 of the other 25 current Division I schools in California (SDSU has not played Cal Baptist), and have a winning record against all but four of those 24 opponents.
- In the last 89 home games against those same 24 opponents, and also starting in 1999-2000, San Diego State is 78-11 (.876).
- In program history against the 24 schools, the Aztecs are 451-323 (.582) overall.

IT STARTS WITH DEFENSE

The Aztecs are known for defense. At the conclusion of last year's regular season...

- San Diego State ranked 8th in the nation in scoring defense (60.6 ppg) & held its opponent to 60 or fewer points 11 times.
- San Diego State was one of only eight teams in the nation that were limiting its opponents to 61.0 or fewer points per game.
- San Diego State's .387 field goal percentage defense was 7th in the nation & led the Mountain West.
- San Diego State was +3.9 in turnover margin which ranked No. 16 in the nation & led the Mountain West.
- San Diego State had 223 steals which ranked No. 14 in the nation & led the Mountain West.
- San Diego State ranked 12th in the nation in scoring margin at +13.5.

DUTCHER KEEPS THE BALL ROLLING ON

Brian Dutcher has been on The Mesa for 22 seasons, 18 of them as the top man on San Diego State Hall of Fame Head Coach Steve Fisher's bench. In that time he experienced 485 victories, 14 Mountain West titles and helped the Aztecs to 15 postseason tournaments, including 10 NCAA appearances and a pair of Sweet 16 berths (2011, 2014).

- Since his ascension to the top job prior to the 2017-18 season, he has captured four Mountain West crowns and guided his team to the championship game in the league tournament each year.
- In his inaugural campaign, in 2017-18, he was the only first-year Division I head coach to guide his team to the NCAA Tournament.
- He is the only head coach in program history to win at least 20 games in each of his first four seasons.
- His 96 wins in his first four seasons are a program record for victories in a coach's first four campaigns.
- His 99 wins to date are the most of any head coach who started at his current institution at the start of the 2017-18 season.

STREAKS ON THE LINE FOR THE AZTECS ON THURSDAY

When the Aztecs play Georgetown on Thursday here are the streaks that are on the line for SDSU:

- 5-game winning streak against Big East teams.
- 5-game streak in Thursday games.

LAST TIME OUT

San Diego State 68, UT Arlington 62

Nov. 20, 2021 | Steve Fisher Court at Viejas Arena | San Diego, Calif. | Attn: 11,709

SAN DIEGO -- Senior Matt Bradley had 15 points and six rebounds and senior Trey Pulliam added 11 points as San Diego State defeated UT Arlington, 68-62, at Viejas Arena on Saturday night.

"We did everything we had to do to try to get them ready to play tonight," Aztec head coach Brian Dutcher said. "It's the first time in a long time where we've actually played live (at shootaround), because I didn't think they were engaged enough and mentally ready to play and that's on me. That's my job as the head coach. One of my job's is to get them ready to play and the other is to put them in a position to win and I have to do a better job of both. I always say it's better to learn in a win rather than a defeat, and that's what we did. We have a lot of lessons to learn."

The Aztecs (3-1) connected on 30-of-34 free throw attempts in the contest. The 30 makes were the most since March 1, 2006 and the 88.2 percent from the line on at least 30 attempts was its highest in the last 26 seasons.

The Mavs (1-4) kept the game close throughout, with San Diego State never building an advantage greater than 10 points.

The game was tied at 46 with 8:38 to play, when the Aztecs went on a 9-0 run. Nathan Mensah and Bradley combined for three free throws and Lamont Butler followed with a three-pointer in transition and Bradley capped the run with a trey of his own.

"We've just got to pay respects to Texas Arlington," senior guard Matt Bradley said. "They came in here and really battled. It was a battle from the start to the end and, I think it took certain plays for us to wake up. They were crashing the glass hard, something we've been working on throughout the season. And I think we've just got to continue to keep our mental (state) right, and just get better every day."

For the fourth game this season, San Diego State held its opponent to under 70 points, and less than 40 percent shooting from the floor. The Aztecs are 65-5 in the Dutcher era (since the start of the 2017-18 season) when they limit the opponents to less than 40 percent shooting and are 31-8 when they hold an opponent to between 60-69 points.

THE NOTI

86-93

San Diego State is now 35-1 the last 36 times it has attempted more free throws than its opponent.

UP NEXT

San Diego State will open the Wooden Legacy with Georgetown in Angheim on Thanksgiving night.

PLAYER TIDBITS

Senior Guard Matt Bradley

Overall: 14.5 points, 4.8 rebounds, 1.8 assists, 40.9 FG%

Preseason Mountain West Newcomer of the Year

Two-time second-team All-Pac-12 (2019-20 & 2020-21)

- In 2020-21, was 1-of-5 players in Division I to average 18.0 points per game, while shooting at least .455 from the field, .364 from the bonus distance, a minimum of .821 from the line, and grabbing 4.6 rebounds per game.
- 1,292 pts. in 85 career games entering 2021-22 (1-of 12 players nationally to score at least 1,290 points in the last three seasons) & left
 Cal as the No. 21 career scorer.
- Among active Division I players, ranks No. 83 in points (1,350) & No. 48 in points per game (15.2).
- Included on the Wooden, Naismith & Jerry West Shooting Guard Award watch lists.

- Led the Aztecs w/23 points vs. UC Riverside (11/9) the most in an Aztec debut since Jerome Habel scored 23 points vs. California on Nov. 18, 2006.
- Hit the first 3-pointers of the season vs. UT Arlington (11/20); that halted a streak of three consecutive games without at least one made shot from the bonus distance, the longest of his career.

Senior Forward Nathan Mensah

Overall: 11.3 points, 7.8 rebounds, 1.8 blocks, 66.7 FG%

2020-21 Honorable Mention All-Mountain West (coaches & media)

2020-21 Mountain West All-Defensive Team

- Enters the Georgetown game with 107 career blocks (No. 7 on the program's career list).
- With 23 rebounds he will become the seventh player in the Dutcher/Fisher era (since the start of the 1999-00 season) to score 500 points, grab 500 rebounds and block 100 shots as an Aztec).
- Has at least one blocked shot in 10 straight games & 13 of his last 14 contests.
- Started the season 10-of-11 from the field.
- In 2020-21, was one of three players in Division I to record at least 18 points, 13 rebounds and 6 blocks in a game and among them had
 the best shooting .889 (8-of-9 FGs) & free throw percentage 1.000 (2-of-2).

Senior Guard Trey Pulliam

Overall: 10.5 points, 3.5 rebounds, 2.8 assists, 36.6 FG%

2020-21 Honorable Mention All-Mountain West (media)

- At the start of this season, among players who began their DI career in 2019-20 and are still competing, his 53 victories and .883 winning
 percentage (53-7) in his first two seasons rank 2nd in the NCAA and his 159 assists are tops among the group.
- Can play both point and shooting guard & scores from all three levels.
- For his career (64 games) has a 2.3:1 assist-to-turnover ratio.
- Has scored in double figures in seven of his last nine and eight of his last 13 games.
- Scored in double figures in back-to-back games to open the season. It was just the third time in his major college career that he has done it.
- Has played in every game of his major college career and has started in each of the last 32 games.
- In 2019-20 scored a career-high 18 points on 6-of-6 shooting from the floor at UNLV (1/26), becoming the fifth player in the Dutcher/ Fisher era, and first since Zylan Cheatham (vs. Savannah State, 11-28-16), to score at least 18 points without missed a shot from the field (previous four players: Cheatham, Aerick Sanders, Kyle Spain and Billy White).

Sophomore Guard Lamont Butler

Overall: 8.0 points, 2.3 rebounds, 1.8 assists, 1.8 steals, 39.1 FG%

- Is the only freshman to appear in all 28 games last year and earned his first two starts at Air Force (1/22 & 1/24).
- His 13 points at Utah State (1/16/21) are the most by a San Diego State true freshman since Matt Mitchell scored 17 points at Air Force on Feb. 21, 2018.
- Combine his 13 pts & 5 steals at Utah State (1/16/21) and he is just the third San Diego State true freshman to have at least that many
 points and steals in a game since the start of the 1996-97 season (Kyle Spain & Richie Williams in 2005-06).
- Is the first Aztec true freshman to start back-to-back games (1/22/21 & 1/24/21 vs. Air Froce) since Nathan Mensah on Match 15 & 16
 in the 2018-19 season and is just the third freshman in the last four seasons to start a game for SDSU (Matt Mitchell & Nathan Mensah).
- Is the only player to compile at least 13 points & 5 five rebounds off the bench (at Utah State on 1/16/21) for SDSU, regardless of
 class, in the last 25 years.
- Passed NBA Hall of Famer Reggie Miller as Riverside Poly High School's all-time leading scorer with more than 1,800-career points, shooting .432 (642-of-1,485) from the floor, with 559 assists and 271 steals.

Junior Forward Keshad Johnson

Overall: 6.3 points, 4.5 rebounds, 1.3 assists, 50.0 FG%

- In his last 12 games he has shot 18-of-38 (.474) FG, 14-of-21 (.667) FT and averaged 3.2 rebs in 15.3 mins. per outing.
- In 18 games as a freshman, played double digit minutes three times. In the last two seasons (28 games), has done it 22 times, including
 in 17 of the last 19 games.
- Has broken into the starting line up this year with a starting nod in each of the team's first four contests.
- Has a block in each of the last two games and 6 in the last 13 games.
- Per 40 minutes played for his career, is averaging 12.4 points, 10.5 rebounds, 2.0 assists & 1.3 blocks.

AZTECS INK TWO 4-STAR PROSPECTS

SAN DIEGO — One of the most exciting days of the year is National Signing Day and fans of San Diego State men's basketball have a lot to be excited about. The Aztecs have inked a pair of 4-start recruits in Elijah Saunders and Miles Byrd. Head men's basketball coach Brian Dutcher made the announcement on Wednesday afternoon.

Saunders is a 6-8, 220 pound forward who will graduate from Sunnyslope High School in Phoenix, Ariz., this year. He is a 4-star recruit, nationally ranked No. 115 at his position and No. 23 at power forward and No. 8 in Arizona according to 247Sports, who has a big body and is equally comfortable down on the block as well as beyond the 3-point line. Saunders can run the floor, has a quick release, and scores with his back to the basket as well as off the bounce. He has shown the ability to attack closeouts, handle the ball, & finish thru contact.

As a junior, the No. 145 ranked recruit in the nation, according to Rivals, averaged 15.7 points, 6.5 rebounds, and 2.0 assists in 22 games according to Maxpreps. Sunnyslope finished the season on an 11-game winning streak and were 21-1 overall on its way to the 2021 Arizona Interscholastic Association (AIA) Conference 6A Boys Basketball State Championship and were ranked No. 4 in the state. Saunders was named to The Arizona Republic All-Arizona team.

In 2019-20, Saunders sophomore season, Sunnyslope was 23-6, including 9-3 in 5A League action. The team finished the year ranked No.

11 in the state. In his freshman year, Saunders played at Rancho Solano Prep in Scottsdale, Ariz., and averaged 5.8 points and 3.6 rebounds.

Saunders chose San Diego State over 24 other offers, including Miami, Notre Dame, South Carolina, St. John's and Virginia, as well as

Mountain West programs UNLY. New Mexico. Nevada. Fresno State and San Jose State.

Byrd is a 6-7, 185-pound shooting guard who will graduate this year from Lincoln High School in Stockton, Calif. A four-star prospect, according to 247 Sports, Byrd is nationally rated as the No. 162 recruit, the No. 20 shooting guard and No. 15 in California. The lefty is the prototypical Aztec shooting guard.

He averaged a team-leading 19.0 points, 3.5 steals and 2.2 blocks in an eight-game COVID-19 shortened 2020-21 season. His 5.7

AZTEC COACHING STAFF

HEAD COACH

BRIAN DUTCHER

- ♦ 5th season as head coach (99-32 record)
- ♦ 23rd year at SDSU
- ♦ 1989 NCAA champion
- ◆ 3 NCAA title game appearances
- ♦ 18 NCAA tournament appearances
- ♦ 14-time Mountain West champion
- ◆ 2020 USA Today National Coach of the Year
- ♦ 2020 & 2021 MW Coach of the Year (coaches & media)
- ◆ 2020 & 2021 NABC District 17 Coach of the Year
- 2020 USBWA District IX Coach of the Year

ASSISTANT COACH

DAVE VELASQUEZ

- 20th season at San Diego State, 9th as AC
- Started as a student manager in 2002-03, then head manager, walk-on, scholarship athlete, director of player development and now AC

ASSISTANT COACH

CHRIS ACKER

- ♦ 3nd season with San Diego State
- 7th year as a Division I AC
- ♦ Was 92-9 in six years as HC at Citrus College in Los Angeles
- ♦ Won a state title w/ Citrus College in 2008
- Played professionally in both internationally and domestically

ASSISTANT COACH

JAYDEE LUSTER

- ♦ 1st season at San Diego State
- ♦ 6th season as a Division I AC

ELITE LEADERS

Now in his fifth seasons, head coach Brian Dutcher has led the Aztecs to 99 wins, the most by any SDSU coach in the 101 seasons of basketball on The Mesa.

Since the start of the 2017-18 season only two first time head coaches who were hired that year, have amassed at least 90 victories:

1. Brian Dutcher, San Diego State (99)

2. Bob Richey, Furman (92)

30-WIN SEASONS IN CALIFORNIA (since 2010-11)

California schools that have compiled 30 win seasons since the start of the 2010-11 campaign.

San Diego State (3)

34-3 (2010-11)

31-5 (2013-14)

30-2 (2019-20)

Saint Mary's (1)

30-6 (2017-18)

UCLA (1)

31-5 (2016-17)

2021-22 MW STANDINGS (through Nov. 22, 2021)

	Conference			Overall		
	W	L	Pct.	W L	Pct	
Colorado State (rv/rv)	0	0	.000	6 0	1.000	
Fresno State	0	0	.000	4 0	1.000	
Wyoming	0	0	.000	4 0	1.000	
Air Force	0	0	.000	4 1	.800	
New Mexico	0	0	.000	4 1	.800	
Utah State (/rv)	0	0	.000	4 1	.800	
San Diego St.	0	0	.000	3 1	.750	
Boise State	0	0	.000	3 2	.600	
UNLV	0	0	.000	3 2	.600	
San Jose State	0	0	.000	1 3	.250	
Nevada	0	0	.500	1 4	.200	

2021-22 MW PREDICTED ORDER OF FINISH

Place	Team	Points (1st place votes)
1.	Colorado State	207 (11)
2.	San Diego State	201 (7)
3.	Nevada	189 (2)
4.	Boise State	147
5.	Utah State	127
6.	Fresno State	119
7.	UNLV	109
8.	New Mexico	79
	Wyoming	79
10.	San Jose State	40
11	Air Force	23

2020-21 MW PRESEASON AWARDS

Preseason All-Conference Team

David Roddy, Jr., F, Colorado State Isaiah Stevens, Jr., G, Colorado State Orlando Robinson, Jr., F, Fresno State Grant Sherfield, Jr., g, Nevada Bryce Hamilton, Sr., G, UNLV

Preseason Player of the Year

Grant Sherfield, Jr., g, Nevada

Preseason Newcomer of the Year Matt Bradley, Sr., G, San Diego State

Preseason Freshman of the Year

Keshon Gilbert, G, UNLV

2021-22 MW PLAYERS OF THE WEEK

<u>Play</u>	er	<u>of</u>	<u>the</u>	Week	<u>(</u>	
Nov.	15					

Nov. 15	Justin	Bean,	Sr.,	F,	Utah S	tate
Nov. 22	Justin	Bean.	Sr	E.	Utah S	tate

Freshman of the Week

Nov. 15	. Alvaro Cardenas, G, San Jose State
Nov. 22	Ethan Taylor, G, Air Force

rebounds and 3.5 assists ranked second on the squad.

In a 28-game sophomore campaign his numbers were 12.3 points, 6.4 rebounds, 2.8 assists, 2.4 steals per game. Per 32 minutes played, he averaged 17.8 points, 9.3 rebounds, 4.0 assists, and 3.2 steals. Lincoln posted a 25-4 overall record, including 10-2 in Tri-City Athletic League play and competed in the CIF-Sac Joaquin Section 2020 Division I Boys Basketball Championship. Combined he shot better than 40 percent from the floor over the last two seasons.

His father, Calvin Byrd, is a former college basketball player and coach, most recently working at The University of the Pacific in Stockton.

Byrd chose the Aztecs over ten other programs, including Washington, California, Stanford, Villanova, Saint Mary's, and Minnesota, as well as Mountain West programs Colorado State, New Mexico, and San Jose State.

AZTECS PREDICTED TO FINISH SECOND IN PRESEASON MEDIA POLL

- San Diego State has won a Mountain West-record 14 titles in men's basketball (eight regular season & six tournament), six more that any
 other Mountain West program, and despite that winning both the regular season and tournament crowns last season, has been predicted
 to finish in second by a poll of the media that regularly cover the conference.
- SDSU has been predicted to finish either first or second in the Mountain West media's preseason poll in each of the last eight years. It is also
 the 13th time in the last 17 years that San Diego State has been picked first or second in the Mountain West's preseason poll. The Aztecs
 have garnered at least one first-place vote in the preseason poll in seven of the last eight years.
- Complete Mountain West media preseason predicted order of finish is located in the column on page 4.

BRADLEY INCLUDED ON WOODEN, NAISMITH & JERRY WEST AWARD WATCH LISTS

Senior Matt Bradley has been included on three of the most prestigious watch lists in college basketball.

On Monday it was revealed that he is one of 50 players to be included on the Naismith National Player of the Year watch list.

On Tuesday he was named one of the early favorites to earn the 2022 John R. Wooden Award Men's Player of the Year and is the first Aztecs to garner the honors recognition since Malachi Flynn appeared on the national ballot in 2020.

In 2020-21, his third and final season competing for California, Bradley was 1-of-5 players in Division I to average 18.0 point per game, while shooting at least 45.5 percent from the floor, 36.4 percent from distance, a minimum of 82.1 percent from the line, and grab 4.6 rebounds per game. Except for his rebounding average, those other statistics would have all ranked the top-5 in the Mountain West last year. In addition, the San Bernardino, Calif., native, was one of 23 players in a Power-5 conference to shoot at least 45.5 percent overall and 36.4 percent from the bonus distance in 2020-21 and would have been the only player in the Mountain West to compile those stats last season.

A 2020-21 second-team All-Pac12 performer, he scored in double figures in 21 of the 22 games in which he appeared, finishing with 15+ points 15 times, and 20+ points 11 times, including a career-high 29 points vs. Colorado (2/13). His 11 20+ point games ranked No. 2 in the Pac-12 in 2020-21.

Over a three-year, 85 game career with the Bears, he scored 1,292 points and left California as the program's No. 21 career scorer. The 2021-22 Mountain West Preseason Newcomer of the Year is one of 12 players nationally to score at least 1,290 points in the last three seasons. Bradley is the only player in the Mountain West conference to be included on the watch list.

Just under two weeks ago, Bradley was included on the Naismith Memorial Basketball Hall of Fame's initial watch list for the Jerry West Shooting Guard of the Year Award, the most prestigious individual honor a collegiate shooting guard can earn.

HOME COURT ADVANTAGE

San Diego State has advanced to the NCAA tournament eight of the last 11 seasons in which a national championship has been crowned, and has an NIT national semifinalist appearance during that span as well. One reason for the success is that Viejas Arena is a very tough place for opponents. Since the start of the 2009-10 campaign, and entering this season, San Diego State has the ninth-highest winning percentage in the country, amassing a 171-23 home record, winning 88.1 percent of its home games during that span.

With the 2021-22 season underway, here are a few of the categories to keep an eye on.

- In its last 200 home games, San Diego State has compiled a 176-24 mark, including a 83-10 record against non-conference competition at Vieias Arena.
- Since the start of the 2012-13 campaign, the Aztecs are 129-19 at home, including a 58-9 record in non-conference home contests during
 that stretch (49-7 against non-top 25 non-conference foes).
- The Aztecs are 54-10 in their last 64 non-conference home games.

MORE HOME COOKING

- Following the UT Arlington victory last Thursday, San Diego State is 30-3 at home in its last 33 games, with an average scoring margin of +15.1 points. Of the 33 home games, 22 were decided in the Aztecs' favor by at least nine points.
- The Aziecs 11-game non-conference home court win streak, snapped on Dec. 18, 2020 by Brigham Young, is the seventh-longest in school
 history and longest since a 13-game win streak from Dec. 16, 2000 to Nov. 23, 2002.
- San Diego State is 37-4 in its last 41 home games dating back to Jan. 1, 2019.
- The Aztecs are 31-3 in their 34 Mountain West Conference home games since Jan. 24, 2018.
- San Diego State has never had an undefeated home season as a Division I program. The last time the Aztecs made it through the home
 portion of the schedule unscathed was 1966-67. That season, San Diego State went 16-0 at home en route to a 24-5 record. In the Division
 I era, SDSU has ended the home portion of its schedule with a single loss on seven occasions (1977-78, 2009-10, 2010-11, 2012-13,
 2013-14, 2014-15 and 2019-20).

SERIES VS. SOUTHERN CALIFORNIA

Series: Southern California leads, 10-3
Home: 2-4, Away: 1-6, Neutral: 0-0

nome: 2-4, I	Away: 1-0, Neutral: U-U		
Date SD S	C Location		Score
D.5.38	San Diego	L	37-42
D.6.38	San Diego	L	34-44
D.15.50	Los Angeles	L	40-72
D.1.51	Los Angeles	L	44-72
D.1.53	Los Angeles (so)	L	66-83
D.9.89	San Diego (SA)	W	79-73
D.4.90	Los Angeles	L	66-77
D.7.93	Los Angeles	L	56-75
N.29.97	San Diego (CA)	L	72-76
N.17.98	Los Angeles	L	54-101
D.20.99	San Diego (CA)	L	54-87
N.17.11	San Diego (VA) (:01.8)	W	56-54
N.25.12	Los Angeles	W	66-60

SERIES HISTORY VS. PAC-12

vs. CURRENT MEMBERSHIP

vs. P12: 64-148 (H: 44-51, A: 14-86, N: 6-11) Streak: W4 (last: N.18.21 vs. Arizona State)

	W	L
Arizona	7	24
Arizona State	12	18
California	7	6
Colorado	3	3
Oregon	3	3
Oregon State	0	1
Stanford	0	4
UCLA	7	16
USC	3	10
Utah	20	54
Washington	2	3
Washington State	0	6
TOTAL	64	148

SAN DIEGO STATE AZTECS (3-1) vs. No. 24/25 SOUTHERN CALIFORNIA TROJANS (4-0)

Fri., Nov. 26 • TBA PT • Anaheim Arena • Anaheim, Calif.



SAN DIEGO STATE

Head Coach: Brian Dutcher Career Record: 99-32 (5th Season) Record at San Diego State: Same Record vs. USC: 0-0



SOUTHERN CALIFORNIA

Head Coach: Andy Enfield Career Record: 202-138 (11th season) Record at USC: 161-110 (9th season) Record vs. SDSU: 1-0

Current Streak: San Diego State, W2

In San Diego: Southern California, 4-2

In Los Angeles: Southern California, 6-1

N/A

Last Meeting: SDSU, 66-60, N.25.12

Southern California leads, 10-3

SERIES INFORMATION

Overall:

Neutral Sites:

AGAINST SOUTHERN CALIFORNIA

- San Diego State and Southern California meet for the 14th time on

 Evidence

 The state and Southern California meet for the 14th time on

 Evidence

 The state and Southern California meet for the 14th time on

 Evidence

 The state and Southern California meet for the 14th time on

 Evidence

 The state and Southern California meet for the 14th time on

 Evidence

 The state and Southern California meet for the 14th time on

 Evidence

 The state and Southern California meet for the 14th time on

 Evidence

 The state and Southern California meet for the 14th time on

 Evidence

 The state and Southern California meet for the 14th time on

 Evidence

 The state and Southern California meet for the 14th time on

 Evidence

 The state and Southern California meet for the 14th time on

 Evidence

 The state and Southern California meet for the 14th time on

 Evidence

 The state and Southern California meet for the 14th time on

 Evidence

 The state and Southern California meet for the 14th time on

 Evidence

 The state and Southern California meet for the 14th time on

 Evidence

 The state and Southern California meet for the 14th time on

 Evidence

 The state and Southern California meet for the 14th time on

 Evidence

 The state and Southern California meet for the 14th time on

 Evidence

 The state and Southern California meet for the 14th time on

 Evidence

 The state and Southern California meet for the 14th time on

 Evidence

 The state and Southern California meet for the 14th time on

 Evidence

 The state and Southern California meet for the 14th time on

 Evidence

 The state and Southern California meet for the 14th time on

 Evidence

 The state and Southern California meet for the 14th time on

 Evidence

 The state and Southern California meet for the 14th time on

 Evidence

 The state and Southern California meet for the 14th time on

 Evidence

 The state and Southern California meet for the 14th time on

 The state and Southern California meet for the 14th time on

 The state and Southern California meet for the 14th time on

 The st
- This will be the first meeting since a game in 2012 in Los Angeles.
- This will be the first neutral site meeting after seven matchups in Los Angeles and six in San Diego.
- In Southern California's five wins against San Diego State, since the start
 of the 1989-90 season, the average margin of victory has been 22.8
 points, while San Diego State's three of wins have been by an average
 of 4.7 points.
- Of the 10 teams that currently make up the Pac 12 Conference, San Diego State has a .500 or better record against three of them. The team's 7-6 record (.538) against California being the best for the Aztecs against Pac-12 teams.
- Southern California is competing in the Paycom Wooden Legacy for the second time having won the event in 2007.
- The Trojans are the fourth-highest scoring team in the Pac-12 (85.3 ppg).
- The Trojans are sixth in the national in assist-to-turnover ratio (2.11:1).
- USC is one of 46 teams still undefeated in 2021-22.
- Chavez Goodwin ranks No. 11 in the nation in field goal percentage at .711 (27-38).
- Against the current makeup of the Pac-12, San Diego State is 64-148 overall, but since the start of the 2019-20 campaign, the Aztecs are 22-14 against the Pac-12.

SERIES HISTORY VS. ATLANTIC 10

vs. CURRENT MEMBERSHIP

vs. A10: 2-6 (H: 2-3, A: 0-1, N: 0-2) Streak: L2 (last: N.25.03 vs. Dayton)

Streak: L2 (last: N.25.03 vs. Dayton)		
	W	L
Davidson		
Dayton	0	2
Duquesne		
Fordham	1	0
George Mason		
George Washington	0	1
La Salle	1	1
Massachusetts		
Rhode Island	0	1
Richmond	0	1
St. Bonaventure		
Saint Joseph's		
Saint Louis		
VCU		
TOTAL	2	6

SAN DIEGO STATE AZTECS (3-1) vs. SAINT JOSEPH'S HAWKS (2-2)

Fri., Nov. 26 • TBA PT • Anaheim Arena • Anaheim, Calif.



SAN DIEGO STATE

Head Coach: Brian Dutcher Career Record: 99-32 (5th Season) Record at San Diego State: Same Record vs. SJU: 0-0



SAINT JOSEPH'S

Head Coach: Billy Lange Career Record: 106-157 (10th season) Record at SJU: 13-43 (3rd Season) Record vs. SDSU: 0-1

AGAINST SAINT JOSEPH'S

- San Diego State and Southern California meet for the first time on Friday.
- This will be the second time Saint Joseph's has participated in the Paycom Wooden Legacy. In 2017 the Hawks posted a 1-2 record.
- This will be the first meeting with a team from the A-10 since 2003, in a game in the Maui Invitational vs. Dayton.
- Saint Joseph's is one of the best 3-point shooting teams in the nation, knocking down 9.8 per game, which ranks No. 50 in the nation and No. 4 in the A-10.

SERIES INFORMATION

Overall: First Meeeting
Current Streak: N/A
In San Diego: In Philadelphia: Neutral Sites: Last Meeting: -

- Of the 14 teams currently making up the A-10, San Diego State has a .500 or better record against two of them (Fordham & LaSalle)
- San Diego State has played six of the 14 teams currently in the A-10.
- Against the current makeup of the A-10, San Diego State is 2-6 overall, and since the start of the 2019-20 campaign, the
 Aztecs are 0-2 against the A-10.

021-22 SAN DIEGO STATE ALPHABETICAL ROSTER

Most R	Recent Division I So	eason								
No.	Name	Pos.	Ht.	Wt.	Yr.	Exp.	PPG	RPG	APG	Hometown (High School/Previous School)
14	Cade Alger	F	6-9	190	So.	SQ	1.6	0.3	0.0	Ripon, Calif. (Ripon Christian High/Seattle University)
33	Aguek Arop	F	6-6	220	Sr.	3L	4.2	2.3	0.7	Omaha, Neb. (Omaha South High)
20	Chad Baker-Mazar	a^ G	6-7	190	So.	TR	9.5	2.9	1.1	Santo Domingo, Dominican Republic (SPIRE Academy (Ohio)/Duquesne)
21	Jared Barnett	G	6-1	145	Jr.	SQ	0.5	0.3	0.5	Los Angeles, Calif. (Westchester High)
3	Matt Bradley^	G	6-4	220	Sr.	TR	18.0	4.6	1.7	San Bernardino, Calif. (Wasatch (Utah) Academy/California)
42	Triston Broughton	G	6-4	190	So.	SQ	0.0	0.0	0.0	Ladera Ranch, Calif. (Tesoro High)
24	Tyler Broughton	G	6-4	190	So.	SQ	0.0	0.0	0.3	Ladera Ranch, Calif. (Tesoro High)
5	Lamont Butler	G	6-0	200	So.	1L	4.3	1.7	1.5	Moreno Valley, Calif. (Riverside Poly High)
22	Tahirou Diabate^	F	6-9	225	*Sr.	TR	9.6	5.1	0.4	Bamako, Mali (Teikyo Nagaoka High (Niigate, Japan)/Portland)
10	Keith Dinwiddie Jr.	G	6-0	185	So.	SQ	5.1	0.3	0.4	Los Angeles, Calif. (Fairfax Senior High)
11_	Demarshay Johnsor	ı Jr. G	6-10	210	Fr.	HS				Richmond, Calif. (Salesian College Prep)
0	Keshad Johnson	F	6-7	210	Jr.	2L	4.0	2.8	0.5	Oakland, Calif. (San Leandro High)
13	Jaedon LeDee^+	F	6-9	240	Sr.	TR	5.8	3.9	0.3	Houston, Texas (The Kindaid School/TCU)
31	Nathan Mensah	F	6-10	230	Sr.	3L	8.1	5.9	0.5	Labadi, Accra, Ghana (Findlay Prep (Nev.))
32	Derek Morhar	G	6-5	165	RFr.	HS				Calabasas, Calif. (Calabasas High)
4	Trey Pulliam	G	6-3	180	*Sr.	2L	7.3	2.4	2.7	Bryan, Texas (Consolidated High/Navarro College)
2	Adam Seiko	G	6-3	210	Sr.	3L	4.2	1.3	0.8	Boston, Mass. (Sierra Canyon High (Calif.))
23	Joshua Tomaic	F	6-9	230	*Sr.	1L	4.6	3.3	0.6	Lanzarote, Spain (Canarias Academy/University of Maryland)
25	Max Wilson '	G	6-5	190	Fr.	HS				Vienna, Va. (Oakton High)

^{* -} utilizing the extra year of eligibility offered by the NCAA due to COVID-19. + - Will sit out the 2021-22 season due to NCAA transfer rules ^ - Stats from the final full season at his previous Division I institution.

2021-22 SAN DIEGO STATE NUMERICAL ROSTER

Most R	ecent Division I Se	ason								
No.	Name	Pos.	Ht.	Wt.	Yr.	Exp.	PPG	RPG	APG	Hometown (High School/Previous School)
0	Keshad Johnson	F	6-7	210	Jr.	2L	4.0	2.8	0.5	Oakland, Calif. (San Leandro High)
2	Adam Seiko	G	6-3	210	Sr.	3L	4.2	1.3	0.8	Boston, Mass. (Sierra Canyon High (Calif.))
3	Matt Bradley^	G	6-4	220	Sr.	TR	18.0	4.6	1.7	San Bernardino, Calif. (Wasatch (Utah) Academy/California)
4	Trey Pulliam	G	6-3	180	*Sr.	2L	7.3	2.4	2.7	Byron, Texas (Consolidated High/Navarro College)
5	Lamont Butler	G	6-0	200	So.	1L	4.3	1.7	1.5	Moreno Valley, Calif. (Riverside Poly High)
10	Keith Dinwiddie	G	6-0	185	So.	SQ	5.1	0.3	0.4	Los Angeles, Calif. (Fairfax Senior High)
11_	Demarshay Johnson	Jr. G	6-10	210	Fr.	HS				Richmond, Calif. (Salesian College Prep)
13	Jaedon LeDee^+	F	6-9	240	Sr.	TR	5.8	3.9	0.3	Houston, Texas (The Kindaid School/TCU)
14	Cade Alger	F	6-9	190	So.	SQ	1.6	0.3	0.0	Ripon, Calif. (Ripon Christian High/Seattle University)
20	Chad Baker-Mazaro	1^ G	6-7	190	So.	TR	9.5	2.9	1.1	Santo Domingo, Dominican Republic (SPIRE Academy (Ohio)/Duquesne)
21	Jared Barnett	G	6-1	145	Jr.	SQ	0.5	0.3	0.5	Los Angeles, Calif. (Westchester High)
22	Tahirou Diabate^	F	6-9	225	*Sr.	TR	9.6	5.1	0.4	Bamako, Mali (Teikyo Nagaoka High (Niigate, Japan)/Portland)
23	Joshua Tomaic	F	6-9	230	*Sr.	1L	4.6	3.3	0.6	Lanzarote, Spain (Canarias Academy/University of Maryland)
24	Tyler Broughtón	G	6-4	190	So.	SQ	0.0	0.0	0.3	Ladera Ranch, Calif. (Tesoro High)
25	Max Wilson	G	6-5	190	Fr.	HS				Vienna, Va. (Oakton High)
31	Nathan Mensah	F	6-10	230	Sr.	3L	8.1	5.9	0.5	Labadi, Accra, Ghana (Findlay Prep (Nev.))
32	Derek Morhar	G	6-5	165	RFr.	HS				Calabasas, Calif. (Calabasas High)
33	Aguek Arop	F	6-6	220	Sr.	3L	4.2	2.3	0.7	Omaha, Neb. (Omaha South High)
42	Triston Broughton	G	6-4	190	So.	SQ	0.0	0.0	0.0	Ladera Ranch, Calif. (Tesoro High)

^{^ -} Stats from the final full season at his previous Division I institution. * - utilizing the extra year of eligibility offered by the NCAA due to COVID-19. + - Will sit out the 2021-22 season due to NCAA transfer rules

Brian Dutcher (Minnesota, 1982), Fifth Season (23rd Season Overall at SDSU) Head Coach: **Assistant Coaches:**

David Velasguez (San Diego State, 2007), Ninth Season (20th Season Overall at SDSU)

Chris Acker (Chaminade, 2004), Third Season (Third Season Overall at SDSU) JayDee Luster (Wyoming, 2011) First Season (First Season Overall at SDSU)


Assistant to the Head Coach: Mark Fisher (Michigan, 2001), Ninth Season (20th Season Overall at SDSU) Matt Soria (San Diego State, 2002), 15th Season (22nd Season Overall at SDSU) **Assistant A.D. - Director of Operations: Director of Player Development:** JD Pollock (Kennesaw State, 2009), Fifth Season (Fifth Season Overall at SDSU) **Graduate Assistant:** Michael Sohikish (San Diego State, 2019) Second Season (Sixth Season Overall at SDSU)

PRONOUNCIATIONS

Cade Alger Triston & Tyler Broughton **Keshad** Johnson Nathan Mensah **Trey Pulliam** Joshua **Tomaić** AL-jer (like Alger Hiss) BROUGHT-in **KEY-shawd** MEN-suh tray pull-EE-um toe-MY-itch Aguek Arop Tahirou Diabate Derek Morhar Jaedon LeDee Adam Seiko uh-GWUK uh-ROPE Tah-HERO DEE-uh-bot-aye JAY-den MORE-har SAY-ko

SDSU BROADCAST ROSTER

Georgetown vs. San Diego State | Paycom Wooden Legacy | Anaheim Arena | Anaheim, Calif. | Nov. 25, 2021



Keshad Johnson

Forward 6-7. 210. Junior - 2L Oakland, Calif. San Leandro High

PPG: **6.3** RPG: **4.5** APG: **1.3** FG%: 50.0 3FG: 0.0 FT%: 63.6



Adam Seiko

Guard 6-3. 210. Senior - 3L Boston, Mass. Sierra Canyon High (Calif.)

PPG: 3.3 RPG: 2.3 APG: 0.5 FG%: 23.5 3FG%: 21.4 FT%:100.0



#3 Matt Bradley

Guard 6-4, 220, Senior - TR San Bernardino, Calif. Wasatch Academy/California

PPG: 14.5 RPG: 4.8 APG: 1.8 FG%: 40.9 3FG%: 18.2 FT%: 76.9



Trey Pulliam

Guard 6-3, 180, Senior - 2L Bryan, Texas Consolidated High/Navarro College PPG: 10.5 RPG: 3.5 APG: 2.8 FG%: 36.6 3FG%: 33.3 FT%: 72.7



5 **Lamont Butler**

Guard 6-2, 200, Sophomore - 1L Moreno Valley, Calif. Riverside Poly High

PPG: 8.0 RPG: 2.3 APG: 1.8 FG%: **39.1** 3FG%: **33.3** FT%: **68.8**



10 Keith Dinwiddie Jr.

Guard 6-0, 185, Sophomore - SQ Los Angeles, Calif. Fairfax Senior High

PPG: 2.0 RPG: 0.5 APG: 0.3 FG%: **33.3** 3FG%: **33.3** FT%:



11 Demarshay Johnson Jr.

6-9, 210, Freshman - HS Richmond, Calif. Salesian College Prep

PPG: - RPG: - APG: FG%: - 3FG%: - FT%:



14 Cade Alaer

Forward 6-9, 190, Sophomore - SQ Ripon, Calif. Ripon Christian High/Seattle U

- RPG: FG%: - 3FG%: - FT%:



20 Chad Baker-Mazara

6-7, 190, Sophomore - TR Santo Domingo, Dominican Republic SPIRE Academy/Duquesne

PPG: **3.5** RPG: **2.3** APG: **0.3** FG%: 18.8 3FG%: 0.0 FT%: 88.9



21 Jared Barnett

Guard 6-1, 165, Junior - SQ Los Angeles, Calif. Westchester High

- RPG: PPG: - APG: FG%: - 3FG%: - FT%:



22 Tahirou Diabate

Forward 6-9, 225, Senior - TR Bamako, Mali Teikyo Nagaoka High/Portland

PPG: **0.7** RPG: **1.7** APG: **0.0** FG%: **0.0** 3FG%: **0.0** FT%: **50.0**



23 Joshua Tomaić

Forward 6-9, 230, Senior - 1L Lanzarote, Canary Islands, Spain Canarias Academy/Maryland

PPG: 4.0 RPG: 2.3 APG: 0.3 FG%: 50.0 3FG%: 40.0 FT%: 75.0



#31 Nathan Mensah

Forward 6-10, 230, Senior - 3L Labadi, Accra, Ghana Findley Prep (Nev.)

PPG: 11.3 RPG: 7.8 APG: 1.0 FG%: **66.7** 3FG%:**100.0** FT%: **52.2**



33 Aguek Arop

Forward 6-6, 220, Senior - 3L Omaha, Neb. Omaha South High

PPG: 2.0 RPG: 2.5 APG: 0.5 FG%: **66.7** 3FG%: **0.0** FT%:



Head Coach

Brian Dutcher

5th season (99-32, 53-18 MW) USA Today National Coach of the Year 2x NABC Divison I District 17 Coach of the Year IISRWA District IX Couch of the Year 2x MW Coach of the Year Naismith Coach of the Year Finalist



Assistant Coach

Dave Velasquez

9th season (204-70, 108-35 MW) Defensive emphasis

20th season overall at SDSU In 2002-03 was a student manager, then head manager, walk-on, scholarship athlete, director of player development and



Assistant Coach

Chris Acker

3rd season (56-8, 31-4 MW) Offensive emphasis 7th season as a Division 1 AC

In 6 seasons as HC at Citrus College (92-9), and led Citrus to a California state title



Assistant Coach

JayDee Luster 1st season (3-1, 0-0 MW)

Recruiting emphasis 6th season as a Division I AC



BRIAN DUTCHER

Head Coach
Fifth Season ● 23rd Season Overall at SDSU ● Minnesota, 1982

Brian Dutcher enters his fifth season as San Diego State head coach after four years in which he led the Aztecs to four Mountain West title games, its conference-record 11th, 12th, 13th and 14th Mountain West crowns and two NCAA tournament bids. He is the only coach in the 100-year history of San Diego State men's basketball to win at least 20 games in each of his first four seasons at the helm of the program.

In the COVID-affected season of 2020-21, the Aztecs were once again the cream of the Mountain West crop posting a 23-5 record, including a 14-3 mark in league play. San Diego State won the league's regular season and tournament crowns to earn an automatic bid to the NCAA tournament, where it was a 6-seed. For the second straight year, Dutcher was named Coach of the Year of both the Mountain West and NABC Division I District 17.

The Aztecs opened the season with a win over No. 22 UCLA and just over two weeks later won at No. 23 Arizona State. The team reached the Mountain West title game for the fourth straight season and earned a measure of revenge in the championship game, defeating Utah State, 68-57, the team that had knocked them off in the previous two league title games.

In 2019-20 his squad ripped off a program-record 26 straight wins to open the season and peaked, for eight weeks, at a No. 4 ranking in both the Associated Press and USA Today Coaches top-25 polls, before finishing the regular season at No. 6. The Aztecs went 30-2 on the year, including 17-1 in Mountain West play and Dutcher earned USA Today National Coach of the Year, Mountain West Coach of the Year (in both the coaches and media polls), National Association of Basketball Coaches (NABC) Division I District 17 Coach of the Year and United States Basketball Writers Association (USBWA) District IX Coach of the Year. In addition, he was one of five finalists for the 2020 Werner Ladder Naismith Men's College Coach of the Year Award.

In program history, his team's 30 wins in 2019-20 are the third most in a season and its two defeats are the fewest. SDSU's 17 wins in conference play are the most in program history, and its one loss is the fewest in the Aztecs' Division I era and equals the fewest since 1926-27, when it moved from junior college competition to the National Association of Intercollegiate Athletics (NAIA). San Diego State opened the 2019-20 league slate with a 15-game winning streak which set a new Mountain West record.

Led by junior guard and consensus All-American Malachi Flynn, the team won the Continental Tires Las Vegas Invitational with a blow out victory over Creighton and a 16-point comeback win against lowa in the championship game. A month later, the Aztecs handed Utah a 28-point drubbing in the Basketball Hall of Fame Classic three days after the Utes defeated then No. 6 Kentucky.

In addition to Flynn, forwards Matt Mitchell and Yanni Wetzell and guard KJ Feagin, were recognized by the MW in its postseason awards as well as numerous national outlets.

With the expected return for the postseason of forward Nathan Mensah, who had been sidelined for the final 19 games of the year, San Diego State was poised for a deep run in the NCAA Tournament. The Aztecs were projected to be either a No. 1 or No. 2 seed and some felt were a Final Four team, but the coronavirus pandemic put an end to the postseason and fans were left to wonder what could have been.

In 2017-18, his inaugural season as Aztecs head coach, Dutcher was the only Division I head coach to guide his team to the NCAA Tournament after going 22-10 in the regular season, including winning the 2018 Mountain West Tournament championship.

Dutcher, who took the helm of the program following Steve Fisher's retirement announcement on April 11, 2017, was on The Mesa for all 18 of Fisher's seasons. He held the title of associate head coach/head coach in waiting for the six years prior to his ascension to the top job and is the 15th head coach in the program's history.

Over the course of his 21 years at San Diego State, Dutcher has helped the Aztecs reach the postseason 14 times, including nine trips to the NCAA tournament, win a conference-best 12 Mountain West titles and record 15 seasons of at least 20 victories

Since 2008-09, Dutcher and SDSU twice advanced to the NCAA Sweet 16 (2011, 2014) and NIT semifinal round (2009, 2016), won at least 25 games eight times and captured nine MW championships (six regular season, three tournament).

Dutcher arrived at San Diego State shortly after Fisher was hired on March 26, 1999. In his first year in "America's Finest City," the Aztecs won only five games, but improved upon their win total from the season before. After that, San Diego State posted a 14-14 record in 2000-01, before winning the 2002 MW Championship, earning an NCAA tournament bid, and finishing with a 21-12 record. The 2002-03 campaign saw SDSU receive an NIT invitation, which culminated in the program's first Division I postseason victory.

After helping attract the program's first McDonald's All-American to the 2002-03 squad, Dutcher assisted in securing the signatures of future starters and all-league performers Brandon Heath and Marcus Slaughter. The duo started their first two seasons on The Mesa, leading to the 2005-06 campaign that produced the school's first MW regular-season and tournament title sweep.

The Aztecs advanced to the NCAA tournament and ultimately won a then-school-record 24 games. That appearance led to a string of 10 consecutive postseason berths.

From the 2006-07 campaign through 2008-09, San Diego State registered 20 or more wins and went to three straight NITs. In 2009, the Aztecs advanced to the NIT semifinals and broke the previous school record with 26 victories. That run to the 2009 NIT semifinals was a springboard to the most successful run in SDSU basketball history. Led by future NBA first-round draft pick and two-time NBA champion Kawhi Leonard, the 2009-10 Aztecs won the MW Championship, advanced to the NCAA tournament and fell four points shy of moving on to the second round before finishing with a 25-9 record.

The NCAA experience from the 2009-10 squad proved fruitful in 2010-11, when it returned all five starters, including Leonard, and freshman Jamaal Franklin, who would turn out to be a future MW Player of the Year and NBA draft selection. With Dutcher on staff, SDSU won its first 20 games of the year, shared the MW regular-season title,

and captured the MW tournament crown. The Aztecs moved on to the NCAA tournament as a No. 2 seed and won the program's first Division I NCAA tournament game. San Diego State, which was ranked as high as No. 4 and received first-place votes at one point in the season, advanced to the Sweet 16 and fell to the eventual national champion, finishing with a school-record 34 wins, a mark that still stands today. The Aztecs' also found themselves in the final top-25 polls, ranking sixth in the AP and 11th in the USA Today Coaches Poll. Five months after SDSU's record-setting 2010-11 campaign, the University elevated Dutcher to associate head coach/head coach in waiting.

In his first season with his new title, Dutcher and the Aztecs advanced to the 2012 NCAA fournament as an at-large team and recorded 26 wins. The next season, San Diego State was again an at-large selection to the NCAA tournament, moved on to the round of 32 for the second time in three years and finished with 23 victories.

Another NCAA Sweet 16 run was in the cards in Dutcher's third season as the head coach in waiting. The Aztecs opened the campaign by winning 21 of their first 22 games, including 20 in a row at one point, and were led by seniors Xavier Thames, who would become an NBA draft pick, and Josh Davis. SDSU won the program's second outright Mountain West regular-season title and later swept through two games in Spokane, Washington, to secure its second Sweet 16 appearance in four seasons. San Diego State compiled 31 wins and finished the season ranked 13th in the AP and 12th in the Coaches after rising to as high as fifth nationally in both polls.

The 2014-15 campaign saw the Aztecs spend their fifth straight season in the top 25. In the process of winning 27 games, San Diego State grabbed its second straight MW regular-season crown and earned an at-large invitation to the NCAA tournament where they defeated St. John's in the round of 64. One season later, the Aztecs found themselves in the NIT after winning the MW by three games with a 16-2 record. Nevertheless, San Diego State won three games and qualified for the NIT national semifinals, eventually logging 28 victories.

SDSU completed the 2016-17 slate with a 19-14 record despite experiencing a rash of injuries. The 2016 Hawaiian Airlines Diamond Head Classic champions entered 2017-18 as one of 12 teams to have won at least 19 games in 12 consecutive seasons, which was a sign of things to come in Dutcher's first year.

Dutcher's first roster as head coach featured a pair of seniors that had won multiple Mountain West titles and owned NCAA tournament experience in Trey Kell and Malik Pope.

Prior to coming to SDSU, Dutcher spent 10 seasons on Steve Fisher's bench at Michigan, where the program reached the postseason each year and participated in the NCAA Tournament eight times, including three trips to the Final Four and the championship game including a national championship in 1989.

Conference

Pct.

W-L

111-67

Postseason/Championships

8 NCAAs, 10 Postseason Appearances,

NCAA Champion (1989), NCAA Runner

10 NCAAs, 15 Postseason Appearances

18 NCAAs, 25 Postseason Appearances

Brian Dutcher Year-By-Year (Division I Only)

W-L

233-98

482-240

W-L

715-338

.668

.676

Overall

School (Position)

10 Seasons at Michigan (AC)

22 Season at SDSU

32-Season Career Totals

						Up (1992, 93)
		Ove	erall	Confe	erence	
Year	School (Position)	W-L	Pct.	W-L	Pct.	Postseason/Championships
1999-00	SDSU (Asst. HC)	5-23	.179	0-14	.000	
2000-01	SDSU (Asst. HC)	14-14	.500	4-10	.286	
2001-02	SDSU (Asst. HC)	21-12	.636	7-7	.500	NCAA 1st round; MW Tournament
2002-03	SDSU (Asst. HC)	16-14	.533	6-8	.429	NIT second round
2003-04	SDSU (Asst. HC)	14-16	.467	5-9	.357	
2004-05	SDSU (Asst. HC)	11-18	.379	4-10	.286	
2005-06	SDSU (Asst. HC)	24-9	.727	13-3	.813	NCAA 1st Round; MW RS, Tournament
2006-07	SDSU (Asst. HC)	22-11	.667	10-6	.625	NIT 2nd Round
2007-08	SDSU (Asst. HC)	20-13	.606	9-7	.563	NIT 1st Round
2008-09	SDSU (Asst. HC)	26-10	.722	11-5	.688	NIT Semifinals
2009-10	SDSU (Asst. HC)	25-9	.735	11-5	.688	NCAA 1st Round; MW Tournament
2010-11	SDSU (Asst. HC)	34-3	.919	14-2	.875	NCAA Sweet 16; MW RS, Tournament
2011-12	SDSU (HCIW)	26-8	.765	10-4	.714	NCAA 2nd Round; MW RS
2012-13	SDSU (HCIW)	23-11	.676	9-7	.563	NCAA 3rd Round
2013-14	SDSU (HCIW)	31-5	.861	16-2	.889	NCAA Sweet 16; MW RS
2014-15	SDSU (HCIW)	27-9	.750	14-4	.778	NCAA 3rd Round; MW Co-RS
2015-16	SDSU (HCIW)	28-10	.737	16-2	.889	NIT Semifinals; MW RS
2016-17	SDSU (HCIW)	19-14	.576	9-9	.500	
2017-18	SDSU (HC)	22-11	.667	11-7	.611	NCAA 1st Round; MW Tournament
2018-19	SDSU (HC)	21-13	.617	11-7	.611	
2019-20	SDSU (HC)	30-2	.966	17-1	.944	MW Regular Season (postseason canceled)
2020-21	SDSU (HC)	23-5	.821	14-3	.824	NCAA 1st Round, MW RS & Tournament

221-132 .626

332-199 .625

W-L

Conference

Pct.

10 vs. Arizona State (11/18/21) Season 15 vs. Wyoming (1/30/21) Career

Rebounds

7 vs. UT Arlington (11/20/21) Season 13 vs. San Jose State (2/8/21) Career

Assists

3 vs. UT Arlington (11/20/21) Career 3 vs. UT Arlington (11/20/21) 3 at Air Force (1/24/21)

Field Goals

4 vs. Arizona State (11/18/21) Season 6 vs. Wyoming (1/30/21)

Field Goals Attempted

6 vs. Arizona State (11/18/21) Season 12 vs. Texas Southern (11/5/19) Career

Three-Point Field Goals

Season

3 vs. UC Irvine (11/27/20) Career

Three-Point FG Attempted

2 vs. Arizona State (11/18/21) 1) 7 vs. Texas Southern (11/5/19)

Free Throws

4 vs. UT Arlington (11/20/21) Season 4 vs. UT Arlington (11/20/21) Career

Free Throws Attempted

4 vs. UT Arlington (11/20/21) Season Career 5 vs. Pepperdine (12/6/20)

Steals


1 vs. Arizona State (11/18/21) Season 1 vs. UC Riverside (11/9/21) Career 3 vs. Texas Southern (11/5/19)

Blocked Shots

1 vs. UT Arlington (11/20/21) 1 vs. Arizona State (11/18/21) 2 vs. Saint Mary's (12/22/20) Career

Minutes Played

25:10 vs. UT Arlington (11/20/21) Season 25:10 vs. UT Arlington (11/20/21)



KESHAD JOHNSON

FORWARD • 6-7 • 210 • JUNIOR - 2L OAKLAND, CALIF. (SAN LEANDRO HIGH) (KEY-shawd)

Rankings

MW - No. 14 - Offensive Rebounds (1.75/g)

- In 2020-21, averaged 11.8 pts., 10.7 rebs., 2.0 assists, 1.6 blocks per 40 minutes played.
- Has earned a starting role in his junior campaign.
- A tremendous jumper whose game is played above the rim.
- A four-star prospect (ESPN) and one of the top-25 high school players in the state of California in his senior season.

Season Highlights

- Made the first start of his career vs. UC Riverside (11/9), his 43rd game as an Aztec.
- Grabbed a season-best 6 rebounds at Brigham Young (11/12).
- Enjoyed his best college game with 10 pts (4-of-6 FG), 2 asst, 1 steal & 1 block vs. Arizona State
- Led the team w/7 rebs & recorded career-highs in minutes (25:10), assists (4) and free throws (4) vs. UT Arlington (11/20)

- Has played in 21 consecutive games, the longest streak of his collegiate career.
- Progressively increased his statistics from freshman to sophomore year.

	2021	-22 0	AMI	-BY-	GAN	NE STA	TIST	ICS				
Opponent	GS	MP	FG	3FG	FT	O-D-R	PF	TP	Α	TO	S	В
UC RIVERSIDE	*	18	2-4	0-1	0-3	2-0-2	2	4	0	2	1	0
at Brigham Young	*	19	1-4	0-1	1-2	2-4-6	_1_	3	0	3	0	0
ARIZONA STATE	*	23	4-6	0-2	2-2	1-2-3	3	10	2	1	1	1
UT ARLINGTON	*	25	2-4	0-0	4-4	2-5-7	2	8	3	0	0	_1
vs. Georgetown												_
vs. USC/St. Joe's												
LONG BEACH STATE												_
at Michigan												_
CAL STATE FULLERTON												_
vs. Saint Mary's												
UC SAN DIEGO												_
SAN DIEGO CHRISTIAN												_
at UNLV												_
FRESNO STATE												_
NEVADA												_
at Wyoming												_
at New Mexico												_
UNLV												_
BOISE STATE												_
at Utah State												_
NEW MEXICO at Colorado State												-
at Colorado State at San Jose State											_	_
AIR FORCE											_	_
UTAH STATE									_		_	_
at Fresno State												_
at Boise State												-
SAN JOSE STATE											_	_
COLORADO STATE											_	_
at Nevada											_	_
ui itovuuu												_

MISCELLANEOUS !	STATS/SAI	N DIEGO STATE	RECORD	
2021-	22 Season		Career	
Category	Games	SDSU W/L	Games	SDSU W/L
Double-Figure Scoring	1	1-0	3	3-0
15-Point Games	0	0-0	1	1-0
Double-Figure Rebounding	0	0-0	2	2-0
Led SDSU in Scoring	0	0-0	0	0-0
Led SDSU in Rebounding	1	1-0	5	4-1
Led SDSU in Assists	0	0-0	0	0-0
Multiple Steals	0	0-0	3	3-0
One Turnover or Less	2	2-0	41	36-5

Consecutive Games	Current	Lon
Consecutive Games Played	21	21
Scoring A Point	12	12
One Turnover or Less	2	2

^{* -} Denotes an active streak

JOHNSON CAREER STATISTIC

JUILI	130H	CANEER DI	AIIJIICJ)															
Year	G-GS	MinAvg.	FG-FGA	Pct.	3P-3PA	Pct.	FT-FTA	Pct.	OR	DR	Reb	Avg.	PF-D	AT	TO	BS	ST	Pts	Avg.
19-20	18-0	107-5.9	12-34	.353	4-18	.222	6-16	.375	12	18	30	1.7	12-0	4	8	1	5	34	1.9
20-21	24-0	321-13.4	33-73	.452	7-21	.333	22-40	.550	25	61	86	3.6	26-1	16	12	13	6	95	4.0
21-22	4-4	83-20.8	9-18	.500	0-4	.000	7-11	.636	7	- 11	18	4.5	8-0	5	6	2	2	25	6.3
TOTAL	46-4	511-11.1	54-125	.432	11-43	.256	35-67	.522	44	90	134	2.9	46-1	25	26	16	13	154	3.3

Points

Season

6 vs. Arizona State (11/18/21) 14 at Air Force (1/22/21) Career

Rebounds

4 vs. UC Riverside (11/9/21) Season 5 vs. Boise State (2/25/21) 5 vs. Saint Mary's (12/22/20)

5 vs. CS Dominguez Hills (12/12/18)

Assists

1 at Brigham Young (11/12/21) Season 1 vs. UC Riverside (11/9/21) 5 vs. San Jose State (2/8/21) Caree 5 at Air Force (1/22/21)

Field Goals

2 vs. Arizona State (11/18/21) Season 2 at Brigham Young (11/12/21) 5 at Air Force (1/22/21)

Field Goals Attempted

7 at Brigham Young (11/12/21) Season Career 8 vs. Wyoming (1/28/21)

Three-Point Field Goals

2 vs. Arizona State (11/18/21) Season Career 4 at Air Force (1/22/21) 4 vs. Colorado State (1/2/21)

Three-Point FG Attempted

5 at Brigham Young (11/12/21) Season Career 6 at Air Force (1/22/21) 6 vs. Colorado State (1/2/21)

Free Throws

2 vs. UT Arlington (11/20/21) Season Career 6 vs. Pepperdine (12/6/20)

Free Throws Attempted

2 vs. UT Arlington (11/20/21) Season Career 8 vs. Pepperdine (12/6/20)

Steals

1 vs. Arizona State (11/18/21) Season 1 at Brigham Young (11/12/21) 3 vs. Jackson State (11/27/18) Career

Blocked Shots

Season Career

1 at New Mexico (2/5/19) 1 at San Jose State (2/2/19)

Minutes Played

30:14 at Brigham Young (11/12/21) 32:26 vs. Nevada (1/9/21) Career



2 ● ADAM SEIKO

GUARD • 6-3 • 210 • SENIOR - 3L BOSTON, MASS. (SIERRA CANYON HIGH (CALIF.)) (SAY-ko)

Quick Hits

- One of the team's top on-ball defenders.
- Can play both point and shooting guard.
- After redshirting in 2017-18, has appeared in 92-of-96 games.
- 64-of-83 career buckets (77.1 percent) have been from distance and 180-of-216 shots (83.3 percent) have come from beyond the three-point line.
- Entering 2021-22 has averaged 1.5:1 assist-to-turnover ratio and 1.48 turnovers per 40 minutes
- In 5 games, averaged 13.0 points (.488 FG%, .469 3FG% & 1.000 FT%), 3.4 rebounds, 2.5 assists & 1.2 steals while competing for the Ugandan National Team in AfroBasket 2021.

Season Highlights

- Grabbed four rebounds in the season opener vs. UC Riverside (11/9).
- Scored his first points (5) of the season at Brigham Young (11/12).
- Made a pair of threes and totaled a season-best 6 points vs. Arizona State (11/18).

As a Junior in 2020-21

- Appeared in 27 games and earned the first start of his career vs. Colorado State (1/2).
- Averaged career-bests of 4.2 points and 2.0 rebounds in 20.1 minutes per game.
- Set career-highs with 14 pts and five assists at Air Force (1/22).
- Hit a career-high 26 3-pointers & had seven games in which he hit multiple threes.

As a Sophomore in 2019-20

- Appeared in 29 games off the bench, including a career-high 23 straight from Nov. 22-to-Feb. 22.
- A team high 71.4 percent of his field goals were from the bonus distance (20-of-28).
- Opened the season with 22 straight games with one turnover of less.

As a Redshirt Freshman in 2018-19

- Made his collegiate debut vs. Arkansas-Pine Bluff on Nov. 6, 2018, scoring two points in 11 minutes.
- Played at least 10 minutes in 22-of-32 games in which he appeared.
- Scored 13 points off the bench, a 4.3 point average, in the three games (most points off the bench for SDSU) at the Maui Jim Maui Invitational (MJMI), including going 3-for-5 (.600) from three-point range.

As a Freshman (2017-18)

Utilized his redshirt season.

Trending

- Has committed one or fewer turnovers in 82-of-92 career games.
- For his career, he averages 1.4 turnovers per 40 minutes played & has a better than 1.5:1 assist to turnover ratio.

Opponent
UČ RIVERSIDE
ARIZONA STATE 22 2.4 2.4 0.0 0.1-1 1 6 0 0 1 0 UT ARLINGTON 16 0.4 0.3 2.2 0.1-1 0 2 0 0 0 0 VS. Georgetown VS. USC/ST. Joe'S LONG BEACH STATE at Michigan CAL STATE FULLERTON VS. Saint Mary'S UC SAN DIEGO CRISTIAN at UNIV RESNO STATE REVADA at Wyroming at New Mexiko UNIV BOISE STATE at Utlah State AUG MARCH STATE at Utlah State NEW MAXICO at Colorado State at Good State at Good State at Colorado State
UT ARLINGTON 16 0-4 0-3 2-2 0-1-1 0 2 0 0 0 0 vs. Georgetown vs. Georgetown vs. USC/St. Joe's LONG BEACH STATE at Michigan CAL STATE FULLERTON vs. Soint Mary's UC SAN DIEGO SAN DIEGO SAN DIEGO CHRISTIAN at UNIV FRESNO STATE NEVADA at Wyoming at New Mexico UNIV BOISE STATE at Ulah State NEW MEXICO UNIV STATE at Colorado State at Colorado State at Colorado State at Gon Jose State
vs. Georgetown vs. USC/St. Joe's LONG BEACH STATE d Michigan CAL STATE FULLERTON vs. Soint Mary's UC SAN DIEGO SAN DIEGO CHRISTIAN d UMIV FRESNO STATE RESNO STATE RESNO STATE RICADA d Wyoming d New Mexico UNILY BOISE STATE d Ulub State REW MEXICO d T Colorado State d T Colorado State d T Colorado State d T Colorado State
vs. USC/St. Joe's LONG BEACH STATE at Michigan CAL STATE FULLERTON vs. Soint Mary's UC SAN DIEGO GENESTIAN at UNLY FRESNO STATE NOT WORK MAXICO UNLY BOISE STATE at Unity BOISE STATE at Utah State NEW MEXICO LONG LONG
LONG BEACH STATE at Michigan CAL STATE FULLERTON VS. Soint Mary'S UC SAN DIEGO CHISTIAN at UNIV FRESNO STATE NEVADA at Wyoming at New Mexiko UNIV BOISE STATE at Utah State NEW MCXICO at Colorado State at Colorado State at Colorado State at Colorado State at San Jose State
at Michigan CAL STATE FULLERTON VS. Saint Mary's UC SAN DIEGO SAN DIEGO CHRISTIAN at UNIV FRESNO STATE NEVADA at Wyoming at New Mexico UNIV BOISE STATE at Unit State NEW ALL STATE AT COLORED STATE
CAL STATE FULLERTON vs. Soint Mary's US SAN DIEGO SAN DIEGO CHRISTIAN at UNILY PRESNO STATE NORVADA at Wyoming at New Mexico UNILY BOISE STATE at Utoh State NEW MEXICO at Colorado State at Colorado State at Colorado State at State at Goorado State
vs. Saint Mary's UC SAN DIEGO CHRISTIAN at UNIV FRESNO STATE NEVADA at Wyoming at New Mexico UNIV UNIV UNIV UNIV UNIV SOISE STATE at Utah State NEW MEXICO at Colorado State at Colorado State at San Jose State
UC SAN DIEGO SAN DIEGO CHRISTIAN at UNILY FRESNO STATE NEVADA at Wyroming at New Mexico UNILY BOISE STATE at Unin State NEW MEXICO at Colorado State at Colorado State at Colorado State at San Jose State
SAN DIEGO CHRISTIAN at UNILY FEESNO STATE NEVADA at Wyoming at New Mexico UNILY BOISE STATE at Utuh State NEW MEXICO at Coloron State at Colorodo State at State at State
at UNIV FRESNO STATE FRESNO STATE at Wyoming at New Mexico UNIV BOISE STATE at Utah State NEW MEXICO at Colorado State at Son Jose State
FRESNO STATE NEYADA at Wyoming at New Mexico UNIV BOISE STATE at Utuh State NEW MEXICO at Colorado State at State at Colorado State at State
NEVADA at Wyoming at New Mexico UNLY BOISE STATE at Uhih State NEW MEXICO at Colorado State at State
at New Mexico UNLY BOISE STATE at Utuh State NEW MEXICO at Colored State at State at State State at Olorado State at State State
at New Mexico UNITY UNITY BOISE STATE at Utah State NEW MEXICO at Colorado State at Son Jose State
UNLY BOISE STATE at Utoh Storte NEW MEXICO at Colorado State at San Jose State
BOISE STATE at Uhih State NEW MEXICO at Colorado State at Colorado State at San Jose State
at Utah State NEW MEXICO at Colorado State at San Jose State
NEW MEXICO at Colorado State at San Jose State
at Colorado State at San Jose State
at San Jose State
UTAH STATE
at Fresno State
at Boise State
SAN JOSE STATE
COLORADO STATE
at Nevada

2021-22 GAME-RY-GAME STATISTICS

MISCELLANEOUS STATS/SAN DIEGO STATE RECORD

2021-	22 Season		Career	
	Games	SDSU W/L	Games	SDSU W/L
Double-Figure Scoring	0	0-0	3	2-1
15-Point Games	0	0-0	0	0-0
Led SDSU in Scoring	0	0-0	0	0-0
Led SDSU in Rebounding	0	0-0	0	0-0
Led SDSU in Assists	0	0-0	2	1-1
Multiple Steals	0	0-0	7	6-1
One Turnover or Less	4	3-1	81	63-18

Consecutive Games	Current	Long
Consecutive Games Played	35	35*
Scoring A Point	3	9
One Turnover or Less	12	22
* December on autimost and		

IN THE SDSU RECORD BOOK

SINGLE SEASON

Victories

No. 29 - 27 (2019-20)

SEIKO CAREER STATISTICS

	7/11/																		
Year	G-GS	MinAvg.	FG-FGA	Pct.	3P-3PA	Pct.	FT-FTA	Pct.	OR	DR	Reb	Avg.	PF-D	AT	TO	BS	ST	Pts	Avg.
18-19	32-0	389-12.2	17-40	.425	14-33	.424	21-28	.750	3	28	31	1.0	27-0	20	19	1	9	69	2.2
19-20	29-0	359-12.4	28-65	.431	20-54	.370	7-9	.778	4	26	30	1.0	27-0	16	10	0	10	83	2.9
20-21	27-7	542-20.1	34-98	.347	27-82	.329	18-23	.783	6	48	54	2.0	39-0	37	19	0	15	113	4.2
21-22	4-2	98-24.5	4-17	.235	3-14	.214	2-2	1.000	0	9	9	2.3	3-0	2	1	0	2	13	3.3
TOTAL	92-9	1,388-15.1	83-220	.377	64-183	.350	48-62	.774	13	111	124	1.3	96-0	75	49	1	36	278	3.0

Points

Season 23 vs. UC Riverside (11/9/21) Career 29 vs. Colorado (2/13/21)*

Rebounds

Season 8 vs. Arizona State (11/18/21)
Career 10 at Arizona State (1/28/21)*
10 vs. Washington State (1/9/20)*

10 at Arizona State (2/24/19)*

Assists

Season 3 vs. UT Arlington (11/20/21) Career 6 vs. Stanford (3/10/21)*

6 vs. Washington State (3/2/19)*

6 vs. Stanford (2/3/19)*

Field Goals

Season 8 vs. UC Riverside (11/9/21)
Career 10 vs. Washington State (1/9/20)*

Field Goals Attempted

Season 13 vs. UC Riverside (11/9/21) Career 21 vs. Arizona State (12/3/20)*

Three-Point Field Goals

Season 2 vs. UT Arlington (11/20/21)
Career 5 vs. Stanford (2/4/21)*
5 at Arizona (1/30/21)*
5 vs. Colorado (2/27/20)*
5 vs. Pepperdine (11/5/19)*
5 at Arizona State (2/24/19)*

Three-Point FG Attempted

Season 5 vs. UT Arlington (11/20/21) Career 9 vs. Arizona State (12/3/20)* 9 at UCLA (1/19/20)*

Free Throws

Season 7 vs. UT Arlington (11/20/21) 7 vs. UC Riverside (11/9/21) Career 11 vs. Texas (11/22/19)*

Free Throws Attempted

Season 10 vs. Arizona State (11/18/21)
Career 11 at Washington (2/20/21)*
11 at Arizona State (1/28/21)*
11 at Oregon State (11/25/20)*
11 vs Harvard (12/29/19)*

11 vs. Texas (11/22/19)*

<u>Steals</u>

Season 2 vs. Arizona State (11/18/21) Career 4 vs. Colorado (3/13/19)*

Blocked Shots

Season 1 vs. UC Riverside (11/9/21)
Career 2 vs. San Francisco (12/5/18)*
2 at Saint Mary's (12/1/18)*

Minutes Played

Season 33:16 vs. UT Arlington (11/20/21) Career 42 vs. Washington (2/27/20)*

*-at California



3 • MATT BRADLEY

GUARD ● 6-4 ● 220 ● SENIOR - TR SAN BERNARDINO, CALIF. (WASATCH ACADEMY (UTAH)/CALIFORNIA)

2020-21 - Second-Team All-Pac-12

2019-20 - Second-Team All-Pac-12, two-time Pac-12 Player of the Week

Rankings

- NCAA No. 54 Free Throws Made (20), No. 61 Free Throw Attempts (26), No. 287 Free Throw Percentage (.769). No. 319 - Points per Game (14.5)
- MW No. 14 Scoring (14.5/g), No. 12 Free throw Percentage (.769)

Aniek Hite

- In 2020-21, was 1-of-5 players in Division I to average 18.0 points per game, while shooting at least .455 from the field, .364 from the bonus distance, a minimum of .821 from the line, and grabbing 4.6 rebounds per game.
- 1,292 pts. in 85 career games entering 2021-22 (1-of 12 players nationally to score at least 1,290 points in the last three seasons) & left Cal as the No. 21 career scorer.
- Included on the Wooden, Naismith & Jerry West Shooting Guard Award watch lists.
- A physical nightmare to guard...too strong for most guards and fast for most forwards.

Season Highlights

- Led the Aztecs w/23 points vs. UC Riverside (11/9) the most in an Aztec debut since Jerome Habel scored 23 points vs. California on Nov. 18, 2006.
- vs. UC Riverside, did not attempt a 3-pointer in a game for just the 10th time in his college career and just the second time since his freshman year (2018-19).
- Grabbed a season high 8 rebounds vs. Arizona State (11/18).
- Matched a season-best with 7 FTs and hit his first two 3-pointers vs. UT Arlington (11/20).

As a Junior at California (2020-21 Season)

<u>Pac-12 Rankings:</u> No. 3 in scoring, No. 8 in free throw percentage, No. 9 in 3-point field goals, No. 24 in 3-point field goal percentage

NCAA Rankings (top-200): No. 66 in points per game, No. 78 in free throws, No. 114 in free throw percentage, No. 115 in free throw attempts, No. 145 in points, No. 198 in field goal percentage

As a Sophomore at California (2019-20 Season)

<u>Pac-12 Rankings:</u> No. 2 in free throw percentage, No. 5 in scoring, No. 7 in 3-point field goals, No. 8 in minutes, No. 10 in 3-point field goal percentage

NCAA Rankings (top-200): No. 81 in points, No. 84 in free throws, No. 98 in points per game, No. 115 in field goal attempts, No. 144 in field goals, No. 161 in free throw attempts, No. 162 in minutes, No. 169 in 3-point field goals. No. 195 in field goal percentage

As a Freshman at California (2018-19 Season)

<u>Pac-12 Rankings:</u> No. 1 in 3-point field goal percentage, No. 10 in free throw percentage

Trending

- Hit the first 3-pointers of the season vs. UT Arlington (11/20); that halted a streak of three consecutive games without at least one made shot from the bonus distance, the longest of his career.
- Is one of 10 players in the MW who has gone at least 5-of-5 from the line in a game (was 7-of-7 vs. UT Arlington)
- Has scored in double figures in 3-of-4 contests, which leads the team.

		2021-	-22 (JAMI	E-BY-	GAM	E STAT	ISTI	CS				
	Opponent	GS	MP	FG	3FG	FT	O-D-R	PF	TP	Α	то	s	В
	UC RIVERSIDE	*	33	8-13	0-0	7-9	1-1-2	1	23	1	3	1	1
	at Brigham Young	*	23	4-11	0-2	0-0	2-1-3	3	8	2	2	0	0
	ARIZONA STATE	*	30	3-11	0-4	6-10	1-7-8	3	12	1	1	2	0
	UT ARLINGTON	*	33	3-9	2-5	7-7	1-5-6	3	15	3	2	0	0
	vs. Georgetown												
ŀ	vs. USC/St. Joe's												
ĺ	LONG BEACH STATE												
	at Michigan												
	CAL STATE FULLERTON												
	vs. Saint Mary's												
	UC SAN DIEGO												
	SAN DIEGO CHRISTIAN												
	at UNLV												
	FRESNO STATE												
	NEVADA												
	at Wyoming												
	at New Mexico												
	UNLV												
	BOISE STATE												
	at Utah State												
	NEW MEXICO												
	at Colorado State												
	at San Jose State												
	AIR FORCE												
	UTAH STATE												_
	at Fresno State												_
	at Boise State												_
	SAN JOSE STATE												
	COLORADO STATE												
	at Nevada												
,													

MISCELLANEOUS STATS/CSUN & SAN DIEGO STATE RECORD

2021-	22 Season		Career	
Category	Games	SDSU W/L	Games	SDSU/Cal W/L
Double-Figure Scoring	3	3-0	81	32-49
15-Point Games	2	2-0	45	20-25
Led SDSU in Scoring	2	2-0	47	17-30
Led SDSU in Rebounding	0	0-0	13	5-8
Led SDSU in Assists	11	1-0	16	8-8
Multiple Three-Pointers	1	1-0	49	19-30
One Turnover or Less	1	1-0	31	9-22

Consecutive Games	Current	Lond
Consecutive Games Played	17	70
Without Fouling Out	4	24
Scoring A Point	70	70°
At Least One Three-Pointer	1	20

BRADLEY CAREER STATISTICS *- at (- at Califori	<u> 1ia</u>			
Year	G-GS	MinAvg.	FG-FGA	Pct.	3P-3PA	Pct.	FT-FTA	Pct.	OR	DR	Reb	Avg.	PF-D	AT	TO	BS	ST	Pts	Avg.
18-19*	31-17	879-28.0	109-264	.412	50-106	.472	69-87	.763	28	84	112	3.4	84-2	63	58	11	27	337	10.4
19-20*	32-30	1062-33.2	181-414	.437	66-172	.384	131-151	.868	22	136	158	4.9	89-3	49	75	7	15	559	17.5
20-21*	22-19	665-30.2	130-286	.455	40-110	.364	96-117	.821	23	79	102	4.6	59-2	37	61	4	8	396	18.0
21-22	4-4	119-29.8	18-44	.409	2-11	.182	20-26	.769	5	14	19	4.8	10-0	7	8	1	3	58	14.5
TOTAL	89-70	2.725-30.6	438-1.008	.435	158-399	.396	316-381	.829	78	313	391	4.4	242-7	156	202	23	53	1,350	15.2

Points

Season 15 vs. UC Riverside (11/9/21)
Career 18 vs. Boise State (2/25/21)
18 at Fresno State (2/18/21)
18 at UNLV (1/26/20)

Season 6 vs. Arizona State (11/18/21) Career 6 vs. Arizona State (11/18/21)

Assists

Rebounds

Season 4 vs. Arizona State (11/18/21) 4 at Brigham Young (11/12/21) Career 8 at UNLV (3/3/21)

Field Goals

Season 7 vs. UC Riverside (11/9/21)
Career 8 at Fresno State (2/18/21)

Field Goals Attempted

Season 16 vs. UC Riverside (11/9/21) Career 16 vs. UC Riverside (11/9/21)

Three-Point Field Goals

Season 2 vs. UT Arlington (11/20/21)
Career 2 vs. UT Arlington (11/20/21)
2 vs. Boise State (2/25/21)
2 at Fresno State (2/18/21)
2 at UNLV (1/26/20)

Three-Point FG Attempted

Season 6 at Brigham Young (11/12/21) Career 6 at Brigham Young (11/12/21)

Free Throws

Season 5 vs. UT Arlington (11/20/21) Career 5 vs. UT Arlington (11/20/21)

Free Throws Attempted

Season 5 vs. UT Arlington (11/20/21) Career 6 at UNLV (1/26/20)

Steals

Season 1 vs. UT Arlington (11/20/21) 1 vs. Arizona State (11/18/21) Career 4 vs. St. Katherine (12/2/20)


Blocked Shots

Season

Career 1 vs. Boise State (1/11/20) 1 vs. San Diego Christian (12/18/19)

Minutes Played

Season 35:55 at Brigham Young (11/12/21) Career 35:55 at Brigham Young (11/12/21)



4 • TREY PULLIAM

GUARD ● 6-3 ● 180 ● SENIOR - 2L BRYAN, TEXAS (CONSOLIDATED HIGH/NAVARRO COLLEGE)

2020-21 - Honorable Mention All-Mountain West

Rankings

- NCAA No. 232 Minutes per Game (32.5)
- MW No. 15 Minutes (32.5/g)

Quick Hits

- Can play both point and shooting guard & scores from all three levels.
- Among players who began their DI career in 2019-20 and are still competing at the start of this season, his 53 victories and .883 winning percentage (53-7) in his first two seasons rank 2nd in the NCAA and his 159 assists are tops among the group.
- Competed at Navarro College (Corsicana, Texas) for two seasons where he averaged 11.6 points,
 4.9 assists and 3.6 rebounds in 58 games.
- Reached the NJCAA Division I Region XIV championship game in 2018-19.
- Finished his Navarro career ranked second in assists (283), fifth in steals (101) and 11th in scoring (671).

Season Highlights

- Scored 15 pts in the season opener vs. UC Riverside (11/9).
- In a career-high 35:55, he scored 12 points at Brigham Young (11/2) and it was the first time in his major college career the team lost when he reached double digits (8-1).
- Snatched a career-best six rebs. vs. Arizona State (11/18).
- Against UT Arlington (11/20) was 5-of-5 from the line, the first time in his major college career
 he had been perfect from the line w/ more than two attempts in a game & the 5 makes are a
 career-high.

As a Senior (2020-21)

<u>MW Rankings:</u> 1st in assist-to-turnover ratio, 5th in steals, 6th in assists <u>NCAA Rankings:</u> 43rd assist-to-turnover ratio, 102nd in steals, 117th in assists, 220th in assists per game, 225th in steals per game

As a Junior (2019-20)

- Made his major college debut vs. Texas Southern (11/5).
- Appeared in all 32 games as a reserve; one of six players who appeared in every contest.
- Scored a season-high 18 points on 6-of-6 shooting from the floor at UNIV (1/26), becoming the
 fifth player in the Dutcher/Fisher era, and first since Zylan Cheatham (vs. Savannah State, 1128-16), to score at least 18 points without missed a shot from the field (previous four players:
 Cheatham, Aerick Sanders, Kyle Spain and Billy White).

Trending

- For his career (64 games) has a 2.3:1 assist-to-turnover ratio.
- Has scored in double figures in seven of his last nine and eight of his last 13 games.
- Scored in double figures in back-to-back games to open the season. It was just the third time in his
 major college career that he has done it.
- Has played in every game of his major college career and has started in each of the last 32 games.
- Leads the team in minutes played 130 (32.5/g)

	2021	-22 (SAME	-BY-	GAN	IE STA	TIST	ICS				
Opponent	GS	MP	FG	3FG	FT	O-D-R	PF	TP	Α	TO	s	В
UC RIVERSIDE	*	31	7-16	1-3	0-0	1-3-4	3	15	1	2	0	0
at Brigham Young	*	36	5-14	1-6	1-2	0-3-3	3	12	4	0	0	0
ARIZONA STATE	*	31	1-5	0-1	2-4	0-6-6	3	4	4	1	1	0
UT ARLINGTON	*	31	2-6	2-2	5-5	0-1-1	4	-11	2	1	1	0
vs. Georgetown												
vs. USC/St. Joe's												
LONG BEACH STATE												
at Michigan												
CAL STATE FULLERTON												
vs. Saint Mary's												
UC SAN DIEGO												
SAN DIEGO CHRISTIAN												
at UNLV												
FRESNO STATE												
NEVADA												
at Wyoming												
at New Mexico												
UNLV												
BOISE STATE												
at Utah State												
NEW MEXICO												
at Colorado State												
at San Jose State												
AIR FORCE												
UTAH STATE												
at Fresno State												
at Boise State												
SAN JOSE STATE												
COLORADO STATE												
at Nevada												

(tray PULL-ee-um)

MISCELLANEOUS STATS/SAN DIEGO STATE RECORD											
	22 Season Games	SDSU W/L	Career Games	SDSU W/L							
Double-Figure Scoring	3	2-1	11	10-1							
15-Point Games	1	1-0	5	5-0							
Led SDSU in Scoring	0	0-0	0	0-0							
Led SDSU in Rebounding	0	0-1	1	0-1							
Led SDSU in Assists	2	1-1	22	16-6							
Multiple Steals	0	0-0	14	12-2							
One Turnover or Less	3	2-1	46	39-7							

	Consecutive Games	Current	Lon
•	Consecutive Games Played	64	64
	Scoring A Point	18	18
	One Turnover or Less	3	
•			

* - Denotes an active stre

IN THE SDSU RECORD BOOK

SINGLE SEASON

Victories

No. 11 - 30 (2019-20)

PULLIAM CAREER STATISTICS

IULL	IAINI V	<u>anlln jir</u>	<u> </u>																
Year	G-GS	MinAvg.	FG-FGA	Pct.	3P-3PA	Pct.	FT-FTA	Pct.	OR	DR	Reb	Avg.	PF-D	AT	TO	BS	ST	Pts	Avg.
19-20	32-0	561-17.5	43-98	.439	7-21	.333	14-22	.636	12	48	60	1.9	42-1	60	28	2	19	107	3.3
20-21	28-28	730-26.1	85-207	.411	13-48	.271	20-30	.667	15	70	85	3.0	55-0	99	42	0	39	203	7.3
21-22	4-4	130-32.5	15-41	.366	4-12	.333	8-11	.727	1	13	14	3.5	13-0	11	4	0	2	42	10.5
TOTAL	64-32	1,421-22.2	143-346	.413	24-81	.296	42-63	.667	28	131	159	2.5	110-1	170	74	2	60	352	5.5

Points

Season 14 vs. Arizona State (11/18/21) Career 14 vs. Arizona State (11/18/21)

Rebounds

Season 4 vs. UT Arlington (11/20/21)
Career 5 vs. San Jose State (2/10/21)
5 vs. San Jose State (2/8/21)

Assists
Season 3 vs. UT Arlington (11/20/21)
3 vs. Arizona State (11/18/21)

Career 6 vs. Wyoming (1/28/21)

Field Goals

Season 4 vs. Arizona State (11/18/21) Career 6 at Utah State (1/16/21)

Field Goals Attempted

Season 10 vs. Arizona State (11/18/21) Career 10 vs. Arizona State (11/18/21)

Three-Point Field Goals

Season 2 vs. Arizona State (11/18/21) Career 2 vs. Arizona State (11/18/21) 2 vs. Wyoming (3/11/21)

Three-Point FG Attempted

Season 6 vs. Arizona State (11/18/21) Career 6 vs. Arizona State (11/18/21)

Free Throws

Season 5 vs. UC Riverside (11/9/12)
Career 5 vs. UC Riverside (11/9/12)
5 vs. Nevada (3/12/21)

Free Throws Attempted

Season 6 vs. Arizona State (11/18/21) 6 vs. UC Riverside (11/9/12) Career 7 vs. Nevada (3/12/21) 7 at Fresno State (2/20/21)

Steals

Season 3 vs. UT Arlington (11/20/21) Career 5 at Utah State (1/16/21)

Blocked Shots

Season

Career 1 vs. Pepperdine (12/6/20)

Minutes Played

Season 30:00 vs. UT Arlington (11/20/21) Career 30:00 vs. UT Arlington (11/20/21)



5 • LAMONT BUTLER

GUARD ◆ 6-2 ◆ 200 ◆ SOPHOMORE - 1L MORENO VALLEY, CALIF. (RIVERSIDE POLY HIGH)

2020-21 - Mountain West Scholar-Athlete, Academic All-Mountain West

Rankings

- NCAA No. 216 Steals per Game (1.75), No. 225 Total Steals (7)
- MW No. T-6 Steals (1.75/g), No. 13 Free Throw Percentage (.688)

Quick Hits

- A physical point guard, who is equally comfortable getting to the rim, shooting from midrange or dishing the ball to his teammates.
- Rated a four-star recruit by ESPN and three-star talent by Rivals.com and 247Sports.com.
- Named one of the class of 2020's top-50 point guards nationally by ESPN (No. 30).
- Passed NBA Hall of Famer Reggie Miller as Poly's all-time leading scorer with more than 1,800-career points, shooting .432 (642-of-1,485) from the floor, with 559 assists and 271 steals.

Season Highlights

- Equaled a career-high 5 FTs in the season-opener vs. UC Riverside (11/9).
- Scored a career-best 14 points vs. Arizona State (11/18), including a career-high 2 threes & 5 FTs in 28-50
- Played a career-high 30:00 & led the team w/ 3 steals vs. UT Arlington (11/20).

As a Freshman (2020-21 Season)

- Is the only player to compile at least 13 points & five steals off the bench (at Utah State on 1/16) for SDSU, regardless of class, in the last 25 years.
- Combine his 13 pts & 5 steals at Utah State & he is just the third San Diego State true freshman
 to have at least that many points and steals in a game since the start of the 1996-97 season
 (Kyle Spain & Richie Williams in 2005-06).
- Was the first Aztec true freshman to start back-to-back games since Nathan Mensah on March 15 & 16, 2019 and is just the third freshman in the previous four seasons to start a game for SDSU (Matt Mitchell & Nathan Mensah).

Trending

Has appeared in all 32 games of his college career, including two starts in 2020-21.

Opponent	GS	MP	FG	3FG	FT	O-D-R	PF	TP	Α	TO	S	В
UC RIVERSIDE		16	0-1	0-0	5-6	0-1-1	3	5	1	2	0	0
at Brigham Young		13	2-5	0-1	0-1	0-1-1	5	4	0	2	2	0
ARIZONA STATE	*	29	4-10	2-6	4-6	0-3-3	2	14	3	3	2	0
UT ARLINGTON	*	30	3-7	1-2	2-3	0-4-4	2	9	3	5	3	0
vs. Georgetown												
vs. USC/St. Joe's												
LONG BEACH STATE												
at Michigan												
CAL STATE FULLERTON												
vs. Saint Mary's												
UC SAN DIEGO												
SAN DIEGO CHRISTIAN												
at UNLV												
FRESNO STATE												
NEVADA												
at Wyoming												
at New Mexico												
UNLV												
BOISE STATE												
at Utah State												
NEW MEXICO												
at Colorado State												_
at San Jose State												
AIR FORCE												
UTAH STATE												
at Fresno State												
at Boise State												
SAN JOSE STATE												
COLORADO STATE												
at Nevada												

2021-22 GAME-RY-GAME STATISTICS

MISCELLANEOUS STATS/SDSU RECORD									
2021-2	22 Season Games	SDSU W/L	Career Games	SDSU W/L					
Double-Figure Scoring	1	1-0	6	5-1					
Led SDSU in Scoring	1	1-0	1	1-0					
Led SDSU in Rebounding	0	0-0	0	0-0					
Led SDSU in Assists	1	1-0	5	5-0					
Multiple Three-Pointers	1	1-0	2	2-0					
One Turnover or Less	0	0-0	21	19-2					
Consecutive Games	Current	Long							
Consecutive Games Played	32	32*							
Scoring A Point	8	11							
One Turnover or Less		5							

* - Denotes an active streak

BUTLER CAREER STATISTICS

DUIL		IVERIV AIVI	101140																
Year	G-GS	MinAvg.	FG-FGA	Pct.	3P-3PA	Pct.	FT-FTA	Pct.	OR	DR	Reb	Avg.	PF-D	AT	TO	BS	ST	Pts	Avg.
20-21	28-2	347-12.4	40-101	.396	9-31	.290	32-48	.667	5	43	48	1.7	49-1	43	35	1	24	121	4.3
21-22	4-2	88-22.0	9-23	.391	3-9	.333	11-16	.688	0	9	9	2.3	12-1	7	12	0	7	32	8.0
TOTAL	32-4	435-13.6	49-124	.395	12-40	.300	43-64	.672	5	52	57	1.8	61-2	50	47	1	31	153	4.8

Points

Season 3 vs. UT Arlington (11/20/21) 3 at Brigham Young (11/12/21) Career 13 at Air Force (1/22/21)

Rebounds

Season 2 vs. UT Arlington (11/20/21) Career 2 vs. UT Arlington (11/20/21)

Assists

Season 1 at Brigham Young (11/12/21)
Career 2 at Air Force (1/22/21)

Field Goals

Season 1 vs. UT Arlington (11/20/21)

1 vs. Arizona State (11/18/21) 1 at Brigham Young (11/12/21)

Career 5 at Air Force (1/22/21)

Field Goals Attempted

Season 4 at Brigham Young (11/12/21)
Career 9 at Air Force (1/22/21)
9 vs. St. Katherine (12/2/20)

Three-Point Field Goals

Season 1 vs. UT Arlington (11/20/21) 1 at Brigham Young (11/12/21) Career 4 vs. St. Katherine (12/2/20)

Three-Point FG Attempted

Season 4 at Brigham Young (11/12/21) Career 8 vs. St. Katherine (12/2/20)

Free Throws

Season Career

Free Throws Attempted

Season Career

Steals

Season 1 at Brigham Young (11/12/21) 1 vs. UC Riverside (11/9/21)

Career 2 at Air Force (1/24/21)

Blocked Shots

Season Career

Minutes Played

Season 11:55 vs. UT Arlington (11/20/21) Career 16:27 vs. St. Katherine (12/2/20)



10 • KEITH DINWIDDIE JR.

GUARD ● 6-0 ● 185 ● SOPHOMORE - SQ LOS ANGELES, CALIF. (FAIRFAX SENIOR HIGH)

Quick Hits

- A shooting guard who can provide instant offense off the bench.
- Named a three-star recruit and one of the class of 2020's top-50 shooting guards nationally (No. 47) by Rivals.com.
- As a HS senior, he earned Western League Most Valuable Player honors as well as co-Player of the Year for both the All-City Open Division & All-CIF LA City Section.
- In two varsity seasons, as a junior and senior, his team went 53-8 overall, including 22-0 in Western League action which resulted in back-to-back league championships.
- As a junior, led his team to the Los Angeles City Section Open Division championship, the No. 5
 ranking in the state and No. 22 in the nation.

Season Highlights

- Played 6 mins in the season opener vs. UC Riverside (11/9) and had one steal.
- Scored his first bucket of the campaign, a 3-pointer, at Brigham Young (11/12).
- Grabbed a career-high 2 rebounds vs. UT Arlington (11/20).

As A Freshman (2020-21 Season)

- Made his college debut vs. UC Irvine (11/27) & knocked down two 3-ptrs in just over a minute
- Averaged 0.818 points per minutes played, which was tops on the squad.
- Averaged 32.7 points per 40 minutes played.

Trending

- For his career 75.0 percent of his buckets are from the bonus distance (12-of-16) and 73.7 percent of his shots (28-of-38) are from downtown.
- His .448 field goal & .455 3-point field goal percentages were the highest among scholarship freshmen on the roster last season.
- Has appeared in four consecutive games to open the season, and including the NCAA tournament last year, has appeared in five straight games, a career-high.

	ZUZI	-22 (AMI	C- D Y-	UAN	VE 214	1131	IC				
Opponent	GS	MP	FG	3FG	FT	O-D-R	PF	TP	Α	TO	S	В
<u>UC RIVERSIDE</u>		6	0-1	0-0	0-0	0-0-0	1	0	0	0	1	0
at Brigham Young		- 11	1-4	1-4	0-0	0-0-0	0	3	1	0	1	0
ARIZONA STATE		4	1-1	0-0	0-0	0-0-0	0	2	0	_1_	0	0
UT ARLINGTON		12	1-3	1-2	0-0	0-2-2	0	3	0	0	0	0
vs. Georgetown												_
vs. USC/St. Joe's												_
LONG BEACH STATE												_
at Michigan												_
CAL STATE FULLERTON												_
vs. Saint Mary's												
UC SAN DIEGO												_
SAN DIEGO CHRISTIAN												
at UNLV												
FRESNO STATE												_
NEVADA												
at Wyoming												_
at New Mexico												_
UNLV												_
BOISE STATE												_
at Utah State												_
NEW MEXICO												_
at Colorado State												_
at San Jose State												_
AIR FORCE												_
UTAH STATE												_
at Fresno State												_
at Boise State												
SAN JOSE STATE												_
COLORADO STATE												_
at Nevada												_

2021-22 GAME-RY-GAME STATISTICS

MISCELLANEOUS STATS/SDSU RECORD

2021-	22 Season		Career						
Category	Games	SDSU W/L	Games	SDSU W/L					
Double-Figure Scoring	0	0-0	2	2-0					
Led SDSU in Scoring	0	0-0	0	0-0					
Led SDSU in Rebounding	0	0-0	0	0-0					
Led SDSU in Assists	0	0-0	0	0-0					
Multiple Three-Pointers	0	0-0	2	2-0					
One Turnover or Less	4	3-1	10	8-2					

Consecutive Games	Current	Lor
Consecutive Games Played	5	
Scoring A Point	3	
One Turnover or Less	11	11

^{* -} Denotes an active streak

DINWIDDIE IR CARFER STATISTICS

PIIII	TIPPIL	JIV. CHILL	LIX JIAII	31163															
Year	G-GS	MinAvg.	FG-FGA	Pct.	3P-3PA	Pct.	FT-FTA	Pct.	OR	DR	Reb	Avg.	PF-D	ΑT	TO	BS	ST	Pts	Avg.
20-21	7-0	44-6.3	13-29	.448	10-22	.455	0-0	.000	1	1	2	0.3	1-0	3	1	0	2	36	5.1
21-22	4-0	33-8.3	3-9	.333	2-6	.333	0-0	.000	0	2	2	0.5	1-0	1	1	0	2	8	2.0
TOTAL	11-0	77-7.0	16-38	.421	12-28	.429	0-0	.000	1	3	4	0.4	2-0	4	2	0	4	44	4.0

SEASON/CAREER HIGHS Season Career Rebounds Season Career **Assists** Season Career Field Goals Season Career Field Goals Attempted Career **Three-Point Field Goals** Season Career **Three-Point FG Attempted** Season Career Free Throws Season Career **Free Throws Attempted** Season **Steals** Season Career **Blocked Shots** Career **Minutes Played**

Career



11 • DEMARSHAY JOHNSON JR.

FORWARD ● 6-9 ● 225 ● FRESHMAN - HS RICHMOND, CALIF. (SALESIAN COLLEGE PREP)

Quick Hits

- A 2021 graduate of Salesian College Prep in Richmond, Calif.
- A three-star recruit according to Rivals and 247Sports, who also had him rated as the No. 27
 center in the nation.
- In four seasons, he helped his team to a 101-12 record, including a 37-0 mark in Tri-County Athletic League (TCAL) play.
- The program won three TCAL championships and back-to-back (2017-18 & 2018-19) CIF North Coast Section Division III titles.
- As a sophomore earned honorable mention All-TCAL distinction as Salesian went 31-1, including 10-0 in league play.
- As a junior (2019-20) Salesian posted a 25-7 record, were TCAL champions with a 10-0 mark, and reached the semifinals of the CIF North Coast Section Open Division playoffs.
- In each of his first three years, Salesian finished the season nationally ranked No. 16 (2017-18),
 No. 14 (2018-19) and No. 31 (2019-20) according to maxpreps.com.

ZUZI-ZZ WAME-DI-WAME STATISTICS											
Opponent	GS	MP	FG	3FG	FT	O-D-R	PF	TP	A TO	S	В
UC RIVERSIDE		DNP									
at Brigham Young		DNP									
ARIZONA STATE		DNP									
UT ARLINGTON		DNP									_
vs. Georgetown											
vs. USC/St. Joe's											_
LONG BEACH STATE											_
at Michigan											_
CAL STATE FULLERTON											_
vs. Saint Mary's											
UC SAN DIEGO											_
SAN DIEGO CHRISTIAN											_
at UNLV											_
FRESNO STATE											_
NEVADA											
at Wyoming											
at New Mexico											_
UNLV											_
BOISE STATE											_
at Utah State											
NEW MEXICO											
at Colorado State											_
at San Jose State											_
AIR FORCE											_
UTAH STATE											
at Fresno State											_
at Boise State											_
SAN JOSE STATE											_
COLORADO STATE											_
at Nevada											

2021-22 GAME-RY-GAME STATISTICS

MISCELLANEOUS STATS/SAN DIEGO STATE RECORD										
2021-22 Season Career										
Category	Games	SDSU W/L	Games	SDSU W/L						
Double-Figure Scoring	0	0-0	0	0-0						
15-Point Games	0	0-0	0	0-0						
20-Point Games	0	0-0	0	0-0						
Led SDSU in Scoring	0	0-0	0	0-0						
Led SDSU in Rebounding	0	0-0	0	0-0						
Led SDSU in Assists	0	0-0	0	0-0						
Multiple Steals	0	0-0	0	0-0						
One Turnover or Less	0	0-0	0	0-0						

Consecutive Games	Current	Long
Double-Figure Scoring	-	
Consecutive Games Played	-	
Without Fouling Out	-	
With A Steal	-	
One Turnover or Less	-	

^{* -} Denotes an active streak

IAIII			DEED	STATIST	
III)HI	M(1)/L	IK (V	KFFK		11

30111	15011 3	III SAILEE	I DIMIID	1145															
Year	G-GS	MinAvg.	FG-FGA	Pct.	3P-3PA	Pct.	FT-FTA	Pct.	OR	DR	Reb	Avg.	PF-D	AT	TO	BS	ST	Pts	Avg.
21-22	0-0	0-0.0	0-0	.000	0-0	.000	0-0	.000	0	0	0	0.0	0-0	0	0	0	0	0	0.0

Points

Season Career

6 vs. Wyoming (1/30/21)

Rebounds

Season Career

er 2 at Air Force (1/24/21)

<u>Assists</u>

Season Career

cureer

Field Goals

Season

Career 2 vs. Wyoming (1/30/21)

2 at Air Force (1/24/21)

Field Goals Attempted

Season

Career 3 at Air Force (1/24/21)

Three-Point Field Goals

Season

Career

Three-Point FG Attempted

Season Career

Free Throws

Season

Career 2 vs. Wyoming (1/30/21)

Free Throws Attempted

Season

Career 2 vs. Wyoming (1/30/21) 2 at Air Force (1/24/21)

Season Season

Career

Blocked Shots

Season Career

Minutes Played

Season

Career 3:44 vs. St. Katherine (12/2/20)



14 • CADE ALGER

FORWARD ◆ 6-9 ◆ 190 ◆ SOPHOMORE - SQ RIPON, CALIF. (RIPON CHRISTIAN HIGH/SEATTLE U)

2020-21 - Academic All-Mountain West

Quick Hits

 A walk-on whose .833 field goal percentage (5-of-6), without minimums applied, was the highest on the squad in 2020-21.

As a Redshirt Freshman (2020-21 Season)

- Made his collegiate debut vs. UC Irvine (11/27).
- Saw a season-high 3:44 of action vs. St. Katherine (12/2).
- Recorded his first collegiate points at Air Force (1/22).
- Scored four points and grabbed the first two rebounds of his career at Air Force (1/24).
- Went 2-of-2 from the floor & the line against Wyoming (1/30) to set a career-high w/ 6 pts.
- Scored in back-to-back games (at Air Force 1/22 & 1/24) for the first time in his college career.
- Five consecutive appearances (Jan. 22 at Air Force-to-Feb. 8 vs. San Jose State) are a career-high.

As a Freshman at Seattle U (2019-20 Season)

Utilized his redshirt season.

High School

- A graduate of Ripon (Calif.) Christian High School.
- As a senior averaged 18.0 points, 13.2 rebounds and 3.0 assists (according to MaxPreps.com) and finished his career with more than 1,000 points.
- Led his team to a 20-11 record, 10-2 in Trans Valley League (TVL) play, and a berth in the CIF state tournament in 2018-19 and a two-time first-team All-TVL selection.
- In his senior year (2018-19) was named a first-team Front Row Preps All-Region and CalltiSports. com All-State performer as well as D5 Scholar Athlete of the Year.
 As a junior, led the team to the CIF Sac-Joaquin Division 6 Section championship, was named

Modesto Bee All-District Team and earned the CIF Sac-Joaquin Sportsmanship Award.

4	LUZI	-22 0	AIVI	r-n i-	UAN	AL SIA	וכוו	IC)				
Opponent	GS	MP	FG	3FG	FT	O-D-R	PF	TP	A T	0	s	В
UC RIVERSIDE		DNP										
at Brigham Young		DNP										
ARIZONA STATE		DNP										
UT ARLINGTON		DNP										
vs. Georgetown												
vs. USC/St. Joe's												
LONG BEACH STATE												
at Michigan												
CAL STATE FULLERTON												
vs. Saint Mary's												
UC SAN DIEGO												
SAN DIEGO CHRISTIAN												
at UNLV												
FRESNO STATE												
NEVADA												
at Wyoming												
at New Mexico												
UNLV												
BOISE STATE												
at Utah State												
NEW MEXICO												
at Colorado State												
at San Jose State												
AIR FORCE												
UTAH STATE												_
at Fresno State												
at Boise State												
SAN JOSE STATE												
COLORADO STATE												

2021-22 GAME-RY-GAME STATISTICS

(AL-jer)

MISCELLANEOUS STATS/SAN DIEGO STATE RECORD 2020-21 Season Career SDSU W/I Double-Figure Scoring 0-0 0-0 15-Point Games 0-0 0-0 Led SDSU in Scoring 0-0 0-0 Led SDSU in Rebounding 0-0 0-0 Led SDSU in Assists 0-0 0-0 **Multiple Three-Pointers** 0-0 0-0 One Turnover or Less 0-0 **Consecutive Games** Long Consecutive Games Played Without Fouling Out 8* Scoring A Point At Least One Three-Pointer 8* One Turnover or Less

ALGER CAREER STATISTICS

VEAF	II SAII	FEIL SIVII	01140																
Year	G-GS	MinAvg.	FG-FGA	Pct.	3P-3PA	Pct.	FT-FTA	Pct.	OR	DR	Reb	Avg.	PF-D	AT	TO	BS	ST	Pts	Avg.
20-21	8-0	17-2.1	5-6	.833	0-0	.000	3-5	.600	2	0	2	0.3	1-0	0	1	0	0	13	1.6
21-22	0-0	0-0.0	0-0	.000	0-0	.000	0-0	.000	0	0	0	0.0	0-0	0	0	0	0	0	0.0
TOTAL	8-0	17-2.1	5-6	.833	0-0	.000	3-5	.600	2	0	2	0.3	1-0	0	1	0	0	13	1.6

^{* -} Denotes an active streak

Points

Season 6 vs. UC Riverside (11/9/21) Career 23 at Fordham (1/27/21)*

Rebounds

Season 6 vs. UC Riverside (11/9/21)
Career 6 vs. UC Riverside (11/9/21)
6 vs. Rhode Island (2/27/21)*

Assists

Season 1 vs. UT Arlington (11/20/21)
Career 5 vs. Rhode Island (2/27/21)*

Field Goals

Season 1 vs. Arizona State (11/18/21) 1 at Brigham Young (11/12/21)

1 vs. UC Riverside (11/9/21) Career 8 at Fordham (1/27/21)*

Field Goals Attempted

Season 5 at Brigham Young (11/12/21)
Career 15 at Fordham (1/27/21)*

Three-Point Field Goals

Season Career

7 at Fordham (1/27/21)*

Three-Point FG Attempted

Season 2 at Brigham Young (11/12/21) Career 11 at Fordham (1/27/21)*

Free Throws

Season 4 vs. UC Riverside (11/9/21)
Career 8 vs. Rhode Island (2/27/21)*

Free Throws Attempted

Season 5 vs. UC Riverside (11/9/21) Career 9 vs. Rhode Island (2/27/21)*

Steals

Season 1 vs. Arizona State (11/18/21) Career 3 vs. Richmond (3/4/21)*

Blocked Shots

Season 1 vs. UT Arlington (11/20/21) 1 vs. Arizona State (11/18/21) 1 vs. UC Riverside (11/9/21) Career 3 vs. Rhode Island (2/27/21)*

Minutes Played

Season 14:23 vs. UC Riverside (11/9/21) Career 34 vs. Rhode Island (2/27/21)*

* - at Duquesne



20 • CHAD BAKER-MAZARA

GUARD ● 6-7 ● 190 ● SOPHOMORE - TR SANTO DOMINGO, DOMINICAN REPUBLIC (SPIRE ACADEMY (OHIO)/DUQUESNE)

Rankings

MW - No. T-15 - Blocks (0.75/g)

Quick Hits

- One of 15 players nationally to average 15.6 points, 4.7 rebounds, 1.9 assists, 1.6 steals and 1.4 blocks per 40 minutes played, 1-of-4 to return this season and the only underclassman in the group.
- His 41.7 percent from the bonus distance last year was the second highest for a freshman in Duquesne history, led the team, and would have ranked No. 4 on SDSU's Division I freshman record book
- One of two players in the nation last year to go at least 5-of-5 from distance, dish out at least five assists and nab at least three steals in a game. Baker-Mazara did it against Rhode Island (1/20/21)
- Is believed to be the first Aztecs basketball player to hail from the Dominican Republic.

Season Highlights

- Made his Aztec debut vs. UC Riverside (11/9) where he equaled his career-best w/ 6 rebs.
- Against UT Arlington (11/20), picked up his first assist as an Aztec.

As a Freshman at Duquesne (2020-21 Season)

<u>A-10 Rankings:</u> 3rd in 3-point field goal percentage. 11th in blocked shots NCAA Rankings: 268 in blocked shots per game

Trending

 Has appeared in the scoring column in 18 of his 19 career games, including all three games as an Aztec.

2021-22 GAME-BY-GAME STATISTICS												
Opponent	GS	MP	FG	3FG	FT	O-D-R	PF	TP	Α	TO	S	В
UC RIVERSIDE		14	1-4	0-1	4-5	0-6-6	0	6	0	0	0	1
at Brigham Young		7	1-5	0-2	0-0	0-1-1	2	2	0	1	0	0
ARIZONA STATE		- 11	1-4	0-1	2-2	1-1-2	1	4	0	0	1	_1
UT ARLINGTON		10	0-3	0-1	2-2	0-0-0	2	2	1	1	0	1
vs. Georgetown												
vs. USC/St. Joe's												
LONG BEACH STATE												
at Michigan												
CAL STATE FULLERTON												
vs. Saint Mary's												
UC SAN DIEGO												
SAN DIEGO CHRISTIAN												
at UNLV												
FRESNO STATE												
NEVADA												
at Wyoming												
at New Mexico												_
UNLV												
BOISE STATE												
at Utah State												
NEW MEXICO												
at Colorado State												
at San Jose State												
AIR FORCE												
UTAH STATE												
at Fresno State												
at Boise State												
SAN JOSE STATE												
COLORADO STATE												
at Nevada												

(MUH-zar-uh)

MISCELLANEOUS STATS/SAN DIEGO STATE & DUQUESNE RECORD

2021-	22 Season		Career	
Category	Games	SDSU W/L	Games	SDSU & DU W/L
Double-Figure Scoring	0	0-0	5	4-1
15-Point Games	0	0-0	4	4-0
Led SDSU in Scoring	0	0-0	3	3-0
Led SDSU in Rebounding	0	0-0	0	0-0
Led SDSU in Assists	0	0-0	1	1-0
Multiple Three-Pointers	0	0-0	6	4-2
One Turnover or Less	3	2-1	15	7-8

Consecutive Games	Current	Long
Consecutive Games Played	7	8
Without Fouling Out	6	6*
Scoring A Point	17	17*
At Least One Three-Pointer	-	4
One Turnover or Less	4	11

BAKER-MAZARA CAREER STATISTICS at Duavesne G-GS Min.-Avg. FG-FGA Pct. 3P-3PA Pct. FT-FTA Pct. OR DR Reb PF-D ΑT TO BS ST Pts Avg. Avg. 20-21 25-60 33 45-4 15-13 366-24.4 46-105 438 .417 26-32 813 10 43 2.9 17 13 13 15 143 9.5 21-22 4-0 42-10.5 3-16 .188 0-5 .000 8-9 .889 8 2.3 5-0 14 3.5 TOTAL 19-13 408-21.4 49-121 .405 25-65 .385 34-41 .829 11 41 52 2.9 50-4 18 15 16 157

Season

Career 2 vs. San Jose State (2/8/21)

2 vs. Texas Southern (11/5/19)

Rebounds

1 vs. San Jose State (2/8/21)

1 vs. UC Irvine (11/27/20)

Assists

Season

Career 1 vs. Wyoming (1/30/21)

1 at Air Force (1/22/21)

1 vs. St. Katherine (12/2/20)

1 vs. New Mexico (2/11/20)

1 vs. Cal Poly (12/28/19)

Field Goals

Season

Career

1 vs. San Jose State (2/8/21)

1 vs. Wyoming (1/28/21) 1 vs. Texas Southern (11/5/19)

Field Goals Attempted

Season

2 vs. San Diego Christian (12/18/19) Career

2 vs. Texas Southern (11/5/19)

Three-Point Field Goals

Season Career

Three-Point FG Attempted

Career

1 vs. San Diego Christian (12/18/19)

Free Throws

Season

Career 1 vs. Cal Poly (12/28/19)

Free Throws Attempted

Season

Career 2 vs. Cal Poly (12/28/19)

<u>Steals</u>

1 vs. San Jose State (2/8/21) 1 vs. Wyoming (1/30/21)

1 at Air Force (1/22/21)

1 vs. Texas Southern (11/5/19)

Blocked Shots

Career

Minutes Played

Season

4 vs. San Diego Christian (12/18/19)



21 • JARED BARNETT

GUARD • 6-1 • 145 • JUNIOR - SQ PLAYA VISTA, CALIF. (WESTCHESTER HIGH)

2020-21 - Mountain West Scholar-Athlete, Academic All-Mountain West

Quick Hits

A non-scholarship player who has appeared in 18 games in his two seasons as an Aztec.

As A Sophomore (2020-21 Season)

- Made his season debut vs. UC Irvine (11/27) and grabbed his first collegiate rebound.
- In a season-high 3:44 vs. St. Katherine (12/2) picked up his first assist and attempted his first shot of the season.
- Scored vs. Wyoming (1/28) & vs. San Jose State (2/8).

As A Freshman (2019-20 Season)

- Made his collegiate debut vs. Texas Southern (11/5).
- Bucket came vs. Texas Southern where he also picked up his steal.

High School

- A 2019 graduate of Westchester High School in Los Angeles, Calif.
- Earned second-team All-Western League honors as a senior after averaging 13.0 points, 6.0 assists and 3.0 rebounds per game.

2021-22 GAME-BY-GAME STATISTICS											
Opponent	GS	MP	FG	3FG	FT	O-D-R	PF	TP	A TO	S	В
UC RIVERSIDE		DNP									
at Brigham Young		DNP									
ARIZONA STATE		DNP									
UT ARLINGTON		DNP									
vs. Georgetown											
vs. USC/St. Joe's											
LONG BEACH STATE											
at Michigan											
CAL STATE FULLERTON											
vs. Saint Mary's											
UC SAN DIEGO											
SAN DIEGO CHRISTIAN											
at UNLV											
FRESNO STATE											
NEVADA											
at Wyoming											
at New Mexico											
UNLV											
BOISE STATE											
at Utah State											
NEW MEXICO											
at Colorado State											
at San Jose State											
AIR FORCE											
UTAH STATE											
at Fresno State											
at Boise State											
SAN JOSE STATE											
COLORADO STATE											
at Nevada											

2020-	21 Season		Career	
Category	Games	SDSU W/L	Games	SDSU W/L
Double-Figure Scoring	0	0-0	0	0-0
15-Point Games	0	0-0	0	0-0
Led SDSU in Scoring	0	0-0	0	0-0
Led SDSU in Rebounding	0	0-0	0	0-0
Led SDSU in Assists	0	0-0	0	0-0
Multiple Three-Pointers	0	0-0	0	0-0
One Turnover or Less	0	0-0	18	17-1
Consecutive Games	Current	Long		
Consecutive Games Played	1	5		
Without Fouling Out	18	18*		
Scoring A Point		1		
At Least One Three-Pointer	-	-		
One Turnover or Less	18	18*		

BARNETT CARFFR STATISTICS

PAINI	APII A	AILEEIL SIA	11121162																
Year	G-GS	MinAvg.	FG-FGA	Pct.	3P-3PA	Pct.	FT-FTA	Pct.	OR	DR	Reb	Avg.	PF-D	AT	TO	BS	ST	Pts	Avg.
19-20	10-0	16-1.6	1-6	.167	0-1	.000	1-2	.500	0	0	0	0.0	5-0	2	2	0	1	3	0.3
20-21	8-0	17-2.1	2-3	.667	0-0	.000	0-0	.000	0	2	2	0.3	1-0	4	3	0	3	4	0.5
21-22	0-0	0-0.0	0-0	.000	0-0	.000	0-0	.000	0	0	0	0.0	0-0	0	0	0	0	0	0.0
TOTAL	18-0	33-1.8	3-9	333	0-1	000	1-2	500	0	2	2	0.1	6-0	6	5	0	4	7	0.4

Points

Season 1 at Brigham Young (11/12/21) 1 vs. UC Riverside (11/9/21) Career 25 at Pepperdine (1/25/20)*

Rebounds

Season 3 at Brigham Young (11/12/21) Career 11 vs. Santa Clara (2/15/18)*

Assists

Season Career

2 vs. Pacific (1/16/20)* 2 vs. Grambling (12/15/18)*

Field Goals

Season

reer 9 at Pepperdine (1/25/20)* 9 vs. Maine (11/16/19)*

Field Goals Attempted

Season 2 vs. Arizona State (11/18/21)
Career 12 at Pepperdine (1/25/20)*

Three-Point Field Goals

Season

Career 1 at San Francisco (2/27/20)* 1 at Pepperdine (1/25/20)* 1 vs. Pepperdine (2/1/18)*

Three-Point FG Attempted

Season 1 vs. UC Riverside (11/9/21)
Career 1 vs. UC Riverside (11/9/21)
1 vs. Sonta Clara (3/5/20)*
1 at San Francisco (2/27/20)*
1 at Pepperdine (1/25/20)*
1 vs. Pepperdine (2/1/18)*
1 at San Diego (1/18/18)*
1 vs. Oklahoma (11/24/17)*

Free Throws

Season 1 at Brigham Young (11/12/21) 1 vs. UC Riverside (11/9/21) Career 6 at Pepperdine (1/25/20)*

1 vs. Walla Walla (11/14/17)*

6 at San Diego (2/21/19)*

Free Throws Attempted

Season 2 at Brigham Young (11/12/21) 2 vs. UC Riverside (11/9/21) Career 12 vs. Florida A&M (12/16/19)*

Steals Season

Career 4 vs. Ball State (12/25/19)*

Blocked Shots

Season 1 vs. UC Riverside (11/9/21) Career 4 at Saint Mary's (1/30/20)* 4 at Santa Clara (1/6/18)*

Minutes Played

Season 10:20 vs. UC Riverside (11/9/21) Career 38 at Santa Clara (1/6/18)*

* - at Portland



22 • TAHIROU DIABATE

FORWARD • 6-9 • 225 • SENIOR - TR (tuh-HERO DEE-uh-BOT-aye)
BAMAKO, MALI (TEIKYO NAGAOKA HIGH (NIIGATA, JAPAN)/PORTLAND)

Quick Hits

- A transfer who is immediately available and has one year of eligibility remaining.
- Opted out of the 2020-21 season.
- Has appeared in the scoring column in 89-of-94 career games & 68 of the last 69 games in which
 he has competed
- Speaks Bambara (native language of Mali), English, French, Spanish and Japanese.

Season Highlights

• Made his Aztec debut vs. UC Riverside (11/9) with a block, two boards and one point.

As A Senior at Portland (2020-21 Season)

Did not compete.

As A Junior at Portland (2019-20 Season)

WCC Rankings: No. 7 in offensive rebounds, No. 8 in blocks, No. 17 in rebounds

- A starter in all 31 games in which he appeared.
- Shot .500+ in 23 games, including a streak of 15 games from: at San Jose State (11/10)-to-vs.
 San Francisco (1/4).
- Led the team in offensive boards and ranked No. 2 in FG%, blocks, rebounds, defensive boards, FTA, FTM & FGM.

As A Sophomore at Portland (2018-19 Season)

WCC Rankings: No. 13 in blocks

- Led the team with a .544 FG% and ranked No. 2 in offensive rebounds & blocks.
- Ranked in the top-5 on the squad in steals, rebounds, points, FGA, FGM, FTM.

As A Freshman at Portland (2017-18 Season)

WCC Rankings: No. T-11 in blocks

- Made his collegiate debut vs. Portland State (11/11).
- Reached double figure scoring eight times, including a season-high 19 points vs. Pepperdine (2/1).

	2021	-22 (AMI	F-RJ-	GAN	VF 214	1121	IC2				
Opponent	GS	MP	FG	3FG	FT	O-D-R	PF	TP	Α	TO	S	В
UC RIVERSIDE		10	0-1	0-1	1-2	0-2-2	1	1	0	0	0	1
at Brigham Young		10	0-1	0-0	1-2	0-3-3	- 1	1	0	0	0	0
ARIZONA STATE		4	0-2	0-0	0-0	0-0-0	_1_	0	0	0	0	0
UT ARLINGTON		DNP										
vs. Georgetown												
vs. USC/St. Joe's												
LONG BEACH STATE												
at Michigan												_
CAL STATE FULLERTON												
vs. Saint Mary's												_
UC SAN DIEGO												
SAN DIEGO CHRISTIAN												
at UNLV												_
FRESNO STATE												
NEVADA												_
at Wyoming												
at New Mexico												
UNLV												_
BOISE STATE												
at Utah State												
NEW MEXICO												
at Colorado State												_
at San Jose State												_
AIR FORCE												
UTAH STATE												_
at Fresno State												
at Boise State												_
SAN JOSE STATE												_
COLORADO STATE												
at Nevada												

2001 20 CAME DV CAME CTATICTICS

MISCELLANEOUS STATS/PORTLAND &	SAN DIEGO STATE RECORD

2021-	22 Season		Career	
Category	Games	SDSU W/L	Games	SDSU & UP W/L
Double-Figure Scoring	0	0-0	26	7-19
15-Point Games	0	0-0	7	2-5
Led SDSU in Scoring	00	0-0	8	1-7
Led SDSU in Rebounding	0	0-0	20	4-16
Led SDSU in Assists	0	0-1	1	0-1
Multiple Three-Pointers	0	0-0	0	0-0
One Turnover or Less	3	2-1	52	20-32

Consecutive Games	Current	Long
Consecutive Games Played	14	74
Without Fouling Out	3	28
Scoring A Point	-	35
At Least One Three-Pointer	-	1
One Turnover or Less	2	8

^{* -} Denotes an active streak

DIAB	<u>ate ca</u>	<u> IREER STA</u>	<u>TISTICS</u>															* - at Po	rtland
Year	G-GS	MinAvg.	FG-FGA	Pct.	3P-3PA	Pct.	FT-FTA	Pct.	OR	DR	Reb	Avg.	PF-D	ΑT	TO	BS	ST	Pts	Avg.
17-18*	30-22	593-19.8	80-142	.563	1-4	.250	30-57	.526	43	82	125	4.2	73-2	4	34	24	19	191	6.4
18-19*	32-17	443-13.8	74-136	.544	0-0	.000	33-65	.508	32	70	102	3.2	85-2	4	45	24	17	181	5.7
19-20*	31-31	635-20.5	118-214	.551	2-3	.667	61-107	.570	55	102	157	5.1	93-5	13	62	25	19	299	9.6
21-22	3-0	24-8.0	0-4	.000	0-1	.000	2-4	.500	0	5	5	0.6	3-0	0	0	1	0	2	0.7
TOTAL	96-70	1,695-17.7	272-496	.548	3-8	.375	126-233	.541	130	259	389	4.1	254-9	21	141	74	55	673	7.0

SFASON/CARFFR HIGHS

9 vs. UT Arlington (11/20/21) Season 12 vs. San Jose State (2/8/21)

Rebounds

4 vs. UT Arlington (11/20/21) Season 8 vs. Catholic University (12/12/17)* Career

Assists

1 vs. UC Riverside (11/9/21) Season Career 3 vs. UC Irvine (11/27/20)

Field Goals

2 vs. UT Arlington (11/20/21) Career 5 vs. Pepperdine (12/6/20)

Field Goals Attempted

3 vs. UC Riverside (11/9/21) Season 7 at Utah State (1/16/21) Career

Three-Point Field Goals

1 vs. Arizona State (11/18/21) 1 vs. UC Riverside (11/9/21) Caree 1 vs. Arizona State (11/18/21) 1 vs. UC Riverside (11/9/21) 1 vs. Boise State (2/25/21) 1 vs. San Jose State (2/10/21)

1 vs. Colorado State (1/4/21) 1 vs. Brigham Young (12/18/20) 1 vs. UC Irvine (11/27/20)

1 vs. Rutgers (12/17/18)* 1 vs. Minnesota (1/18/18)*

1 at Michigan (1/15/18)* 1 at Ohio State (1/11/18)* 1 vs. Catholic University 12/12/17)*

1 vs. Gardner-Webb (12/9/17)* 1 vs. Jackson State (11/20/17)*

Three-Point FG Attempted

3 vs. UC Riverside (11/9/21) 3 vs. UC Riverside (11/9/21) Career 3 vs. Boise State (2/25/21) 3 at Utah State (1/14/21) 3 vs. UC Irvine (11/27/20)

Free Throws

5 vs. UT Arlington (11/20/21) Season Career 8 vs. San Jose State (2/8/21)

Free Throws Attempted

6 vs. UT Arlington (11/20/21) 10 vs. San Jose State (2/8/21)

Steals

Season Career

3 vs. Pepperdine (12/6/20)

Blocked Shots

3 vs. UC Riverside (11/9/21) Season 3 vs. UC Riverside (11/9/21) Career

Minutes Played

21:55 vs. UT Arlington (11/20/21) 25 vs. Minnesota (1/18/18)*

*-at Maryland

23 • JOSHUA TOMAIC

FORWARD • 6-9 • 230 • SENIOR - 1L LANZAROTE, CANARY ISLANDS, SPAIN (CANARIAS ACADEMY/MARYLAND)

2020-21 - Mountain West Scholar-Athlete, Academic All-Mountain West, Aztec Scholar-Athlete

Rankings

MW - No. T-15 - Blocks (0.75/g)

- Is believed to be the first Canarian to compete for an NCAA collegiate basketball program.
- Speaks Spanish, English, German and Croatian.
- Has a 7-1 wing span and can play with his back to the basket, step out and hit from long range as well as run the floor.
- In his first 28 games at SDSU had 128 pts. versus 83 total points in 62 appearances in his three seasons at Maryland and, through his first 24 games as an Aztec had more than doubled his highest single-season point total (57 pts as a freshman in 26 games).

Season Highlights

- Set a career-high with three blocks in the season opener vs. UC Riverside (11/9).
- At Brigham Young (11/12), grabbed a season-best three rebounds.
- Was 5-of-6 from the line, scored 9 points and grabbed 4 boards, all season-bests vs. UT Arlington (11/20).

As a Senior (2020-21 Season)

- Made Aztec debut vs. No. 22/21 UCLA (11/25) & in 15 minutes grabbed 3 rebs, had one assist and one steal along with 9 pts.
- Set a career-best with 12 points vs. San Jose State (2/8), including going 8-of-10 from the line and equaled his season-high with 7 rebounds.
- .505 FG percentage ranked No. 2 on the team among those with at least double-digit FG attempts.

As a Junior at Maryland (2019-20 Season)

- Appeared in 16 games, all off the bench.
- Shot .727 (8-of-11) from the floor.
- Scored eight of his 18 points on the season (44.4 percent) in the final three games of the year.
- Played a key role in helping Maryland win a share of the 2020 Big Ten RS championship.

As A Sophomore at Maryland (2018-19 Season)

- Appeared in 21 games with one starting assignment, vs. Radford.
- Grabbed a season-high five boards vs. North Carolina A&T, which included a season-best two on the offensive glass.

As A Redshirt Freshman at Maryland (2017-18 Season)

- Appeared in 26 games with one start coming at Indiana.
- Totaled four games with five or more rebounds, including a career-best eight vs. Catholic University.
- In three games, vs. Catholic University, Iowa and Wisconsin, ripped down a season and career-high three offensive rebounds.

As A Freshman at Maryland (2016-17 Season)

- Utilized his redshirt season.
- Represented Spain in the 2017 FIBA Americas U19 Championships in Cairo, Egypt.

Has appeared in a career-high 34 consecutive games, dating back the last two games of his Maryland career in 2019-20.

Is the only player on the roster to have competed in multiple NCAA tournaments (in 2018-19 at Maryland and 2020-21 with San Diego State)

2021-22 GAME-BY-GAME STATISTICS												
Opponent	GS	MP	FG	3FG	FT	O-D-R	PF	TP	Α	TO.	S	В
UC RIVERSIDE		18	1-3	1-3	1-2	0-1-1	1	4	1	_1_	0	3
at Brigham Young		15	0-1	0-1	0-0	0-3-3	0	0	0	0	0	0
ARIZONA STATE		- 11	1-2	1-1	0-0	1-0-1	1	3	0	1	0	0
<u>ut arlington</u>		22	2-2	0-0	5-6	3-1-4	2	9	0	3	0	0
vs. Georgetown												
vs. USC/St. Joe's												
LONG BEACH STATE												
at Michigan												
CAL STATE FULLERTON												
vs. Saint Mary's												
UC SAN DIEGO												
SAN DIEGO CHRISTIAN												
at UNLV												
FRESNO STATE												
NEVADA												
at Wyoming												
at New Mexico												
UNLV												
BOISE STATE												
at Utah State												
NEW MEXICO												
at Colorado State												
at San Jose State												
AIR FORCE												
UTAH STATE												
at Fresno State												
at Boise State												
SAN JOSE STATE												
COLORADO STATE												
at Nevada												

(toe-MY-itch)

at Brigham Young	15	0-1	0-1	0-0	0-3-3	0	0	0	0	0	0
ARIZONA STATE	-11	1-2	1-1	0-0	1-0-1	1_	3	0	1	0	0
UT ARLINGTON	22	2-2	0-0	5-6	3-1-4	2	9	0	3	0	0
vs. Georgetown											
vs. USC/St. Joe's											_
LONG BEACH STATE											
at Michigan											_
CAL STATE FULLERTON											
vs. Saint Mary's											
UC SAN DIEGO											
SAN DIEGO CHRISTIAN											
at UNLV											_
FRESNO STATE											
NEVADA											
at Wyoming											_
at New Mexico											
UNLV											
BOISE STATE											
at Utah State											_
NEW MEXICO											_
at Colorado State											
at San Jose State											
AIR FORCE											_
UTAH STATE											
at Fresno State											_
at Boise State											
SAN JOSE STATE											
COLORADO STATE											
at Nevada											_

MISCELLANEOUS	STATS/MARYLAND	& SAN DIEGO	STATE RECORD

2021-	·22 Season		Career	
Category	Games	SDSU W/L	Games	UM & SDSU W/L
Double-Figure Scoring	0	0-0	3	2-1
15+ Point Games	0	0-0	0	0-0
Led SDSU in Scoring	0	0-0	0	0-0
Led SDSU in Rebounding	0	0-0	3	3-0
Led SDSU in Assists	0	0-0	1	1-0
10+ Rebound Games	0	0-0	0	0-0

Consecutive Games	Current	Long
Consecutive Games Played	34	34*
Without Fouling Out	18	75
Scoring A Point	2	14
Double Figure Scoring	-	1
With At Least One Assist	-	4
Consecutive Starts	-	1

* - Denotes an active streak

TOM	AIC CA	<u>reer stat</u>	ISTICS															* - at I	Maryland
Year	G-GS	MinAvg.	FG-FGA	Pct.	3P-3PA	Pct.	FT-FTA	Pct.	OR	DR	Reb	Avg.	PF-D	AT	TO	BS	ST	Pts	Avg.
17-18*	26-1	230-8.8	20-31	.645	7-15	.467	10-17	.588	17	30	47	1.8	21-0	8	10	6	0	57	2.2
18-19*	20-1	71-3.6	4-9	.444	0-1	.000	0-1	.000	5	11	16	0.8	11-0	0	5	3	0	8	0.4
19-20*	16-0	54-3.4	8-11	.727	0-2	.000	2-4	.500	4	4	8	0.5	12-0	0	0	1	0	18	1.1
20-21	28-1	439-15.7	49-97	.505	5-23	.217	25-36	.694	40	53	93	3.3	74-1	17	22	12	17	128	4.6
21-22	4-0	65-16.3	4-8	.500	2-5	.400	6-8	.750	4	5	9	2.3	4-0	1	5	3	0	16	4.0
TOTAL	94-3	859-9.1	85-156	.545	14-46	.304	43-66	.652	70	103	173	1.8	122-1	26	42	25	17	227	2.4

SEASON/CAREER HIGHS Season Career Rebounds Season Career **Assists** Season Career 1 vs. San Jose State (2/8/21) **Field Goals** Season Career **Field Goals Attempted** 1 vs. Wyoming (1/28/21) Career **Three-Point Field Goals** Career **Three-Point FG Attempted** Career Free Throws Season Career **Free Throws Attempted** Career **Steals** Season Career **Blocked Shots** Career Minutes Played Season 1:19 vs. San Jose State (2/8/21)



24 • TYLER BROUGHTON

GUARD • 6-4 • 190 • SOPHOMORE - SQ LADERA RANCH, CALIF. (TESORO HIGH)

2020-21 - Mountain West Scholar-Athlete, Academic All-Mountain West

Quick Hits

- A non-scholarship player who is in his second season as an Aztec.
- Twin brother Triston is a member of the San Diego State men's basketball team.
- A member of the 2019-20 practice squad, helping the team to a 30-2 record, its 12th MW crown and as high as a No. 4 ranking before ending the season at No. 6.

As A Freshman (2020-21 Season)

- Made his career debut vs. St. Katherine (12/2).
- Had an assist vs. San Jose State (2/8)

High School

- ullet As a high school senior (2018-19) led the team to the Sea View League (SVL) title averaging 12.0 points and 5.0 assists (according to MaxPreps.com) and named the SVL's Most Valuable Player.
- Competed in CIF Southern Section playoffs in each of his two varsity seasons (2017-18 & 2018-19).
- Competed in the North-South Orange County All-Star basketball game in 2019.

Opponent	GS	MP	FG	3FG	FT	O-D-R	PF	TP	Α	TO	S	В
UC RIVERSIDE		DNP										
at Brigham Young		DNT										
ARIZONA STATE		DNP										
UT ARLINGTON		DNP										_
vs. Georgetown												
vs. USC/St. Joe's												
LONG BEACH STATE												
at Michigan												
CAL STATE FULLERTON												
vs. Saint Mary's												
UC SAN DIEGO												_
SAN DIEGO CHRISTIAN												
at UNLV												
FRESNO STATE												
NEVADA												_
at Wyoming												
at New Mexico												
UNLV												
BOISE STATE												_
at Utah State												_
NEW MEXICO												_
at Colorado State												_
at San Jose State												_
AIR FORCE												_
UTAH STATE												_
at Fresno State												_
at Boise State												_
SAN JOSE STATE												_
COLORADO STATE												_
at Nevada												_


2021-22 GAME-RY-GAME STATISTICS

MISCELLANEOUS	STATS/SA	N DIEGO STAT	E RECORD	
2021-	22 Season		Career	
Category	Games	SDSU W/L	Games	SDSU W/L
Double-Figure Scoring	0	0-0	0	0-0
15-Point Games	0	0-0	0	0-0
Led SDSU in Scoring	0	0-0	0	0-0
Led SDSU in Rebounding	0	0-0	0	0-0
Led SDSU in Assists	0	0-0	0	0-0
Multiple Three-Pointers	0	0-0	0	0-0
One Turnover or Less	0	0-0	4	4-0
Consecutive Games	Current	Long		
Consecutive Games Played	-	3		
Without Fouling Out	4	4*		
Scoring A Point	-	<u>-</u>		
At Least One Three-Pointer	-	_		
One Turnover or Less	4	4*		
* - Denotes an active streak				

TYIED	RRAH	иоти:	CAREER	STATISTICS	2
	DRUUL	miun	CANEEN	JIAIIJIIC.	

IILE	TLER BROUGHTON CAREER STATISTICS																		
Year	G-GS	MinAvg.	FG-FGA	Pct.	3P-3PA	Pct.	FT-FTA	Pct.	OR	DR	Reb	Avg.	PF-D	AT	TO	BS	ST	Pts	Avg.
20-21	4-0	3-0.8	0-1	.000	0-0	.000	0-0	.000	0	0	0	0.0	0-0	1	0	0	0	0	0.0
21-22	0-0	0-0.0	0-0	.000	0-0	.000	0-0	.000	0	0	0	0.0	0-0	0	0	0	0	0	0.0
TOTAL	4-0	3-0.8	0-1	.000	0-0	.000	0-0	.000	0	0	0	0.0	0-0	1	0	0	0	0	0.0

SEASON/CAREER HIGHS Rebounds Season **Assists** Season Field Goals Season Field Goals Attempted **Three-Point Field Goals Three-Point FG Attempted** Free Throws Season **Free Throws Attempted Steals Blocked Shots** Season Minutes Played



25 • MAX WILSON

GUARD ● 6-5 ● 190 ● FRESHMAN- HS RESTON, VA. (OAKTON HIGH)

Quick Hits

A non-scholarship player who is in his first season as an Aztec.

Hiah Schoo

- A 2020 graduate of Oakton High School in Vienna, Va.
- As a senior at Oakton was an honorable mention All-Northern Virginia (NOVA), second-team All-6D North Region, second-team All-Sun Gazette performer and earned Glory Days Grill Tournament of Champions Most Valuable Player distinction.
- · Selected to compete in the NOVA Challenge all-star game.
- Competed for Virginia Elite.
- In 2020-21, attended Deerfield (Mass.) Academy.

2021-22 GAME-BY-GAME STATISTICS Opponent GS MP FG 3FG FT O-D-R PF TP A TO S B													
Opponent	GS	MP	FG	3FG	FT	O-D-R	PF	TP	A TO	s	В		
UC RIVERSIDE		DNP									_		
at Brigham Young		DNT											
ARIZONA STATE		DNP											
UT ARLINGTON		DNP									_		
vs. Georgetown											_		
vs. USC/St. Joe's											_		
LONG BEACH STATE											_		
at Michigan											_		
CAL STATE FULLERTON											_		
vs. Saint Mary's											_		
UC SAN DIEGO											_		
SAN DIEGO CHRISTIAN											_		
at UNLV											_		
FRESNO STATE											_		
NEVADA											_		
at Wyoming										_	_		
at New Mexico											_		
UNLV POICE CTATE											_		
BOISE STATE at Utah State											_		
NEW MEXICO											_		
at Colorado State											_		
at San Jose State											_		
AIR FORCE											_		
UTAH STATE											_		
at Fresno State											_		
at Boise State											_		
SAN JOSE STATE											_		
COLORADO STATE											_		
at Nevada											_		
41 1101444													

MISCELLANEOUS	STATS/SA	N DIEGO STA	TE RECORD	
2021-2	22 Season		Career	
Category	Games	SDSU W/L	Games	SDSU W/L
Double-Figure Scoring	0	0-0	0	0-0
15-Point Games	0	0-0	0	0-0
Led SDSU in Scoring	0	0-0	0	0-0
Led SDSU in Rebounding	0	0-0	0	0-0
Led SDSU in Assists	0	0-0	0	0-0
Multiple Three-Pointers	0	0-0	0	0-0
One Turnover or Less	0	0-0	4	4-0
Consecutive Games	Current	Long		
Consecutive Games Played	-			
Without Fouling Out	-	-		
Scoring A Point	-	-		
At Least One Three-Pointer				
One Turnover or Less				
* - Denotes an active streak				

TTIES	VII V	MEEN SIA																	
Year	G-GS	MinAvg.	FG-FGA	Pct.	3P-3PA	Pct.	FT-FTA	Pct.	OR	DR	Reb	Avg.	PF-D	ΑT	TO	BS	ST	Pts	Avg.
21-22	0-0	0-0.0	0-0	.000	0-0	.000	0-0	.000	0	0	0	0.0	0-0	0	0	0	0	0	0.0

Points

Season 18 at Brigham Young (11/12/21) Career 18 at Brigham Young (11/12/21) 18 vs. Saint Mary's (12/22/20)

Rebounds

Season 10 vs. UC Riverside (11/9/21) Career 15 at Arizona State (12/10/20)

Assists

Season 2 vs. UC Riverside (11/9/21) Career 4 vs. San José State (3/2/19)

Field Goals

Season 6 at Brigham Young (11/12/21) Career 8 vs. Saint Mary's (12/22/20)

Field Goals Attempted

Season 8 vs. UT Arlington (11/20/21) Career 12 at Arizona State (12/10/20)

Three-Point Field Goals

Season 1 vs. Arizona State (11/18/21) Career 1 vs. Arizona State (11/18/21)

Three-Point FG Attempted

Season 1 vs. Arizona State (11/18/21) Career 2 at Arizona State (12/10/20)

Free Throws

Season 6 at Brigham Young (11/12/21) Career 8 vs. Nevada (1/7/21)

Free Throws Attempted

Season 12 at Brigham Young (11/12/21) Career 10 vs. Nevada (1/7/21)

Steals

Season 1 vs. UC Riverside (11/9/21) Career 3 vs. San Jose State (2/8/21) 3 at Utah State (1/14/21)

Blocked Shots

Season 3 vs. UT Arlington (11/20/21) Career 6 vs. Saint Mary's (12/22/20)

Minutes Played

Season 30:29 vs. Arizona State (11/18/21) Career 32 vs. Utah State (2/9/19)



31 • NATHAN MENSAH

FORWARD ● 6-10 ● 230 ● SENIOR - 3L LABADI, ACCRA, GHANA (FINDLEY PREP (NEV.))

2020-21 - Honorable Mention All-Mountain West, Mountain West All-Defensive Team, Dr. Jim Malik Academic Achievement Award, Aztec Scholar-Athlete

2019-20 - Aztec Scholar-Athlete; 2018-19 - Aztec Scholar-Athlete

Rankings

- NCAA No. 80 Blocks per Game (1.75), No. 91 Total Blocks (7), No. 115 Free Throw Attempts (23), No. 155 - Rebounds per Game (7.8), No. 165 - Defensive Rebounds per Game (5.50), No. 204 - Total Rebounds (31), No. 301 - Offensive Rebounds per Game (2.25), No. 329 - Free Throws Made (12)
- MW No. T-3 Blocks (1.75/g), No. 7 Rebounds (7.75/g), No. 9 Offensive Rebounds (2.25/g), No. 10 - Defensive Rebounds (5.50/g)

Quick Hits

- Enters the Georgetown game with 107 career blocks (No. 7 on the program's career list).
- With 23 rebounds will become the seventh player in the Dutcher/Fisher era (since the start of the 1999-00 season) to score 500 points, grab 500 rebounds and block 100 shots as an Aztec.

Season Highlights

- Scored eight points and led all rebounders with 10 boards in the season opener vs. UC Riverside (11/9).
- Led the team, and equaled his career-high with 18 points at Brigham Young (11/12).
- Was a rebound shy of a double double (10 pts, 9 rebs) vs. Arizona State (11/18).
- Blocked a season-high 3 shots vs. UT Arlington (11/20).

As A Junior (2020-21 Season)

MW Rankings: 3rd in blocks, 9th in offensive rebounds, 9th in rebounds, 14th in defensive rebounds NCAA Rankings: 64th in blocks, 97th in blocks per game, 170th in rebounds, 251st in offensive rebounds per game, 314th in rebounds per game, 333rd in double doubles

 Was one of three players in Div. 1 to record at least 18 points, 13 rebounds and 6 blocks in a game and among them had the best shooting .889 (8-of-9 FGs) & free throw percentage 1.000 (2-of-2).

As A Sophomore (2019-20 Season)

- Due to an injury, was limited to competition in the first 13 games of the season, all starts.
- Despite the limited number of games he played, his 22 blocks would have still ranked ninth in the MW and extrapolated out to 32 games, he would have led the league with 54 blocks.

As A Freshman (2018-19 Season)

MW Rankings: 5th in blocks, 10th in offensive rebounds, 16th in rebounds.

- Made his collegiate debut against Arkansas-Pine Bluff.
- 187 rebounds and a team-leading 39 blocks rank eighth and fourth, respectively, in SDSU's Division I freshman record book.

Trending

- Has at least one blocked shot in 10 straight games & 13 of his last 14 contests.
- Started the season 10-of-11 from the field

	2021	-22 (SAMI	E-BY	-GAN	NE STA	TIST	ICS				
Opponent	GS	MP	FG	3FG	FT	O-D-R	PF	TP	Α	TO	s	E
UC RIVERSIDE	*	24	4-4	0-0	0-2	1-9-10	1	8	2	_1_	1	2
at Brigham Young	*	23	6-7	0-0	6-12	4-4-8	4	18	0	2	0	_1
ARIZONA STATE	*	30	3-5	1-1	3-4	2-7-9	2	10	1	_1_	0	_1
UT ARLINGTON	*	21	3-8	0-0	3-5	2-2-4	3	9	1	5	0	3
vs. Georgetown												
vs. USC/St. Joe's												
LONG BEACH STATE												
at Michigan												
CAL STATE FULLERTON												
vs. Saint Mary's												
UC SAN DIEGO												
SAN DIEGO CHRISTIAN												
at UNLV												
FRESNO STATE												
NEVADA												
at Wyoming												
at New Mexico												
UNLV												
BOISE STATE												
at Utah State												
NEW MEXICO												
at Colorado State												
at San Jose State												
AIR FORCE												
UTAH STATE												
at Fresno State												
at Boise State												
SAN JOSE STATE												
COLORADO STATE												
at Nevada												

(MENSE-ah)

MISCELLANEOUS STATS/SAN DIEGO STATE RECORD

2021-2	2 Season		Career	
Category	Games	SDSU W/L	Games	SDSU W/L
Double-Figure Scoring	2	1-1	22	19-3
15-Point Games	1	0-1	6	5-1
Double-Doubles	0	0-0	5	5-0
10-Rebounding Games	111	1-0	10	10-0
Led SDSU in Scoring	1	0-1	4	2-2
Led SDSU in Rebounding	3	2-1	27	21-6
Led SDSU in Assists	11	1-0	1	1-0
One Turnover or Less	2	2-0	58	43-15

Consecutive Games	Current	Lon
Double-Figure Scoring	-	
Double-Figure Rebounding	-	
Consecutive Games Played	32	4
Without Fouling Out	5	2:
Scoring A Point	6	3:
One Turnover or Less	-	1.

^{* -} Denotes an active streak

IN THE SDSU RECORD BOOK

<u>CAREER</u>

Blocked Shots

No. 7 - 107 FRESHMAN

Blocked shots

No. 4 - 39

Rebounds *No. 8 - 187*

MENCAL CADEED CTATICTICS

IAIEIA	ЗАП СА	AREER 31#	41121172																
Year	G-GS	MinAvg.	FG-FGA	Pct.	3P-3PA	Pct.	FT-FTA	Pct.	OR	DR	Reb	Avg.	PF-D	AT	TO	BS	ST	Pts	Avg.
18-19	34-20	642-18.9	72-133	.541	0-0	.000	46-65	.708	80	107	187	5.5	94-4	20	22	39	9	190	5.6
19-20	13-13	263-20.2	37-60	.617	0-0	.000	16-25	.640	27	62	89	6.8	30-0	4	14	22	10	90	6.9
20-21	28-27	600-21.4	88-152	.579	0-3	.000	51-85	.600	56	114	170	6.1	75-2	16	32	39	16	227	8.1
21-22	4-4	99-24.8	16-24	.667	1-1	1.000	12-23	.522	9	22	31	7.8	10-0	4	9	7	1	45	11.3
TOTAL	70-6/	1 605-0 3	212-360	577	1-4	250	125-108	631	172	305	477	6.0	200-6	11	77	107	36	559	7 0

SEASON/CAREER HIGHS Season Rebounds Season <u>Assists</u> Season Field Goals Season **Field Goals Attempted Three-Point Field Goals** Season **Three-Point FG Attempted** Free Throws **Free Throws Attempted** Season **Steals** Season **Blocked Shots** Season Minutes Played Season



32 • DEREK MORHAR

GUARD ◆ 6-5 ◆ 165 ◆ REDSHIRT FRESHMAN - HS CALABASAS, CALIF. (CALABASAS HIGH)

(MORE-har)

2020-21 - Mountain West Scholar-Athlete, Academic All-Mountain West, Aztec Scholar-Athlete

Quick Hits

• A non-scholarship player who is in his second season as an Aztec.

As a Freshman (2020-21 Season)

Utilized his redshirt season.

High School

- Earned high school team's Most Valuable Player as a senior, averaging 17.6 points and 5.5 rebounds, and was twice named the team's Most Improved Player (as a sophomore and a junior).
- A first-team All-Marmonte League performer and Ventura County Basketball Coaches Association all-county selection as a senior.
- Won the Marmonte League championship as a junior, with a 7-1 conference record and competed in the CIF Southern Section playoffs.

ZUZT-ZZ GAINL-DI-GAINL STATISTICS													
Opponent	GS	MP	FG	3FG	FT	O-D-R	PF	TP	A TO	S	В		
UC RIVERSIDE		DNP											
at Brigham Young		DNT											
ARIZONA STATE		DNP									_		
<u>ut arlington</u>		DNP									_		
vs. Georgetown											_		
vs. USC/St. Joe's													
LONG BEACH STATE													
at Michigan											_		
CAL STATE FULLERTON											_		
vs. Saint Mary's													
UC SAN DIEGO													
SAN DIEGO CHRISTIAN													
at UNLV											_		
FRESNO STATE											_		
NEVADA													
at Wyoming													
at New Mexico													
UNLV											_		
BOISE STATE											_		
at Utah State											_		
NEW MEXICO													
at Colorado State											_		
at San Jose State											_		
AIR FORCE											_		
UTAH STATE											_		
at Fresno State											_		
at Boise State											_		
SAN JOSE STATE											_		
COLORADO STATE											_		
at Nevada											_		

2021-22 GAME-RY-GAME STATISTICS

MISCELLANEOUS STATS/SAN DIEGO STATE RECORD Career 2021-22 Season SDSU W/L SDSU W/L <u>Category</u> <u>Double-Figure Scoring</u> 0-0 15-Point Games 0-0 0-0 Led SDSU in Scoring 0-0 0-0 Led SDSU in Rebounding 0-0 0-0 Led SDSU in Assists 0-0 0-0 0-0 **Multiple Three-Pointers** 0-0 0-0

one

MORHAR CAREER STATISTICS

111011	IIIAII &	WILFEL AL	AIIDII 45																
Year	G-GS	MinAvg.	FG-FGA	Pct.	3P-3PA	Pct.	FT-FTA	Pct.	OR	DR	Reb	Avg.	PF-D	AT	TO	BS	ST	Pts	Avg.
20-21	Redshirt																		
21-22	0-0	0-0.0	0-0	.000	0-0	.000	0-0	.000	0	0	0	0.0	0-0	0	0	0	0	0	0.0

Points

Season 4 at Brigham Young (11/12/21) Career 14 at Air Force (1/22/21)

Rebounds

Season 3 at Brigham Young (11/12/21) Career 7 vs. UC Irvine (11/27/20)

Assists

Season 1 at Brigham Young (11/12/21)
Career 3 vs. Pepperdine (12/6/20)
3 at UNLV (3/14/19)
3 at Utah State (2/26/19)

3 at Utah State (2/26/19) 3 at Colorado State (2/12/19)

Field Goals

Season 2 at Brigham Young (11/12/21) Career 5 at Air Force (1/22/21)

Field Goals Attempted

Season 2 at Brigham Young (11/12/21) Career 9 vs. UCLA (11/25/20) 9 at BYU (11/9/19)

Three-Point Field Goals

Season

Career 1 vs. Nevada (1/7/21)

1 vs. Pepperdine (12/6/20) 1 vs. UNLV (1/26/19) 1 vs. New Mexico (1/15/19) 1 vs. Brown (12/29/18)

Three-Point FG Attempted

Season

Career 3 vs. Pepperdine (12/6/20)

Free Throws

Season

Career 4 at Air Force (1/22/21) 4 vs. UC Irvine (11/27/20) 4 vs. Brown (12/29/18)

Free Throws Attempted

Season

Career 8 vs. UC Irvine (11/27/20)

Steals

Season 2 at Brigham Young (11/12/21)
Career 4 at Colorado State (2/12/19)

Blocked Shots

Season Career

2 vs. Nevada (1/9/20) 2 vs. Utah State (3/7/20) 2 at UNLV (3/14/19) 2 at Utah State (2/26/19) 2 vs. Air Force (1/30/19) 2 vs. CSUN (1/1/19)

Minutes Played

Season 12:59 at Brigham Young (11/12/21)
Career 26 vs. Pepperdine (12/6/20)
26 at Utah State (2/26/19)
26 vs. Nevada (2/20/19)



33 • AGUEK AROP

FORWARD ● 6-6 ● 220 ● SENIOR - 3L OMAHA, NEB. (OMAHA SOUTH HIGH) (ah-GWUK ah-ROPE)

Quick Hits

- Only Aztec in the last two years to grab more offensive than defensive rebounds (56 offensive, 40 defensive).
- Grabbed 56 offensive rebounds in 496 minutes in the last two seasons, an average of 4.5 offensive boards per 40 minutes played.
- For his Aztec career, spanning 73 games, is the only player on the roster who has more offensive rebounds than defensive boards (90 offensive, 89 defensive)
- Named the 2016 Nebraska Gatorade Player of the Year after leading Omaha South Prep to a Class
 A state title and a 28-1 record as a junior in high school.

Season Highlights

 Made his season debut at Brigham Young (11/12) where he was 2-of-2 from the field (4 pts), grabbed three boards, had two steals and an assist.

As a Junior in 2020-21

- Limited to 20 games, including earning his first seven career starts.
- In 9-of-20 games, totaled more offensive than defensive boards, including a season and career-high five offensive boards vs. San Jose State (2/8).
- For the second consecutive season grabbed more offensive (30) than defensive rebounds (16).
- Scored a career-high 14 points at Air Force (1/22) where he went 5-of-5 from the floor and 4-of-6 from the line.

As a Sophomore in 2019-20

- Due to injury was limited to 22 games, all off the bench.
- From the floor shot 50.0 percent (32-of-64).
- The only Aztec to record more offensive rebounds (26) than defensive boards (24).
- In 11-of-22 games he had either more offensive than defensive rebounds or the two stats were
 equal.
- In the final six games of the season went 12-of-17 (70.6 percent) from the floor with 12 rebounds, seven on the offensive glass, four blocks and three steals in 12.4 minutes per game.

As a Freshman in 2018-19

- Made his collegiate debut in the opener vs. Arkansas Pine-Bluff grabbing 2 boards in nine minutes.
- Had at least one offensive rebound in 10-of-11 games to finish the season.
- Had 83 rebounds in just 453 minutes during the season (7.3 rebounds per 40 minutes).

ZUZI-ZZ DAMIL-DI-DAMIL STATISTICS													
Opponent	GS	MP	FG	3FG	FT	O-D-R	PF	TP	Α	TO	S	В	
UC RIVERSIDE		DNP											
at Brigham Young		13	2-2	0-0	0-0	1-2-3	3	4	1	0	2	0	
ARIZONA STATE		6	0-1	0-1	0-0	2-0-2	0	0	0	2	0	0	
UT ARLINGTON		DNP											
vs. Georgetown													
vs. USC/St. Joe's													
LONG BEACH STATE													
at Michigan													
CAL STATE FULLERTON													
vs. Saint Mary's													
UC SAN DIEGO													
SAN DIEGO CHRISTIAN													
at UNLV													
FRESNO STATE													
NEVADA													
at Wyoming													
at New Mexico													
UNLV													
BOISE STATE													
at Utah State													
NEW MEXICO													
at Colorado State													
at San Jose State													
AIR FORCE													
UTAH STATE													
at Fresno State													
at Boise State													
SAN JOSE STATE													
COLORADO STATE													
at Nevada													

2021-22 GAME-RY-GAME STATISTICS

at Nevada				
MICCELLANICOLIC	CTATC /CA	N DIECO CTA	T DECORD	
MISCELLANEOUS	21A12/24	IN DIEGO SIAI	E KECOKD	
2021-2	22 Season		Career	
Category	Games	SDSU W/L	Games	SDSU W/L
Double-Figure Scoring	0	0-0	4	3-1
15-Point Games	0	0-0	0	0-0
Led SDSU in Scoring	0	0-0	0	0-0
Led SDSU in Rebounding	0	0-0	2	1-1
Led SDSU in Assists	0	0-0	3	2-1
Multiple Steals	1	0-1	6	4-2
One Turnover or Less	1	0-1	60	44-16

Consecutive Games	Current	Lond
Consecutive Games Played	2	17
Without Fouling Out	73	73
Scoring A Point	-	16
One Turnover or Less	-	12

One Turnover or Less
* - Denotes an active streak

AROP CAREER STATISTICS

Year	G-GS	MinAvg.	FG-FGA	Pct.	3P-3PA	Pct.	FT-FTA	Pct.	OR	DR	Reb	Avg.	PF-D	AT	TO	BS	ST	Pts	Avg.
18-19	31-0	453-14.6	37-83	.446	3-15	.200	19-31	.613	34	49	83	2.7	48-1	30	26	18	17	96	3.1
19-20	22-0	218-9.9	32-64	.500	0-6	.000	5-8	.625	26	24	50	2.3	23-0	8	13	5	8	69	3.1
20-21	20-7	278-13.9	33-68	.485	2-13	.154	15-31	.484	30	16	46	2.3	45-0	13	18	3	14	83	4.2
21-22	2-0	18-9.0	2-3	.667	0-1	.000	0-0	.000	3	2	5	2.5	3-0	1	2	0	2	4	2.0
TOTAL	75-7	967-12.9	104-218	.477	5-35	.143	39-70	.557	93	91	184	2.5	119-1	52	59	26	41	252	3.4

SEASON/CAREER HIGHS Season Career Rebounds Season Career **Assists** Season Career **Field Goals** Career Field Goals Attempted Season Career **Three-Point Field Goals** Season Career **Three-Point FG Attempted** Career **Free Throws** Season Career **Free Throws Attempted** Season Career <u>Steals</u> Career **Blocked Shots** Season Career **Minutes Played** 1:19 vs. San Jose State (2/8/21) Career



42 • TRISTON BROUGHTON

GUARD ● 6-4 ● 190 ● SOPHOMORE - SQ LADERA RANCH, CALIF. (TESORO HIGH)

2020-21 - Mountain West Scholar-Athlete, Academic All-Mountain West

Quick Hits

- A non-scholarship player who is in his second season as an Aztec.
- Twin brother Tyler is a member of the San Diego State men's basketball team.
- A member of the 2019-20 practice squad, helping the team to a 30-2 record, its 12th MW crown and as high as a No. 4 ranking before ending the season at No. 6.

As A Freshman (2020-21 Season)

• Made his career debut vs. St. Katherine (12/2).

High School

- Named an All-Sea View League performer as a sophomore, junior and senior.
- Helped lead the team to the Sea View League championship as a senior (2018-19) averaging 17.0 points, 6.0 rebounds and 4.0 assists per game.
- Competed in the CIF Southern Section playoffs in each of his three varsity seasons.
- Member of the championship team at the 2018 So Cal Elite Gary Raya Classic where he earned all-tournament honors.
- · A three-year team captain.

	ZUZI	ו-22 ל	AMI	C-D 1-	UAN	IE SIA	1191	IC			
Opponent	GS	MP	FG	3FG	FT	O-D-R	PF	TP	A TO	S	В
UC RIVERSIDE		DNP									_
at Brigham Young		DNT									_
ARIZONA STATE		DNP									
UT ARLINGTON		DNP									
vs. Georgetown											_
vs. USC/St. Joe's											_
LONG BEACH STATE											_
at Michigan											
CAL STATE FULLERTON											_
vs. Saint Mary's											_
UC SAN DIEGO											_
SAN DIEGO CHRISTIAN											_
at UNLV											_
FRESNO STATE											_
NEVADA											_
at Wyoming											_
at New Mexico											_
UNLV											_
BOISE STATE											_
at Utah State											_
NEW MEXICO											_
at Colorado State											_
at San Jose State											_
AIR FORCE											_
UTAH STATE											_
at Fresno State											_
at Boise State											_
SAN JOSE STATE											
COLORADO STATE											_
at Nevada											_

2021-22 GAME-RY-GAME STATISTICS

2021-2	22 Season		Career	
Category	Games	SDSU W/L	Games	SDSU W/I
Double-Figure Scoring	0	0-0	0	0-0
15-Point Games	0	0-0	0	0-0
Led SDSU in Scoring	0	0-0	0	0-0
Led SDSU in Rebounding	0	0-0	0	0-0
Led SDSU in Assists	0	0-0	0	0-0
Multiple Three-Pointers	0	0-0	0	0-0
One Turnover or Less	0	0-0	3	3-0
Consecutive Games	Current	Long		
Consecutive Games Played		3		
Without Fouling Out	4	4*		
Scoring A Point		<u>-</u>		
At Least One Three-Pointer		<u>-</u>		
One Turnover or Less	4	4*		

* - Denotes an active streak

TRISTON BROUGHTON CAREER STATISTICS

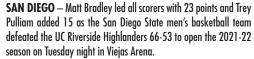
Year	G-GS	MinAvg.	FG-FGA	Pct.	3P-3PA	Pct.	FT-FTA	Pct.	OR	DR	Reb	Avg.	PF-D	AT	TO	BS	ST	Pts	Avg.
20-21	4-0	3-0.8	0-0	.000	0-0	.000	0-0	.000	0	0	0	0.0	0-0	0	0	0	0	0	0.0
21-22	0-0	0-0.0	0-0	.000	0-0	.000	0-0	.000	0	0	0	0.0	0-0	0	0	0	0	0	0.0
TOTAL	4-0	3-0.8	0-0	.000	0-0	.000	0-0	.000	0	0	0	0.0	0-0	0	0	0	0	0	0.0



GAME 1

San Diego State 66 UC Riverside 53

Nov. 9, 2021 | San Diego, Calif. Viejas Arena | Att: 11,729



"Obviously, it's a very good Riverside team and we knew this would be a test,"Aztecs coach Brian Dutcher said. "We prepared hard for it. They were good, but our defense over the years has been good and it was good again tonight. We knew they had to make a lot of threes to beat us. They caught us in some help situations where they kicked it out. They're well coached and they're disciplined, and they play the right way. We had enough grit and toughness about us to be productive at both ends of the floor. I thought Trey Pulliam did a good job getting to his mid-range game and Matt Bradley attacked the paint well. We played downhill against them and we weren't just stuck on the perimeter. We were aggressive getting downhill to the basket and I thought that helped us."

Bradley's 23 points are the most for an Aztecs (1-0) in his debut since Jerome Habel scored 23 against California on Nov. 18, 2006. Bradley has scored in double figures in 14 straight games.

San Diego State's win over UC Riverside (0-1) was its 12th in as many tries and is the second longest active winning streak for the program against any opponent. It is also the 16th straight victory against an in-state opponent, the 20th straight against a Big West fee and the ninth consecutive season opening win.

The lead changed five times in the first 13 minutes, but a layup by Keshad Johnson with 6:55 to go in the half gave San Diego State a 22-20 lead, one it would not relinquish. The Aztecs used a 10-0 run late in the half to build a double-digit lead and took a 40-30 advantage into halftime.

UC Riverside got the lead down to four points three times in the second half before the Aztecs put the game away and won by 13.

Pulliam reached double figure scoring for the fifth time in the last six games and Nathan Mensah added eight points, 10 rebounds and a pair of blocks. He has 102 blocks in his career and is now tied with Billy White for No. 8 on the program's career blocked shots list.

San Diego State next travels to Brigham Young for a Friday matchup with the Cougars in Provo. The tip is scheduled for 7 p.m. MT.

UC Riverside	FG	3FG	FT	R	F	TP	Α	TO	S	В	MP
Moorman II *	4-11	1-6	0-1	5	4	9	2	1	2	0	33
McRae *	6-10	0-0	1-1	4	2	13	1	_1_	0	0	26
Pullin *	3-8	1-3	2-2	5	2	9	4	5	0	0	37
Cameron *	1-7	0-4	2-2	4	4	4	1	3	1	0	33
Pickett *	2-3	2-2	1-2	4	4	7	1_	1_	2	0	36
Mading	1-3	1-3	0-0	0	0	3	0	1	0	0	6
Tattersall	1-4	1-4	1-1	1	2	4	_1_	_1_	1	0	12
Martinez	2-5	0-0	0-0	3	2	4	0	2	0	0	14
Elkaz	0-0	0-0	0-0	0	1	0	0	0	0	0	3
TEAM			0					0			
Totals 20-51	6-22	7-9	26	21	53	12	15	6	0	0	200
San Diego St		3FG	FT	R	F	TP	Α	TO	S	В	MP
Johnson *	2-4	0-1	0-3	2	2	4	0	2	1	0	18
Johnson * Mensah *	2-4 4-4	0-1 0-0	0-3 0-2	10	2	4 8	0	2	1	0	18 24
Johnson * Mensah * Seiko *	2-4	0-1	0-3	2 10 4	2	4 8 0	0	2 1 1	1	0	18 24 29
Johnson * Mensah * Seiko * Bradley *	2-4 4-4	0-1 0-0	0-3 0-2	10	1 1	4 8	0	2 1 1 3	1	0	18 24 29 33
Johnson * Mensah * Seiko *	2-4 4-4 0-2 8-13 7-16	0-1 0-0 0-2 0-0 1-3	0-3 0-2 0-0 7-9 0-0	2 10 4 2 4	2 1 1 1 3	4 8 0 23 15	0 2 1	2 1 1	1 0 1 0	0 2 0 1	18 24 29 33 31
Johnson * Mensah * Seiko * Bradley * Pulliam * Tomaic	2-4 4-4 0-2 8-13 7-16 1-3	0-1 0-0 0-2 0-0	0-3 0-2 0-0 7-9	2 10 4 2	2 1 1 1 3	4 8 0 23 15 4	0 2 1	2 1 1 3 2	1 0 1	0 2 0 1 0 3	18 24 29 33
Johnson * Mensah * Seiko * Bradley * Pulliam * Tomaic Butler	2-4 4-4 0-2 8-13 7-16	0-1 0-0 0-2 0-0 1-3	0-3 0-2 0-0 7-9 0-0	2 10 4 2 4 1	2 1 1 1 3	4 8 0 23 15	0 2 1 1	2 1 1 3 2	1 0 1 0	0 2 0 1	18 24 29 33 31
Johnson * Mensah * Seiko * Bradley * Pulliam * Tomaic	2-4 4-4 0-2 8-13 7-16 1-3	0-1 0-0 0-2 0-0 1-3 1-3	0-3 0-2 0-0 7-9 0-0 1-2	2 10 4 2 4	2 1 1 1 3	4 8 0 23 15 4	0 2 1 1 1	2 1 1 3 2	1 1 0 1 0	0 2 0 1 0 3	18 24 29 33 31 18
Johnson * Mensah * Seiko * Bradley * Pulliam * Tomaic Butler	2-4 4-4 0-2 8-13 7-16 1-3 0-1	0-1 0-0 0-2 0-0 1-3 1-3 0-0	0-3 0-2 0-0 7-9 0-0 1-2 5-6	2 10 4 2 4 1	2 1 1 1 3 1 3	4 8 0 23 15 4 5	0 2 1 1 1 1	2 1 3 2 1 2	1 1 0 1 0 0	0 2 0 1 0 3	18 24 29 33 31 18 16
Johnson * Mensah * Seiko * Bradley * Pulliam * Tomaic * Butler * Diabate *	2-4 4-4 0-2 8-13 7-16 1-3 0-1	0-1 0-0 0-2 0-0 1-3 1-3 0-0	0-3 0-2 0-0 7-9 0-0 1-2 5-6 1-2	2 10 4 2 4 1 1	2 1 1 3 1 3	4 8 0 23 15 4 5	0 2 1 1 1 1 1 0	2 1 1 3 2 1 2 0	1 1 0 1 0 0 0	0 2 0 1 0 3 0	18 24 29 33 31 18 16
Johnson	2-4 4-4 0-2 8-13 7-16 1-3 0-1 0-1 1-4	0-1 0-0 0-2 0-0 1-3 1-3 0-0 0-1	0-3 0-2 0-0 7-9 0-0 1-2 5-6 1-2 4-5	2 10 4 2 4 1 1 2 6	2 1 1 1 3 1 3 1	4 8 0 23 15 4 5	0 2 1 1 1 1 1 0	2 1 1 3 2 1 2 0	1 0 1 0 0 0 0	0 2 0 1 0 3 0	18 24 29 33 31 18 16 10

Halftime: San Diego State 40, UC Riverside 30. FG%: San Diego State 46.9, UC Riverside 39.2. 3FG%: UC Riverside 27.3, San Diego State 18.2. FT%: UC Riverside 77.8, San Diego State 62.1. Officials: Tony Padilla. James Ford. Johnny Harrinaton. Technicals: none.



GAME 2

Brigham Young 66 San Diego State 60

Nov. 12, 2021 | Provo, Utah Marriott Center | Att.: 16,470

PROVO, Utah -- Aztec senior Nathan Mensah tied a career-high with 18 points and eight rebounds and classmate Trey Pulliam added 12 points and four assists but it was not enough as Brigham Young defeated San Diego State 66-60 on Friday evening.

"Well, obviously this is a major road game played in second game of the year," Aztec head coach Brian Dutcher said. "And I knew we weren't playing up to what we're going to be down this down the road, but I thought we competed hard enough to keep ourselves in the game and give ourselves a chance to win. We have to execute better at times. But I liked our grit. I liked our fight, like the way we got on the ball after loose balls, got on the floor, dove after it, and competed at a high level. Obviously, the keys of the game were trying to contain Barcello. He made the big basket at the end and to keep Lohner off the glass and he had the big tip and at the end. So we worked hard all game to prevent those things, but at the end those are the two players that made the plays that kind of sealed the victory for them."

In a closely contested game in which neither team led by more than six points, sophomore Keith Dinwiddie Jr. connected on a three-point field goal to give the Aztecs a 54-53 lead with 6:19 to play. It was San Diego State's final lead of th evening.

Brigham Young responded with an 8-2 run. Alex Barcello, who scored a team-high 17 points, scored six points during that spurt that put the Cougars up 61-56.

The Aztecs cut the deficit to three points on two occasions but was unable to draw any closer.

NATHAN CAN'T MISS

As previously mentioned, Nathan Mensah tied a career-high with 18 points on the strength of 6-of-7 shooting from the field. The senior is now 10-for-11 from the floor in his two games this season. He went 4-for-4 from the field in the season opener against UC Riverside.

DEFENSE RULES

San Diego State limited Brigham Young to 38.6 percent field goal shooting. It marked just the second time in the last 43 games (41-2) that the Aztecs have lost when limiting the opposition to 40 percent pr less from the field.

San Diego S	State	FG	3FG	FT	R	F	TP	Α	TO	S	В	MP
Johnson	*	1-4	0-1	1-2	6	1	3	0	3	0	0	19
Mensah	*	6-7	0-0	6-12	8	4	18	0	2	0	1	23
Seiko	*	2-7	1-5	0-0	3	- 1	5	- 1	0	1	0	30
Bradley	*	4-11	0-2	0-0	3	3	8	2	2	0	0	23
Pulliam	*	5-14	1-6	1-2	3	3	12	4	0	0	0	36
Butler		2-5	0-1	0-1	1	5	4	0	2	2	0	13
Baker-Mazaro	α	1-5	0-2	0-0	1	2	2	0	1	0	0	7
Tomaic		0-1	0-1	0-0	3	0	0	0	0	0	0	15
Diabate		0-1	0-0	1-2	3	1	1	0	0	0	0	10
Arop		2-2	0-0	0-0	3	3	4	1	0	2	0	12
Dinwiddie Jr.		1-4	1-4	0-0	0	0	3	1	0	1	0	- 11
TEAM					4				1			
Totals	-		0.00	0.10	20			•	11	,	- 1	000
Iotals		4-61	3-22	9-19	38	23	60	9	11	6	1	200
								-		-	-	
Brigham Yo	ung	FG	3FG	FT	R	F	TP	A	TO	s	В	MP
Brigham Yo George	ung *	FG	3FG 0-1	FT 2-4	R	F	<u>TP</u>	A	TO	S	B	MP 17
Brigham Yo George Lohner	<u>ung</u> *	FG 1-3 3-12	3FG 0-1 0-4	FT 2-4 1-2	R 3 8	F 1 4	TP 4 7	A 1 0	TO 1 2	S 0 0	B 2	MP 17 31
Brigham Yo George Lohner Baxter	ung * *	FG 1-3 3-12 3-4	3FG 0-1 0-4 0-0	FT 2-4 1-2 0-0	R 3 8	F 1 4 2	TP 4 7 6	A 1 0	1 2 0	\$ 0 0	B 2 0 1	MP 17 31 10
Brigham Yo George Lohner Baxter Lucas	ung * * *	FG 1-3 3-12 3-4 2-12	3FG 0-1 0-4 0-0 1-3	2-4 1-2 0-0 8-8	R 3 8 4 3	F 1 4 2	TP 4 7 6 13	A 1 0 1 5	1 2 0	\$ 0 0 0	B 2 0 1 0	MP 17 31 10 32
Brigham Yo George Lohner Baxter Lucas Barcello	ung * *	FG 1-3 3-12 3-4 2-12 6-10	3FG 0-1 0-4 0-0 1-3 3-5	2-4 1-2 0-0 8-8 2-2	R 3 8 4 3 2	F 1 4 2 1	TP 4 7 6 13 17	A 1 0 1 5	1 2 0 1 3	\$ 0 0 0	B 2 0 1 0 0 0	MP 17 31 10 32 34
Brigham Yo George Lohner Baxter Lucas	ung * * *	FG 1-3 3-12 3-4 2-12 6-10 3-7	3FG 0-1 0-4 0-0 1-3 3-5 0-2	2-4 1-2 0-0 8-8 2-2 2-4	R 3 8 4 3 2 6	F 1 4 2 1 1	TP 4 7 6 13 17 8	A 1 0 1 5 3	10 2 0 1 3	S 0 0 0 0	B 2 0 1 0 0	MP 17 31 10 32 34 24
Brigham Yo George Lohner Baxter Lucas Barcello	ung * * *	FG 1-3 3-12 3-4 2-12 6-10	3FG 0-1 0-4 0-0 1-3 3-5	2-4 1-2 0-0 8-8 2-2	R 3 8 4 3 2	F 1 4 2 1	TP 4 7 6 13 17	A 1 0 1 5	1 2 0 1 3	\$ 0 0 0	B 2 0 1 0 0 0	MP 17 31 10 32 34
Brigham Yo George Lohner Baxter Lucas Barcello Knight	ung * * *	FG 1-3 3-12 3-4 2-12 6-10 3-7	3FG 0-1 0-4 0-0 1-3 3-5 0-2	2-4 1-2 0-0 8-8 2-2 2-4	R 3 8 4 3 2 6	F 1 4 2 1 1	TP 4 7 6 13 17 8	A 1 0 1 5 3	10 2 0 1 3	S 0 0 0 0	B 2 0 1 0 0	MP 17 31 10 32 34 24
Brigham Yo George Lohner Baxter Lucas Barcello Knight Traore	ung * * *	FG 1-3 3-12 3-4 2-12 6-10 3-7 4-6	3FG 0-1 0-4 0-0 1-3 3-5 0-2 0-0	2-4 1-2 0-0 8-8 2-2 2-4 1-1	R 3 8 4 3 2 6	F 1 4 2 1 1 1 3	TP 4 7 6 13 17 8 9	A 1 0 1 5 3 0 2	10 2 0 1 3 1	\$ 0 0 0 0 1	B 2 0 1 0 0	MP 17 31 10 32 34 24 27 14 7
Brigham Yo George Lohner Baxter Lucas Barcello Knight Traore Knell	ung * * *	FG 1-3 3-12 3-4 2-12 6-10 3-7 4-6 0-3	3FG 0-1 0-4 0-0 1-3 3-5 0-2 0-0 0-3	FT 2-4 1-2 0-0 8-8 2-2 2-4 1-1 0-0	R 3 8 4 3 2 6 8 2	F 1 4 2 1 1 1 3 3	TP 4 7 6 13 17 8 9 0	A 1 0 1 5 3 0 2	1 2 0 1 3 1 0	\$ 0 0 0 0 1 0	B 2 0 1 0 0 1 0	MP 17 31 10 32 34 24 27
Brigham Yo George Lohner Baxter Lucas Barcello Knight Traore Knell Johnson	ung * * *	FG 1-3 3-12 3-4 2-12 6-10 3-7 4-6 0-3 0-0	3FG 0-1 0-4 0-0 1-3 3-5 0-2 0-0 0-3 0-0	FT 2-4 1-2 0-0 8-8 2-2 2-4 1-1 0-0 2-2	R 3 8 4 3 2 6 8 2	F 1 4 2 1 1 1 3 3	TP 4 7 6 13 17 8 9 0 2	A 1 0 1 5 3 0 2 0	1 2 0 1 3 1 0	\$ 0 0 0 0 1 0 0	B 2 0 1 0 0 1 0 0	MP 17 31 10 32 34 24 27 14 7

Halftime: Brigham young 32, San Diego State 30. FG%: San Diego State 39.3, Brigham Young 38.6. 3FG%: Brigham Young 22.2, San Diego State 13.6. FT%: Brigham Young 78.3, San Diego State 47.4. Officials: David Hall, Eric Curry, Larry Spaulding. Technicals: none.



GAME 3 San Diego State 65 Arizona State 63

Nov. 18, 2021 | San Diego, Calif. Viejas Arena | Att.: 12,414

SAN DIEGO — Trey Pulliam made a go-ahead floater in the lane with 1:05 left and San Diego State held off Arizona State 65-63 Thursday night.

"All right. Good game. That's my statement," Aztec head coach Brian Dutcher said. "No, no, it was a hard-fought game. You know, I don't know if either team played up to what the coaches think their potential is, but both teams played hard and they competed at a high level. Sometimes that's enough and it was tonight. We competed and fought and toughed out a win. So we have lessons to learn, we'll get better, but it's an exciting way in front of a fantastic crowd. I forget what this crowd is like when you miss it for a whole year and then to get into the building and have this kind of Aztec support, I don't think anyone in the country has it like this. It was fantastic. You think the back-toback games, we had at BYU 20,000 and 12,000 plus here tonight. That's the kind of atmosphere any kid dreams to play in front of and you know, our team had it back-to-back games."

Lamont Butler scored 14 points for SDSU (2-1), which beat the Sun Devils (2-2) for the second straight year. Matt Bradley scored 12 and Keshad Johnson and Nathan Mensah had 10 each for the Aztecs.

Pulliam's floater gave the Aztecs a 64-63 lead.

ASU missed three 3-pointers in the final 16 seconds, including a desperation shot by Jamiya Neal with three seconds left, after Bradley made one of two free throws.

Marreon Jackson scored 16 and Kimani Lawrence had 14 points and 12 rebounds for ASU.

Arizona State took a 39-30 lead early in the second half before SDSU used a 12-0 run to take the lead. Butler and Adam Seiko had 3-pointers and Mensah a slam dunk after rebounding a missed free throw by Butler.

ASU worked the lead back to four before SDSU came back on 3-pointers by Butler and Seiko. ASU's last lead was 63-61 on Jackson's jumper with 1:43 left.

Both teams shot poorly. SDSU shot 39.2% while ASU shot 37.3%. ASU made only 6 of 28 3-pointers (21.4%) while SDSU made 6 of 21 (28.6%).

ASU led 30-28 at halftime.

Arizona State	FG.	3FG	FT	R	F	TP	Α	TO	S	В	MP
Graham *	3-8	0-2	0-4	4	4	6	_1_	2	0	2	26
Lawrence *	7-10	0-0	0-0	12	2	14	3	2	0	_1_	33
Horne *	3-8	1-5	2-2	_1_	4	9	0	2	0	0	25
Muhammad *	2-8	2-5	3-3	1	2	9	0	0	2	0	30
Jackson *	5-18	2-12	4-5	7	1	16	7	2	3	0	35
<u>Heath</u>	1-5	1-3	2-2	_1_	2	5	0	2	1	0	14
Gaffney	0-0	0-0	0-0	_1_	4	0	_1_	_1_	2	_1_	19
Neal	1-2	0-1	2-2	_1_	_1_	4	_1_	0	0	0	17
Boakye	0-0	0-0	0-0	1	0	0	0	0	0	0	2
TEAM				2				0			
Totals	22-59	6-28	13-18	31	20	63	13	11	8	4	200
San Diego Sto	ate FG	3FG	FT	R	F	TP	Α	TO	S	В	MP
Johnson *	4-6	0-2	2-2	3	3	10	2	1	1	1	23
Mensah *	3-5	1-1	3-4	9	2	10	_1_	1	0	_1_	30
Bradley *	3-5 3-11	1-1 0-4	3-4 6-10	9 8	3	10 12	<u>i</u>	1	2	0	30
mensan				8	3						
Bradley * Pulliam * Butler *	3-11	0-4	6-10	8	3	12	<u>i</u>	i	2	Ö	30
Bradley * Pulliam *	3-11 1-5	0-4 0-1	6-10 2-4	8	3	12 4	1 4	1	2	0	30 31
Bradley * Pulliam * Butler *	3-11 1-5 4-10	0-4 0-1 2-6	6-10 2-4 4-6 0-0 0-0	8 6 3 1	3 3 2 1	12 4 14 6 3	1 4 3 0	1 1 3 0	2 1 2 1 0	0 0	30 31 29 22 11
Bradley * Pulliam * Butler * Seiko	3-11 1-5 4-10 2-4	0-4 0-1 2-6 2-4	6-10 2-4 4-6 0-0	8 6 3	3 3 2	12 4 14 6	1 4 3 0	1 3 0	2 1 2 1	0 0 0	30 31 29 22
# Pulliam * Butler * Seiko Tomaic	3-11 1-5 4-10 2-4 1-2	0-4 0-1 2-6 2-4 1-1	6-10 2-4 4-6 0-0 0-0	8 6 3 1	3 3 2 1	12 4 14 6 3	1 4 3 0	1 1 3 0	2 1 2 1 0	0 0 0 0	30 31 29 22 11
Bradley * Pulliam * Butler * Seiko Tomaic Baker-Mazara	3-11 1-5 4-10 2-4 1-2 1-4	0-4 0-1 2-6 2-4 1-1 0-1	6-10 2-4 4-6 0-0 0-0 2-2	8 6 3 1 1 2	3 3 2 1 1	12 4 14 6 3 4	1 4 3 0 0	1 1 3 0 1 0	2 1 2 1 0	0 0 0 0 0	30 31 29 22 11 11
Bradley * Pulliam * Butler * Seiko Tomaic Baker-Mazara Diabate	3-11 1-5 4-10 2-4 1-2 1-4 0-2	0-4 0-1 2-6 2-4 1-1 0-1 0-0	6-10 2-4 4-6 0-0 0-0 2-2 0-0	8 6 3 1 1 2 0	3 3 2 1 1 1 0	12 4 14 6 3 4 0	1 4 3 0 0 0	1 1 3 0 1 0	2 1 2 1 0 1	0 0 0 0 0 0	30 31 29 22 11 11 4
Bradley * Pulliam * Butler * Seiko Tomaic Baker-Mazara Diabate Dinwiddie Jr.	3-11 1-5 4-10 2-4 1-2 1-4 0-2 1-1	0-4 0-1 2-6 2-4 1-1 0-1 0-0	6-10 2-4 4-6 0-0 0-0 2-2 0-0 0-0	8 6 3 1 1 2 0	3 3 2 1 1 0 0	12 4 14 6 3 4 0	1 4 3 0 0 0 0	1 1 3 0 1 0	2 1 2 1 0 1 0	0 0 0 0 0 0	30 31 29 22 11 11 4 3
Bradley * Pulliam * Butler * Seiko Tomaic Baker-Mazara Diabate Dinwiddie Jr. Arop	3-11 1-5 4-10 2-4 1-2 1-4 0-2 1-1	0-4 0-1 2-6 2-4 1-1 0-1 0-0	6-10 2-4 4-6 0-0 0-0 2-2 0-0 0-0	8 6 3 1 1 2 0 0	3 3 2 1 1 0 0	12 4 14 6 3 4 0	1 4 3 0 0 0 0	1 1 3 0 1 0 0	2 1 2 1 0 1 0	0 0 0 0 0 0	30 31 29 22 11 11 4 3

Halftime: Arizona State 30, San Diego State 28. FG%: San Diego State 39.2, Arizona State 37.3.
3FG%: San Diego State 28.6, Arizona State 21.4. FT%: Arizona State 72.2, San Diego State
67.9. Officials: Randy McCall. Chris Rastatter. Mike Reed. Technicals: Bradley (San Diego State).



GAME 4 San Diego State 68 UT Arlington 62

Nov. 20, 2021 | San Diego, Calif. Viejas Arena | Att.: 11,903

SAN DIEGO -- Senior Matt Bradley had 15 points and six rebounds and senior Trey Pulliam added 11 points as San Diego State defeated UT Arlington, 68-62, at Viejas Arena on Saturday night.

"We did everything we had to do to try to get them ready to play tonight," Aztec head coach Brian Dutcher said. "It's the first time in a long time where we've actually played live (at shootaround), because I didn't think they were engaged enough and mentally ready to play and that's on me. That's my job as the head coach. One of my job's is to get them ready to play and the other is to put them in a position to win and I have to do a better job of both. I always say it's better to learn in a win rather than a defeat, and that's what we did. We have a lot of lessons to learn."

The Aztecs (3-1) connected on 30-of-34 free throw attempts in the contest. The 30 makes were the most since March 1, 2006 and the 88.2 percent from the line on at least 30 attempts was its highest in the last 26 seasons.

The Mavs (1-4) kept the game close throughout, with San Diego State never building an advantage greater than 10 points.

The game was tied at 46 with 8:38 to play, when the Aztecs went on a 9-0 run. Nathan Mensah and Bradley combined for three free throws and Lamont Butler followed with a three-pointer in transition and Bradley capped the run with a trey of his own.

"We've just got to pay respects to Texas Arlington," senior guard Matt Bradley said. "They came in here and really battled. It was a battle from the start to the end and, I think it took certain plays for us to wake up. They were crashing the glass hard, something we've been working on throughout the season. And I think we've just got to continue to keep our mental (state) right, and just get better every day."

For the fourth game this season, San Diego State held its opponent to under 70 points, and less than 40 percent shooting from the floor. The Aztecs are 65-5 in the Dutcher era (since the start of the 2017-18 season) when they limit the opponents to less than 40 percent shooting and are 31-8 when they hold an opponent to between 60-69 points.

THE NOTE

San Diego State is now 35-1 the last 36 times it has attempted more free throws than its opponent.

UT Arlingt	on	FG	3FG	FT	R	F	TP	Α	TO	S	В	MP
Ehiogu	*	0-3	0-0	0-0	1	4	0	0	1	0	4	20
Young Jr.	*	0-6	0-1	0-0	10	0	0	3	1	2	0	26
Levi	*	2-8	0-0	1-4	4	2	5	4	2	2	0	32
Azore	*	5-16	0-2	5-7	2	5	15	0	4	1	0	37
Castro	*	7-15	3-7	0-0	5	_1_	17	2	3	_1_	_1_	35
Wilson		2-2	0-0	0-0	2	5	4	0	1_	0	0	12
<u>Hoiberg</u>		3-6	2-3	0-0	2	2	8	1	0	0	0	19
Elame		5-8	0-1	1-2	3	4	11	0	1_	0	0	11
Rojas		1-1	0-0	0-0	0	3	2	0	0	0	0	8
TEAM					5				0			
Totals		25-65	5-14	7-13	34	26	62	10	13	56	5	200
San Diego	Stat	te FG	3FG	FT	R	F	TP	Δ	τo	ς	R	MP
San Diego	Stat		3FG 0-0	FT 4-4	R 7	F	<u>TP</u>	A 3	TO	S	<u>B</u>	<u>MP</u>
Johnson		2-4	0-0	4-4	7 4	2	TP 8 9	A 3	TO 0	S 0	1 3	25
Johnson Mensah	*				7		8	3	0	0	1	25 21
Johnson	*	2-4 3-8	0-0 0-0	4-4 3-5	7	2	8 9	3 1	0 5	0	1	25 21 33
Johnson Mensah Bradley	*	2-4 3-8 3-9	0-0 0-0 2-5	4-4 3-5 7-7	7 4 6	3	8 9 15	3 1 3	0 5 2	0 0	1 3 0	25 21
Johnson Mensah Bradley Pulliam	* * *	2-4 3-8 3-9 2-6	0-0 0-0 2-5 2-2	4-4 3-5 7-7 5-5	7 4 6	2 3 3 4	8 9 15 11	3 1 3 2	0 5 2	0 0 0	1 3 0	25 21 33 31
Johnson Mensah Bradley Pulliam Butler	* * * * * *	2-4 3-8 3-9 2-6 3-7	0-0 0-0 2-5 2-2 1-2	4-4 3-5 7-7 5-5 2-3	7 4 6 1 4	2 3 3 4 2	8 9 15 11 9	3 1 3 2 3	0 5 2 1 5	0 0 0 1 3	1 3 0 0	25 21 33 31 30
Johnson Mensah Bradley Pulliam Butler Seiko	* * * * * *	2-4 3-8 3-9 2-6 3-7 0-4	0-0 0-0 2-5 2-2 1-2 0-3	4-4 3-5 7-7 5-5 2-3 2-2	7 4 6 1 4	2 3 3 4 2	8 9 15 11 9	3 1 3 2 3 0	0 5 2 1 5	0 0 0 1 3	1 3 0 0 0	25 21 33 31 30 16
Johnson Mensah Bradley Pulliam Butler Seiko Baker-Maza	* * * * * ra	2-4 3-8 3-9 2-6 3-7 0-4 0-3	0-0 0-0 2-5 2-2 1-2 0-3 0-1	4-4 3-5 7-7 5-5 2-3 2-2 2-2	7 4 6 1 4	2 3 3 4 2 0 2	8 9 15 11 9 2	3 1 3 2 3 0	0 5 2 1 5 0	0 0 0 1 3 0	1 3 0 0 0	25 21 33 31 30 16
Johnson Mensah Bradley Pulliam Butler Seiko Baker-Maza	* * * * * ra	2-4 3-8 3-9 2-6 3-7 0-4 0-3 2-2	0-0 0-0 2-5 2-2 1-2 0-3 0-1 0-0	4-4 3-5 7-7 5-5 2-3 2-2 2-2 5-6	7 4 6 1 4 1 0 4	2 3 3 4 2 0 2	8 9 15 11 9 2 2 9	3 1 3 2 3 0 1	0 5 2 1 5 0 1 3	0 0 0 1 3 0 0	1 3 0 0 0 0	25 21 33 31 30 16 10 22

Halftime: San Diego State 31, UT Arlington 28. FG%: UT Arlington 38.5, San Diego State 34.8. 3FG%: San Diego State 40.0, Arizona State 35.7. FT%: San Diego State 88.2, UT Arlington 53.8. Officials: Tony Padilla, Glen Mayberry, Shawn Lehigh. Technicals: Johnson, Mensah (San Diego State); Wilson (UT Arlington).

SAN DIEGO STATE SCHEDULE/RESULTS

Record: 3-1 (Home: 3-0, Away: 0-1, Neutral: 0-0) **Mountain West: 0-0** (Home: 0-0, Away: 0-0)

	SDSU		encu n - t-			88345		San Diego State High		A
<u>Date</u>	NR_	Opponent	SDSU Result	W-L	Record	MW	Scorer	Rebounder	Assists	Attendance
Nov. 9		UC RIVERSIDE	W 66-53	W1	1-0		Bradley - 23	Mensah - 10	Mensah - 2	11,729
Nov. 12	rv/	at (rv/) Brigham Young	L 66-60	<u>L1</u>	1-1		Mensah - 18	Mensah - 8	Pulliam - 4	16,470
Nov. 18		ARIZONA STATE	W 65-63	W1	2-1		Butler - 14	Mensah - 9	Pulliam - 4	12,414
Nov. 22		TEXAS ARLINGTON	W 68-62	W2	3-1		Bradley - 15	Johnson - 7	Johnson, Bradley, Butler - 3	11,903
Nov. 25		#vs. Georgetown								
Nov. 26		#vs. Southern California/Saint .	loseph's							
Nov. 30		LONG BEACH STATE								
Dec. 4		at Michigan								
Dec. 8		CAL STATE FULLERTON								
<u>Dec. 17</u>		^vs. Saint Mary's								
Dec. 22		UC SAN DIEGO								
Dec. 28		SAN DIEGO CHRISTIAN								
<u>Jan. 1</u>		*at UNLV								
<u>Jan. 4</u>		*FRESNO STATE								
<u>Jan. 8</u>		*NEVADA								
Jan. 11		*at Wyoming								
Jan. 15		*at New Mexico								
Jan. 18		*UNLV								
Jan. 22		*BOISE STATE								
<u>Jan. 25</u>		*at Utah State								
Feb. 1		*NEW MEXICO								
Feb. 5		*at Colorado State								
Feb. 8		*at San Jose State								
Feb. 12		*AIR FORCE								
Feb. 15		*UTAH STATE								
Feb. 19		*at Fresno State								
Feb. 22		*at Boise State								
Feb. 26		*SAN JOSE STATE								
March 1		*COLORADO STATE								
March 5		*at Nevada								
March 9		+Mountain West First Round								
March 10		+Mountain West Quarterfinal								
March 11		+Mountain West Semifinal								
March 12										
	homo gamo	+Mountain West Championship	im Calif) A - Footprint Contar	(Phooniy Ariz) * _ Mountai	n Wost Gamo	Mountain Wort Mor	n's Raskothall Championship (Thom	nas & Mack Contor: Las Vogas Novas	la) CDCII ND -

Caps denotes home game. # - Paycom Wooden Legacy (Anaheim, Calif.). ^ - Footprint Center (Phoenix, Ariz.). * — Mountain West Game. + - Mountain West Men's Basketball Championship (Thomas & Mack Center; Las Vegas, Nevada). SDSU NR - San Diego State national ranking (Associated Press and USA Today coaches polls at game time). Time to the right of opponent name indicates time remaining on a game-winning shot. D - Indicates game played during the afternoon.

Record/Attendance Summary

	G	W-L	Total	Average	High
Home	3	3-0	36,046	12,015	12,414 vs. Arizona State (Nov. 18)
Mountain West	0	0-0	0	0	0
Away	1	0-1	16,470	16,470	16,470 at Brigham Young (Nov. 12)
Mountain West	0	0-0	0	0	0
<u>Neutral</u>	0	0-0	0	0	0
Total	4	3-1	52,516	13,129	16,470 at Brigham Young (Nov. 12)
Mountain West	0	0-0	0	0	0

Win,	/Loss	Ma	rgin																									
	1	2	3	4	5	6	7	8	9	10	12	13	14	15	16	17	19	20	21	22	23	24	25	35	45 =	:<3	=<5	=<10
Win		1				1						1																
Locc						1																						

SEASON STATISTICS

Record: 3-1 (Home: 3-0, Away: 0-1, Neutral: 0-0)

							TOTAL			3-PTS						REBO	UNDS									
No.	Player	GP	GS	Min	Avg	FG	FGA	Pct	3FG	FGA	Pct	FT	FTA	Pct	Off	Def	Tot	Avg	PF	FO	Α	TO	Blk	Stl	Pts	Avg
03	BRADLEY, Matt	4	4	119	29.8	18	44	.409	2	11	.182	20	26	.769	5	14	19	4.8	10	0	7	8	1	3	58	14.5
31	MENSAH, Nathan	4	4	99	24.8	16	24	.667	1	1	1.000	12	23	.522	9	22	31	7.8	10	0	4	9	7	1	45	11.3
04	PULLIAM, Trey	4	4	130	32.5	15	41	.366	4	12	.333	8	- 11	.727	1	13	14	3.5	13	0	11	4	0	2	42	10.5
05	BUTLER, Lamont	4	2	88	22.0	9	23	.391	3	9	.333	11	16	.688	0	9	9	2.3	12	1	7	12	0	7	32	8.0
00	JOHNSON, Keshad	4	4	83	20.8	9	18	.500	0	4	.000	7	- 11	.636	7	- 11	18	4.5	8	0	5	6	2	2	25	6.3
23	TOMAIC, Joshua	4	0	65	16.3	4	8	.500	2	5	.400	6	8	.750	4	5	9	2.3	4	0	1	5	3	0	16	4.0
20	BAKER-MAZARA, Chad	4	0	42	10.5	3	16	.188	0	5	.000	8	9	.889	1	8	9	2.3	5	0	1	2	3	1	14	3.5
02	SEIKO, Adam	4	2	98	24.5	4	17	.235	3	14	.214	2	2	1.000	0	9	9	2.3	3	0	2	1	0	2	13	3.3
10	DINWIDDIE, Keith	4	0	33	8.3	3	9	.333	2	6	.333	0	0	.000	0	2	2	0.5	1	0	1	1	0	2	8	2.0
33	AROP, Aguek	2	0	18	9.0	2	3	.667	0	1	.000	0	0	.000	3	2	5	2.5	3	0	1	2	0	2	4	2.0
22	DIABATE, Tahirou	3	0	25	8.3	0	4	.000	0	1	.000	2	4	.500	0	5	5	1.7	3	0	0	0	1	0	2	0.7
	TEAM														- 11	2	13	3.3	0			1			0	
	SAN DIEGO STATE	4				83	207	.401	17	69	.246	76	110	.691	41	102	143	35.8	72	1	40	51	17	22	259	64.8
	OPPONENTS	4				89	232	.384	21	82	.256	45	63	.714	42	91	133	33.2	85	2	47	50	13	21	244	61.0

SCORE BY PERIODS:	<u>1 s t</u>	2nd	<u>Total</u>
SAN DIEGO STATE	129	130	-259
OPPONENTS	120	124	-244

HOME/AWAY STATISTICS

Home: 3-0

						TOTAL			3-PTS						REBO	UNDS									
No.	Player	GP GS	Min	Avg	FG	FGA	Pct	3FG	FGA	Pct	FT	FTA	Pct	Off	Def	Tot	Avg	PF	FO	Α	TO	Blk	Stl	Pts	Avg
03	BRADLEY, Matt	3 3	96	32.0	14	33	.424	2	9	.222	20	26	.769	3	13	16	5.3	7	0	5	6	1	3	50	16.7
04	PULLIAM, Trey	3 3	94	31.3	10	27	.370	3	6	.500	7	9	.778	1	10	-11	3.7	10	0	7	4	0	2	30	10.0
05	BUTLER, Lamont	3 2	75	25.0	7	18	.389	3	8	.375	11	15	.733	0	8	8	2.7	7	0	7	10	0	5	28	9.3
31	MENSAH, Nathan	3 3	76	25.3	10	17	.588	1	1	1.000	6	11	.545	5	18	23	7.7	6	0	4	7	6	1	27	9.0
00	JOHNSON, Keshad	3 3	65	21.7	8	14	.571	0	3	.000	6	9	.667	5	7	12	4.0	7	0	5	3	2	2	22	7.3
23	TOMAIC, Joshua	3 0	50	16.7	4	7	.571	2	4	.500	6	8	.750	4	2	6	2.0	4	0	1	5	3	0	16	5.3
20	BAKER-MAZARA, Chad	3 0	35	11.7	2	11	.182	0	3	.000	8	9	.889	1	7	8	2.7	3	0	1	1	3	1	12	4.0
02	SEIKO, Adam	3 1	67	22.3	2	10	.200	2	9	.222	2	2	1.000	0	6	6	2.0	2	0	1	1	0	1	8	2.7
10	DINWIDDIE, Keith	3 0	22	7.3	2	5	.400	1	2	.500	0	0	.000	0	2	2	0.7	1	0	0	1	0	1	5	1.7
22	DIABATE, Tahirou	2 0	15	7.5	0	3	.000	0	1	.000	1	2	.500	0	2	2	1.0	2	0	0	0	1	0	1	0.5
33	AROP, Aguek	1 0	5	5.0	0	1	.000	0	1	.000	0	0	.000	2	0	2	2.0	0	0	0	2	0	0	0	0.0
	TEAM													7	2	9	3.0	0			0			0	
	SAN DIEGO STATE	3			59	146	.404	14	47	.298	67	91	.736	28	77	105	35.0	49	0	31	40	16	16	199	66.3
	OPPONENTS	3			67	175	.383	17	64	.266	27	40	.675	29	62	91	30.3	67	2	35	39	9	20	178	59.3

SCORE BY PERIODS:	<u>l st</u>	<u>2nd</u>	<u>Total</u>
SAN DIEGO STATE	99	100	-199
OPPONENTS	88	90	-178

Away/Neutral: 0-1 (Away: 0-1, Neutral: 0-0)

						TOTAL			3-PTS						REBO	UNDS									
No.	Player	GP GS	Min	Avg	FG	FGA	Pct	3FG	FGA	Pct	FT	FTA	Pct	Off	Def	Tot	Avg	PF	FO	Α	TO	Blk	Stl	Pts	Avg
31	MENSAH, Nathan	1 1	23	23.0	6	7	.857	0	0	.000	6	12	.500	4	4	8	8.0	4	0	0	2	1	0	18	18.0
04	PULLIAM, Trey	1 1	36	36.0	5	14	.357	1	6	.167	1	2	.500	0	3	3	3.0	3	0	4	0	0	0	12	12.0
03	BRADLEY, Matt	1 1	23	23.0	4	- 11	.364	0	2	.000	0	0	.000	2	1	3	3.0	3	0	2	2	0	0	8	8.0
02	SEIKO, Adam	1 1	31	31.0	2	7	.286	1	5	.200	0	0	.000	0	3	3	3.0	1	0	1	0	0	1	5	5.0
33	AROP, Aguek	1 0	13	13.0	2	2	1.000	0	0	.000	0	0	.000	1	2	3	3.0	3	0	1	0	0	2	4	4.0
05	BUTLER, Lamont	1 0	13	13.0	2	5	.400	0	1	.000	0	1	.000	0	1	1	1.0	5	1	0	2	0	2	4	4.0
00	JOHNSON, Keshad	1 1	18	18.0	1	4	.250	0	1	.000	1	2	.500	2	4	6	6.0	1	0	0	3	0	0	3	3.0
10	DINWIDDIE, Keith	1 0	11	11.0	1	4	.250	1	4	.250	0	0	.000	0	0	0	0.0	0	0	1	0	0	1	3	3.0
20	BAKER-MAZARA, Chad	1 0	7	7.0	1	5	.200	0	2	.000	0	0	.000	0	1	1	1.0	2	0	0	1	0	0	2	2.0
22	DIABATE, Tahirou	1 0	10	10.0	0	1	.000	0	0	.000	1	2	.500	0	3	3	3.0	1	0	0	0	0	0	1	1.0
23	TOMAIC, Joshua	1 0	15	15.0	0	1	.000	0	1	.000	0	0	.000	0	3	3	3.0	0	0	0	0	0	0	0	0.0
TM	TEAM													4	0	4	4.0	0			1			0	
	SAN DIEGO STATE	1			24	61	.393	3	22	.136	9	19	.474	13	25	38	38.0	23	1	9	11	1	6	60	60.0
	OPPONENTS	1			22	57	.386	4	18	.222	18	23	.783	13	29	42	42.0	18	0	12	11	4	_1_	66	66.0

SCORE BY PERIODS:	<u>1 s t</u>	<u>2nd</u>	<u>Total</u>
SAN DIEGO STATE	30	30	-60
OPPONENTS	32	34	- 66

WIN/LOSS STATISTICS

Wins: 3

						TOTAL			3-PTS						REBO	UNDS									
No.	Player	GP G	S Min	Avg	FG	FGA	Pct	3FG	FGA	Pct	FT	FTA	Pct	Off	Def	Tot	Avg	PF	FO	Α	TO	Blk	Stl	Pts	Avg
03	BRADLEY, Matt	3	3 96	32.0	14	33	.424	2	9	.222	20	26	.769	3	13	16	5.3	7	0	5	6	1	3	50	16.7
04	PULLIAM, Trey	3	3 94	31.3	10	27	.370	3	6	.500	7	9	.778	1	10	- 11	3.7	10	0	7	4	0	2	30	10.0
05	BUTLER, Lamont	3	2 75	25.0	7	18	.389	3	8	.375	11_	15	.733	0	8	8	2.7	7	0	7	10	0	5	28	9.3
31	MENSAH, Nathan	3	3 76	25.3	10	17	.588	1	1	1.000	6	11	.545	5	18	23	7.7	6	0	4	7	6	1	27	9.0
00	JOHNSON, Keshad	3	3 65	21.7	8	14	.571	0	3	.000	6	9	.667	5	7	12	4.0	7	0	5	3	2	2	22	7.3
23	TOMAIC, Joshua	3	0 50	16.7	4	7	.571	2	4	.500	6	8	.750	4	2	6	2.0	4	0	1	5	3	0	16	5.3
20	BAKER-MAZARA, Chad	3	0 35	11.7	2	- 11	.182	0	3	.000	8	9	.889	1	7	8	2.7	3	0	1	1	3	1	12	4.0
02	SEIKO, Adam	3	1 67	22.3	2	10	.200	2	9	.222	2	2	1.000	0	6	6	2.0	2	0	1	1	0	1	8	2.7
10	DINWIDDIE, Keith	3	0 22	7.3	2	5	.400	1	2	.500	0	0	.000	0	2	2	0.7	1	0	0	1	0	1	5	1.7
22	DIABATE, Tahirou	2	0 15	7.5	0	3	.000	0	1	.000	1	2	.500	0	2	2	1.0	2	0	0	0	1	0	1	0.5
33	AROP, Aguek	1 (0 5	5.0	0	1	.000	0	1	.000	0	0	.000	2	0	2	2.0	0	0	0	2	0	0	0	0.0
	TEAM													7	2	9	3.0	0			0			0	
	SAN DIEGO STATE	3			59	146	.404	14	47	.298	67	91	.736	28	77	105	35.0	49	0	31	40	16	16	199	66.3
	OPPONENTS	3			67	175	.383	17	64	.266	27	40	.675	29	62	91	30.3	67	2	35	39	9	20	178	59.3

SCORE BY PERIODS:	<u>1 s t</u>	<u>2nd</u>	<u>Total</u>
SAN DIEGO STATE	99	100	-199
OPPONENTS	88	90	-178

Loses: 1

							TOTAL			3-PTS						REBO	UNDS									
No.	Player	GP	GS	Min	Avg	FG	FGA	Pct	3FG	FGA	Pct	FT	FTA	Pct	Off	Def	Tot	Avg	PF	FO	Α	TO	Blk	Stl	Pts	Avg
31	MENSAH, Nathan	1	1	23	23.0	6	7	.857	0	0	.000	6	12	.500	4	4	8	8.0	4	0	0	2	1_	0	18	18.0
04	PULLIAM, Trey	1	1	36	36.0	5	14	.357	1	6	.167	1	2	.500	0	3	3	3.0	3	0	4	0	0	0	12	12.0
03	BRADLEY, Matt	1	1	23	23.0	4	11	.364	0	2	.000	0	0	.000	2	1	3	3.0	3	0	2	2	0	0	8	8.0
02	SEIKO, Adam	1_	1	31	31.0	2	7	.286	1	5	.200	0	0	.000	0	3	3	3.0	1	0	1	0	0	1	5	5.0
33	AROP, Aguek	1	0	13	13.0	2	2	1.000	0	0	.000	0	0	.000	1	2	3	3.0	3	0	1	0	0	2	4	4.0
05	BUTLER, Lamont	1	0	13	13.0	2	5	.400	0	1	.000	0	1	.000	0	1	1	1.0	5	1	0	2	0	2	4	4.0
00	JOHNSON, Keshad	1_	1	18	18.0	1	4	.250	0	1	.000	1	2	.500	2	4	6	6.0	1	0	0	3	0	0	3	3.0
10	DINWIDDIE, Keith	1	0	- 11	11.0	1	4	.250	1	4	.250	0	0	.000	0	0	0	0.0	0	0	1	0	0	1	3	3.0
20	BAKER-MAZARA, Chad	1	0	7	7.0	1	5	.200	0	2	.000	0	0	.000	0	1	1	1.0	2	0	0	1	0	0	2	2.0
22	DIABATE, Tahirou	1	0	10	10.0	0	1	.000	0	0	.000	1	2	.500	0	3	3	3.0	1	0	0	0	0	0	1	1.0
23	TOMAIC, Joshua	1	0	15	15.0	0	1	.000	0	1	.000	0	0	.000	0	3	3	3.0	0	0	0	0	0	0	0	0.0
TM	TEAM														4	0	4	4.0	0			1			0	
	SAN DIEGO STATE	1				24	61	.393	3	22	.136	9	19	.474	13	25	38	38.0	23	1	9	-11	_1_	6	60	60.0
	OPPONENTS	1				22	57	.386	4	18	.222	18	23	.783	13	29	42	42.0	18	0	12	11	4	1	66	66.0

SCORE BY PERIODS:	<u>1 s t</u>	2nd	<u>Total</u>
SAN DIEGO STATE	30	30	-60
OPPONENTS	32	34	- 66

2021-22 STATISTICS

TEAM GAME-BY-GAME

Opponent	Site/Date	FG-FGA	Pct	3P-3PA	Pct	FT-FTA	Pct	Off-Def	Tot	PF	AT	TO	BS	ST	1st-2nd	Pts
at SDSU	Н	23-49	.469	2-11	.182	18-29	.621	7-27	34	14	7	12	4	8	40-26	66
UC Riverside	11/25	20-51	.392	6-22	.273	7-9	.778	3-23	26	21	12	15	6	0	30-23	53
(rv/) SDSU	A	26-61	.393	3-22	.136	9-19	.474	13-25	38	23	9	11	1	6	30-30	60
at (rv/) Brigham Young	11/12	22-57	.386	4-18	.222	18-23	.783	13-29	42	18	12	11	4	1	32-34	66
at SDSU	Н	20-51	.392	6-21	.286	19-28	.679	10-27	37	17	11	11	3	8	28-37	65
Arizona State	11/18	22-59	.373	6-28	.214	13-18	.722	9-22	31	20	13	11	4	8	30-33	63
at SDSU	Н	16-46	.348	6-15	.400	30-34	.882	11-23	34	18	13	17	5	4	31-37	68
UT Arlington	11/20	25-65	.385	5-14	.357	7-13	.538	17-17	34	26	10	13	5	6	28-34	62

INDIVIDUAL GAME-BY-GAME (POINTS/REBOUNDS/ASSISTS)

	0 Keshad	2 Adam	3 Matt	4 Trey	5 Lamont	10 Keith	20 Chad	22 Tahirou	23 Joshua	31 Nathan	33 Aguek
Opponent	Johnson	Seiko	Bradley	Pulliam	Butler		Baker-Mazara		Tomaić	Mensah	Arop
UC RIVERSIDE	4/2/0	0/4/1	23/2/1	15/4/1	5/1/1	0/0/0	6/6/0	1/2/0	4/1/1	8/10/2	CD
at (rv/) Brigham Young	3/6/0	5/3/1	8/3/2	12/3/4	4/1/0	3/0/1	2/1/0	1/3/0	0/3/0	18/8/0	4/3/1
ARIZONA STATE	10/3/2	6/1/0	12/8/1	4/6/4	14/3/3	2/0/0	4/2/0	0/0/0	3/1/0	10/9/1	0/2/0
Texas Arlington	8/7/3	2/1/0	15/6/3	11/1/2	9/4/3	3/2/0	2/0/1	DNP	9/4/0	9/4/1	DNP
vs. Georgetown											
vs. TBD											
LONG BEACH STATE											
at Michigan											
CAL STATE FULLERTON											
vs. Saint Mary's											
UC SAN DIEGO											
SAN DIEGO CHRISTIAN											
at UNLV*											
FRESNO STATE*											
NEVADA*											
at Wyoming*											
at New Mexico*											
UNLV*											
BOISE STATE*											
at Utah State*											
NEW MEXICO*											
at Colorado State*											
at San Jose State*											
AIR FORCE*											
UTAH STATE*											
at Fresno State*											
at Boise State*											
SAN JOSE STATE*											
COLORADO STATE*											

Red indicates players started. CD — Did Not Play-Coach's Decision. DND - Did Not Dress. DNT - Did Not Travel. INJ — Did Not Play-Injured. SUSP - Suspension. Caps denotes home game. # - Mott Athletics Center (San Luis Obispo, Calif.). * — Mountain West Game. `- Mountain West Men's Basketball Championship (Thomas & Mack Center; Las Vegas, Nevada).

STARTING LINEUPS

at Nevada*

F	F	G	G	G	W-L	Record As SDSU Starter	Season	Career*
Johnson	Mensah	Seiko	Bradley	Pulliam	1-1	Matt Bradley	3-1	3-1
Johnson	Mensah	Butler	Bradley	Pulliam	2-0	Lamont Butler	2-0	4-0
						Keshad Johnson	3-1	3-1
						Nathan Mensah	3-1	51-13
						Trey Pulliam	3-1	26-6
						Adam Seiko	1-1	5-4
						* - Aztec career		

2021-22 STATISTICS

INDIVIDUAL SUPERLATIVES

Category	San Diego State	Opponent
Points Scored	23, Matt Bradley vs. UC Riverside (11-9-21)	17 - two times, last: Pedro Castro, UT Arlington (11-20-21)
Field Goals	8, Matt Bradley vs. UC Riverside (11-9-21)	7 - two times, last: Pedro Castro, UT Arlington (11-20-21)
Field Goals Attempted	16, Trey Pulliam vs. UC Riverside (11-9-21)	18, Marreon Jackson, Arizona State (11-18-21)
Highest FG Percentage (min. 5 made)	.857 (6-7), Nathan Mensah at Brigham Young (11-12-21)	.700 (7-10), Kimani Lawrence, Arizona State (11-18-21)
Highest FG Percentage (min. 10 made)		
3-Point Field Goals Made	2 - four times	3 - two times, last: Pedro Castro, UT Arlington (11-20-21)
3-Point Field Goals Attempted	6 - two times	12, Marreon Jackson, Arizona State (11-18-21)
3-Point Field Goal Percentage (min. 4 made)		
3-Point Field Goal Percentage (min. 5 made)		
Free Throws	7, Matt Bradley two times, last: vs. UT Arlington (11-20-21)	8, Te'Jon Lucas, Brigham Young (11-12-21)
Free Throws Attempted	12, Nathan Mensah at Brigham Young (11-12-21)	8, Te'Jon Lucas, Brigham Young (11-12-21)
Free Throw Percentage (min. 7 made)	100.0 (7-7), Matt Bradley vs. UT Arlington (11-20-21)	100.0 (8-8), 8, Te'Jon Lucas, Brigham Young (11-12-21)
Free Throw Percentage (min. 10 made)		
Offensive Rebounds	4, Nathan Mensah at Brigham Young (11-12-21)	5 - three times
Defensive Rebounds	9, Nathan Mensah vs. UC Riverside (11-9-21)	7, Kimani Lawrence, Arizona State (11-18-21)
Total Rebounds	10, Nathan Mensah vs. UC Riverside (11-9-21)	12, Kimani Lawrence, Arizona State (11-18-21)
Assists	4, Trey Pulliam two times, last: vs. Arizona State (11-18-21)	7, Marreon Jackson, Arizona State (11-18-21)
Blocked Shots	3 - two times	4, Kaodirichi Alobundu-Ehiogu, UT Arlington (11-20-21)
Steals	3, Lamont Butler vs. UT Arlington (11-20-21)	3, Marreon Jackson, Arizona State (11-18-21)
Minutes Played	35:55, Trey Pulliam at Brigham Young (11-12-21)	37:11, Zyon Pullim, UC Riverside (11-9-21)

TEAM SUPERLATIVES

SDSU High	SDSU Low	Category	Opponent High	Opponent Low
68, UT Arlington (11-20-21)	60, Brigham Young (11-12-21)	Points Scored	66, Brigham Young (11-12-21)	53, UC Riverside (11-9-21)
24, Brigham Young (11-12-21)	16, UT Arlington (11-20-21)	Field Goals	26, UT Arlington (11-20-21)	20, UC Riverside (11-9-21)
61, Brigham Young (11-12-21)	46, UT Arlington (11-20-21)	Field Goals Attempted	65, UT Arlington (11-20-21)	51, UC Riverside (11-9-21)
.469, UC Riverside (11-9-21)	.348, UT Arlington (11-20-21)	FG Percentage	.392, UC Riverside (11-9-21)	.358, UT Arlington (11-20-21)
6 - two times, last: UT Arlington (11-20-21)	2, UC Riverside (11-9-21)	3-Point Field Goals Made	6 - two times, last Arizona State (11-18-21)	4, Brigham Young (11-12-21)
22, Brigham Young (11-12-21)	11, UC Riverside (11-9-21)	3-Point Field Goals Attempted	28, Arizona State (11-18-21)	14, UT Arlington (11-20-21)
.400, UT Arlington (11-20-21)	.136, Brigham Young (11-12-21)	3-Point Field Goal Percentage	.392, UC Riverside (11-9-21)	.214, Arizona State (11-18-21)
30, UT Arlington (11-20-21)	9, Brigham Young (11-12-21)	Free Throws Made	18, Brigham Young (11-12-21)	7 - two times, last: UT Arlington (11-20-21)
34, UT Arlington (11-20-21)	19, Brigham Young (11-12-21)	Free Throws Attempted	18 - two times, last Arizona State (11-18-21)	9, UC Riverside (11-9-21)
.882, UT Arlington (11-20-21)	.474, Brigham Young (11-12-21)	Free Throw Percentage	.783, Brigham Young (11-12-21)	.538, UT Arlington (11-20-21)
13, Brigham Young (11-12-21)	7, UC Riverside (11-9-21)	Offensive Rebounds	17, UT Arlington (11-20-21)	3, UC Riverside (11-9-21)
27 - two times, last: Arizona State (11-18-21)	23, UT Arlington (11-20-21)	Defensive Rebounds	29, Brigham Young (11-12-21)	17, UT Arlington (11-20-21)
38, Brigham Young (11-12-21)	34 - two times, last: UT Arlington (11-20-21)	Total Rebounds	42, Brigham Young (11-12-21)	26, UC Riverside (11-9-21)
23, Brigham Young (11-12-21)	14, UC Riverside (11-9-21)	Fouls	26, UT Arlington (11-20-21)	18, Brigham Young (11-12-21)
1, Brigham Young (11-12-21)	0 - three times, last: UT Arlington (11-20-21)	Fouled Out	2, UT Arlington (11-20-21)	0 - three times, last Arizona State (11-18-21)
13, UT Arlington (11-20-21)	7, UC Riverside (11-9-21)	Assists	13, Arizona State (11-18-21)	10, UT Arlington (11-20-21)
17, UT Arlington (11-20-21)	11 - two times, last Arizona State (11-18-21)	Turnovers	17, UT Arlington (11-20-21)	11 - two times, last Arizona State (11-18-21)
8, UC Riverside (11-9-21)	1, Brigham Young (11-12-21)	Blocked Shots	5, UT Arlington (11-20-21)	0, UC Riverside (11-9-21)
8, Arizona State (11-18-21)	4 - two times, last: UT Arlington (11-20-21)	Steals	8, Arizona State (11-18-21)	1, Brigham Young (11-12-21)
40 (1st), UC Riverside (11-9-21)	26 (2nd), UC Riverside (11-9-21)	Points/Half	34 (2nd) - two times, last: UT Arlington (11-20-21)	23 (2nd), UC Riverside (11-9-21)
54.5 (1st), UC Riverside (11-9-21)	33.3 (2nd), UT Arlington (11-20-21)	FG Percentage/Half	46.2 (1st) - two times, last: UT Arlington (11-20-21)	32.3 (2nd) - two times, last Arizona State (11-18-21)
4, Arizona State (11-18-21)	2 - three times, last: UT Arlington (11-20-21)	Double-Figure Scorers	3, UT Arlington (11-20-21)	1, UC Riverside (11-9-21)
+8, UC Riverside (11-9-21)	-4, Brigham Young (11-12-21)	Rebound Margin	+4, Brigham Young (11-12-21)	-8, UC Riverside (11-9-21)
+13, UC Riverside (11-9-21)	-2 - two times, last Arizona State (11-18-21)	Halftime Scoring Margin	+2 - two times, last Arizona State (11-18-21)	-10, UC Riverside, (11-9-21)

BIGGEST LEADS/TIME IN LEAD/SPECIALTY STATISTICS

				SDSU Big	Opp Big	ı		SDSU in	Opp in		Po	iint	Off	TOs	2nd	Ch.	Ве	ench
Date	Opponent	SD	SU Result	Lead	Lead	Ties	LC	Lead	Lead	Tied	SD	Орр	SD	Орр	SD	Орр	SD	Орр
Nov. 9	UC RIVERSIDE	W	66-53	13	5	5	6	! 30:29	5:49	3:42	24	22	17	11	12	5	16	11
Nov. 12	at Brigham Young	L	60-66	3	6	10	5	4:02	27:28	8:30	28	32	8	13	10	17	14	19
Nov. 18	ARIZONA STATE	W	65-63	7	9	6	10	23:48	13:06	3:06	28	24	17	8	7	16	15	9
Nov. 20	UT ARLINGTON	W	68-62	10	5	4	2	! 31:10	6:41	2:09	16	28	14	20	11	13	16	25

Caps denotes home game. ! - Game in which San Diego State never trailed in the second half. D - Game what was played during the day. # - Paycom Wooden Legacy. @ - Foothill Center (Phoenix, Ariz.). * — Mountain West Game. ` - Mountain West Men's Basketball Championship (Thomas & Mack Center; Las Vegas, Nevada).

LARGEST SAN DIEGO STATE RUNS (all runs of at least 10-0)

					SDSU First	Opponent	SDSU	SDSU	SDSU	Opp.	Opp.	Opp.	San Diego State
Date	Opponent	Run	H Tir	ne Elapsed	Scored	Scored	FGM-A	3FG-A	FTM-A	FGM-A	3FG-A	FTM-A	Points By:
Nov. 18	ARIZONA STATE	12-0	2nd	3:43	16:32	12:49	2-3	2-2	2-4	0-4	0-1	0-0	Butler 6, Seiko 3, Mensah 2, Pulliam 1

Caps denotes home game. D - Game what was played during the day. # - Paycom Wooden Legacy. @ - Foothill Center (Phoenix, Ariz.). * — Mountain West Game. ` - Mountain West Men's Basketball Championship (Thomas & Mack Center; Las Vegas, Nevada).

LEADS AND DEFICITS SEASON MOUNTAIN WEST GAME

SDSU Biggest Halftime Lead 10, vs. UC Riverside (11-9-21)

SDSU Biggest Halftime Lead Lost none
SDSU Biggest Halftime Lead Lost in a Loss none

SDSU Biggest Halftime Deficit 2 - two times, last vs. Arizona State (11-18-21)

SDSU Biggest Halftime Deficit Overcome 2, vs. Arizona State (11-18-21)

SDSU Biggest Halftime Deficit Overcome for Victory 2, vs. Arizona State (11-18-SDSU Biggest Lead 13, vs. UC Riverside (11-9-21); at Brigham Young (11-12-21)

SDSU Biggest Lead Lost 7, vs. Arizona State (11-18-21)
SDSU Biggest Lead Lost in a Loss 3, at Brigham Young (11-12-21)
SDSU Biggest Deficit 9, vs. Arizona State (11-18-21)
SDSU Biggest Deficit Overcome 9, vs. Arizona State (11-18-21)
SDSU Biggest Deficit Overcome in a Victory 9, vs. Arizona State (11-18-21)

MISCELLANEOUS STATISTICS

	SDSU Team	Leader		Games With					Double-Doubles	
SEASON	Points	Rebounds	Assists	10+ Pts	20+Pts	30+Pts	10+Rebs	10+Ast	Point/Reb.	Point/Ast.
Cade Alger										
Aguek Arop										
Chad Baker-Mazara										
Jared Barnett										
Matt Bradley	2		1	3	1					
Triston Broughton										
Tyler Broughton										
Lamont Butler	1		1	1						
Tahirou Diabate										
Keith Dinwiddie Jr.										
Che Evans										
Demarshay Johnson Jr.										
Keshad Johnson		11	11	11						
Jaedon LeDee										
Nathan Mensah	1	3	1	2			1			
Derek Morhar										
Trey Pulliam			2	3						
Adam Seiko										
Joshua Tomaić										
Max Wilson										

CAREER	SDSU Team	Leader		Games With					Double-Doubles-	
CAREER	Points	Rebounds	Assists	10+ Pts	20+Pts	30+Pts	10+Rebs	10+Ast	Point/Reb.	Point/Ast.
Cade Alger										
Aguek Arop		2	3	4						
Chad Baker-Mazara				5	2					
Jared Barnett										
Matt Bradley	2		1	81	24		3		3	
Triston Broughton										
Tyler Broughton										
Lamont Butler	1		1	6						
Tahirou Diabate				26	1		5		3	
Keith Dinwiddie Jr.				2						
Demarshay Johnson Jr.										
Keshad Johnson		1	1	3						
Jaedon LeDee										
Nathan Mensah	2	22	1	22			9		5	
Derek Morhar										
Trey Pulliam		1	22	11						
Adam Seiko				3						
Joshua Tomaic			1	3						
Max Wilson '										

DUNKS Seaso	· · · · · · · · · · · · · · · · · · ·
Nathan Mensah	
Keshad Johnson	
Chad Baker-Mazara	
Lamont Butler	
TOTAL	10 5
TOP SCORING PERFORMANCES	
Matt Bradley vs. UC Riverside (11-9-21)	23
Nathan Mensah at Brigham Young (11-12-21)	18
Matt Bradley vs. UT Arlington (11-20-21)	
Trey Pulliam vs. UC Riverside (11-9-21)	
Lamont Butler vs. Arizona State (11-18-21)	14
Matt Bradley vs. Arizona State (11-18-21)	
Trey Pulliam at Brigham Young (11-12-21)	12
TOP REBOUNDING PERFORMANCES	
Nathan Mensah vs. UC Riverside (11-9-21)	
Nathan Mensah vs. Arizona State (11-18-21)	9
Matt Bradley at Arizona State (11-18-21)	8
Nathan Mensah at Brigham Young (11-12-21)	8
Keshad Johnson vs. UT Arlington (11-20-21)	7
matt Bradley vs. UT Arlington (11-20-21)	7
Chad Baker-Mazara vs. UC Riverside (11-9-21)	6
Keshad Johnson at Brigham Young (11-12-21)	

TOP ASSISTS PERFORMANCES Trey Pulliam vs. Arizona State (11-18-21) 4 Trey Pulliam at Brigham Young (11-12-21) 4
TOP 3-POINT FG PERFORMANCES
Matt Bradley vs. UT Arlington (11-20-21)2
Trey Pulliam vs. UT Arlington (11-20-21)
Lamont Butler vs. Arizona State (11-18-21)
Adam Seiko vs. Arizona State (11-18-21)2
TOP STEALS PERFORMANCES Lamont Butler vs. UT Arlington (11-20-21) 3 Matt Bradley vs. Arizona State (11-18-21) 2 Lamont Butler vs. Arizona State (11-18-21) 2 Lamont Butler at Brigham Young (11-12-21) 2
GAMES MISSED
Tahirou Diabate
Aguek Arop1
TOTAL
* - conference game. ^ - conference tournament game. red - career high

#0 • KESHAD JOHNSON

	Season	Career
Points	10 vs. Arizona State, 11-18-21	15 vs. Wyoming*, 1-30-21
Rebounds	7 vs. UT Arlington, 11-20-21	13 vs. San Jose State*, 2-8-21
Assists	3 vs. UT Arlington, 11-20-21	3 - 2x, last vs. UT Arlington, 11-20-21
Steals	1- 2x, last vs. Arizona State, 11-18-21	3 vs. Texas Southern, 11-5-19
Blocked Shots	1 - 2x, last vs. UT Arlington, 11-20-21	2 vs. Saint Mary's, 12-22-20
Minutes	25:10 vs. UT Arlington, 11-20-21	25:10 vs. UT Arlington, 11-20-2121
10+ Scoring Games	1 time (1-0)	3 times (3-0)
10+ Rebounding Games		2 times (2-0)

#2 • ADAM SEIKO

	Season	Career
Points	6 vs. Arizona State, 11-18-21	14 at Air Force*, 1-22-21
Rebounds	4 vs. UC Riverside, 11-9-21	5 - 3x; last: vs. Boise State*, 2-25-21
Assists	1 - 2x: last at Brigham Young, 11-12-21	5 - 2x; last: vs. San Jose State*, 2-8-21
Steals	1- 2x: last vs. Arizona State, 11-18-21	3 vs. Jackson State, 11-27-18
Blocked Shots		1 at New Mexico*, 2-5-19
Minutes	30:14 at Brigham Young, 11-12-21	32:26 vs. Nevada*, 1-9-21
10+ Scoring Games		3 times (2-1)

#3 • MATT BRADLEY

	Season	Career
Points	23 vs. UC Riverside, 11-9-21	29 vs. Colorado (2-13-21)
Rebounds	8 vs. Arizona State, 11-18-21	10 - 3x; last: at Arizona State (1-28-21)
Assists	3 vs. UT Arlington, 11-20-21	6 - 3x; last: vs. Stanford (3-10-21)
Steals	2 vs. Arizona State, 11-18-21	4 vs. Colorado (2-13-21)
Minutes	33:16 vs. UT Arlington, 11-20-21	42 vs. Washington (1-11-20)
20+ Scoring Games	1 time (1-0)	24 times (10-14)
10+ Scoring Games	3 time (3-0)	74 times (28-46)

#4 • TREY PULLIAM

	Season	Career
Points	15 vs. UC Riverside, 11-9-21	18 - 3x; last: vs. Boise State*, 2-25-21
Rebounds	6 vs. Arizona State, 11-18-21	6 vs. Arizona State, 11-18-21
Assists	4 - 2x: last vs. Arizona State, 11-18-21	8 at UNLV*, 3-3-21
Steals	1 - 2x, last vs. UT Arlington, 11-20-21	4 vs. St. Katherine, 12-2-20
Blocked Shots	<u> </u>	1 - 2x; last: vs. Boise State*, 1-11-20
Minutes	35:55 at Brigham Young, 11-12-21	34:33 vs. Colorado State*, 1-2-21
10+ Scoring Games	3 times (2-1)	11 times (10-1)

#5 • LAMONT BUTLER

	Season	Career
Points	14 vs. Arizona State, 11-18-21	14 vs. Arizona State, 11-18-21
Rebounds	4 vs. UT Arlington, 11-20-21	5 - 2x; last: vs. San Jose State*, 2-10-21
Assists	3 - 2x, last vs. UT Arlington, 11-20-21	6 vs. Wyoming*, 1-28-21
Steals	3 vs. UT Arlington, 11-20-21	5 at Utah State*, 1-16-21
Blocked Shots	<u> </u>	1 vs. Pepperdine, 12-6-20
Minutes	30:00 vs. UT Arlington, 11-20-21	30:00 vs. UT Arlington, 11-20-21
10+ Scoring Games	1 time (1-0)	6 times (5-1)

#10 • KEITH DINWIDDIE JR.

	Season	Career
Points	3 - 2x, last vs. UT Arlington, 11-20-21	13 at Air Force*, 1-22-21
Rebounds	2 vs. UT Arlington, 11-20-21	2 vs. UT Arlington, 11-20-21
Assists	1 at Brigham Young, 11-12-21	2 at Air Force*, 1-22-21
Steals	1 - 2x: last at Brigham Young, 11-12-21	2 at Air Force*, 1-24-21
Blocked Shots	<u> </u>	•
Minutes	11:55 vs. UT Arlington, 11-20-21	16:27 vs. St. Katherine, 12-2-20
10+ Scoring Games	•	2 times (2-0)

#14 • CADE ALGER

	Season	Career
Points Points		6 vs. Wyoming*, 1-30-21
Rebounds		2 at Air Force*, 1-24-21
Assists		, , , , , , , , , , , , , , , , , , ,
Steals		
Blocked Shots		
Minutes		4 vs. Saint Katherine, 12-2-20

#20 • CHAD BAKER-MAZARA

	Season	Career
Points	6 vs. UC Riverside, 11-9-21	23 at Fordham, 1-27-21
Rebounds	6 vs. UC Riverside, 11-9-21	6 - 3x; last vs. UC Riverside, 11-9-21
Assists	1 vs. UT Arlington, 11-20-21	5 vs. Rhode Island, 1-20-21
Steals	1 vs. Arizona State, 11-18-21	3 - 3x; last: vs. Richmond, 3-4-21
Blocked Shots	1 - 3x: last vs. UT Arlington, 11-20-21	3, vs. Rhode Island, 2-27-21
Minutes	14:23 vs. UC Riverside, 11-9-21	34 vs. Rhode Island, 1-20-21
10+ Scoring Games		5 times (4-1)

#22 • TAHIROU DIABATE

	Season	Career
Points	1 - 2x: last at Brigham Young, 11-12-21	25 at Pepperdine, 1-25-20
Rebounds	3 at Brigham Young, 11-12-21	11 vs. Santa Clara, 2-15-18
Assists		2 - 2x; last: vs. Pacific, 1-16-20
Steals		4 vs. Ball State, 12-25-19
Blocked Shots	1 vs. UC Riverside, 11-9-21	4 - 2x; last: at Saint Mary's, 1-30-20
Minutes	10:20 vs. UC Riverside, 11-9-21	38 at Santa Clara, 1-6-18
20+ Scoring Games		1 time (0-1)
10+ Scoring Games		26 times (7-19)

#23 • JOSHUA TOMAIC

	Season	Career
Points	9 vs. UT Arlington, 11-20-21	12 vs. San Jose State*, 2-8-21
Rebounds	4 vs. UT Arlington, 11-20-21	8 vs. Catholic University+, 12-12-17
Assists	1 vs. UC Riverside, 11-9-21	3 vs. UC Irvine, 11-27-20
Steals		3 vs. Pepperdine, 12-6-20
Blocked Shots	3 vs. UC Riverside, 11-9-21	3 vs. UC Riverside, 11-9-21
Minutes	21:55 vs. UT Arlington, 11-20-21	25 vs. Minnesota+, 1-18-18
10+ Scoring Games	• ,	3 times (2-1)

#31 • NATHAN MENSAH

	Season	Career
Points	18 at Brigham Young, 11-12-21	18 - 2x: last at Brigham Young, 11-12-21
Rebounds	10 vs. UC Riverside, 11-9-21	15 at Arizona State, 12-10-20
Assists	2 vs. UC Riverside, 11-9-21	4 vs. San José State*, 3-2-19
Steals	1 vs. UC Riverside, 11-9-21	3 - 2x: last: vs. San Jose State*, 2-8-21
Blocked Shots	3 vs. UT Arlington, 11-20-21	6 vs. Saint Mary's, 12-22-20
Minutes	30:29 vs. Arizona State, 11-18-21	32 vs. Utah State*, 2-9-19
10+ Scoring Games	2 time (1-1)	22 times (19-3)
10+ Rebounding Games	1 time (1-0)	10 times (10-0)
Double-Doubles		5 times (5-0)

#33 • AGUEK AROP

	Season	Career
Points	4 at Brigham Young, 11-12-21	14, at Air Force*, 1-22-21
Rebounds	3 at Brigham Young, 11-12-21	7 vs. UC Irvine, 11-27-20
Assists	1 at Brigham Young, 11-12-21	3 - 4x; last vs. Pepperdine, 12-6-20
Steals	2 at Brigham Young, 11-12-21	4, at Colorado State*, 2-12-19
Blocked Shots	<u> </u>	2 - 6x; last: vs. Nevada*, 1-9-21
Minutes	12:59 at Brigham Young, 11-12-21	26 vs. (6/6) Nevada*, 2-20-19
10+ Scoring Games	•	4 times (3-1)

^{* -} Mountain West game; ^ - Mountain West Tournament game

MISCELLANEOUS STATISTICS

San Diego State's Record When...

	2021-22	Dutcher	SDSU	N.a.
Category Home	Season 3-0	Era 56-8	Streak Won 12	Note SDSU is 30-3 in its last 33 and 39-4 in its last 43 home games
Away	0-1	26-17	Lost 1	SDSU is 18-3 in its last 21 road games and 81-46 in its last 127 road games; Aztecs are 78-37 in last 115 road games vs. non-AP top 25 teams.
Neutral		16-7	Lost 1	Aztecs have won 49 of the last 73 games at neutral sites (49-24); Won three of last five meetings with AP Top 25 teams
				•
Scoring First	3-1	69-15	Won 2	SDSU is 186-49 in its last 235 games in which it has scored first. Last loss: at Brigham Young (11-12-21)
Opponent Scores First		30-17	Won 5	SDSU is 19-5 in its last 24 and 101-43 in its last 144 games in which the opponent has scored first
Leading at Half	2-0	85-11	Won 16	SDSU is 54-3 in its last 57 and 148-19 in its last 167 games when ahead at half; Last loss: at Utah State (1-16-21); 124-7 in last 131 at home when leading at half
Trailing at Half	1-1	12-19	Won 1	SDSU is 17-30 the last 47 times trailing at the half and 43-59 since the start of '10-11
Tied at Half		1-2	Won 1	SDSU is 8-5 in last 13 games that have been tied at half
Leading with 5:00 Left	2-0	91-7	Won 18	Won 344 of last 356; 164-game winning streak snapped vs. Boise (2-27-16); Last loss before 164-game winning streak: at UW (1-9-10); 35-game streak snapped vs. CSU (1-2-21)
Trailing with 5:00 Left	1-0	5-22	Won 1	SDSU is 12-65 in its last 77: Last wire vs. Arizona State (11-18-21)
Tied with 5:00 Left	0-1	3-3	Lost 2	SDSU is 6-6 in last 12 outinos
In Overtime		1-0	Won 4	SDSU is 22-2 in its last 24 in OT; Last loss: at Cincinnati (12-17-14); Won last eight OT home games
				-
SDSU Outrebounds Opp.	2-0	68-9	Won 20	SDSU is 37-1 in its last 38, 99-16 in its last 115 and 209-35 in its last 244 games.
SDSU is Outrebounded	0-1	26-22	Lost 2	SDSU is 16-7 in its last 23 and 66-52 in its last 118 games when outrebounded; Last win: vs. Utah State (3-13-21)
SDSU Commits Fewer TOs	1-0	70-12	Won 1	SDSU is 42-6 in its last 48 and 115-19 in its last 134 when committing fewer turnovers. Last loss: vs. Syracuse (3-19-21)
Opp. Commits Fewer TOs	1-0 3-0	22-18 64-6	Won 6 Won 9	SDSU is 85-52 in its last 17 games when committing more turnovers; Last win: vs. UT Arlington (11-20-21) SDSU is 35-1 in its last 36 and 202-31 in its last 233 games in the category. Last loss: at Utah State (1-14-21)
SDSU More FT Attempts Opp. More FT Attempts	0-1	32-21	Lost 2	SDSU is 35-1 in its last 127 games in this category. Last win: vs. Utah State (3-13-21)
Opp. More Fr Attempts	U-1	32-21	LUSI Z	טבעה היא its וו ilis ius i 127 guilles III illis culegury. Lusi wili. vs. טועו illi ius ius i 127 guilles III illis culegury. בעווי אוויא יו אייני אי
SDSU Shoots Better than Opp.	2-1	83-6	Won 1	SDSU is 55-2 in last 57; 85-6 in last 91; 245-16 in last 261 with higher FG pct. Last loss: at Brigham Young (11-12-21)
Opp. Shoots Better than SDSU	1-0	15-26	Won 1	SDSU is 49-74 since the start of '10-11 when the opponent has a higher FG pct.; Last win: vs. UT Arlington (11-20-21)
SDSU Shoots 50% or Better		37-1	Won 25	70-game win streak snapped at California (12-8-18). Won 85 straight at home when FG pct. >= 50.0 pct. (last loss: UNLV, 1-26-02)
SDSU Shoots Between 40-50%	1-0	44-15	Won 6	Since March 3, 2010, SDSU is 139-33 overall and 74-10 at home
SDSU Shoots 40% or Less	2-1	18-16	Won 2	SDSU is 137-24 when shooting 38.9 pct. or better (since Jan. 31, 2015); SDSU is 107-8 since Feb. 22, 2012, at home when shooting at least 38.9 pct.
Opp. Shoots 50% or Better		2-11	Lost 1	Last win: at Air Force (1-22-21)
Opp. Shoots Between 40-50%	0.1	32-16	Won 4	Last loss: at Utah State (1-14-21); Last win: vs. Wyoming (3-11-21)
Opp. Shoots 40% or Less	3-1	65-5	Won 2	SDSU is 43-2 in last 45; 274-35 in last 309 times the opponent has shot 40 pct. or less;. Last loss: at Brigham Young (11-12-21)
SDSU Bench Outscores Opp.	2-0	58-11	Won 13	SDSU is 37-3 in its last 40 and 185-35 in this category since the beginning of the 2010-11 season; Aztecs are 153-31 in last 184 games
Opp. Bench Outscores SDSU	1-1	39-20	Won 1	SDSU is 95-54 in this category since the beginning of the 2010-11 season
opp. Dentil Odistores 3030	1-1	37-20	WOILI	ווווווויוווויוווויווויווויווויווויוווי
SDSU Scores Less Than 60		1-9	Lost 3	SDSU is 24-37 in its last 61 games when scoring less than 60 points; Last win: vs. San Jose State (12-8-19)
SDSU Scores At Least 60 & Less Than 70	3-1	27-15	Won 2	SDSU is 83-38 in its last 121 games. Last loss: at Brigham Young (11-12-21)
SDSU Scores Between 70-79		32-5	Won 19	SDSU is 34-5 in last 39, 121-13 in its last 134 when scoring 70-79. Last loss: vs. Fresno State (3-6-19); 40-3 at home in last 43
SDSU Scores Between 80-89		25-3	Won 18	SDSU is 46-5 in its last 51 games when scoring between 80-89 points
SDSU Scores Between 90-99		13-0	Won 28	The Aztecs have won 28 straight games and are 38-2 since 1999-2000 when scoring 90+ points
SDSU Scores 100+		1-0	Won 27	The Aztecs have won 27 straight games when reaching triple digits. SDSU is 4-0 in games where it has scored 100+ points since the 1999-2000 season.
0 6 1 7 40		51.0	W 0	eren room blace and a large room ball and a
Opp. Scores Less Than 60		51-2	Won 8	SDSU is 53-2 in its last 55 games in the category and 175-15 in the last 190 games; Last loss: at Utah State (1-14-21) SDSU is 131-4 the last 135 home games when holding the opponent to 60 points or less
Opp. Scores Less Than 50		9-0	Won 13	SDSU is 62-3 in last 65 in this category (losses: at UW, 12-7-14; vs. Wyo., 3-14-15; Little Rock, 11-21-15)
Opp. Scores Between 50-59	1-0	43-2	Won 9	SDSU is 43-2 in its last 45 games and 83-10 in last 93 games in this category; 73-2 in last 75 home games
Opp. Scores Between 60-69	2-1	31-8	Won 2	SDSU is 14-2 in last 16 games; 86-30 in the category since the start of 2010-11.
Opp. Scores Between 70-79		15-9	Lost 1	SDSU is 31-30 in its last 61 games when allowing between 70-79 points
Opp. Scores Between 80-89		1-10	Lost 4	SDSU is 3-15 since the beginning of the 2010-11 season in this category.
Opp. Scores Between 90-99		0-3	Lost 3	SDSU snapped a 24-game losing streak in the category by winning at TCU (3-3-12)
Opp. Scores 100+			Lost 9	The Aztecs are 0-3 in this category since the 1999-2000 season.
Wearing Black	١	33-20	Won 4	SDSU is 19-3 in last 22 and 76-51 in its last 127 in the black uniforms; Last worn at home: vs. UNLV (2-22-20)
Wearing Alternate Black (Red Writin	ng) 0-1	13-2	Lost 1	Worn at San Diego, vs. Creighton, at CSU, at WYO, at Fresno State, at UNLV, at UNM, at AFA at Boise State, vs. UNLV, at NEV, at ASU, vs. SMC
Wearing Red Wearing White	2-0	2-0 58-11	Won 3 Won 1	Aztecs are 17-5 in their last 22 when wearing red since the start of 2010-11; Last worn: vs. Nevada (1-18-20) 29-2 in last 31; Last wore on the road at Fresno State (2-20-21); Last neutral: vs. Syracuse (3-19-21); 15-game win streak snapped vs. Utah State (3-7-20)
Wearing Retro White	<u>Z-U</u>	3-1	Won 2	Wore vs. USD and vs. No. 2/3 Kansas in 2015-16; vs. Alabama State, Wyoming, Air Force in 2016-17; vs. Georgia and California, USU, CSU in 2017-18
Wearing Retro White Shorts		7-0	Won 7	Debuted vs. Colorado State (1-4-21)
Wearing Camouflage		7.0	Lost 1	SDSU lost to No. 9/9 Syracuse (11-11-12)
Wearing Pewter Gray			Won 2	Uniforms made its debut vs. USD (12-15-12); Also worn against UNLY (1-16-13), FS (2-9-13), BSU (3-13-13)
Wearing Turquoise	1-0	5-0	Won 8	Made its debut vs. Bakersfield (11-20-14); Also vs. SD Christian (11-18-15), vs. Savannah St. (11-28-16), vs. McNeese (11-17-17), Jackson St. (11-27-18),
				Tennessee State (11-25-19), UC Irvine (11-27-20), UT Arlington (11-20-21)
On Monday		4-1	Won 3	Aztecs are 16-3 on Monday since the beginning of 2010-11. Last loss: vs. (1/1) Duke (11-19-18)
On Tuesday	1-0	17-5	Won 7	SDSU is 49-12 in its last 61 games played on Tuesday. Last loss: at Utah State (2-26-19)
On Wednesday	1.0	18-5	Won 11	SDSU is 33-9 in last 42 and 63-17 in its last 80 games played on Wednesday
On Thursday	1-0	14-2	Won 5	Aztecs played just 38 Thursday games since the start of the 2010-11 season.
On Friday On Saturday	0-1 1-0	11-3 29-15	Lost 2	SDSU is 33-8 in its last 41 games played on the day SDSU is 83-39 in its last 122 games played on Saturday. Seven-game win streak snapped vs. UNLY (2-22-20)
On Saturday On Sunday	1-0	<u>29-15</u> 6-1	Won 5 Won 6	SDSU is 83-39 in its last 122 games played on Saturday. Seven-game win streak snapped vs. UNLY (2-22-20) The Azters have played only 27 Sunday games since the beginning of the 2010-11 campaign (19-8)
on Juliuuy		0-1	YYUII U	ine Azies nave prayed unity zz Juniau y gunies since ine deginining ut the zutu-tit (unipuigh (17-0)
In November	3-1	23-5	Won 2	SDSU is 57-14 in November since the beginning of the 2010-11 campaign
In December		15-6	Won 1	The Aztecs are 59-15 in their last 74 games played in December. Last loss: vs. Brigham Young (12-18-20)
In January		24-10	Won 4	SDSU is 52-17 in last 69 and 68-21 in last 89 January games
In February		24-5	Won 8	SDSU is 51-18 in its last 69 games played during the month
In March		13-6	Lost 1	The Aztecs are 59-23 in their last 82 March games