SAN DIEGO STATE BASKETBALL

14 NCAA Tournament Appearances (7 times in last 11 years) • Record 12-Time Mountain West Conference Champion

Contacts: Mike May, Senior Associate AD of Communications and Media Relations (e-mail: mmay@sdsu.edu) • Richard Stern, Assistant Media Relations Director (e-mail: rstern@sdsu.edu)

LIVE COVERAGE

TV/Stream: FS1

Tim Neverett (play-by-play) Eldridge Recasner (commentary) Doug Marino (producer)



Aztec Radio Network: 101.5 KGB / XTRA 1360

(pregame starts at 6:30 p.m. PT on XTRA)
Ted Leitner (play-by-play)
Jon Schaeffer (pre-half-post)



Live Stats: GoAztecs.com

101**KG**B

SCHEDULE / RESULTS

Record: 10-4 | Home: 7-2, Away: 2-2, Neutral: 1-0 MW Record: 4-3 | Home: 3-1, Away: 1-2

Date	SDSU	Орр.	Opponent (TV/Stream)	Time/Results
N.25	rv/rv	22/21	UCLA (CBSSN)	W, 73-58
N.27	rv/rv		UC IRVINE (YurView CA)	W, 77-58
D.2	rv/rv		ST. KATHERINE (MWN)	W, 83-41
D.6	rv/rv		PEPPERDINE (YurView CA/MWN)	W, 65-60
D.10	24/rv	23/23	at Arizona State (FS1/FOX Sports GO)	W, 80-68
D.18	18/20		BRIGHAM YOUNG (CBSSN)	L, 62-72
D.22	rv/rv		#vs. Saint Mary's (CBSSN)	W, 74-49
<u>J.2</u>	rv/23		*COLORADO STATE (CBS)	L, 67-70
<u>J.4</u>	rv/rv	/rv	*COLORADO STATE (FS1)	W, 78-65
<u>J.7</u>	rv/rv		*NEVADA (CBSSN)	W, 65-60
<u>J.9</u>	rv/rv		*NEVADA (CBSSN)	W, 69-67
<u>J.14</u>	rv/rv		*at Utah State (CBSSN)	L, 45-57
<u>J.16</u>	rv/rv		*at Utah State (CBS)	L, 59-64
<u>J.22</u>	/rv		*at Air Force (FS1)	W, 98-61
<u>J.24</u>	/rv		*at Air Force (FS1)	8 p.m. MT
J.28			*WYOMING (FS1)	2 p.m. PT
<u>J.30</u>			*WYOMING (CBSSN)	7 p.m. PT
F.3			*at New Mexico (FS1)	9 p.m. MT
F.5			*at New Mexico (CBSSN)	7 p.m. MT
F.8			*SAN JOSE STATE (FS1)	TBA
<u>F.10</u>			*SAN JOSE STATE (CBSSN)	TBA
F.18			*at Fresno State (CBSSN)	TBA
F.20			*at Fresno State (CBSSN)	TBA
F.25			*BOISE STATE (FS1)	TBA
<u>F.27</u>			*BOISE STATE (CBSSN)	TBA
<u>M.10</u>			+MWT First Round (TBA)	TBA
<u>M.11</u>			+MWT Quarterfinal (TBA)	TBA
M.12			+MWT Semifinal (TBA)	TBA
<u>M.13</u>			+MWT Championship (TBA)	TBA

 D.4
 SAN DIEGO CHRISTIAN
 Postponed

 J.2
 *at UNLV
 Postponed

 J.4
 *at UNLV
 Postponed

#- Mott Athletics Center; San Luis Obispo, Calif.

* - Mountain West Game

+ - Mountain West Championship Tournament (Thomas & Mack Center; Las Vegas Nevada) Date and times are subject to change.

GAME 15

No. --/rv SAN DIEGO STATE AZTECS (10-4: 4-3 MW) at AIR FORCE FALCONS (4-9: 2-7 MW)

Sun., Jan. 24 • 8:01 p.m. MT (tip) / 8:06 p.m. MT (possible slide) • Clune Arena • Colorado Springs, Colo.



SAN DIEGO STATE

Head Coach: Brian Dutcher Career Record: 83-30 (4th Season) Record at San Diego State: Same Record vs. Air Force: 6-1



AIR FORCE

Head Coach: Joe Scott Career Record: 239-249 (17th season) Record at AFA: 55-72 (5th Season) Record vs. SDSU: 3-6

OFF THE TOP (through games of Fri., Jan. 22)

- San Diego State concludes its longest road streak in nearly 18 years on Sunday when the Aztecs wrap up four consecutive road games with the back end of a two-game series at Air Force.
- on Friday, San Diego State snapped a
 rare two-game losing streak with an emphatic 98-61 victory over the Academy.
 The 37-point margin of victory was the largest in school history in a road Mountain
 West Conference game and was the largest in any road game in exactly 36 years
 (SDSU defeated U.S. International 112-74, on Jan. 22, 1985).



SERIES INFORMATION

Overall: San Diego State leads, 60-24
Current Streak: Utah State, W4
In San Diego: San Diego State leads, 33-6
In Colo. Springs: San Diego State leads, 22-17
Neutral Sites: San Diego State leads, 5-1
Last Meeting: SDSU, 98-61, 1-22-21

- San Diego State's offense exploded for a school-record tying 98 points in a Mountain West Conference game (also: 98 at TCU on 3-3-12).
 Five players set career scoring highs Adam Seiko (14), Aguek Arop (14), Keith Dinwiddie Jr. (13), Che Evans (3) and Cade Alger (3). The Aztecs shot 54.5 percent from the field and improved to 33-1 in the Brian Dutcher era when connecting from at least 50 percent of its field goal attempts.
- Defensively, the Aziecs forced 27 turnovers, the most by an Air Force team this century (since Jan. 21, 1999) and limited the Falcons to
 just 16 points prior to intermission.
- With the victory, San Diego State extends its streak without suffering a three-game losing streak to 97 games. During that span, SDSU
 has had just three, two-game losing streak and the average margin of victory in those games in which this streak was on the line is 33.3
 points.
- San Diego State and Air Force are meeting for the 85th time (this is the sixth most played series in San Diego State history). The Aztecs lead the series 60-24 and have won the last four encounters between the teams and is 13-2 the last 15 times the teams have met. The Aztecs own a 22-17 advantage in meetings at Clune Arena.
- San Diego State is 14-2 in its last 16 road games and is ninth nationally in road winning percentage since the start of the 2010-11 season (75-45, 62.5 percent).
- The Aztecs enjoyed nice one-day bumps in the metrics following Friday's victory. Here is where San Diego State ranks in the metrics
 through Friday's games, with the change from Thursday in parentheses 15th in RPI (no change), 30th in Sagarin Ratings (up 2), 27th in
 BPI (up 12), 36th in Kenpom (up 4), 38th in the NET (up 8) and 53rd in Strength of Record (up 1).
- San Diego State ranks among the national leaders in several categories including: 13th in scoring defense (60.7), 19th in Kenpom adjusted defensive efficiency (91.5), 32nd in turnover margin (+3.6), 40th in steals per game (8.4), 48th in turnovers forced (16.07), 54th in
 three-point field goal percentage (37.1),59th in field goal percentage defense (40.2) and 61st in scoring margin (+10.4).
- San Diego State student-athletes lead the Mountain West Conference in the following categories Trey Pulliam assist-to-turnover ratio
 (2.71), Jordan Schakel three-point field goal percentage (42.0) and Matt Mitchell free throws made per game (5.4).
- Senior guard Jordan Schakel scored 18 points on the strength of 3-of-6 shooting from beyond the arc in Friday's victory. The senior scored in double figures for the second straight game, the ninth time this season and the 39th time in his career. He extended his ca-

CAREER 3FG PCT.

Below is a look at the active Division I career three-point field goal percentage leaders (min. 175 3FGM).

Rk.	Team	3FG	3FGA	Pct.
1.	Brendan Barry	177	390	.454
2.	Dru Kuxhausen	175	388	.451
3.	Sam Hauser	267	609	.438
4.	Terrell Gomez	320	738	.434
5.	Justin Jaworski	229	532	.430
6.	Storm Murphy	192	453	.424
7.	David Jenkins Jr.	227	545	.417
8.	Jaheam Cornwall	191	461	,414
9.	Jordan Schakel	179	435	.411
10.	Ross Cummings	213	518	.411

BEST OF THE BEST

Below is a look at the best record since the start of the 2009-10 campaign.

Rk.	Team	W	L_	Pct.
1.	Gonzaga	349	58	.857
2.	Kansas	342	73	.824
3.	Duke	329	80	.804
4.	Kentucky	334	86	.795
5.	Wichita State	311	88	.779
6.	Villanova	303	92	.767
7.	Saint Mary's	298	92	.764
8.	Belmont	285	95	.750
9.	San Diego State	296	99	.749
10.	Virginia	286	98	.745

BEST COMBINED REC.

Below is a look at the highest football and men's basketball combined winning percentage since the start of the 2010-11 campaign.

Rk.	Team	W	L	Pct.
1.	Ohio State	382	126	.752
2.	San Diego State	365	136	.729
3.	Oregon	373	140	.727
4.	Michigan State	364	143	.718
5.	Wisconsin	366	145	.716
6.	Duke	359	148	.708
7.	Louisville	356	150	.704
8.	Cincinnati	346	146	.703
9.	Kentucky	361	157	.697
10.	Michigan	351	158	.690

San Diego State Aztecs:

2020-21 Record: 10-4 (H: 7-2; A: 2-2; N: 1-0) 4-3 MW 12-Time MW Champions, 12 Postseason Berths in Last 15 Years

- SDSU has won at least 19 games in 15 straight seasons SDSU has advanced to postseason play in 12 of the last 14 seasons in which a champions was crowned (2006 NCAA, 2007-09 NIT, 2010-15 NCAA, 2016 NIT, 2018 NCAA)
- SDSU has won 39 of last 42 gms. when leading at the half.
- SDSU has won its last 41 of 42 when having a higher FG pct. SDSU is 11th nationally in winning percentage (.754) since

the beginning of the 2010-11 season.

- Since its founding in 1999, no men's basketball program has won more Mountain West championships (regular-season and tournament) than San Diego State's 12.
- Since 2006, SDSU's 11 appearances in its conference championship game are the second most in Division I.
- SDSU's 17 MW wins in 2019-20 are the most in MW history.

Keshad Johnson
Forward, 6-7, 210, So1L

Oakland, Calif. (San Leandro HS)

PPG 3FG RPG APG FG FT 2020-21 3.1 8.0 .462 3/10 8/20 3.5 3.3 2.0 8.0 3/8 0/3 2/8 Career Highs: Pts: 14, vs. UC Irvine (11-27-20) | Rebs: 10, vs. Texas Southern (11-5-19) | Asts: 2, 4x last at Air Force (1-22-21) <u>Played in last 3 gms. after missing three previous games (shoulder)</u>... Has 34 points last season and has 35 points this season... 11 rebounds in last 2 gms... Played in 28 career gms. (24-4)... Prior to Friday, last FGM was against St. Katherine (12-2-20)... Athletic, talented sophomore... Only scholarship member of the 2019 class... A four-star prospect by ESPN; averaged 14.4 pts., 8.0 rebs., 3.0 asst, 2.3 blks and 1.9 stls as a senior in HS.

Adam Seiko

(SAY-coe) Guard, 6-3, 210 Jr.-2L Boston, Mass. (Sierra Canyon HS (Calif.))

APG 2020-21 2.3 1.6 .373 .372 8/12 4.4 MW 57 474 414 0/2 13 21 Career Highs: Pts: 14. at Air Force (1-22-21) | Rebs: 5. 2x last vs. Saint Mary's (12-22-20) | Asts: 5, at Air Force (1-22-21)

Had CH 14 pts. and CH 5 asts. Friday at AFA... 75 career games played.. Has 59 points in his last 11 games (5.4 ppg)... 12 treys in his last 7 gms... Made a career-high six FTs in comeback win vs. Pepperdine (12-6-20)... 13 gms. w/multiple treys (11-2)... Only 41 turnovers in 1,032 career minutes (1 TO every 25.2 minutes)... 78.1 pct. of career FGs are threes (50-of-64)... Has a career 1.41:1 a/to ratio... Excellent lock-down defender.

Terrell Gomez

(TUH-rel) Guard. 5-8. 165. Sr.-TR Los Angeles, Calif. (Middlebrooks Academy/CSUN)

RPG ΔPG 1.3 .382 .409 8.1 1.6 2.7 .333 .405 2/2 Career Highs: Pts: 33, vs. Pepperdine (11-12-19) | Rebs: 6 4x, last vs. UC Irvine (2-22-20) | Asts: 10, vs. UC Davis (2-1-18)

Last 8 gms.: 8.8 ppg, 1.4 rpg, 2.9 apg, 1.4 spg, 18-41 3FGs (43.9 pct.)... Active NCAA ranks among DI players: 1,748 pts. (11th), 320 3FG (T-3rd), 43.4 3FG pct. (1st with at least 270 makes), 89.3 FT Pct. (1st)... Made multiple treys in 13 of his last 18 games (43of-96, 44.8 pct.)... Has 23 assists in last eight games (2.9 apg)... Averaged 19.8 points, 2.5 rebounds, 2.3 assists in 32 games with CSUN in 2019-20.

Trey Pulliam

(pull-EE-um) Guard, 6-3, 180, Sr.-1L Bryan, Texas (Consolidated HS /Navarro College)

RPG APG 3FG PPG FG 2020-21 5.5 3.1 3.3 .353 6/23 11/17 5.0 39 36 310 3/12 6/7 Career Highs: Pts: 18, at UNLV (1-26-20 | Rebs: 5, 5x, last at Air Force (1-22-21) | Asts: 7, vs. LIU (11-22-19)

Hit GW runner as time expired to lift SDSU past Nevada (1-9-21)... First SDSU GW shot at the buzzer since Jamaal Franklin (3-8-12)... Leads MW with 2.71 A-TO ratio... Last 5 gms.: 29 pts... Streak of points in 18 consecutive games snapped Fri. at AFA... Leads the team in assists (46) this season... Played in 20+ minutes in 14 straight games (did that 10 times all of last season)... In first career start vs. No. 22 UCLA had 8 pts., 6 assts., 4 rebs..

Lamont Butler

Guard. 6-2. 200. Fr.-HS Moreno Valley, Calif. (Riverside Poly HS) 2020-21 3.0 1.0 0.9 .471 3/9 7/8 3.9 1.0 11/21 2/5 3/4 MW 1.1 Career Highs: Pts: 13, at Utah State (1-16-21) | Rebs: 4, at Air Force (1-22-21) | Asts: 5, at Air Force (1-22-21)

<u>Made first career start Fri. at AFA... Last 2 gms: 20 pts., 6 rebs., 6 asts., 8 stls</u>... Scored a career-high 13 points. CH five steals and played a CH 25 minutes in game at USU... One of only three Fr. this season to post 13-5 in those categoried... Only SDSU player in the last 25 seasons to post a 13-5 game off the bench... One of eight players to play in all 14 games.. 4-star recruit by ESPN.. A class of 2020's top-50 point guard nationally by ESPN (No. 30).

Keith Dinwiddie Jr.

Guard. 6-0. 185. Fr.-HS Los Angeles, Calif. (Fairfax Senior HS)

PPG FT RPG APG FG 3FG 2020-21 0.5 11/22 7 8 0.5 9/17 0/0 MW 13.0 1.0 2.0 5/9 3/6 0/0 Career Highs: Pts: 13, at Air Force (1-22-21) | Rebs: last at Air Force (1-22-21) | Asts: 2, at Air Force (1-22-21)

Among all DI players, his 35.4 pts./40 min. is 3rd (min. 30 mins.)... Has 31 points in 35 mins... Scored 12+ points in 2 of his 4 career games... 3-star recruit & a class of 2020's top-50 shooting guards nationally (#47) by Rivals.com... As a senior earned Western League MVP honors as well as co-POY for both the All-City Open Division & All-CIF LA City Section... As a junior, led team to LA City Section Open Div. championship, the #5 state & #22 national ranking.

Matt Mitchell

Forward, 6-6, 235, Sr.-3L Riverside, Calif. (Roosevelt HS)

FT PPG RPG APG 3FG 2020-21 .378 15.3 4.9 1.9 .443 .802 15.2 6.4 2.0 .449 6/14 .897 Career Highs: Pts: 35, vs. Brigham Young (12-18-20) | Rebs: 12, vs. New Mexico (2-11-20) | Asts: 9, vs. New Mexico (1-15-19) MW POW (11-30-20)... Out due to right knee hyperextention... Leads MW in FTM and FTA... Last 3 gms.: 50 pts., 21-23 FTs, 20 rebs... On pace to become the third Aztec player to post 1,000 points, 500 rebounds, 200 assists and 100 steals (Winston Shepard, Trey Kell)... Started the last 32 gms. (96 career starts)... 25-2 in his career when he scores 15+ points... 1,269 career pts. (13th in school history).

Che Evans

Forward, 6-5, 210, Fr.-HS Philadelphia Pa. (Neumann-Goretti HS) (shay)

RPG APG 2020-21 2/5 0/0 0.8 0.3 1/3 1.3 MW 30 0.0 1/1 1/1 0/0 20 Career Highs: Pts: 3, at Air Force (1-22-21) | Rebs: 2, at Air Force (1-22-21) | Asts: -

Played in four games and 18 total minutes... CH 3 pts. and CH 2 rebs. at Air Force (1-22-21)... 4-start recruit by ESPN and Scout.com & 3-star talent by Rivals.com and 247Sports. com... A class of 2020's top-50 small forwards nationally by ESPN (No. 45), Rivals.com (No. 49) & 247Sports.com (No. 38)... Senior year, Neumann-Goretti posted a 24-4 record, 14-2 in conference play & won the Philadelphia Catholic League championship.

Cade Alger

Forward, 6-19, 190, RFr.-TR Ripon, Calif. (Ripon Christian HS/Seattle U)

PPG RPG APG FG 3FG FT 2020-21 1/1 1/1 1.0 0.0 0.0 0/0 (AL-jer) 3.0 0.0 0.0 1/1 0/0 1/1 Career Highs: Pts: 3, at Air Force (1-22-21) | Rebs: -, | Asts: -

Scored his first career points on a dunk and subsequent free throw at Air Force (1-22-21)... Non-scholarship forward who spent 2019-20 as a redshirt at Seattle U... As a senior averaged 18.0 pts, 13.2 rebs & 3.0 assists & finished with more than 1,000-career points... Was named a first-team Front Row Preps All-Region and CalHiSports.com All-State performer as well as D5 Scholar Athlete of the Year following senior campaign.

Jordan Schake

(SHACK-ull) Guard, 6-6, 200, Sr.-3L Torrance, Calif. (Bishop Montgomery HS)

RPG APG FG FT PPG 2020-21 3.9 1.0 .441 .420 13.1 .897 13.1 4.4 1.6 .465 .447 Career Highs: Pts: 28, vs. Colorado State (1-4-21) | Rebs: 9 3x, last vs. CSU (1-4-21) | Asts: 3, 4x, last vs. Nevada (1-7-21)

3FG

MW POW (12-14-20)... Has a trey in all 14 games this season (37 total)... Has 179 career three-point field goals (5th in school history)... 31 rebs. in last 7 gms. (4.4 rpg)... 7 asts., 1 TOs in last 5 gms... SDSU is 34-5 in his career when he scores 10+ points... Made multiple 3s in 52 gms. (42-10) and 3+ treys in 28 games (25-3)... 12+ points in seven of last 11 games (13.5 ppg)... Scored more points last season (319) than first two seasons combined

Jared Barnett

Guard, 6-1, 145, So.-SQ Los Angeles, Calif. (Westchester HS) 2020-21 0.0 0.3 0.7 0/1 0/0 0/0 0/0 0/0 0/0 MW 0.0 0.0 1.0 Career Highs: Pts: 2, vs. Texas Southern (11-5-19) | Rebs: 1, vs. UC Irvine (11-27-20) | Asts: 1, 4x, last at Air Force (1-22-21)

Non-scholarship guard... Played in three games this season, including the win at Air Force (1-22-21)... Appeared in 10 games last year w/ his lone bucket coming in the season opener vs. Texas Southern...Was named second-team all-conference as a HS senior after averaging 13 points six assists and three rebounds per game... Received academic honor roll recognition all four of years at Westchester High.

Joshua Tomaić (toe-MY-itch)

Forward, 6-9, 230, Sr.-TR Lanzarote, Spain (Canarias Academy/Maryland)

APG 2020-21 3/15 8/13 .442 4.1 3.1 0.7 MW 3.3 3.1 0.4 .308 1/6 6/10 Career Highs: Pts: 11, at Ohio State (1-11-18) | Rebs: 8, vs. Catholic Univ. (12-12-17) | Asts: 3, vs. UC Irvine (11-27-20)

Last 11 ams: 43 pts... SH 10 points vs. Pepperdine (2nd career game with double digits)... Has more points this season (57) than last two season combined (26)... Career 53.4 percent FG shooter... Has more rebs. this season (43), than last season (8 in 16 games played)... Has 10 assists this season (had zero in 71 minutes last year)... Teams are 54-22 when he plays... Grad transfer w/one year of eligibility (played the last 3 seasons at Maryland). Has 10+ points in five of his last six games (last 6 gms: 11.8 pts., 7.0 rebs., 1.5 blks.,

Nathan Mensah

(MEN-suh) Forward, 6-10, 230, Jr.-2L Labadi, Accra, Ghana (Findlay Prep (Nev.))

2020-21 10.4 7.3 0.7 .609 0/3 .607 107 6.6 0.7 596 0/0 Career Highs: Pts: 18, vs. Saint Mary's (12-22-20) | Rebs: 15 at Arizona State (12-10-20) | Asts: 4, vs. San Jose State (3-2-19)

RPG APG

27-of-44 (61.4 pct.) FGs... Recorded 5th double-double with CH 18 pts., 13 rebs. & CH 6 blks. vs. SMC... Only SDSU player in last 25 seasons to produce a game with 18-13-6 in those categories... SDSU is 15-2 when he scores 10+, 29-6 when he has 6+ rebounds 9-0 when he has 10+ rebs.

Aquek Arop

(ah-GWUK ah-ROPE) Forward, 6-6, 220, Jr.-2L Omaha, Neb. (Omaha South HS)

PPG RPG APG FG 3FG 2020-21 4.9 2.5 .442 2/12 11/22 0.9 MW 48 0.3 12/19 1/4 13 4/7 Career Highs: Pts: 14, at Air Force (1-22-21) | Rebs: 6, 2x, last vs. Nevada (1-18-20) | Asts: 3, 4x, last vs. Pepperdine (12-6-20)

Last 5 gms.: 27 pts., 11-17 (64.7 pct.) FGs, 3 blocks in 66 mins.... Has 59 points in his last 12 gms... For his career, averages 10.2 pts/7.5 rebs per 40 minutes played... 43-of-80 rebs since 2019-20 are on off. glass... Avg. 3.4 offensive rebounds per 40 minutes this season... Multiple offensive rebounds in seven of 12 games he has played... Has a 7-foot wingspan... Good mid-range game & deadly from 15 ft.

SCHE	EDULE/RESULTS		
Date	Opponent (Television/Str	eam)	Note
<u>N</u> .25	UCLA (CBSSN)	W, 73-58	» SDSU defeats UCLA in consecutive games for the first time since 1940; It's the largest margin of victory vs. UCLA since 22 pt win on 12/1/1939
N.27	UC IRVINE (YurView CA)	W, 77-58	» San Diego State is 7-3 in home games against UCI and has won the last four meetings. This will be the first match-up since Dec. 13, 1997 in Irvine
D.2	ST. KATHERINE (MWN)	W, 83-41	» Aztecs improve to 2-0 all-time vs. USK; Average margin of victory in two win 62.5 points
D.6	PEPPERDINE (YurView CA)	W, 65-60	» Was the first meeting since a 61-58 SDSU win on Dec. 22, 1994; Aztecs have won the last four in a row and 9 of the last 16 in San Diego
D.10	at Arizona State (FS1)	W, 80-68	» San Diego State improves to 3-12 all-time in Tempe & are 2-6 in the last eight at ASU; Last SDSU victory at ASU before this win was on Jan. 7, 1978
D.18	BRIGHAM YOUNG (CBSSN)	L, 62-72	» The Aztecs are 17-19 all-time in San Diego vs. BYU, including 3-4 in the last seven
D.22	#vs. Saint Mary's (CBSSN)	W, 74-49	» San Diego State improves to 1-2 against Saint Mary's on neutral courts;
J.2	*COLORADO STATE (CBS)	L, 67-70	<u>»</u> SDSU has won six of the last seven meetings; 18-4 vs. Colorado State all-time in Viejas Arena
<u>J.4</u>	*COLORADO STATE (FS1)	W, 78-65	» Snaped CSU's 4-game win streak & avoided a season series sweep for the 17th time in the last 18 seasons. SDSU has 10 season sweeps during that span.
<u>J.7</u>	*NEVADA (CBSSN)	W, 65-60	» SDSU is 9-0 vs. Nevada at home in the MW era, including its sweep on this series, and is 11-1 all-time at home vs. the Wolf Pack
<u>J.9</u>	*NEVADA (CBSSN)	W, 69-67	Last year's results: W, 68-55 (1/18/20 at SDSU), W, 83-76 (2/29/20 at NEV)
<u>J.14</u>	*at Utah State (CBSSN)	L, 45-57	
<u>J.16</u>	*at Utah State (CBS)	L, 59-64	Utah State handed the Aztecs back-to-back losses for the first time in 48 games dating back to March 6 & 9, 2019
<u>J.22</u>	*at Air Force (FS1)	W, 98-61	<u>»</u> SDSU is 22-17 lifetime in games played at USAFA; Aztecs are 5-2 in last seven visits to the Academy
J.24	*at Air Force (FS1)	8 p.m. MT	San Diego State's 37-point win (98-61 on Jan. 22) is the largest margin of victory in the 84 games between the two programs
J.28	*WYOMING (FS1)	2 p.m. PT	San Diego State has won 12 straight vs. the Cowboys at home and is 28-11 all-time including 15-5 in Viejas
<u>J.30</u>	*WYOMING (CBSSN)	7 p.m. PT	Last year's results: W, 72-52 (1/8/20 at WYO), W, 72-55 (1/21/20 at SDSU)
F.3	*at New Mexico (FS1)	9 p.m. MT	The 28-point win last season is SDSU's largest in The Pit in 42 all-time games, and became 1st MW team to win at UNLV and at UNM in consecutive
F.5	*at New Mexico (CBSSN)	7 p.m. MT	games. Last year's results: W, 85-57 (1/29/209 at UNM), W, 82-59 (2/11/20 at SDSU)
F.8	*SAN JOSE STATE (FS1)	TBA	The Aztecs are 28-8 all-time vs. SJSU at home and 10-1 in their last 11, including seven in a row.
F.10	*SAN JOSE STATE (CBSSN)	TBA	Last year's result: W, 59-57 (12/8/19 at SDSU)
<u>F.18</u>	*at Fresno State (CBSSN)	TBA	In games dating back to 1941, SDSU is 22-33 in Fresno, but in the 10 games since the Save Mart Center opened the Aztecs are 6-4
F.20	*at Fresno State (CBSSN)	TBA	Last year's results: W, 61-52 (1/1/20 at SDSU), W, 64-55 (1/14/20 at FS)
F.25	*BOISE STATE (FS1)	TBA	<u>»</u> San Diego State broke a three-game winless streak at ExtraMile Arena with a 72-55 win last year
F.27	*BOISE STATE (CBSSN)	TBA	Last year's results: W, 83-65 (1/11/20 at SDSU), W, 72-55 (2/16/20 at BSU), W, 81-68 (3/6/20 AT MWT)
Mounta	iin West Men's Basketball Cl	hampionship (Th	iomas & Mack Center; Las Vegas, Nev.) (TBA)
M.10-13			» SDSU has advanced to the title game in 10 of the last 12 years
			» The Aztecs will be in search of their sixth Mountain West tournament championship
			» San Diego State has won tourney titles in 2002, 2006, 2010, 2011, 2018
			» SDSU is 34-16 all-time at the MW Championship, representing the best overall record in league history
			» San Diego State has won a Mountain West-high 12 conference crowns (regular season, tournament)
J.2	*at UNLV (TBA)	TBA	» Aztecs 16-2 in last 18 vs. UNLV (any location); SDSU 10-1 in its last 11 games vs. UNLV at Thomas & Mack Center

- Mott Athletics Center, San Luis Obispo, Calif.; * - Mountain West game. All times are local to the site. Games and times are subject to change. Purple indicates games which have been postponed.

Last year's results: W, 71-67 (1/26/20 at UNLV), L, 63-66 (2/22/20 at SDSU)

reer-high streak of games with a three-point field goal to 13 and the Aztecs improved to 25-3 when he makes at least three treys.

- Junior forward Aguek Arop had a career-high 14 points, three steals, while connecting on all five of his field goal attempts in the win over
 Air Force. The junior needed just 10 minutes to post his second double-digit scoring game of the season and fourth of his career.
- Junior guard Adam Seiko, who is seeing the most significant playing time of his career, scored a career-high 14 points and added a career-high five assists with no turnovers in the first game against Air Force. This is just the 14th time in Dutcher's tenure as head coach that an Aztec player has posted a game with at least five assists and no turnovers (Malachi Flynn did it five times in 2019-20).
- Junior forward Nathan Mensah, who saw his career long double-digit scoring streak snapped at four games in last Saturday's game in Logan, responded with 13 points, on 5-of-6 field goal shooting, and seven rebounds against Air Force. In the last six games, Mensah is averaging 11.8 points, 7.0 rebounds, 1.5 blocks and has connected on 27-of-44 field goal attempts (61.4 percent).
- Freshman guard Lamont Butler started his first career game Friday and responded with seven points, five assists, four rebounds and three
 steals. Butler had 15 points total in his first 12 college games but now has 20 points in his last two contests. In his last two games, the freshman
 has 20 points, six rebounds, six assists and eight steals.

A SPECIAL NIGHT IN THE SPRINGS

San Diego State enjoyed a special night Friday, putting together a remarkable performance in a 98-61 victory over Air Force. Below is a look at some of the notes to put that performance in perspective.

- This was San Diego State's third largest margin of victory in a Mountain West Conference game and the largest margin ever in a Mountain West road game (previous: 32 points at Air Force, 77-45, on Jan. 20, 2015.
- The 98 points tie the most ever in a Mountain West game (also: 98 at TCU, 3-3-12).
- This was the fourth largest road victory ever by a any team in a Mountain West Conference game.
- This was San Diego State's largest margin of victory in series history (84 all-time meetings).
- San Diego State's 37-point marks the worst margin of defeat for Air Force this season and matches the largest margin since a 39-point loss
 at Colorado State (40-79) on Jan. 16. 2013.
- The last time Air Force had a wider margin of defeat in a home game was an 81-42 loss to New Mexico on Jan. 31, 2012.
- San Diego State forced Air Force into 27 turnovers, its highest total since a 36-turnover game at No. 21 TCU on Jan. 21, 1999.
- These five players set career scoring highs: Adam Seiko (14), Aguek Arop (14), Keith Dinwiddie Jr. (13), Che Evans (3), Cade Alger (3).
- San Diego State had a season-high 27 assists. Its most since a 30-assist game against New Mexico on Jan. 15, 2019.
- San Diego State shot 54.5 percent from the field and has won 21 straight games and is 33-1 under Dutcher when making at least 50 percent from the field.

MEDIA RELATIONS

MEDIA RELATIONS OFFICE

Fowler Athletics Center 5302 55th Street, Suite 3014 San Diego, CA 92182 Office: 619.594.5547 Fax: 619.582.6541

MIKE MAY

Senior Associate A.D. of Communications and Media Relations

Coaching Staff Interviews E-Mail: mmay@sdsu.edu Office: 619.594.5547 Cell: 619.957.8372

RICHARD STERN

Assistant Media Relations Director

Student-Athlete Interviews E-Mail: rstern@sdsu.edu Office: 619.594.5548 Cell: 408.318.8111

STAY CONNECTED

- ► Athletics Website: goaztecs.com
- ► Twitter: @GoAztecs / @Aztec MBB
- ► Facebook: facebook.com/goaztecs
- ► Instagram: @goaztecs
- ► YouTube: youtube.com/goaztecscom

SFRIFS VS. AIR FORCE

Away	(Clune Are	na) na)	2	2-17 (22-17
Neutro	al (Thomas	& Mack)		5-1 (2-(
SDSU as	5 lop 25 l 25 ΔFΔ T4	eam	/-2 (H: 3-U, A 1 ₋ 1 (H	: 3-2, N: 1-l · 1-0 Δ· 0-1
NWC Er	a	;uIII		leads. 30-1
Outcher	vs. AFA		6-1 (H: 2-0, <i>I</i>	Λ: 3-1, N: 1-
	SD AF	Location		Scor
<u>).8.73 </u>		N-Omaha, Neb. (CI) *San Diego (SA)	W W	<u>87-6</u> 58-4
21.81		*USAFA		63-6
.25.82		*USAFA	W	58-5
4.82		*San Diego (SA)	W	67-5
.31.83		*San Diego (SA)	W	71-4
26.83		*USAFA	W	64-5
:2.84 N.3.84		*USAFA *San Diego (SA)	L W	43-5 74-5
1.5.85		*USAFA	W	88-7
.28.85		*San Diego (SA)		74-6
.2.86		*San Diego (SA)	W	69-5
1.31.86		*USAFA	W	69-6
1.8.87 7.87		*USAFA *San Diego (SA)	l L	75-8 77-8
.7.07		*USAFA	<u> </u>	57-6
N.5.88		*San Diego (SA)	W	79-6
.7.89		*San Diego (SA)	W	64-6
4.89		*USAFA (d)	<u>L</u>	69-8
1.13.90		*USAFA	W	72-6 59-6
.15.90 N.7.90		*San Diego (SA) ^N-El Paso (1R)	L ot-L	59-0 64-7
1.10.91		*USAFA	W	52-4
16.91		*San Diego (SA)	W	76-5
N.6.91		^N-Laramie (1R)		58-5
1.92		*USAFA	Ļ	47-6
<u>:20.92</u> .28.93		*San Diego (SA) *San Diego (PG)	L W	<u>58-6</u> 59-5
4.93		*USAFA	W	72-6
1.29.94		*USAFA	W	68-6
5.94		*San Diego (PG)	W	82-6
.19.95		*San Diego (PG)	W	69-4
9.95		*USAFA *USAFA	L	53-8
1.20.96 1.10.96		*San Diego (SA)	W W	77-6 81-7
N.6.96		^N-Albuquerque (1)		80-6
.11.97		*USAFA	ot-W	77-6
6.97		*San Diego (SA)	W	83-6
1.5.98		USAFA	W	84-8
7.98		San Diego (CA) *San Diego (CA)	W 3ot-L	66-5 77-8
.20.00 .24.00		*USAFA	301-L	55-6
1.20.01		*San Diego (CA)	W	67-4
19.01		*USAFA	W	62-4
4.02		*USAFA	L	54-6
M.2.02		*San Diego (CA) (:0		49-4
1.11.03 5.22.03		*USAFA (d) *San Diego (CA)	W W	63-4 67-5
1.31.04		*San Diego (CA)	L VV	43-5
M.1.04		*USAFA	L	49-6
.29.05		*USAFA (d)	L	50-6
28.05		*San Diego (CA)	L	57-7
<u>N.10.05</u> I.7.06		^N-Denver (QF) *USAFA	W L	73-6 62-6
.7.06 .8.06		*San Diego (CA)	W	61-5
1.20.07	13	*USAFA (d)	<u>"</u>	51-5
6.07	15	*San Diego (CA)	W	62-4
6.08		*San Diego (CA)	W	49-3
80.8.N		*USAFA (d)	L L	43-4
<u>N.13.08</u> I.3.09		^N-Las Vegas (d) (C *USAFA	(F) W W	53-4 61-4
7.09		*San Diego (CA)	W	65-3
2.10		*San Diego (VA)	W	70-4
M.6.10		*USAFA	W	61-4
.19.11	6	*San Diego (VA)	W	68-5
19.11	6	*USAFA	W	70-5
1.21.12 1.18.12	16 13	*San Diego (VA) *USAFA (d)	W L	57-4 56-5
.10.12	22	*USAFA (d)	L L	67-7

- San Diego State had a +21 rebound advantage and has won 11 straight and is 59-9 in the Dutcher era when owning an advantage in this category.
- Air Force shot 55.0 percent from the field. That is the highest percentage for an opponent in a San Diego State win since Nov. 10, 2006 (Murray State shot 59.3 percent in an 87-84 San Diego State win).
- This was the third largest lead (52-16), by any Mountain West Conference team, in a league game in conference history and is the largest ever by a road team.
- SDSU's 52 first-half points are the most for any half this season and the most ever in a Mountain West Conference road game for the Aztecs.
- San Diego State's 36-point halftime lead was the largest for the Aztecs this season and the second largest in the last 25 seasons (led Saint Katherine, 63-17, on Dec. 27, 2013).

INJURY UPDATE

- Matt Mitchell suffered a hyperextended right knee and a bone bruise in the second half of the Jan. 14 game at Utah State.
- The injury kept Mitchell out of the last two games. Mitchell, who had played in every game since arriving on campus, had a streak of 111 straight games played snapped. Prior to this stretch, the last time the Aztecs played a game that Matt Mitchell did not play in was the championship game of the 2017 Mountain West tournament (March 10, 2017).
- Mitchell is expected to be out two weeks.
- San Diego State is 82-29 in Mitchell's 111 career games.

REWIND, THE 2019-20 SEASON

- San Diego State is coming off a magical season that saw the Aztecs win their first 26 games of the season en route to a 30-2 record, a Mountain West Conference regular season title (record 12th league crown) and a climb to No. 4 in the Associated Press poll for five weeks before ending the campaign at No. 6. SDSU was the only team in the nation not to lose a road game in 2019-20, finishing the year 11-0 away from Viejas Arena.
- The USA Today National Coach of the Year last year, Brian Dutcher begins his fourth season at the helm of the San Diego State men's basketball program. He has an overall record of 83-30 in three-plus seasons and has led SDSU to the conference championship game in each of his three seasons. In 2018, he was the only first-year coach to lead his team to the NCAA tournament and in 96 previous seasons of Aztec basketball, no head coach had won more games and/or won a conference title in his first year until Dutcher accomplished the feat. In addition, Dutcher is the first Aztecs' men's basketball coach to win 20+ games in each of his first three seasons.
- Dutcher welcomes back three returning starters in seniors forward Matt Mitchell (12.2 pts., 4.8 rebs., 1.7 asst. in 2019-20) and guard Jordan Schakel (10.0 pts., 3.4 rebs, 43.6 percent three-point shooting) and junior forward Nathan Mensah (6.9 pts., 6.8 rebs., 1.6 blks.). Mitchell and Schakel played in all 32 games (Mitchell started the final 19 and Schakel started 31) with Mensah appearing 13 times, all starts, before in injury prematurely ended his season.
- The Aztecs are picked to finish in first place in the preseason poll of the Mountain West media. SDSU has finished either first or second in
 the Mountain West preseason poll in each of the last seven years. It is also the 12th time in the last 16 seasons San Diego State has been
 picked first or second in the poll. All 12 times, additionally, have occurred in the last 16 years.

BUTLER HAS A NIGHT IN LOGAN

True freshman quard Lamont Butler had a breakout game at Utah State on Jan. 16

- Butler set season-highs with 13 points, the first double digit scoring effort of his college career, 5 assists and 25 minutes.
- Butler's 13 points are the most by an Aztec true freshman, since Matt Mitchell's 17 points at Air Force on Feb. 21, 2018.
- Nationally, Butler is one of three freshmen this year to record at least 13 points and have five steals in a game.
- Butler is one of three Aztec true freshmen since the start of the 1996-97 season to record at least 13 points and 5 steals in a game (other are Kyle Spain & Richie Williams in 2005-06).
- Butler is the on player to compile at least 13 point and 5 rebounds off the bench for SDSU, regardless of class in the last 25 years.

TIP SET FOR JAN. 28 VS. WYOMING & FEB. 3 AT NEW MEXICO

The Mountain West in conjunction with FS1 announced that the tip times for the Aztecs game versus Wyoming on Jan. 28 is set for a 2 p.m. PT tip and Feb. 3 at New Mexico is scheduled for a 9 p.m. MT start.

ROAD (AND NEUTRAL) WARRIORS

- San Diego State had the nation's longest road winning streak (13 games, dating back to the 2018-19 season) halted at Utah State (1/14),
 the same program that ended SDSU's longest road/neutral streak (16) in the nation in its final game of the 2019-20 campaign.
- Since the start of the 2010-11 season, San Diego State's 75-45 (.625) record in road games is the ninth best in the nation.
- Last season the Aztecs' 16 road/neutral road wins were the most in the nation.
- San Diego State's 11-0 road record last season was the best in the nation and its 11 true road wins were tied for the third most in the nation behind Vermont (12-3) and Stephen F. Austin (12-2).

AMONG THE MOUNTAIN WEST'S BEST

San Diego State is pacing at an elite level in the Mountain West in games played through Jan. 18, 2021.

- The Aztecs lead the conference in scoring defense (60.7 ppg), turnovers forced (16.07/g), total steals (118), and steals per game (8.4).
- SDSU ranks second in turnover margin (+3.6/g).
- The Aztecs are third in the Mountain West in scoring margin (+10.4), three-point field goal percentage (.371), three-point field goals made (124).

TOP-25 FACTS

- From the start of the 2010-11 season to the week of Dec. 20, 2020, San Diego State's 83 appearances in the AP poll are the most of any
 school in California and which also ranks as the 21st most nationally. The California program with the second most appearances in that
 time frame is UCLA with 45 and Saint Mary's 39 are the third most. Other than those three, no other men's basketball team in California
 has appeared in the AP poll more than 12 times.
- The Aztecs have receiving votes in each poll from the outset of the 2020-21 season and first appeared in the AP poll, at No. 24, on Dec.
 7, moved up to No. 18 last week and made its debut in the Coaches poll last week, as well, at No. 20.
- Dec. 10's game was the second time San Diego State has played a ranked Arizona State team. The previous match-up came on Nov. 18.

- 2008 in Tempe. The No. 15 Sun Devils defeated SDSU 59-52.
- San Diego State joins Gonzaga, Kansas, Missouri and Villanova as the only teams with two victories this season against AP Top 25 teams.
- Head coach Brian Dutcher has a 7-4 record against top-25 competition, with the two most recent victories coming in the team's 2020-21 season opener, a 73-58 victory over No. 22 UCLA and its 80-68 win at No. 23 Arizona State.
- San Diego State spent 15 consecutive weeks in the AP Top-25 Poll last season, the program's third longest single season consecutive week
 streak trailing the 2010-11 squad which spent 19 straight weeks and the 2013-14 team which was spent 16 consecutive weeks ranked
 in the top-25.
- San Diego State's longest consecutive streak of weeks being ranked in the AP Top-25 is 22 straight polls (Dec. 2, 2013 to Dec. 15, 2014).
- Reaching No. 4 in the 2019-20 season, the Aztecs spent five weeks there establishing program records for consecutive weeks at that
 ranking and for the most weeks, in a season, at that rank.
- The Aztecs debuted at No. 25 on Dec. 9, 2019 and then went to 20 to 15 to 13 to 7 to 7 to 4 to 4 to 4 to 4 to 4 to 5 to 5 to 6 and finished at No. 6.
- San Diego State entered the top-25 in both the AP and Coaches polls on Dec. 9, 2019 at No. 25 and No. 24, respectively. It was the first
 time since Feb. 23, 2015, the team had been ranked in the AP poll.
- In total, the Aztecs have appeared in the AP Poll for 82 weeks, and all have come since the start of the 2010-11 campaign, which is tied
 for the 19th most appearances in the poll during the last 10 seasons.
- Prior to the 2019-20 season, the last time the Aztecs had been ranked in the Coaches Poll was March 9, 2015.
- Prior to last season, the Aztecs had been ranked in the top-5 of the AP poll four times. In 2019-20 they were ranked in the top-5 10 straight weeks.

DUTCHER KEEPS THE BALL ROLLING ON

Brian Dutcher has been on The Mesa for 22 seasons, 18 of them as the top man on San Diego State Hall of Fame Head Coach Steve Fisher's bench. In that time he experienced 386 victories, 10 Mountain West titles and helped the Aztecs to 13 postseason tournaments, including eight NCAA appearances and a pair of Sweet 16 berths (2011, 2014).

- Since his ascension to the top job prior to the 2017-18 season, he has captured two more Mountain West crowns and guided his team to
 the championship game in the league tournament three times.
- In his inaugural campaign, in 2017-18, he was the only first-year Division I head coach to guide his team to the NCAA Tournament.
- He is the only head coach in program history to win at least 20 games in each of his first three seasons.
- His 73 wins in his first three seasons are a program record for victories in a coach's first three campaigns.
- His 82 wins to date equal the most of any first time head coach who started at his current institution at the start of the 2017-18 season. His 2019-20 team was arguably one of the best in program history:
- They opened with a 26-game winning streak, a program record and the longest streak in Division I last year, and were the last unbeaten team in the nation for all or part of 39 days.
- Spent 15 weeks ranked reaching No. 4 in both national polls, and remained there for a program-record five weeks, before finishing at No. 6
- Went 17-1 in Mountain West action, a MW record for league wins, and opened with 15 straight MW victories, also a MW conference record.
- Finished with a 30-2 mark; the third most wins in program history and its two losses are the fewest for an SDSU team in its DI era (since 1970.71)
- The Aztecs were the only team to end the regular season with just one loss (28-1) and were one of three teams (Gonzaga & Dayton) to
 end the year with two losses.
- San Diego State's two losses came by a combined six points and 23 of its 30 wins came by 10 points or more.
- Following the 2019-20 season, Dutcher was named the USA Today National Coach of the Year, the NABC District 17 & USBWA District IX
 Coach of the Year, the Mountain West Coach of the Year (by votes of both the media and coaches) and was one of four finalist for the 2020
 Werner Ladder Naismith Men's College Coach of the Year Award.

PLAYER TIDBITS

Senior Forward Matt Mitchell

Overall: 15.3 points, 4.9 rebounds, 1.9 assists, 44.3 FG%

Mountain West Player of the Week (Nov. 30)

Preseason All-Mountain West

Julius Erving Small Forward of the Year Preseason Watch List

- In the Nevada series, he averaged 20 pts & 9 rebs, and went 20-of-21 from the line in the two games.
- His 1,269 career points are No. 13 on the SDSU all-time scoring list and rank 77th among active players in Division I.
- With 20 points and 10 rebounds vs. Nevada (1/7), notched the second double double of his college career.
- Competed in 100th collegiate game of his career in the 2020-21 season opener vs. No. 22/21 UCLA (11/25) where he led the team w/15
 pts (SDSU is 22-1 when he scores at least 15 pts in a game).
- His 35 points vs. Brigham Young (12/18) are a career-high, the most in the Mountain West against Division I opposition this season, and the most since Malachi Flynn scored 36 at Nevada (2/22/20).
- His 35 points against Brigham Young are the T-20th-most single game total this season against a Division I opponent.
- Is the only Aztec to score in double digits in every game this season.
- 12 free throws and 15 free throw attempts at Arizona State leads the team and the MW for a single game this season.
- In the MW is No. 11 in scoring (15.3/g), No. 6 in free throw percentage (.813) and No. 15 in steals (1.17/g).
- Nationally, among top-100 rankings is No. 11 free throw attempts (80) & No. 12 Free Throws (65).
- Has scored in double figures in 27 of his last 31 games, all starts, and in those 27 games is averaging 16.0 points.
- In his career (111 games) he has reached double figure scoring 69 times & in those games SDSU has a 52-17 record.
- His 111-career games rank No. 64 among active players in Division I.
- Ranks in the top-20 of the San Diego State career record book in 13 statistical categories.
- Is 16 rebounds & 4 assists from becoming the third player in program history to compile 1,000 points, 500 rebounds, 200 assists and 100 steals. (Trey Kell & Winston Shepard).

Senior Guard Jordan Schakel

Overall: 13.1 points, 3.9 rebounds, 1.0 assists, 44.1 FG%

Mountain West Player of the Week (Dec. 14)

Totaled career-bests w/28 points, including 8 three pointers vs. Colorado State (1/4) and has 15 or more points in six of 14 games this

SERIE	ES V	S. AIR FORCE (continue	d)	
M.6.13		*San Diego (VA)	W	58-51
J.12.14	13	*USAFA (ď)	W	79-72
F.15.14	5	*San Diego (VA)	W	64-56
D.31.14		*San Diego (VA) (d)	W	53-49
J.20.15		*USAFA	W	<u>77-4</u> 5
F.13.16		*San Diego (VA)	W	70- <u>6</u> 1
J.24.17		*USAFA	L	67-70
M.1.17		*San Diego (VA)	W	51-38
F.3.18		*San Diego (VA)	W	81-50
F.21.18		*USAFA	W	67-56
J.12.19		*USAFA (d)	L	48-62
J.30.19		*San Diego (VA)	W	66-61
F.8.20	4	*USAFA	W	89-74
M.5.20	5	^N-Las Vegas (d) (QF)	W	73-60
F.22.21		*USAFA	W	98-61
d - day a	ama	N - Noutral site PG - Poterson	Gvm	SA - Snorts Arona

d - day game, N - Neutral site, PG - Peterson Gym, SA - Sports Arena, CA - Cox Arena, VA - Viejas Arena, CI - Creighton Invite (Omaha, Neb.), 1R - First Round, QF - Quarterfinal, * - Mountain West game. 0:00 - Time remaining when winning shot was made in the final 10 seconds. The number to the left of the location denotes AP national ranking at game time.

AZTEC COACHING STAFF

HEAD COACH

BRIAN DUTCHER

- 4th season as head coach (83-30 record)
- ♦ 22nd year at SDSU
- ◆ 1989 NCAA champion
- 3 NCAA title game appearances
- ◆ 17 NCAA tournament appearances
- ◆ 12-time Mountain West champion
- ◆ 2020 USA Today National Coach of the Year
- 2020 MW Coach of the Year (coaches & media)
 2020 NABC District 17 Coach of the Year
- 2020 USBWA District IX Coach of the Year

ASSISTANT COACH

DAVE VELASQUEZ

- 19th season at San Diego State, 8th as AC
- Started as a student manager in 2002-03, then head manager, walk-on, scholarship athlete, director of player development and now AC

ASSISTANT COACH

CHRIS ACKER

- ◆ 2nd season with San Diego State
- ♦ 6th year as a Division I AC
- ♦ Was 92-9 in six years as HC at Citrus College in Los Angeles
- ♦ Won a state title w/ Citrus College in 2008
- Played professionally in both internationally and domestically

ASSISTANT COACH

JAY MORRIS

- ♦ 3rd season at San Diego State
- ♦ 9th season as a Division I AC
- ◆ Has averaged 19.6 wins per year as an AC

2020-21 MW STANDINGS (through 1/22/21)

	Con	ıferei	ıce	Over	all	
	W	L	Pct.	W	L	Pct
Boise State (rv/rv)	9	0	1.000	13	1	.929
Utah State	9	1	.900	12	4	.750
Colorado State	8	2	.800	11	3	.786
San Diego St. (rv/rv)	4	3	.571	10	4	.714
Nevada	5	4	.556	10	6	.625
UNLV	2	2	.500	5	6	.455
Wyoming	3	4	.429	9	5	.643
Fresno State	3	6	.333	5	6	.455
Air Force	2	7	.222	4	9	.308
New Mexico	1	8	.111	5	8	.385
San Jose State	0	9	.000	2 1	1	.154

2020-21 MW PREDICTED ORDER OF FINISH

Place	Team	Points (1st place votes)
1.	San Diego State	211 (14)
2.	Boise State	188 (4)
3.	Utah State	177 (2)
4.	UNLV	160
5.	Colorado State	141
6.	Nevada	114
7.	New Mexico	106
8.	Fresno State	93
9.	Wyoming	59
10.	Air Force	39
11	San Jose State	32

2020-21 MW PRESEASON AWARDS

Preseason All-Conference Team

Matt Mitchell, Sr., F, San Diego State

Derrick Alston Jr., Sr., G, Boise State Isaiah Stevens, So., G, Colorado State Bryce Hamilton, Jr., G, UNLV Neemias Queta, Jr., C, Utah State

Preseason Player of the Year

Derrick Alston Jr., Sr., G, Boise State

Preseason Newcomer of the Year

David Jenkins, Jr., G, UNLV

Preseason Freshman of the Year

Nick Blake, G, UNLV

SERIES HISTORY VS. MOUNTAIN WEST

VS. CURRENT MEMBERSHIP

	All-Time	MWC*	
School	W-L	W-L	Streak
Air Force	60-24	30-14	Won 4
Boise State	15-7	14-7	Won 4
Colorado State	46-42	34-15	Won 1
Fresno State	64-56	10-8	Won 2
Nevada	21-6	16-3	Won 5
New Mexico	42-48	25-22	Won 2
San Jose State	41-35	11-1	Won 5
UNLV	37-37	33-20	Lost 1
Utah State	13-8	13-5	Lost 3
Wyoming	44-41	26-17	Won 3
TOTALS	383-304	212-112	Won 1

^{* -} includes Mountain West Conference tournament games

- season and has reached double figure scoring in 9-of-14 games.
- Recorded a then career-high 25 points in the team's victory at No. 23 Arizona State
- For his career, when he scores in double figures, the Aztecs are 34-5 and in games in which he scores at least 15 points, the team's record is 13.1
- His .411 (179-of-435) career three-point shooting percentage ranks No. 34 among active players in Division I, but among those that have
 made at least 179 threes he ranks No. 10.
- Ranks No. 1 in the program in career FT percentage (.8571), No. 3 in 3FG percentage (.4114) & No. 5 in three-point FGs (179).
- Has 52 games with multiple threes and SDSU is 42-10 in those contests.
- Nearly 70 percent (.686) of his career hoops (179-of-261) are from the bonus distance & this year 37-of-60 (.617) buckets are treys.
- Has played 2,360 career minutes and committed just 52 turnovers (0.88 turnovers per 40 minutes played) and has a 1.56:1 assist-to-turnover ratio.
- Has reached double figure scoring in 29 of the last 45 games after reaching that plateau just 10 times in the previous 61 games.
- At Utah State (1/16) made four two-point buckets and one three pointer. It marked just the eighth time, in 106 career games, that he
 made three or more two-point buckets more than three-pointers. It was the second time this season (other vs. Pepperdine on Dec. 6).
- Nationally, among the top-100 rankings is No. 40 in three-point FG (37), No. 47 in three-point FG percentage (.420), No. 68 in three-point FG attempts (88) & No. 78 in three-point FG per game (2.64/g).
- In the Mountain West, ranks No. 1 in three-point FG percentage (.420) No. 4 in three-point FGs (2.64/g), and No. 18 in scoring (13.07/g).

Junior Forward Nathan Mensah

Overall: 10.4 points, 7.3 rebounds, 1.8 blocks, 60.9 FG%

- Reached double figure scoring in four straight games (from Jan. 4 through Jan. 14), the longest such streak in his career, averaging 13.8 pts (63.6 percent), 7.5 rebs. & 2.0 blocks
- Averages 12.4 rebounds per 40 minutes played for his career (378 rebs in 1,224 minutes).
- Set career-highs with 18 points and 6 blocks vs. Saint Mary's (12/22).
- Established a then career-high with 17 points and a career-best 15 rebounds at No. 23 Arizona State (12/10).
- Defensive stopper on the back line who can erase mistakes by perimeter defenders.
- Ranks No. 10 on the program's career blocked shots list (86).
- Has recorded six, three, three and three blocks in 4 of the last 7 games (at No. 23 Arizona State, vs. Brigham Young, vs. Saint Mary's & Colorado State-1/4) and is one of two players in the MW, this year, to have four games of at least three blocks.
- Is one of six players this season to record at least three blocks, 17 points and 15 rebounds in a game this year (at No. 23 Arizona State).
- He became the first Aztec player in at least 25 seasons to produce a game with at least 18 points, 13 rebounds and six blocked shots (vs. Saint Mary's). He is one of just two players to do it in Division I basketball this season (also: Charles Bassey, Western Kentucky).
- Led the nation in 2019-20 with a .617 field goal percentage among player who appeared in no more than 13 games and were on the court for at least 20 minutes per game.
- In 34 games in his freshman season (2018-19) he had four double digit rebounding games. In his last season in 14 games he had three, including a then career-high 12 boards vs. San Jose State (12-8-19) and twice this season (at Arizona State & vs. Saint Mary's).
- In 13 games this year, he is shooting a team-best .593 (51-of-86) from the floor and has attempted the first three three-pointers of his
 correct.
- Played the first 13 games in 2019-20 before an injury ended his season, but in that time he upped his rebounds and points per game from his freshman to sophomore season from 5.5-to-6.8 and 5.6-to-6.9, respectively. In Mountain West games the improvement was even more stark; rebounds went from 5.8-to-9.5 and points from 6.1-to-9.0.
- His 1.41 career blocks per game ranks No. 44 among active Division I players.
- Had a streak of 11 straight games with at least one block, from Dec. 2, 2020 to Jan. 16, 2021, which equaled his career-best streak from Nov. 13-Dec. 28, 2019.

Senior Guard Terrell Gomez

Overall: 7.9 points, 1.3 rebounds, 2.5 assists, 38.2 FG%

- Scored a season-high 19 pts vs. Colorado State (1/2).
- Grabbed a season-best 5 rebounds vs. Nevada (1/9).
- A grad transfer from CSUN with one year of eligibility: first-team All-Big West (2018-19 & 2019-20) and was the 2017-18 Big West Freshman of the Year.
- Nationally, among active career leaders, ranks No. 2 in free throw percentage at .893, No. 3 in three pointers (320), No. 5 in three-point FG attempts (738) and No. 11 in scoring with 1,748 points.
- Since the start of the 1996-97 season, was only the second player in college basketball to have made at least 300 treys, shot at least .437
 from the bonus distance, and done so in less than 100 games (John Jenkins, Vanderbilt).
- Is one of four player, since the start of the 1996-97 season, to have a FT percentage of at least .893 & to have hit 300 threes in his
 college career.
- Appeared in the 100th game of his college career vs. Pepperdine (12/6) and has started all but 10 of his 107 games as a collegian.
- Among MW players is ranked No. 10 in three-point FG (1.93/g) & No. 15 in assists (2.50/g).
- One of only four active players to have made 320 three pointers (327 Jhivvan Jackson, UTSA; 323 Jordan Bohannon, Iowa; 320 Keaton Wallace, UTSA).
- Has appeared in the scoring column in 108-of-110 career games (98.2 percent).

Senior Guard Trey Pulliam

Overall: 5.5 points, 3.1 assists, 3.3 rebounds, 35.3 FG%

- Scored the game winner on a runner off the glass as time expired vs. Nevada (1/9). It was the first SDSU buzzer beater in Viejas Arena.
- Has started each of the first 14 games after coming off the bench in all 32 games last season.
- Has an assist-to-turnover ratio of 2.7:1 this season up from 2.1:1 last year.
- In his last 20 games has a 3.1:1 assist-to-turnover ratio.
- Is averaging 1.8 turnover per 40 minutes played this year (17 turnovers in 374 minutes of action) and has a career average of 1.9 turnovers per 40 minutes (45 turnovers in 935 minutes).
- Assists per 40 minutes played is up to 4.9 this season from 4.3 last year.
- Ranks No. 1 in the MW (No. 42 nationally) in assist-to-turnover ratio (2.71:1) and No. 9 in the MW in assists (3.29/g).
- Ranks No. 2 on the team in minutes (375:21) and No. 3 minutes per game (26.8).
- \bullet His four steals vs. Katherine (12/2) are tied for the most in a game by a MW performer this year.

Junior Forward Aguek Arop

Overall: 4.9 points, 2.5 rebounds, 0.9 assists, 44.2 FG%

- Was the only player on the team to have more offensive than defensive rebounds in 2019-20. In a small sample size so far this year the
 trend continues; he has 17 offensive and 13 defensive boards.
- Ranks second on the team in offensive rebounds (15) and is seventh on the squad in total boards (30). In the last 33 games has 43
 offensive & 37 defensive rebounds.
- Grabbed a career-high 7 rebounds vs. UC Irvine (11/27) and led the team in the category for the first time in his career.
- In his first 31 appearances he averaged 7.2 rebounds per 40 minutes played, in the last 34 his average is up to 7.6.
- Started the first six games of the year after coming off the bench in the first 53 of his career.
- Pound-for-pound the strongest player on the team who can defend from the three to the five.
- 6-7 tall with a 7-1 winaspan.

Senior Forward Joshua Tomaić

Overall: 4.1 points, 3.1 rebounds, 0.9steals, 44.2 FG%

- A grad transfer from Maryland with one year of eligibility.
- In 14 games as an Aztec, is averaging 4.1 pts in 14.5 minutes per game and has 10 assists and 13 steals. In three years at Maryland he
 averaged 5.7 minutes and 1.3 points per game, totaled eight assists and didn't have a steal.
- Last season at Maryland, Tomaic scored 18 points in 16 games, so far this year he has 57 points in 14 games.
- Among Aztecs who have 50 shot attempts, his .442 FG percentage ranks No. 2 on the team.
- Logged double-digit minutes in eight straight games, from Dec. 18, 2020-Jan. 16, 2021, the longest streak of his career. Has played double
 digit minutes in 12 of 14 games this year.
- Per 40 minutes played this season, is averaging 11.3 points, 8.5 rebounds & 2.6 steals.
- Has 13 steals in 14 games this year after not recording a steal in 62 games at Maryland.

Junior Guard Adam Seiko

Overall: 4.4 points, 2.2 rebounds, 1.6 assists, 37.3 3FG%

- Earned the first six starts of his career, from Jan. 2 to Jan. 16, after coming off the bench in his first 68 appearances.
- Set a career-best with 14 points and 5 assists at Air Force (1/22).
- Scored a season-best 12 points vs. Colorado State also recorded career-highs w/ 4 assists, 4 field goals, 4 three-point FG & 6 three-point FG attempts.
- Has a 1.8:1 assist-to-turnover ratio in 2020-21, compared to 1.2:1 in his previous two seasons.
- Has committed one turnover or less in 17 of the last 20 games and 40 of the last 44.
- For the season 84.2 percent (16-of-19) of his FGs are from the bonus distance and for his career 78.1 percent are threes (50-of-64).

Sophomore Forward Keshad Johnson

Overall: 3.5 points, 3.1 rebounds, 0.8 assists, 46.2 FG%

- His 14 points vs. UC Irvine (11/27) are a career-high and 11 of them came in a 1:53 span early in the second half.
- Versus UC Irvine & St. Katherine (12/6), he was 8-of-14 (.571) from the floor, 3-of-7 (.429) from beyond the arc; last year, in 18 games, he was 12-of 34 (.353) and 4-of-18 (.222) from those to areas, respectively.
- Averaged 11.5 pts, 4.5 rebs, 1.0 assists in games against UC Irvine & St. Katherine.
- Ten offensive rebounds ranks fourth on the team and his average per 40 minutes played is 3.2 in 2020-21.
- In two games (vs. UC Irvine & St. Katherine) averaged 11.5 pts, 4.5 rebs, 1.0 assists.
- Has six blocks in 10 appearances in 2020-21 compared to one in 18 games last season.
- Returned to the lineup at Utah State (1/14) after missing three games.

Freshman Guard Lamont Butler

Overall: 3.0 points, 1.0 rebounds, 0.9 steals, 47.1 FG%

- The only freshman on the squad to appear in every game this season.
- Earned the first start of his college career at Air Force (1/22).
- At Utah State (1/16) enjoyed his best college game with career-bests of 13 points (6-of-8 FG, 1-of-2 FT), five steals and 25 minutes.
- Butler's 13 pts at Utah State (1/16) are the most by a San Diego State true freshman since Matt Mitchell score 17 points at Air Force on Feb. 21, 2018
- Has averaged 11.6 pts, 3.9 rebs, 3.6 steals & 3.3 assists per 40 minutes played this year.
- Combine his 13 pts & 5 steals at Utah State (1/16) and he is just the fourth San Diego State true freshman to have at least that many
 point and steals in a game since the start of the 1996-97 season.

CALIFORNIA DREAMIN' FOR SDSU...CALIFORNIA NIGHTMARE FOR IN-STATE OPPONENTS

- San Diego State opened the 2020-21 season hosting three Division I in-state foes in UCLA, UC Irvine, and Pepperdine, and on Dec. 22
 played Saint Mary's in a neutral site game, defeated each, and is scheduled to play a total of eight regular-season games against California
 Division I schools.
- Since the start of the Coach Dutcher era (1999-2000), the Aztecs are 111-33 (.771) against 24 of the other 25 current Division I schools in California (SDSU has not played Cal Baptist), and have a winning record against all but three of those 24 opponents.
- In the last 82 home games against the those same 24 opponents, and also starting in 1999-2000, San Diego State is 72-11 (.866).
- In program history against the 24 schools, the Aztecs are 445-323 (.579) overall, and SDSU has a winning record against 19 of those 24
 programs.

AZTEC PRESEASON ACCOLADES

- San Diego State has been picked to increase its conference-record number of Mountain West titles to 13 this year by nearly every media
 outlet. The Aztecs were picked to win the league by the media who regularly cover the Mountain West, Lindy's Sports, Blue Ribbon Yearbook,
 ESPN, Joe Lunardi, Myron Medcalf, John Gasaway and Jeff Borzello and Jon Rothstein.
- Senior forward Matt Mitchell has been the player most honored when the preseason predictors talk about San Diego State, he has been
 named first-team preseason All-Mountain West by the media who regularly cover the league, Lindy's, Blue Ribbon and John Rothstein.

C D	CH CAREER RE	CORD BOOK		
SD	SU CAREER REC	OKD BOOK		
POIN		v	0.0	050
<u>Rk</u> 1.		04-05-06-07	GP 125	3FG 2,189
	Diuliuoli Heulii		123	2,107
11.	Billy White	08-09-10-11	134	1,294
	Al Skalecky			1,271
13.	Matt Mitchell	18-19-20-21	111	1,269
TUDE	E-DOINT EIEI D COA	IC /r.	100/ 07	
	E-POINT FIELD GOA Name	Years		3FG
	Brandon Heath			281
4.	D.J. Gay	08-09-10-11	140	219
	Jordan Schakel			179
	Jeremy Hemsley Matt Mitchell			153 152
0.	Muli Milchell	10-17-20-21		132
THRE	E-POINT FG ATTEM	PTS (in existence since	1986-87 seas	on)
Rk	Name	Years	GP	3FGA
_1	Brandon Heath		125	798
	laromi Hand	14 17 10 10		443
7	Jeremy Hensley Jordan Schakel	10-1/-10-19	107	443
	Matt Mitchell	18-19-20-21		422
	man mileton	10 17 20 21		122
THRE	E-POINT FIELD GOA			
Rk		Years :	SFG/3FGA	3FG%
	Tony Ross			
2.	Al Faux Jordan Schakel	01-02	170/425	41.41 41.14
J.	Jordan Schaker	10-17-20-21		41.14
16.	D.J. Gay	08-09-10-11	219/607	36.08
17.	Matt Mitchell	18-19-20-21	152/422	36.01
	THROWS	v	0.0	0504
<u>KK</u>	Name Michael Cage	81_82_83_8/	<u>GP</u> 112	3FGA 488
	michael cage	01-02-03-04	112	700
14.	Al Skalecky	66-67-68	82	309
	Matt Mitchell	18-19-20-21	111	303
	THROW PERCENTA Name			FTO/
		18-19-20-21		FT% 85.71
<u>1.</u> 2.	Malachi Flynn	20	120/140	85.71
3.	Kim Goetz	78-79	135/158	85.44
9.	Jason Richey	97-98	218/271	80.44
<u>10.</u>	Matt Mitchell	18-19-20-21	303/377	80.37
DIO	'VC / 1070 70	1		
Rk.	<u>KS</u> (since 1978-79 seasc Player	n) Years	GP	Blks
1.	Skylar Spencer	13-14-15-16	144	303
	, , , , , , , , , , , , , , , , , , , ,			
9.	Marelo Correa	97-98-99-00-01	112	100
10.	Nathan Mensah	19-20-21	61	86
CARR	FC CTARTER			
Rk	ES STARTED (since 196 Name	80-81 season) Years	GP	GS
1.	Billy White	08-09-10-11	134	124
	J,			
12.	Winston Shepard	13-14-15	139	101
13.	Matt Mitchell	18-19-20-21	111	96
\//<=	ODIFC			
VICI Rk	ORIES (since 1975-76 so Name	eason) Years	GP	Wins
<u>- KK</u>	Skylar Spencer	13-14-15-16	UP	109
10.	three players			85
13.	Matt Mitchell	18-19-20-20	111	82
10.				

James Rahon

Jordan Schakel

11-12-13

18-19-20-21

100

107

78

77

SDSU AS A	NATION	NALLY R	ANKED	TEAM		
Date*	AP	Pts.	CO	Rcrd.	W	/ks.
2010-11 season - 1		Highest Rar	nk: 4 Find	ıl Rank: 6		
Oct. 28, 2010	25	158		0-0	PS	1
Nov. 15, 2010	25	162		1-0		2
Nov. 22, 2010	18	567	22	4-0		3
Nov. 29, 2010	17	594	19	6-0		4
Dec. 6, 2010	14	759	15	8-0		5
Dec. 13, 2010	11	914	10	10-0		6
Dec. 20, 2010	7	1,134	7	12-0		7
Dec. 27, 2010	7	1,157	7	14-0		8
Jan. 3, 2011	6	1,198	6	15-0		9
Jan. 10, 2011	6	1,249	6	17-0		10
Jan. 17, 2011	6	1,294	6	19-0		11
Jan. 24, 2011	4	1,386	4 7	20-0		12
Jan. 31, 2011 Feb. 7, 2011	7 6	1,218 1,259	6	21-1 23-1		13 14
Feb. 14, 2011	6	1,256	6	25-1 25-1		15
Feb. 21, 2011	6	1,327	4	27-1		16
Feb. 28, 2011	9	1,151	9	27-2		17
Mar. 7, 2011	7	1,197	6	29-2		18
Mar. 14, 2011	6	1,322	5	32-2	F	19
, 2011	•	.,022	-	0		.,
2011-12 season - 1	12 weeks I	Highest Rar	ık: 13 Fir	nal Rank: 2	2	
Dec. 26, 2011	25	119		11-2		1
Jan. 2, 2012	24	196	25	12-2		2
Jan. 9, 2012	22	313	22	13-2		3
Jan. 16, 2012	16	621	16	15-2		4
Jan. 23, 2012	13	832	12	17-2		5
Jan. 30, 2012	17	566	17	18-3		6
Feb. 6, 2012	13	728	14	20-3		7
Feb. 13, 2012	13	688	15	20-4		8
Feb. 20, 2012	24	176	25	20-6		9
Feb. 27, 2012	21	304	23	22-6		10
Mar. 5, 2012	18	441	21	24-6	_	11
Mar. 12, 2012	22	223	23	26-7	F	12
0010 10		Halana na	J., 15			
2012-13 season - 1		nignest kar 463	1K: 15 20	0.0	PS	13
Oct. 26, 2012 Nov. 12, 2012	20 25	403 128	23	0-0 0-1	rs	14
Nov. 12, 2012 Nov. 19, 2012	25	98	25 25	2-1		15
Nov. 26, 2012	23	182	21	4-1		16
Dec. 3, 2012	17	410	15	5-1		17
Dec. 10, 2012	18	491	15	7-1		18
Dec. 17, 2012	18	493	15	8-1		19
Dec. 24, 2012	17	557	16	11-1		20
Dec. 31, 2012	19	437	17	11-2		21
Jan. 7, 2013	16	591	15	12-2		22
Jan. 14, 2013	15	704	14	14-2		23
Jan. 28, 2013	22	302	20	16-4		1
2013-14 season - 1	l 6 weeks	Highest Rar	nk: 5 Find	ıl Rank: 13		
Dec. 2, 2013	24	150		5-1		1
Dec. 9, 2013	25	159	24	7-1		2
Dec. 16, 2013	24	176	23	7-1		3
Dec. 23, 2013	20	378	20	9-1		4
Dec. 30, 2013	21	371	19	10-1		5
Jan. 6, 2014	13	823	15	12-1		6
Jan. 13, 2014	10	1,020	11	14-1		7
Jan, 20, 2014	7	1,211 1 337	7	16-1 18-1		8
Jan. 27, 2014	5 5	1,337 1 370	5 5	18-1 10-1		9 10
Feb. 3, 2014 Feb. 10, 2014	5	1,370 1,373	5	19-1 21-1		11
Feb. 17, 2014	6	1,232	, 7	22-2		12
Feb. 24, 2014	13	886	13	23-3		13
Mar. 3, 2014	10	995	10	25-3		14
Mar. 10, 2014	8	1,143	7	27-3		15
Mar. 17, 2014	13	890	11	29-4	F	16
, .						

^{* -} indicates date of poll. PS - preseason ranking. F - final ranking. Continued in the column on the next page.

- CBS Sports included him in the top-101 players (No. 61) and Lindy's ranked him at No. 124 in it's top-150. In addition, Mitchell has been included on the preseason watch list for the Julius Erving Small Forward of the Year Award.
- Senior guard Terrell Gomez was selected the Newcomer of the Year by Blue Ribbon and Lindy's predicted he would be a second-team
 All-MW selection, No. 131 among its top-150 as well as, among newcomers in the league, the most impactful newcomer, the best shooter,
 No. 1 signing coup and having the best shoot at earning all-conference honors.
- Jordan Schakel, a senior guard, was selected a third-team All-MW performer and the best shooter in the Mountain West Conference by Lindy's.
- Freshman guard Lamont Butler was named the best playmaker/passer coming into the league by Lindy's.
- Assistant Coach Dave Velasquez was named one of the top-25 assistant coaches ready to lead their own program by The Athletic.
- Though not ranked in either the preseason AP or Coaches polls, San Diego State is receiving votes in both and is the only Mountain West
 program who is currently doing so.
- With the exception of Gonzaga, every team in both the AP and Coaches preseason polls are members of Power-5 conferences. So, The
 Athletic published its rankings of non-Power-5 programs and San Diego State was ranked No. 4 on that list.

AZTECS PREDICTED TO WIN 13TH MOUNTAIN WEST TITLE

- San Diego State has won a Mountain West-record 12 titles in men's basketball (seven regular season & five tournament), four more that
 its closest competitor, and nearly every preseason prediction has the Aztecs picking up its 13th crown in 2020-21.
- SDSU has been predicted to finish either first or second in the Mountain West media's preseason poll in each of the last seven years. It is also the 12th time in the last 16 years the Mountain West has been in existence that San Diego State has been picked first or second in the preseason poll. The Aztecs have garnered at least one first-place vote in the preseason poll in six of the last seven years.
- In addition to the MW media, Lindy's, Blue Ribbon, ESPN, ESPN's Joe Lunardi, Myron Medcalf, Jeff Borzello and John Gasaway as well as College Hoops Today's Jon Rothstein have predicted the Aztecs will win the MW.
- Complete Mountain West media preseason predicted order of finish in located in the column on the left side of this page.

SERIES HISTORY VS. AIR FORCE

This is the 85th meeting between the schools with San Diego State winning 21 of the last 25 and overall holding a 60-24 advantage in the all-time series.

- In Colorado Springs, SDSU is 22-17, including wins in five of the last seven meetings and San Diego State owns a commanding 33-6 lead
 in games played on the Aztecs home court and have won the last 14 in a row.
- SDSU has won the regular-season series (home-and-home) in six of the last nine seasons in which the teams played at both locations since the 2008-09 season.
- Last season San Diego State defeated the Falcons in Colorado Springs, 89-74 on victory on Feb. 8 and then beat Air Force 73-60 in the
 quarterfinal of the 2020 Mountain West champions hip tournament.
- The Aztecs started the series in 1973 by winning 12 of the first 13 meetings, including an 87-68 win in the first matchup in Creighton Invite on Dec. 8, 1973. As the series progressed, Air Force won the next three in a row, its second longest win streak in the series. SDSU then picked up 22 of the next 31 games, from March 8, 1988 to Feb. 22, 2003. The Falcons then won four consecutive games, its longest streak of the series, before San Diego State locked up 12 of the next 15, including eighth straight from March 13, 2008 to Jan. 21, 2012, the longest such streak by either team in the series. In the last 16 games, the Aztecs have 12 wins, including a 73-60 win in the quarterfinal of last year's Mountain West Championship on March 5, 2020 and a 98-61 dismantling two nights ago.
- Senior forward Matt Mitchell, who is not expected to play in the series, has a 5-1 career record and has averaged 10.5 points and 2.8 rebounds and senior guard Jordan Schakel is 5-1 and averaging 11.5 points and 3.0 rebounds against the Falcons.
- All-time series meetings against Air Force can be found in the columns on page four and five.

Player R	lecord	GP	GS	MinAvg.	FG-A	Pct.	3FG-A	Pct.	FT-A	Pct.	OR	DR	TR	RPG	Ast.	T0	Blk.	Stl.	Pts.	PPG
Keith Dinwiddie Jr	r. 1-0	1	0	13-13.0	5-9	.556	3-6	.500	0-0	.000	1	0	1	1.0	2	0	0	0	13	13.0
Jordan Schakel	5-1	6	3	154-25.6	21-48	.438	14-34	.412	13-15	.867	4	14	18	3.0	3	1	0	5	69	11.5
Matt Mitchell	5-1	6	6	162-27.0	21-42	.500	13-24	.542	8-10	.800	2	15	17	2.8	11	15	4	6	63	10.5
Nathan Mensah	2-1	3	3	56-18.7	8-11	.727	0-0	.000	5-7	.714	7	10	17	5.7	0	3	1	1	21	7.0
Lamont Butler	1-0	1	1	26-26.0	2-6	.333	1-2	.500	2-2	1.000	2	2	4	4.0	5	6	0	3	7	7.0
Aguek Arop	4-1	5	0	54-10.8	11-14	.786	0-0	.000	7-10	.700	7	-1	8	1.6	0	3	3	5	29	5.8
Adam Seiko	4-1	5	0	73-14.6	9-13	.692	8-12	.667	0-5	.000	1	7	8	2.0	10	2	0	3	26	5.2
Joshua Tomaic	1-0	1	0	9-9.0	1-3	.333	0-0	.000	2-4	.500	3	2	5	5.0	1	1	0	0	4	4.0
Che Evans	1-0	1	0	9-9.0	1-1	1.000	1-1	1.000	0-0	.000	0	2	2	2.0	0	2	0	0	3	3.0
Cade Alger	1-0	1	0	3-3.0	1-1	1.000	0-0	.000	1-1	1.000	0	0	0	0.0	0	0	0	0	3	3.0
Terrell Gomez	1-0	1	1	27-27.0	1-8	.125	1-6	.167	0-0	.000	0	0	0	0.0	4	1	0	1	3	3.0
Trey Pulliam	3-0	3	0	57-19.0	3-10	.300	1-4	.250	0-0	.000	2	7	9	3.0	8	3	0	4	7	2.3
Keshad Johnson	2-0	2	0	24-12.0	3-6	.500	0-2	.000	0-4	.000	2	4	6	3.0	2	1	0	0	6	2.0
Jared Barnett	1-0	1	0	4-4.0	0-0	.000	0-0	.000	0-0	.000	0	0	0	0.0	1	1	0	1	0	0.0

LAST TIME VS. AIR FORCE

San Diego State 98, Air Force 61

Jan. 22, 2021 | Clune Arena | Colorado Springs, Colo. | Attn: 0

Colorado Springs, Colo. - Nearly six minutes into the first half, the San Diego State men's basketball team trailed 6-5 at Air Force, but then ignited the afterburners and went on a 47-10 run to end the half en route to a 98-61 victory over the Falcons on Friday night in Clune Arena.

The 37-point margin of victory was the largest ever for San Diego State in a Mountain West Conference road game, while the Aztecs handed the Falcons their largest home defeat in nearly nine years.

San Diego State used an efficient offense, shooting 54.5 percent from the field and making 13 three-point field goals and a high-pressure defensive effort, forcing Air Force into 27 turnovers (its most since 1999) to cruise to its widest margin of victory in the 84-game history of the series

Five Aztecs scored in double figures led by 18 points from Jordan Schakel. Aguek Arop and Adam Seiko each scored a career-high 14 points and Nathan Mensah and Keith Dinwiddie Jr, contributed 13 points each. For Dinwiddie Jr, his 13 points were also a career best.

The Aztecs forced 27 turnovers, including 15 steals, and converted them into 39 points and its bench outscored Air Force 57-to-26.

AJ Walker led the Falcons with 17 points and Ameka Akaya added 12.

The teams play the second game of a two-game series on Sunday with the tip scheduled for 8 p.m. MT.

BOUNCE BACK

After suffering its first two-game losing streak in a 48-game stretch, San Diego State took control early with a 22-0 run. The Aztecs have now gone 97 straight games without suffering a three-game losing streak.

GOOD ON THE ROAD

San Diego State is now 14-2 in its last 16 road games dating back to late in the 2018-19 campaign.

LAST TIME OUT

San Diego State 98, Air Force 61

Jan. 22, 2021 | Clune Arena | Colorado Springs, Colo. | Attn: 0

Colorado Springs, Colo. - Nearly six minutes into the first half, the San Diego State men's basketball team trailed 6-5 at Air Force, but then ignited the afterburners and went on a 47-10 run to end the half en route to a 98-61 victory over the Falcons on Friday night in Clune Arena.

The 37-point margin of victory was the largest ever for San Diego State in a Mountain West Conference road game, while the Aztecs handed the Falcons their largest home defeat in nearly nine years.

San Diego State used an efficient offense, shooting 54.5 percent from the field and making 13 three-point field goals and a high-pressure defensive effort, forcing Air Force into 27 turnovers (its most since 1999) to cruise to its widest margin of victory in the 84-game history of the series

Five Aztecs scored in double figures led by 18 points from Jordan Schakel. Aguek Arop and Adam Seiko each scored a career-high 14 points and Nathan Mensah and Keith Dinwiddie Jr, contributed 13 points each. For Dinwiddie Jr, his 13 points were also a career best.

The Aztecs forced 27 turnovers, including 15 steals, and converted them into 39 points and its bench outscored Air Force 57-to-26.

AJ Walker led the Falcons with 17 points and Ameka Akaya added 12.

The teams play the second game of a two-game series on Sunday with the tip scheduled for 8 p.m. MT.

ROLINCE RACK

After suffering its first two-game losing streak in a 48-game stretch, San Diego State took control early with a 22-0 run. The Aztecs have now gone 97 straight games without suffering a three-game losing streak.

GOOD ON THE ROAD

San Diego State is now 14-2 in its last 16 road games dating back to late in the 2018-19 campaign.

HOME COURT ADVANTAGE

San Diego State has advanced to the NCAA tournament seven of the last 10 seasons in which a national championship has been crowned, and has an NIT national semifinalist appearance as well during that span. One reason for the success is that Viejas Arena is a very tough place for opponents. Since the start of the 2009-10 campaign, and entering this season, San Diego State has the 11th-highest winning percentage in the country, amassing a 162-22 home record, winning 88.0 percent of its home games during that span.

With the 2020-21 season underway here are a few of the categories to keep an eye on.

- In its last 191 home games, San Diego State has compiled a 167-24 mark, including a 80-10 record against non-conference competition at Vieias Arena.
- Since the start of the 2012-13 campaign, the Aztecs are 120-19 at home, including a 55-9 record in non-conference home contests during
 that stretch (44-7 against non-top 25 non-conference foes).
- The Aztecs are 51-10 in their last 61 non-conference home games.

MORE HOME COOKING

- San Diego State is 28-4 in its last 32 home games dating back to Jan. 1, 2019.
- The Aztecs are 25-3 in its 28 Mountain West Conference home games since Jan. 24, 2018.
- SDSU is 16-6 in conference home openers since joining the Mountain West prior of the 1999-2000 season.
- San Diego State ended the 2019-20 season 14-1 at home, with an average scoring margin of +16.0. Of the 15 home games, 12 were
 decided by at least nine points. In SDSU's first five home games this season, its margin of victory has been 20.3 points.
- Last season's 13-game home court win streak, snapped on Feb. 22, 2020, was tied for the eighth-longest in school history and longest since
 the school-record 29-game win streak from Nov. 20, 2013 and ended Feb. 28, 2015.
- San Diego State has never had an undefeated home season as a Division I program. The last time the Aztecs made it through the home
 portion of the schedule unscathed was 1966-67. That season, San Diego State went 16-0 at home en route to a 24-5 record. In the Division
 I era, SDSU has ended the home portion of its schedule with a single loss on seven occasions (1977-78, 2009-10, 2010-11, 2012-13,
 2013-14, 2014-15 and 2019-20).

SCHAKEL NAMED MOUNTAIN WEST PLAYER OF THE WEEK

San Diego State men's basketball player Jordan Schakel has been named the Mountain West Conference's Player of the Week for the week ending on Dec. 13.

Schakel scored 25 points, grabbed six rebounds and had two steals in the Aztecs' lone game of the week, an 80-68 victory over No. 23/23 Arizona State at Desert Financial Arena in Tempe, Ariz. With the victory San Diego State improves its record to 5-0 this year and 35-2 since the start of the 2019-20 season.

The Torrance, Calif., native was 9-of-15 from the floor (.600), including 5-of-9 from beyond the three-point line (.556) and knocked down both his free throw attempts.

His 25 points were a game and career-high for the 6-6 guard, and his five threes equaled his career best.

Schakel drew an offensive foul on preseason All-American guard Remy Martin in then games second possession, and then started his offensive barrage.

In just over two minutes, from 18:08-to-15:57 in the first half, he grabbed an offensive rebound and turned it into his first three pointer and then did it again 30 seconds later for his second trey. He had a steal and knocked down a pair of free throws to stake the Aztecs to an early 12-2 lead. Arizona State battled back to take a 32-31 lead, but with 1:22 to go before halftime, Schakel grabbed a defensive board, went coast-to-coast, and scored on a layup to put the Aztecs back in front, a lead which it took into the intermission.

Coming out of the locker room, the teams played a back and forth game for the first five minutes of the second half. At the 15 minute mark, the Sun Devils led 43-42, but then Schakel erupted.

In the next 3:40 he knocked down three treys and a jumper in the paint to help turn a one-point deficit into a 12-point lead, 57-45 with 11:20 to go. From the there, Arizona State was never able to cut the Aztecs lead to single digits. Schakel scored two more buckets down the stretch, including the team final two points, in the 12 point victory.

This is the first Mountain West weekly award of Schakel's career and the second for an Aztec, in the three weeks of the season.

SDSU AS A	NATIO	NALLY	RANKED	TEAM	(contin	ued)
2014-15 season -	7 weeks I	lighest Ro	ınk: 13			
Oct. 31, 2014	16	560	17	0-0	PS	17
Nov. 17, 2014	16	564	16	1-0		18
Nov. 24, 2014	15	736	15	3-0		19
Dec. 1, 2014	13	784	14	5-1		20
Dec. 8, 2014	18	390	16	6-2		21
Dec. 15, 2014	19	424	17	7-2		22
Feb. 23, 2015	24	117	22	22-6		1
2019-20 season -	15 weeks	Highest F	Rank: 4 Fina	l Rank: 6		
Dec. 9, 2019	25	197	24	10-0		1
Dec. 16, 2019	20	431	20	10-0		2
Dec. 23, 2019	15	763	14	12-0		3
Dec. 30, 2019	13	780	12	13-0		4
Jan. 6, 2020	7	1,130	7	15-0		5
Jan. 13, 2020	7	1,266	6	17-0		6
Jan. 20, 2020	4	1,422	4	19-0		7
Jan. 27, 2020	4	1,408	4	21-0		8
Feb. 3, 2020	4	1,447	4	23-0		9
Feb. 10, 2020	4	1,422	4	24-0		10
Feb. 17, 2020	4	1,404	4	26-0		11
Feb. 24, 2020	5	1,287	5	26-1		12
March 2, 2020	5	1,375	5	28-1		13
March 9, 2020	6	1,261	6	30-2		14
March 18, 2020	6	1,279	6	30-2	F	15
2020-21 season -	3 weeks I	lighest Ro	ınk: 18			
Dec. 7, 2020	24	123		4-0		1
Dec. 14, 2020	18	455	20	5-0		2
Dec. 28, 2020			23	6-1		1

MATT MITCHELL...DID YOU KNOW?

With 22 points against New Mexico on Feb. 11, 2020, senior **Matt Mitchell** became the 34th player in Aztec men's basketball to reach the 1.000-point career plateau.

BUT....DID YOU KNOW?

Mitchell enters the 2020-21 season on the precipice of even more rarefied Aztecs territory. He is on the verge of becoming just the third player in the 99-year history of the program to amass 1,000 points, 500 rebounds, 200 assists and 100 steals in his Aztec career.

Having already surpassed 1,000 points last season and 100 career steals at Arizona State (12/10/20), Mitchell needs 16 rebounds and 4 assists to reach each of the target numbers.

When he does, he will join Trey Kell (2015-18) and Winston Shepard (2013-16) as the only Aztecs to ever post those numbers wearing an SDSU uniform.

ELITE LEADERS

In his first three-plus seasons, head coach Brian Dutcher has led the Aztecs to 83 wins, the most by any SDSU coach in the now 100th season of basketball on The Mesa.

Since the start of the 2017-18 season only two first-time head coaches who were hired that year, have amassed at least 82 victories (through games of Jan. 22):

- 1. Brian Dutcher, San Diego State (83)
- 2. Bob Richey, Furman (82)

AZTECS IN THE TOP-100 NATIONALLY IN 2020-21

TEAM RANKINGS

Scoring Defense (No. 13)	60.7/g
Steals (No. 23)	
Turnover Margin (No. 32)	
Three-Point Field Goals (No. 38)	124
Steals per Game (No. 40)	
Turnovers Forced (No. 48)	
Three-Point Field Goal Percentage (No. 54)	
Three-Point Field Goals per Game (No. 56)	
Field Goal Percentage Defense (No. 59)	
Scoring Margin (No. 61)	
Three-Point Field Goal Attempts (No. 63)	334
W/L Percentage (No. 68)	
Turnovers per Game (No. 84)	
Assists (No. 87)	196
Free Throw Attempts (No. 94)	
Free Throws Made (No. 94)	185
, , ,	

PLAYER RANKINGS

Nathan Mensah (Forward)

Blocked Shots (No. 29)	25
Blocked Shots per Game (No. 50)	
Rebounds (No. 79)	
Matt Mitchell (Forward)	
Free Throws (No. 21)	65
Free Throw Attempts (No. 34)	80
Trey Pulliam (Guard)	
Assist-to-Turnover Ratio (No. 42)	2.71:1
Jordan Schakel (Guard)	
Three-Point Field Goals (No. 40)	37
Three-Point Field Goal Percentage (No. 47)	420
Three-Point Field Goal Attempts (No. 68)	88
Three Point Field Goals per Game (No. 78)	

AP APPEARANCES (since 2010-11)

California schools ranked by total number of appearances.

Rk.	Team	No.
1.	San Diego State	83
2.	UCLA	45
3.	Saint Mary's	39
4.	USC	12
5.	California	11

MOUNTAIN WEST PLAYER OF THE WEEK

Nov. 30	Matt Mitchell, Sr., F, San Diego State
Dec. 7	Kenny Foster, So., G, Wyoming
Dec. 14	Jordan Schakel, Sr., G, San Diego State
Dec. 21	Desmond Cambridge, Jr., G, Nevada
	Derrick Alston Jr., Sr., G, Boise State
Jan. 5	David Roddy, So., F, Colorado State
Jan. 11	Isaiah Stevens, So. G, Colorado State
Jan. 18	Neemias Queta, Jr., F, Utah State

30-WIN SEASONS IN CALIFORNIA (since 2010-11)

California schools that have compiled 30 win seasons since the start of the 2010-11 campaign.

San Diego State (3)

34-3 (2010-11) 31-5 (2013-14) 30-2 (2019-20)

Saint Mary's (1)

30-6 (2017-18)

UCLA (1)

31-5 (2016-17

AZTECS DEBUT AT NO. 24 IN AP POLL

Running its record to 4-0 after victories over No. 22 UCLA and UC Irvine, picked to win the Pac-12 and Big West Conferences in preseason polls, respectively, and a thrilling come from behind win against Pepperdine, San Diego State men's basketball made its 2020-21 debut in the Associated Press Top 25 Poll, coming in at No. 24. The Aztecs garnered 123 points and is the only Mountain West team in this week's poll.

Monday's initial appearances in AP poll, on Dec. 7, is two days earlier than last year's team, which went on to reach No. 4 for a program-record five weeks before finishing the season at No. 6. In addition, this appearance, after the second week of competition, is the earliest week San Diego State has appeared in the poll in a year in which it was not ranked in the preseason. In 2013-14, SDSU made its debut in the poll in the fourth week of competition (No. 24 on Dec. 2, 2013) and last year's team was initially ranked in the sixth week (No. 25 on Dec. 9, 2019).

San Diego State spent 15 weeks in the AP poll last year, the third most in a season for the program, trailing only the 2010-11 team, which was ranked for 19 weeks, and the 2013-14 team, which appeared in the poll for 16 weeks.

San Diego State appears in the poll for the 82nd time since the start of the 2010-11 season, easily outdistancing all other California schools in weeks being ranked in that time frame. UCLA has appeared in the poll for 45 weeks, Saint Mary's 39 weeks, USC 12, and California 11, since the start of the 2010-11 season.

MITCHELL NAMED MOUNTAIN WEST PLAYER OF THE WEEK

Senior forward Matt Mitchell was named the Mountain West Conference's Player of the Week for the week ending on Nov. 29. In sweeping both games last week, 73-58 over No. 22 UCLA and 77-58 versus UC Irvine, Mitchell averaged 13.0 points, 3.0 rebounds, 2.0 assists and 2.0 steals to help improve the Aztecs record to 2-0 this year and 32-2 in its last 34 games.

Against UCLA, he was one of the team leaders with 15 points. He knocked down three triples, and added two rebounds, two assists and two steals. It was the 44th time in his career he made multiple three pointers in a game, and the 15th time since the start of last season (33 games at the time). The game was the 100th of Mitchell's Aztec career, and he became the 33rd player in program history to reach the milestone.

Versus UC Irvine, the Riverside, Calif., native, finished with 11 points, four rebounds, two assists and two steals. He scored six points in the first half, with four coming in the final two minutes of the period as the Aztecs pried open a nine-point advantage at halftime en route to a 77-58 victory.

For the week, Mitchell shot .391 from the floor (9-of-23), .364 from distance (4-of-11) and knocked down 4-of-5 from the line. After two games, he leads the Aztecs in scoring, steals (4), is second in assists (4) and fourth in rebounds (6).

This is the first Mountain West weekly award of the season, the first for an Aztec this season, and the first of Mitchell's career.

FLYNN TAKEN BY RAPTORS AT NO. 29 IN NBA DRAFT

- Former San Diego State guard Malachi Flynn, was selected by the Toronto Raptors in the first round (29th selection) of the 2020 NBA Draft.
- Flynn is the second Aztec selected in the first round (Kawhi Leonard, San Antonio Spurs, 2011) since Head Coach Brian Dutcher came
 to San Diego State prior to the 1999-2000 season, and he is the third Aztecs overall to be selected in the first round (Michael Cage, Los
 Angeles Clippers, 1984).
- During his single season on The Mesa, Flynn led SDSU in points (564), points per game (17.6), field goals (184), field goal attempts (417),
 three-point field goals (76), three-point field goal attempts (204), free throws (120), free throw attempts (140), assists (163), assists per
 game (5.1) and steals (56), steals per game (1.8), assist-to-turnover ratio (2.86:1), minutes (1,072) and minutes per game (33.5). In
 addition, he was third on the team in rebounds (143) and rebounds per game (4.5).
- Following the 2019-20 campaign, Flynn became the most decorated Aziec in a single season. He was named a consensus second-team All-American after being recognized by The Associated Press, National Association of Basketball Coaches (NABC), United States Basketball Writers of America (USBWA) and The Sporting News. With that honor, he joined SDSU Hall of Famers Michael Cage and Kawhi Leonard as the third consensus All-American in program history. In addition, he garnered second-team All-American honors from CBS Sports, NBC Sports and The Athletic and first-team distinction from Sports Illustrated and STADIUM. He was the Most Valuable Player of both the Continental Tires Las Vegas Invitational and Basketball Hall of Fame Classic, an NABC first-team All-District 17 and USBWA All-District IX performer.
- Flynn was second Aztec to be named to the John R. Wooden Award All-American Team as well as a finalist for the Bob Cousy Point Guard of the Year, Naismith National Player of the Year, and Lute Olson National Player of the Year Awards. He was first-team All-Mountain West in both the coaches and media polls. He earned the Mountain West Defensive Player of the Year, inclusion on the Mountain West All-Defensive Team in the coaches poll, and inclusion on the Mountain West All-Tournament Team. In the media poll he was Mountain West Newcomer of the Year in addition to twice garnering Mountain West Player of the Week honors and he capped his junior year being named the Mountain West Male Athlete of the Year.

MORE ABOUT THE 2019-20 CHAMPIONS

- San Diego State won the 2019-20 Mountain West Conference regular-season title by a record five games (the previous record was three
 games). The Aztecs five-game margin was the largest by any team in any conference last season.
- San Diego State clinched the outright regular-season title on Feb. 11, 2020. The Aztecs were the first team in the nation to clinch its
 regular-season title last season and became the first team in the nation to clinch its outright regular-season title with four games remaining
 since Steph Curry's Davidson team in 2007-08.
- San Diego State became the fourth team this century to clinch a regular season outright championship with four games to play.

leam	year	Conterence	Gms. Kemaining when Clinched	rinai Kecora	NCAA Kesuit
San Diego State	2019-20	Mountain West	4	30-2	N/A
Davidson	2007-08	Southern	4	29-7	Elite Eight
Stanford	2003-04	Pac-10	4	30-2	Second Round
Cincinnati	1999-00	Conference USA	4	29-4	Second Round

San Diego State finished league play with the best Mountain West Conference record in league history.

Rk	. Team	Season	MW Record	Pct.	Top Scorers
1.	San Diego State	2019-20	17-1	.944	Malachi Flynn (17.6), Matt Mitchell (12.2),
	-				Yanni Wetzell (11.5)
2.	Utah	2004-05	13-1	.929	Andrew Bogut (20.4), Marc Jackson (10.7)
3.	San Diego State	2015-16	16-2	.889	Trey Kell (12.6), Jeremy Hemsley (12.0),
					W. Shepard (11.3)
	San Diego State	2013-14	16-2	.889	Xavier Thames (17.6), Winston Shepard (11.6)

San Diego State's 15-0 conference record was the best start for a Mountain West team in the history of the league.

2020-21 SAN DIEGO STATE ALPHABETICAL ROSTER

Most Recent Division I Seaso	on
-------------------------------------	----

No.	Name	Pos.	Ht.	Wt.	Yr.	Exp.	PPG	RPG	APG	Hometown (High School/Previous School)
14	Cade Alger	F	6-9	190	RFr.	ŤR				Ripon, Calif. (Ripon Christian High/Seattle U)
33	Aguek Arop	F	6-6	220	Jr.	2L	3.0	2.2	0.3	Omaha, Neb. (Omaha South High)
21	Jared Barnett	G	6-1	145	So.	1L	0.3	0.0	0.2	Los Angeles, Calif. (Westchester High)
42	Triston Broughton	G	6-4	190	Fr.	HS				Ladera Ranch, Calif. (Tesoro High)
24	Tyler Broughton	G	6-4	190	Fr.	HS				Ladera Ranch, Calif. (Tesoro High)
5	Lamont Butler	G	6-2	200	Fr.	HS				Moreno Valley, Calif. (Riverside Poly High)
10	Keith Dinwiddie Jr	r. G	6-0	185	Fr.	HS				Los Angeles, Calif. (Fairfax Senior High)
12	Che Evans	F	6-5	210	Fr.	HS				Philadelphia, Pa. (Neumann-Goretti High
3	Terrell Gomez^	G	5-8	165	Sr.	TR	19.8	2.3	2.3	Los Angeles, Calif. (Middlebrooks Academy/CSUN)
0	Keshad Johnson	F	6-7	210	So.	1L	1.9	1.7	0.2	Oakland, Calif. (San Leandro High)
31	Nathan Mensah	F	6-10	230	Jr.	2L	6.4	6.4	0.3	Labadi, Accra, Ghana (Findlay Prep (Nev.))
11_	Matt Mitchell	F	6-6	235	Sr.	3L	12.2	4.8	1.7	Riverside, Calif. (Roosevelt High)
32	Derek Morhar	G	6-5	165	Fr.	HS				Calabasas, Calif. (Calabasas High)
4	Trey Pulliam	G	6-3	180	Sr.	1L	3.3	1.9	1.9	Bryan, Texas (Consolidated High/Navarro College)
20	Jordan Schakel	G	6-6	200	Sr.	3L	10.0	3.4	0.6	Torrance, Calif. (Bishop Montgomery High)
2	Adam Seiko	G	6-3	210	Jr.	2L	2.9	1.0	0.6	Boston, Mass. (Sierra Canyon High (Calif.))
23	Joshua Tomiać	F	6-9	230	Sr.	TR	1.1	0.5	0.0	Lanzarote, Spain (Canarias Academy/University of Maryland)

^{^ -} Stats from the final full season of competition at previous Division I institution

2020-21 SAN DIEGO STATE NUMERICAL ROSTER

Most Recent Division I :	Seaso	n
--------------------------	-------	---

	MOST RECEIL DIAISION I SERSON											
No.	Name	Pos.	Ht.	Wt.	Yr.	Exp.	PPG	RPG	APG	Hometown (High School/Previous School)		
0	Keshad Johnson	F	6-7	210	So.	iL	1.9	1.7	0.2	Oakland, Calif. (San Leandro HS)		
2	Adam Seiko	G	6-3	210	Jr.	2L	2.9	1.0	0.6	Boston, Mass. (Sierra Canyon High (Calif.))		
3	Terrell Gomez^	G	5-8	165	Sr.	TR	19.8	2.3	2.3	Los Angeles, Calif. (Middlebrooks Academy/CSUN)		
4	Trey Pulliam	G	6-3	180	Sr.	1L	3.3	1.9	1.9	Byron, Texas (Consolidated High/Navarro College)		
5	Lamont Butler	G	6-2	200	Fr.	HS				Moreno Valley, Calif. (Riverside Poly High)		
10	Keith Dinwiddie Jr	. G	6-0	185	Fr.	HS				Los Angeles, Calif. (Fairfax Senior High)		
11	Matt Mitchell	F	6-6	235	Sr.	3L	12.2	4.8	1.7	Riverside, Calif. (Roosevelt High)		
12	Che Evans	F	6-5	210	Fr.	HS				Philadelphia, Pa. (Neumann-Goretti High)		
14	Cade Alger	F	6-9	190	RFr.	TR				Ripon, Calif. (Ripon Christian High/Seattle U)		
20	Jordan Schakel	G	6-6	200	Sr.	3L	10.0	3.4	0.6	Torrance, Calif. (Bishop Montgomery High)		
21	Jared Barnett	G	6-1	145	So.	1L	0.3	0.0	0.2	Los Angeles, Calif. (Westchester High)		
23	Joshua Tomiać	F	6-9	230	Sr.	TR	1.1	0.5	0.0	Lanzarote, Canary Islands, Spain (Canarias Academy/Maryland)		
24	Tyler Broughton	G	6-4	190	Fr.	HS				Ladera Ranch, Calif. (Tesoro High)		
31	Nathan Mensah	F	6-10	230	Jr.	2L	6.4	6.4	0.3	Labadi, Accra, Ghana (Findlay Prep (Nev.))		
32	Derek Morhar	G	6-5	165	Fr.	HS				Calabasas, Calif. (Calabasas High)		
33	Aguek Arop	F	6-6	220	Jr.	2L	3.0	2.2	0.3	Omaha, Neb. (Omaha South High)		
42	Triston Broughton	G	6-4	190	Fr.	HS				Ladera Ranch, Calif. (Tesoro High)		

^{^ -} Stats from the final full season of competition at previous Division I institution

Head Coach: Assistant Coaches:

Assistant to the Head Coach: Assistant A.D. - Director of Operations: Director of Player Development: Brian Dutcher (Minnesota, 1982), Fourth Season (22nd Season Overall at SDSU)

David Velasquez (San Diego State, 2007), Eighth Season (19th Season Overall at SDSU)

Chris Acker (Chaminade, 2004), Second Season (Second Season Overall at SDSU)

Jay Morris (Cal State Dominguez Hills, 2010), Third Season (Third Season Overall at SDSU)

Mark Fisher (Michigan, 2001), Eighth Season (19th Season Overall at SDSU)

Matt Soria (San Diego State, 2002), 14th Season (21st Season Overall at SDSU)

JD Pollock (Kennesaw State, 2009), Fourth Season (Fourth Season Overall at SDSU)

PRONOUNCIATIONS

Keith **Dinwiddie** Keshad Johnson **Trey Pulliam** Joshua **Tomaić** Cade Alger AL-jer (like Alger Hiss) DIN-wid-ee KEY-shawd tray pull-EE-um toe-MY-itch Nathan Mensah Jordan Schakel Aguek Arop Che Evans uh-GWUK uh-ROPE shay MEN-suh SHACK-ull

Triston & Tyler **Broughton Terrell** Gomez Derek **Morhar** Adam **Seiko** BROUGHT-in TUH-rel MORE-har SAY-ko

SDSU BROADCAST ROSTER

San Diego State at Air Force | Clune Arena | Colorado Springs, Colo. | Jan. 24, 2021



0 **Keshad Johnson**

Forward 6-7, 210, Sophomore - 1L Oakland, Calif. San Leandro High

PPG: **3.5** RPG: **3.1** APG: **0.8** FG%: 46.2 3FG: 30.0 FT%: 40.0



Adam Seiko

Guard 6-3. 210. Junior - 2L Boston, Mass. Sierra Canyon High (Calif.)

PPG: 4.4 RPG: 2.2 APG: 1.6 FG%: 37.3 3FG%: 37.2 FT%: 66.7



3 Terrell Gomez

Guard 5-8. 165. Senior - TR Los Angeles, Calif. Middlebrooks Academy/CSUN

PPG: **7.9** RPG: **1.3** APG: **2.5** FG%: 38.2 3FG%: 40.9 FT%: 100



Trey Pulliam

Guard 6-3, 180, Senior - 1L Bryan, Texas Consolidated High/Navarro College PPG: 5.5 RPG: 3.1 APG: 3.3 FG%: **35.3** 3FG%: **26.1** FT%: **64.7**



5 Lamont Butler

Guard 6-2, 200, Freshman - HS Moreno Valley, Calif. Riverside Poly High

PPG: 3.0 RPG: 1.0 APG: 0.9 FG%: **47.1** 3FG%: **33.3** FT%: **87.5**



10 Keith Dinwiddie Jr.

6-0, 185, Freshman - HS Los Angeles, Calif. Fairfax Senior High

PPG: 7.8 RPG: 0.5 APG: 0.5 FG%: **50.0** 3FG%: **52.9** FT%: **00.0**



11 Matt Mitchell

Forward 6-6, 235, Senior - 3L Riverside, Calif. Roosevelt High

PPG: 15.3 RPG: 4.9 APG: 1.9 FG%: 44.3 3FG%: 37.8 FT%: 81.3



12 Che Evans

Forward 6-5, 210, Freshman - HS Philadelphia, Pa. Neumann-Goretti High

PPG: 1.3 RPG: 0.8 APG: 0.3 FG%: 40.0 3FG%: 33.3 FT%: 00.0



14 Cade Alaer

Forward 6-9, 190, Redshirt Freshman - TR Ripon, Calif. Ripon Christian High/Seattle U

PPG: 1.0 RPG: 0.0 APG: 0.0 FG%: 100 3FG%: 00.0 FT%: 100



20 Jordan Schakel

Forward 6-6, 200, Senior - 3L Torrance, Calif. Bishop Montgomery High

PPG: 13.1 RPG: 3.9 APG: 1.0 FG%: 44.1 3FG%: 42.0 FT%: 89.7



21

Jared Barnett

Guard 6-1, 145, Sophomore - SQ Los Angeles, Calif. Westchester High

PPG: 0.0 RPG: 0.3 APG: 0.7 FG%: 00.0 3FG%: 00.0 FT%: 00.0



23

Joshua Tomaić

Forward 6-9, 230, Senior - TR Lanzarote, Canary Islands, Spain Canarias Academy/Maryland

PPG: 4.1 RPG: 3.1 APG: 0.7 FG%: 44.2 3FG%: 20.0 FT%: 61.5



24 Tyler Broughton

Guard 6-4, 190, Freshman - HS Ladera Ranch, Calif. Tesoro High

PPG: 0.0 RPG: 0.0 APG: 0.0 FG%: **00.0** 3FG%: **00.0** FT%: **00.0**



31 Nathan Mensah

Forward 6-10, 230, Junior - 2L Labadi, Accra, Ghana Findley Prep (Nev.)

PPG: 10.4 RPG: 7.3 APG: 0.7 FG%: 60.9 3FG%: 00.0 FT%: 60.7



32

Derek Morhar

Guard 6-5. 165. Freshman - HS Calabasas, Calif. Calabasas High

PPG: **0.0** RPG: **0.0** APG: **0.0** FG%: 00.0 3FG%: 00.0 FT%: 00.0



33 Aguek Arop

Forward 6-6, 220, Junior - 2L Omaha, Neb. Omaha South High

PPG: 4.9 RPG: 2.5 APG: 0.9 FG%: 44.2 3FG%: 16.7 FT%: 50.0



42 Triston Broughton

Guard 6-4, 190, Freshman - HS Ladera Ranch, Calif. Tesoro High

PPG: 0.0 RPG: 0.0 APG: 0.0 FG%: 00.0 3FG%: 00.0 FT%: 00.0



Head Coach

Brian Dutcher

4th season (83-30, 43-17 MW) 2019-20 Honors USA Today National Coach of the Year NABC Divison I District 17 Coach of the Year USBWA District IX Coach of the Year MW Coach of the Year (coaches & media) Naismith Coach of the Year Finalist



BRIAN DUTCHER

Head Coach
Fourth Season ● 22nd Season Overall at SDSU ● Minnesota, 1982

Brian Dutcher enters his fourth season as San Diego State head coach after three years in which he led the Aztecs to three Mountain West title games, its conference-record 11th and 12th Mountain West crowns and back to the NCAA tournament for the first time since 2015. He is the only coach in the 99-year history of San Diego State men's basketball to win at least 20 games in each of his first three seasons at the helm of the program, and over the summer signed a contract extension which will keep him on The Mesa through the 2025-26 season.

In 2019-20 his squad ripped off a program-record 26 straight wins to open the season and peaked, for eight weeks, at a No. 4 ranking in both the Associated Press and USA Today Coaches top-25 polls, before finishing the regular season at No. 6. The Aztecs went 30-2 on the year, including 17-1 in Mountain West play and Dutcher earned USA Today National Coach of the Year, Mountain West Coach of the Year (in both the coaches and media polls), National Association of Basketball Coaches (NABC) Division I District 17 Coach of the Year and United States Basketball Writers Association (USBWA) District IX Coach of the Year. In addition, he was one of five finalists for the 2020 Werner Ladder Naismith Men's College Coach of the Year Award.

In program history, his team's 30 wins in 2019-20 are the third most in a season and its two defeats are the fewest. SDSU's 17 wins in conference play are the most in program history, and its one loss is the fewest in the Aztecs' Division I era and equals the fewest since 1926-27, when it moved from junior college competition to the National Association of Intercollegiate Athletics (NAIA). San Diego State opened the 2019-20 league slate with a 15-game winning streak which set a new Mountain West record.

Led by junior guard and consensus All-American Malachi Flynn, the team won the Continental Tires Las Vegas Invitational with a blow out victory over Creighton and a 16-point comeback win against lowa in the championship game. A month later, the Aztecs handed Utah a 28-point drubbing in the Basketball Hall of Fame Classic three days after the Utes defeated then No. 6 Kentucky.

In addition to Flynn, forwards Matt Mitchell and Yanni Wetzell and guard KJ Feagin, were recognized by the MW in its postseason awards as well as numerous national outlets.

With the expected return for the postseason of forward Nathan Mensah, who had been sidelined for the final 19 games of the year, San Diego State was poised for a deep run in the NCAA Tournament. The Aztecs were projected to be either a No. 1 or No. 2 seed and some felt were a Final Four team, but the coronavirus pandemic put an end to the postseason and fans were left to wonder what could have been.

In 2017-18, his inaugural season as Aztecs head coach, Dutcher was the only Division I head coach to guide his team to the NCAA Tournament after going 22-10 in the regular season, including winning the 2018 Mountain West Tournament championship.

Dutcher, who took the helm of the program following Steve Fisher's retirement announcement on April 11, 2017, was on The Mesa for all 18 of Fisher's seasons. He held the title of associate head coach/head coach in waiting for the six years prior to his ascension to the top job and is the 15th head coach in the program's history.

Over the course of his 21 years at San Diego State, Dutcher has helped the Aztecs reach the postseason 14 times, including nine trips to the NCAA tournament, win a conference-best 12 Mountain West titles and record 15 seasons of at least 20 victories.

Since 2008-09, Dutcher and SDSU twice advanced to the NCAA Sweet 16 (2011, 2014) and NIT semifinal round (2009, 2016), won at least 25 games eight times and captured nine MW championships (six regular season, three tournament).

Dutcher arrived at San Diego State shortly after Fisher was hired on March 26, 1999. In his first year in "America's Finest City," the Aztecs won only five games, but improved upon their win total from the season before. After that, San Diego State posted a 14-14 record in 2000-01, before winning the 2002 MW Championship, earning an NCAA tournament bid, and finishing with a 21-12 record. The 2002-03 campaign saw SDSU receive an NIT invitation, which culminated in the program's first Division I postseason victory.

After helping attract the program's first McDonald's All-American to the 2002-03 squad, Dutcher assisted in securing the signatures of future starters and all-league performers Brandon Heath and Marcus Slaughter. The duo started their first two seasons on The Mesa, leading to the 2005-06 campaign that produced the school's first MW regular-season and tournament title sweep.

The Aztecs advanced to the NCAA tournament and ultimately won a then-school-record 24 games. That appearance led to a string of 10 consecutive postseason berths.

From the 2006-07 campaign through 2008-09, San Diego State registered 20 or more wins and went to three straight NITs. In 2009, the Aztecs advanced to the NIT semifinals and broke the previous school record with 26 victories. That run to the 2009 NIT semifinals was a springboard to the most successful run in SDSU basketball history. Led by future NBA first-round draft pick and two-time NBA champion Kawhi Leonard, the 2009-10 Aztecs won the MW Championship, advanced to the NCAA tournament and fell four points shy of moving on to the second round before finishing with a 25-9 record.

The NCAA experience from the 2009-10 squad proved fruitful in 2010-11, when it returned all five starters, including Leonard, and freshman Jamaal Franklin, who would turn out to be a future MW Player of the Year and NBA draft selection. With Dutcher on staff, SDSU won its first 20 games of the year, shared the MW regular-season title, and captured the MW tournament crown. The Aztecs moved on to the NCAA tournament as a No. 2 seed and won the program's first Division I NCAA tournament game. San Diego State, which was ranked as high as No. 4 and received first-place votes at one point in the season, advanced to the Sweet 16 and fell to the eventual national champion, finishing with a school-record 34 wins, a mark that still stands today. The Aztecs' also found themselves in the final top-25 polls, ranking sixth in the AP and 11th in the USA Today Coaches Poll. Five months after SDSU's record-setting 2010-11 campaign, the University elevated Dutcher to associate head coach/head coach in waiting.

In his first season with his new title, Dutcher and the Aztecs advanced to the 2012 NCAA tournament as an

at-large team and recorded 26 wins. The next season, San Diego State was again an at-large selection to the NCAA tournament, moved on to the round of 32 for the second time in three years and finished with 23 victories.

Another NCAA Sweet 16 run was in the cards in Dutcher's third season as the head coach in waiting. The Aztecs opened the campaign by winning 21 of their first 22 games, including 20 in a row at one point, and were led by seniors Xavier Thames, who would become an NBA draft pick, and Josh Davis. SDSU won the program's second outright Mountain West regular-season title and later swept through two games in Spokane, Washington, to secure its second Sweet 16 appearance in four seasons. San Diego State compiled 31 wins and finished the season ranked 13th in the AP and 12th in the Coaches after rising to as high as fifth nationally in both polls.

The 2014-15 campaign saw the Aztecs spend their fifth straight season in the top 25. In the process of winning 27 games, San Diego State grabbed its second straight MW regular-season crown and earned an at-large invitation to the NCAA tournament where they defeated St. John's in the round of 64. One season later, the Aztecs found themselves in the NIT after winning the MW by three games with a 16-2 record. Nevertheless, San Diego State won three games and qualified for the NIT national semifinals, eventually logging 28 victories.

SDSU completed the 2016-17 slate with a 19-14 record despite experiencing a rash of injuries. The 2016 Hawaiian Airlines Diamond Head Classic champions entered 2017-18 as one of 12 teams to have won at least 19 games in 12 consecutive seasons, which was a sign of things to come in Dutcher's first year.

Dutcher's first roster as head coach featured a pair of seniors that had won multiple Mountain West titles and owned NCAA tournament experience in Trey Kell and Malik Pope.

Prior to coming to SDSU, Dutcher spent 10 seasons on Steve Fisher's bench at Michigan, where the program reached the postseason each year and participated in the NCAA Tournament eight times, including three trips to the Final Four and the championship game including a national championship in 1989.

Brian Dutcher Year-By-Year (Division I Only)

		Ove	rall	Confe	erence	
Year	School (Position)	W-L	Pct.	W-L	Pct.	Postseason; Championships
1988-89	Michigan (AC)	30-7	.811	12-6	.667	NCAA Champions
1989-90	Michigan (AC)	23-8	.742	12-6	.667	NCAA 2nd Round
1990-91	Michigan (AC)	14-15	.483	7-11	.389	NIT 1st Round
1991-92	Michigan (AC)	25-9	.735	11-7	.611	NCAA Runner-Up
1992-93	0		.861	15-3	.833	NCAA Runner-Up
1993-94	Michigan (AC)	24-8	.750	13-5	.722	NCAA Regional Finalist
1994-95	Michigan (AC)	17-14	.548	11-7	.611	NCAA 1st Round
1995-96	Michigan (AC)	20-12	.625	10-8	.556	NCAA 1st Round
1996-97	Michigan (AC)	24-11	.686	9-9	.500	NIT Champions
1997-98	Michigan (AC)	<u> 25-9</u>	.735	11-5	.688	NCAA 2nd Round; Big 10 Tournament
10 Seasons at UM		233-98	.704	111-67	.624	8 NCAAs, 10 Postseason Appearances
		Ove	rall	Confe	erence	
V	C-l1 /D:4:1	1A/ I	D.4	1A/ I	D.4	D4

TO Sensons (II UM	233-70	./ 04	111-07	.024	o NCAAS, TO FUSISEUSUII APPEULUITES
		Ove	rall	Confe	rence	
Year	School (Position)	W-L	Pct.	W-L	Pct.	Postseason; Championships
1999-00	SDSU (Asst. HC)	5-23	.179	0-14	.000	
2000-01	SDSU (Asst. HC)	14-14	.500	4-10	.286	
2001-02	SDSU (Asst. HC)	21-12	.636	7-7	.500	NCAA 1st round; MW Tournament
2002-03	SDSU (Asst. HC)	16-14	.533	6-8	.429	NIT second round
2003-04	SDSU (Asst. HC)	14-16	.467	5-9	.357	
2004-05	SDSU (Asst. HC)	11-18	.379	4-10	.286	
2005-06	SDSU (Asst. HC)	24-9	.727	13-3	.813	NCAA 1st Round; MW RS, Tournament
2006-07	SDSU (Asst. HC)	22-11	.667	10-6	.625	NIT 2nd Round
2007-08	SDSU (Asst. HC)	20-13	.606	9-7	.563	NIT 1st Round
2008-09	SDSU (Asst. HC)	26-10	.722	11-5	.688	NIT Semifinals
2009-10	SDSU (Asst. HC)	25-9	.735	11-5	.688	NCAA 1st Round; MW Tournament
2010-11	SDSU (Asst. HC)	34-3	.919	14-2	.875	NCAA Sweet 16; MW RS, Tournament
2011-12	SDSU (HCIW)	26-8	.765	10-4	.714	NCAA 2nd Round; MW RS
2012-13	SDSU (HCIW)	23-11	.676	9-7	.563	NCAA 3rd Round
2013-14	SDSU (HCIW)	31-5	.861	16-2	.889	NCAA Sweet 16; MW RS
2014-15	SDSU (HCIW)	27-9	.750	14-4	.778	NCAA 3rd Round; MW Co-RS
2015-16	SDSU (HCIW)	28-10	.737	16-2	.889	NIT Semifinals; MW RS
2016-17	SDSU (HCIW)	19-14	.576	9-9	.500	
2017-18	SDSU (HC)	22-11	.667	11-7	.611	NCAA 1st Round; MW Tournament
2018-19	SDSU (HC)	21-13	.617	11-7	.611	
2019-20	SDSU (HC)	30-2	.966	17-1	.944	MW Regular Season (postseason canceled)
2020-21	SDSU (HC)	10-4	.714	4-3	.571	
22nd Season	at SDSU	469-239	.662	211-132	.615	9 NCAAs, 14 Postseason Appearances
		Ove	rall	Confe	rence	

W-L

702-337

32nd Season Career Totals

Pct.

.675

W-L

322-199

Pct.

.618

17 NCAAs, 24 Postseason Appearances

Points

Season 14 vs. UC Irvine (11/27/20) Career 14 vs. UC Irvine (11/27/20)

Rebounds

Season 6 at Air Force (1/22/21)
Career 10 vs. Texas Southern (11/5/19)

Assists

Season 2 at Air Force (1/22/21) 2 vs. St. Katherine (12/2/20) 2 vs. UCLA (11/25/20)

Career 2 at Air Force (1/22/21) 2 vs. St. Katherine (12/2/20)

> 2 vs. UCLA (11/25/20) 2 vs. Cal Poly (12/28/19)

Field Goals

Season 4 vs. St. Katherine (12/2/20) 4 vs. UC Irvine (11/27/20) Career 4 vs. St. Katherine (12/2/20) 4 vs. UC Irvine (11/27/20)

Field Goals Attempted

Season 8 vs. UC Irvine (11/27/20)
Career 12 vs. Texas Southern (11/5/19)

Three-Point Field Goals

Season 3 vs. UC Irvine (11/27/20) Career 3 vs. UC Irvine (11/27/20)

Three-Point FG Attempted

Season 5 vs. UC Irvine (11/27/20) Career 7 vs. Texas Southern (11/5/19)

Free Throws

Season 3 vs. UC Irvine (11/27/20)
Career 3 vs. UC Irvine (11/27/20)

3 vs. San Diego Christian (12/18/19)

Free Throws Attempted

Season 5 vs. Pepperdine (12/6/20) Career 5 vs. Pepperdine (12/6/20)

Steals

Season 1 vs. Saint Mary's (12/22/20) 1 vs. UC Irvine (11/27/20) Career 3 vs. Texas Southern (11/5/19)

Blocked Shots

 Season
 2 vs. Saint Mary's (12/22/20)

 Career
 2 vs. Saint Mary's (12/22/20)

Minutes Played

eason 20 at Utah State (1/16/21) areer 21 vs. San Diego Christian (12/18/19)



0 • KESHAD JOHNSON

FORWARD ◆ 6-7 ◆ 210 ◆ SOPHOMORE - 1L OAKLAND, CALIF. (SAN LEANDRO HIGH)

Quick Hits

- Pronounced KEY-shawd
- A four-star prospect (ESPN) and one of the top-25 high school players in the state of California in his senior season.
- As a senior led his team with 14.4 points, 8.0 rebounds, 3.0 assists, 2.3 blocks, 1.9 steals with nine
 double doubles
- As a junior at Envision Academy in Oakland, Calif., he averaged 24.0 points, 12.4 rebounds, 4.2
 blocks, 3.4 assists and 2.8 steals while leading the team to the CIF Boys Basketball Division V
 playoffs.
- Entering the year was undefeated in his college career in games in which he has appeared (20-0).

Season Highlights

- Grabbed three rebounds, had two steals, a block and two points vs. No. 22/21 UCLA (11/25).
- Scored a career-best 14 pts, including 3 three-ptrs vs. UC Irvine (11/27) to lead the team in scoring.
- Versus St. Katherine (12/2) equaled career-bests with four FGs and two assists, and set a season-high with five rebounds.
- Attempted a career-high five FTs vs. Pepperdine (12/6).
- Recorded the first multi-block game of his career (2) vs. Saint Mary's (12/22).
- Returned to action at Utah State (1/14) after missing the previous three games due to injury.
- Played a season-high 20 minutes at Utah State (1/16) & equaled his season-best w/5 rebounds.
- Pulled down a season-high 6 boards at Air Force (1/22).

Trending

- Has increased his percentages on all shooting categories from last year to this year.
- Has 6 blocks in 10 games (124 total minutes) versus 1 block in 18 games (107 total minutes) in 2019-20
- Per 40 minutes played this season, is averaging 11.3 points, 10.0 rebounds, 3.9 assists & 2.3 blacks 7 steads
- In 10 games this season, compared to 18 last season, has eclipsed his points (35-to-34), assists (8-to-4), blocks (6-to-1) and rebounds (31-to-30) output from last year.

ZUZU-ZT VAINL-DT-VAINL STATISTICS													
Opponent	GS	MP	FG	3FG	FT	O-D-R	PF	TP	Α	TO	S	В	
UCLA		13	1-2	0-0	0-0	2-1-3	0	2	2	0	0	1	
UC Irvine		17	4-8	3-5	3-4	2-2-4	0	14	0	1	1	0	
St. Katherine		19	4-6	0-2	1-1	1-4-5	1	9	2	1	0	_1	
Pepperdine Pepperdine		5	0-0	0-0	1-5	0-0-0	0	1	0	0	0	0	
at Arizona State		DNT											
BYU		9	0-2	0-0	0-0	2-0-2	0	0	0	0	0	0	
vs. Saint Mary's		13	0-0	0-0	1-2	0-4-4	3	_1_	_1_	_1_	1	2	
Colorado State		5	0-1	0-1	0-2	0-1-1	0	0	0	1	0	1	
Colorado State		INJ											
Nevada		INJ										_	
Nevada		INJ										_	
at Utah State		5	0-2	0-1	0-0	0-1-1	0	0	0	0	0	0	
at Utah State		20	0-0	0-0	2-4	1-4-5	1	2	1	1	0	1	
at Air Force		19	3-5	0-1	0-2	2-4-6	2	6	2	_1_	0	0	
at Air Force												_	
Wyoming												_	
Wyoming												_	
at New Mexico												_	
at New Mexico													
San Jose State												_	
San Jose State												_	
at Fresno State												_	
at Fresno State												_	
Boise State													
Boise State												_	
at UNLV (Postponed)												_	
at UNLV (Postponed)												_	

2020-21 GAMF-RY-GAMF STATISTICS

MISCELLANEOUS STATS/SAN DIEGO STATE RECORD

2020-	21 Season		Career						
Category	Games	SDSU W/L	Games	SDSU W/L					
Double-Figure Scoring	1	1-0	1	1-0					
15-Point Games	0	0-0	0	0-0					
Led SDSU in Scoring	0	0-0	0	0-0					
Led SDSU in Rebounding	1	0-1	1	0-1					
Led SDSU in Assists	0	0-0	0	0-0					
Multiple Steals	0	0-0	2	2-0					
One Turnover or Less	10	6-4	97	23.4					

Consecutive Games	Current	Long
Consecutive Games Played	3	5
Scoring A Point	2	3
One Turnover or Less	27	27*
* D + C + I		

JOHNSON CAREER STATISTICS

JUHI	UNISON CAREER STATISTICS																		
Year	G-GS	MinAvg.	FG-FGA	Pct.	3P-3PA	Pct.	FT-FTA	Pct.	OR	DR	Reb	Avg.	PF-D	ΑT	TO	BS	ST	Pts	Avg.
19-20	18-0	107-5.9	12-34	.353	4-18	.222	6-16	.375	12	18	30	1.7	12-0	4	8	1	5	34	1.9
20-21	10-0	124-12.4	12-26	.462	3-10	.300	8-20	.400	10	21	31	3.1	7-0	8	6	6	2	35	3.5
TOTAL	28-0	231-8.3	24-60	.400	7-28	.250	14-36	.389	22	39	61	2.2	19-0	12	14	7	7	69	2.5

Points

Season 14 at Air Force (1/22/21)
Career 14 at Air Force (1/22/21)

Rebounds

Season 5 vs. Saint Mary's (12/22/20)
Career 5 vs. Saint Mary's (12/22/20)
5 vs. CS Dominguez Hills (12/12/18)

5 13. C5 Dominig002 11115 (12) 12

<u>Assists</u>

Season 5 at Air Force (1/22/21) Career 5 at Air Force (1/22/21)

Field Goals

Season 5 at Air Force (1/22/21) Career 5 at Air Force (1/22/21)

Field Goals Attempted

Season 7 at Air Force (1/22/21) Career 7 at Air Force (1/22/21)

Three-Point Field Goals

Season 4 at Air Force (1/22/21) 4 vs. Colorado State (1/2/21)

Career 4 at Air Force (1/22/21) 4 vs. Colorado State (1/2/21)

Three-Point FG Attempted
Season 6 at Air Force (1/22/21)

Season 6 at Air Force (1/22/21) 6 vs. Colorado State (1/2/21)

oreer 6 at Air Force (1/22/21) 6 vs. Colorado State (1/2/21)

Free Throws

Season 6 vs. Pepperdine (12/6/20) Career 6 vs. Pepperdine (12/6/20)

Free Throws Attempted

Season 8 vs. Pepperdine (12/6/20) Career 8 vs. Pepperdine (12/6/20)

<u>Steals</u>

Season 2 vs. Brigham Young (12/18/20) 2 vs. Pepperdine (12/6/20) 2 vs. St. Katherine (12/2/20)

Career 3 vs. Jackson State (11/27/18)

Blocked Shots

Season

Career 1 at New Mexico (2/5/19) 1 at San Jose State (2/2/19)

Minutes Played

Season 32:26 vs. Nevada (1/9/21) Career 32:26 vs. Nevada (1/9/21)



2 • ADAM SEIKO

GUARD • 6-3 • 210 • JUNIOR - 2L BOSTON, MASS. (SIERRA CANYON HIGH (CALIF.))

Rankings

SDSU SINGLE SEASON - No. 29 - Victories (27 in 2019-20)

Quick Hits

- Pronounced SAY-co.
- One of the team's top on-ball defenders.
- Can play both point and shooting guard.
- After redshirting in 2017-18, has appeared in 61-of-64 games in the past two seasons.
- Entering 2020-21, 34-of-45 career buckets (75.5 percent) have been from distance and 87-of-105 shots (82.9 percent) have come from beyond the three-point line.
- Entering 2020-21 has averaged 1.2:1 assist-to-turnover ratio and 1.5 turnovers per 40 minutes played.

Season Highlights

- In the opener against No. 22/21 UCLA (11/25) recored the 57th game in his 62 game career with one turnover or less.
- Hit his first bucket of the season, a three, vs. UC Irvine (11/27).
- Snatched a season-high four rebounds vs. St. Katherine (12/2).
- In a season-high 19:44 vs. Pepperdine (12/6), set career-bests in FT (6) & FTA (8), scoring a season-high six points.
- Played a season-high 20:38 at Arizona State (12/10) & for the fifth time in five games grabbed multiple rebounds.
- Versus Brigham Young (12/18), knocked down multiple buckets (two 3-ptrs) for the first time this year.
- Had a season-high & career-equaling best five rebounds vs. Saint Mary's (12/22).
- Earned the first start of his career and scored a season-high 12 points vs. Colorado State (1/2)
 also recorded career-highs with 4 assists, 4 field goals, 4 three-point field goals & 6 three-point
 field and attempts.
- In his second career start attempted a season and career-high equaling six shot attempts vs. Colorado State (1/4).
- Led the team in assists (2) at Utah State (1/14).
- Set career-highs with 14 pts and 5 assists at Air Force (1/22).

Trending

- Has started the 6 games from Jan. 2 to Jan. 16, the first 6 of his college career, and averaged 4.3
 points and 1.7 assists.
- Has a 1.8:1 assist-to-turnover ratio in 2020-21, compared to 1.2:1 in his previous two seasons.
- For the season 84.2 percent (16-of-19) of his FGs are from the bonus distance and for his career 78.1 percent are threes (50-of-64).
- For his career has averaged 1.6 turnovers per 40 minutes played for his career (41 in 1,036 minutes)
- Has committed one turnover or less in 17 of the last 20 games and 40 of the last 44.

2020-21 GAME-BY-GAME STATISTICS													
Opponent	GS	MP	FG	3FG	FT	O-D-R	PF	TP	Α	TO	s	В	
UCLA		17	0-1	0-1	0-0	0-3-3	1	0	1	0	0	0	
UC Irvine		12	1-4	1-2	0-0	2-0-2	3	3	2	1	1	0	
St. Katherine		16	0-4	0-3	0-0	0-4-4	0	0	1	1	2	0	
Pepperdine		20	0-1	0-1	6-8	0-4-4	3	6	2	1	2	0	
at Arizona State		21	1-2	0-1	0-0	1-2-3	0	2	1	0	0	0	
BYU		16	2-3	2-3	0-0	0-1-1	_1_	6	0	0	2	0	
vs. Saint Mary's		16	1-3	1-3	2-2	1-4-5	2	5	0	1	0	0	
Colorado State	*	25	4-6	4-6	0-0	0-2-2	3	12	4	2	0	0	
Colorado State	*	20	0-6	0-5	0-0	0-0-0	2	0	2	1	1	0	
Nevada	*	22	1-2	1-2	0-0	0-2-2	0	3	1	2	0	0	
Nevada	*	32	2-5	2-5	0-0	0-1-1	3	6	0	_1_	0	0	
at Utah State	*	27	1-4	1-4	0-0	1-1-2	_1_	3	2	0	1	0	
at Utah State	*	22	1-3	0-1	0-0	0-2-2	0	2	1	2	0	0	
at Air Force		18	5-7	4-6	0-2	0-0-0	0	14	5	0	0	0	
at Air Force													
Wyoming													
Wyoming												_	
at New Mexico													
at New Mexico													
San Jose State													
San Jose State													
at Fresno State												_	
at Fresno State													
Boise State													
Boise State													
at UNLV (Postponed)												_	
at UNLV (Postponed)													

OOOO OI CAME DV CAME CTATICTICS

MISCELLANEOU	s stats/sa	AN DIEGO STA	TE RECORD	
	2020-21 Games	SDSU W/L	Career Games	SDSU W/L
Double-Figure Scoring	2	1-1	3	2-1
15-Point Games	0	0-0	0	0-0
Led SDSU in Scoring	0	0-0	0	0-0
Led SDSU in Rebounding	0	0-0	0	0-0
Led SDSU in Assists	2	1-1	2	1-1
Multiple Steals	3	2-1	6	5-1
One Turnover or Less	11	9-9	67	51-16

Consecutive Games	Current	Lond
Consecutive Games Played	18	2
Scoring A Point	5	
One Turnover or Less	1	22
* Donatos an activo etroak		

SEIKO CAREER STATISTICS

SEIIV	<i>J</i> CAN	CEN JIAII	<u> </u>																
Year	G-GS	MinAvg.	FG-FGA	Pct.	3P-3PA	Pct.	FT-FTA	Pct.	OR	DR	Reb	Avg.	PF-D	AT	TO	BS	ST	Pts	Avg.
18-19	32-0	389-12.2	17-40	.425	14-33	.424	21-28	.750	3	28	31	1.0	27-0	20	19	1	9	69	2.2
19-20	29-0	359-12.4	28-65	.431	20-54	.370	7-9	.778	4	26	30	1.0	27-0	16	10	0	10	83	2.9
20-21	14-6	288-20.6	19-51	.373	16-43	.372	8-12	.667	5	26	31	2.2	19-0	22	12	0	9	62	4.4
ΤΟΤΔΙ	75-6	1.036-13.8	64-156	.410	50-130	.385	36-49	.735	12	80	92	1.2	73-0	58	41	1	28	214	2.9

Points

Season 19 vs. Colorado State (1/2/21) Career 33 vs. Pepperdine (11/12/19)*

Rebounds

Season 5 vs. Nevada (1/9/21)
Career 6 vs. UC Irvine (2/22/20)*
6 vs. Colgate (11/24/19)*

6 at UC Irvine (3/9/19)* 6 vs. Hawai'i (1/6/18)*

Assists

Season 4 at Air Force (1/22/21) 4 vs. Colorado State (1/4/21) 4 vs. Saint Mary's (12/22/20) 4 at Arizona State (12/10/20) Career 10 vs. UC Davis (2/1/18)*

Field Goals

Season 7 vs. Colorado State (1/2/21)
Career 11 at Green Bay (11/25/19)*
11 at Hawai'i (3/2/19)*
11 at UC Riverside (1/9/19)*
11 vs. Morgan State (12/29/18)*

Field Goals Attempted

Season 15 vs. Colorado State (1/2/21) Career 23 at Auburn (11/25/19)* 23 at Utah Valley (3/19/19)*

Three-Point Field Goals

Season 5 vs. Colorado State (1/2/21)
Career 7 vs. Fresno State (11/30/19)*
7 vs. Pepperdine (11/12/19)*
7 vs. Hawai'i (1/17/19)*

Three-Point FG Attempted

Season 9 vs. Colorado State (1/2/21) Career 14 vs. Fresno State (11/30/19)* 14 at Utah Valley (3/19/19)*

Free Throws

Season 2 at Utah State (1/16/21) 2 vs. UC Irvine (11/27/20) 2 vs. UCIA (11/25/20) 8 vs. Cal Poly (11/120)* 8 vs. Cal State Fullerton (2/16/19)* 8 vs. Cal State Fullerton (2/16/19)*

Free Throws Attempted

Season 2 at Utah State (1/16/21) 2 vs. UC Irvine (11/27/20) 2 vs. UCLA (11/25/20) Career 10 at Portland (12/4/19)*

Steals

Season 4 at Air Force (1/22/21) 4 vs. Colorado State (1/2/21) Career 4 at Air Force (1/22/21) 4 vs. Colorado State (1/2/21) 4 at Portland (12/4/19)* 4 at San Diego (12/9/18)*

Blocked Shots

Season Career

Minutes Played

Season 30:23 vs. Colorado State (1/4/21)
Career 43 vs. UC Davis (2/23/19)*
43 at Cal Poly (1/12/19)*
43 vs. Yale (1/5/19)*

*-at CSUN



3 • TERRELL GOMEZ

GUARD ◆ 5-8 ◆ 165 ◆ SENIOR - TR LOS ANGELES, CALIF. (MIDDLEBROOKS ACADEMY/CSUN)

2019-20 first-team All-Big West, 2018-19 first-team All-Big West, 2017-18 Big West Freshman of the Year

Rankings

- MW No. 10 Three-Point FGM (1.93/g); No. 15 Assists (2.50/g)
- NCAA No. 166 Three-Point Field Goals (27); No. 234 Three-Point Field Goal Attempts (66);
 No. 283 Three-Point Field Goals per game (1.93); No. 293 Steals (16)

Quick Hits

- Pronounced TUH-rell (like former NFL player Terrell Davis, NOT Terrell Owens)
- A starter in all 96 career games entering the 2020-21 season.
- Led the nation in free throw percentage (.948) in 2019-20.
- Begins 2020-21, 363 points from 2,000 for his college career.
- One of the premier scorers in the nation.

Season Highlights

- In the 97th game of his collegiate career, picked up first win vs. a ranked team (No. 22/21 UCLA)
 it was also the first time in college he was not a starter.
- Versus UCLA (11/25) reached double figure scoring for the 64th time in the last 67 games.
- Knocked down 2 three-ptrs vs. UC Irvine (11/27) & has multiple threes in 83-of-98 career games.
- Made his first start as an Aztec vs. St. Katherine (12/2).
- Scored a season-high 13 points vs. St. Katherine (12/2), where he also had season-bests in FGs (5), 3FGs (3) and rebounds (3).
- Appeared in the 100th game of his college career vs. Pepperdine (12/6), where he led the team
 in assists (3)
- Led the team with four assists at Arizona State (12/10).
- Equaled season-high with 13 pts (5-of-6 FG & 3-of-4 3FG) vs. Saint Mary's (12/22) and led team
 in assists for third time this season.
- Recorded a season-best 19 points (7-of-15 FG & 5-of-9 3FG, all season highs) in 29:50 vs. Colorado State (1/2).
- Has back-to-back double digit scoring nights (13 vs. Saint Mary's & 19 vs. Colorado State) for the first time as an Aztec.
- Let team in assists in both games of the Nevada series (1/7 & 1/9).
- Led the team in assists at Utah State (1/14).
- 16 pts at Utah State (1/16) led the team & his 5 FGs & 4 3FGs led all scorers.

Trending

- Since the start of the 1996-97 season, is the second player in college basketball to have made at least 300 treys, shot at least .437 from the bonus distance and done so in less than 100 games (John Jenkins, Vanderbilt).
- Is one of four player since the start of the 1996-97 season to have a FT percentage of at least .893
 to have hit 300 threes in his college career.
- One of only four active players to have made at least 320 three pointers (320 Keaton Wallace, UTSA; 323 - Jordan Bohannon, Iowa; 329 - Jhivvan Jackson , UTSA).
- Has appeared in every game of his college career (110) and started in 89.1 percent of them (98).
- Has appeared in the scoring column in 108-of-110 career games (98.2 percent).
- Among active players, his 1,748-career points rank 11th overall and his .893 free throw percentage is No. 2 in the nation.
- Has scored in double figures in 6-of-14 games this year and a total of 87 times in his career.
- 55.1 percent (320-of-581) of his career field goals have come from the bonus distance, the highest percentage of any active player with at least 300 made three-pointers and 500 made field goals.
- Is one of 6 active players in Division I to have scored at least 1,748 points and assisted on at least 314 baskets.

2020-21 GAME-BY-GAME STATISTICS													
Opponent	GS	MP	FG	3FG	FT	O-D-R	PF	TP	Α	то	s	В	
UCLA		20	3-7	2-4	2-2	0-1-1	1	10	2	3	1	0	
UC Irvine		16	2-5	2-5	2-2	0-0-0	0	8	1	1	2	0	
St. Katherine	*	23	5-7	3-5	0-0	0-3-3	3	13	2	3	1	0	
Pepperdine		22	1-7	0-5	0-0	0-3-3	1	2	3	0	0	0	
at Arizona State		25	2-5	2-4	0-0	0-0-0	2	6	4	1	0	0	
BYU		15	1-5	0-2	0-0	0-0-0	1	2	0	1	1	0	
vs. Saint Mary's		25	5-6	3-4	0-0	0-0-0	0	13	4	2	1	0	
Colorado State		30	7-15	5-9	0-0	0-2-2	0	19	2	0	4	0	
Colorado State		30	5-9	3-6	0-0	0-1-1	1	13	4	4	1	0	
Nevada		24	0-5	0-2	0-0	0-0-0	1	0	3	1	0	0	
Nevada		20	2-7	2-6	0-0	0-5-5	0	6	3	2	1	0	
at Utah State		21	0-3	0-1	0-0	0-2-2	0	0	2	0	0	0	
at Utah State		26	5-13	4-7	2-2	0-1-1	4	16	1	0	0	0	
at Air Force		27	1-8	1-6	0-0	0-0-0	2	3	4	1	4	0	
at Air Force													
Wyoming													
Wyoming													
at New Mexico													
at New Mexico													
San Jose State													
San Jose State													
at Fresno State													
at Fresno State													
Boise State													
Boise State													
at UNLV (Postponed)													
at UNLV (Postponed)													

MISCELLANEOUS STATS/CSUN & SAN DIEGO STATE RECORD

2020-2	1 Season		Career	
Category	Games	SDSU W/L	Games	CSUN & SDSU W/L
Double-Figure Scoring	6	4-2	87	37-50
15-Point Games	2	0-2	60	28-32
Led Team in Scoring	2	0-2	33	14-19
Led Team in Rebounding	0	0-0	0	0-0
Led Team in Assists	6	5-1	37	15-22
Multiple Steals	3	2-1	17	7-10
One Turnover or Less	9	5-4	56	27-29

Consecutive Games	Current	Long
Consecutive Games Played	110	110*
Without Fouling Out	96	96*
Scoring A Point	2	105
One Turnover or Less	3	5

^{* -} Denotes an active streak

GON	EZ CAF	REER STAT	ISTICS															*.	at CSUN
Year	G-GS	MinAvg.	FG-FGA	Pct.	3P-3PA	Pct.	FT-FTA	Pct.	OR	DR	Reb	Avg.	PF-D	AT	TO	BS	ST	Pts	Avg.
17-18*	30-30	1,022-34.1	121-277	.437	65-141	.461	44-55	.800	12	60	72	2.4	50-1	109	62	0	19	351	11.7
18-19*	34-34	1,283-37.7	214-476	.450	117-279	.419	107-122	.877	12	58	70	2.1	45-0	96	60	0	36	652	19.2
19-20*	32-32	1,187-37.1	207-472	.439	111-252	.440	109-115	.948	10	70	80	2.5	33-0	74	46	0	26	634	19.8
20-21	14-2	324-23.1	39-102	.382	27-66	.409	6-6	1.000	0	18	18	1.3	16-0	35	16	0	16	111	7.9
TOTAL	110-98	3 816-34 7	581-1 327	438	320-738	434	266-298	203	34	206	240	22	144-1	314	184	0	97	1 748	15 9

Points

Season 10 vs. Nevada (1/7/21) Career 18 at UNLV (1/26/20)

Rebounds

Career

Season 5 at Air Force (1/22/21) 5 at Utah State (1/14/21)

> 5 vs. Colorado State (1/2/21) 5 at Air Force (1/22/21) 5 at Utah State (1/14/21)

> > 5 vs. Colorado State (1/2/21) 5 at Nevada (2/29/20) 5 vs. Cal Poly (12/28/19)

Assists

Season 6 at Air Force (1/22/21) 6 vs. Colorado State (1/2/21) 6 vs. UCLA (11/25/20)

Career 7 vs. LIU (11/22/19)

Field Goals

Season 4 vs. Nevada (1/7/21) 4 vs. UC Irvine (11/27/20) Career 6 at UNLV (1/26/20)

Field Goals Attempted

Season 10 at Utah State (1/16/21) Career 10 at Utah State (1/16/21)

Three-Point Field Goals

Season 1 at Utah State (1/16/21)
1 at Utah State (1/14/21)
1 vs. Nevada (1/9/21)
1 at Arizona State (12/10/20)
1 vs. UC Irvine (11/27/20)
1 vs. UCLA (11/25/20)
Career 2 at UNIV (1/26/20)

Three-Point FG Attempted

Season 3 at Utah State (1/16/21) 3 vs. Nevada (1/9/21) Career 3 at Utah State (1/16/21) 3 vs. Nevada (1/9/21) 3 at New Mexico (1/29/20)

Free Throws

Season 2 at Utah State (1/14/21) 2 vs. Nevada (1/7/21) 2 vs. Colorado State (1/2/21) 2 vs. Pepperdine (12/6/20) Gareer 4 at UNIV (1/26/20)

Free Throws Attempted

eason 3 vs. Colorado State (1/2/21) 3 vs. Pepperdine (12/6/20) areer 6 at UNLY (1/26/20)

Steals

Season 4 vs. St. Katherine (12/2/20)
Career 4 vs. St. Katherine (12/2/20)


Blocked Shots

Season

Career 1 vs. Boise State (1/11/20) 1 vs. San Diego Christian (12/18/19)

Minutes Played

Season 34:33 vs. Colorado State (1/2/21)
Career 34:33 vs. Colorado State (1/2/21)



4 • TREY PULLIAM

GUARD ● 6-3 ● 180 ● SENIOR - 1L BRYAN, TEXAS (CONSOLIDATED HIGH/NAVARRO COLLEGE)

Rankings

- MW No. 1 Assist-to-Turnover Ratio (2.71:1); No. 9 Assists (3.29/g)
- NCAA No. 42 Assist-to-Turnover Ratio (2.71:1); No. 178- Assists (46); No. 296 Assists per Game (3.3)
- SDSU SINGLE SEASON No. 11 Victories (30 in 2019-20)

Quick Hits

- Can play both point and shooting guard and score from all three levels.
- Last year, averaged 4.3 assists per 40 minutes played and was at a 2.1 assists-to-turnover ratio.
- Competed at Navarro College (Corsicana, Texas) for two seasons where he averaged 11.6 points,
 4.9 assists and 3.6 rebounds in 58 games.
- Reached the NJCAA Division I Region XIV championship game in 2018-19.
- Finished Navarro College career ranked second in assists (283), fifth in steals (101) and 11th in scoring (671).

Season Highlights

- In his first major college start, vs. No. 22/21 UCLA (11/25) scored eight points, had six assists, four rebounds.
- Reached a season-high 9 pts vs. UC Irvine (11/27) and 7 assists through 2 gms leads the team.
- Had four steals, a season-high, vs. St. Katherine (12/2), which matches the most in a game among MW performers.
- Played a career-high 28:28 vs. Pepperdine (12/6) & led the team in assists for the third time in four games.
- Set season & career-highs in FGAs (8) & minutes (29:14) at Arizona State (12/10).
- Equaled a season-high w/ 6 assists vs. Colorado State (1/2) in a career-high 34:33 played.
- Led the team with five assists vs. Colorado State (1/4), the sixth time in nine games this season.
- Reached double figures (10 pts) vs. Nevada (1/7); it was the second time in his major college career he has scored at least 10 pts in a game.
- Scored the game winning bucket, a runner off the glass vs. Nevada (1/9), as time expired. It was
 the first buzzer beater for the Aztecs in Viejas Arena.
- Equaled his career-high w/ 5 rebounds at Utah State (1/14).
- Attempted a career-high 10 shots at Utah State (1/16).
- Equaled a season and career-high with 5 rebounds at Air Force (1/22).

Tranding

- For his career (46 games) has a 2.4:1 assist-to-turnover ratio.
- In his last 20 games has a 3.1:1 assist-to-turnover ratio.
- His 32 points over the first five games of the year is the highest five-game output of his major college career.
- Only two times, in his major college career (46 games), has he had more turnovers than assists.
- Past rebounds 100 for his major college career & his 14 boards in the last three games is the highest total for any three-game stretch in his major college career.

	ZUZU	۲I U	AME	B Y-	JAN	IE SIA	IISI	IC)				
Opponent	GS	MP	FG	3FG	FT	O-D-R	PF	TP	Α	TO	S	В
UCLA	*	28	3-6	1-2	1-2	2-2-4	2	8	6	2	0	0
UC Irvine	*	22	4-6	1-2	0-1	0-2-2	0	9	1	0	0	0
St. Katherine	*	20	3-6	0-1	0-0	0-1-1	0	6	4	0	4	0
Pepperdine	*	28	0-3	0-1	2-3	0-3-3	1	2	3	3	1	0
at Arizona State	*	29	3-8	1-2	0-0	0-1-1	4	7	2	1	1	0
BYU	*	31	1-9	0-2	1-2	1-3-4	3	3	5	3	1	0
vs. Saint Mary's	*	20	3-5	0-1	1-2	0-2-2	3	7	0	0	0	0
Colorado State	*	35	0-4	0-1	2-3	0-5-5	4	2	6	1	1	0
Colorado State	*	29	2-5	0-0	0-0	1-2-3	0	4	5	1	0	0
Nevada	*	31	4-9	0-2	2-2	0-3-3	_1_	10	1	0	0	0
Nevada	*	23	3-6	1-3	0-0	0-2-2	3	7	3	3	1	0
at Utah State	*	27	1-6	1-2	2-2	0-5-5	1	5	2	1	2	0
at Utah State	*	29	3-10	1-3	0-0	1-3-4	4	7	2	1	0	0
at Air Force	*	22	0-2	0-1	0-0	2-3-5	0	0	6	1	2	0
at Air Force												_
Wyoming												
Wyoming												
at New Mexico												
at New Mexico												
San Jose State												
San Jose State												
at Fresno State												
at Fresno State												
Boise State												
Boise State												
at UNLV (Postponed)												
at UNLV (Postponed)											_	

2020 21 CAME BY CAME STATISTICS

MISCELLANEOUS STATS/SAN DIEGO STATE RECORD 2020-21 Season Career SDSU W/I SDSU W/L **Double-Figure Scoring** 15-Point Games 0-0 1-0 Led SDSU in Scoring 0-0 Led SDSU in Rebounding 0-1 0-1 Led SDSU in Assists 10 6-4 10 6-4 Multiple Steals 2-1

7-3

Consecutive Games	Current	Long
Consecutive Games Played	46	46*
Scoring A Point	-	18
One Turnover or Less	3	8
* - Denotes an active streak		

PULLIAM CAREER STATISTICS

IOLL	IMINI SI	AILEIL JII	11121112																
Year	G-GS	MinAvg.	FG-FGA	Pct.	3P-3PA	Pct.	FT-FTA	Pct.	OR	DR	Reb	Avg.	PF-D	AT	TO	BS	ST	Pts	Avg.
19-20	32-0	561-17.5	43-98	.439	7-21	.333	14-22	.636	12	48	60	1.9	42-1	60	28	2	19	107	3.3
20-21	14-14	374-26.7	30-85	.353	6-23	.261	11-17	.647	7	37	44	3.1	26-0	46	17	0	13	77	5.5
TOTAL	46-14	935-20.3	73-183	.399	13-44	.295	25-39	.641	19	85	104	2.3	68-1	106	45	2	32	184	4.0

Points

Season 13 at Utah State (1/16/21)

Rebounds

Season 4 at Air Force (1/22/21)

Assists

Season 5 at Air Force (1/22/21)

Field Goals

Season 6 at Utah State (1/16/21)

Field Goals Attempted

on 8 at Utah State (1/16/21)

Three-Point Field Goals

1 at Air Force (1/22/21) 1 vs. Nevada (1/7/21) 1 vs. UC Irvine (11/27/20)

Three-Point FG Attempted

Season 2 at Air Force (1/22/21) 2 vs. UC Irvine (11/27/20)

Free Throws

Season 4 vs. St. Katherine (12/2/20)

Free Throws Attempted

Season 4 vs. St. Katherine (12/2/20)

Steals

Season 5 at Utah State (1/16/21)

Blocked Shots

Season 1 vs. Pepperdine (12/6/20)

Minutes Played

Season 25:38 at Air Force (1/22/21)



5 • LAMONT BUTLER

GUARD • 6-2 • 200 • FRESHMAN - HS MORENO VALLEY, CALIF. (RIVERSIDE POLY HIGH)

Quick Hits

- Rated a four-star recruit by ESPN and three-star talent by Rivals.com and 247Sports.com.
- Named one of the class of 2020's top-50 point guards nationally by ESPN (No. 30).
- Compiled 91 wins in his high school career, culminating in a 27-7 record in 2019-20 including going 12-0 in Ivy League play and winning the conference championship.
- Named Ivy League Most Valuable Player as a senior, as well as a second-team Cal-Hi Sports All-State performer.
- A four-time All-Ivy League and All-State performer and three-time all-county and All-CIF selection, following his sophomore, junior and senior seasons.
- Twice, following his sophomore and senior seasons, reached the CIF Championship game.
- Earned Riverside Kiwanis Tournament MVP as a sophomore, junior and senior.
- Passed NBA Hall of Famer Reggie Miller as Poly's all-time leading scorer with more than 1,800-career points, shooting .432 (642-of-1,485) from the floor, with 559 assists and 271 steals.

Sanson Hinhlinhts

- Made his collegiate debut vs. No. 22/21 UCLA (11/25) playing 2:06 minutes.
- Scored first bucket of his career, a 3-pointer, finished with five points and dished out his first assist vs. UC Irvine (11/27).
- Knocked down all four FT shots en route to a season-high six points and snatched the first three rebounds of his college career.
- Against Pepperdine (12/6) had the first block of his career.
- Recorded two assists at Arizona State (12/10), the first multi-assist game of his career.
- Established career-bests at Utah State (1/16) with 13 points, 6 FG, 8 FGA. 5 steals & 25 minutes.

Trending

- Is the only freshman to appear in all 14 games this year and earned his first start at Air Force (1/22).
- Has one or fewer turnovers in 10-of-14 games this season.
- Is averaging 11.7 points, 3.4 assists and 3.6 steals per 40 minutes played.
- Butler's 13 pts at Utah State (1/16) are the most by a San Diego State true freshman since Matt Mitchell score 17 points at Air Force on Feb. 21, 2018 and is one of three freshman to reach those statistics in a game this year.
- Had a five-game streak of one turnover or less snapped vs. Brigham Young (12/18).
- Combine his 13 pts & 5 steals at Utah State (1/16) and he is just the three San Diego State true
 freshman to have at least that many point and steals in a game since the start of the 1996-97
 season (Kyle Spain & Richie Williams in 2005-06).
- Is the only player to compile at least 13 points & 5 five rebounds off the bench for SDSU, regardless of class, in the last 25 years.
- In his last two games has averaged 10.0 pts, 30. assists, 4.0 steals.

	ZUZU	יבו נ	AM	C-D I-	UAN	NE SIA	1131	IC				
Opponent	GS	MP	FG	3FG	FT	O-D-R	PF	TP	Α	TO.	S	В
UCLA		2	0-0	0-0	0-0	0-0-0	1	0	0	0	0	0
UC Irvine		16	2-5	1-2	0-0	0-0-0	2	5	1	1	1	0
St. Katherine		14	1-1	0-0	4-4	1-2-3	3	6	1	0	1	0
Pepperdine Pepperdine		2	0-0	0-0	0-0	0-0-0	1	0	0	1	0	_1
at Arizona State		12	1-4	0-1	0-0	0-3-0	0	2	2	1	1	0
BYU		5	0-1	0-0	0-0	0-0-0	0	0	1	2	0	0
vs. Saint Mary's		9	1-2	0-1	0-0	0-0-0	3	2	0	1	1	0
Colorado State		2	0-0	0-0	0-0	0-0-0	0	0	0	0	0	0
Colorado State		13	2-5	0-1	0-0	0-1-1	4	4	1	1	1	0
Nevada		9	1-2	1-1	0-0	0-1-1	1	3	0	1	0	0
Nevada		6	0-0	0-0	0-0	0-0-0	2	0	0	1	0	0
at Utah State		3	0-0	0-0	0-0	0-0-0	1	0	0	2	0	0
at Utah State		25	6-8	0-1	1-2	0-2-2	0	13	1	3	5	0
at Air Force	*	26	2-6	1-2	2-2	2-2-4	4	7	5	6	3	0
at Air Force												
Wyoming												
Wyoming												
at New Mexico												
at New Mexico												
San Jose State												
San Jose State												
at Fresno State												_
at Fresno State												
Boise State												
Boise State												
at UNLV (Postponed)												
at UNLV (Postponed)												_

2020 21 CAME DV CAME STATISTICS

MISCELLANEOUS STATS/SDSU RECORD									
2020- Category	-21 Season Games	SDSU W/L	Career Games	SDSU W/L					
Double-Figure Scoring	1	0-1	1	0-1					
Led team in Scoring	0	0-0	0	0-0					
Led team in Rebounding	0	0-0	0	0-0					
Led team in Assists	0	0-0	0	0-0					
Multiple Three-Pointers	0	0-0	0	0-0					
One Turnover or Less	10	9-1	10	9-1					
Consecutive Games	Current	Long							

14

Scoring A Point
One Turnover or Less
* - Denotes an active streak

Consecutive Games Played

BUTLER CAREER STATISTICS

POIL		VEEL SIVI	101140																
Year	G-GS	MinAvg.	FG-FGA	Pct.	3P-3PA	Pct.	FT-FTA	Pct.	OR	DR	Reb	Avg.	PF-D	ΑT	TO	BS	ST	Pts	Avg.
20-21	14-1	143-10.2	16-34	.471	3-9	.333	7-8	.875	3	11	14	1.0	22-0	12	20	1	13	42	3.0

Points

Season 13 at Air Force (1/22/21)

Rebounds

Season 1 at Air Force (1/22/21) 1 vs. St. Katherine (12/2/20)

Assists

Season 2 at Air Force (1/22/21)

Field Goals

Season 5 at Air Force (1/22/21)

Field Goals Attempted

Season 9 at Air Force (1/22/21) 9 vs. St. Katherine (12/2/20)

Three-Point Field Goals

eason 4 vs. St. Katherine (12/2/20)

Three-Point FG Attempted

Season 8 vs. St. Katherine (12/2/20)

Free Throws

Season

Free Throws Attempted

Season

Steals

Season 1 vs. St. Katherine (12/2/20)

Blocked Shots

Season

Minutes Played

Season 16:27 vs. St. Katherine (12/2/20)



10 • KEITH DINWIDDIE JR.

GUARD ● 6-0 ● 185 ● FRESHMAN - HS LOS ANGELES, CALIF. (FAIRFAX SENIOR HIGH)

Quick Hits

- Named a three-star recruit and one of the class of 2020's top-50 shooting guards nationally (No. 47) by Rivals.com.
- Following the 2019-20 season, he earned Western League Most Valuable Player honors as well
 as co-Player of the Year for both the All-City Open Division & All-CIF LA City Section.
- In two varsity seasons, as a junior and senior, his team went 53-8 overall, including 22-0 in Western League action which resulted in back-to-back league championships.
- As a junior, led his team to the Los Angeles City Section Open Division championship, the No. 5
 ranking in the state and No. 22 in the nation.

Season Highlights

- Made his college debut vs. UC Irvine (11/27) & after settling in knocked down 3 threes in just over a minute.
- Against St. Katherine (12/2) drained four 3-pointers for a season-best 12 points & pulled down his first rebound.
- Scored a season-high 13 pts (hoisting 9 shots in 13 minutes) and recorded the first two assists
 of his career at Air Force (1/22).

Trending

- Made multiple threes in every game this year in which he has attempted at least one trey.
- Returned to action after missing 6 games due to injury.

	LULU	21 (/AIIII	ועם	Unii	IL JIA	1131	103				
Opponent	GS	MP	FG	3FG	FT	O-D-R	PF	TP	Α	TO	s	В
UCLA		DNP										
UC Irvine		4	2-4	2-3	0-0	0-0-0	0	6	0	0	0	0
St. Katherine		16	4-9	4-8	0-0	0-1-1	_1_	12	0	1	0	0
Pepperdine		DNP										
at Arizona State		DNT										
BYU		DNP										
vs. Saint Mary's		2	0-0	0-0	0-0	0-0-0	0	0	0	0	0	0
Colorado State		INJ										_
Colorado State		INJ										
Nevada		INJ										_
Nevada		INJ										
at Utah State		DNP										
at Utah State		DNP										
at Air Force		13	5-9	3-6	0-0	1-0-1	0	13	2	0	0	0
at Air Force												
Wyoming												
Wyoming												
at New Mexico												_
at New Mexico												
San Jose State												_
San Jose State												
at Fresno State												
at Fresno State												
Boise State												
Boise State												
at UNLV (Postponed)												
at UNLV (Postponed)												

2020-21 GAME-BY-GAME STATISTICS

MISCELLANEOUS STATS/SDSU RECORD

2020-	21 Season		Career	
Category	Games	SDSU W/L	Games	SDSU W/L
Double-Figure Scoring	2	2-0	2	2-0
Led team in Scoring	0	0-0	0	0-0
Led team in Rebounding	0	0-0	0	0-0
Led team in Assists	0	0-0	0	0-0
Multiple Three-Pointers	2	2-0	2	2-0
One Turnover or Less	3	3-0	3	3-0

Consecutive Games	Current	Lor
Consecutive Games Played	1	
Scoring A Point	1	
One Turnover or Less	4	-

^{* -} Denotes an active streak

DINWIDDIE JR. CAREER STATISTICS

	<u> </u>	A111 41111		<u> </u>															
Year	G-GS	MinAvg.	FG-FGA	Pct.	3P-3PA	Pct.	FT-FTA	Pct.	OR	DR	Reb	Avg.	PF-D	ΑT	TO	BS	ST	Pts	Avg.
20-21	4-0	35-8.8	11-22	.500	9-17	.529	0-0	.000	1	1	2	0.5	1-0	2	1	0	0	31	7.8

Points

Season 35 vs. Brigham Young (12/18/20) Career 35 vs. Brigham Young (12/18/20)

Rebounds

Season 10 vs. Nevada (1/7/21) Career 12 vs. New Mexico (2/11/20)

Assists

Season 3 vs. Nevada (1/9/21) 3 vs. Colorado State (1/2/21) 3 vs. St. Katherine (12/2/20) Career 9 vs. New Mexico (1/15/19)

Field Goals

Season 12 vs. Brigham Young (12/18/20) Career 12 vs. Brigham Young (12/18/20)

Field Goals Attempted

Season 17 vs. Brigham Young (12/18/20) Career 17 vs. Brigham Young (12/18/20)

Three-Point Field Goals

Season 5 vs. Brigham Young (12/18/20) Career 7 vs. Eastern Illinois (11/20/17)

Three-Point FG Attempted

Season 9 vs. Brigham Young (12/18/20) Career 11 vs. Eastern Illinois (11/20/17)

Free Throws

Season 12 at Arizona State (12/10/20) Career 12 at Arizona State (12/10/20)

Free Throws Attempted

Season 15 at Arizona State (12/10/20) Career 15 at Arizona State (12/10/20)

Steals

Season 2 vs. Nevada (1/7/21)
2 vs. Brigham Young (12/18/20)
2 at Arizona State (12/10/20)
2 vs. UC Irvine (11/27/20)
2 vs. UCIA (11/25/20)
Career 5 at Boise State (2/16/20)

Blocked Shots

Season 1 vs. Nevada (1/7/21) 1 vs. Soint Mary's (12/22/20) 1 vs. Pepperdine (12/6/20) 1 vs. St. Katherine (12/2/20) Career 3 vs. Air Force (2/3/18)

Minutes Played

Season 34:54 vs. Colorado State (1/2/21)
Career 37 vs. Utah State (2/1/20)



11 • MATT MITCHELL

FORWARD • 6-6 • 235 • SENIOR - 3L RIVERSIDE, CALIF. (ROOSEVELT HIGH)

2019-20 - first-team All-Mountain West (coaches), second-team All-Mountain West (media), second-team NABC All-District 17

2020-21 - Juluis Erving Small Forward of the Year Watch List, Mountain West Player of the Week (11/30/20)

Rankings

- MW No. 5 Free Throw Percentage (.813); No. 8 Scoring (15.33/g); No. 14 Defensive Rebounds (4.25/g); No. 14 - Steals (1.17/g); No. 20 - Rebounds (4.92/g)
- NCAA No. 21 Free Throws (65); No. 34 Free Throw Attempts (80); No. 137 Free Throw Percentage (.812); No. 218 - Points per Game (15.3); No. 234 - Points (184); No. 283 - Double Doubles (1)
- SDSU CAREER No. 8 Three-Point FG Attempts (422); No. 8 Three-Point FG (152); No. 10 Free Throw Percentage (.8037); No. 10 Conference Victories (42); No. 13 Victories (82); No. 13 Points (1,269); No. 13 Games Started (96); No. 14 Points-Rebounds-Assists (1,949); No. 15 Field Goal Attempts (924); No. 15 Free Throws (303); No. 15 Free Throw Attempts (377); No. 17 Three-Point FG Percentage (.3601); No. 18 Minutes (2,943)

SDSU SINGLE SEASON - No. 2 - Free Throw Percentage (.873); No. 11 - Victories (30); No. 19 - Three-Point FG Percentage (.393)

Ouick Hite

- Returns as the team's leader in scoring (12.2 ppg), FG% (.468, min. 200 att.) & steals (34) and No. 2 in rebs (4.8/g), assists (55), blocks (11), FT% (.873), 3PT% (.393) & minutes (25.7).
- 34th player in program history to score 1,000 career points & has started 91-of-106 games
- Competed in the 100th collegiate game of his career in the season opener vs UCLA (11/25) & is the 33rd player in the program's Division I era to play in 100 games.
- Among active NCAA players his 1,269-career points rank No. 77, 111 games played rank No. 64, and .804 free throw percentage ranks No. 49.

Season Highlights

- Competed in 100th collegiate game of his career in the 2020-21 season opener vs. No. 22/21 UCLA (11/25) where he led the team w/15 pts (SDSU is 22-1 when he scores at least 15 pts in a game).
- Moved into a tie for 23rd in the programs career scoring list with 11 pts vs. UC Irvine (11/27).
- Realized season-bests with three assists and 5 FTs vs. St. Katherine (12/2).
- Reached double figure scoring for the fourth time this season w/ 13 pts vs. Pepperdine (12/6) and pulled down a season-best five rebounds.
- At Arizona State (12/10) set career-bests going 12-of-15 from the line, which are the most in a game for a MW performer this year.
- Scored a career-high 35 points vs. Brigham Young (12/18) which in the Dutcher era (since 1999-00) equals the 3rd highest output in a game and the most since Malachi Flynn scored 36 at Nevada (2/22/20). It was also the most points scored by an Aztec in a home game in the same time frame.
- His 35 points against Brigham Young are the most among MW performers in a game against a Division I team this season.
- Grabbed a then season-high seven rebounds vs. Colorado State (1/2).
- Recorded the second double double of his career w/ 20 pts & a season-high 10 rebs vs. Nevada (1/7), also had season-best with 2 steals & 1 block in the game.
- Totaled 20 pts, 8 rebs and 3 assists to lead the team in all three categories vs. Nevada (1/9).
- Led the team with 2 assists & totaled 10 pts at Utah State (1/14), the 12th time this season he
 finished in double figures.

Trending

- Is 16 rebounds and 4 assists from becoming the third player in program history to compile 1,000
 points, 500 rebounds, 200 assists and 100 steals. (Trey Kell & Winston Shepard).
- Has scored in double figures in each of his 12 games this season, for his career has done so on 67 occasions and SDSU is 52-17 in those contests.
- His 1,269 career points rank No. 13 on the program's career scoring list; with 2 more points will equal Al Skalecky at No. 12 (1,271 pts).
- His 96 starts are the 13th most in the SDSU Division I era (1970-71).
- In the last five games in which he has appeared he has gone 26-of-29 from the line (.897) while averaging 15.2 pts and 6.4 rebounds in that time frame.
- Has multiple steals in five of 12 appearances this season and has at least one in nine games.
- Has scored in double figure in all 12 games in which he as played this season, the longest streak of this kind of his career.
- Missed the first game of his college career at Utah State (1/16).

Opponent	GS	MP	FG	3FG	FT	O-D-R	PF	TP	Α	TO	s	В
UČLA	*	31	6-15	3-7	0-1	1-2-2	3	15	2	3	2	0
UC Irvine	*	25	3-8	1-4	4-4	1-3-4	1	11	2	0	2	0
St. Katherine	*	18	2-5	1-3	5-8	0-4-4	4	10	3	4	1	_1
Pepperdine	*	32	4-10	0-2	5-6	2-3-5	3	13	0	4	1	_1
at Arizona State	*	26	1-7	0-4	12-15	0-5-5	3	14	2	3	2	0
BYU	*	31	12-17	5-9	6-7	1-2-3	3	35	2	2	2	0
vs. Saint Mary's	*	26	1-4	1-2	7-10	0-4-4	3	10	2	2	0	_1
Colorado State	*	35	5-14	1-4	3-3	2-5-7	2	14	3	5	1	0
Colorado State	*	33	4-5	2-3	2-3	0-5-5	4	12	2	2	1	0
Nevada	*	34	5-12	1-3	9-10	1-9-10	2	20	0	4	2	_1
Nevada	*	32	4-7	1-2	11-11	1-7-8	3	20	3	2	0	0
at Utah State	*	26	4-11	1-2	1-2	0-2-2	2	10	2	5	0	0
at Utah State		INJ										
at Air Force												
at Air Force												
Wyoming												
Wyoming												
at New Mexico												
at New Mexico												
San Jose State												
San Jose State												
at Fresno State												
at Fresno State												
Boise State												_
Boise State												

2020-21 GAME-BY-GAME STATISTICS

MISCELLANEOUS STATS/SAN DIEGO STATE RECORD

2020-	ZI Season		Career	
Category	Games	SDSU W/L	Games	SDSU W/L
Double-Figure Scoring	12	9-3	67	52-17
15-Point Games	4	3-1	26	24-2
20-Point Games	3	2-1	11	10-1
Led SDSU in Scoring	4	3-1	17	13-4
Led SDSU in Rebounding	3	2-1	17	12-5
Led SDSU in Assists	3	1-2	8	3-5
Multiple Steals	5	4-1	27	24-3
One Turnover or Less	1	1-0	34	26-8

Consecutive Games	Current	Long
Double-Figure Scoring	12	12*
Consecutive Games Played	111	111*
Without Fouling Out	26	26*
With A Steal	-	9
One Turnover or Less	-	3

^{* -} Denotes an active streak

at UNLV (Postponed)

MITCHELL CAREER STATISTICS

Year	G-GS	MinAvg.	FG-FGA	Pct.	3P-3PA	Pct.	FT-FTA	Pct.	OR	DR	Reb	Avg.	PF-D	AT	TO	BS	ST	Pts	Avg.
17-18	33-32	874-26.5	116-258	.450	49-137	.358	65-85	.765	24	107	131	4.0	82-3	57	66	8	36	346	10.5
18-19	34-33	898-26.4	115-284	.405	42-128	.328	77-102	.755	18	122	140	4.1	96-4	61	67	7	23	349	10.3
19-20	32-19	823-25.7	125-267	.468	44-112	.393	96-110	.873	34	120	154	4.8	91-1	55	54	11	34	390	12.2
20-21	12-12	348-29.0	51-115	.443	17-45	.378	65-80	.813	8	51	59	4.9	33-0	23	36	4	14	184	15.3
TOTAL	111-96	2,943-26.5	407-924	.440	152-422	.360	303-377	.804	84	400	484	4.4	302-8	196	223	30	107	1,269	11.4

3 at Air Force (1/22/21)

2 at Air Force (1/22/21) Season

Assists

Season

Field Goals

1 at Air Force (1/22/21) 1 vs. St. Katherine (12/2/20)

Field Goals Attempted

3 vs. St. Katherine (12/2/20)

Three-Point Field Goals

1 at Air Force (1/22/21)

Three-Point FG Attempted

1 at Air Force (1/22/21)

1 vs. St. Katherine (12/2/20) 1 vs. UC Irvine (11/27/20)

Free Throws

Free Throws Attempted

Season

Steals Season

Blocked Shots Season

Minutes Played

9:00 at Air Force (1/22/21) Season



2 • CHE EVANS

FORWARD • 6-5 • 210 • FRESHMAN - HS PHILADELPHIA, PA. (NEUMANN-GORETTI HIGH)

Quick Hits

- Pronounced shay.
- A four-start recruit by ESPN and Scout.com, and three-star talent by Rivals.com and 247Sports.com
- Named one of the class of 2020's top-50 small forwards nationally by ESPN (No. 45), Rivals.com (No. 49) and 247Sports.com (No. 38).
- As a senior was a member of the Neumann-Goretti team which posted a 24-4 record, 14-2 in conference play and won the Philadelphia Catholic League championship.
- As a junior, while attending Dulaney High School in Baltimore, Md., averaged 20.5 points, eight rebounds and six assists per game and led the team to the Class 4A North Region championship.

Season Highlights

- Made his college debut vs. UC Irvine (11/27) playing 2+ minutes.
- Played a season-high five minutes, score his first points & grabbed his first rebound vs. St. Katherine (12/2).
- Picked up his first career assists vs. Saint Mary's (12/22).
- Knocked down the first 3-ptr of his career and set career-highs with two rebounds and three points in a season-high 9 minutes.

_												
Б В	S	TO	Α	TP	PF	O-D-R	FT	3FG	FG	MP	GS	Opponent
										DNP		UCLA
	0	0	0	0	1	0-0-0	0-0	0-1	0-1	3		UC Irvine
0 (0	0	0	2	0	0-1-1	0-0	0-1	1-3	5		St. Katherine
										DNP		Pepperdine Pepperdine
										DNT		at Arizona State
										DNP		BYU
0 0	0	1	1	0	0	0-0-0	0-0	0-0	0-0	1		vs. Saint Mary's
										DNP		Colorado State
										DNP		Colorado State
										DNP		Nevada
										DNP		
0 (0	2	0	3	0	0-2-2	0-0	1-1	1-1	9		at Utah State
												at Air Force
												at Air Force
												Wyoming
												at New Mexico
												at New Mexico
												San Jose State
												San Jose State
												at UNLV (Postponed)
	(2	0	3	0	0-2-2	0-0	1-1	1-1	DNP DNP 9		Nevada at Utah State at Utah State at Air Force at Air Force Wyoming Wyoming at New Mexico at New Mexico San Jose State

2020-21 GAME-RY-GAME STATISTICS

MISCELLANEOUS STATS/SAN DIEGO STATE RECORD										
2020-	21 Season		Career							
Category	Games	SDSU W/L	Games	SDSU W/L						
Double-Figure Scoring	0	0-0	0	0-0						
15-Point Games	0	0-0	0	0-0						
Led SDSU in Scoring	0	0-0	0	0-0						
Led SDSU in Rebounding	0	0-0	0	0-0						
Led SDSU in Assists	0	0-0	0	0-0						
Multiple Steals	0	0-0	0	0-0						
One Turnover or Less	3	3-0	3	3-0						

Consecutive Games	Current	Lon
Consecutive Games Played	1	
Without Fouling Out	4	4
Scoring A Point	1	1
One Turnover or Less		

EVANS CAREER STATISTICS

			01140																
Year	G-GS	MinAvg.	FG-FGA	Pct.	3P-3PA	Pct.	FT-FTA	Pct.	OR	DR	Reb	Avg.	PF-D	AT	TO	BS	ST	Pts	Avg.
20-21	4-0	19-4.8	2-5	.400	1-3	.333	0-0	.000	0	3	3	0.8	1-0	1	3	0	0	5	1.3

SEASON/CAREER HIGHS 3 at Air Force (1/22/21) Rebounds Season **Assists** Season Field Goals 1 at Air Force (1/22/21) Season Field Goals Attempted 1 at Air Force (1/22/21) **Three-Point Field Goals Three-Point FG Attempted** Season Free Throws 1 at Air Force (1/22/21) Season Free Throws Attempted 1 at Air Force (1/22/21) Steals Season **Blocked Shots** Minutes Played Season 3:44 vs. St. Katherine (12/2/20)



14 • CADE ALGER

FORWARD ● 6-9 ● 190 ● REDSHIRT FRESHMAN - TR RIPON, CALIF. (RIPON CHRISTIAN HIGH/SEATTLE U)

Quick Hits

- Spent 2019-20 as a redshirt at Seattle U.
- As a high school senior averaged 18.0 points, 13.2 rebounds and 3.0 assists (according to Max-Preps.com) and finished his career with more than 1,000 points.
- Led his team to a 20-11 record, 10-2 in Trans Valley League (TVL) play, and a birth in the CIF state tournament in 2018-19 and a two-time first-team All-TVL selection.
- In his senior year (2018-19) was named a first-team Front Row Preps All-Region and CallHiSports.
 com All-State performer as well as D5 Scholar Athlete of the Year.
- As a junior, led team to the CIF Sac-Joaquin Division 6 Section championship, was named Modesto Bee All-District Team and earned the CIF Sac-Joaquin Sportsmanship Award.
- Named Ripon Christian's team MVP as a sophomore and senior.

Season Highlights

- Made his college debut vs. UC Irvine (11/27) after redshirting at Seattle U in 2019-20.
- Saw a season-high 3:44 of court time vs. St. Katherine (12/2).
- Recorded his first collegiate points at Air Force (1/22).

	-00			050			D.F.				_	_
Opponent	GS	MP	FG	3FG	FT	O-D-R	PF	TP	A	TO	S	В
UCLA		DNP							_		_	_
UC Irvine		1_	0-0	0-0	0-0	0-0-0	0	0	0	0	0	0
St. Katherine		4	0-0	0-0	0-0	0-0-0	0	0	0	1	0	0
<u>Pepperdine</u>		DNP										_
at Arizona State		DNT										_
BYU		DNP										
vs. Saint Mary's		DNP										
Colorado State		DNP										
Colorado State		INJ										_
Nevada		INJ										_
Nevada		DNP										
at Utah State		DNP										
at Utah State		DNP										
at Air Force		3	1-1	0-0	1-1	0-0-0	0	3	0	0	0	0
at Air Force												
Wyoming												
Wyoming												_
at New Mexico												_
at New Mexico												
San Jose State												_
San Jose State												_
at Fresno State												_
at Fresno State												_
Boise State												_
Boise State												
at UNLV (Postponed)												_
at UNLV (Postponed)												_
a. c.i.z. (. csipolica)												_

2020-21 GAME-BY-GAME STATISTICS

MISCELLANEOUS STATS/SAN DIEGO STATE RECORD										
2020-	21 Season Games	SDSU W/L	Career Games	SDSU W/L						
Double-Figure Scoring	0	0-0	0	0-0						
15-Point Games	0	0-0	0	0-0						
Led SDSU in Scoring	0	0-0	0	0-0						
Led SDSU in Rebounding	0	0-0	0	0-0						
Led SDSU in Assists	0	0-0	0	0-0						
Multiple Three-Pointers	0	0-0	0	0-0						
One Turnover or Less	3	3-0	3	3-0						
Consecutive Games	Current	Long								
Consecutive Games Played	1	2								
Without Fouling Out	3	3*								
Scoring A Point	1	1*								
At Least One Three-Pointer										
One Turnover or Less	3	3*								
* Donotos an activo etroak										

* - Denotes an active streak

ΛI	CED		REER	CTAT	гіст	ıcc
AL	GEK	LA	KEEK	SIA	1131	L

	4,																		
Year	G-GS	MinAvg.	FG-FGA	Pct.	3P-3PA	Pct.	FT-FTA	Pct.	OR	DR	Reb	Avg.	PF-D	AT	TO	BS	ST	Pts	Avg.
20-21	3-0	8-2.7	1-1	1.000	0-0	.000	1-1	1.000	0	0	0	0.0	0-0	0	1	0	0	3	1.0

Points

Season 28 vs. Colorado State (1/4/21) Career 28 vs. Colorado State (1/4/21)

Rebounds

Season Career 9 vs. Colorado State (1/4/21) 9 vs. Colorado State (1/4/21)

9 vs. UNLV (2/22/20) 9 at New Mexico (1/29/20)

Assists

Season 3 vs. Nevada (1/7/21)

3 vs. Colorado State (1/4/21)

Career 3 vs. Nevada (1/7/21)

3 vs. Colorado State (1/4/21)

3 vs. Fresno State (3/6/19)

3 vs. CSUN (1/1/19)

Field Goals

Season 9 vs. Colorado State (1/4/21)

9 at Arizona State (12/10/20)
Career 9 vs. Colorado State (1/4/21)

9 at Arizona State (12/10/20)

Field Goals Attempted

Season 15 at Arizona State (12/10/20)
Career 15 at Arizona State (12/10/20)

Three-Point Field Goals

Season 8 vs. Colorado State (1/4/21) Career 8 vs. Colorado State (1/4/21)

Three-Point FG Attempted

Season 11 vs. Colorado State (1/4/21) Career 11 vs. Colorado State (1/4/21)

Free Throws

Season 6 vs. Saint Mary's (12/22/20)
Career 7 vs. Texas Southern (11/14/18)

Free Throws Attempted

Season 6 vs. Saint Mary's (12/22/20)
Career 7 vs. Texas Southern (11/14/18)

Steals

Season 3 at Utah State (1/14/21) Career 4 vs. Jackson State (11/27/18)

Blocked Shots

Season 1 at Utah State (1/16/21) 1 vs. Nevada (1/7/21) Career 1 - 10x. last at Utah State (1/16/21)

Minutes Played

Season 34 at Utah State (1/14/21) Career 37 at California (12/8/18)



20 • JORDAN SCHAKEL

Opponent

St. Katherine Pepperdine

at Arizona State

vs. Saint Mary's

Colorado State

Colorado State

at Utah State

at Air Force

at Air Force

Wyoming

at New Mexico

San Jose State

San Jose State

at Fresno State

at Fresno State

at UNLV (Postponed)

at UNLV (Postponed)

Boise State

<u>Nevada</u>

Nevada

GUARD • 6-6 • 200 • SENIOR - 3L

TORRANCE, CALIF. (BISHOP MONTGOMERY HIGH)

2019-20 - Continental Tires Las Vegas Invitational All-Tournament Team Mountain West Player of the Week (12/14/20)

Rankings

- MW No. 1 Three-Point FG Percentage (.420); No. 4 Three-Point FGM (2.64/g); No. 18 Scoring (13.07/a)
- NCAA No. 40 Three-Point FG (37); No. 47 Three-Point FG Percentage (.420); No. 68 Three-Point FG Attempts (88); No. 78 Three-Point FG per game (2.64/g); No. 241 Points (183); No. 283 Field Goal Attempts (136); No. 336 Field Goals Made (60); No. 340 Minutes (402:11)
- SDSU CAREER No. 1 Free Throw Percentage (.8571); No. 3 Three-point FG Percentage (.4114); No. 5 - Three-Point Field Goals (179); No. 7 - Three-Point FG Attempts (429); No. 15 -Conference Victories (37): No. 17 - Victories (77)
- SDSU SINGLE SEASON No. 6 Three-Point FG Percentage (43.6 in 2020);
- No. 13 Three-Point FG Percentage (41.5 in 2019); No. 11 Victories (30):
- No. 11 Three-Point Field Goals (71 in 2020); No. 18 Three-Point FG Attempts (163);
- No. 27 Three-Point FG Percentage (38.3 in 2018)

Quick Hits

- Pronounced SHACK-ul
- Entering 2020-21, 70.6 percent (142-of-201) of career buckets are from three-point range.
- Has hit multiple three pointers in 43 games in his career entering 2020-21 and the Aztecs are 35-8 in those games.
- A spot-up shooter who can get to the rim and has improved defensively.
- Entering 2020-21 has played 1,955 career minutes and committed just 41 turnovers (a 0.84 turnovers per 40 minutes played) and a better than 1.6:1 assist-to-turnover ratio.
- Reached double figure scoring in 20-of-32 games in 2019-20 after reaching that plateau 10 times in the previous two seasons (61 games).
- Among active Division I players, his .857 free throw percentage, .411 career three-point FG percentage & 179 three-point FGs rank No. 23, 34 & 75, respectively.

Season Highlights

- Led team w/ 15 pts vs. No. 22/21 UCLA (11/25). In 31 double digit scoring games, SDSU is 28-3.
 Sank multiple threes for the 44th time (SDSU is 36-8 in those games).
- Vs. St. Katherine (12/2) paced the offense with 16 points and has a season-best two steals.
- Led the team, and had season-bests with five rebounds and 17 points vs. Pepperdine (12/6). It
 was the 11th time in his career he has scored 15 or more points and in those games, SDSU is 10-1.
- Set career-highs in points (25), FG (9) & FGA (15) at Arizona State (12/10).
- With 12 points vs. Saint Mary's (12/22) recorded his fifth double-digit scoring game of the season.
- Reached double digit scoring (12 pts.) vs. Colorado State (1/2) & equaled a season-high w/ two
 steads
- Set career-highs with 28 points, including hitting a career-best 8 three pointers. The eight threes are
 the most by an Aztec player since Chase Tapley had eight at Baylor on Nov. 15, 2011 and tied for
 the second most in a game in school history.
- Led team in assists vs. Nevada (1/7); it was the first time this season and third of his career.
- Played a season-high 34 minutes at Utah State (1/14).
- Reached double figure scoring 11 pts at Utah State (1/16) for the 8th time this season.
- Led the team with 18 points at Air Force (1/22)

MISCELLANEOUS STATS/SAN DIEGO STATE RECORD

2020-21 GAME-BY-GAME STATISTICS

4-8 3-5 4-4 0-3-3

1-5 0-0

1-5 0-0

4-8 3-6 5-5

31 6-12 1-6 4-5

33 9-15 5-9 2-2

28 2-6 2-5 6-6

28 4-11 4-9 0-0

28 9-12 8-11 2-2

31 2-10 1-6 2-3

3-6 2-4 0-0

34 3-10 2-6 0-0 0-3-3

24 7-13 3-6 1-2 2-0-2

5-9 1-5 0-0 0-3-3

FT O-D-R

0-2-2

0-3-3

1-4-5

2-4-6

0-2-2

0-5-5

0-5-5

2-2-4

FG 3FG

	2020-	21 Season		Career	
	Category	Games	SDSU W/L	Games	SDSU W/L
Ī	Double-Figure Scoring	9	7-2	39	34-5
	15-Point Games	6	6-0	14	13-1
	Led SDSU in Scoring	6	6-0	11	10-1
	Led SDSU in Rebounding	1	1-0	8	7-1
)	Led SDSU in Assists	1	1-0	3	1-2
	Multiple Three-Pointers	9	7-2	52	42-10
,	One Turnover or Less	12	8-4	96	69-27

Consecutive Games	Current	Lone
Consecutive Games Played	55	55
Without Fouling Out	6	29
Scoring A Point	14	20
At Least One Three-Pointer	14	14
One Turnover or Less	5	3(

^{* -} Denotes an active streak

Trending

- With 77 career wins, ranks No. 17 the programs career-wins list and against Saint Mary's (12/22) became the 34th player in program's DI era (1970-71) to appear in 100 contests.
- Entering the Air Force game (1/24), 61.7 percent of his buckets this year are from the bonus distance (37-of-60) and for his career 68.6 percent of his scoring output had been from beyond the arc (179-of-261).
- At Utah State (1/16) made four two-point buckets and one three pointer. It marked just the second time this year (also vs. Pepperdine on 12/6) and eighth time, in 107 career
 games, that he made three-plus more two pointers than three pointers in a game.
- Has been the team's leading scorer in 6 of the 14 games this season.
- Has hit at least one three pointer in each contest in 2020-21, multiple treys in 9 games & three or more in 6 games.
- Has missed only 3 FTs this year (26-of-29) and in the last two seasons has missed only 6 (64-of-70 or 91.6 percent.
- Has progressively increased his scoring average in each of his four seasons.
- Needs to average 15.4 points over the next 12 games to become the 35th player in program history to reach the 1,000-point milestone.

SCHAKEL CAREER STATISTICS

Year	G-GS	MinAvg.	FG-FGA	Pct.	3P-3PA	Pct.	FT-FTA	Pct.	OR	DR	Reb	Avg.	PF-D	AT	TO	BS	ST	Pts	Avg.
17-18	33-0	455-13.8	33-100	.330	27-78	.346	13-19	.684	18	50	68	2.1	66-1	19	9	3	12	106	3.2
18-19	28-16	651-23.3	63-141	.447	44-106	.431	37-44	.833	21	81	100	3.7	85-5	30	15	4	22	207	7.4
19-20	32-31	849-26.5	105-232	.453	71-163	.436	38-41	.927	22	88	110	3.4	66-1	18	17	2	27	319	10.0
20-21	14-14	405-28.9	60-136	.441	37-88	.420	26-29	.897	8	47	55	3.9	27-1	14	- 11	2	15	183	13.1
TOTAL	107-61	2.360-22.1	261-609	.429	179-435	.411	114-133	.857	69	266	335	3.1	244-8	81	52	11	76	815	7.6

Points

Season Career

2 vs. Texas Southern (11/5/19)

Rebounds

Season 1 vs. UC Irvine (11/27/20) Career 1 vs. UC Irvine (11/27/20)

<u>Assists</u>

Career

Season 1 at Air Force (1/22/21)

1 vs. St. Katherine (12/2/20) 1 at Air Force (1/22/21)

1 vs. St. Katherine (12/2/20) 1 vs. New Mexico (2/11/20) 1 vs. Cal Poly (12/28/19)

Field Goals

Season Career

1 vs. Texas Southern (11/5/19)

Field Goals Attempted

eason 1 vs. St. Katherine (12/2/20) areer 2 vs. San Diego Christian (12/18/19) 2 vs. Texas Southern (11/5/19)

Three-Point Field Goals

Season Career

Three-Point FG Attempted

Season

Career 1 vs. San Diego Christian (12/18/19)

Free Throws

Season Career

1 vs. Cal Poly (12/28/19)

Free Throws Attempted

Season Career

2 vs. Cal Poly (12/28/19)

Steals

| Season | 1 at Air Force (1/22/21) | Career | 1 vs. Texas Southern (11/5/19)

Blocked Shots

Season Career

Minutes Played

Season 3:44 vs. St. Katherine (12/2/20)
Career 4 vs. San Diego Christian (12/18/19)



21 • JARED BARNETT

GUARD ● 6-1 ● 145 ● SOPHOMORE - SQ PLAYA VISTA, CALIF. (WESTCHESTER HIGH)

Quick Hits

- Competed in 10 games as a walk-on during the 2019-20 season.
- Was not part of the travel squad during his freshman season.
- As a senior in high school averaged 13.0 points, 6.0 assists and 3.0 rebounds (according to Max-Preps) and guided his team to a 24-5 record and a birth in the Los Angeles City Section finals in 2018.10
- Earned second-team All-Western League honors his final year at Westchester High School.

Season Highlights

- Made his season debut vs. UC Irvine (11/27) and grabbed his first collegiate rebound.
- In a season-high 3:44 vs. St. Katherine (12/2) picked up his first assist and attempted his first shot of the season.
- Picked up his first steals of the year at Air Force (1/22).

	202	U-ZI (jΑMI	c-RJ-	GΑN	VE 219	1121	IC2				
Opponent	GS	MP.	FG	3FG	FT	O-D-R	PF	TP	Α	то	s	В
UČLA		DNP										_
UC Irvine		1	0-0	0-0	0-0	0-1-1	0	0	0	1	0	0
St. Katherine		4	0-1	0-0	0-0	0-0-0	0	0	_1	0	0	0
Pepperdine		DNP										
at Arizona State		DNT										
BYU		DNP										
vs. Saint Mary's		DNP										_
Colorado State		INJ										
Colorado State		INJ										
Nevada		INJ										
Nevada		INJ										
at Utah State		DNP										
at Utah State		DNP										
at Air Force		4	0-0	0-0	0-0	0-0-0	0	0	1	1	1	0
at Air Force												
Wyoming												
Wyoming												
at New Mexico												_
at New Mexico												
San Jose State												_
San Jose State												
at Fresno State												
at Fresno State												
Boise State												
Boise State												
at UNLV (Postponed)												
at UNLV (Postponed)												_

2020 21 CAME DV CAME CTATICTICS

MISCELLANEOUS STATS/SAN DIEGO STATE RECORD 2020-21 Season <u>Category</u> <u>Double-Figure Scoring</u> SDSU W/I SDSU W/L Games Games 0-0 0-0 15-Point Games 0-0 0-0 Led SDSU in Scoring 0-0 0-0 Led SDSU in Rebounding 0-0 0-0 Led SDSU in Assists 0-0 0-0 **Multiple Three-Pointers** 0-0 0-0 One Turnover or Less 3-0 **Consecutive Games** Current Long Consecutive Games Played Without Fouling Out 13*

13*

13

At Least One Three-Pointer
One Turnover or Less
* - Denotes an active streak

Scoring A Point

BARNETT CAREER STATISTICS

DAKI	MEII CA	AREER DI <i>P</i>	<u> </u>																
Year	G-GS	MinAvg.	FG-FGA	Pct.	3P-3PA	Pct.	FT-FTA	Pct.	OR	DR	Reb	Avg.	PF-D	AT	TO	BS	ST	Pts	Avg.
19-20	10-0	16-1.6	1-6	.167	0-1	.000	1-2	.500	0	0	0	0.0	5-0	2	2	0	1	3	0.3
20-21	3-0	8-2.7	0-1	.000	0-0	.000	0-0	.000	0	1	1	0.3	0-0	2	2	0	1	0	0.0
TOTAL	13-0	24-1.8	1-7	.143	0-1	.000	1-2	.500	0	1	1	0.1	5-0	4	4	0	2	3	0.2

Season 10 vs. Pepperdine (12/6/20) Career 11 at Ohio State (1/11/18)*

Rebounds

6 vs. St. Katherine (12/2/20) Season Career 8 vs. Catholic University (12/12/17)*

Assists

3 vs. UC Irvine (11/27/20) Season 3 vs. UC Irvine (11/27/20)

Field Goals

5 vs. Pepperdine (12/6/20) Season 5 vs. Pepperdine (12/6/20) Career

Field Goals Attempted
Season 7 at Utah State (1/16/21) 7 at Utah State (1/16/21)

Three-F	Point Field Goals
Season	1 vs. Colorado State (1/4/21)
	1 vs. Brigham Young (12/18/2
	1 vs. UC Irvine (11/27/20)
_	3 C C . 13 /4 /033

vs. Colorado State (1/4/21) 1 vs. Brigham Young (12/18/20)

1 vs. UC Irvine (11/27/20) 1 vs. Rutgers (12/17/18)*

1 vs. Minnesota (1/18/18)* 1 at Michigan (1/15/18)*

1 at Ohio State (1/11/18)*

1 vs. Catholic University (12/12/17)* 1 vs. Gardner-Webb (12/9/17)*

1 vs. Jackson State (11/20/17)*

Three-Point FG Attempted

3 at Utah State (1/14/21) Season 3 vs. UC Irvine (11/27/20) 3 at Utah State (1/14/21) Caree 3 vs. UC Irvine (11/27/20)

Free Throws

2 at Air Force (1/22/21) 2 at Utah State (1/14/21) 4 at Ohio State (1/11/18)* Career

Free Throws Attempted

4 at Air Force (1/22/21) Season 7 at Ohio State (1/11/18)* Career

Steals 3 vs. Pepperdine (12/6/20) Season 3 vs. Pepperdine (12/6/20)

Blocked Shots

2 vs. Saint Mary's (12/22/20) Season Career 2 vs. Saint Mary's (12/22/20) 2 vs. Loyola Chicago (12/8/18)* 2 vs. Wisconsin (2/4/18)*

Minutes Played

21 at Utah State (1/16/21) 25 vs. Minnesota (1/18/18)*

*-at Maryland

23 • JOSHUA TOMAIĆ

FORWARD • 6-9 • 230 • SENIOR - TR LANZAROTE, CANARY ISLANDS, SPAIN (CANARIAS ACADEMY/MARYLAND)

Quick Hits

- Pronounced toe-MY-itch
- When he initially signed with and competed for Maryland, he was reportedly the first Canarian to compete for an NCAA collegiate basketball program.
- Speaks Spanish, English, German and Croatian.
- Has a 7-1 wing span and can play with his back to the basket, step out and hit from long range as well as run the floor.
- A 2020 graduate of Maryland and has one season of eligibility.

Season Highlights

- Made his SDSU debut vs. No. 22/21 UCLA (11/25) & in 15 minutes grabbed 3 rebs, had 1 assist and 1 steal along with 9 pts, his highest point total since he has 11 at Ohio State (1/11/18).
- Totaled a career-best three assists vs. UC Irvine (11/27).
- Had his best rebounding game of the season with 6 vs. St. Katherine (12/2).
- Reached double figure scoring with 10 pts. vs. Pepperdine (12/6). It was the first time he reached double digits since a game at Ohio State (1-11-18), where he set his career-high w/11.
- At Arizona State (12/10), had his second game of the season with more offensive than defensive boards (2 off. 0 def).
- Equaled a career-high with two blocks vs. Saint Mary's (12/22).
- Played a season-high 21 minutes at Utah State (1/16).

- In the first 14 games of this season he has 57 pts. versus 26 total points in 36 appearances in his final two seasons at Maryland and equaling his point total from his freshman year where he appeared in 26 games.
- Per 40 minutes played this season, is averaging 11.3 points, 8.5 rebounds & 2.6 steals.
- His .442 FG percentage ranks No. 4 on the team among those with at least 50 FG attempts.
- Has 13 steals in 14 games this year after not recording a steal in 62 games at Maryland.
- Logged double-digit minutes in eight straight games, from Dec. 18, 2020-Jan. 16, 2021, the longest streak of his career.
- His 16 straight appearances (dating back to March 3, 2020) is the second longest games played streak of his career trailing a 23-game run from Dec. 7, 2017 to Nov. 6, 2018.
- Has 4 blocks in the last 8 games, after recording 4 in his previous 42 games.

	ZUZU	FZIU	AIVII	ר-טו-	UAIV	AL SIA	וכווו	IC				
Opponent	GS	MP	FG	3FG	FT	O-D-R	PF	TP	Α	TO	S	В
UCLA		15	4-5	0-1	1-1	2-1-3	4	9	1	0	1	0
UC Irvine		17	2-4	1-3	0-0	0-1-1	3	5	3	3	1	0
St. Katherine		18	0-0	0-0	0-0	0-6-6	2	0	0	0	1	0
Pepperdine		14	5-6	0-1	0-0	1-4-5	4	10	0	1	2	0
at Arizona State		9	1-4	0-2	1-1	2-0-2	4	3	0	0	1	0
BYU		16	1-4	1-2	0-1	0-2-2	1	3	2	0	2	0
vs. Saint Mary's		15	2-3	0-0	0-0	0-2-2	3	4	1	1_	0	2
Colorado State		16	2-3	0-0	0-0	0-3-3	2	4	0	0	1_	_1
Colorado State		16	1-2	1-1	1-2	2-1-3	3	4	1	2	1	_1
Nevada		14	0-3	0-0	0-0	2-1-3	3	0	0	0	1	0
Nevada		12	1-3	0-0	0-0	0-1-1	2	2	1	1	0	0
at Utah State		12	1-5	0-3	2-2	2-2-4	_1_	4	0	1	1_	0
at Utah State		21	2-7	0-2	1-2	1-2-3	4	5	0	0	0	0
at Air Force		9	1-3	0-0	2-4	3-2-5	5	4	_1_	1_	0	0
at Air Force												
Wyoming												_
Wyoming												_
at New Mexico												_
at New Mexico												
San Jose State												
San Jose State												
at Fresno State												
at Fresno State												
Boise State												_
Boise State												
at UNLV (Postponed)												
at UNLV (Postponed)												_

2020-21 GAME-RY-GAME STATISTICS

MISCELLANEOUS STATS/MARYLAND & SAN DIEGO STATE RECORD

2020-	21 Season		Career	
Category	Games	SDSU W/L	Games	UM & SDSU W/L
Double-Figure Scoring	1	1-0	2	1-1
15+ Point Games	0	0-0	0	0-0
Led Team in Scoring	0	0-0	0	0-0
Led Team in Rebounding	0	0-0	2	2-0
Led Team in Assists	1	1-0	1_	1-0
10+ Rebound Games	0	0-0	0	0-0

Consecutive Games	Current	Long
Double Figure Scoring	-	ī
With At Least One Assist	1	3
Played 30 or More Minutes	-	
Consecutive Starts		1

TOM	<u>AIĊ CA</u>	REER STA	FISTICS														* - a	t Maryland	<u> </u>
Year	G-GS	MinAvg.	FG-FGA	Pct.	3P-3PA	Pct.	FT-FTA	Pct.	OR	DR	Reb	Avg.	PF-D	ΑT	TO	BS	ST	Pts	Avg.
17-18*	26-1	230-8.8	20-31	.645	7-15	.467	10-17	.588	17	30	47	1.8	21-0	8	10	6	0	57	2.2
18-19*	20-1	71-3.6	4-9	.444	0-1	.000	0-1	.000	5	11	16	0.8	11-0	0	5	3	0	8	0.4
19-20*	16-0	54-3.4	8-11	.727	0-2	.000	2-4	.500	4	4	8	0.5	12-0	0	0	1	0	18	1.1
20-21	14-0	202-14.4	23-52	.442	3-15	.200	8-13	.615	15	28	43	3.1	41-1	10	10	4	13	57	4.1
TOTAL	76-2	55 2.7 /	55-103	53/	10-33	303	20-25	571	41	72	114	1.5	27-1	12	25	1/1	12	140	10

SEASON/CAREER HIGHS Season Rebounds Season **Assists** Season Field Goals Season Field Goals Attempted **Three-Point Field Goals** Season **Three-Point FG Attempted** Season **Free Throws** Free Throws Attempted Steals Season **Blocked Shots** Minutes Played

1:00 vs. St. Katherine (12/2/20)

Season



24 • TYLER BROUGHTON

GUARD • 6-4 • 190 • FRESHMAN - HS LADERA RANCH, CALIF. (TESORO HIGH)

Quick Hits

- Twin brother Triston is a member of the San Diego State men's basketball team.
- A member of the 2019-20 practice squad, helping the team to a 30-2 record, its 12th MW crown and as high as a No. 4 ranking before ending the season at No. 6.
- As a high school senior (2018-19) led the team to the Sea View League (SVL) title averaging 12.0
 points and 5.0 assists (according to MaxPreps.com) and named the SVL's Most Valuable Player.
- Competed in CIF Southern Section playoffs in each of his two varsity seasons (2017-18 & 2018-19).
- Competed in the North-South Orange County All-Star basketball game in 2019.
- Son of former NBA player Chris Mills.

Season Highlights

• Made his career debut vs. St. Katherine (12/2) playing one minute.

Opponent	GS	MP	FG	3FG	FT	O-D-R	PF	TP	Α	TO	S	В
UCLA		DNP										
UC Irvine		DNP										
St. Katherine		1	0-0	0-0	0-0	0-0-0	0	0	0	0	0	0
Pepperdine		DNP										
at Arizona State		DNT										_
BYU		DNP										
vs. Saint Mary's		DNT										
Colorado State		DNP										
Colorado State		DNP										
Nevada		INJ										_
Nevada		INJ										
at Utah State		DNT										
at Utah State		DNT										_
at Air Force												
at Air Force												_
Wyoming												
Wyoming												
at New Mexico												_
at New Mexico												
San Jose State												
San Jose State												
at Fresno State												
at Fresno State												
Boise State												_
Boise State												_
at UNLV (Postponed)												
at UNLV (Postponed)												

2020-21 GAME-BY-GAME STATISTICS

MISCELLANEOUS	STATS/SA	N DIEGO STAT	TE RECORD	
2020-	21 Season		Career	
Category	Games	SDSU W/L	Games	SDSU W/L
Double-Figure Scoring	0	0-0	0	0-0
15-Point Games	0	0-0	0	0-0
Led SDSU in Scoring	0	0-0	0	0-0
Led SDSU in Rebounding	0	0-0	0	0-0
Led SDSU in Assists	0	0-0	0	0-0
Multiple Three-Pointers	0	0-0	0	0-0
One Turnover or Less	1	1-0	1	1-0
Consecutive Games	Current	Long		
Consecutive Games Played	-	1*		
Without Fouling Out	1	1*		
Scoring A Point				
At Least One Three-Pointer				
One Turnover or Less	1	1*		

TYIFR	RROUGHTON	CAREER STATISTICS
	DIVUUUIIIUI	CANCEN SIAIISINS

Year	G-GS	MinAvg.	FG-FGA	Pct.	3P-3PA	Pct.	FT-FTA	Pct.	OR	DR	Reb	Avg.	PF-D	ΑT	TO	BS	ST	Pts	Avg.
20-21	1-0	1-1.0	0-0	.000	0-0	.000	0-0	.000	0	0	0	0.0	0-0	0	0	0	0	0	0.0

Season 18 vs. Saint Mary's (12/22/20) Career 18 vs. Saint Mary's (12/22/20)

Rebounds

15 at Arizona State (12/10/20) Season 15 at Arizona State (12/10/20) Career

Assists

2 vs. Colorado State (1/2/21) Season 4 vs. San José State (3/2/19)

Field Goals

8 vs. Saint Mary's (12/22/20) Season Career 8 vs. Saint Mary's (12/22/20)

Field Goals Attempted

12 at Arizona State (12/10/20) Season Career 12 at Arizona State (12/10/20)

Three-Point Field Goals

Season Career

Three-Point FG Attempted

2 at Arizona State (12/10/20) Season Career 2 at Arizona State (12/10/20)

Free Throws

Season 8 vs. Nevada (1/7/21) 8 vs. Nevada (1/7/21) Career

Free Throws Attempted

10 vs. Nevada (1/7/21) Season Career 10 vs. Nevada (1/7/21)

Steals

3 at Utah State (1/14/21) Season Career 3 at Utah State (1/14/21)

Blocked Shots

6 vs. Saint Mary's (12/22/20) Season Career 6 vs. Saint Mary's (12/22/20)

Minutes Played

27:57 vs. Nevada (1/9/21) Season 32 vs. Utah State (2/9/19) Career



NATHAN MENSAH

FORWARD • 6-10 • 230 • JUNIOR - 2L LABADI, ACCRA, GHANA (FINDLEY PREP (NEV.))

Rankings

- MW No. 2 Blocked Shots (1.79/g); No. 5 Defensive Rebounds (4.93/g); No. 6 Rebounds (7.29/a): No. 7 - Offensive Rebounds (2.36/a)
- NCAA No. 29 Blocks (25); No. 50 Blocks per Game (1.79); No. 79 Rebounds (102); No. 139 - Double Doubles (2); No. 152 - Rebounds per game (7.30); No. 164 - Offensive Rebounds per Game (2.36); No. 178 - Free Throw Attempts (56); No. 200 - Defensive Rebounds per game (4.93); No. 336 - Free Throws Made (34)
- SDSU CAREER No. 10 Blocked Shots (86)

Quick Hits

- Pronounced MEN-sa
- Started 33 straight games over two seasons before an injury ended his 2019-20 season.
- MW Ranking in 2018-19: 5th in blocks, 10th in offensive rebounds & 16th in rebounds.
- In 2018-19, his 187 total rebounds and 39 blocks rank eighth and fourth, respectively, in SDSU's at Air Force Division I freshman history.
- Was on pace to set career-high in nearly every statistical category before his season came to an end after 13 games in 2019-20.

Season Highlights

- Made his first appearance since Dec. 18, 2019 & led the team w/ 7 rebs. vs. No. 22/21 UCLA (11/25) and hoisted the first three-pointer of his career.
- Scored a then season-high 9 pts. (4-of-7 FG & 1-of-3 FT) vs. UC Irvine (11/27).
- Vs. St. Katherine (12/2), was an efficient on 3-of-6 FG & 3-of-4 FT for 9 points and led the team in rebounds (7) for the second time this season.
- Enjoyed the best game of his career with 17 pts & 15 rebs at Arizona State (12/10) also blocked a season-high three shots.
- Recorded a career-high 18 points vs. Saint Mary's (12/22) on 8-of-9 shooting from the floor and 2-of-2 from the line and blocked a career-best 6 shots.
- His 15 boards at Arizona State and 6 blocked shots vs. Saint Mary's (12/22) are the most for any player in the MW this season.
- Scored in double figures, 11 pts vs. Colorado State (1/4), for the third time in five games and in those games his shooting .741 (20-of-27).
- Scored in double figures (16 pts vs. Nevada 1/7) for the second game in a row & converted 8-of-10 free throws (both career-highs).
- Reached double figures (15 pts vs. Nevada 1/9) for the third straight game.
- Led the team with 13 points & 9 rebounds at Utah State (1/14) setting a personal record of four straight games in double-figure scoring.
- Led the team in rebounds for the 8th time this season and reach double figure scoring. 13 pts at Air Force (1/22), for the seventh time this season.

- Scored in double figures in the four games from Jan. 4 (vs. CSU) to Jan. 14 (at USU), the longest such streak in his college career & his 55 points over that span (13.8 ppg) are the highest fourgame output of his career.
- Averages 12.4 rebounds per 40 minutes played for his career (378 rebs in 1,224 minutes).
- Has 22 blocked shots in the last 10 games, is averaging 1.8 per game this season and is one of two players in the MW who have recorded at least three blocks in a game this season (Utah State's Neemias Queta). Mensah has done it four times, in the last nine games.
- 86 career blocked shots rank No. 10 on the program's career list.
- His 44 total rebounds over the five games from Dec. 2 Dec. 22 are the most in a five game stretch in his college career.
- In his last 18 games has 123 rebounds (6.8 per game).
- His 1.41 career blocks per game ranks No. 44 among active Division I players.
- Had a streak of 11 straight games with at least one block, from Dec. 2, 2020 to Jan. 16, 2021, which equaled his career-best streak from Nov. 13-Dec. 28, 2019.

FG 3FG FT O-D-R Opponent UC Irvine 4-7 0-0 1-3 3-2-5 St. Katherine 18 3-6 0-0 3-4 2-5-7 2-4 0-0 2-2 2-4-6 Pepperdine Pepperdine at Arizona State 27 7-12 0-2 3-4 4-11-15 24 2-2 0-0 4-5 1-2-3 25 8-9 0-0 2-2 3-10-13 vs. Saint Mary's Colorado State 24 1-3 0-0 2-4 1-3-4 Colorado State 5-6 0-0 1-4 3-5-8 Nevada 26 4-7 0-0 8-10 1-6-7 28 6-11 0-0 3-6 4-2-6 <u>Nevada</u> at Utah State 25 6-9 0-0 1-2 at Utah State 1-5 0-0 1-5 2-3-5 at Air Force 16 5-6 0-0 3-5 3-4-7 Wyoming at New Mexico at New Mexico San Jose State San Jose State at Fresno State at Fresno State **Boise State** Boise State

2020-21 GAME-BY-GAME STATISTICS

MISCELLANEOUS STATS/SAN DIEGO STATE RECORD

2020-	21 Season		Career	
Category	Games	SDSU W/L	Games	SDSU W/L
Double-Figure Scoring	7	6-1	17	15-2
15-Point Games	4	4-0	5	5-0
Double-Doubles	2	2-0	5	5-0
10-Rebounding Games	2	2-0	9	9-0
Led SDSU in Scoring	2	1-1	3	2-1
Led SDSU in Rebounding	8	6-2	22	17-5
Led SDSU in Assists	0	0-0	0	0-0
One Turnover or Less	8	5-3	46	32-14

	Consecutive Games	Current	Lon
	Double-Figure Scoring	1	
ł	Double-Figure Rebounding	-	
	Consecutive Games Played	14	4
	Without Fouling Out	8	2:
	Scoring A Point	22	22
	One Turnover or Less	-	1.

at UNLV (Postponed)

MENSAH CARFER STATISTICS

141F14	JULI AL	AINEEIN SIF	11121165																
Year	G-GS	MinAvg.	FG-FGA	Pct.	3P-3PA	Pct.	FT-FTA	Pct.	OR	DR	Reb	Avg.	PF-D	AT	TO	BS	ST	Pts	Avg.
18-19	34-20	642-18.9	72-133	.541	0-0	.000	46-65	.708	80	107	187	5.5	94-4	20	22	39	9	190	5.6
19-20	13-13	263-20.2	37-60	.617	0-0	.000	16-25	.640	27	62	89	6.8	30-0	4	14	22	10	90	6.9
20-21	14-14	318-22.7	56-92	.609	0-3	.000	34-56	.607	33	69	102	7.3	35-1	10	20	25	10	146	10.4
ΤΟΤΔΙ	61-47	1224-20 1	165-285	579	0-3	000	96-46	658	140	238	378	6.2	159-5	34	56	86	29	426	7.0

SEASON/CAREER HIGHS Season Rebounds Season <u>Assists</u> Season Field Goals Season Field Goals Attempted **Three-Point Field Goals** Season **Three-Point FG Attempted** Free Throws Season **Free Throws Attempted Steals** Season **Blocked Shots** Season Minutes Played

Season



32 • DEREK MORHAR

GUARD • 6-5 • 165 • FRESHMAN - HS CALABASAS, CALIF. (CALABASAS HIGH)

Quick Hits

- Pronounced MORE-har.
- Earned high school team's Most Valuable Player as a senior, averaging 17.6 points and 5.5 rebounds, and was twice named the team's Most Improved Player (as a sophomore and a junior).
- A first-team All-Marmonte League performer and Ventura County Basketball Coaches Association all-county selection as a senior.
- Won the Marmonte League championship as a junior, with a 7-1 conference record and competed in the CIF Southern Section playoffs.

ZUZU-ZI GAME-BY-GAME STATISTICS												
Opponent	GS	MP	FG	3FG	FT	O-D-R	PF	TP	Α	TO	S	В
UCLA		DNP										
UC Irvine		DNP										
St. Katherine		DNP										
Pepperdine		DNP										
at Arizona State		DNT										_
BYU		DNP										
vs. Saint Mary's		DNT										_
Colorado State		DNP										_
Colorado State		DNP										
Nevada		DNP										
Nevada		DNP										
at Utah State		DNT										
at Utah State		DNT										_
at Air Force												_
at Air Force												
Wyoming												
at New Mexico												_
at New Mexico												_
San Jose State												
San Jose State												
at Fresno State												_
at Fresno State												_
Boise State												
Boise State												
at UNLV (Postponed)												_
at UNLV (Postponed)												

2020 21 CAME BY CAME STATISTICS

MISCELLANEOUS STATS/SAN DIEGO STATE RECORD

l Season		Career	
Games	SDSU W/L	Games	SDSU W/L
0	0-0	0	0-0
0	0-0	0	0-0
0	0-0	0	0-0
0	0-0	0	0-0
0	0-0	0	0-0
0	0-0	0	0-0
0	0-0	0	0-0
	0 0 0 0 0 0 0 0 0 0 0 0 0 0 0 0 0 0 0	Games SDSU W/L 0 0-0 0 0-0 0 0-0 0 0-0 0 0-0 0 0-0	Games SDSU W/L Games 0 0-0 0 0 0-0 0 0 0-0 0 0 0-0 0 0 0-0 0 0 0-0 0 0 0-0 0

Consecutive Games	Current	Lone
Consecutive Games Played	-	
Without Fouling Out	-	
Scoring A Point	-	
At Least One Three-Pointer	-	
One Turnover or Less	-	

MORHAR CAREER STATISTICS

Year	G-GS	MinAvg.	FG-FGA	Pct.	3P-3PA	Pct.	FT-FTA	Pct.	OR	DR	Reb	Avg.	PF-D	AT	TO	BS	ST	Pts Avg.
20-21	0-0	0-0.0	0-0	.000	0-0	.000	0-0	.000	0	0	0	0.0	0-0	0	0	0	0	0 0.0 0-0

Points

Season 14 at Air Force (1/22/21) Career 14 at Air Force (1/22/21)

Rebounds

Season 7 vs. UC Irvine (11/27/20) Career 6 vs. Nevada (1/18/20) 6 vs. Grand Canyon (11/13/19)

Assists

Season Career 3 vs. Pepperdine (12/6/20) 3 vs. Pepperdine (12/6/20) 3 at UNLV (3/14/19) 3 at Utah State (2/26/19)

3 at Colorado State (2/12/19)

Field Goals

Season 5 at Air Force (1/22/21) Career 5 at Air Force (1/22/21)

Field Goals Attempted

Season 9 vs. UCLA (11/25/20) Career 9 vs. UCLA (11/25/20) 9 at BYU (11/9/19)

Three-Point Field Goals

Season 1 vs. Nevada (1/7/21) 1 vs. Pepperdine (12/6/20) Career 1 vs. Nevada (1/7/21) 1 vs. Pepperdine (12/6/20) 1 vs. UNLV (1/26/19) 1 vs. New Mexico (1/15/19)

Three-Point FG Attempted

Season 3 vs. Pepperdine (12/6/20) Career 3 vs. Pepperdine (12/6/20)

1 vs. Brown (12/29/18)

Free Throws

Season 4 at Air Force (1/22/21) 4 vs. UC Irvine (11/27/20) Career 4 at Air Force (1/22/21) 4 vs. UC Irvine (11/27/20) 4 vs. Brown (12/29/18)

Free Throws Attempted

Season 8 vs. UC Irvine (11/27/20)
Career 8 vs. UC Irvine (11/27/20)

<u>Steals</u>

Season 3 at Air Force (1/22/21) 3 vs. Brigham Young (12/18/20) Career 4 at Colorado State (2/12/19)

Blocked Shots

Season 2 vs. Nevada (1/9/21)
Career 2 vs. Nevada (1/9/21)
2 vs. Utah State (3/7/20)
2 at UNIV (3/14/19)
2 at UNIV (3/14/19)
2 vs. Air Force (1/30/19)
2 vs. CSUN (1/1/19)

Minutes Played

Season 25:45 vs. Pepperdine (12/6/20) Career 26 at Utah State (2/26/19) 26 vs. Nevada (2/20/19)



33 • AGUEK AROP

FORWARD ● 6-6 ● 220 ● JUNIOR - 2L OMAHA, NEB. (OMAHA SOUTH HIGH)

Quick Hits

- Pronounced uh-GWUK uh-ROPE
- Appeared in 53 games, all off the bench, in his first two years.
- Totaled 133 rebounds in his first two seasons (671 minutes) for an average of 7.93 boards per 40 minutes played.
- Named the 2016 Nebraska Gatorade Player of the Year after leading Omaha South Prep to a Class
 A state title and a 28-1 record as a junior in high school.

Season Highlights

- Got his first career start vs. No. 22/21 UCLA (11/25) where he equaled career bests with 4 FG & 9 FGA. Reached double figures for the fist time in the last 39 games (10 pts. vs. New Mexico on 1-15-18).
- Led the team with 7 rebs. (3 Off, 4 Def). It was the first time in his 55-game career that he paced
 the team in the category for a game.
- Three assists led the team vs. Pepperdine (12/6), were a season-high and matched his career best.
- At Arizona State (12/10) had more offensive than defensive boards for the third time in four games.
- Set a season-best with three steals vs. Brigham Young (12/18).
- Nabbed more offensive than defensive rebounds (2-to-0) at Utah State.
- Returned to the starting line up at Utah State (1/16) after a four-game hiatus as a starter.
- Totaled a career-high 14 points and equaled a season-best with 3 steals at Air Force (1/22)

Trendina

- Since returning to the line up vs. Colorado State (1/4) has gone 12-of-19 (.632) from the floor
 after going 11-of-33 (.333) in his first six appearances this year.
- In 5-of-12 appearances this season he has recorded more offensive than defensive rebounds.
- Is averaging 1.0 assists this year (12 assists in 12 games) after averaging 0.7 per game over the first 53 games of his career (38 assists in 53 games).
- In the last 32 games has 43 offensive & 37 defensive rebounds.
- Is the only player on the team with more offensive (17) than defensive rebounds (13) in 2020-21.

	ZUZU	-צוני	AMI	E-R 1-	GAN	IE SIA	1121	IC				
Opponent	GS	MP	FG	3FG	FT	O-D-R	PF	TP	Α	TO	s	В
UCLA	*	24	4-9	0-2	2-2	3-1-4	2	10	1	0	0	0
UC Irvine	*	23	0-3	0-0	4-8	3-4-7	4	4	2	1	1	0
St. Katherine		INJ										_
Pepperdine	*	26	3-7	1-3	1-2	3-1-4	3	8	3	1	2	0
at Arizona State	*	18	2-4	0-0	0-3	2-1-3	3	4	2	4	0	0
BYU	*	21	1-5	0-2	0-0	2-2-4	1	2	0	3	3	0
vs. Saint Mary's	*	19	1-5	0-1	0-0	0-0-0	0	2	1	0	0	0
Colorado State		DND										
Colorado State		6	1-2	0-0	0-0	0-0-0	3	2	0	2	1	0
Nevada		8	2-3	1-2	0-0	0-1-1	0	5	1	0	0	0
Nevada		15	3-4	0-0	0-0	0-0-0	2	6	0	0	1	2
at Utah State		20	1-4	0-2	0-1	2-0-2	2	2	0	2	0	0
at Utah State	*	13	0-1	0-0	0-0	0-3-3	3	0	1	1	1	0
at Air Force		10	5-5	0-0	4-6	2-0-2	1	14	0	0	3	_1
at Air Force												
Wyoming												
Wyoming												
at New Mexico												
at New Mexico												
San Jose State												
San Jose State												
at Fresno State												
at Fresno State												
Boise State												
Boise State												
at UNLV (Postponed)												
at UNLV (Postponed)												_

2020 21 CAME BY CAME CTATISTICS

MISCELLANEOUS STATS/SAN DIEGO STATE RECORD

2020-	21 Season		Career	
Category	Games	SDSU W/L	Games	SDSU W/L
Double-Figure Scoring	2	2-0	4	3-1
15-Point Games	0	0-0	0	0-0
Led SDSU in Scoring	0	0-0	0	0-0
Led SDSU in Rebounding	2	1-1	2	1-1
Led SDSU in Assists	111	1-0	3	2-1
Multiple Steals	3	2-1	5	4-1
One Turnover or Less	8	7-1	49	34-15

Consecutive Games	Current	Lond
Consecutive Games Played	6	17
Without Fouling Out	63	63
Scoring A Point	1	16
One Turnover or Less	2	12

* - Denotes an active streak

AROP CAREER STATISTICS

AILOI	CAIL	LIN JIMIIJ	1103																
Year	G-GS	MinAvg.	FG-FGA	Pct.	3P-3PA	Pct.	FT-FTA	Pct.	OR	DR	Reb	Avg.	PF-D	ΑT	TO	BS	ST	Pts	Avg.
18-19	31-0	453-14.6	37-83	.446	3-15	.200	19-31	.613	34	49	83	2.7	48-1	30	26	18	17	96	3.1
19-20	22-0	218-9.9	32-64	.500	0-6	.000	5-8	.625	26	24	50	2.3	23-0	8	13	5	8	69	3.1
20-21	12-7	202-16.8	23-52	.442	2-12	.167	11-22	.500	17	13	30	2.5	24-0	11	14	3	12	59	4.9
TOTAL	65-7	873-13.4	92-199	.462	5-33	.152	35-61	.574	77	86	163	2.5	95-1	49	53	26	37	224	3.4

SEASON/CAREER HIGHS Season Rebounds Season **Assists** Season Field Goals Season **Field Goals Attempted Three-Point Field Goals** Season Three-Point FG Attempted Season **Free Throws** Free Throws Attempted Steals Season **Blocked Shots** Minutes Played

1:00 vs. St. Katherine (12/2/20)

Season



42 • TRISTON BROUGHTON

GUARD ● 6-4 ● 190 ● FRESHMAN - HS LADERA RANCH, CALIF. (TESORO HIGH)

Quick Hits

- Twin brother Tyler is a member of the San Diego State men's basketball team.
- A member of the 2019-20 practice squad, helping the team to a 30-2 record, its 12th MW crown and as high as a No. 4 ranking before ending the season at No. 6.
- Named an All-Sea View League performer as a sophomore, junior and senior.
- Helped lead the team to the Sea View League championship as a senior (2018-19) averaging 17.0
 points, 6.0 rebounds and 4.0 assists per game.
- Competed in the CIF Southern Section playoffs in each of his three varsity seasons.
- Member of the championship team at the 2018 So Cal Elite Gary Raya Classic where he earned all-tournament honors.
- A three-year team captain.
- Son of former NBA player Chris Mills.

Season Highlights

• Made his career debut vs. St. Katherine (12/2).

0	GS	MP	FG	3FG	FT	O-D-R		TP		ΤO	s	В
Opponent UCLA	65	DNP	ru	316	- 11	0-р-к	rr	IP	A	10		B
UC Irvine		DNP										_
		NP 1	0.0	0.0	0.0	0.0.0	0	_	_	_	_	_
St. Katherine			0-0	0-0	0-0	0-0-0	0	0	0	0	0	0
Pepperdine		DNP										
at Arizona State		DNT										_
BYU		DNP										_
vs. Saint Mary's		DNT										
Colorado State		DNP										
Colorado State		DNP										
Nevada		DNP										
Nevada		DNP										
at Utah State		DNT										
at Utah State		DNT										
at Air Force												
at Air Force												
Wyoming												
Wyoming												
at New Mexico												
at New Mexico												
San Jose State												
San Jose State												
at Fresno State												
at Fresno State												_
Boise State												
Boise State												
at UNLV (Postponed)												_
at UNLV (Postponed)												_
ar oner (rosipolica)												_

2020-21 GAME-BY-GAME STATISTICS

MISCELLANEOUS	STATS/SA	N DIEGO STA	TE RECORD	
2020-2	21 Season		Career	
Category	Games	SDSU W/L	Games	SDSU W/L
Double-Figure Scoring	0	0-0	0	0-0
15-Point Games	0	0-0	0	0-0
Led SDSU in Scoring	0	0-0	0	0-0
Led SDSU in Rebounding	0	0-0	0	0-0
Led SDSU in Assists	0	0-0	0	0-0
Multiple Three-Pointers	0	0-0	0	0-0
One Turnover or Less	1	1-0	1	1-0
Consecutive Games	Current	Long		
Consecutive Games Played	-	1*		
Without Fouling Out	1]*		
Scoring A Point				
At Least One Three-Pointer	-			
One Turnover or Less	1	1*		

TDICTON		M CADEED	CTATICTICC
IKISIUN	BROUGHTO	IN CAREER	SIAHSHCS

Year	G-GS	MinAvg.	FG-FGA	Pct.	3P-3PA	Pct.	FT-FTA	Pct.	OR	DR	Reb	Avg.	PF-D	AT	TO	BS	ST	Pts	Avg.
20-21	1-0	1-1.0	0-0	.000	0-0	.000	0-0	.000	0	0	0	0.0	0-0	0	0	0	0	0	0.0

Ucla

GAME 1

San Diego State 73 No. 22/21 UCLA 58

Nov. 25, 2020 | San Diego, Calif. Vieias Arena | Att: 0

SAN DIEGO — Mick Cronin might not be so eager to bring UCLA back to San Diego State anytime soon after his short-handed Bruins were given a rude welcome by the deep, disruptive Aztecs coached by old friend Brian Dutcher.

Matt Mitchell and Jordan Schakel scored 15 points apiece and SDSU used a suffocating defense and 3-point shots to humble 22nd-ranked UCLA 73-58 on Wednesday night in the season opener for both teams.

Mitchell and Schakel hit 3s early in the second half to open a 40-28 lead and the Aztecs dominated the rest of the way at empty Viejas Arena. Aguek Arop and Terrell Gomez scored 10 points each for San Diego State, which was 30-2 last season and expecting its highest seed ever in the NCAA Tournament before it was canceled due to the coronavirus pandemic.

UCLA, which played on SDSU's home court for the first time since December 1991, was without key players Jalen Hill and transfer Johnny Juzang. Chris Smith, the Bruins' only senior, committed his fourth foul midway through the second half and came out — and then fouled out with 4:47 to go. He scored 10 points, none after halftime.

Jaime Jacquez Jr. had 17 points for UCLA, and Cody Riley added 14 points and 12 rebounds.

The game was part of a multi-team event that also includes Pepperdine and UC Irvine. UCLA and SDSU had been scheduled to play in a bubble in Orlando, but it fell apart. Longtime pals Dutcher and Cronin quickly put together this event.

Mitchell and Schakel each hit three 3-pointers, and the Aztecs, picked to repeat as Mountain West Conference regular-season champions, went 9 of 23 from behind the arc.

The Bruins, who went 19-12 last year and were picked to win the Pac-12 this season, played well for the first eight minutes before SDSU's defense began to take its toll.

Mitchell hit a jumper to start an 8-0 run midway through the first half that gave the Aztecs a 23-19 lead. Joshua Tomiac made a jumper and fellow senior transfer Gomez hit two free throws before Nathan Mensah sank a baseline jumper.

 UCLA ended a six-minute drought when Smith made a one-handed jumper.

Jacquez made a layup to pull the Bruins to 30-28 and was fouled, but missed the free throw. Arop hit a layup and two free throws in the final minute for a 34-28 halftime lead.

QUOTABLE

"I just think we have great depth," Dutcher said. "We used a lot of guys, 10 guys, and we don't drop off much. This might be as deep a team as we've ever had. UCLA was short-handed. They were missing two players, potentially two starters, so I just think we wore them down. We picked them up full court the entire game and I think we just wore them down to the point where maybe they were on tired legs by the end of the game."

UCLA		FG	3FG	FT	R	F	TP	Α	TO	S	В	MP
Jaquez Jr.	*	6-10	3-5	2-3	6	3	17	0	4	0	0	36
Riley	*	3-7	0-0	8-13	12	3	14	1	3	1	0	31
Smith	*	3-7	2-3	2-2	0	5	10	3	2	0	0	27
Campbell	*	3-9	0-5	3-4	0	3	9	4	3	0	0	34
Bernard	*	0-2	0-2	2-2	5	2	2	0	0	0	0	26
Singleton		2-6	2-5	0-0	1	1	6	1	1	0	0	26
Kyman		0-2	0-1	0-0	_1_	0	0	_1_	0	0	_1_	11
Nwuba		0-0	0-0	0-0	1	1	0	0	1	1	0	6
Clark		0-0	0-0	0-0	0	0	0	0	0	0	0	3
TEAM					2				1			
Totals		17-43	7-21	17-24	28	18	58	10	15	2	1	200
San Diego	Sto	ite FG	3FG	FT	R	F	TP	Α	TO	S	В	MP
San Diego Schakel	Sto	<u>ite FG</u> 4-8	3FG 3-5	FT 4-4	R	F	TP	A	TO	S	B	<u>MP</u> 32
Schakel	*	4-8	3-5	4-4	3	3	15	0	0	0	0	32
Schakel Mitchell	*	4-8 6-15	3-5 3-7	4-4 0-1	3	3	15 15	0 2	0	0	0	32 31
Schakel Mitchell Arop	*	4-8 6-15 4-9	3-5 3-7 0-2	4-4 0-1 2-2	3 2 4	3 3 2	15 15 10	0 2 1	0 3 0	0 0 0	0 2 0	32 31 23
Schakel Mitchell Arop Pulliam	* * *	4-8 6-15 4-9 3-6	3-5 3-7 0-2 1-2	4-4 0-1 2-2 1-2	3 2 4 4	3 3 2 2	15 15 10 8	0 2 1 6	0 3 0 2	0 0 0	0 2 0 0	32 31 23 28
Schakel Mitchell Arop Pulliam Mensah	* * *	4-8 6-15 4-9 3-6 2-5	3-5 3-7 0-2 1-2 0-1	4-4 0-1 2-2 1-2 0-0	3 2 4 4 7 1 3	3 3 2 2 4	15 15 10 8 4	0 2 1 6	0 3 0 2 0	0 0 0 0	0 2 0 0	32 31 23 28 19
Schakel Mitchell Arop Pulliam Mensah Gomez	* * *	4-8 6-15 4-9 3-6 2-5 3-7	3-5 3-7 0-2 1-2 0-1 2-4	4-4 0-1 2-2 1-2 0-0 2-2	3 2 4 4 7	3 3 2 2 4	15 15 10 8 4 10	0 2 1 6 1 2	0 3 0 2 0 3	0 0 0 0 0	0 2 0 0 1	32 31 23 28 19 20
Schakel Mitchell Arop Pulliam Mensah Gomez Tomaic	* * *	4-8 6-15 4-9 3-6 2-5 3-7 4-5	3-5 3-7 0-2 1-2 0-1 2-4 0-1	4-4 0-1 2-2 1-2 0-0 2-2 1-1	3 2 4 4 7 1 3	3 3 2 2 4 1 4	15 15 10 8 4 10 9	0 2 1 6 1 2	0 3 0 2 0 3	0 0 0 0 1 0	0 2 0 0 1 1	32 31 23 28 19 20
Schakel Mitchell Arop Pulliam Mensah Gomez Tomaic Johnson	* * *	4-8 6-15 4-9 3-6 2-5 3-7 4-5 1-2	3-5 3-7 0-2 1-2 0-1 2-4 0-1 0-0	4-4 0-1 2-2 1-2 0-0 2-2 1-1 0-0	3 2 4 4 7 1 3 3	3 3 2 2 4 1 4 0	15 15 10 8 4 10 9	0 2 1 6 1 2	0 3 0 2 0 3 0	0 0 0 0 1 0 0	0 2 0 0 1 1 1	32 31 23 28 19 20 15
Schakel Mitchell Arop Pulliam Mensah Gomez Tomaic Johnson Seiko	* * *	4-8 6-15 4-9 3-6 2-5 3-7 4-5 1-2 0-1	3-5 3-7 0-2 1-2 0-1 2-4 0-1 0-0 0-1	4-4 0-1 2-2 1-2 0-0 2-2 1-1 0-0 0-0	3 2 4 4 7 1 3 3	3 3 2 2 4 1 4 0	15 15 10 8 4 10 9	0 2 1 6 1 2 1 2	0 3 0 2 0 3 0 0	0 0 0 0 1 0 0	0 2 0 0 1 1 1 0	32 31 23 28 19 20 15 13

Halftime: San Diego State 34, UCLA 28. FG%: San Diego State 46.6, UCLA 39.5. 3FG%: San Diego State 39.1, UCLA 33.3. FT%: San Diego State 83.3, UCLA 70.5. Officials: Randy McCall, Verne Harris, Eric Curry. Technicals: none.



GAME 2

San Diego State 77 UC Irvine 58

Nov. 27, 2020 | San Diego, Calif. Viejas Arena | Att.: 0

SAN DIEGO — Keshad Johnson came off the bench to tally 14 points to carry San Diego State to a 77-58 win over UC Irvine on Friday.

Johnson scored 13 of his career-high 14 points in the second half on three 3-ptrs, also a career-best, a pair of free throws and a thunderous dunk. In addition to his point output the native of Oakland, Calif., had four rehounds and a steal.

After defeating No. 22/21 UCLA 73-58 two nights earlier, the Aztecs took a little time to get going against the Anteaters.

UC Irvine led by as many as three points four times in the first 17 minutes and San Diego State didn't get more than a one-point advantage until a Trey Pulliam three with 2:55 to play in the half. The hoop sparked a 9-0 run and sent the teams to the intermission with SDSU up 34-25.

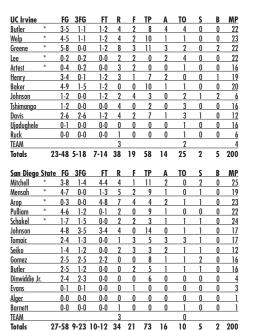
Matt Mitchell scored seven of his 11 points in the game, in the first 20 minutes for San Diego State (2-0). Pulliam also finished the half with seven points. Aquek Arop added seven rebounds.

Returning to the floor after the break, the Aztecs pushed the lead to double digits in the first two minutes of the second half and never looked back. Within seven minute the lead was up to 25 and the game was completed with SDSU ahead by 19 points.

The third stinglest defense last season, allowing just 59.5 points per game, has picked up right where it left off giving up 58 points in each of its first two game.

Jordan Schakel scored only 3 points despite coming into the contest as the Aztecs' second leading scorer at 15.0 points per game. He shot 20% from behind the arc (1 of 5).

Brad Greene had 11 points and three assists for the Anteaters (0-2). Dawson Baker added 10 points. Collin Welp had 10 points.



Halftime: San Diego State 34, UC Irvine 25 FG%: UC Irvine 47.9, San Diego State 40.3. 3FG%: San Diego State 40.6, UC Irvine 27.8. FT%: San Diego State 63.6, UC Irvine 50.0. Officials: Randy McCall, Eric Curry, Deldre Carr. Technicals: Russell Turner (UC Irvine coach).



GAME 3

San Diego State 83 St. Katherine 41

Dec. 2, 2020 | San Diego, Calif. Viejas Arena | Att.: 0

SAN DIEGO — San Diego State's recorded its third straight victory to open the 2020-21 season on Wednesday night defeating the University of St. Katherine Firebirds, 83-41, at Steve Fisher Court at Viejas Arena.

SDSU had four players in double-digits, led by Jordan Schakel, who posted game-highs of 16 points and four steals, while Terrell Gomez followed closely with 13 points, including 3-for-5 clip from beyond the arc. Gomez has 300 three-pointers for his career, which ranks second in the nation among active players.

Freshman Keith Dinwiddie Jr. finished with a career-high 12 points on four threes of his own and Matt Mitchell reached double figures for the 59th time in a Scarlet and Black uniform with 10 points.

SDSU outscored the undersized Firebirds by 16 points in the paint (26-10) as well as 11 points on the fast-break (15-4) to help key the victory. In addition, the Aztecs tallied 26 points off 17 Firebirds turnovers and maintained a 40-35 edge in rebounds, including a 36-27 edge on the defensive glass. The Aztecs bench finished with 29 points, marking the third time in as many games this season the bench has scored more than 20 points in a game.

Individually, Nathan Mensah led all players with seven rebounds, while Joshua Tomaic added six boards in the win.

Both SDSU and USK got off to a sluggish start, shooting a combined 13.3 percent from the floor (2-15) during the first four minutes and change, with each side making just one field goal.

After a pair of Mitchell free throws, the Firebirds (1-0) hit consecutive threes and forged their biggest lead of the game at 8-4. Shortly thereafter, Dinwiddie answered with the first of his four buckets, while Keshad Johnson followed with a dunk to put San Diego State on top 9-8.

The Firebirds moved back in front 11-9, at the 12:51 mark of the half, on a three pointer and less than a minute later, Johnson converted an old-fashioned three-point play, sparking the Aztecs' 39-2 outburst

Katherine was held to just five more points in the half, and the Aztecs held a 48-16 advantage at intermission.

SDSU continued to pad its lead in the second half, fashioning its biggest advantage of the evening at 79-30 after a three-pointer by Mitchell with 6:42 remaining.

FT R F TP A

Fleming *	1-7	1-4	0-0	2	3	3	1	2	0	0	25
Fields *	3-6	0-1	0-0	4	3	6	2	2	0	0	23
Robinson Jr. *	2-11	1-5	0-0	3	1	5	2	0	0	0	21
Coleman *	0-4	0-2	0-1	4	1	0	2	5	_1_	0	26
Hernandez Jr *	4-9	4-7	0-0	4	1	12	1	2	0	0	23
Meza	0-2	0-2	0-0	2	3	0	2	1	0	0	14
<u>Jackson</u>	1-7	0-2	4-5	1	1	6	1	3	0	0	20
Stanford	0-1	0-0	0-0	3	2	0	0	_1_	0	0	9
<u>Funk</u>	0-0	0-0	0-0	2	1	0	1	0	0	0	11
Rhodes	2-5	1-2	2-2	2	1	7	1	0	0	0	12
Penn	0-2	0-0	0-0	2	0	0	0	0	_1_	0	10
Kleiner	1-2	0-1	0-0	0	2	2	0	1	0	0	3
Fukuda	0-0	0-0	0-0	0	0	0	0	0	0	0	1
Vu	0-0	0-0	0-0	0	0	0	0	0	0	0	1
TEAM				5				0			
Totals	14-56	7-26	6-8	34	19	41	13	17	2	0	200
San Diego Sta	te FG	3FG	FT	R	F		Α	TO	S	В	AAD.
						TP					MP
Mitchell *	2-5	1-3	5-8	4	4	10	3	4	1	1	18
Mitchell * Mensah *	2-5 3-6	1-3 0-0	5-8 3-4	4	4	10	3	4	1 0	1	18 18
Mitchell * Mensah * Gomez *	2-5 3-6 5-7	1-3 0-0 3-5	5-8 3-4 0-0	4 7 3	4 0 3	10 9 13	3 0 2	4 0 0	1 0 1	1 1 0	18 18 23
Mitchell * Mensah * Gomez * Pulliam *	2-5 3-6 5-7 3-6	1-3 0-0 3-5 0-1	5-8 3-4 0-0 0-0	4 7 3	4 0 3 0	10 9 13 6	3 0 2 4	4 0 0	1 0 1 4	1 0 0	18 18 23 20
Mitchell * Mensah * Gomez * Pulliam * Schakel *	2-5 3-6 5-7 3-6 4-8	1-3 0-0 3-5 0-1 3-6	5-8 3-4 0-0 0-0 5-5	4 7 3 1 3	4 0 3 0	10 9 13 6	3 0 2 4	4 0 0 0	1 0 1 4 2	1 1 0 0	18 18 23 20 22
Mitchell * Mensah * Gomez * Pulliam * Schakel * Johnson	2-5 3-6 5-7 3-6 4-8 4-6	1-3 0-0 3-5 0-1 3-6 0-2	5-8 3-4 0-0 0-0 5-5 1-1	4 7 3 1 3 5	4 0 3 0 1	10 9 13 6 16	3 0 2 4 1 2	4 0 0 0 1	1 0 1 4 2 0	1 1 0 0 0	18 18 23 20 22 19
Mitchell * Mensah * Gomez * Pulliam * Schakel * Johnson Seiko	2-5 3-6 5-7 3-6 4-8 4-6 0-4	1-3 0-0 3-5 0-1 3-6 0-2 0-3	5-8 3-4 0-0 0-0 5-5 1-1 0-0	4 7 3 1 3 5 4	4 0 3 0 1 1	10 9 13 6 16 9	3 0 2 4 1 2	4 0 0 0 1 1	1 0 1 4 2 0 2	1 1 0 0 0	18 18 23 20 22 19 16
Mitchell * Mensah * Gomez * Pulliam * Schakel * Johnson Seiko Butler	2-5 3-6 5-7 3-6 4-8 4-6 0-4 1-1	1-3 0-0 3-5 0-1 3-6 0-2 0-3 0-0	5-8 3-4 0-0 0-0 5-5 1-1	4 7 3 1 3 5 4 3	4 0 3 0 1 1 0 3	10 9 13 6 16 9 0	3 0 2 4 1 2	4 0 0 0 1 1 1	1 0 1 4 2 0 2	1 1 0 0 0 1	18 18 23 20 22 19 16 14
Mitchell * Mensah * Gomez * Pulliam * Schakel * Johnson Seiko	2-5 3-6 5-7 3-6 4-8 4-6 0-4 1-1 4-9	1-3 0-0 3-5 0-1 3-6 0-2 0-3 0-0 4-8	5-8 3-4 0-0 0-0 5-5 1-1 0-0 4-4	4 7 3 1 3 5 4 3	4 0 3 0 1 1 0 3	10 9 13 6 16 9 0 6	3 0 2 4 1 2 1	4 0 0 0 1 1 1 0	1 0 1 4 2 0 2	1 0 0 0 1 0	18 18 23 20 22 19 16 14 16
Mitchell * Mensah * Gomez * Pulliam * Schakel * Johnson Seiko Butler	2-5 3-6 5-7 3-6 4-8 4-6 0-4 1-1 4-9 0-0	1-3 0-0 3-5 0-1 3-6 0-2 0-3 0-0 4-8 0-0	5-8 3-4 0-0 0-0 5-5 1-1 0-0 4-4 0-0	4 7 3 1 3 5 4 3 1 6	4 0 3 0 1 1 0 3 1	10 9 13 6 16 9 0 6	3 0 2 4 1 2 1 0	4 0 0 0 1 1 1 0	1 0 1 4 2 0 2 1	1 0 0 0 1 0 0	18 18 23 20 22 19 16 14 16
Mitchell * Mensah * Gomez * Pulliam * Schakel * Johnson Seiko Butler Dinwiddie Jr. Tomaic Evans	2-5 3-6 5-7 3-6 4-8 4-6 0-4 1-1 4-9	1-3 0-0 3-5 0-1 3-6 0-2 0-3 0-0 4-8	5-8 3-4 0-0 0-0 5-5 1-1 0-0 4-4	4 7 3 1 3 5 4 3 1 6	4 0 3 0 1 1 0 3	10 9 13 6 16 9 0 6	3 0 2 4 1 2 1 1 0 0	4 0 0 0 1 1 1 0 1 0	1 0 1 4 2 0 2 1 0	1 0 0 0 1 0 0 0	18 18 23 20 22 19 16 14 16 18
Mitchell * Mensah * Gomez * Pulliam * Schakel * Johnson Seiko Butler Dinwiddie Jr. Tomaic Evans Alger	2-5 3-6 5-7 3-6 4-8 4-6 0-4 1-1 4-9 0-0 1-3 0-0	1-3 0-0 3-5 0-1 3-6 0-2 0-3 0-0 4-8 0-0 0-1 0-0	5-8 3-4 0-0 0-0 5-5 1-1 0-0 4-4 0-0 0-0 0-0	4 7 3 1 3 5 4 3 1 6	4 0 3 0 1 1 0 3 1 2 0	10 9 13 6 16 9 0 6 12 0 2	3 0 2 4 1 2 1 1 0 0	4 0 0 0 1 1 1 0 0	1 0 1 4 2 0 2 1 0 1	1 0 0 0 1 0 0 0 0	18 18 23 20 22 19 16 14 16 18 5
Mitchell * Mensah * Gomez * Pulliam * Schakel * Johnson Seiko Butler Dinwiddie Jr. Tomaic Evans	2-5 3-6 5-7 3-6 4-8 4-6 0-4 1-1 4-9 0-0 1-3 0-0	1-3 0-0 3-5 0-1 3-6 0-2 0-3 0-0 4-8 0-0 0-1	5-8 3-4 0-0 0-0 5-5 1-1 0-0 4-4 0-0 0-0	4 7 3 1 3 5 4 3 1 6 1 0	4 0 3 0 1 1 0 3 1 2 0 0	10 9 13 6 16 9 0 6 12 0 2	3 0 2 4 1 2 1 0 0 0	4 0 0 0 1 1 1 0 0 0	1 0 1 4 2 0 2 1 0 1 0 0	1 0 0 0 1 0 0 0 0 0	18 18 23 20 22 19 16 14 16 18 5
Mitchell * Mensah * Gomez * Pulliam * Schakel * Johnson Seiko Butler Dinwiddie Jr. Tomaic Evans Alger Barnett Broughton, Ty	2-5 3-6 5-7 3-6 4-8 4-6 0-4 1-1 4-9 0-0 1-3 0-0 0-1	1-3 0-0 3-5 0-1 3-6 0-2 0-3 0-0 4-8 0-0 0-1 0-0 0-0	5-8 3-4 0-0 0-0 5-5 1-1 0-0 4-4 0-0 0-0 0-0 0-0	4 7 3 1 3 5 4 3 1 6 1 0	4 0 3 0 1 1 0 3 1 2 0 0 0	10 9 13 6 16 9 0 6 12 0 2 0	3 0 2 4 1 2 1 1 0 0 0	4 0 0 0 1 1 1 0 0 0 0	1 0 1 4 2 0 2 1 0 1 0 0 0	1 0 0 0 1 0 0 0 0 0 0	18 23 20 22 19 16 14 16 18 5 4 4
Mitchell * Mensah * Gomez * Pulliam * Schakel * Johnson Seiko Butler Dinwiddie Jr. Tomaic Evans Alger Barnett	2-5 3-6 5-7 3-6 4-8 4-6 0-4 1-1 4-9 0-0 1-3 0-0	1-3 0-0 3-5 0-1 3-6 0-2 0-3 0-0 4-8 0-0 0-1 0-0	5-8 3-4 0-0 0-0 5-5 1-1 0-0 4-4 0-0 0-0 0-0	4 7 3 1 3 5 4 3 1 6 1 0 0	4 0 3 0 1 1 0 3 1 2 0 0	10 9 13 6 16 9 0 6 12 0 2	3 0 2 4 1 2 1 0 0 0	4 0 0 0 1 1 1 0 0 0	1 0 1 4 2 0 2 1 0 1 0 0	1 0 0 0 1 0 0 0 0 0	18 18 23 20 22 19 16 14 16 18 5
Mitchell * Mensah * Gomez * Pulliam * Schakel * Johnson Seiko Butler Dinwiddie Jr. Tomaic Evans Alger Barnett Broughton, Ty	2-5 3-6 5-7 3-6 4-8 4-6 0-4 1-1 4-9 0-0 1-3 0-0 0-1	1-3 0-0 3-5 0-1 3-6 0-2 0-3 0-0 4-8 0-0 0-1 0-0 0-0 0-0	5-8 3-4 0-0 0-0 5-5 1-1 0-0 4-4 0-0 0-0 0-0 0-0 0-0	4 7 3 1 3 5 4 3 1 6 1 0	4 0 3 0 1 1 0 3 1 2 0 0 0	10 9 13 6 16 9 0 6 12 0 2 0	3 0 2 4 1 2 1 1 0 0 0	4 0 0 0 1 1 1 0 0 0 0	1 0 1 4 2 0 2 1 0 1 0 0 0	1 0 0 0 1 0 0 0 0 0 0	18 23 20 22 19 16 14 16 18 5 4 4

Halftime: San Diego State 48, St. Katherine 16. FG%: San Diego State 48.2, St. Katherine 25.0. 3FG%: San Diego State 37.9, St. Katherine 26.9. FT%: San Diego State 81.8, St. Katherine 75.0. Officials: D.G. Nelson, Rick O'Neill, Daryl Gelinas. Technicals: none.



GAME 4 San Diego State 65 Pepperdine 60

Dec. 6, 2020 | San Diego, Calif Viejas Arena | Att.: 0

SAN DIEGO — The San Diego State men's basketball team used a 24-4 run midway through the second half to erase a 16-point deficit and defeat the Pepperdine Waves, 65-60 on Sunday afternoon at Steve Fisher Court at Vieias Arena.

Jordan Schakel led the offense for the Aztecs (4-0) with 17 points, Matt Mitchell finished with 13 and Joshua Tomaic totaled 10 points.

Down 47-31 with 16:16 left in the game, Tomaic, Schakel and Mitchell combined to score 21 of the team's 24 points in a 12:37 span to erase the Waves (2-2) lead and forge a four-point advantage, which they would not relinquish en route to the five-point win.

San Diego State returns to action on Thursday, Dec. 10 at Arizona State. The Aztecs and Sun Devils are scheduled to tip off at 7 p.m. PT.

<u>Pepperdine</u> Edwards 8-18 5-9 1-1 Chukwuka 2-4 1-2 4-6 3-10 0-5 4-4 40 Ross 0-1 Smith 6-9 0-1 26 Ball Polk Jr. 0-0 0-0 14 Dena 0-1 0-0 0-0 TEAM 23-54 7-21 7-10 27 23 60 14 Totals 16 San Diego State FG 3FG Mitchell 4-10 0-2 2-4 0-0 2-2 1-3 1-2 26 Arop 28 Pulliam 0-3 0-1 2-3 Schakel 1-6 6-12 Johnson 0-0 0-0 1-5 Seiko 0-1 0-1 6-8 20 1-7 0-5 0-0 22 Gomez 0-0 0-0 5-6 0-1 Tomaio 0-0 TEAM 21-50 2-19 21-31 38 18 65 15 -11

Halftime: Pepperdine 34, San Diego State 20. FG%: Pepperdine 42.6, San Diego State 42.0. 3FG%: Pepperdine 33.3, San Diego State 10.5. FT%: Pepperdine 70.0, San Diego State 67.7. Officials: Kevin Brill, Deron White, Mike O'Neill. Technicals: Smith (Pepperdine).



GAME 5

San Diego State 80 Arizona State 68

Dec. 10, 2020 | Tempe, Ariz. Desert Financial Arena | Att.: 0

TEMPE, Ariz. - San Diego State was so worried about Arizona State's fast break, it sent three players back on defense after every miss, leaving its two big men to work the offensive glass.

Two against five turned out to be pretty good odds for the hard-working

Jordan Schakel scored 25 points, Nathan Mensah had 17 points and 15 rebounds, and No. 24 San Diego State dominated inside to beat No. 23 Arizona State 80-68 Thursday night.

"We sent the center and the power forward to the offensive glass and those guys did a great job on their own," Aztecs coach Brian Dutcher said. "It was a real key to the game."

The Sun Devils (3-2) got volume-scoring guard Alonzo Verge Jr. back after he missed two games during to COVID-19 contact tracing but were without forward Marcus Bagley due to a lower left leg injury suffered Saturday against Cal.

San Diego State (5-0) already had a size advantage inside, and Bagley's absence turned it into an even bigger strength.

The Aztecs outscored Arizona State 36-9 in the paint and had 17 second-chance points on 11 offensive rebounds against the smaller Sun Devils. San Diego State pulled away with an 18-2 run in the second half to stretch the nation's longest road winning streak to 13 straight games.

"It was probably our closest to a complete game," said Schakel, who shot 5 of 9 from 3. "We still have a long way to go, but it was nice to put that kind of game together this early in the season."

The Sun Devils were pushed to the perimeter most of the night by the bigger Aztecs and, despite a couple of nice runs, didn't make enough outside shots. Arizona State shot 34% and missed 11 straight shots during a key stretch in the second half.

Verge led the Sun Devils with 25 points.

"Do we really care about how hard we've got to play? Do we know how hard we've got to play to beat a team like that?" Arizona State coach Bobby Hurley said. "There were a lot of examples of that tonight."

San Diego State took advantage, scoring 12 points off six offensive rebounds midway through the first half. The 6-10 Mensah had his way inside with 10 points and 10 rebounds in the first half to give the Aztecs a 35-33 lead.

Arizona State missed 11 of its first 15 shots before finding a better offensive rhythm and cleaned up the defensive glass better to rally from an early 12-point deficit.

The Sun Devils struggled against San Diego State's defensive pressure early in the second half and began turning the ball over, leading to a series of transition baskets during a 13-0 Aztecs run.

Arizona State had a stretch of eight minutes without a field goal as San Diego State extended the lead to 59-45.

San Diego Sta	te FG	3FG	FT	R	F	TP	Α	TO	S	В	MP
Mitchell *	1-7	0-4	12-15	5	3	14	2	3	2	0	26
Mensah *	7-12	02	3-4	15	3	17	_1_	_1_	1_	3	27
Arop *	2-4	0-0	0-3	3	3	4	2	4	0	0	18
Pulliam *	3-8	1-2	0-0	1	4	7	2	1	1	0	29
Schakel *	9-15	5-9	2-2	6	_1_	25	0	1	2	0	33
<u>Tomaic</u>	1-4	0-2	1-1	2	4	3	0	0	1_	0	8
<u>Seiko</u>	1-2	0-1	0-0	3	0	2	1	0	0	0	21
Gomez	2-5	2-4	0-0	0	2	6	4	1	0	0	25
Butler	1-4	0-1	0-0	3	0	2	2	1	1	0	12
TEAM				6				0			
Totals	27-61	8-25	18-25	44	20	80	14	12	8	3	200
Arizona State		3FG	FT	R	F	TP	Α	TO	S	В	MP
Graham *											
	4-8	0-0	2-4	4	3	10	0	2	0	2	33
Cherry *	1-3	1-3	0-0	2	4	3	0	0	0	2	12
				2	4 1	3 9	0	0		2 0	
Cherry *	1-3	1-3	0-0	5 5	1 3	3 9 25	0	0	0	2	12 34 30
Cherry * Martin * Verge Jr. * Christopher, J *	1-3 2-8 8-20 2-8	1-3 2-6 7-14 1-5	0-0 3-4	5 5	4 1 3 5	3 9 25 13	0 3 4	0 3 3	0 2 1	2 0	12 34 30 25
Cherry * Martin * Verge Jr. *	1-3 2-8 8-20	1-3 2-6 7-14	0-0 3-4 2-2	2 5 5 5 2	4 1 3 5	3 9 25 13	0 3 4	0 3 3	0 2 1	2 0 0	12 34 30
Cherry * Martin * Verge Jr. * Christopher, J *	1-3 2-8 8-20 2-8 0-3 1-2	1-3 2-6 7-14 1-5	0-0 3-4 2-2 8-8	2 5 5 5 2 0	4 1 3 5 1 4	3 9 25 13 0 3	0 3 4	0 3 3	0 2 1	2 0 0	12 34 30 25
Cherry * Martin * Verge Jr. * Christopher, J * Woods	1-3 2-8 8-20 2-8 0-3	1-3 2-6 7-14 1-5 0-3	0-0 3-4 2-2 8-8 0-2	2 5 5 5 2	4 1 3 5	3 9 25 13	0 3 4 1 3	0 3 3 1	0 2 1 1 0	2 0 0 1	12 34 30 25 22
Cherry * Martin * Verge Jr. * Christopher, J * Woods Lawrence	1-3 2-8 8-20 2-8 0-3 1-2	1-3 2-6 7-14 1-5 0-3 1-1	0-0 3-4 2-2 8-8 0-2 0-0	2 5 5 5 2 0	4 1 3 5 1 4	3 9 25 13 0 3	0 3 4 1 3	0 3 3 1 1	0 2 1 1 0	2 0 0 1 0	12 34 30 25 22 15
Cherry * Martin * Verge Jr. * Christopher, J * Woods Lawrence Osten House Christopher, C	1-3 2-8 8-20 2-8 0-3 1-2 1-3	1-3 2-6 7-14 1-5 0-3 1-1 0-0	0-0 3-4 2-2 8-8 0-2 0-0 0-2	2 5 5 5 2 0 7 1	4 1 3 5 1 4 2	3 9 25 13 0 3 2	0 3 4 1 3 1	0 3 3 1 1 1 0 0	0 2 1 1 0 0	2 0 0 1 0 0	12 34 30 25 22 15 14 13
Cherry * Martin * Verge Jr. * Christopher, J * Woods Lawrence Osten House	1-3 2-8 8-20 2-8 0-3 1-2 1-3	1-3 2-6 7-14 1-5 0-3 1-1 0-0 1-2	0-0 3-4 2-2 8-8 0-2 0-0 0-2	2 5 5 5 2 0 7 1	4 1 3 5 1 4 2	3 9 25 13 0 3 2 3	0 3 4 1 3 1	0 3 3 1 1 1 0	0 2 1 1 0 0	2 0 0 1 0 0 0	12 34 30 25 22 15 14
Cherry * Martin * Verge Jr. * Christopher, J * Woods Lawrence Osten House Christopher, C	1-3 2-8 8-20 2-8 0-3 1-2 1-3 1-3 0-0	1-3 2-6 7-14 1-5 0-3 1-1 0-0 1-2 0-0	0-0 3-4 2-2 8-8 0-2 0-0 0-2 0-0 0-0	2 5 5 5 2 0 7 1	4 1 3 5 1 4 2 0	3 9 25 13 0 3 2 3	0 3 4 1 3 1 1	0 3 3 1 1 1 0 0	0 2 1 1 0 0 0	2 0 0 1 0 0 0 0	12 34 30 25 22 15 14 13

Halftime: San Diego State 35, Arizona State 33. FG%: San Diego State 44.3, Arizona State 34.5. 3FG%: Arizona State 38.2, San Diego State 32.0. FT%: San Diego State 72.0, Arizona State 68.2. Officials: David Hall, Mike Reed, Eric Curry. Technicals: Christopher, J. (Arizona State).



GAME 6 Brigham Young 72 San Diego State 62

Dec. 18, 2020 | San Diego, Calif. Viejas Arena | Att.:

SAN DIEGO – In a normal visit to San Diego State, the BYU Cougars would have to face a trash-talking student section and a sellout crowd of 12,414 at Vieias Arena.

Not this time. Because of COVID-19, Viejas Arena was empty Friday, which allowed the Cougars to focus strictly on the No. 18 Aztecs.

Alex Barcello scored 22 points and Brandon Averette hit a huge 3-pointer with 51 seconds left for BYU, which blew a 17-point lead before beating San Diego State 72-62 despite Matt Mitchell's career-high 35 points.

Playing in the empty arena, without the taunts of The Show, made a huge difference for the Cougars, who are still reviled even though the teams haven't been in the same conference for a decade.

BYU used its size advantage and effective offense to take a 35-20 halftime lead before hanging on in the second half.

Mitchell was remarkable in scoring 26 points in the second half. He spurred a 14-0 run with three 3-pointers and then had a steal and dunk that tied it 61.

But BYU (7-2) regained control and handed San Diego State (5-1) its first loss. The Aztecs won their first 26 games last season and were the nation's last undefeated team en route to a 30-2 record.

After Matt Haarms made a baseline jumper for a 63-61 BYU lead, Mitchell made one of two free throws. Averette then hit a 3 from straight on to put BYU up 66-62 with 51 seconds left.

"We've been doing this so long that can't you just picture that 3?" Pope said. "We beat them without The Show in here, and I don't know if we'd beat them with the Show in here. It's just different. But can't you just hear the gym? Like they're coming back, people are tearing their dothes off and going crazy and on fire. And then Brandon Averette bangs that 3 and the place goes deathly silent.

"That's how it felt when he shot it. In my mind, going live, that's how it felt for him to step up and make that big shot. There were so many huge plays but that's the fun one to talk about."

Barcello made four free throws in the last 35 seconds, sandwiched around a missed 3 by Mitchell, and Connor Harding made two free throws for the Cougars, who had a 40-26 rebounding edge.

Haarms and Averette scored 10 points apiece.

Mitchell said BYU's defense "was fanned out a little bit and gave me space to work, gave me room to get to the basket, get to my spots. Some of my teammates couldn't make shots and I felt like there was a lid on the rim so I got a little more aggressive and shots started falling."

Jordan Schakel had only three points on 1-of-9 shooting after scoring a career-high 25 points in an 80-68 win at Arizona State on Dec. 10.

BYU's biggest lead was 35-18 late in the first half before Mitchell made two free throws to make it 35-20 at halftime. SDSU shot just 25 percent and had eight turnovers in the first 20 minutes. Schakel had no points and missed his only two shots.

Brigham Youn	g FG	3FG	FT	R	F	TP	Α	TO	S	В	MP
Haarms *	5-6	0-1	0-0	8	2	10	0	0	0	_1_	25
Lee *	2-6	0-1	0-0	5	2	4	1	_1_	0	0	16
Averette *	4-9	2-5	0-0	2	2	10	1	4	1	1	27
Barcello *	7-11	2-3	6-6	7	0	22	7	2	1	0	33
Harding *	0-4	0-3	4-4	4	1	4	0	0	1	0	22
Johnson	3-7	1-5	1-2	0	1	8	0	_1_	0	0	24
Lohner	1-3	0-0	2-2	5	5	4	2	3	0	1	20
Harward	1-3	0-0	0-0	4	1	2	2	4	0	0	17
George	0-0	0-0	0-0	0	1	0	0	0	0	0	2
Knell	2-5	2-5	2-2	1	1	8	2	0	1	0	14
TEAM				4				2			
Totals	25-54	7-23	15-16	40	16	72	15	17	4	3	200
San Diono Sta	to FG	3EG	FT	P	F	TP	٨	τo	,	R	MP
San Diego Sta Mitchell *			FT	<u>R</u>	F	TP	A 2	TO	<u>\$</u>	B	<u>MP</u> 31
	te FG 12-17 2-2	3FG 5-9 0-0	FT 6-7 4-5	R 3	F 3	TP 35	A 2 1	TO 2			31
Mitchell *	12-17	5-9	6-7	3	3	35	2	2	2	0	31 24
Mitchell * Mensah *	12-17 2-2	5-9 0-0	6-7 4-5	3	3	35 8	2 1	2	2	0	31
Mitchell * Mensah * Arop *	12-17 2-2 1-5	5-9 0-0 0-2	6-7 4-5 0-0	3 3 4	3 5 1	35 8 2	2 1 0	1 3	0 3	0 3 0	31 24 21
Mitchell * Mensah * Arop * Pulliam *	12-17 2-2 1-5 1-9	5-9 0-0 0-2 0-2	6-7 4-5 0-0 1-2	3 3 4 4	3 5 1 3	35 8 2 3	2 1 0 5	2 1 3 3	2 0 3	0 3 0	31 24 21 31
Mitchell * Mensah * Arop * Pulliam * Schakel *	12-17 2-2 1-5 1-9 1-9	5-9 0-0 0-2 0-2 1-5	6-7 4-5 0-0 1-2 0-0	3 3 4 4 3	3 5 1 3 2	35 8 2 3	2 1 0 5	2 1 3 3	2 0 3 1	0 3 0 0	31 24 21 31 32
Mitchell * Mensah * Arop * Pulliam * Schakel * Johnson *	12-17 2-2 1-5 1-9 1-9 0-2	5-9 0-0 0-2 0-2 1-5 0-0	6-7 4-5 0-0 1-2 0-0 0-0	3 3 4 4 3 2	3 5 1 3 2	35 8 2 3 3	2 1 0 5 1	2 1 3 3 1 0	2 0 3 1 0	0 3 0 0 0	31 24 21 31 32 9
Mitchell * Mensah * Arop * Pulliam * Schakel * Johnson Seiko	12-17 2-2 1-5 1-9 1-9 0-2 2-3	5-9 0-0 0-2 0-2 1-5 0-0 2-3	6-7 4-5 0-0 1-2 0-0 0-0	3 3 4 4 3 2	3 5 1 3 2 0	35 8 2 3 3 0 6	2 1 0 5 1 0	2 1 3 3 1 0	2 0 3 1 0	0 3 0 0 0 0	31 24 21 31 32 9
Mitchell * Mensah * Mensah * Pulliam * Schakel * Johnson Seiko Gomez	12-17 2-2 1-5 1-9 1-9 0-2 2-3 1-5	5-9 0-0 0-2 0-2 1-5 0-0 2-3 0-2	6-7 4-5 0-0 1-2 0-0 0-0 0-0	3 4 4 3 2 1	3 5 1 3 2 0 1	35 8 2 3 3 0 6 2	2 1 0 5 1 0 0	2 1 3 3 1 0 0	2 0 3 1 0 0 2	0 3 0 0 0 0	31 24 21 31 32 9 16
Mitchell * Mensah * Arop * Pulliam * Schakel * Johnson Seiko Gomez Butler	12-17 2-2 1-5 1-9 1-9 0-2 2-3 1-5 0-1	5-9 0-0 0-2 0-2 1-5 0-0 2-3 0-2	6-7 4-5 0-0 1-2 0-0 0-0 0-0 0-0	3 3 4 4 3 2 1 0	3 5 1 3 2 0 1	35 8 2 3 3 0 6 2	2 1 0 5 1 0 0 0	2 1 3 3 1 0 0	2 0 3 1 0 0 2 1	0 3 0 0 0 0 0	31 24 21 31 32 9 16 15

Halftime: Brigham Young 35, San Diego State 20. FG%: Brigham Young 46.3, San Diego State 36.8. 3FG%: San Diego State 36.0, Brigham Young 30.4. FT%: Brigham Young 93.8, San Diego State 73.3. Officials: Chris Rastatler, Larry Spaulding, Kipp Kissinger. Technicals: none.



GAME 7

San Diego State 74 Saint Mary's 49

Dec. 22, 2020 | San Luis Obispo, Calif. Mott Athletics Center | Att.: 0

SAN LUIS OBISPO, Calif. -- Nathan Mensah recorded a career-high 18 points, 13 rebounds and a career-best six blocked shots to lead San Diego State to a 74-49 win over Saint Mary's on Tuesday night in a game played at a neutral site.

Terrell Gomez had 13 points for San Diego State (6-1). Jordan Schakel added 12 points. Matt Mitchell had 10 points.

San Diego State dominated the first half and led 40-20 at halftime. The Gaels' 20 points in the first half marked a season low. shooting just 7-for-28.

Logan Johnson tied his career high with 15 points for the Gaels (8-2), whose eight-game winning streak was broken.



GAME 8

Colorado State 70 San Diego State 67

Jan. 2, 2021 | San Diego, Calif. Viejas Arena | Att.: 0

SAN DIEGO (AP) - John Tonje scored 11 points, and his four-point play with 12.3 seconds left helped carry Colorado State to a 70-67 win over San Diego State on Saturday.

Tonje buried the three and drew a foul on Jordan Schakel to give the Rams a 68-67 lead. Matt Mitchell missed a jumper for SDSU with three seconds remaining and Kendle Moore made two free throws to finish it ,as CSU scored the last 11 points of the game.

The Rams had a 14-0 run earlier in the second half and a 19-0 run in the first half.

The Aztecs led 36-10 led when Terrell Gomez made a three-pointer with 8:15 left before halftime. The Rams (6-1, 3-0 Mountain West) proceeded to outscore San Diego State 23-4 to narrow their deficit to 40-33 at

The comeback is the largest in school and conference history. The Aztecs on 14-of-30 free throws.

David Roddy recorded his third consecutive double-double with 15 points and 12 rebounds for CSU.

Gomez had 19 points for the Aztecs (6-2, 0-1).

The two teams will battle each other once again on Monday, Jan. 4, starting at 6 p.m. PT inside Steve Fisher Court at Viejas Arena.



GAME 9 San Diego State 78 Colorado State 65

Jan. 4. 2021 | San Diego, Calif. Viejas Arena | Att.: 0

SAN DIEGO - Jordan Schakel hit 8-of-11 3-pointers and scored a career-high 28 points as San Diego State rolled past Colorado State 78-65 on Monday night.

Colorado State defeated San Diego State 70-67 on Saturday, setting a school and Mountain West Conference record by erasing a 26-point deficit. In the rally they had a 19-0 first-half run and went 14-0 in the second half before scoring the last 11 points of the game.

In this one the Rams trailed by 29, 42-13, late in the first half and had a 14-0 run early in the second half but never got closer than 14 points until scoring the final basket of the game.

Terrell Gomez had 13 points for San Diego State (7-2, 1-1 Mountain West Conference). Matt Mitchell added 12 points. Nathan Mensah had 11 points.

David Roddy and John Tonje had 15 points for the Rams (6-2, 3-1), whose four-game win streak was broken. Isaiah Stevens had 11 points.

San Diego Sto	ite FG	3FG	FT	R	F	TP	Α	TO	S	В	MP
Mitchell *	1-4	1-2	7-10	4	3	10	2	2	0	1	26
Mensah *	8-9	0-0	2-2	13	2	18	1	2	0	6	25
Arop *	1-5	0-1	0-0	0	0	2	- 1	0	0	0	19
Pulliam *	3-5	0-1	1-2	2	3	7	0	0	0	0	20
Schakel *	2-6	2-5	6-6	2	0	12	0	1	1	0	28
<u>Seiko</u>	1-3	1-3	2-2	5	2	5	0	_1_	0	0	16
Gomez	5-6	3-4	0-0	0	0	13	4	2	_1_	0	25
Tomaic	2-3	0-0	0-0	2	3	4	1	1_	0	2	15
<u>Johnson</u>	0-0	0-0	1-2	4	3	1	1	1	1	2	13
Butler	1-2	0-1	0-0	0	3	2	0	1	1	0	9
Dinwiddie Jr.	0-0	0-0	0-0	0	0	0	0	0	0	0	2
Evans	0-0	0-0	0-0	0	0	0	1	1	0	0	1
TEAM				4				0			
Totals	24-43	7 17	10 24	36	19	74	11	12	4	- 11	000
ioiuis	24-43	/-1/	19-24	30	19	/4	11	12	4	11	200
	24-43 FG		19-24 FT	30 R					-	В	
Saint Mary's Tass *		3FG 0-0			F 	74 TP 4	A 2	12 <u>TO</u>	S 0		MP
Saint Mary's	FG	3FG	FT	R	F	TP	A	TO	s	В	MP 26
Saint Mary's Tass *	FG 2-9	3FG 0-0	FT 0-0	R 7	F 1	TP	A 2	TO	S	B	MP
Saint Mary's Tass * Fotu *	FG 2-9 1-3	3FG 0-0 0-1	FT 0-0 2-2	R 7 2	F 1	TP 4	A 2	TO	S 0	B 0	MP 26 20
Saint Mary's Tass * Fotu * Johnson *	FG 2-9 1-3 4-7	3FG 0-0 0-1 1-2	FT 0-0 2-2 6-10	R 7 2 2	F 1 4 5	TP 4 4 15	A 2 1 1	1 1 1 3	\$ 0 1	B 0 0 0	MP 26 20 34
Saint Mary's Tass * Fotu * Johnson * Mullins *	FG 2-9 1-3 4-7 2-7	3FG 0-0 0-1 1-2 1-5	6-10 0-0	R 7 2 2 2 2	F 1 4 5	TP 4 4 15 5	A 2 1 1 3	1 1 3 1	\$ 0 1 1 2	0 0 0	MP 26 20 34 28
Saint Mary's Tass * Fotu * Johnson * Mullins * Kuhse *	FG 2-9 1-3 4-7 2-7 4-11	3FG 0-0 0-1 1-2 1-5 1-3	6-10 0-0 0-0	R 7 2 2 2 5	F 1 4 5 2	TP 4 4 15 5 9	A 2 1 1 3 0	1 1 3 1 2	\$ 0 1 2	B 0 0 0 0 0 0 0	MP 26 20 34 28 34
Saint Mary's Tass * Fotu * Johnson * Mullins * Kuhse * Bowen	FG 2-9 1-3 4-7 2-7 4-11 1-8	3FG 0-0 0-1 1-2 1-5 1-3 0-4	6-10 0-0 0-1 0-1	R 7 2 2 2 5 6	F 1 4 5 2 0 2	TP 4 4 15 5 9 2	A 2 1 1 3 0 0 0	10 1 3 1 2	\$ 0 1 1 2 1 0	B 0 0 0 0	MP 26 20 34 28 34 20
Saint Mary's Tass * Fotu * Johnson * Mullins * Kuhse * Bowen Saxen	FG 2-9 1-3 4-7 2-7 4-11 1-8 1-3	3FG 0-0 0-1 1-2 1-5 1-3 0-4	6-10 0-1 0-1 0-1	R 7 2 2 2 5 6 1	F 1 4 5 2 0 2	TP 4 4 15 5 9 2 2	A 2 1 1 3 0 0 0 0	1 1 3 1 2 0	\$ 0 1 1 2 1 0 0	B 0 0 0 0 0	MP 26 20 34 28 34 20 11 18 7
Saint Mary's Iass * Fotu * Johnson * Mullins * Kuhse * Bowen Saxen Clinton	FG 2-9 1-3 4-7 2-7 4-11 1-8 1-3 2-7	3FG 0-0 0-1 1-2 1-5 1-3 0-4 0-0 2-6	FT 0-0 2-2 6-10 0-0 0-1 0-1 0-1 0-0	R 7 2 2 2 5 6 1 1 0 1	F 1 4 5 2 0 2 4 0	TP 4 4 15 5 9 2 2 6	A 2 1 1 3 0 0 0 0 0 0	10 1 3 1 2 0 0 0	\$ 0 1 1 2 1 0 0 0 1	B 0 0 0 0 0	MP 26 20 34 28 34 20 11
Saint Mary's	FG 2-9 1-3 4-7 2-7 4-11 1-8 1-3 2-7 1-2	3FG 0-0 0-1 1-2 1-5 1-3 0-4 0-0 2-6 0-1	FT 0-0 2-2 6-10 0-0 0-1 0-1 0-1 0-0	R 7 2 2 2 5 6 1 1 0	F 1 4 5 2 0 2 4 0 3	TP 4 4 15 5 9 2 2 6 6 2	A 2 1 1 3 0 0 0 0 0 0 0 0 0	TO 1 1 3 1 2 0 0 1	\$ 0 1 1 2 1 0 0 1	B 0 0 0 0 0 0 0	MP 26 20 34 28 34 20 11 18 7

Halftime: San Diego State 40, Saint Mary's 20. FG%: San Diego State 55.8, Saint Mary's 31.0. 3FG%: San Diego State 41.2, Saint Mary's 22.7. FT%: San Diego State 79.2, Saint Mary's 53.3. Officials: Mike Reed, Verne Harris, Doran Gotschall, Technicals: Johnson (Saint Mary's).

Colorado St	ate	FG	3FG	FT	R	F	TP	Α	TO	S	В	MP
Thomas	*	0-1	0-0	0-0	1	1	0	0	0	0	0	8
Roddy	*	7-11	1-2	0-0	12	3	15	3	- 1	1	-1	34
Thistlewood	*	5-9	4-7	1-2	3	1	15	1	1	0	0	34
Moore	*	4-8	3-5	2-2	5	3	13	3	3	2	0	34
Stevens	*	3-13	1-6	4-4	4	2	11	9	5	1	0	40
Tonje		3-6	2-3	3-3	2	2	11	0	1	0	0	20
Moors		2-6	0-1	1-2	6	2	5	0	0	0	0	17
Rivera		0-2	0-0	0-0	2	1	0	0	1	0	0	12
Byrd		0-1	0-1	0-0	0	0	0	0	0	0	0	2
TEAM					4				1			
Totals	24	I-57	11-27	11-13	39	15	70	16	13	4	- 1	200
San Diego S			3FG	FT	R	F	TP	A	TO	s	В	MP
		FG 5-14	3FG	FT 3-3	R	F 2	TP	A 3	TO 5	S	B	MP 35
Mitchell												
Mitchell Mensah	*	5-14	1-4	3-3	7	2	14	3	5	1	0	35
Mitchell Mensah Seiko	*	5-14 1-3	1-4 0-0	3-3 2-4	7	2	14	3	5	1 0	0	35 24
Mitchell Mensah Seiko Pulliam	*	5-14 1-3 4-6	1-4 0-0 4-6	3-3 2-4 0-0	7 4 2	1 3	14 4 12	3 2 4	5 0 2	0	0 1 0	35 24 25
Mitchell Mensah Seiko Pulliam	*	5-14 1-3 4-6 0-4	1-4 0-0 4-6 0-1	3-3 2-4 0-0 2-3	7 4 2 5	2 1 3 4	14 4 12 2	3 2 4 6	5 0 2 1	1 0 0	0 1 0	35 24 25 35
Mitchell Mensah Seiko Pulliam Schakel	*	5-14 1-3 4-6 0-4 4-11	1-4 0-0 4-6 0-1 4-9	3-3 2-4 0-0 2-3 0-0	7 4 2 5 5	2 1 3 4 5	14 4 12 2 12	3 2 4 6	5 0 2 1	1 0 0 1 2	0 1 0 0	35 24 25 35 28
Mitchell Mensah Seiko Pulliam Schakel Gomez	*	5-14 1-3 4-6 0-4 4-11 7-15	1-4 0-0 4-6 0-1 4-9 5-9	3-3 2-4 0-0 2-3 0-0 0-0	7 4 2 5 5	2 1 3 4 5	14 4 12 2 12 19	3 2 4 6 1 2	5 0 2 1 1 0	1 0 0 1 2 4	0 1 0 0 0	35 24 25 35 28 30
Mitchell Mensah Seiko Pulliam Schakel Gomez Tomaic	*	5-14 1-3 4-6 0-4 4-11 7-15 2-3	1-4 0-0 4-6 0-1 4-9 5-9 0-0	3-3 2-4 0-0 2-3 0-0 0-0 0-0	7 4 2 5 5 2 3	2 1 3 4 5 0 2	14 4 12 2 12 19 4	3 2 4 6 1 2	5 0 2 1 1 0	1 0 0 1 2 4	0 1 0 0 0	35 24 25 35 28 30 16
Mitchell Mensah Seiko Pulliam Schakel Gomez Tomaic Johnson	*	5-14 1-3 4-6 0-4 4-11 7-15 2-3 0-1	1-4 0-0 4-6 0-1 4-9 5-9 0-0	3-3 2-4 0-0 2-3 0-0 0-0 0-0 0-2	7 4 2 5 5 2 3	2 1 3 4 5 0 2	14 4 12 2 12 19 4	3 2 4 6 1 2 0	5 0 2 1 1 0 0	1 0 0 1 2 4 1	0 1 0 0 0 0	35 24 25 35 28 30 16

Halftime: San Diego State 40, Colorado State 33. FG%: Colorado State 42.1. San Diego State 40.4. 3FG%: San Diego State 46.7, Colorado State 34.7. FT%: Colorado State 84.6, San Diego State 58.3. Officials: Tony Padilla, Tommy Nunez, Brad Ferrie. Technicals: Seiko (San Diego

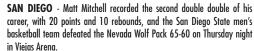
Colorado Stat	e FG	3FG	FT	R	F	TP	Α	TO	S	В	MP
Moors *	4-7	0-1	1-2	2	2	9	0	2	0	0	22
Roddy *	4-7	0-0	7-12	5	4	15	1	3	1_	_1_	38
Thistlewood *	1-8	0-6	3-3	0	5	0	0	0	0	0	26
Stevens *	4-10	1-3	2-2	9	1	11	10	4	3	0	40
Rivera *	1-4	1-2	0-0	2	3	3	1	2	1_	0	19
Tonje	4-7	3-4	4-4	2	2	15	0	2	0	0	26
Byrd	2-4	2-4	1-1	0	1	7	2	2	1_	0	21
Thomas	0-0	0-0	0-1	_1_	0	0	1	0	1_	0	8
TEAM				6				2			
Totals	20-47	7-20	18-25	27	16	65	15	17	7	- 1	200
San Diego Sto	ite FG	3FG	FT	R	F	TP	Α	TO	S	В	MP
San Diego Sto Mitchell *	te FG 4-5	3FG 2-3	FT 2-3	R 2	F	TP	A 2	TO 2	S	B	MP 33
					_		2				
Mitchell *	4-5	2-3	2-3	2	4	12	2	2	1	0	33
Mitchell * Mensah *	4-5 5-6	2-3 0-0	2-3 1-4	2	4	12 11	2	2	1 0 1 0	0	33 24
Mitchell * Mensah * Seiko *	4-5 5-6 0-6	2-3 0-0 0-5	2-3 1-4 0-0	2 8 0	4 4 2	12 11 0	2 0 2	2 2 1	1 0 1	0 3 0	33 24 20
Mitchell * Mensah * Seiko * Pulliam *	4-5 5-6 0-6 2-5	2-3 0-0 0-5 0-0	2-3 1-4 0-0 0-0	2 8 0 3	4 4 2 0	12 11 0 4	2 0 2 5	2 2 1	1 0 1 0	0 3 0	33 24 20 28
Mitchell * Mensah * Seiko * Pulliam * Schakel *	4-5 5-6 0-6 2-5 9-12	2-3 0-0 0-5 0-0 8-11	2-3 1-4 0-0 0-0 2-2	2 8 0 3	4 4 2 0 4	12 11 0 4 28	2 0 2 5 3	2 2 1 1 2	1 0 1 0 2	0 3 0 0	33 24 20 28 28
Mitchell * Mensah * Seiko * Pulliam * Schakel * Gomez	4-5 5-6 0-6 2-5 9-12 5-9	2-3 0-0 0-5 0-0 8-11 3-6	2-3 1-4 0-0 0-0 2-2 0-0	2 8 0 3 9	4 4 2 0 4	12 11 0 4 28 13	2 0 2 5 3 4	2 2 1 1 2 4	1 0 1 0 2	0 3 0 0 0	33 24 20 28 28 30
Mitchell * Mensah * Seiko * Pulliam * Schakel * Gomez Butler	4-5 5-6 0-6 2-5 9-12 5-9 2-5	2-3 0-0 0-5 0-0 8-11 3-6 0-1	2-3 1-4 0-0 0-0 2-2 0-0 0-0	2 8 0 3 9	4 4 2 0 4 1 4	12 11 0 4 28 13 4	2 0 2 5 3 4	2 2 1 1 2 4	1 0 1 0 2 1	0 3 0 0 0 0	33 24 20 28 28 30 13
Mitchell * Mensah * Seiko * Pulliam * Schakel * Gomez Butler Tomaic	4-5 5-6 0-6 2-5 9-12 5-9 2-5 1-2	2-3 0-0 0-5 0-0 8-11 3-6 0-1	2-3 1-4 0-0 0-0 2-2 0-0 0-0 1-2	2 8 0 3 9 1 1 3	4 4 2 0 4 1 4 3	12 11 0 4 28 13 4	2 0 2 5 3 4 1	2 2 1 1 2 4 1	1 0 1 0 2 1 1	0 3 0 0 0 0 0	33 24 20 28 28 30 13

Halftime: San Diego State 450, Colorado State 27. FG%: San Diego State 45.8, Colorado State 42.6 . **3FG%:** San Diego State 51.9, Colorado State 35.0. **FT%:** Colorado State 72.0, San Diego State 54.5. Officials: Randy McCall, Verne Harris, Chris Rastatter. Technicals: none.



GAME 10 San Diego State 65 Nevada 60

Jan. 7, 2021 | San Diego, Calif. Viejas Arena | Att.: 0



Nevada led 60-58 with 2:04 to play, when senior guard Jordan Schakel hit a three pointer to put SDSU up 61-60. Down the stretch, Mitchell and junior forward Nathan Mensah hit two free throws each to secure the victory.

In a game in which neither team led by more than seven points, there were six lead changes and seven ties, San Diego State improves to 8-3 overall and 2-1 in Mountain West Conference action.

Mensah added 16 points, including a career-best 8-of-10 from the free throw line, and seven rebounds for the Aztecs. Trey Pulliam, a senior guard, added 10 points, reaching double figures for the second time in his major college career.

The teams got off to a hot shooting start. The Aztecs went 8-of-8 to open the game and didn't miss a shot until the 12:39 mark. Over the same time span, Nevada (8-4, 3-2 MW) was 5-of-8, but the teams then went a combined 1-of-17 over the next 8:04 and a defensive battle ensued.

The teams went to the locker room with San Diego State leading 32-28. The Aztecs improved to 7-1 this season and 68-10 in the Brian Dutcher era when they lead at the half.

Mensah finished the first 20 minutes with a team-high 11 points. It marked the second game in a row the Accra, Ghana native, reached double figure scoring and the third time in his career he has had back-to-back games of 10-plus points. Mensah provided 16 of the team's 26 point in the paint and provided as many points in the lane as the entire Nevada roster.

In the second half, Mitchell scored 18 of San Diego State's 33 points and with his 20 points in the game, moved passed Chad Nelson, Kyle Spain and Xavier Thames on the program's career-scoring list. The Riverside, Calif., native, has scored 1,239 career points which ranks 14th all time for the Azters

Grant Sherfield finished with a game-high 22 points for the Wolf Pack.
Desmond Cambridge added 16 points.

The team's starting five provided 90.4 percent of the scoring (113-of-124 points). San Diego State's bench outscored the Nevada bench 8-to-4).



GAME 11

San Diego State 69 Nevada 67

Jan. 9, 2021 | San Diego, Calif. Viejas Arena | Att.: 0

SAN DIEGO - Matt Mitchell had 20 points and Trey Pulliam made a runner at the buzzer to help San Diego State narrowly beat Nevada 69-67 on Saturday night.

Mitchell made all 11 of his foul shots. He added eight rebounds. Nathan Mensah had 15 points and Pulliam finished with seven for San Diego State (9-2, 3-1 Mountain West Conference).

Nevada's Grant Sherfield, who finished with 20 points and nine assists, hit a deep contested 3-pointer to make it 67-all with 4.6 seconds to play. Pulliam took the in-bound pass, raced down court to the left block and kissed a running floater off the backboard and in as time expired.

Jordan Schakel, the Aztecs' second-leading scorer heading into the contest at 14 points per game, shot only 20 percent for the game (2 of 10).

Desmond Cambridge Jr. added 17 points and K.J. Hymes had 14 points for the Wolf Pack (8-5, 3-3).

The Aztecs improve to 2-0 against the Wolf Pack for the season. San Diego State defeated Nevada 65-60 last Thursday.

BIG PICTURE

San Diego State: Wins its third consecutive Mountain West Conference game and sets up an early season showdown at Utah State (9-3 overall' 6-0 Mountain West) on Thursday and Saturday.

<u>Nevada:</u> Played two very good games at Viejas Arena this week but came a way with a pair of narrow losses (65-60 on Thursday and 69-67 on Saturday). The Wolf Pack has now lost nine consecutive games at San Diego State dating back to Nov. 14, 1998.

THEY SAID IT

"I just know I had four seconds on the clock. Coach is always talking to us about how many dribbles you can have in the amount of time you have (left), so I had four seconds and four dribbles. I just tried to get it down and get it up on the rim. I knew if I missed, Nate (Mensah) or Matt (Mitchell) would come to try and clean it up, so I just tried to get a shot off." - SDSU senior quard Trey Pulliam.

"To be honest with you, I was trying to take a timeout. Basketball is a game of momentum and sometimes, you can draw something up and it's not as good as what you got (in the moment). I do not mind taking it out and just going up the floor. We have done that for years, dating back to DJ Gay and the Colorado State game [Feb. 2, 2011]. (With) the current state of the game, (it is about) just trusting in your players. I had no problem, they got it out. I just wanted to make sure we attacked to the basket. and Trey did. He attacked hard to the basket and he made a really a clutch game-winning shot to get us a victory tonight." - SDSU head coach Brian Dutcher.



GAME 12 Utah State 57 San Diego State 45

Jan. 14, 2021 | Logan, Utah Dee Glen Smith Spectrum | Att.: 1,585

LOGAN, Utah - San Diego State suffered its worst shooting night of the 2020-21 season, hitting just 17-of-51 shots (31.5 percent), and watched its Division I leading 13-game road winning streak come to an end in a 57-45 loss at Utah State on Thursday evening.

Junior forward Nathan Mensah was one of the bright spots going 6-of-9 from the floor and totaling 13 points to lead the Aztecs. It was the fourth consecutive game in double figures and sixth of the season for the Accra, Ghana native. He also added nine rebounds, three steals, two blocks and an assist

The only other player in double figures for San Diego State was senior forward Matt Mitchell, who finished with 10 points, two assist and two rebounds. Mitchell has reached double-digit scoring in each of the teams 12 games.

The Aztecs (9-3, 3-2 Mountain West) were limited to 20 points in the first half, the third game this year they have reached that total in the first 20 minutes. On the previous two occasions they came out in the second half and totaled 45 against Pepperdine, in a 65-60 win, and had 42 points against BYU, but lost 62-72. Against Utah State (10-3, 7-3 MW) they outscored the Aggies in the second half, totaling 25 points, couldn't overcome its tough shooting night.

San Diego State had a 5-2 lead on the three pointer from senior guard Trey Pulliam two minutes into the game and was up 7-4 after a Mensah bucket with 16:59 to play in the half, but 11 turnovers in the first 20 minutes combined with the Aggies shooting 14-of-29 (48.3 percent) gave Utah State to a 33-20 halftime advantage.

In the second half, San Diego State cut the lead to five points on two occasions, but could get no closer in the 12-point loss. Both teams set season lows for scoring in the second half. Utah State totaled 24 points in the second half, the lowest of the season for the hosts, while the 25 points in the second half for San Diego State marked the fewest of the season for the road team.

For Utah State, Neemias Queta tallied 14 points and 16 rebounds to lead the Aggies to their ninth consecutive victory. Brock Miller led all scorers with 16 points.

The teams have little time to prepare for game two of this series. The tip off is scheduled for 10:30 a.m. PT on Saturday and will be broadcast on CBS.

Nevada	FG	3FG	FT	R	F	TP	Α	TO	S	В	MP
Washington *	2-4	0-0	5-7	4	4	9	0	2	0	-1	25
Coleman *	0-5	0-3	2-2	3	2	2	- 1	0	0	0	30
Meeks *	3-4	1-2	0-0	4	5	7	0	2	1	0	29
Cambridge *	6-13	4-6	0-0	5	3	16	2	3	1	1	30
Sherfield *	8-19	2-6	4-4	5	3	22	5	2	2	0	34
Hymes	1-4	0-0	0-0	4	1	2	_1_	0	0	2	15
Robinson	0-1	0-0	0-0	4	0	0	0	0	0	1	11
Milling	1-7	0-3	0-0	0	1	2	3	0	1	0	26
Huseinovic	0-0	0-0	0-0	0	0	0	0	0	0	0	1
TEAM				2				0			
Totals	21-57	7-20	11-13	31	19	60	12	9	5	5	200
San Diego St	ate FG	3FG	FT	R	F	TP	Α	TO	s	В	MP
Mitchell *	5-12	1-3	9-10	10	2	20	0	4	2	1	34
Mensah *	4-7	0-0	8-10	7	4	16	1	2	1	2	26
Seiko *	1-2	1-2	0-0	2	0	3	_1_	2	0	0	22
Pulliam *	4-9	0-2	2-2	3	1	10	1	0	0	0	31
Schakel *	3-6	2-4	0-0	5	2	8	3	0	0	1	33
Gomez	0-5	0-2	0-0	0	1	0	3	1	0	0	24
Arop	2-3	1-2	0-0	- 1	0	5	1	0	0	0	8
Butler	1-2	1-1	0-0	1	1	3	0	1	0	0	9
Tomaic	0-3	0-0	0-0	3	3	0	0	0	1	0	14

Halftime: San Diego State 32, Nevada 28. FG%: San Diego State 40.8, Nevada 36.8. 3FG%: San Diego State 37.5, Nevada 35.0. FT%: San Diego State 86.4, Nevada 84.6. Officials: Mike Reed, Glen Mayberry, Deron White. Technicals: none.

20-49 6-16 19-22 35 14 65 10 10

Totals

Nevada	FG	3FG	FT	R	F	TP	Α	TO	S	В	MP
Washington *	0-1	0-0	0-0	2	3	0	0	0	0	0	7
Coleman *	2-3	1-1	0-0	0	2	5	3	3	0	0	31
Meeks *	2-6	1-3	0-0	5	4	5	0	1	0	0	16
Cambridge *	7-16	3-8	0-1	2	1	17	2	2	1	2	34
Sherfield *	5-12	2-6	8-9	4	0	20	9	2	3	0	37
Robinson	2-3	0-0	0-0	7	4	4	0	_1_	_1_	0	28
Hymes	5-9	0-1	4-5	3	3	14	1	1	1	1	23
Milling	1-3	0-1	0-0	3	1	2	1	1	1	0	18
Henry	0-0	0-0	0-0	1	0	0	0	1	0	0	5
TEAM				3				1			
Totals	24-52	7-20	12-15	30	18	67	16	13	7	3	200
ioiuis	24-33	7-20	12-13	30	10	07	10	13	,	3	200
San Diego St		3FG	FT	R	10 F	TP	Α	13 TO	s	В	MP
									•	-	
San Diego St	ate FG	3FG	FT	R	F	TP	A	TO	s	В	MP
San Diego St Mitchell *	ate FG 4-7	3FG	FT	R 8	F	TP 20	A 3	TO	S	B	MP 32
San Diego St Mitchell * Mensah *	ate FG 4-7 6-11	3FG 1-2 0-0	FT 11-11 3-6	R 8 6	F 3	TP 20	A 3	TO 2 2	\$ 0	B 0	MP 32 28
San Diego St Mitchell * Mensah * Seiko *	ate FG 4-7 6-11 2-5	3FG 1-2 0-0 2-5	FT 11-11 3-6 0-0	8 6	F 3 1 3	TP 20 15 6	A 3 1	TO 2 2 1	\$ 0 1	B 0 1 0	MP 32 28 32
San Diego St Mitchell * Mensah * Seiko * Pulliam *	ate FG 4-7 6-11 2-5 3-6	3FG 1-2 0-0 2-5 1-3	FT 11-11 3-6 0-0 0-0	R 8 6 1	F 3 1 3 3	TP 20 15 6 7	A 3 1 0 3	TO 2 2 1 3	\$ 0 1 0	B 0 1 0 0 0	MP 32 28 32 23
San Diego St Mitchell * Mensah * Seiko * Pulliam * Schakel *	4-7 6-11 2-5 3-6 2-10	3FG 1-2 0-0 2-5 1-3 1-6	FT 11-11 3-6 0-0 0-0 2-3	R 8 6 1 2	F 3 1 3 3 2	TP 20 15 6 7 7	A 3 1 0 3 2	TO 2 2 1 3 0	\$ 0 1 0	B 0 1 0 0 0 0 0	MP 32 28 32 23 31
San Diego St Mitchell * Mensah * Seiko * Pulliam * Schakel * Gomez	4-7 6-11 2-5 3-6 2-10 2-7	3FG 1-2 0-0 2-5 1-3 1-6 2-6	FT 11-11 3-6 0-0 0-0 2-3 0-0	R 8 6 1 2 4 5	F 3 1 3 3 2 0	TP 20 15 6 7 7 6	A 3 1 0 3 2 3	10 2 2 1 3 0	\$ 0 1 0 1	B 0 1 0 0	MP 32 28 32 23 31 20
San Diego St Mitchell * Mensah * Seiko * Pulliam * Schakel * Gomez Arop	4-7 6-11 2-5 3-6 2-10 2-7 3-4	3FG 1-2 0-0 2-5 1-3 1-6 2-6 0-0	FT 11-11 3-6 0-0 0-0 2-3 0-0 0-0	R 8 6 1 2 4 5	F 3 1 3 3 2 0 2	TP 20 15 6 7 7 6 6 6	A 3 1 0 3 2 3 0	TO 2 2 1 3 0 2 0	\$ 0 1 0 1 0	B 0 1 0 0 0 0	MP 32 28 32 23 31 20

Halftime: San Diego State 34, Nevada 31. FG%: Nevada 45.3, San Diego State 43.4. 3FG%: Nevada 35.0, San Diego State 31.8. FT%: San Diego State 80.0, Nevada 80.0. Officials: David Hall, Larry Spaulding, Jim Schipper. Technicals: none.

23-53 7-22 16-20 33 18 69 13 13 4

Totals

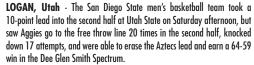
San Diego	Stat	e FG	3FG	FT	R	F	TP	Α	TO	S	В	MP
Mitchell	*	4-11	1-2	1-2	2	2	10	2	5	0	0	26
Mensah	*	6-9	0-0	1-2	9	1	13	1	5	3	2	25
Seiko	*	1-4	1-4	0-0	2	1	3	2	0	1	0	27
Pulliam	*	1-6	1-2	1-2	5	1	5	2	1	2	0	27
Schakel	*	3-10	2-6	0-0	3	1	8	1	0	3	0	34
Johnson		0-2	0-1	0-0	1	0	0	0	0	0	0	5
Gomez		0-3	0-1	0-0	2	0	0	2	0	0	0	21
Butler		0-0	0-0	0-0	0	1	0	0	2	0	0	3
Tomaic		1-5	0-3	2-2	4	1	4	0	1	1	0	12
Arop		1-4	0-2	0-1	2	2	2	0	2	0	0	20
TEAM				1_	_1_			0				
Totals		17-54	5-21	6-9	34	11	45	10	16	10	2	200
					٠.							
Utah State	е	FG	3FG	FT	R	F	TP	A	TO	S	В	MP
Utah State	e	FG 2-7	3FG 0-1	FT 0-0	-	F 2				S 2	B	
					R		TP	A	то			MP
Bean	*	2-7	0-1	0-0	R 4	2	TP 4	A 3	TO	2	2	MP 29
Bean Queta	*	2-7 7-11	0-1 0-1	0-0	R 4 16	2	TP 4	A 3	TO	3	2	MP 29 33
Bean Queta Miller	*	2-7 7-11 5-11	0-1 0-1 4-10	0-0 0-0 2-2	R 4 16 2	3 2	TP 4 14 16	A 3 1 2	10 1 4	3	1 0	MP 29 33 34
Bean Queta Miller Worster	* * * *	2-7 7-11 5-11 2-6	0-1 0-1 4-10 1-3	0-0 0-0 2-2 0-0	R 4 16 2 4	2 3 2 2	TP 4 14 16 5	A 3 1 2 3	10 1 4 1 6	2 3 0	2 1 0	MP 29 33 34 28
Bean Queta Miller Worster Anthony	* * * *	2-7 7-11 5-11 2-6 1-4	0-1 0-1 4-10 1-3 0-2	0-0 0-0 2-2 0-0 0-0	R 4 16 2 4 5	2 3 2 2 0	TP 4 14 16 5 2	A 3 1 2 3 2	TO 1 4 1 6 2	2 3 0 1	2 1 0 1	MP 29 33 34 28 34
Bean Queta Miller Worster Anthony Bairstow	* * * *	2-7 7-11 5-11 2-6 1-4 2-3	0-1 0-1 4-10 1-3 0-2 1-1	0-0 0-0 2-2 0-0 0-0 0-0	R 4 16 2 4 5	2 3 2 2 0 0	TP 4 14 16 5 2 5	A 3 1 2 3 2 0	10 1 4 1 6 2	2 3 0 1 1	2 1 0 1 0	MP 29 33 34 28 34 8
Bean Queta Miller Worster Anthony Bairstow Ashworth	* * * *	2-7 7-11 5-11 2-6 1-4 2-3 2-7	0-1 0-1 4-10 1-3 0-2 1-1 1-3	0-0 0-0 2-2 0-0 0-0 0-0	R 4 16 2 4 5 1	2 3 2 2 0 0	TP 4 14 16 5 2 5 5 5	A 3 1 2 3 2 0 3 3	10 1 4 1 6 2 1	2 3 0 1 1 0	2 1 0 1 0 0	MP 29 33 34 28 34 8 16
Bean Queta Miller Worster Anthony Bairstow Ashworth Anderson	* * * *	2-7 7-11 5-11 2-6 1-4 2-3 2-7 2-4	0-1 0-1 4-10 1-3 0-2 1-1 1-3 2-2	0-0 0-0 2-2 0-0 0-0 0-0 0-0	R 4 16 2 4 5 1 2	2 3 2 2 0 0 0	TP 4 14 16 5 2 5 5 6	A 3 1 2 3 2 0 3 0	10 1 4 1 6 2 1 1	2 3 0 1 1 0	2 1 0 1 0 0 0	MP 29 33 34 28 34 8 16

Halftime: Utah State 33, San Diego State 20. FG%: Utah State 43.4, San Diego State 31.5.
3FG%: Utah State 39.1, San Diego State 23.8. FT%: Utah State 100.0, San Diego State 66.7.
Officials: Chris Rastatter. Bob Staffen. Tony Padilla. Technicals: team (San Diego State).



GAME 13 Utah State 64 San Diego State 59

Jan. 16, 2021 | Logan, Utah Dee Glen Smith Spectrum | Att.: 1,638



It was the second consecutive loss for SDSU, which had not suffered back-to-back defeats in its last 48 games dating back to March 6 & 9, 2019. Before being snapped the streak was tied for the third longest in Division I.

The Aztecs (9-4, 3-3 Mountain West) got nearly half of its 59 points from two guards who came off the bench. Senior Terrell Gomez led SDSU with 16 points and freshman Lamont Butler finished with a season-high 13 points. Add senior guard Jordan Schakel's 11 points to the 29 from Gomez and Butler, and the threesome totaled 67.7 percent of the team scoring (40-of-59 points).

In addition to his season-best 13 points, Butler, who is the only Aztec freshman to appear in every game this season, played 25 minutes and had a game-high five steals, both season bests for the Moreno, Valley, Calif., native.

Senior forward Nathan Mensah and sophomore forward Keshad Johnson led SDSU with five rebounds and senior guard Trey Pulliam finished with seven points and two assists.

After struggling from the floor two nights earlier, San Diego State outshot the Aggies 41.1 percent (23-of-56) to 37.3 percent (19-of-51), including going 13-of-27 (48.1 percent) in the first half. The Aztecs held Utah State (11-3, 8-0 MW) to a season-low 22 first half points. But with a 12-2 run to open the second half, Utah State tied the game at 34-34 with 16:28 to play.

The game was back-and-forth over the succeeding 13 minutes with eight lead changes, five ties and neither team able to generate more than a four-point lead. Finally, at the 4:28 mark, the Aggies took a lead which it would not relinquish on its way to its 10th straight win. In the final 4:32, Utah State went to the line 10 times and made nine of their attempts and the Azters were 2-of-3 over the same time frame.

Utah State's Steven Ashworth led all scorers with 17 points. Brock Miller totaled 11 points and Neemias Queta chipped in with 10 points and 10 rehounds



GAME 14 San Diego State 98 Air Force 61

Jan. 22, 2021 | Colorado Springs, Colo. Clune Arena | Att.: 0

Colorado Springs, Colo. - Nearly six minutes into the first half, the San Diego State men's basketball team trailed 6-5 at Air Force, but then ignited the afterburners and went on a 47-10 run to end the half en route to a 98-61 victory over the Falcons on Friday night in Clune Arena.

The 37-point margin of victory was the largest ever for San Diego State in a Mountain West Conference road game, while the Aztecs handed the Falcons their largest home defat in nearly nine years.

San Diego State used an efficient offense, shooting 54.5 percent from the field and making 13 three-point field goals and a high-pressure defensive effort, forcing Air Force into 27 turnovers (its most since 1999) to cruise to its widest margin of victory in the 84-game history of the series.

Five Aztecs scored in double figures led by 18 points from Jordan Schakel. Aguek Arop and Adam Seiko each scored a career-high 14 points and Nathan Mensah and Keith Dinwiddie Jr, contributed 13 points each. For Dinwiddie Jr., his 13 points were also a career best.

The Aztecs forced 27 turnovers, including 15 steals, and converted them into 39 points and its bench outscored Air Force 57-to-26.

AJ Walker led the Falcons with 17 points and Ameka Akaya added 12.

The teams play the second game of a two-game series on Sunday with
the tip scheduled for 8 p.m. MT.

BOUNCE BACK

After suffering its first two-game losing streak in a 48-game stretch, San Diego State took control early with a 22-0 run. The Aztecs have now gone 97 straight games without suffering a three-game losing streak.

GOOD ON THE ROAD

San Diego State is now 14-2 in its last 16 road games dating back to late in the 2018-19 campaign.

San Diego Sta	te FG	3FG	FT	R	F	TP	Α	TO	S	В	MP
Mensah *	1-5	0-0	1-5	5	2	3	0	1	0	1	21
Arop *	0-1	0-0	0-0	3	3	0	1	1	1	0	13
Seiko *	1-3	0-1	0-0	2	0	2	1	2	0	0	22
Pulliam *	3-10	1-3	0-0	4	4	7	2	1	0	0	29
Schakel *	5-9	1-5	0-0	3	4	-11	0	1	0	1	23
Johnson	0-0	0-0	2-4	5	_1_	2	_1_	_1_	0	_1_	20
Gomez	5-13	4-7	2-2	1	4	16	1	0	0	0	26
Butler	6-8	0-1	1-2	2	0	13	1	3	5	0	25
Tomaic	2-7	0-2	1-2	3	4	5	0	0	0	0	21
TEAM				4	_1_			2			
Totals	23-56	6-19	7-15	32	23	59	7	12	6	3	200
Utah State	FG	3FG	FT	R	F	TP	Α	TO	S	В	MP
Utah State Bean *	FG	3FG 0-2	FT 2-2	R	F	TP 4	A	TO	S	B	<u>MP</u> 27
Bean *	1-9	0-2	2-2	6	3	4	0	3	1	0	27
Bean * Queta *	1-9 4-6	0-2 0-0	2-2 2-6	6	3	4 10	0	3 5	1	0	27 29
Bean * Queta * Miller *	1-9 4-6 4-8	0-2 0-0 3-6	2-2 2-6 0-0	6 10 2	3 5 3	10 11	0 4 0	3 5 0	1 1	0 5 0	27 29 34
Bean * Queta * Miller * Worster *	1-9 4-6 4-8 2-7	0-2 0-0 3-6 1-3	2-2 2-6 0-0 0-0	6 10 2 4	3 5 3	4 10 11 5	0 4 0 2	3 5 0 2	1 1 0	0 5 0	27 29 34 23
Bean * Queta * Miller * Worster * Anthony *	1-9 4-6 4-8 2-7 2-6	0-2 0-0 3-6 1-3 0-1	2-2 2-6 0-0 0-0 2-3	6 10 2 4 7	3 5 3 1	4 10 11 5 6	0 4 0 2 2	3 5 0 2 3	1 1 0 2	0 5 0 1	27 29 34 23 32
Bean * Queta * Miller * Worster * Anthony * Bairstow	1-9 4-6 4-8 2-7 2-6 1-1	0-2 0-0 3-6 1-3 0-1 0-0	2-2 2-6 0-0 0-0 2-3 0-0	6 10 2 4 7	3 5 3 1 1	4 10 11 5 6 2	0 4 0 2 2	3 5 0 2 3	1 1 1 0 2	0 5 0 1 0	27 29 34 23 32 8
Sean * Queta *	1-9 4-6 4-8 2-7 2-6 1-1 3-8	0-2 0-0 3-6 1-3 0-1 0-0 3-6	2-2 2-6 0-0 0-0 2-3 0-0 8-8	6 10 2 4 7 0	3 5 3 1 1 1 3	4 10 11 5 6 2 17	0 4 0 2 2 2 0	3 5 0 2 3 1	1 1 1 0 2 0	0 5 0 1 0 0	27 29 34 23 32 8 23
Sean	1-9 4-6 4-8 2-7 2-6 1-1 3-8 2-6	0-2 0-0 3-6 1-3 0-1 0-0 3-6 0-3	2-2 2-6 0-0 0-0 2-3 0-0 8-8 5-6	6 10 2 4 7 0 2	3 5 3 1 1 1 3 2	4 10 11 5 6 2 17 9	0 4 0 2 2 2 0	3 5 0 2 3 1 0	1 1 1 0 2 0 0	0 5 0 1 0 0	27 29 34 23 32 8 23 20

Halftime: Son Diego State 32, Utah State 22. FG%: Son Diego State 41.1, Utah State 37.3. 3FG%: Utah State 33.3, Son Diego State 31.6. FT%: Utah State 76.0, Son Diego State 46.7. Officials: Michael Irving, Kelly Self, Brent Meaux. Technicals: team (Son Diego State).

San Diego St	ate FG	3FG	FT	R	F	TP	Α	TO	S	В	MP
Gomez *	1-8	1-6	0-0	0	2	3	4	1_	4	0	27
Pulliam *	0-2	0-1	0-0	5	0	0	6	1_	2	0	22
Butler *	2-6	1-2	2-2	4	4	7	5	6	3	0	26
Schakel *	7-13	3-6	1-2	2	0	18	_1_	0	_1_	0	24
Mensah *	5-6	0-0	3-5	7	4	13	0	3	_1_	0	16
<u>Johnson</u>	3-5	0-1	0-2	6	2	6	2	1_	0	0	19
<u>Seiko</u>	5-7	4-6	0-2	0	0	14	5	0	0	0	18
Evans	1-1	1-1	0-0	2	0	3	0	2	0	0	9
Alger	1-1	0-0	1-1	0	0	3	0	0	0	0	3
Barnett	0-0	0-0	0-0	0	0	0	1	1	1_	0	4
Tomaic	1-3	0-0	2-4	5	5	4	1	1	0	0	9
Dinwiddie Jr.	5-9	3-6	0-0	1	0	13	2	0	0	0	13
Arop	5-5	0-0	4-6	2	_1_	14	0	0	3	_1_	10
TEAM				4				0			
Totals	36-66	13-29	13-24	38	18	98	27	16	15	1	200
				_	_					_	
Air Force	FG	3FG	FT	R	F	TP	A	TO	S	В	MP
McClintock *	1-5	1-4	3-4	3	2	6	2	4	2	0	29
Joyce *	1-4	1-4	0-0	3	2	3	3	4	4	0	32
<u>Walker</u> *	6-10	3-4	2-4	3	0	17	2	4	1	0	37
Jackson *	3-4	1-2	2-3	1	5	9	0	5	1	1	19
<u>Van Soelen</u> *	0-0	0-0	0-0	0	5	0	0	1	0	0	12
<u>Octave</u>	1-2	0-0	0-0	1	0	2	3	1	0	0	9
Akaya	5-8	1-4	1-1	2	4	12	2	3	1_	0	30
Taylor	3-4	2-3	0-1	1	1	8	0	_1_	0	0	21
Haut	2-3	0-0	0-0	1	0	4	1	0	0	0	11
TEAM				2				4			
Totals	22-40	9-21	8-13	17	19	61	13	27	9	- 1	200

Halftime: San Diego State 52, Air Force 16 . FG%: Air Force 55.0, San Diego State 54.5. 3FG%: San Diego State 44.8, Air Force 42.9. FT%: Air Force 61.5, San Diego State 54.2. Officials: Eric Curry, Tony Padilla, D.G. Nelson. Technicals: none.

A_F

GAME 15 San Diego State Air Force

Jan. 24, 2021 | Colorado Springs, Colo. Clune Arena | Att.:

SAN DIEGO STATE SCHEDULE/RESULTS

Record: 10-4 (Home: 7-2, Away: 2-2, Neutral: 1-0) **Mountain West: 4-3** (Home: 3-1, Away: 1-2)

Nov. 25 TV/TV V2(27) UCLA W 73-58 W1 1-0 Mitchell Schakel-15 Mersch - 7 Pullion - 6		SDSU						San Diego St	tate High			
Nov. 27	Date	NR	Opponent	SDS	U Result	W-L	Record	MW		Rebounder	Assists	Attendance
Dec. 2	Nov. 25	rv/rv	(22/21) UCLA	W	73-58	W1	1-0		Mitchell, Schakel - 15	Mensah - 7	Pulliam - 6	
Dec. 6	Nov. 27	rv/rv	UC IRVINE (D)	W	77-58	W2	2-0		Johnson - 14	Arop - 7	Tomaic - 3	
Dec. 10 24/rv or 1 (23/23) Arizona State W 80-68 W5 5-0 Schakel - 25 Mensah - 15 Gomez - 4	Dec. 2	rv/rv	ST. KATHERINE	W	83-41	W3	3-0		Schakel - 16	Mensah - 7	Pulliam - 4	
Dec. 18 18/20 BRIGHAM YOUNG (D) L 62-72 L1 5-1 Mirchell - 35 Arop, Polliam - 4 Polliam - 5	Dec. 6	rv/rv	PEPPERDINE (D)	W	65-60	W4	4-0		Schakel - 17	Mensah - 6	Arop, Gomez, Pulliam - 3	
Dec. 22 Vr/rv Vr. Scint Mary's # W 74.49 W1 6-1 Mensah - 18 Mensah - 13 Gomez - 4 Jan. 2 Vr/23 COLORADO STATE* (D) L 67.70 L1 6-2 0-1 Gomez - 19 Mitchell - 7 Pulliam - 6 Jan. 4 Vr/rv (-/rv) COLORADO STATE* W 78.65 W1 7-2 1-1 Schokel - 28 Schokel - 9 Pulliam - 5 Jan. 7 Vr/rv NEVADA* (100) W 69.60 W2 8-2 2-1 Mitchell - 20 Mitchell - 10 Gomez, Schokel - 3 Jan. 14 Vr/rv APKADA* (100) W 69.67 W3 9-2 3-1 Mitchell - 20 Mitchell - 8 Gomez, Pulliam, Mitchell - 3 Jan. 14 Vr/rv APKADA* (100) L 59.64 L2 9-4 3-3 Gomez - 16 Johnson, Mensah - 9 Jan. 24 -/rv at Air Force* W 98.61 W1 10-4 4-3 Schokel - 18 Mensah - 7 Pulliam - 6 Jan. 24 -/rv at Air Force* W 98.61 W1 10-4 4-3 Schokel - 18 Mensah - 7 Pulliam - 6 Jan. 25 WYOMING* WYOMING*	Dec. 10	24/rv	at (23/23) Arizona State	W	80-68	W5	5-0		Schakel - 25	Mensah - 15	Gomez - 4	
Jun. 2	Dec. 18	18/20	BRIGHAM YOUNG (D)	L	62-72	L1	5-1		Mitchell - 35	Arop, Pulliam - 4	Pulliam - 5	
Jan. 4	Dec. 22	rv/rv	vs. Saint Mary's #	W	74-49	W1	6-1		Mensah - 18	Mensah - 13	Gomez - 4	
Jan. 7	Jan. 2	rv/23	COLORADO STATE* (D)	L	67-70	L1	6-2	0-1	Gomez - 19	Mitchell - 7	Pulliam - 6	
Jan. 9	Jan. 4	rv/rv	(/rv) COLORADO STATE*	W	78-65	W1	7-2	1-1	Schakel - 28	Schakel - 9	Pulliam - 5	
Jan. 14	<u>Jan. 7</u>	rv/rv	NEVADA*	W	65-60	W2	8-2	2-1	Mitchell - 20	Mitchell - 10	Gomez, Schakel - 3	
Jan. 16	Jan. 9	rv/rv	NEVADA* (:00)	W	69-67	W3	9-2	3-1	Mitchell - 20	Mitchell - 8	Gomez, Pulliam, Mitchell - 3	1
Jan. 22	Jan. 14	rv/rv	at Utah State*	L	45-57	L1	9-3	3-2	Mensah - 13	Mensah - 9	four tied w/2	1,585
Jan. 24 -/rv at Air Force* Jan. 28 WYOMING* Jan. 30 WYOMING* Feb. 3 at New Mexico* Feb. 5 at New Mexico* Feb. 8 SAN JOSE STATE* Feb. 10 SAN JOSE STATE Feb. 18 at Fresno State* Feb. 20 at Fresno State* Feb. 25 BOISE STATE* Feb. 27 BOISE STATE* Mar. 10 Mountain West First Round Mar. 11 Mountain West Quarterfinal	Jan. 16	rv/rv	at Utah State* (D)	L	59-64	L2	9-4	3-3	Gomez - 16	Johnson, Mensah - 5	Pulliam - 2	1,638
Jan. 28 WYOMING* Jan. 30 WYOMING* Feb. 3 at New Mexico* Feb. 5 at New Mexico* Feb. 8 SAN JOSE STATE* Feb. 10 SAN JOSE STATE Feb. 18 at Fresno State* Feb. 20 at Fresno State* Feb. 25 BOISE STATE* Feb. 27 BOISE STATE* Mar. 10 Mountain West First Round Mar. 11 Mountain West Quarterfinal	Jan. 22	/rv	at Air Force*	W	98-61	W1	10-4	4-3	Schakel - 18	Mensah - 7	Pulliam - 6	
Jan. 30WYOMING*Feb. 3at New Mexico*Feb. 5at New Mexico*Feb. 8SAN JOSE STATE*Feb. 10SAN JOSE STATEFeb. 18at Fresno State*Feb. 20at Fresno State*Feb. 25BOISE STATE*Feb. 27BOISE STATE*Mar. 10Mountain West First RoundMar. 11Mountain West Quarterfinal	<u>Jan. 24</u>	/rv	at Air Force*									
Feb. 3 at New Mexico* Feb. 5 at New Mexico* Feb. 8 SAN JOSE STATE* Feb. 10 SAN JOSE STATE Feb. 18 at Fresno State* Feb. 20 at Fresno State* Feb. 25 BOISE STATE* Feb. 27 BOISE STATE* Mar. 10 Mountain West First Round Mountain West Quarterfinal	Jan. 28		WYOMING*									
Feb. 5 at New Mexico* Feb. 8 SAN JOSE STATE* Feb. 10 SAN JOSE STATE Feb. 18 at Fresso State* Feb. 20 at Fresso State* Feb. 25 BOISE STATE* Feb. 27 BOISE STATE* Mar. 10 Mountain West First Round Mountain West Quarterfinal	Jan. 30		WYOMING*									
Feb. 8 SAN JOSE STATE* Feb. 10 SAN JOSE STATE Feb. 18 at Fresno State* Feb. 20 at Fresno State* Feb. 25 BOISE STATE* Feb. 27 BOISE STATE* Mar. 10 Mountain West First Round Mar. 11 Mountain West Quarterfinal	Feb. 3		at New Mexico*									
Feb. 10 SAN JOSE STATE Feb. 18 at Fresno State* Feb. 20 at Fresno State* Feb. 25 BOISE STATE* Feb. 27 BOISE STATE* Mar. 10 Mountain West First Round Mar. 11 Mountain West Quarterfinal	Feb. 5		at New Mexico*									
Feb. 18 at Fresno State* Feb. 20 at Fresno State* Feb. 25 BOISE STATE* Feb. 27 BOISE STATE* Mar. 10 Mountain West First Round Mar. 11 Mountain West Quarterfinal	<u>Feb. 8</u>		SAN JOSE STATE*									
Feb. 20 at Fresno State* Feb. 25 BOISE STATE* Feb. 27 BOISE STATE* Mar. 10 Mountain West First Round Mar. 11 Mountain West Quarterfinal	Feb. 10		SAN JOSE STATE									
Feb. 25 BOISE STATE* Feb. 27 BOISE STATE* Mar. 10 Mountain West First Round Mar. 11 Mountain West Quarterfinal	Feb. 18		at Fresno State*									
Feb. 27 BOISE STATE* Mar. 10 Mountain West First Round Mar. 11 Mountain West Quarterfinal	Feb. 20		at Fresno State*									
Mar. 10 Mountain West First Round Mar. 11 Mountain West Quarterfinal	Feb. 25		BOISE STATE*									
Mar. 11 Mountain West Quarterfinal	<u>Feb. 27</u>		BOISE STATE*									
	Mar. 10		Mountain West First Round									
u to u to wife de l	Mar. 11		Mountain West Quarterfinal									
Mar. 12 Mountain West Semitinal	Mar. 12		Mountain West Semifinal									
Mar. 13 Mountain West Championship	Mar. 13		Mountain West Championship									

Caps denotes home game. # - Mott Athletics Center (San Luis Obispo, Calif.). * — Mountain West Game. ` - Mountain West Men's Basketball Championship (Thomas & Mack Center; Las Vegas, Nevada). SDSU NR - San Diego State national ranking (Associated Press and USA Today coaches polls at game time). Time to the right of opponent name indicates time remaining on a game-winning shot. D - Indicates game played during the afternoon.

Record/Attendance Summary

		/				
	G	Ŵ-L	Total	Average	High	
Home	9	7-2		•	•	
Mountain West	4	3-1				
Away	4	2-2	3,223	806	1,638 at Utah State (1-16-21)	
Mountain West	3	1-2	3,223	1,074	1,638 at Utah State (1-16-21)	
<u>Neutral</u>	1	1-0				
Total	14	10-4	3,223	230	1,638 at Utah State (1-16-21)	
Mountain West	7	4-3	3,223	460	1,638 at Utah State (1-16-21)	

Win/	Loss N	larain
------	--------	--------

	1	2	3_	4	5	6	7	8	9	10	12	13	14	15	16	17	19	20	21	22	23	24	37	42	=<3	=<5	=<10	
Win		1			2						1	1		1			1						1	1	1	3	3	
Loss			1		1					1	- 1														1	2	3	

SEASON STATISTICS

Record: 10-4 (Home: 7-2, Away: 2-2, Neutral: 1-0)

						TOTAL			3-PTS						REBO	UNDS									
No.	Player	GP GS	Min	Avg	FG	FGA	Pct	3FG	FGA	Pct	FT	FTA	Pct	Off	Def	Tot	Avg	PF	FO	Α	TO	Blk	Stl	Pts	Avg
11	MITCHELL, Matt	12 12	348	29.0	51	115	.443	17	45	.378	65	80	.813	8	51	59	4.9	33	0	23	36	4	14	184	15.3
20	SCHAKEL, Jordan	14 14	405	28.9	60	136	.441	37	88	.420	26	29	.897	8	47	55	3.9	27	1	14	-11	2	15	183	13.1
31	MENSAH, Nathan	14 14	318	22.7	56	92	.609	0	3	.000	34	56	.607	33	69	102	7.3	35	1	10	20	25	10	146	10.4
03	GOMEZ, Terrell	14 2	324	23.1	39	102	.382	27	66	.409	6	6	1.000	0	18	18	1.3	16	0	35	16	0	16	111	7.9
04	PULLIAM, Trey	14 14	374	26.7	30	85	.353	6	23	.261	- 11	17	.647	7	37	44	3.1	26	0	46	17	0	13	77	5.5
02	SEIKO, Adam	14 6	288	20.6	19	51	.373	16	43	.372	8	12	.667	5	26	31	2.2	19	0	22	12	0	9	62	4.4
33	AROP, Aguek	12 7	202	16.8	23	52	.442	2	12	.167	11	22	.500	17	13	30	2.5	24	0	-11	14	3	12	59	4.9
23	TOMAIC, Joshua	14 0	202	14.4	23	52	.442	3	15	.200	8	13	.615	15	28	43	3.1	41	1	10	10	4	13	57	4.1
05	BUTLER, Lamont	14 1	143	10.2	16	34	.471	3	9	.333	7	8	.875	3	11	14	1.0	22	0	12	20	1	13	42	3.0
00	JOHNSON, Keshad	10 0	124	12.4	12	26	.462	3	10	.300	8	20	.400	10	21	31	3.1	7	0	8	6	6	2	35	3.5
10	DINWIDDIE JR., Keith	4 0	35	8.8	11	22	.500	9	17	.529	0	0	.000	1	1_	2	0.5	1	0	2	1_	0	0	31	7.8
12	EVANS, Che	4 0	19	4.8	2	5	.400	1	3	.333	0	0	.000	0	3	3	0.8	1	0	1	3	0	0	5	1.3
14	ALGER, Cade	3 0	8	2.7	1	1	1.000	0	0	.000	1	1	1.000	0	0	0	0.0	0	0	0	1	0	0	3	1.0
21	BARNETT, Jared	3 0	8	2.7	0	1	.000	0	0	.000	0	0	.000	0	1	1	0.3	0	0	2	2	0	1	0	0.0
42	BROUGHTON, Triston	1 0	1	1.0	0	0	.000	0	0	.000	0	0	.000	0	0	0	0.0	0	0	0	0	0	0	0	0.0
24	BROUGHTON, Tyler	1 0	1	1.0	0	0	.000	0	0	.000	0	0	.000	0	0	0	0.0	0	0	0	0	0	0	0	0.0
	TEAM													24	25	49	3.5	2			6			0	
SAN	DIEGO STATE	14			343	774	.443	124	334	.371	185	264	.701	131	351	482	34.4	254	3	196	175	45	118	995	<u>71.1</u>
OPP	ONENTS	14			293	729	.402	108	318	.340	156	215	.726	118	337	455	32.5	256	9	185	226	40	73	850	60.7

 SCORE BY PERIODS:
 1st
 2nd
 Total

 SAN DIEGO STATE
 491
 504
 - 995

 OPPONENTS
 378
 472
 - 850

Mountain West: 4-3 (Home: 3-1, Away: 1-2)

							TOTAL			3-PTS						REBO	UNDS									
No.	Player	GP	GS	Min	Avg	FG	FGA	Pct	3FG	FGA	Pct	FT	FTA	Pct	Off	Def	Tot	Avg	PF	FO	Α	TO	Blk	Stl	Pts	Avg
20	SCHAKEL, Jordan	7	7	204	29.1	33	71	.465	21	47	.447	5	7	.714	4	27	31	4.4	18	1	11	4	2	8	92	13.1
11	MITCHELL, Matt	5	5	160	32.0	22	49	.449	6	14	.429	26	29	.897	4	28	32	6.4	13	0	10	18	1	4	76	15.2
31	MENSAH, Nathan	7	7	164	23.4	28	47	.596	0	0	.000	19	36	.528	17	29	46	6.6	17	0	5	15	10	6	75	10.7
03	GOMEZ, Terrell	7	1_	177	25.3	20	60	.333	15	37	.405	2	2	1.000	0	11	11	1.6	8	0	19	8	0	10	57	8.1
02	SEIKO, Adam	7	6	168	24.0	14	33	.424	12	29	.414	0	2	.000	1	8	9	1.3	9	0	15	8	0	2	40	5.7
04	PULLIAM, Trey	7	7	195	27.9	13	42	.310	3	12	.250	6	7	.857	4	23	27	3.9	13	0	25	8	0	6	35	5.0
33	AROP, Aguek	6	1_	73	12.2	12	19	.632	1	4	.250	4	7	.571	4	4	8	1.3	11	0	2	5	3	6	29	4.8
05	BUTLER, Lamont	7	1	83	11.9	- 11	21	.524	2	5	.400	3	4	.750	2	6	8	1.1	12	0	7	14	0	9	27	3.9
23	TOMAIC, Joshua	7	0	99	14.1	8	26	.308	1	6	.167	6	10	.600	10	12	22	3.1	20	1	3	5	2	4	23	3.3
10	DINWIDDIE JR., Keith	1	0	13	13.0	5	9	.556	3	6	.500	0	0	.000	1_	0	1	1.0	0	0	2	0	0	0	13	13.0
00	JOHNSON, Keshad	4	0	49	12.3	3	8	.375	0	3	.000	2	8	.250	3	10	13	3.3	3	0	3	3	2	0	8	2.0
12	EVANS, Che	1	0	9	9.0	1	1	1.000	1	1	1.000	0	0	.000	0	2	2	2.0	0	0	0	2	0	0	3	3.0
14	ALGER, Cade	1	0	3	3.0	1	1	1.000	0	0	.000	1	1	1.000	0	0	0	0.0	0	0	0	0	0	0	3	3.0
21	BARNETT, Jared	_1	0	3	3.0	0	0	.000	0	0	.000	0	0	.000	0	0	0	0.0	0	0	1	1	0	1	0	0.0
	TEAM														14	9	23	3.3	2			3			0	
SAN	DIEGO STATE	7				171	387	.442	65	164	.396	74	113	.655	64	169	233	33.3	126	2	103	94	20	56	481	68.7
OPP	ONENTS	7				153	358	.427	57	153	.373	81	106	.764	50	169	219	31.3	118	4	98	113	22	47	444	63.4

 SCORE BY PERIODS:
 1st
 2nd
 Total

 SAN DIEGO STATE
 260
 221
 - 481

 OPPONENTS
 187
 257
 - 444

HOME/AWAY STATISTICS

Home: 7-2

							TOTAL			3-PTS						REBO	UNDS									
No.	Player	GP	GS	Min	Avg	FG	FGA	Pct	3FG	FGA	Pct	FT	FTA	Pct	Off	Def	Tot	Avg	PF	FO	Α	TO	Blk	Stl	Pts	Avg
11	MITCHELL, Matt	9	9	270	30.0	45	93	.484	15	37	.405	45	53	.849	8	40	48	5.3	25	0	17	26	3	12	150	16.7
20	SCHAKEL, Jordan	9	9	263	29.2	34	83	.410	24	57	.421	17	19	.895	4	35	39	4.3	21	1	12	8	1	8	109	12.1
31	MENSAH, Nathan	9	9	203	22.6	29	51	.569	0	1	.000	24	38	.632	18	35	53	5.9	23	1	7	8	13	5	82	9.1
03	GOMEZ, Terrell	9	1	200	22.2	26	67	.388	17	44	.386	4	4	1.000	0	15	15	1.7	8	0	20	12	0	11	73	8.1
04	PULLIAM, Trey	9	9	247	27.4	20	54	.370	3	14	.214	8	13	.615	4	23	27	3.0	14	0	34	13	0	8	51	5.7
23	TOMAIC, Joshua	9	0	136	15.1	16	30	.533	3	8	.375	2	4	.500	7	20	27	3.0	24	0	8	7	2	11	37	4.1
33	AROP, Aguek	7	4	122	17.4	14	33	.424	2	9	.222	7	12	.583	- 11	9	20	2.9	15	0	7	7	2	8	37	5.3
02	SEIKO, Adam	9	4	183	20.3	10	32	.313	10	28	.357	6	8	.750	2	17	19	2.1	16	0	13	9	0	8	36	4.0
00	JOHNSON, Keshad	6	0	67	11.2	9	19	.474	3	8	.375	5	12	.417	7	8	15	2.5	1	0	4	3	3	1	26	4.3
05	BUTLER, Lamont	9	0	69	7.7	6	14	.429	2	4	.500	4	4	1.000	1	4	5	0.6	14	0	4	7	1	3	18	2.0
10	DINWIDDIE JR., Keith	2	0	20	10.0	6	13	.462	6	11	.545	0	0	.000	0	1	1	0.5	1	0	0	1	0	0	18	9.0
12	EVANS, Che	2	0	8	4.0	1	4	.250	0	2	.000	0	0	.000	0	1	1	0.5	1	0	0	0	0	0	2	1.0
21	BARNETT, Jared	2	0	5	2.5	0	1	.000	0	0	.000	0	0	.000	0	1	1	0.5	0	0	1	1	0	0	0	0.0
14	ALGER, Cade	2	0	5	2.5	0	0	.000	0	0	.000	0	0	.000	0	0	0	0.0	0	0	0	1	0	0	0	0.0
24	BROUGHTON, Tyler	1	0	1	1.0	0	0	.000	0	0	.000	0	0	.000	0	0	0	0.0	0	0	0	0	0	0	0	0.0
42	BROUGHTON, Triston	1	0	1	1.0	0	0	.000	0	0	.000	0	0	.000	0	0	0	0.0	0	0	0	0	0	0	0	0.0
	TEAM														14	13	27	3.0	0			4			0	
SAN	DIEGO STATE	9				216	494	.437	85	223	.381	122	167	.731	76	222	298	33.1	163	2	127	107	25	75	639	71.0
OPP	ONENTS	9				191	469	.407	65	196	.332	104	138	.754	73	221	294	32.7	162	4	125	142	23	38	551	61.2

 SCORE BY PERIODS:
 1st
 2nd
 Total

 SAN DIEGO STATE
 312
 327
 - 639

 OPPONENTS
 254
 297
 - 551

Away/Neutral: 3-2 (Away: 2-2, Neutral: 1-0)

						TOTAL			3-PTS						REBO	UNDS									
No.	Player	GP GS	Min	Avg	FG	FGA	Pct	3FG	FGA	Pct	FT	FTA	Pct	Off	Def	Tot	Avg	PF	FO	Α	TO	Blk	Stl	Pts	Avg
20	SCHAKEL, Jordan	5 5	142	28.4	26	53	.491	13	31	.419	9	10	.900	4	12	16	3.2	6	0	2	3	1	7	74	14.8
31	MENSAH, Nathan	5 5	115	23.0	27	41	.659	0	2	.000	10	18	.556	15	34	49	9.8	12	0	3	12	12	5	64	12.8
03	GOMEZ, Terrell	5 1	124	24.8	13	35	.371	10	22	.455	2	2	1.000	0	3	3	0.6	8	0	15	4	0	5	38	7.6
11	MITCHELL, Matt	3 3	78	26.0	6	22	.273	2	8	.250	20	27	.741	0	11	11	3.7	8	0	6	10	1	2	34	11.3
04	PULLIAM, Trey	5 5	127	25.4	10	31	.323	3	9	.333	3	4	.750	3	14	17	3.4	12	0	12	4	0	5	26	5.2
02	SEIKO, Adam	5 2	105	21.0	9	19	.474	6	15	.400	2	4	.500	3	9	12	2.4	3	0	9	3	0	1	26	5.2
05	BUTLER, Lamont	5 1	74	14.8	10	20	.500	1	5	.200	3	4	.750	2	7	9	1.8	8	0	8	13	0	10	24	4.8
33	AROP, Aguek	5 3	80	16.0	9	19	.474	0	3	.000	4	10	.400	6	4	10	2.0	9	0	4	7	1	4	22	4.4
23	TOMAIC, Joshua	5 0	66	13.2	7	22	.318	0	7	.000	6	9	.667	8	8	16	3.2	17	1	2	3	2	2	20	4.0
10	DINWIDDIE JR., Keith	2 0	15	7.5	5	9	.556	3	6	.500	0	0	.000	1	0	1	0.5	0	0	2	0	0	0	13	6.5
00	JOHNSON, Keshad	4 0	57	14.3	3	7	.429	0	2	.000	3	8	.375	3	13	16	4.0	6	0	4	3	3	1	9	2.3
12	EVANS, Che	2 0	11	5.5	1	1	1.000	1	1	1.000	0	0	.000	0	2	2	1.0	0	0	1	3	0	0	3	1.5
14	ALGER, Cade	1 0	3	3.0	1	1	1.000	0	0	.000	1	1	1.000	0	0	0	0.0	0	0	0	0	0	0	3	3.0
21	BARNETT, Jared	1 0	3	3.0	0	0	.000	0	0	.000	0	0	.000	0	0	0	0.0	0	0	1	1	0	1	0	0.0
	TEAM													10	12	22	4.4	2			2			0	
SAN	DIEGO STATE	5			127	280	.454	39	111	.351	63	97	.649	55	129	184	36.8	91	1	69	68	20	43	356	71.2
OPP	ONENTS	5			102	260	.392	43	122	.352	52	77	.675	45	116	161	32.2	94	5	60	84	17	35	299	59.8

 SCORE BY PERIODS:
 1st
 2nd
 Total

 SAN DIEGO STATE
 179
 177
 - 356

 OPPONENTS
 124
 175
 - 299

WIN/LOSS STATISTICS

Wins: 10

						TOTAL			3-PTS						REBO	UNDS									
No.	Player	GP GS	Min	Avg	FG	FGA	Pct	3FG	FGA	Pct	FT	FTA	Pct	Off	Def	Tot	Avg	PF	FO	Α	TO	Blk	Stl	Pts	Avg
20	SCHAKEL, Jordan	10 10	287	28.7	47	97	.485	29	63	.460	26	29	.897	7	34	41	4.1	15	0	11	8	1	10	149	14.9
11_	MITCHELL, Matt	9 9	256	28.4	30	73	.411	10	30	.333	55	68	.809	5	42	47	5.2	26	0	16	24	4	11	125	13.9
31	MENSAH, Nathan	10 10	224	22.4	46	73	.630	0	3	.000	26	40	.650	26	55	81	8.1	26	0	6	13	18	7	118	11.8
03	GOMEZ, Terrell	10 2	231	23.1	26	66	.394	18	47	.383	4	4	1.000	0	13	13	1.3	11	0	30	15	0	11	74	7.4
04	PULLIAM, Trey	10 10	253	25.3	25	56	.446	4	15	.267	6	10	.600	5	21	26	2.6	14	0	31	-11	0	9	60	6.0
33	AROP, Aguek	9 5	149	16.6	21	42	.500	2	8	.250	- 11	21	.524	13	8	21	2.3	18	0	10	8	3	8	55	6.1
23	TOMAIC, Joshua	10 0	139	13.9	17	33	.515	2	8	.250	5	8	.625	12	19	31	3.1	33	1	8	9	3	9	41	4.1
02	SEIKO, Adam	10 3	196	19.6	11	35	.314	9	29	.310	8	12	.667	4	20	24	2.4	14	0	15	8	0	6	39	3.9
00	JOHNSON, Keshad	6 0	85	14.2	12	21	.571	3	8	.375	6	14	.429	7	15	22	3.7	6	0	7	4	4	2	33	5.5
10	DINWIDDIE JR., Keith	4 0	35	8.8	11	22	.500	9	17	.529	0	0	.000	1	1	2	0.5	1	0	2	1	0	0	31	7.8
05	BUTLER, Lamont	10 1	108	10.8	10	25	.400	3	8	.375	6	6	1.000	3	9	12	1.2	21	0	10	13	1	8	29	2.9
12	EVANS, Che	4 0	19	4.8	2	5	.400	1	3	.333	0	0	.000	0	3	3	0.8	1	0	1	3	0	0	5	1.3
14	ALGER, Cade	3 0	8	2.7	1	1	1.000	0	0	.000	1	1	1.000	0	0	0	0.0	0	0	0	1	0	0	3	1.0
21	BARNETT, Jared	3 0	8	2.7	0	1	.000	0	0	.000	0	0	.000	0	1_	1_	0.3	0	0	2	2	0	1	0	0.0
24	BROUGHTON, Tyler	1 0	1	1.0	0	0	.000	0	0	.000	0	0	.000	0	0	0	0.0	0	0	0	0	0	0	0	0.0
42	BROUGHTON, Triston	1 0	1	1.0	0	0	.000	0	0	.000	0	0	.000	0	0	0	0.0	0	0	0	0	0	0	0	0.0
	TEAM													13	22	35	3.5	0			4			0	
SAN	DIEGO STATE	10			259	550	.471	90	239	.377	154	213	.723	96	263	359	35.9	186	1	149	124	34	82	762	<u>76.2</u>
<u>OPP</u>	ONENTS	10			202	514	.393	74	223	.332	109	159	.686	79	222	301	30.1	194	7	128	162	25	50	587	<u>58.7</u>

 SCORE BY PERIODS:
 1st
 2nd
 Total

 SAN DIEGO STATE
 379
 383
 - 762

 OPPONENTS
 255
 332
 - 587

Loses: 4

						TOTAL			3-PTS						REBO	UNDS									
No.	Player	GP G	S Min	Avg	FG	FGA	Pct	3FG	FGA	Pct	FT	FTA	Pct	Off	Def	Tot	Avg	PF	FO	Α	TO	Blk	Stl	Pts	Avg
11	MITCHELL, Matt	3	3 92	30.7	21	42	.500	7	15	.467	10	12	.833	3	9	12	4.0	7	0	7	12	0	3	59	19.7
03	GOMEZ, Terrell	4	0 93	23.3	13	36	.361	9	19	.474	2	2	1.000	0	5	5	1.3	5	0	5	1	0	5	37	9.3
20	SCHAKEL, Jordan	4	4 118	29.5	13	39	.333	8	25	.320	0	0	.000	1	13	14	3.5	12	1	3	3	1	5	34	8.5
31	MENSAH, Nathan	4	4 94	23.5	10	19	.526	0	0	.000	8	16	.500	7	14	21	5.3	9	1	4	7	7	3	28	7.0
02	SEIKO, Adam	4	3 92	23.0	8	16	.500	7	14	.500	0	0	.000	1	6	7	1.8	5	0	7	4	0	3	23	5.8
04	PULLIAM, Trey	4	4 121	30.3	5	29	.172	2	8	.250	5	7	.714	2	16	18	4.5	12	0	15	6	0	4	17	4.3
23	TOMAIC, Joshua	4	0 63	15.8	6	19	.316	1	7	.143	3	5	.600	3	9	12	3.0	8	0	2	1	1	4	16	4.0
05	BUTLER, Lamont	4	0 35	8.8	6	9	.667	0	1	.000	1	2	.500	0	2	2	0.5	1	0	2	7	0	5	13	3.3
33	AROP, Aguek	3	2 53	17.7	2	10	.200	0	4	.000	0	1	.000	4	5	9	3.0	6	0	1	6	0	4	4	1.3
00	JOHNSON, Keshad	4	0 39	9.8	0	5	.000	0	2	.000	2	6	.333	3	6	9	2.3	1	0	1	2	2	0	2	0.5
	TEAM													11	3	14	3.5	2			2			0	
SAN	DIEGO STATE	4			84	224	.375	34	95	.358	31	51	.608	35	88	123	30.8	68	2	47	51	11	36	233	58.2
OPP	ONENTS	4			91	215	.423	34	95	.358	47	56	.839	39	115	154	38.5	62	2	57	64	15	23	263	65.8

 SCORE BY PERIODS:
 1st
 2nd
 Total

 SAN DIEGO STATE
 112
 121
 - 233

 OPPONENTS
 123
 140
 - 263

SAN DIEGO STATE THANKSGIVING CLASSIC

Record: 2-0

						TOTAL			3-PTS						REBO	UNDS									
No.	Player	GP GS	Min	Avg	FG	FGA	Pct	3FG	FGA	Pct	FT	FTA	Pct	Off	Def	Tot	Avg	PF	FO	Α	TO	Blk	Stl	Pts	Avg
<u>11</u>	MITCHELL, Matt	2 2	56	28.0	9	23	.391	4	11	.364	4	5	.800	1	5	6	3.0	4	0	4	3	0	4	26	13.0
03	GOMEZ, Terrell	2 0	36	18.0	5	12	.417	4	9	.444	4	4	1.000	0	1	1	0.5	1	0	3	4	0	3	18	9.0
20	SCHAKEL, Jordan	2 2	56	28.0	5	15	.333	4	10	.400	4	4	1.000	0	5	5	2.5	5	0	1	1	0	1	18	9.0
04	PULLIAM, Trey	2 2	50	25.0	7	12	.583	2	4	.500	1	3	.333	2	4	6	3.0	2	0	7	2	0	0	17	8.5
00	JOHNSON, Keshad	2 0	29	14.5	5	10	.500	3	5	.600	3	4	.750	4	3	7	3.5	0	0	2	1	1	1	16	8.0
33	AROP, Aguek	2 2	46	23.0	4	12	.333	0	2	.000	6	10	.600	6	5	-11	5.5	6	0	3	1	0	1	14	7.0
23	TOMAIC, Joshua	2 0	32	16.0	6	9	.667	1	4	.250	1	1	1.000	2	2	4	2.0	7	0	4	3	0	2	14	7.0
31	MENSAH, Nathan	2 2	38	19.0	6	12	.500	0	1	.000	1	3	.333	4	8	12	6.0	6	0	2	0	1	2	13	6.5
10	DINWIDDIE JR., Keith	1 0	4	4.0	2	4	.500	2	3	.667	0	0	.000	0	0	0	0.0	0	0	0	0	0	0	6	6.0
05	BUTLER, Lamont	2 0	18	9.0	2	5	.400	1	2	.500	0	0	.000	0	0	0	0.0	3	0	1	1	0	1	5	2.5
02	SEIKO, Adam	2 0	30	15.0	1	5	.200	1	3	.333	0	0	.000	2	3	5	2.5	4	0	3	1	0	1	3	1.5
12	EVANS, Che	1 0	3	3.0	0	1	.000	0	1	.000	0	0	.000	0	0	0	0.0	1	0	0	0	0	0	0	0.0
14	ALGER, Cade	1 0	1	1.0	0	0	.000	0	0	.000	0	0	.000	0	0	0	0.0	0	0	0	0	0	0	0	0.0
21	BARNETT, Jared	1 0	1	1.0	0	0	.000	0	0	.000	0	0	.000	0	1	1	1.0	0	0	0	1	0	0	0	0.0
	TEAM													4	3	7	3.5	0			2			0	
SAN	DIEGO STATE	2			52	120	.433	22	55	.400	24	34	.706	25	40	65	32.5	39	0	30	20	2	16	150	75.0
<u>OPP</u>	ONENTS	2			40	91	.440	12	39	.308	24	38	.632	16	50	66	33.0	36	1_	24	40	7	3	116	<u>58.0</u>

SCORE BY PERIODS:	1 st	2nd	Total
SAN DIEGO STATE	68	82	-150
OPPONENTS	53	63	-116

TEAM GAME-BY-GAME

Opponent	Site/Date	FG-FGA	Pct	3P-3PA	Pct	FT-FTA	Pct	Off-Def	Tot	PF	AT	TO	BS	ST	1st-2nd	Pts
at (rv/rv) SDSU	H	27-58	.466	9-23	.391	10-12	.833	12-22	34	21	16	10	2 2	5	34-39	73
(22/21) UCLA	11/25	17-43	.395	7-21	.333	17-24	.708	7-21	28	18	10	15		1	28-30	58
at (rv/rv) SDSU	H	25-62	.403	13-32	.406	14-22	.636	13-18	31	17	14	10	0	11	34-43	77
UC Irvine	11/27	23-48	.479	5-18	.278	7-4	.500	9-29	38	19	14	25	5	2	25-33	58
at (rv/rv) SDSU	H	27-56	.482	11-29	.379	18-22	.818	4-36	40	15	15	9	3	12	48-35	83
St. Katherine	12/2	14-56	.250	7-26	.269	6-8	.750	8-26	34	19	13	17	0	2	16-25	41
at (rv/rv) SDSU	H	21-50	.420	2-19	.105	21-31	.667	11-27	38	18	11	15	3	11	20-45	65
Pepperdine	12/6	23-54	.426	7-21	.333	7-10	.700	5-22	27	23	14	16	3	6	34-26	60
(24/rv) SDSU	A	27-61	.443	8-25	.320	18-25	.720	11-33	44	20	14	12	3	8	35-45	80
at (23/23) Arizona State	12/10	20-58	.345	13-34	.382	15-22	.682	10-27	37	23	14	13	5	5	33-35	68
at (18/20) SDSU	H	21-57	.368	9-25	.360	11-15	.733	11-15	26	17	12	13	3	11	20-42	62
Brigham Young	12/18	25-54	.463	7-23	.304	15-16	.938	14-26	40	16	15	17	3	4	35-37	72
(rv/rv) SDSU	N	24-43	.558	7-17	.412	19-24	.792	5-31	36	19	11	12	11	4	40-34	74
vs. Saint Mary's	12/22	18-58	.310	5-22	.227	8-15	.533	15-17	32	21	7	10	0		20-29	49
at (rv/23) SDSU	H	23-57	.404	14-30	.467	7-12	.583	5-26	31	17	18	10	9	3	40-27	67
Colorado State	1/2	24-57	.421	11-27	.407	11-13	.846	8-31	39	15	16	13	4	1	33-37	70
at (rv/rv) SDSU	H	29-52	.558	14-27	.519	6-11	.545	6-24	30	25	18	17	4	8	50-28	78
(/rv) Colorado State	1/4	20-47	.426	7-20	.350	18-25	.720	8-19	27	16	15	17	1	7	24-41	65
at (rv/rv) SDSU	H	20-49	.408	6-16	.375	19-22	.864	4-31	35	14	10	10	4	4	32-33	65
Nevada	1/7	21-57	.368	7-20	.350	6-25	31	6-25	31	19	12	9	5	5	28-32	60
at (rv/rv) SDSU	H	23-53	.434	7-22	.318	16-20	.800	10-23	33	18	13	13	3	4	34-35	69
Nevada	1/9	24-53	.453	7-20	.350	12-15	.800	8-22	30	18	16	13		7	31-36	67
(rv/rv) SDSU	A	17-54	.315	5-21	.238	6-9	.667	11-23	34	11	10	16	2	10	20-25	45
at Utah State	1/14	23-53	.434	9-23	.391	2-2	1.000	7-29	36	12	15	18	4	10	33-24	57
(rv/rv) SDSU	A	23-56	.411	6-19	.316	7-15	.467	8-24	32	23	7	12	3	6	32-27	59
at Utah State	1/16	19-51	.373	7-22	.318	19-25	.760	10-29	39	19	11	16	7	5	22-42	64
(/rv) SDSU	A	36-66	.545	13-29	.448	13-24	.542	20-18	38	18	27	16	1	15	52-46	98
at Air Force	1/22	22-40	.550	9-21	.429	8-13	.615	3-14	17	19	13	27		9	16-45	61

INDIVIDUAL GAME-BY-GAME (POINTS/REBOUNDS/ASSISTS)

	0 Keshad	2 Adam	3 Terrell	4 Trev	5	10 Keith	11 Matt	12 Che	14 Cade	20 Jordan	21 Jared	23 Joshua	24 Tyler	31 Nathan	32 Derek	33	42 Triston
Opponent	Johnson	Seiko	Gomez	Pulliam	Lamont Butler	Dinwiddie	Mitchell	Evans	Alger	Schakel	Barnett	Tomaic	Broughton	Mensah	Morhar	Aguek Arop	Broughton
UCLA	2/3/2	0/3/1	10/1/2	8/4/6	0/0/0	CD	15/2/2	CD	CD	15/3/0	CD	9/3/1	CD	4/7/1	CD	10/4/1	CD
UC IRVINE	14/4/0	3/2/2	8/0/1	9/2/1	5/0/1	6/0/0	11/4/2	0/0/0	0/0/0	3/2/1	0/1/0	5/1/3	CD	9/5/1	CD	4/7/2	CD
ST. KATHERINE	9/5/2	0/4/0	13/3/2	6/1/4	6/3/1	12/1/0	10/4/3	2/1/0	0/0/0	16/3/1	0/0/1	0/6/0	0/0/0	9/7/0	CD	INJ	0/0/0
PEPPERDINE	1/0/0	6/4/2	2/3/3	2/3/3	0/0/0	CD	13/5/0	CD	CD	17/5/0	CD	10/5/0	CD	6/6/0	CD	8/4/3	CD
at Arizona State	DNT	2/3/1	6/0/4	7/1/2	2/3/2	DNT	14/5/2	DNT	DNT	25/6/0	DNT	3/2/0	DNT	17/15/1	DNT	4/3/2	DNT
BYU	0/2/0	6/1/0	2/0/0	3/4/5	0/0/1	CD	35/3/2	CD	CD	3/3/1	CD	3/2/2	CD	8/3/1	CD	2/4/0	CD
vs. Saint Mary's #	1/4/1	5/5/0	13/0/4	7/2/0	2/0/0	0/0/0	10/4/2	0/0/0	CD	12/2/0	CD	4/2/1	DNT	18/13/1	DNT	2/0/1	DNT
COLORADO STATE*	0/1/0	12/2/4	19/2/2	2/5/6	0/0/0	INJ	14/7/3	CD	CD	12/5/1	INJ	4/3/0	CD	4/4/2	CD	ILL	CD
COLORADO STATE*	INJ	0/0/2	13/1/4	4/3/5	4/1/1	INJ	12/5/2	CD	INJ	28/9/3	INJ	4/3/1	CD	11/8/0	CD	2/0/0	CD
NEVADA*	INJ	3/2/1	0/0/3	10/3/1	3/1/0	INJ	20/10/0	CD	INJ	8/6/3	INJ	0/3/0	CD	16/7/1	CD	5/1/1	CD
NEVADA*	INJ	6/1/0	6/5/3	7/2/3	0/0/0	INJ	20/8/3	CD	CD	7/4/2	INJ	2/1/1	CD	15/6/1	CD	6/0/0	CD
at Utah State*	0/1/0	3/2/2	0/2/2	5/5/2	0/0/0	CD	10/2/2	CD	CD	8/3/1	CD	4/4/0	DNT	13/9/1	DNT	2/2/0	DNT
at Utah State*	2/5/1	2/2/1	16/1/1	7/4/2	13/2/1	CD	INJ	CD	CD	11/3/0	CD	5/3/0	DNT	3/5/0	DNT	0/3/1	DNT
at Air Force*	6/6/2	14/0/5	3/0/4	0/5/6	7/4/5	13/1/2	INJ	3/2/0	3/0/0	18/2/1	0/0/1	4/5/1	DNT	13/7/0	DNT	14/2/0	DNT
at Air Force*																	

WYOMING*

WYOMING*

at New Mexico*

at New Mexico*

SAN JOSE STATE*

SAN JOSE STATE*

at Fresno State*

at Fresno State*
BOISE STATE *

BOISE STATE*

at UNLV (Postponed)

at UNLV (Postponed)

Red indicates players started. CD — Did Not Play-Coach's Decision. DND - Did Not Dress. DNT - Did Not Travel. INJ — Did Not Play-Injured. SUSP - Suspension. Caps denotes home game. # - Mott Athletics Center (San Luis Obispo, Calif.). * — Mountain West Game. ` - Mountain West Men's Basketball Championship (Thomas & Mack Center; Las Vegas, Nevada).

STARTING LINEUPS

F	F	F	G	G	W-L	Record As SDSU Starter	Season	Career*
Mitchell	Mensah	Arop	Pulliam	Schakel	5-1	Aguek Arop	5-2	5-2
F	F	G	G	G		Lamont Butler	1-0	1-0
Mitchell	Mensah	Gomez	Pulliam	Schakel	1-0	Terrell Gomez	2-0	2-0
F	F	G	G	G		Nathan Mensah	10-4	36-11
Mitchell	Mensah	Seiko	Pulliam	Schakel	3-2	Matt Mitchell	9-3	69-27
F	F	G	G	G		Trey Pulliam	10-4	10-4
Arop	Mensah	Seiko	Pulliam	Schakel	0-1	•		
G	F	G	G	G		Jordan Schakel	10-4	48-13
Butler	Mensah	Gomez	Pulliam	Schakel	1-0	Adam Seiko	3-3	3-3

^{* -} Aztec career

INDIVIDUAL SUPERLATIVES

Category	San Diego State	Opponent
Points Scored	35 - Matt Mitchell vs. Brigham Young (12-18-20)	25 - Alonzo Verge Jr., Arizona State (12-10-20)
Field Goals	12 - Matt Mitchell vs. Brigham Young (12-18-20)	8 - Grant Sherfield, Nevada (1-7-21); Alonzo Verge Jr., ASU (12-10-20); Kessler Edwards, Pepperdine (12-6-20)
Field Goals Attempted	17 - Matt Mitchell vs. Brigham Young (12-18-20)	20 - Alonzo Verge Jr., Arizona State (12-10-20)
Highest FG Percentage (min. 5 made)	.889 (8-9) - Nathan Mensah vs. Saint Mary's (12-22-20)	.833 (5-6) - Matt Haarms, Brigham Young (12-18-20
Highest FG Percentage (min. 10 made)	.706 (12-17) - Matt Mitchell vs. Brigham Young (12-18-20)	
3-Point Field Goals Made	8 - Jordan Schakel vs. Colorado State (1-4-21)	7 - Alonzo Verge Jr., Arizona State (12-10-20)
3-Point Field Goals Attempted	11 - Jordan Schakel vs. Colorado State (1-4-21)	14 - Alonzo Verge Jr., Arizona State (12-10-20)
3-Point Field Goal Percentage (min. 4 made)	.727 (8-11) - Jordan Schakel vs. Colorado State (1-4-21)	.667 (4-6) - Desmond Cambridge, Nevada (1-7-21)
3-Point Field Goal Percentage (min. 5 made)	.727 (8-11) - Jordan Schakel vs. Colorado State (1-4-21)	.500 (7-14) - Alonzo Verge Jr., Arizona State (12-10-20)
Free Throws	12 - Matt Mitchell at Arizona State (12-10-20)	8 - four times; last: Steven Ashworth, Utah State (1-16-21)
Free Throws Attempted	15 - Matt Mitchell at Arizona State (12-10-20)	13 - Cody Reily, UCLA (11-25-20)
Free Throw Percentage (min. 7 made)	1.000 (11-11) - Matt Mitchell vs. Nevada (1-9-21)	1.000 (8-8) - Steven Ashworth, Utah State (1-16-21); Josh Christopher, Arizona State (12-10-20)
Free Throw Percentage (min. 10 made)	1.000 (11-11) - Matt Mitchell vs. Nevada (1-9-21)	
Offensive Rebounds	4 - Nathan Mensah at Arizona State (12-10-20)	5 - Neemias Queta, Utah State (1-14-21)
Defensive Rebounds	11 - Nathan Mensah at Arizona State (12-10-20)	11 - Neemias Queta, Utah State (1-14-21); David Roddy, Colorado State (1-2-21)
Total Rebounds	15 - Nathan Mensah at Arizona State (12-10-20)	16 - Neemias Queta, Utah State (1-14-21)
Assists	6 - Trey Pulliam at AFA (1-22-21), vs. CSU (1-2-21), vs. UCLA (11-25-20)	10 - Isaiah Stevens Colorado State (1-4-21)
Blocked Shots	6 - Nathan Mensah vs. Saint Mary's (12-22-20)	5 - Neemias Queta, Utah State (1-16-21)
Steals	5 - Lamont Butler at Utah State (1-16-21)	4 - Chris Joyce, Air Force (1-22-21)
Minutes Played	34:33 - Trey Pulliam vs. Colorado State (1-2-21)	40:00 - Isaiah Stevens, Colorado State (1-4-21); Colbey Ross, Pepperdine (12-6-20)

TEAM SUPERLATIVES

SDSU High	SDSU Low	Category	Opponent High	Opponent Low
98, at Air Force (1-22-21)	45, at Utah State (1-14-21)	Points Scored	70, vs. Colorado State (1-2-21)	41, vs. St. Katherine (12-2-20)
36, at Air Force (1-22-21)	17, at Utah State (1-14-21)	Field Goals	25, vs. Brigham Young (12-18-20)	14, vs. St. Katherine (12-2-20)
66, at Air Force (1-22-21)	43, vs. Saint Mary's (12-22-20)	Field Goals Attempted	58, vs. Saint Mary's (12-22-20); at Arizona State (12-10-20)	40, at Air Force (1-22-21)
.558, vs. CSU (1-4-21); vs. SMC (12-22-20)	.315 at Utah State (1-14-21)	FG Percentage	.550, at Air Force (1-22-21)	.250, vs. St. Katherine (12-2-20)
14, vs. Colorado State (1-4-21); vs. Colorado State (1-2-21)	2, vs. Pepperdine (12-6-20)	3-Point Field Goals Made	13, at Arizona State (12-10-20)	5, vs. UC Irvine (11-27-20); vs. Saint Mary's (12-22-20)
32, vs. UC Irvine (11-27-20)	16, vs. Nevada (1-7-21)	3-Point Field Goals Attempted	34, at Arizona State (12-10-20)	18, vs. UC Irvine (11-27-20)
.519 vs. Colorado State (1-4-21)	.105, vs. Pepperdine (12-6-20)	3-Point Field Goal Percentage	.429, at Air Force (1-22-21)	.227, vs. Saint Mary's (12-22-20)
21, vs. Pepperdine (12-6-20)	6, at USU (1-14-21); vs. CSU (1-4-21)	Free Throws Made	19, at Utah State (1-16-21)	2, at Utah State (1-14-21)
31, vs. Pepperdine (12-6-20)	9, at Utah State (1-14-21)	Free Throws Attempted	25, at Utah State (1-16-21) ; vs. Colorado State (1-4-21)	2, at Utah State (1-14-21)
.864, vs. Nevada (1-7-21)	.467, at Utah State (1-16-21)	Free Throw Percentage	1.000, at Utah State (1-14-21)	.500, vs. UC Irvine (11-27-20)
20, at Air Force (1-22-21)	4, vs. Nevada (1-7-21); vs. SKU (12-2-20)	Offensive Rebounds	15, vs. Saint Mary's (12-22-20)	3, at Air Force (1-22-21)
36, vs. St. Katherine (12-2-20)	15, vs. Brigham Young (12-18-20)	Defensive Rebounds	31, vs. Colorado State (1-2-21)	14, at Air Force (1-22-21)
44, at Arizona State (12-10-20)	26, vs. Brigham Young (12-18-20)	Total Rebounds	40, vs. Brigham Young (12-18-20)	17, at Air Force (1-22-21)
25, vs. Colorado State (1-4-21)	11, at Utah State (1-14-21)	Fouls	23, at Arizona State (12-10-20); vs. Pepperdine (12-6-20)	12, at Utah State (1-14-21)
<u>1, vs. CSU (1-2-21), vs. BYU (12-18-20)</u>	0, 11 times, last at Air Force (1-22-21)	Fouled Out	2, at Air Force (1-22-21)	0, 6 times, last at Utah State (1-14-21)
27, at Air Force (1-22-21)	7 at Utah State (1-16-21)	Assists	16, vs. Nevada (1-9-21); vs. Colorado State (1-2-21)	7, vs. Saint Mary's (12-22-20)
17, vs. Colorado State (1-4-21)	9, vs. St. Katherine (12-2-20)	Turnovers	27, at Air Force (1-22-21)	9, vs. Nevada (1-7-21)
11, vs. Saint Mary's (12-22-20)	0, vs. UC Irvine (11-27-20)	Blocked Shots	7, at Utah State (1-16-21)	0, vs. St. Katherine (12-2-20); vs. Saint Mary's (12-22-20)
15, at Air Force (1-22-21)	4, vs. UN (1-9-21); vs. UN (1-7-21); vs. SMC	(12-22-20) Steals	10, at Utah State (1-14-21)	1, vs. UCLA (11-25-20)
52 (1st), at Air Force (1-22-21)	20, 3x, last (1st) at Utah State (1-14-21)	Points/Half	45 (2nd), at Air Force (1-22-21)	16 (1st), vs. St. Katherine (12-2-20)
.704 (1st), at Air Force (1-22-21)	.250 (1st), vs. Brigham Young (12-18-20)	FG Percentage/Half	.696 (2nd), at Air Force (1-22-21)	.200 (1st), vs. St. Katherine (12-2-20)
5, at Air Force (1-22-21)	1, vs. Brigham Young (12-18-20)	Double-Figure Scorers	5, vs. Colorado State (1-2-21)	1, vs. St. Katherine (12-2-20); vs. Saint Mary's (12-22-20)
+21, at Air Force (1-22-21)	-14, vs. Brigham Young (12-18-20)	Rebound Margin	+14, vs. Brigham Young (12-18-20)	-21, at Air Force (1-22-21)
+36, at Air Force (1-22-21)	-15, vs. Brigham Young (12-18-20)	Halftime Scoring Margin	+15, vs. Brigham Young (12-18-20)	-36, at Air Force (1-22-21)

BIGGEST LEADS/TIME IN LEAD/SPECIALTY STATISTICS

				SDSU Big	Opp Big			SDSU in	Opp in		P	aint	Of	f TOs	2n	d Ch.	Be	nch
Date	Opponent	SD	SU Result	Lead	Lead	Ties	LC	Lead	Lead	Tied	SD	Орр	SD	Орр	SD	Орр	SD	Орр
Nov. 25	UCLA#	W	73-58	18	6	1	1	! 28:03	11:00	0:57	24	12	14	12	12	9	21	3
Nov. 27	UC IRVINE#	W	77-58	28	3	7	3	! 25:54	8:56	5:10	18	22	26	11	17	6	41	29
Dec. 2	ST. KATERINE	W	83-41	49	4	2	5	! 33:01	2:58	4:01	26	10	26	10	4	2	29	15
Dec. 6	PEPPERDINE (D)	W	65-60	6	16	1	1	6:17	33:04	0:39	30	26	15	11	19	3	19	2
Dec. 10	at Arizona State	W	80-68	20	2	3	10	34:44	3:09	2:07	36	8	16	12	17	7	13	8
Dec. 18	BRIGHAM YOUNG (D)	L	62-72	1	17	2	2	0:24	36:32	3:04	20	30	15	9	4	11	11	22
Dec. 22	vs. Saint Mary's @	W	74-49	29	0	0	0	! 39:46	0:00	0:14	28	24	15	13	10	10	25	12
Jan. 2	COLORADO STATE*	L	67-70	26	3	2	2	38:39	0:39	0:42	12	24	16	9	3	9	23	16
Jan. 4	COLORADO STATE*	W	78-65	29	0	1	0	!39:08	0:00	0:52	24	22	25	18	9	4	23	22
<u>Jan. 7</u>	NEVADA*	W	65-60	7	2	7	6	34:13	0:58	4:49	26	16	8	- 11	4	5	8	4
Jan. 9	NEVADA*	W	69-67	10	2	4	2	38:23	0:21	1:16	28	24	12	9	10	9	14	20
Jan. 14	at Utah State*	L	45-57	3	13	2	2	2:09	36:04	1:47	16	20	16	12	4	6	6	16
Jan. 16	at Utah State* (D)	L	59-64	10	8	7	6	13:56	20:23	5:41	26	18	17	14	3	6	36	28
Jan. 22	at Air Force*	W	98-61	52	1	1	2	! 37:05	0:23	2:32	36	22	39	12	16	2	57	26

Caps denotes home game. ! - Game in which San Diego State never trailed in the second half. D - Game what was played during the day. # - San Diego State Thanksgiving Classic. @ - Mott Athletics Center (San Luis Obispo, Calif.). * — Mountain West Game. ` - Mountain West Men's Basketball Championship (Thomas & Mack Center; Las Vegas, Nevada).

LARGEST SAN DIEGO STATE RUNS (all runs of at least 10-0)

Date	Opponent	Run	H Tin	ne Elapsed	SDSU First Scored	Opponent Scored	SDSU FGM-A	SDSU 3FG-A	SDSU FTM-A	Opp. FGM-A	Opp. 3FG-A	Opp. FTM-A	San Diego State Points By:
Jan. 22	at Air Force*	22-0	1 st	5:58	13:53	7:55	8-10	3-4	3-5	0-5	0-4	0-0	Arop 6, Seiko 5, Gomez 3, Butler 3, Johnson 2. Mensah 2. Schakel
Dec. 2	ST. KATHERINE	20-0	1st	6:11	6:11	0:00	7-10	4-7	2-2	0-7	0-3	0-2	Dinwiddie 6, Pulliam 4, Gomez 3, Schakel 3, Butler 2, Johnson 2
Dec. 2	ST. KATHERINE	19-0	lst	4:40	12:07	7:27	4-6	1-2	10-10	0-4	0-2	0-0	Schakel 7, Mensah 4, Gomez 3, Johnson 3. Butler 2
Jan. 22	at Air Force*	14-0	1st	4:16	6:02	1:46	5-6	2-3	0-0	0-3	0-0	0-0	Schakel 5, Arop 4, Seiko 3, Mensah 2
Jan. 2	COLORADO STATE*	14-0	1st	4:48	18:51	14:03	5-8	3-5	1-1	0-5	0-3	0-0	Mitchell 6, Schakel 6, Mensah 2
Dec. 18	BRIGHAM YOUNG (D)	14-0	2nd	3:34	5:06	1:32	5-6	4-5	0-0	0-3	0-3	0-0	Mitchell 11, Seiko 3
Dec. 10	at Arizona State	13-0	2nd	3:21	15:00	11:39	5-7	2-4	1-1	0-7	0-4	0-0	Schakel 8, Tomaic 3, Seiko 2
Jan. 4	COLOARDO STATE*	12-0	1st	8:45	5:04	3:41	4-6	1-1	3-3	0-4	0-2	0-0	Mensah 4, Gomz 3, Mitchell 3, Schakel 2
Jan. 2	COLORADO STATE*	11-0	1st	3:01	13:41	10:40	4-4	3-3	0-2	0-4	0-2	0-1	Gomez 6, Seiko 3, Tomaic 2
Dec. 22	vs. Saint Mary's @	11-0	2nd	3:57	6:03	2:06	3-4	0-1	5-8	0-3	0-0	0-2	Mitchell 4, Mensah 4, Tomaic 2, Pulliam
Dec. 22	vs. Saint Mary's @	11-0	1st	4:36	10:25	5:49	5-6	1-1	0-0	0-7	0-2	0-0	Gomez 7, Butler 2, Mensah 2
Dec. 10	at Arizona State	10-0	1st	3:56	18:03	14:07	3-6	2-3	2-4	0-6	0-5	0-0	Schakel 8, Mensah 2
Nov. 27	UC IRVINE#	11-0	1st	3:37	3:37	0:00	3-4	2-3	3-5	0-4	0-4	0-1	Mitchell 5, Pulliam 5, Arop 1

Caps denotes home game. D - Game what was played during the day. # - San Diego State Thanksgiving Classic. @ - Mott Athletics Center (San Luis Obispo, Calif.). * — Mountain West Game. ` - Mountain West Men's Basketball Championship (Thomas & Mack Center; Las Vegas, Nevada).

LEADS AND DEFICITS	SEASON	MOUNTAIN WEST GAME
SDSU Biggest Halftime Lead	36 at Air Force (1-22-21)	36 at Air Force (1-22-21)
SDSU Biggest Halftime Lead Lost	10 at Utah State (1-16-21)	10 at Utah State (1-16-21)
SDSU Biggest Halftime Lead Lost in a Loss	10 at Utah State (1-16-21)	10 at Utah State (1-16-21)
SDSU Biggest Halftime Deficit	15 vs. Brigham Young (12-18-20)	13 at Utah State (1-14-21)
SDSU Biggest Halftime Deficit Overcome	14 vs. Pepperdine (12-6-20)	
SDSU Biggest Halftime Deficit Overcome for Victory	14 vs. Pepperdine (12-6-20)	
SDSU Biggest Lead	52 at Air Force (1-22-21)	52 at Air Force (1-22-21)
SDSU Biggest Lead Lost	26 vs. Colorado State (1-2-21)	26 vs. Colorado State (1-2-21)
SDSU Biggest Lead Lost in a Loss	26 vs. Colorado State (1-2-21)	26 vs. Colorado State (1-2-21)
SDSU Biggest Deficit	17 vs. Brigham Young (12-18-20)	13 at Utah State (1-14-21)
SDSU Biggest Deficit Overcome	17 vs. Brigham Young (12-18-20) tied	8 at Utah State (1-16-21)
SDSU Biggest Deficit Overcome in a Victory	16 vs. Pepperdine (12-6-20)	2 vs. Nevada (1-9-21); Nevada (1-7-21)

MISCELLANEOUS STATISTICS

	SDSU Team	Leader		Games With					Double-Doubles-	
SEASON	Points	Rebounds	Assists	10+ Pts	20+Pts	30+Pts	10+Rebs	10+Ast	Point/Reb.	Point/Ast.
Cade Alger										
Aguek Arop		2	1	2						
Jared Barnett										
Triston Broughton										
Tyler Broughton										
Lamont Butler				1						
Keith Dinwiddie Jr.				2						
Che Evans										
Terrell Gomez	2		6	6						
Keshad Johnson	1	1		1						
Nathan Mensah	2	8		7			2		2	
Matt Mitchell	4	3	2	12	3	1	1		1	
Derek Morhar										
Trey Pulliam		1	10	1						
Jordan Schakel	6	1	1	9	2					
Adam Seiko			1	2						
Joshua Tomaić			1	1						

445	SDSU Team Le	ader		Games With					Double-Doubles-	
CAREER	Points	Rebounds	Assists	10+ Pts	20+Pts	30+Pts	10+Rebs	10+Ast	Point/Reb.	Point/Ast.
Cade Alger										
Aguek Arop		2	3	4						
Jared Barnett										
Triston Broughton										
Tyler Broughton										
Lamont Butler				11						
Keith Dinwiddie Jr.				2						
Che Evans										
Terrell Gomez	2		6	87	37	6		1		1
Keshad Johnson	1	2		1			1			
Nathan Mensah	3	22		17			9		5	
Matt Mitchell	19	17	9	69	11	2	2		2	
Derek Morhar										
Trey Pulliam		1	12	2						
Jordan Schakel	11	9	3	39	2					
Adam Seiko			1	3						
Joshua Tomaić			1	2						

DUNKS	Season	Gm. High
Nathan Mensah	9	2
Keshad Johnson	3	2
Matt Mitchell	3	1
Aguek Arop	2	1
Lamont Butler	1	1
Chase Alger	1	1
Joshua Tomaić	1	1
TOTAL	20	5

TOP SCORING PERFORMANCES

- 35, Matt Mitchell vs. Brigham Young (12-18-20)
- 28, Jordan Schakel vs. Colorado State* (1-4-21)
- 25, Jordan Schakel at Arizona State (12-10-20)
- 20, Matt Mitchell vs. Nevada* (1-9-21)
- 20, Matt Mitchell vs. Nevada* (1-7-21)
- 19, Terrell Gomez vs. Colorado State* (1-2-21)
- 18, Jordan Schakel at Air Force* (1-22-21)
- 18, Nathan Mensah vs. Saint Mary's (12-22-20)
- 17, Nathan Mensah at Arizona State (12-10-20) 17, Jordan Schakel vs. Pepperdine (12-6-20)
- 16, Terrell Gomez at Utah State* (1-16-21)
- 16, Nathan Mensah vs. Nevada* (1-7-21)
- 16. Jordan Schakel vs. St. Katherine (12-2-20)
- 15, Nathan Mensah vs. Nevada* (1-9-21)
- 15. Matt Mitchell vs. UCLA (11-25-20)
- 15, Jordan Schakel vs. UCLA (11-25-20)
- 14, Aguek Arop at Air Force* (1-22-21)
- 14, Adam Seiko at Air Force* (1-22-21)
- 14, Matt Mitchell vs. Colorado State* (1-2-21)
- 14. Matt Mitchell at Arizona State (12-10-20) 14, Keshad Johnson vs. UC Irvine (11-27-20)

- TOP REBOUNDING PERFORMANCES
- 15. Nathan Mensah at Arizona State (12-10-20)
- 13, Nathan Mensah vs. Saint Mary's (12-22-20)
- 10, Matt Mitchell vs. Nevada* (1-7-21)
- 9, Nathan Mensah at Utah State* (1-14-21)
- 9, Jordan Schakel vs. Colorado State* (1-4-21)
- 8. Matt Mitchell vs. Nevada* (1-9-21)
- 8, Nathan Mensah vs. Colorado State* (1-4-21)
- 7. Nathan Mensah at Air Force* (1-22-21)
- 7, Nathan Mensah vs. Nevada* (1-7-21)
- 7, Matt Mitchell vs. Colorado State* (1-2-21)
- 7, Nathan Mensah vs. St. Katherine (12-2-20)
- 7, Aguek Arop vs. UC Irvine (11-27-20)
- 7, Nathan Mensah vs. UCLA (11-25-20)

TOP ASSISTS PERFORMANCES

- 6, Trey Pulliam at Air Force* (1-22-21)
- 6, Trey Pulliam vs. Colorado State* (1-2-21)
- 6, Trey Pulliam vs. UCLA (11-25-20)
- 5, Lamont Butller at Air Force* (1-22-21)
- 5. Adam Seiko at Air Force* (1-22-21)
- 5, Trey Pulliam vs. Colorado State* (1-4-21)
- 5, Trey Pulliam vs. Brigham Young (12-18-20)
- 4. Terrell Gomez vs. Colorado State* (1-4-21)
- 4, Adam Seiko vs. Colorado State* (1-2-21)
- 4. Terrell Gomez vs. Saint Marv's (12-22-20)
- 4, Terrell Gomez at Arizona State (12-10-20) 4, Trey Pulliam vs. St. Katherine (12-2-20)

TOP 3-POINT FG PERFORMANCES

8, Jordan Schakel vs. Colorado State* (1-4-21) 5, Terrell Gomez vs. Colorado State* (1-2-21)

- 5, Matt Mitchell vs. Brigham Young (12-18-20)
- 5, Jordan Schakel at Arizona State (12-10-20)
- 4, Adam Seiko at Air Force* (1-22-21)
- 4, Terrell Gomez at Utah State* (1-16-21)
- 4, Jordan Schakel vs. Colorado State* (1-2-21)
- 4, Adam Seiko vs. Colorado State* (1-2-21)
- 4, Keith Dinwiddie Jr. vs. St. Katherine (12-2-20)

TOP STEALS PERFORMANCES

- 5, Lamont Butler at Utah State* (1-16-21)
- 4, Terrell Gomex at Air Force* (1-22-21)
- 4, Terrell Gomez vs. Colorado State* (1-2-21)
- 4, Trey Pulliam vs. St. Katherine (12-2-20)
- 3, Aguek Arop at Air Force* (1-22-21)
- 3, Lamont Butler at Air Force* (1-22-21)
- 3, Nathan Mensah at Utah State* (1-14-21)
- 3, Jordan Schakel at Utah State* (1-14-21)
- 3, Aguek Arop vs. Brigham Young (12-18-20)
- 3, Joshua Tomaic vs. Pepperdine (12-6-20)

GAMES MISSED

Keith Dinwiddie Jr	4
Keshad Johnson	
Aguek Arop	
Matt Mitchell	
TOTAL	19

* - conference game. ^ - conference tournament game. red - career high

#0 • KESHAD JOHNSON

	Season	Career
Points	14 vs. UC Irvine, 11-27-20	14 vs. UC Irvine, 11-27-20
Rebounds	6 at Air Force*, 1-22-21	10 vs. Texas Southern, 11-5-19
Assists	2 - 3x; last at Air Force*, 1-22-21	2 - 4x; last at Air Force*, 1-22-21
Steals	1 - 2x; last vs. Saint Mary's, 12-22-20	3 vs. TX Southern, 11-5-19; vs. SD Christian, 12-18-19
Blocked Shots	2 vs. Saint Mary's, 12-22-20	2 vs. Saint Mary's, 12-22-20
Minutes	20 at Utah State, 1-16-21	21:00 vs. San Diego Christian, 12-18-19
10+ Rebounding Games	- · ·	1 time (1-0)

#2 • ADAM SEIKO

	Season	Career
Points	14 at Air Force*, 1-22-21	14 at Air Force*, 1-22-21
Rebounds	5 vs. Saint Mary's, 12-22-20	5 - 2x; last vs. Saint Mary's, 12-22-20
Assists	5 at Air Force*, 1-22-21	5 at Air Force*, 1-22-21
Steals	2 - 3x; last vs. Brigham Young, 12-18-20	3 vs. Jackson State, 11-27-18
Blocked Shots	<u> </u>	1 at New Mexico*, 2-5-19
Minutes	32:26 vs. Nevada*, 1-9-21	32:26 vs. Nevada*, 1-9-21
10+ Scoring Games	2 times (1-1)	3 times (2-1)

#3 • TERRELL GOMEZ

	Season	Career
Points	19 vs. Colorado State*, 1-2-21	33 vs. Pepperdine+, 11-12-19
Rebounds	5 vs. Nevada*, 1-9-21	6 - 4x; last vs. UC Irvine+, 2-22-20
Assists	4 - 4x; last: at Air Force*, 1-22-21	10 vs. UC Davis+, 2-1-18
Steals	4 - 2x; last: at Air Force*, 1-22-21	4 - 4x; last: at Air Force*, 1-22-21
Minutes	30:23 vs. Colorado State*, 1-4-21	43 - 3x; last vs. UC Davis+, 2-23-19
10+ Scoring Games	6 times (4-2)	87 times (37-50)
+ - at CSUN		

#4 • TREY PULLIAM

	Season	Career
Points	10 vs. Nevada*, 1-7-21	18 at UNLV*, 1-26-20
Rebounds	5 - 4x; last: at Air Force*, 1-22-21	5 - 5x; last: at Air Force*, 1-22-21
Assists	6 - 3x; last: at Air Force*, 1-22-21	7 vs. LIU, 11-22-19
Steals	4 vs. St. Katherine, 12-2-20	4 vs. St. Katherine, 12-2-20
Blocked Shots	•	1 - 2x; last: vs. Boise State*, 1-11-20
Minutes	34:33 vs. Colorado State*, 1-2-21	34:33 vs. Colorado State*, 1-2-21
10+ Scoring Games	1 time (1-0)	2 times (2-0)

#5 • LAMONT BUTLER

	Season/Career	
Points	13 at Utah State*, 1-16-21	
Rebounds	3 at Arizona State, 12-10-20; vs. St. Katherine, 12-2-20	
Assists	5 at Air Force*, 1-22-21	
Steals	5 at Utah State*, 1-16-21	
Blocked Shots	1 vs. Pepperdine, 12-6-20	
Minutes	25:38 at Air Force*, 1-22-21	

#10 • KEITH DINWIDDIE JR.

	Season/Career	
Points	13 at Air Force*, 1-22-21	
Rebounds	1 - 2x; last: at Air Force*, 1-22-21	
Assists	2 at Air Force*, 1-22-21	
Steals	•	
Blocked Shots		
Minutes	16:27 vs St Katherine 12-2-20	

#11 • MATT MITCHELL

Season	Career
35 vs. Brigham Young, 12-18-20	35 vs. Brigham Young, 12-18-20
10 vs. Nevada*, 1-7-21	12 vs. New Mexico*, 1-11-20
3 - 3x; Last: vs. Nevada*, 1-9-21	9 vs. New Mexico*, 1-15-19
2 - 5x; Last: vs. Nevada*, 1-7-21	5 at Boise State*, 2-16-20
1 - 4x; Last: vs. Nevada*, 1-7-21	3 vs. Air Force*, 2-3-18
34:54 vs. Colorado State*, 1-2-21	36:21 vs. Utah State*, 2-1-20
12 times (9-3)	69 times (52-17)
3 time (2-1)	11 times (10-1)
1 time (0-1)	2 times (1-1)
1 time (1-0)	2 times (1-0)
	10 vs. Nevada*, 1-7-21 3 - 3x; Last: vs. Nevada*, 1-9-21 2 - 5x; Last: vs. Nevada*, 1-7-21 1 - 4x; Last: vs. Nevada*, 1-7-21 34:54 vs. Colorado State*, 1-2-21 12 times (9-3) 3 time (2-1) 1 time (0-1)

#12 • CHE EVANS

	Season/Career
Points	3 at Air Force*, 1-22-21
Rebounds	2 at Air Force*, 1-22-21
Assists	1 vs. Saint Mary's, 12-22-20
Steals	
Blocked Shots	
Minutes	9:00 at Air Force*, 1-22-21
Blocked Shots	9:00 at Air Force*, 1-22-21

#20 • JORDAN SCHAKEL

	Season	Career
Points	28 vs. Colorado State*, 1-4-21	28 vs. Colorado State*, 1-4-21
Rebounds	9 vs. Colorado State*, 1-4-21	9 - 3x; last: vs. Colorado State*, 1-4-21
Assists	3 - 2x; last: vs. Nevada*, 1-7-21	3 - 3x; last: vs. Colorado State*, 1-4-21
Steals	3 - 3x; last: at Utah State*, 1-14-21	4 vs. Jackson State, 11-27-18
Blocked Shots	1 - 2x; last: at Utah State*, 1-16-21	1 - 11x; last: at Utah State*, 1-16-21
Minutes	34 at Utah State*, 1-14-21	37 at California, 12-8-18
10+ Scoring Games	9 times (7-2)	39 times (34-5)

#21 • JARED BARNETT

	Season	Career
Points		2 vs. Texas Southern, 11-5-19
Rebounds	1 vs. UC Irvine, 11-27-20	1 vs. UC Irvine, 11-27-20
Assists	1 - 2x; last: at Air Force*, 1-22-21	1 - 4x; last: at Air Force*, 1-22-21
Steals	1 at Air Force*, 1-22-21	1 at Air Force*, 1-22-21
Blocked Shots	· ·	1 vs. Texas Southern, 11-5-19
Minutes	3:44 vs. St. Katherine, 12-2-20	4 vs. San Diego Christian, 12-18-19

#23 • JOSHUA TOMAIĆ

	Season	Career	
Points	10 vs. Pepperdine, 12-6-20	11 at Ohio State+, 1-11-18	
Rebounds	6 vs. St. Katherine, 12-2-20	8 vs. Catholic University+, 12-12-17	
Assists	3 vs. UC Irvine, 11-27-20	3 vs. UC Irvine, 11-27-20	
Steals	3 vs. Pepperdine, 12-6-20	3 vs. Pepperdine, 12-6-20	
Blocked Shots	2 vs. Saint Mary's, 12-22-20	2 - 3x; last vs. Saint Mary's, 12-22-20	
Minutes	21 at Utah State*, 1-16-21	25 vs. Minnesota+, 1-18-18	
10+ Scoring Games	1 time (1-0)	2 times (1-1)	
+ - at Maryland			

#24 • TYLER BROUGHTON

	Season/Career
Points	
Rebounds	
Assists	
Steals	
Blocked Shots	
Minutes	1:00 vs. St. Katherine, 12-2-20

#31 • NATHAN MENSAH

	Season	Career	
Points	18 vs. Saint Mary's, 12-22-20	18 vs. Saint Mary's, 12-22-20	
Rebounds	15 at Arizona State, 12-10-20	15 at Arizona State, 12-10-20	
Assists	2 vs. Colorado State*, 1-2-21	4 vs. San José State*, 3-2-19	
Steals	3 at Utah State*, 1-14-21	3 at Utah State*, 1-14-21	
Blocked Shots	6 vs. Saint Mary's, 12-22-20	6 vs. Saint Mary's, 12-22-20	
Minutes	27:57 vs. Nevada*, 1-9-21	32 vs. Utah State*, 2-9-19	
10+ Scoring Games	7 times (6-1)	17 times (15-2)	
10+ Rebounding Games	2 times (2-0)	9 times (9-0)	
Double-Doubles	2 times (2-0)	5 times (5-0)	

#33 • AGUEK AROP

	Season	Career		
<u>Points</u>	14 at Air Force*, 1-22-21	14, at Air Force*, 1-22-21		
Rebounds	7 vs. UC Irvine, 11-27-20	7 vs. UC Irvine, 11-27-20		
Assists	3 vs. Pepperdine, 12-6-20	3 - 4x; last vs. Pepperdine, 12-6-20		
Steals	3 - 2x; last: at Air Force*, 1-22-21	4, at Colorado State*, 2-12-19		
Blocked Shots	2 - 5x; last: vs. Nevada*, 1-9-21	2 - 6x; last: vs. Nevada*, 1-9-21		
Minutes	25:45 vs. Pepperdine, 12-6-20	26 vs. (6/6) Nevada*, 2-20-19		
10+ Scoring Games	2 times (2-0)	4 times (3-1)		

^{* -} Mountain West game

^{^ -} Mountain West Tournament game

MISCELLANEOUS STATISTICS

San Diego State's Record When...

The color		2020-21	Dutcher	SDSU	
1.50 1.50	Category				Note
Content 1 1 1 1 1 1 1 1 1	Home	7-2	48-8	Won 3	
Senting first 4	Away	2-2	22-16	Won 1	SDSU is 14-2 in ts last 16 road games and 77-45 in its last 122 road games; Aztecs are 74-36 in last 110 road games vs. non-AP top 25 teams.
Quasard Korn Find 4	<u>Neutral</u>	1-0	13-6	Won 1	Aztecs have won 46 of the last 69 games at neutral sites (46-23); Won three of last five meetings with AP Top 25 teams
Quasard Korn Find 4	Canada Tima	4.0	E0 10	W 0	CDCII :: 175 47 := iz-lest 999
Leading at Bail 92 73-11 Was 1509, 29 3 m. in set 20 multi 317 in m. in the 152 muse method with fine the 11-6 211. To lead at Marie 12-7 Was 1509, 20 2 m. in set 20 multi 31 Was 150 muse method with fine the 11-6 211. To lead at Marie 12-7 Was 1509, 20 2 m. in 12-7 Was 1509,					
Sealing will 12 1.17 Lat 2 5893 is 2.98 in let 4 times being with will and 9.5 2 for see fact of 10.11					
The color with 5 (1) 1-12					
Tending with 5:00 Left		1-2			
Section Sect	nea ai man		1-2	WOII I	ווטוו זו שמים peari neu ביו ניסוי ווו כ-ס מי טכטכ iniu ziniu ziniu ziniu ziniu ziniu ziniu ziniu ziniu ziniu z
Section Sect	Leading with 5:00 Left	10-1	77-7	Won 4	
Sign 2 Sign Unstreamed Co. 1. 4 Sign 3 Sign 2 Sign 1 in Sign 2 Sign	Trailing with 5:00 Left			Lost 3	SDSU is 10-64 in its last 74; Last win: vs. Colorado State (2-25-20)
SSSI Detribution of Up. 9.0 59.9 Won 11 SSSI 2.2 1 in the lat 2.7 9.0 1 in in lat 2.5 years in the 2.5 years in the lat 2.5 y	Tied with 5:00 Left	0-1	3-2		
2500 is of the Part 1	In Overtime			Won 3	SDSU is 21-2 in its last 23 in OT; Last loss: at Cincinnati (12-17-14); Won last seven OT home games
2500 is of the Part 1					
SSSI Commits Feer 100					
The Company of the					
SSSI Mare F Almenges					
Septile Septile Bert Henright 23 24-19 total SSPUIL Set 27 Simple In Earl 172 (aprent in this category, Lest winn. X. Galverido State (1-14-21)	Opp. Commits Fewer TOs				
SSSS Seath Search from Opp. 6.1 69.5 Leat SSSS 1.6.1 In least 42; 71.5 in lear 74; 72.1 In least 42; 71.5 in lear 74; 72.1 In least 42; 71.5 in lear 74; 72.1 In least 246, with higher Fig. pt. Lear lace of Units Steet (1-16-21)	SDSU More FT Attempts				
Special Search Responses 43 13.75 West 590 16.77 3 min the source of "10.11 Justs the supposes these beginned and "2.10 Justs 1 Steel Search S	Opp. More FT Attempts	2-3	24-19	Lost 1	SDSU is 67-50 in its last 117 games in this category. Last win: vs. Colorado State (1-4-21)
Special Search Responses 43 13.75 West 590 16.77 3 min the source of "10.11 Justs the supposes these beginned and "2.10 Justs 1 Steel Search S	cocuel . n! o	/ :	/O.F	1	CDCH : 43.3 · L · 40.73 · C · L · 74.003 · C · L · L · L · L · L · L · L · L · L
\$595 Store A Better					
Spid Stores Reverse 40-50% 7-2 88-15 Lot 1 Since Almorth 2, 2010, 2000 bt. 338-333 acreal and 72-10 of thomas when shooting or local 38.7 pct.					
\$595 Signed Affice of Leas 9.2 1.214 Lost 3 9.506 EVENT 1.0 2.10 Wen Lost 1 Soffward six forces for second Lord Inc. of Units State (1.14.21); Lost wire, Herodric (1.9.21) and wine Affice (1.22.21) graphers of State (1.2.21) and wine Affice (1.2.22.21) supplies Affi					
The property of the propert					
Digs. Shorts 405 (Vest 25 1 5.4 1.5 1.5 5.4 1.5 1.5 5.4 1.5 1.5 5.4 1.5 1.5 5.4 1.5 1.5 5.5 1.	SDSU Shoots 40% or Less	0-2	12-14	Lost 3	SDSU is 124-24 when shooting 38.9 pct. or better (since Jan. 31, 2015); SDSU is 100-8 since Feb. 22, 2012, at home when shooting at least 38.9 pct.
Digs. Shorts 405 (Vest 25 1 5.4 1.5 1.5 5.4 1.5 1.5 5.4 1.5 1.5 5.4 1.5 1.5 5.4 1.5 1.5 5.5 1.	O Cl F00/ D-+	1.0	0.10	W 1	Lateria at the Form (1, 99,91)
1996 Sheeth Observees Opp. 92 46-11 Went 505U is 25-3 in its least 22; 26-24 in load 22% film steed programes that schot 40 gard, or lease; Last loss; at Unith State (1-16-21)					
SSSU Banch Outscores Opp. 9.2 46-11 Won SSSU is 25-3 in its load 28 and 173-35 in this category since the beginning of the 2010-11 season, Aztes ora 41-31 in lost 172 games					
1.00 1.00	Upp. Snoots 40% or Less	J-I	53-4	LOST I	SUSU IS 31-1 III last 32; Z6Z-34 III last Z96 times the opponent has short 40 pct. or lessy, Last loss: at utan state (1-16-21)
1.00 1.00	SDSII Rench Outscores Onn	9.2	46-11	Won 1	SDSU is 25.3 in its last 28 and 173.35 in this entenery since the haninning of the 2010.11 sensor: Azters are 141.31 in last 179 names
SSPUS Scores Less Then 60					
SSDI Scores Al Least 0.8 Leas Thom 70 3-2 20-13 Won 2 SSDI is 7-5.96 in its Not 112 games. Least loss. V. Geloredo Store (1271)	орр. Бенси обізсогез эбэб	1-2	33-10	LU31 I	יני טרטכ איז
SSDI Scores Al Least 0.8 Leas Thom 70 3-2 20-13 Won 2 SSDI is 7-5.96 in its Not 112 games. Least loss. V. Geloredo Store (1271)	SDSII Scores Less Than 60	0-2	1-9	Lost 3	SDSU is 24-37 in its last 61 names when scoring less than 60 points; last win; vs. San lose State (12-8-19)
2051 Scores Between 19-79					
SSSU Is care serveen 80-89					
1-0 Won 26 The Astres Pores won 26 streight games and are 36.2 since 1999-2000 when scoring 901-points					
1-0 Wen 27 The Aztecs have won 27 straight games when reaching triple digits. SOSU is 4-0 in games where it has scared 100+ points since the 1999-2000 season.					
SSU is 172 At the last 13 in tone games when holding the opponent to 60 points or less	SDSU Scores 100+				
SSU is 172 At the last 13 in tone games when holding the opponent to 60 points or less					
20p. Scores Between 50.59 2-0 9-0 Won 13 SDSU is 67.3 in lost 65 in this category (losses; at UW, 127-14; x. Wyo., 3.14-15; Little Rock, 1.172-15)	Opp. Scores Less Than 60	4-1	43-2	Lost 1	
Opp. Scores Between 60-59	0 C I TI 50	0.0	0.0	W 10	
Composition					
Digs. Scores Between 70-79					
1-10					
Dep. Scores Between 90-99 0-3 Lost 3 SDSU snapped a 24-game losing streek in the category by winning at TCU (3-3-12)		0-2			
Part					
Wearing Black 3-2 30-20 Won 1 SDSU is 16-3 in last 19 and 73-51 in its last 124 in the black uniforms; Last worm at home; vs. UNLV (2-22-20)	Opp. Scores Between 90-99		0-3		
Wearing Red 2-0 Won 3 Worn at San Diego, vs. Creighton, at CSU, at USU, at WYO, at Fresno State, at UNIV, at UNM, at AFA at Boise State, vs. UNIV, at NEV, at ASU, vs. SMC	Upp. Scores 100+			Lost 9	The Azters are U-3 in this category since the 1999-2000 season.
Wearing Red 2-0 Won 3 Worn at San Diego, vs. Creighton, at CSU, at USU, at WYO, at Fresno State, at UNIV, at UNM, at AFA at Boise State, vs. UNIV, at NEV, at ASU, vs. SMC	Waaring Black	2.9	30-20	Wor 1	SNSII is 16.3 in last 10 and 73.51 in its last 124 in the black uniforms: Last wors at home; us IMNV 12 22 201
Wearing Red 2-0 Won 3 Aztecs are 17-5 in their last 22 when wearing red since the start of 2010-11; Last worn: vs. Nevada (1-18-20)					
Wearing Note 6-2 47-10 Won 3 Last wore on the road at UNIV (3-14-19); Lost neutral: vs. Boise (3-6-20); 15-game win streak snapped vs. Utah State (3-7-20)		ınıyı 2°U			
Wearing Retro White 3-1		6.9			
Wearing Terro White Shorts 2-0 2-0 Won 2 Debuted vs. Colorado State (1-4-21)		0-7			
Varing Comovifiage Lost 1 SDSU lost to No. 9/9 Syracuse (11-11-12) Wearing Pewter Gray Won 2 Uniforms made its debut vs. USD (12-15-12); Also worn against UNLV (1-16-13), FS (2-9-13), BSU (3-13-13)		2.0			
Wearing Turquoise		£-0	£-U		
Wearing Turquoise 1-0					Haifarms made its debut vs. HSD (12-15-12): Also worn against HNIV (1-16-13). FS (2-9-13). RSH (3-13-13).
Tennessee State (11-25-19), UC Irvine (11-27-20) On Monday 1-0 3-1 Won 2 Aztecs are 15-3 on Monday since the beginning of 2010-11. Last loss: vs. (1/1) Duke (11-19-18) On Tuesday 1-0 16-5 Won 6 SDSU is 48-12 in its lost 60 games played on Tuesday. Last loss: at Utah State (2-26-19) On Wednesday 2-0 16-5 Won 9 SDSU is 31-9 in last 40 and 61-17 in its last 78 games played on Wednesday On Thursday 2-1 9-2 Lost 1 Aztecs played just 33 Thursday games since the start of the 2010-11 season. On Friday 2-1 10-1 Won 1 SDSU is 32-6 in its last 38 games played on the day On Saturday 1-2 24-15 Lost 1 SDSU is 78-39 in its last 117 games played on Saturday. Seven-game win streak snapped vs. UNLV (2-22-20) On Sunday 1-0 5-1 Won 5 The Aztecs have played only 26 Sunday games since the beginning of the 2010-11 campaign (18-8) In November 2-0 20-4 Won 11 SDSU is 54-13 in November since the beginning of the 2010-11 campaign (18-8) In December 4-1 15-6 Won 1 SDSU is 49-17 in last 66 and 65-21 in last 86 January games layed during the month		1.0	4-0		
On Monday 1-0 3-1 Won 2 Aztecs are 15-3 on Monday since the beginning of 2010-11. Last loss: vs. (1/1) Duke (11-19-18)				11011 /	
1-0 16-5 Won 6 SDSU is 48-12 in its last 60 games played on Tuesday. Last loss: at Utah State (2-26-19)	On Monday	1-0	3-1	Won 2	
On Wednesday 2-0 16-5 Won 9 SDSU is 31-9 in last 40 and 61-17 in its last 78 games played on Wednesday On Thursday 2-1 9-2 Lost 1 Aztecs played just 33 Thursday games since the start of the 2010-11 season. On Friday 2-1 10-1 Won 1 SDSU is 32-6 in its last 38 games played on the day On Suturday 1-2 24-15 Lost 1 SDSU is 78-39 in its last 117 games played on Saturday. Seven-game win streak snapped vs. UNIV (2-22-20) On Sunday 1-0 5-1 Won 5 The Aztecs have played only 26 Sunday games since the beginning of the 2010-11 campaign (18-8) In November 2-0 20-4 Won 11 SDSU is 54-13 in November since the beginning of the 2010-11 campaign (18-8) In December 4-1 15-6 Won 1 The Aztecs are 59-15 in their last 74 games played in December. Last loss: vs. Brigham Young (12-18-20) In January 4-3 21-10 Won 1 SDSU is 49-17 in last 66 and 65-21 in last 86 January games In February 18-5 Won 2 SDSU is 45-18 in its last 63 games played during the month					
On Thursday 2-1 9-2 Lost 1 Aztecs played just 33 Thursday games since the start of the 2010-11 season. On Friday 2-1 10-1 Won 1 SDSU is 32-6 in its last 38 games played on the day On Saturday 1-2 24-15 Lost 1 SDSU is 78-39 in its last 117 games played on Saturday. Seven-game win streak snapped vs. UNIV (2-22-20) On Sunday 1-0 5-1 Won 5 The Aztecs have played only 26 Sunday games since the beginning of the 2010-11 campaign (18-8) In November 2-0 20-4 Won 11 SDSU is 54-13 in November since the beginning of the 2010-11 campaign In December 4-1 15-6 Won 1 The Aztecs are 59-15 in their last 74 games played in December. Last loss: vs. Brigham Young (12-18-20) In January 4-3 21-10 Won 1 SDSU is 49-17 in last 66 and 65-21 in last 86 January games In February 18-5 Won 2 SDSU is 45-18 in its last 63 games played during the month					
On Friday 2-1 10-1 Won 1 SDSU is 32-6 in its last 38 games played on the day On Saturday 1-2 24-15 Lost 1 SDSU is 78-39 in its last 117 games played on Saturday. Seven-game win streak snapped vs. UNLV (2-22-20) On Sunday 1-0 5-1 Won 5 The Aztecs have played only 26 Sunday games since the beginning of the 2010-11 campaign (18-8) In November 2-0 20-4 Won 11 SDSU is 54-13 in November since the beginning of the 2010-11 campaign In December 4-1 15-6 Won 1 The Aztecs are 59-15 in their last 74 games played in December. Last loss: vs. Brigham Young (12-18-20) In January 4-3 21-10 Won 1 SDSU is 49-17 in last 66 and 65-21 in last 86 January games In February 18-5 Won 2 SDSU is 45-18 in its last 63 games played during the month	On Thursday				
On Saturday 1-2 24-15 Lost 1 SDSU is 78-39 in its last 117 games played on Saturday. Seven-game win streak snapped vs. UNLY (2-22-20) On Sunday 1-0 5-1 Won 5 The Aztecs have played only 26 Sunday games since the beginning of the 2010-11 campaign (18-8) In November 2-0 20-4 Won 11 SDSU is 54-13 in November since the beginning of the 2010-11 campaign In December 4-1 15-6 Won 1 The Aztecs are 59-15 in their last 74 games played in December. Last loss: vs. Brigham Young (12-18-20) In January 4-3 21-10 Won 1 SDSU is 49-17 in last 66 and 65-21 in last 86 January games In February 18-5 Won 2 SDSU is 45-18 in its last 63 games played during the month	On Friday				
On Sunday 1-0 5-1 Won 5 The Aztecs have played only 26 Sunday games since the beginning of the 2010-11 campaign (18-8) In November 2-0 20-4 Won 11 SDSU is 54-13 in November since the beginning of the 2010-11 campaign In December 4-1 15-6 Won 1 The Aztecs are 59-15 in their last 74 games played in December. Last loss: vs. Brigham Young (12-18-20) In January 4-3 21-10 Won 1 SDSU is 49-17 in last 66 and 65-21 in last 86 January games In February 18-5 Won 2 SDSU is 45-18 in its last 63 games played during the month	On Saturday				
In November 2-0 20-4 Won 11 SDSU is 54-13 in November since the beginning of the 2010-11 campaign In December 4-1 15-6 Won 1 The Aztecs are 59-15 in their last 74 games played in December. Last loss: vs. Brigham Young (12-18-20) In January 4-3 21-10 Won 1 SDSU is 49-17 in last 66 and 65-21 in last 86 January games In February 18-5 Won 2 SDSU is 45-18 in its last 63 games played during the month	On Sunday				
In December 4-1 15-6 Won 1 The Aztecs are 59-15 in their last 74 games played in December. Last loss: vs. Brigham Young (12-18-20) In January 4-3 21-10 Won 1 SDSU is 49-17 in last 66 and 65-21 in last 86 January games In February 18-5 Won 2 SDSU is 45-18 in its last 63 games played during the month					
In January 4-3 21-10 Won 1 SDSU is 49-17 in last 66 and 65-21 in last 86 January games In February 18-5 Won 2 SDSU is 45-18 in its last 63 games played during the month	In November				
In February 18-5 Won 2 SDSU is 45-18 in its last 63 games played during the month	In December				
	In January	4-3			
In March 9-5 Lost 1 The Aztecs are 55-22 in their last 77 March games	In February				
	In March		9-5	Lost 1	The Aztecs are 55-22 in their last 77 March games