14 NCAA Tournament Appearances (7 times in last 10 years) • Record 12-Time Mountain West Conference Champion Contacts: Mike May, Senior Associate AD of Communications and Media Relations (e-mail: mmay@sdsu.edu) • Richard Stern, Assistant Media Relations Director (e-mail: rstern@sdsu.edu)

LIVE COVERAGE TV: CBS Sports Network



Stream: CBS Sports Network Jason Horowitz (play-by-play) Pete Gillen (analyst) John Schriffen (Sideline) Jason Lewis (producer)

Aztec Radio Network: 101.5 KGB / XTRA 1360 / Fox Sports Inland Empire (IE) 1350 / Sirius/XM Channel 81 (pregame starts at 4 p.m. PT on XTRA)



Ted Leitner (play-by-play) Jon Schaeffer (pre, half, post)

Live Stats: GoAztecs.com

Next Media Availability: Date, Time and location to be determined.

SCHEDULE / RESULTS

Record: 26-0 | Home: 13-0, Away: 10-0, Neutral: 3-0 MW Record: 15-0 | Home: 7-0, Away: 8-0

Date	SDSU	Opp.	Opponent (TV/Stream)	Time/Results
0.30			UC SAN DIEGO (Exhibition)	W, 86-51
N.5			TEXAS SOUTHERN	W, 77-42
N.9			at Brigham Young (BYUtv)	W, 76-71
<u>N.13</u>	rv/		GRAND CANYON (STADIUM)	W, 86-61
N.20	rv/rv		at San Diego (Fox Sports West)	W, 66-49
N.22	rv/rv		LIU (MWN)	W, 81-64
N.25	rv/rv		TENNESSEE STATE (MWN)	W, 62-49
N.28	rv/	/rv	#vs. Creighton (SF) (FS1)	W, 83-52
N.29	rv/		#vs. lowa (CH) (FS1)	W, 83-73
D.4	rv/rv		*at Colorado State (STADIUM)	W, 79-57
D.8	rv/rv		*SAN JOSE STATE (FSSD)	W, 59-57
D.18	20/20		SAN DIEGO CHRISTIAN (MWN)	W, 92-48
D.21	20/20		^vs. Utah (Pac-12 Network)	W, 80-52
D.28	15/14		CAL POLY (FSSD)	W, 73-57
J.1	13/12		*FRESNO STATE (STADIUM)	W, 61-52
J.4	13/12	rv/rv	*at Utah State (CBSSN)	W, 77-68
J.8	7/7		*at Wyoming (MWN)	W, 72-52
J.11	7/7		*BOISE STATE (ESPN3)	W, 83-65
J.14	7/6		*at Fresno State (ESPN2)	W, 64-55
J.18	7/6		*NEVADA (CBSSN)	W, 68-55
J.21	4/4		*WYOMING (CBSSN)	W, 72-55
J.26	4/4		*at UNLV (CBSSN)	W, 71-67
J.29	4/4		*at New Mexico (CBSSN)	W, 85-57
F.1	4/4		*UTAH STATE (CBSSN)	W, 80-68
F.8	4/4		*at Air Force (CBSSN)	W, 89-74
E.11	4/4		*NEW MEXICO (ESPN2)	W, 82-59
F.16	4/4		*at Boise State (CBSSN)	Ŵ, 72-55
F.22	4/4		*UNLV (CBSSN)	4:30 p.m. PT
F.25	4/4		*COLORADO STATE (CBSSN)	8 p.m. PT
F.29			*at Nevada (ESPN Networks)	5 p.m. PT
M.5			+MW Quarterfinal (CBSSN)	11:30 a.m. PT
M.6			+MW Semifinal (CBSSN)	6 p.m. PT
M.7			+MW Championship (CBS)	2:30 p.m. PT
_				

- Continental Tires Las Vegas Invitational (Thomas & Mack Center: Las Vegas, Nevada)

- Basketball Hall of Fame Classic (STAPLES Center; Los Angeles, California)

* - Mountain West Game

+ - Mountain West Championship Tournament (Thomas & Mark Center: Las Vegas Nevada)

GAME 27 :: BLACKOUT

No. 4/4 SAN DIEGO STATE AZTECS (26-0: 15-0 MW) vs. UNLV RUNNIN' REBELS (14-14: 9-6 MW)

Sat., Feb. 22 • 4:30 p.m. PT (announced) / 4:35 p.m. PT (tip+5 min. slide) • Steve Fisher Court at Viejas Arena • San Diego, Calif.

UNLV

Overall

Recently

In San Diego

In Las Vegas

Neutral Sites

Last Meeting

Current Streak

Head Coach: T.J. Otzelberger

Record vs. SDSU: 0-1

SERIES INFORMATION

Career Record: 84-47 (4th season)

Record at UNLV: 14-14 (1st season)

San Diego State leads, 37-36

San Diego State; won 5

SDSU is 16-1 in last 17

SDSU, 16-13; won 6

UNLV, 22-19; won 3

SDSU, 71-67, 1-26-20

UNLV, 2-1; won 1



SAN DIEGO STATE Head Coach: Brian Dutcher Career Record: 69-24 (3rd Season) Record at San Diego State: Same Record vs. UNLV: 5-1

OFF THE TOP (through games of Feb. 19)

- San Diego State puts its perfect record on the line Saturday afternoon when the Aztecs play host to UNLV at Steve Fisher Court at Viejas Arena. Game time is set for 4:30 p.m. PT.
- Having secured a record 12th Mountain West Conference men's basketball championship (7th regular-season title), San Diego State will unveil the 2019-20 regular-season championship banner prior to the game. The Aztecs secured the outright title with an 82-59 win over New Mexico on Feb. 11.
- ▶ SDSU has clinched its seventh regular-season MW title this season (2006, 2011*, 2012*, 2014, 2015*, 2016 and 2020), * - indicates shared title
- ▶ For the first time since 1967, San Diego State leads the all-time series with UNLY. The Aztecs have won 16 of the last 17 games between the teams and lead the overall series, 37-36. At home, SDSU has won the last six encounters and is 16-13 all-time. Winning an also that and an the line Coulom

winning streaks that are on the line Sunday:						
Streak	No.	School	Active DI			
Overall	26	record	longest active win streak			
Conference Win Streak	15	record	2nd-longest active win streak (New Mexico State, 30)			
Home Win Streak	13	T-8th-longest	tied for 14th longest active streak			
vs. UNLV	5	3rd-longest				
Best Start to Season	26-0	record	best start by any DI team since Gonzaga, 29-0 (2016-17)			
Best Start to Conference	15-0	record	best start by any team in Mountain West Conference history			

THE SERIES (through games of Feb. 19)

► As previously mentioned, the Aztecs own a 37-36 series lead. Saturday marks the first time the Aztecs enter this matchup with a series lead since the Aztecs enjoyed a 2-1 advantage entering the Dec. 27, 1968. A few pop culture items from that day:

Category	Item			
President	Lyndon B. Johnson			
No. 1 Song	I Heard It Through The Grapevine, Marvin Gaye			
Sports Illustrated Cover	Sportsman of the Year Bill Russell			
Time Magazine Cover	Music from the Fifth Evangelist Johann Sebastian Bach			
▶ SDSU once trailed the series, 26-6, but is 31-10 against the Rebels in the last 41 meetings.				

- San Diego State is a remarkable 16-1 in its last 17 games against the Runnin' Rebels. During that span, the Aztecs have outscored UNLY, 1,197-1,013 (70.4-59.6). San Diego State has been remarkable on the defensive end during this 17-game stretch, limiting UNLV to 39.1 percent shooting, including 29.1 percent from three-point range. Also, the Aztecs own a +6.1 rebound margin.
- This marks the only time in Mountain West Conference history that any team has defeated another team 16 out of 17 times.
- Since the start of the 2013-14 season, San Diego State's 16 victories against UNLV are tied for the third most against any Division

LONGEST ACTIVE WIN STRKS Below is a look at the longest active win streaks in the nation.				BEST SCORING MARGIN Below is a look at the highest scoring margin for Division I teams this season.					CAREER SCORING Junior Matt Mitchell became the 34th player in school history with 1,000 career points at SDSU. Below is a look at San Diego State's			
Rk.	School	Strk.	Next Game	<u>Rk.</u>	School	W-L	Pct.	+/-		er scoring list.	J	
1.	San Diego State	26	UNLV	1.	Gonzaga	26-1	.963	+21.3				
2.	Baylor	23	Kansas	2.	San Diego State	26-0	1.000	+17.7	<u>Rk.</u>	Player	Seasons	Points
3.	Gonzaga	18	USF*	5.	Liberty	24-3	.889	+15.7	28.	Milton Phelps	39-40-41	1,043
4.	Dayton	15	Duquesne	3.	Duke	22-4	.846	+15.7	29.	Dave Miller	66-67-68	1,034
	New Mexico State	15	UTRGV	4.	Dayton	24-2	.923	+15.2	30.	Leonard Allen	82-83-84-85	1,019
6.	Kansas	11	at Baylor	6.	Kansas	23-3	.885	+14.8	31.	Matt Mitchell	2018-19-20	1,018
	Vermont	11	at Stony Brook	7.	E. Tenneesee St.	24-4	.857	+13.8	32.	Tony Bland	2002-03	1,012
8.	Stephen F. Austin	10	at Incarnate	8.	UNC Greensboro	22-6	.786	+13.4	33.	Kim Goetz	1978-79	1,005
	•			9.	Yale	18-6	.750	+13.0	34.	Randy Holcomb	2001-02	1,002
* - indicates game played on Thursday.		10.	Baylor	24-1	.960	+13.0	35.	, Kawhi Leonard	2010-11	990		

No. 4/4 San Diego State

2019-20 Record: 26-0 (H: 13-0; A: 10-0; N: 3-0) 15-0 MW

SDSU has won at least 19 games in 15 straight seasons. SDSU has advanced to postsesson play in 12 of the last 14 seasons (2006 NCAA, 2007-09 NIT, 2010-15 NCAA, 2016 NIT, 2018 NCAA).

SDSU is 12th nationally in winning percentage since the

SUSU is 12111 nononomy in investigation of the 2010-11 season.
 Since its founding in 1999, no men's basketball program has won more Mountain West championships (regular-season of the sea Piron State's 12).

2019-20 Record: 26-0 (H: 13-0; A: 10-0; N: 3-0) 15-0 MW 12-Time MW Champions, 12 Postseason Berths in Last 14 Years SDSU has won 30 straight when having a higher FG pct. and tournament) than San Diego State's 12.					
0	Keshad Johnson Forward, 6-7, 208, FrHS Oakland, Calif. (San Leandro HS)	PPG RPG APG FG 3FG FT 19-20 1.9 1.7 0.2 35.3 4/18 6/16 MW 1.2 0.7 0.0 4/9 1/5 2/6 Career Highs: Pts: 7, vs. Texas Southern (11-5-19) Rebs: 10, vs. Texas Southern (11-5-19) Asts: 2, vs. Cal Poly (12-28-19)	Athletic, talented freshman Only scholarship member of the 2019 class Played in 18 gms Has 20 pts. in his last 62 mins. on the court (11 games) 34 points and 30 rebounds in 106 minutes of action Played in 6 of last 7 games Rated as a four-star prospect by ESPN, he averaged 14.4 pts., 8.0 rebs., 3.0 assists, 2.3 blocks and 1.9 steals as a senior in HS.		
2	Adam Seiko Guard, 6-3, 195, So1L Boston, Mass. (Sierra Canyon HS (Calif.))	PPG RPG APG FG 3FG FT 19-20 3.1 1.1 0.6 44.8 38.3 5/7 MW 2.3 1.3 0.6 37.5 29.6 3/5 Career Highs: Pts.: 1.3 vs.CSDH (12-12-18) Rebs: 5, vs.CSDH (12-12-18) <u>Asts</u> : 2, 9x, last: at New Mexico (12-29-20)	Had a strk. of 117 TO free minutes earlier this season Played in 24 of 26 games this season Avg. 12.3 minutes per game Has a career 40.0 3FG pct. (32-of-80) Only 28 turnovers in 683 career minutes (1 TO every 24.4 minutes) This season 9 TOs in 294 minutes Scored 16 pts. in last 61 mins Excellent lock-down defender off the bench.		
3	Aguek Arop Forward, 6-6, 220, So1L Omaha, Neb. (South Omaha HS)	PPG RPG APG FG 3FG FT 19-20 2.8 2.4 0.5 42.6 0/4 5/7 MW 1.5 1.8 0.3 35.7 0/0 2/2 Career Highs: Points; 1 vs. Brown (12-29-18) Rebs: 6, 2x, last vs. Nevada (1-18-20) Asts; 3, 3x, last: at UNLV (3-14-19)	Missed 10 games this season due to an injury to his right shoulder Played in last 3 gms 4 rebs. in 6 mins. vs. UNM (2-11) Provides SDSU with need- ed post depth due to N. Meshah injury Scored in 23 of last 31 gms. (96 pts.) 19-of-38 rebounds this year are on off. glass A 6-6 forward with a near 7-foot wingspan Good mid-range game and deadly from 15-feet.		
4	Trey Pulliam (pull-EE-um) Guard, 6-3, 180, JrTR Bryan, Texas (Consolidated HS /Navarro College)	PPG RPG APG FG 3FG FT 19-20 3.5 1.7 2.0 42.4 7/19 12/19 MW 3.9 1.4 1.7 46.8 6/14 8/12 Career Highs: Points: 18, at UNLV (1-26-20) Rebs: 5, vs. Cal Poly (12-28-19) Asts: 7, vs. Long Island (11-22-19)	1 of 5 players to see action in all 26 games this season Has an assist in 6 of last 7 gms Last 6 gms.: 31 points, 10 rebounds, 6 assists, 11-21 FGs (52.4 pct.) Has 71 points in his last 16 games (4.4 ppg) Last 14 gms.: 4.3 ppg, 1.8 rpg, 1.6 apg, 1.64 A/T0 ratio Played 11+ minutes in all 26 games this season His 51 assists are third on the team (2.0 apg).		
5	Yanni Wetzell Forward, 6-10, 240, SrTR Auckland, New Zealand (Westlake HS (NZ)/Vanderbilt)	PPG RPG APG FG 3FG FT 19-20 12.1 6.5 1.5 60.8 7/20 63.8 MW 12.1 6.5 1.7 61.6 4/8 64.9 Career Highs: Points: 20, 3x, last vs. New Mexico (2-11-20) Rebs: 16, vs. Nevada (1-18-20) Asts: 4, 3x, last at UNIV(1-26-20)	MW Player of the Week (11-25 & 1-13) Las Vegas Inv. All-Tournament Team 3rd on team in pts. (12.1), 1st in rebs. (6.5) and FG pct. (60.8) 18 of 27 career double-figure scoring games have come this season Last 23 gms.: 12.9 ppg. 6.5 rpg. 62.9 FG pct. (65.0 2FG pct.) Last season: 190 pts., This season: 315 pts Grad. transfer from Vanderbilt.		
10	KJ Feagin Guard, 6-1, 190, SrTR Carson, Calif. (Long Beach Poly/Santa Clara)	PPG RPG APG FG 3FG FT 19-20 8.8 3.0 3.2 39.1 39.8 81.8 MW 9.5 3.2 2.6 41.0 43.9 76.5 Career Highs: Points: 32, vs. San Diego (2-10-18) Rebs: 7, vs. San Francisco (12-31-16) Asts: 10, vs. San Francisco (2-3-18) Rebs: 7	Last 5 gms.: 14.0 ppg, 3.0 apg, 2.0 rpg, 22-41 3FGs (53.7 pct.) Has a trey in 13 of last 14 games (30 total) Has 15 or more pts. in 3 of last 5 gms Career numbers: 1,410 points, 299 rebounds, 410 assists and 81 steals One of only 19 active players to produce those career numbers Season A/TO ratio is 1.82 Started 107 of his 109 gms.		
11	Matt Mitchell Forward, 6-6, 240, Jr2L Riverside, Calif. (Roosevelt HS)	MW 14.2 5.9 1.7 52.2 42.9 90.4 Career Highs: Points: 31, vs. Eastern Illinois (11-20-17) Rebs: 12, vs. New Mexico (2-11-20) Asts: 9, vs. New Mexico (1-15-19)	Started the last 13 gms. in place of N. Mensah Last 4 gms.: 19.3 ppg, 6.8 rpg, 2.8 apg, 27-42 FGs (64.3), 8-14 3FGs (57.1) Last 13 gms.: 14.0 ppg., 5.5 rpg., 1.8 apg Setting single-season highs for pts. (12.4) and rebs. (4.9) 34-5 in last 2 seasons when he scores 9+ points and 20-1 in his career when he scores 15+ points 1,018 career pts.		
12	Nolan Narain Forward, 6-10, 230, Sr3L Hamilton, Ontario, Canada (La Lumiere School (Ind.))	Career Highs: <u>Points</u> : 18, vs. Wyoming (2/14/18) <u>Rebs</u> : 7, 3x, last vs. CSU Dominguez Hills (12/12/18) <u>Asts</u> : 3, vs. San Jose State (3/2/19)	Injuries have limited his practice time and allowed him to play in 13 games to date Played in 12 of last 13 gms Logged 33 mins. in last 6 gms. (11 pts., 6 rebs.) In 5th year w/ program (redshirt in 2015- 16) 76 career games, including 31 last season. Shooting numbers from '18-19: 49.3 pct. from the field and 54.8 pct. inside the three-point arc.		
13	Caleb Giordano (GEE-or-dan-oh) Guard, 6-3, 190, FrRS La Mesa, Calif. (Great Oak HS/San Diego Miramar College)	19-20 0.8 0.1 0.2 3/10 3/10 0/2 MW 0.5 0.0 0.0 1/4 1/4 0/0 Career Highs: <u>Points:</u> 3, 2x, last vs. Utah (12/21/19) <u>Rebs:</u> 1, vs. SD Christian (12/18/19) <u>Asts:</u> 1, 2x, last vs. Utah (12/21/19)	Walk-on guard, who has appeared in 11 games this season A red- shirt in 2018-19; played at Miramar College in 2017-18 At Miramar, started 14-of-28 games w/ 9.1 pts, 2.8 rebs and 1.3 ast. averages Recorded his first major college points w/ a three vs. SD Christian (12-18) & hit a three vs. Utah (12-21) His father and uncle played FB at BYU.		
20	Jordan Schakel Guard, 6-6, 200, Jr2L Torrance, Calif. (Bishop Montgomery HS)	19-20 10.1 3.4 0.6 46.2 43.4 92.1 MW 9.7 3.0 0.7 43.1 38.2 22/22 Career Highs: Points: 19, at BYU (11/9/19) Rebs: 9, at New Mexico (1/29/20) Asts: 3, 2x, last vs. Fresno State (3/6/19)	Las Vegas Inv. All-Tournament Team Last 8 gms.: 11.5 ppg, 20-of-47 3F6s (42.6 pct.) Career 40.6 3FG shooter Has 27 double-digit scoring games (17 this year) SDSU is 25-2 in his career when he scores 10+ points 5th among active DI players in fewest TO/40 mins (0.9 per 40 min., 1,700 mins.) Avg 2.8 3-pt FGs/40 mins for career Made muliple 3s in 37 gms.		
21	Jared Barnett Guard, 6-1, 170, FrHS Los Angeles, Calif. (Westchester HS)	19-20 0.3 0.0 0.2 1/6 0/1 1/2 MW 0.0 0.0 0.3 0/1 0/0 0/0 Career Highs: <u>Points:</u> 2, vs. Texas Southern (11/5/19) <u>Rebs:</u> <u>Asts:</u> 1, vs. Cal Poly (1/28/19)	True freshman walk-on from Playa Vista, Calif Has appeared in 10 games with his lone bucket coming in the season opener vs. Texas South- ern (11-5)Was named second-team all-conference as a senior after averaging 13 points six assists and three rebounds per game Received academic honor roll recognition all four of years at Westchester High.		
22	Malachi Flynn Guard, 6-1, 185, JrTR Tacoma, Wash. (Bellarmine Prep/Washington State)	19-20 16.1 4.2 5.1 44.5 37.7 83.2 MW 17.6 5.1 4.7 45.3 34.8 89.2 Career Highs: <u>Points:</u> <u>30</u> , vs. Colorado (2/15/18) <u>Rebs:</u> <u>9</u> , vs. Montana State (11/11/16) <u>Asts:</u> <u>11</u> , vs. Arizona (3/31/18)	Wooden & Lute Olson National Player of the Year Watch Lists <u>Only player</u> in the nation this season to average 16 points, 5 assists with an ATO ratio of <u>3 or better</u> Basketball Hall of Fame Classic MVP MW Player of the Week (12/2) Las Vegas Inv. MVP Double figures in 25 of 26 games 51 treys in last 22 gms. (2.3 per gm.) Made 56 of last 61 FTA (91.8 pct.).		
31	Nathan Mensah Forward, 6-10, 220, So1L Labadi, Accra, Ghana (Findlay Prep (Nev.))	19-20 6.9 6.8 0.3 61.7 0/0 64.0 MW 9.0 9.5 1.0 60.0 0/0 6/7 Career Highs: Points: 16, vs. New Mexico (1/15/19) <u>Rebs:</u> 12, vs. San Jose State (12/8/19) <u>Asts:</u> 4, vs. San Jose State (3/2/19)	Has 3 career double-doubles Avg. 13.7 pts. and 13.6 rebs. per 40 mins this season SDSU is 9-1 when he scores 10+ & 7-0 when he has 10+ rebs 26 rebounds in last 4 gms. (6.5 rpg) Last 3 gms.: 11-13 FGs (84.6 pct) 11 strt. gms. with a blocked shot In last 23 seasons, only Kawhi Leonard produced a 10-10-3 blk-2 stl. game as an SDSU frosh.		
35	Joel Mensah Forward, 6-10, 210, So1L Korle Gonno, Accra, Ghana (JSerra Catholic HS (Calif.))	19-20 1.9 1.0 0.1 61.3 0/0 1/3 MW 0.8 0.7 0.1 4/6 0/0 1/2 Career Highs: <u>Points:</u> 6, 2x, last vs. Cal Poly (12/28/19) <u>Rebs:</u> 3, 3x vs. Cal Poly (12/28/19) <u>Asts:</u> 1, vs. Utah State (2/1/20)	Played 135 minutes, action in 21 games this year Has eclipsed pts. & blocks from last year FG pct. is up 43.4 pct. from 2018-19 Last 10 gms.: 14 pts., 7-10 FGs, 9 rebs.,65 mins Attended JSerra Catholic High in Capistrano, Calif Averaged 15.9 pts, 8.8 rebs, 1.2 stls and 1.4 blks in his senior season Not related to Nathan Mensah.		
Brian 21st se	Tournament in Srd year Head Coach / 69-24 been on the si	2017-18 season. aq 21 victories in each of his first three seasons as head coach. H delines for all of San Diego State's record 12 Mountain H ce championships. H	elped guide Michigan to three NCAA national championship game opearances including the program's first national title in 1989. s teams are 60-4 with 32 straight wins when owning a higher FG pct. s teams are 46-3 when the opponent shoots 40 pct. or less from the floor. s teams are 40-5 at home and are 22-1 in its last 23 home games.		

RED indicates probable starter, BLACK indicateseserve, GOLD indicates player is injured and is not expected to play

SCHEDULE/RESULTS

0.30 UČ SAN DIEGO (nashano) W, 86-51 > \$050 is 4.0 in exhibitions versus UCSD since 2012; Prior to his year the last meeting was 0.8-79 win in 2017-18 N.5 TEXAS SOUTHERN W, 77-42 > This was the second time in as many years the Aztes cheeted SUS; SOU is 4.0 all-time optimits Tigers N.13 GRAND CANYON (spanua) W, 86-61 - This was fourth meeting overall and third in Son Dago, the Aztes cheeted SUG for the first time in series history with its 86-61 decision N.25 ND SIM DIEGO (ressum; W, 86-64 > SOSU is 1.1 all all-time and USD, but has was serien of the last eight match-usus in anny, core grouns for the UB snokhy mad the last is priorable with sevies the first meeting between these programs; SDSU is 2.0 against HBQUs this year of the cellening lacks acoustion 77-42 to open the second N.26 TENNESSEE STATE (www) W, 81-64 > This was the first meeting between programs; SDSU lack on the inst neutring 04-60 in the 100 snokhy transmitter 100 snow 100 snow 200 snow 100 snow 200 snow 100 snow 200 snow	JUIL	EDULE/ RESULIS		
N.S TEXAS SOUTHERN W, 77-42 » This was the second time in as many years the Aztes hosted ISU; SDSU is 4-0 all-time against Tigers. N.9 at BYU (gravu). W, 76-71 » With its win, SDSU broke a 6-game losing strekt in Prove dating back to lan. 8, 2005; SDSU has now won the last four different cities. N.10 GRAND CAWYON (statulu) W, 86-61 » This was the stread goveral and think in Son Diago; the Aztes detented GU for the first time ins raise history with its 86-61 decision N.20 SAN DIEGO (rissyme Weg) W, 66-49 » This was the first meeting between these programs; SDSU is 2-0 against HBCUs this year differ defending lease Southern 77-242 to gone the secon N.21 LUU (www) W, 62-49 » This was the first meeting between these programs; SDSU is 2-0 against HBCUs this year differ defending lease Southern 77-242 to gone the secon N.28 Arys, (-/rr) Creighton (S) (S1) W, 83-52 » The Aztes improved to 4-3 against Creighton and 2-0 against Creighton and 2-0 against Creighton (S1) (S1) W, 83-72 » The Aztes care 28-8 all-time vs; SDU defents lows for the CD1P continental lines to Segan Southern 77-242 to gove the secon N.28 Arys, (-/rr) Creighton (S1) (S1) W, 83-72 » The Aztes care 28-8 all-time vs; SDU of the time to this store, and the composition (S1) (S1) (S1) W, 79-57 » SDSU is 1-14 in its lost 15 games at (S2). The 4-20 part integer in program histor. D.4 ot Coloredo State' (rsssss	Date	Opponent (Television/Stream)	Time/Result	Note
N.9 at PYU (strub- W, 76-71 > With its win, SDSU broke of square loing streak in Prove doting bork to Jun. 8, 2005; SDSU bits now won the last four meetings in four different cities: N.13 GRAND CANYON (statuw) W, 86-61 > This was fourth meeting overall and third in Son Diego; the Aztess defeated GCU for the first time in series history with its 86-61 decision N.25 LIU (avon) W, 86-64 > SDSU is 11-8 all-lime at USD, but how won sseven of the lot eight match-ugs in how colling back won the series instary with its 86-61 decision N.26 LIV (avon) W, 81-64 > This was the first meeting between these programs; SDSU is 2-0 and its HBCUs this year of the defaulting Eaxes Submet T-74-24 to pen the secson N.28 #Sr. (-/rv) Creighton (Sr) (Sr) W, 83-73 > The Mattess improved to 4-3 aquinst Creighton and 2-0 on a neutral court; SDSU won the first neutral court meeting 84-80 in the 2013 Wooden Legacy. N.29 #Sr. (-/rv) Creighton (Sr) (Sr) W, 83-73 > The Artess are 28-8 all-lime ws; SDSU at how inso (SUB has by dovided legits in Moby Arean, hose bean the hands of Son Diego State 0.4 of Color docide State" (statuw) W, 92-78 > SDSU is 14-16 in its 15 guenes of CSU. The last two times CDU has by dovided legits in Moby Arean, hose bean the hands of Son Diego State 0.8 SAM DIGE CHRISTIAM (wom) W, 92-48 > SDSU is 94-0 all-lime ws; SDC 11-16 the last is the strue streak haston meeting between thees side at home in the	0.30	UC SAN DIEGO (Exhibition)		» SDSU is 4-0 in exhibitions versus UCSD since 2012; Prior to this year the last meeting was a 98-79 win in 2017-18
N.13 GRAND CANYON (stabuu) W, 86-61 > This was fourth meeting overall and third in San Diego; the Aztes defeated GCU for the first time in series history with its 86-61 decision N.20 SAN DIEGO (riss year, Wen) W, 66-49 > SDSU is 1-3 al-lime at USD, but has was nessen of the lost eight match-ups in lenny. Craig Pavillon, including the lost six straight N.21 LUU (uwn) W, 64-49 > This was the first meeting between these programs; LUU is in its first year or the combined diffet(programs of the LUU Brodyk) and LUP ost N.23 #>s, (-/rv) Creighton (SP (ISI) W, 83-52 > The Aztess improved to 4-3 against Creighton and 2-0 on a neutral court; SDSU won the first neutral courts SDSU defeates lowe for the chempionship of the 2019 Continental lines Los Yagos Invitational N.24 #>, Soc (-/rv) Creighton (SP (ISI) W, 83-72 > In the first imeeting between programs SDSU defeates lowe for the chempionship of the 2019 Continental lines Los Yagos Invitational N.24 #>, Soc (STME* (rsson) W, 79-57 > SDSU is 2-0 all-time vs. SDC (The 44-point victory is the 13 harges in program history. N.28 ALP (NU (rsson) W, 72-57 > The Azters more 24 all-lime vs. SDC (The 44-point victory is the 13 harges in program history. N.21 -/vs. Und (hex 12 kmewk) W, 80-52 > SDSU is 2-0 all-time vs. SDC (C The 44-point victory is the 13 harges in program history. N.22 ALP (DV) (rsson)	N.5	TEXAS SOUTHERN	W, 77-42	» This was the second time in as many years the Aztecs hosted TSU; SDSU is 4-0 all-time against Tigers
N.20 SAN DIEGO (rex. Sperts West) W, 66-49 > SDSU is 11-8 all-time at USD, but has won sseven of the last eight match-ups in Jenny Craig Povilion, including the last six straight N.20 LUU (wnw) W, 81-64 > This was the first meeting between these programs; UU is in its first year as the combined afhelic programs of the LUB Brooklym and LUP Post N.21 TENEXSEE STATE (www) W, 62-49 > This was the first meeting between these programs; SDSU lis this year of the deferring Texs: Sost Dubm 77-42 to pene the season N.28 #ys. (-vr) Greighton (Sr) (S1) W, 83-52 > The Aztess improved to 4-3 against Creighton and 2-0 on a neutral court; SDSU won the first neutral court meeting 86-80 in the 2013 Wooden Legacy. N.29 #ys. lowa (D0, (S1) W, 83-52 > The Aztess improved to 4-3 against Creighton and 2-0 on a neutral court; SDSU won the first neutral court meeting 86-80 in the 2013 Wooden Legacy. 0.41 of colorod State' (Statu) W, 79-57 > The Aztess are 28-8 all-time vs. SUSU at 1-1 in this Iso 11 5 games to CSU. The 14-4 point victory is the 13th argest in program history. 0.12 -Ys. Und first: Statu) W, 92-48 > SDSU is 75.7 > The Aztess are 28-8 all-time vs. SUSU at 1-1 and 1-1 in their Iss1 1 games to SA2 DU Aztaces hove won seven of last eight match-ups. 0.24 V. DV (Victor) W, 75.7 > The Aztess move to 24-4 all-time vs. Call Poly of home, hove won 12 straight at home and lasto to the Mustangs at hom	N.9	at BYU (BYUtv)	W, 76-71	» With its win, SDSU broke a 6-game losing streak in Provo dating back to Jan. 8, 2005; SDSU has now won the last four meetings in four different cities
N.22 UU (uww) W, 81-64 > This was the first meeting between these programs; LUU is in its first year as the combined afthetic programs of the LUB Brooklym and LUP Post N.25 TENNESSEE STATE (uww) W, 62-49 > This was the first meeting between these programs; SUU is 2-0 against HROUs this year after defenting Texx Southern 77-42 to open the season N.26 #vs. (-ry) Creighton (SF) (S1) W, 83-73 > The Aztes improved to 4-3 against Ceighton and 2-00 on a neutral court; SUS won the first meeting 8-8-80 in the 2013 Wooden Legacy. N.29 #vs. Iowa (G1) (S1) W, 83-73 > The Aztes improved to 4-3 against Ceighton and 2-00 on a neutral court; SUS won the first neutral cour meeting 8-8-80 in the 2013 Wooden Legacy. 0.4 at Colorado State* (Statuu) W, 79-57 > SDSU is 11-4 in its lost 15 games at GSU. The least two times GU have lost by double digits in Moby Arena, has been at the hands of San Diego State 0.18 SAN DIEGO CHRISTIAN (uww) W, 92-48 > SDSU's first appearance in SIAPLES Center; Unter lost two time and lost lost to the Mustangs at home can in the 1959-60 season 1.1 RENKO STATE* (Statuu) W, 73-57 The Aztes are 28-81-11mm ex: SJSU at home and 10-11 moduling seven in the Mustangs at home are mean in the 1959-60 season 1.2 at the crist simpore to 2-4 all-time vs. Gal Poly at home, how even 12 straight at home and lost lost to the Mustangs at home and instance. 1.2.1 at tarkes impore to 2-4	N.13	GRAND CANYON (STADIUM)	W, 86-61	» This was fourth meeting overall and third in San Diego; the Aztecs defeated GCU for the first time in series history with its 86-61 decision
N.25 TENNESSEE STATE (umm) W, 62.49 > This was the first meeting between these programs; SDSU is 2-0 against HB(Us this year after defeating Texas Southern 77-42 to open the season N.26 #vs. (-/rv) Creighton (S1) (S1) W, 83-22 > The Aztes improved to 4-3 against Creighton and 2-0 on a neutral court; SDSU won the first neutral court inclusion that inclusion of the domainship of the 2019 Continental Times Los Vagas Invitational D.4 at Colorado State* (Statuum) W, 92-57 > SDSU is 11-4 in its last 15 games at SU. The last two times CSU has lost by double digits in Moby Arena, has been at the hands of San Diego State D.8 SAN JOSÉ STATE* (SSD) W, 92-57 > The Aztes are 28-8 all-time vs. SDSU is 1-10 in their 11, induding seven in a row. D.18 SAN JOSÉ STATE* (SSD) W, 92-57 > The Aztes are 28-8 all-time vs. SDSU is 7-0 up to home, hore won 12 streight at home and lest lost to the Mustangs at home came in the 1959-60 season D.21 ^vs. Urth (rec: 12 termox) W, 80-52 > SDSU's first appearance in STAPLES Center; Utoh leads series 54-20 but Aztes have won seven of last eight match-ups. D.28 CAL POLY (rSDD) W, 77-57 The Aztes improve to 7-24 all-time vs. Calor Poly to tome, hore won 12 streight vs. To all to 100 contexts vs. the Buildogs at Viegos 1.1 REVEX Distate* (CSSN) W, 77-68 Rematch of 2019 Mountain West tourney title game. SDSU is repertor 7-2.61 lin tos 37 lin c5 lis deficion in February <td>N.20</td> <td>SAN DIEGO (Fox Sports West)</td> <td>W, 66-49</td> <td>» SDSU is 11-8 all-time at USD, but has won sseven of the last eight match-ups in Jenny Craig Pavilion, including the last six straight</td>	N.20	SAN DIEGO (Fox Sports West)	W, 66-49	» SDSU is 11-8 all-time at USD, but has won sseven of the last eight match-ups in Jenny Craig Pavilion, including the last six straight
N.28 #vs. [-/rv] Greighton (sp. (sp.) W, 83-52 > The Aztecs improved to 4-3 against Greighton and 2-0 on a neutral court; SDSU won the first neutral court meeting 86-80 in the 2013 Wooden Legacy. N.29 #vs. [wwa (sp. (sp.)) W, 83-73 > In the first meeting between programs SDSU bit SDSU defeates lowa for the championship of the 2019 Continental Tires Las Yeages Invitational 0.4 at Colorado State* (statuua) W.79-57 > SDSU is 11-11 in its bats 15 games at GSU. The last two times CSU has bots by double digits in Moby Areno, has been at the hands of San Diego State 0.8 SAN JOEG CHRSTIAN (uwn) W, 29-48 > SDSU is 11-11 in its bats 15 games at CSU. The 44 point victory is the 13th largest in program history. 0.8 CAL POUT (rsso) W, 73-57 > NE Aztecs move to 24-4 all time vs. Cal Poly of home, hore won 12 straight at home and last lost to the Mustangs at home came in the 1959-60 season 0.8 CAL POUT (rsso) W, 73-57 > NE Aztecs move to 24-4 all time vs. Cal Poly of home, hore won 12 straight at home and last lost to the Mustangs at home came in the 1959-60 season 1.1 FRESMO STATE* (rssou) W, 77-68 > Rematch of 2019 Mountain West tourney till agame. SSU is 4-1 at USU in the MW era & snapped USU's 15-game home winning streak 1.1 BOISE STATE* (rssma) W, 88-55 > The Aztecs improve to 7-2 all-time at home vs. Boise State, including last season's 71-65 decision in February 1.1.	N.22	LIU (MWN)	W, 81-64	» This was the first meeting between these programs; LIU is in its first year as the combined athletic programs of the LIU Brooklyn and LIU Post
M.29 #vs. lowa (GI) (S1) W, 83-73 > In the first meeting between programs SDSU defeates lowa for the championship of the 2019 Continental Tires Las Vegas Invitational 0.4 at Colorado Statte" (Statuux) W, 79-57 > SDSU is 11-4 in its lost 15 games at CUS. The last two times CU has lost by double digits in Moby Arena, has been at the hands of San Diego State 0.8 SAN JOES STATE" (SSD) W, 99-57 > The Aztecs are 28.8 all-time vs. SJUS at home and 10-1 in their lost 11, including seven in a row. 0.18 SAN NOEGO (TRRISTIAM (uwn) W. 22.44 > SDSU is 9.0 all-time vs. SJUC (The 44-point victory is the 13th largest in program history. 0.21 ^vs. Urbh (rec:12 terwork) W, 80-52 > SDSU is nopped a three slide at home to Fresno State, but is 7.3 in lost 10 contests: whe sublogs at Viegos 0.28 CAL POLY (rsso) W, 77-68 Rematch of 2019 Mountain West tourney tile game; SDSU is 4-1 at USU in the MW era & snapped USU's 15-game home winning streak 1.4 at (v/rv) Urbh State" (rssnu) W, 72-52 > Aztecs' first game in Laramies ince Dec. 27, 2017; 6-1 in last seven games vs. Cowboys regardless of location 1.11 BOISE STATE" (rssnu) W, 84-55 > The Aztecs improve to 7-2 all-time ers. Goldse State, including last secon's 71-65 decision in February 1.11 BOISE STATE" (rssnu) W, 64-55 > Toams proved for the second time in 15 doys; SDSU weet the reguide se	N.25	TENNESSEE STATE (MWN)	W, 62-49	» This was the first meeting between these programs; SDSU is 2-0 against HBCUs this year after defeating Texas Southern 77-42 to open the season
D.4 at Colorado State* (stanuum) W, 79-57 >> SDSU is 11-4 in its last 15 games at CSU. The last two times CSU has lost by double digits in Moby Arena, has been at the hands of San Diego State D.8 SAN DISE STATE* (rssp) W, 59-57 >> The Aztess are 28-3 all-time vs. SDU to thome and 10-1 in their last 11, including seven in a row. D.18 SAN DIEGO CHRISTIAN (www) W, 92-48 >> SDU's 9- all-time vs. SDUC; The 44-point victory is the 13th largest in program history. D.21 ^vs. Urbh (rev.12 twowd) W, 80-52 >> SDU's first appearance in STAPLES Center; Urbh leads series 54-20 but Aztes have won seven of last eight match-ups. D.28 CAL POLY (rssp) W, 73-57 >> The Aztess move to 24-4 all-time vs. Sale game; SoU is to 1-1 at USU in the WW era & snapped USU's 15-game home winning streak 1.4 at (rv/v) Urbh State* (rssnu) W, 61-52 >> SDU's inspeed a three side at home to freeno State, but is 7-3 in last 10 contests vs. the Bulldogs at Viejas 1.4 at (rv/v) Urbh State* (rssnu) W, 72-52 >> Aztec' first game in Laramie since Dec. 27, 2017; 6-1 in last seven games vs. Cowboys regardless of location 1.11 BOISE STATE* (rssnu) W, 64-55 >> Teases japved for the second time in 15 days; SDSU subget he regular season series for the first time since the 2013-14 season 1.12 WYOMING* (cssnu) W, 72-55 > SDSU has von 12 straight vs. the Cowbays at home	N.28	#vs. (/rv) Creighton (SF) (FS1)	W, 83-52	» The Aztecs improved to 4-3 against Creighton and 2-0 on a neutral court; SDSU won the first neutral court meeting 86-80 in the 2013 Wooden Legacy.
D.8 SAN JOSÉ STATE* (rssp) W, 59-57 > The Aztecs are 28-8 all-time vs. SISU at home and 10-1 in their last 11, including seven in a row. D.18 SAN DIEGO CHRISTIAN (www) W, 92-48 > SDSU's is -0 all-time vs. SISU at home and 10-1 in their last 11, including seven in a row. D.21 ^vs. Urah (resc: 12 Network) W, 80-52 > SDSU's first appearance in STAPLES Center; Utah leads series 54-20 but Aztecs have won seven of last eight match-ups. D.26 GLA POVI (rssp) W, 72-57 > The Aztecs move to 24-4 all-time vs. Call Poyl of thome, howe won 12 straight at home and last lost to the Mustangs at home came in the 1959-60 season J.1 FRESNO STATE* (rsspi) W, 61-52 > SDSU's inst appearance instaPLES Center; Utah leads series 54-20 but Aztecs have won seven of last eight match-ups. J.4 at (ry/ry) Utah State* (rsspi) W, 77-68 > Rematch of 2019 Mountain West tourney tille game; SDSU is 4-1 at USU in the MW era & snapped ISU's 15-game home winning streak J.8 at (Wyoming* (NWW) W, 72-52 > Aztecs' first game in Laramie since Dec. 27, 2017; 6-1 in last seven games vs. Cowboys regardless of location J.10 DIES TATE* (rsspi) W, 84-55 > Teams played for the second time in 15 days; SDSU wept the regular season series for the first time since the 2013-14 season J.14 at Fresno State* (rsspi) W, 72-55 > SDSU is 7-0 vs. Weada at home in the MW era and is	N.29	#vs. lowa (CH) (FS1)	W, 83-73	» In the first meeeting between programs SDSU defeates Iowa for the championship of the 2019 Continental Tires Las Vegas Invitational
D.18 SAN DIEGO CHRISTIAN (MWN) W, 92-48 > SDSU is 9-0 all-time vs. SDCC; The 44-point victory is the 13th largest in program history. D.21 ^vs. Urbit (nc: 12 Nework) W, 80-52 > SDSU's first appearance in STAPLES Center; Urbit heads series 54-20 but Aztecs hove won seven of last legit match-ups. D.28 CAL POLY (rSSD) W, 73-57 > The Aztecs move to 24-4 all-time vs. Cal Poly at home, have won 12 straight at home and last lost to the Mustangs at home came in the 1959-60 season 1.1 FRESNO STAFE" (rSADUMA) W, 71-68 > Rematch of 2019 Mountain West tourney tille game; SDSU is 4-1 at USU in the MW era & snapped USU's 15-game home winning streak 1.8 at (vr/rv) Utah State" (rSM3) W, 82-65 > NEAztecs improve to 7-2 all-time at home vs. Boise State, including last season's 71-65 decision in February 1.1 BOISE STATE" (rSM3) W, 68-55 > SDSU is 7-0 vs. Nevada at home in the MW era and is 9-1 all-time; 2nd meeting in two weeks 1.1.1 NEVADA* (rSSSN) W, 72-55 > SDSU is 7-0 vs. Nevada at home in the MW era and is 28-11 all-time; 2nd meeting in two weeks 1.2.2 WYOMING* (rSSSN) W, 72-55 > SDSU is for vs. Nevada at home in the MW era and is 9-1 all-time; 1.1.1 BOISE STATE* (rSM3) W, 68-55 > SDSU is 7-0 vs. Nevada at home in the MW era and is 28-11 all-time; 1.2.2 WYOMING* (rSSSN) <	D.4	at Colorado State* (STADIUM)	W, 79-57	» SDSU is 11-4 in its last 15 games at CSU. The last two times CSU has lost by double digits in Moby Arena, has been at the hands of San Diego State
D.21 ^vs. Utah (Pac-12 Network) W, 80-52 >> SDSU's first appearance in STAPLES Center; Utah leads series 54-20 but Aztecs have won seven of last eight match-ups. D.28 CAL POLY (SSD) W, 73-57 >> The Aztecs move to 24.4 dil-time vs. Cal Poly at home, have won 12 straight at home and last lost to the Mustangs at home came in the 1959-60 season J.1 FRESNO STATE* (STADIUM) W, 61-52 >> SDSU's napped a three slide at home to Fresno State, but is 7-3 in last 10 contests vs. the Bulldogs at Viejas J.4 of (v/r/v1) Utah State* (GSSN) W, 77-68 >> Rematch of 2019 Mountain West tourney title game; SDSU is 4-1 at USU in the MW era & snapped USU's 15-game home winning streak J.8 at Wyoming* (MWI) W, 72-52 >> Aztecs' first game in Laramie since Dec. 27, 2017; 6-1 in last seven games vs. Cowbays regardless of location J.11 BOISE STATE* (SPR3) W, 83-65 >> The Aztecs improve to 7-2 all-time at home vs. Boise State, including last season's 71-65 decision in February J.14 at Fresno State* (SSN) W, 64-55 >> SDSU has von 12 straight vs. the Cowbays at home and is 28-11 all-time; 2nd meeting in two weeks J.12 WYOMING* (GSSN) W, 71-67 >> Aztecs 16-1 in last 17 vs. LV (any location); SDSU 10-1 in its last 11 games vs. UNLV at Thomas & Mack Center J.12 of UNIV* (GSSN) W, 85-57 >> The 28 point victory vs SDSU's largest in The PT in 42 all-time g	D.8	SAN JOSÉ STATE* (FSSD)	W, 59-57	» The Aztecs are 28-8 all-time vs. SJSU at home and 10-1 in their last 11, including seven in a row.
D.28 CAL POLY (FSSD) W, 73-57 > The Aztecs move to 24-4 all-time vs. Cal Poly at home, have won 12 straight at home and last lost to the Mustangs at home came in the 1959-60 season J.1 FRESNO STATE* (STADIUM) W, 61-52 > SDSU snapped a three slide at home to Fresno State, but is 7-3 in last 10 contests vs. the Bulldogs at Viejas J.4 at (Vr/Vr) Utuch State* (CasSN) W, 77-68 > Rematch of 2019 Mountain West tourney tille game; SDSU is 4-1 at USU in the MW era & snapped USU's 15-game home winning streak J.8 at Wyoming* (MWN) W, 72-52 > Aztecs' first game in Laramie since Dec. 27, 2017; 6-1 in last seven games vs. Cowboys regardless of location J.11 BOIES STATE* (SENUs) W, 68-55 > The Aztecs improve to 7-2 all-time of home vs. Boies State, including last season's 71-65 decision in February J.14 at Fresno State* (CSSN) W, 68-55 > SDSU is 7-0 vs. Nevada at home in the MW era and is 28-11 all-time; 2nd meeting in two weeks J.26 at UNLV* (CSSN) W, 71-67 > Aztecs in the 19 str vs. the Cowboys at home and is 28-11 all-time; SDSU becomes 1st MW team to win at UNLV and at UNM in consecutive games J.29 at New Mexico* (CBSSN) W, 85-57 > The 28 point victory is SDSU's largest in The Pit in 42 all-time game; SDSU becomes 1st MW team to win at UNLV and at UNM in consecutive games L26 at INT STATE* (CSSSN) W, 89-74 > SDSU is 2.1-17 life	D.18	SAN DIEGO CHRISTIAN (MWN)	W, 92-48	» SDSU is 9-0 all-time vs. SDCC; The 44-point victory is the 13th largest in program history.
J.1 FRESNO STATE* (STADUM) W, 61-52 >> SDSU snapped a three slide at home to Fresno State, but is 7-3 in last 10 contests vs. the Bulldogs at Viejas J.4 at (rv/rv) Utah State* (CBSN) W, 77-68 >> Rematch of 2019 Mountain West tourney title game; SDSU is 4-1 at USU in the MW era & snapped USU's 15-game home winning streak J.8 at Wyoming* (MWN) W, 72-52 >> Aztecs' first game in Laramie since Dec. 27, 2017; 6-1 in last seven games vs. Cowboys regardless of location J.11 BOISE STATE* (SPN3) W, 83-65 >> The Aztecs improve to 7-2 all-time in 15 days; SDSU swept the regular season's 71-65 decision in February J.14 at Fresno State*, (SPN2) W, 64-55 >> Eemus played for the second time in 15 days; SDSU swept the regular season series for the first time since the 2013-14 season J.12 WYOMING* (CBSSN) W, 72-55 >> SDSU has won 12 straight vs. the Cowboys at home and is 28-11 all-time; 2nd meeting in two weeks J.26 at UNLV* (CBSSN) W, 71-67 >> Aztecs 16-1 in last 17 vs. IV (any location); SDSU loecomes 1st MW team tto win at UNLV and at UNM in consecutive games J.29 at New Mexico* (CBSSN) W, 85-57 > The 28 point victory is SDSU's logset to 10-pt. 2nd half deficit; SDSU is 7-0 vs. UVL at thomes J.29 at New Mexico* (CBSSN) W, 85-57 > The 28 point victory is SDSU's logset an e4-21 in last is xix is to the Academy <tr< td=""><td>D.21</td><td></td><td>W, 80-52</td><td>» SDSU's first appearance in STAPLES Center; Utah leads series 54-20 but Aztecs have won seven of last eight match-ups.</td></tr<>	D.21		W, 80-52	» SDSU's first appearance in STAPLES Center; Utah leads series 54-20 but Aztecs have won seven of last eight match-ups.
1.4 at (rv/rv) Utah State* (csssu) W, 77-68 » Rematch of 2019 Mountain West tourney title game; SDSU is 4-1 at USU in the MW era & snapped USU's 15-game home winning streak 1.8 at Wyoming* (MWN) W, 72-52 » Aztecs' first game in Laramie since Dec. 27, 2017; 6-1 in last seven games vs. Cowboys regardless of location 1.11 BOISE STATE* (CSPN3) W, 83-65 » The Aztecs improve to 7-2 all-time at home vs. Boise State, including last season's 71-65 decision in February 1.14 at Fresno State* (CSPN2) W, 64-55 » Teams played for the second time in 15 days; SDSU weept the regular season series for the first time since the 2013-14 season 1.18 NEVADA* (CSSN) W, 72-55 » SDSU is 7-0 vs. Nevada at home in the MW era and is 9-1 all-time 1.20 WYOMING* (CSSN) W, 71-67 » Aztecs 16-1 in last 17 vs. UV (any location); SDSU 10-1 in its last 11 games vs. UNLV at Thomas & Mack Center 1.29 at New Mexico* (CSSN) W, 81-67 » The 28 point victory is SDSU's largest in The Pit in 42 all-time games; SDSU becomes 1st MW team the win at UNLV and at UNM in consecutive games 1.29 at Air Force* (CSSN) W, 89-74 » SDSU is 21-17 lifetime in games played at USAFA; Aztecs are 4-2 in last six visits to the Academy E11 NEW MEXICO* (CSSN) W, 72-55 » Cacker returns to Boise; San Diego State broke a three game winless streak at ExtraMile Arena	D.28	CAL POLY (FSSD)	W, 73-57	» The Aztecs move to 24-4 all-time vs. Cal Poly at home, have won 12 straight at home and last lost to the Mustangs at home came in the 1959-60 season
1.8 at Wyoming* (MWN) W, 72-52 » Aztecs' first game in Laramie since Dec. 27, 2017; 6-1 in last seven games vs. Cowboys regardless of location 1.11 BOISE STATE* (ESPN3) W, 83-65 » The Aztecs improve to 7-2 all-time at home vs. Boise State, including last season's 71-65 decision in February 1.14 at Fresno State* (ESPN2) W, 64-55 » Teams played for the second time in 15 days; SDSU swept the regular season series for the first time since the 2013-14 season 1.18 NEVADA* (CBSSM) W, 64-55 » SDSU is 7-0 vs. Nevada at home in the MW era and is 9-1 all-time; 1.21 WYOMING* (CBSSM) W, 72-55 » SDSU has won 12 straight vs. the Cowboys at home and is 28-11 all-time; 2nd meeting in two weeks 1.22 at UNLV* (CBSSM) W, 71-67 » Aztecs 16-1 in last 17 vs. LV (any location); SDSU 10-1 in its last 11 games vs. UNLV at Thomas & Mack Center 1.29 at New Mexico* (CBSSM) W, 85-57 » The 28 point victory is SDSU's largest in The Pit in 42 all-time games; SDSU becomes 1st MW team to win at UNLV and at UNM in consecutive games F1 UTAH STATE* (CBSSM) W, 89-74 » SDSU is 21-17 lifetime in games played at USAFA; Aztecs are 4-2 in last six visits to the Academy F1.1 NEW MEXICO* (CBSSN) W, 72-55 » Can Diego State's 25.5 average margin of victory over UMM this season is largest by any opponent inat least 24 years; 6-1 in its last seven vs. UNM at home <td>J.1</td> <td>FRESNO STATE* (stadium)</td> <td>W, 61-52</td> <td>» SDSU snapped a three slide at home to Fresno State, but is 7-3 in last 10 contests vs. the Bulldogs at Viejas</td>	J.1	FRESNO STATE* (stadium)	W, 61-52	» SDSU snapped a three slide at home to Fresno State, but is 7-3 in last 10 contests vs. the Bulldogs at Viejas
J.11 BOISE STATE* (ISPN3) W, 83-65 >> The Aztecs improve to 7-2 all-time at home vs. Boise State, including last season's 71-65 decision in February J.14 at Fresno State* (ISPN2) W, 64-55 >> Teams played for the second time in 15 days; SDSU swept the regular season series for the first time since the 2013-14 season J.18 NEVADA* (CBSSN) W, 68-55 >> SDSU is 7-0 vs. Nevada at home in the MW era and is 9-1 all-time J.21 WYOMING* (CBSSN) W, 72-55 >> SDSU has won 12 straight vs. the Cowboys at home and is 28-11 all-time; 2nd meeting in two weeks J.26 at UNLV* (CBSSN) W, 71-67 >> Aztecs 16-1 in last 17 vs. IV (any location); SDSU 10-1 in its last 11 games vs. UNLV at Thomas & Mack Center J.29 at New Mexico* (CBSSN) W, 85-57 > The 28 point victory is SDSU's largest in The Pit in 42 all-time games; SDSU becomes 1st MW team tto win at UNIM in consecutive games F.1 UTAH STATE* (CBSSN) W, 80-68 >> Mitchell season-ligh 28 pts.; Aztecs overcome 10-pt. 2nd half deficit; SDSU is 7-0 vs. Utah State at home since Aggies joined the league in '13-14 F.8 at Air Force* (CBSSN) W, 82-59 > San Diego State's 25.5 average margin of victory over UNM this season is largest by any opponent inat least 24 years; 6-1 in its last seven vs. UNM at home F.10 NEW MEXICO* (CBSSN) W, 72-55 > AC Acker returns to Boise; San Diego State broke a three game w	J.4	at (rv/rv) Utah State* (CBSSN)	W, 77-68	» Rematch of 2019 Mountain West tourney title game; SDSU is 4-1 at USU in the MW era & snapped USU's 15-game home winning streak
1.14at Fresno State* (ESPN2)W, 64-55» Teams played for the second time in 15 days; SDSU swept the regular season series for the first time since the 2013-14 season1.18NEVADA* (EBSSN)W, 68-55» SDSU is 7-0 vs. Nevada at home in the MW era and is 9-1 all-time1.21WYOMING* (EBSSN)W, 72-55» SDSU has won 12 straight vs. the Cowboys at home and is 28-11 all-time; 2nd meeting in two weeks1.26at UNLV* (EBSSN)W, 71-67» Aztecs 16-1 in last 17 vs. LV (any location); SDSU 10-1 in its last 11 games vs. UNLV at Thomas & Mack Center1.29at New Mexico* (EBSSN)W, 80-68» Mitchell season-high 28 pts.; Aztecs overcome 10-pt. 2nd half deficit; SDSU is 7-0 vs. Utah State at home since Aggies joined the league in '13-14E.8at Air Force* (CBSSN)W, 89-74» SDSU is 21-17 lifetime in games played at USAFA; Aztecs are 4-2 in last six visits to the AcademyF.11NEW MEXICO* (ESSN)W, 72-55» AC Acker returns to Boise; San Diego State's 25.5 average margin of victory over UNM this season is largest by any opponent inat least 24 years; 6-1 in its last seven vs. UNM at homeF.16at Boise State* (CBSSN)W, 72-55» AC Acker returns to Boise; San Diego State broke a three game winless streak at ExtraMile ArenaF.22UNLV* (CBSSN)4:30 p.m. PT» SDSU has won UNLV six straight at home, including a 38-point win in 2018 and a 17-point win last yearF.23COLORADO STATE* (CBSSN)8 p.m. PT» The Aztecs have won the last three meetings between the teams; 17-3 vs CSU all-time in Viejas ArenaF.29at Nevada* (ESPN Networks)5 p.m. PT» Third straight season teams have met in regular-season final (2	J.8	at Wyoming* (MWN)	W, 72-52	» Aztecs' first game in Laramie since Dec. 27, 2017; 6-1 in last seven games vs. Cowboys regardless of location
J.18 NEVADA* ((BSSN) W, 68-55 » SDSU is 7-0 vs. Nevada at home in the MW era and is 9-1 all-time J.21 WYOMING* ((BSSN) W, 72-55 » SDSU has won 12 straight vs. the Cowboys at home and is 28-11 all-time; 2nd meeting in two weeks J.26 at UNLV* ((BSSN) W, 71-67 » Aztecs 16-1 in last 17 vs. LV (any location); SDSU 10-1 in its last 11 games vs. UNLV at Thomas & Mack Center J.29 at New Mexico* ((BSSN) W, 85-57 » The 28 point victory is SDSU's largest in The Pit in 42 all-time games; SDSU becomes 1st MW team tto win at UNLV and at UNM in consecutive games F.1 UTAH STATE* ((CBSSN) W, 80-68 » Mitchell season-high 28 pts.; Aztecs overcome 10-pt. 2nd half deficit; SDSU is 7-0 vs. Utah State at home since Aggies joined the league in '13-14 F.8 at Air Force* ((CBSSN) W, 89-74 » SDSU is 21-17 lifetime in games played at USAFA; Aztecs are 4-2 in last six visits to the Academy F.11 NEW MEXICO* (ESSN) W, 72-55 » AC Acker returns to Boise; San Diego State's 25.5 average margin of victory over UNM this season is largest by any opponent inat least 24 years; 6-1 in its last seven vs. UNM at home F.16 at Boise State* ((CBSSN) W, 72-55 » AC Acker returns to Boise; San Diego State broke a three game winless streak at ExtraMile Arena F.22 UNLV* (cBSSN) 4:30 p.m. PT » SDSU has won UNLV six straight at home, including a 38-point win in 2018 and	J.11	BOISE STATE* (ESPN3)	W, 83-65	» The Aztecs improve to 7-2 all-time at home vs. Boise State, including last season's 71-65 decision in February
J.21WYOMING* (cBSSN)W, 72-55> SDSU has won 12 straight vs. the Cowboys at home and is 28-11 all-time; 2nd meeting in two weeksJ.26at UNLV* (cBSSN)W, 71-67> Aztecs 16-1 in last 17 vs. LV (any location); SDSU 10-1 in its last 11 games vs. UNLV at Thomas & Mack CenterJ.29at New Mexico* (cBSSN)W, 85-57> The 28 point victory is SDSU's largest in The Pit in 42 all-time games; SDSU becomes 1st MW team tto win at UNLV and at UNM in consecutive gamesE.1UTAH STATE* (cBSSN)W, 80-68> Mitchell season-high 28 pts.; Aztecs overcome 10-pt. 2nd half deficit; SDSU is 7-0 vs. Utah State at home since Aggies joined the league in '13-14E.8at Air Force* (cBSSN)W, 89-74> SDSU is 21-17 lifetime in games played at USAFA; Aztecs are 4-2 in last six visits to the AcademyE.11NEW MEXICO* (ESPN2)W, 82-59> San Diego State's 25.5 average margin of victory over UNM this season is largest by any opponent inat least 24 years; 6-1 in its last seven vs. UNM at homeE.16at Boise State* (cBSSN)W, 72-55> AC Acker returns to Boise; San Diego State broke a three game winless streak at ExtraMile ArenaE.22UNLV* (cBSSN)4:30 p.m. PT> SDSU has won UNLV six straight at home, including a 38-point win in 2018 and a 17-point win last yearE.25COLORADO STATE* (CBSSN)8 p.m. PT> The Aztecs have won the last three meetings between the teams; 17-3 vs CSU all-time in Viejas ArenaE.29at Nevada* (ESPN Networks)5 p.m. PT> Third straight season teams have met in regular-season final (2nd straight year in Reno)M.5+MW Quarterfinal (CBSSN)11:30 a.m. PT> SDSU has advanced to the titile game in	J.14	at Fresno State* (ESPN2)	W, 64-55	» Teams played for the second time in 15 days; SDSU swept the regular season series for the first time since the 2013-14 season
1.26 at UNLV* (cBSSN) W, 71-67 » Aztecs 16-1 in last 17 vs. LV (any location); SDSU 10-1 in its last 11 games vs. UNLV at Thomas & Mack Center 1.29 at New Mexico* (cBSSN) W, 85-57 » The 28 point victory is SDSU's largest in The Pit in 42 all-time games; SDSU becomes 1st MW team tto win at UNLV and at UNM in consecutive games E1 UTAH STATE* (cBSSN) W, 80-68 » Mitchell season-high 28 pts.; Aztecs overcome 10-pt. 2nd half deficit; SDSU is 7-0 vs. Utah State at home since Aggies joined the league in '13-14 E.8 at Air Force* (cBSSN) W, 89-74 » SDSU is 21-17 lifetime in games played at USAFA; Aztecs are 4-2 in last six visits to the Academy F.11 NEW MEXICO* (cESN2) W, 82-59 » San Diego State's 25.5 average margin of victory over UNM this season is largest by any opponent inat least 24 years; 6-1 in its last seven vs. UNM at home F.16 at Boise State* (cBSSN) W, 72-55 » AC Acker returns to Boise; San Diego State broke a three game winless streak at ExtraMile Arena F.22 UNLV* (cBSSN) 4:30 p.m. PT » SDSU has won UNLV six straight at home, including a 38-point win in 2018 and a 17-point win last year F.25 COLORADO STATE* (CBSSN) 8 p.m. PT » The Aztecs have won the last three meetings between the teams; 17-3 vs CSU all-time in Viejas Arena F.29 at Nevada* (tSPN Networks) 5 p.m. PT » Third straight season teams have met in regula	<u>J.18</u>	NEVADA* (CBSSN)	W, 68-55	» SDSU is 7-0 vs. Nevada at home in the MW era and is 9-1 all-time
1.29 at New Mexico* (CBSSN) W, 85-57 >> The 28 point victory is SDSU's largest in The Pit in 42 all-time games; SDSU becomes 1st MW team tto win at UNLV and at UNM in consecutive games F.1 UTAH STATE* (CBSSN) W, 80-68 >> Mitchell season-high 28 pts.; Aztecs overcome 10-pt. 2nd half deficit; SDSU is 7-0 vs. Utah State at home since Aggies joined the league in '13-14 F.8 at Air Force* (CBSSN) W, 89-74 >> SDSU is 21-17 lifetime in games played at USAFA; Aztecs are 4-2 in last six visits to the Academy F.11 NEW MEXICO* (CESN2) W, 82-59 >> San Diego State's 25.5 average margin of victory over UNM this season is largest by any opponent inat least 24 years; 6-1 in its last seven vs. UNM at home F.16 at Boise State* (CBSSN) W, 72-55 >> AC Acker returns to Boise; San Diego State broke a three game winless streak at ExtraMile Arena F.22 UNLV* (CBSSN) 4:30 p.m. PT >> SDSU has won UNLV six straight at home, including a 38-point win in 2018 and a 17-point win last year F.25 COLORADO STATE* (CBSSN) 8 p.m. PT >> The Aztecs have won the last three meetings between the teams; 17-3 vs CSU all-time in Viejas Arena F.29 at Nevada* (ESPN Networks) 5 p.m. PT >> Third straight season teams have met in regular-season final (2nd straight year in Reno) M.5 +MW Quarterfinal (CBSSN) 11:30 a.m. PT >> SDSU has advanced to the title game in nine o	J.21	WYOMING* (CBSSN)	W, 72-55	» SDSU has won 12 straight vs. the Cowboys at home and is 28-11 all-time; 2nd meeting in two weeks
F.1 UTAH STATE* (CBSSN) W, 80-68 >> Mitchell season-high 28 pts.; Aztecs overcome 10-pt. 2nd half deficit; SDSU is 7-0 vs. Utah State at home since Aggies joined the league in '13-14 F.8 at Air Force* (CBSSN) W, 89-74 >> SDSU is 21-17 lifetime in games played at USAFA; Aztecs are 4-2 in last six visits to the Academy F.11 NEW MEXICO* (ESPN2) W, 82-59 >> San Diego State's 25.5 average margin of victory over UNM this season is largest by any opponent inat least 24 years; 6-1 in its last seven vs. UNM at home F.16 at Boise State* (CBSSN) W, 72-55 >> AC Acker returns to Boise; San Diego State broke a three game winless streak at ExtraMile Arena F.22 UNLV* (CBSSN) 4:30 p.m. PT >> SDSU has won UNLV six straight at home, including a 38-point win in 2018 and a 17-point win last year F.25 COLORADO STATE* (CBSSN) 8 p.m. PT >> The Aztecs have won the last three meetings between the teams; 17-3 vs CSU all-time in Viejas Arena F.29 at Nevada* (ESPN Networks) 5 p.m. PT >> Third straight season teams have met in regular-season final (2nd straight year in Reno) M.5 +MW Quarterfinal (CBSSN) 11:30 a.m. PT >> SDSU has advanced to the title game in nine of the last 11 seasons	J.26	at UNLV* (CBSSN)	W, 71-67	» Aztecs 16-1 in last 17 vs. LV (any location); SDSU 10-1 in its last 11 games vs. UNLV at Thomas & Mack Center
E8 at Air Force* (CBSSN) W, 89-74 > SDSU is 21-17 lifetime in games played at USAFA; Aztecs are 4-2 in last six visits to the Academy F.11 NEW MEXICO* (ESPN2) W, 82-59 > San Diego State's 25.5 average margin of victory over UNM this season is largest by any opponent inat least 24 years; 6-1 in its last seven vs. UNM at home F.16 at Boise State* (CBSSN) W, 72-55 > AC Acker returns to Boise; San Diego State broke a three game winless streak at ExtraMile Arena F.22 UNLV* (cBSSN) 4:30 p.m. PT > SDSU has won UNLV six straight at home, including a 38-point win in 2018 and a 17-point win last year F.25 COLORADO STATE* (CBSSN) 8 p.m. PT > The Aztecs have won the last three meetings between the teams; 17-3 vs CSU all-time in Viejas Arena F.29 at Nevada* (ESPN Networks) 5 p.m. PT > Third straight season teams have met in regular-season final (2nd straight year in Reno) M.5 +MW Quarterfinal (CBSSN) 11:30 a.m. PT > SDSU has advanced to the title game in nine of the last 11 seasons	J.29	at New Mexico* (CBSSN)		» The 28 point victory is SDSU's largest in The Pit in 42 all-time games; SDSU becomes 1st MW team tto win at UNLV and at UNM in consecutive games
F.11 NEW MEXICO* (rspw2) W, 82-59 >> San Diego State's 25.5 average margin of victory over UNM this season is largest by any opponent inat least 24 years; 6-1 in its last seven vs. UNM at home F.16 at Boise State* (rcsssn) W, 72-55 >> AC Acker returns to Boise; San Diego State broke a three game winless streak at ExtraMile Arena F.22 UNLV* (rcsssn) 4:30 p.m. PT >> SDSU has won UNLV six straight at home, including a 38-point win in 2018 and a 17-point win last year F.25 COLORADO STATE* (rcsssn) 8 p.m. PT >> The Aztecs have won the last three meetings between the teams; 17-3 vs CSU all-time in Viejas Arena F.29 at Nevada* (rspn Networks) 5 p.m. PT >> Third straight season teams have met in regular-season final (2nd straight year in Reno) M.5 +MW Quarterfinal (rcssn) 11:30 a.m. PT >> SDSU has advanced to the title game in nine of the last 11 seasons	F.1	UTAH STATE* (CBSSN)	W, 80-68	» Mitchell season-high 28 pts.; Aztecs overcome 10-pt. 2nd half deficit; SDSU is 7-0 vs. Utah State at home since Aggies joined the league in '13-14
F.16 at Boise State* (CBSSN) W, 72-55 » AC Acker returns to Boise; San Diego State broke a three game winless streak at ExtraMile Arena F.22 UNLV* (CBSSN) 4:30 p.m. PT » SDSU has won UNLV six straight at home, including a 38-point win in 2018 and a 17-point win last year F.25 COLORADO STATE* (CBSSN) 8 p.m. PT » The Aztecs have won the last three meetings between the teams; 17-3 vs CSU all-time in Viejas Arena F.29 at Nevada* (ESPN Networks) 5 p.m. PT » Third straight season teams have met in regular-season final (2nd straight year in Reno) M.5 +MW Quarterfinal (CBSSN) 11:30 a.m. PT » SDSU has advanced to the title game in nine of the last 11 seasons	F.8	at Air Force* (CBSSN)		
F.22 UNLV* (cassn) 4:30 p.m. PT > SDSU has won UNLV six straight at home, including a 38-point win in 2018 and a 17-point win last year F.25 COLORADO STATE* (cBSSN) 8 p.m. PT > The Aztecs have won the last three meetings between the teams; 17-3 vs CSU all-time in Viejas Arena F.29 at Nevada* (ESPN Networks) 5 p.m. PT > Third straight season teams have met in regular-season final (2nd straight year in Reno) M.5 +MW Quarterfinal (CBSSN) 11:30 a.m. PT >> SDSU has advanced to the title game in nine of the last 11 seasons	<u>F.11</u>	NEW MEXICO* (ESPN2)		» San Diego State's 25.5 average margin of victory over UNM this season is largest by any opponent inat least 24 years; 6-1 in its last seven vs. UNM at home
F.25 COLORADO STATE* (cBSSN) 8 p.m. PT > The Aztecs have won the last three meetings between the teams; 17-3 vs CSU all-time in Viejas Arena F.29 at Nevada* (ESPN Networks) 5 p.m. PT >> Third straight season teams have met in regular-season final (2nd straight year in Reno) M.5 +MW Quarterfinal (CBSSN) 11:30 a.m. PT >> SDSU has advanced to the title game in nine of the last 11 seasons	F.16	at Boise State* (CBSSN)	W, 72-55	» AC Acker returns to Boise; San Diego State broke a three game winless streak at ExtraMile Arena
F.29 at Nevada* (SSPN Networks) 5 p.m. PT >> Third straight season teams have met in regular-season final (2nd straight year in Reno) M.5 +MW Quarterfinal (CBSSN) 11:30 a.m. PT >> SDSU has advanced to the title game in nine of the last 11 seasons	F.22	UNLV* (CBSSN)	4:30 p.m. PT	» SDSU has won UNLV six straight at home, including a 38-point win in 2018 and a 17-point win last year
M.5 +MW Quarterfinal (CBSSN) 11:30 a.m. PT » SDSU has advanced to the title game in nine of the last 11 seasons	F.25	COLORADO STATE* (CBSSN)	8 p.m. PT	» The Aztecs have won the last three meetings between the teams; 17-3 vs CSU all-time in Viejas Arena
	F.29	at Nevada* (ESPN Networks)	5 p.m. PT	
A A AND THE TAXA THE STATE AND A ST	<u>M.5</u>	+MW Quarterfinal (CBSSN)	11:30 a.m. PT	» SDSU has advanced to the title game in nine of the last 11 seasons
<u>M.o +MW Semitinal (CBSSN) 6 p.m. P1</u> » The Aztecs will be in search of their sixth Mountain West fournament championship	<u>M.6</u>	+MW Semifinal (CBSSN)	<u>6 p.m. PT</u>	» The Aztecs will be in search of their sixth Mountain West tournament championship
M.7 +MW Championship (css) 2:30 p.m. PT » San Diego State has won tourney titles in 2002, 2006, 2010, 2011, 2018	M.7	+MW Championship (CBS)	2:30 p.m. PT	» San Diego State has won tourney titles in 2002, 2006, 2010, 2011, 2018
» SDSU is 32-15 all-time at the MW Championship, representing the best overall record in league history				» SDSU is 32-15 all-time at the MW Championship, representing the best overall record in league history
» San Diego State has won a Mountain West-high 11 conference crowns (regular season, tournament)				» San Diego State has won a Mountain West-high 11 conference crowns (regular season, tournament)

Missed conference opponents: Air Force (home) - This is the second time in four seasons the teams have not met twice (2015-16); last time Air Force did not play at SDSU was the 1998-99 season; San Jose State (away) - For the second time in six seasons, the Aztecs will not travel to San Jose for a road game. The combined conference record last season of SDSU's two missed opponents is 9-27.

- Continental Tire Las Vegas Invitational (Orleans Arena - Las Vegas, Nev.); ^ - Basketball Hall of Fame Classic (STAPLES Center - Los Angeles, Calif.); * - Mountain West game. All times are local to the site

I opponent. ► Brian Dutcher has been on the SDSU sidelines for 33 of SDSU's 37 victories in the series. Those 33 wins have come against nine different UNLV head coaches (Bill Bayno, Max Good, Charlie Spoonhour, Jay Spoonhour, Lon Kruger, Dave Rice, Todd Simon, Marvin Menzies and T.J. Otzelberger).

CHAMPIONS (through games of Feb. 19)

As previously mentioned, San Diego State clinched the outright regular-season title on Feb. 11. The Aztecs became the first team in the nation to clinch its regular-season title this season and became the first team in the nation to clinch its outright regular-season title with four games remaining since Steph Curry's Davidson team in 2007-08.

San Diego State became the fourth team this century to clinch a regular season outright championship with four games to play.

Team	Year	Conference	Gms. Remaining when Clinched	Final Record	NCAA Result	
San Diego State	2019-20	Mountain West	4			
Davidson	2007-08	Southern	4	29-7	Elite Eight	
Stanford	2003-04	Pac-10	4	30-2	Second Round	
Cincinnati	1999-00	Conference USA	4	29-4	Second Round	
San Diago Stato's 15.0 conference record is the best start for a Mountain West team in the history of the league						

San Diego State's 15-0 conference record is the best start for a Mountain West team in the history of the league.

SDSU is one of five unbeaten teams in conference play [also: Baylor (13-0), Dayton (13-0), Gonzaga (12-0) and New Mexico State (12-0)].

► San Diego State has won its most recent two match-ups with <u>every</u> Mountain West Conference opponent.

San Diego State is looking to become the first Mountain West team to go through the league campaign unbeaten. Below is a look at the best conference records in league history.

Rk.	Team	Season	MW Record	Pct.	Top Scorers	ст
1.	San Diego State	2019-20	15-0	1.000	Malachi Flynn (16.7), Matt Mitchell (12.4), Yanni Wetzell (12.1)	- 31. ►
2.	Utah	2004-05	13-1	.929	Andrew Bogut (20.4), Marc Jackson (10.7)	•
3.	San Diego State	2015-16	16-2	.889	Trey Kell (12.6), Jeremy Hemsley (12.0), W. Shepard (11.3)	►
	San Diego State	2013-14	16-2	.889	Xavier Thames (17.6), Winston Shepard (11.6)	►

MEDIA RELATIONS

MEDIA RELATIONS OFFICE

Fowler Athletics Center 5302 55th Street, Suite 3014 San Diego, CA 92182 Office: 619.594.5547 Fax: 619.582.6541

MIKE MAY

Senior Associate A.D. of Communications and Media Relations Coaching Staff Interviews E-Mail: mmay@sdsu.edu Office: 619.594.5547 Cell: 619.957.8372

RICHARD STERN

Assistant Media Relations Director

Student Athlete Interviews E-Mail: rster@sdsu.edu Office: 619.594.5548 Cell: 408.318.8111

STAY CONNECTED

- Athletics Website: goaztecs.com
- ► Twitter: @GoAztecs / @Aztec_MBB
- Facebook: facebook.com/goaztecs
- Instagram: @goaztecs
- YouTube: youtube.com/goaztecscom

HOME COOKING (through games of Feb. 19)

- San Diego State is currently 13-0 at home this season with an average scoring margin of +18.8. Of the 13 home games, 12 have been decided by at least nine points.
- ▶ The Aztecs 13-game homecourt win streak is tied for the eighth-longest in school history and longest since the school-record 29-game win

SERIES VS. BOISE STATE

SAN DIEGO STATE LEADS, 37-36

Home 16-13, Away: 19-22, Neutral: 1-2

			19-22, Neutral: 1-2		
Date	SD	LV	Location		Score
J.8.66			San Diego (PG)	W	91-62
F.3.67			Las Veaas	L	64-68
M.11.67			"'San Ďiego (PG) (RC)	W	88-71
D.27.68			Las Vegas (NV)	L	74-101
M.15.75		17	+N-Tempe	ī	80-90
D.11.76		5	San Diego (SA)	L	113-118
D.10.77		10		Ĺ	95-101
		10	San Diego (SA)	L L	80-85
J.4.79			-		
<u>F.17.79</u>			Las Vegas	<u>W</u>	94-91
J.11.80			Las Vegas	L	86-88
F.5.80			San Diego (SA)	L	86-98
J.17.81			San Diego (SA)	L	77-78
F.20.81			Las Vegas	L	67-68
J.2.82			Las Vegas	L	71-77
F.6.82			San Diego (SA)		81-68
M.14.85		9	+N-Salt Lake City	L	80-85
D.20.85		12		L	85-105
D.30.91			Las Vegas	L	72-88
D.12.92		22	San Diego (PG)	L	77-89
J.9.97			*Las Vegas	L	59-79
F.8.97			*San Diego (SA)	L	71-78
J.22.00			*Las Vegas	L	55-83
M.2.00			*San Diego (CA)	ī	64-85
M.9.00			^Las Vegas (QF)	Ē	72-77
J.27.01			*Las Vegas	ot-L	72-82
F.24.01			*San Diego (CA)	W	83-66
J.26.02			*San Diego (CA) (:02.4)	ot-L	79-80
F.23.02			*Las Vegas	ot-L	76-83
M.09.02			^Las Vegas (CH)	W	78-75
E.11.03			*San Diego (CA)	 L	64-79
				L	
M.8.03			*Las Vegas (d)	-	67-83
<u>M.13.03</u>			^Las Vegas (QF)	L	67-83
J.17.04			*San Diego (CA) (d)	W	83-78
<u>F.17.04</u>			*Las Vegas	<u> </u>	65-68
J.15.05			*Las Vegas	W	81-73
F.12.05			*San Diego (CA) (d)	ot-L	91-93
J.14.06			*San Diego (CA)	W	83-67
F.16.06			*Las Vegas	W	81-70
<u>M.10.06</u>			^N-Denver (SF)	W	63-60
J.23.07			*Las Vegas	L	61-68
F.13.07			*San Diego (CA)	W	67-52
J.26.08			*San Diego (CA) (d)	L	69-72
F.26.08			*Las Vegas	L	58-68
F.3.09			*Las Vegas	ot-W	68-66
M.7.09			*San Diego (CA)	W	57-46
M.12.09			^Las Vegas (QF) (d)	W	71-57
J.13.10			*Las Vegas	L	66-76
F.13.10		23	*San Diego (VA) (d)	W	68-58
<u>M.13.10</u>		-	^Las Vegas (CH) (d)	Ŵ	55-45
J.12.11	6		*San Diego (VA)	W	55-49
F.12.11	6		*Las Vegas	Ŵ	63-57
<u>M.11.11</u>	7		^Las Vegas (SF) (:04.9)	Ŵ	74-72
J.14.12	22	12	*San Diego (VA) (d) (:00.3)	W	69-67
<u>F.11.12</u>	13	14	*Las Vegas (d)	Ľ	63-65
	13		Lus togus (u/	L	00-00

SERIES HISTORY VS. MOUNTAIN WEST

VS. CURRENT MEMBERSHIP

	All-Time	MWC*	
School	W-L	W-L	Streak
Air Force	58-24	28-14	Won 2
Boise State	14-7	13-7	Won 3
Colorado State	44-41	32-14	Won 4
Fresno State	64-56	10-8	Won 2
Nevada	18-6	13-3	Won 2
New Mexico	42-48	25-22	Won 2
San Jose State	41-35	11-1	Won 5
UNLV	37-36	33-19	Won 5
Utah State	13-5	13-2	Won 2
Wyoming	44-41	26-17	Won 3
TOTALS	375-299	204-107	Won 15

streak from Nov. 20, 2013 and ended Feb. 28, 2015.

- ▶ San Diego State is 20-1 in its last 21 home games dating back to Jan. 1, 2019.
- ▶ The Aztecs are 21-1 in its 22 Mountain West Conference home games since Jan. 24, 2018.
- San Diego State has never had an undefeated home season as a Division I program. The last time the Aztecs made it through the home portion of the schedule unscathed was 1966-67. That season, San Diego State went 16-0 at home en route to a 24-5 record. In the Division I era, SDSU has ended the home portion of its schedule with a single loss on six occasions (1977-78, 2009-10, 2010-11, 2012-13, 2013-14 and 2014-15).

THE HISTORIC START (through games of Feb. 19)

San Diego State is the fourth team to open a season 26-0 since the start of the 2010-11 campaign. Of the previous three teams, two made the Final Four.

Best Start To A Season (since 2010-11)	Season	Wins To Open Season	Tournament Result	Final Record
1. Kentucky	2014-15	38	Final Four	38-1
2. Wichita State	2013-14	35	Round of 32	35-1
3. Gonzaga	2016-17	29	National Runner-Up	37-2
4. San Diego State	2019-20	26	-	
5. Syracuse	2013-14	25	Round of 32	28-6

- SDSU's 26-game unbeaten streak to open the season is the longest by an NCAA team since Gonzaga started the 2016-17 campaign 29-0 (advanced to the national championship game).
- ▶ The final unbeaten team last season (2018-19) was Virginia. The Cavilers opened 16-0 and won the national championship.
- How hard is it to win 26 games in a row? Of the active 353 Division I head coaches, Brian Dutcher has become just the eighth coach with a win streak of at least 26 games.

Active DI Coaches w/26+ Game Win Streak	Streak(s)
1. John Calipari, Memphis-Kentucky	38, 27, 26, 26
2. Gregg Marshall, Wichita State	35
3. Mike Krzyzewski, Duke	32
4. Bruce Weber, Illinois	29
Brad Underwood, Stephen F. Austin	29
6. Mark Few, Gonzaga	29
7. Brian Dutcher, San Diego State	26
Tubby Smith, Kentucky	26

- San Diego State's 26-0 record is the best start in school history, eclipsing the 20-0 mark set by the 2010-11 SDSU squad (Kawhi Leonard's sophomore, and final, season with the Aztecs).
- The last time a team made it into the postseason (NCAA tournament) unbeaten, was the 2015 Kentucky squad that entered the NCAA tournament 34-0.

ROAD WARRIORS (through games of Feb. 19)

- ► San Diego State is the only team not to drop a road/neutral site game this season (13-0).
- ▶ The Aztecs 13 road/neutral road wins are the most in the nation (2. Baylor, Gonzaga, Liberty at 12).
- San Diego State's 10-0 road record is tied for the best in the nation (Gonzaga, 10-0) and its 10 true road wins are tied for the third most in the nation (Gonzaga, 10-0, Stephen F. Austin, 10-2, and Vermont, 10-3).
- In road/neutral games this season, San Diego State leads the nation in scoring margin (+16.5), field goal percentage differential (+11.4), and three-point field goal percentage differential (11.6). On offense, the Aztecs are 2nd in field goal percentage (50.6), 4th in free throw percentage (79.6), 10th in three-point field goal percentage (40.1). While on defense SDSU ranks 10th in three-point field goal percentage (28.4), 5th in scoring (60.2) and 10th in field goal percentage (39.1).
- San Diego State is 9-0 in NET Quadrant 1 and 2 games. Eight of those nine games have come away from home.

SDSU CLIFF NOTES (through games of Feb. 12)

- San Diego State's metrics continue to pace at an elite level. As of Thursday, The Aztecs are currently 1st in NET (for a 22nd straight day and a national-best 41st non-consecutive day this season), 3rd in strength of record, 4th in KenPom (program best), 5th in Sagarin (season best) and 6th in BPI.
- ▶ The NCAA committee listed San Diego State as the fourth overall seed and placed the Aztecs as the No. 1-seed in the East Region last Saturday when they released the top 16 teams in the nation at that moment in time.
- San Diego State remained at No. 4 in the AP Poll for a fifth consecutive week. Now nationally ranked for a 11th-straight week, this ties the highest ranking in school history, originally set on Jan. 24, 2011.
- ▶ Prior to this week, the Aztecs had been ranked in the AP top 5 a total of four weeks in school history. San Diego State has spent each of the lat five weeks ranked No. 4 nationally, surpassing the previous combined total prior to this season.
- San Diego State is enjoying its 77th appearance in the AP Top-25 Poll this week (all have occurred since the start of the 2010-11 campaign). Since the start of the '10-11 season, SDSU's 77 weeks in the top 25 are the 21st most nationally.
- San Diego State finds itself ranked among the nation's elite in several statistical categories, including 2nd in scoring margin (+17.7), 2nd in three-point field goal percentage differential (+10.3), 5th in scoring defense (58.2), 5th in field goal percentage differential (+9.9), 7th in field goal percentage defense (37.7), 6th in assist-to-turnover ratio (1.42), 9th in three-point field goal percentage (38.6), 10th in three-point field goal defense (28.3), T-16th in turnovers per game (10.8) and 19th in field goal percentage (47.6).
- San Diego State has four players averaging 10 points or more and six players averaging 6.9 points or more. Six Aztec players have scored 18 or more points in a game this season.
- San Diego State leads the Mountain West Conference in many team stats, including scoring margin (+17.65), scoring defense (58.23), field goal percentage defense (37.7), turnover margin (+3.58) and assist-to-turnover ratio (1.42), three-point field goal percentage (38.6) and field goal percentage (47.6).
- San Diego State is currently ranked 4th in KenPom and has top 10 efficiency ratings on both offense (7th) and defense (6th). The Aztecs

* - includes Mountain West Conference tournament games

join Kansas as the only teams in the nation that rank in the top 10 of both sides of the ball.

PLAYER TIDBITS

National Player of the Year Candidate

Junior guard Malachi Flynn - 16.7 points, 5.1 assists, 4.2 rebounds, 37.7 3FG pct., 3.33 A/TO

- ▶ Only player in the nation averaging 16 points, 5 assists and has an assist-to-turnover ratio of at least 3:1.
- ▶ 16 straight double-figure scoring games and 10+ points in 25-of-26 contests this season.
- ► Last 12 games: 18.0 ppg, 5.1 rpg, 5.1 apg, 46.4 (70-151) FG pct., 90.9 (50-55) FT pct.
- ► Leads the Mountain West Conference in assists, steals and assist-to-turnover ratio (3.33).
- ► The Sporting News midseason second-team All-American.
- Made 30 consecutive free throw attempts, streak was broken, currently made 56 of last 61 (91.8 pct.).
- ► 22 straight games with a trey.
- ▶ 3rd in the nation in assist-to-turnover ratio (min. 125 assists), 3.33.
- ► Has 1,224 career points.
- Made 14-of-27 FGA on shots taken with four seconds or less on the shot clock. His PPP in those situations is 1.300 and ranks 4th nationally among players with at least 30 possessions.

All-Conference Candidate

Junior forward Matt Mitchell - 12.4 points, 4.9 rebounds, 1.7 assists, 1.2 steals, 40.7 3FG pct., 86.4 FT pct.

- Scored in double figures in five straight gms.; Last 5 gms: 17.8 ppg, 5.8 rpg, 3.2 apg, 1.8 spg, 62.0 (31-52) FG pct., 55.6 pct. (10-18) 3FG, 94.4 (17-18) FT Pct.
- ▶ Became the 34th player in program history to reach 1,000 career points with his 22-point effort against New Mexico (2-11-19).
- ► Scored 28 points (second highest output of his career) against Utah State (2-1-20).
- Despite coming off the bench in 13-of-26 games this season, Mitchell is second on the team in scoring and is third on the team in rebounding.
- ▶ He is averaging career-bests points, rebounds, three-point field goal percentage, steals and blocked shots.
- Scored 10+ points in nine of last 10 games and 11 of the last 13 contests.
- ▶ In 13 games as a starter: 14.0 ppg, 5.5 rpg, 53.6 FG pct., 43.5 3FG pct.

All-Conference Candidate

Senior forward Yanni Wetzell - 12.1 points, 6.5 rebounds, 1.5 assists, 60.8 FG pct.

- ▶ Has 11 or more points in nine of last 11 games; Last 11 games: 14.1 ppg, 7.1 rpg, 2.0 apg, 64.4 FG pct.
- Last 23 games: 12.9 ppg, 6.5 rpg, 62.9 FG pct.
- ► Double-figures in 10 of his last 12 games.
- ▶ 18-of-27 career double-digit scoring games have come this season.
- Was a perfect 7-for-7 from the field and produced 17 points, four rebounds and two assists (became the fourth Aztec player during the Brian Dutcher/Steve Fisher era to make at least seven field goals in a game without a miss - joining Nathan Mensah, Aerick Sanders and Billy White).
- > 2-time Mountain West Player of the Week (1 of only 3 players this season; also: New Mexico's Joquan Lyle & Nevada's Jalen Harris).

Conference Defensive Player of the Year and All-Conference Candidate

- Senior guard KJ Feagin 8.8 points, 3.0 rebounds, 3.2 assists, 39.8 3FG pct.
- ▶ Has 15 or more points in three of the last five games; last 5 gms.: 14.0 ppg, 2.0 rpg, 3.0 apg, 22-41 FG (53.7 pct.), 18-33 3FG (54.5 pct.).
- ► Has three or more assists in seven of his last eight games (3.3 apg).
- ► Has 18 treys in his last five games (18-of-33, 54.5 pct).
- According to Synergy, in the 213 possessions in which the guy he is guarding has ended the possession, he has allowed just 51-of-178 field goal shooting (28.7 percent), and 0.648 points per possession. Among players with at least 200 defensive possessions, his defensive field goal percentage is sixth nationally.

All-Conference Candidate

Junior guard Jordan Schakel - 10.1 points, 3.4 rebounds, 46.2 FG pct., 43.4 3FG pct., 92.1 FT pct.

- ▶ Reached double-figures in seven of the last eight games.
- ► Has eight or more points in 15 of his last 19 games (double figure in 13 of those contests).
- Not only is reaching double figures good for Schakel, it's good for the Aztecs. When Schakel scores 10 or more points in his career, SDSU is 25-2 with 18 straight victories.
- ► The Aztecs are 15-0 at Viejas when the he reaches double figures.
- The sharpshooter has made 56-of-129 attempts from bonus distance (43.4 percent). He is 22nd nationally in three-point field goal percentage (min. 55 3FG made).

LAST TIME OUT

After handing Boise State its worst home loss since a 19-point defeat to Nevada in the 2016-17 season, SDSU improved to 26-0, 15-0 in conference play.

Notes from the contest:

- San Diego State wins its 26th consecutive game by snapping Boise State's 11-game homecourt win streak. The Aztecs never trailed in the contest, built a 22-point lead before settling for a 17-point win.
- San Diego State hands Boise State its worst loss (17 points) in ExtraMile Arena since a 19-point defeat (76-57) to Nevada on Jan. 25, 2017.
- ▶ This is San Diego State's largest margin of victory at Boise State in the nine all-time series meetings in Boise.
- ▶ The Aztecs handed Boise State its largest margin of defeat in a home game since losing to Nevada in, 76-57, on Jan. 25, 2017.
- ▶ Malachi Flynn scored 20 points and reached the 20-point plateau for the seventh time this season.

SERIES VS. UNLV (continued)

Date	SD	LV	Location		Score
J.16.13	15		*San Diego (VA)	L	75-82
E.16.13			*Las Vegas	L	70-72
J.18.14	10		*San Diego (VA) (d)	W	63-52
M.5.14	10		*Las Vegas	W	73-64
M.14.14	T-8		^Las Vegas (SF)	W	59-51
J.17.15			*San Diego (VA) (d)	W	53-47
M.4.15			*Las Vegas	W	60-58
M.12.15			^Las Vegas (QF)	W	67-64
J.30.16			*Las Vegas	W	67-52
M.5.16			*San Diego (VA)	W	92-56
J.17.17			*Las Vegas	W	64-51
E.19.17			*San Diego (VA) (d)	W	77-64
M.8.17			^Las Vegas (FR) (d)	ot-W	62-52
J.27.18			*Las Vegas	L	78-88
F.17.18			*San Diego (VA) (d)	W	94-56
J.26.19			*San Diego (VA)	W	94-77
F.23.19			*Las Vegas	W	60-59
M.14.19			^Las Vegas (QF) (d)	W	63-55
J.26.20	4		*Las Vegas	W	71-67
F.22.20	4		*San Dieao (VA) (d)		

 * - conference game, ^ - conference tournment game, CA - Cox Arena, PG - Peterson Gym, SA - Sports Arena, VA - Viejas Arena, LV - UNLV Rebel Roundup, NV - Nevada Southern Tournament, + - NCAA Division I Tournament," - NAIA Tournament, ' - NAIA District, d - Day Game, FR - First Round, QF - Quarterfinal, SF - Semifinal, CH - Championship, The numbers to the left of location indicates opponent national ranking. Time in brackets indicates time left on the clock when the game winning shot was made.

MOUNTAIN WEST STANDINGS (as of 2/20/20)

	Conference			Overall		
	W	L	Pct.	W	L	Pct
*San Diego St. (4/4)	15	0	1.000	26	0	1.000
Utah State (rv/-)	11	5	.688	22	7	.759
Nevada	10	5	.667	17	10	.630
Boise State	10	6	.625	18	10	.643
Colorado State	9	6	.600	18	10	.643
UNLV	9	6	.600	14	14	.500
New Mexico	6	9	.400	17	11	.607
Fresno State	6	10	.375	10	17	.370
Air Force	4	11	.267	10	17	.370
San Jose State	3	12	.200	7	20	.259
Wyoming	1	14	.067	6	21	.222

* - Mountain West regular season champions

PRESEASON MOUNTAIN WEST POLL

Rk.	School (1st-Place Votes)
1.	Utah State - 187 (17)
2.	San Diego State - 150
3.	New Mexico - 141
4.	Nevada - 135
5.	Boise State - 128
6.	Fresno State - 103
7.	UNLV - 89
8.	Air Force - 76
9.	Colorado State - 59
10.	Wyoming - 36
11.	San Jose State - 17

AP APPEARANCES (since 2010-11)

California schools ranked by total number of appearances.

<u>Rk.</u>	Team	No.
1.	San Diego State	77
2.	UCLA	44
3.	Saint Mary's	39
4.	USC	12
5.	California	11

2019-20 HONORS

Malachi Flynn

Sporting News Midseason second-team All-American Oscar Robertson Trophy Midseason Watch List Citizen Naismith Trophy Midseason TEam Bob Cousy Point Guard of the Year Award Finalist John R. Wooden Award Late Season Watch List John R. Wooden Award Midseason Watch List Lute Olson National Player of the Year Watch List Lute Olson Award Midseason Watch List Mountain West Conference Player of the Week (Dec. 2) Most Valuable Player

-Continental Tires Las Vegas Invitational -Air Force Reserve Basketball Hall of Fame Classic First Team All-Mountain West

- CBS Sports Network

- Street & Smith Yearbooks
- Third Team All-Mountain West - Lindy's Sports
- Among the Top-10 Impact Mountain West Transfers - CBS Sports Network
- No. 2 Player Nationally who sat out 2018-19
- Lindy's Sports Mountain West All-Newcomer Team
- Street & Smith Yearbooks
- Mountain West Newcomer of the Year - Mountain West Media

- Moontuin we

KJ Feagin

- First Team All-Mountain West
- Biggest Impact On Mountain West
- Top Passer/Playmaker in the Mountain West
- Top Graduate Transfer in the Nation
- Top Post-Graduate Player Entering the Mountain West No. 95 rated player in the Nation
- **95 rated player** Lindy's Sports
- Mountain West Newcomer of the Year
 - Lindy's Sports
 - Blue Ribbon Yearbook
- Mountain West All-Newcomer Team
- Street & Smith Yearbooks
- Among the Top-10 Impact Mountain West Transfers - CBS Sports Network
- No. 2 point guard among transfers who can play immediately - ESPN
 - STADIUM

Matt Mitchell

Second Team All-Mountain West - Lindy's Sports

Nathan Mensah

Top-5 Impact Mountain West Breakout Players - CBS Sports Network

Jordan Schakel

All-Tournament Team -Continental Tires Las Vegas Invitational

Yanni Wetzell

Mountain West Conference Player of the Week (Jan. 13) Mountain West Conference Player of the Week (Nov. 25) All-Tournament Team -Continental Tires Las Vegas Invitational

Tournament Championships

-Continental Tires Las Vegas Invitational

MW Predicted Order of Finish

- No. 2 CBS Sports Network
- No. 2 Street & Smith Yearbooks
- No. 2 Mountian West Media
- No. 3 Lindy's Sports
- Red denotes in-season honors

- Matt Mitchell had a career-high five steals to go along with 11 points and seven rebounds.
- All five San Diego State starters scored in double figures.
- San Diego State was +7 today in the turnover margin and is 49-6 in the Dutcher era and has won 21 straight games when owning an edge in the category.
- The Aztecs shot 55.6 percent from the field. It is the 11th time this season SDSU has shot 50 percent or better from the floor and The Aztecs have won 16 straight games when reaching 50 percent from the field. San Diego State hit the first basket of the game (a Malachi Flynn three pointer) and never trailed after that. It's the sixth time this season that San Diego State has never trailed in the game.

Series Notes

- San Diego State improves to 15-0 in conference play. The Aztecs are one of five unbeaten teams in league play this season (Baylor, Dayton, Gonzaga and New Mexico State) and its 15 league wins are the most among those teams (the other four teams entered the day with 12 conference victories).
- ► San Diego State remains the only team in the nation not to drop road/neutral game this season (13-0).
- San Diego State is the fourth team this decade to open a season 26-0. Two of the previous three teams advanced to the Final Four.
- San Diego State's 26-game win streak is the longest in the nation and is at least twice as long as all but four teams (Baylor (22), Gonzaga (18), New Mexico State (15) and Dayton (14)).
- ► San Diego State sweeps the regular-season series with Boise State for the first time since the 2013-14 campaign.
- San Diego State snaps Boise State's 11-game home win streak. Of those 11 wins, nine were by double digits and the average margin of victory during the 11-game streak was 17.0 points.
- ▶ The Aztecs also snap the Broncos' eight-game Mountain West home win streak, dating back to Feb. 27, 2019.
- ▶ With 26 victories this season, San Diego State has tied its mark for fifth most wins in a complete season.
- ► The 26 victories are already the most for an Aztec team since the 2015-16 squad finished 28-10.
- ▶ With 10 road wins this season, the Aztecs have matched their highest road win total since the 2010-11 squad went 12-1.
- ▶ This is the first time in 99 seasons of basketball that SDSU has won its first 10 road games in a season.
- San Diego State leads the all-time series, 14-7.
- ▶ San Diego State snaps a three-game losing streak at ExtraMile Arena (last previous win: 56-53 on Jan. 16, 2016)
- San Diego State has won its last three meetings with the Broncos for the first time since a three-game streak from March 13, 2013 through Feb. 5, 2014.

Player Notes

- Malachi Flynn team-high 22 points (12 in the first half), 6 rebounds, game-high 6 assists, 8-13 FGs, 5-10 3FGs Reached double figures in his 16 straight games, 25 times this season and 63 times in his career... Scored 20-plus points in a game for the seventh time thids season and the 19th time in his career... Added six rebounds and a game-high six assists... It is the second time this season and in his career that he has produced a 20-6-6 game (also: at Colorado State, 12-4-19)... He joins Brandon Heath as the only Aztecs to produce multiple 20-6-6 games in the Brian Dutcher/Steve Fisher era... Made a season-high four three-point field goals and has eight career games with four or more treys... Has a three-point field goal in 22 straight games... Led the Aztecs in scoring for the 17th time this season and in assists for the 17th time in 2019-20.
- Matt Mitchell 11 points, 7 rebounds, 3 assists, career-high 5 steals Reached double figures for a fifth straight game, the 16th time this season, 53rd time in his career... The five-game double-figure streak is a season best... Has 19 rebounds in his last two games (9.5 rpg)... Set a career-high with five stelas... The five steals are tied for the most by an Aztec player this season (also: Malachi Flynn vs. Cal Poly, 12-28-19)... Has 77 points in his last four games (19.3 ppg)... Scored 10 or more points in nine of his last 10 game.
- Yanni Wetzell 14 points, 7 rebounds, 3 assists, 7-11 FGs Reached double figures for the 18th time this season, 27th time in his career... Scored 10 or more points for the fourth time in the last five games... Has 30 rebounds in the last four games (7.5 rpg)... Made 14 of his last 20 field goal attempts (70.0 percent)... Tied for team-high honors in rebounds for the 10th time this season.
- ► Jordan Schakel 12 points, 4 rebounds, 5-9 FGs, 2-6 3FGs Reached double figures for the 17th time this season, 27th time in his career... has hit multiple threes in a game for the eighth straight contest and 17th time this season... This marked his third straight double-digit game and he has 10 or more points in seven of his last eight contests... San Diego State is 25-2 when Schakel reaches double figures with 18 straight wins when he gets to 10.
- KJ Feagin 10 points, 2 steals, 4-7 FGs, 2-4 3FGs Scored in double figures for the fourth time in his last five games, the ninth time this season and the 66th time in his career... Made multiple three-point field goals for the fifth straight game and is 18-of-33 (54.5 percent) during that stretch.

HOME COURT ADVANTAGE

San Diego State has advanced to the NCAA tournament seven of the last 10 seasons as well as an NIT national semifinalist appearance. One reason for the success is that Viejas Arena is a very tough place for opponents. Since the start of the 2009-10 campaign, and entering this season, San Diego State has the ninth-highest winning percentage in the country, amassing a 143-20 home record, winning 87.7 percent of its home games during that span.

With the 2019-20 season underway, here are a few statistics to keep an eye on.

- ▶ In its last 241 home games, SDSU has compiled a 212-29 mark, including 124-16 against conference competition at Viejas Arena.
- Since the start of the 2010-11 campaign, the Aztecs are 144-19 at home, including a 62-8 record in conference home contests during that stretch.
- ► The Aztecs are 55-7 in their last 62 conference home games.

CUTTING DOWN THE NETS

- With its victory against New Mexico on Tuesday combined with Utah State's victory at Colorado State, San Diego State will earned the 2019-20 Mountain West regular season championship.
- The championship is the 12th in program history. San Diego State has earned seven regular season and five conference tournament championships.
- ► San Diego State is the first team to earn its conference regular season title this season.

WHEN YOU ARE THE LAST UNBEATEN...

- At 26-0, San Diego State has posted the best unbeaten record top open a season since Gonzaga opened the 2016-17 with a 29-0 record.
- ▶ This is the first time in school history that the Aztecs have been the lone undefeated team in the nation.
- ▶ In the last 10 seasons, the final unbeaten team has: won a national championship, advanced to the championship game three times, made it to the Elite Eight four times and made it to the Sweet 16 five times. Those numbers are even better when they appear when you consider that one of the teams (SMU in 2015-16) was ineligible for postseason and the 2017-18 team (Arizona State) opened with only a 12-0 record.
- ▶ Last season, Virginia opened the campaign 16-0 en route to winning the national title.

COMPARING THE STREAKS

Below is a look at the three longest win streaks in school history. Both the 2010-11 and 2013-14 campaigns that produced 20-game win streaks resulted in NCAA Sweet 16 appearance.

Rk.	Season	Strk.	H-A-N	3/Less	9/Less	AP Rk. at End	Dutcher Title	Leading Scorer
1.	2019-20	26	13-10-3	1	6	4	Head Coach	Malachi Flynn
2.	2013-14	20	10-7-3	3	10	5	Associate HC/HCIW	Xavier Thames
	2010-11	20	9-7-4	2	7	4	Assistant Head Coach	Kawhi Leonard

Strk - winning streak. H-A-N - games during the streak played at home, away, neutral. 3/Less - games decided by three points or less. 9/Less - games decided by a single digit (less than 10 points). AP Rk. at End - San Diego State's rank in the Associated Press Poll at the time the streak was broken. Dutcher Title - Title of current head coach Brian Dutcher during that season. Leading Scorer on Team - Leading scorer that season.

STREAKING

San Diego State has a couple of win streaks on the line Sunday. Among those:

- ▶ 26-game winning streak Longest active streak in the nation... Longest in school history... Longest of the Dutcher era... The longest previous winning streak was 20 games. SDSU accomplished that twice, 2010-11 & 2013-14 and each resulted in NCAA Sweet 16 appearance.
- ▶ 13-game homecourt win streak San Diego State has won 13 in a row at home and is 22-1 in its last 23 games at Viejas Arena. Other streaks not on the line Saturday:
- 13-game road/neutral win streak Most road/neutral wins without a loss in the nation this season... Longest win streak in school history.
- ▶ 12-game regular season non-conference win streak This is the third longest win streak in school history.

BEST EVER?

- Having completed a perfect regular-season non-conference campaign (11-0) for just the fourth time in school history and second time in the last 89 seasons, comparisons can be made between this season and the 2010-11 and 2013-14 teams that advanced to the NCAA Sweet 16.
- Numbers next to the best wins reflects final RPI numbers for the 2010-11 and 2013-14 seasons and current NET numbers for the 2019-20 team.
- Below is a look at those teams and the 2019-20 squad.

Season	2010-11	2013-14	2019-20
Final/Current Record	34-3	31-5	26-0
MW Final/Current Record	14-2	16-2	15-0
Highest AP Ranking	4	5	4
NCAA Tournament	2-seed, Sweet 16	4-seed, Sweet 16	

At this point in time on Feb. 20:

Record	27-1	23-2	26-0
Mountain West Record	12-1	12-1	15-0
<u>Streak</u>	Won, 7	Won, 2	Won, 26
Road/Neutral Record	14-1	10-1	13-0
Best RPI/Net Wins	(35) vs. Wichita State - W, 83-69	(4) at Kansas - W, 61-57	(21) vs. Creighton - W, 83-52
	(50) at Gonzaga - W, 79-76	(17) vs. Creighton - W, 86-80	(32) at Brigham Young - W, 76-71
	(53) vs. Saint Mary's - W, 69-55	(94) vs. Marquette - W, 67-59	(33) Iowa - W, 83-73
	(75) at California - W, 77-57	(102) vs. Washington - W, 70-63	(48) vs. Utah - W, 80-52
Wins Decided By Less Than 10 Pts.	13	14	6
Wins Decided By 3 Pts. Or Less	2	3	1

TOP-25 FACTS

- San Diego State is spending its 11th consecutive week in the AP Top-25 Poll this week, remaining at No. 4 for the fifth consecutive week.
- ▶ At No. 4, the Aztecs have equaled their highest ranking in the AP Poll in school history (also: Jan. 24, 2011).
- ▶ The Aztecs debuted at No. 25 in the poll back on Dec. 9. SDSU has gone from 25 to 20 to 15 to 13 to 7 to 7 to 4 to 4 to 4 to 4 to 4.
- ▶ This is the 77th week that the Aztecs have appeared in the AP Poll and all have come since the start of the 2010-11 campaign.
- ▶ San Diego State entered the top-25 in both the AP and Coaches polls on Dec. 9 at No. 25 and No. 24, respectively. It was the first time since Feb. 23, 2015, the team had been ranked by the AP.
- ▶ The Aztecs had been ranked as high No. 4 a single week previously (Jan. 24, 2011).
- ▶ San Diego State's longest consecutive streak of weeks being ranked in the AP Top-25 is 22 straight polls (Dec. 2, 2013 to Dec. 15, 2014).
- Prior to this season, the last time the Aztecs were ranked in the Coaches Poll was March 9, 2015.
- Prior to this season, the Aztecs had been ranked in the top-5 of the AP poll four times. This year they have eclipsed that number.

AZTECS IN THE TOP-100 NATIONALLY (2/20/20)

TEAM RANKINGS

	100.0
W/L Percentage (No. 1)	
Scoring Margin (No. 2)	+17.7/g
Scoring Defense (No. 3)	58.2/g
Assist-to-Turnover Ratio (No. 6)	1.42:1
Field Goal Percentage Defense (No. 7)	
Three-Point Field Goal Percentage (No. 9)	
Three-Point Field Goal Defense (No. 10)	
Turnovers Per Game (No. 16)	10.8/g
Field Goal Percentage (No. 19)	
Turnover Margin (No. 20)	
Fewest Turnovers (No. 22)	
Assists Per Game (No. 28)	
Total Assists (No. 39)	
Free Throw Percentage (No. 39)	
Three-Point Field Goals per Game (No. 42)	
Three-Point Field Goals Made (No. 47)	
Scoring Offense (No. 60)	
Rebounding Margin (No. 67)	+4.75
Turnovers Forced (No. 97)	

PLAYER RANKINGS

Malachi Flynn (Junior Guard)

Assist-to-Turnover Ratio (No. 5)	
Total Assists (No. 46)	
Assists per Game (No. 49)	
Total Steals (No. 52)	
Steals per Game (No. 56)	
Free Throw Percentage (No. 85)	

Matt Mitchell (Junior Forward)	
Free Throw Percentage (No. 38)	.864

Yanni Wetzell (Senior Forward) Field Goal Percentage (No. 17) ...

608

MOUNTAIN WEST PLAYER OF THE WEEK

Nov. 18	Lindsey Drew, Sr., G, Nevada Jaquan Lyle, Sr., G, New Mexico Yanni Wetzel, Sr., F, San Diego State
	Malachi Flynn, Jr., G, San Diego State
	Jalen Harris, Jr., G, Nevada
	Jaquan Lyle, Sr., G, New Mexico
Dec. 16	Carlton Bragg, Jr., F, New Mexico
Dec. 23	Sam Merrill, Sr., G, Utah State
Dec. 30	Derrick Alston, Jr., G, Boise State
	Bryce Hamilton, So., G, UNLV
Jan. 13	Yanni Wetzel, Sr., F, San Diego State
Jan. 20	Marvin Coleman, So., G, UNLV
Jan. 27	Jalen Harris, Jr., F Nevada
Feb. 3	Isaiah Stevens, Fr. G, Colorado State
Feb. 10	Jalen Harris, Jr., G, Nevada
	Sam Merrill, Sr. G, Utah State

SDSU AS A NATIONALLY RANKED TEAM

SDSU AS A	A NATIO	NALLY R	ANKED	TEAM		
Date*	AP	Pts.	CO	Rcrd.		
2010-11 season - Oct. 28, 2010	19 weeks F 25	lighest Rank: 158	4 Final Ro	ank: 6 0-0	PS	1
Nov. 15, 2010	25	162		1-0	15	2
Nov. 22, 2010	18	567	22	4-0		3
Nov. 29, 2010 Dec. 6, 2010	17 14	594 759	19 15	6-0 8-0		4 5
Dec. 13, 2010	11	914	10	10-0		6
Dec. 20, 2010	7	1,134	7	12-0		7
Dec. 27, 2010	7	1,157	7	14-0 15-0		8 9
Jan. 3, 2011 Jan. 10, 2011	6 6	1,198 1,249	6 6	17-0		10
Jan. 17, 2011	6	1,294	6	19-0		11
Jan. 24, 2011	4	1,386	4	20-0		12
Jan. 31, 2011 Feb. 7, 2011	7 6	1,218 1,259	7 6	21-1 23-1		13 14
Feb. 14, 2011	6	1,256	6	25-1		15
Feb. 21, 2011	6	1,327	4	27-1		16
Feb. 28, 2011 Mar. 7, 2011	9 7	1,151 1,197	9 6	27-2 29-2		17 18
Mar. 14, 2011	6	1,177	5	32-2	F	19
2011-12 season -						
Dec. 26, 2011	25	119		11-2		1
Jan. 2, 2012 Jan. 9, 2012	24 22	196 313	25 22	12-2 13-2		2 3
Jan. 16, 2012	16	621	16	15-2		4
Jan. 23, 2012	13	832	12	17-2		5
Jan. 30, 2012	17 13	566 728	17 14	18-3 20.2		6 7
Feb. 6, 2012 Feb. 13, 2012	13	688	14	20-3 20-4		8
Feb. 20, 2012	24	176	25	20-6		9
Feb. 27, 2012	21	304	23	22-6		10
Mar. 5, 2012 Mar. 12, 2012	18 22	441 223	21 23	24-6 26-7	F	11 12
2012-13 season -				207	•	12
Oct. 26, 2012	20	463	20	0-0	PS	13
Nov. 12, 2012	25 25	128	23 25	0-1 2-1		14 15
Nov. 19, 2012 Nov. 26, 2012	23	98 182	23	4-1		16
Dec. 3, 2012	17	410	15	5-1		17
Dec. 10, 2012	18	491	15	7-1		18
Dec. 17, 2012 Dec. 24, 2012	18 17	493 557	15 16	8-1 11-1		19 20
Dec. 31, 2012	19	437	17	11-2		21
Jan. 7, 2013	16	591	15	12-2		22
Jan. 14, 2013	15	704	14	14-2		23
Jan. 28, 2013 2013-14 season -	22 16 weeks 1	302 liahest Rank:	20 5 Final Ri	16-4 mk: 13		1
Dec. 2, 2013	24	150	·	5-1		1
Dec. 9, 2013	25	159	24	7-1		2
Dec. 16, 2013 Dec. 23, 2013	24 20	176 378	23 20	7-1 9-1		3 4
Dec. 30, 2013	21	371	19	10-1		5
Jan. 6, 2014	13	823	15	12-1		6
Jan. 13, 2014	10 7	1,020	11 7	14-1		7 8
Jan, 20, 2014 Jan. 27, 2014	5	1,211 1,337	5	16-1 18-1		0 9
Feb. 3, 2014	5	1,370	5	19-1		10
Feb. 10, 2014	5	1,373	5	21-1		11
Feb. 17, 2014 Feb. 24, 2014	6 13	1,232 886	7 13	22-2 23-3		12 13
Mar. 3, 2014	10	995	10	25-3		14
Mar. 10, 2014	8	1,143	7	27-3	-	15
Mar. 17, 2014 2014-15 season -	13 7 weeks Hi	890 ahest Rank: 1	11 3	29-4	F	16
Oct. 31, 2014	16	560	17	0-0	PS	17
Nov. 17, 2014	16	564	16	1-0		18
Nov. 24, 2014 Dec. 1, 2014	15 13	736 784	15 14	3-0		19 20
Dec. 8, 2014	18	390	14	5-1 6-2		20
Dec. 15, 2014	19	424	17	7-2		22
Feb. 23, 2015	24	117	22	22-6		1
2019-20 season - Dec. 9, 2019	11 weeks f	lighest Kank: 197	4 24	10-0		1
Dec. 16, 2019	20	431	20	10-0		2
Dec. 23, 2019	15	763	14	12-0		3
Dec. 30, 2019	13	780	12	13-0		4
Jan. 6, 2020 Jan. 13, 2020	7 7	1,130 1,266	7 6	15-0 17-0		5 6
Jan. 20, 2020	4	1,422	4	19-0		7
Jan. 27, 2020	4	1,408	4	21-0		8
Feb. 3, 2020 Feb. 10, 2020	4	1,447 1,422	4	23-0 24-0		9 10
Feb. 17, 2020	4	1,422	4	26-0		11
* - indicates date of	of poll. ^ - In	dicates date o	of game.			

SERIES HISTORY VS. UNLV

- The Aztecs and Rebels will meet for the 74th time in series history with SDSU leading 37-36 all-time. The Aztecs once trailed the series, 26-6. SDSU is 31-10 since that time including a 71-67 victory at UNVL on Jan. 26, 2020.
- Since the start of the 2008-09 season, no Division I team in the country has defeated another Division I team more often that SDSU has defeated UNLV (15).
- ▶ San Diego State has won 16 of the last 17 games played between the teams (regardless of location, +10.8 scoring margin).
- ► The Aztecs have defeated UNLV in 10 of the last 11 games played in Viejas Arena with an average margin of victory of 15.0 points.
- Brian Dutcher has been on the SDSU sidelines for 33 of SDSU's 37 victories in the series. Those 33 wins have come against nine different UNLV head coaches (Bill Bayno, Max Good, Charlie Spoonhour, Jay Spoonhour, Lon Kruger, Dave Rice, Todd Simon, Marvin Menzies and T.J. Otzelberger).
- The Aztecs have defeated the Runnin' Rebels eight straight times at the MW Championship. The last seven have taken place on the Thomas & Mack Center floor, including the 2010 title game, and the 2011 and 2014 semifinal games.
- Since the start of the 2008-09 season, only Kansas has won more games in a building the NCAA does not consider its home venue than the Aztecs 32 victories in Thomas & Mack Center. Kansas has 38 victories in the Sprint Center, but 9 of those are considered home games.
- The Aztecs are 10-1 vs. UNLV in the Thomas & Mack Center since March 5, 2014. That is the most victories by a visiting team vs. the Rebels during that span (Nevada is second with six).
- Since Jan. 1, 2005, San Diego State owns a 17-6 record against the Rebels at the Thomas & Mack Center. The rest of the country is 58-207 at UNLV.
- ▶ The Aztecs have handed the Runnin' Rebels 10 of their last 41 home losses (24.4 percent).
- ▶ Matt Mitchell averages 11.7 points and 3.7 rebounds in his six games against UNLV. The junior has connected on 21-of-46 field goals (45.7 percent), is 22-of-26 (84.6 percent) from the charity stripe, has six steals and nine assists in 28.0 minutes per game.

► Trey Pulliam scored a career-high 18 points vs. UNLV on Jan. 26. He connected on 6-of-6 from the floor and knocked down 2-of-2 from long distance and made 4-of-6 free throws.

All-time series meetings against UNLV can be found in the left and right columns of the previous page. Career stats of current San Diego State student-athletes against the Runnin'Rebels are located below.

Player	Record	GP	GS	MinAva.	FG-FGA	Pct.	3FG-3FGA	Pct.	FT-FTA	Pct.	OR	DR	TR	RPG	Ast.	TO	Blk.	Stl.	Pts.	PPG
Malachi Flynn	1-0	1	1	38-38.0	6-14	.429	2-8	.250	7-8	.875	0	3	3	3.0	3	0	0	2	21	21.0
Trey Pulliam	1-0	1	0	27-27.0	6-6	1.000	2-2	1.000	4-6	.667	1	2	3	3.0	1	2	0	0	18	18.0
Matt Mitchell	5-1	6	6	168-28.0	21-46	.457	6-19	.316	22-26	.846	7	15	22	3.7	9	13	2	6	70	11.7
Yanni Wetzell	1-0	1	1	27-27.0	3-8	.375	0-0	.000	2-2	1.000	3	5	8	8.0	4	0	0	0	8	8.0
Jordan Schakel	4-1	5	1	102-20.4	11-29	.379	9-26	.346	0-0	.000	2	15	17	3.4	4	0	0	4	31	6.2
Nathan Mensah	3-0	3	3	60-20.0	5-11	.454	0-0	.000	7-11	.636	7	10	17	5.7	0	2	3	0	17	4.3
Aguek Arop	3-0	3	0	49-16.3	5-9	.555	1-2	.500	0-2	.000	2	6	8	2.7	6	5	3	2	11	3.7
Nolan Narain	5-0	5	3	63-12.6	7-18	.389	1-2	.500	1-1	1.000	4	10	14	2.8	3	2	0	3	16	3.2
KJ Feagin	1-0	1	1	32-32.0	0-4	.000	0-3	.000	2-2	1.000	0	6	6	6.0	3	1	0	2	2	2.0
Adam Seiko	4-0	4	0	31-7.8	1-3	.333	1-2	.500	3-4	.750	0	6	6	1.6	1	3	0	0	6	1.5
Joel Mensah	1-0	1	0	3-3.0	0-0	.000	0-0	.000	0-0	.000	0	1	1	1.0	0	0	0	0	0	0.0
Keshad Johnsor	n 1-0	1	0	4-4.0	0-0	.000	0-0	.000	0-0	.000	0	0	0	0.0	0	0	0	0	0	0.0

LAST TIME VS. UNLV

San Diego State 71, UNLV 67

Jan. 26, 2020 | Thomas and Mack Center | Las Vegas, Nev | Att: 12,287

LAS VEGAS -- While remaining the country's only unbeaten team was important to the San Diego State Aztecs, they had another milestone on their minds Sunday.

"It was important because we wanted to hit 21-0 and make (school) history," junior Trey Pulliam said.

Mission accomplished.

seasons.

Malachi Flynn scored 21 points, Pulliam added a career-high 18 points and the fourth-ranked Aztecs (21-0, 10-0 Mountain West) staved off UNLV's second-half rally to win 71-67 and break the school records for best start and longest winning streak in the program's 99

Jordan Schakel contributed 11 points for the Aztecs. San Diego State had won 20 straight games twice before -- during the 2010-11 and 2013-14 seasons. The latter team made the Sweet 16 of the NCAA Tournament and finished 31-5.

Bryce Hamilton scored 29 points to lead UNLV (11-11, 6-3). Reigning Mountain West Player of the Week Marvin Coleman chipped in with 11 points.

"We knew they played hard, they been playing great to start conference play," Flynn said of the Runnin' Rebels. "We knew it was gonna be a good test. They fought hard for sure. We know when we come out everybody is going to give us their best shot. It's gonna help us in the long run. We know they're gonna come in and try to beat a top-four team."

Which UNLV certainly did, using a 12-4 run to open the second half. The Runnin' Rebels took the lead -- their first since the game's first basket -- with 13:28 left when Cheikh Mbacke Diong's bucket made it 40-38. That seemed to awaken the Aztecs, who went on a 15-7 run to lead 55-47 with 4:54 left.

"It's college basketball, everyone has a run in them and (UNLV coach) TJ (Otzelberger) has done a great job with his team," San Diego State coach Brian Dutcher said. "We knew they were ready for this moment, cause we'd seen it many times with TJ's club, they get better and better. They played the right way, they were rewarded for it, but at the end of the day we made enough timely plays and important plays to get out of here with the win."

Particularly on defense, as the Aztecs did a good job at locking in defensively late and holding the Rebels scoreless for more than five minutes, despite the Rebels shooting 46.4% from the floor in the second half.

"We knew we were gonna have to play our absolute best to win today," Otzelberger said. "I thought our fight was there. I thought our competitive spirit was there. There was a few key plays, certain moments we didn't finish plays on the glass or get the stop that we needed. Had we done that, probably would have been a different story there at the end of the game."

UNLV's competitive spirit was apparent from the opening tip, as it opened the game by taking a page out San Diego State's defensive playbook, limiting space for the Aztecs to operate and keeping the game close. But it didn't take long for the nation's fourth-best scoring

defense to respond by stifling the Runnin' Rebels and using a quick 6-0 run to open an 18-9 lead.

The Aztecs, who rank fifth in the nation in limiting opposing teams to just 36.7% shooting from the floor, held UNLV to 11 of 27 shooting, including 2 for 12 (16.7%) from 3-point range.

Pulliam hit his career mark with 10 first-half points, culminating with a buzzer-beating jumper that gave the Aztecs a 34-28 lead at halftime.

It was San Diego State's fifth straight win over UNLV and eighth consecutive road victory. San Diego State's 25 victories over UNLV since the start of the 2008-09 campaign are tied for the most wins by any Division I school against another team.

The Aztecs are 10-1 against UNLY at the Thomas & Mack Center, while the rest of the country is 30-65.

BIG PICTURE

San Diego State: Flynn continued to be a menace in the house of others. The All-American and National Player of the Year candidate is averaging just 13.9 points in 11 home games, but is now averaging 19.9 in road and neutral-site games.

"I think the road is more fun to be honest, just playing in somebody else's crowd. Getting a win on somebody else's floor, it feels a lot better," Flynn said.

<u>UNLV:</u> The Runnin' Rebels long-range game continued to struggle. Ranked 276th going into the game with a 3-point percentage of 31.5, UNLV hit 30.8% (8 of 26) from beyond the arc.

► San Diego State improves to 21-0 and BREAKS the school-record for best start in the program's 99-seasons. In the 2010-11 season, the Aztecs opened 20-0, ended the season 34-2 and advanced to the NCAA Sweet 16 (the leading scorer was second-team All-American Kawhi Leoanrd).

► San Diego State wins its 21st consecutive game and BREAKS the school record of 20 straight wins set during the 2010-11 season (see above) and matched by the 2013-14 squad (ended the season 31-5 and advanced to the NCAA Sweet 16; the leading scorer was third-team All-American Xavier Thames).

▶ Junior guard Trey Pulliam scored a career-high 18 points, on 6-for-6 shooting (previous career best was nine points).

AZTECS LAST GAME

No. 4 San Diego State 72, Boise State 55 Feb. 16, 2020 | ExtraMile Arena | Boise, Idaho | Att: 10,651

BOISE, Idaho -- No. 4 San Diego State keeps winning, forcing coach Brian Dutcher to dig deep for creative ways to keep his team focused.

After the Aztecs beat Boise State 72-55 Sunday, he revealed some of his slogans that keep the team on task.

"Early in the year, we had five games in eleven days, so we were like, `Let's win five in eleven," Dutcher said. "And then we had five games the entire month of December, so we said, `Let's win five in December.' And we did it. I told our team they don't hang a banner for twenty wins, so we hung a banner with four to go."

His mantra changed after San Diego State (26-0, 15-0 Mountain West) wrapped up the conference regular season title, though his message hasn't.

"I told our team, `Let's get greedy. Let's play for perfection," Dutcher said. "If we're this close, we might as well play for a perfect regular season. Why not win three straight as a mini-goal to chase something other than seeding in the tournament? Let's do something special."

The Aztecs, which own the nation's longest active winning streak, looked special in handling a Bronco squad that hadn't lost a home conference game since Feb. 27, 2019.

Malachi Flynn scored 22 points and dished out six assists to lead San Diego State in scoring, joined by all four of the team's starters in double digits. Yanni Wetzell added 14 points and seven rebounds.

Boise State (17-10, 9-6) struggled to find any rhythm on offense and finished the game shooting 41.2% from the field.

"They wanted it," Boise State coach Leon Rice said of his team. "It's not like they didn't show up either. They wanted it too much in some ways and let it get away."

After wrapping up the Mountain West regular season title on Tuesday with a victory over New Mexico State, San Diego State didn't show any signs of let down.

The Aztecs went on an 8-2 run to close out the first half and take a 40-26 lead into the locker room.

Justinian Jessup led the Broncos with 22 points, while Derrick Alston added 12.

All five of San Diego State's starters finished with double figures in scoring.

POLL IMPLICATIONS

Since moving up to No. 4 in the poll on Jan. 20, the Aztecs haven't been able to climb up any further. And that won't change after the three teams ahead of them -- Baylor, Gonzaga, and Kansas -- kept winning this week. However, Kansas and Baylor clash on Saturday, which could give San Diego State a chance to push even higher next week if it continues its winning ways.

BIG PICTURE

With San Diego State's tournament all but booked, the Aztecs continue to build their case for a top seed. And Sunday's victory kept that possibility alive. Their weak schedule -- one that only has two wins over teams currently ranked -- means an undefeated regular season is the only path for a No. 1 seed, but a very realistic one.

Boise State's long shot hopes of earning an at-large bid hinged on pulling the upset at home. Now the Broncos' tournament fate rests on making a run in the Mountain West tournament next month.

San Diego State is 25-0 and continues the best start to a season since the 2016-17 Gonzaga team opened 29-0 (ended up 37-2 and advanced to the NCAA championship game).

NET NATIONAL RANKING

- The NCAA announced its first NET (NCAA Evaluation Tool) rankings on Monday, Dec. 16, and San Diego State slotted comfortably at No. 3, behind only Ohio State (No. 1) and Kansas (No. 2).
- Since its initial rankings, the Aztecs, as of Feb. 19, 2020, have been No. 1 for 42 days (including 17 days in a row from 12/22/19-to1/7/20 and currently 20 straight days), No. 2 for 12 days, No. 3 for eight days and No. 4 four days.
- ▶ In the 67 days the NET has been calculated (through Feb. 19, 2020), San Diego State has, by far, spent the most time at the top of the

SDSU CAREER RECORD BOOK

POIN	ITS			
Rk	Name	Years	GP	3FG
1.	Brandon Heath	04-05-06-07	125	281
29.	Dave Miller	66-67-68	82	1,034
30.	Leonard Allen	82-83-84-85	116	1,019
31.	Matt Mitchell	18-19-20	93	1.018

THREE-POINT FIELD GOALS (in existence since 1986-87 season)

Rk	Name	Years	GP	3FG
_1.	Brandon Heath	04-05-06-07	125	281
2.	Tony Ross	87-88-89	85	270
3.	Chase Tapley	10-11-12-13	134	223
11.	Kyle Spain	06-07-08-09	115	130
12.	James Rahon	11-12-13	100	129
13.	Jordan Schakel	18-19-20	87	127
14.	Matt Mitchell	18-19-20	93	126

FREE THROW PERCENTAGE (min. 40 career free throws)

Rk	Name	Years	FT/FTA	FT%
1.	Kim Goetz	78-79	135/158	85.44
2.	Jordan Schakel	18-19-20	85/101	84.15
3.	Mike Spigler	69-70	112/134	83.58
4.	LaBradford Franklin	11-12-13	45/54	83.33
5.	Malachi Flynn	20	89/107	83.17
6.	Xavier Thames	12-13-14	372/449	82.85
7.	Steve Malovic	78-79	164/199	82.41
8.	Mohamed Abukar	06-07	186/226	82.30
12	Matt Mitchell	18-19-20	218/275	79 27

THREE-POINT FIELD GOAL PERCENTAGE

	(min. 40 career three-point FG)						
Rk	Name	Years	3FG/3FGA	3FG%			
1.	Tony Ross	87-88-89	270/589	45.84			
2.	Al Faux	01-02	106/256	41.41			
3.	Jordan Schakel	18-19-20	127/313	40.57			
4.	John Sharper	03-04-05-06	166/412	40.29			
5.	Chase Tapley	10-11-12-13	223/565	40.20			
10.	Malachi Flynn	20	58/154	37.66			
18.	Matt Mitchell	18-19-20	126/349	35.89			

GAMES STARTED (since 1980-81 season)

Rk	Name	Years	GP	GS
18.	Myron Epps	99-00-01-02	113	81
19.	Matt Mitchell	18-19-20	93	78

VICTORIES (since 1975-76 season)

Rk	Name	Years	GP	Wins
18.	Matt Thomas	05-06-07-08-09	124	74
19.	Brandon Heath	04-05-06-07	125	71
20.	Matt Mitchell	18-19-20	93	69

CONFERENCE VICTORIES (since 1975-76 season)

Rk	Name	Years	GP	Wins
11.	JJ O'Brien	13-14-15	51	39
	Richie Williams	06-07-08-09	60	39
13.	Matt Mitchell	18-19-20	49	37

BLOCKS (since 1978-79 season)

Rk.	Player	Years	GP	Blocks
1.	Skylar Spencer	13-14-15-16	144	303
2.	Leonard Allen	82-83-84-85	116	214
3.	Malcolm Thomas	10-11	71	127
13.	Marty Dow	90-91	52	68
	Rodney Hawkins	86-87-878	70	68
15.	Dakarai Allen	14-15-16-17	133	66
16.	Nathan Mensah	19-20	47	61

SDSU SINGLE-SEASON RECORD BOOK

ASSI	STS			
Rk	Name	Class	Assts.	Yr.
1.	Tony Gwynn	(Jr.)	221	80
11.	Bryan Williams	(Jr.)	148	88
12.	Devon Watson	(Sr.)	142	19
13.	Arthur Massey	(Sr.)	139	91
14.	Keith Smith	(Sr.)	137	83
15.	Malachi Flynn	(Jr.)	133	20

FIELD GOAL PERCENTAGE (min. 5 FGA per game)

Rk	Name	Class	FG%	Yr.
1.	Danny Newport	(Fr.)	79.9	54
2.	Billy White	(So.)	66.3	09
3.	Billy White	(Fr.)	61.5	08
4.	Yanni Wetzell	(Sr.)	60.8	20

THREE-POINT FIELD GOALS (in existence since 1986-87 season)

Rk	Name	Class	3FG	Yr.
15.	Jason Richey	(Jr.)	64	97
16.	Xavier Thames	(Sr.)	61	14
	D.J. Gay	(Jr.)	61	10
18.	Malachi Flynn	(Jr.)	58	20
19.	Jordan Schakel	(Jr.)	56	20

FREE THROW PERCENTAGE (min. 3 FTA per game)

Rk	Name	Class	Pct.	Yr.
1.	Kim Goetz	(Sr.)	90.2	79
2.	Matt Mitchell	(Jr.)	86.4	20
3.	Jason Richey	(Sr.)	85.7	98
4.	Chad Nelson	(Sr.)	85.5	97
12	Malachi Flynn	(lr.)	83.2	20

THREE POINT FG PERCENTAGE

	(min. 20 3FGs; in existence since	1986-87 season)	
Rk	Name	Class	Pct.	Yr.
5.	Richie Williams	(So.)	45.8	07
6.	Jordan Schakel	(Jr.)	43.4	20
12.	John Sharper	(Sr.)	42.0	06
13.	Jordan Schakel	(So.)	41.5	19
16.	Brandon Heath	(Jr.)	40.83	06
17.	Matt Mitchell	(Jr.)	40.7	20
18.	Steve Sir	(Fr.)	40.4	03
19.	John Sharper	(So.)	40.0	04
20.	KJ Feagin	(Sr.)	39.8	20
	•			
26.	Trey Kell	(So.)	38.4	16
27.	Jordan Schakel	(Fr.)	38.3	18

POINTS-REBOUNDS-ASSISTS AVERAGE

	(since 19/2-/3 season)		
Name	Class	PRA/G	Yr.
Jalen McDaniels	(So.)	26.29	19
Carlus Groves	(Sr.)	25.95	94
Malachi Flynn	(Jr.)	25.92	20
Brandon Heath	(So.)	25.52	05
	Jalen McDaniels Carlus Groves Malachi Flynn	Name Class Jalen McDaniels (So.) Carlus Groves (Sr.) Malachi Flynn (Jr.)	Name Class PRA/G Jalen McDaniels (So.) 26.29 Carlus Groves (Sr.) 25.95 Malachi Flynn (Jr.) 25.92

- ranking (42 days). Baylor has been No. 1 for 14 days, Kansas for eight days, and Ohio State for one day.
- The NET replaced RPI last year as the primary sorting tool for evaluating teams during the season. NET relies on game results, strength of schedule, location, scoring margin, net offensive and defensive efficiency, and the quality of wins and losses to create its rankings.

...AND THEN THERE WAS FOUR...THREE...TWO...ONE

- When the season started on Nov. 5, all 353 schools that compete at the Division I level were undefeated.
- ▶ After games on Jan. 15, there was one Division I schools that remained unbeaten...San Diego State.
- According to KenPom, which rates SDSU No. 5 and for weeks predicted SDSU had the best chance to be the last unbeaten, was proven correct with Auburn's 83-64 loss at Alabama (1/15).
- Staying with the KenPom rankings, SDSU will be favored in every game for the rest of the regular season, with the smallest percentage chance of winning is 76 percent at Nevada on Feb. 29 and a 66.9 percent of finishing the regular season undefeated.
- ► SDSU's 26-0 start is the best start to a season. The 2010-11 Aztecs opened that year 20-0.
- San Diego State's 26-game winning steak is the longest in the nation this year.

MORE AZTEC TIDBITS

- San Diego State is currently 4-0 in February and 44-17 in its last 61 games played in the month.
- San Diego State finsihed 9-0 in January and 61-18 in the last 79 January games.
- ▶ San Diego State finished December 5-0 and is now 55-14 in its last 69 games played in that month.
- ► San Diego State finished November 8-0 and has a 51-13 record in its last 64 November games.
- San Diego State's 26-game win streak is the longest of the Brian Dutcher era and the longest in school history.

► In San Diego State history there have been seven win-streaks of at least 11 games. Brian Dutcher has been on the sidelines for six of them.

San Diego State has won 30 straight games and are 61-8 in the Dutcher era when leading at intermission.

FLYNN PICKS UP MORE HARDWARE

Junior guard **Malachi Flynn** has already been named to the John R. Wooden Award and the Lute Olson National Player of the Year award midseason watch lists as well as the Sporting News midseason All-America team, a finalist for the Bob Cousy Point Guard of the Year Award and a late season watch list member of the John R. Wooden Award, this week he was added to the Oscar Robertson Trophy Watch List and the Citizen Naismith Trophy Team.

- Flynn is one of 12 players to be named a finalist for the Oscar Robertson Trophy watch list. The award is presented by the USBWA and recognizes that organization's Player of the Year.
- The Citizen Naismith Trophy Team is made of up of 30 Division I players who are on its midseason watch list. Only layers on the mid season list are eligible to win the award which recognizes the Atlanta Tipoff Club's Player of the Year. Flynn is the fourth SDSU player to appear on the team, joining Aztec Hall of Fame inductees Kawhi Leonard, Jamaal Franklin and Xavier Thames who received the honor during the 2010-11, 2012-13 and 2013-14 seasons, respectively.
- Flynn, one of 20 players in Division I this season, is the third Aztec men's basketball player to be included in the Wooden Watch. Previously Kawhi Leonard was named to the list in 2011 and Jamaal Franklin was selected for the 2013 watch list. Flynn is one of three juniors on the list and the only player from a Mountain West Conference school.
- Flynn was on the Lute Olson Award watch list, at the beginning of the season, and is one of two players from the Mountain West (Sam Merrill, Utah State) on the midseason list.
- Flynn was named a second-team Sporting News midseason All-American earlier this season. He is the only player from the Mountain West and one of two from non-power basketball conference to appear on the list.
- Flynn is the only player from a non-power basketball conference among the 10 finalists.

2019-20 SAN DIEGO STATE ALPHABETICAL ROSTER

Most Recent Division I Season

No.	Name	Pos.	Ht.	Wt.	Yr.	Exp.	PPG	RPG	APG	Hometown (High School/Previous School)
3	Aguek Arop	F	6-6	220	So.	iι	3.1	2.7	1.0	Omaha, Neb. (Omaha South High)
21	Jared Barnett	G	6-1	170	Fr.	HS				Los Angeles, Calif. (Westchestern High)
10	KJ Feagin	G	6-1	190	Sr.	TR	17.5	2.1	4.0	Carson, Calif. (Long Beach Poly/Santa Clara University)
22	Malachi Flynn	G	6-1	185	Jr.	TR	15.8	3.4	4.3	Tacoma, Wash. (Bellarmine Prep/Washington State University)
13	Caleb Giordano	G	6-3	190	So .	RS				La Mesa, Calif. (Great Oak High/San Diego Miramar College)
0	Keshad Johnson	F	6-7	208	Fr.	HS				Oakland, Calif. (San Leandro High)
35	Joel Mensah	F	6-10	210	So .	1L	1.1	1.1	0.0	Korle Gonno, Accra, Ghana (JSerra Catholic High (Calif.))
31	Nathan Mensah	F	6-10	220	So.	1L	5.6	5.6	0.6	Labadi, Accra, Ghana (Findlay Prep (Nev.))
	Matt Mitchell	F	6-6	240	Jr.	2L	10.3	4.1	1.8	Riverside, Calif. (Roosevelt High)
12	Nolan Narain	F	6-10	230	Sr.	3L	2.9	2.2	0.6	Hamilton, Ontario, Canada (La Lumiere School (Ind.))
4	Trey Pulliam	G	6-3	180	Jr.	TR				Bryan, Texas (Consolidated High/Navarro College)
20	Jordan Schakel	G	6-6	200	Jr.	2L	7.4	3.6	1.1	Torrance, Calif. (Bishop Montgomery High)
2	Adam Seiko	G	6-3	195	So.	11	2.2	1.0	0.6	Boston, Mass. (Sierra Canyon High (Calif.))
5	Yanni Wetzell	F	6-10	240	Sr.	TR	5.9	3.8	0.3	Auckland, New Zealand (Westlake High (NZ)/Saint Mary's (Texas)/Vanderbilt
										-

^ - Stats from the final full season of competition at previous Division I institution

2019-20 SAN DIEGO STATE NUMERICAL ROSTER

	Most Recent Division I Season										
No.	Name	Pos.	Ht.	Wt.	Yr.	Exp.	PPG	RPG	APG	Hometown (High School/Previous School)	
0	Keshad Johnson	F	6-7	208	Fr.	ĤS				Oakland, Calif. (San Leandro HS)	
2	Adam Seiko	G	6-3	195	So.	1L	2.2	1.0	0.6	Boston, Mass. (Sierra Canyon High (Calif.))	
3	Aguek Arop	F	6-6	220	So.	1L	3.1	2.7	1.0	Omaha, Neb. (Omaha South High)	
4	Trey Pulliam	G	6-3	180	Jr.	TR				Byron, Texas (Consolidated High/Navarro College)	
5	Yanni Wetzell^	F	6-10	240	Sr.	TR	5.9	3.8	0.3	Auckland, New Zealand (Westlake High (NZ)/St. Mary's (Texas)/Vanderbilt)	
10	KJ Feagin^	G	6-1	190	Sr.	TR	17.5	2.1	4.0	Carson, Calif. (Long Beach Poly/Santa Clara University)	
11	Matt Mitchell	F	6-6	240	Jr.	2L	10.3	4.1	1.8	Riverside, Calif. (Roosevelt High)	
12	Nolan Narain	F	6-10	230	Sr.	3L	2.9	2.2	0.6	Hamilton, Ontario, Canada (La Lumiere School (Ind.))	
13	Caleb Giordano	G	6-3	190	So.	RS				La Mesa, Calif. (Great Oak High/San Diego Miramar College)	
20	Jordan Schakel	G	6-6	200	Jr.	2L	7.4	3.6	1.1	Torrance, Calif. (Bishop Montgomery High)	
21	Jared Barnett	G	6-1	170	Fr.	HS				Los Angeles, Calif. (Westchestern High)	
22	Malachi Flynn^	G	6-1	185	Jr.	TR	15.8	3.4	4.3	Tacoma, Wash. (Bellarmine Prep/Washington State University)	
31	Nathan Mensah	F	6-10	220	So.	1L	5.6	5.5	0.6	Labadi, Accra, Ghana (Findlay Prep (Nev.))	
35	Joel Mensah	F	6-10	210	So.	11	1.1	1.0		Korle Gonno, Accra, Ghana (JSerra Catholic High (Calif.))	

^ - Stats from the final full season of competition at previous Division I institution

Head Coach: Assistant Coaches:

Assistant to the Head Coach: Assistant A.D. - Director of Operations: Director of Player Development: Brian Dutcher (Minnesota, 1982), Third Season (21st Season Overall at SDSU) David Velasquez (San Diego State, 2007), Seventh Season (18th Season Overall at SDSU) Chris Acker (Chaminade, 2004), First Season (First Season Overall at SDSU) Jay Morris (Cal State Dominguez Hills, 2010), Second Season (Second Season Overall at SDSU) Mark Fisher (Michigan, 2001), Seventh Season (18th Season Overall at SDSU) Matt Soria (San Diego State, 2002), 13th Season (20th Season Overall at SDSU) JD Pollock (Kennesaw State, 2009), Third Season (Third Season Overall at SDSU)

PRONOUNCIATIONS

Aguek Arop uh-GWUK uh-ROPE

KJ Feagin KJ FAY-gun

Malachi Flynn MAL-uh-ky Flynn **Caleb Giordano** KAY-leb GEE-or-dan-o

Keshad Johnson KEY-shawd Johnson

Joel & Nathan Mensah MEN-sa **Trey Pulliam** Trey pull-EE-um

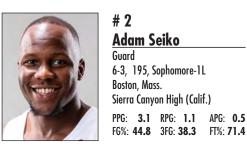
Jordan Schakel Jordan SHACK-ull

Adam Seiko Adam SAY-ko **Yanni Wetzell** YA-knee Wetzell

SDSU BROADCAST ROSTER No. 4 San Diego State vs. UNLV | Steve Fisher Court at Viejas Arena | San Diego, Calif. | February 22, 2020



0 Keshad Johnson Forward 6-7. 208. Freshman-HS Oakland, Calif. San Leandro High PPG: **1.9** RPG: **1.7** APG: **0.2** FG%: **35.3** 3FG: **22.2** FT%: **37.5**



2 Adam Seiko Guard 6-3, 195, Sophomore-1L Boston, Mass. Sierra Canyon High (Calif.) PPG: 3.1 RPG: 1.1 APG: 0.5



#3

Aquek Arop Forward 6-6, 220, Sophomore-1L Omaha, Neb. Omaha South High PPG: 2.8 RPG: 2.4 APG: 0.5 FG%: 42.6 3FG: 00.0 FT%: 71.4



#4 Trey Pulliam Guard 6-3, 180, Junior-TR Brvan. Texas Consolidated High/Navarro College PPG: 3.5 RPG: 1.7 APG: 2.0 FG%: 42.4 3FG: 36.8 FT%: 63.2



#5 Yanni Wetzell Forward 6-10, 240, Senior-TR Auckland, New Zealand Westlake High (NZ)/Vanderbilt PPG: 12.1 RPG: 6.5 APG: 1.5 FG%: 60.8 3FG: 35.0 FT%: 63.8



#10 KJ Feagin Guard 6-1, 190, Senior-TR Carson, Calif. Long Beach Poly PPG: 8.8 RPG: 3.0 APG: 3.2 FG%: 39.1 3FG: 39.8 FT%: 81.8



#11 Matt Mitchell Forward 6-6, 240, Junior-2L Riverside, Calif. Roosevelt High PPG: 12.4 RPG: 4.9 APG: 1.7 FG%: 48.8 3FG: 40.7 FT%: 86.4



#12 Nolan Narain Forward 6-10, 230, Senior-3L Hamilton, Ontario, Canada La Lumiere School (Ind.)

PPG: 0.9 RPG: 1.5 APG: 0.2 FG%: 58.8 3FG: 0.0 FT%: 50.0



#13 Caleb Giordano Guard 6-3, 190, Freshman-RS La Mesa, Calif. Great Oak High/SD Miramar College PPG: 0.8 RPG: 0.1 APG: 0.2 FG%: 30.0 3FG: 30.0 FT%: 00.0



20 Jordan Schakel Forward 6-7, 200, Junior-2L Torrance, Calif. **Bishop Montgomery High** PPG: 10.1 RPG: 3.4 APG: 0.6 FG%: 46.2 3FG: 43.4 FT%: 92.1



21 **Jared Barnett** Guard 6-1, 170, Freshman-HS Los Angeles, Calif. Westchester High PPG: 0.3 RPG: 0.0 APG: 0.2 FG%: 16.7 3FG: 00.0 FT%: 50.0



22 Malachi Flynn Guard 6-1, 185, Junior-Tr Tacoma, Wash. Bellarmine Prep/Washington State PPG: 16.7 RPG: 4.2 APG: 5.1 FG%: 44.5 3FG: 37.7 FT%: 83.2



31 Nathan Mensah Forward 6-10, 220, Sophomore-1L Labadi, Accra, Ghana Findley Prep (Nev.)

PPG: 6.9 RPG: 6.8 APG: 0.3 FG%: 61.7 3FG: - FT%: 64.0



35 Joel Mensah Forward

6-10, 210, Sophomore-1L Korle Gonno, Accra, Ghana JSerra Catholic High (Calif.)

PPG: 1.9 RPG: 1.0 APG: 0.1 FG%: 61.3 3FG: - FT%: 33.3



Brian Dutcher Head Coach

BRIAN DUTCHER



Head Coach

Third Season • 21st Season Overall at SDSU • Minnesota, 1982

Brian Dutcher, a long-time San Diego State men's basketball assistant coach, begins his third season as head coach. Dutcher completed his first year at the helm in 2017-18, following Steve Fisher's retirement announcement on April 11, 2017. Dutcher, who was on Montezuma Mesa for all of Fisher's 18 seasons, held the title of associate head coach/head coach in waiting the previous six years and is the program's 15th head coach.

Last season, Dutcher guided San Diego State to a 21-13 record which included multiple victories over nationally ranked Nevada. He is the only head coach in program history to record 20+ wins in each of his first two seasons and for the second year in a row directed his squad to the championship game of the Mountain West Championship tournament.

In his first season, Dutcher led the Aztecs to the 2018 Mountain West tournament title and the NCAA tournament, the program's first appearance in three seasons. He was the only first-year head coach in the NCAA tournament and SDSU ultimately finished the year with a 22-11 record.

Over the course of his 20-year career at San Diego State, Dutcher has helped the Aztecs reach the postseason 14 times, including nine trips to the NCAA tournament, win a conference-best 11 Mountain West titles and record 14 seasons of at least 20 victories.

Since 2008-09, Dutcher and SDSU twice advanced to the NCAA Sweet 16 (2011, 2014) and NIT semifinal round (2009, 2016), won at least 25 games seven times and captured eight MW championships (five regular season, three tournament).

Dutcher arrived at SDSU shortly after Fisher was hired on March 26, 1999. In his first year in "America's Finest City," the Aztecs won only five games, but improved upon their win total from the season before. After that, San Diego State posted a 14-14 record in 2000-01, before winning the 2002 MW Championship, earning an NCAA tournament bid and finishing with a 21-12 record. The 2002-03 campaign saw SDSU receive an NIT invitation, which culminated in the program's first Division I postseason victory.

After helping attract the first McDonald's All-American to the 2002-03 squad, Dutcher assisted in securing the signatures of future starters and all-league performers Brandon Heath and Marcus Slaughter. The duo started their first two seasons on The Mesa, leading to the 2005-06 season that produced the school's first Mountain West regular-season and tournament title sweep.

The Aztecs advanced to the NCAA tournament and ultimately won a then-school-record 24 games. That appearance led to a string of 10 consecutive postseason berths.

From the 2006-07 campaign through 2008-09, San Diego State registered 20 or more wins and went to three straight NITs. In 2009, the Aztecs advanced to the NIT semifinals and broke the previous school record with **26** victories.

The run to the NIT semifinals was a springboard to the most successful run in SDSU basketball history. Led by future NBA first-round draft pick and NBA champion Kawhi Leonard, the 2009-10 Aztecs won the MW Championship, advanced to the NCAA tournament and fell four points shy of moving on to the second round before finishing with a 25-9 record.

The NCAA experience from the 2009-10 squad proved fruitful in 2010-11 when it returned all five starters, including Leonard, and a freshman named Jamaal Franklin, who would turn out to be a future MW Player of the Year and NBA draft selection. With Dutcher on staff, SDSU won its first 20 games of the year, shared the MW regular-season title and captured the MW tournament crown. The Aztecs moved on to the NCAA tournament as a No. 2 seed and won the program's first Division I NCAA tournament game. San Diego State, which was ranked as high as No. 4 and received first-place votes at one point in the season, advanced to the Sweet 16 and fell to the eventual national champion, finishing with a school-record 34 wins, a mark that still stands today. The Aztecs' also found themselves in the final top-25 polls, ranking sixth in the AP and 11th in the USA Today Coaches Poll.

Five months after SDSU's record-setting 2010-11 campaign, the University elevated Dutcher from associate head coach to associate head coach/head coach in waiting.

In his first season with his new title, Dutcher and the Aztecs advanced to the 2012 NCAA tournament as an at-large team and recorded 26 wins. The next year, SDSU was an at-large selection to the 2013 NCAA tourney, moved on to the round of 32 for the second time in three years and finished with 23 victories.

Another NCAA Sweet 16 run was in the cards in Dutcher's third season as the head coach in waiting. The Aztecs opened the season by winning 21 of their first 22 games, including 20 in a row at one point, and were led by seniors Xavier Thames, who would become an NBA draft pick, and Josh Davis. SDSU won the program's second outright Mountain West regular-season title and later swept through two games in Spokane, Washington, to secure its second Sweet 16 appearance in four seasons. San Diego State compiled 31 wins and finished the season ranked 13th in the AP and 12th in the Coaches after rising to as high as fifth nationally in both polls.

The 2014-15 campaign saw the Aztecs spend their fifth straight season in the top 25. In the process of winning 27 games, San Diego State grabbed its second straight MW regular-season crown and earned an at-large invitation to the NCAA tournament where they defeated St. John's in the round of 64. One season later, the Aztecs found themselves in the NIT after winning the MW by three games with a 16-2 record. Nevertheless, SDSU won three games and qualified for the NIT semifinals, eventually logging 28 victories.

In his final season as associate head coach/head coach in waiting (2016-17), San Diego State posted a 19-14 record despite experiencing a rash of injuries.

Before Dutcher arrived at San Diego State, he served as assistant coach and later associate head coach at Michigan under Fisher. He spent 10 seasons on the Wolverine staff, establishing himself as one of the nation's top assistant coaches. His first year in Ann Arbor was 1989 and resulted in a national title for Michigan as he assisted then-interim head coach Fisher on the bench.

The Bloomington, Minn., native led UM's recruiting efforts in 1990-91 when the Wolverines inked Juwan

Howard, Ray Jackson, Jimmy King, Jalen Rose and Chris Webber. The "Fab Five" is considered perhaps the best recruiting class in NCAA history. Dutcher helped lead that group to nearly 100 wins, two berths in the NCAA championship game and a regional final over a four-year period. He was also on the Michigan staff for an NIT championship (1997).

Dutcher's recruiting prowess, however, was demonstrated by more than just the "Fab Five" haul. Michigan had the nation's top-ranked recruiting class in 1993-94 and in 1994-95, with a group that included Maurice Taylor and Jerod Ward. The accomplishment marked the first time that a university had the nation's top class in consecutive years, according to recruiting analyst Bob Gibbons.

Dutcher was born Oct. 30, 1959, in Alpena, Mich. He attended Jefferson High School in Bloomington, Minn., and went on to earn a bachelor's degree in physical education from Minnesota in 1982. While an undergraduate, he worked for his father, then-Gopher head coach Jim Dutcher. He then spent one season in the prep ranks at Apple Valley (Minn.) High School before becoming a graduate assistant at Illinois, where he earned his master's degree in physical education and athletic administration.

While in Champaign, Dutcher helped Lou Henson lead the Illini to a Big Ten championship, two appearances in the Sweet 16 and one regional final.

Dutcher's first full-time coaching job came at South Dakota State, where he spent three seasons helping turn around the Division II program before departing in 1988 for Michigan.

His final season in Ann Arbor ended with the Wolverines claiming the first-ever Big Ten Tournament championship.

Brian Dutcher Year-By-Year (Division I Only)

		Ove	rall	Confe	rence	
Year	School (Position)	W-L	Pct.	W-L	Pct.	Postseason; Championships
1988-89	Michigan (AC)	30-7	.811	12-6	.667	NCAA Champions
1989-90	Michigan (AC)	23-8	.742	12-6	.667	NCAA 2nd Round
1990-91	Michigan (AC)	14-15	.483	7-11	.389	NIT 1st Round
1991-92	Michigan (AC)	25-9	.735	11-7	.611	NCAA Runner-Up
1992-93	Michigan (AC)	31-5	.861	15-3	.833	NCAA Runner-Up
1993-94	Michigan (AC)	24-8	.750	13-5	.722	NCAA Regional Finalist
1994-95	Michigan (AC)	17-14	.548	11-7	.611	NCAA 1st Round
1995-96	Michigan (AC)	20-12	.625	10-8	.556	NCAA 1st Round
1996-97	Michigan (AC)	24-11	.686	9-9	.500	NIT Champions
1997-98	Michigan (AC)	25-9	.735	11-5	.688	NCAA 2nd Round; Big 10 Tournament
10 Seasons o	ut UM	233-98	.704	111-67	.624	8 NCAAs, 10 Postseason Appearances
		Ove	rall	Confe	rence	
Year	School (Position)	W-L	Pct.	W-L	Pct.	Postseason; Championships
1999-00	SDSU (Asst. HC)	5-23	.179	0-14	.000	
2000-01	SDSU (Asst. HC)	14-14	.500	4-10	.286	
2001-02	SDSU (Asst. HC)	21-12	.636	7-7	.500	NCAA 1st round; MW Tournament
2002-03	SDSU (Asst. HC)	16-14	.533	6-8	.429	NIT second round
2003-04	SDSU (Asst. HC)	14-16	.467	5-9	.357	
2004-05	SDSU (Asst. HC)	11-18	.379	4-10	.286	
2005-06	SDSU (Asst. HC)	24-9	.727	13-3	.813	NCAA 1st Round; MW RS, Tournament
2006-07	SDSU (Asst. HC)	22-11	.667	10-6	.625	NIT 2nd Round
2007-08	SDSU (Asst. HC)	20-13	.606	9-7	.563	NIT 1st Round
2008-09	SDSU (Asst. HC)	26-10	.722	11-5	.688	NIT Semifinals
2009-10	SDSU (Asst. HC)	25-9	.735	11-5	.688	NCAA 1st Round; MW Tournament
2010-11	SDSU (Asst. HC)	34-3	.919	14-2	.875	NCAA Sweet 16; MW RS, Tournament
2011-12	SDSU (HCIW)	26-8	.765	10-4	.714	NCAA 2nd Round; MW RS
2012-13	SDSU (HCIW)	23-11	.676	9-7	.563	NCAA 3rd Round
2013-14	SDSU (HCIW)	31-5	.861	16-2	.889	NCAA Sweet 16; MW RS
2014-15	SDSU (HCIW)	27-9	.750	14-4	.778	NCAA 3rd Round; MW Co-RS
2015-16	SDSU (HCIW)	28-10	.737	16-2	.889	NIT Semifinals; MW RS
2016-17	SDSU (HCIW)	19-14	.576	9-9	.500	
2017-18	SDSU (HC)	22-11	.667	11-7	.611	NCAA 1st Round; MW Tournament
2018-19	SDSU (HC)	21-13	.617	11-7	.611	
2019-20	SDSU (HC)	26-0	1.000	15-0	1.000	MW Regular Season
21st Season	at SDSU	455-233	.661	205-128	.616	9 NCAAs, 14 Postseason Appearances
		Ove	rall	Confe	rence	_

Pct. 688-331 .675 314-195 .617

W-L

Pct.

W-L

31st-Season Career Totals

Postseason 17 NCAAs, 24 Postseason Appearances

Points

Season 7 vs. Texas Southern (11/5/19)

Rebounds Season 10 vs. Texas Southern (11/5/19)

Assists Season 2 vs. Cal Poly (12/28/19)

Field Goals Season 3 at New Mexico (1/29/20) 3 vs. Texas Southern (11/5/19)

Field Goals Attempted

Season 12 vs. Texas Southern (11/5/19)

 Three-Point Field Goals

 Season
 2 vs. Grand Canyon (11/13/19)

 Three-Point FG Attempted

 Season
 7 vs. Texas Southern (11/5/19)

Free Throws Season 3 vs. San Diego Christian (12/18/19)

Free Throws Attempted

Season 4 vs. San Diego Christian (12/18/19)

Steals Season 3 vs. Texas Southern (11/5/19)

Seusoni 5 vs. lexus soumenn (11/5/17)

Blocked Shots

Season 1 vs. Texas Southern (11/5/19)

Minutes Played

Season 21 vs. San Diego Christian (12/18/19)



Pronounced KEY-shawd.

had nine double doubles

Division V playoffs.

Texas Southern (11/5).

Christian (12/18).

Season Highlights

Quick Hits

.

•

.

.

.

.

.

•

•

.

Trending

0 • KESHAD JOHNSON

FORWARD • 6-7 • 208 • FRESHMAN - HS OAKLAND, CALIF. (SAN LEANDRO HS)

A four-star prospect (ESPN) and one of the top-25 high school players in the state his senior year.

As a junior at Envision Academy in Oakland, Calif., he averaged 24.0 points, 12.4 rebounds, 4.2

Scored multiple three-pointers for the first time in his college career vs. Grand Canyon (11/13).

Logged 21 mintues, went 3-4 from the line and had an assist, all season-bests, vs. San Diego

Has appeared in eight of the last 11 games averaging 1.1 points and 3.0 minutes per contest.

blocked shots, 3.4 assists and 2.8 steals, and led the team to the CIF State Boys Basketball

Led the team with 12 points against UC San Diego in the team's exhibition game. Grabbed 10 rebounds, had three steals and a block w/7 points in his regular-season debut vs.

Grabbed a game-high 6 rebounds vs. San Diego Christian (12/18).

Went 3-of-5 for 6 pts with two boards and two steals at New Mexico (1/29).

Set a season-best with two assists vs. Cal Poly (12/28).

Scored five points in six minutes at Wyoming (1/8).

As a senior led his team with 14.4 points, 8.0 rebounds, 3.0 assists, 2.3 blocks, 1.9 steals and

2019-20 GAME-BY-GAME STATISTICS

Opponent	GS	FG	3FG	FT	O-D-R	PF	TP	A	TO	B	s	MP
Texas Southern		3-12	1-7	0-2	5-5-10	2	7	0	3	1	3	15
at Brigham Young		0-0	0-0	0-0	0-0-0	1	0	0	0	0	0	5
Grand Canyon		2-4	2-4	0-0	0-2-2	1	6	0	0	0	0	8
at San Diego		0-0	0-0	0-0	0-0-0	1	0	0	0	0	0	6
LIU		0-0	0-0	1-2	0-0-0	0	0	0	1	0	0	3
Tennessee State	DNP											
vs. Creighton		0-1	0-0	0-0	1-2-3	1	0	1	1	0	0	4
vs. Iowa	DNP											
at Colorado State	DNP											
San José State		0-2	0-1	0-0	0-0-0	1	0	0	0	0	0	4
San Diego Christian		1-5	0-1	3-4	2-4-6	1	5	1	1	0	0	21
vs. Utah		2-2	0-0	0-0	0-1-1	0	4	0	0	0	0	2
Cal Poly		0-1	0-1	0-2	1-1-2	0	0	2	1	0	0	7
Fresno State	DNP											
at Utah State	DNP											
at Wyoming		1-1	1-1	2-2	0-1-1	0	5	0	0	0	0	6
Boise State		0-0	0-0	0-0	0-0-0	1	0	0	0	0	0	1
at Fresno State	DNP											
Nevada		0-0	0-0	0-0	0-2-2	1	0	0	1	0	0	1
Wyoming		0-0	0-0	0-0	0-1-1	0	0	0	0	0	0	2
at UNLV		0-0	0-0	0-0	0-0-0	0	0	0	0	0	0	4
at New Mexico		3-5	0-2	0-2	2-0-2	2	6	0	0	0	2	12
<u>Utah State</u>	DNP											
at Air Force		0-1	0-1	0-2	0-0-0	0	0	0	0	0	0	5
New Mexico		0-0	0-0	0-0	0-0-0	0	0	0	0	0	0	2
at Boise State	DNP											
UNLV												
Colorado State												
at Nevada	_				_					_		

2019-2	20 Season		Career	
Category	Games	SDSU W/L	Games	SDSU W/L
Double-Figure Scoring	0	0-0	0	0-0
15-Point Games	0	0-0	0	0-0
Led SDSU in Scoring	0	0-0	0	0-0
Led SDSU in Rebounding	0	0-0	0	0-0
Led SDSU in Assists	0	0-0	0	0-0
Multiple Steals	2	2-0	2	2-0
One Turnover or Less	17	17-0	17	17-0

Consecutive Games	Current	Long
Consecutive Games Played	-	5
Scoring A Point	-	2
One Turnover or Less	17	17*

JOHN	ISON (AREER ST	ATISTICS	5															
Year	G-GS	<i>MinAvg.</i>	FG-FGA	Pct.	3P-3PA	Pct.	FT-FTA	Pct.	OR	DR	Reb	Avg.	PF-D	AT	TO	BS	ST	Pts	Avg.
19-20	18-0	107-5.9	12-34	.353	4-18	.222	6-16	.375	12	18	30	1.7	12-0	4	8	1	5	34	1.9

	11	17	ï

Season Career	9 vs. Tennessee State (11/25/19) 13 vs. CS Dominguez Hills (12/12/18)
	· · · · · · · · · · · · · · · · · · ·

Rebounds

Assists	J vs. C5 Dominguez mils (12/12/1
Season	4 at New Mexico (1/29/20)
Career	5 vs. CS Dominguez Hills (12/12/1

Season	2 at New Mexico (1/29/20)
	2 at Wyoming (1/8/20)
	2 vs. Fresno State (1/1/20)
	2 vs. Cal Poly (12/28/19)
Career	2. 9x last at New Mexico (1/29/20)

Field Goals

Season	3 at New Mexico (1/29/20)
	3 vs. Utah (12/21/19)
	3 vs. San Diego Christian (12/18/19)
	3 vs. Tennessee State (11/25/19)
Career	3 at New Mexico (1/29/20)
	3 vs. Utah (12/21/19)
	3 vs. San Diego Christian (12/18/19)
	3 vs. Tennessee State (11/25/19)
	3 vs. CS Dominguez Hills (12/12/18
	-

Field Goals Attempted

Season	6 at New Mexico (1/29/20)
	6 vs. San Diego Christian (12/18/19)
Career	6 at New Mexico (1/29/20)
	6 vs. San Diego Christian (12/18/19)

Three-Point Field Goals

Season	3 vs. Tennessee State (11/25/19)
Career	3 vs. Tennessee State (11/25/19)
	3 vs. CS Dominguez Hills (12/12/18)

Three-Point FG Attempted

Season	5 at New Mexico (1/29/20)
Career	5 at New Mexico (1/29/20)

Free Throws

2 at Colorado State (12/4/19) Season 2 vs. Iowa (11/29/19) Career 4 vs. CS Dominguez Hills (12/12/18)

Throws Attomptod

Season	2 vs. Wyoming (1/21/20)
	2 at Colorado State (12/4/19)
	2 vs. Iowa (11/29/19)
Career	4 vs. UNLV (1/26/19)
	4 vs. CS Dominguez Hills (12/12/18)
	4 vs. Jackson State (11/27/18)
	4 vs. (1/1) Duke (11/19/18)

Steals

Season	2 at New Mexico (1/29/20)
	2 vs. Texas Southern (11/5/19)
Career	3 vs. Jackson State (11/27/18)

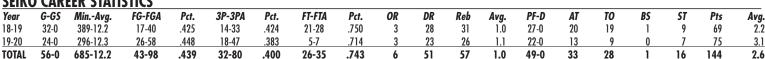
Blocked Shots

Mexico (2/5/19)
losé State (2/2/19)

Minutes Played

Season	21 vs. San Diego Christian (12/18/19)
Career	23 at Boise State (1/5/19)
	23 vs. CS Dominguez Hills (12/12/18)

SEIKO CAREER STATISTICS





ADAM SEIKO

GUARD • 6-3 • 195 • SOPHOMORE - 1L BOSTON, MASS. (SIERRA CANYON HIGH (CALIF.))

Quick Hits

- Pronounced SAY-ko. . .
- Can play both point and shooting guard.
- One of the team's top on-ball defenders. •
- Appeared in 32 games as a freshman, all as a reserve, after redshirting in 2017-18
- Shot 17-of-40 (.425) from the field including 14-of-33 (.424) from three-point range in 2018-19. • Began his career with 18-straight games of committing one or fewer turnovers.

Season Highlights

- Scored four points, grabbed four rebounds and had two steals against UC San Diego in the team's exhibition game.
- Saw 10 minutes of action against Texas Southern (11/5) & scored two points with two steals and . an assist
- Scored a season-high six points against Grand Canyon (11/13). .
 - Equaled career-bests going 3-for-3 from beyond the arc and scored a season high nine points against TSU (11/25).
 - Played 53 minutes this season before committing a turnover. . .
 - Grabbed a season-high 3 rebounds and hit two crucial three-pointers to propel SDSU to a 79-57 win at Colorado State (12/4).
 - Knocked down multiple three-pointers vs. Utah (12/21); has accomplished it in 3 of the last 4 games and 5 times in 10 games this season.
 - Had a season-best, which equaled his career-high, with two assists vs. Cal Poly (12/28).
 - Equaled his season and career-high with two assists vs. Fresno State (1/1).
 - Matched his season-best with 3 boards at UNLV (1/26).
 - . Matched his season and career-highs with 3 FG & 6 FGA & set a season-best with four rebounds at New Mexico (1/29).

Trending

. •

- Prior to the New Mexico game, had committed just 4 turnovers in 271 minutes this season and went 118 minutes of court action over 9 games, at CSU (12/4) to vs. BSU (1/11), without a turnover.
- Has hit a three-pointer in 11 of the 24 games in which he has appeared this season with 6 of those games w/ multiple threes.
- Has a 1.44:1 assists-to-turnover ratio this year, is at 1.2:1 for his career, averages 1.63 turnovers per 40 minutes for his career and just 1.2 turnovers per 40 minutes this season.
- 18-of-26 buckets this season (69.2 percent) and 32-of-43 for his career (74.4 percent) are from three-point range.

2019-20 GAME-BY-GAME STATISTICS

Opponent	GS	FG	3FG	FT	O-D-R	PF	TP	A	TO	B	S	MP
Texas Southern		1-2	0-1	0-0	0-0-0	1	2	1	0	0	2	10
at Brigham Young	DNP											
Grand Canyon		2-3	2-3	0-0	0-0-0	1	6	0	0	0	0	13
at San Diego	DNP											
LIU		0-1	0-1	0-0	0-0-0	0	0	0	0	0	1	3
Tennessee State		3-3	3-3	0-0	0-1-1	0	9	0	0	0	0	11
vs. Creighton		1-2	1-1	0-0	0-2-2	3	0	0	0	0	0	12
<u>vs. lowa</u>		0-2	0-2	2-2	0-1-1	2	2	1	1	0	0	9
at Colorado State		2-4	2-4	2-2	0-3-3	0	8	1	1	0	0	16
San José State		0-1	0-1	0-0	0-1-1	0	0	0	0	0	0	12
San Diego Christian		3-6	2-4	0-0	0-2-2	4	8	1	0	0	1	21
vs. Utah		3-0	2-2	0-0	0-0-0	2	8	0	0	0	0	11
<u>Cal Poly</u>		1-4	0-3	0-0	0-0-0	1	2	2	0	0	1	15
Fresno State		0-0	0-0	0-0	0-1-1	1	0	2	0	0	0	12
at Utah State		0-1	0-1	0-0	0-2-2	2	0	0	0	0	0	12
at Wyoming		2-4	1-3	0-0	0-0-0	1	5	2	0	0	0	19
Boise State		1-1	0-0	0-0	0-1-1	3	2	0	1	0	1	14
at Fresno State		0-1	0-1	0-0	0-0-0	0	0	0	0	0	0	6
Nevada		0-2	0-2	0-0	0-1-1	0	0	0	0	0	0	14
Wyoming		1-2	1-2	1-2	0-1-1	2	4	0	0	0	0	13
at UNLV		0-2	0-2	0-0	0-3-3	1	0	0	0	0	0	9
at New Mexico		3-6	2-5	0-0	1-3-4	0	8	2	1	0	1	20
<u>Utah State</u>		1-3	1-3	0-0	0-1-1	0	3	0	0	0	0	12
at Air Force		1-1	1-1	0-1	1-0-1	0	3	0	0	0	0	6
New Mexico		0-2	0-2	0-0	1-0-1	0	0	1	4	0	0	16
at Boise State		1-2	0-1	0-0	0-0-0	0	2	0	1	0	0	8
UNLV												
Colorado State												
at Nevada												

2019-2	20 Season		Career	
Category	Games	SDSU W/L	Games	SDSU W/L
Double-Figure Scoring	0	0-0	1	1-0
15-Point Games	0	0-0	0	0-0
Led SDSU in Scoring	0	0-0	0	0-0
Led SDSU in Rebounding	0	0-0	0	0-0
Led SDSU in Assists	1	1-0	1	1-0
Multiple Steals	1	1-0	3	3-0
One Turnover or Less	23	23-0	52	40-12

Consecutive Games	Current	Long
Consecutive Games Played	22	22*
Scoring A Point	1	4
One Turnover or Less	1	22

OINTS		ł
eason areer	8 at BYU (11/9/19) 11 vs. Brown (12/29/18)	
?ehound	c	

Season	6 vs. Nevada (1/18/20)
	6 vs. Grand Canyon (11/13/19)
Career	6 vs. Nevada (1/18/20)
	6 vs. Grand Canyon (11/13/19)
<u>Assists</u>	

Season	2 vs. LIU (11/22/19)
	2 at San Diego (11/20/19)
Career	3 at UNLV (3/14/19)
	3 at Utah State (2/26/19)
	3 at Colorado State (2/12/19)

Field Goals

Season	4 at BYU (11/9/19)
Career	4 at BYU (11/9/19)
	4 vs. New Mexico (1/15/19)
	4 vs. CS Dominguez Hills (12/12/18

Field Goals Attempted

Season	9 at BYU (11/9/19)
Career	9 at BYU (11/9/19)

Three-Point Field Goals

Season	
Career	1 vs. UNLV (1/26/19)
	1 vs. New Mexico (1/15/19)
	1 vs. Brown (12/29/18)

Three-Point FG Attempted

Season	1 4x last vs. Creighton (11/28/19)
Career	2 vs. CSUN (1/1/19)

Free Throws

Season	2 vs. Nevada (1/18/20)
Career	4 vs. Brown (12/29/18)

Free Throws Attempted

Season	2 vs. Nevada (1/18/20)
	2 vs. Grand Canyon (11/13/19)
	2 vs. Texas Southern (11/5/19)
Career	4 at Utah State (2/26/19)
	4 at Colorado State (2/12/19)
	4 vs. Brown (12/29/18)
	4 at Illinois State (12/1/18)

Steals

Season	1 vs. New Mexico (2/11/20)
	1 vs. Wyoming (1/21/20)
	1 vs. Creighton (11/28/19)
	1 at San Diego (11/20/19)
	1 at BYU (11/9/19)
Career	4 at Colorado State (2/12/19)

Blocked Shots

Season	1 vs. New Mexico (2/11/20)	
Career	2 at UNLV (3/14/19)	
	2 at Utah State (2/26/19)	
	2 vs. Air Force (1/30/19)	
	2 vs. CSUN (1/1/19)	

Minutes Played

Season	16 at BYU (11/9/19)
Career	26 at Utah State (2/26/19)
	26 vs. Nevada (2/20/19)

AROP CAREER STATISTICS

ANVI		<u>ler Jianj</u>																	
Year	G-GS	MinAvg.	FG-FGA	Pct.	3P-3PA	Pct.	FT-FTA	Pct.	OR	DR	Reb	Avg.	PF-D	AT	TO	BS	ST	Pts	Avg.
18-19	31-0	453-14.6	37-83	.446	3-15	.200	19-31	.613	34	49	83	2.7	48-1	30	26	18	17	96	3.1
19-20	16-0	143-8.9	20-47	.426	0-4	.000	5-7	.714	19	19	38	2.4	14-0	8	9	1	5	45	2.8
TOTAL	47-0	596-12.7	57-130	.438	3-19	.158	24-38	.632	53	68	121	2.6	62-1	38	35	19	22	141	3.0



AGUEK AROP 3

FORWARD \bullet 6-6 \bullet 220 \bullet SOPHOMORE - 1L OMAHA, NEB. (OMAHA SOUTH HIGH)

Quick Hits Pronounced uh-GWUK uh-ROPE.

- Appeared in 31 games, all off the bench, as a true freshman. •
- Had 83 rebounds in just 453 minutes last season (7.3 rebounds per 40 minutes). •
- Set a career-high with 11 points in 14 minutes against Brown while also grabbing a then . career-high five rebounds, and picking up his second career steal.
 - Named the 2016 Nebraska Gatorade Player of the Year after leading Omaha South Prep to a Class A state title and 28-1 record.

Season Highlights

•

.

- Did not dress against UC San Diego in the team's exhibition game. ٠ •
- In his first action since offseason hip surgery, scored five points in seven minutes against Texas Southern (11/5).
- Scored a season-high 8 pts on a season and career-high four FG & 9 FGA in 16 minutes at BYU (11/9).
- Grabbed a career-high six rebounds against Grand Canyon (11/13).
- Recorded a season-high two assists at USD (11/20).
- Equaled a season-best with two assists vs. LIU (11/22).
- Matched his season high with six rebounds vs. Nevada (1/18).

Trending •

. •

•

- After missing 7 games due to a shoulder injury, went 3-of-8 for a total of 8 points, with 8 boards
- and an assist in 30 minutes over four games (Boise State to Wyoming).
- Had missed the three games with an injury, but returned to action at Air Force.

2019-20 GAME-BY-GAME STATISTICS

Opponent	GS	FG	3FG	FT	O-D-R	PF	TP	A	TO	B	S	
Texas Southern		2-5	0-1	1-2	2-1-3	0	5	0	0	0	0	7
<u>at Brigham Young</u>		4-9	0-1	0-0	2-0-2	1	8	0	1	0	0	16
Grand Canyon		2-6	0-0	1-2	3-3-6	1	5	0	1	0	0	11
at San Diego		2-2	0-0	0-0	1-2-3	2	4	2	1	0	1	14
LIU		1-3	0-0	0-0	1-1-2	2	2	2	0	0	0	10
Tennessee State		1-3	0-1	0-0	2-1-3	2	2	0	0	0	0	15
vs. Creighton		3-5	0-1	0-0	2-3-5	1	7	1	2	0	1	12
vs. Iowa		0-0	0-0	0-0	0-0-0	0	0	1	2	0	0	10
at Colorado State		1-2	0-0	0-0	0-0-0	0	2	0	0	0	0	2
San José State	INJ											
San Diego Christian	INJ											
vs. Utah	INJ											
Cal Poly	INJ											
Fresno State	INJ											
at Utah State	INJ											
at Wyoming	INJ											
Boise State		0-2	0-0	0-0	1-0-1	1	0	0	1	0	0	4
at Fresno State		2-2	0-0	0-0	0-1-1	0	4	1	0	0	0	9
Nevada		1-4	0-0	2-2	3-3-6	2	4	0	0	0	0	12
Wvomina		0-0	0-0	0-0	0-1-1	1	0	0	1	1	0	5
at UNLV	INJ											
at New Mexico	INJ											
Utah State	INJ											
at Air Force		0-0	0-0	0-0	0-0-0	0	0	0	0	0	0	5
New Mexico		1-4	0-0	0-0	2-2-4	1	2	0	0	1	1	6
at Boise State		0-0	0-0	0-0	0-1-1	0	0	1	1	0	0	6
UNLV												
Colorado State												
at Nevada											-	
-												

2019-2	20 Season		Career	
Category	Games	SDSU W/L	Games	SDSU W/L
Double-Figure Scoring	0	0-0	2	1-1
15-Point Games	0	0-0	0	0-0
Led SDSU in Scoring	0	0-0	0	0-0
Led SDSU in Rebounding	0	0-0	0	0-0
Led SDSU in Assists	0	0-0	2	1-1
Multiple Steals	0	0-0	2	2-0
One Turnover or Less	14	14-0	38	26-12

Consecutive Games	Current	Long
Consecutive Games Played	3	17
Without Fouling Out	43	43*
Scoring A Point	-	8
One Turnover or Less	8	12



Points 19 at UNLV (1/26/20) Season

Rebounds 5 vs. Cal Poly (12/28/19) Season

Assists

7 vs. LIU (11/22/19) Season

Field Goals 6 at UNLV (1/26/20) Season

Field Goals Attempted

Season 6 at UNLV (1/26/20) 6 vs. Fresno State (1/1/20) 6 vs. San Diego Christian (12/18/19)

Three-Point Field Goals 2 at UNLV (1/26/20) Season

Three-Point FG Attempted 3 at New Mexico (1/29/20) Season

Free Throws 4 at UNLV (1/26/20) Season

Free Throws Attempted

6 at UNLV (1/26/20) Season

Ste Sec

cuis	
ason	1 vs. New Mexico (2/11/20)
	1 at Air Force (2/8/20)
	1 at New Mexico (1/29/20)
	1 vs. Nevada (1/18/20)
	1 vs. Boise State (1/11/20)
	1 at Wyoming (1/8/20)
	1 at Utah State (1/4/20)
	1 vs. Utah (12/21/19)
	1 vs. San Diego Christian (12/18/19)
	1 vs. San Jose State (12/8/19)
	1 vs. Tennessee State (11/25/19)
	1 at San Diego (11/20/19)
	1 at BYU (11/9/19)

Blocked Shots

1 vs. Boise State (1/11/20) Season 1 vs. San Diego Christian (12/18/19)

Minutes Played

27 at UNLV (1/26/20) Season



Can play both point and shooting guard.

4.9 assists and 3.6 rebounds in 58 games.

Scored his first major college points at BYU (11/9).

His five points vs. TSU (11/25) are a season best.

career-high 18 pts at UNLV (1/26).

turnovers per 40 mintues played this season.

Competed at Navarro College (Corsicana, Texas) for two seasons where he averaged 11.6 points,

Finished his career ranked second in assists (283), fifth in steals (101) and 11th in scoring (671)

Scored six points, dished out four assists and had a steal against UC San Diego in the team's

Saw first DI game action against Texas Southern (11/5); grabbed three rebounds

Scored four points and dished out seven assists (season-high) vs. LIU (11/22).

Set major-college highs in points (9), FG (4) & FGA (6) vs. San Diego Christian (12/18).

Went 6-of-6 FG, including 2-of-2 3Pt FG, both major college career bests, and scored a

Is the fifth player in the Dutcher/ Fisher era and first since Zylan Cheatum (vs. Savannah State, 11-28-16) to score at least 18 points without missed a shot from the field (complete list

In the last seven games has shot 52.4% (11-of-21), including 5-of-10 from the bonus distance,

Has dished out multiple assists in 14 games this season, including 6 of the last 13 games (22

In the 6 games from SDC -to-WYO, averaged 5.3 pts (59.0 FG%), 2.7 A, 2.6 R in 18 mins per

Has committed more than one turnover in a game seven times this season and is at 2.4

Knocked down his first three-pointer of the year at Colorado State (12/4).

4 rebounds vs. Utah (12/21) is a then major college career-high. Set season-highs in rebounds (5), 3pt FGA (2) & FTM (2) vs. Cal Poly (12/28).

of players: Cheatum, Aerick Sanders, Kyle Spain and Billy White). Set season-bests with 3 three-point FG attempts at New Mexico (1/29).

4-of-7 from the line to average 5.2 points in 17.8 minutes per contest.

total/1.6 per game) with 13 turnovers (1.7:1 assists-to-turnover ratio).

Had a 17-game streak with at least one assist snapped vs. Nevada (1/18).

Equaled his season-high with 6 FGA vs. Fresno State (1/1).

Dished out a then season-high four assists vs. Grand Canyon (11/13).

Reached the NJCAA Division I Region XIV championship game in 2018-19.

Scores from all three levels.

at Navarro College.

exhibition game.

Season Highlights

TREY PULLIAM

GUARD ● 6-3 ● 180 ● JUNIOR - TR BRYAN, TEXAS (CONSOLIDATED HS/NAVARRO COLLEGE)

2019-20 GAME-BY-GAME STATISTICS

Opponent	GS	FG	3FG	FT	O-D-R	PF	TP	A	TO	B	S	MP
Texas Southern		0-4	0-0	0-0	2-1-3	2	0	0	1	0	0	17
at Brigham Young		1-3	0-0	0-0	1-1-2	1	2	1	1	0	1	13
Grand Canyon		1-3	0-1	0-0	0-2-2	1	2	4	0	0	0	21
at San Diego		0-3	0-0	0-0	0-1-1	1	0	2	1	0	1	19
LIU		2-3	0-1	0-0	0-0-0	1	4	7	2	0	0	20
Tennessee State		2-5	0-1	1-1	0-2-2	0	5	2	1	0	1	15
vs. Creighton		0-2	0-0	0-0	0-0-0	2	0	3	2	0	0	16
vs. Iowa		1-4	0-0	0-0	1-1-2	2	2	2	2	0	0	13
at Colorado State		1-2	1-1	0-0	0-0-0	1	3	2	1	0	0	16
San José State		1-2	0-0	0-0	0-1-1	1	2	1	1	0	1	12
San Diego Christian		4-6	0-0	1-4	2-0-2	1	9	2	0	1	1	18
vs. Utah		1-2	0-0	0-0	1-3-4	2	2	3	1	0	1	15
Cal Poly		2-3	1-2	2-2	1-4-5	1	7	1	1	0	0	16
Fresno State		3-6	0-1	0-0	0-1-1	1	6	3	0	0	0	23
at Utah State		3-5	0-0	1-1	1-0-1	1	7	5	2	0	1	22
at Wyoming		0-0	0-0	1-2	0-1-1	2	1	2	0	0	0	22
Boise State		0-4	0-1	0-0	0-3-3	2	0	3	0	1	1	17
at Fresno State		1-2	0-0	0-0	0-3-3	0	2	1	1	0	0	12
Nevada		2-4	0-1	0-0	0-0-0	0	4	0	1	0	1	13
Wyoming		0-1	0-0	2-2	0-1-1	2	2	2	0	0	0	23
at UNLV		6-6	2-2	4-6	1-2-3	5	18	1	2	0	0	27
at New Mexico		2-4	1-3	0-0	0-3-3	2	5	2	3	0	1	18
Utah State		0-1	0-0	0-0	0-0-0	0	0	1	0	0	0	10
at Air Force		2-4	1-2	0-0	0-2-2	0	5	0	2	1	0	16
New Mexico		1-4	1-2	0-1	0-1-1	2	3	1	1	0	1	21
at Boise State		0-2	0-1	0-0	0-1-1	0	0	1	1	0	1	14
UNLV												
Colorado State						_	_		_			
at Nevada												

MISCELLANEOUS STATS/SAN DIEGO STATE RECORD

2019-2	20 Season		Career	
Category	Games	SDSU W/L	Games	SDSU W/L
Double-Figure Scoring	1	1-0	1	1-0
15-Point Games	1	1-0	1	1-0
Led SDSU in Scoring	0	0-0	0	0-0
Led SDSU in Rebounding	0	0-0	0	0-0
Led SDSU in Assists	0	0-0	0	0-0
Multiple Steals	0	0-0	0	0-0
One Turnover or Less	19	19-0	19	19-0

Consecutive Games	Current	Long
Consecutive Games Played	26	26*
Scoring A Point	-	9
One Turnover or Less	2	6

PULLIAM CAREER STATISTICS

Year	G-GS	MinAvg.	FG-FGA	Pct.	3P-3PA	Pct.	FT-FTA	Pct.	OR	DR	Reb	Avg.	PF-D	AT	TO	BS	ST	Pts	Avg.
19-20	26-0	452-17.4	36-85	.424	7-19	.368	12-19	.632	10	34	44	1.7	33-1	51	27	2	14	-91	3.5



Quick Hits

.

.

.

.

.

• •

.

.

.

.

.

.

.

.

game.

Trending

RFFR HIGH

POINTS	
Season	20 vs. New Mexico (2/11/20)
	20 vs. Boise State (1/11/20)
	20 at San Diego (11/20/19)
Career	20 vs. Boise State (1/11/20)
	20 at San Diego (11/20/19)

Rebounds

Season	16 vs. Nevada (1/18/20)
Career	16 vs. Nevada (1/18/20)

• •

~JJIJIJ	
Season	4 at UNLV (1/26/20)
	4 vs. Boise State (1/11/20)
	4 vs. Creighton (11/28/19)
Career	4 at UNLV (1/26/20)
	4 vs. Boise State (1/11/20)
	4 vs. Creighton (11/28/19)
	-

Field Goals

Season	9 vs. Boise State (1/11/20)
	9 at San Diego (11/20/19)
Career	9 vs. Boise State (1/11/20)
	9 at San Diego (11/20/19)

Field Goals Attempted

Season	14 at Fresno State (1/14/20)
Career	14 at Fresno State (1/14/20)

Three-Point Field Goals

Season	2 vs. Nevada (1/18/20)
Career	2 vs. Nevada (1/18/20)
	2 vs. Savannah State (11/27/18)*

Three-Point FG Attempted

Season	3 vs. Utah (12/21/19)
Career	3 vs. Utah (12/21/19)
	3 at Texas A&M (3/2/19)*
	3 vs. North Carolina State (12/1/18)*

Free Throws

Season	5 vs. New Mexico (2/11/20)
	5 vs. Creighton (11/28/19)
Career	6 vs. UNC Ashville (12/31/18)*

Free Throws Attempted

Season	6 vs. New Mexico (2/11/20)
	6 vs. Cal Poly (12/28/19)
	6 vs. Creighton (11/28/19)
Career	7 vs. UNC Ashville (12/31/18)*

Storle

Season	4 vs. Tennessee State (11/25/19)
Career	4 vs. Tennessee State (11/25/19)
	4 at Tennessee (2/19/19)*

Blocked Shots

Season	4 at New Mexico (1/29/20)	
Career	4 at New Mexico (1/29/20)	

Minutes Played

36 at Fresno State (1/14/20) Season 36 at Fresno State (1/14/20) Career

* - at Vanderbilt

YANNI WETZELL

FORWARD • 6-10 • 240 • SENIOR - TR AUCKLAND, NEW ZEALAND (WESTLAKE HIGH (NZ)/SAINT MARY'S (TEXAS)/VANDERBILT UNIVERSITY)

Rankings •

- MW No. 1 Field Goal Percentage (60.8); No. 8 Rebounds (6.54/g); No. 5 - Offensive Rebounds (2.35/g); No. 11 - Blocked Shots (0.62/g); No. 13 - Defensive Rebounds (4.19/g); No. 20 - Scoring (12.1/g)
- NCAA No. 17 Field Goal Percentage (60.8);
 - No. 176 Offensive Rebounds per Game (2.35/g); No. 243 Total Rebounds (170); No. 244 - Rebounds per Game (6.5/g)
- **SDSU SINGLE SEASON** No. 4 Field Goal Percentage (.608)

Quick Hits

- Earned a degree in economics from Vanderbilt in 2019.
- A graduate transfer, he will have one year (2019-20) to compete for San Diego State.
- Is believed to be the first New Zealand national to play for the Aztecs. .
- Played in 32 games with 10 starts at Vanderbilt in 2018-19, averaging 5.9 points and 3.8 rebounds.
- Spent freshman and sophomore seasons at St. Mary's University in Texas where he averaged 13.6 points and 6.2 rebounds in 59 games and was the Heartland Conference Freshman of the Year and a second-team All-Heartland Conference performer.

Season Highlights

•

.

.

.

•

.

- Mountain West Conference Player of the Week (Jan. 13)
- Mountain West Conference Player of the Week (Nov. 25)
- **Continental Tire Las Vegas Invitational All-Tournament Team**
- Scored nine points and grabbed a game-high seven rebounds against UC San Diego in the team's exhibition game.
- Against Texas Southern (11/5) had 8 pts, 9 rebounds, a block, and 2 steals and 2 assists in 22 mins.
- Equaled a career and season high with two assists in each of the team's first three games. .
- Established career-highs in points (20) and rebounds (12) at San Diego (11/20), where he was 9-11 from the field and hit his first three of the season. It was his first double double as an Aztec, the third of his career and the first for an SDSU player this season.
- Reached double digit scoring for the third consecutive game w/ 10 pts against TSU (11/25), it is the longest stretch of his career scoring in double digits.
- Had a career-high four assists vs. Creighton (11/28).
- Led the team in scoring (17 pts) & rebounds (6) vs. San Diego Christian (12/18).
- Led the team w/6 rebounds vs. Utah (12/21).
- Led the team w/8 rebounds vs. Cal Poly (12/28).
- Recorded his second double double (17 pts/16 rebs) of the season vs. Nevada (1/18).
- Set a career-high with 16 rebounds vs. Nevada (1/18).
- Led the team with eight rebounds and four assists at UNLV (1/26). •
- Set a season and career-high with 4 blocks at New Mexico (1/29).
- Picked up his third double double of the seaosn w/11 pts & 10 rebs vs. Utah State (2/1).
- Equaled his career-best with 20 points vs. New Mexico (2/11). .
- Has reached double figure scoring 18 times in 26 games this season, including 10 of the last 12 games, compared to 9 times in 32 games last season at Vanderbilt.
- In 10 games (SDC-to-WYO) averaged 13.5 ppg (64-of-108/59.3 FG%) and 6.5 rebs, 1.8 asst & 0.8 stl.
- In the last two games has averaged 17.0 points on 14-of-20 shooting (70.0 percent), 1-of-2 from distance and 5-of-6 from the line (83.3 percent) with 16 rebounds, including 7 . on the offensive end with 4 assists.

Co

Sc

- In his three 20-point games, all this season and career-highs, is 25-of-32 (78.1 percent) from the floor, 2-2 from the bonus distance, and 8-of-11 from the line while averaging 8.7 rebounds.
- Has shot 50%+ in 21-of-26 games this season.

WETTELL CADEED STATISTICS

VVEIA	<u>Lell V</u>	<u>AREER JIA</u>																- VC	<u>inderbilf</u>
Year	G-GS	MinAvg.	FG-FGA	Pct.	3P-3PA	Pct.	FT-FTA	Pct.	OR	DR	Reb	Avg.	PF-D	AT	TO	BS	ST	Pts	Avg.
18-19*	32-10	591-18.5	68-137	.496	9-34	.265	45-59	.763	40	82	122	3.8	76-3	11	47	19	21	190	5.9
19-20	26-26	720-27.7	132-217	.608	7-20	.350	44-69	.638	61	109	170	6.5	66-1	39	49	16	19	315	12.1
TOTAL	58-36	1311-22.6	200-354	.565	16-54	.296	89-128	.695	101	191	292	5.0	142-4	50	96	35	40	505	8.7

2019-20 GAME-BY-GAME STATISTICS

	-					-						
Opponent	GS	FG	3FG	FT	O-D-R	PF	TP	A	TO	B	S	MP
Texas Southern	*	3-7	0-1	2-2	3-6-9	3	8	2	1	1	2	22
at Brigham Young	*	1-5	0-1	0-0	0-6-6	2	2	2	2	1	0	23
Grand Canyon	*	4-8	0-1	0-0	2-4-6	1	8	2	1	3	0	22
at San Diego	*	9-11	1-1	1-2	5-7-12	3	20	1	3	0	2	27
LIU	*	6-7	0-0	1-2	2-3-5	2	13	1	0	0	0	31
Tennessee State	*	3-5	0-1	4-4	1-4-5	2	10	0	2	0	0	29
vs. Creighton	*	5-8	0-1	5-6	2-4-6	2	15	4	2	1	0	28
vs. Iowa	*	6-9	1.1	1-2	0-3-3	3	14	0	1	0	1	30
at Colorado State	*	2-3	0-1	0-0	2-2-4	4	4	1	1	0	1	22
San José State	*	3-7	0-0	2-4	1-2-3	3	8	0	1	0	1	26
San Diego Christian	*	7-10	0-1	3-4	2-4-6	1	17	1	1	1	2	19
vs. Utah	*	6-12	1-3	1-4	3-3-6	3	14	0	2	0	0	27
Cal Poly	*	5-10	0-1	2-6	3-5-8	2	12	0	2	0	2	27
Fresno State	*	2-3	0-0	1-3	4-4-8	4	5	2	3	0	1	21
at Utah State	*	5-11	0-1	0-2	2-3-5	4	10	1	4	0	0	30
at Wyoming	*	7-7	0-0	3-3	1-3-4	2	17	2	2	0	1	26
Boise State	*	9-12	0-0	2-3	2-3-5	3	20	4	1	0	1	31
at Fresno State	*	7-14	0-1	3-3	2-4-6	3	17	2	1	1	0	36
Nevada	*	7-13	2-2	1-1	5-11-16	1	17	2	2	2	1	33
Wyoming	*	6-8	0-0	2-4	0-4-4	1	14	2	2	0	1	32
at UNLV	*	3-8	0-0	2-2	3-5-8	3	8	4	0	0	0	27
at New Mexico	*	5-6	0-0	1-2	1-4-5	3	11	2	4	4	1	22
Utah State	*	4-8	1.1	2-2	6-4-10	4	11	0	3	2	1	30
at Air Force	*	3-5	0-0	0-2	2-2-4	5	6	0	1	0	0	29
New Mexico	*	7-9	1-1	5-6	4-5-9	1	20	1	6	0	1	33
at Boise State	*	7-11	0-1	0-0	3-4-7	1	14	3	1	0	0	36
UNLV												
Colorado State												
at Nevada												

MISCELLANEOUS STATS/VANDERBILT & SDSU RECORD

2019	-20 Season		Career	
Category	Games	SDSU W/L	Games	VU & SDSU W/L
Double-Figure Scoring	18	18-0	27	21-6
Led team in Scoring	3	3-0	4	3-1
Led team in Rebounding	10	10-0	14	10-4
Led team in Assists	2	2-0	2	2-0
Multiple Three-Pointers	1	1-0	2	2-0
One Turnover or Less	12	12-0	31	18-13
Conconstine Comos	Current	lana		

1/ 1/1

onsecutive Games	Current	Long
onsecutive Games Played	58	58*
coring A Point	43	43*
ne Turnover or Less	1	6

• .

Trending

Points

Season	23 vs. Boise State (1/11/20)
Career	32 vs. San Diego (2/10/18)*

Rebounds

6 at UNLV (1/26/20) Season 7 vs. San Francisco (12/31/16)* Career

Assists 8 vs. San Diego Christian (12/18/19) Season Career 10 vs. San Francisco (2/3/18)*

Field Goals

9 vs. Boise State (1/11/20) Season 14 vs. San Diego (2/10/18)* Career

Field Goals Attempted

Season	16 vs. Boise State (1/11/20)
Career	24 vs. San José State (12/21/17)*

Three-Point Field Goals

6 at New Mexico (1/29/20) Season 6 at New Mexico (1/29/20) Career 6 vs. San José State (12/21/17)* 6 vs. Pacific (2/23/17)* 6 vs. Pepperdine (2/16/17)*

Three-Point FG Attempted

9 at New Mexico (1/29/20) Season 17 vs. San José State (12/21/17)* Career

Free Throws

6 vs. Utah State (2/1/20) Season Career 13 vs. Portland (1/2/16)*

Free Throws Attempted

Season Career	8 vs. Utah State (2/1/20) 14 vs. Portland (1/2/16)*
Steals	
Season	2 at Boise State (2/16/20)
	2 at UNLV (1/26/20)
	2 vs. San Diego Christian (12/18/19
	2 at San Diego (11/20/19)
Career	3 at San Francisco (1/18/18)*
	3 vs. Loyola Marymount (1/21/17)*
	3 at Gonzaga (1/28/16)*

Blocked Shots

1 at Utah State (1/4/20) Season 1 vs. LIU (11/22/19) 1 vs. Grand Canyon (11/13/19) Career 1 at Utah State (1/4/20) 1 vs. LIU (11/22/19) 1 vs. Grand Canyon (11/13/19) 1 vs. Loyola Marymount (2/22/18)*

Minutes Played

Season	36 at Air Force (2/8/20)
	36 vs. Utah State (2/1/20)
Career	49 vs. San Diego (2/18/17)*

* - Santa Clara University



MW - No. 5 - Assist-to-Turnover Ratio (1.82:1); No. 10 - Assists (3.15/g)

SDSU SINGLE SEASON - No. 20 - Three-Point FG Percentage (39.8)

A araduate transfer, who has one year (2019-20) to compete for San Diego State.

Had scored 1,182 points in his college career, entering the 2019-20 season.

A McDonald's All-American nominee while attended Long Beach Polytechnic.

In four seasons at Santa Clara was a two-time All-WCC performer and a member of the confer-

Scored three points, dished out three assists and grabbed three rebounds against UC San Diego

Scored five points in SDSU debut on 2-7 shooting with one three-pointer vs. Texas Southern

Set season-high in pts (12), rebs (5), 3-pt FG (2), mins (33) and sank a 3-pt w/ 0:51 at BYU

Equaled his season-best with five rebounds and played a season-high 35 minutes vs. Fresno

Scored a season-high 23 points, including hitting 5 threes vs. Boise State (1/11), appearing in

Set a season-best and equaled his career-best with 6 three pointers at New Mexico (1/29),

Has five games with at least five assists and 10 games of at least four assists this season.

12-of-24 (50.0%) from three point range and is 8-of-10 (80.0%) from the line. In the last five games has hit 18 threes (18-of-33 for 54.5 percent).

In the last four games has averaged 13.0 points on 16-of-32 (50.0%) from the field including

Dished out a season-high seven assists & scored 13 points vs. Grand Canyon (11/13).

After missing his first two free throws of the season, has knocked down 13 in a row.

NCAA - No. 112 - Assist-to-Turnover Ratio (1.82:1)

Earned a degree in communications from Santa Clara.

(11/9) to give SDSU a 4 pt lead in its 76-71 win.

Averaging 4.3 assists in the last 10 games.

the 100th game of his collegiate career.

where he was the team's leading scorer w/ 18 pts.

Past 400 career assists vs. Utah State (2/1).

Set season-bests in FT (6) & FTA (8) vs. Utah State (2/1).

Had a season-high two steals at San Diego (11/20).

Hit a season-best with 8 assists vs. San Diego Chrisitan (12/18).

At Utah State (1/4) equaled a season-best with five rebounds.

Made the 100th start of his collegiate career vs. Nevada (1/18). Dished out five assists vs. Wyoming to lead the team. Six rebounds at UNLV (1/26) are a season-high.

nece's All-Freshman Team in 2015-16.

in the team's exhibition game.

Rankings

Quick Hits

Pronounced FAY-gun

Season Highlights

(11/5)

State (1/1).

•

.

• .

.

.

•

•

.

.

Trending

KJ FEAGIN

GUARD • 6-1 • 190 • SENIOR - TR CARSON, CALIF. (LONG BEACH POLY/SANTA CLARA UNIVERSITY)

2019-20 GAME-BY-GAME STATISTICS

	2017	20.0	//		Onume .							
Opponent	GS	FG	3FG	FT	O-D-R	PF	TP	A	TO	B	S	MP
Texas Southern	*	2-7	1-3	0-2	0-0-0	1	5	0	2	0	0	24
at Brigham Young	*	3-8	2-4	4-4	2-3-5	1	12	1	0	0	0	33
Grand Canyon	*	5-7	3-5	0-0	0-2-2	2	13	7	4	1	0	32
at San Diego	*	2-10	1-6	2-2	0-2-0	2	7	4	2	0	2	32
LIU	*	4-9	1-6	0-0	0-1-1	4	9	2	1	1	0	24
Tennessee State	*	2-9	0-3	4-4	0-2-2	1	8	3	0	0	0	30
vs. Creighton	*	1-3	1-1	0-0	0-4-4	1	3	5	2	1	0	25
vs. Iowa	*	3-9	2-4	2-2	1-3-4	3	10	5	4	0	0	29
at Colorado State	*	3-9	0-2	0-0	1-3-4	2	6	2	1	0	1	22
San José State	*	1-10	0-3	1-1	1-3-4	2	3	3	0	0	0	27
San Diego Christian	*	5-8	2-4	0-0	1-3-4	0	12	8	0	0	2	21
vs. Utah	*	0-3	0-1	0-0	0-5-5	2	0	4	2	0	0	28
Cal Poly	*	2-7	1-5	2-2	0-1-1	3	7	4	2	0	0	26
Fresno State	*	3-9	1-3	0-0	1-4-5	1	7	2	5	0	0	35
at Utah State	*	2-8	1-4	1-2	0-5-5	3	6	2	2	1	1	32
at Wyoming	*	3-5	1-2	0-0	0-2-2	3	7	1	4	0	1	22
Boise State	*	9-16	5-7	0-0	0-3-3	0	23	1	0	0	0	35
at Fresno State	*	3-7	1-3	0-0	1-4-5	0	7	2	2	1	0	35
Nevada	*	2-7	1-2	1-2	0-2-2	2	6	3	2	1	2	27
Wyoming	*	2-6	1-4	0-0	0-2-2	0	5	5	3	1	0	33
at UNLV	*	0-4	0-3	2-2	0-6-6	1	2	3	1	2	0	32
at New Mexico	*	6-9	6-9	0-0	0-3-3	3	18	4	3	0	0	27
Utah State	*	3-8	3-8	6-8	0-4-4	2	15	4	1	0	0	36
at Air Force	*	7-11	5-7	2-2	0-2-2	4	21	3	1	1	0	36
New Mexico	*	2-6	2-5	0-0	0-1-1	3	6	3	0	0	0	25
at Boise State	*	4-7	2-4	0-0	0-0-0	0	10	1	1	0	2	35
UNLV												
Colorado State												
<u>at Nevada</u>												

MISCELLANEOUS STATS/SANTA CLARA & SDSU RECORD

2019-	20 Season		Career	
Category	Games	SDSU W/L	Games	SCU & SDSU W/L
Double-Figure Scoring	9	9-0	66	36-30
· · ·				
Led team in Scoring	3	3-0	30	13-17
Led team in Rebounding	0	0-0	4	1-3
Led team in Assists	7	7-0	55	25-30
Multiple Three-Pointers	10	10-0	50	28-22
One Turnover or Less	12	12-0	41	27-14

Consecutive Games	Current	Lon
Consecutive Games Played	26	3
Scoring A Point	109	109
One Turnover or Less	4	4

FEAC	JIN CAR	EER STAT	ISTICS															* - at Sai	nta Clara
Year	G-GS	MinAvg.	FG-FGA	Pct.	3P-3PA	Pct.	FT-FTA	Pct.	OR	DR	Reb	Avg.	PF-D	AT	TO	BS	ST	Pts	Avg.
15-16*	31-30	958-30.9	127-288	.441	38-107	.355	60-75	.800	6	72	78	2.5	63-0	117	71	3	18	352	11.4
16-17*	19-18	661-34.8	99-214	.463	51-104	.490	29-33	.879	7	65	65	2.2	42-0	84	40	3	19	278	14.6
17-18*	31-31	1,085-35.0	201-454	.443	61-164	.372	79-91	.868	12	53	53	2.2	69-0	125	72	3	26	542	17.5
18-19*	2-2	53-26.5	4-17	.235	2-7	.286	0-1	.000	1	5	6	2.5	5-0	2	8	0	3	10	5.0
19-20	26-26	761-29.3	79-202	.391	43-108	.398	27-33	.818	8	70	78	3.0	46-0	82	45	6	15	228	8.8
TOTAL	109-107	3518-32.3	510-1175	.434	195-490	.398	195-233	.837	34	265	299	2.7	225-0	410	236	15	81	1410	12.9

-		
Р	ointe	
	UIII	

Season Career	28 vs. Utah State (2/1/20) 31 vs. Eastern Illinois (11/20/17)
Rebound	ls
Concon	12 vs. Now Movico (2/11/20)

Season	12 vs. New Mexico (2/11/20)
Career	12 vs. New Mexico (2/11/20))

Assists

Season	5 at New Mexico (1/29/20)
Career	9 vs. New Mexico (1/15/19)

Field Goals

Season	9 vs. New Mexico (2/11/20)
	9 vs. Utah State (2/1/20)
Career	10 vs. Eastern Illinois (11/20/17)

Field Goals Attempted

Season	15 vs. New Mexico (2/11/20)
Career	15 vs. New Mexico (2/11/20)

Three-Point Field Goals

Season	4 vs. Utah State (2/1/20)
Career	7 vs. Eastern Illinois (11/20/17)

Three-Point FG Attempted

Season	6 vs. Utah State (2/1/20)
Career	11 vs. Eastern Illinois (11/20/17)

Free Throws

Season	8 vs. Fresno State (1/1/20)
Career	8 vs. Fresno State (1/1/20)
	8 vs. San Diego (12/5/18)

Free Throws Attempted

Season	9 vs. Fresn	o State (1/1/20)
Career	10 vs. San E)iego (12/5/18)

Steals

Season	5 at Boise State (2/16/20)
Career	5 at Boise State (2/16/20)

Blocked Shots

Ison	1 at Air Force (2/8/20)
	1 at New Mexico (1/29/20)
	1 vs. Nevada (1/18/20)
	1 at Fresno State (1/14/20)
	1 at Utah State (1/4/20)
	1 vs. Fresno State (1/1/20)
	1 vs. Cal Poly (12/28/19)
	1 vs. San Jose State (12/8/19)
	1 vs. Iowa (11/29/19)
eer	3 vs. Air Force (2/3/18)

Minutes Played

Ca

Season	37 vs. Utah State (2/1/20)
Career	37 vs. Utah State (2/1/20)

Rankings MW - No. 2 - Free Throw Percentage (.864); No. 14 - Steals (1.15/g); No. 18 - Rebounds (4.92/g); No. 19 - Scoring (12.4/g)

- NCAA No. 38 Free Throw Percentage (86.4)
- SDSU CAREER No. 12 Three-Point FG Attempts (351); No. 12 - Free Throw Percentage (79.3); No. 13 - Conference Victories (37); No. 14 - Three-Point FG Made (126); No. 18 - Three-Point FG Percentage (35.9);
- No. 19 Games Started (78); No. 20 Victories (69); No. 31 Points (1,018) **SDSU SINGLE SEASON** - No. 2 - Free Throw Percentage (86.4);
- No. 17 Three-Point FG Percentage (40.7)

Quick Hits

•

.

.

•

•

.

- Returns in 2019-20 as the team's leader in scoring (10.3 ppg), assists (61) and steals (23). •
- Has started 67-of-82 career games, 65-of-67 in his first two seasons as an Aztec. • Averaged 10.4 points (42.6 percent shooting), 4.0 rebounds and 1.8 assists in his first two
- seasons on The Mesa. Began the 2019-20 season 305 point from 1,000 for his Aztecs' career & enters today 130 • awav

Season Highlights

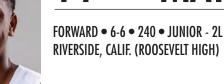
- Scored a team-high 12 points and grabbed three rebounds against UC San Diego in the team's exhibition aame.*
- In 17 minutes scored 9 pts & aarabbed 6 rebs in 17 minutes gaginst Texas Southern (11/5).
- Went 4-of-4 from the line in the last 1:26 at BYU (11/9) to cement the team's victory. •
- Led team w/ season-high 18 pts and had a career-best 4 steals vs. LIU (11/22). • •
 - Hit a season-best three treys vs. Creighton (11/28).
- Picked up his first block of the season vs. Iowa (11/29).
- In the six games from vs. LIU to vs. SJSU averaged 14.2 pts (30-of-47 FG 63.8% & 15-of-• 19 FT - 78.9%) & 5.2 rebs.
- Equaled his career-high with nine rebounds vs. SJSU (12/8), surpassing his season-high of 8 at . CSU (12/4).
- Equaled a season and career-best w/8 free throws and set season-highs in FTA (9) and minutes played (35) vs. Fresno State (1/1)
- Made his first start of the season vs. Fresno State (1/1).
- Scored a season-high 19 pts on 7-of-11FG (3-of-4 3pt FG) & lead the team w/7 rebs. •
- With 11 pts vs. Nevada (1/18) he moved past 900 career points (906).
- Recorded his fourth straight double figure scoring game with 15 points vs. Wyoming.
- Had a season high five assists at New Mexico (1/29).
- Versus Utah State (2/1), enioved his "game of the year" w/ 28 pts (9-of-14 FG, 4-of-6 3ptFG, 6-6 FT), four rebs, an assist and stl. Scored 24 of the his 28 pts in the second half.
- Picked up the first double double of his collegiate career with 22 point and a career-high 12 boards vs. New Mexico (2/11).
- Became the 34th player in SDSU men's basketball history to reach 1,000-career points when he • dropped 22 on New Mexico (2/11).

Trending

- In the last four games is averaging 19.3 pts, 6.8 rebs, 2.3 assists & 2.0 steals
- Has started the last 13 games, after coming off the bendh for the first 13 of the season.
- . Since entering the starting lineup at Fresno State (1/1), he is averaging 14.0 pts., 5.5 rebs., 42-of-46 FT (91.3%), 60-of-112 FG (53.6%) and 20-of-46 3pt. FG (43.5%), with 23 assts & 15 steals and 6 blks.
- In the last 13 games, he has 11 double digit scoring games; more than twice as many as he had in the first 13 games of the season (5).
- Has never missed a game in his Aztecs career (99 games).

MITCHELL CAREER STATISTICS

		ANELN JI	AIIJIICJ																
Year	G-GS	MinAvg.	FG-FGA	Pct.	3P-3PA	Pct.	FT-FTA	Pct.	OR	DR	Reb	Avg.	PF-D	AT	TO	BS	ST	Pts	Avg.
17-18	33-32	874-26.5	116-258	.450	49-137	.358	65-85	.765	24	107	131	4.0	82-3	57	66	8	36	346	10.5
18-19	34-33	898-26.4	115-248	.405	42-128	.328	77-102	.755	18	122	140	4.1	96-4	61	67	17	23	349	10.3
19-20	26-13	654-25.2	106-217	.488	35-86	.407	76-88	.864	25	103	128	4.9	73-1	43	39	9	30	323	12.4
TOTAL	93-78	2426-26.1	337-759	.444	126-351	.359	218-275	.793	67	332	399	4.3	251-8	161	172	24	89	1018	10.9



2019-20 GAME-BY-GAME STATISTICS

MATT MITCHELL

						-						
Opponent	GS	FG	3FG	FT	O-D-R	PF	TP	A	TO	B	S	MP
Texas Southern		1-7	1-2	6-7	2-4-6	3	9	1	1	0	0	17
at Brigham Young		2-6	0-2	5-6	0-6-6	2	9	2	4	0	0	23
Grand Canyon		3-8	2-4	1-2	1-3-4	3	9	3	0	0	1	20
at San Diego		3-6	0-1	0-0	0-4-4	2	6	2	1	0	1	20
LIU		8-12	2-3	0-0	1-3-4	4	18	3	1	0	4	25
Tennessee State		2-8	0-2	5-6	0-3-3	4	9	1	2	0	1	20
vs. Creighton		5-7	3-3	3-5	0-4-4	2	16	2	1	0	1	19
vs. Iowa		4-6	1-2	2-2	0-3-3	3	11	0	2	1	0	24
at Colorado State		7-13	2-6	2-2	3-5-8	1	18	1	1	0	0	25
San José State		4-11	2-4	3-4	3-6-9	4	13	1	3	1	0	25
San Diego Christian		2-4	1-2	3-3	0-1-1	0	8	3	2	0	2	17
vs. Utah		3-10	1-6	0-0	2-1-3	2	7	1	1	0	3	24
Cal Poly		2-7	0-3	4-5	1-0-1	2	8	0	1	1	2	25
Fresno State	*	3-6	1.1	8-9	0-6-6	4	15	1	3	1	1	35
at Utah State	*	7-11	3-4	2-2	2-5-7	4	19	1	2	1	2	32
at Wyomina	*	1-7	0-3	3-3	0-8-8	1	5	1	0	0	0	27
Boise State	*	3-5	0-1	4-4	0-7-7	2	10	1	2	0	1	27
at Fresno State	*	3-7	1-5	3-4	1-7-8	5	10	0	2	1	0	31
Nevada	*	4-10	2-7	1-2	1-2-3	3	11	2	1	1	0	28
Wvomina	*	5-7	3-4	2-2	1-2-3	4	15	0	2	1	0	21
at UNLV	*	3-9	0-3	2-2	1-0-1	4	8	1	3	1	0	23
at New Mexico	*	4-8	2-4	2-3	2-0-2	1	12	5	0	1	1	26
Utah State	*	9-14	4-6	6-6	0-4-4	3	28	1	2	1	0	37
at Air Force	*	5-6	3-3	3-3	1-3-4	4	16	3	0	0	1	26
New Mexico	*	9-15	0-3	4-4	3-9-12	4	22	4	1	0	2	31
at Boise State	*	4-7	1-2	2-2	0-7-7	2	11	3	1	0	5	29
UNLV								-				
Colorado State												
at Nevada												

2019-	20 Season		Career	
Category	Games	SDSU W/L	Games	SDSU W/L
Double-Figure Scoring	16	16-0	53	40-13
15-Point Games	8	8-0	20	19-1
20-Point Games	1	1-0	7	7-0
Led SDSU in Scoring	3	3-0	14	11-3
Led SDSU in Rebounding	7	7-0	13	9-4
Led SDSU in Assists	0	0-0	5	2-3
Multiple Steals	7	7-0	22	20-2
One Turnover or Less	13	13-0	34	26-8

Consecutive Games	Current	Long
Double-Figure Scoring	5	5*
Consecutive Games Played	93	93*
Without Fouling Out	8	21
With A Steal	2	9
One Turnover or Less	3	3*



Points	
Season	3 at Air Force (2/8/20)
	3 at UNLV (1/26/20)
	3 vs. Wyoming (1/21/20)
	3 vs. San Diego Christian (12/18/19)
Career	18 vs. Wyoming (2/14/18)

Dah

ICCDOOL	u5
Season	5 vs. San Diego Christian (12/18/19)
Career	7 vs. CS Dominguez Hills (12/12/18)
	7 vs. Washington State (11/26/17)
	7 vs. SD Christian (11/10/17)

Assist

Season	2 vs. San Diego Christian (12/18/19
Career	3 vs. San José State (3/2/19)

Field Goals

Season	1 at Air Force (2/8/20)
	1 vs. Utah State (2/1/20)
	1 at New Mexico (1/29/20)
	1 at UNLV (1/26/20)
	1 vs. Wyoming (1/21/20)
	1 vs. Boise State (1/11/20)
	1 at Wyoming (1/8/20)
	1 at Utah State (1/4/20)
	1 vs. San Diego Christian (12/18/19)
Career	8 vs. Wyoming (2/14/18)

Field Goals Attempted

Season	3 vs. Wyo	ming (1/21/20)
Career	10 vs Wv	oming (2/14/18)

Three-Point Field Goals

Season			
Career	1 - 9x, last a	t Utah State	(2/26/19)

Three-Point FG Attempted

Season	1 at Utah State (1/4/20)
Career	3 at Utah State (2/26/19)
	3 at Fresno State (1/22/19)

Free Throw

Season	1 at Air Force (2/8/20)
	1 at UNLV (1/26/20)
	1 vs. Wyoming (1/21/20)
	1 vs. San Diego Christian (12/18/1
Career	4 vs. Jackson State (11/27/18)
	4 vs. Boise State (2/27/18)

Free Throws Attempted

eason	3 at Air Force (2/8/20)
areer	4 vs. Jackson State (11/27/18)
	4 vs. Texas Southern (11/14/18)
	4 vs. Boise State (2/27/18)
	4 vs. Sacramento State (11/23/17)

Steals

1 at UNLV (1/26/20) Season Career 2 vs. Bradley (12/3/17)

Blocked Shots

Season	1 vs. San Diego Christian (12/18/19)
Career	2 at Utah State (2/26/19)

Minutes Played

Season	17 vs. San Diego Christian (12/18/19)
Career	28 at Fresno State (1/22/19)



Pronounced NUH-rain

Season Highlights

campaign.

dishing out one assist.

mins per game.

seasons (since 1996-97).

The only four-year Aztec senior on the team.

Has the eighth-best career field goal percentage (.555, min. 150 FGA) by an Aztec in the last 23

Saw first game action vs. San Diego Christian (12/18) w/ 3 pts, 5 rebs & 2 assists in 17 mins.

Played 4 mins in back-to-back games at Utah State (1/4) and scored his second basket of the

Saw 15 minutes of floor action at Wyoming (1/11) scoring a bucket, grabbing two boards and

In the las six games played is shooting 66.7 percent (4-of-6), with 1.0 rebs and 1.8 pts in 5.5

Has played in 12 of the last 13 games after not appearing in the first 10 games.

In a stretch of seven games played, the most in succession this season. Has scored a basket in 10-of-13 appearances this season.

Over 40 percent of his rebounds have come on the offensive side (53-of-120, .442).

Appeard in his second game of the season vs. Fresno State (1/1).

.

•

•

.

. •

•

.

•

.

•

9)

Trending

9)

12 • NOLAN NARAIN

FORWARD • 6-10 • 230 • SENIOR - 3L HAMILTON, ONTARIO, CANADA (LA LUMIERE SCHOOL (IND.))

2019-20 GAME-BY-GAME STATISTICS

Opponent	GS	FG	3FG	FT	O-D-R	PF	TP	A	T0	B	S	MP
Texas Southern	DNP											
at Brigham Young	DNP											
Grand Canyon	DNP											
at San Diego	DNP											
LIU	DNP											
Tennessee State	DNP											
vs. Creighton	DNP											
vs. Iowa	DNP											
at Colorado State	DNP											
San José State	DNP											
San Diego Christian		1-2	0-0	1.1	2-3-5	3	3	2	4	1	0	17
vs. Utah	DNP											
Cal Poly	DNP											
Fresno State		0-1	0-1	0-0	0-0-0	0	0	0	0	0	0	2
at Utah State		1-2	0-1	0-0	0-4-4	2	2	0	0	0	0	4
at Wyoming		1-1	0-0	0-0	0-2-2	2	2	0	1	0	0	15
Boise State		1-1	0-0	0-1	0-1-1	2	2	1	2	0	0	5
at Fresno State		1-1	0-0	0-0	0-0-0	1	2	0	1	0	0	9
Nevada	DNP											
Wyoming		1-3	0-0	1-2	0-1-1	3	3	0	1	0	0	6
at UNLV		1-2	0-0	1-1	0-1-1	0	3	0	0	1	0	11
at New Mexico		1-1	0-0	0-0	0-1-1	1	2	0	2	0	0	6
Utah State		1-1	0-0	0-0	0-0-0	2	2	0	1	0	0	3
at Air Force		1-2	0-0	1-3	1-3-4	0	3	0	0	0	0	7
New Mexico		0-0	0-0	0-0	0-0-0	1	0	0	0	0	0	2
at Boise State		0-0	0-0	1-2	0-0-0	1	1	0	0	0	0	4
UNLV												
Colorado State												
at Nevada												

MISCELLANEOUS STATS/SAN DIEGO STATE RECORD

2019-	20 Season	Career							
Category	Games	SDSU W/L	Games	SDSU W/L					
Double-Figure Scoring	0	0-0	3	2-1					
15-Point Games	0	0-0	1	1-0					
Led SDSU in Scoring	0	0-0	1	1-0					
Led SDSU in Rebounding	0	0-0	1	1-0					
Led SDSU in Assists	0	0-0	0	0-0					
Multiple Steals	0	0-0	1	1-0					
One Turnover or Less	11	11-0	65	46-19					

Consecutive Games	Current	Long
Consecutive Games Played	7	18
Without Fouling Out	76	76*
Scoring A Point	1	9*
One Turnover or Less	4	17

NARAIN CAREER STATISTICS

Year	G-GS	MinAvg.	FG-FGA	Pct.	3P-3PA	Pct.	FT-FTA	Pct.	OR	DR	Reb	Avg.	PF-D	AT	TO	BS	ST	Pts	Avg.
16-17	9-0	55-6.1	6-18	.333	1-4	.250	0-0	.000	2	7	9	1.0	9-0	0	3	0	1	13	1.4
17-18	23-1	248-10.8	44-64	.688	4-11	.364	15-23	.652	21	25	46	2.0	37-0	7	18	3	5	107	4.7
18-19	31-0	371-12.4	36-73	.493	4-14	.286	9-21	.429	30	35	65	2.2	63-0	18	22	8	8	85	2.8
19-20	13-0	95-7.3	10-17	.588	0-2	.000	5-10	.500	3	16	19	1.5	18-0	3	12	1	1	25	1.9
TOTAL	76-1	779-10.3	98-175	.560	9-31	.290	29-55	.527	58	85	143	1.9	130-0	28	55	12	15	234	3.1

Points	
Concon	2

ieason 3 vs. New Mexico (2/11/20) 3 vs. Utah (12/21/19) 3 vs. San Diego Christian (12/18/19)

Rebounds

Season	1 vs. San Diego Christian (12/18/19)

Assists Season 1 v

Season 1 vs. Utah (12/21/19) 1 vs. Texas Southern (11/5/19)

Field Goals Season 1

1 vs. New Mexico (2/11/20) 1 vs. Utah (12/21/19) 1 vs. San Diego Christian (12/18/19)

Field Goals Attempted

Season 3 vs. San Diego Christian (12/18/19)

Three-Point Field Goals

Season 1 vs. New Mexico (2/11/20) 1 vs. Utah (12/21/19) 1 vs. San Diego Christian (12/18/19)

Three-Point FG Attempted

Season 3 vs. San Diego Christian (12/18/19)

Free Throws Season

Free Throws Attempted

Season 2 vs. Texas Southern (11/5/19)

Steals Season

Blocked Shots

Season

Minutes Played Season 6 vs. San Diego Christian (12/18/19)



13• CALEB GIORDANO

GUARD • 6-3 • 190 • SOPHOMORE - RS LA MESA, CALIF. (GREAT OAK HIGH/SAN DIEGO MIRAMAR COLLEGE)

Quick Hits Pronounced GEE-or-dan-oh

- One of two players from last year's roster who took the season as a redshirt.
- Spent the 2017-18 season at San Diego Miramar College playing in 28 games with 14 starts.
- Averaged 9.1 points, 2.8 rebounds and 1.3 assists.
- Shot 44.8 percent from the floor, 73.4 percent from the free-throw line and 30.6 percent from three-point range
 - Reached double figures in scoring 11 times with a season-high 24 points.

Season Highlights

•

- Scored two points against UC San Diego in the team's exhibition game.
- In his first regular season appearance he had an assist in three minutes vs. Texas Southern.
 Scored his first major college points, on a three-pointer vs. San Diego Christian (12/18), where he also grabbed his first rebound and played a season-high six minutes.
- Appeared in back-to-back games (vs. SDC & vs. Utah) for the first time in his career and scored his first points (a three-pointer) against a major college opponent (vs. Utah - 12/21).

Trending

Has appeared in 9 of the team's last 16 games.

• Is 3-of-8 in his last 10 games with 9 pts, on 3 three-pointers, in 2.2 mins per game.

2019-20 GAME-BY-GAME STATISTICS

66	50	250	ET	0-D-D	DE	тр	٨	то	D	c	MP
63									_	-	3
DND	0-0	0-0	0-2	0-0-0	U	U	U	U	U	U	
DINF	0.0	0.0	0.0	0.0.0	0	0	0	0	0	0	2
DHD	0-2	0-2	0-0	0-0-0	0	0	U	0	U	U	
DNP											
	1-3	1-3	0-0	1-0-1	0	3	0	0	0	0	6
	1-1	1-1	0-0	0-0-0	0	3	1	0	0	0	3
	0-0	0-0	0-0	0-0-0	0	0	0	0	0	0	1
DNP											
DNP											
	0-1	0-1	0-0	0-0-0	1	0	0	0	0	0	2
	0-1	0-1	0-0	0-0-0	0	0	0	0	0	0	2
DNP											
	0-0	0-0	0-0	0-0-0	0	0	0	0	0	0	1
	0-0	0-0	0-0	0-0-0	0	0	0	0	0	0	1
DNP							-				<u> </u>
2.01	0-1	0-1	0-0	0-0-0	0	0	0	0	0	0	4
DNP		• •									<u> </u>
	1.1	1.1	0.0	0.0.0	0	3	٥	0	٥	٥	2
DNP	1-1	1-1	0-0	0-0-0	0	5		0	0		
DNI											
	DNP DNP	0-0 DNP 0-2 DNP DNP DNP DNP DNP DNP 1-3 1-1 0-0 DNP DNP 0-1 0-1 0-1 0-1 0-1 0-1 0-1 0-1 0-1 0-1	0-0 0-0 DNP	0.0 0.0 0.2 DNP	0-0 0-0 0-2 0-0 0-2 0-0 0 0-0 0 0-0 0	0.0 0.2 0.2 0.0 0.0 0 DNP	0.0 0.2 0.2 0.0 0.0 0 DNP	0-0 0-0 0-2 0-0-0 0 0 0 DNP - - - - - - 0 0 0 0 DNP - - 0-0 0-0 0 0 0 0 D DNP - - - - - - - - - - - - 0 0 0 0 D D D - - - - - - - - - D D - - - - - - - - - - - - - - - D D - - - - - - - - - D - - - - - D - - - - D D - - - D D	0-0 0-0 0-2 0-0-0 0 <th< td=""><td>0-0 0-0 0-2 0-0 0-0 0-0 <</td><td>0.0 0.0 0.2 0.0 0.0 <th< td=""></th<></td></th<>	0-0 0-0 0-2 0-0 0-0 0-0 <	0.0 0.0 0.2 0.0 0.0 0 <th< td=""></th<>

2019	-20 Season	Career							
Category	Games	SDSU W/L	Games	SDSU W/L					
Double-Figure Scoring	0	0-0	0	0-0					
15-Point Games	0	0-0	0	0-0					
Led SDSU in Scoring	0	0-0	0	0-0					
Led SDSU in Rebounding	0	0-0	0	0-0					
Led SDSU in Assists	0	0-0	0	0-0					
Multiple Three-Pointers	0	0-0	0	0-0					
One Turnover or Less	11	11-0	11	11-0					

Consecutive Games	Current	Long
Consecutive Games Played	-	3
Without Fouling Out	11	11*
Scoring A Point	1	2
At Least One Three-Pointer	1	2
One Turnover or Less	11	11*

GIO	RDANO	CAREER S	TATISTIC	S															
Year 18-19	G-GS Redshirt	MinAvg.	FG-FGA	Pct.	3P-3PA	Pct.	FT-FTA	Pct.	OR	DR	Reb	Avg.	PF-D	AT	TO	BS	ST	Pts	Avg.
19-20	11-0	26-2.4	3-10	.300	3-10	.300	0-2	.000	1	0	1	0.1	1-0	2	0	0	0	9	0.8

<u>SEASON/CAREER HIGH</u>

Points	
~	

Season	19 at BYU (11/9/19)
Career	19 at BYU (11/9/19)

Rebounds

Season	9 at New Mexico (1/29/20)
Career	9 at New Mexico (1/29/20)

Assists

Season	2 at New Mexico (1/29/20)
	2 vs. Texas Southern (11/5/19)
Career	3 vs. Fresno State (3/6/19)
	3 vs. CSUN (1/1/19)

Field Goals

 Season
 7 at BYU (11/9/19)

 Career
 7 at BYU (11/9/19)

Field Goals Attempted

Season 11 vs. LIU (11/22/19) Career 11 vs. LIU (11/22/19)

Three-Point Field Goals

Season 5 at BYU (11/9/19) Career 5 at BYU (11/9/19)

Three-Point FG Attempted

Season 10 vs. LIU (11/22/19) Career 10 vs. LIU (11/22/19)

Free Throws

Season	6 at Air Force (2/8/20)
Career	7 vs. Texas Southern (11/14/18)

Free Throws Attempted

Season	6 at Air Force (2/8/20)
Career	7 vs. Texas Southern (11/14/18)

<u>Steals</u>

Season	2 at New Mexico (1/29/20)
	2 vs. Boise State (1/11/20)
	2 at Wyoming (1/8/20)
	2 vs. San Diego Christian (12/18/19)
	2 vs. Creighton (11/28/19)
	2 vs. LIU (11/22/19)
Career	4 vs. Jackson State (11/27/18)

Blocked Shots

Season	1 at New Mexico (1/29/20)
	1 at San Diego (11/20/19)
Career	1 - 8x last at San Diego (11/20/19)

Minutes Played

 Season
 34 vs. lowa (11/29/19)

 Career
 37 at California (12/8/18)

MW - No. 8 - Three-Point FG Made (2.15/g)

No. 17 - Three-Point FG Attempts (313)

No. 25 - Three-Point Field Goals - (51 in 2020):

No. 27 - Three-Point FG Percentage - (38.3 in 2018)

SDSU CAREER - No. 2 - Free Throw Percentage (84.2);

NCAA - No. 168 - Three-Point FG Made (56); No. 179 - Three-point FG per Game (2.15/g)

No. 13 - Three-Point FG Percentage - (39.8 in 2019); No. 19 - Three-Point FG Made (56);

Entering 2019-20 in 1,084 career minutes, had committed just 23 turnovers (less than one turnover per 40 minutes played) and had a better than 2-to-1 career assist-to-turnover ratio.

Has hit multiple three pointers in 17 the last 38 games in which he has played & has made at

Scored nine points (2-of-3 buckets were threes), grabbed three rebounds and had a steal against

Led the team with 15 points and equaled a career best with 4 three-pointers vs. Texas Southern

At BYU (11/9), scored a career-high 19 pts, and in the secnd half going 6-of-6 from the floor,

In a season-high 30 mins vs. LIU (11/22), set a season-best two steals and knocked down a

With four three-pointers against Iowa, he as hit at least three treys in 5-of-8 games this season.

Dished out the game-winning assist on Malachi Flynn's three pointer with 0.9 seconds to play

Vs. Cal Poly (12/28) set a season-best with 7 rebs and equaled season-high with 3 FT & 4 FTA.

With a 3-ptr vs. Cal Poly reached 100 in his career and is No. 18 on the program's career list.

Set a career-high with 9 boards at New Mexico (1/29) where he also ties season bests with 2

At Utah State hit 3 threes, scored 11 pts. nad grabbed a season-high 7 boards

Won CIF championship as both a freshman and senior at Bishop Montgomery High School.

Seventy-one percent of his career field goals (95-of-134) are from beyond the arc.

No. 3 - Three-point FG Percentage (40.6); No. 13 - Three-Point FG Made (127);

SDSU SINGLE SEASON - No. 6 - Three-Point FG Percentage - (43.4 in 2020);

Strength is as a spot-up shooter, but can alos get to the rim and finish.

Continental Tire Las Vegas Invitational All-Tournament Team

including 5-of-5 in 3-pt FGs to propel the Aztecs to a 76-71 win.

Snagged a season-best six rebounds vs. TSU (11/25). Equaled his season-high with two steals vs. Creighton (11/28).

Has hit multiple threes in 7-of-12 games this season.

At Wyoming hit 3 threes and scored 11 pts.

Against Nevada hit 3 triples and scored 12 points. Against Wyoming scored 11 pts and sank 2 threes. Passed 500 career-points vs. Wyoming.

Has at least one three-pointer in 9-of10 games this season.

Rankings

Quick Hits

.

.

.

•

.

.

.

Pronounced SHACK-ul

Season Highlights

(11/5).

season-high three FTs.

against San Jose State.

assist, 2 steals and a block.

least on in 29 of those 38 games.

UC San Diego in the team's exhibition game.

•

20 • JORDAN SCHAKEL

GUARD • 6-6 • 200 • JUNIOR - 2L TORRANCE, CALIF. (BISHOP MONTGOMERY HIGH)

2019-20 GAME-BY-GAME STATISTICS

Opponent	GS	FG	3FG	FT	O-D-R	PF	TP	A	T0	B	S	MP
Texas Southern	*	5-7	4-5	1-2	2-2-4	0	15	2	0	1	0	24
at Brigham Young	*	7-9	5-7	0-0	1-4-5	2	19	0	3	0	0	26
Grand Canyon	*	2-3	1-2	0-0	0-1-1	3	5	0	0	0	1	20
at San Diego	*	2-5	1-2	2-2	0-1-1	4	7	1	1	1	1	25
LIU	*	4-11	4-10	3-4	0-4-4	1	15	0	0	0	2	30
Tennessee State	*	0-4	0-4	0-0	0-6-6	2	0	0	2	0	0	22
vs. Creighton	*	5-10	3-5	0-0	1-2-3	0	13	1	2	0	2	28
vs. Iowa	*	5-6	4-5	0-0	2-4-6	0	14	0	0	0	0	34
at Colorado State	*	4-10	1-6	0-0	1-3-4	1	9	0	0	0	0	31
San José State	*	4-8	1-3	2-2	1-1-2	2	11	1	0	0	0	28
San Diego Christian	*	3-7	2-4	2-2	2-1-3	0	10	0	0	0	2	18
vs. Utah	*	2-7	2-5	2-2	1-3-4	2	8	1	1	0	0	22
Cal Poly	*	4-8	1-4	3-4	0-7-7	2	12	0	0	0	0	20
Fresno State	*	1-7	0-4	2-2	1-1-2	4	4	1	1	0	1	23
at Utah State	*	4-6	3-4	0-0	1-1-2	1	11	0	2	0	0	31
at Wyoming	*	3-7	3-6	2-2	2-5-7	2	11	1	1	0	2	28
Boise State	*	1-6	1-4	4-4	0-2-2	4	7	1	0	0	2	27
at Fresno State	*	0-3	0-2	0-0	0-0-0	2	0	1	0	0	0	22
Nevada	*	3-7	3-6	3-3	0-3-3	0	12	0	1	0	0	32
Wyoming	*	4-8	2-6	1-1	0-1-1	2	11	0	0	1	0	27
at UNLV	*	4-10	3-8	0-0	0-3-3	3	11	1	0	1	0	26
at New Mexico	*	4-9	3-7	0-0	2-7-9	2	11	2	1	1	2	29
Utah State	*	2-4	2-4	0-0	0-1-1	0	6	0	0	1	0	27
at Air Force	*	5-8	2-5	6-6	0-4-4	4	18	1	0	0	0	30
New Mexico	*	3-7	3-5	2-2	0-1-1	3	11	0	0	0	1	19
at Boise State	*	5-9	2-6	0-0	0-4-4	2	12	1	0	0	0	31
UNLV												
Colorado State												
at Nevada												_

MISCELLANEOUS STATS/SAN DIEGO STATE RECORD

2019-	20 Season		Career	
Category	Games	SDSU W/L	Games	SDSU W/L
Double-Figure Scoring	17	17-0	27	25-2
15-Point Games	4	4-0	7	6-1
Led SDSU in Scoring	2	2-0	4	3-1
Led SDSU in Rebounding	3	3-0	7	7-0
Led SDSU in Assists	0	0-0	2	0-2
Multiple Three-Pointers	17	17-0	38	31-7
One Turnover or Less	22	22-0	80	58-22

Consecutive Games	Current	Long
Consecutive Games Played	35	51
Without Fouling Out	29	29*
Scoring A Point	8	20
At Least One Three-Pointer	8	9
One Turnover or Less	11	36

<u>Trending</u>

- Has hit multiple threes 16 times this season, including the last eight games in a row, and at Boise State (2/16), reached double-digit scoring for the 17th time this year.
- Has 17 double figure scoring nights (in 26 games) after reaching that plateau 10 times in the previous two seasons (61 games).
- In the last seven games is 27-of-55 (49.1 percent) from the floor, 17-of-41 (41.5 percent) from the bonus distance and 9-of-9 from the line. He has averaged 11.4 pts. and 3.3 rebs. in 26.8 minutes per game.
- For the season, 56-of-86 buckets (65.1 percent) have come from beyond the arc.

SCHAKEL CAREER STATISTICS

Year	G-GS	MinAvg.	FG-FGA	Pct.	3P-3PA	Pct.	FT-FTA	Pct.	OR	DR	Reb	Avg.	PF-D	AT	TO	BS	ST	Pts	Avg.
17-18	33-0	455-13.8	33-100	.330	27-78	.346	13-19	.684	18	50	68	2.1	66-1	19	9	3	12	106	3.2
18-19	28-16	629-23.3	63-137	.460	44-102	.431	35-42	.833	19	81	100	3.7	82-5	29	14	4	22	205	7.6
19-20	26-26	681-26.2	86-186	.462	56-129	.434	35-38	.921	17	72	89	3.4	48-0	15	15	2	20	263	10.1
TOTAL	87-42	1787-20.5	182-427	.426	127-313	.406	85-101	.842	56	203	259	3.0	199-6	64	39	9	54	576	6.6

Points

Season 2 vs. Texas Southern (11/5/19)

Rebounds Season

Assists

Season 1 vs. New Mexico (2/11/20) 1 vs. Cal Poly (12/28/19)

Field Goals

Season 1 vs. Texas Southern (11/5/19)

Field Goals Attempted

Season 2 vs. San Diego Christian (12/18/19) 2 vs. Texas Southern (11/5/19)

Three-Point Field Goals

Season

 Three-Point FG Attempted

 Season
 1 vs. San Diego Christian (12/18/19)

Free Throws

Season 1 vs. Cal Poly (12/28/19)

Free Throws Attempted

Season 2 vs. Cal Poly (12/28/19)

Steals

Season 1 vs. Texas Southern (11/5/19)

Blocked Shots Season

... ..

Minutes Played Season 4 vs. San Diego Christian (12/18/19)



21 • JARED BARNETT

GUARD • 6-1 • 170 • FRESHMAN - HS PLAYA VISTA, CALIF. (WESTCHESTER HIGH)

Quick Hits

- As a senior averaged 13.0 points, 6.0 assists and 3.0 rebounds (according to MaxPreps).
- Guided his team to a 24-5 record and a birth in the Los Angeles City Section finals in 2018-19.
- Earned second-team All-Western League honors his final year at Westchester High School.
- Named to his school's Academic Honor Roll all four years.

Season Highlights Dished out one of

- Dished out one assist against UC San Diego in the team's exhibition game.
- In his collegiate debut, against Texas Southern, scored 2 pts and had a steal.
- Has appeared in three straight games (vs. SDC, Utah & Cal Poly) for first time in his career.
- Picks up his first career assist, free throw and free throw attempts vs. Cal Poly (12/28).
- Dished out the second assist of his career vs. New Mexico (2/16).

<u>Trending</u>

•

•

Has appeared in 4 of the last 10 games.

2019-20 GAME-BY-GAME STATISTICS

						_						
Opponent	GS	FG	3FG	FT	O-D-R	PF	TP	Α	TO	B	S	MP
Texas Southern		1-2	0-0	0-0	0-0-0	2	2	0	1	1	0	2
at Brigham Young	DNT											
Grand Canyon		0-0	0-0	0-0	0-0-0	0	0	0	0	0	0	1
at San Diego	DNP											
LIU		0-0	0-0	0-0	0-0-0	0	0	0	0	0	0	0+
Tennessee State	DNP											
vs. Creighton	DNT											
vs. Iowa	DNT											
at Colorado State	DNT											
San José State	DNP											
San Diego Christian		0-2	0-1	0-0	0-0-0	0	0	0	0	0	0	4
vs. Utah		0-1	0-0	0-0	0-0-0	2	0	0	0	0	0	2
Cal Poly		0-0	0-0	1-2	0-0-0	0	1	1	0	0	0	1
Fresno State	DNP											
at Utah State	DNT											
at Wyoming	DNT											
Boise State		0-0	0-0	0-0	0-0-0	0	0	0	0	0	0	2
at Fresno State	DNP											
Nevada		0-0	0-0	0-0	0-0-0	1	0	0	1	0	0	1
Wyoming		0-0	0-0	0-0	0-0-0	0	0	0	0	0	0	1
at UNLV	DNT											
at New Mexico	DNT											
Utah State	DNP											
at Air Force	DNT											
New Mexico		0-1	0-0	0-0	0-0-0	0	0	1	0	0	0	2
at Boise State	DNT											
UNLV												
Colorado State												
at Nevada												
							_	_		_		_

2019-	20 Season		Career	
Category	Games	SDSU W/L	Games	SDSU W/L
Double-Figure Scoring	0	0-0	0	0-0
15-Point Games	0	0-0	0	0-0
Led SDSU in Scoring	0	0-0	0	0-0
Led SDSU in Rebounding	0	0-0	0	0-0
Led SDSU in Assists	0	0-0	0	0-0
Multiple Three-Pointers	0	0-0	0	0-0
One Turnover or Less	9	9-0	9	9-0

Consecutive Games	Current	Long
Consecutive Games Played	-	3
Without Fouling Out	10	10*
Scoring A Point	-	1
At Least One Three-Pointer	-	
One Turnover or Less	10	10*

BARI	NETT C	AREER STA	TISTICS																
Year	G-GS	MinAvg.	FG-FGA	Pct.	3P-3PA	Pct.	FT-FTA	Pct.	OR	DR	Reb	Avg.	PF-D	AT	TO	BS	ST	Pts	Avg.
19-20	10-0	16-1.6	1-6	.167	0-1	.000	1-2	.500	0	0	0	0.0	5-0	2	2	0	1	3	0.3

_		
- D		
	UI	

Points	
Season	28 vs. Iowa (11/29/19) 30 vs. Colorado (2/15/18)*
Career	30 VS. COlorddo (2/15/16)

ILCBOOIN	X.J
Season	8 vs. New Mexico (2/11/20)
	8 at Air Force (2/8/20)
Career	9 vs. Montana State (11/11/16)

Assists

Season	10 vs. LIU (11/22/19)
Career	11 vs. Arizona (1/31/18)*

Field Goals

Season	9 at Boise State (2/16/20)
	9 vs. Iowa (11/29/19)
Career	11 vs. Colorado (2/15/18)*
	11 vs. Utah Valley (11/30/16)*

Field Goals Attempted

Season	17 at BYU	(11/9/19)
Career	21 vs. Sta	nford (1/11/18)*
	21 vs. Tex	as Southern (11/12/17)*

Three-Point Field Goals

4 at Boise State (2/16/20) Season Career 7 vs. Stanford (1/11/18)*

int EG Att

Season	10 vs. Utah State (2/1/20)
	10 vs. Iowa (11/29/19)
Career	15 vs. Stanford (1/11/18)*

Free Throws

Season	10 at Utah State (1/4/20)
Career	10 at Utah State (1/4/20)

Free Throws Attempted

Season	10 at Utah Štate (1/4/20)
Career	10 at Utah State (1/4/20)
	10 vs. Texas Southern (11/12/17)*

Steals

Season	5 vs. Cal Poly (12/28/19)
Career	5 vs. Cal Poly (12/28/19)

Blocked Shots

Season	1 vs. Utah State (2/1/20)
	1 vs. Utah (12/21/19)
	1 vs. Texas Southern (11/5/19)
Career	1 vs. Utah State (2/1/20)
	1 vs. Utah (12/21/19)
	1 vs. Texas Southern (11/5/19)
	1 vs. IUPUI (12/16/17)*
	1 at Idaho (12/6/17)*
	1 vs. San José State (11/27/16)*

Minutes Played

40 at Fresno State (1/14/20) Season Career 42 vs. Oregon (3/7/18)*

*-at Washington State



22 • MALACHI FLYNN

$GUARD \bullet 6-2 \bullet 185 \bullet JUNIOR - TR$ TACOMA, WASH. (BELLARMINE PREP/WASHINGTON STATE UNIVERSITY)

Rankings

- **MW** No. 1 Assists-to-Turnover Ratio (3.33:1); No. 1 Assists (5.12/g); No. 1 - Steals (1.88/g); No. 3 - Free Throw Percentage (83.2);
- No. 5 Scoring (16.7/g); No. 6 Field Goal Percentage (44.5);
- No. 7 Three-point Field Goals (2.23/g); No. 10 Minutes per Game (32.8/g)
- NCAA No. 5 Assists-to-Turnover Ratio (3.33:1); No. 46 Assists (133);
- No. 49 Assists per Game (5.1/g); No. 52 Total Steals (49); No. 56 - Steals per Game (1.88/a); No. 85 - Free Throw Percentage (83.2);
- No. 125 Total Points (433); No. 127 Points per Game (16.7);
- No. 145 Three-Point FG Made (58); No. 157 Three-Point FG per Game (2.23/g); No. 160 - Three-Point Field Goal Attempts (154); No. 177 - Total FG Attempts (321);
- No. 184 Total Field Goals Made (143); No. 199 Free Throws Made (89);
- No. 201 Field Goal Percentage (44.5)
- SDSU CAREER No. 5 Free Throw Percentage (83.2); No. 10 - Three-point FG Percentage (37.7)
- SDSU SINGLE SEASON No. 12 Free Throw Percentage (83.2); No. 15 Assists (133); No. 18 - Three-Point Field Goals (58); No. 21 - Points-Assists-Rebounds Average (25.92); No. 21 - Three-Point Field Goal Attempts (154);

Quick Hits

.

•

•

- Pronounced MAL-uh-k-eye
- Washington State transfer who sat out last season and starts 2019-20.
- Voted to the Pac-12 All-Freshmen Honorable Mention team in 2016-17.
- In his final season at WSU was 5th in steals, 5th in three-point field goals made, 6th in assist-to-turnover ratio, 7th in free throw percentage, 8th in assists, 11th in scoring, 13th in minutes played in the Pac-12..
- Named the state of Washington's high school player of the year for all classifications by the AP. as well as the AP's State 4A Player of the Year and to the AP's first team all-state.

Season Highlights

- Sporting News Midseason second-team All-American
- Bob Cousy Point Guard of the Year Award Finalist
- Air Force Reserve Basketball Hall of Fame Classic Most Valuable Player
- Continental Tire Las Vegas Invitational Tournament Most Valuable Player
- Lute Olson National Player of the Year Watch List •
 - Lute Olson Award Midseason Watch List
 - John R. Wooden Award Midseason Watch List
 - John R. Wooden Award Late Season Watch List
- Mountain West Conference Player of the Week (Nov. 25-Dec. 1)
- Had 10 assists with no turnovers vs. LIU (11/22), becoming the first Aztec in at least 22 years to drop 10 dimes in a game w/o a turnover.
- Had a run from 11:35 to play at USD (11/20) to 11:21 into the game vs. TSU (11/25) where he had 11 assists without a turnover (53:59 total time).
- Led the team w/a then season-high 21 points vs. Creighton (11/28). .
 - Scored a season-high 28 points vs. Iowa (11/29), all in the second half, to lead the Aztecs to the Las Vegas Invitational championship & was named the tournament MVP.
 - In the three games from vs. Iowa to at CSU, averaged 24.0 pts (23-of-42 FG 55%).
- Hit the game winning three-pointer with 0.9 second to play against San Jose State (12/8). .
- Led team with 16 pts & 8 assists in Utah win (12/21) & earned Basketball Hall of Fame Classic MVP honors. .
 - Set a career-high with five steals vs. Cal Poly (12/28).
- . Led the team with 22 pts at Utah State (1/4), where he attempted and made 10 free throws, both career-highs.

Trending

- In his last seven games, is averaging 17.1 pts, (40-of-89 FG 44.9%) including 16-of-50 3pt FG (32.0%) & 24-of-28 FT (85.7%), 5.7 rebs., 5.3 assists & 2.6 steals.
- A starter in 87-of-88 college games in which he as appeared.
 - Has scored in double figures in 25-of-26 games this season. .

<u>FLY N</u>	<u>n car</u>	EER STAT	ISTICS														*	- Washington	ı State
Year	G-GS	MinAvg.	FG-FGA	Pct.	3P-3PA	Pct.	FT-FTA	Pct.	OR	DR	Reb	Avg.	PF-D	AT	TO	BS	ST	Pts	Avg.
16-17*	31-31	1,027-33.1	104-263	.395	58-150	.387	36-49	.735	8	83	91	2.9	59-0	91	65	1	21	302	9.7
17-18*	31-30	1,035-33.4	162-392	.413	77-228	.338	88-104	.846	22	84	106	3.4	56-0	132	66	2	49	489	15.8
18-19	Redshirt																		
19-20	26-26	850-32.7	143-321	.445	58-154	.377	89-107	.832	16	92	108	4.2	43-0	133	40	3	49	433	16.7
TOTAL	88-87	2912-33.1	409-976	.419	193-532	.363	213-260	.819	46	259	305	3.5	158-0	356	171	6	119	1224	13.9

2019-20 GAME-BY-GAME STATISTICS

					-	-	-					
Opponent	GS	FG	3FG	FT	O-D-R	PF	TP	A	TO	B	S	MP
Texas Southern	*	6-11	2-4	1-3	0-5-5	0	15	5	0	1	1	25
at Brigham Young	*	6-17	2-5	3-4	0-1-1	4	17	5	3	0	3	38
Grand Canyon	*	5-9	3-5	1-3	0-0-0	3	14	9	0	0	1	23
at San Diego	*	4-11	0-2	2-4	1-2-3	1	10	2	1	0	1	32
LIU	*	4-12	3-9	2-4	2-2-4	3	13	10	0	0	0	31
Tennessee State	*	4-13	3-6	0-0	0-1-1	2	11	4	4	0	2	32
vs. Creighton	*	7-11	3-6	4-4	0-2-2	2	21	3	2	0	2	29
vs. Iowa	*	8-16	3-10	9-9	1-4-5	4	28	4	1	0	3	29
at Colorado State	*	8-15	3-6	4-5	0-6-6	2	23	7	2	0	0	35
San José State	*	3-13	2-4	1-2	2-3-5	0	9	1	2	0	1	35
San Diego Christian	*	3-7	2-3	2-2	1-1-2	1	10	6	2	0	2	20
vs. Utah	*	5-10	2-4	4-5	0-3-3	0	16	8	0	1	2	35
Cal Poly	*	4-12	3-8	3-4	1-4-5	1	14	7	3	0	5	35
Fresno State	*	6-13	1-2	3-3	1-4-5	0	16	1	1	0	0	33
at Utah State	*	5-9	2-5	10-10	0-5-5	3	22	4	2	0	1	31
at Wyoming	*	7-15	2-7	3-3	0-3-3	0	19	4	1	0	3	33
Boise State	*	7-11	3-5	2-2	1-2-3	2	19	6	2	0	2	33
at Fresno State	*	7-14	1-6	7-7	1-4-5	3	22	2	3	0	1	40
Nevada	*	4-13	2-7	4-5	0-5-5	3	14	7	3	0	1	35
Wyoming	*	6-11	2-4	4-4	1-4-5	1	18	5	1	4	0	35
at UNLV	*	6-14	2-8	7-8	0-3-3	1	21	3	0	2	0	38
at New Mexico	*	4-6	1-2	3-3	0-4-4	2	12	6	0	0	1	26
Utah State	*	5-13	3-10	2-3	0-6-6	0	15	7	1	3	1	37
at Air Force	*	5-14	2-8	5-6	0-8-8	2	17	7	2	1	0	36
New Mexico	*	5-15	2-9	3-4	3-5-8	1	15	3	2	0	4	37
at Boise State	*	9-16	4-9	0-0	1-5-6	1	22	6	2	0	3	37
UNLV												
Colorado State												
at Nevada												

MISCELLANEOUS STATS/WSU & SDSU RECORD

2019-	20 Season		Career	
Category	Games	SDSU W/L	Games WS	J & SDSU W/L
Double-Figure Scoring	25	25-0	63	45-18
Double-Figure Assists	1	1-0	2	1-1
Double-Doubles	1	1-0	2	1-1
Led team in Scoring	16	16-0	30	22-8
Led team in Rebounding	2	2-0	5	4-1
Led team in Assists	17	17-0	49	32-17
15+ Point Games	17	17-0	39	27-12
5+ Assist Games	14	14-0	32	24-8

Consecutive Games	Current	Long
Double Figure Scoring	16	16*
Vith At Least One Assist	32	32*
Played 30 or More Minutes	4	10
onsecutive Starts	36	51

Points	
Season	14 vs. Utah (12/21/19)
	14 vs. Grand Canyon (11/13/1
Career	16 vs. New Mexico (1/15/19)

Rebounds

Season	12 vs. San Jose State (12-8-19)
Career	12 vs. San Jose State (12-8-19)

/13/19)

Assists

1 vs. San Jose State (12-8-19) Season 1 at Colorado State (12/4/19) 1 vs. LIU (11/22/19) 1 at BYU (11/9/19) 4 vs. San José State (3/2/19) Career

Field Goals

Season	7 vs. Grand Canyon (11/13/19)
Career	7 vs. Grand Canyon (11/13/19)
	7 vs. New Mexico (1/15/19)

Field Goals Attempted

9 at San Diego (11/20/19) Season Career 9 at San Diego (11/20/19) 9 vs. Nevada (3/15/19)

Three-Point Field Goals

Season Career

Three-Point FG Attempted

Season Career

Free Throws

Season	4 vs. San Jose State (12-8-19)
Career	5 vs. Texas Southern (11/14/18)

Free Throws Attempted

5 vs. San Jose State (12-8-19) Season 6 vs. Texas Southern (11/14/18) Career

Ston

JICUIJ	
Season	2 vs. San Diego Christian (12/18/19)
	2 vs. San Jose State (12/8/19)
	2 vs. Iowa (11/29/19)
	2 vs. Creighton (11/28/19)
Career	2 vs. San Diego Christian (12/18/19)
	2 vs. San Jose State (12/8/19)
	2 vs. Iowa (11/29/19)
	2 vs. Creighton (11/28/19)

Blocked Shots

Season	4 vs. San Jose State (12-8-19)
Career	4 vs. San Jose State (12-8-19)

Minutes Played

Season	26 vs. San Jose State (12-8-19)
	26 at Colorado State (12/4/19)
Career	32 vs. Utah State (2/9/19)



NATHAN MENSAH

FORWARD \bullet 6-10 \bullet 225 \bullet SOPHOMORE - 1L LABADI, ACCRA, GHANA (FINDLEY PREP (NEV.))

SDSU CAREER - No. 16 - Blocked Shots (61)

Quick Hits

Rankings

•

.

.

- Pronounced MEN-sa .
- No relation to teammate Joel Mensah
 - MW Ranking in 2018-19: 5th in blocks, 10th in offensive rebounds, 16th in rebounds.
 - Appeared in all 34 games, earning starts in the final 20 in 2018-19.
- Averaged 5.6 points and 5.5 rebounds in 18.9 minutes per game in 2018-19.
- Led the team with 39 blocks, had 20 assists and nine steals in 2018-19.
- 187 total rebounds and 39 blocks rank eighth and fourth, respectively, in SDSU's Division I freshman history.
- Shot a team-high .541 (72-of-133) from the floor; the only player to shoot over .500 with a . minimum of 100 shot attempts last season.

Season Highlights

- Scored 10 points (5-of-8 FG), grabbed a game-high seven rebounds and had two blocks against UC San Diego in the team's exhibition game.
- Equaled a career-high w/11 boards, which led the team, against Texas Southern (11/5).
- Grabbed career-high equaling 11 boards, the second game in a row, at BYU (11/9).
- Led the team with 14 points on 7-of-8 shooting including a career-high 6 dunks vs. Grand Canvon (11/13).
- At San Diego (11/20), reached double figures in scoring for the second game in a row and the second time in his 38 game career.
- Recorded a season and career-best two steals vs. Creighton (11/28).
- Equaled his season and career-highs in steals (2) & blocks (3) in the championship victory over lowa (11/29) in the Las Vegas Invitational.
- Had his first double double, third of his career, with 12 pts./12 rebs vs. San Jose State (12/8). .
- 12 rebounds vs. San Jose State are a career-high. It's the third time this season he has reached double figure rebounding and seventh of his career.
- Equaled a career-best with two steals vs. San Diego Christian (12/18).
- Equaled his season-high with 14 points vs. Utah (12/21) .

Trending

- In a four game stretch (CSU-to-Utah) had 39 pts (9.8 pp) on 15-of-21 shooting (71.4 percent) and 29 boards (7.3 rpg) w/ 8 blocks and 5 steals. .
- Has missed the past 13 games due to injury.

						_						
Opponent	GS	FG	3FG	FT	O-D-R	PF	TP	A	TO	B	S	MP
Texas Southern	*	2-5	0-0	1-4	3-8-11	3	5	0	3	1	0	17
at Brigham Young	*	3-4	0-0	1-4	5-6-11	1	7	1	1	0	0	23
Grand Canyon	*	7-8	0-0	0-0	1-8-9	3	14	0	0	1	0	21
at San Diego	*	5-9	0-0	0-0	0-5-5	3	10	0	1	2	0	23
LIU	*	0-4	0-0	0-0	1-6-7	4	0	1	1	1	1	17
Tennessee State	*	2-5	0-0	2-2	3-2-5	0	6	0	0	2	0	20
vs. Creighton	*	1-2	0-0	1-2	1-5-6	3	3	0	1	2	2	18
vs. Iowa	*	0-0	0-0	2-2	0-2-2	3	2	0	1	3	2	17
at Colorado State	*	2-2	0-0	2-2	2-5-7	3	6	1	0	1	0	26
San José State	*	4-8	0-0	4-5	7-5-12	2	12	1	1	4	2	26
San Diego Christian	*	3-3	0-0	1-2	1-4-5	0	7	0	2	2	2	18
vs. Utah	*	6-8	0-0	2-2	3-2-5	3	14	0	2	1	1	24
Cal Poly	*	2-2	0-0	0-0	0-4-4	2	4	0	1	2	0	14
Fresno State	INJ											
at Utah State	INJ											
at Wyoming	INJ											
Boise State	INJ											
at Fresno State	INJ											
Nevada	INJ											
Wyoming	INJ											
at UNLV	INJ											
at New Mexico	INJ											
Utah State	INJ											
at Air Force	INJ											
New Mexico	INJ											
at Boise State	INJ											
UNLV												
Colorado State												
at Nevada												

MISCELLANEOUS STATS/SAN DIEGO STATE RECORD

2019-	20 Season		Career	
Category	Games	SDSU W/L	Games	SDSU W/L
Double-Figure Scoring	4	4-0	10	9-1
15-Point Games	0	0-0	1	1-0
Double-Doubles	1	1-0	3	3-0
10-Rebounding Games	3	3-0	7	7-0
Led SDSU in Scoring	1	1-0	1	1-0
Led SDSU in Rebounding	6	6-0	14	11-3
Led SDSU in Assists	0	0-0	0	0-0
One Turnover or Less	10	10-0	37	29-12

Consecutive Games	Current	Long
Double-Figure Scoring	-	2
Double-Figure Rebounding	-	2
Consecutive Games Played	-	47
Without Fouling Out	17	17*
Scoring A Point	8	17
One Turnover or Less	1	15

N. MENSAH CAREER STATISTICS

Year	G-GS	MinAvg.	FG-FGA	Pct.	3P-3PA	Pct.	FT-FTA	Pct.	OR	DR	Reb	Avg.	PF-D	AT	TO	BS	ST	Pts	Avg.
18-19	34-20	642-18.9	72-133	.541	0-0	.000	46-65	.708	80	107	187	5.5	94-4	20	22	39	9	190	5.6
19-20	13-13	263-20.2	37-60	.617	0-0	.000	16-25	.640	27	62	89	6.8	30-0	4	14	22	10	90	6.9
TOTAL	47-33	906-19.3	109-193	.565	0-0	.000	62-90	.689	107	169	276	5.9	124-4	24	36	61	19	280	6.0

Points		
Season	8 vs.	

JEUSOII	0 vs. 1165110 Jule (1/ 1/ 20)
Career	8 vs. Fresno State (1/1/20)

no Stato (1/1/20)

Rebounds

4 vs. Grand Canyon (11/13/19) Season Career 4 vs. Grand Canyon (11/13/19)

Assists

1 vs. Utah State (2/1/20) Season 1 vs. Utah State (2/1/20) Career

Field Goals

4 vs. Fresno State (1/1/20) Season 4 vs. Fresno State (1/1/20) Career

Field Goals Attempted

6 vs. Cal Poly (12/28/19) Season Career 6 vs. Cal Poly (12/28/19)

Three-Point Field Goals

Season Career

Three-Point FG Attempted

Season Career

Free Throws

1 vs. San Jose State (12/8/19) Season Career 2 at Boise State (1/5/19) 2 vs. Arkansas-Pine Bluff (11/6/18)

Free Throws Attempted

Season	2 vs. San Jose State (12/8/19)
Career	3 vs. CS Dominguez Hills (12/12/18)

Steals

Season	2 vs. Fresno State (1/1/20)
Career	2 vs. Fresno State (1/1/20)

Blocked Shots

Season	2 vs. Fresno State (1/1/20)
Career	2 vs. Fresno State (1/1/20)

Minutes Played

Season	17 vs. Texas Southern (11/5/19)
Career	10 vs. San José State (3/2/19)
	10 vs. CS Dominguez Hills (12/12/18)



35 JOEL MENSAH

FORWARD \bullet 6-10 \bullet 215 \bullet SOPHOMORE - 1L KORLE GONNO, ACCRA, GHANA (JSIERRA CATHOLIC HIGH (CALIF.))

Rankings ٠

MW - No. 15 - Blocked Shots (0.57/g)

Quick Hits

- Pronounced MEN-sa. •
- Not related to teammate Nathan Mensah. . •
- Appeared in 15 games, all off the bench, in 2018-19. •
- Rated a four-star player and No. 29 among all centers by ESPN at the time of his signing.

Season Highlights

- Scored 11 points (5-of-6 FG) and grabbed five rebounds against UC San Diego in the team's exhibition game.
- Scored 4 pts, had 3 rebs, both equaling a career-high against Texas Southern (11/5). •
- Equaled a season & career-high w/ 4 pts & 4 rebounds in seven mins. vs. Grand Canyon (11/13).
- Recorded a career-high 6 pts on 3-of-5 shooting, also then career-bests vs. LIU (11/22). .
- Matched career-best w./ 6 pts on 3-of-6 shooting, also career-bests vs. Cal Poly (12/28) •
- Set career-highs in points (8), field goals (4), steals (2) & blocks (2) vs. Fresno State (1/1). •

Trending

Averaging 4.8 minutes with 3 blocks, 2 steals and dished out the fist assist of his career in his • last 7 appearances.

2019-20 GAME-BY-GAME STATISTICS

Opponent	GS	FG	3FG	FT	O-D-R	PF	TP	A	TO	B	s	MP
Texas Southern		2-3	0-0	0-0	1-2-3	2	4	0	2	0	1	17
at Brigham Young	DNP											
Grand Canyon		2-3	0-0	0-0	1-3-4	0	4	0	1	0	0	7
at San Diego		1-2	0-0	0-1	0-1-1	0	2	0	0	0	0	3
LIU		3-5	0-0	0-0	0-2-0	0	6	0	0	0	0	5
Tennessee State		1-1	0-0	0-0	0-0-0	1	2	0	0	1	1	6
vs. Creighton		1-1	0-0	0-0	0-0-0	0	2	0	0	1	0	7
vs. Iowa		0-0	0-0	0-0	0-0-0	0	0	0	0	0	0	5
at Colorado State		0-1	0-0	0-0	0-0-0	1	0	0	0	0	0	5
San José State		0-1	0-0	1-2	0-1-1	2	1	0	0	0	0	5
San Diego Christian	INJ											
vs. Utah		2-4	0-0	0-0	0-0-0	1	4	0	0	1	0	7
Cal Poly		3-6	0-0	0-0	0-3-3	4	6	0	0	0	1	13
Fresno State		4-4	0-0	0-0	0-2-2	0	8	0	1	2	2	16
at Utah State		0-0	0-0	0-0	0-0-0	0	0	0	0	0	0	2
at Wyoming	INJ											
Boise State		0-0	0-0	0-0	0-0-0	0	0	0	0	0	0	2
at Fresno State	DNP											
Nevada		0-0	0-0	0-0	0-0-0	2	0	0	0	1	0	3
Wyoming		0-0	0-0	0-0	0-1-1	0	0	0	0	0	1	2
at UNLV		0-0	0-0	0-0	0-1-1	0	0	0	0	0	1	3
at New Mexico		0-0	0-0	0-0	0-0-0	1	0	0	2	1	0	12
Utah State		0-0	0-0	0-0	0-2-2	3	0	1	0	0	0	7
at Air Force		0-0	0-0	0-0	0-1-1	1	0	0	0	0	0	4
New Mexico		0-0	0-0	0-0	0-0-0	3	0	0	1	1	0	3
at Boise State	DNP											
UNLV												
Colorado State												
at Nevada												

MISCELLANEOUS STATS/SAN DIEGO STATE RECORD

2019-	20 Season		Career	
Category	Games	SDSU W/L	Games	SDSU W/L
Double-Figure Scoring	0	0-0	0	0-0
•				
Led SDSU in Scoring	0	0-0	0	0-0
Led SDSU in Rebounding	0	0-0	0	0-0
Led SDSU in Assists	0	0-0	0	0-0
Multiple Three-Pointers	0	0-0	0	0-0
One Turnover or Less	19	19-0	34	28-6
Consecutive Games	Current	Long		

Current	Long
7	8
-	5
3	16
	7

I MENSAH CAREER STATISTICS

<u>J. MI</u>	.ITJAH	CANLEN J	IAIIJIN																
Year	G-GS	MinAvg.	FG-FGA	Pct.	3P-3PA	Pct.	FT-FTA	Pct.	OR	DR	Reb	Avg.	PF-D	AT	TO	BS	ST	Pts	Avg.
18-19	15-0	81-5.4	5-28	.179	0-0	.000	7-11	.636	4	11	15	1.0	12-0	0	0	2	1	17	1.1
19-20	21-0	136-6.5	19-31	.613	0-0	.000	1-3	.333	2	19	21	1.0	24-0	1	7	12	4	39	1.9
TOTAL	36-0	217-6.0	24-59	.407	0-0	.000	8-14	.571	6	30	36	1.0	36-0	1	7	14	5	56	1.6





GAME 1 San Diego State 77 **Texas Southern 42**

Nov. 5, 2019 | San Diego, Calif. Viejas Arena | Att.: 10,093

SAN DIEGO -- The first 20 minutes of San Diego State's season was a thing of beauty. Jordan Schakel and newcomer Malachi Flynn scored 15 points apiece and Nathan Mensah had 11 rebounds for San Diego State, which ran past Texas Southern 77-42 Tuesday night.

San Diego State led the entire game and was up 40-10 with just less than four minutes to play in the first half. It was 48-13 at halftime, after SDSU made nine 3-pointers and outrebounded Texas Southern 30-16.

SDSU didn't keep up the intensity in the second half.

"Then the second half was just tough to get through," Dutcher said. "We had 10 assists at half then we only had two assists in the second half. I think the thing that would have made it easier is if we'd made some free throws. Games like this, you make your free throws the lead stays what it is, but we missed so many free throws."

Overall, though, Dutcher was pleased.

This is a good team, a good group of guys that appears to be able to defend at a pretty high level. Our defense has been pretty solid and at the end of the day that's how we're going to win, with our defense and our rebounding."

The Tigers of the SWAC didn't crack 20 points until Yahuza Rasas made a layup with 11 minutes to go to make it 57-21.

Texas Southern coach Johnny Jones was ejected after being called for his second

technical of the game, with 7:14 to go. The Aztecs won the opening tipoff and Schakel drained the first of his four 3-pointers in the first half to get the rout started. The junior guard made another shot from behind the arc two minutes later. Flynn's first points with the Aztecs came on a corner 3 for a 15-6 lead. Freshman Keshad Johnson's first points also came on a 3 to give the Aztecs their 40-10 lead. "It felt pretty good," Schakel said of the hot start. "I was glad that it happened in the

first couple minutes to get us off to a good start. I think we played well in the first half. It's always devastating when you're able to make 3s at a high clip like that. We have a lot of good shooters on this team and when we move the ball like that it's bound to happen."

Johnson added 10 rebounds for SDSU, which outrebounded the Tigers 62-41. Tyrik Armstrong led the Tigers with 10 points.



GAME 2 San Diego State 76 **Brigham Young 71**

Nov. 9, 2019 | Provo, Utah Marriott Center | Att.: 12,567

PROVO, Utah -- Jordan Schakel and KJ Feagin each drained a 3-pointer late to help San Diego State get past BYU 76-71 on Saturday.

Schakel hit 5-of-7 from deep and finished with 19 points and Malachi Flynn added 17 points while dishing out five assists for SDSU (2-0) which halted a six-game losing streak in Provo. Feagin finished with 12 points. Nathan Mensah had seven points to go with 11 rebounds

SDSU was up 36-29 at the break.

The Cougars started fast in the second half to go ahead 42-40 after Jake Toolson nailed a 3-pointer with 16:00 remaining. BYU pushed its advantage to 54-46 after a Toolson jumper with 12:48 remaining. The Cougars were still out front 65-60 with 4:18 left before the Aztecs rallied

Schakel and Aguek Arop hit back-to-back treys to tie it at 65-65 before Matt Mitchell made two free throws and Feagin drained his second 3-pointer to take the lead for good. Toolson had 18 points to lead BYU (1-1) with TJ Haws adding 13 and Alex Barcello chipping in 11.



Grand Canyon FG 3FG

Grand Canvon 61 Nov. 13, 2019 | San Diego, Calif. Viejas Arena | Att.: 10,440

GAME 3

San Diego State 86

SAN DIEGO -- First a win at BYU and then finally, a win against pesky Grand Canyon.

It's been a big five-day stretch for San Diego State, which dominated inside and outside against Grand Canyon to win 86-61 Tuesday night. Malachi Flynn and Nathan Mensah each scored 14 points.

KJ Feagin added 13 points for SDSU (3-0), which was coming off a big 76-71 win at former conference rival BYU on Saturday.

Grand Canyon (0-3) had won its previous two games against the Aztecs in San Diego, plus the most recent game in the series, a 76-72 victory in Phoenix on Dec. 7, 2016.

"Coach Dutch (Brian Dutcher) was really on edge coming into this game," Feagin said. "I knew he wanted this win. Coach Dave (Velasquez) talked about how we'd never beat them before and being a part of the team that got the win at BYU, now let's turn around and get Grand Canyon, so I'm happy that we accomplished both missions.

Dutcher said the win was "very satisfying. We knew that we'd lost, since we've been here, Coach (Steve) Fisher and I, twice to Grand Canyon, both important, critical games. At the time it doesn't seem that way but when the season finishes up you have that loss on your record and we knew it hurt us. We wanted to come out and play at a high level because we knew they were a very good opponent."

Dutcher succeeded Fisher as head coach after the 2016-17 season. Leading 15-14, SDSU got hot from inside and outside and raced to a 30-18 lead. Matt

Mitchell hit a 3-pointer and a fall-away jumper during the big run. The Aztecs twice hit consecutive 3-pointers in the first half. Feagin and Mitchell did it early on and then Adam Seiko and Keshad Johnson did it to give SDSU a 36-22 lead with six minutes before halftime

GCU went scoreless for the final five minutes of the first half as SDSU jumped to a 40-24 lead

"Offensively when you have 35 baskets and 25 assists, you're playing the game the right way," Dutcher said. "Overall, offensively we shared the ball as well as we have all year. We ended up outrebounding them for the game, which pleased me." Flynn had nine assists and Feagin had seven.

Texas Souther	n FG	3FG	FT	R	F	TP	A	TO	S	B	MP
Ewing *	2-10	0-0	2-2	8	1	5	0	2	0	0	33
Walker II *	0-6	0-1	0-0	6	2	0	1	3	0	1	22
Armstrong *	5-11	0-2	0-0	2	3	10	2	3	1	0	26
Andrews *	0-1	0-1	0-0	0	1	0	0	0	0	1	16
Brigham *	1-8	0-1	2-2	8	1	4	1	5	1	1	27
Rasas	2-6	0-0	0-0	5	3	4	0	0	0	0	20
Jones	1-8	1-6	0-0	0	0	3	0	0	1	0	19
Hopkins	1-3	1-1	2-4	4	5	5	0	0	0	0	8
Etienne	1-6	1-4	2-2	2	2	5	2	2	0	0	17
Redus	0-0	0-0	2-4	1	1	2	0	2	0	0	7
McClelland	1-3	1-3	0-0	0	1	3	0	0	0	0	2
Lumpkin	0-0	0-0	0-0	0	0	0	0	0	0	0	2
Team				5				3			
Totals	14-62	4-19	10-14	41	22	42	6	20	3	3	200
<u>San Diego Sta</u>		3FG	FT	R	F	TP	A	TO	s	B	MP
Wetzell *	3-7	0-1	2-2	9	3	8	2	1	2	1	22
Wetzell * Mensah, N. *	3-7 2-5	0-1 0-0	2-2 1-4	9 11	3	8 5	2 0	1 3	2 0	1	22 17
Wetzell * Mensah, N. * Feagin *	3-7 2-5 2-7	0-1 0-0 1-3	2-2 1-4 0-2	9 11 0	3 3 1	8 5 5	2 0 0	1 3 2	2 0 0	1 1 0	22 17 24
Wetzell * Mensah, N. * Feagin * Schakel *	3-7 2-5 2-7 5-7	0-1 0-0 1-3 4-5	2-2 1-4 0-2 1-2	9 11 0 4	3 3 1 0	8 5 5 15	2 0 0 2	1 3 2 0	2 0 0 1	1	22 17 24 23
Wetzell * Mensah, N. * Feagin * Schakel * Flynn *	3-7 2-5 2-7 5-7 6-11	0-1 0-0 1-3 4-5 2-4	2-2 1-4 0-2 1-2 1-3	9 11 0 4 5	3 3 1 0 0	8 5 15 15	2 0 0 2 5	1 3 2 0 0	2 0 0 1 1	1 1 0 0 1	22 17 24 23 25
Wetzell * Mensah, N. * Feagin * Schakel * Flynn * Pulliam	3-7 2-5 2-7 5-7 6-11 0-4	0-1 0-0 1-3 4-5 2-4 0-0	2-2 1-4 0-2 1-2 1-3 0-0	9 11 0 4 5 3	3 3 1 0 0 2	8 5 15 15 0	2 0 0 2 5 0	1 3 2 0 0 1	2 0 1 1 0	1 1 0 0 1 0	22 17 24 23 25 17
Wetzell * Mensah, N. * Feagin * Schakel * Flynn * Pulliam Mitchell	3-7 2-5 2-7 5-7 6-11 0-4 1-7	0-1 0-0 1-3 4-5 2-4 0-0 1-2	2-2 1-4 0-2 1-2 1-3 0-0 6-7	9 11 0 4 5 3 6	3 3 1 0 0 2 3	8 5 15 15 0 9	2 0 2 5 0 1	1 3 2 0 0 1 1	2 0 1 1 0 0	1 1 0 0 1 0 0	22 17 24 23 25 17 17
Wetzell * Mensah, N. * Feagin * Schakel * Flynn * Pulliam Mitchell Johnson	3-7 2-5 2-7 5-7 6-11 0-4 1-7 3-12	0-1 0-0 1-3 4-5 2-4 0-0 1-2 1-7	2-2 1-4 0-2 1-2 1-3 0-0 6-7 0-2	9 11 0 4 5 3 6 10	3 3 1 0 0 2 3 2	8 5 15 15 0 9 7	2 0 2 5 0 1 0	1 3 2 0 0 1 1 3	2 0 1 1 0 0 3	1 1 0 0 1 0 0 1	22 17 24 23 25 17 17 15
Wetzell * Mensah, N. * Feagin * Schakel * Flynn * Pulliam Mitchell	3-7 2-5 2-7 5-7 6-11 0-4 1-7 3-12 2-3	0-1 0-0 1-3 4-5 2-4 0-0 1-2 1-7 0-0	2-2 1-4 0-2 1-2 1-3 0-0 6-7 0-2 0-0	9 11 0 4 5 3 6 10 3	3 3 1 0 2 3 2 2	8 5 15 15 0 9 7 4	2 0 2 5 0 1 0	1 3 2 0 1 1 3 2	2 0 1 1 0 3 0	1 1 0 1 0 1 0 1 1	22 17 24 23 25 17 17 15 17
Wetzell * Mensah, N. * Feagin * Schakel * Flynn * Pulliam Mitchell Johnson Mensah, J. Arop	3-7 2-5 2-7 5-7 6-11 0-4 1-7 3-12 2-3 2-5	0-1 0-0 1-3 4-5 2-4 0-0 1-2 1-7 0-0 0-1	2-2 1-4 0-2 1-2 1-3 0-0 6-7 0-2 0-0 1-2	9 11 0 4 5 3 6 10 3 3	3 3 1 0 2 3 2 2 0	8 5 15 15 0 9 7 4 5	2 0 2 5 0 1 0 0 0	1 3 2 0 1 1 3 2 0	2 0 1 1 0 3 0 0	1 1 0 1 0 1 0 1 1 0	22 17 24 23 25 17 17 15 17 7
Wetzell * Mensah, N. * Feagin * Schakel * Flynn * Pulliam Mitchell Johnson Mensah, J. Arop Seiko	3-7 2-5 2-7 5-7 6-11 0-4 1-7 3-12 2-3 2-5 1-2	0-1 0-0 1-3 4-5 2-4 0-0 1-2 1-7 0-0 0-1 0-1	2-2 1-4 0-2 1-2 1-3 0-0 6-7 0-2 0-0 1-2 0-0	9 11 0 4 5 3 6 10 3 3 0	3 3 1 0 2 3 2 2 0 1	8 5 15 15 0 9 7 4 5 2	2 0 2 5 0 1 0 0 0 1	1 3 2 0 1 1 3 2 0 0	2 0 1 1 0 0 3 0 0 2	1 0 0 1 0 1 1 0 0 0	22 17 24 23 25 17 17 15 17 7 10
Wetzell * Mensah, N. * Feagin * Schakel * Flynn * Pulliam Mitchell Johnson Mensah, J. Arop	3-7 2-5 2-7 5-7 6-11 0-4 1-7 3-12 2-3 2-5 1-2 0-0	0-1 0-0 1-3 4-5 2-4 0-0 1-2 1-7 0-0 0-1 0-1 0-1 0-0	2-2 1-4 0-2 1-2 1-3 0-0 6-7 0-2 0-0 1-2 0-0 0-2	9 11 0 4 5 3 6 10 3 3 0 0	3 3 1 0 2 3 2 2 0 1 0	8 5 15 15 9 7 4 5 2 0	2 0 2 5 0 1 0 0 0 1 1	1 3 2 0 1 1 3 2 0 0 0	2 0 1 1 0 3 0 0 2 0	1 0 0 1 0 1 1 0 0 0 0	22 17 24 23 25 17 17 15 17 7 10 3
Wetzell * Mensah, N. * Feagin * Schakel * Flynn * Pulliam Mitchell Johnson Mensah, J. Arop Seiko	3-7 2-5 2-7 5-7 6-11 0-4 1-7 3-12 2-3 2-5 1-2	0-1 0-0 1-3 4-5 2-4 0-0 1-2 1-7 0-0 0-1 0-1	2-2 1-4 0-2 1-2 1-3 0-0 6-7 0-2 0-0 1-2 0-0	9 11 0 4 5 3 6 10 3 3 0	3 3 1 0 2 3 2 2 0 1	8 5 15 15 0 9 7 4 5 2	2 0 2 5 0 1 0 0 0 1	1 3 2 0 1 1 3 2 0 0	2 0 1 1 0 0 3 0 0 2	1 0 0 1 0 1 1 0 0 0	22 17 24 23 25 17 17 15 17 7 10

Halftime: San Diego State 48 Texas Southern 13 FG%: San Diego State 38 9 Texas Southern 22.6. 3FG%: San Diego State 37.5, Texas Southern 21.1. FT%: San Diego State 46.2, Texas Southern 71.4. Officials: Mike Scyphers, James Ford, Crystal Hogan. Technicals: Tyrik Armstrong (2), Head Coach (2), Bench (Texas Southern); Trey Pulliam (SDSU).

28-27 9-24 12-26 62 19 77 12 14 10 5 200

Totals

San Diego Sta	te FG	3FG	FT	R	F	TP	Α	TO	S	B	MP
Wetzell *	1-5	0-1	0-0	6	2	2	2	2	0	1	23
Mensah, N. *	3-4	0-0	1-4	11	1	7	1	1	0	0	23
Feagin *	3-8	2-4	4-4	5	1	12	1	0	0	0	33
Schakel *	7-9	5-7	0-0	5	2	19	0	3	0	0	26
Flynn *	6-17	2-5	3-4	1	4	17	5	3	3	0	38
Arop	4-9	0-1	0-0	2	1	8	0	0	1	0	16
Mitchell	2-6	0-2	5-6	6	2	9	2	4	0	0	23
Pulliam	1-3	0-0	0-0	2	1	2	1	1	1	0	14
Johnson	0-0	0-0	0-0	0	1	0	0	0	0	0	5
Team				5							
Table .	27-61	9-20	13-18	43	15	76	12	14	5	1	200
Totals	27-01	/ 20									
iorais <u>Brigham Youn</u>		3FG	FT	R	F	ТР	A	TO	s	B	MP
					F				S	B 0	<u>MP</u> 27
<u>Brigham Youn</u>	j FG	3FG	FT	R		TP	A	то			
Brigham Youn Nixon *	g FG 3-6	3FG 1-2	FT 0-0	R	5	TP 7	A 2	TO 1	0	0	27
Brigham Youn Nixon * Lee *	g FG 3-6 1-5	3FG 1-2 0-1	FT 0-0 3-3	R 5	5	TP 7 5	A 2 0	TO 1 0	0 0	0 0	27 18
Brigham Youn Nixon * Lee * Barcello *	g FG 3-6 1-5 4-7	3FG 1-2 0-1 1-2	FT 0-0 3-3 2-4	R 5 1 2	5 1 0	TP 7 5 11	A 2 0 0	TO 1 0 2	0 0 3	0 0 0	27 18 28
<mark>Brigham Youn</mark> Nixon * Lee * Barcello * Toolson *	g FG 3-6 1-5 4-7 7-13	3FG 1-2 0-1 1-2 2-5	FT 0-0 3-3 2-4 2-2	R 5 1 2 4	5 1 0 2	TP 7 5 11 18	A 2 0 0 4	TO 1 0 2 1	0 0 3 2	0 0 0 0	27 18 28 32
Brigham Youn Nixon * Lee * Barcello * Toolson * Haws *	g FG 3-6 1-5 4-7 7-13 5-14	3FG 1-2 0-1 1-2 2-5 1-5	FT 0-0 3-3 2-4 2-2 2-3	R 5 1 2 4 4	5 1 0 2 3	TP 7 5 11 18 13	A 2 0 0 4 6	TO 1 0 2 1 2	0 0 3 2 2	0 0 0 0 1	27 18 28 32 32
Brigham Youn Nixon * Lee * Barcello * Toolson * Haws * Seljaas	g FG 3-6 1-5 4-7 7-13 5-14 3-4	3FG 1-2 0-1 1-2 2-5 1-5 2-3	FT 0-0 3-3 2-4 2-2 2-3 0-0	R 5 1 2 4 4 3	5 1 0 2 3 5	TP 7 5 11 18 13 8	A 2 0 4 6 0	TO 1 2 1 2 0	0 0 3 2 2 2 2	0 0 0 1 0	27 18 28 32 32 19
Brigham Youn Nixon * Lee * Barcello * Toolson * Haws * Seljaas Harding	FG 3-6 1-5 4-7 7-13 5-14 3-4 2-3	3FG 1-2 0-1 1-2 2-5 1-5 2-3 1-2	FT 0-0 3-3 2-4 2-2 2-3 0-0 4-4	R 5 1 2 4 4 3 3	5 1 0 2 3 5 1	TP 7 5 11 18 13 8 9	A 0 0 4 6 0 2	TO 1 2 1 2 0 1	0 0 3 2 2 2 2 1	0 0 0 1 0 0	27 18 28 32 32 19 23
Brigham Youn Nixon * Lee * Barcello * Toolson * Haws * Seljaas Harding Troy	FG 3-6 1-5 4-7 7-13 5-14 3-4 2-3 0-0	3FG 1-2 0-1 1-2 2-5 1-5 2-3 1-2 0-0	FT 0-0 3-3 2-4 2-2 2-3 0-0 4-4 0-0	R 5 1 2 4 4 3 3 0	5 1 0 2 3 5 1 0	TP 7 5 11 18 13 8 9 0	A 0 0 4 6 0 2 0	TO 1 2 1 2 0 1 1	0 0 3 2 2 2 1 0	0 0 0 1 0 0 0	27 18 28 32 32 19 23 8

Halftime: San Diego State 36, Brigham Young 29. FG%: Brigham Young 44.6, San Diego State 44.3. 3FG%: San Diego State 45.0, Brigham Young 33.3. FT%: Brigham Young 81.3, San Diego State 72.2. Officials: Randy McCall, John Higgins, Nate Harris. Technicals: none.

Lever *	1-4	0-0	2-2	2	5	4	2	2	0	0	20
Brown *	4-9	0-1	2-2	1	1	10	1	2	2	0	36
Blacksher, Jr. *	3-9	1-3	7-9	10	0	14	2	0	1	0	39
Jenkins *	5-11	2-7	3-4	4	1	15	0	2	0	0	36
Johnson *	3-11	1-6	3-6	6	4	10	3	4	1	0	35
Rhymes	3-8	0-1	2-2	5	1	8	0	2	0	0	23
Okpoh	0-0	0-0	0-0	1	1	0	0	0	0	0	4
Bangai	0-0	0-0	0-0	1	1	0	0	0	0	0	6
Team				2							
Totals	19-52	4-18 1	9-25	32	14	61	8	12	4	0	200
San Diego St	ate FG	3FG	FT	R	F	TP	A	TO	s	B	MP
Wetzell *	4-8	0-1	0-0	6	1	8	2	1	0	3	22
Mensah, N. *	7-8	0-0	0-0	9	3	14	0	0	0	1	21
Feagin *	5-7	3-5	0-0	2	2	13	7	4	0	1	32
Schakel *	2-3	1-2	0-0	1	3	5	0	0	1	0	20
Flynn *	5-9	3-5	1-3	0	3	14	9	0	1	0	23
Mitchell	3-8	2-4	1-2	4	3	9	3	0	1	0	20
Pulliam	1-3	0-1	0-0	2	1	2	4	0	0	0	21
Arop	2-6	0-0	1-2	6	1	5	0	1	0	0	11
Johnson	2-4	2-4	0-0	2	1	6	0	0	0	0	8
Seiko	2-3	2-3	0-0	0	1	6	0	0	0	0	13
Mensah, J.	2-3	0-0	0-0	4	0	4	0	1	0	0	7
Giordano	0-2	0-2	0-0	0	0	0	0	0	0	0	2
Barnett	0-0	0-0	0-0	0	0	0	0	0	0	0	1
Team				1							
Totals	35-64	13-27	3-7	37	19	86	25	7	3	5	200

FT R F TP A TO S

B MP

Halftime: San Diego State 40. Grand Canvon 24. FG%: San Diego State 54.7. Grand Canyon 35.5. 3FG%: San Diego State 48.1, Grand Canyon 22.2. FT%: Grand Canyon 76.0, San Diego State 42.9. Officials: Bob Staffen, Larry Spaulding, Deldre Carr. Technicals: Matt Mitchell (SDSU),





GAME 4 San Diego State 66 San Diego 49

Nov. 20, 2019 | San Diego, Calif. Jenny Craig Pavilion | Att.: 4,524

SAN DIEGO -- San Diego State unleashed senior transfer Yanni Wetzell against the University of San Diego and the results were impressive.

The senior transfer set career-highs with 20 points and 12 rebounds for San Diego State, which beat the Toreros 66-49 Wednesday night to remain undefeated.

It was Wetzell's first double-double at SDSU and his third in Division I. He had two double-doubles last year at Vanderbilt.

"It was fun," Wetzell said. "My first few games I was just finding my rhythm and it was nice to get out there and finally put those bunnies (close-in shots) on the rim and stretch the floor a little and find my rhythm overall."

San Diego State, which improved to 4-0 for the first time since the 2014-15 season, avenged last year's 12-point home loss to the Toreros (2-4). Wetzell's previous career-highs were 16 points against UNC Asheville on

Dec. 31 and 11 rebounds against Arkansas on March 6.

The 6-foot-10 New Zealander made 9 of 11 shots as he scored from inside and outside. He showed a nice touch with everything from a hook shot, a jump hook and a 3-pointer. He made two of the Aztecs' final three shots of the first half and had 13 points in the first 20 minutes to help the Aztecs to a 34-26 lead. He then opened the second half with a hook shot and a 3-pointer to extend the lead to 13 points.

"I thought Yanni would have an advantage in this game. That's the beauty of having a week off," coach Brian Dutcher said. "I thought we had an advantage inside against their power forward and Yanni proved that to be true. He played with great poise and patience and strength and had a really nice game for us, both scoring and rebounding."

He had a rough game at BYU on Nov. 9, missing several inside shots.

"It was just a matter of finding my rhythm. I know that I make those shots in practice every day and I'm just happy it came today. It was just a matter of keeping my confidence high."

Malachi Flynn and Nathan Mensah had 10 apiece for SDSU. Noel Coleman scored 10 for USD.

FT R

F TP

TO

San Diego State FG 3FG



Nov. 22, 2019 | San Diego, Calif. Viejas Arena | Att.: 10,243

GAME 5

San Diego State 81

LIU 64

SAN DIEGO -- San Diego State let the LIU Sharks hang around into the second half before putting them away with an impressive closing burst that kept the Aztecs undefeated

Matt Mitchell scored 12 of his 18 points in the second half and had a hand in two sweet plays as San Diego State won 81-64 Friday night.

Jordan Schakel scored 15 and had three big 3-pointers in the second half for SDSU (5-0), while Yanni Wetzell and Malachi Flynn scored 13 apiece. Flynn had 10 assists

The Aztecs outscored LIU 18-10 in the final six minutes, with Mitchell, Flynn and Schakel leading the way.

SDSU's closing run started when Mitchell stole the ball and passed to Flynn, who found Wetzell for a reverse layup for a 65-54 lead.

Mitchell hit three shots down the stretch, Flynn had consecutive 3-pointers and Schakel hit the last of his three 3-pointers in the half and fourth overall.

Earlier in the second half, Flynn flashed through the key, took a pass from Mitchell on the baseline and dished to Wetzell for a slam dunk and a 54-44 lead

It was the second game in double digits for Wetzell, a senior transfer from Vanderbilt. The big New Zealander was coming off career-highs of 20 points and 12 rebounds in a 66-49 win against San Diego on Wednesday night.

Dutcher said it "was a challenge today obviously" facing LIU's zone. "This is the first zone that we've seen all year and we saw 40 minutes of it. We did some good things against it."

The Aztecs got three straight 3-point shots during an 11-0 run in the first half that gave them control. KJ Feagin, Schakel and Mitchell each connected from behind the arc and Aguek Arop then hit a long jumper for a 17-7 lead. SDSU's biggest lead was 28-15 after Joel Mensah hit a jumper with 8:53 before halftime

SDSU led 38-32 at halftime

FG 3FG

5-13 3-8

> 1-3 1-2 0-0 4 6

4-7 0-0 2-4 2 3 10 2 2 0 0 35

3-7 0-0 4-5 10 1 10 0 8 1

3-5

0-0

2-7 1-6 4-5

0-4 0-0 0-0 7 4 0

4-9 1-6 0-0

4-11

4-12

8-12

2-3 0-1 0-0 0 1 4 7 2 0 0

3-5 0-0 0-0 2

0-0 0-0 1.2 0 0

0-1 0-1 0-0 0 0 0 0 0

0-0 0-0 0-0 0

1-3 2-4

> 1-2 2-2

0-0 0-4

20-46 7-21 17-26 35

3EG

0-0 6-7

> 4-10 3-4

3-9 2-4

0-0 2-3 1-3

1-2

0-0 2 2

0-0

32-67 10-30 7-12 31 21 81 26

LIU

Flowers

Cotton

Batts

Aaosto

Clark

Ndim

Bradley

Team

Totals

Wetzell

Feagin

Schakel

Flynn

Arop

. Mitchell

Pulliam

Johnson

Seiko

Rarnett

Team

Totals

Mensah, J

Mensah, N.

San Diego State FG

Jackson Jr

Jashaun Agosto and Raiquan Clark each scored 10 points for LIU of the Northeast Conference.

> 2-2 3 3 2 15

3-4 5

> 1 0 9 3 2 0

> > 16 64 11

4

3

4

0

1

8

0 0

9

9 2

15 0

13

2 2 ۵

18

0 0

10

3

0

0

0 0



GAME 6 San Diego State 62 **Tennessee State 49**

Nov. 25, 2019 | San Diego, Calif. Viejas Arena | Att.: 10,430

SAN DIEGO -- San Diego State rallied just in time to improve to 6-0 for the first time since Kawhi Leonard led the Aztecs to the best season in school history eight years ago.

Malachi Flynn scored 11 points and Yanni Wetzell added 10 for the streaky Aztecs, who beat Tennessee State 62-49 Monday night.

SDSU shot poorly all night, finishing at 35.7%, but righted itself midway through the second half

SDSU is 6-0 for the first time since 2010-11, when Leonard lead them to a 20-0 start and the school's first Sweet 16 berth. The Aztecs finished 34-3 after a loss to eventual national champion UConn.

Flynn hit a big 3-pointer in the closing minute to reach double digits. Wetzell scored in double digits in three straight games for the first time in his career. He hit two more of his sweet post-up hook shots, the first one to open scoring and the second one early in the second half.

Matt Mitchell and Trey Pulliam keyed a 9-0 run midway through the second half to give the Aztecs the lead for good.

With the score tied at 31, Mitchell made a three throw and a three-point play, and Pulliam hit a runner in the key and converted a three-point play as the Aztecs surged to a 40-31 lead.

The Tigers rattled off consecutive baskets by Michael Littlejohn, Shakem Johnson and Mark Freeman to pull within four.

San Diego State then got hot again, with Flynn and Adam Seiko hitting 3-point shots and Wetzell making a fast-break layup to push the lead to 48-37. Mitchell and Adam Seiko had nine points apiece. Seiko hit three 3-pointers

and Littlejohn scored 21 for Tennessee State (3-3).

The Tigers outscored SDSU 13-4 in the final nine minutes of the first half. SDSU led 21-10 after Nathan Mensah's layup and then went the rest of the half without making a field goal.

The Tigers pulled back into it and took a 22-21 lead on Mark Freeman's 3-pointer with 3:45 left. Ben Kone hit the first of two free throws before the Aztecs closed the half with two free throws by Wetzell and KJ Feagin to take a 25-23 lead

This was an unbracketed game in the Las Vegas Invitational

35 25

21

37 15

12

20

31

17

24

30 31

10

20

5

3

3 Λ

0+

0

0 0

0

0

٥

2 2 200

0

0

2

0

0

4 Λ 25

0

0 0

0 0

6 8 2 200

۵

0

0

21

Tennessee Sta	ite FG	3FG	FT	R	F	TP	A	TO	s	В	MP
Johnson *	4.4	0-0	0-0	2	<u> </u>	8	0	2	1	1	20
Washington *	2-5	1-4	2-2	6	2	7	ĩ	í	i	i	28
Littlejohn *	8-16	5-10	0-0	ĩ	ĩ	21	i	3	2	Ö	34
Marshall Jr. *	0-5	0-2	1-2	4	i	1	i	4	õ	Õ	32
Harris *	0-7	0-3	2-2	6	4	2	2	2	Ő	ĩ	29
Kone	1-3	0-1	3-4	5	i	5	ĩ	2	Õ	0 0	16
Egbuta	0-0	0-0	0-0	1	2	0	Ó	0	0	Ō	7
Brown	0-0	0-0	0-0	0	ī	Ō	Ō	2	Ō	Ō	4
Moody	0-1	0-1	0-0	2	1	0	1	0	0	0	6
Freeman	2-7	1-4	0-0	2	4	5	4	1	1	0	25
Team				5				1			-
Totals	17-48	7-25	8-10	34	22	49	11	18	5	3	200
<u>San Diego Sta</u>	te FG	3FG	FT	R	F	TP	A	TO	s	B	MP
San Diego Sta Wetzell *	te FG 3-5	3FG 0-1	FT 4-4	R 5	F 2	TP 10	A 0	TO 2	S 0	B 0	<u>MP</u> 29
			4-4 2-2	5			0				
Wetzell *	3-5	0-1	4-4	5	2	10	0	2	0	0	29
Wetzell * Mensah, N. *	3-5 2-5	0-1 0-0	4-4 2-2	5	2 0 1 2	10 6	0 0 3 0	2 0 0 2	0 0 0 0	0	29 20
Wetzell * Mensah, N. * Feagin *	3-5 2-5 2-9	0-1 0-0 0-3	4-4 2-2 4-4	5 5 2	2 0 1	10 6 8	0 0 3	2 0 0	0 0 0	0 2 0	29 20 30
Wetzell * Mensah, N. * Feagin * Schakel *	3-5 2-5 2-9 0-4	0-1 0-0 0-3 0-4	4-4 2-2 4-4 0-0	5 5 2 6	2 0 1 2	10 6 8 0	0 0 3 0	2 0 0 2	0 0 0 0	0 2 0 0	29 20 30 22
Wetzell * Mensah, N. * Feagin * Schakel * Flynn *	3-5 2-5 2-9 0-4 4-13	0-1 0-0 0-3 0-4 3-6	4-4 2-2 4-4 0-0 0-0	5 5 2 6 1	2 0 1 2 2	10 6 8 0 11	0 0 3 0 3	2 0 0 2 4	0 0 0 0 2	0 2 0 0 0	29 20 30 22 32
Wetzell * Mensah, N. * Feagin * Schakel * Flynn * Mitchell	3-5 2-5 2-9 0-4 4-13 2-8	0-1 0-0 0-3 0-4 3-6 0-2	4-4 2-2 4-4 0-0 0-0 5-6	5 5 2 6 1 3	2 0 1 2 2 4 0 1	10 6 8 0 11 9 5 2	0 0 3 0 3 1	2 0 0 2 4 2	0 0 0 2 1	0 2 0 0 0 0 0	29 20 30 22 32 20
Wetzell * Mensah, N. * Feagin * Schakel * Flynn * Mitchell Pulliam	3-5 2-5 2-9 0-4 4-13 2-8 2-5	0-1 0-0 0-3 0-4 3-6 0-2 0-1	4-4 2-2 4-4 0-0 0-0 5-6 1-1	5 5 2 6 1 3 2	2 0 1 2 2 4 0	10 6 8 0 11 9 5 2 2	0 0 3 0 3 1 2	2 0 0 2 4 2 1	0 0 0 2 1 1	0 2 0 0 0 0 0 0	29 20 30 22 32 20 15
Wetzell * Mensah, N. * Feagin * Schakel * Flynn * Mitchell Pulliam Mensah, J.	3-5 2-5 2-9 0-4 4-13 2-8 2-5 1-1	0-1 0-0 0-3 0-4 3-6 0-2 0-1 0-0	4-4 2-2 4-4 0-0 0-0 5-6 1-1 0-0	5 5 2 6 1 3 2 0	2 0 1 2 2 4 0 1	10 6 8 0 11 9 5 2	0 0 3 0 3 1 2 0	2 0 2 4 2 1 0	0 0 0 2 1 1 1	0 2 0 0 0 0 0 0 1	29 20 30 22 32 20 15 6
Wetzell * Mensah, N. * Feagin * Schakel * Flynn * Mitchell Pulliam Mensah, J. Arop	3-5 2-5 2-9 0-4 4-13 2-8 2-5 1-1 1-3	0-1 0-0 0-3 0-4 3-6 0-2 0-1 0-0 0-1	4-4 2-2 4-4 0-0 0-0 5-6 1-1 0-0 0-0	5 5 2 6 1 3 2 0 3 1 7	2 0 1 2 2 4 0 1 2	10 6 8 0 11 9 5 2 2	0 0 3 0 3 1 2 0 0	2 0 2 4 2 1 0 0	0 0 0 2 1 1 1 0	0 2 0 0 0 0 0 0 1 0	29 20 30 22 32 20 15 6 15

Halftime: San Diego State 38, LIU 32. FG%: San Diego State 47.8, LIU 43.5. 3FG%: San Diego State 33.3, LIU 33.3. FT%: LIU 65.4, San Diego State 58.3. Officials: Tommy Nunez, D.G. Nelon, Kirby Sitton, Technicals: none,

Halftime: San Diego State 25, Tennessee State 23. FG%: San Diego State 35.7, Tennessee State 35.4. 3FG%: San Diego State 28.6, Tennessee State 28.0. FT%: San Diego State 94.1, Tennessee State 80.0. Officials: Gregory Nixon, Kelly Pfeifer, Kevin Brill. Technicals: Wesley Harris (Tennessee State).

Wetzell	*	9-11	1-1	1-2	12	3	20	1	3	2	0	27
Mensah, N.	*	5-9	0-0	0-0	5	3	10	0	1	0	2	23
Feagin	*	2-10	1-6	2-2	2	2	7	4	2	2	0	32
Schakel	*	2-5	1-2	2-2	1	4	7	1	1	1	1	25
Flynn	*	4-11	0-2	2-4	3	1	10	2	1	1	0	32
Arop		2-2	0-0	0-0	3	2	4	2	1	1	0	14
Mitchell		3-6	0-1	0-0	4	2	6	2	1	1	0	20
Pulliam		0-3	0-0	0-0	1	1	0	2	1	1	0	19
Johnson		0-0	0-0	0-0	0	1	0	0	0	0	0	6
Mensah, J.		1-2	0-0	0-1	1	0	2	0	0	0	1	3
Team					1				1			
Totals		28-59	3-12	7-11	33	19	66	14	12	9	4	200
<u>San Diego</u>		FG	3FG	FT	R	F	TP	A	TO	s	B	MP
<u>San Diego</u> Floresca	*	FG 2-7	3FG 0-3	FT 4-4	R 3	F 5	<u>TP</u> 8	A 3	TO 4	S 0	B 1	<u>MP</u> 23
	*									-		
Floresca Jean-Marie Humphrey		2-7	0-3	4-4	3	5	8	3	4	-	1	23
Floresca Jean-Marie Humphrey Hartfield	*	2-7 3-7	0-3 0-1	4-4 4-6	3 10	5	8 10 4 3	3 0	4	0	1 0	23 28
Floresca Jean-Marie Humphrey	*	2-7 3-7 2-7	0-3 0-1 0-2	4-4 4-6 0-0	3 10 0	5 4 1	8 10 4	3 0 1	4 4 4	0 1 1	1 0 0	23 28 26
Floresca Jean-Marie Humphrey Hartfield Calcaterra Sullivan	* * *	2-7 3-7 2-7 0-4	0-3 0-1 0-2 0-4	4-4 4-6 0-0 3-8	3 10 0 5	5 4 1 3	8 10 4 3	3 0 1 0	4 4 4 3	0 1 1	1 0 0 1	23 28 26 37
Floresca Jean-Marie Humphrey Hartfield Calcaterra	* * *	2-7 3-7 2-7 0-4 2-6	0-3 0-1 0-2 0-4 0-2	4-4 4-6 0-0 3-8 1-1	3 10 0 5 1	5 4 1 3 1	8 10 4 3 5	3 0 1 0 0	4 4 4 3 0	0 1 1 0 1	1 0 0 1 0	23 28 26 37 16

Halftime: San Diego State 34, San Diego 26. FG%: San Diego State 47.5, San Diego 35.4. 3FG%: San Diego State 25.0, San Diego 15.8. FT%: San Diego State 63.3, San Diego 63.2. Officials: Randy McCall, Mike Scyphers, David Hall. Technicals: none.

17-48 3-19 12-19 29 19 49

<u>Team</u> Totals

9 19

4





GAME 7 San Diego State 83 Creighton 52

Nov. 28, 2019 | Las Vegas, Nev. Orleans Arena | Att.: 4,855

LAS VEGAS -- Malachi Flynn had 21 points as the San Diego State Aztecs won their seventh consecutive game to open the season, easily defeating Creighton 83-52 in the Continental Tires Las Vegas Invitational on Thursday night.

Trailing 22-20 with 7:08 to play in the first half, San Diego State went on an 18-0 run in a little over six minutes to break the game open and took a 40-25 lead into the intermission.

The run featured four three-pointers, including a pair from Matt Mitchell, who scored eight points in the spurt and finished the game with 16.

Yanni Wetzell added 15 points, his fourth straight game in double figures in the scoring column, and Jordan Schakel had 13 points for San Diego State.

The Aztecs out rebounded the Bluejays 37-21 and forced Creighton in to 15 turnovers which they used to score 23 points. The Aztecs biggest lead of the game was 36 (81-45) points with 2:56 to play before taking the 83-52 victory.

Mitch Ballock had 12 points for the Bluejays (4-2). Shereef Mitchell added 10 points.

San Diego State plays Iowa for the championship of the 2019 Continental Tires Las Vegas Invitational on Friday at 5 p.m. and Creighton plays Texas Tech in the consolation dame at 7:30 p.m.



LAS VEGAS -- Malachi Flynn scored all of his 28 points after halftime to lead San Diego State past Iowa 83-73 as the Aztecs rallied from a 16-point first-half deficit in Las Vegas Invitational championship game on Friday night.

GAME 8

San Diego State 83

lowa 73

Nov. 29, 2019 | Las Vegas, Nev.

Orleans Arena | Att.: 4,855

Flynn, the tournament's MVP, also had five rebounds and four assists while going 9 of 9 from the free-throw line.

Jordan Schakel and Yanni Wetzell each had 14 points for the Aztecs (8-0) - their best start since 2010-11, when they were also was 8-0.

CJ Fredrick led Iowa (5-2) with 16 points. Connor McCaffery added 15 and Joe Toussaint had 13. Luka Garza, who is averaging over 20 points per game, had nine points on 3-for-8 shooting and eight rebounds.

San Diego State took the lead for good on Wetzell layup with 14:01 left after trailing by 16 with 3:05 remaining until halftime.

After the Aztecs led for most of the early portions of the first half, Iowa took the lead on a five-point possession, 20-17, after free throws by Toussaint and Garza. That also started a 22-4 run building Iowa's largest lead at 37-21, before leading 41-32 at halftime.

This was the first meeting between the teams.

HARDWARE FOR THE AZTECS

Malachi Flynn, who was held scoreless in the first half against Iowa but totaled 28 of his team's 51 second-half points en route to the win. In two San Diego State wins, Flynn totaled 49 points on 15-of-27 shooting, including six threes, was 13-for-13 from the line and had seven rebounds, seven assists, and five steals. For his efforts he was named the tournament MVP.

Yanni Wetzell averaged 14.5 points (11-of-15 FG, 1-of-2 3FG, 6-of-8 FT), 4.5 rebounds, 2.0 assists and had a steal and a block and was named to the All-Tournament Team.

Jordan Schakel was also named to the All-Tournament Team after averaging 13.5 points (10-16 FG & 7-of-10 3FG), 4.5 rebounds, with an assist and two steals



GAME 9 San Diego State 79 Colorado State 57

Dec. 4, 2019 | Fort Collins, Colo. Moby Arena | Att.: 3,419

FORT COLLINS, Colo. -- Malachi Flynn had 23 points as San Diego State stretched its season-opening winning streak to nine games, rolling past Colorado State 79-57 on Wednesday night.

The game marked the Mountain West Conference opener for both teams. Matt Mitchell had 18 points and a season-high eight rebounds for San Diego State (9-0, 1-0 Mountain West Conference). Nathan Mensah added seven rehounds

Colorado State totaled 25 second-half points, a season low for the team. Nico Carvacho had 16 points, 11 rebounds and three assists for the Rams (6-4, 0-1). Kendle Moore added 14 points.

BIG PICTURE

San Diego State: For just the second time in the 99 seasons of the program, San Diego State has opened a season 9-0 (the Aztecs opened the 2010-11 campaign 20-0)... The 22-point victory was the largest for SDSU in 40 all-time meetings with Colorado State in Fort Collins. This marked the seventh time in nine games this season that the Aztecs did not trail in the second half.

Colorado State: The Rams last two double-diait home losses have come at the hands of San Diego State.

San Diego S	ta	te FG	3FG	FT	R	F	TP	Α	TO	S	B	MP
Wetzell	*	5-8	0-1	5-6	6	2	15	4	2	0	1	28
Mensah, N.	*	1-2	0-0	1-2	6	3	3	0	1	2	2	18
Feagin	*	1-3	1-1	0-0	4	1	3	5	2	0	1	25
Schakel	*	5-10	3-5	0-0	3	0	13	1	2	2	0	28
Flynn	*	7-11	3-6	4-4	2	2	21	3	2	2	0	29
Mitchell		5-7	3-3	3-5	4	2	16	2	1	1	0	19
Mensah, J.		1-1	0-0	0-0	0	3	2	0	0	0	1	7
Pulliam		0-2	0-0	0-0	0	2	0	3	2	0	0	16
Arop		3-5	0-1	1-1	5	1	7	1	2	1	0	12
Seiko		1-2	1-1	0-0	2	1	3	0	0	0	0	12
Johnson		0-1	0-0	0-0	3	1	0	1	1	0	0	4
Team					2				1			
Totals		29-521	1-18	14-18	37	18	83	20	16	8	5	200
Creighton		FG	3FG	FT	R	F	TP	A	TO	s	B	MP
Bishop	*	2-4	0-0	2-4	5	4	6	2	3	2	0	22
Alexander	*	3-11	1-4	1-2	3	0	8	0	3	0	1	31
Zegarowski	*	3-16	1-10	0-0	2	1	7	1	4	1	0	32
Jefferson	*	2-3	0-0	0-2	3	4	4	1	1	0	0	14
Ballock	*	5-9	2-6	0-1	4	0	12	2	0	1	0	32
Mitchell		3-4	0-0	4-4	0	2	10	2	0	2	0	23

Jones 1-1 0-0 1-2 2 4 3 0 3 ٥ 0 18 Canfield 0 0-0 0-0 0-0 1 2 0 0 0 13 Windham 1.2 0-1 0-1 0 0 0 2 0 0 0 9 0-2 0-0 0-0 0 2 0 0 2 6 Scurry Team 20-52 4-23 8-16 21 18 52 10 15 8 1 200 Totals

Halftime: San Diego State 40, Creighton 25. FG%: San Diego State 55.8, Creighton 38.5. 3FG%: San Diego State 61.1, Creighton 17.4. FT%: San Diego State 77.8, Creighton 50.0. Officials: Kelly Self, Darron George, Olandis Poole. Technicals: none.

ite FG	3FG	FT	R	F	TP	A	TO	S	B	MP
6-9	1-1	1-2	3	3	14	0	1	1	0	30
0-0	0-0	2-2	2	3	2	0	1	2	3	17
3-9	2-4	2-2	4	3	10	5	4	0	0	29
5-6	4-5	0-0	6	0	14	0	0	0	0	34
8-16	3-10	9-9	5	4	28	4	1	3	0	29
0-0	0-0	0-0	0	0	0	0	0	0	0	5
1-4	0-0	0-0	2	2	2	2	2	0	0	13
4-6	1-2	2-2	3	3	11	0	2	0	1	24
0-0	0-0	0-0	0	0	0	1	2	0	0	10
0-2	0-0	2-2	1	2	2	1	1	0	0	9
			3				1			
27-521	1-24 1	8-19	29	20	83	13	15	6	4	200
FG	3FG	FT	R	F	TP	A	TO	s	В	MP
3-8	1-3	2-2	8	4	9	1	2	1	0	25
1-4	1-3	0-0	0	2	3	2	3	2	0	23
6-10	2-5	2-3	3	1	16	5	ĩ	ĩ	Ő	32
6-10 2-10	2-5 1-4	2-3 0-0	3 1	1 0	-			-	-	
			-		16	5	1	1	0	32
2-10	1-4	0-0	1	Ó	16 5	5 0	1 0	1 0	0	32 26
2-10 5-7	1-4 2-3	0-0 3-4	1 5	0 4	16 5 15	5 0 3	1 0 0	1 0 0	0 0 0	32 26 28
2-10 5-7 2-11	1-4 2-3 0-2	0-0 3-4 9-9	1 5 1	0 4 1	16 5 15 13	5 0 3 4	1 0 0 4	1 0 0 2	0 0 0 0	32 26 28 22
2-10 5-7 2-11 0-0	1-4 2-3 0-2 0-0	0-0 3-4 9-9 0-0	1 5 1 2	0 4 1 3	16 5 15 13 0	5 0 3 4 0	1 0 0 4 1	1 0 0 2 0	0 0 0 0 0	32 26 28 22 11
2-10 5-7 2-11 0-0 1-1	1-4 2-3 0-2 0-0 1-1	0-0 3-4 9-9 0-0 0-0	1 5 1 2 2	0 4 1 3 3	16 5 15 13 0 3	5 0 3 4 0 0	1 0 4 1 1	1 0 2 0 2	0 0 0 0 0 0	32 26 28 22 11 17
	0-0 3-9 5-6 8-16 0-0 1-4 4-6 0-0 0-2 27-52 FG 3-8	6-9 1-1 0.0 0.0 3-9 2.4 5-6 4.5 8-16 3-10 0.0 0.0 1.4 0.0 4.6 1-2 0.0 0.0 0.2 0.0 0.2 0.0 27-521 1-24 FG 3FG 3.8 1-3	6.9 1-1 1-2 0-0 0-0 2-2 3.9 2.4 2-2 5-6 4.5 0-0 8-16 3-10 9.9 0-0 0-0 0-0 1-4 0-0 0-0 4-6 1-2 2.2 0-0 0-0 0-0 4-6 1-2 2.2 0-0 0-0 0-0 0-2 0-0 2.2 27-5211-24 18-19 FG 3FG FT 3-8 1-3 2.2	6-9 1-1 1-2 3 0-0 0-0 2-2 2 3-9 2-4 2-2 4 5-6 4-5 0-0 6 8-16 3-10 9-9 5 0-0 0-0 0 1 1-4 0-0 0-0 0 0-2 0-0 0-0 0 0-2 0-0 0-0 0 0-2 0-0 0-0 0 0-2 0-0 2-2 3 0-0 0-0 0 0 0-2 0-0 2-2 3 0-0 0-0 2 1 3-3 0-2 0-0 2 4-6 1-2 2-2 3 0-0 0-2 2 1 3-3 2-4 18 1-3 2-2	6-9 1-1 1-2 3 3 0-0 0-0 2.2 2 3 3-9 2.4 2.2 4 3 5-6 4.5 0-0 6 0 8-16 3-10 9.9 5 4 0-0 0-0 0 0 0 1-4 0-0 0-0 2 2 46 1-2 2.2 3 3 0-0 0-0 0.0 0 0 0-2 0-0 0.4 0 0 0 0-2 0-0 2.2 3 3 3 0-0 0-0 0.4 0 0 0 0-2 0-0 2.2 3 3 3 0-0 0-0 0.2 3 3 3 0-0 0-0 2.2 3 3 3 0-10 2.2 3 3 3 3	6-9 1-1 1-2 3 3 14 0-0 0-2 2 3 2 3 2 3-9 2.4 2.2 4 3 10 5-6 4.5 0-0 6 14 8-16 3-10 9-9 5 4 28 0-0 0-0 0-0 2 2 2 4-6 1-2 2.2 3 3 11 0-0 0-0 0-0 2 2 2 4-6 1-2 2.2 3 3 11 0-0 0-0 0-0 0 0 0 0-2 0-0 2-2 3 3 11 0-0 0-0 0-0 0 0 0 0 0-2 0-0 2-2 3 3 12 2 2 2 -3 3 12 2 3 3 14 <td>6-9 1-1 1-2 3 3 14 0 0-0 0-2 2 3 2 0 3-9 2.4 2.2 4 3 10 5 5-6 4.5 0-0 6 0 1.4 0 8-16 3-10 9.9 5 4 28 4 0-0 0-0 0 0 0 0 0 1-4 0.0 0.0 0 2 2 2 2 4 4-6 1-2 2.2 3 3 11 0 0-0 0-0 0.0 0 0 0 1 0 0-0 0.0 2.2 1 2 2 1 1 0 0-0 0.0 2.0 1 2 2 1 1 10-2 0.0 2.2 1 2 2 1 1 10-2<td>6-9 1-1 1-2 3 3 14 0 1 0-0 0-0 2-2 2 3 2 0 1 3-9 2-4 2-2 4 3 10 5 4 5-6 4-5 0-0 6 0 14 0 0 8-16 3-10 9-9 5 4 28 4 1 0-0 0-0 0 0 0 0 0 0 1-4 0-0 0-0 2 2 2 2 4 1 0 2 0-0 0-0 0 0 0 0 1 2 2 0-0 0-0 0 0 0 1 2 2 1 1 2 0-0 0-0 0 0 0 0 1 2 1 1 2 0-0 0-0 2 2 2 1 1 1 1 2 0-0 0-0 0</td><td>6-9 1-1 1-2 3 3 14 0 1 1 0-0 0-0 2-2 2 3 2 0 1 2 3-9 2-4 2-2 4 3 10 5 4 0 8-6 4-5 0-0 6 0 14 0 0 0 8-16 3-10 9-9 5 4 28 4 1 3 0-0 0-0 0 0 0 0 0 0 0 1-4 0-0 0-2 2 2 2 2 0 0 0-0 0-0 0 0 0 1 2 0 0 0-46 1-2 2-2 3 3 11 0 2 0 0-2 0-0 2-0 1 2 1 1 1 1 0-2 0-0 2-2 1 1 2 1 1 1 0-2 0 2-2 <t< td=""><td>6-9 1-1 1-2 3 3 14 0 1 1 0 0-0 0-0 2-2 2 3 2 0 1 2 3 3-9 2-4 2-2 4 3 10 5 4 0 0 0 0 8-16 3-10 9-9 5 4 28 4 1 3 0 0-0 0-0 0 0 0 0 0 0 0 0 1-4 0-0 0-2 2 2 2 2 0 1 4-6 1-2 2-2 3 3 11 0 2 0 1 4-6 1-2 2-2 3 3 11 0 2 0 1 4-6 1-2 2-2 3 3 11 0 2 0 1 0-0 0-0 0 0 0 1 2 0 0 0-2 0-0 2-2 1</td></t<></td></td>	6-9 1-1 1-2 3 3 14 0 0-0 0-2 2 3 2 0 3-9 2.4 2.2 4 3 10 5 5-6 4.5 0-0 6 0 1.4 0 8-16 3-10 9.9 5 4 28 4 0-0 0-0 0 0 0 0 0 1-4 0.0 0.0 0 2 2 2 2 4 4-6 1-2 2.2 3 3 11 0 0-0 0-0 0.0 0 0 0 1 0 0-0 0.0 2.2 1 2 2 1 1 0 0-0 0.0 2.0 1 2 2 1 1 10-2 0.0 2.2 1 2 2 1 1 10-2 <td>6-9 1-1 1-2 3 3 14 0 1 0-0 0-0 2-2 2 3 2 0 1 3-9 2-4 2-2 4 3 10 5 4 5-6 4-5 0-0 6 0 14 0 0 8-16 3-10 9-9 5 4 28 4 1 0-0 0-0 0 0 0 0 0 0 1-4 0-0 0-0 2 2 2 2 4 1 0 2 0-0 0-0 0 0 0 0 1 2 2 0-0 0-0 0 0 0 1 2 2 1 1 2 0-0 0-0 0 0 0 0 1 2 1 1 2 0-0 0-0 2 2 2 1 1 1 1 2 0-0 0-0 0</td> <td>6-9 1-1 1-2 3 3 14 0 1 1 0-0 0-0 2-2 2 3 2 0 1 2 3-9 2-4 2-2 4 3 10 5 4 0 8-6 4-5 0-0 6 0 14 0 0 0 8-16 3-10 9-9 5 4 28 4 1 3 0-0 0-0 0 0 0 0 0 0 0 1-4 0-0 0-2 2 2 2 2 0 0 0-0 0-0 0 0 0 1 2 0 0 0-46 1-2 2-2 3 3 11 0 2 0 0-2 0-0 2-0 1 2 1 1 1 1 0-2 0-0 2-2 1 1 2 1 1 1 0-2 0 2-2 <t< td=""><td>6-9 1-1 1-2 3 3 14 0 1 1 0 0-0 0-0 2-2 2 3 2 0 1 2 3 3-9 2-4 2-2 4 3 10 5 4 0 0 0 0 8-16 3-10 9-9 5 4 28 4 1 3 0 0-0 0-0 0 0 0 0 0 0 0 0 1-4 0-0 0-2 2 2 2 2 0 1 4-6 1-2 2-2 3 3 11 0 2 0 1 4-6 1-2 2-2 3 3 11 0 2 0 1 4-6 1-2 2-2 3 3 11 0 2 0 1 0-0 0-0 0 0 0 1 2 0 0 0-2 0-0 2-2 1</td></t<></td>	6-9 1-1 1-2 3 3 14 0 1 0-0 0-0 2-2 2 3 2 0 1 3-9 2-4 2-2 4 3 10 5 4 5-6 4-5 0-0 6 0 14 0 0 8-16 3-10 9-9 5 4 28 4 1 0-0 0-0 0 0 0 0 0 0 1-4 0-0 0-0 2 2 2 2 4 1 0 2 0-0 0-0 0 0 0 0 1 2 2 0-0 0-0 0 0 0 1 2 2 1 1 2 0-0 0-0 0 0 0 0 1 2 1 1 2 0-0 0-0 2 2 2 1 1 1 1 2 0-0 0-0 0	6-9 1-1 1-2 3 3 14 0 1 1 0-0 0-0 2-2 2 3 2 0 1 2 3-9 2-4 2-2 4 3 10 5 4 0 8-6 4-5 0-0 6 0 14 0 0 0 8-16 3-10 9-9 5 4 28 4 1 3 0-0 0-0 0 0 0 0 0 0 0 1-4 0-0 0-2 2 2 2 2 0 0 0-0 0-0 0 0 0 1 2 0 0 0-46 1-2 2-2 3 3 11 0 2 0 0-2 0-0 2-0 1 2 1 1 1 1 0-2 0-0 2-2 1 1 2 1 1 1 0-2 0 2-2 <t< td=""><td>6-9 1-1 1-2 3 3 14 0 1 1 0 0-0 0-0 2-2 2 3 2 0 1 2 3 3-9 2-4 2-2 4 3 10 5 4 0 0 0 0 8-16 3-10 9-9 5 4 28 4 1 3 0 0-0 0-0 0 0 0 0 0 0 0 0 1-4 0-0 0-2 2 2 2 2 0 1 4-6 1-2 2-2 3 3 11 0 2 0 1 4-6 1-2 2-2 3 3 11 0 2 0 1 4-6 1-2 2-2 3 3 11 0 2 0 1 0-0 0-0 0 0 0 1 2 0 0 0-2 0-0 2-2 1</td></t<>	6-9 1-1 1-2 3 3 14 0 1 1 0 0-0 0-0 2-2 2 3 2 0 1 2 3 3-9 2-4 2-2 4 3 10 5 4 0 0 0 0 8-16 3-10 9-9 5 4 28 4 1 3 0 0-0 0-0 0 0 0 0 0 0 0 0 1-4 0-0 0-2 2 2 2 2 0 1 4-6 1-2 2-2 3 3 11 0 2 0 1 4-6 1-2 2-2 3 3 11 0 2 0 1 4-6 1-2 2-2 3 3 11 0 2 0 1 0-0 0-0 0 0 0 1 2 0 0 0-2 0-0 2-2 1

Halftime: Iowa 41, San Diego State 32. FG%: San Diego State 51.9, Iowa 40.4. 3FG%: San Diego State 45.8, Iowa 39.1. FT%: an Diego State 94.7, Iowa 90.0. Officials: Ray Natili, Darren George, Brian O'Connell. Technicals: KJ Feagin (San Diego State), Connor McCafferv (lowa).

Carvacho. Martin Moore Stevens Edwards Roddy Thomas Tonje Team	* * *	5-15 2-7 4-6 3-10 2-4 1-3 1-1 0-0	0-0 0-3 2-3 0-3 0-1 0-2 0-0 0-0	6-12 0-0 4-4 1-1 0-0 2-2 0-0 0-0	11 3 2 0 3 2 0 0 3 2 0 0 3	2 2 1 1 3 1 0	16 4 14 7 4 4 2 0	3 1 1 5 1 1 0	3 0 1 0 3 0 0	1 0 1 0 1 0 0 0	0 1 0 0 1 0 0	32 21 28 32 24 21 8 1
Martin Moore Stevens Edwards Roddy Thomas	*	5-15 2-7 4-6 3-10 2-4 1-3 1-1	0-3 2-3 0-3 0-1 0-2 0-0	0-0 4-4 1-1 0-0 2-2 0-0	3 2 0 3 2 0	2 2 1 1 3 1	16 4 14 7 4 4 2	3 1 1 1 5 1 1	3 0 1 0 0 3 0	0 1 0 1 0 0	0 1 0 0 0 1 0	21 28 32 24 21 8
Martin Moore Stevens Edwards Roddy	*	5-15 2-7 4-6 3-10 2-4 1-3	0-3 2-3 0-3 0-1 0-2	0-0 4-4 1-1 0-0 2-2	3 2 0 3 2	2 2 1 1 3	16 4 14 7 4 4	3 1 1 1 5 1	3 0 1 0 0 3	0 1 0 1 0	0 1 0 0 0 1	21 28 32 24 21
Martin Moore Stevens Edwards	*	5-15 2-7 4-6 3-10 2-4	0-3 2-3 0-3 0-1	0-0 4-4 1-1 0-0	3 2 0 3	2 2 2 1 1	16 4 14 7 4	3 1 1 1 5	3 0 1 0 0	0 1 0 1	0 1 0 0	21 28 32 24
Martin Moore Stevens	*	5-15 2-7 4-6 3-10	0-3 2-3 0-3	0-0 4-4 1-1	3 2 0	2 2 2 1	16 4 14 7	3 1 1 1	3 0 1 0	0 1 0	0 1 0 0	21 28 32
Martin Moore	*	5-15 2-7 4-6	0-3 2-3	0-0 4-4	3	2 2 2	16 4 14	3 1 1	3 0 1	0 1	0 1 0	21 28
Martin	*	5-15 2-7	0-3	0-0	3	2	16 4	3 1	3 0	Ö	0 1	21
		5-15				2	16	3	3	•	0	
Carvacho.	*		0-0	6-12	11		-			i	-	32
Thistlewood	*	2-6	2-6	0-1	3	4	6	1	1	1	0	34
Colorado S	tat	e FG	3FG	FT	R	F	TP	A	TO	s	В	MP
Totals		30-61	9-26	10-11	40	15	79	15	7	2	1	200
Team					4							
Mensah, J.		0-1	0-0	0-0	0	1	0	0	0	0	0	5
Arop		1-2	0-0	0-0	0	0	2	0	0	0	0	2
Seiko		2-4	2-4	2-2	3	0	8	1	1	0	0	16
Mitchell		7-13	2-6	2-2	8	1	18	1	1	0	0	25
Pulliam		1-2	1-1	0-0	0	1	3	2	1	0	0	16
Flynn	*	8-15	3-6	4-5	6	2	4	7	2	0	0	35
Schakel	*	4-10	1-6	0-0	4	1	9	0	0	0	0	31
Feagin	*	3-9	0-2	0-0	4	2	6	2	1	1	0	22
	÷.	2-2	0-0	2-2	7	3	6	1	0	0	1	26
Mensah, N.	*		0-1	0-0	4	- 4	- 4				0	22

San Diego State FG 3FG FT R F TP A TO S

Halftime: San Diego State 38, Colorado State 32, FG%: San Diego State 49.2, Colorado State 38.5. 3FG%: San Diego State 34.6, Colorado State 22.2. FT%: San Diego State 90.9, Colorado State 65.0. Officials: David Hall, Verne Harris, Randy Heimerman. Technicals: none





GAME 10 San Diego State 59 San Jose State 57

Dec. 8, 2019 | San Diego, Calif. Viejas Arena | Att.: 11,925

SAN DIEGO -- San Diego State was a second away from its first loss when Malachi Flynn let fly with a long 3-pointer. It found nothing but net, sending Viejas Arena into a frenzy and continuing the Aztecs' remarkable start.

Flynn hit a 3-pointer with nine-tenths of a second left to give the cold-shooting Aztecs a thrilling 59-57 victory over San Jose on Sunday for the Aztecs' first 10-0 start in nine seasons.

SDSU (2-0 Mountain West Conference) is off to its best start since opening 20-0 behind Kawhi Leonard in 2010-11. That team finished 34-3 after reaching the Sweet 16 for the first time.

The next stop for the Attecs could be The Associated Press Top 25 for the first time in four years.

The Aztecs were in trouble after a flurry of 3-pointers by the Spartans in the final five minutes, including one by by Brae Ivey for a 55-54 lead. Seneca

Knight added added a nice bank shot for a three-point lead for SJSU (3-7, 0-2). But Matt Mitchell hit two free throws with 41.3 seconds to go, Knight missed

two free throws and Mitchell rebounded KJ Feagin's missed 3-pointer with about 10 seconds left. After an SDSU timeout, the Aztecs retained possession following a held ball. Jordan Schakel passed to Flynn for his big shot.

Mitchell finished with 13 points, Nathan Mensah 12 points and 12 rebounds, and Schakel 11 points.

Knight had 15 for the Spartans while Ivey had 13 and Ralph Agee 12. The Aztecs shot just 32% and let the Spartans pull within four points three

times midway through the second half. The Spartans got consecutive 3-pointers by Knight and Christian Anigwe to

pull to 52-49 and silence the crowd with 4:18 to go.

BIG PICTURE

San Jose State: The Spartans have lost five straight. They trailed No. 25 Utah State by three at halftime on Wednesday night before losing 71-59.

San Diego State: The Aztecs should move into the AP Top 25 on Monday. They were 28th last week, 23 points shy of being ranked. They haven't been ranked since they were No. 24 on Feb. 28, 2015. They lost their next game to Boise State.



<u>GAME 11</u> No. 20 San Diego State 92 San Diego Christian 48

Dec. 18, 2019 | San Diego, Calif. Viejas Arena | Att.: 10,158

SAN DIEGO -- No. 20 San Diego State got the laugher it needed to ease back into action after a 10-day layoff for finals.

Yanni Wetzell scored¹17⁻ points and the Aztecs beat NAIA San Diego Christian 92-48 on Wednesday night to remain undefeated. It was the 13th-largest margin of victory in school history.

SDSU (11-0) hadn't played since beating San Jose State by two points by home on Dec. 8. The Aztecs were playing for the first time since jumping into The Associated Press Top 25. They moved up five spots Monday despite not playing last week.

The Aztecs are off to their best start since opening 20-0 behind Kawhi Leonard in 2010-11, when they reached the Sweet 16 for the first time and finished 34-3. They are one of four remaining undefeated teams.

KJ Feagin added 12 points and Malachi Flynn and Jordan Schakel had 10 apiece for SDSU.

The Aztecs used it to get their legs back after the long layoff and to prepare for Saturday's game against Utah at Staples Center in Los Angeles. That's the last of four hig non-conference games the Aztecs are hoping will bolster their resume for an at-large NCAA Tournament bid in case they don't win the Mountain West Conference tournament and the automatic bid that comes with it.

SDSU has already won at BYU, and beat Creighton and Iowa to win the Las Vegas Invitational.

SDSU had 24 assists, led by Feagin with eight. The Aztecs had a lot of slam dunks and worked on their press against the outmanned Hawks.

Bryce Parsons gave the Hawks a 2-0 lead before the Aztecs went on a 14-0 run. The Hawks pulled within single digits before SDSU used an 8-0 run to take control for good. Wetzell had another slam and a free throw, and Matt Mitchell converted a three-point play for a 27-16 lead. SDSU led 45-27 at halftime.

San Diego Christian's Marc Combs scored all 14 of his points in the first half.

BIG PICTURE

San Diego State: The Aztecs were playing as a ranked team for the first time since Feb. 28, 2015, when they were No. 24 and lost at home to Boise State to fall out of the rankings.



Dec. 21, 2019 | Los Angeles, Calif. STAPLES Center | Att.: 4,296

LOS ANGELES -- Malachi Flynn and San Diego State head into Christmas off one of their most impressive wins of the season.

Flynn scored 16 points to lead the 20th-ranked Aztecs to a 80-52 victory over Utah on Satin the Basketball Hall of Fame Classic at Staples Center. Yanni Wetzell and Nathan Mensah added 14 points apiece for the Aztecs

(12-0), who remain one of the nation's four unbeaten teams. They are also off to the second-best start in program history.

San Diego State dominated inside with a 42-20 advantage in points in the paint. They led 29-19 at halftime with 18 of their points coming inside.

The Utes — who upset No. 6 Kentucky on Wednesday — came in shooting 50.2% from the field but were 15 of 48 on Saturday. That is their second worst-shooting game in Larry Krystkowiak's nine seasons as coach.

Timmy Allen led Utah (9-3) with 21 points. The Utes didn't make a field goal in the final 3:33.

It is the second time this season the Aztecs have held a team under 32% from the field. Their shooting was much better as they went 31 of 63.

The Aztecs scored the first seven points and roared to a 15-2 lead. The Utes did not get on the scoreboard until the 16:16 mark and trailed by double digits when Wetzell hit a 3-pointer to make it 12-2 with 15:19 remaining.

San Diego State's largest lead in the first half was 14. It was up 29-19 at halftime and extended it to 34 during the final minute.

TIP INS

San Diego State joins Auburn, Duquesne and Liberty as the remaining unbeaten teams. ... Allen also had six rebounds, marking the eighth game he has led the Utes in both scoring and rebounding. ... Wetzell led the Aztecs with six boards. ... San Diego State has won seven of its last eight against Utah.

<u>San Jose S</u>	tat	<u>e FG</u>	3FG	FT	R	F	TP	A	<u>T0</u>	S	B	MP
Anigwe	*	2-4	2-4	0-0	5	4	6	0	2	0	1	24
Japhet-Mathias	*	0-2	0-1	0-0	1	3	0	0	0	0	0	8
lvey	*	4-12	3-9	2-2	3	1	13	4	1	1	0	36
Moore	*	4-8	0-2	1-2	3	1	9	3	1	1	0	35
Knight	*	5-9	2-4	3-5	4	2	15	2	2	1	1	28
Chappell		1-4	0-1	0-0	2	2	2	2	1	1	0	12
Washington		0-1	0-0	0-0	0	1	0	0	0	0	0	4
Agee		5-9	1-2	1-2	10	1	12	0	12	1	0	28
Lane		0-1	0-1	0-0	1	0	0	0	0	0	0	3
Smith		0-1	0-1	0-0	0	0	0	1	0	1	0	5
LeCesne		0-3	0-1	0-0	3	12	0	1	1	0	2	17
Team					7				1			
Totals		21-55	8-26	7-11	39	18	57	13	11	6	4	200
San Diego	Sta	te FG	3FG	FT	R	F	TP	A	TO	S	B	MP
Wetzell	*	3-7	0-0	2-4	3	3	8	0	1	1	0	26
Mensah, N.	*	4-8	0-0	4-5	12	2	12	1	1	2	4	26
Feagin	*	1-10	0-3	1-1	4	2	3	3	0	0	0	27
Schakel	*	4-8	1-3	2-2	2	2	11	1	0	0	0	28
Flynn	*	3-13	2-4	1-2	5	0	9	1	2	1	0	35
Mitchell		4-11	2-4	3-4	9	4	13	1	3	10	1	25
Mensah, J.		0-1	0-0	1-2	1	2	1	0	0	0	0	5
Pulliam		1-2	0-0	0-0	1	1	2	1	1	1	0	12
Johnson		0-2	0-1	0-0	0	1	0	0	0	0	0	4
									-			
Seiko		0-1	0-0	0-0	1	0	0	0	0	0	0	12
Seiko Team		0-1	0-0	0-0	1	0	0	0	0	0	0	12

Halftime: San Diego State 30, San Jose State 25. F6%: San Jose State 38.2, San Diego State 31.7. 3F6%: San Diego State 31.3, San Jose State 30.8, FT%: San Diego State 70.0, San Jose State 63.6. Officials: Randy McCall, Kipp Kisssinger, Tom O'Neill. Technicals: none

SD Christian	FG	3FG	FT	R	F	TP	Α	TO	S	B	MP
Nyivih *	0-3	0-0	2-2	4	3	2	1	0	4	2	25
Chapotin *	0-0	0-0	0-0	2	2	0	0	2	2	0	11
Zhang *	0-3	0-2	0-0	0	0	0	0	0	0	0	6
Parsons *	3-7	0-1	0-0	4	2	6	0	2	0	0	18
Shelmidine *	2-6		0-0	0	4	4	3	1	0	0	21
Ruiz	0-3		0-0	4	0	0	1	0	1	0	17
Jackson	2-5		0-0	3	1	5	1	1	0	0	13
Gause	0-2	0-1	0-0	0	1	0	0	2	0	0	12
McKay	0-0	0-0	0-0	1	0	0	0	1	0	0	6
Combs	6-10		0-0	0	2	14	0	2	0	0	16
Funk	1-1		0-0	0	2	2	0	0	0	0	6
Gutierrez	0-1	0-1	0-0	1	0	0	0	1	0	0	6
Harris	3-8		0-0	2	1	6	2	0	1	0	18
Blea	1-7		3-3	0	2	5	0	2	0	0	10
Dean	2-4	0-1	0-0	6	2	4	0	2	0	0	15
Team				3				2			
Totals	20-60	3-20	5-5	30	22	48	8	18	8	2	200
San Diego St	ate FG	3FG	FT	R	F	TP	A	TO	s	В	MP
Wetzell *	7-10	0-1	3-4	6	1	17	1	1	2	1	19
Mensah, N. *	3-3	0-0	1-2	5	0	7	0	2	2	2	18
Feagin *	5-8	2-4	0-0	4	0	12	8	0	2	0	21
Schakel *	3-7	2-4	2-2	3	0	10	0	0	2	0	18
Flynn *	3-7	2-3	2-2	2	2	10	6	2	2	0	20
Johnson	1-5	0-1	3-4	6	1	5	1	1	0	0	21
Seiko	3-6	2-4	0-0	2	4	8	1	0	1	0	21
Pulliam	4-6	0-0	1-4	2	1	9	2	0	1	1	18
Mitchell	2-4	1-2	3-3	1	0	8	3	2	2	0	17
Narain	1-2	0-0	1-1	5	3	3	2	4	0	1	17
Giordano	1-3	1-3	0-0	1	0	3	0	0	0	0	6
Barnett	0-2	0-1	0-0	0	0	0	0	0	0	0	4
Team				6							
Totals	33-63	10-23	16-22	43	12	92	24	12	14	5	200

Halftime: San Diego State 45, SD Christian 27. FG%: San Diego State 52.4, SD Christian 33.3. 3FG%: San Diego State 43.5, SD Christian 15.0. FT%: SD Christian 100.0, San Diego State 72.7. Officials: Shawn Lehigh, Deron White, Wilson Holland. Technicals: none.

Utah		FG	3FG	FT	R	F	TP	A	TO	S	B	MF
Allen	*	6-14	3-5	6-8	6	3	21	2	3	0	0	34
Battin	*	1-4	0-1	2-2	4	3	4	0	0	0	0	23
Carlson	*	0-0	0-0	0-0	0	1	0	0	2	0	0	- 13
Gach	*	2-9	2-6	2-3	4	1	8	1	5	0	0	30
Jones	*	2-7	1-5	0-0	4	0	5	2	2	2	0	2
Jantunen		1-5	0-1	2-2	5	3	4	2	0	1	0	20
Thioune		1-1	0-0	0-0	2	4	2	0	1	0	0	12
Benchley		0-1	0-1	0-0	1	0	0	0	0	0	0	
Plummer		2-4	1-1	0-0	1	1	5	0	1	0	0	1
Ballstaedt		0-2	0-0	0-0	0	0	0	0	0	0	0	1
Van Komen		0-0	0-0	0-0	0	0	0	0	0	0	2	1
Haddock		0-0	0-0	3-4	0	0	3	0	0	0	0	1
King		0-1	0-1	0-0	0	0	0	0	0	0	0	1
					2				3			
Team												
Team Totals		15-48	7-23	15-19	29	16	52	7	17	3	2	200
Totals					29			-	17	-	-	
Totals San Diego		nte FG	3FG	FT	29 R	F	TP	A	17 TO	s	В	M
Totals	Sto *		3FG 1-3		29	F		A	17 <u>TO</u> 2	-	-	M
Totals San Diego		<u>ite FG</u> 6-12 6-8	3FG	FT	29 R 6 6	F 3 3	TP	A 0 1	17 TO 2 2	s	В	MI 27
Totals San Diego Wetzell Mensah, N. Feagin	*	<u>ite FG</u> 6-12	3FG 1-3	FT 1-4	29 R 6	F 3 3 2	TP 14	A	17 <u>TO</u> 2	S 0	B 0	21 24 24
Totals <u>San Diego</u> Wetzell Mensah, N.	*	<u>ite FG</u> 6-12 6-8	3FG 1-3 0-0	FT 1-4 2-2	29 R 6 6 5 4	F 3 3 2 2	TP 14 14	A 0 1 4 1	17 TO 2 2	S 0 1 0 0	B 0 1	MI 21 24 21
Totals <u>San Diego</u> Wetzell Mensah, N. Feagin Schakel Flynn	* * *	nte FG 6-12 6-8 0-3 2-7 5-10	3FG 1-3 0-0 0-1	FT 1-4 2-2 0-0 2-2 4-5	29 R 6 5 4 3	F 3 3 2 2 0	TP 14 14 0 8 16	A 0 1 4 1 8	17 TO 2 2 2 2	S 0 1 0 0 2	B 0 1 0	MI 21 24 21 21 31
Totals <u>San Diego</u> Wetzell Mensah, N. Feagin Schakel Flynn Mitchell	* * *	tte FG 6-12 6-8 0-3 2-7	3FG 1-3 0-0 0-1 2-5	FT 1-4 2-2 0-0 2-2	29 R 6 6 5 4	F 3 3 2 2	TP 14 14 0 8	A 0 1 4 1	17 TO 2 2 2 1	S 0 1 0 0	B 0 1 0 0	MI 21 24 21 21 31
Totals <u>San Diego</u> Wetzell Mensah, N. Feagin Schakel Flynn	* * *	nte FG 6-12 6-8 0-3 2-7 5-10	3FG 1-3 0-0 0-1 2-5 2-4	FT 1-4 2-2 0-0 2-2 4-5	29 R 6 5 4 3	F 3 3 2 2 0	TP 14 14 0 8 16	A 0 1 4 1 8	17 TO 2 2 2 1 0	S 0 1 0 0 2	B 0 1 0 0 1	MI 22 24 25 25 31 24
Totals <u>San Diego</u> Wetzell Mensah, N. Feagin Schakel Flynn Mitchell	* * *	nte FG 6-12 6-8 0-3 2-7 5-10 3-10	3FG 1-3 0-0 0-1 2-5 2-4 1-6	FT 1-4 2-2 0-0 2-2 4-5 0-0	29 R 6 5 4 3 3	F 3 3 2 2 0 2	TP 14 14 0 8 16 7	A 0 1 4 1 8 1	17 TO 2 2 2 1 0 1	S 0 1 0 0 2 3	B 0 1 0 0 1 0	MI 2 2 2 2 3 3 2 4 1
Totals San Diego Wetzell Mensah, N. Feagin Schakel Flynn Mitchell Pulliam	* * *	tte FG 6-12 6-8 0-3 2-7 5-10 3-10 1-2	3FG 1-3 0-0 0-1 2-5 2-4 1-6 0-0	FT 1-4 2-2 0-0 2-2 4-5 0-0 0-0	29 R 6 5 4 3 3 4	F 3 3 2 2 0 2 2 0 2	TP 14 14 0 8 16 7 2	A 0 1 4 1 8 1 3	17 TO 2 2 2 1 0 1 1	S 0 1 0 0 2 3 1	B 0 1 0 0 1 0 0	MI 2 2 2 2 3 2 3 2 1
Totals San Diego Wetzell Mensah, N. Feagin Schakel Flynn Mitchell Pulliam Mensah, J. Seiko Johnson	* * *	tte FG 6-12 6-8 0-3 2-7 5-10 3-10 1-2 2-4	3FG 1-3 0-0 0-1 2-5 2-4 1-6 0-0 0-0	FT 1-4 2-2 0-0 2-2 4-5 0-0 0-0 0-0 0-0	29 R 6 5 4 3 3 4 0	F 3 3 2 2 0 2 2 1 2 1 2 0	TP 14 14 0 8 16 7 2 4 8 4 8	A 0 1 4 1 8 1 3 0	17 TO 2 2 2 1 0 1 1 0	S 0 1 0 2 3 1 0	B 0 1 0 0 1 0 0 1	MR 24 24 25 33 24 15 11
Totals San Diego Wetzell Mensah, N. Feagin Schakel Flynn Mitchell Pulliam Mensah, J. Seiko	* * *	tte FG 6-12 6-8 0-3 2-7 5-10 3-10 1-2 2-4 3-0	3FG 1-3 0-0 0-1 2-5 2-4 1-6 0-0 0-0 2-2	FT 1-4 2-2 0-0 2-2 4-5 0-0 0-0 0-0 0-0 0-0	29 R 6 5 4 3 3 4 0 0	F 3 3 2 2 0 2 2 1 2	TP 14 14 0 8 16 7 2 4 8	A 0 1 4 1 8 1 3 0 0	17 2 2 2 1 0 1 1 0 0	S 0 1 0 2 3 1 0 0	B 0 1 0 0 1 0 0 1 0 1 0	MR 24 25 25 35 24 15 11
Totals San Diego Wetzell Mensah, N. Feagin Schakel Flynn Mitchell Pulliam Mensah, J. Seiko Johnson	* * *	te FG 6-12 6-8 0-3 2-7 5-10 3-10 1-2 2-4 3-0 2-2	3FG 1-3 0-0 0-1 2-5 2-4 1-6 0-0 0-0 2-2 0-0	FT 1-4 2-2 0-0 2-2 4-5 0-0 0-0 0-0 0-0 0-0 0-0 0-0	29 R 6 6 5 4 3 3 4 0 0 1	F 3 3 2 2 0 2 2 1 2 1 2 0	TP 14 14 0 8 16 7 2 4 8 4 8	A 0 1 4 1 8 1 3 0 0 0	17 70 2 2 2 1 0 1 1 0 0 0 0	S 0 1 0 2 3 1 0 0 0	B 0 1 0 1 0 0 1 0 0 1 0 0	MI 2 2 2 2 2 3 3 2 1 1
Totals San Diego Wetzell Mensah, N. Feagin Schakel Flynn Mitchell Pulliam Mensah, J. Seiko Johnson Giordano	* * *	te FG 6-12 6-8 0-3 2-7 5-10 3-10 1-2 2-4 3-0 2-2 1-1	3FG 1-3 0-0 0-1 2-5 2-4 1-6 0-0 0-0 2-2 0-0 1-1	FT 1-4 2-2 0-0 2-2 4-5 0-0 0-0 0-0 0-0 0-0 0-0 0-0 0	R 6 5 4 3 3 4 0 0 1 0	F 3 3 2 2 0 2 2 1 2 1 2 0 0 2 0 2 0 0 2 0 0 0 0	TP 14 14 0 8 16 7 2 4 8 4 3	A 0 1 4 1 8 1 3 0 0 0 0 1	17 2 2 2 1 0 1 1 0 0 0 0 0	S 0 1 0 2 3 1 0 0 0 0	B 0 1 0 1 0 0 1 0 0 0 0	

Halftime: San Diego State 29, Utah 19. FG%: San Diego State 49.2, Utah 31.3. 3FG%: San Diego State 40.9, Utah 30.4. FT%: Utah 78.9, San Diego State 69.2. Officials: Deron White, Ryan Holmes, Tom Spitzmagel. Technicals: none.





GAME 13 No. 15 San Diego State 73 Cal Poly 57

> Dec. 28, 2019 | San Diego, Calif. Viejas Arena | Att.: 12,414

SAN DIEGO -- San Diego State didn't look anything like the nation's 15thranked team for a long stretch of the first half against scrappy Cal Poly.

The Aztecs missed inside shots, had free throws clang off the rim and big man Yanni Wetzell and guard KJ Feagin air-balled 3-point shots. And then the stunner: The Mustangs raced back from a 10-point deficit to

and then the stunner: the Mustangs raced back from a 10-point dericit to take a 23-22 lead to hush the crowd at Viejas Arena. That's when SDSU finally woke up. Wetzell started a 9-0 run that closed the

first half and the Aztecs won 73-57 to continue their best start in nine seasons. Malachi Flynn scored 14 points and Wetzell and Jordan Schakel added 12

points apiece for the Aztecs (13-0), who are one of three undefeated teams nationally.

SDSU remains on its hottest start since 2010-11, when it opened 20-0 behind Kawhi Leonard and reached the Sweet 16 for the first time before finishing 34-3. SDSU, Auburn and Liberty are the nation's only undefeated teams.

After leading just 31-23 at halftime, SDSU opened it up early in the first half. Flynn hit two long 3-pointers, including one that banked in, and Feagin also hit a shot from behind the arc. Wetzell, a New Zealander, made three close in shots to help the Aztecs take a 50-31 lead.

Kyle Colvin scored 13 points and Junior Ballard had 12 for the Mustangs. Alimamy Koroma had 12 rebounds.

The Aztecs frittered away an early 18-8 lead and let the Mustangs go ahead 23-22 on Koroma's two free throws with 2:41 before halftime. The Mustangs also got 3-pointers by Colvin and Ballard in surprising the Aztecs.

SDSU turned it on in the final 1:40 to take a 31-23 halftime lead. After Matt Mitchell missed a 3-pointer, Koroma rebounded but Wetzell stole the ball and scored. Flynn and Schakel had layups before Mitchell followed Flynn's missed 3 with a slam dunk, was fouled and made the free throw.

SDSU forced a season-high 23 turnovers.

	FG	3FG	FT	R	F	TP	A	TO	S	В	MP
*	1-2	0-0	3-4	2	3	5	1	0	0	0	21
*	0-6	0-1	3-4	12	3	3	0	3	1	1	25
*	0-3	0-0	3-6	1	0	3	2	3	1	1	25
*	3-10	1-4	0-0	4	2	7	0	3	0	3	23
*	4-12	1-5	3-3	5	3	12	0	3	0	0	28
	0-2	0-1	1-2	2	3	1	2	1	0	0	15
	0-2	0-2	0-0	2	3	0	0	0	0	0	8
	2-2	2-2	0-0	0	0	6	0	1	0	0	4
	0-0	0-0	0-0	0	1	0	1	0	0	0	3
	0-1	0-0	0-2	3	1	0	0	0	0	0	4
	3-5	1-3	0-0	0	3	7	1	1	0	1	20
	5-7	3-5	0-1	6	4	12	1	7	0	2	24
				3				1			
	18-52	8-23	13-22	40	26	57	8	23	2	8	200
		3FG		R	F	TP	A	TO	S	B	MP
*	5-10	0-1	2-6	8		12	0	2	0	2	27
*	2-2	0-0	0-0	4	2	4	0	1	2	0	14
*	2-7	1-5	2-2	1	3	7	4	2	0	0	26
*	4-8	1-4	3-4	7	2	12	0	0	0	0	20
*	4-12	3-8	3-4	5	1	14	7	3	0	5	35
	0-1	0-1	0-2	2	0	0	2	1	0	0	7
	1-4	0-3	0-0	0	1	2	2	0	0	1	15
	2-3	1-2	2-2	5	1	7	1	1	0	0	16
	2-7	0-3	4-5	1	2	8	0	1	1	2	25
	0-0	0-0	0-0	0	0	0	0	0	0	0	1
	0-0 0-0	0-0 0-0		0 0	0 0	0 1	0 1	0 0	0 0	0 0	1
				•	-	•	-	•	-	-	
	* * * * * *	* 1-2 * 0-6 * 0-3 * 3-10 * 4-12 0-2 2-22 0-0 0-1 3-5 5-7 18-52 State FG * 5-10 * 2-7 * 2-7 * 4-8 * 4-12 0-1 1-4 * 2-3	* 1-2 0-0 * 0-6 0-1 * 3-10 1-4 * 4-12 1-5 0-2 0-1 0-2 0-2 2-2 2-2 0-0 0-0 0-1 0-0 3-5 1-3 5-7 3-5 * 5-10 0-1 * 2-2 0-0 * 5-10 0-1 * 2-2 0-0 * 5-10 0-1 * 4-8 1-4 * 4-12 3-8 0-1 0-1 1-4 -3 2-3 -4 * 4-12 3-8 0-1 0-1 1-4 -3 2-3 -2 1-5 * -1 -1 -1 -1 -1 -1 -1 -1 -1 -1	* 1-2 0.0 3.4 * 0.6 0.1 3.4 * 0.3 0.0 3.6 * 3.10 1.4 0.0 * 4.12 1.5 3.3 0.2 0.1 1.2 0.2 0.2 0.0 2.2 2.2 0.0 0.4 0.0 0.0 0.1 0.0 0.2 3.5 1.3 0.0 5.7 3.5 0.1 * 5.10 0.1 2.6 * 5.2 0.0 0.0 * 2.7 1.5 2.2 State FG 3FG FI * 5.10 0.1 2.6 * 4.8 1.4 3.4 * 4.12 3.8 3.4 0.1 0.1 0.1 0.2 * 4.8 1.4 3.4							

Totals 25-60 6-2717-27 37 18 73 17 11 3 11 200

Halftime: San Diego State 31, Cal Poly 23. FG%: San Diego State 41.7, Cal Poly 34.6. 3FG%: Cal Poly 34.8, San Diego State 22.2. FT%: San Diego State 63.0, Cal Poly 59.1. Officials: Chris Rastatter, Mike Scyphers, Brady Chelette. Technicals: none.



GAME 14 No. 13 San Diego State 61 Fresno State 52

> Jan. 1, 2020 | San Diego, Calif. Viejas Arena | Att.: 12,414

SAN DIEGO -- Undefeated and 13th-ranked San Diego State passed the first test of its toughest stretch of the season when it outlasted old friend Justin Hutson and undermanned Fresno State.

Malachi Flynn scored 16 points and Matt Mitchell had 15 for SDSU, which beat the Bulldogs 61-52 Wednesday to remain one of two undefeated teams nationally.

Mitchell had three big baskets in the second half in his first start of the season and Flynn, a transfer guard, scored his 1,000th career point as SDSU (14-0, 3-0 Mountain West) remains on its hottest start in nine seasons. The Aztecs haven't been this good since 2010-11, when they opened 20-0 behind Kawhi Leonard and reached the Sweet 16 for the first time before finishing 34-3.

SDSU and Auburn remain the nation's only undefeated teams. The Aztecs snapped a five-game losing streak to the Bulldogs, who had won their last three games at Viejas Arena.

Jarred Hyder scored 23 for Fresno State (4-10, 0-3), which was without leading scorer Nate Grimes, out with a wrist injury.

Mitchell, starting in place of sophomore forward Nathan Menshah (respiratory ailment) hit a long jumper just inside of nine minutes to go and then drained a 3-pointer for a 46-36 lead.

Earlier in the half, Mitchell had a nice spin-move layup followed by a free throw, and then Flynn made a pretty left-handed layup gave SDSU a 33-23 lead.

Joel Mensah had consecutive baskets to help give SDSU a cushion after the Bulldogs had pulled within five points with 13 minutes to play.

Flynn and KJ Feagin scored four points apiece during a 10-0 run at the end of the first half that gave the Aztecs a 25-17 lead after they struggled earlier against the Bulldogs.

Flynn started the run with a 3-pointer with 5:14 to go and added a free throw after a technical foul against Mustafa Lawrence. Flynn fed Feagin for a baseline reverse layup, Feagin hit a jumper and Trey Pulliam made a runner.

Fresno State had taken an early lead after 3-pointers by Hyder and New Williams.

Fresno Sta	te	FG	3FG	FT	R	F	TP	Α	TO	S	B	MP
Robinson	*	4-5	0-0	3-5	3	4	11	0	3	2	0	25
Diouf	*	1-2	0-0	0-0	3	4	2	0	3	1	0	16
Williams	*	2-12	1-5	0-0	5	0	5	0	3	0	2	38
Lawrence	*	2-7	1-4	0-0	2	1	5	0	2	0	1	15
Agau	*	1-7	0-3	0-0	8	3	2	1	4	0	0	33
Hyder		8-17	2-7	5-5	5	0	23	2	1	0	2	37
Holland		0-1	0-0	4-6	7	3	4	1	0	0	0	29
Rojas		0-1	0-1	0-0	0	0	0	0	0	1	0	7
Team					1				2			
Totals		18-52	4-20	12-16	34	15	52	4	18	4	5	200
San Diego	Sta	te FG	3FG	FT	R	F	TP	A	TO	s	B	MP
Wetzell	*	2-3	0-0	1-3	8	4	5	2	3	0	1	21
Mitchell	*						2	7	3	0		21
	*	3-6	1-1	8-9	6	4	15	1	3 3	1	1	35
	*	3-6 3-9	1-1 1-3	8-9 0-0	6 5			-		-		
Feagin Schakel					-	4	15	1	3	1	i	35
Feagin	*	3-9	1-3	0-0	5	4	15 7	1	3 5	1 0	1 0	35 35
Feagin Schakel Flynn	*	3-9 1-7	1-3 0-4	0-0 2-2	5 2	4 1 4	15 7 4	1 2 1	3 5 1	1 0 0	1 0 1	35 35 23
Feagin Schakel	*	3-9 1-7 6-13	1-3 0-4 1-2	0-0 2-2 3-3	5 2 5	4 1 4 0	15 7 4 16	1 2 1 1	3 5 1 1	1 0 0 0	1 0 1 0	35 35 23 33
Feagin Schakel Flynn Seiko	*	3-9 1-7 6-13 0-0	1-3 0-4 1-2 0-0	0-0 2-2 3-3 0-0	5 2 5 1	4 1 4 0 1	15 7 4 16 0	1 2 1 1 2	3 5 1 1 0	1 0 0 0 0	1 0 1 0 0	35 35 23 33 12
Feagin Schakel Flynn Seiko Pulliam	*	3-9 1-7 6-13 0-0 3-6	1-3 0-4 1-2 0-0 0-1	0-0 2-2 3-3 0-0 0-0	5 2 5 1 1	4 1 4 0 1 1	15 7 4 16 0 6	1 2 1 1 2 3	3 5 1 1 0 0	1 0 0 0 0	1 0 1 0 0 0	35 35 23 33 12 23
Feagin Schakel Flynn Seiko Pulliam Narain	*	3-9 1-7 6-13 0-0 3-6 0-1	1-3 0-4 1-2 0-0 0-1 0-1	0-0 2-2 3-3 0-0 0-0 0-0	5 2 5 1 1 0	4 1 4 0 1 1 0	15 7 4 16 0 6 0	1 2 1 1 2 3 0	3 5 1 0 0 0	1 0 0 0 0 0 0	1 0 1 0 0 0 0	35 35 23 33 12 23 23 2

Halftime: San Diego State 25, Fresno State 17. FG%: San Diego State 44.9, Fresno State 34.6. **3FG%**: San Diego State 25.0, Fresno State 20.0. FT%: San Diego State 82.4, Fresno State 75.0. Officials: Randy McCall, Eric Curry, Bo Boroski. Technicals: Mustafa Lawrence (Fresno State).



Jan. 4, 2020 | Logan, Utah Dee Glen Smith Spectrum | Att.: 10,017

LOGAN, Utah -- Stout defense is a cornerstone of success for San Diego State this season. It certainly helped the No. 13 Aztecs extend their unbeaten start in a tough road environment.

Malachi Flynn scored 22 points, Matt Mitchell added 19 and San Diego State beat Utah State 77-68 on Saturday night to improve to 15-0. The Aztecs own the nation's longest winning streak. Auburn is the only other undefeated Division I team.

San Diego State (15-0, 4-0 Mountain West) snapped the Aggies' 15-game home winning streak and beat them for the 12th time in the last 14 meetings. The Aztecs shot 51% from the field and scored 13 points off 11 turnovers.

Sam Merrill had 26 points and Neemias Queta added 15 points and 14 rebounds for the Aggies. Utah State (13-4, 2-2) lost back-to-back games for the first time since coach Craig Smith took over the program before the start of the 2018-19 season.

Consecutive 3-pointers from Flynn and Mitchell sparked a 10-1 run that helped the Aztecs take a 21-12 lead with 7:18 left in the first half. Flynn's outside basket barely beat the shot-clock buzzer before a media timeout. Utah State enabled the run by going more than five minutes without scoring.

San Diego State made six straight baskets to stay in front after the Aggies started to hit shots. Trey Pulliam capped the stretch with a jumper to give the Aztecs their largest first-half lead at 34-23.

Many of their first-half baskets came after executing high ball screens to perfection. San Diego State forced Utah State to defend late into the shot clock on possession after possession.

The Aztecs eventually built a 16-point lead early in the second half, going up 53-37 when Jordan Schakel buried a 3-pointer to cap a string of three straight San Diego State baskets.

Diogo Brito and Merrill nailed successive 3s to spark a 12-3 run. Queta finished it off with a dunk that cut the Aztecs' lead to 56-49.

Mitchell scored back-to-back baskets to keep the Aggies from getting closer. They helped San Diego State open a 63-50 lead with 5:41 left.

San Diego State outrebounded Utah State 34-30 and had four players with at least five rebounds. Mitchell led the way with a team-high seven. The Aztecs have finished with more rebounds than 11 of their 15 opponents this season.

San Diego	Sta	te FG	3FG	FT	R	F	TP	Α	TO	S	B	MP
Wetzell	*	5-11	0-1	0-2	3	4	10	1	4	0	0	30
Mitchell	*	7-11	3-4	2-2	7	4	19	1	2	1	2	32
Feagin	*	2-8	1-4	1-2	5	3	6	2	2	1	1	32
Schakel	*	4-6	3-4	0-0	2	1	11	0	2	0	0	31
Flynn	*	5-9	2-5	10-10	5	3	22	4	2	0	1	31
Seiko		0-1	0-1	0-0	2	2	0	0	0	0	0	12
Pulliam		3-5	0-0	1-1	1	1	7	5	2	0	1	22
Narain		1-2	0-1	0-0	4	2	2	0	0	0	0	8
Mensah, J.		0-0	0-0	0-0	0	0	0	0	0	0	0	2
Team					3							
Totals	2	27-53	9-20	14-17	34	20	77	13	14	2	5	200
Utah Stat	е	FG	3FG	FT	R	F	TP	A	TO	S	В	MP
Bean	*	4-7	0-1	0-0	4	2	8	2	1	1	3	28
Queta	*	5-8	0-0	5-7	14	3	15	3	3	3	1	30
Merrill	*	8-21	3-12	7-8	1	3	26	1	2	0	2	38
n .									4		7	50
Porter	*	3-6	1-2	2-5	2	4	9	5	ĺ	Ö	Ó	36
Porter Miller	*	3-6 1-5	1-2 0-3		2	-					-	
				2-5	-	4	9	5	1	0	0	36
Miller		1-5	0-3	2-5 0-0	2	4 1	9 2	5	1 1	0 0	0	36 29
Miller Bairstow		1-5 1-1	0-3 1-1	2-5 0-0 0-0	2 0	4 1 0	9 2 3	5 2 0	1 1 0	0 0 0	0 0 0	36 29 4
Miller Bairstow Anderson		1-5 1-1 0-2	0-3 1-1 0-1	2-5 0-0 0-0 0-0	2 0 0	4 1 0 0	9 2 3 0	5 2 0 1	1 1 0 0	0 0 0 0	0 0 0 0	36 29 4 6
Miller Bairstow Anderson Brito		1-5 1-1 0-2 1-3	0-3 1-1 0-1 1-3	2-5 0-0 0-0 0-0 2-4	2 0 0 5	4 1 0 0 3	9 2 3 0 5	5 2 0 1 2	1 1 0 0 3	0 0 0 0	0 0 0 0 1	36 29 4 6 23

Halftime: San Diego State 34, Utah State 27. F6%: San Diego State 50.9, YUtah State 42.6. 3F6%: San Diego State 45.0, Utah State 26.1. FT%: San Diego State 82.4, Utah State 66.7. Officials: Tony Padilla, Michael Irving, Rick O'Neill. Technicals: none.





GAME 16 No. 7 San Diego State 72 Wvomina 52

Jan. 8. 2020 | Laramie, Wvo. Areng-Auditorium | Att.: 2.941

LARAMIE, Wyo. -- The seventh-ranked and undefeated San Diego State Aztecs were ready for whatever awaited them in Laramie.

They planned ahead to deal with the 7,220-foot elevation, which can sap a player's strength. They had no intention of being upset by the Wyoming Cowboys, who have beaten ranked Aztecs teams before, but not this night.

Malachi Flynn scored 19 points, Yanni Wetzell added 17 and the the Aztecs beat Wyoming 72-52 on Wednesday night to remain one of the nation's two undefeated teams

San Diego State (16-0, 5-0 Mountain West) continued its hottest start since 2010-11, when it opened 20-0 behind Kawhi Leonard and reached the Sweet 16 for the first time, finishing a school-record 34-3.

Jordan Schakel added 11 points for the Aztecs, whose 16-game winning streak is the longest in the country. San Diego State and Auburn are the nation's only undefeated teams. Auburn beat Vanderbilt on Wednesday night to improve to 14-0.

To combat the elevation, coach Brian Dutcher had the Aztecs return home Sunday after winning at Utah State on Saturday night. They then took a charter flight to Wyoming on Tuesday night.

The plan worked. San Diego State was a little sloppy early and let Wyoming get within three points on Hunter Maldonado's 3-pointer with just less than eight minutes left in the first half.

San Diego State then closed the half on a 14-6 run to take a 32-21 lead. Wetzell arabbed Flynn's missed 3 for a dunk and then fed Adam Seiko for a layup. Schakel hit two 3-pointers while Seiko and Flynn each added a bucket.

San Diego State lost the last two times it played in Laramie while in the Top 25, 68-62 as the fifth-ranked team on Feb. 11, 2014, and 58-45 as No. 15 on lan 19 2013

Flynn, Schakel and KJ Feagin each hit a 3-pointer in the first four minutes of the second half to push the lead to 47-30

Hunter Maldonado scored 18 points for Wyoming (5-11, 0-5), the

conference's last-place team. Hunter Thompson added 15 for the Cowboys, who lost their third straight.

The short-handed Aztecs continued to be without Nathan Mensah (respiratory ailment) and Aguek Arop (shoulder), and Joel Mensah was sidelined with back spasms.

San Diego	Sto	ite FG	3FG	FT	R	F	TP	A	TO	S	B	MP
Wetzell	*	7-7	0-0	3-3	4	2	17	2	2	0	1	26
Mitchell	*	1-7	0-3	3-3	8	1	5	1	0	0	0	27
Feagin	*	3-5	1-2	0-0	2	3	7	1	4	0	1	22
Schakel	*	3-7	3-6	2-2	7	2	11	1	1	0	2	28
Flynn	*	7-15	2-7	3-3	3	0	19	4	1	0	3	33
Johnson		1-1	1-1	2-2	1	0	5	0	0	0	0	6
Seiko		2-4	1-3	0-0	0	1	5	2	0	0	0	19
Pulliam		0-0	0-0	1-2	1	2	1	2	0	0	1	22
Narain		1-1	0-0	0-0	2	2	2	0	1	0	0	15
Giordano		0-1	0-1	0-0	0	1	0	0	0	0	0	2
Team						2						
Totals		25-48	8-23	14-15	30	14	72	13	10	0	8	200
Wyoming		FG	3FG	FT	R	F	TP	A	TO	S	B	MP
Thompson	*	6-13	1-4	2-3	5	2	15	0	3	2	0	31
Hendricks	*	0-5	0-4	3-4	5	2	3	3	1	0	0	38
Banks	*	1-1	0-0	0-0	3	0	2	1	1	0	0	18
Foster	*	2-7	1-5	2-3	5	2	7	0	3	0	1	33
Maldonado	*	6-20	3-7	3-4	7	4	18	2	2	0	2	37
Marble		2-4	0-1	2-2	0	4	6	0	0	0	1	24
Fronstrom		0-0	0-0	0-0	0	0	0	0	0	0	0	1
Taylor		0-0	0-0	1-2	1	0	1	0	1	0	0	9
Milton		0-1	0-1	0-0	0	0	0	1	0	0	0	9
Team					1							
Totals		17-51	5-22	13-18	27	14	52	7	11	2	4	200

Halftime: San Diego State 32, Wyoming 21. FG%: San Diego State 52.1, Wyoming 33.3. 3FG%: San Diego State 34.8, Wyoming 22.7. FT%: San Diego State 93.3, Wyoming 72.2. Officials: Bob Staffen, Keith Kimble, Kelly Pfeifer. Technicals: Matt Mitchell (San Diego State),



GAME 17 No. 7 San Diego State 83 **Boise State 65**

> Jan. 11, 2020 | San Diego, Calif. Viejas Arena | Att.: 12,414

SAN DIEGO -- With Viejas Arena rocking like it did during Kawhi Leonard's short stay at San Diego State, KJ Feagin and the No. 7 Aztecs knocked out Boise State in the opening minutes.

Feagin made three 3-pointers in the first seven minutes and Malachi Flynn added two, helping the Aztecs race to a 14-point lead. They never let up, beating the Broncos 83-65 on Saturday night to remain undefeated and continue chasing school history.

Feagin scored 16 of his season-high 23 points in the first half, Yanni Wetzell added 20 and Flynn had 19 for the Aztecs (17-0, 6-0 Mountain West). San Diego State and Auburn remain the nation's only undefeated teams.

"From the first jumper I knew that it was going to be one of those breakout games," said Feagin, a graduate transfer from Santa Clara. "I'm just happy to get out of that slump I was in, so now it's about stringing some good games along and not letting it be just one out of the few games that I play well."

Feagin made four 3-pointers to help SDSU to a 48-25 halftime lead.

"KJ Feagin showed up offensively," coach Brian Dutcher said. "He's been good all year so everybody's been waiting for the breakout game and this is definitely the breakout aame."

SDSU continued its hottest start since 2010-11, when it opened 20-0 behind Leonard and reached the Sweet 16 for the first time before finishing a school-record 34-3

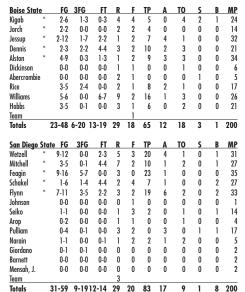
RJ Williams scored 16 for Boise State (11-7, 3-3).

The Aztecs gave the sellout crowd plenty to cheer about. After they took a 23-9 lead, BSU pulled within eight points on Williams' slam dunk, but the Aztecs answered with an 18-2 run to blow it open.

Feagin made consecutive shots for a 33-19 lead, Jordan Schakel drained a 3 and Wetzell had a lavup. Flynn and Wetzell made impressive shots on consecutive possessions for a 45-21 lead. Flynn dribbled between his legs, stepped back and hit a long 3. Wetzell made a post-up hook.

Feagin matched his season high of 13 with more than 6 1/2 minutes left in the first half. His previous season high was against Grand Canyon on Nov. 13. BSU tied its season-high with 18 turnovers.

"They just blitzkrieged us," Boise State coach Leon Rice said. "We tried to help on the post a little bit and whack, whack, whack, three 3s.



Halftime: San Diego State 48, Boise State 25. FG%: San Diego State 52.5, Boise State 47.9. 3FG%: San Diego State 47.4, Boise State 30.0. FT%: San Diego State 85.7, Boise State 68.4. Officials: Gregory Nixon, Deldre Carr, Brad Gaston. Technicals: none.



GAME 18 No. 7 San Diego State 64 Fresno State 55

> Jan. 14. 2020 | Fresno, Calif. Save Mart Center | Att.: 6,773

FRESNO, Calif. -- San Diego State won't make any scoring highlight reels with games like their one against Fresno State, yet the Aztecs might make it deep into the NCAA Tournament. In a contest in which they had no 3-point game, the No. 7 the Aztecs relied on a suffocating defense to shut down Fresno State 64-55 on Tuesday night.

San Diego State (18-0, 7-0 Mountain West Conference) remains one of two unbeaten teams in Division 1, along with Auburn. The Aztecs extended two nation-leading streaks: 18 consecutive victories, and nine straight road or neutral-site wins.

"I was leaving the hotel (earlier) and saw Clemson beat Duke on the road," Aztecs coach Brian Dutcher said. "I told these guys, 'Everyone knows you're ranked and they bring their best effort. Enjoy every one of them. What you're doing is not easy. Winning on the road is the hardest thing in basketball. Your perfect record on the road is unheard of."

San Diego State hasn't been 18-0 since the 2010-11 team advanced to the Sweet 16. The Aztecs experienced just their fifth victory by single digits, due in part to an offense that missed 15 of 18 3-point attempts and had no offensive rebounds in the first 30 minutes.

"Both teams did a good job on defense, said guard Malachi Flynn, who led all scorers with 20 points. "They did a really good job of making us make shots.

It took a 7-0 run in the final 5:32 of the first half to give the Aztecs a 26-21 lead at the break, and a meandering 11-6 run to open the second half for a 37-27 lead. The latter run was punctuated by Flynn's midcourt steal and layup. A 10-point lead qualified as a blowout, the way the Aztecs play defense

Fresno State (5-12, 1-5) shot 28.6% in the first half, and 36.4% overall.

"Points were hard to come by." Dutcher said. "You have to love the aame to enjoy that game. We can suffer through bad offense because our defense is so good. We may struggle shooting but we're going to be in the game because our defense never falters.

"Defense travels,"he said

Orlando Robinson led the Bulldogs with 18 points.

					_	_					_	
<u>San Diego</u>	Sto		3FG	FT	R	F	TP	A	TO	S	B	MP
Wetzell	*	7-14	0-1	3-3	6	3	17	2	1	1	0	36
Mitchell	*	3-7	1-5	3-4	8	5	10	0	2	1	0	31
Feagin	*	3-7	1-3	0-0	5	0	7	2	2	1	0	35
Schakel	*	0-3	0-2	0-0	0	2	0	1	0	0	0	22
Flynn	*	7-14	1-6	7-7	5	3	22	2	3	0	1	40
Seiko		0-1	0-1	0-0	0	0	0	0	0	0	0	6
Arop		2-2	0-0	0-0	1	0	4	1	0	0	0	9
Pulliam		1-2	0-0	0-0	3	0	2	1	1	0	0	12
Narain		1-1	0-0	0-0	0	1	2	0	1	0	0	9
Team						3						
Totals		24-51	3-18 1	3-14	31	14	64	9	10	3	1	200
Fresno Sto	ite	FG	3FG	FT	R	F	TP	Α	TO	S	В	MP
Robinson	*	6-12	0-1	6-6	6	2	18	2	3	1	2	33
Grimes	*	1-5	0-1	2-2	7	2	4	0	1	0	0	30
Williams	*	5-8	3-5	2-3	1	3	15	2	0	0	1	32
Hyder	*	1-8	0-1	0-0	4	2	2	2	1	0	0	34
Holland	*	1-3	1-3	0-0	5	2	3	0	2	0	0	28
Blackwell		1-4	0-3	0-0	3	0	2	1	3	0	1	19
Campbell		5-15	1-3	0-0	4	2	11	0	1	1	0	24
Team			-		2							
Totals		20-55	5-171	0-11	32	13	55	7	12	2	4	200

Halftime: San Diego State 26, Fresno State 21, FG%: San Diego State 47, 1, Fresno State 36.4. 3FG%: Fresno State 29.4, San Diego State 16.7. FT%: San Diego State 92.9, Fresno State 90.9. Officials: Randy McCall, Verne Harris, Michael Irving. Technicals: none





GAME 19 No. 7 San Diego State 68 Nevada 55

Jan. 18, 2020 | San Diego, Calif. Viejas Arena | Att.: 12,414

SAN DIEGO -- San Diego State home basketball games are starting to feel like they did back in the Kawhi Leonard era, when a packed Viejas Arena rocked and the Aztecs reached the Sweet 16 for the first time.

This time, it's a trio of transfers leading the No. 7 Aztecs back into national prominence. New Zealander Yanni Wetzell stepped up with 17 points and a career-high 16 rebounds Saturday night for SDSU, which got hot in the second half and beat Nevada 68-55 to remain the nation's only undefeated team.

The Aztecs pulled within one of the best opening streak in school history, a 20-0 run led by Leonard in 2010-11. That team finished a school-best 34-3.

With fellow big man Nathan Mensah missing his sixth straight game with a respiratory ailment, Wetzell had his best game with SDSU.

"I was just that much more extra aggressive," said Wetzell, a graduate transfer from Vanderbilt. "We were down a couple at half and I knew that as a fifth-year senior I had to step up and try to lead these guys a little. I was just trying to be as aggressive as I can on the boards."

Wetzell's only mistake, it seemed, was an inadvertent tip-in that gave Nevada its only points during a 17-2 Aztecs run in the second half.

Malachi Flynn scored 14 points for San Diego State (19-0, 8-0 Mountain West), and Jordan Schakel had 12. Matt Mitchell added 11 points.

Trailing 35-33 at halftime, SDSU changed up its ball-screen defense and staggered Nevada to send a charge through Viejas Arena.

Jalen Harris, the Mountain West's second-leading scorer, had 16 of his 19 points in the first half for Nevada (11-8, 4-3), which withered offensively in the . second half. Jazz Johnson scored 13.

Nevada shot 14.7% in the second half and 28.1% for the game.

SDSU trailed 35-33 at halftime, but grabbed control in the opening minutes of the second half. Wetzell fed Schakel for a 3, Mitchell had a reverse layup and Flynn made a layup for a 40-35 lead, forcing Alford to take a timeout and firing up the crowd.

Nevada tied it at 40 when Johnson made a layup and then hit a 3.

But SDSU quickly jumped to an eight-point lead on Mitchell's bucket off a rebound, a free throw by KJ Feagin, a corner 3 by Mitchell and a jumper by Wetzell

SDSU shut down the Wolf Pack after that.

It was just the second time this season SDSU trailed at halftime.

Nevada		FG	3FG	FT	R	F	TP	A	то	s	B	MP
Robinson	*	0-3	0-0	4-5	2	1	4	3	0	1	1	19
Reyes	*	0-0	0-0	0-0	3	2	0	0	0	1	0	11
Harris	*	7-16	5-10	0-0	7	0	19	3	5	0	0	38
Drew	*	1-10	0-3	1-2	9	4	3	2	3	0	1	33
Johnson	*	4-12	3-8	2-3	3	2	13	1	3	0	1	36
Zouzoua		1-6	0-3	0-0	3	1	2	0	0	0	0	19
Milling		1-3	1-1	2-3	0	0	5	1	0	0	0	12
Meeks		1-4	1-3	0-0	0	2	3	0	1	0	1	15
Hymes		1-3	0-0	2-2	5	2	4	0	2	0	1	17
Team					3	*2						
Totals		16-57	10-28	11-15	35	14	55	10	14	2	5	200
San Diego	o Sta	ıte FG	3FG	FT	R	F	TP	A	TO	s	B	MP
Wetzell	*	7-13	2-2	1-1	16	1	17	2	2	2	1	33
Mitchell	*	4-10	2-7	1-2	3	3	11	2	1	1	0	28
Feagin	*	2-7	1-2	1-2	2	2	6	3	2	1	2	27
Schakel	*	3-7	3-6	3-3	3	0	12	0	1	0	0	32
Flynn	*	4-13	2-7	4-5	5	3	14	7	3	0	1	35
Johnson		0-0	0-0	0-0	2	1	0	0	1	0	0	1
Seiko		0-2	0-2	0-0	1	0	0	0	0	0	0	14

Totals	23-60	10-27	12-15	42	15	68	14	12	5	5	200
Team				4							
Mensah, J.	0-0	0-0	0-0	0	2	0	0	0	1	0	3
Barnett	0-0	0-0	0-0	0	1	0	0	1	0	0	1
Giordano	0-0	0-0	0-0	0	0	0	0	0	0	0	1
Pulliam	2-4	0-1	0-0	0	0	4	0	1	0	1	13
Arop	1-4	0-0	2-2	6	2	4	0	0	0	0	12
Seiko	0-2	0-2	0-0	1	0	0	0	0	0	0	14
JOIIII20II	0-0	0-0	0-0	7		U	U		U	U	

Halftime: Nevada 35, San Diego State 33. FG%: San Diego State 38.3, Nevada 28.1. 3FG%: Nevada 37.0, Sasn Diego State 35.7. FT%: San Diego State 80.0, Nevada 73.3 Officials: John Higgins, Casey McClellan, Brad Ferrie. Technicals: none. - points scored by the other team (wrong basket)



GAME 20 No. 4 San Diego State 72 Wyoming 55

> Jan. 21, 2020 | San Diego, Calif. Viejas Arena | Att.: 12,414

SAN DIEGO -- Malachi Flynn scored 18 points and Yanni Wetzell dominated inside with 14 points for No. 4 San Diego State, which used a suffocating defense to beat Wyoming 72-55 Tuesday night and match the best start in school history at 20-0

The Aztecs (20-0, 9-0 Mountain West), the nation's only unbeaten team, equaled the 20-0 start by the 2010-11 team led by Kawhi Leonard. That team reached the Sweet 16 for the first time in school history before finishing 34-3.

SDSU also matched the longest winning streak in school history, set with that opening run in 2010-11 and matched by the 2013-14 team, which also reached the Sweet 16

Matt Mitchell scored 15 and Jordan Schakel 11 for SDSU.

Jake Hendricks scored 20 for Wyoming (5-16, 0-9), which lost its seventh straiaht aame.

The Aztecs played tight defense from the start, sparking an offensive outburst that gave them a 20-9 lead. Flynn and Mitchell hit early 3-pointers and Flynn stole the ball for a coast-to-coast slam dunk. Mitchell had a three-point play and a 3-point shot.

Coach Brian Dutcher rested four starters midway through the first half, allowing Wyoming to close to 20-15 after Hendricks scored nine straight points, making two 3-pointers and making three free throws after he was fouled taking a shot from behind the arc.

With all five starters back in after a timeout, SDSU went on an 11-2 run to pull away. Flynn started it with a step-back jumper and Wetzell had three layups, including one after a steal by Flynn. Jordan Schakel added a 3. SDSU led 32-19 at halftime

POLL IMPLICATIONS

SDSU moved up three spots to No. 4 in The Associated Press Top 25 on Monday, matching the highest position in school history. The Aztecs were No. 4 briefly in 2011 before their 20-game winning streak ended with a loss at BYU, and they dropped to No. 7.

BIG PICTURE

San Diego State: The Aztecs remain without center Nathan Mensah, who missed his seventh straight game with a respiratory ailment.

Wyoming		FG	3FG	FT	R	F	TP	Α	TO	S	B	MP
Thompson	*	2-4	0-1	0-0	1	4	1	0	2	0	0	22
Hendricks	*	6-15	5-12	3-3	4	1	20	1	0	1	0	37
Banks	*	1-1	0-0	0-1	2	0	2	2	2	0	0	16
Foster	*	0-4	0-2	0-0	0	1	0	1	1	0	0	14
Maldonado	*	3-6	0-0	1-2	4	3	7	4	7	2	0	38
Marble		4-9	1-4	3-4	5	2	12	1	1	1	0	33
Taylor		1-1	0-0	6-6	2	4	8	2	2	1	0	25
Milton		1-1	0-0	0-0	2	2	2	0	0	0	0	8
Porter		0-1	0-1	0-0	0	1	0	0	0	0	1	2
Fronstrom		0-0	0-0	0-0	1	0	0	0	0	0	0	5
Team					6				1			
Totals		18-42	6-201	3-16	27	18	55	11	16	5	1	200
San Diego			3FG	FT	R	F	TP	<u>A</u>	<u></u>	<u>s</u>	B	MP
Wetzell	*	6-8	0-0	2-4	4	1	14	2	2	0	1	32
Mitchell	*	5-7	3-4	2-2	3	4	15	0	2	1	0	21
Feagin	*	2-6	1-4	0-0	2	0	5	5	3	1	0	33
Schakel	*	4-8	2-6	1-1	1	2	11	0	0	1	0	27
Flynn	*	6-11	2-4	4-4	5	1	18	5	1	4	0	35
Seiko		1-2	1-2	1-2	1	2	4	0	0	0	0	13
Arop		0-0	0-0	0-0	1	1	0	0	1	1	0	5
Pulliam		0-1	0-0	2-2	1	2	2	2	0	0	0	23
Narain		1-3	0-0	1-2	1	3	3	0	1	0	0	6
Mensah, J.		0-0	0-0	0-0	1	0	0	0	0	0	1	2
Johnson		0-0	0-0	0-0	1	0	0	0	0	0	0	2
Giordano		0-0	0-0	0-0	0	0	0	0	0	0	0	1
Barnett		0-0	0-0	0-0	0	0	0	0	0	0	0	1
Team						3						
Totals		25-46	9-20 1	3-17	24	16	72	14	10	8	2	200

Halftime: San Diego State 32, Wyoming 19. FG%: San Diego State 54.3, Wyoming 42.9. 3FG%: San Diego State 45.0, Wyoming 30.0. FT%: Wyoming 76.5, San Diego State 81.3. Officials: David Hall, Eric Curry, Mike Reed. Technicals: none.



Jan. 26, 2020 | Las Vegas, Nev. Thomas and Mack Center | Att.: 12,287

UNLV 67

GAME 21

LAS VEGAS -- While remaining the country's only unbeaten team was important to the San Diego State Aztecs, they had another milestone on their minds Sunday.

"It was important because we wanted to hit 21-0 and make (school) history," junior Trey Pulliam said.

Mission accomplished.

Malachi Flynn scored 21 points, Pulliam added a career-high 18 points and the fourth-ranked Aztecs (21-0, 10-0 Mountain West) staved off UNLV's second-half rally to win 71-67 and break the school records for best start and longest winning streak in the program's 99 seasons.

Jordan Schakel contributed 11 points for the Aztecs. San Diego State had won 20 straight games twice before -- during the 2010-11 and 2013-14 seasons. The latter team made the Sweet 16 of the NCAA Tournament and finished 31-5

Bryce Hamilton scored 29 points to lead UNLV (11-11, 6-3). Reigning Mountain West Player of the Week Marvin Coleman chipped in with 11 points.

"We knew they played hard, they been playing great to start conference play," Flynn said of the Runnin' Rebels. "We knew it was gonna be a good test. They fought hard for sure. We know when we come out everybody is going to give us their best shot. It's gonna help us in the long run. We know they're gonna come in and try to beat a top-four team."

Which UNLV certainly did, using a 12-4 run to open the second half. The Runnin' Rebels took the lead -- their first since the game's first basket -- with 13:28 left when Cheikh Mbacke Diong's bucket made it 40-38. That seemed to awaken the Aztecs, who went on a 15-7 run to lead 55-47 with 4:54 left.

"It's college basketball, everyone has a run in them and (UNLV coach) TJ (Otzelberger) has done a great job with his team," San Diego State coach Brian Dutcher said. "We knew they were ready for this moment, cause we'd seen it many times with TJ's club, they get better and better. They played the right way, they were rewarded for it, but at the end of the day we made enough timely plays and important plays to get out of here with the win."

Particularly on defense, as the Aztecs did a good job at locking in defensively late and holding the Rebels scoreless for more than five minutes, despite the Rebels shooting 46.4% from the floor in the second half.

San Diego St	ate FG	3FG	FT	R	F	TP	A	то	s	В	MP
Wetzell *	3-8	0-0	2-2	8	3	8	4	0	0	0	27
Mitchell *	3-9	0-3	2-2	1	4	8	1	3	1	0	23
Feagin *	0-4	0-3	2-2	6	1	2	3	1	2	0	32
Schakel *	4-10	3-8	0-0	3	3	11	1	0	1	0	26
Flynn *	6-14	2-8	7-8	3	1	21	3	0	2	0	38
Pulliam	6-6	2-2	4-6	3	5	18	1	2	0	0	27
Seiko	0-2	0-1	0-0	3	1	0	0	0	0	0	9
Narain	1-2	0-0	1-1	1	0	3	0	0	1	0	11
Johnson	0-0	0-0	0-0	0	0	0	0	0	0	0	4
Mensah, J.	0-0	0-0	0-0	1	0	0	0	0	0	1	3
Team					3						
Totals	23-55	7-25 1	8-21	32	18	71	13	6	7	1	200
UNLV				_							
	FG	3FG	FT	R	F	TP	A	TO	S	B	MP
Blair *	0-1	3FG 0-1	<u>F1</u> 2-2	<u>R</u> 3	F 2	<u>TP</u> 2	<u>A</u> 0	<u>10</u> 2	S 0	B 0	<u>MP</u> 29
Blair *	0-1	0-1	2-2	3	2	2	0	2	0	0	29
Blair * Diong *	0-1 4-6	0-1 0-1	2-2 0-0	3 5	2	2 8	0 1	2 0	0 0	0 0	29 23
Blair * Diong * Hardy *	0-1 4-6 1-6	0-1 0-1 0-3	2-2 0-0 0-0	3 5 3	2 2 2	2 8 2	0 1 2	2 0 3	0 0 0	0 0 0	29 23 37
Blair * Diong * Hardy * Hamilton *	0-1 4-6 1-6 10-17	0-1 0-1 0-3 3-6	2-2 0-0 0-0 6-8	3 5 3 10	2 2 2 4	2 8 2 29	0 1 2 2	2 0 3 1	0 0 0 3	0 0 0 0	29 23 37 29
Blair * Diong * Hardy * Hamilton * Coleman *	0-1 4-6 1-6 10-17 4-10	0-1 0-1 0-3 3-6 3-6	2-2 0-0 0-0 6-8 0-0	3 5 3 10 6	2 2 2 4 5	2 8 2 29 11	0 1 2 2 1	2 0 3 1 2	0 0 0 3 0	0 0 0 0	29 23 37 29 30
Blair * Diong * Hardy * Hamilton * Coleman * Shibel	0-1 4-6 1-6 10-17 4-10 0-0	0-1 0-1 0-3 3-6 3-6 0-0	2-2 0-0 0-0 6-8 0-0 0-0	3 5 3 10 6 1	2 2 2 4 5 2	2 8 2 29 11 0	0 1 2 2 1 0	2 0 3 1 2 0	0 0 3 0	0 0 0 0 0 0	29 23 37 29 30 3
Blair * Diong * Hardy * Hamilton * Coleman * Shibel Tillman	0-1 4-6 1-6 10-17 4-10 0-0 2-6	0-1 0-3 3-6 3-6 0-0 1-3	2-2 0-0 0-0 6-8 0-0 0-0 0-0	3 5 3 10 6 1 2	2 2 2 4 5 2 1	2 8 29 11 0 5	0 1 2 1 0 1	2 0 3 1 2 0 1	0 0 0 3 0 0 0	0 0 0 0 0 0	29 23 37 29 30 3 13
Blair * Diong * Hardy * Hamilton * Coleman * Shibel Tillman Antonio	0-1 4-6 10-17 4-10 0-0 2-6 0-3	0-1 0-3 3-6 3-6 0-0 1-3 0-3	2-2 0-0 0-0 6-8 0-0 0-0 0-0 0-0	3 5 3 10 6 1 2 0	2 2 2 4 5 2 1 0	2 8 29 11 0 5 0	0 1 2 2 1 0 1 0	2 0 3 1 2 0 1 0	0 0 3 0 0 0 0	0 0 0 0 0 0 0 1	29 23 37 29 30 3 13 4
Blair * Diong * Hardy * Hamilton * Coleman * Shibel Tillman Antonio Mitrou-Long	0-1 4-6 10-17 4-10 0-0 2-6 0-3 2-4	0-1 0-3 3-6 3-6 0-0 1-3 0-3 1-3	2-2 0-0 6-8 0-0 0-0 0-0 0-0 0-0 3-5	3 5 3 10 6 1 2 0 3	2 2 2 4 5 2 1 0 2	2 8 29 11 0 5 0 8	0 1 2 1 0 1 0 3	2 0 3 1 2 0 1 0 0	0 0 3 0 0 0 0 0	0 0 0 0 0 0 1 0	29 23 37 29 30 3 13 4 19

Halftime: San Diego State 34, UNLV 28. FG%: UNLV 43.6 , San Diego State 41.8. 3FG%: UNLV 30.8, San Diego State 28.0. FT%: San Diego State 85.7, UNLV 64.7. Officials: Randy McCall, Bo Boroski, Larry Spaulding. Technicals: none.





GAME 22 No. 4 San Diego State 85 New Mexico 57

Jan. 29, 2020 | Albuquerque, N.M. Dreamstyle Arena | Att.: 13,241

ALBUQUERQUE, N.M. -- It didn't take San Diego State long to put away New Mexico and remain undefeated.

KJ Feagin scored 18 points and the No. 4 Aztecs scored the first 17 points of the game to rout undermanned New Mexico 85-57 on Wednesday night.

San Diego State (22-0, 11-0 Mountain West) made seven of its first nine shots, including three 3-pointers, to blow the game open early. The Lobos missed their first seven shots and also turned it over twice in that span. The lead never dropped below 12 points thereafter and the Aztecs continued their perfect season.

Malachi Flynn added 12 points with six assists and was the key to the game. "We played the right way and we were rewarded for it," Aztecs coach Brian Dutcher said. "Malachi was a perfect example of it. He could have run out here and scored 20 or 30 points but he didn't care. He just moved the ball. He played effortless basketball. He set the tone."

Nothing New Mexico (16-7, 5-5) did early could slow down the Aztecs.

"I thought that opening three minutes by San Diego State was the most impressive three minutes I've ever gone up against another team in my four years as a head coach," Lobos coach Paul Weir said. "They came out laser focused, not missing."

New Mexico, which lost at home for the first time this season, was missing four starters from the beginning of the season -- two to suspensions, one because he was dismissed and another for an injury.

The latest was leading scorer JaQuan Lyle, who already had just missed two games because of an injury. He was suspended Wednesday for two games after he was host to a party Saturday in which two people were shot, suffering non-life-threatening wounds.

Playing so shorthanded meant everything had to go right for New Mexico. But nothing did.

"We were going to need some shots to go down and we were going to need for them to miss some and quite frankly, they didn'1," Weir said. "By them hitting them and us missing them the margin just kind of grew and grew. I think you just have to tip your hat to **how great a team San Diego State was."** RAINING 3s

San Diego State went 10 of 20 behind the arc in the first half and finished with 15 3-pointers.

San Diego Sta	te FG	3FG	FT	R	F	TP	Α	TO	S	B	MP
Wetzell *	5-6	0-0	1-2	5	3	11	2	4	1	4	22
Mitchell *	4-8	2-4	2-3	2	1	12	5	0	1	1	26
Feagin *	6-9	6-9	0-0	3	3	18	4	3	0	0	27
Schakel *	4-9	3-7	0-0	9	2	11	2	1	2	1	29
Flynn *	4-6	1-2	3-3	4	2	12	6	0	1	0	26
Pulliam	2-4	1-3	0-0	3	2	5	2	3	1	0	18
Seiko	3-6	2-5	0-0	4	0	8	2	1	1	0	20
Narain	1-1	0-0	0-0	1	1	2	0	2	0	0	6
Johnson	3-5	0-2	0-2	2	2	6	0	0	2	0	12
Mensah, J.	0-0	0-0	0-0	0	1	0	0	2	0	0	12
Giordano	0-1	0-1	0-0	0	0	0	0	0	0	0	4
Team					3						
Totals	32-551	5-33	6-10	36	17	85	23	16	9	7	200
New Mexico	FG	3FG	FT	R	F	TP	A	TO	s	В	MP
Manigault *	4-9	0-2	4-5	4	1	12	1	3	2	0	22
Martin *	3-12	1-3	1-2	5	1	8	3	1	2	0	26
McGee *	4-8	2-5	0-0	2	0	10	1	1	1	0	28
Maluach *	3-13	1-6	0-0	3	2	7	0	0	3	0	30
Hendrix *	3-8	0-3	1-2	2	3	7	0	3	1	0	28
Percy	0-2	0-1	1-2	1	0	1	0	0	0	0	19
Arroyo	1-4	0-0	2-2	7	1	4	1	0	0	0	21
Kuac	3-5	0-2	0-0	3	3	6	1	0	0	1	13
Patterson	0-1	0-1	0-0	0	0	0	1	1	1	0	6
Wegscheiger	1-3	0-0	0-0	1	0	2	1	1	0	0	8
Team				5							

Halftime: San Diego State 48, New Mexico 25. FG%: San Diego State 58.2, New Mexico 33.8. 3FG%: San Diego State 45.5, New Mexico 17.4. FT%: New Mexico 69.2, San Diego State 60.0. Officials: Verne Harris, John Higgins, John Gaffney. Technicals: KJ Feagin (San Diego State), Corey Magnigault (New Mexico).

22-65 4-23 9-13 33 11 57 9 10 10 1 200

STATE



Feb. 1, 2020 | San Diego, Calif. Viejas Arena | Att.: 12,414

SAN DIEGO -- Moments after San Diego State retired Kawhi Leonard's jersey at halftime, and with the No. 4 Aztecs trailing Utah State by eight points, coach Brian Dutcher joked with the NBA superstar.

"Kawhi was near the bench at the start of the second half and I said, 'Go get a uniform on, Kawhi, we might need you,' " Dutcher said. "And he told me, 'Hey, just win the game.' And I said, 'Yes sir. OK, we're going to win the game.'

"The Azters did just that. With Leonard watching from one baseline, another guy from Riverside, Matt Mitchell, scored 24 of his season-high 28 points in the second half -- including three straight 3-pointers -- to help rally SDSU to an 80-68 victory Saturday night and remain the nation's only undefeated team.

"What a great night for an Inland Empire kid to have a great game, Kawhi Leonard jersey hanging," Dutcher said after the Aztecs extended the nation's longest winning streak -- and the longest in school history -- to 23 games. "Matt stepped up and did it with Kawhi sitting there courtside watching him play."

With Mitchell turning red-hot, the Aztecs turned a 41-31 deficit into a 68-58 lead in a span of 13 minutes.

Mitchell spent one season at Riverside's King High -- Leonard's alma mater -- before transferrina.

Mitchell scored 11 points in four minutes for SDSU (23-0, 12-0 Mountain West). His third straight 3-pointer, with 13:16 to go, gave SDSU a 50-49 lead.

Yanni Wetzell then had a steal and layup, and Mitchell made two free throws to extend the lead to five.

Utah State (17-7, 6-5) ended a two-minute scoring drought on Sam Merrill's 3-pointer. Utah State tied it at 54 on Merrill's jumper, but Mitchell hit

two free throws to give SDSU the lead. Wetzell later hit a 3, and Mitchell hit a jumper to just beat the shot clock,

and then drained a 3 for a 66-58 lead. The comeback sent the sellout crowd of 12,414 into a frenzy, just like in

2010-11, Leonard's second and final season at SDSU.

Malachi Flynn and Feagin scored 13 each and Wetzell had 11 points and 10 rebounds.

Merrill had 16 points and Brock Miller 15 for Utah State.

Utah Stat	e	FG	3FG	FT	R	F	TP	A	TO	s	B	MP
Bean	*	6-10	1-2	0-0	5	1	13	0	1	2	0	23
Queta	*	4-8	0-0	0-1	6	2	8	2	2	0	3	36
Merrill	*	5-12	4-8	2-2	5	3	16	12	0	0	0	39
Porter	*	1-1	1-1	2-2	0	3	5	2	2	1	0	17
Miller	*	5-12	3-6	2-2	1	3	15	0	0	0	0	33
Brito		1-4	0-2	3-3	4	3	5	3	3	0	0	22
Anderson		2-3	0-1	0-0	2	1	4	0	1	0	0	13
Dorius		0-0	0-0	0-0	0	2	0	0	0	0	0	3
Bairstow		1-4	0-1	0-0	1	1	2	0	1	0	0	14
Team					4							
Totals	1	25-54	9-21	9-10	28	19	68	19	10	3	3	200
San Diego	Sto	ite FG	3FG	FT	R	F	TP	A	TO	s	B	MP
Wetzell	*	4-8]-]	2-2	10	4	11	0	3	2	1	30
Mitchell	*	9-14	4-6	6-6	4	3	28	1	2	1	0	37
Feagin	*	3-8	3-8	6-8	4	2	15	4	1	0	0	36
Schakel	*	2-4	2-4	0-0	1	0	6	0	0	1	0	27
Flynn	*	5-13	3-10	2-3	6	0	15	7	1	3	1	37
Pulliam		0-1	0-0	0-0	0	0	0	1	0	0	0	10
Narain		1-1	0-0	0-0	0	2	2	0	1	0	0	3
					-			•	0	•	~	
Seiko		1-3	1-3	0-0	1	0	3	0	U	0	0	12
Seiko Mensah, J.		1-3 0-0	1-3 0-0	0-0 0-0	1	0 3	3 0	1	0	0	0 0	12 7
						-	-	-	-	-	-	

Halftime: Utah State 39, San Diego State 31. FG%: San Diego State 48.1, Utah State 46.3. 3FG%: San Diego State 43.8, Utah State 42.9. FT%: Utah State 90.0, San Diego State 84.2. Officials: Eric Curry, Nate Harris, Tommy Nunez. Technicals: none.



Feb. 8, 2020 | Colorado Springs, Colo. Clune Arena | Att.: 4,401

AIR FORCE ACADEMY, Colo. -- KJ Feagin is rolling with his outside shot. San Diego State also is humming along quite nicely.

Feagin scored 21 points, hitting five 3-pointers, and the fourth-ranked Aztecs remained the nation's lone unbeaten team by beating Air Force 89-74 Saturday night.

Jordan Schakel had 18 points for San Diego State (24-0, 13-0), which is off to the nation's best season-opening run since the 2016-17 Gonzaga team began the year 29-0. Malachi Flynn scored 17 points, and Matt Mitchell had 16.

The Aztecs' 13-0 conference opening is also the best start to a season in Mountain West history.

San Diego State coach Brian Dutcher said the Aztecs extended their winning streak "by hitting big shot after big shot" down the stretch. Despite allowing the most points by an opponent in their last 28 games, the Aztecs closed it out against Air Force by finishing on a 22-10 run.

Chris Joyce scored 23 points for Air Force (9-15, 3-9), which fell to 4-86 against ranked opponents. The Aztecs tied for the highest ranked opponent to play Air Force at Clune Arena. The Falcons played No. 4 ranked Utah here on Jan. 22, 1998.

Lavelle Scottie had 16 points and Caleb Morris had 12 for the Falcons, who lost their sixth straight.

Air Force tried to run down San Diego State down the stretch. Joyce

connected from 3-point range and Scottie hit a jumper to help the Falcons close to 65-58 with 11:09 to play. A layup by Scottie capped a 6-0 burst that made it 67-64 with 6:45 remaining.

San Diego State answered with a driving layup by Nolan Narain and Mitchell's long 3-pointer just before the shot clock expired, rebuilding the Aztecs' lead to 72-64 with 4:42 left.

BIG PICTURE

<u>San Diego State:</u> The Aztecs lowered their magic number to two to clinch the conference's regular-season title, asserting themselves offensively in the late going to pull away for the victory. The Aztecs already own 11 Mountain West titles.

<u>Air Force:</u> The Falcons turned in a scrappy effort but were unable to overcome the Aztecs' speed and perimeter shooting.

San Diego	Ste	ate FG	3FG	FT	R	F	TP	A	TO	s	B	MP
Wetzell	*	3-5	0-0	0-2	4	5	6	0	1	0	0	29
Mitchell	*	5-6	3-3	3-3	4	4	16	3	0	0	1	26
Feagin	*	7-11	5-7	2-2	2	4	21	3	1	1	0	36
Schakel	*	5-8	2-5	6-6	4	4	18	1	0	0	0	30
Flynn	*	5-14	2-8	5-6	8	2	17	7	2	1	0	36
Pulliam		2-4	1-2	0-0	2	0	5	0	2	1	0	16
Johnson		0-1	0-1	0-2	0	0	0	0	0	0	0	5
Seiko		1-1	1-1	0-1	1	0	3	0	0	0	0	6
Mensah, J.		0-0	0-0	0-0	1	1	0	0	0	0	0	4
Arop		0-0	0-0	0-0	0	0	0	0	0	0	0	5
Narain		1-2	0-0	1-3	4	0	3	0	0	0	0	7
Team					0							
Totals		29-52	14-271	7-25	30	20	89	14	6	3	1	200
Air Force		FG	3FG	FT	R	F	TP	A	TO	s	В	MP
Scottie	*	5-13	0-1	6-10	13	2	16	4	2	0	0	31
Swan	*	1-2	1.2	0-0	0	5	3	i	2	1	0	14
Morris	*	5-8	2-4	0-0	2	ī	12	i	ī	Ó	Ō	35
Tomes	*	3-7	0-4	4-4	4	4	10	i	Ó	Ō	Ō	27
Joyce	*	7-12	5-8	4-6	3	1	23	5	2	1	0	36
Walker		1-4	0-1	0-0	0	4	2	2	0	0	0	15
Van Soelen		0-2	0-0	0-1	7	3	0	1	0	1	1	21
Akaya		4-7	0-0	0-0	4	2	8	0	1	1	0	14
Brown		0-1	0-0	0-0	0	Ō	Ō	i	Ó	Ó	Ō	7
Team					0							
Totals		26-56	8-201	4-21	33	22	74	16	8	4	1	200

Halftime: San Diego State 41, Air Force 34. FG%: San Diego State 55.8, Air Force 46.4. 3FG%: San Diego State 51.9, Air Force 40.0. FT%: San Diego State 68.0, Air Force 66.7. Officials: Tom O'Neill, Brad Ferrie, Rick O'Neill. Technicals: none.

Totals





GAME 25 No. 4 San Diego State 82 New Mexico 59

Feb. 11, 2020 | San Diego, Calif. Viejas Arena | Att.: 12,414

SAN DIEGO -- Junior forward Matt Mitchell had 22 points and 12 rebounds for his first double-double and scored his 1,000 career point for No. 4 San Diego State, which beat New Mexico 82-59 Tuesday night to win the Mountain West Conference championship and remain the nation's only undefeated team.

Yanni Wetzell added 20 points and nine rebounds for the Azters (25-0, 14-0 MWC), who clinched at least a share of the title in the first half when Utah State beat Colorado State, and then won it outright with a suffocating defense that held New Mexico (17-9 6-7) to just 26 points in the second half.

Malachi Flynn had 15 points and Jordan Schakel 11 for SDSU. Mitchell, a junior forward from Riverside, scored his 1,000th career point on a bank shot early in the second half. That was part of a 9-2 run that expanded SDSU's 35-33 halftime lead to 44-35. Mitchell also made a layup on a nice spin move, Flynn hit a jumper and Schakel a 3-pointer.

Flynn, who made just 1 of 8 shots in the first half, made a left-handed layup and Schakel hit another 3 for a 51-40 lead with 13 minutes left.

Mitchell had a steal and a thunderous slam dunk for a 62-44 lead with 7:20

to go. Vante Hendrix had 20 points for New Mexico.

The Aztecs had a tough go in the first half with the short-handed but firedup Lobos.

Wetzell had 14 points in the first half and Mitchell 11.

Mitchell, Schakel and KJ Feagin each had two fouls in the first half, while New Mexico's Corey Manigault had three, including a technical for taunting after a thunderous dunk that gave the Lobos an early 10-5 lead. Manigault drew a second technical late in the second half and was ejected. SDSU beat the Lobos 85-57 at Albayuerque on Jan. 29.

RIG PICTURF

San Diego State: The Aztecs have won a MWC-record 12 regular-season and tournament championships. They also won outright regular-season titles in 2006, 2014 and 2016. The shared regular-season titles in 2011, 2012 and 2015.

<u>New Mexico:</u> The Lobos remain without suspended players JJ Caldwell and Carlton Bragg Jr. JaQuan Lyle played his second game back from a two-game suspension for his role in an off-campus party that was attended by several Lobos athletes where a shooting left two people with non-life-threatening injuries.

New Mex	ico	FG	3FG	FT	R	F	TP	Α	TO	S	B	MP
Manigault	*	4-11	0-1	1-2	4	4	9	0	3	2	0	25
Martin	*	3-10	1-4	0-0	4	2	7	4	3	0	0	28
Jackson	*	2-9	0-5	2-2	5	1	6	2	4	1	0	28
Lyle	*	3-11	2-6	0-0	6	2	8	2	4	0	0	36
Maluach	*	3-7	1-4	0-0	6	3	7	4	1	0	1	34
McGee		1-4	0-2	0-0	2	0	2	1	2	1	0	20
Hendrix		7-12	2-6	4-5	4	4	20	1	0	4	0	25
Kuac		0-0	0-0	0-0	0	0	0	0	0	0	1	4
Percy		0-1	0-1	0-0	0	0	0	0	0	0	0	2
Team					6				1			
Totals		23-65	6-29	7-9	37	16	59	14	18	8	2	200

San Diego	Stat	e FG	3FG	FT	R	F	TP	A	TO	S	B	MP
Wetzell	*	7-9	1-1	5-6	9	1	20	1	6	1	0	33
Mitchell	*	9-15	0-3	4-4	12	4	22	4	1	2	0	31
Feagin	*	2-6	2-5	0-0	1	3	6	3	0	0	0	25
Schakel	*	3-7	3-5	2-2	1	3	11	0	0	1	0	19
Flynn	*	5-15	2-9	3-4	8	1	15	3	2	4	0	37
Seiko		0-2	0-2	0-0	1	0	0	1	4	0	0	16
Pulliam		1-4	1-2	0-1	1	2	3	1	1	1	0	21
Arop		1-4	0-0	0-0	4	1	2	0	0	1	1	6
Mensah, J.		0-0	0-0	0-0	0	3	0	0	1	0	1	3
Narain		0-0	0-0	0-0	0	1	0	0	0	0	0	2
Johnson		0-0	0-0	0-0	0	0	0	0	0	0	0	2
Giordano		1-1	1-1	0-0	0	0	3	0	0	0	0	2
Barnett		0-1	0-0	0-0	0	0	0	1	0	0	0	2
Team						6						

Totals 29-6410-28 14-17 43 19 82 14 15 10 2 200

Halftime: San Diego State 35, New Mexico 33. FG%: San Diego State 45.3, New Mexico 35.4. 3F6%: San Diego State 35.7, New Mexico 20.7. FT%: an Diego State 82.4, New Mexico 77.8. Officials: Tony Padillo, Chris Rostatter, Mike Reed. Technicals: Corey Magnigualt 2 (New Mexico).







GAME 27 No. 4 San Diego State vs. UNLV

> Feb. 22, 2020 | San Diego, Calif. Viejas Arena | Att.:

Feb. 16, 2020 | Boise, Idaho ExtraMile Arena | Att.: 10,651

BOISE, Idaho -- No. 4 San Diego State keeps winning, forcing coach Brian Dutcher to dig deep for creative ways to keep his team focused.

After the Aztecs beat Boise State 72-55 Sunday, he revealed some of his slogans that keep the team on task.

"Early in the year, we had five games in eleven days, so we were like, 'Let's win five in eleven," Dutcher said. "And then we had five games the entire month of December, so we said, 'Let's win five in December.' And we did it. I told our team they don't hang a banner for twenty wins, so we hung a banner with four to go."

His mantra changed after San Diego State (26-0, 15-0 Mountain West) wrapped up the conference regular season title, though his message hasn't.

"I told our team, `Let's get greedy. Let's play for perfection," Dutcher said. "If we're this close, we might as well play for a perfect regular season. Why not win three straight as a mini-goal to chase something other than seeding in the tournament? Let's do something special."

The Aztecs, which own the nation's longest active winning streak, looked special in handling a Bronco squad that hadn't lost a home conference game since Feb. 27, 2019.

Malachi Flynn scored 22 points and dished out six assists to lead San Diego State in scoring, joined by all four of the team's starters in double digits. Yanni Wetzell added 14 points and seven rebounds.

Boise State (17-10, 9-6) struggled to find any rhythm on offense and finished the game shooting 41.2% from the field.

"They wanted it," Boise State coach Leon Rice said of his team. "It's not like they didn't show up either. They wanted it too much in some ways and let it get away."

After wrapping up the Mountain West regular season title on Tuesday with a victory over New Mexico State, San Diego State didn't show any signs of let down.

The Aztecs went on an 8-2 run to close out the first half and take a 40-26 lead into the locker room.

Justinian Jessup led the Broncos with 22 points, while Derrick Alston added 12.

All five of San Diego State's starters finished with double figures in scoring.

San Diego	Sta	te FG	3FG	FT	R	F	TP	Α	TO	S	В	MP
Wetzell	*	7-11	0-1	0-0	7	1	14	3	1	0	0	36
Mitchell	*	4-7	1-2	2-2	7	2	11	3	1	5	0	30
Feagin	*	4-7	2-4	0-0	0	0	10	1	1	2	0	35
Schakel	*	5-9	2-6	0-0	4	2	12	1	0	0	0	31
Flynn	*	9-16	4-9	0-0	6	1	22	6	2	3	0	37
Seiko		1-2	0-1	0-0	0	0	2	0	1	0	0	8
Pulliam		0-2	0-1	0-0	1	0	0	1	1	1	0	14
Narain		0-0	0-0	1-2	0	1	1	0	0	0	0	4
Arop		0-0	0-0	0-0	1	0	0	1	1	0	0	6
Team					1				1			
I			0.04	0.4	27	7	72	16	8	11	0	200
Totals	-	80-54	9-24	3-4	27	'	12	10	0		•	200
lotals Boise Stat		50-54 FG	9-24 3FG	3-4 FT	27 R	, F	TP	10 A	o TO	s	B	MP
						-			-		-	
Boise Stat	e	FG	3FG	FT	R	F	TP	A	то	s	B	MP
Boise Stat Willaims	te *	FG 2-4	3FG 0-0	FT 0-2	R 8	F	TP 4	A 0	<u>T0</u> 3	S	B	<u>MP</u> 21
Boise Stat Willaims Kigab	te * *	FG 2-4 1-4	3FG 0-0 0-2	FT 0-2 0-0	R 8 0	F 3	TP 4 2	A 0 2	TO 3 1	S 1	B 1 0	<u>MP</u> 21 17
Boise Stat Willaims Kigab Jessup	te * *	FG 2-4 1-4 8-13	3FG 0-0 0-2 5-10	FT 0-2 0-0 1-1	R 8 0 4	F 3 1 2	TP 4 2 22	A 0 2 1	TO 3 1 3	S 1 1 0	B 1 0 0	<u>MP</u> 21 17 36
Boise Stat Willaims Kigab Jessup Dennis	te * * *	FG 2-4 1-4 8-13 1-4	3FG 0-0 0-2 5-10 1-3	FT 0-2 0-0 1-1 0-0	R 8 0 4 0	F 3 1 2 0	TP 4 2 22 3	A 0 2 1 0	TO 3 1 3 1	S 1 1 0 0	B 1 0 0 0	<u>MP</u> 21 17 36 16
Boise Stat Willaims Kigab Jessup Dennis Alston	te * * *	FG 2-4 1-4 8-13 1-4 5-12	3FG 0-0 0-2 5-10 1-3 2-5	FT 0-2 0-0 1-1 0-0 0-0	R 8 0 4 0 3	F 3 1 2 0 3	TP 4 22 3 12	A 0 2 1 0 2	TO 3 1 3 1 4	S 1 0 0 0	B 1 0 0 0 0	<u>MP</u> 21 17 36 16 32
Boise Stat Willaims Kigab Jessup Dennis Alston Jorch	te * * *	FG 2-4 1-4 8-13 1-4 5-12 1-2	3FG 0-0 0-2 5-10 1-3 2-5 0-0	FT 0-2 0-0 1-1 0-0 0-0 0-0	R 8 0 4 0 3 6	F 3 1 2 0 3 1	TP 4 22 3 12 2	A 0 2 1 0 2 1	TO 3 1 3 1 4 2	S 1 0 0 0 0	B 1 0 0 0 0 0	MP 21 17 36 16 32 19
Boise Stat Willaims Kigab Jessup Dennis Alston Jorch Hobbs	te * * *	FG 2-4 1-4 8-13 1-4 5-12 1-2 1-6	3FG 0-0 0-2 5-10 1-3 2-5 0-0 0-0 0-0	FT 0-2 0-0 1-1 0-0 0-0 0-0 2-2	R 8 0 4 0 3 6 3	F 3 1 2 0 3 1 0	TP 4 22 3 12 2 4	A 0 2 1 0 2 1 1 1	TO 3 1 3 1 4 2 0	s 1 0 0 0 0 1	B 1 0 0 0 0 0 0 0	MP 21 17 36 16 32 19 23
Boise Stat Willaims Kigab Jessup Dennis Alston Jorch Hobbs Dickinson	te * * *	FG 2-4 1-4 8-13 1-4 5-12 1-2 1-6 1-3	3FG 0-0 0-2 5-10 1-3 2-5 0-0 0-0 1-3	FT 0-2 0-0 1-1 0-0 0-0 0-0 2-2 0-0	R 8 0 4 0 3 6 3 1	F 3 1 2 0 3 1 0 0	TP 4 22 3 12 2 4 3	A 0 2 1 0 2 1 1 1 0	TO 3 1 3 1 4 2 0 0	S 1 0 0 0 0 1 0	B 1 0 0 0 0 0 0 0 0 0	MP 21 17 36 16 32 19 23 24

Halftime: San Diego State 40, Boise State26. FG%: San Diego State 55.6, Boise State 41.2. 3FG%: Boise State 38.5, San Diego State 37.5. FT%: San Diego State 75.0, Boise State 60.0. Officials: Davis Hall, Randy McCall, Lary Spaulding. Technicals: Matt Mitchell (San Diego State).

Individual Season Records



AIN WEST-RECORD 11 CONFERENCE CHAMPIONSHIPS

San Diego State's all-time season records are listed below. The number beneath Rk. indicates the ranking on the all-time records list since SDSU started playing basketball in 1921 or since the statistic was created unless otherwise noted. Beneath the DI column is the ranking since San Diego State started competing at the Division I level in 1970-71. A complete key can be found at the end of this list.

Poi	nts			
Rk	DI	Name	Pts.	Yr.
1.	1.	Michael Cage (Sr.)	686	84
2.	2.	Brandon Heath (Sr.)	637	07
3.	3.	Xavier Thames (Sr.)	633	14
4.	4.	Anthony Watson (Sr.)	630	86
5.	5.	Brandon Heath (Jr.)	607	06
6.	-	Bob Brady (Jr.)	585	53
7.	6.	Jamaal Franklin (Jr.)	560	13
8.	7.	Randy Holcomb (Sr.)	558	02
9.	8.	Jamaal Franklin (So.)	557	12
		Kawhi Leonard (So.)	557	11
11.	10.	Michael Cage (Jr.)	547	83
12.	11.	Anthony Watson (Jr.)	544	85
13.	12.	Devin Watson (Sr.)	543	19
14.	13.	Jalen McDaniels (So.)	541	19
15.	14.	Chase Tapley (Jr.)	537	12
16.	15.	Brandon Heath (So.)	532	05
		Kim Goetz (Sr.)	532	79
18.	-	Tony Pinkins (Sr.)	529	57
19.	-	Bernie Finlay (Sr.)	522	60
	-	Tony Pinkins (Jr.)	522	56
21.	17.	Shawn Jamison (Jr.)	520	90
		Steve Copp (Sr.)	520	76
23.	19.	Tony Bland (Jr.)	519	02
24.	20.	Mohamed Abukar (Sr.)	505	07
25.	21.	Kyle Spain (Sr.)	504	09
26.	22.	Marcus Slaughter (Jr.)	494	06
		Al Faux (Sr.)	494	02
		Marty Dow (Sr.)	494	91
29.	25.	Tony Bland (Sr.)	493	03

Scoring Average

Rk	<u> </u>	Name (Class)	PPG	Yr.
1.	1.	Michael Cage (Sr.)	24.5	84
2.	2.	Anthony Watson (Sr.)	22.5	86
3.	-	Bob Brady (Jr.)	20.9	53
4.	3.	Kim Goetz (Sr.)	20.5	79
5.	-	Bernie Finlay (Sr.)	20.1	60
6.	-	Tony Pinkins (Sr.)	19.6	57
7.	4.	Michael Cage (Jr.)	19.5	83
8.	5.	Brandon Heath (Sr.)	19.3	07
9.	-	Bob Brady (Sr.)	18.7	54
10.	6.	Brandon Heath (Jr.)	18.4	06
	-	Von Jacobsen (So.)	18.4	69
12.	7.	Brandon Heath (So.)	18.34	05
13.	8.	Carlus Groves (Sr.)	18.27	94
14.	-	Tony Pinkins (Jr.)	18.0	56
15.	9.	Steve Copp (Sr.)	17.9	76
16.	10.	Marcus Slaughter (So.)	17.8	05
17.	11.	Will Connelly (So.)	17.7	75
18.	12.	Jason Richey (Jr.)	17.6	97
19.	13.	Xavier Thames (Sr.)	17.58	14
20.	14.	Anthony Watson (Jr.)	17.5	85
21.	15.	Steve Malovic (Sr.)	17.44	79
22.	16.	Jamaal Franklin (So.)	17.41	12
23.	17.	Jason Richey (Sr.)	17.36	<u>98</u>
24.	18.	Zach Jones (Jr.)	17.1	81
25.	19.	Al Faux (Sr.)	17.0	02
		Marty Dow (Sr.)	17.0	91
27.	21.	Jamaal Franklin (Jr.)	16.97	13
28.	22.	Randy Holcomb (Sr.)	16.91	02
29.	23.	Kim Goetz (Jr.)	16.89	78
30.	24.	Shawn Jamison (Jr.)	16.8	<u>90</u>
31.	25.	Will Connelly (Jr.)	16.6	76

Rel	Rebounds				
Rk	DI	Name (Class)	Rebs.	Yr.	
1.	-	Al Skalecky (Jr.)	394	67	
2.	1.	Kawhi Leonard (So.)	380	11	
3.	-	Al Skalecky (So.)	356	66	
4.	2.	Michael Cage (Fr.)	355	81	
5.	3.	Michael Cage (Jr.)	354	83	
6.	4.	Michael Cage (Sr.)	352	84	
7.	5.	Chris McMurray (Jr.)	350	72	
8.	-	Tony Pinkins (Jr.)	346	56	
9.	6.	Josh Davis (Sr.)	342	14	
10.	-	Al Skalecky (Sr.)	340	68	
11.	7.	Kawhi Leonard (Fr.)	336	10	
12.	8.	Marcus Slaughter (Jr.)	329	06	
13.	9.	Jamaal Franklin (Jr.)	312	13	
14.	10.	Malcolm Thomas (Sr.)	301	11	
15.	11.	Randy Holcomb (Sr.)	296	02	
16.	12.	Aerick Sanders (Sr.)	295	04	
17.	13.	Jalen McDaniels (So.)	281	19	
18.	-	Eric Martensen (Jr.)	278	69	
19.	-	Larry Meek (So.)	277	63	
20.	14.	Marty Dow (Sr.)	274	91	
21.	15.	Steve Malovic (Sr.)	265	79	
22.	16.	Malcolm Thomas (Jr.)	260	10	
23.	17.	Will Connelly (Jr.)	258	76	
24.	18.	Joel Kramer (Jr.)	257	77	
25.	19.	Michael Cage (So.)	256	82	
26.	20.	Joel Kramer (Sr.)	255	78	
27.	21.	Jamaal Franklin (So.)	252	12	
		Leonard Allen (Sr.)	252	85	
29.	23.	Jalen McDaniels (Fr.)	248	18	
		Steve Copp (Sr.)	248	76	
		Will Connelly (So.)	248	75	

Rebound Average

NU		ia Arciago		
Rk	DI	Name (Class)	RPG	Yr.
<u>l.</u>	-	Al Skalecky (So.)	13.7	66
2.	-	Al Skalecky (Jr.)	13.6	67
3.	1.	Michael Cage (Fr.)	13.1	81
4.	2.	Michael Cage (Jr.)	12.64	83
5.	-	Al Skalecky (Sr.)	12.59	68
6.	3.	Michael Cage (Sr.)	12.57	84
7.	4.	Chris McMurray (Jr.)	12.50	72
8.	-	Tony Pinkins (Jr.)	11.9	56
9.	5.	Marcus Slaugther (Jr.)	11.0	06
10.	-	Larry Meek (Sr.)	10.68	65
<u>11.</u>	-	Larry Meek (So.)	10.654	63
12.	6.	Kawhi Leonard (So.)	10.56	11
<u>13.</u>	7.	Chris McMurray (Sr.)	10.1	73
14.	8.	Josh Davis (Sr.)	10.06	14
15.	9.	Kawhi Leonard (Fr.)	9.9	10
16.	10.	Aerick Sanders (Sr.)	9.83	04
17.	11.	Steve Malovic (Sr.)	9.81	79
18.	12.	Jamaal Franklin (Jr.)	9.45	13
19.	13.	Marty Dow (Sr.)	9.4	91
20.	14.	Will Connelly (So.)	9.19	75
21.	15.	Joel Kramer (Jr.)	9.18	77
22.	16.	Steve Copp (Jr.)	9.15	75
23.	17.	Joel Kramer (Sr.)	9.11	78
24.	18.	Randy Holcomb (Sr.)	8.97	02
25.	19.	Marcus Slaughter (So.)	8.96	05
26.	20.	Will Connelly (Jr.)	8.90	76
27.	21.	Eddy Gordon (Fr.)	8.85	80
28.	22.	Michael Cage (So.)	8.83	82
29.	23.	Gary Schneider (Sr.)	8.80	71

Assists

30.

in	existence	since	1972-73	season	
_					-

24. Larry Jones (Jr.)

31. 25. Steve Copp (Sr.)

8.7 72

8.6 76

Rk	Name (Class)	Asts.	Yr.
1.	Tony Gwynn (Jr.)	221	80
2.	Keith Smith (Jr.)	212	82
3.	Dean Decker (Sr.)	176	78
4.	Wesley Stokes (Jr.)	175	04
5.	Creon Dorsey (Jr.)	171	85
6.	Tony Gwynn (Sr.)	164	81
7.	Ray Leary (Sr.)	163	76
8.	Tony Gwynn (So)	153	79
9.	Richie Williams (So.)	151	07
10.	Raymond King (Fr.)	150	96
11.	Bryan Williams (Jr.)	148	88
12.	Devin Watson (Sr.)	142	19
13.	Arthur Massey (Sr.)	139	91
14.	Keith Smith (Sr.)	137	83
15.	Malachi Flynn (Jr.)	133	20
16.	Jeff Konek (Jr.)	132	84
17.	Dean Decker (Jr.)	131	77
18.	Xavier Thames (So.)	128	12
19.	Richie Williams (Fr.)	127	06
20.	Richie Williams (Sr.)	126	09
21.	Michael Best (Sr.)	125	90
22.	Devin Watson (Jr.)	124	18
	Deandre Moore (So.)	124	03
24.	Deandre Moore (Sr.)	122	01
	Chad Nelson (Jr.)	122	96

Assist Average

in exister	nce since 1972-73 season		
Rk	Name (Class)	APG	Yr.
1.	Tony Gwynn (Jr.)	8.2	80
2.	Keith Smith (Jr.)	7.3	82
3.	Tony Gwynn (Sr.)	6.31	81
4.	Dean Decker (Sr.)	6.28	78
5.	Wesley Stokes (Jr.)	5.8	04
6.	Bryan Williams (Jr.)	5.8	88
7.	Keith Smith (Sr.)	5.71	83
8.	Tony Gwynn (So.)	5.67	79
9.	Ray Leary (Sr.)	5.6	76
10.	Creon Dorsey (Jr.)	5.5	85

Field Goals

Rk	DI	Name (Class)	FG	Yr.			
1.	1.	Michael Cage (Sr.)	250	84			
2.	2.	Anthony Watson (Sr.)	246	86			
3.	3.	Kim Goetz (Sr.)	229	79			
4.	4.	Brandon Heath (Sr.)	225	07			
5.	5.	Anthony Watson (Jr.)	222	85			
6.	6.	Randy Holcomb (Sr.)	220	02			
7.	7.	Jalen McDaniels (So.)	212	19			
8.	8.	Kawhi Leonard (So.)	211	11			
9.	9.	Marty Dow (Sr.)	207	91			
		Steve Copp (Sr.)	207	76			
11.	11.	Kim Goetz (Jr.)	206	78			
12.	12.	Brandon Heath (Jr.)	204	06			
13.	13.	Shawn Jamison (Jr.)	203	90			
14.	14.	Chase Tapley (Jr.)	200	12			
		Aerick Sanders (Sr.)	200	04			
16.	16.	Will Connelly (So.)	196	75			

17.	17.	Steve Malovic (Sr.)	192	79
18.	18.	Michael Cage (Jr.)	191	83
19.	19.	Xavier Thames (Sr.)	188	14
20.	20.	Will Connelly (Jr.)	187	76
21.	21.	Mohamed Abukar (Sr.)	185	07
		Tony Bland (Jr.)	185	02
		Zach Jones (Jr.)	183	81
24.	24.	Tony Bland (Sr.)	180	03
25.	25.	Jimmy Harris (Sr.)	179	72

Field Goal Attempts

I ICIU V			
DI	Name (Class)	FGA	Yr.
1.	Brandon Heath (Sr.)	534	07
2.	Anthony Watson (Sr.)	520	86
3.	Brandon Heath (Jr.)	481	06
4.	Kawhi Leonard (So.)	475	11
	Anthony Watson (Jr.)	475	85
6.	Xavier Thames (Sr.)	457	14
7.	Jalen McDaniels (So.)	455	19
8.	Kim Goetz (Sr.)	451	79
9.	Michael Cage (Sr.)	445	84
10.	Chase Tapley (Jr.)	440	12
11.	Brandon Heath (So.)	432	05
12.	Chris McMurray (Jr.)	428	72
13.	Randy Holcomb (Sr.)	426	02
14.	Devin Watson (Sr.)	421	19
15.	Steve Copp (Sr.)	417	76
16.	Tony Bland (Jr.)	416	02
17.	Jimmy Harris (Sr.)	413	72
18.	Will Connelly (So.)	410	75
19.	Jamaal Franklin (Jr.)	409	13
20.	Kim Goetz (Jr.)	401	78
21.	Jamaal Franklin (So.)	400	12
22.	Will Connelly (Jr.)	397	76
23.	Mohamed Abukar (Sr.)	392	07
24.	Tony Bland (Sr.)	392	03
25.	Trey Kell (So.)	390	16

Field Goal Percentage min. 5 FGA

Rk	DI	Name (Class)	Pct.	Yr.
1.	-	Danny Newport (Fr.)	79.9	54
2.	1.	Billy White (So.)	66.3	09
3.	2.	Billy White (Fr.)	61.5	08
4.	3.	Yanni Wetzell (Sr.)	60.8	20
5.	4.	Leon Carter (Sr.)	60.5	96
6.	5.	Leonard Allen (Sr.)	60.1	85
7.	6.	Kevin Betts (Sr.)	59.8	98
8.	7.	Jerome Habel (Jr.)	59.6	07
9.	8.	Jalen McDaniels (Fr.)	58.6	18
10.	9.	Billy White (Jr.)	58.3	10
11.	10.	Mitch McMullen (Sr.)	58.0	89
12.	11.	Joe McNaull (So.)	57.9	92
13.	12.	Von Jacobsen (Sr.)	57.3	71
14.	13.	Marty Dow (Sr.)	57.2	91
15.	14.	Michael Cage (Jr.)	57.0	83
16.	15.	Kevin Betts (Jr.)	56.9	97
17.	16.	Shawn Jamison (Jr.)	56.23	90
18.	17.	Leonard Allen (So.)	56.20	83
19.	18.	Billy White (Sr.)	56.18	11
		Michael Cage (Sr.)	56.18	84
21.	19.	Steve Malovic (Jr.)	56.0	78
22.	20.	Michael Kennedy (Sr.)	55.93	85
23.	21.	Leonard Allen (Jr.)	55.88	84

1

Individual Season Records



24.	22.	Roy Kruiswyk (Sr.)	55.84	98
25.	23.	Michael Cage (Fr.)	55.83	81
26.	24.	Aerick Sanders (Sr.)	55.4	04
27.	25.	Myron Epps (Jr.)	54.88	01

Three-Point Field Goals

in existence since 1986-87 season					
Rk	Name (Class)	3FGs	Yr.		
1.	Tony Ross (Fr.)	104	87		
2.	Tony Ross (So.)	100	88		
3.	Brandon Heath (Jr.)	98	06		
4.	Devin Watson (Sr.)	89	19		
5.	Brandon Heath (Sr.)	87	07		
6.	John Sharper (Sr.)	79	06		
7.	Chase Tapley (Jr.)	77	12		
8.	D.J. Gay (Sr.)	73	11		
9.	Jason Richey (Sr.)	72	98		
10.	Trey Kell (So.)	71	16		
11.	Chase Tapley (Sr.)	70	13		
12.	Kyle Spain (Sr.)	67	09		
13.	Al Faux (Sr.)	66	02		
14.	Tony Ross (Jr.)	66	89		
15.	Jason Richey (Jr.)	64	97		
16.	Xavier Thames (Sr.)	61	14		
	D.J. Gay (Jr.)	61	10		
18.	Malachi Flynn (Jr.)	58	20		
19.	Jordan Schakel (Jr.)	56	20		
20.	Jeremy Hemsley (So.)	56	17		
	Michael Best (Sr.)	56	90		
22.	Josko Visnjic (Jr.)	55	98		
23.	Agel Quinn (Sr.)	54	15		
24.	James Rahon (So.)	53	11		
25.	Max Hoetzel (So.)	52	17		

Three-Point Field Goal Atts. in existence since 1986-87 season

Rk	Name (Class)	3FGA	Yr.
1.	Brandon Heath (Sr.)	247	07
2.	Brandon Heath (Jr.)	240	06
3.	Devin Watson (Sr.)	233	19
4.	Tony Ross (Fr.)	223	87
5.	Tony Ross (So.)	213	88
6.	D.J. Gay (Sr.)	204	11
7.	Jason Richey (Sr.)	202	98
8.	John Sharper (Sr.)	188	06
9.	Chase Tapley (Sr.)	186	13
10.	Trey Kell (So.)	185	16
11.	Josko Visnjic (Jr.)	179	98
	Jason Richey (Jr.)	179	97
13.	Chase Tapley (Jr.)	178	12
14.	Michael Best (Sr.)	173	90
15.	Kyle Spain (Sr.)	171	09
16.	Xavier Thames (Sr.)	164	14
17.	Al Faux (Sr.)	161	02
18.	D.J. Gay (Jr.)	160	10
	Brandon Heath (Fr.)	160	04
20.	Jamaal Franklin (So.)	157	12
21.	Malachi Flynn	154	20
22.	Tony Ross (Jr.)	153	89
23.	Derric Croft (Jr.)	152	94
24.	Brandon Heath (So.)	151	05
25.	Jeremy Hemsley (So.)	150	17
	Max Hoetzel (So.)	150	17
	Jamaal Franklin (Jr.)	150	13

Three-Point FG Percentage

min 20 3FGs; in existence since 1986-87 season					
Rk	Name (Class)	Pct.	Yr.		
1.	Jason Hamilton (Fr.)	50.0	<u>93</u>		
2.	Tony Ross (So.)	46.9	88		
3.	Chad Nelson (Fr.)	46.7	94		
4.	Tony Ross (Fr.)	46.6	87		
5.	Richie Williams (So.)	45.8	07		
6.	Jordan Schakel (Jr.)	43.4	20		
	James Rahon (So.)	43.4	11		
8.	Chase Tapley (Jr.)	43.3	12		
9.	Tony Ross (Jr.)	43.1	89		
10.	Michael Best (Jr.)	42.9	89		
11.	Al Faux (Jr.)	42.1	01		
12.	John Sharper (Sr.)	42.0	06		
13.	Jordan Schakel (So.)	41.5	19		
14.	Al Faux (Sr.)	41.0	02		
15.	Brady Trenkle (So.)	40.84	97		
16.	Brandon Heath (Jr.)	40.83	06		
17.	Matt Mitchell (Jr.)	40.7	20		
18.	Steve Sir (Fr.)	40.4	03		
19.	John Sharper (So.)	40.0	04		
20.	KJ Feagin (Sr.)	39.8	20		
21.	Malik Pope (Jr.)	39.21	17		
22.	Kyle Spain (Sr.)	39.18	09		
23.	Deandre Moore (Jr.)	39.0	02		
24.	Devin Watson (Jr.)	38.9	18		
25.	Kyle Spain (Jr.)	38.6	08		
26.	Trey Kell (So.)	38.4	16		
27.	Jordan Schakel (Fr.)	38.3	18		
28.	Devin Watson (Sr.)	38.2	19		

Free Throws

116						
Rk	DI	Name (Class)	FT	Yr.		
1.	-	Bob Brady (Jr.)	213	53		
2.	1.	Xavier Thames (Sr.)	196	14		
3.	2.	Marcus Slaughter (Jr.)	192	06		
4.	3.	Michael Cage (Sr.)	186	84		
	-	Bernie Finlay (Sr.)	186	60		
6.	4.	Jamaal Franklin (Jr.)	180	13		
7.	-	Tony Pinkins (So.)	170	55		
8.	5.	Michael Cage (Jr.)	165	83		
	-	Tony Pinkins (Sr.)	165	57		
10.	6.	Jamaal Franklin (So.)	160	12		
	-	Tony Pinkins (Jr.)	150	56		
12.	-	Bob Brady (Sr.)	145	54		
13.	7.	Chad Nelson (Sr.)	142	97		
14.	8.	Marcus Slaughter (So.)	141	05		
15.	9.	Anthony Watson (Sr.)	138	86		
16.	10.	Winston Shepard (Sr.)	137	16		
		Kyle Spain (Sr.)	137	09		
		Leonard Allen (Sr.)	137	85		
19.	13.	Brandon Heath (So.)	132	05		
20.	14.	John Martens (Sr.)	130	86		
21.	15.	Jason Richey (Jr.)	122	97		
		Chad Nelson (So.)	122	95		
23.	17.	Tony Bland (Jr.)	120	02		
24.	18.	Devin Watson (Sr.)	118	19		
25.	19.	Lorrenzo Wade (Jr.)	116	08		
		Mohamed Abukar (Sr.)	116	07		
27.	21.	Shawn Jamison (Jr.)	114	90		
28.	22.	Tony Bland (Sr.)	113	03		
29.	23.	Trey Kell (Jr.)	111	17		
		Zylan Cheatham (Fr.)	111	16		
31.	25.	Kawhi Leonard (So.)	110	11		

Free Throw Attempts DI Name (Class) Yr. FTA 1 Marcus Slaughter (Jr.) 252 06 Michael Cage (Sr.) 251 84 2. Xavier Thames (Sr.) 235 14 3. Shawn Jamison (Jr.) 232 90 Jamaal Franklin (Jr.) 229 13 Michael Cage (Jr.) 221 83 6. Leonard Allen (Sr.) 204 85 7. Winston Shepard (So.) 202 8. 14 Marcus Slaughter (So.) 202 05 10 Jamaal Franklin (So.) 200 12 Winston Shepard (Sr.) 194 16 11. 12. John Martens (Sr.) 183 86 13. Anthony Watson (Sr.) 182 86 Mitch McMullen (Jr.) 88 14. 181 Mitch McMullen (Sr.) 89 15. 175 16. Lorrenzo Wade (Jr.) 173 08 Myron Epps (So.) 172 00 17 18. Tony Bland (Sr.) 171 03 19. Tony Bland (Jr.) 169 04 20. Malcolm Thomas (Jr.) 167 10

Free Throw Percentage min. 3 FTA per game

Randy Holcomb (Sr.)

Chad Nelson (Sr.)

Mike Mackell (Sr.)

Malcolm Thomas (Sr.)

Kyle Spain (Sr.)

22.

23.

24.

25.

167 02

164

164 03

162 11

<u>97</u> 166 09

Rk	DI	Name (Class)	Pct.	Yr.
1.	1.	Kim Goetz (Sr.)	90.2	79
2.	2.	Matt Mitchell (Jr.)	86.4	20
3.	3.	Jason Richey (Sr.)	85.7	98
4.	4.	Chad Nelson (Sr.)	85.5	97
5.	5.	Gary Schneider (Sr.)	85.2	71
6.	6.	Brandon Heath (Jr.)	84.9	06
7.	7.	Steve Malovic (Sr.)	83.7	79
8.	8.	Kyle Spain (Sr.)	83.5	09
9.	9.	Xavier Thames (Sr.)	83.4	14
10.		Mike Spilger (Sr.)	83.3	70
	-	Bob Brady (Sr.)	83.3	54
12.	10.	Malachi Flynn (Jr.)	83.2	20
13.	11.	Mohamed Abukar (Sr.)	82.9	07
14.	12.	Xavier Thames (So.)	82.8	12
15.		Bernie Finlay (So.)	82.6	59
16.	13.	Brandon Heath (So.)	82.0	05
17.	14.	Courtie Miller (Jr.)	81.7	93
18.	15.	Mark Delsman (Sr.)	81.3	77
19.	16.	Courtie Miller (Sr.)	81.1	94
		Steve Malovic (Jr.)	81.1	78
21.	18.	Jamaal Franklin (So.)	80.0	12
		Kyle Spain (Jr.)	80.0	08
23.	20.	Chad Nelson (Jr.)	79.8	96
24.	21.	Tony Gwynn (Jr.)	79.0	80
25.	22.	Jalen McDaniels (Fr.)	78.8	18
26.	23.	Jamaal Franklin (Jr.)	78.6	13
27.	24.	Jimmy Wilkins (Jr.)	78.5	71
28.	25.	Chris McMurray (Jr.)	78.4	72
29.	26.	Anthony Watson (Jr.)	78.1	85
		Pete Geoff (Sr.)	78.1	73

Blocks

in existence since 1978-79 season

Rk	Name (Class)	Blks.	Yr.
1.	Skylar Spencer (Jr.)	91	15
2.	Skylar Spencer (So.)	89	14

MOUNTAIN WEST-RECORD 11 CONFERENCE CHAMPIONSHIPS

3.	Leonard Allen (Sr.)	82	85
4.	Malcolm Thomas (Sr.)	75	11
5.	Skylar Spencer (Sr.)	72	16
6.	Valentine Izundu (Sr.)	53	17
7.	Malcolm Thomas (Jr.)	52	10
8.	Skylar Spencer (Fr.)	51	13
9.	Michael Cage (Sr.)	47	84
10.	Marty Dow (Sr.)	46	91
	Leonard Allen (Jr.)	46	84
12.	Leonard Allen (Fr.)	45	82
13.	Eddy Gordon (Fr.)	43	80

Steals

in existence sin	ce 1978-79 seaso
------------------	------------------

III CAIDIC	ince since 1770 77 seuson		
Rk	Name (Class)	Stls.	Yr.
1.	Richie Williams (Sr.)	77	09
2.	Anthony Watson (Jr.)	74	85
3.	Richie Williams (So.)	69	07
4.	Matt Watts (Sr.)	65	99
	Michael Best (Sr.)	65	90
6.	Brandon Heath (Sr.)	64	07
7.	Brandon Heath (So.)	63	05
	Raymond King (Fr.)	63	96
7.	Creon Dorsey (Jr.)	63	85
10.	Lorrenzo Wade (So.)	62	07

Minutes Played since 1978-79 season

since	17/0-/7 Seuson		
Rk	Name (Class)	Min.	Yr.
1.	D.J. Gay (Sr.)	1,302	11
2.	Brandon Heath (Sr.)	1,217	07
3.	JJ O'Brien (Sr.)	1,183	15
4.	D.J. Gay (Jr.)	1,175	10
5.	Kawhi Leonard (So.)	1,172	11
6.	Brandon Heath (Jr.)	1,164	06
7.	Chase Tapley (Jr.)	1,157	12
8.	Devin Watson (Sr.)	1,155	19
9.	Tony Bland (Jr.)	1,140	02
10.	Malcolm Thomas (Sr.)	1,126	11
11.	Xavier Thames (Sr.)	1,126	14
12.	Richie Williams (So.)	1,123	07
13.	Jamaal Franklin (Jr.)	1,091	13
14.	Richie Williams (Sr.)	1,090	09
15.	Michael Cage (Sr.)	1,085	84
16.	Trey Kell (So.)	1,084	16
17.	Shawn Jamison (Jr.)	1,082	90
18.	Michael Cage (So.)	1,076	82
19.	Michael Cage (Jr.)	1,070	83
20.	Winston Shepard (Sr.)	1,067	16
	Randy Holcomb (Sr.)	1,067	02
22.	Kawhi Leonard (Fr.)	1,064	10
23.	Malcolm Thomas (Jr.)	1,063	10
24.	Mohamed Abukar (Sr.)	1,061	07
25.	Lorrenzo Wade (Jr.)	1,059	08
			_

Efficiency Points

since 1970-79 season				
Rk	Name (Class)	Pts.	Yr.	
1.	Michael Cage (Sr.)	820	84	
2.	Kawhi Leonard (So.)	725	11	
3.	Michael Cage (Jr.)	717	83	
4.	Jamaal Franklin (Jr.)	659	13	
5.	Marcus Slaughter (Jr.)	643	06	
6.	Aerick Sanders (Sr.)	634	04	
7.	Malcolm Thomas (Sr.)	628	11	
8.	Steve Malovic (Sr.)	620	79	
9.	Kawhi Leonard (Fr.)	597	10	

Individual Season Records **OUNTAIN WEST-RECORD 11 CONFERENCE CHAMPIONSHIPS**



10.	Jalen McDaniels (So.)	589	19
	Marty Dow (Sr.)	589	91
12.	Randy Holcomb (Sr.)	584	02
13.	Leonard Allen (Sr.)	584	85
14.	Xavier Thames (Sr.)	558	14
15.	Jamaal Franklin (So.)	545	12
16.	Michael Cage (Fr.)	537	81
17.	Anthony Watson (Sr.)	527	86
18.	Malcolm Thomas (Jr.)	525	10
19.	Jalen McDaniels (Fr.)	519	18
20.	Chase Tapley (Jr.)	517	12
21.	Leon Carter (Sr.)	504	96
22.	Brandon Heath (Sr.)	503	07
23.	Rodney Hawkins (Sr.)	503	98
24.	Marcus Slaughter (So.)	492	05
25.	Malik Pope (Sr.)	484	18

Efficiency Average since 1978-79 season

EPG Rk Name (Class) Yr. Michael Cage (Sr.) 29.29 84 Michael Cage (Jr.) 25.61 83 Steve Malovic (Sr.) 22.96 79 Marcus Slaughter (Jr.) 21.43 06 21.13 04 Aerick Sanders (Sr.) Marty Dow (Sr.) 20.31 91 20.14 11 Kawhi Leonard (So.) Jamaal Franklin (Jr.) 19.97 13 8 9. Michael Cage (Fr.) 19.89 81 10. Leonard Allen (Sr.) 18.84 85 18.82 11. Anthony Watson (Sr.) 86 12. Kim Goetz (Sr.) 18.23 79 Marcus Slaughter (So.) 18.22 13. 05 Randy Holcomb (Sr.) 14. 17.70 02 15. Kawhi Leonard (Fr.) 17.55 10 16. Leon Carter (Sr.) 17.38 96 17. Rodney Hawkins (Sr.) 17.34 88 Jalen McDaniels (So.) 17.32 18 19 19. Jamaal Franklin (So.) 17.03 12 20. Malcolm Thomas (Sr.) 16.97 11 21. 16.78 80 Eddy Gordon (Fr.) 22. 92 Joe McNaull (So.) 15.93 23. Michael Cage (So.) 15.86 <u>82</u> 15.73 24. Jalen McDaniels (Fr.) 18 Carlus Groves (Sr.) 94 25 15.68

Pts.-Rebs.-Assists (PRA) since 1972-73 season

Rk	Name (Class)	PRA	Yr.
1.	Michael Cage (Sr.)	1,050	84
2.	Kawhi Leonard (So.)	1,028	11
3.	Jamaal Franklin (Jr.)	981	13
4.	Michael Cage (Jr.)	932	83
5.	Randy Holcomb (Sr.)	911	02
6.	Jalen McDaniels (So.)	894	19
7.	Brandon Heath (Sr.)	884	07
8.	Marcus Slaughter (Jr.)	879	06
9.	Anthony Watson (Sr.)	868	86
10.	Jamaal Franklin (So.)	856	12
11.	Xavier Thames (Sr.)	853	14
12.	Kawhi Leonard (Fr.)	834	10
13.	Brandon Heath (Jr.)	832	06
	Steve Copp (Sr.)	832	76
15.	Aerick Sanders (Sr.)	808	04
16.	Malcolm Thomas (Sr.)	807	11
17.	Steve Malovic (Sr.)	793	79
18.	Devin Watson (Sr.)	791	19

19.	Marty Dow (Sr.)	786	91
20.	Will Connelly (Jr.)	771	76
21.	Winston Shepard (Sr.)	768	16
22.	Tony Bland (Jr.)	762	02
23.	Chase Tapley (Jr.)	760	12
24.	Shawn Jamison (Jr.)	759	90
25	Marcus Slaughter (So.)	757	05

PRA Average

25

since 1972	2-73 season		
Rk	Name (Class)	PRA/G	Yr.
1.	Michael Cage (Sr.)	37.50	84
2.	Michael Cage (Jr.)	33.29	83
3.	Anthony Watson (Sr.)	31.00	86
4.	Jamaal Franklin (Jr.)	29.73	13
5.	Steve Malovic (Sr.)	29.37	79
6.	Marcus Slaughter (Jr.)	29.30	06
7.	Steve Copp (Sr.)	28.69	76
8.	Chris McMurray (Jr.)	28.64	72
9.	Kawhi Leonard (So.)	28.56	11
10.	Marcus Slaughter (So.) 28.04	05
11.	Randy Holcomb (Sr.)	27.61	02
12.	Will Connelly (So.)	27.52	75
13.	Marty Dow (Sr.)	27.10	91
14.	Aerick Sanders (Sr.)	26.93	04
15.	Brandon Heath (Sr.)	26.78	07
16.	Kim Goetz (Sr.)	26.77	79
17.	Jamaal Franklin (So.)	26.75	12
18.	Will Connelly (Jr.)	26.59	76
19.	Jalen McDaniels	26.29	19
20.	Carlus Groves (Sr.)	25.95	94
21.	Malachi Flynn (Jr.)	25.92	20
22.	Brandon Heath (So.)	25.52	05
23.	Jason Richey (Jr.)	25.48	97
24.	Brandon Heath (Jr.)	25.21	06
25.	Steve Copp (Jr.)	25.11	75
26.	Steffond Johnson (Sr.)	24.76	86

Victories

DI	Name (Class)	Wins	Yr.
1.	Brian Carlwell (Sr.)	34	11
	D.J. Gay (Sr.)	34	11
	James Rahon (So.)	34	11
	Malcolm Thomas (Sr.)	34	11
5.	Kawhi Leonard (So.)	33	11
	Billy White (Sr.)	33	11
7.	Matt Shrigley (Fr.)	31	14
	Skylar Spencer (So.)	31	14
	Xavier Thames (Sr.)	31	14
	Chase Tapley (So.)	31	11
11.	Josh Davis (Sr.)	30	14
	JJ O'Brien (So.)	30	14
	Winston Shepard (So.)	30	14
14.	Dwayne Polee II (Jr.)	29	14
	Aqeel Quinn (Jr.)	29	14
16.	Dakarai Allen (Jr.)	28	16
	Angelo Chol (Sr.)	28	16
	Zylan Cheatham (Fr.)	28	16
	Trey Kell (So.)	28	16
	Malik Pope (So.)	28	16
	Skylar Spencer (Sr.)	28	16
	Tim Shelton (Jr.)	28	11
23.	Jeremy Hemsley (Fr.)	27	16
	Winston Shepard (Sr.)	27	16
	JJ O'Brien (Sr.)	27	16
	Winston Shepard (Jr.)	27	16
	Skylar Spencer (Jr.)	27	16

Key For the purposes of this book, anytime a season is listed

as one year, the back half of the season is designated. (e.g. 1989-90 is 90). Efficiency Rating - ((PTS + REB + AST + STL + BLK) ((FGA - FGM) + (FTA - FTM) + TO)) / G.

Individual Career Records



109 6.294

55 6.290

116 6.24

NOUNTAIN WEST-RECORD 11 CONFERENCE CHAMPIONSHIPS

Aerick Sanders

Roy Kruiswyk

Leonard Allen

01-02-03-04

82-83-84-85

97-98

San Diego State's all-time career records are listed below. The number beneath Rk. indicates the ranking on the all-time records list since SDSU started playing basketball in 1921 or since the statistic was created unless otherwise noted. Beneath the DI column is the ranking since San Diego State started competing at the Division I level in 1970-71. A complete key can be found at the end of this list.

Points

Points			
Rk DI	Name	Years	GP Points
<u>l. l. </u>	Brandon Heath	04-05-06-07	<u>125 2,189</u>
2. 2.	Michael Cage	81-82-83-84	<u>112 1,846</u>
3. 3.	Anthony Watson	83-84-85-86	110 1,735
4. 4.	Chase Tapley	10-11-12-13	<u>134 1,526</u>
5	Tony Pinkins	55-56-57	82 1,475
6. 5.	Trey Kell	15-16-17-18	<u>134 1,403</u>
7. 6.	Winston Shepard	13-14-15-16	<u>139 1,401</u>
8. 7.	Jeremy Hemsley	16-17-18-19	<u>134 1,392</u>
9	Bob Brady	52-53-54	74 1,389
10. 8.	Steve Copp	73-74-75-76	93 1,307
<u>11. 9.</u>	Billy White	08-09-10-11	134 1,294
12	Al Skalecky	66-67-68	82 1,271
13. 10.	Tony Ross	87-88-89	85 1,259
14. 11.	Xavier Thames	12-13-14	97 1,232
15. 12.	Kyle Spain	06-07-08-09	115 1,230
16. 13.	Chad Nelson	94-95-96-97	112 1,225
17. 14.	Marcus Slaughter	04-05-06	87 1,211
18. 15.	Lorrenzo Wade	07-08-09	92 1,200
19. 16.	Will Connelly	75-76-77	82 1,188
19	Von Jacobsen	69-70-71	78 1,188
21. 17.	Jamaal Franklin	11-12-13	87 1,181
22. 18.	D.J. Gay	08-09-10-11	140 1,178
23. 19.	Malik Pope	15-16-17-18	125 1,111
24	Bernie Finlay	58-59-60	73 1,110
25. 20.	Myron Epps	99-00-01-02	113 1,090
26. 21.	Eddie Morris	80-81-82-83	105 1,089
27	Danny Newport	54-55-56	76 1,048
28	Milton Phelps	39-40-41	97 1,043
29	Dave Miller	66-67-68	82 1,034
30. 22.	Leonard Allen	82-83-84-85	116 1,019
31. 23.	Matt Mitchell	18-19-20	93 1,018
32. 24.	Tony Bland	02-03	63 1,012
33. 25.	Kim Goetz	78-79	54 1,005
34. 26.	Randy Holcomb	01-02	61 1,002
35. 27.	Kawhi Leonard	10-11	70 990
		-	

Scoring Average

min. 600 points

Rk	DÍ	Name	Years	GP	PPG
1.	-	Bob Brady	52-53-54	74	18.8
2.	1.	Kim Goetz	78-79	54	18.6
3.	-	Tony Pinkins	55-56-57	83	18.1
4.	2.	Brandon Heath	04-05-06-07	125	17.51
5.	3.	Jason Richey	97-98	52	17.46
6.	4.	Michael Cage	81-82-83-84	112	16.5
7.	5.	Randy Holcomb	01-02	61	16.4
8.	6.	Tony Bland	02-03	63	16.1
9.	7.	Anthony Watson	83-84-85-86	110	15.8
<u>10.</u>	-	Al Skalecky	66-67-68	82	15.5
<u>11.</u>	-	Von Jacobsen	69-70-71	77	15.4
12.	8.	Chris McMurray	72-73	42	15.238
13.	9.	Steve Malovic	78-79	55	15.236
14.	-	Bernie Finlay	58-59-60	73	15.205
15.	10.	Mohamed Abukar	06-07	54	15.167
<u>16.</u>	-	Dick Maureau	61-62	49	15.1
17.	11.	Marty Dow	90-91	52	14.9
<u>18.</u>	12.	Jimmy Harris	71-72	54	14.814
<u>19.</u>	13.	Tony Ross	87-88-89	85	14.81 <u>2</u>
20.	14.	Zack Jones	81-82	54	14.7
<u>21.</u>	15.	Will Connelly	75-76-77	82	14.5
<u>22.</u>	-	Bob Lundgren	67-68	45	14.3
<u>23.</u>	16.	Devin Watson	18-19	67	14.18

<u>24. 17.</u>	Kawhi Leonard	10-11	70 14.14
25. 18.	Steve Copp	73-74-75-76	93 14.054
26. 18.	Marcus Slaughter	04-05-06	87 <u>13.92</u>
27. 20.	Al Faux	01-02	57 13.84
28. 21.	Mitch McMullen	88-89	58 13.78
29. 22.	Matt Watts	98-99	53 13.68
30. 23.	Jamaal Franklin	11-12-13	87 13.6
31. 24.	Jalen McDaniels	18-19	67 13.224
32. 25.	Lorrenzo Wade	07-08-09	92 13.0
33. 26.	Xavier Thames	12-13-14	97 12.701

Rebounds

VG	nor	nius			
Rk	DI	Name	Years	GP	Rebs.
1.	1.	Michael Cage	81-82-83-84	112	1,317
2.	-	Al Skalecky	66-67-68	82	1,090
3.	2.	Marcus Slaughter	04-05-06	87	775
4.	-	Larry Meek	63-64-65	75	764
5.	3.	Steve Copp	73-74-75-76	93	737
6.	4.	Leonard Allen	82-83-84-85	116	724
	5.	Kawhi Leonard	10-11	70	716
8.	6.	Joel Kramer	74-76-77-79	99	711
9.	7.	Winston Shepard	13-14-15-16	139	708
<u>10.</u>	8.	Aerick Sanders	01-02-03-04	109	686
<u>11.</u>	9.	Skylar Spencer	13-14-15-16	144	652
12.	-	Noel Mickelsen	54-55-56	79	642
13.	10.	Will Connelly	75-76-77	82	641
14.	11.	Malik Pope	15-16-17-18	125	636
15.	12.	Eddy Gordon	80-81-82-83	107	631
16.	13.	Billy White	08-09-10-11	134	614
17.	14.	Jamaal Franklin	11-12-13	87	605
18.	-	Tony Pinkins	55-56-57	82	604
<u>19.</u>	15.	Kyle Spain	06-07-08-09	115	596
<u>20.</u>	16.	Joe McNaull	91-92-93	86	572
<u>21.</u>	17.	Malcolm Thomas	10-11	71	561
<u>22.</u>	18.	Jalen McDaniels	18-19	67	529
<u>23.</u>	19.	Marcelo Correa	97-98-99-00-01	112	522
<u>24.</u>	20.	Trey Kell	15-16-17-18	134	518
25.	21.	Myron Epps	99-00-01-02	113	508
<u>26.</u>	22.	JJ O'Brien	13-14-15	105	502
<u>27.</u>	23.	Chris McMurray	72-73	42	492
<u>28.</u>	24.	Steve Malovic	78-79	55	484
29.	25.	Randy Holcomb	01-02	61	481
30.	26.	Allen Bunting	74-75-76	78	456

Rebound Average

Rk	DI	Name	Years	GP	RPG
1.	-	Al Skalecky	66-67-68	82	13.3
2.	1.	Michael Cage	81-82-83-84	112	11.8
3.	2.	Kawhi Leonard	10-11	70	10.2
4.	3.	Marcus Slaughter	04-05-06	87	8.9
5.	4.	Steve Malovic	78-79	55	8.8
6.	5.	Marty Dow	90-91	52	7.98
7.	6.	Steve Copp	73-74-75-76	93	7.9247
8.	7.	Larry Jones	72-73	53	7.9245
9.	8.	Malcolm Thomas	10-11	71	7.90
10.	9.	Jalen McDaniels	18-19	67	7.896
<u>11.</u>	10.	Randy Holcomb	01-02	61	7.89
12.	11.	Will Connelly	75-76-77	82	7.82
13.	12.	Joel Kramer	74-76-77-78	99	7.2
14.	13.	Mitch McMullen	88-89	58	7.03
<u>15.</u>	14.	Jamaal Franklin	11-12-13	87	6.95
16.	15.	Leon Carter	95-96	57	6.93
17.	16.	John Anderson	73-74	52	6.8
18.	17.	Joe McNaull	91-92-93	86	6.7

Assists

since	1972-73	season

19. 18.

20. 19.

21. 20.

since 197	since 1972-73 season			
Rk	Name	Years	GP A	<u>ssists</u>
1.	Tony Gwynn	78-79-80-81	107	590
2.	Richie Williams	06-07-08-09	127	479
3.	Chad Nelson	94-95-96-97	112	412
4.	Brandon Heath	04-05-06-07	125	394
5.	Mark Delsman	74-75-76-77	109	376
6.	Anthony Watson	83-84-85-86	110	356
7.	Keith Smith	82-83	53	349
8.	D.J. Gay	08-09-10-11	140	344
9.	Deandre Moore	01-02-03	88	339
10.	Trey Kell	15-16-17-18	134	320
11.	Xavier Thames	12-13-14	97	16
12.	Winston Shepard	13-14-15-16	139	315
13.	Dean Decker	77-78	56	307
14.	Chase Tapley	10-11-12-13	134	303
15.	Jeremy Hemsley	16-17-18-19	134	286
16.	Ray Leary	74-75-76	76	279
17.	Lorrenzo Wade	07-08-09	92	275
18.	Mike Dodd	76-77-78-79	91	271
19.	Devin Watson	18-19	67	266
20.	Creon Dorsey	85-86	59	263

Assist Average

min. 50 games: since 1972-73 season

Rk	Name	Years	GP	APG
1.	Keith Smith	82-83	53	6.6
2.	Tony Gwynn	78-79-80-81	107	5.51
3.	Dean Decker	77-78	56	5.48
4.	Creon Dorsey	85-86	59	4.5
5.	Michael Best	89-90	56	4.3
6.	Devin Watson	18-19	67	3.97
7.	Deandre Moore	01-02-03	88	3.85
8.	Richie Williams	06-07-08-09	127	3.77
9.	Jeff Konek	85	57	3.702
10.	Chad Nelson	94-95-96-97	112	3.679

Field Goals

I ICIU		Juis			
Rk D)I	Name	Years	GP	FG
1. 1	Ι.	Brandon Heath	04-05-06-07	125	749
2. 2	2.	Anthony Watson	83-84-85-86	110	702
3. 3	3.	Michael Cage	81-82-83-84	112	679
4. 4	4.	Chase Tapley	10-11-12-13	134	573
5. 5	5.	Billy White	08-09-10-11	134	529
6. 6	6.	Steve Copp	73-74-75-76	93	507
7.	-	Tony Pinkins	55-56-57	82	495
8. 7	7.	Jeremy Hemsley	16-17-18-19	134	483
		Eddie Morris	80-81-82-83	105	483
10.	-	Al Skalecky	66-67-68	82	481
11. 9	Э.	Will Connelly	75-76-77	82	477
12. 10).	Winston Shepard	13-14-15-16	139	466
13. 11	Ι.	Trey Kell	15-16-17-18	134	461
	-	Bob Brady	52-53-54	74	461
15. 12	2.	Von Jacobsen	69-70-71	78	457
16. 13	3.	Lorrenzo Wade	07-08-09	92	448
17. 14	4.	Kim Goetz	78-79	54	435
18. 15	5.	Malik Pope	15-16-17-18	125	421
19. 16	6.	Tony Ross	87-88-89	85	413

4



MOUNTAIN WEST-RECORD 11 C	CONFERENCE CHAMPIONSHIPS
----------------------------------	--------------------------

20. 17.	Myron Epps	99-00-01-02	113	407
<u>21. 18.</u>	Joel Kramer	74-76-77-78	99	406
22. 19.	Marcus Slaughter	04-05-06	87	403
<u>23. 20.</u>	Leonard Allen	82-83-84-85	116	396

Field Goal Attempts

Rk	Name	Years	GP	FGA
1.	Brandon Heath	04-05-06-07	125	1,815
2.	Anthony Watson	83-84-85-86	110	1,576
3.	Chase Tapley	10-11-12-13	134	1,247
4.	Michael Cage	81-82-83-84	112	1,238
5.	Trey Kell	15-16-17-18	134	1,212
6.	Winston Shepard	13-14-15-16	139	1,164
7.	Jeremy Hemsley	16-17-18-19	134	1,135
8.	Steve Copp	73-74-75-76	93	1,126
9.	Eddie Morris	80-81-82-83	105	1,098
10.	D.J. Gay	08-09-10-11	140	1,046
11.	Will Connelly	75-76-77	82	1,020
12.	Lorrenzo Wade	07-08-09	92	977
13.	Xavier Thames	12-13-14	97	949
14.	Tony Ross	87-88-89	85	933
15.	Kyle Spain	06-07-08-09	115	912
16.	Malik Pope	15-16-17-18	125	910
17.	Billy White	08-09-10-11	134	881
18.	Jamaal Franklin	11-12-13	87	857
19.	Kim Goetz	78-79	54	852
20.	Marcus Slaughter	04-05-06	87	844

Field Goal Percentage minimum 500 career attempts

Rk	DI	Name	Years	FG/FGA	FG%
1.	1.	Billy White	08-09-10-11	529/881	60.0
2.	2.	Leonard Allen	82-83-84-85	396/692	57.2
3.	3.	Mitch McMullen	88-89	296/527	56.2
4.	4.	Marty Dow	90-91	309/557	55.5
5.	5.	Steve Malovic	78-79	337/609	55.3
6.	-	Danny Newport	54-55-56	379/686	55.2
7.	6.	Michael Cage	81-82-83-84	679/1,238	54.8
8.	7.	Aerick Sanders	01-02-03-04	334/619	54.0
9.	8.	Malcolm Thomas	10-11	298/553	53.9
10.	9.	Mike Mackell	02-03	291/543	53.6
<u>11.</u>	10.	Joe McNaull	91-92-93	333/627	53.1
12.	11.	Joel Kramer	74-76-77-78	406/779	52.1
13.	12.	Mike Dodd	76-77-78-79	392/758	51.7
14.	13.	Kim Goetz	78-79	435/852	51.1
15.	14.	Myron Epps	99-00-01-02	407/803	50.7
<u>16.</u>	15.	Jalen McDaniels	18-19	338/670	50.4
17.	16.	Marcelo Correa 97	7-98-99-00-01	273/546	50.0
18.	17.	Jimmy Wilkins	71-72	253/517	48.9
<u>19.</u>	18.	Zach Jones	81-82	323/668	48.4
20.	19.	JJ O'Brien	13-14-15	361/751	48.1
<u>21.</u>	20.	Mohamed Abukar	06-07	303/634	47.8

Three-Point Field Goals

in existe	nce since 1986-87 seaso	n		
Rk	Name	Years	GP	3FG
1.	Brandon Heath	04-05-06-07	125	281
2.	Tony Ross	87-88-89	85	270
3.	Chase Tapley	10-11-12-13	134	223
4.	D.J. Gay	08-09-10-11	140	219
5.	John Sharper	03-04-05-06	119	166
6.	Jeremy Hemsley	16-17-18-19	134	153
7.	Trey Kell	15-16-17-18	134	150
8.	Devin Watson	18-19	67	138
	Matt Shrigley	14-15-16-17	113	138
<u>10.</u>	Jason Richey	97-98	52	136

11	V.J. C:.	0/ 07 00 00	115	100
<u>11.</u>	Kyle Spain	06-07-08-09	115	130
12.	James Rahon	11-12-13	100	129
13.	Jordan Schakel	18-19-20	87	127
14.	Matt Mitchell	18-19-20	93	126
15.	Chad Nelson	94-95-96-97	112	122
16.	Xavier Thames	12-13-14	97	114
17.	Richie Williams	06-07-08-09	127	112
18.	Michael Best	89-90	56	107
19.	Al Faux	01-02	57	106
20.	Jamaal Franklin	11-12-13	87	100

Three-Point Field Goal Attempts in existence since 1986-87 season

ite sinte 1700 07 season			
Name	Years	GP	3FGA
Brandon Heath	04-05-06-07	125	798
D.J. Gay	08-09-10-11	140	607
Tony Ross	87-88-89	85	589
Chase Tapley	10-11-12-13	134	565
Trey Kell	15-16-17-18	134	485
Jeremy Hemsley	16-17-18-19	134	443
Matt Shrigley	14-15-16-17	113	420
John Sharper	03-04-05-06	119	412
Jason Richey	97-98	52	381
James Rahon	11-12-13	100	368
Devin Watson	18-19	67	359
Matt Mitchell	18-19-20	93	351
Chad Nelson	94-95-96-97	112	337
Kyle Spain	06-07-08-09	115	332
Jamaal Franklin	11-12-13	87	328
Xavier Thames	12-13-14	97	320
Jordan Schakel	18-19-20	87	313
Richie Williams	06-07-08-09	127	303
Michael Best	89-90	56	292
David Abramowitz	99-00-01	79	284
	Name Brandon Heath D.J. Gay Tony Ross Chase Tapley Trey Kell Jeremy Hemsley Matt Shrigley John Sharper Jason Richey James Rahon Devin Watson Matt Mitchell Chad Nelson Kyle Spain Jamaal Franklin Xavier Thames Jordan Schakel Richie Williams Michael Best	Name Years Brandon Heath 04-05-06-07 D.J. Gay 08-09-10-11 Tony Ross 87-88-89 Chase Tapley 10-11-12-13 Trey Kell 15-16-17-18 Jeremy Hemsley 16-17-18-19 Matt Shrigley 14-15-16-17 John Sharper 03-04-05-06 Jason Richey 97-98 James Rahon 11-12-13 Devin Watson 18-19 Matt Mitchell 18-19-20 Chad Nelson 94-95-96-97 Kyle Spain 06-07-08-09 Jardan Schakel 18-19-20 Richie Williams 06-07-08-09 Michael Best 89-90	Name Years GP Brandon Heath 04-05-06-07 125 D.J. Gay 08-09-10-11 140 Tony Ross 87-88-89 85 Chase Tapley 10-11-12-13 134 Trey Kell 15-16-17-18 134 Jeremy Hemsley 16-17-18-19 134 Matt Shrigley 14-15-16-17 113 John Sharper 03-04-05-06 119 Jacson Richey 97-98 52 James Rahon 11-12-13 100 Devin Watson 18-19 67 Matt Mitchell 18-19-20 93 Chad Nelson 94-95-96-97 112 Kyle Spain 06-07-08-09 115 Jarmaal Franklin 11-12-13 87 Xavier Thames 12-13-14 97 Jordan Schakel 18-19-20 87 Richie Williams 06-07-08-09 127 Michael Best 89-90 56

Three-Point Field Goal Percentage minimum 40 career three-point field goals

minimum 4	o career niree-point	neia goais		
Rk	Name	Years	3FG/3FGA	3FG%
1.	Tony Ross	87-88-89	270/589	45.84
2.	Al Faux	01-02	106/256	41.41
3.	Jordan Schakel	18-19-20	127/313	
4.	John Sharper	03-04-05-06	166/412	40.29
5.	Steve Sir	03-04	47/118	<u> 39.83</u>
6.	Chase Tapley	10-11-12-13	223/565	39.47
7.	Kyle Spain	06-07-08-09	130/332	<u>39.16</u>
8.	Devin Watson	18-19	138/359	38.44
9.	Malik Pope	15-16-17-18	92/241	38.17
10.	Malachi Flynn	20	58/154	37.66
<u>11.</u>	Richie Williams	06-07-08-09	112/303	36.96
12.	Michael Best	89-90	107/292	36.64
13.	Tony Clark	92-93	52/142	36.62
14.	Chad Nelson	94-95-96-97	122/337	36.20
16.	D.J. Gay	08-09-10-11	219/607	36.08
17.	Ageel Quinn	14-15	82/228	35.96
18.	Matt Mitchell	18-19-20	126/349	35.89
19.	Jason Richey	97-98	136/381	35.70
20.	Xavier Thames	12-13-14	114/320	35.63
21.	Max Montana	17-18	93/263	35.36
22.	Brandon Heath	04-05-06-07	281/798	35.21

Free Throws

Rk	DI	Name	Years	GP	FT
_1.	1.	Michael Cage	81-82-83-84	112	488
2.	-	Tony Pinkins	55-56-57	82	485
3.	-	Bob Brady	52-53-54	74	467
4.	2.	Winston Shepard	13-14-15-16	139	428
		Chad Nelson	94-95-96-97	112	415

6. 4.	Brandon Heath	04-05-06-07	125	410
7. 5.	Marcus Slaughter	04-05-06	87	388
8. 6.	Xavier Thames	12-13-14	97	372
9	Bernie Finlay	58-59-60	73	352
10. 7.	Jamaal Franklin	11-12-13	87	349
11. 8.	Kyle Spain	06-07-08-09	115	336
<u>12. 9.</u>	Trey Kell	15-16-17-18	134	331
	Anthony Watson	83-84-85-86	110	331
14	Al Skalecky	66-67-68	82	309
<u>15. 11.</u>	Courtie Miller	90-91-92-93-94	101	302
16. 12.	Steve Copp	73-74-75-76	93	293
17	Danny Newport	54-55-56	76	290
18. 13.	Myron Epps	99-00-01-02	113	274
<u>19. 14.</u>	Jeremy Hemsley	16-17-18-19	134	273
20. 15.	Tony Gwynn	78-79-80-81	107	245
<u>21. 16.</u>	Lorrenzo Wade	07-08-09	92	240
17.	Will Connelly	75-76-77	82	234
18.	Tony Bland	02-03	63	233
19.	Leonard Allen	82-83-84-85	116	227
20.	Billy White	08-09-10-11	134	221
	Matt Mitchell	18-19-20	93	<u>218</u>

Free Throw Attempts

DI	Name	Years	GP	FTA
1.	Michael Cage	81-82-83-84	112	667
2.	Winston Shepard	13-14-15-16	139	653
3.	Marcus Slaughter	04-05-06	87	530
4.	Brandon Heath	04-05-06-07	125	524
5.	Chad Nelson	94-95-96-97	112	519
6.	Trey Kell	15-16-17-18	134	468
7.	Myron Epps	99-00-01-02	113	466
8.	Jamaal Franklin	11-12-12	87	446
	Anthony Watson	83-84-85-86	110	446
10.	Xavier Thames	12-13-14	97	443
11.	Steve Copp	73-74-75-76	93	439
12.	Kyle Spain	06-07-08-09	115	434
13.	Jeremy Hemsley	16-17-18-19	134	406
14.	Courtie Miller	90-91-92-93-94	101	398
15.	Will Connelly	75-76-77	82	376
16.	Leonard Allen	82-83-84-85	116	369
17.	Mitch McMullen	88-89	58	356
18.	Lorrenzo Wade	07-08-09	92	341
19.	Tony Bland	02-03	63	340
20.	Tony Gwynn	78-79-80-81	107	334

Free-Throw Percentage minimum 40 career free throws

	minimul 40 career nee mows						
Rk	DI	Name	Years	FT/FTA	FT%		
1.	1.	Kim Goetz	78-79	135/158	85.44		
2.	2.	Jordan Schakel	18-19-20	85/101	84.15		
3.	-	Mike Spigler	69-70	112/134	83.58		
4.	3.	LaBradford Franklin	11-12-13	45/54	83.33		
5.	4.	Malachi Flynn	20	89/107	83.17		
6.	5.	Xavier Thames	12-13-14	372/449	82.85		
7.	6.	Steve Malovic	78-79	164/199	82.41		
8.	7.	Mohamed Abukar	06-07	186/226	82.30		
9.	8.	Jason Richey	97-98	218/271	80.44		
10.	9.	Tony Ross	87-88-89	163/203	80.30		
<u>11.</u>	10.	Chad Nelson	94-95-96-97	415/519	79.96		
<u>12.</u>	11.	Matt Mitchell	18-19-20	218/275	79.27		
13.	12.	Jamaal Franklin	11-12-13	349/446	78.25		
14.	13.	Brandon Heath	04-05-06-07	410/524	78.24		
15.	14.	Mike Dodd	76-77-78-79	144/185	77.84		
16.	-	Bernie Finlay	58-59-60	352/453	77.70		
17.	15.	Kyle Spain	06-07-08-09	336/434	77.42		
18.	16.	Max Montana	17-18	54/70	77.14		
19.	17.	Chris McMurray	72-73	130/169	76.92		
20.	18.	Joel Kramer	74-76-77-78	137/179	76.54		



MOUNTAIN	WEST-RECORD	11	CONFERENCE	CHAMPIONSHIPS
----------	-------------	----	------------	----------------------

<u>21.</u>	19.	Jimmy Wilkins	71-72	149/195	76.41
<u>22.</u>	20.	Chase Tapley	10-11-12-13	157/206	76.21

Blocks

since 1978-79 season

Rk	Name	Years	GP	Blk.
1.	Skylar Spencer	13-14-15-16	144	303
2.	Leonard Allen	82-83-84-85	116	214
3.	Malcolm Thomas	10-11	71	127
4.	Michael Cage	81-82-83-84	112	118
5.	Joe McNaull	91-92-93	86	114
6.	Malik Pope	15-16-17-18	125	113
7.	Aerick Sanders	01-02-03-04	109	105
8.	Billy White	08-09-10-11	134	102
9.	Marcelo Correa	97-98-99-00-01	112	100
10.	Marcus Slaughter	04-05-06	87	78
11.	Lorrenzo Wade	07-08-09	92	72
12.	Eddy Gordon	80-81-82-83	107	71
13.	Marty Dow	90-91	52	68
	Rodney Hawkins	86-87-88	70	68
15.	Dakarai Allen	14-15-16-17	133	66
16.	Nathan Mensah	19-20	47	61
17.	Leon Carter	95-96	57	58
18.	Marc Carter	94-95	56	55
19.	Chase Tapley	10-11-12-13	134	54
20.	Valentine Izundu	17	30	53

Steals

since 1978-79 season

Since 17/	0-77 Seuson			
Rk	Name	Years	GP	Steals
1.	Richie Williams	06-07-08-09	127	246
2.	Brandon Heath	04-05-06	125	217
3.	Anthony Watson	83-84-85-86	110	192
4.	Chase Tapley	10-11-12-13	134	187
5.	Chad Nelson	94-95-96-97	112	175
6.	Billy White	08-09-10-11	134	149
7.	Tony Gwynn	78-79-80-81	107	141
8.	Kyle Spain	06-07-08-09	115	137
9.	Eddie Morris	80-81-82-83	105	131
10.	Trey Kell	15-16-17-18	134	126
	D.J. Gay	08-09-10-11	140	126
	Matt Watts	98-99	53	126
	Michael Best	89-90	56	126
	Michael Cage	81-82-83-84	112	126
15.	Lorrenzo Wade	07-08-09	92	125
16.	Dakarai Allen	14-15-16-17	133	121
17.	Xavier Thames	12-13-14	97	120
18.	Deandre Moore	01-02-03	88	114
19.	Eddy Gordon	80-81-82-83	107	111
20.	Creon Dorsey	85-86	59	109

	(
	l
2	-
ž	-
BA	-
2	-
	_
-	

Games	Played
Rk DI	Name

Rk	DI	Name	Years	GP
1.	1.	Skylar Spencer	13-14-15-16	144
2.	2.	D.J. Gay	08-09-10-11	140
3.	3.	Winston Shepard	13-14-15-16	139
4.	4.	Jeremy Hemsley	16-17-18-19	134
		Trey Kell	15-16-17-18	134
		Chase Tapley	10-11-12-13	134
		Billy White	08-09-10-11	134
8.	8.	Dakarai Allen	14-15-16-17	133
9.	9.	Richie Williams	06-07-08-09	127
10.	10.	Malik Pope	15-16-17-18	125
		Brandon Heath	04-05-06-07	125
12.	12.	Matt Thomas	05-06-07-08-09	124
13.	13.	John Sharper	03-04-05-06	119

14. 14.	Leonard Allen	82-83-84-85	116
15. 15.	Kyle Spain	06-07-08-09	115
16. 16.	Matt Shrigley	14-15-16-17	113
	Myron Epps	99-00-01-02	113
	Berry Randle	93-94-95-96	113
19. 19.	Marcelo Correa	97-98-99-00-01	112
	Chad Nelson	94-95-96-97	112
	Michael Cage	81-82-83-84	112

Games Started since 1978-79

SHILE 177	0-77			
Rk	Name	Years	GP	GS
1.	Billy White	08-09-10-11	134	124
2.	D.J. Gay	08-09-10-11	140	120
	Brandon Heath	04-05-06-07	125	120
4.	Chase Tapley	10-11-12-13	134	114
<u>4.</u> 5.	Trey Kell	15-16-17-18	134	112
	Michael Cage	81-82-83-84	112	112
7.	Leonard Allen	82-83-84-85	116	110
8.	Richie Williams	06-07-08-09	127	109
9.	JJ O'Brien	13-14-15	105	104
10.	Chad Nelson	94-95-96-97	112	103
11.	Skylar Spencer	13-14-15	144	102
12.	Winston Shepard	13-14-15	139	101
13.	Jeremy Hemsley	16-17-18-19	134	95
	Kyle Spain	06-07-08-09	115	95
15.	Anthony Watson	83-84-85-86	110	93
16.	Xavier Thames	12-13-14	97	91
	Marcelo Correa	97-98-99-00-01	112	91
18.	Myron Epps	99-00-01-02	113	81
19.	Matt Mitchell	18-19-20	93	78
20.	Marcus Slaughter	04-05-06	87	74

Consecutive Games Started since 1980-81 season

Rk	Name	Years	GP	CGS
1.	Michael Cage	81-82-83-84	112	112
2.	Chad Nelson	94-95-96-97	112	103
3.	Brandon Heath	04-05-06-07	125	85
4.	Skylar Spencer	13-14-15-16	144	76
5.	D.J. Gay	08-09-10-11	140	71
6.	Leonard Allen	82-83-84-85	116	70
7.	Malcolm Thomas	10-11	71	68
8.	Devin Watson	2018-19	67	67
9.	Trey Kell	15-16-17	106	66
10.	Kawhi Leonard	10-11	70	64
11.	Winston Shepard	13-14-15-16	139	62
	JJ O'Brien	13-14-15	105	62
13.	Randy Holcomb	01-02	61	61
14.	Matt Mitchell	18-19	67	60
	Aerick Sanders	01-02-03-04	109	60
16.	Myron Epps	99-00-01-02	113	58
17.	Chris Walters	1993-94	57	57
	Joe McNaull	91-92-93	86	57
19.	Jamaal Franklin	11-12-13	87	55
	Kevin Betts	97-98	55	55
	Anthony Watson	83-84-85-86	110	55

Minutes Played

since 192	78-79 season			
Rk	Name	Years	GP	Min.
1.	Brandon Heath	04-05-06-07	125	4,275
2.	Michael Cage	81-82-83-84	112	4,262
3.	D.J. Gay	08-09-10-11	140	4,222
4.	Chase Tapley	10-11-12-13	134	3,813
5.	Richie Williams	06-07-08-09	127	3,780
6.	Chad Nelson	94-95-96-97	103	3,692

-	T 1/ 11	151/1710	104	0 / 10
_7	Trey Kell	15-16-17-18	134	<u>3,640</u>
8.	Jeremy Hemsley	16-17-18-19	134	3,632
9.	Winston Shepard	13-14-15-16	139	3,583
10.	Billy White	08-09-10-11	134	3,532
11.	Anthony Watson	83-84-85-86	110	3,330
12.	Leonard Allen	82-83-84-85	116	3,191
13.	Skylar Spencer	13-14-15-16	144	3,100
14.	JJ O'Brien	13-14-15	105	3,077
15.	Xavier Thames	12-13-14	97	3,035
16.	Myron Epps	99-00-01-02	113	2,971
17.	Kyle Spain	06-07-08-09	115	2,948
18.	Lorrenzo Wade	07-08-09	92	2,911
19.	Malik Pope	15-16-17-18	125	2,732
20.	Marcus Slauahter	04-05-06	87	2.659

Efficiency Points

since 197	8-79 season			
Rk	Name	Years	GP E	ff. Pts.
1.	Michael Cage	81-82-83-84	112	2,534
2.	Brandon Heath	04-05-06-07	125	1,652
3.	Billy White	08-09-10-11	134	1,635
4.	Chase Tapley	10-11-12-13	134	1,574
5.	Marcus Slaughter	04-05-06	87	1,495
6.	Steve Copp	73-74-75-76	93	1,450
7.	Joel Kramer	74-76-77-78	99	1,407
8.	Leonard Allen	82-83-84-85	116	1,395
9.	Chad Nelson	94-95-96-97	112	1,351
10.	Winston Shepard	13-14-15-16	139	1,343
11.	Anthony Watson	83-84-85-86	110	1,337
12.	Kawhi Leonard	10-11	70	1,322
13.	Malik Pope	15-16-17-18	125	1,311
14.	Kyle Spain	06-07-08	115	1,308
15.	Trey Kell	15-16-17-18	134	1,302
16.	Aerick Sanders	01-02-03-04	109	1,276
17.	Jamaal Franklin	11-12-13	87	1,282
18.	Skylar Spencer	13-14-15-16	144	1,252
19.	Lorrenzo Wade	07-08-09	92	1,244
20.	Richie Williams	06-07-08-09	127	1,220

Efficiency Average

min. 50	games;	since	1978-79	season

Rk	Name	Years	GP	EPG
1.	Michael Cage	81-82-83-84	112	22.63
2.	Steve Malovic	78-79	55	20.67
3.	Kawhi Leonard	10-11	70	18.89
4.	Marty Dow	90-91	52	17.52
5.	Marcus Slaughter	04-05-06	87	17.18
6.	Jalen McDaniels	18-19	67	16.54
7.	Malcolm Thomas	10-11	71	16.24
8.	Kim Goetz	78-79	54	16.09
9.	Steve Copp	73-74-75-76	93	15.59
10.	Randy Holcomb	01-02	61	15.34
11.	Will Connelly	75-76-77	82	14.83
12.	Jamaal Franklin	11-12-13	87	14.74
13.	Jason Richey	97-98	52	14.40
14.	Joel Kramer	74-76-77-78	99	14.21
15.	Mohamed Abukar	06-07	54	14.20
16.	Leon Carter	95-96	57	13.82
17.	Mitch McMullen	88-89	58	13.78
18.	Lorrenzo Wade	07-08-09	92	13.52
19.	Tony Bland	02-03	63	13.27
20.	Brandon Heath	04-05-06-07	125	13.22

Points-Rebounds-Assists

since 1	972-73 season			
Rk	Name	Years	GP	PRA
1.	Michael Cage	81-82-83-84	112	3,261



2.	Brandon Heath	04-05-06-07	125	3,002
3.	Anthony Watson	83-84-85-86	110	2,453
4.	Winston Shepard	13-14-15-16	139	2,424
5.	Trey Kell	15-16-17-18	134	2,241
6.	Chase Tapley	10-11-12-13	134	2,238
7.	Steve Copp	73-74-75-76	93	2,215
8.	Marcus Slaughter	04-05-06	87	2,099
9.	Billy White	08-09-10-11	134	2,069
10.	Chad Nelson	94-95-96-97	112	2,007
11.	Jeremy Hemsley	16-17-18-19	134	2,000
12.	Kyle Spain	06-07-08-09	115	1,959
13.	Jamaal Franklin	11-12-13	87	1,952
14.	Lorrenzo Wade	07-08-09	92	1,918
15.	Will Connelly	75-76-77	82	1,901
16.	Malik Pope	15-16-17-18	124	1,869
17.	Kawhi Leonard	10-11	70	1,862
18.	Xavier Thames	12-13-14	97	1,833
19.	Joel Kramer	74-76-77-78	99	1,822
20.	Richie Williams	06-07-08-09	127	1,807

Victories

since 1975-76

Rk	Name	Years	GP	Wins
1.	Skylar Spencer	13-14-15-16	144	109
2.	D.J. Gay	08-09-10-11	140	105
3.	Winston Shepard	13-14-15-16	139	104
4.	Chase Tapley	10-11-12-13	134	103
5.	Billy White	08-09-10-11	134	101
6.	Dakarai Allen	14-15-16-17	133	99
7.	Trey Kell	15-16-17-18	134	92
8.	Jeremy Hemsley	16-17-18-19	134	87
9.	Malik Pope	15-16-17-18	125	86
10.	Matt Shrigley	14-15-16-17	113	85
	Tim Shelton	08-09-10-11-12	109	85
	Richie Williams	06-07-08-09	127	85
13.	JJ O'Brien	13-14-15	105	80
	Kyle Spain	06-07-08-09	115	80
15.	James Rahon	11-12-13	100	78
16.	Leonard Allen	82-83-84-85	116	76
17.	Xavier Thames	12-13-14	97	75
18.	Matt Thomas	05-06-07-08-09	124	74
19.	Brandon Heath	04-05-06-07	125	71
20.	Matt Mitchell	18-19-20	93	69
-	Jordan Schakel	18-19-20	87	<u>63</u>

Conference Victories

since 1975-76

Rk	Name	Years	CGP	Wins
1.	Winston Shepard	13-14-15-16	70	55
	Skylar Spencer	13-14-15-16	70	55
3.	Dakarai Allen	14-15-16-17	68	51
3. 4. 5.	Matt Shrigley	14-15-16-17	64	49
5.	Trey Kell	15-16-17-18	68	48
	Malik Pope	15-16-17-18	67	48
7.	Jeremy Hemsley	16-17-18-19	69	45
	D.J. Gay	08-09-10-11	64	45
9.	Billy White	08-09-10-11	56	43
10.	Chase Tapley	10-11-12-13	59	41
11.	JJ O'Brien	13-14-15	51	39
	Richie Williams	06-07-08-09	60	39
13.	Matt Mitchell	18-19-20	49	37
14.	Kyle Spain	06-07-08-09	51	36
	Leonard Allen	82-83-84-85	64	36
16.	Xavier Thames	12-13-14	44	33
	Michael Cage	81-82-83-84	64	33
18.	Matt Thomas	05-06-07-08-09	59	32
	Brandon Heath	04-05-06-07	60	32
	Anthony Watson	83-84-85-86	64	32

Key For the purposes of this book, anytime a season is listed as one year, the back half of the season is designated. (e.g. 1989-90 is 90). Efficiency Rating - (PTS + REB + AST + STL + BLK) - [(FGA - FGM) + (FTA - FTM) + T0)] / G.

MOUNTAIN	WEST	-RECORD	п	CONFERENCE	CHAMPI	ONS

Jor	dan Schakel	18-19-20	43	31

Div. I Freshman Season Records



Points

Name

Tony Ross

Jeremy Hemsley

Kawhi Leonard

Brandon Heath

Jalen McDaniels

Presnell Gilbert

Anthony Watson

Eddie Morris

Matt Mitchell

Eddy Gordon

RECORDS	Po <u>Rk</u> 1. 2. 3. 4. 5. 6.
ы	1.
	2.
S	3.
R	4.
8	5.
2	6.
Z	
SC	<u>8.</u> 9.
E.	9.
N	9.
FRESHMAN SEASON RECORDS	Sco <u>Rk</u> 1. 2. 3. 4. 5
Ľ.	Rk
Ξ.	<u>l.</u>
N	2.
DIVISION I	3.
Σ	4.
D	5

Scoring Average					
Rk	Name	PPG			
1.	Tony Ross	16.3			
2.	Presnell Gilbert	15.4			
3.	Brandon Heath	13.8			
4.	Eddie Morris	13.3			
5	Eddy Gordon	128			

Points

455

443

433

413

346

345

345

338

319

319

Year

1987

2016

2010

2004

2018

2018

1980

1977

1983

1980

Year 1987

1977

3.	Brandon Heath	13.8	2004
4.	Eddie Morris	13.3	1980
5.	Eddy Gordon	12.8	1980
6.	Kawhi Leonard	12.7	2010
7.	Jeremy Hemsley	12.0	2016
8.	Myron Epps	11.8	1999
9.	Anthony Watson	11.4	1983
10.	Michael Cage	10.9	1981

Rehounds

ver	JUUIIUS		
Rk	Name	Rebounds	Year
1.	Michael Cage	355	1981
2.	Kawhi Leonard	336	2010
3.	Jalen McDaniels	248	2018
4.	Eddy Gordon	239	1980
5.	Zylan Cheatham	205	2016
6.	Marcus Slaughter	204	2004
7.	Billy White	195	2008
8.	Nathan Mensah	187	2019
9.	Steve Copp	173	1973
10.	Tim Shelton	161	2009

Rebound Average

Name	RPG	Year
Michael Cage	13.1	1981
Kawhi Leonard	9.9	2010
Eddy Gordon	8.9	1980
Jalen McDaniels	7.5	2018
Marcus Slaughter	6.8	2004
Steve Copp	6.7	1973
Presnell Gilbert	6.5	1977
Billy White	5.9	2008
Kyle Spain	5.6	2006
Myron Epps	5.6	1999
	Michael Cage Kawhi Leonard Eddy Gordon Jalen McDaniels Marcus Slaughter Steve Copp Presnell Gilbert Billy White Kyle Spain	Michael Cage13.1Kawhi Leonard9.9Eddy Gordon8.9Jalen McDaniels7.5Marcus Slaughter6.8Steve Copp6.7Presnell Gilbert6.5Billy White5.9Kyle Spain5.6

Assists

Rk	Name	Assists	Year
1.	Raymond King	150	1996
2.	Richie Williams	127	2006
3.	Mark Delsman	120	1974
4.	Bradley Jackson	101	2000
5.	Jason Hamilton	97	1993
6.	Chad Nelson	90	1994
7.	Anthony Watson	85	1983
8.	Tracy Dildy	73	1986
9.	Chase Tapley	72	2010
10	Jaramy Hamelay	68	2016

Assist Average

Rk	Name	APG	Year
1.	Raymond King	5.2	1996
2.	Mark Delsman	4.6	1974
3.	Richie Williams	3.8	2006
4.	Jason Hamilton	3.7	1993
5.	Bradley Jackson	3.6	2000
6.	Chad Nelson	3.2	1994
7.	Anthony Watson	3.0	1983
8.	Tracy Dildy	2.5	1986
9.	David Abramowitz	2.3	1999
10.	Chase Tapley	2.2	2010

Blocks

PIC	un j		
Rk	Name	Blocks	Year
1.	Skylar Spencer	51	2013
2.	Leonard Allen	45	1982
3.	Eddy Gordon	43	1980
4.	Nathan Mensah	39	2019
5.	Joe McNaull	32	1991
6.	Zylan Cheatham	26	2016
7.	Billy White	25	2008
	Evan Burns	25	2003
9.	Malik Pope	24	2015
10.	Kawhi Leonard	24	2010

Steals

Rk	Name	Steals	Year
1.	Raymond King	63	1996
2.	Richie Williams	58	2006
3.	Jason Hamilton	55	1993
4.	Kawhi Leonard	47	2010
	Billy White	47	2008
6.	Brandon Heath	41	2004
7.	Tracy Dildy	40	1986
8.	Bradley Jackson	38	2000
9.	Chase Tapley	37	2010
10.	Matt Mitchell	36	2018
	Chad Nelson	36	1994

Field Goals

Rk	Name	FG	Varr
KK	Name	ru	Year
1.	Kawhi Leonard	166	2010
2.	Tony Ross	152	1987
3.	Eddy Gordon	149	1980
4.	Presnell Gilbert	148	1977
5.	Jeremy Hemsley	147	2016
6.	Brandon Heath	144	2004
	Eddie Morris	144	1980
8.	Anthony Watson	132	1983
9.	Jalen McDaniels	126	2018
10.	Billy White	118	2008
	•		

Field Goal Attempts

Rk	Name	FGA	Year
1.	Brandon Heath	368	2004
2.	Kawhi Leonard	365	2010
3.	Tony Ross	364	1987
4.	Jeremy Hemsley	342	2016
5.	Eddie Morris	326	1980
6.	Presnell Gilbert	321	1977
7.	Anthony Watson	320	1983
8.	Eddy Gordon	312	1980
9.	Matt Mitchell	258	2018
10.	Myron Epps	241	1999

Field Goal Percentage

min. :	5 FGA per game		
Rk	Name	Pct.	Year
1.	Billy White	61.5	2008
2.	Jalen McDaniels	58.6	2018
3.	Michael Cage	55.8	1981
4.	Zylan Cheatham	52.8	2016
5.	Tim Shelton	50.2	2009
6.	Chase Tapley	50.0	2010
7.	Kyle Spain	49.5	2006
8.	Evan Burns	49.2	2003
9.	Myron Epps	48.1	1999
10.	Eddy Gordon	47.8	1980

Three-Point Field Goals in existence since 1986-87 season

In existence since 1700 of season				
Rk	Name	3FGs	Year	
1.	Tony Ross	104	1987	
2.	Matt Mitchell	49	2018	
3.	Brandon Heath	48	2004	
4.	Steve Sir	46	2003	
5.	D.J. Gay	45	2008	
6.	Jeremy Hemsley	42	2016	
7.	Matt Shrigley	40	2014	
8.	Chase Tapley	35	2010	
9.	David Abramowitz	29	1999	
10.	Jason Hamilton	28	1993	

Three-Point Field Goal

Attempts

in existence since 1986-87 season

Rk	Name	3FGA	Year
1.	Tony Ross	223	1987
2.	Brandon Heath	160	2004
3.	Matt Mitchell	137	2018
4.	D.J. Gay	121	2008
5.	Jeremy Hemsley	118	2016
6.	Steve Sir	114	2003
7.	Matt Shrigley	113	2014
8.	Chase Tapley	93	2010
9.	David Abramowitz	87	1999
10.	Robert Ringo	84	1992

Three-Point Field Goal Pct.

min 20 3FGs; in existence since 1986-87 season				
Rk	Name	Pct.	Yea	
1.	Jason Hamilton	50.0	1993	
	Chad Nelson	46.7	1994	
3.	Tony Ross	46.6	1987	
4.	Steve Sir	40.4	2003	
5.	Chase Tapley	37.6	2010	
6.	D.J. Gay	37.2	2008	
7.	Matt Mitchell	35.8	2018	
8.	Jeremy Hemsley	35.6	2016	
9.	Matt Shrigley	35.4	2014	
10.	Jordan Schakel	34.6	2018	

Free Throws

Rk	Name	FT	Year
1.	Zylan Cheatham	111	2016
2.	Jeremy Hemsley	107	2016
3.	Jalen McDaniels	89	2018
4.	Kawhi Leonard	85	2010
5.	Brandon Heath	77	2004
6.	Myron Epps	76	1999
7.	Steve Copp	76	1973
8.	Matt Mitchell	65	2018

NTAIN WEST-RECORD 11 CONFERENCE CHAMPIONSHIPS

Matt Thomas	65	2005
Michael Cage	65	1981

Free Throw Attempts

	Rk	Name	FTA	Year
_	1.	Zylan Cheatham	155	2016
_	2.	Myron Epps	147	1999
_	3.	Jeremy Hemsley	141	2016
_	4.	Kawhi Leonard	117	2010
	5.	Jalen McDaniels	113	2018
_		Steve Copp	113	1973
_	7.	Brandon Heath	110	2004
_	8.	Vincent Okotie	96	1999
_	9.	Matt Thomas	95	2005
1	10.	Kyle Spain	92	2006

Free-Throw Percentage min 25 ETA por ann

min. 2.5 FIA per game				
Rk	Name	Pct.	Year	
1.	Jalen McDaniels	78.8	2018	
2.	Matt Mitchell	76.5	2018	
3.	Jeremy Hemsley	75.9	2016	
4.	Michael Cage	75.6	1981	
5.	Bradley Jackson	74.0	2000	
6.	Chad Nelson	73.2	1994	
7.	Kawhi Leonard	72.6	2010	
8.	Marcus Slaughter	72.4	2004	
9.	Zylan Cheatham	71.6	2016	
	Richie Williams	71.6	2006	

Minutes Played

since	1978-79	seas
JIIICO	.,,,,,,	3643

SHILE	177077 Scuson		
Rk	Name	Min.	Year
1.	Kawhi Leonard	1,064	2010
2.	Michael Cage	1,031	1981
3.	Raymond King	1,016	1996
4.	Jeremy Hemsley	1,014	2016
5.	Billy White	946	2008
6.	Richie Williams	935	2006
7.	Brandon Heath	897	2004
8.	Matt Mitchell	874	2018
	Jason Hamilton	874	1993
10.	Bradley Jackson	830	2000

Efficiency Points

Rk	Name	Points	Year
1.	Kawhi Leonard	597	2010
2.	Michael Cage	537	1981
3.	Jalen McDaniels	519	2018
4.	Eddy Gordon	453	1980
5.	Billy White	429	2008
6.	Zylan Cheatham	390	2016
7.	Marcus Slaughter	360	2004
8.	Matt Mitchell	350	2018
9.	Nathan Mensah	343	2019
10.	Jeremy Hemsley	339	2016

Efficiency Average since 1978-79 season

Rk	Name	EPG	Year
1.	Michael Cage	19.89	1981
2.	Kawhi Leonard	17.55	2010
3.	Eddy Gordon	16.78	1980
4.	Jalen McDaniels	15.73	2018

_
8



MOUNTAIN WEST-RECORD 11 CONFERENCE CHAMPIONSHIPS

5.	Billy White	13.00	2008
6.	Marcus Slaughter	12.00	2004
7.	Evan Burns	11.69	2003
8.	Kyle Spain	11.43	2006
9.	Matt Mitchell	10.61	2018
10.	Jason Hamilton	10.42	1993

Points-Rebs.-Assists (PRA)

since 1972-73 season				
Rk	Name	PRA	Year	
1.	Kawhi Leonard	834	2010	
2.	Michael Cage	661	1981	
3.	Eddy Gordon	630	1980	
4.	Jalen McDaniels	622	2018	
5.	Jeremy Hemsley	600	2016	
6.	Tony Ross	551	1987	
7.	Brandon Heath	546	2004	
8.	Zylan Cheatham	541	2016	
9.	Matt Mitchell	534	2018	
10.	Presnell Gilbert	516	1977	

PRA Average

since 1	972-73 season		
Rk	Name	PRAPG	Year
1.	Kawhi Leonard	24.53	2010
2.	Michael Cage	24.48	1981
3.	Presnell Gilbert	23.45	1977
4.	Eddy Gordon	23.33	1980
5.	Tony Ross	19.68	1987
6.	Jalen McDaniels	18.85	2018
7.	Steve Copp	18.31	1973
8.	Brandon Heath	18.20	2004
9.	Eddie Morris	18.08	1980
10.	Myron Epps	17.96	1999

SAN DIEGO STATE SCHEDULE/RESULTS

Record: 26-0 (Home: 13-0, Away: 10-0, Neutral: 3-0) Mountain West: 15-0 (Home: 7-0, Away: 8-0)

	SDSU							San Diego State High					
Date	NR	Opponent	SDSU	Result	W-L	Record	MW	Scorer	Rebounder	Assists	Attendance		
Nov. 5		TEXAS SOUTHERN	W	77-42	W1	1-0		Flynn, Schakel - 15	N. Mensah - 11	Flynn - 5	10,093		
Nov. 9		at Brigham Young (D)	W	76-71	W2	2-0		Schakel - 19	N. Mensah - 11	Flynn - 5	12,567		
Nov. 13	rv/	GRAND CANYON	W	86-61	W3	3-0		Flynn, N. Mensah - 14	N. Mensah - 9	Flynn - 9	10,440		
Nov. 20	rv/rv	at San Diego	W	66-49	W4	4-0		Wetzell - 20	Wetzell - 12	Feagin - 4	4,524		
Nov. 22	rv/rv	LIU	W	81-64	W5	5-0		Mitchell - 18	N. Mensah - 7	Flynn - 10	10,243		
Nov. 25	rv/rv	TENNESSEE STATE	W	62-49	W6	6-0		Flynn - 11	Schakel - 6	Flynn - 4	10,430		
Nov. 28	rv/	vs. (/rv) Creighton (SF) \$	W	83-52	W7	7-0		Flynn - 21	N. Mensah, Wetzell - 6	Feagin - 5	4,855		
Nov. 29	rv/	vs. Iowa (CH) \$	W	83-73	W8	8-0		Flynn - 28	Schakel - 6	Feagin - 5	4,855		
Dec. 4	rv/rv	at Colorado State*	W	79-57	W9	9-0	1-0	Flynn - 23	Mitchell - 8	Flynn - 7	3,419		
Dec. 8	rv/rv	SAN JOSE STATE* (:00.9) (D)	W	59-57	W10	10-0	2-0	Mitchell - 13	N. Mensah - 12	Feagin - 3	11,925		
Dec. 18	20/20	SAN DIEGO CHRISTIAN	W	92-48	W11	11-0		Wetzell - 17	Wetzell, Johnson - 6	Feagin - 8	10,158		
Dec. 21	20/20	vs. Utah #	W	80-52	W12	12-0		Flynn - 16	Wetzell - 6	Flynn - 8	8,296		
Dec. 28	15/14	CAL POLY (D)	W	73-57	W13	13-0		Flynn - 14	Wetzell - 8	Flynn - 7	(c) 12,414		
Jan. 1	13/12	FRESNO STATE* (D)	W	61-52	W14	14-0	3-0	Flynn - 16	Wetzell - 8	Pulliam - 3	(c) 12,414		
Jan. 4	13/12	at (rv/rv) Utah State*	W	77-68	W15	15-0	4-0	Flynn - 22	Mitchell - 7	Pulliam - 5	(c) 10,017		
Jan. 8	7/7	at Wyoming*	W	72-52	W16	16-0	5-0	Flynn - 19	Mitchell - 8	Flynn - 4	2,941		
Jan. 11	7/7	BOISE STATE*	W	83-65	W17	17-0	6-0	Feagin - 23	Mitchell - 7	Flynn - 6	(c) 12,414		
Jan. 14	7/6	at Fresno State*	W	64-55	W18	18-0	7-0	Flynn - 22	Mitchell - 8	Feagin, Flynn, Wetze	ell - 2 6,773		
Jan. 18	7/6	NEVADA*	W	68-55	W19	19-0	8-0	Wetzell - 17	Wetzell - 16	Flynn - 7	(c) 12,414		
Jan. 21	4/4	WYOMING*	W	72-55	W20	20-0	9-0	Flynn - 18	Flynn - 5	Feagin, Flynn - 5	(c) 12,414		
Jan. 26	4/4	at UNLV* (D)	W	71-67	W21	21-0	10-0	Flynn - 21	Wetzell - 8	Wetzell - 4	12,287		
Jan. 29	4/4	at New Mexico*	W	85-57	W22	22-0	11-0	Feagin - 18	Schakel - 9	Flynn - 6	13,241		
Feb. 1	4/4	UTAH STATE*	W	80-68	W23	23-0	12-0	Mitchell - 28	Wetzell - 10	Flynn - 7	(c) 12,414		
Feb. 8	4/4	at Air Force*	W	89-74	W24	24-0	13-0	Feagin - 21	Flynn - 8	Flynn - 7	4,401		
Feb. 11	4/4	NEW MEXICO*	W	82-59	W25	25-0	+14-0	Mitchell - 22	Mitchell - 12	Mitchell - 4	(c) 12,414		
Feb. 16	4/4	at Boise State* (D)	W	72-55	W26	26-0	15-0	Flynn - 22	Mitchell, Wetzell - 7	Flynn - 6	10,651		
Feb. 22	4/4	UNLV* (D)											
Feb. 25	4/4	COLORADO STATE*											

Feb. 29 at Nevada*

March 5-7 Mountain West Men's Basketball Championship'

Caps denotes home game. S - Continental Tire Las Vegas Invitational (Orleans Arena; Las Vegas, Nevada). # Basketball Hall of Fame Classic Presented By Citi (STAPLES Center; Los Angeles, Calif.). * – Mountain West Game. `- Mountain West Men's Basketball Championship (Thomas & Mack Center; Las Vegas, Nevada). c - Capacity crowd. SDSU NR - San Diego State national ranking (*Associated Press* and *USA Today* coaches polls at game time). Time to the right of opponent name indicates time remaining on a game-winning shot. D - Indicates game played during the afternoon. + - Clinch outright Mountain West Conference regular-season championship.

Record/Attendance Summary

					G	W-L			Total	A	verag	9	Hig	h													
Home				1	3	13-0)	150),187		11,55	}	12,4	414, 7x	, last: v	s. New	Mexico	(Feb. 1	2)								
Mour	ntain We	st			7	7-0		86	6,409		12,34	1	12,4	414, 6x	, last: v	s. New	Mexico	(Feb. 1	2)								
Away				1	0	10-0)	80),821		8,08	2	13,2	241, at	New Me	exico (J	an. 29)										
Mour	ntain We	st			8	8-0		63	8,730		7,96	6	13,2	241, at	New Me	exico (J	an. 29)										
Neutral					3	3-0		18	3,006		6,00	2	8,29	96 vs. U	Itah (De	ec. 21)											
Total				2	6	26-0)	249	9,014		9,57	7	13,2	241, at	New Me	exico (J	an. 29)										
Mour	ntain We	st		1	5	15-0)	150),139		10,00)	13,2	241, at	New Me	exico (J	an. 29)										
Win/l	Loss N	Nargir	ı																								
1	2	3	4	5	6	7	8	9	10	12	13	14	15	16	17	18	20	22	23	25	28	31	35	44	=<3	=<5	=<10
Win	1		1	1				3	1	1	2		1	1	4	1	1	1	1	1	2	1	1	1	1	3	7
Loss																											

SEASON STATS

							TOTA	L		3-PT	5					REBC	UNDS	5								
No.	Player	GP	GS	Min	Avg	FG	FGA	Pct	3FG	FGA	Pct	FT	FTA	Pct	Off	Def	Tot	Avg	PF	FO	Α	TO	Blk	Stl	Pts	Avg
22	FLYNN, Malachi	26	26	850	32.7	143	321	.445	58	154	.377	89	107	.832	16	92	108	4.2	43	0	133	40	3	49	433	16.7
11	MITCHELL, Matt	26	13	654	25.2	106	217	.488	35	86	.407	76	88	.864	25	103	128	4.9	73	1	43	39	9	30	323	12.4
05	WETZELL, Yanni	26	26	720	27.7	132	217	.608	7	20	.350	44	69	.638	61	109	170	6.5	66	1	39	49	16	19	315	12.1
20	SCHAKEL, Jordan	26	26	681	26.2	86	186	.462	56	129	.434	35	38	.921	17	72	89	3.4	48	0	15	15	2	20	263	10.1
10	FEAGIN, KJ	26	26	761	29.3	79	202	.391	43	108	.398	27	33	.818	8	70	78	3.0	46	0	82	45	6	15	228	8.8
04	PULLIAM, Trey	26	0	452	17.4	36	85	.424	7	19	.368	12	19	.632	10	34	44	1.7	33	1	51	27	2	14	91	3.5
31	MENSAH, Nathan	13	13	263	20.2	37	60	.617	0	0	.000	16	25	.640	27	62	89	6.8	30	0	4	14	22	10	90	6.9
02	SEIKO, Adam	24	0	296	12.3	26	58	.448	18	47	.383	5	7	.714	3	23	26	1.1	22	0	13	9	0	7	75	3.1
03	AROP, Aguek	16	0	143	8.9	20	47	.426	0	4	.000	5	7	.714	19	19	38	2.4	14	0	8	9	1	5	45	2.8
35	MENSAH, Joel	21	0	136	6.5	19	31	.613	0	0	.000	1	3	.333	2	19	21	1.0	24	0	1	7	12	4	39	1.9
00	JOHNSON, Keshad	18	0	107	5.9	12	34	.353	4	18	.222	6	16	.375	12	18	30	1.7	12	0	4	8	1	5	34	1.9
12	NARAIN, Nolan	13	0	95	7.3	10	17	.588	0	2	.000	5	10	.500	3	16	19	1.5	18	0	3	12	1	1	25	1.9
13	GIORDANO, Caleb	11	0	26	2.4	3	10	.300	3	10	.300	0	2	.000	1	0	1	0.1	1	0	2	0	0	0	9	0.8
21	BARNETT, Jared	10	0	16	1.6	1	6	.167	0	1	.000	1	2	.500	0	0	0	0.0	5	0	2	2	0	1	3	0.3
	TEAM														44	43	87	3.3	0			5			0	
SAN	DIEGO STATE	26				710	1491	.476	231	598	.386	322	426	.756	248	680	928	35.7	435	3	400	281	75	180	973	75.9
OPP	ONENTS	26				525	1393	.377	163	577	.282	299	417	.717	240	581	821	31.6	453	-	279	373	52	139	1514	58.2

Record: 26-0 (Home	: 13-0, Away: 10-0, Neutral: 3-0)
--------------------	-----------------------------------

SCORE BY PERIODS:	1 st	2nd	Total
SAN DIEGO STATE	925	1,048	- 1,973
OPPONENTS	689	825	- 1,514

Mountain West: 15-0 (Home: 7-0, Away: 8-0)

							TOTAI	L		3-PT	5					REBC	OUNDS	5								
No.	Player	GP	GS	Min	Avg	FG	FGA	Pct	3FG	FGA	Pct	FT	FTA	Pct	Off	Def	Tot	Avg	PF	FO	A	TO	Blk	Stl	Pts	Avg
22	FLYNN, Malachi	15	15	520	34.7	87	192	.453	32	92	.348	58	65	.892	10	67	77	5.1	21	0	70	24	1	27	264	17.6
11	MITCHELL, Matt	15	13	423	28.2	71	136	.522	24	56	.429	47	52	.904	18	71	89	5.9	46	1	25	23	7	15	213	14.2
05	WETZELL, Yanni	15	15	434	28.9	77	125	.616	4	8	.500	24	37	.649	38	60	98	6.5	42	1	26	32	9	10	182	12.1
20	SCHAKEL, Jordan	15	15	409	27.3	47	109	.431	29	76	.382	22	22	1.000	8	37	45	3.0	32	0	10	6	1	11	145	9.7
10	FEAGIN, KJ	15	15	459	30.6	50	122	.410	29	66	.439	13	17	.765	4	44	48	3.2	26	0	39	26	3	11	142	9.5
04	PULLIAM, Trey	15	0	267	17.8	22	47	.468	6	14	.429	8	12	.667	2	19	21	1.4	19	1	25	15	1	9	58	3.9
02	SEIKO, Adam	15	0	190	12.7	12	32	.375	8	27	.296	3	5	.600	3	17	20	1.3	10	0	8	8	0	2	35	2.3
12	NARAIN, Nolan	12	0	78	6.5	9	15	.600	0	2	.000	4	9	.444	1	13	14	1.2	15	0	1	8	0	1	22	1.8
31	MENSAH, Nathan	2	2	51	25.5	6	10	.600	0	0	.000	6	7	.857	9	10	19	9.5	5	0	2	1	5	2	18	9.0
03	AROP, Aguek	8	0	50	6.3	5	14	.357	0	0	.000	2	2	1.000	6	8	14	1.8	5	0	2	3	1	2	12	1.5
00	JOHNSON, Keshad	9	0	35	3.9	4	9	.444	1	5	.200	2	6	.333	3	3	6	0.7	5	0	0	1	0	2	11	1.2
35	MENSAH, Joel	12	0	66	5.5	4	6	.667	0	0	.000	1	2	.500	0	8	8	0.7	13	0	1	4	7	2	9	0.8
13	GIORDANO, Caleb	6	0	12	2.0	1	4	.250	1	4	.250	0	0	.000	0	0	0	0.0	1	0	0	0	0	0	3	0.5
21	BARNETT, Jared	4	0	6	1.5	0	1	.000	0	0	.000	0	0	.000	0	0	0	0.0	1	0	1	1	0	0	0	0.0
	TEAM														23	22	45	3.0	0			2			0	
SAN	DIEGO STATE	15				395	822	.481	134	350	.383	190	236	.805	125	379	504	33.6	241	3	210	154	35	94	1114	74.3
OPP	DNENTS	15				317	812	.390	99	339	.292	161	225	.716	149	325	474	31.6	242	-	169	189	34	75	896	59.7

SCORE BY PERIODS:	1 st	2nd	Total
SAN DIEGO STATE	527	587	- 1,114
OPPONENTS	407	489	- 896

HOME/AWAY STATS

Home: 13-0

FO 0 0	PF 18 40) 71	a to 1 21		c St 2 2		
0 0 0	40) 71	1 21	2	2 2	6 183	
0							14.1
0) 21	1 21	4	1 10	6 175	13.5
	28) 17	7 25	5 9) 13	3 163	12.5
0	21) 45	5 20) 3	3	5 119	9.2
0	23) 5	5 4	1 0) 1:	2 119	9.2
0	14) 2	28	3 13	3	5 48	6.9
0	14) 26	6 8	3 2	2	6 44	3.4
0	13) 7	7 5	5 0) (6 36	2.8
0	17) 1	1 5	57	1	4 31	2.6
0	10) 2	23	3 1		2 20	2.5
0	7) 3	37	/ 1		3 19	1.9
0	11) 3	3 8	3 1		0 10	1.7
0	0) 1	1 () () (0 6	0.8
0	3) 2	2 2	2 0)	1 3	0.3
	0		1			0	
0	19) 206	5 138	43	3 99	9 976	75.1
-	38	- 135	5 216	31	63	3 732	56.3
	21 23 14 14 13 17 10 7 11 0 3 0 0 19		0 20 0 20	0 45 20 0 5 4 0 2 8 0 26 8 0 7 4 0 1 4 0 2 3 0 3 8 0 1 0 0 2 2 0 3 8 0 1 0 0 2 2 0 3 8 0 1 0 0 2 2 1 1 1 0 206 138	0 5 4 0 0 2 8 13 0 26 8 25 0 7 5 0 0 1 5 7 0 2 3 1 0 3 7 1 0 3 8 1 0 1 0 0 0 2 2 0 1 0 206 138 43	0 45 20 3 0 5 4 0 1 0 2 8 13 0 26 8 2 0 7 5 0 0 1 5 7 0 2 3 1 0 3 7 1 0 3 8 1 0 1 0 0 0 2 2 0 1 0 0 1 0 2 2 0 1 0 1 4	0 45 20 3 5 119 0 5 4 0 12 119 0 2 8 13 5 48 0 26 8 2 6 44 0 7 5 0 6 36 0 1 5 7 4 31 0 2 3 1 2 20 0 3 7 1 3 19 0 3 8 1 0 10 0 1 0 0 6 6 0 2 2 0 1 3 0 3 8 1 0 10 0 1 0 0 6 6 0 2 2 0 1 3 1 0 0 6 0 206 138 43 99 976

SCORE BY PERIODS:	1 st	2nd	Total
SAN DIEGO STATE	461	515	- 976
OPPONENTS	335	397	- 732

Road/Neutral: 13-0 (Away: 10-0, Neutral: 3-0)

							TOTAL			3-PTS	5					REBC	OUNDS	5								
No.	Player	GP	GS	Min	Avg	FG	FGA	Pct	3FG	FGA	Pct	FT	FTA	Pct	Off	Def	Tot	Avg	PF	FO	A	TO	Blk	Stl	Pts	Avg
22	FLYNN, Malachi	13	13	437	33.6	81	168	.482	27	78	.346	61	68	.897	4	50	54	4.2	25	0	62	19	1	23	250	19.2
05	WETZELL, Yanni	13	13	363	27.9	66	110	.600	3	11	.273	17	28	.607	26	50	76	5.8	38	1	22	24	7	6	152	11.7
11	MITCHELL, Matt	13	7	327	25.2	51	103	.495	17	44	.386	29	34	.853	12	53	65	5.0	33	1	22	18	5	14	148	11.4
20	SCHAKEL, Jordan	13	13	364	28.0	50	99	.505	32	68	.471	12	12	1.000	11	41	52	4.0	25	0	10	11	2	8	144	11.1
10	FEAGIN, KJ	13	13	386	29.7	37	93	.398	22	50	.440	13	14	.929	5	42	47	3.6	25	0	37	25	3	10	109	8.4
04	PULLIAM, Trey	13	0	224	17.2	18	39	.462	5	9	.556	6	9	.667	5	18	23	1.8	19	1	25	19	0	8	47	3.6
31	MENSAH, Nathan	6	6	130	21.7	17	25	.680	0	0	.000	8	12	.667	11	25	36	6.0	16	0	2	6	9	5	42	7.0
02	SEIKO, Adam	11	0	130	11.8	13	28	.464	9	22	.409	4	5	.800	2	14	16	1.5	9	0	6	4	0	1	39	3.5
03	AROP, Aguek	8	0	74	9.3	12	20	.600	0	2	.000	1	1	1.000	5	7	12	1.5	4	0	6	6	0	3	25	3.1
12	NARAIN, Nolan	7	0	61	8.7	6	9	.667	0	1	.000	3	6	.500	1	11	12	1.7	7	0	0	4	0	1	15	2.1
00	JOHNSON, Keshad	8	0	45	5.6	6	10	.600	1	4	.250	2	6	.333	3	4	7	0.9	5	0	1	1	0	2	15	1.9
35	MENSAH, Joel	9	0	48	5.3	4	8	.500	0	0	.000	0	1	.000	0	3	3	0.3	7	0	0	2	5	0	8	0.9
13	GIORDANO, Caleb	3	0	9	3.0	1	3	.333	1	3	.333	0	0	.000	0	0	0	0.0	1	0	1	0	0	0	3	1.0
21	BARNETT, Jared	1	0	2	2.0	0	1	.000	0	0	.000	0	0	.000	0	0	0	0.0	2	0	0	0	0	0	0	0.0
	TEAM														19	17	36	2.8	0			4			0	
SAN	DIEGO STATE	13				362	716	.506	117	292	.401	156	196	.796	104	335	439	33.8	216	3	194	143	32	81	997	76.7
OPPC	DNENTS	13				273	700	.390	81	287	.282	155	219	.708	114	266	380	29.2	215	-	144	157	21	76	782	60.2

SCORE BY PERIODS:	1 st	2nd	Total
SAN DIEGO STATE	464	533	- 997
OPPONENTS	354	428	- 782

WIN/LOSS STATS

Wins: 26

							TOTA	L		3-PT	S					REBC	DUNDS	5								
No.	Player	GP	GS	Min	Avg	FG	FGA	Pct	3FG	FGA	Pct	FT	FTA	Pct	Off	Def	Tot	Avg	PF	FO	Α	TO	Blk	Stl	Pts	Avg
22	FLYNN, Malachi	26	26	850	32.7	143	321	.445	58	154	.377	89	107	.832	16	92	108	4.2	43	0	133	40	3	49	433	16.7
11	MITCHELL, Matt	26	13	654	25.2	106	217	.488	35	86	.407	76	88	.864	25	103	128	4.9	73	1	43	39	9	30	323	12.4
05	WETZELL, Yanni	26	26	720	27.7	132	217	.608	7	20	.350	44	69	.638	61	109	170	6.5	66	1	39	49	16	19	315	12.1
20	SCHAKEL, Jordan	26	26	681	26.2	86	186	.462	56	129	.434	35	38	.921	17	72	89	3.4	48	0	15	15	2	20	263	10.1
10	FEAGIN, KJ	26	26	761	29.3	79	202	.391	43	108	.398	27	33	.818	8	70	78	3.0	46	0	82	45	6	15	228	8.8
04	PULLIAM, Trey	26	0	452	17.4	36	85	.424	7	19	.368	12	19	.632	10	34	44	1.7	33	1	51	27	2	14	91	3.5
31	MENSAH, Nathan	13	13	263	20.2	37	60	.617	0	0	.000	16	25	.640	27	62	89	6.8	30	0	4	14	22	10	90	6.9
02	SEIKO, Adam	24	0	296	12.3	26	58	.448	18	47	.383	5	7	.714	3	23	26	1.1	22	0	13	9	0	7	75	3.1
03	AROP, Aguek	16	0	143	8.9	20	47	.426	0	4	.000	5	7	.714	19	19	38	2.4	14	0	8	9	1	5	45	2.8
35	MENSAH, Joel	21	0	136	6.5	19	31	.613	0	0	.000	1	3	.333	2	19	21	1.0	24	0	1	7	12	4	39	1.9
00	JOHNSON, Keshad	18	0	107	5.9	12	34	.353	4	18	.222	6	16	.375	12	18	30	1.7	12	0	4	8	1	5	34	1.9
12	NARAIN, Nolan	13	0	95	7.3	10	17	.588	0	2	.000	5	10	.500	3	16	19	1.5	18	0	3	12	1	1	25	1.9
13	GIORDANO, Caleb	11	0	26	2.4	3	10	.300	3	10	.300	0	2	.000	1	0	1	0.1	1	0	2	0	0	0	9	0.8
21	BARNETT, Jared	10	0	16	1.6	1	6	.167	0	1	.000	1	2	.500	0	0	0	0.0	5	0	2	2	0	1	3	0.3
	TEAM														44	43	87	3.3	0			5			0	
SAN	DIEGO STATE	26				710	1491	.476	231	598	.386	322	426	.756	248	680	928	35.7	435	3	400	281	75	180	1973	75.9
OPP	ONENTS	26				525	1393	.377	163	577	.282	299	417	.717	240	581	821	31.6	453	-	279	373	52	139	1514	58.2

SCORE BY PERIODS:	1 st	2nd	Total
SAN DIEGO STATE	925	1,048	- 1,973
OPPONENTS	689	825	- 1,514

Losses: 0

QUADRANT 1 GAMES

| | | | | | | TOTAI | L | | 3-PT | s | |

 |
 |
 | REBO | UNDS
 | | | | | | |
 | | |
|-----------------|--|---|--|---|--|---|---|---|--|--|---
--

--
--|---|--
--
--|--|---|--|--|--|---|--
--|---|
| Player | GP | GS | Min | Avg | FG | FGA | Pct | 3FG | FGA | Pct | FT | FTA

 | Pct
 | Off
 | Def | Tot
 | Avg | PF | FO | A | TO | Blk | Stl
 | Pts | Avg |
| FLYNN, Malachi | 4 | 4 | 131 | 32.8 | 26 | 54 | .481 | 10 | 25 | .400 | 20 | 22

 | .909
 | 1
 | 10 | 11
 | 2.8 | 10 | 0 | 20 | 6 | 1 | 10
 | 82 | 20.5 |
| SCHAKEL, Jordan | 4 | 4 | 112 | 28.0 | 19 | 32 | .594 | 14 | 22 | .636 | 2 | 2

 | 1.000
 | 5
 | 13 | 18
 | 4.5 | 4 | 0 | 2 | 6 | 0 | 2
 | 54 | 13.5 |
| WETZELL, Yanni | 4 | 4 | 108 | 27.0 | 18 | 34 | .529 | 2 | 6 | .333 | 7 | 12

 | .583
 | 5
 | 16 | 21
 | 5.3 | 10 | 0 | 6 | 7 | 2 | 1
 | 45 | 11.3 |
| MITCHELL, Matt | 4 | 0 | 89 | 22.3 | 14 | 29 | .483 | 5 | 13 | .385 | 10 | 13

 | .769
 | 2
 | 14 | 16
 | 4.0 | 9 | 0 | 5 | 8 | 1 | 4
 | 43 | 10.8 |
| MENSAH, Nathan | 4 | 4 | 82 | 20.5 | 10 | 14 | .714 | 0 | 0 | .000 | 6 | 10

 | .600
 | 9
 | 15 | 24
 | 6.0 | 10 | 0 | 1 | 5 | 6 | 5
 | 26 | 6.5 |
| FEAGIN, KJ | 4 | 4 | 114 | 28.5 | 7 | 23 | .304 | 5 | 10 | .500 | 6 | 6

 | 1.000
 | 3
 | 15 | 18
 | 4.5 | 7 | 0 | 15 | 8 | 1 | 0
 | 25 | 6.3 |
| AROP, Aguek | 3 | 0 | 38 | 12.7 | 7 | 14 | .500 | 0 | 2 | .000 | 1 | 1

 | 1.000
 | 4
 | 3 | 7
 | 2.3 | 2 | 0 | 2 | 4 | 0 | 2
 | 15 | 5.0 |
| SEIKO, Adam | 3 | 0 | 33 | 11.0 | 4 | 7 | .571 | 3 | 5 | .600 | 2 | 2

 | 1.000
 | 0
 | 3 | 3
 | 1.0 | 5 | 0 | 1 | 1 | 0 | 0
 | 13 | 4.3 |
| PULLIAM, Trey | 4 | 0 | 58 | 14.5 | 3 | 11 | .273 | 0 | 0 | .000 | 0 | 0

 | .000
 | 3
 | 5 | 8
 | 2.0 | 7 | 0 | 9 | 6 | 0 | 2
 | 6 | 1.5 |
| MENSAH, Joel | 3 | 0 | 19 | 6.3 | 3 | 5 | .600 | 0 | 0 | .000 | 0 | 0

 | .000
 | 0
 | 0 | 0
 | 0.0 | 4 | 0 | 0 | 0 | 2 | 0
 | 6 | 2.0 |
| JOHNSON, Keshad | 3 | 0 | 11 | 3.7 | 2 | 3 | .667 | 0 | 0 | .000 | 0 | 0

 | .000
 | 1
 | 3 | 4
 | 1.3 | 2 | 0 | 1 | 1 | 0 | 0
 | 4 | 1.3 |
| GIORDANO, Caleb | 1 | 0 | 3 | 3.0 | 1 | 1 | 1.000 | 1 | 1 | 1.000 | 0 | 0

 | .000
 | 0
 | 0 | 0
 | 0.0 | 0 | 0 | 1 | 0 | 0 | 0
 | 3 | 3.0 |
| BARNETT, Jared | 1 | 0 | 2 | 2.0 | 0 | 1 | .000 | 0 | 0 | .000 | 0 | 0

 | .000
 | 0
 | 0 | 0
 | 0.0 | 2 | 0 | 0 | 0 | 0 | 0
 | 0 | 0.0 |
| TEAM | | | | | | | | | | | |

 |
 | 9
 | 7 | 16
 | 4.0 | 0 | | | 2 | |
 | 0 | |
| DIEGO STATE | 4 | | | | 114 | 228 | .500 | 40 | 84 | .476 | 54 | 68

 | .794
 | 42
 | 104 | 146
 | 36.5 | 72 | 0 | 63 | 54 | 13 | 26
 | 322 | 80.5 |
| ONENTS | 4 | | | | 83 | 213 | .390 | 28 | 93 | .301 | 54 | 71

 | .761
 | 30
 | 76 | 106
 | 26.5 | 72 | - | 49 | 54 | 4 | 30
 | 248 | 62.0 |
| | FLYNN, Malachi
SCHAKEL, Jordan
WETZELL, Yanni
MITCHELL, Matt
MENSAH, Nathan
FEAGIN, KJ
AROP, Aguek
SEIKO, Adam
PULLIAM, Trey
MENSAH, Joel
JOHNSON, Keshad
GIORDANO, Caleb
BARNETT, Jared | FLYNN, Malachi 4 SCHAKEL, Jordan 4 WETZELL, Yanni 4 MITCHELL, Matt 4 MENSAH, Nathan 4 FEAGIN, KJ 4 AROP, Aguek 3 SEIKO, Adam 3 PULLIAM, Trey 4 MENSAH, Joel 3 JOHNSON, Keshad 3 GIORDANO, Caleb 1 BARNETT, Jared 1 TEAM 4 | FLYNN, Malachi 4 4 SCHAKEL, Jordan 4 4 WETZELL, Yanni 4 4 MITCHELL, Matt 4 0 MENSAH, Nathan 4 4 FEAGIN, KJ 4 4 AROP, Aguek 3 0 SEIKO, Adam 3 0 PULLIAM, Trey 4 0 MENSAH, Joel 3 0 JOHNSON, Keshad 3 0 GIORDANO, Caleb 1 0 BARNETT, Jared 1 0 TEAM 4 | FLYNN, Malachi 4 4 131 SCHAKEL, Jordan 4 4 112 WETZELL, Yanni 4 4 108 MITCHELL, Matt 4 0 89 MENSAH, Nathan 4 4 22 FEAGIN, KJ 4 4 114 AROP, Aguek 3 0 38 SEIKO, Adam 3 0 33 PULLIAM, Trey 4 0 58 MENSAH, Joel 3 0 11 GIORDANO, Caleb 1 0 3 BARNET, Jared 1 0 2 TEAM 4 | FLYNN, Malachi 4 4 131 32.8 SCHAKEL, Jordan 4 4 112 28.0 WETZELL, Yanni 4 4 108 27.0 MITCHELL, Manti 4 0 89 22.3 MENSAH, Nathan 4 4 82 20.5 FEAGIN, KJ 4 4 114 28.5 AROP, Aguek 3 0 38 12.7 SEIKO, Adam 3 0 33 11.0 PULLIAM, Trey 4 0 58 14.5 MENSAH, Joel 3 0 11 3.7 GIORDANO, Caleb 1 0 3 3.0 BARNETT, Jared 1 0 2 2.0 TEAM 4 4 | FLYNN, Malachi 4 4 131 32.8 26 SCHAKEL, Jordan 4 4 112 28.0 19 WETZELL, Yanni 4 4 108 27.0 18 MITCHELL, Matt 4 0 89 22.3 14 MENSAH, Nathan 4 4 82 20.5 10 FEAGIN, KJ 4 4 114 28.5 7 AROP, Aguek 3 0 38 12.7 7 SEIKO, Adam 3 0 33 11.0 4 PULLIAM, Trey 4 0 58 14.5 3 JOHNSON, Keshad 3 0 11 3.7 2 GIORDANO, Caleb 1 0 3 3.0 1 BARNETT, Jared 1 0 2 2.0 0 TEAM 1 0 2 0 0 14 | Player GP GS Min Avg FG FGA FLYNN, Malachi 4 131 32.8 26 54 SCHAKEL, Jordan 4 112 28.0 19 32 WETZELL, Yanni 4 4 108 27.0 18 34 MITCHELL, Matt 4 0 89 22.3 14 29 MENSAH, Nathan 4 4 82 20.5 10 14 FEAGIN, KJ 4 4 114 28.5 7 23 AROP, Aguek 3 0 38 12.7 7 14 SEIKO, Adam 3 0 33 11.0 4 7 PULLIAM, Trey 4 0 58 14.5 3 11 MENSAH, Joel 3 0 11 3.7 2 3 JOHNSON, Keshad 3 0 11 3.7 2 3 JOHNSON, Caleb | FIYNN, Malachi 4 4 131 32.8 26 54 .481 SCHAKEL, Jordan 4 4 112 28.0 19 32 .594 WETZELL, Yanni 4 4 108 27.0 18 34 .529 MITCHELL, Matt 4 0 89 22.3 14 29 .483 MENSAH, Nathan 4 4 82 20.5 10 14 .714 FEAGIN, KJ 4 4 114 28.5 7 23 .304 AROP, Aguek 3 0 38 12.7 7 14 .500 SEIKO, Adam 3 0 33 11.0 4 7 .571 PULLIAM, Trey 4 0 58 14.5 3 11 .273 MENSAH, Joel 3 0 19 6.3 3 5 .600 JOHNSON, Keshad 3 0 11 3.00 | Player GP GS Min Avg FG FGA Pct 3FG FLYNN, Malachi 4 131 32.8 26 54 .481 10 SCHAKEL, Jordan 4 4 112 28.0 19 32 .594 14 WETZELL, Yanni 4 4 108 27.0 18 34 .529 2 MITCHELL, Matt 4 0 89 22.3 14 29 .483 55 MENSAH, Nathan 4 4 82 20.5 10 14 .714 00 FEAGIN, KJ 4 4 114 28.5 7 23 .304 55 AROP, Aguek 3 0 38 12.7 7 14 .500 0 SEIKO, Adam 3 0 33 11.0 4 7 .571 3 PULLIAM, Trey 4 0 58 14.5 3 11 | Player GP GS Min Avg FG FGA Pct 3FG FGA FLYNN, Malachi 4 4 131 32.8 26 54 .481 10 25 SCHAKEL, Jordan 4 4 112 28.0 19 32 .594 14 22 WETZELL, Yanni 4 4 108 27.0 18 34 .529 2 6 MITCHELL, Matt 4 0 89 22.3 14 29 .483 5 13 MENSAH, Nathan 4 4 82 20.5 10 14 .714 0 0 FEGOIN, KJ 4 4 114 28.5 7 23 .304 5 10 AROP, Aguek 3 0 38 12.7 7 14 .500 0 2 SEIKO, Adam 3 0 33 11.0 4 7 .571 3 | Player GP GS Min Avg FG FGA Pct 3FG FGA Pct FLYNN, Malachi 4 4 131 32.8 26 54 .481 10 25 .400 SCHAKEL, Jordan 4 4 112 28.0 19 32 .594 14 22 .636 WETZELL, Yanni 4 4 108 27.0 18 34 .529 2 6 .333 MITCHELL, Matt 4 0 89 22.3 14 29 .483 5 13 .385 MENSAH, Nathan 4 4 82 20.5 10 14 .714 0 0 .000 FEAGIN, KJ 4 4 114 28.5 7 23 .304 5 10 .500 AROP, Aguek 3 0 33 11.0 4 7 .571 3 5 .600 P | Player GP GS Min Avg FG FGA Pct 3FG FGA Pct FF FLYNN, Malachi 4 4 131 32.8 26 54 .481 10 25 .400 20 SCHAKEL, Jordan 4 4 112 28.0 19 32 .594 14 22 .636 2 WETZELL, Yonni 4 4 108 27.0 18 34 .529 2 6 .333 7 MITCHELL, Matt 4 0 89 22.3 14 29 .483 5 13 .385
10 MENSAH, Nathan 4 4 82 20.5 10 14 .714 0 0 .000 6 FEAGIN, KJ 4 4 114 28.5 7 23 .304 5 10 .500 60 2 .000 1 SEIKO, Adam 3 0 <td>Player GP GS Min Avg FG FGA Pct 3FG FGA Pct 3FG FGA Pct FT FTA FLYNN, Malachi 4 4 131 32.8 26 54 .481 10 25 .400 20 22 SCHAKEL, Jordan 4 4 112 28.0 19 32 .594 14 22 .636 2 2 WETZELL, Yanni 4 4 108 27.0 18 34 .529 2 6 .333 .7 12 MITCHELL, Matt 4 0 89 22.3 14 29 .483 5 13 .385 10 13 MENSAH, Nathan 4 4 82 20.5 10 14 .714 0 0 .000 6 10 FEGO K, KJ 4 114 28.5 .7 23 .304 5 10 .500<td>Player GP GS Min Avg FG FGA Pct 3FG FGA Pct FT FT FTA Pct FLYNN, Malachi 4 4 131 32.8 26 54 .481 10 25 .400 20 22 .909 SCHAKEL, Jordan 4 4 112 28.0 19 32 .594 14 22 .636 2 2 1.000 WETZELL, Yanni 4 4 108 27.0 18 34 .529 2 6 .333 7 12 .583 MITCHELL, Matt 4 0 89 22.3 14 29 .483 5 13 .385 10 13 .769 MENSAH, Nathan 4 4 82 20.5 10 14 .714 0 0 .000 6 10 .000 AROP, Aguek 3 0 38 12.7 7</td><td>Player GP GS Min Avg FG FGA Pct 3FG FGA Pct FT FTA Pct Off FLYNN, Malachi 4 4 131 32.8 26 54 .481 10 25 .400 20 22 .909 1 SCHAKEL, Jordan 4 4 112 28.0 19 32 .594 14 22 .636 2 2 1.000 5 WETZELL, Yanni 4 4 108 27.0 18 34 .529 2 6 .333 7 12 .583 5 MITCHELL, Matt 4 0 89 22.3 14 29 .483 5 13 .385 10 13 .769 2 MENSAH, Nathan 4 4 126 7 23 .304 5 10 .500 6 6 1.000 3 AROP, Aguek 3</td><td>Player GP GS Min Avg FG FGA Pct 3FG FGA Pct SFG FGA Pct DFG DFG<td>Player GP GS Min Avg FG FGA Pct 3FG FGA Pct FT FTA Pct Off Def Tot FLYNN, Malachi 4 4 131 32.8 26 54 .481 10 25 .400 20 22 .909 1 10 11 SCHAKEL, Jordan 4 4 108 27.0 18 34 .529 2 6 .333 7 12 .583 5 16 21 MITCHELL, Matt 4 0 89 22.3 14 29 .483 5 13 .385 10 13 .769 2 14 16 MITCHELL, Matt 4 0 89 22.3 14 .29 .483 5 13 .385 10 13 .769 2 14 16 MITCHELL, Matt 4 4 114 28.5 7 23</td><td>Player GP GS Min Avg FG FGA Pct 3FG FGA Pct FT FTA Pct Off Def Tot Avg FLYNN, Malachi 4 131 32.8 26 54 .481 10 25 .400 20 22 .909 1 10 11 2.8 SCHAKEL, Jordan 4 4 112 28.0 19 32 .594 14 22 .636 2 2 1.000 5 13 18 4.5 WETZELL, Yanni 4 4 108 27.0 18 34 .529 2 6 .333 7 12 .583 5 16 21 5.3 MITCHELL, Matt 4 82 20.5 10 14 .714 0 0 .000 6 10 .600 9 15 2.4 6.0 FEGGIN, KJ 4 4 114</td><td>Player GP GS Min Avg FG FGA Pct 3FG FGA Pct FT FTA Pct Off Def Tot Avg PF FLYNN, Malachi 4 4 131 32.8 26 54 4.81 10 25 4.00 20 22 .909 1 10 11 2.8 10 SCHAKEL, Jordan 4 4 112 28.0 19 32 .594 14 22 .636 2 2 1.000 5 13 18 4.5 4 WETZELL, Yonni 4 4 108 27.0 18 34 .529 2 6 .333 7 12 .583 5 16 21 5.3 10 MITCHELL, Matt 4 82 20.5 10 14 .714 0 0 .000 6 10 .600 9 15 24 6.0 1</td><td>Player GP GS Min Avg FG FGA Pct SFG FTA Pct Off Def Tot Avg PF FO FLYNN, Malachi 4 4 131 32.8 2.6 5.4 .481 10 2.5 .400 2.0 2.2 .909 1 10 11 2.8 10 0 SCHAKEL, Jordan 4 4 112 28.0 19 32 .594 14 22 .636 2 2 1.000 5 13 18 4.5 4 0 .50 16 21 .53 10 10 0 .00 .6333 .7 12 .583 5 16 21 .53 10 .00 .00 .000 6 10 .600 .9 15 .24 .60 10 .00 MITCHELL, Math 4 14 28.5 7 23 .304 5 10<</td><td>Player GP GS Min Avg FG FGA Pct 3FG FGA Pct FT FTA Pct Off Def Tot Avg PF FO A FLYNN, Malachi 4 4 131 32.8 26 54 .481 10 25 .400 20 22 .909 1 10 11 2.8 10 0 20 SCHAKEL, Jordan 4 4 108 27.0 18 34 .529 2 6.36 2 2 1.000 5 13 18 4.5 4 0 2 WETZELL, Yanni 4 0 89 22.3 14 29 .483 5 13 .385 10 13 .769 2 14 16 4.0 9 0 5 METGALL, Math 4 4 12 2.5 7 23 .304 5 10 .600</td><td>Player GP GS Min Avg FG FGA Pct SFG FT FT FT Pct Off Def Tot Avg PF FO A TO FLYNN, Malachi 4 4 131 32.8 26 54 .481 10 25 .400 20 22 .909 1 10 11 2.8 10
0 20 6 SCHAKEL, Jordan 4 4 102 28.0 19 32 .594 14 22 .636 2 2 1.000 5 13 18 4.5 4 0 2 6 WETZELL, Yanni 4 0 89 22.3 14 29 .483 5 13 .385 10 13 .769 2 14 16 4.0 9 0 1 5 FEGGIN, KJ 4 4 114 28.5 7 23 .</td><td>Player GP GS Min Avg FG FGA Pct 3FG FGA Pct FT FTA Pct Off Def Tot Avg PF FO A TO Blk FUNN, Malachi 4 4 131 32.8 26 54 .481 10 25 .400 20 22 .909 1 10 11 2.8 10 0 20 6 .1 SCHAKEL, Jordon 4 4 108 27.0 18 34 .529 2 6 .333 .7 12 .583 .5 16 .40 .9 .0 .6 .7 .2 MITCHELL, Matth 4 0 89 22.3 .14 .71 .0 .0 .000 .6 10 .600 .9 .15 .4 .0 .1 .5 .6 FEAGIN, KJ 4 4 .14 .26.7 .571<</td><td>Player GP GS Min Avg FG FGA Pct SFC FTA Pct Off Def Tot Avg PF FO A TO Blk S11 FLYNN, Mulachi 4 4 131 32.8 26 54 .481 10 25 .400 20 22 .909 1 10 11 2.8 10 0 20 6 .333 7 12 .583 5 16 21 5.3 10 0 6 7 2 1 MITCHELL, Vanni 4 4 108 27.0 18 34 .529 2 6 .333 7 12 .583 5 16 4.0 9 0 5 8 1 4 MITCHELL, Matth 4 4 22.3 14 7 4.83 .529 7 0 0 .500 6 10 .50 18</td><td>Player GP GS Min Avg FG FGA Pct SFG FTA Pct Off Def Tot Avg PF FO A TO Blk S1 Pts FUNN, Malachi 4 4 131 32.8 26 54 .481 10 25 .400 20 22 .909 1 10 11 2.8 10 0 2 6 .33 .7 12 .583 5 16 21 5.3 10 0 6 7 2 1 4 WETZELL, Vanni 4 4 0 89 22.3 14 29 .483 5 13 .385 10 13 .769 2 14 16 4.0 0 0 .00 .6 10 .600 9 15 24 .60 10 .6 10 .60 10 .60 10 .6 .0 <t< td=""></t<></td></td></td> | Player GP GS Min Avg FG FGA Pct 3FG FGA Pct 3FG FGA Pct FT FTA FLYNN, Malachi 4 4 131 32.8 26 54 .481 10 25 .400 20 22 SCHAKEL, Jordan 4 4 112 28.0 19 32 .594 14 22 .636 2 2 WETZELL, Yanni 4 4 108 27.0 18 34 .529 2 6 .333 .7 12 MITCHELL, Matt 4 0 89 22.3 14 29 .483 5 13 .385 10 13 MENSAH, Nathan 4 4 82 20.5 10 14 .714 0 0 .000 6 10 FEGO K, KJ 4 114 28.5 .7 23 .304 5 10 .500 <td>Player GP GS Min Avg FG FGA Pct 3FG FGA Pct FT FT FTA Pct FLYNN, Malachi 4 4 131 32.8 26 54 .481 10 25 .400 20 22 .909 SCHAKEL, Jordan 4 4 112 28.0 19 32 .594 14 22 .636 2 2 1.000 WETZELL, Yanni 4 4 108 27.0 18 34 .529 2 6 .333 7 12 .583 MITCHELL, Matt 4 0 89 22.3 14 29 .483 5 13 .385 10 13 .769 MENSAH, Nathan 4 4 82 20.5 10 14 .714 0 0 .000 6 10 .000 AROP, Aguek 3 0 38 12.7 7</td> <td>Player GP GS Min Avg FG FGA Pct 3FG FGA Pct FT FTA Pct Off FLYNN, Malachi 4 4 131 32.8 26 54 .481 10 25 .400 20 22 .909 1 SCHAKEL, Jordan 4 4 112 28.0 19 32 .594 14 22 .636 2 2 1.000 5 WETZELL, Yanni 4 4 108 27.0 18 34 .529 2 6 .333 7 12 .583 5 MITCHELL, Matt 4 0 89 22.3 14 29 .483 5 13 .385 10 13 .769 2 MENSAH, Nathan 4 4 126 7 23 .304 5 10 .500 6 6 1.000 3 AROP, Aguek 3</td> <td>Player GP GS Min Avg FG FGA Pct 3FG FGA Pct SFG FGA Pct DFG DFG<td>Player GP GS Min Avg FG FGA Pct 3FG FGA Pct FT FTA Pct Off Def Tot FLYNN, Malachi 4 4 131 32.8 26 54 .481 10 25 .400 20 22 .909 1 10 11 SCHAKEL, Jordan 4 4 108 27.0 18 34 .529 2 6 .333 7 12 .583 5 16 21 MITCHELL, Matt 4 0 89 22.3 14 29 .483 5 13 .385 10 13 .769 2 14 16 MITCHELL, Matt 4 0 89 22.3 14 .29 .483 5 13 .385 10 13 .769 2 14 16 MITCHELL, Matt 4 4 114 28.5 7 23</td><td>Player GP GS Min Avg FG FGA Pct 3FG FGA Pct FT FTA Pct Off Def Tot Avg FLYNN, Malachi 4 131 32.8 26 54 .481 10 25 .400 20 22 .909 1 10 11 2.8 SCHAKEL, Jordan 4 4 112 28.0 19 32 .594 14 22 .636 2 2 1.000 5 13 18 4.5 WETZELL, Yanni 4 4 108 27.0 18 34 .529 2 6 .333 7 12 .583 5 16 21 5.3 MITCHELL, Matt 4 82 20.5 10 14 .714 0 0 .000 6 10 .600 9 15 2.4 6.0 FEGGIN, KJ 4 4 114</td><td>Player GP GS Min Avg FG FGA Pct 3FG FGA Pct FT FTA Pct Off Def
 Tot Avg PF FLYNN, Malachi 4 4 131 32.8 26 54 4.81 10 25 4.00 20 22 .909 1 10 11 2.8 10 SCHAKEL, Jordan 4 4 112 28.0 19 32 .594 14 22 .636 2 2 1.000 5 13 18 4.5 4 WETZELL, Yonni 4 4 108 27.0 18 34 .529 2 6 .333 7 12 .583 5 16 21 5.3 10 MITCHELL, Matt 4 82 20.5 10 14 .714 0 0 .000 6 10 .600 9 15 24 6.0 1</td><td>Player GP GS Min Avg FG FGA Pct SFG FTA Pct Off Def Tot Avg PF FO FLYNN, Malachi 4 4 131 32.8 2.6 5.4 .481 10 2.5 .400 2.0 2.2 .909 1 10 11 2.8 10 0 SCHAKEL, Jordan 4 4 112 28.0 19 32 .594 14 22 .636 2 2 1.000 5 13 18 4.5 4 0 .50 16 21 .53 10 10 0 .00 .6333 .7 12 .583 5 16 21 .53 10 .00 .00 .000 6 10 .600 .9 15 .24 .60 10 .00 MITCHELL, Math 4 14 28.5 7 23 .304 5 10<</td><td>Player GP GS Min Avg FG FGA Pct 3FG FGA Pct FT FTA Pct Off Def Tot Avg PF FO A FLYNN, Malachi 4 4 131 32.8 26 54 .481 10 25 .400 20 22 .909 1 10 11 2.8 10 0 20 SCHAKEL, Jordan 4 4 108 27.0 18 34 .529 2 6.36 2 2 1.000 5 13 18 4.5 4 0 2 WETZELL, Yanni 4 0 89 22.3 14 29 .483 5 13 .385 10 13 .769 2 14 16 4.0 9 0 5 METGALL, Math 4 4 12 2.5 7 23 .304 5 10 .600</td><td>Player GP GS Min Avg FG FGA Pct SFG FT FT FT Pct Off Def Tot Avg PF FO A TO FLYNN, Malachi 4 4 131 32.8 26 54 .481 10 25 .400 20 22 .909 1 10 11 2.8 10 0 20 6 SCHAKEL, Jordan 4 4 102 28.0 19 32 .594 14 22 .636 2 2 1.000 5 13 18 4.5 4 0 2 6 WETZELL, Yanni 4 0 89 22.3 14 29 .483 5 13 .385 10 13 .769 2 14 16 4.0 9 0 1 5 FEGGIN, KJ 4 4 114 28.5 7 23 .</td><td>Player GP GS Min Avg FG FGA Pct 3FG FGA Pct FT FTA Pct Off Def Tot Avg PF FO A TO Blk FUNN, Malachi 4 4 131 32.8 26 54 .481 10 25 .400 20 22 .909 1 10 11 2.8 10 0 20 6 .1 SCHAKEL, Jordon 4 4 108 27.0 18 34 .529 2 6 .333 .7 12 .583 .5 16 .40 .9 .0 .6 .7 .2 MITCHELL, Matth 4 0 89 22.3 .14 .71 .0 .0 .000 .6 10 .600 .9 .15 .4 .0 .1 .5 .6 FEAGIN, KJ 4 4 .14 .26.7 .571<</td><td>Player GP GS Min Avg FG FGA Pct SFC FTA Pct Off Def Tot Avg PF FO A TO Blk S11 FLYNN, Mulachi 4 4 131 32.8 26 54 .481 10 25 .400 20 22 .909 1 10 11 2.8 10 0 20 6 .333 7 12 .583 5 16 21 5.3 10 0 6 7 2 1 MITCHELL, Vanni 4 4 108 27.0 18 34 .529 2 6 .333 7 12 .583 5 16 4.0 9 0 5 8 1 4 MITCHELL, Matth 4 4 22.3 14 7 4.83 .529 7 0 0 .500 6 10 .50 18</td><td>Player GP GS Min Avg FG FGA Pct SFG FTA Pct Off Def Tot Avg PF FO A TO Blk S1 Pts FUNN, Malachi 4 4 131 32.8 26 54 .481 10 25 .400 20 22 .909 1 10 11 2.8 10 0 2 6 .33 .7 12 .583 5 16 21 5.3 10 0 6 7 2 1 4 WETZELL, Vanni 4 4 0 89 22.3 14 29 .483 5 13 .385 10 13 .769 2 14 16 4.0 0 0 .00 .6 10 .600 9 15 24 .60 10 .6 10 .60 10 .60 10 .6 .0 <t< td=""></t<></td></td> | Player GP GS Min Avg FG FGA Pct 3FG FGA Pct FT FT FTA Pct FLYNN, Malachi 4 4 131 32.8 26 54 .481 10 25 .400 20 22 .909 SCHAKEL, Jordan 4 4 112 28.0 19 32 .594 14 22 .636 2 2 1.000 WETZELL, Yanni 4 4 108 27.0 18 34 .529 2 6 .333 7 12 .583 MITCHELL, Matt 4 0 89 22.3 14 29 .483 5 13 .385 10 13 .769 MENSAH, Nathan 4 4 82 20.5 10 14 .714 0 0 .000 6 10 .000 AROP, Aguek 3 0 38 12.7 7 | Player GP GS Min Avg FG FGA Pct 3FG FGA Pct FT FTA Pct Off FLYNN, Malachi 4 4 131 32.8 26 54 .481 10 25 .400 20 22 .909 1 SCHAKEL, Jordan 4 4 112 28.0 19 32 .594 14 22 .636 2 2 1.000 5 WETZELL, Yanni 4 4 108 27.0 18 34 .529 2 6 .333 7 12 .583 5 MITCHELL, Matt 4 0 89 22.3 14 29 .483 5 13 .385 10 13 .769 2 MENSAH, Nathan 4 4 126 7 23 .304 5 10 .500 6 6 1.000 3 AROP, Aguek 3 | Player GP GS Min Avg FG
 FGA Pct 3FG FGA Pct SFG FGA Pct DFG DFG <td>Player GP GS Min Avg FG FGA Pct 3FG FGA Pct FT FTA Pct Off Def Tot FLYNN, Malachi 4 4 131 32.8 26 54 .481 10 25 .400 20 22 .909 1 10 11 SCHAKEL, Jordan 4 4 108 27.0 18 34 .529 2 6 .333 7 12 .583 5 16 21 MITCHELL, Matt 4 0 89 22.3 14 29 .483 5 13 .385 10 13 .769 2 14 16 MITCHELL, Matt 4 0 89 22.3 14 .29 .483 5 13 .385 10 13 .769 2 14 16 MITCHELL, Matt 4 4 114 28.5 7 23</td> <td>Player GP GS Min Avg FG FGA Pct 3FG FGA Pct FT FTA Pct Off Def Tot Avg FLYNN, Malachi 4 131 32.8 26 54 .481 10 25 .400 20 22 .909 1 10 11 2.8 SCHAKEL, Jordan 4 4 112 28.0 19 32 .594 14 22 .636 2 2 1.000 5 13 18 4.5 WETZELL, Yanni 4 4 108 27.0 18 34 .529 2 6 .333 7 12 .583 5 16 21 5.3 MITCHELL, Matt 4 82 20.5 10 14 .714 0 0 .000 6 10 .600 9 15 2.4 6.0 FEGGIN, KJ 4 4 114</td> <td>Player GP GS Min Avg FG FGA Pct 3FG FGA Pct FT FTA Pct Off Def Tot Avg PF FLYNN, Malachi 4 4 131 32.8 26 54 4.81 10 25 4.00 20 22 .909 1 10 11 2.8 10 SCHAKEL, Jordan 4 4 112 28.0 19 32 .594 14 22 .636 2 2 1.000 5 13 18 4.5 4 WETZELL, Yonni 4 4 108 27.0 18 34 .529 2 6 .333 7 12 .583 5 16 21 5.3 10 MITCHELL, Matt 4 82 20.5 10 14 .714 0 0 .000 6 10 .600 9 15 24 6.0 1</td> <td>Player GP GS Min Avg FG FGA Pct SFG FTA Pct Off Def Tot Avg PF FO FLYNN, Malachi 4 4 131 32.8 2.6 5.4 .481 10 2.5 .400 2.0 2.2 .909 1 10 11 2.8 10 0 SCHAKEL, Jordan 4 4 112 28.0 19 32 .594 14 22 .636 2 2 1.000 5 13 18 4.5 4 0 .50 16 21 .53 10 10 0 .00 .6333 .7 12 .583 5 16 21 .53 10 .00 .00 .000 6 10 .600 .9 15 .24 .60 10 .00 MITCHELL, Math 4 14 28.5 7 23 .304 5 10<</td> <td>Player GP GS Min Avg FG FGA Pct 3FG FGA Pct FT FTA Pct Off Def Tot Avg PF FO A FLYNN, Malachi 4 4 131 32.8 26 54 .481 10 25 .400 20 22 .909 1 10 11 2.8 10 0 20 SCHAKEL, Jordan 4 4 108 27.0 18 34 .529 2 6.36 2 2 1.000 5 13 18 4.5 4 0 2 WETZELL, Yanni 4 0 89 22.3 14 29 .483 5 13 .385 10 13 .769 2 14 16 4.0 9 0 5 METGALL, Math 4 4 12 2.5 7 23 .304 5 10 .600</td> <td>Player GP GS Min Avg FG FGA Pct SFG FT FT FT Pct Off Def Tot Avg PF FO A TO FLYNN, Malachi 4 4 131 32.8 26 54 .481 10 25 .400 20 22 .909 1 10 11 2.8 10 0 20 6 SCHAKEL, Jordan 4 4 102 28.0 19 32 .594 14 22 .636 2 2 1.000 5 13 18 4.5 4 0 2 6 WETZELL, Yanni 4 0 89 22.3 14 29 .483 5 13 .385 10 13 .769 2 14 16 4.0 9 0 1 5 FEGGIN, KJ 4 4 114 28.5 7 23 .</td> <td>Player GP GS Min Avg FG FGA Pct 3FG FGA Pct FT FTA Pct Off Def Tot Avg PF FO A TO Blk FUNN, Malachi 4 4 131 32.8 26 54 .481 10 25 .400 20 22 .909 1 10 11 2.8 10 0 20 6 .1 SCHAKEL, Jordon 4 4 108 27.0 18 34 .529 2 6 .333 .7 12 .583 .5 16 .40 .9 .0 .6 .7 .2 MITCHELL, Matth 4 0 89 22.3 .14 .71 .0 .0 .000 .6 10 .600 .9 .15 .4 .0 .1 .5 .6 FEAGIN, KJ 4 4 .14 .26.7 .571<</td> <td>Player GP GS Min Avg FG FGA Pct SFC FTA Pct Off Def Tot Avg PF FO A TO Blk S11 FLYNN, Mulachi 4 4 131 32.8 26 54 .481 10 25 .400 20 22 .909 1 10 11 2.8 10 0 20 6 .333 7 12 .583 5 16 21 5.3 10 0 6 7 2 1 MITCHELL, Vanni 4 4 108 27.0 18 34 .529 2 6 .333 7 12 .583 5 16 4.0 9 0 5 8 1 4 MITCHELL, Matth 4 4 22.3 14 7 4.83 .529 7 0 0 .500 6 10 .50 18</td> <td>Player GP GS Min Avg FG FGA Pct SFG FTA Pct Off Def Tot Avg PF FO A TO Blk S1 Pts FUNN, Malachi 4 4 131 32.8 26 54 .481 10 25 .400 20 22 .909 1 10 11 2.8 10 0 2 6 .33 .7 12 .583 5 16 21 5.3 10 0 6 7 2 1 4 WETZELL, Vanni 4 4 0 89 22.3 14 29 .483 5 13 .385 10 13 .769 2 14 16
 4.0 0 0 .00 .6 10 .600 9 15 24 .60 10 .6 10 .60 10 .60 10 .6 .0 <t< td=""></t<></td> | Player GP GS Min Avg FG FGA Pct 3FG FGA Pct FT FTA Pct Off Def Tot FLYNN, Malachi 4 4 131 32.8 26 54 .481 10 25 .400 20 22 .909 1 10 11 SCHAKEL, Jordan 4 4 108 27.0 18 34 .529 2 6 .333 7 12 .583 5 16 21 MITCHELL, Matt 4 0 89 22.3 14 29 .483 5 13 .385 10 13 .769 2 14 16 MITCHELL, Matt 4 0 89 22.3 14 .29 .483 5 13 .385 10 13 .769 2 14 16 MITCHELL, Matt 4 4 114 28.5 7 23 | Player GP GS Min Avg FG FGA Pct 3FG FGA Pct FT FTA Pct Off Def Tot Avg FLYNN, Malachi 4 131 32.8 26 54 .481 10 25 .400 20 22 .909 1 10 11 2.8 SCHAKEL, Jordan 4 4 112 28.0 19 32 .594 14 22 .636 2 2 1.000 5 13 18 4.5 WETZELL, Yanni 4 4 108 27.0 18 34 .529 2 6 .333 7 12 .583 5 16 21 5.3 MITCHELL, Matt 4 82 20.5 10 14 .714 0 0 .000 6 10 .600 9 15 2.4 6.0 FEGGIN, KJ 4 4 114 | Player GP GS Min Avg FG FGA Pct 3FG FGA Pct FT FTA Pct Off Def Tot Avg PF FLYNN, Malachi 4 4 131 32.8 26 54 4.81 10 25 4.00 20 22 .909 1 10 11 2.8 10 SCHAKEL, Jordan 4 4 112 28.0 19 32 .594 14 22 .636 2 2 1.000 5 13 18 4.5 4 WETZELL, Yonni 4 4 108 27.0 18 34 .529 2 6 .333 7 12 .583 5 16 21 5.3 10 MITCHELL, Matt 4 82 20.5 10 14 .714 0 0 .000 6 10 .600 9 15 24 6.0 1 | Player GP GS Min Avg FG FGA Pct SFG FTA Pct Off Def Tot Avg PF FO FLYNN, Malachi 4 4 131 32.8 2.6 5.4 .481 10 2.5 .400 2.0 2.2 .909 1 10 11 2.8 10 0 SCHAKEL, Jordan 4 4 112 28.0 19 32 .594 14 22 .636 2 2 1.000 5 13 18 4.5 4 0 .50 16 21 .53 10 10 0 .00 .6333 .7 12 .583 5 16 21 .53 10 .00 .00 .000 6 10 .600 .9 15 .24 .60 10 .00 MITCHELL, Math 4 14 28.5 7 23 .304 5 10< | Player GP GS Min Avg FG FGA Pct 3FG FGA Pct FT FTA Pct Off Def Tot Avg PF FO A FLYNN, Malachi 4 4 131 32.8 26 54 .481 10 25 .400 20 22 .909 1 10 11 2.8 10 0 20 SCHAKEL, Jordan 4 4 108 27.0 18 34 .529 2 6.36 2 2 1.000 5 13 18 4.5 4 0 2 WETZELL, Yanni 4 0 89 22.3 14 29 .483 5 13 .385 10 13 .769 2 14 16 4.0 9 0 5 METGALL, Math 4 4 12 2.5 7 23 .304 5 10 .600 | Player GP GS Min Avg FG FGA Pct SFG FT FT FT Pct Off Def Tot Avg PF FO A TO FLYNN, Malachi 4 4 131 32.8 26 54 .481 10 25 .400 20 22 .909 1 10 11 2.8 10 0 20 6 SCHAKEL, Jordan 4 4 102 28.0 19 32 .594 14 22 .636 2 2 1.000 5 13 18 4.5 4 0 2 6 WETZELL, Yanni 4 0 89 22.3 14 29 .483 5 13 .385 10 13 .769 2 14 16 4.0 9 0 1 5 FEGGIN, KJ 4 4 114 28.5 7 23 . | Player GP GS Min Avg FG FGA Pct 3FG FGA Pct FT FTA Pct Off Def Tot Avg PF FO A TO Blk FUNN, Malachi 4 4 131 32.8 26 54 .481 10 25 .400 20 22 .909 1 10 11 2.8 10 0 20 6 .1 SCHAKEL, Jordon 4 4 108 27.0 18 34 .529 2 6 .333 .7 12 .583 .5 16 .40 .9 .0 .6 .7 .2 MITCHELL, Matth 4 0 89 22.3 .14 .71 .0 .0 .000 .6 10 .600 .9 .15 .4 .0 .1 .5 .6 FEAGIN, KJ 4 4 .14 .26.7 .571< | Player GP GS Min Avg FG FGA Pct SFC FTA Pct Off Def Tot Avg PF FO A TO Blk S11 FLYNN, Mulachi 4 4 131 32.8 26 54 .481 10 25 .400 20 22 .909 1 10 11 2.8 10 0 20 6 .333 7 12 .583 5 16 21 5.3 10 0 6 7 2 1 MITCHELL, Vanni 4 4 108 27.0 18 34 .529 2 6 .333 7 12 .583 5 16 4.0 9 0 5 8 1 4 MITCHELL, Matth 4 4 22.3 14 7 4.83 .529 7 0 0 .500 6 10 .50 18 | Player GP GS Min Avg FG FGA Pct SFG FTA Pct Off Def Tot Avg PF FO A TO Blk S1 Pts FUNN, Malachi 4 4 131 32.8 26 54 .481 10 25 .400 20 22 .909 1 10 11 2.8 10 0 2 6 .33 .7 12 .583 5 16 21 5.3 10 0 6 7 2 1 4 WETZELL, Vanni 4 4 0 89 22.3 14 29 .483 5 13
.385 10 13 .769 2 14 16 4.0 0 0 .00 .6 10 .600 9 15 24 .60 10 .6 10 .60 10 .60 10 .6 .0 <t< td=""></t<> |

Record: 4-	O (Home:	: 0-0, Away:	2-0,	Neutral: 2-0)
------------	----------	--------------	------	---------------

SCORE BY PERIODS:	1 st	2nd	Total
SAN DIEGO STATE	137	185	- 322
OPPONENTS	114	134	- 248

QUADRANT 1 & 2 GAMES

Record: 9-0 (Home: 1-0, Away: 5-0, Neutral: 3-0)

							TOTAI	L		3-PT	s					REBO	UNDS									
No.	Player	GP	GS	Min	Avg	FG	FGA	Pct	3FG	FGA	Pct	FT	FTA	Pct	Off	Def	Tot	Avg	PF	FO	A	TO	Blk	Stl	Pts	Avg
22	FLYNN, Malachi	9	9	309	34.3	59	121	.488	24	63	.381	43	48	.896	2	35	37	4.1	17	0	47	13	2	19	185	20.6
11	MITCHELL, Matt	9	4	236	26.2	44	83	.530	15	34	.441	24	27	.889	8	35	43	4.8	23	0	12	17	2	13	127	14.1
20	SCHAKEL, Jordan	9	9	257	28.6	38	71	.535	25	50	.500	2	2	1.000	7	25	32	3.6	11	0	4	8	0	4	103	11.4
05	WETZELL, Yanni	9	9	253	28.1	39	75	.520	3	10	.300	11	18	.611	21	34	55	6.1	26	0	15	16	3	4	92	10.2
10	FEAGIN, KJ	9	9	270	30.0	19	59	.322	11	31	.355	15	18	.833	4	33	37	4.1	15	0	27	14	2	6	64	7.1
04	PULLIAM, Trey	9	0	148	16.4	13	27	.481	3	4	.750	5	7	.714	5	8	13	1.4	14	1	19	12	0	4	34	3.8
31	MENSAH, Nathan	5	5	108	21.6	12	16	.750	0	0	.000	8	12	.667	11	20	31	6.2	13	0	2	5	7	5	32	6.4
02	SEIKO, Adam	8	0	91	11.4	8	19	.421	6	15	.400	4	4	1.000	0	12	12	1.5	8	0	2	3	0	0	26	3.3
03	AROP, Aguek	5	0	46	9.2	8	16	.500	0	2	.000	1	1	1.000	4	4	8	1.6	2	0	3	5	0	2	17	3.4
12	NARAIN, Nolan	4	0	25	6.3	3	5	.600	0	1	.000	2	3	.667	0	5	5	1.3	5	0	0	1	0	1	8	2.0
35	MENSAH, Joel	7	0	37	5.3	3	6	.500	0	0	.000	0	0	.000	0	3	3	0.4	8	0	1	0	3	0	6	0.9
00	JOHNSON, Keshad	4	0	15	3.8	2	3	.667	0	0	.000	0	0	.000	1	3	4	1.0	2	0	1	1	0	0	4	1.0
13	GIORDANO, Caleb	1	0	3	3.0	1	1	1.000	1	1	1.000	0	0	.000	0	0	0	0.0	0	0	1	0	0	0	3	3.0
21	BARNETT, Jared	1	0	2	2.0	0	1	.000	0	0	.000	0	0	.000	0	0	0	0.0	2	0	0	0	0	0	0	0.0
	TEAM														16	14	30	3.3	0			3			0	
SAN D	IEGO STATE	9				249	503	.495	88	211	.417	115	140	.821	79	231	310	34.4	146	1	134	98	19	58	701	77.9
OPPO	NENTS	9				196	479	.409	65	207	.314	106	147	.721	68	186	254	28.2	155	-	115	107	16	53	563	62.6

SCORE BY PERIODS:	1 st	2nd	Total
SAN DIEGO STATE	314	387	- 701
OPPONENTS	266	297	- 563

LAS VEGAS INVITATIONAL

							TOTA	L		3-PTS	5					REBO	UNDS									
No.	Player	GP	GS	Min	Avg	FG	FGA	Pct	3FG	FGA	Pct	FT	FTA	Pct	Off	Def	Tot	Avg	PF	FO	Α	TO	Blk	Stl	Pts	Avg
22	FLYNN, Malachi	2	2	58	29.0	15	27	.556	6	16	.375	13	13	1.000	1	6	7	3.5	6	0	7	3	0	5	49	24.5
05	WETZELL, Yanni	2	2	58	29.0	11	17	.647	1	2	.500	6	8	.750	2	7	9	4.5	5	0	4	3	1	1	29	14.5
11	MITCHELL, Matt	2	0	43	21.5	9	13	.692	4	5	.800	5	7	.714	0	7	7	3.5	5	0	2	3	1	1	27	13.5
20	SCHAKEL, Jordan	2	2	63	31.5	10	16	.625	7	10	.700	0	0	.000	3	6	9	4.5	0	0	1	2	0	2	27	13.5
10	FEAGIN, KJ	2	2	54	27.0	4	12	.333	3	5	.600	2	2	1.000	1	7	8	4.0	4	0	10	6	1	0	13	6.5
03	AROP, Aguek	2	0	22	11.0	3	5	.600	0	1	.000	1	1	1.000	2	3	5	2.5	1	0	2	4	0	1	7	3.5
02	SEIKO, Adam	2	0	22	11.0	1	4	.250	1	3	.333	2	2	1.000	0	3	3	1.5	3	0	1	1	0	0	5	2.5
31	MENSAH, Nathan	2	2	35	17.5	1	2	.500	0	0	.000	3	4	.750	1	7	8	4.0	6	0	0	2	5	4	5	2.5
04	PULLIAM, Trey	2	0	29	14.5	1	6	.167	0	0	.000	0	0	.000	1	1	2	1.0	4	0	5	4	0	0	2	1.0
35	MENSAH, Joel	2	0	12	6.0	1	1	1.000	0	0	.000	0	0	.000	0	0	0	0.0	3	0	0	0	1	0	2	1.0
00	JOHNSON, Keshad	1	0	4	4.0	0	1	.000	0	0	.000	0	0	.000	1	2	3	3.0	1	0	1	1	0	0	0	0.0
	TEAM														3	2	5	2.5	0			2			0	
SAN	DIEGO STATE	2				56	104	.538	22	42	.524	32	37	.865	15	51	66	33.0	38	0	33	31	9	14	166	83.0
OPPO	DNENTS	2				43	109	.394	13	46	.283	26	36	.722	19	31	50	25.0	38	0	26	29	1	16	125	62.5

SCORE BY PERIODS:	1 st	2nd	Total
SAN DIEGO STATE	72	94	- 166
OPPONENTS	66	59	- 125

Record: 2-0

TEAM GAME-BY-GAME

Opponent	Site/Date	FG-FGA	Pct	3P-3PA	Pct	FT-FTA	Pct	Off-Def	Tot	PF	AT	то	BS	ST	1 st-2nd	Pts
at SDSU	H	28-72	.389	9-24	.375	12-26	.462	26-36	62	19	12	14	10	5	48-29	77
Texas Southern	11/5	14-62	.226	4-19	.211	10-14	.714	14-27	41	22	6	20	3	3	13-29	42
SDSU	Α	27-61	.443	9-20	.450	13-18	.722	15-28	43	15	12	14	1	5	36-40	76
at Brigham Young	11/9	25-56	.446	8-24	.333	13-16	.813	4-23	27	18	16	8	1	11	29-42	71
at (rv/) SDSU	H	35-64	.547	13-27	.481	3-7	.429	8-29	37	19	25	7		3	40-46	86
Grand Canyon	11/13	19-52	.365	4-18	.222	19-25	.760	9-23	32	14	8	12	0	4	24-37	61
(rv/rv) SDSU	A	28-59	.475	3-12	.250	7-11	.636	8-25	33	19	14	12	4	9	34-32	66
at San Diego	11/20	17-48	.354	3-19	.158	12-19	.632	7-22	29	19	9	19	2	4	26-23	49
at (rv/rv) SDSU	H	32-67	.478	10-30	.130	7-12	.583	7-22	31	21	26	6	2	8	38-43	81
LIU	11/22	20-46	.435	7-21	.333	17-26	.654	5-30	35	16	11	21	2	2	32-32	64
at (rv/rv) SDSU	H	20-66	.357	6-21	.286	16-17	.941	8-27	35	14	9	11	5	3	25-37	62
Tennessee State	11/25	17-48	.354	7-25	.280	8-10	.800	5-29	34	22	11	18	3	5	23-26	49
(rv/) SDSU	N	29-52	.558	11-18	.611	14-18	.778	7-30	37	18	20	16	5	8	40-43	83
vs. (/rv) Creighton (S-SF)	11/28	20-52	.385	4-23	.174	8-16	.500	6-15	21	18	10	15	1	8	25-27	52
(rv/) SDSU	N	27-52	.519	11-24	.458	18-19	.947	8-21	29	20	13	15	4	6	32-51	83
vs. Iowa (\$-CH)	11/29	23-57	.404	9-23	.391	18-20	.900	13-16	29	20	16	14	0	8	41-32	71
(rv/rv) SDSU	A	30-61	.492	9-26	.346	10-11	.909	12-28	40	15	15	7	1	2	38-41	79
at Colorado State	12/4	20-52	.385	4-18	.222	13-20	.650	7-20	27	16	14	8	2	4	32-25	57
at (rv/rv) SDSU	H	20-63	.317	5-16	.313	14-20	.700	18-26	44	17	8	8	5	5	30-29	59
San Jose Staté	12/8	21-55	.382	8-26	.308	7-11	.636	11-28	39	18	13	11	4	6	25-32	57
at (20/20) SDSU	H	33-63	.524	10-23	.435	16-22	.727	17-26	43	12	24	12	5	14	45-47	92
San Diego Christian	12/18	20-60	.333	3-20	.150	5-5	1.000	13-17	30	22	8	18	2	8	27-21	48
(20/20) SDSU	N	31-63	.492	9-22	.409	9-13	.692	12-25	37	19	18	9	3	7	29-51	80
vs. Utah #	12/21	15-48	.313	7-23	.304	15-19	.789	7-22	29	16	7	17	2	3	19-33	52
at (15/14) SDSU	H	25-60	.417	6-27	.222	17-27	.630	7-30	37	18	17	11	3	11	31-42	73
Cal Poly	12/28	18-52	.346	8-23	.348	13-22	.591	8-32	40	26	8	23	2	8	23-34	57
at (13/12) SDSU	H	22-49	.449	3-12	.250	14-17	.824	7-24	31	15	12	14	3	5	25-36	61
Fresno State	1/1	18-52	.346	4-20	.200	12-16	.750	13-21	34	15	4	18	4	5	17-35	52
(13/12) SDSU	A	27-53	.509	9-20	.450	14-17	.824	7-27	34	20	13	14	2	5	34-43	77
at (rv/rv) Utah State	1/4	23-54	.426	6-23	.261	16-24	.667	9-21	30	16	16	11	5	7	27-41	68
(7/7) SDSU	A	25-48	.521	8-23	.348	14-15	.933	4-26	30	14	13	10	0	8	32-40	72
at Wyoming	1/8	17-51	.333	5-22	.227	13-18	.722	8-19	27	14	7	11	2	4	21-31	52
at (7/7) SDSU	H	31-59	.525	9-19	.474	12-14	.857	6-23	29	20	17	9	1	8	48-35	83
Boise State	1/11	23-48	.479	6-20	.300	13-19	.684	7-22	29	18	12	18	3	1	25-40	65
(7/6) SDSU	A	24-51	.471	3-18	.167	13-14	.929	5-26	31	14	9	10	3	1	26-38	64
at Fresno State	1/14	20-55	.364	5-17	.294	10-11	.909	10-22	32	13	7	12	2	4	21-34	55
at (7/6) SDSU	H	23-60	.383	10-27	.370	12-15	.800	12-30	42	15	14	12	5	5	33-35	68
Nevada	1/18	16-57	.281	10-28	.357	11-15	.733	10-25	35	14	10	14	2	5	35-20	55
at (4/4) SDSU	H	25-46	.543	9-20	.450	13-17	.765	5-19	24	16	14	10	2	8	32-40	72
Wyoming	1/21	18-42	.429	6-20	.300	13-16	.813	8-19	27	18	11	16	1	5	19-36	55
(4/4) SDSU	A	23-55	.418	7-25	.280	18-21	.857	6-26	32	18	13	6	1	7	34-37	71
at UNLV	1/26	24-55	.436	8-26	.308	11-17	.647	8-28	36	21	10	9	1	3	28-39	67
(4/4) SDSU	A	32-55	.582	15-33	.455	6-10	.600	10-26	36	17	23	16	7	9	48-37	85
at New Mexico	1/29	22-65	.338	4-23	.174	9-13	.692	17-16	33	11	9	10	1	10	25-32	57
at (4/4) SDSU	H	25-52	.481	14-32	.438	16-19	.842	7-24	31	14	14	9	2	7	31-49	80
Utah State	2/1	25-54	.463	9-21	.429	9-10	.900	6-22	28	19	19	10	3	3	39-29	68
(4/4) SDSU	A	29-52	.558	14-27	.519	17-25	.680	5-25	30	20	14	6	1	3	41-48	89
at Air Force	2/8	26-56	.464	8-20	.400	14-21	.667	10-23	33	22	16	8	1	4	34-40	74
at (4/4) SDSU	H	29-64	.453	10-28	.357	14-17	.824	16-27	43	19	14	15	2	10	35-47	82
New Mexico	2/11	23-65	.354	6-29	.207	7-9	.778	17-20	37	16	14	18	2	8	33-26	59
(4/4) SDSU	A	30-54	.556	9-24	.375	3-4	.750	5-22	27	7	16	8	0	11	40-32	72
at Boise State	2/16	21-51	.412	10-26	.385	3-5	.600	8-19	27	11	7	15	1	6	26-29	55

TEAM GAME-BY-GAME

Opponent	Site/Date	FG-FGA	Pct	3P-3PA	Pct	FT-FTA	Pct	Off-Def	Tot	PF	AT	TO	BS	ST	1 st-2nd	Pts
at (4/4) SDSU UNLV	H 2/22															
at (4/4) SDSU Colorado State	H 2/25															
SDSU at Nevada	A 2/29															

INDIVIDUAL GAME-BY-GAME (POINTS/REBS./ASTS.)

	0	2	3	4	5	10	11	12	13	20	21	22	31	35
	Keshad	Adam	Aguek	Trey	Yanni	KJ	Matt	Nolan	Caleb	Jordan	Jared	Malachi	Nathan	Joel
Opponent	Johnson	Seiko	Arop	Pulliam	Wetzell	Feagin	Mitchell	Narain	Giordano	Schakel	Barnett	Flynn	Mensah	Mensah
TEXAS SOUTHERN	7/10/0	2/0/1	5/3/0	0/3/0	8/9/2	5/0/0	9/6/1	CD	0/0/1	15/4/2	2/0/0	15/5/5	5/11/0	4/3/0
at Brigham Young	0/0/0	CD	8/2/0	2/2/1	2/6/2	12/5/1	9/6/2	CD	CD	19/5/0	DNT	17/1/5	7/11/1	CD
GRAND CANYON	6/2/0	6/0/0	5/6/0	2/2/4	8/6/2	13/2/7	9/4/3	CD	0/0/0	5/1/0	0/0/0	14/0/9	14/9/0	4/4/0
at San Diego	0/0/0	CD	4/3/2	0/1/2	20/12/1	7/2/4	6/4/2	CD	INJ	7/1/1	CD	10/3/2	10/5/0	2/1/0
LIU	0/0/0	0/0/0	2/2/2	4/0/7	13/5/1	9/1/2	18/4/3	CD	INJ	15/4/0	0/0/0	13/4/10	0/7/1	6/2/0
TENNESSEE STATE	CD	9/1/0	2/3/0	2/2/1	10/5/0	8/2/3	9/3/1	CD	INJ	0/6/0	CD	11/1/4	6/6/0	2/0/0
vs. Creighton (\$-SF)	0/3/1	3/2/0	7/5/1	0/0/3	15/6/4	3/4/5	16/4/2	CD	INJ	13/3/1	DNT	21/2/3	3/6/0	2/0/0
vs. Iowa (\$-CH)	CD	2/1/1	0/0/1	2/2/2	14/3/0	10/4/5	11/3/0	CD	CD	14/6/0	DNT	28/5/4	2/2/2	0/0/0
at Colorado State	CD	8/3/1	2/0/0	3/0/2	4/4/1	6/4/2	18/8/1	CD	CD	9/4/0	DNT	23/6/7	6/7/1	0/0/0
SAN JOSE STATE	0/0/0	0/1/0	INJ	2/1/1	8/3/0	3/4/3	13/9/1	CD	CD	11/2/1	CD	9/5/1	12/12/1	1/1/0
SAN DIEGO CHRISTIAN	5/6/1	8/2/1	INJ	9/2/2	17/6/1	12/4/8	8/1/3	3/5/2	3/1/0	10/3/0	0/0/0	10/2/6	7/5/0	INJ
vs. Utah#	4/1/0	8/0/0	INJ	2/4/3	14/6/0	0/5/4	7/3/1	CD	3/0/1	8/4/1	0/0/0	16/3/8	7/3/1	4/0/0
CAL POLY	0/2/2	2/0/2	INJ	7/5/1	12/8/0	7/1/4	8/1/0	CD	0/0/0	12/7/0	1/0/1	14/5/7	4/4/0	6/3/0
FRESNO STATE*	CD	0/1/2	INJ	6/1/3	5/8/2	7/5/2	15/6/1	0/0/0	CD	4/2/1	CD	16/5/1	INJ	8/2/0
at Utah State*	CD	0/2/0	INJ	7/1/5	10/5/1	6/5/2	19/7/1	2/4/0	CD	11/2/0	DNT	19/7/1	INJ	0/0/0
at Wyoming*	5/1/0	5/0/2	INJ	1/1/2	17/4/2	7/2/1	5/8/1	2/2/0	0/0/0	11/7/1	DNT	19/3/5	INJ	INJ
BOISE STATE*	0/0/0	2/1/0	0/1/0	0/3/3	20/5/4	23/3/1	10/7/1	2/1/1	0/0/0	7/2/1	0/0/0	19/3/6	INJ	0/0/0
at Fresno State*	CD	0/0/0	4/1/1	2/3/1	17/6/2	7/5/2	10/8/0	2/0/0	CD	0/0/1	DNT	22/5/2	INJ	CD
NEVADA*	0/2/0	0/1/0	4/6/0	4/0/0	17/16/2	6/2/3	11/3/2	CD	0/0/0	12/3/0	0/0/0	14/5/7	INJ	0/0/0
WYOMING*	0/1/0	4/1/0	0/1/0	2/1/2	14/4/2	5/2/5	15/3/0	3/1/0	0/0/0	11/1/0	0/0/0	18/5/5	INJ	0/1/0
at UNLV*	0/0/0	0/3/0	INJ	18/3/1	8/8/4	2/6/3	8/1/1	3/1/0	CD	11/3/1	DNT	21/3/3	INJ	0/1/0
at New Mexico*	6/2/0	8/4/2	INJ	5/3/2	11/5/2	18/3/4	12/2/5	2/1/0	0/0/0	11/9/2	DNT	12/4/6	INJ	0/0/0
UTAH STATE*	CD	3/1/0	INJ	0/0/1	11/10/0	15/4/4	28/4/1	2/0/0	CD	6/1/0	CD	15/6/7	INJ	0/2/1
at Air Force*	0/0/0	3/1/0	0/0/0	5/2/0	6/4/0	21/2/3	16/4/3	3/4/0	CD	18/4/1	DNT	17/8/7	INJ	0/1/0
NEW MEXICO*	0/0/0	0/1/1	2/4/0	3/1/1	20/9/1	6/1/3	22/12/4	0/0/0	3/0/0	11/1/9	0/0/1	15/8/3	INJ	0/0/0
at Boise State* UNLV*	CD	2/0/0	0/1/1	0/1/1	14/7/3	10/0/1	11/7/3	1/0/0	CD	12/4/1	DNT	22/6/6	INJ	CD

COLORADO STATE*

at Nevada*

Mountain West Men's Basketball Championship'

Red indicates players started. CD – Did Not Play-Coach's Decision. DND - Did Not Dress. DNT - Did Not Travel. INJ – Did Not Play-Injured. SUSP - Suspension. Caps denotes home game. S - Continental Tire Las Vegas Invitational. # Basketball Hall of Fame Classic Presented By Citi. * – Mountain West Game. ` - Mountain West Men's Basketball Championship (Thomas & Mack Center; Las Vegas, Nevada).

STARTING LINEUPS

F	F	G/F	G	G	W-L	Record As SDSU Starter	Season	Career*
Wetzell	N. Mensah	Schakel	Flynn	Feagin	13-0	KJ Feagin	26-0	26-0
Wetzell	Mitchell	Schakel	Flynn	Feagin	13-0	Malachi Flynn	26-0	26-0
						Nathan Mensah	13-0	26-7
						Matt Mitchell	13-0	56-22
						Nolan Narain		1-0
						Jordan Schakel	26-0	35-7
						Yanni Wetzell	26-0	26-0

* Aztec career

INDIVIDUAL SUPERLATIVES

Category	San Diego State	Opponent
Points Scored	28 - Matt Mitchell vs. Utah State (2-1-20); Malachi Flynn vs. Iowa (11-29-19)	29 - Bryce Hamilton, UNLV (1-26-20)
Field Goals	9 - 5x, last: Malachi Flynn at Boise State (2-16-20)	10 - Bryce Hamilton, UNLV (1-26-20)
Field Goals Attempted	17 - Malachi Flynn at Brigham Young (11-9-19)	21 - Sam Merrill, Utah State (1-4-20)
Highest FG Percentage (min. 5 made)	.875 (7-8) - Nathan Mensah vs. Grand Canyon (11-13-19)	.714 (5-7) - Connor McCaffery, Iowa (11-29-19)
Highest FG Percentage (min. 10 made)	N/A	.588 (10-17) - Bryce Hamilton, UNLV (1-26-20)
3-Point Field Goals Made	6 - KJ Feagin at New Mexico (1-29-20)	5 - 5x, last: Justin Jessup, Boise State (2-16-20)
3-Point Field Goals Attempted	10 - Jordan Schakel vs. LIU (11-22-19)	12 - Chris Joyce,AFA (2-8-20); Jake Hendricks, UW (1-21-20); Sam Merrill, USU (1-4-20)
3-Point Field Goal Percentage (min. 4 made)	.800 (4-5) - Jordan Schakel vs. Texas Southern (11-5-19), vs. Iowa (11-29-19)	.625 (5-8) - Chris Joyce, Air Force (2-8-20)
3-Point Field Goal Percentage (min. 5 made)	.714 (5-7) - Feagin at AFA (2-8-20) & vs. Boise (1-11-20); Schakel at BYU (11-9-19)	.625 (5-8) - Chris Joyce, Air Force (2-8-20)
Free Throws	10 - Malachi Flynn at Utah State (1-4-20)	9 - Joe Toussaint, Iowa (11-29-19)
Free Throws Attempted	10 - Malachi Flynn at Utah State (1-4-20)	12 - Nico Carvacho, Colorado State (12-4-19)
Free Throw Percentage (min. 7 made)	1.000 (10-10) Malachi Flynn at Utah State (1-4-20)	1.000 (9-9) - Joe Toussaint, Iowa (11-29-19)
Free Throw Percentage (min. 10 made)	1.000 (10-10) Malachi Flynn at Utah State (1-4-20)	NA
Offensive Rebounds	7 - Nathan Mensah vs. San Jose State (12-8-19)	6 - Nico Carvacho, Colorado State (12-4-19)
Defensive Rebounds	11 - Yanni Wetzell vs. Nevada (1-18-20)	13 - Neemias Queta, Utah State (1-4-20)
Total Rebounds	16 - Yanni Wetzell vs. Nevada (1-18-20)	14 - Neemias Queta, Utah State (1-4-20)
Assists	10 - Malachi Flynn vs. LIU (11-22-19)	12 - Sam Merill, Utah State (2-1-20)
Blocked Shots	4- Yanni Wetzell at New Mexico (1-29-20); Nathan Mensah vs. San Jose State (12-8-19)	
Steals	5 - Matt Mitchell at Boise State (2-16-20); Malachi Flynn vs. Cal Poly (12-28-19)	4 - Vante Hendrix, New Mexico (2-11-20); Jared Nyivih, San Diego Christian (12-18-19)
Minutes Played	40 - Malachi Flynn at Fresno State (1-14-20)	38:52 - Jovan Blacksher Jr., Grand Canyon (11-13-19)

TEAM SUPERLATIVES

SDSU High	SDSU Low	Category	Opponent High	Opponent Low
92, vs. San Diego Christian (12-18-19)	59, vs. San Jose State (12-8-19)	Points Scored	74, at Air Force (2-8-20)	42, vs. Texas Southern (11-5-19)
35, vs. Grand Canyon (11-13-19)	20, 2x, last :vs. San Jose State (12-8-19)	Field Goals	25, 3x, last: at Air Force (2-8-20)	14, vs. Texas Southern (11-5-19)
72, vs. Texas Southern (11-5-19)	46, vs. Wyoming (1-21-20)	Field Goals Attempted	65, vs. UNM (2-11-20); at UNM (1-29-20)	42, vs. Wyoming (1-21-20)
.582, at New Mexico (1-29-20)	.317 vs. San Jose State (12-8-19)	FG Percentage	.481, vs. Utah State (2-1-20)	.226, vs. Texas Southern (11-5-19)
15, at New Mexico (1-29-20)	3, 3x, last: at Fresno State (1-14-20)	3-Point Field Goals Made	14, vs. Utah State (2-1-20)	3, at San Diego, vs. San Diego Christian
33, at New Mexico (1-29-20)	12, vs. Fresno State (1-1-20); at San Diego (11-20-19) 3	3-Point Field Goals Attempted	32, vs. Utah State (2-1-20)	17, at Fresno State (1-14-20)
.611, vs. Creighton (11-29-19)	.167, at Fresno State (1-14-20) 3	3-Point Field Goal Percentage	.438, vs. Utah State (2-1-20)	.150, vs. San Diego Christian (12-18-19)
18, at UNLY (1-26-20); vs. Iowa (11-29-19)	3, at Boise State (2-16-20); vs. Grand Canyon (11-13-19)	Free Throws Made	19, vs. Grand Canyon (11-13-19)	3, at Boise State (2-16-20)
27, vs. Cal Poly (12-28-19)	4, at Boise State (2-16-20)	Free Throws Attempted	26, vs. LIU (11-22-19)	5, at Boise (2-16-20); vs. SDC (12-18-19)
.947, vs. Iowa (11-29-19)	.429, vs. Grand Canyon (11-13-19)	Free Throw Percentage	1.000, vs. San Diego Christian (12-18-19)	.500 vs. Creighton (11-29-19)
26, vs. Texas Southern (11-5-19)	4, at Wyoming (1-8-20)	Offensive Rebounds	17, vs. UNM (2-11-20); at UNM (1-29-20)	4, at Brigham Young (11-9-19)
36, vs. Texas Southern (11-5-19)	19, vs. Wyoming (1-21-20)	Defensive Rebounds	32, vs. Cal Poly (12-28-19)	15, vs. Creighton (11-29-19)
62, vs. Texas Southern (11-5-19)	24, vs. Wyoming (1-21-20)	Total Rebounds	41, vs. Texas Southern (11-5-19)	21, vs. Creighton (11-29-19)
21, vs. LIU (11-22-19)	7, at Boise State (2-16-20)	Fouls	26, vs. Cal Poly (12-28-19)	11, at Boise (2-16-20); at New Mexico (1-29-20)
1, at AFA (2-8-20); at UNLV (1-26-20); at Fresno (1-14-20) 0, 23 times	Fouled Out	2, at Brigham Young (11-9-19)	0 - many times
26, vs. LIU (11-22-19)	8, vs. San Jose State (12-8-19)	Assists	16 - 4x, last: at Air Force (2-8-20)	4, vs. Fresno State (1-1-20)
16, at New Mexico (1-29-20); vs. Creighton (11-29-19)	6, at AFA (2-8-20); at UNLV (1-26-20); vs. LIU (11-22-19)	Turnovers	23, vs. Cal Poly (12-28-19)	8, 3x, last: at Air Force (2-8-20)
7, at New Mexico (1-29-20)	0, at Boise State (2-16-20); at Wyoming (1-8-20)	Blocked Shots	5, at Utah State (1-4-20)	0, two times, last vs. Iowa (11-29-19)
14, vs. San Diego Christian (12-18-19)	1, at Fresno State (1-14-20)	Steals	11, at Brigham Young (11-9-19)	2, vs. LIU (11-22-19)
51 (2nd), vs. Utah (12-21-19); vs. Iowa (11-29-19)	25 (1st), vs. Tennessee State (11-25-19)	Points/Half	42 (2nd), at Brigham Young (11-9-19)	13 (1st), vs. Texas Southern (11-5-19)
.632 (2nd), vs. Wyoming (1-21-20)	.273 (2nd), vs. San Jose State (12-8-19)	FG Percentage/Half	.565 (2nd), vs. Boise State (1-11-20)	.147 (2nd) vs. Nevada (1-18-20)
5, 3x, last: at Boise State (2-16-20)	2, 4x, last: , vs. Fresno State (1-1-20)	Double-Figure Scorers	4, vs. Grand Canyon (11-13-19)	1, 5x, last: vs. New Mexico (2-11-20)
+21, vs. Texas Southern (11-5-19)	-4, at UNLV (1-26-20); vs. LIU (11-22-19)	Rebound Margin	+4, at UNLV (1-26-20); vs. LIU (11-22-19)	-21, vs. Texas Southern (11-5-19)
+35, vs. Texas Southern (11-5-19)	-9 vs. Iowa (11-29-19)	Halftime Scoring Margin	+9, vs. Iowa (11-29-19)	-35, vs. Tennessee State (11-25-19)

BIGGEST LEADS/TIME IN LEAD/SPECIALTY STATS

				SDSU Big	Opp Big			SDSU in	Opp in		Pa	int	Off 1	1 0 s	2nd	Ch.	Ben	ch
Date	Opponent		SDSU Result	Lead	Lead	Ties	LC	Lead	Lead	Tied	SD	Орр	SD	Орр	SD	Орр	SD	Opp
Nov. 5	TEXAS SOUTHERN	W	77-42	41	0	0	0	! 39:44	0:00	0:00	32	16	23	12	27	3	29	22
Nov. 9	at Brigham Young (D)	W	76-71	9	9	4	3	22:45	15:21	1:54	22	30	10	16	14	5	19	17
Nov. 13	GRAND CANYON	W	86-61	27	2	2	4	! 37:30	1:34	0:56	38	16	16	4	10	7	32	8
Nov. 20	at San Diego	W	66-49	24	0	0	0	! 38:48	0:00	0:12	40	18	22	4	10	16	12	19
Nov. 22	LIU	W	81-64	17	1	2	2	! 36:53	0:18	2:49	30	20	26	5	3	12	31	18
Nov. 25	TENNESSEE STATE	W	62-49	13	2	4	2	! 33:41	1:52	4:27	24	12	14	10	4	5	27	10
Nov. 28	vs. (/rv) Creighton \$	W	83-52	36	2	4	3	! 35:20	1:27	3:13	32	20	23	14	6	7	28	15
Nov. 29	vs. Iowa \$	W	83-73	10	16	4	5	18:36	18:16	3:08	20	22	15	17	10	10	15	25
Dec. 4	at Colorado State*	W	79-57	22	2	5	5	! 34:31	1:48	3:41	34	24	9	9	12	4	31	10
Dec. 8	SAN JOSE STATE* (D)	W	59-57	13	3	0	2	36:58	1:48	1:14	22	18	10	5	27	12	16	14
Dec. 18	SAN DIEGO CHRISTIAN	W	92-48	44	2	1	1	! 37:39	1:05	1:08	46	20	29	16	14	11	36	36
Dec. 21	vs. Utah #	W	80-52	30	0	0	0	! 39:45	0:00	0:15	42	10	17	6	13	8	28	14
Dec. 28	CAL POLY (D)	W	73-57	24	1	2	2	! 36:51	0:58	1:53	34	14	24	12	13	7	24	27
Jan. 1	FRESNO STATE* (D)	W	61-52	16	5	1	2	! 31:20	6:47	1:49	32	22	11	11	3	9	14	27
Jan. 4	at (rv/rv) Utah State*	W	77-68	16	1	1	4	! 37:52	1:14	0:54	32	32	13	11	9	10	9	8
Jan. 8	at Wyoming*	W	72-52	23	1	1	2	! 37:57	1:34	0:29	34	22	16	4	7	6	13	7
Jan. 11	BOISE STATE*	W	83-65	25	0	0	0	! 39:37	0:15	0:00	42	28	16	8	5	6	4	30
Jan. 14	at Fresno State*	W	64-55	16	5	5	4	! 24:40	9:51	5:01	32	28	13	8	1	7	8	13
Jan. 18	NEVADA*	W	68-55	19	4	5	7	28:51	8:37	2:32	22	10	15	11	10	9	8	14
Jan. 21	WYOMING*	W	72-55	20	2	0	1	! 38:44	0:18	0:58	30	18	18	9	2	8	9	22
Jan. 26	at UNLV* (D)	W	71-67	10	2	4	5	28:48	2:37	8:35	30	22	8	2	3	11	21	15
Jan. 29	at New Mexico*	W	85-57	35	0	0	0	! 39:41	0:00	0:00	30	30	16	12	12	15	21	13
Feb. 1	UTAH STATE*	W	80-68	14	10	2	4	24:52	13:11	1:57	14	28	14	11	8	10	5	11
Feb. 8	at Air Force*	W	89-74	17	3	2	2	! 37:48	1:12	1:00	26	24	13	9	7	12	11	10
Feb. 11	NEW MEXICO*	W	82-59	27	5	5	7	! 26:14	9:15	4:31	34	30	15	17	14	11	8	22
Feb. 16	at Boise State* (D)	W	72-55	22	0	0	0	! 38:52	0:00	0:08	36	16	18	9	4	11	3	12
Feb. 22	UNLV* (D)																	
Feb. 25	COLORADO STATE*																	
Feb. 29	at Nevada*																	
March 4-7	Mountain West Men's Basketb	all Champion	shjp′															

Caps denotes home game. ! - Game in which San Diego State never trailed in the second half. D - Game what was played during the day. S - Continental Tire Las Vegas Invitational. # Basketball Hall of Fame Classic Presented By Citi. * – Mountain West Game. ` - Mountain West Game.` - Mountain West Ga

LEADS AND DEFICITS	SEASON	MOUNTAIN WEST GAME
SDSU Biggest Halftime Lead	35, vs. Texas Southern (11-5-19)	23, at New Mexico (1-29-20); vs. Boise State (1-11-20)
SDSU Biggest Halftime Lead Lost	7, at Brigham Young (11-9-19)	6, at UNLV (1-26-20); at Colorado State (12-4-19)
SDSU Biggest Halftime Lead Lost in a Loss	NA	NA
SDSU Biggest Halftime Deficit	9, vs. Iowa (11-29-19)	8, vs. Utah State (2-1-20)
SDSU Biggest Halftime Deficit Overcome	9, vs. Iowa (11-29-19)	8, vs. Utah State (2-1-20)
SDSU Biggest Halftime Deficit Overcome for Victory	9, vs. Iowa (11-29-19)	8, vs. Utah State (2-1-20)
SDSU Biggest Lead	44, vs. San Diego Christian (12-18-19)	35, at New Mexico (1-29-20)
SDSU Biggest Lead Lost	13, vs. San Jose State (12-8-19)	13, vs. San Jose State (12-8-19)
SDSU Biggest Lead Lost in a Loss	NA	NA
SDSU Biggest Deficit	16, vs. Iowa (11-29-19)	10, vs. Utah State (2-1-20)
SDSU Biggest Deficit Overcome	16, vs. Iowa (11-29-19)	10, vs. Utah State (2-1-20)
SDSU Biggest Deficit Overcome in a Victory	16, vs. Iowa (11-29-19)	10, vs. Utah State (2-1-20)

MISCELLANEOUS STATISTICS

	Team Leader			Games With					Double-Doubl	es
SEASON	Points	Rebounds	Assists	10+ Pts	20+Pts	30+Pts	10+Rebs	10+Ast	Point/Reb.	Point/Ast.
Aguek Arop										
Jared Barnett										
KJ Feagin	3		7	9	2					
Malachi Flynn	15	2	17	25	7			1		1
Caleb Giordano										
Keshad Johnson		1					1			
Joel Mensah										
Nathan Mensah	1	6		4			3		1	
Matt Mitchell	4	7	1	16	2		1		1	
Nolan Narain										
Mike Pope										
Trey Pullian			2	1						
Jordan Schakel	2	3		17						
Adam Seiko										
Yani Wetzell	3	10	2	18	3		3		3	

	Team Leader			Games With					Double-Doubl	es
CAREER	Points	Rebounds	Assists	10+ Pts	20+Pts	30+Pts	10+Rebs	10+Ast	Point/Reb.	Point/Ast.
Aguek Arop			2	2						
Jared Barnett										
KJ Feagin	30	4	55	66	20	1		1		1
Malachi Flynn	15	2	17	63	19	1		2		2
Caleb Giordano										
Keshad Johnson		1					1			
Joel Mensah										
Nathan Mensah	1	14		10			7		3	
Matt Mitchell	15	13	6	53	8	1			1	
Nolan Narain	1	1		3						
Mike Pope										
Trey Pullian			2	1						
Jordan Schakel	4	7	2	27						
Adam Seiko				1						
Yanni Wetzell	4	14	2	27	3		6		5	

DUNKS	SEASON	GM. HIGH
Yanni Wetzell		3
Nathan Mensah	13	6
Joel Mensah	8	2
Matt Mitchell	5	2
Keshad Johnson	3	1
Aquek Arop	2	1
KJ Feagin	1	1
Malachi Flynn		1
Jordan Schakel	1	1
TOTAL	56	7

TOP SCORING PERFORMANCES

28, Matt Mitchell vs. Utah State* (2-1-20) 28. Malachi Flynn vs. Iowa (11-29-19) 23, KJ Feagin vs. Boise State* (1-11-20) 23, Malachi Flynn at Colorado State* (12-4-19) 22, Malachi Flynn at Boise State* (2-16-20) 22, Matt Mitchell vs. New Mexico* (2-11-20) 22, Malachi Flynn at Fresno State* (1-14-20) 22, Malachi Flynn at Utah State* (1-4-20) 21, KJ Feagin at Air Force* (2-8-20) 21, Malachi Flynn at UNLV* (1-26-20) 21, Malachi Flynn vs. Creighton (11-28-19) 20, Yanni Wetzell vs. New Mexico* (2-11-20) 20, Yanni Wetzell vs. Boise State* (1-11-20) 20, Yanni Wetzell at San Diego (11-20-19) 19, Malachi Flynn vs. Boise State* (1-11-20) 19, Malachi Flynn at Wyoming* (1-8-20) 19, Matt Mitchell at Utah State* (1-4-20) 19, Jordan Schakel at Brigham Young (11-9-19) 18, Jordan Schakel at Air Force* (2-8-20)

18, KJ Feagin at New Mexico* (1-29-20) 18, Trey Pulliam at UNLV* (1-26-20) 18, Malachi Flynn vs. Wyoming* (1-21-20) 18, Matt Mitchell at Colorado State* (12-4-19) 18, Matt Mitchell vs. LIU (11-22-19)

TOP REBOUNDING PERFORMANCES

16, Yanni Wetzell vs. Nevada* (1-18-20) 12 Matt Mitchell vs New Mexico* (2-11-20) 12, Nathan Mensah vs. San Jose State (12-8-19) 12, Yanni Wetzell at San Diego (11-20-19) 11, Nathan Mensah at Brigham Young (11-9-19) 11, Nathan Mensah vs. Texas Southern (11-5-19) 10, Keshad Johnson vs. Texas Southern (11-5-19) 10. Yanni Wetzell vs. Utah State* (2-1-20) 9, Yanni Wetzell vs. New Mexico* (2-11-20) 9 Jordan Schakel at New Mexico* (1-29-20) 9, Nathan Mensah vs. Grand Canyon (11-13-19) 9, Yanni Wetzell vs. Texas Southern (11-5-19)

TOP ASSISTS PERFORMANCES

10, Malachi Flynn vs. LIU (11-22-19) 9, Malachi Flynn vs. Grand Canyon (11-13-19) 8, Malachi Flynn vs. Utah (12-21-19) 8, KJ Feagin vs. San Diego Christian (12-18-19) 7, Malachi Flynn at Air Force* (2-8-20) 7, Malachi Flynn vs. Utah State* (2-1-20) 7, Malachi Flynn vs. Nevada* (1-18-20) 7, Malachi Flynn vs. Cal Poly (12-28-19) 7, Malachi Flynn at Colorado State* (12-4-19) 7, KJ Feagin vs. Grand Canyon (11-13-19)

TOP 3-POINT FG PERFORMANCES

6, KJ Feagin at New Mexico* (1-29-20) 5, KJ Feagin at Air Force* (2-8-20) 5, KJ Feagin vs. Boise State* (1-11-20) 5, Jordan Schakel at Brigham Young (11-9-19) 4, Mlachi Flynn at Boise State* (2-16-20) 4, Matt Mutchell vs. Utah State* (2-1-20) 4, Jordan Schakel vs. Iowa (11-29-19) 4, Jordan Schakel vs. LIU (11-22-19) 4, Jordan Schakel vs. Texas Southern (11-5-19)

TOP STEALS

5, Matt Mitchell at Boise State* (2-16-20) 5, Malachi Flynn vs. Cal Poly (12-28-19) 4, Malachi Flynn vs. New Mexico* (2-11-20) 4, Malachi Flynn vs. Wyoming* (1-21-20) 4, Matt Mitchell vs. LIU (11-22-19) 3, Malachi Flynn vs. Utah State* (2-1-20) 3, Matt Mitchell vs. Utah (12-21-19) 3, Malachi Flynn vs. Iowa (11-29-19) 3, Malachi Flynn at Brigham Young (11-9-19) 3, Keshad Johnson vs. Texas Southern (11-5-19)

GAMES MISSED

Nathan Mensah										 			 										.13	3
Aguek Arop										 			 										.1()
Caleb Giordano										 			 											2
Joel Mensah										 			 											2
TOTAL		•					•	•	 			•	•	 	 •	•	•	•	•			•	 27	/
* - conference game. ` - conference tournament game.																								

SEASON/CAREER HIGHS

#0 • KESHAD JOHNSON

	Season/Career
Points	7 vs. Texas Southern, 11-5-19
Rebounds	10 vs. Texas Southern, 11-5-19
Assists	2 vs. Cal Poly, 12-28-19
Steals	3 vs. Texas Southern, 11-5-19; vs. San Diego Christian, 12-18-19
Blocked Shots	1 vs. Texas Southern, 11-5-19
Minutes	21:00 vs. San Diego Christian, 12-18-19
10+ Scoring Games	
10+ Rebounding Games	1 time (1-0)

#2 • ADAM SEIKO

	Season	Career
Points	9 vs. Tennessee State, 11-25-19	13 vs. CS Dominguez Hills, 12-12-18
Rebounds	4 at New Mexico*, 1-29-20	5 vs. CS Dominguez Hills, 12-12-18
Assists	2 - 3x, last: at Wyoming*, 1-8-20	2 - 8x, at Wyoming*, 1-8-20
Steals	2 - 2x; at New Mexico*, 1-29-20	3 vs. Jackson State, 11-27-18
Blocked Shots		1 at New Mexico*, 2-5-19
Minutes	21 vs. San Diego Christian, 12-18-19	23 - two times

#3 • AGUEK AROP

Season	Career
8 at Brigham Young, 11-9-19	11 vs. Brown, 12-29-18
6 - 2x, last: vs. Nevada*, 1-18-20	6 - 2x, last: vs. Nevada*, 1-18-20
2 - two times	3 - three times
1 - 5x, last: vs. New Mexico*, 1-11-20	4 at Colorado State*, 2-12-19
1 vs. New Mexico*, 1-11-20	2 - four times
16:11 at Brigham Young, 11-9-19	26 vs. (6/6) Nevada*, 2-20-19
	2 times (1-1)
	8 at Brigham Young, 11-9-19 6 - 2x, last: vs. Nevada*, 1-18-20 2 - two times 1 - 5x, last: vs. New Mexico*, 1-11-20 1 vs. New Mexico*, 1-11-20

#4 • TREY PULLIAM

	Season/Career
Points	18 at UNLV*, 1-26-20
Rebounds	5 vs. Cal Poly, 12-28-19
Assists	7 vs. LIU, 11-22-19
Steals	1 - 13x, vs. New Mexico*, 1-11-20
Blocked Shots	1 - 2x, last: vs. Boise State*, 1-11-20
Minutes	26:34 at UNLV*, 1-26-20

#5 • YANNI WETZELL

	Season	Career	
Points	20 - 3x, last: vs. New Mexico*, 1-11-20	20 - 3x, last: vs. New Mexico*, 1-11-20	
Rebounds	16 vs. Nevada*, 1-18-20	16 vs. Nevada*, 1-18-20	
Assists	4 - 3x, last: at UNLV*, 1-26-20	4 - 3x, last: at UNLV*, 1-26-20	
Steals	2 - 5x, last : vs. Utah State*, 2-1-20	4 at (5) Tennessee, 2-19-19	
Blocked Shots	4 at New Mexico*, 1-29-20	4 at New Mexico*, 1-29-20	
Minutes	36 at Fresno State*, 1-14-20	36 at Fresno State*, 1-14-20	
10+ Scoring Games	18 times (18-0)	27 times (21-6)	
20+ Scoring Game	3 times (3-0)	3 times (3-0)	
10+ Rebounding Games	3 times (3-0)	6 times (3-3)	
Double-Doubles	3 time (3-0)	5 times (3-2)	

#10 • KJ FEAGIN

	Season	Career
Points	23 vs. Boise State*, 1-11-20	32 vs. San Diego, 2-10-18
Rebounds	6 at UNLV*, 1-26-20	7 vs. San Francisco, 12-31-16
Assists	8 vs. San Diego Christian, 12-18-19	10 vs. San Francisco, 2-3-18
Steals	2 - 6x, last: at Boise State*, 2-16-20	3 - three times
Blocked Shots	1 - 6x, last: vs. Nevada*, 1-18-20	1 - 14x, last: vs. Nevada*, 1-18-20
Minutes	35:35 at Air Force*, 2-8-20	49 vs. San Diego (2-18-17)
10+ Scoring Games	7 times (8-0)	64 times (35-30)
20+ Scoring Games	2 times (2-0)	20 times (9-11)
Double-Doubles		1 time (0-1)

#11 • MATT MITCHELL

	Season	Career
Points	28 at Utah State*, 1-4-20	31 vs. Eastern Illinois, 11-20-17
Rebounds	12 vs. New Mexico*, 1-11-20	12 vs. New Mexico*, 1-11-20
Assists	5 at New Mexico*, 1-29-20	9 vs. New Mexico*, 1-15-19
Steals	5 at Boise State*, 2-16-20	5 at Boise State*, 2-16-20
Blocked Shots	1 - 9x, last: at Air Force*, 2-8-20	3 vs. Air Force*, 2-3-18
Minutes	36:21 vs. Utah State*, 2-1-20	36:21 vs. Utah State*, 2-1-20
10+ Scoring Games	16 times (16-0)	53 times (40-13)
20+ Scoring Games	2 times (2-0)	8 times (8-0)
30+ Scoring Games		1 time (1-0)
Double-Doubles	1 time (1-0)	1 time (1-0)

#12 • NOLAN NARAIN

	Season	Career	
Points	3 - 4x; at Air Force*, 2-8-20	18 vs. Wyoming*, 2-14-18	
Rebounds	5 vs. San Diego Christian, 12-18-19	7 - three times	
Assists	2 vs. San Diego Christian, 12-18-19	3 vs. San José State*, 3-2-19	
Steals	1 at UNLV*, 1-26-20	1 - 9x; last: at UNLV*, 1-26-20	
Blocked Shots	1 vs. San Diego Christian, 12-18-19	2 at Utah State*, 2-26-19	
Minutes	17 vs. San Diego Christian, 12-18-19	28 at Fresno State*, 1-22-19	
10+ Scoring Games		2 times	

#13 • CALEB GIORDANO

	Season/Career			
Points	3 - 3x, last: vs. New Mexico*, 1-11-20			
Rebounds 1 vs. San Diego Christian, 12-18-19				
Assists	1 - 2x, last: vs. Utah, 12-21-19			
Steals				
Blocked Shots				
Minutes	6 vs. San Diego Christian, 12-18-19			

#20 • JORDAN SCHAKEL

	Season	Career	
Points	19 at Brigham Young, 11-9-19	19 at Brigham Young, 11-9-19	
Rebounds	9 at New Mexico*, 1-29-20	9 at New Mexico*, 1-29-20	
Assists	2 - 2x, last: at New Mexico*, 1-29-20	3 - two times	
Steals	2 - 5x, last: at New Mexico*, 1-29-20	4 vs. Jackson State, 11-27-18	
Blocked Shots	1 - 2x, Lsat: at New Mexico*, 1-29-20	1 - eight times, last at San Diego, 11-20-19	
Minutes	33:54 vs. Iowa (11-29-19)	37 at California, 12-8-18	
10+ Scoring Games	17 times (17-0)	27 times (25-2)	

#21 • JARED BARNETT

Season/Career	
2 vs. Texas Southern, 11-5-19	
1 - 2x; Last: vs. New Mexico*, 1-11-20	
1 vs. Texas Southern, 11-5-19	
4 vs. San Diego Christian, 12-18-19	
	2 vs. Texas Southern, 11-5-19 1 - 2x; Last: vs. New Mexico*, 1-11-20 1 vs. Texas Southern, 11-5-19

#22 • MALACHI FLYNN

	Season	Career 30 vs. Colorado, 2-15-18	
Points	28 vs. Iowa (11-29-19)		
Rebounds	8 - 2x, Last: vs. New Mexico*, 1-11-20	9 vs. Montana State, 11-11-16	
Assists	9 vs. Grand Canyon, 11-13-19	11 vs. (9) Arizona, 1-31-18	
Steals	5 vs. Cal Poly, 12-28-19	5 vs. Cal Poly, 12-28-19	
Blocked Shots	1 - 3x; last: vs. Utah State*, 2-1-20	-20 1 - 6x; last: vs. Utah State*, 2-1-20	
Minutes	40 at Fresno State*, 1-14-20	42 vs. Oregon, 3-7-12	
10+ Scoring Games	25 times (25-0) 63 times (45-18)		
20+ Scoring Games	7 times (7-0) 19 times (12-7)		
30+ Scoring Games		1 time (1-0)	
Double-Dobules	1 time (1-0)	2 times (1-1)	

#31 • NATHAN MENSAH

	Season	Career	
Points	14 - 2x, last: vs. Utah, 12-21-19	16 vs. New Mexico*, 1-15-19	
Rebounds	12 vs. San Jose State*, 12-8-19	12 vs. San Jose State*, 12-8-19	
Assists	1 - four times	4 vs. San José State*, 3-2-19	
Steals	2 - 3x, last vs. San Diego Christian, 12-18-19	2 - 3x, last vs. San Diego Christian, 12-18-19	
Blocked Shots	4 vs. San Jose State*, 12-8-19	4 vs. San Jose State*, 12-8-19	
Minutes	26:00 at Colorado State*, 12-4-19	32 vs. Utah State*, 2-9-19	
10+ Scoring Games	4 times (4-0)	10 times (9-1)	
10+ Rebounding Games	3 times (3-0)	7 times (7-0)	
Double-Doubles	1 vs. San Jose State*, 12-8-19	3 times (3-0)	

#35 • JOEL MENSAH

	Season	Career	
Points	8 vs. Fresno State*, 1-1-20	8 vs. Fresno State*, 1-1-20	
Rebounds	4 vs. Grand Canyon, 11-13-19	4 vs. Grand Canyon, 11-13-19	
Assists	1 vs. Utah State*, 2-1-20	1 vs. Utah State*, 2-1-20	
Steals	2 vs. Fresno State*, 1-1-20	2 vs. Fresno State*, 1-1-20	
Blocked Shots	2 vs. Fresno State*, 1-1-20	2 vs. Fresno State*, 1-1-20	
Minutes	17:02 vs. Texas Southern, 11-5-19	17:02 vs. Texas Southern, 11-5-19	

MISCELLANEOUS STATISTICS

San Diego State's Record When...

	2019-20		SDSU	
Category	Season	Era	Streak	
Home	13-0	40-5	Won 13	SDSU is 22-1 in last 23 home gms. & 96-14 in its last 110; 60-7 in its last 67 MW home games (since Jan. 26, 2013); 14-straight MW wins strk. snapped vs. Fresno (3-6-19)
Away Nautral	10-0 3-0	19-14	Won 11 Won 3	SDSU is 74-43 in its last 117 road games; Aztecs are 72-34 in last 106 road games vs. non-AP top 25 teams Aztecs have won 43 of the last 65 games at neutral sites (43-22); Won three of last five meetings with AP Top 25 teams
Neutral	3-0	10-5	WOR 3	Aziets have won 45 of the last 65 games at neutral siles (45-22); won three of last live meetings with AF top 25 learns
Scoring First	18-0	50-12	Won 19	SDSU is 167-46 in its last 213 games in which it has scored first. Last loss: at Utah State (2-26-19)
Opponent Scores First	8-0	19-12	Won 8	SDSU is 90-38 in its last 128 games in which the opponent has scored first
Leading at Half	23-0	61-8	Won 30	SDSU is 124-16 in its last 140 games when ahead at half; 110-6 in last 116 at home when leading at half; Last loss: at New Mexico (2-5-19)
Trailing at Half	3-0	7-14	Won 3	SDSU is 12-25 the last 37 times trailing at the half and 38-54 since the start of '10-11
Tied at Half		0-2	Lost 2	SDSU is 7-5 in last 12 games that have been tied at half
Loading with 5:00 Loft	25-0	64-6	Won 26	Wan 217 of last 200, 144 arms winning strand command us Dairs State (2, 27, 14). Last lass hafers 144 arms winning strands at Wesming (1, 0, 10)
Leading with 5:00 Left Trailing with 5:00 Left	1-0	2-17	Won 20 Won 1	Won 317 of last 328; 164-game winning streak snapped vs. Boise State (2-27-16); Last loss before 164-game winning streak: at Wyoming (1-9-10) SDSU is 9-60 in its last 69; Last win: at BYU (11-9-19)
Tied with 5:00 Left	1-0	3-1	Won 1	SDSU is 5-60 in his last 67, cash win. at b10 (11-5-17) SDSU is 6-4 in last 10 outings
In Overtime		J-1	Won 3	SDSU is 21-2 in its last 23 in OT; Last loss: at Cincinnati (12-17-14); Won last seven OT home games
				· · · · · · · · · · · · · · · · · · ·
SDSU Outrebounds Opp.	16-0	48-8	Won 17	SDSU is 79-15 in its last 94 and 189-34 in its last 223 games.
SDSU is Outrebounded	7-0	17-15	Won 7	SDSU is 57-45 in its last 102 games when outrebounded; Last win: at Air Force (2-8-20)
SDSU Commits Fewer TOs	21-0	49-6	Won 21	SDSU is 94-13 in its last 107 when committing fewer turnovers. Last loss: vs. Utah State (3-16-19)
Opp. Commits Fewer TOs	5-0	16-17	Won 5	SDSU is 79-51 in its last 130 games when committing more turnovers; Last win: at New Mexico (1-29-20)
SDSU More FT Attempts	14-0 11-0	45-5	Won 16	SDSU is 183-30 in its last 213 games in the category. Last loss: vs. Fresno State (3-6-19)
Opp. More FT Attempts	11-0	21-16	Won 11	SDSU is 64-47 in its last 111 games in this category. Last win: at Boise State (2-16-20)
SDSU Shoots Better than Opp.	23-0	60-4	Won 32	SDSU is 62-4 in last 66; 222-14 in last 236 with higher FG pct. Last loss: at Fresno State (1-22-19)
Opp. Shoots Better than SDSU	3-0	8-20	Won 3	SDSU is 42-68 since the start of '10-11 when the opponent has a higher FG pct.; Last win: at UNLY (1-26-20)
SDSU Shoots 50% or Better	11-0	28-1	Won 16	70-game win streak snapped at California (12-8-18). Won 82 straight at home when FG pct. >= 50.0 pct. (last loss: UNLV, 1-26-02)
SDSU Shoots Between 40-50%	11-0	30-13	Won 12	Since March 3, 2010, SDSU is 125-31 overall and 66-9 at home
SDSU Shoots 40% or Less	4-0	11-10	Won 4	SDSU is 111-22 when shooting 38.9 pct. or better (since Jan. 31, 2015); SDSU is 94-8 since Feb. 22, 2012, at home when shooting at least 38.9 pct.
o cl 50% p		1.10	1	
Opp. Shoots 50% or Better	10.0	1-10	Lost 4	Duke snapped streak of 41 straight SDSU foes to shoot less than 50 pct. in the '15 NCAA tourney
Opp. Shoots Between 40-50% Opp. Shoots 40% or Less	10-0 16-0	<u>22-11</u> 46-3	Won 10 Won 24	Suffered six losses last season. Last loss: vs. Utah State (3-16-19); Last win: at Boise State (2-16-20) SDSU is 255-33 in last 288 times the opponent has shot 40 pct. or less:. Last loss: at Fresno State (1-22-19)
opp. 5110015 40% 01 Less	10-0	40-3	WUII 24	
SDSU Bench Outscores Opp.	14-0	35-8	Won 14	SDSU is 162-32 in this category since the beginning of the 2010-11 season; Aztecs are 130-28 in last 158 games
Opp. Bench Outscores SDSU	11-0	32-15	Won 13	SDSU is 88-49 in this category since the beginning of the 2010-11 season
SDSU Scores Less Than 60	1-0	1-6	Won 1	SDSU is 24-34 in its last 58 games when scoring less than 60 points; Last win: vs. San Jose State (12-8-19)
SDSU Scores At Least 60 & Less Than 70	5-0	16-10	Won 12	SDSU is 72-33 in its last 105 games. Last loss: at Fresno State (1-22-19)
SDSU Scores Between 70-79	9-0	22-5	Won 9	SDSU is 24-5 in last 29, 111-13 in its last 124 when scoring 70-79. Last loss: vs. Fresno State (3-6-19); 35-3 at home in last 38
SDSU Scores Between 80-89 SDSU Scores Between 90-99	10-0 1-0	<u>19-3</u> 10-0	Won 12 Won 25	SDSU is 40-5 in its last 45 games when scoring between 80-89 points The Aztecs have won 25 straight games and are 35-2 since 1999-2000 when scoring 90+ points
SDSU Scores 100+	1-0	10-0	Won 25 Won 27	The Aztecs have won 25 straight games and are 35-2 since 1999-2000 when scoring 90+ points The Aztecs have won 27 straight games when reaching triple digits. SDSU is 4-0 in games where it has scored 100+ points since the 1999-2000 season.
Opp. Scores Less Than 60	17-0	39-0	Won 41	SDSU is 163-12 in the category in last 175 games; Last loss: at Colorado State (2-25-17)
				SDSU is 124-4 the last 128 home games when holding the opponent to 60 points or less
Opp. Scores Less Than 50	4-0	7-0	Won 11	SDSU is 60-3 in last 63 in this category (losses: at UW, 12-7-14; vs. Wyo., 3-14-15; Little Rock, 11-21-15)
Opp. Scores Between 50-59	13-0	32-0	Won 32	SDSU is 73-7 in last 80 games in this category; 66-2 in last 68 home games
Opp. Scores Between 60-69	6-0	17-5	Won 6	SDSU is 72-27 in the category since the start of 2010-11.
Opp. Scores Between 70-79 Opp. Scores Between 80-89	3-0	12-6 1-10	Won 3 Lost 4	SDSU is 28-27 in its last 55 games when allowing between 70-79 points SDSU is 3-15 since the beginning of the 2010-11 season in this category.
Opp. Scores Between 90-99		0-3	Lost 3	SDSU is 3-13 since the beginning of the 2010-11 secision in this category. SDSU snapped a 24-game losing streak in the category by winning at TCU (3-3-12)
Opp. Scores 100+		0-0	Lost 9	The Aztecs are 0-3 in this category since the 1999-2000 season.
Wearing Black	12-0	26-17	Won 12	SDSU is 41-30 in last 71 and 69-48 in its last 157 in the black uniforms; Last worn at home: vs. (6/6) Nevada (2-20-19)
Wearing Alternate Black (Red Writing)	10-0	10-0	Won 10	Wore at San Diego, vs. Creighton , at Colorado State, at Utah State, at Wyoming, at Fresno State, at UNLY, at New Mexico, at Air Force, at Boise
Wearing Red	2-0	2-0	Won 3	Aztecs are 17-5 in their last 22 when wearing red since the start of 2010-11; Last worn: vs. Nevada (1-18-20)
Wearing White	11-0	38-7	Won 12	Last wore on the road at UNLV (3-14-19); Last neutral: vs. Utah (12-21-19); Eight-game win streak snapped vs. Fresno State (3-6-19)
Wearing Retro White		3-1	Won 2	Wore vs. USD and vs. No. 2/3 Kansas in 2015-16; vs. Alabama State, Wyoming, Air Force in 2016-17; vs. Georgia and California, USU, CSU in 2017-18
Wearing Camouflage			Lost 1	SDSU lost to No. 9/9 Syracuse (11-11-12)
Wearing Pewter Gray Wearing Turquoise	1-0	3-0	Won 2 Won 6	Uniforms made its debut vs. USD (12-15-12); Also worn against UNLV (1-16-13); FS (2-9-13); BSU (3-13-13) Made its debut vs. Bakersfield (11-20-14); Also vs. SD Christian (11-18-15); vs. Savannah St. (11-28-16), vs. McNeese (11-17-17); Jackson St. (11-27-18)
Touring Torquoise	1.0	50	TION U	
On Monday	1-0	2-1	Won 1	Aztecs are 14-3 on Monday since the beginning of 2010-11. Last loss: vs. (1/1) Duke (11-19-18)
On Tuesday	4-0	14-5	Won 4	SDSU is 46-12 in its last 58 games played on Tuesday. Last loss: at Utah State (2-26-19)
On Wednesday	7-0	14-5	Won 7	SDSU is 29-9 in last 38 and 59-17 in its last 76 games played on Wednesday
On Thursday	1-0	6-1	Won 2	Aztecs played just 29 Thursday games since the start of the 2010-11 season.
On Friday	1-0	6-0	Won 6	SDSU is 29-5 in its last 34 games played on the day
On Saturday	7-0	21-11	Won 7	SDSU is 76-35 in its last 111 games played on Saturday. Five-game win streak snapped at (17/18) Nevada (3-9-19)
On Sunday	3-0	4-1	Won 4	The Aztecs have played only 25 Sunday games since the beginning of the 2010-11 campaign (17-8)
In November	8-0	18-4	Won 9	SDSU is 52-13 in November since the beginning of the 2010-11 campaign
		11-5	Won 5	The Aztecs are 55-14 in their last 69 games played in December. Last loss: vs. Brown (12-29-18)
	5-0	11-5		
In December	<u>5-0</u> 9-0	17-7	Won 11	SDSU is 45-14 in last 59 and 61-18 in last 79 January games
In December In January In February In March				