# SAN DIEGO STATE BASKETBALL

14 NCAA Tournament Appearances (7 times in last 11 years) • Record 12-Time Mountain West Conference Champion

Contacts: Mike May, Senior Associate AD of Communications and Media Relations (e-mail: mmay@sdsu.edu) • Richard Stern, Assistant Media Relations Director (e-mail: rstern@sdsu.edu)

#### LIVE COVERAGE

#### TV / Stream: FS1 / FOX Sports Go

Daron Sutton (play-by-play) Corey Williams (commentary) Jason Lewis (producer)



Aztec Radio Network: 101.5 KGB / XTRA 1360

(pregame starts at 6:30 p.m. PT on XTRA)
Ted Leitner (play-by-play)
Jon Schaeffer (pre-half-post)



Live Stats: GoAztecs.com

#### 101KGB

#### SCHEDULE / RESULTS

#### Record: 4-0 | Home: 4-0, Away: 0-0, Neutral: 0-0 MW Record: 0-0 | Home: 0-0, Away: 0-0

			•	
Date	SDSU	Орр.	Opponent (TV/Stream)	Time/Results
N.25	rv/rv	22/21	UCLA (CBSSN)	W, 73-58
N.27	rv/rv		UC IRVINE (YurView CA)	W, 77-58
D.2	rv/rv		ST. KATHERINE (MWN)	W, 83-41
D.6	rv/rv		PEPPERDINE (YurView CA/MWN)	W, 65-60
D.10	24/rv	23/23	at Arizona State (FS1/FOX Sports GC	) 7 p.m. PT
D.18			BRIGHAM YOUNG (CBSSN)	2 p.m. PT
D.22			#vs. Saint Mary's (CBSSN)	6 p.m. PT
D.31			*at UNLV (TBA)	TBA
<u>J.2</u>			*at UNLV (TBA)	TBA
<u>J.7</u>			*NEVADA (TBA)	TBA
<u>J.9</u>			*NEVADA (TBA)	TBA
<u>J.14</u>			*at Utah State (TBA)	TBA
J.16			*at Utah State (TBA)	TBA
J.22			*at Air Force (TBA)	TBA
J.24			*at Air Force (TBA)	TBA
J.28			*WYOMING (TBA)	
J.30			*WYOMING (TBA)	TBA
F.3			*at New Mexico (TBA)	TBA
F.5			*at New Mexico (TBA)	
F.8			*SAN JOSE STATE (TBA)	
F.10			*SAN JOSE STATE State (TBA)	TBA
F.18			*at Fresno State (TBA)	TBA
F.20			*at Fresno State (TBA)	TBA
F.25			*BOISE STATE (TBA)	TBA
F.27			*BOISE STATE (TBA)	TBA
M.10			+MWT First Round (TBA)	
M.11			+MWT Quarterfinal (TBA)	
M.12			+MWT Semifinal (TBA)	TBA
M.13			+MWT Championship (TBA)	TBA

 D.3
 \*COLORADO STATE
 Postponed

 D.4
 SAN DIEGO CHRISTIAN
 Postponed

 D.5
 \*COLORADO STATE
 Postponed

#- Mott Athletics Center; San Luis Obispo, Calif.

\* - Mountain West Game

+ - Mountain West Championship Tournament (Thomas & Mack Center; Las Vegas Nevada) Date and times are subject to change.

#### GAME 5

No. 24/rv SAN DIEGO STATE AZTECS (4-0; 0-0 MW) at No. 23/23 ARIZONA STATE Sun Devils (3-1; 0-0 Pac-12)

Thur., Dec. 10 • 7 p.m. PT (announced) / 7:05 p.m. PT • Desert Financial Arena • Tempe, Ariz.



#### **SAN DIEGO STATE**

Head Coach: Brian Dutcher Career Record: 77-26 (4th Season) Record at San Diego State: Same Record vs. ASU: 0-1



#### ARIZONA STATE

Head Coach: Bobby Hurley Career Record: 138-90 (8th season) Record at ASU: 96-70 (6th season) Record vs. SDSU: 2-0

#### **OFF THE TOP** (through games of Thurs., Dec. 7)

Off to a 4-0 start for the second consecutive season, but just the third time in the last 10 years, No. 24/rv San Diego State faces its second nationally-ranked team of the season at No. 23/23 Arizona State Thursday night.



23/23 Arizona State Thursday night.

San Diego State makes its season debut in the AP Top 25 Poll this week at No. 24.

The Aztecs are in the poll for the 82nd week, all since the start of the 2010-11 campaign. That is tied for the 19th most appearances in the poll during the last

## SERIES INFORMATION

Overall Arizona State, 18-10
Current Streak Arizona State, W4
At SDSU San Diego State, 8-6
At ASU Arizona State, 12-2
Neutral Sites 0-0
Last Meetina ASU, 90-68, 11-14-17

- For just the 15th time in school history, San Diego State is involved in a game in which both the Aztecs and their opponent are ranked in
  the AP poll. This is the first such game in that category since Nov. 26, 2014 and SDSU is 5-9 in those match-ups.
- Since the start of the 2017-18 season, San Diego State is 6-4 against teams that were ranked in the AP Top 25 Poll at the time of the game. That is the eighth best record in the nation (chart leaders listed below).
- Of the 351 Division I teams, 296 have played at least one game. Of those, 73 have yet to lose a game. Last season, the Aztecs were the
  last team in the nation to suffer a loss, wining the first 26 games of the season before finally putting a one in the loss column on Feb. 22.
- San Diego State has won its last two games against Pac-12 opponents 80-52 vs. Utah at the Staples Center on Dec. 21, 2019 and 73-58 over UCLA at Viejas last month (Nov. 25). The Aztecs are 13-11 against members of the league since Dec. 8, 2010. Ten of those 24 encounters have come against a nationally-ranked Pac-12 opponent.
- San Diego State win streaks on the line Sunday: 16-game win streak in non-conference regular-season, 12-game road win streak (longest
  active streak in the nation; Kansas and Stephen F. Austin are tied for second at 10), seven-game win streak in games played in December.
- The Aztecs, owners of the nation's longest road winning streak (12), own the nation's seventh best road winning percentage over the last 11 seasons. Arizona State is 8-1 in its last nine home games and is 17-3 in its last 20 home games. The Sun Devils are 3-1 in their last four home games against AP Top 25 teams, with wins over No. 1 Kansas, No. 22 Arizona and No. 14 Oregon.
- On Sunday afternoon, San Diego State overcame a 16-point second half deficit for just the fourth time in the last 25 seasons to defeat
  Pepperdine, 65-60. The Aztecs ended the game on a 34-13 run to complete the rally. The Aztecs, who were never tied (after 0-0) and
  never had a lead until the 6:17 mark of the second half.
- Senior guard Jordan Schakel helped spark the Aztec comeback with season-highs in points (17) and rebounds (five). The sharpshooter, who had never made more than three two-point field goals in his career, went 5-for-6 inside the arc as the Aztecs improved to 10-1 when he scores at least 15 points.
- Senior forward Joshua Tomaic scored a season-high 10 points, added five rebounds and a career-high three steals. Tomaic scored eight
  of his 10 points after intermission and now has more points this season (24) than he did in his entire junior campaign at Maryland (18).
- The Aztecs have outscored their opponents this season, 298-217, for a scoring margin of +20.2.
- San Diego State's turnover margin of +7.2 ranks sixth nationally among teams that have played at least four times and 17th nationally

#### **AP WINNERS**

Since the start of the 2017-18 season, San Diego State owns the eighth best record nationally against AP Top 25 teams.

Rk.	Team	W	L	Pct.
1.	Virginia	20	0-6	.769
2.	Michigan State	23	3-8	.742
3.	Oregon	10	0-4	.714
4.	Villanova	10	6-8	.667
5.	Kansas	21-	-12	.636
6.	Duke	19-	-11	.633
7.	Gonzaga	10	0-6	.625
8.	San Diego State	6	-4	.600
9.	Florida State	15-	-11	.577
10.	Houston		9-7	.563
		Min. 10	games	played.

#### **ROAD WARRIORS**

Below is a look at the best record in road games since the start of the 2010-11 campaign.

Rk.	Team	W	L	Pct.
1.	Gonzaga	87	19	.821
2.	Wichita State	88	29	.759
3.	Saint Mary's	74	33	.692
4.	Kansas	72	34	.679
5.	Villanova	80	42	.656
6.	Virginia	71	40	.640
7.	San Diego State	73	43	.629
8.	Belmont	100	59	.629
9.	Arizona	67	41	.620
10.	Vermont	101	62	.620

#### MITCHELL COMPANY

Matt Mitchell is well on his way to joining an elite group. He is poised to become just the third player in school history with 1,000 points, 500 rebounds, 200 assists and 100 steals

	Winston	Trey	Matt
Category	Shepard	Kell	Mitchell
Points	1,401	1,403	1,134
Rebounds	708	518	440
Assists	315	320	180
Steals	103	126	99

# San Diego State Aztecs:

2020-21 Record: 4-0 (H: 4-0; A: 0-0; N: 0-0) 0-0 MW 12-Time MW Champions, 12 Postseason Berths in Last 15 Years

- SDSU has won at least 19 games in 15 straight seasons.
   SDSU has advanced to postseason play in 12 of the last 14 seasons in which a champions was crowned (2006 NCAA, 2007-09 NIT, 2010-15 NCAA, 2016 NIT, 2018 NCAA).
- SDSU has won 33 of last 34 gms. when leading at the half
- SDSU has won 37 straight when having a higher FG pct.
   SDSU is 11th nationally in winning percentage (.754) since

the beginning of the 2010-11 season.

- Since its founding in 1999, no men's basketball program has won more Mountain West championships (regular-season and tournament) than San Diego State's 12.
- Since 2006, SDSU's 11 appearances in its conference championship game are the second most in Division I.
- SDSU's 17 MW wins in 2019-20 are the most in MW history.

Keshad Johnson
Forward. 6-7. 210. So1L

Forward, 6-7, 210, So.-1L Oakland, Calif. (San Leandro HS)

PPG 3FG FT **RPG** APG FG 2020-21 3.0 1.0 9/16 3/7 1.7 0.2 4/18 2019-20 1.9 .353 Career Highs: Pts: 14, vs. UC Irvine (11-27-20) | Rebs: 10, vs. Texas Southern (11-5-19) | <u>Asts:</u> 2, 3x last vs. USK (12-2-20)

24 of his 60 career points have come in the last three games... Played in 22 career gms. (22-0)... Among active players nationally, has played in 3rd most games without a loss... Made 9-of-16 FGA this season (56.3 pct.)... Athletic, talented sophomore... Only scholarship member of the 2019 class... A four-star prospect by ESPN; averaged 14.4 pts., 8.0 rebs., 3.0 asst, 2.3 blks and 1.9 stls as a senior in HS.

2

## Adam Seiko

(SAY-coe) Guard, 6-3, 210 Jr.-2L Boston, Mass. (Sierra Canyon HS (Calif.))

**APG** 2020-21 2.3 3.3 1.5 1/10 1/7 6/8 2019-20 431 7/9 29 10 0.6 370 Career Highs: Pts: 13, vs. CS Dom. Hills (12-12-18) | Rebs: 5 vs. CS Dom. Hills (12-12-18) | Asts: 3, vs. Air Force (3-5-20)

Made a career-high six free throws in comeback win vs. Pepperdine (12-6-20)... Had multiple assists and steals vs. the Waves (2nd time in career)... Only 32 turnovers in 813 career minutes (1 TO every 25.4 minutes)... 76.1 pct. of career FGs are threes (35-of-46)... Has a career 1.31:1 assists-to-turnover ratio... Played in 29 games last season avg. 12.4 minutes per game... Multiple 3s in 13 games last year... Excellent lock-down defender off the bench.

3

## **Terrell Gomez**

Guard, 5-8, 165, Sr.-TR
Los Angeles, Calif. (Inglewood HS /CSUN)

RPG APG FG FT 2020-21 .423 7/19 8.3 1.8 2.0 2.3 2019-20 19.8 2.5 .439 .440 Career Highs: Pts: 33, vs. Pepperdine (11-12-19) | Rebs: 6 4x, last vs. UC Irvine (2-22-20) | Asts: 10, vs. UC Davis (2-1-18) Grad transfer w/one year of eligibility... 2nd among all active DI players with 300 treys... Scored 10 or more points in 35 of his last 38 games... Made multiple treys in seven of his last eight games (23-of-49, 46.9 pct.)... Has 300 career three-point FGs and made 43.4 pct. from distance... 1,670 career points... Averaged 19.8 points, 2.5 rebounds, 2.3 assists in 32 games with Cal State Northridge in 2019-20.

4

## **Trey Pulliam**

(pull-EE-um) Guard, 6-3, 180, Sr.-1L Bryan, Texas (Consolidated HS /Navarro College)

APG FT PPG RPG FG 3FG 2020-21 6.3 2.5 3.5 10/21 2/6 3/6 2019-20 33 1.9 19 439 7/21 14/22 Career Highs: Pts: 18, at UNLV (1-26-20 | Rebs: 5, 2x, last at Nevada (2-29-20) | Asts: 7, vs. LIU (11-22-19)

Scored in nine consecutive games (longest stretch of his career)... Leads the team in assists (14) this season... Played in 20+ minutes in four straight games (did that 10 times all of last season)... 1-of 3-returners to play in all 32 gms last season... In first career start vs. No. 22 UCLA had 8 pts., 6 assts., 4 rebs... Made 13 of last 24 FGA (54.2 pct.) over the last six games... Finished 2019-20 w/ a 2.1:1 assist-to-turnover ratio.).

5

## **Lamont Butler**

Guard, 6-2, 200, Fr.-HS Moreno Valley, Calif. (Riverside Poly HS) Career Highs: Pts: 5, vs. St. Katherine (12-2-20) | Rebs: 3, vs. St. Katherine (12-2-20) | Asts: 1, 2x, last vs. St. Katherine (12-2-20)

Scored 11 points in last three games... Only 2 TO in 34 minutes... 4-star recruit by ESPN & 3-star talent by Rivals.com & 247Sports.com... A class of 2020's top-50 point guard nationally by ESPN (#30)... Named Ivy League Most Valuable Player as a senior & a second-team Cal-Hi Sports All-State performer... A 4x All-Ivy League & all-state performer and 3x all-county and All-CIF selection.

10

## Keith Dinwiddie Jr.

Guard, 6-0, 185, Fr.-HS Los Angeles, Calif. (Fairfax Senior HS)

Scored a career-high 12 points on four three-point field goals in win over St. Katherine... 3-star recruit & a class of 2020's top-50 shooting guards nationally (#47) by Rivals.com... As a senior earned Western League Most Valuable Player honors as well as co-Player of the Year for both the All-City Open Division & All-CIF LA City Section... As a junior, led team to LA City Section Open Division championship, the #5 state & #22 national ranking. On pace to become the third Aztec player to post 1,000 points, 500 rebounds, 200 assists

11

## Matt Mitchell

Forward, 6-6, 235, Sr.-3L Riverside, Calif. (Roosevelt HS)

FT FG 3FG RPG APG 2020-21 3.8 .395 5/16 14/19 12.3 1.8 2019-20 122 4.8 1.7 468 393 873 Career Highs: Pts: 31, vs. Eastern Illinois (11-20-17) | Rebs: 12, vs. New Mexico (2-11-20) | Asts: 9, vs. New Mexico (1-15-19)

and 100 steals (Winston Shepard, Trey Kell)... Started the last 24 gms. (88 career starts)...

Set single-season highs for pts. (12.2) and rebs. (4.8) last season... 41-6 in last 2 seasons when he scores 9+ points and 23-1 in his career when he scores 15+ points... 1,134 career pts... 12 straight double-digit scoring games at home (14.8).

Scored first career points against St. Katherine... 4-start recruit by ESPN and Scout.com &

12

## Che Evans

Forward, 6-5, 210, Fr.-HS Philadelphia Pa. (Neumann-Goretti HS) (shay)

FG 3FG FT

3-star talent by Rivals.com and 247Sports.com... A class of 2020's top-50 small forwards nationally by ESPN (No. 45), Rivals.com (No. 49) & 247Sports.com (No. 38)... Senior year, Neumann-Goretti posted a 24-4 record, 14-2 in conference play & won the Philadelphia Catholic League championship.

14

## **Cade Alger**

Forward, 6-19, 190, RFr.-TR
Ripon, Calif. (Ripon Christian HS/Seattle U)

PPG RPG APG

Non-scholarship forward who spent 2019-20 as a redshirt at Seattle U... As a senior averaged 18.0 pts, 13.2 rebs & 3.0 assists & finished with more than 1,000-career points... Was named a first-team Front Row Preps All-Region and CalHiSports.com All-State performer as well as D5 Scholar Athlete of the Year following senior campaign.

**20** 

## **Jordan Schake**

Guard, 6-6, 200, Sr.-3L Torrance, Calif. (Bishop Montgomery HS)

PPG RPG APG FG 3FG FT 2020-21 3.3 0.5 .429 8/22 13/14 12.8 2019-20 10.0 3.4 0.6 .453 .436 Career Highs: Pts: 19, at BYU (11-9-19) | Rebs: 9, 2x, last vs. UNLV (2-22-20) | Asts: 3, 2x, last at Fresno State (3-6-19)

Has 33 points in the last two games (2nd highest total of his career (34)... Has 150 career three-point field goals (eight in his last four games)... Scored more points last season (319) than first two seasons combined (313)... Last 18 gms.: 11.1 ppg... Career 40.7 3FG shooter... SDSU is 30-3 in his career when he scores 10+ points... Avg 2.9 3-pt FGs/40 mins for career... Made multiple 3s in 45 gms. (37-8) and 3+ treys in 24 games (22-2, 17 straight W).

**71** 

## **Jared Barnett**

Guard, 6-1, 145, So.-SQ Los Angeles, Calif. (Westchester HS)

RPG 2020-21 0.0 0.5 0.5 0/1 0/0 0/0 2019-20 0.3 0.2 1/6 0/1 1/2 0.0 Career Highs: Pts: 2, vs. Texas Southern (11-5-19) Rebs: 1, vs UC Irvine (11-27-20) | Asts: 1, 3x, last vs. St. Katherine (12-2-20 Non-scholarship guard... Appeared in 10 games last year w/ his lone bucket coming in the season opener vs. Texas Southern...Was named second-team all-conference as a HS senior after averaging 13 points six assists and three rebounds per game... Received academic honor roll recognition all four of years at Westchester High.

**23** 

## Joshua Tomaić

Forward, 6-9, 230, Sr.-TR Lanzarote, Spain (Canarias Academy/Maryland)

APG 2020-21 6.0 3.8 2.0 11/15 1/5 1/1 2019-20 1.1 0.5 0.0 8/11 0/2 2/4 Career Highs: Pts: 11, at Ohio State (1-11-18) | Rebs: 8, vs. Catholic Univ. (12-12-17) | Asts: 3, vs. UC Irvine (11-27-20)

Season-high 10 points vs. Pepperdine (2nd career game with double digits)... Has more points this season (24) than last season (18)... Grad transfer w/one year of eligibility... Played the last three seasons at Maryland... Career 65.2 percent field goal shooter... Has more rebounds this season (15), than last season (8 in 16 games played)... Has four assists this season (had zero in 71 minutes last year)... Teams are 48-18 when he plays.

Missed 19 games due to injury last season... Has three career double-doubles... Avg. 13.7

pts. and 13.6 rebs. per 40 mins last season... SDSU is 9-1 when he scores 10+, 23-5 when

<u>31</u>

## Nathan Mensah

Forward, 6-10, 230, Jr.-2L Labadi, Accra, Ghana (Findlay Prep (Nev.))

PPG RPG APG FG 3FG FT
2020-21 7.30 6.3 0.5 11/22 0/1 6/9
2019-20 6.9 6.8 0.3 6.17 0/0 6.40
Career Highs: Pts: 16, vs. New Mexico (1-15-19) | Rebs: 12, vs. San Jose State (12-8-19) | Asts: 4, vs. San Jose State (3-2-19)

he has 6+ rebounds; 7-0 when he has 10+ rebs... Leads team in rebounding (6.3)... Has 32 rebounds in his last four games... In last 23 seasons, only Mensah and Kawhi Leonard produced a 10-10-3 blk-2 stl. game as an SDSU frosh.

Has 22 points in his last three games (most in any three game stretch)... For his career, averages 10.0 pts/7.9 rebs per 40 minutes played... 35-of-65 rebs since 2019-20 are on off. alass... Avg. 5.0 offensive rebounds per 40 minutes this season... Shot .500 (20-for-

40) from the floor in his last 11 games... Missed 10 games last season due to an injury to

his right shoulder... Has a 7-foot wingspan... Good mid-range game & deadly from 15 ft.

## Aguek Arop

Forward, 6-6, 220, Jr.-2L (ah-GWUK ah-ROPE)
Omaha. Neb. (Omaha South HS)

RPG APG FG 3FG 2020-21 7.7 5.0 2.0 7/19 1/5 7/12 2019-20 23 0.4 500 0/6 5/8 31 Career Highs: Pts: 11, vs. Brown (12-29-18) | Rebs: 6, 2x, last vs. Nevada (1-18-20) | Asts: 3, 4x, last vs. Pepperdine (12-6-20)

RED indicates probable starter, BLACK indicates reserve, GOLD indicates player is injured and is not expected to play

Date	Opponent (Television/Stre	am)	Note
1.25	UCLA (CBSSN)	W, 73-58	» SDSU defeats UCLA in consecutive games for the first time since 1940; It's the largest margin of victory vs. UCLA since 22 pt win on 12/1/1939
.27	UC IRVINE (YurView CA)	W, 77-58	» San Diego State is 7-3 in home games against UCI and has won the last four meetings. This will be the first match-up since Dec. 13, 1997 in Irvine
.2	ST. KATHERINE (MWN)	W, 83-41	» Aztecs improve to 2-0 all-time vs. USK; Average margin of victory in two win 62.5 points
.3	*COLORADO STATE (TBA)	Postponed	<u>»</u> SDSU has won the last four meetings; 18-3 vs. CSU all-time in Viejas Arena
.5	*COLORADO STATE (TBA)	Postponed	» Last year's results: W, 79-57 (12/4/19 at CSU), W, 66-60 (2/25/20 at SDSU)
.6	PEPPERDINE (YurView CA)	W, 65-60	» Was the first meeting since a 61-58 SDSU win on Dec. 22, 1994; Aztecs have won the last four in a row and 9 of the last 16 in San Diego
.10	at Arizona State (FS1)	7 p.m. PT	» San Diego State is 2-12 all-time in Tempe; The Aztecs are 1-6 in the last seven games at ASU; Last SDSU win at ASU was on Jan. 7, 1978
.18	BRIGHAM YOUNG (CBSSN)	2 p.m. PT	» The Aztecs are 17-18 all-time in San Diego, including 3-3 in the last six; SDSU has won the last four meetings in four different cities
.22	#vs. Saint Mary's (CBSSN)	6 p.m. PT	» San Diego State is 0-2 against Saint Mary's on neutral courts; Both games came in the Wooden Legacy and were decided by a combined eight points
.31	*at UNLV (TBA)	TBA	Aztecs 16-2 in last 18 vs. UNLY (any location); SDSU 10-1 in its last 11 games vs. UNLV at Thomas & Mack Center
2	*at UNLV (TBA)	TBA	Last year's results: W, 71-67 (1/26/20 at UNLV), L, 63-66 (2/22/20 at SDSU)
7	*NEVADA (TBA)	TBA	» SDSU is 7-0 vs. Nevada at home in the MW era, including a 68-55 victory last season and is 9-1 all-time
9	*NEVADA (TBA)	TBA	Last year's results: W, 68-55 (1/18/20 at SDSU), W, 83-76 (2/29/20 at NEV)
14	*at Utah State (TBA)	TBA	» Rematch of last two MW tourney title games; SDSU is 4-1 at USU in the MW era & snapped USU's 15-game home winning streak last year
16	*at Utah State (TBA)	TBA	Last year's results: W, 77-68 (1/4/20 at USU), W, 80-68 (2/1/20 at SDSU), L, 56-59 (3/6/20 at MWT)
22	*at Air Force (TBA)	TBA	» SDSU is 21-17 lifetime in games played at USAFA; Aztecs are 4-2 in last six visits to the Academy
24	*at Air Force (TBA)	TBA	Last year's results: W, 89-747 (2/8/20 at AFA), W, 73-60 (3/5/20 at MWT)
.28	*WYOMING (TBA)	TBA	<u>»</u> San Diego State has won 12 straight vs. the Cowboys at home and is 28-11 all-time including 15-5 in Viejas
.30	*WYOMING (TBA)	TBA	Last year's results: W, 72-52 (1/8/20 at WYO), W, 72-55 (1/21/20 at SDSU)
3	*at New Mexico (TBA)	TBA	* The 28-point win last season is SDSU's largest in The Pit in 42 all-time games, and became 1st MW team to win at UNLV and at UNM in consecutive
5	*at New Mexico (TBA)	TBA	games. Last year's results: W, 85-57 (1/29/209 at UNM), W, 82-59 (2/11/20 at SDSU)
8	*SAN JOSE STATE (TBA)	TBA	» The Aztecs are 28-8 all-time vs. SJSU at home and 10-1 in their last 11, including seven in a row.
.10	*SAN JOSE STATE (TBA)	TBA	Last year's result: W, 59-57 (12/8/19 at SDSU)
18	*at Fresno State (TBA)	TBA	w In games dating back to 1941, SDSU is 22-33 in Fresno, but in the 10 games since the Save Mart Center opened the Aztecs are 6-4
20	*at Fresno State (TBA)	TBA	Last year's results: W, 61-52 (1/1/20 at SDSU), W, 64-55 (1/14/20 at FS)
25	*BOISE STATE (TBA)	TBA	» San Diego State broke a three-game winless streak at ExtraMile Arena with a 72-55 win last year
	*BOISE STATE (TBA)	TBA	Last year's results: W, 83-65 (1/11/20 at SDSU), W, 72-55 (2/16/20 at BSU), W, 81-68 (3/6/20 AT MWT)

M.10-13

- » SDSU has advanced to the title game in 10 of the last 12 years
- » The Aztecs will be in search of their sixth Mountain West tournament championship
- » San Diego State has won tourney titles in 2002, 2006, 2010, 2011, 2018
- » SDSU is 34-16 all-time at the MW Championship, representing the best overall record in league history
- » San Diego State has won a Mountain West-high 12 conference crowns (regular season, tournament)

# - Mott Athletics Center, San Luis Obispo, Calif.; \* - Mountain West game. All times are local to the site. Games and times are subject to change.

- San Diego State owns a 34-2 record since the start of the 2019-20 campaign. That is tied with Gonzaga for the best mark nationally.
- Through Monday's games, the Aztecs were ranked 10th in Strength of Record, 17th in Sagarin Ratings, 28th in BPI, 30th in RPI and 38th
- The Aztecs rank among the national leaders in a number of categories, including 8th in scoring defense (54.2), 17th in turnover margin (7.2), 28th in steals per game (9.8), 39th in turnovers per game (11.0), 39th in turnovers forced per game (18.3) and 49th in scoring marain (+20.2)
- San Diego State is coming off a magical season that saw the Aztecs win their first 26 games of the season en route to a 30-2 record, a Mountain West Conference regular season title (record 12th league crown) and a climb to No. 4 in the Associated Press poll for five weeks before ending the campaign at No. 6. SDSU was the only team in the nation not to lose a road game in 2019-20, finishing the year 11-0 away from Viejas Arena.
- The USA Today National Coach of the Year last year, Brian Dutcher begins his fourth season at the helm of the San Diego State men's basketball program. He has an overall record of 77-26 in three-plus seasons and has led SDSU to the conference championship game in each of his three seasons. In 2018, he was the only first-year coach to lead his team to the NCAA tournament and in 96 previous seasons of Aztec basketball, no head coach had won more games and/or won a conference title in his first year until Dutcher accomplished the feat. In addition, Dutcher is the first Aztecs' men's basketball coach to win 20+ games in each of his first three seasons.
- Dutcher welcomes back three returning starters in seniors forward Matt Mitchell (12.2 pts., 4.8 rebs., 1.7 asst. in 2019-20) and guard Jordan Schakel (10.0 pts., 3.4 rebs, 43.6 percent three-point shooting) and junior forward Nathan Mensah (6.9 pts., 6.8 rebs., 1.6 blks.). Mitchell and Schakel played in all 32 games (Mitchell started the final 19 and Schakel started 31) with Mensah appearing 13 times, all starts, before in injury prematurely ended his season.
- The Aztecs are picked to finish in first place in the preseason poll of the Mountain West media. SDSU has finished either first or second in the Mountain West preseason poll in each of the last seven years. It is also the 12th time in the last 16 seasons San Diego State has been picked first or second in the poll. All 12 times, additionally, have occurred in the last 16 years.

#### AZTECS DEBUT AT NO. 24 IN AP POLL

Running its record to 4-0 after victories over No. 22 UCLA and UC Irvine, picked to win the Pac-12 and Big West Conferences in preseason polls, respectively, and a thrilling come from behind win against Pepperdine, San Diego State men's basketball made its 2020-21 debut in the Associated Press Top 25 Poll, coming in at No. 24. The Aztecs garnered 123 points and is the only Mountain West team in this week's poll.

Monday's initial appearances in AP poll, on Dec. 7, is two days earlier than last year's team, which went on to reach No. 4 for a program-record

#### MEDIA RELATIONS

#### **MEDIA RELATIONS OFFICE**

Fowler Athletics Center 5302 55th Street, Suite 3014 San Diego, CA 92182 Office: 619.594.5547 Fax: 619.582.6541

#### **MIKE MAY**

#### Senior Associate A.D. of Communications and Media Relations

Coaching Staff Interviews E-Mail: mmav@sdsu.edu Office: 619.594.5547 Cell: 619.957.8372

#### RICHARD STERN

#### **Assistant Media Relations Director**

Student-Athlete Interviews E-Mail: rstern@sdsu.edu Office: 619.594.5548 Cell: 408.318.8111

#### STAY CONNECTED

- ► Athletics Website: goaztecs.com
- ► Twitter: @GoAztecs / @Aztec\_MBB
- ► Facebook: facebook.com/goaztecs
- ► Instagram: @goaztecs
- ► YouTube: youtube.com/goaztecscom

#### SERIES VS. ARIZONA STATE

Series: Arizona State leads: 18-10 Home: 8-6, Away: 2-12, Neutral: 0-0

Date		Location		Score
D.27.37		San Diego (AG)	W	55-46
D.28.37		San Diego (AG)	W	47-27
D.1.48		San Diego (AG)	L	54-58
D.6.49		San Diego (AG)	W	54-36
D.4.50		San Diego (AG)	L	67-76
D.11.53		San Diego (AG)	W	84-60
D.22.53		Tempe	W	69-59
D.3.55		Tempe	L	76-82
D.27.55		San Diego (AG)	W	89-64
J.24.58		San Diego (AG)	W	74-72
D.27.58		Tempe	L	65-74
D.3.70		Tempe	L	79-117
J.22.72		San Diego (PG)	L	73-76
J.20.73		Tempe	L	70-95
F.26.74		San Diego (SA)	L	68-78
D.17.74		Tempe	L	86-96
D.3.76		Tempe (SD) (SF)	L	65-86
J.7.78		Tempe	W	77-74
J.22.79		San Diego (SA)	W	80-73
D.4.87		Tempe (KK) (SF)	L	68-91
D.17.88		Tempe	L	72-77
D.8.92		Tempe	L	64-67
D.18.99		Tempe (d)	L	85-99
D.16.00		San Diego (CA) (:02.1)	W	64-62
N.18.08	15	San Diego (CA)	L	52-59
D.19.09		Tempe (d)	L	52-55
D.10.16		San Diego (d) (VA)	L	63-74
N.14.17		Tempe	L	68-90
d - day ga	me, AG - A	ztec Ġym, PG - Peterson G	ym, CA	- Cox Arena, VA -

d - day game, AG - Aztec Gym, PG - Peterson Gym, CA - Cox Arena, VA Viejas Arena, SD - Sun Devil Classic, KK - Kactus Klassic, SF - Semifinal, 0:00 — Time remaining when winning shot was made in the final 10 seconds. The number to the left of the location denotes national ranking.



#### Centennial Season Facts entering 2020-21:

- Overall Record: 1,515-1,127-1 (.573).
- Has won 22 regular-season conference championships (7 MW, 7 CCAA, 4 SCIAC, 2 PCAA & 2 SCIC).
- Has won 7 conference tournament titles (5 MW, 1 WAC, 1 PCAA).
- Won the 1941 NAIA national championship.
- Has appeared in 27 postseason tournaments, including 12 in the last 14 seasons in which a national champion was crowned.
- Has a winning record in seven of nine completed decades. (.778)
- In 99 seasons, SDSU has outscored opponents 168,805-to-161,933.
- In 50 DI seasons, SDSU has outscored opponents 108,488-to-105 688
- In 2010-11 SDSU scored a single-season high 2,660 points.
- SDSU has competed in 6 conferences (the most years 21 seasons in both the MW & WAC).
- SDSU has 16 head coaches with George Ziegenfuss (1949-69) owning the longest tenure (21 seasons) and Steve Fisher (2000-17) with the most victories (386).
- San Diego State has defeated top-25 ranked teams 34 times. The first was an 88-75 win over No. 13 Kansas State (12/21/73) and the most recent was over No. 14/17 Nevada (65-56 in the MW semifinal on 3/15/19).
- 574 student-athletes have earned letters playing for SDSU.
- SDSU has had 17 All-Americans, including three; Michael Cage (1984), Kawhi Leonard (2011), and Malachi Flynn (2020) who were consensus All-Americans.

five weeks before finishing the season at No. 6. In addition, this appearance, after the second week of competition, is the earliest week San Diego State has appeared in the poll in a year in which it was not ranked in the preseason. In 2013-14, SDSU made its debut in the poll in the fourth week of competition (No. 24 on Dec. 2, 2013) and last year's team was initially ranked in the sixth week (No. 25 on Dec. 9, 2019).

San Diego State spent 15 weeks in the AP poll last year, the third most in a season for the program, trailing only the 2010-11 team, which was ranked for 19 weeks, and the 2013-14 team, which appeared in the poll for 16 weeks.

San Diego State appears in the poll for the 82nd time since the start of the 2010-11 season, easily outdistancing all other California schools in weeks being ranked in that time frame. UCLA has appeared in the poll for 45 weeks, Saint Mary's 39 weeks, USC 12, and California 11, since the start of the 2010-11 season.

#### **TOP-25 FACTS**

- Thursday game will be the second time San Diego State has played a ranked Arizona State team. The previous match-up came on Nov. 18, 2008 in Tempe. The No. 15 Sun Devils defeated SDSU 59-52.
- Head coach Brian Dutcher has a 6-4 record against top-25 competition, with the most recent victory coming in the team's 2020-21 season
  opener, a 73-58 victory over No. 22 UCLA.
- San Diego State spent 15 consecutive weeks in the AP Top-25 Poll last season, the program's third longest single season consecutive week
  streak trailing the 2010-11 squad which spent 19 straight weeks and the 2013-14 team which was spent 16 consecutive weeks ranked
  in the top-25.
- San Diego State's longest consecutive streak of weeks being ranked in the AP Top-25 is 22 straight polls (Dec. 2, 2013 to Dec. 15, 2014).
- Reaching No. 4 in the 2019-20 season, the Aztecs spent five weeks there establishing program records for consecutive weeks at that
  ranking and for the most weeks, in a season, at that rank.
- The Aziecs debuted at No. 25 on Dec. 9, 2019 and then went to 20 to 15 to 13 to 7 to 7 to 4 to 4 to 4 to 4 to 4 to 5 to 5 to 6 and finished at No. 6.
- San Diego State entered the top-25 in both the AP and Coaches polls on Dec. 9, 2019 at No. 25 and No. 24, respectively. It was the first
  time since Feb. 23, 2015, the team had been ranked in the AP poll.
- In total, the Aztecs have appeared in the AP Poll for 82 weeks, and all have come since the start of the 2010-11 campaign, which is tied
  for the 19th most appearances in the poll during the last 10 seasons.
- Prior to the 2019-20 season, the last time the Aztecs had been ranked in the Coaches Poll was March 9, 2015.
- Prior to last season, the Aztecs had been ranked in the top-5 of the AP poll four times. In 2019-20 they were ranked in the top-5 10 straight weeks.
- From the start of the 2010-11 season to the week of Dec, 7, 2020, San Diego State's 82 appearances in the AP poll are the most of any
  school in California and which also ranks as the 21st most nationally. The California program with the second most appearances in that
  time frame is UCLA with 45 and Saint Mary's 39 are the third most. Other than those three, no other men's basketball team in California
  has appeared in the AP poll more than 12 times.

#### **DUTCHER KEEPS THE BALL ROLLING ON**

Brian Dutcher has been on The Mesa for 22 seasons, 18 of them as the top man on San Diego State Hall of Fame Head Coach Steve Fisher's bench. In that time he experienced 386 victories, 10 Mountain West titles and helped the Aztecs to 13 postseason tournaments, including eight NCAA appearances and a pair of Sweet 16 berths (2011, 2014).

- Since his ascension to the top job prior to the 2017-18 season, he has captured two more Mountain West crowns and guided his charges to
  the championship game in the league tournament three times.
- In his inaugural campaign, in 2017-18, he was the only first-year Division I head coach to guide his team to the NCAA Tournament.
- He is the only head coach in program history to win at least 20 games in each of his first three seasons.
- His 73 wins in his first three seasons are a program record for victories in a coach's first three campaigns.

His 2019-20 team was arguably one of the best in program history:

- They opened with a 26-game winning streak, a program record and the longest streak in Division I last year, and were the last unbeaten team in the nation for all or part of 39 days.
- Spent 15 weeks ranked reaching No. 4 in both national polls, and remained there for a program-record five weeks, before finishing at No. 6.
  - Went 17-1 in Mountain West action, a MW record for league wins, and opened with 15 straight MW victories, also a MW conference record.
- Finished with a 30-2 mark; the third most wins in program history and its two losses are the fewest for an SDSU team in its DI era (since 1970-71)
- The Aztecs were the only team to end the regular season with just one loss (28-1) and were one of three teams (Gonzaga & Dayton) to
  end the year with two losses.
- San Diego State's two losses came by a combined six points and 23 of its 30 wins came by 10 points or more.
- Following the 2019-20 season, Durcher was named the USA Today National Coach of the Year, the NABC District 17 & USBWA District IX
  Coach of the Year, the Mountain West Coach of the Year (by votes of both the media and coaches) and was one of four finalist for the 2020
  Werner Ladder Naismith Men's College Coach of the Year Award.

#### **ROAD (AND NEUTRAL) WARRIORS**

- San Diego State owns the nation's longest road winning streak (12 games, dates back to the 2018-19 season) and had the longest road/neutral streak (16) in the nation snapped in its final game of the 2019-20 campaign.
- Since the start of the 2010-11 season, San Diego State's 73-43 (.629) record in road games is the seventh best in the nation.
- Last season the Aztecs 16 road/neutral road wins were the most in the nation.
- San Diego State's 11-0 road record last season was the best in the nation and its 11 true road wins were tied for the third most in the nation behind Vermont (12-3) and Stephen F. Austin (12-2).

#### **PLAYER TIDBITS**

Senior Guard Jordan Schakel

Overall: 12.8 points, 3.3 rebounds, 1.0 steals, 42.9 FG%

- His .407 (150-of-369) career three-point shooting percentage ranks No. 29 among active players in Division I, but among those that have made at least 150 threes he ranks No. 12.
- Ranks No. 2 in the program in career FT percentage (.8559), No. 3 in 3FG percentage (.4065) & No. 7 in three-point FGs (150).
- Has 45 games with multiple threes and SDSU is 37-8 in those contests.

- .694 percent of his career hoops (150-of-216) are from the bonus distance & this year 8-of-15 (.533) buckets are treys.
- Has played 2,064 career minutes and committed just 45 turnovers (a 0.87 turnovers per 40 minutes played) and has a better than 1.5:1
  assist-to-turnover ratio.
- Has reached double figure scoring in 23 of the last 36 games after reaching that plateau just 10 times in the previous 61 games.
- Versus Pepperdine (12/6) made five two-point buckets and one three pointer. It marked just the seventh time, in 97 career games, that he
  made three-plus more two-point buckets than three-pointers.

#### Senior Forward Matt Mitchell

Overall: 12.3 points, 3.8 rebounds, 1.8 assists, 39.5 FG%

Mountain West Player of the Week (Nov. 30)

Preseason All-Mountain West

#### Julius Erving Small Forward of the Year Preseason Watch List

- His 1,134 career points rank 75th among active players in Division I and are No. 23 on the SDSU all-time scoring list.
- Competed in 100th collegiate game of his career in the 2020-21 season opener vs. No. 22/21 UCLA (11/25) where he led the team w/15
  pts (SDSU is 22-1 when he scores at least 15 pts in a game).
- In the MW is No. T-10 in steals (1.5/g), No. T-13 in free throw percentage (.737), and No. 18 in points (12.25/g).
- Nationally is No. 131 Free Throws (14), No. 136 free throw attempts (19), No. 173 steals (6).
- Ranks in the top-10 in SDSU career stats in three-point FG (No. 9 140) and three-point FG attempts (No. 9 393).
- Has scored in double figures in 19 of his last 23 games, all starts, and in those 19 games is averaging 15.8 points.
- In his career (103 games) he has reached double figure scoring 61 times & in those games SDSU has a 47-14 record.
- Enters today's game 60 rebounds, 20 assists and 1 steal from becoming the third player in program history to compile 1,000 points, 500 rebounds, 200 assists and 100 steals. (Trey Kell & Winston Shepard).

#### Senior Guard Terrell Gomez

Overall: 8.3 points, 1.8 rebounds, 2.0 assists, 42.3 FG%

- A grad transfer from CSUN with one year of eligibility: first-team All-Big West (2018-19 & 2019-20) and was the 2017-18 Big West Freshman of the Year.
- Nationally, among active career leaders, ranks No. 1 in free throw percentage at .892, No. 2 in three pointers (300), No. 4 in three-point FG attempts (691) and No. 8 in scoring with 1,670 points.
- Since the start of the 1996-97 season, was only the second player in college basketball to have made at least 300 treys, shot at least .437
  from the bonus distance, and done so in less than 100 agmes (John Jenkins, Vanderbilt).
- Is one of four player since the start of the 1996-97 season to have a FT percentage of at least .892 & to have hit 300 threes in his college
  career.
- Appeared in the 100th game of his college career vs. Pepperdine (12/6) and has started all but three games as a collegian.
- Among MW players is ranked No. T-10 in three-point FG (1.75/g) and No. T-15 in steals (2.0/g).
- Nationally ranks No. 220 in three-point FG (7) and No. 221 in three point FG attempts (19).
- One of only two active players to have made 300 three pointers (308 Jhivvan Jackson, UTSA).

#### Senior Guard Trey Pulliam

Overall: 6.3 points, 3.5 assists, 2.5 rebounds, 47.6 FG%

- Has started each of the first four games after coming off the bench in all 32 games last season.
- Has an assist-to-turnover ratio of 2.8:1 this season up from 2.1:1 last year.
- In his last 10 games has a 3.8:1 assist-to-turnover ratio.
- Is averaging just 2.0 turnover per 40 minutes played this year (five turnovers in 99 minutes of action) which is also his career average (33 turnovers in 660 minutes).
- Assists per 40 minutes played is up to 5.7 this season from 4.3 last year.
- Ranks No. 2 in the MW (No. 113 nationally) in assist-to-turnover ratio and No. 7 in the MW (No. 149 nationally) in assists per game (3.5/g).
- Ranks third on the team in minutes (98:38) and minutes per game (24.7)

#### Sophomore Forward Keshad Johnson

Overall: 6.5 points, 3.0 rebounds, 1.0 assists, 56.3 FG%

- His 14 points vs. UC Irvine (11/27) are a career-high and 11 of them came in a 1:53 span early in the second half.
- Versus UC Irvine & St. Katherine (12/6), he was 8-of-14 (.571) from the floor, 3-of-7 (.429) from beyond the arc; last year, in 18 games, he was 12-of 34 (.353) and 4-of-18 (.222) from those to areas, respectively.
- Averaged 11.5 pts, 4.5 rebs, 1.0 assists in games against UC Irvine & St. Katherine.
- Five offensive rebounds ranks third on the team and his average per game is up to 3.0 in 2020-21 compared to 1.7 a year ago.
- Among all active players nationally, has played in the 3rd most games (22-0) without a loss.
- In the last two games (vs. UC Irvine & St. Katherine) has averaged 11.5 pts, 4.5 rebs, 1.0 assists.
- Has two block in four appearances in 2020-21 compared to one in 18 games last season.

#### Senior Forward Joshua Tomaić

Overall: 6.0 points, 3.8 rebounds, 1.5 steals, 73.3 FG%

- A grad transfer from Maryland with one year of eligibility.
- In four games as an Aztec, is averaging 6.0 pts in 15.9 minutes per game and has four assists and six steals. In three years at Maryland
  he averaged 5.7 minutes and 1.3 points per game, totaled eight assists and didn't have a steal.
- Last season at Maryland, Tomaic scored 18 points in 16 games, so far this year he has 24 points in four games.
- Ranks No. T-10 in the MW in steals (1.5/g).
- Among Aztecs who have double-digit shot attempts, his .733 FG percentage leads the team.
- Has logged double-digit minutes in each of the first four games this year; the second longest streak of his career, trailing only a six-game
  run from Jan. 4-Jan. 22, 2018.

#### **HEAD COACH**

#### **BRIAN DUTCHER**

- 4th season as head coach (77-26 record)
- ◆ 22nd year at SDSU
- ◆ 1989 NCAA champion
- 3 NCAA title game appearances
- ◆ 17 NCAA tournament appearances
- ♦ 12-time Mountain West champion
- ◆ 2020 USA Today National Coach of the Year
- ◆ 2020 MW Coach of the Year (coaches & media)
- 2020 NABC District 17 Coach of the Year
- 2020 USBWA District IX Coach of the Year

#### **ASSISTANT COACH**

#### **DAVE VELASQUEZ**

- ◆ 19th season at San Diego State, 8th as AC
- Started as a student manager in 2002-03, then head manager, walk-on, scholarship athlete, director of player development and now AC

#### **ASSISTANT COACH**

#### CHRIS ACKER

- 2nd season with San Diego State
- ♦ 6th year as a Division I AC
- ♦ Was 92-9 in six years as HC at Citrus College in Los Angeles
- ♦ Won a state title w/ Citrus College in 2008
- Played professionally in both internationally and domestically

#### **ASSISTANT COACH**

#### **JAY MORRIS**

- ♦ 3rd season at San Diego State
- ♦ 9th season as a Division I AC
- ♦ Has averaged 19.6 wins per year as an AC

#### **CHASING AZTEC HISTORY**

Senior **Jordan Schakel** entered the 2020-21 season on the precipice of Aztec history.

He has the opportunity to become just the second player in program history to amass at least 200 three-point field goals and to shoot over .400 from beyond the arc for his career.

At the start of this season, Schakel had 142 threes (No. 8 on the program's career list), knocked down eight in the first four games of the year and now needs 50 more to become the fifth Aztec to make 200 for his career.

Schakel has shot .407 (150-of-369) in his three-plus seasons and four games in 2020-21, on The Mesa. But in the past two years has made 115-of-269 (.428) threes, including a career-best .436 (71-of-163) last season

If he achieves the mark, he will join Tony Ross (1987-89) as the only Aztec to reach those combined numbers. Ross ranks No. 2 in made three pointers (270) and No. 1 in three-point field goal percentage at .458.

#### AP APPEARANCES (since 2010-11)

California schools ranked by total number of appearances.

Rk.	Team	No.
1.	San Diego State	82
2.	UCLA	45
3.	Saint Mary's	39
4.	USC	12
5.	California	11

#### 2020-21 MW STANDINGS (through 12/6/20)

	Con	feren	ce	Overal	Overall				
	W	L	Pct.	W L	Pct				
San Diego St. (rv/rv)	0	0	.000	4 0	1.000				
Fresno State	0	0	.000	1 0	1.000				
Nevada	0	0	.000	3 1	.750				
Wyoming	0	0	.000	3 1	.750				
Air Force	0	0	.000	2 1	.667				
Boise State	0	0	.000	2 1	.667				
Utah State	0	0	.000	1 3	.250				
UNLV	0	0	.000	1 4	.200				
Colorado State	0	0	.000	0 0	.000				
New Mexico	0	0	.000	0 0	.000				
San Jose State	0	0	.000	0 0	.000				

#### 2020-21 MW PREDICTED ORDER OF FINISH

Place	Team	Points (1st place votes)
1.	San Diego State	211 (14)
2.	Boise State	188 (4)
3.	Utah State	177 (2)
4.	UNLV	160
5.	Colorado State	141
6.	Nevada	114
7.	New Mexico	106
8.	Fresno State	93
9.	Wyoming	59
10.	Air Force	39
11	San Jose State	32

#### 2020-21 MW PRESEASON AWARDS

#### **Preseason All-Conference Team**

#### Matt Mitchell, Sr., F, San Diego State

Derrick Alston Jr., Sr., G, Boise State Isaiah Stevens, So., G, Colorado State Bryce Hamilton, Jr., G, UNLV Neemias Queta, Jr., C, Utah State

#### Preseason Player of the Year

Derrick Alston Jr., Sr., G, Boise State

#### **Preseason Newcomer of the Year**

David Jenkins, Jr., G, UNLV

#### Preseason Freshman of the Year

Nick Blake, G, UNLV

#### SERIES HISTORY VS. MOUNTAIN WEST

#### **VS. CURRENT MEMBERSHIP**

	All-Time	MWC*	
School	W-L	W-L	Streak
Air Force	59-24	29-14	Won 3
Boise State	15-7	14-7	Won 4
Colorado State	45-41	33-14	Won 5
Fresno State	64-56	10-8	Won 2
Nevada	19-6	14-3	Won 3
New Mexico	42-48	25-22	Won 2
San Jose State	41-35	11-1	Won 5
UNLV	37-37	33-20	Lost 1
Utah State	13-6	13-3	Lost 1
Wyoming	44-41	26-17	Won 3
TOTALS	378-301	207-109	Lost 1

<sup>\* -</sup> includes Mountain West Conference tournament games

#### Junior Forward Aguek Arop

Overall: 7.3 points, 5.0 rebounds, 2.0 assists, 36.8 FG%

- Was the only player on the team to have more offensive than defensive rebounds in 2019-20. In a small sample size so far this year the
  trend continues; he has 9 offensive and 6 defensive boards.
- Leads the team & the Mountain West in offensive rebounds and ranks second on the squad in total boards (15). In the last 24 games has 35 offensive & 30 defensive rebounds.
- Leads the Mountain West in offensive rebounds (3.0/g)
- Grabbed a career-high 7 rebounds vs. UC Irvine (11/27) and led the team in the category for the first time.
- In his first 31 appearances he averaged 7.2 rebounds per 40 minutes played, in the last 25 his average is up to 9.2.
- Has started the last three games he's dressed, after coming off the bench in the first 53 of his career.
- Missed the St. Katherine game due to injury.
- Pound-for-pound the strongest player on the team who can play from the three to the five.
- 6-7 tall with a 7-1 wingspan.

#### Junior Forward Nathan Mensah

Overall: 7.0 points, 6.3 rebounds, 0.8 steals, 50.0 FG%

- Defensive stopper on the back line who can erase mistakes by perimeter defenders.
- In 51 career games, his 64 blocks rank No. 16 on the program's career list.
- Through four games committed one turnover in 77 minutes this year (0.5 turnovers per 40 minutes played) and has a 2:1 assist to turnover ratio.
- Led the nation in 2019-20 with a .617 field goal percentage among player who appeared in no more than 13 games and were on the court for at least 20 minutes per game.
- In 34 games in his freshman season (2018-19) he had four double digit rebounding games. Last season in 13 games he had three, including a career high 12 boards vs. San Jose State (12-8-19).
- In four games this year, he is shooting .500 (11-of-22) from the floor and against UCLA attempted the first three-pointer of his career (the 194th of his career 215 shots).
- Played the first 13 games in 2019-20 before an injury ended his season, but in that time he upped his rebounds and points per game from
  his freshman to sophomore season from 5.5-to-6.8 and 5.6-to-6.9, respectively. In Mountain West games the improvement was even more
  stark; rebounds went from 5.8-to-9.5 and points from 6.1-to-9.0.

#### Freshman Guard Keith Dinwiddie Jr.

Overall: 9.0 points, 0.5 rebounds, 54.5 3FG%

- Scored a season/career best 12 points vs. St. Katherine on 4-of-8 shooting from beyond the arc.
- In a total of 20:30 this season is 6-of 11 (.545) from distance and all his scoring is from three-point range.

#### **AMONG THE MOUNTAIN WEST'S BEST**

San Diego State is pacing at an elite level in the Mountain West in games played through Dec.6.

- Among teams in the league that have faced Division I competition, the Aztecs lead the conference in scoring defense (54.25 ppg), scoring
  margin (+20.25), and steals (9.75).
- SDSU ranks second in assists (14.0/g), turnover margin (+7.25/g), free throw percentage (.724), assist-to-turnover ratio (1.27:1), defensive rebound percentage (.780), and offensive rebound percentage (.290).
- The Aztecs are third in the Mountain West in scoring offense (74.5 ppg), field goal percentage (.442), rebounding defense (31.75) and three-point FGs (8.75/a).

#### **AZTEC PRESEASON ACCOLADES**

- San Diego State has been picked to increase its conference-record number of Mountain West titles to 13 this year by nearly every media
  outlet. The Aztecs were picked to win the league by the media who regularly cover the Mountain West, Lindy's Sports, Blue Ribbon Yearbook, ESPN, Joe Lunardi, Myron Medcalf, John Gasaway and Jeff Borzello and Jon Rothstein.
- Senior forward Matt Mitchell has been the player most honored when the preseason predictors talk about San Diego State, he has been
  named first-team preseason All-Mountain West by the media who regularly cover the league, Lindy's, Blue Ribbon and John Rothstein.
   CBS Sports included him in the top-101 players (No. 61) and Lindy's ranked him at No. 124 in it's top-150. In addition, Mitchell has been
  included on the preseason watch list for the Julius Erving Small Forward of the Year Award.
- Senior guard Terrell Gomez was selected the Newcomer of the Year by Blue Ribbon and Lindy's predicted he would be a second-team
  All-MW selection, No. 131 among its top-150 as well as, among newcomers in the league, the most impactful newcomer, the best shooter,
  No. 1 signing coup and having the best shot at earning all-conference honors.
- Jordan Schakel, a senior guard, was selected a third-team All-MW performer and the best shooter in the Mountain West Conference by Lindy's.
- Freshman guard Lamont Butler was named the best playmaker/passer coming into the league by Lindy's.
- Assistant Coach Dave Velasquez was named one of the top-25 assistant coaches ready to lead their own program by The Athletic.
- Though not ranked in either the preseason AP or Coaches polls, San Diego State is receiving votes in both and is the only Mountain West program who is currently doing so.
- With the exception of Gonzaga, every team in both the AP and Coaches preseason polls are members of Power-5 conferences. So, The
  Athletic published its rankings of non-Power-5 programs and San Diego State was ranked No. 4 on that list.

#### **AZTECS PREDICTED TO WIN 13TH MOUNTAIN WEST TITLE**

- San Diego State has won a Mountain West-record 12 titles in men's basketball (seven regular season & five tournament), four more that
  its closest competitor, and nearly every preseason prediction has the Aztecs picking up its 13th crown in 2020-21.
- SDSU has been predicted to finish either first or second in the Mountain West media's preseason poll in each of the last seven years. It is
  also the 12th time in the last 16 years the Mountain West has been in existence that San Diego State has been picked first or second in the
  preseason poll. The Aztecs have garnered at least one first-place vote in the preseason poll in six of the last seven years.
- In addition to the MW media, Lindy's, Blue Ribbon, ESPN, ESPN's Joe Lunardi, Myron Medcalf, Jeff Borzello and John Gasaway as well as College Hoops Today's Jon Rothstein have predicted the Aztecs will win the MW.
- Complete Mountain West media preseason predicted order of finish in located in the column on the left side of this page.

#### **SERIES HISTORY VS. ARIZONA STATE**

- San Diego State trails in the all-time series with Arizona State, 18-10, and will be looking for its third win in 15 tries in Tempe.
- The last match-up, on Nov. 14, 2017, resulted in a 90-68 win for the Sun Devils on their home floor.
- Prior to the 2017 game, the previous four meetings between the teams had been decided by 11 points or less and two of those four were
  by three-point-or-less margins.
- SDSU is looking for its first win in the series since a 64-62 decision at then-Cox Arena on Dec. 16, 2000. The Aztecs are 0-4 since the victory.
- Below is a look at how this season's Aztecs have fared against the Sun Devils in their careers.
- All-time series meetings against Arizona State can be found in the column on page four.

SDSU	G-GS	FG-A	3FG-A	FT-A	REB	AVG.	Α	TO	BS	ST	PTS	AVG	HI
Matt Mitchell	1-0	0-4	0-2	3-4	2	2.0	1	2	0	0	3	3.0	3
Jordan Schakel	1-0	1-2	0-1	0-0	3	3.0	0	0	0	0	2	2.0	2

#### SDSU VS. THE PAC-12

- San Diego State is 5-5 in its last 10 vs. current members of the Pac-12 Conference and 16-12 since the start of the 2009-10 season.
- The Aztecs have defeated its last two Pac-12 opponents Utah (12-21-19) & UCLA (11-25-20) by an average of 21.5 points per game.
- San Diego State is facing its second Pac-12 teams this season, having defeated then No. 22 UCLA, 73-58, on Nov. 25.
- The Aztecs are 13-11 against members of the Pac-12 since Dec. 8, 2010. Ten of those 24 encounters have come against a nationally-ranked Pac-12 opponent.
- Overall San Diego State is 61-148 (H: 42-51, A: 13-86, N: 6-11) vs. current Pac-12 teams.

#### LAST TIME VS. ARIZONA STATE

ARIZONA STATE 90, SAN DIEGO STATE 68

Nov. 14, 2017 | Wells Fargo Arena | Tempe, Ariz. | Attn: 6,640

TEMPE, Ariz. (AP) - San Diego State let a six-point halftime lead slip away and could not hold Arizona State at bay as the Sun Devils pulled away for the 90-68 win in Tempe on Tuesday. The Aztecs were led by senior Trey Kell's 16 points and 10 rebounds.

Tra Holder scored 24 points for ASU, Romello White had 16 points and 15 rebounds in his debut, and Arizona State used a huge second-half run to help it defeat San Diego State.

Arizona State (2-0) built an early 10-point lead, watched it turn into a halftime deficit, then raced away from the Aztecs with a 22-2 run in the second half.

The Sun Devils hit 20 of 30 shots in the second half while being guided by Holder, who had eight rebounds and six assists. De'Quon Lake added 15 points before fouling out.

White fumbled a few balls away early, but gave Arizona State a big spark off the bench after missing the opener and two exhibition games. He had five quick rebounds and swatted a shot into the stands to help the Sun Devils build their 10-point lead. White kept it going in the second half to open his career with a double-double.

Trey Kell had 16 points and 10 rebounds, and Malik Pope added 14 points for San Diego State (1-1). Max Montana scored 15 points, but left with a left knee injury midway through the second half and did not return.

The Aztecs were able to match Arizona State's intensity in the first half, but couldn't in the second as the game quickly got out of hand. Arizona State built a 24-14 lead midway through the first half behind its defense, blocking five shots in a span of about three minutes.

The Aztecs figured the Sun Devils' D out after that, hitting nine straight shots to take a 38-32 lead. San Diego State tightened up its defense, too, holding Arizona State scoreless over the final 3:42 for a 40-32 halftime lead.

The Sun Devils regained their mojo coming out of halftime, making 10 of their first 11 shots to go up 62-50 and kick off the rout.

#### **LAST TIME OUT**

#### SAN DIEGO STATE 65, PEPPERDINE 60

Dec. 6, 2020 | Steve Fisher Court at Viejas Arena | San Diego, Calif. | Attn: 0

SAN DIEGO — The San Diego State men's basketball team used a 24-4 run midway through the second half to erase a 16-point deficit and defeat the Pepperdine Waves, 65-60 on Sunday afternoon at Steve Fisher Court at Vieias Arena.

Jordan Schakel led the offense for the Aztecs (4-0) with 17 points, Matt Mitchell finished with 13 and Joshua Tomaic totaled 10 points.

Down 47-31 with 16:16 left in the game, Tomaic, Schakel and Mitchell combined to score 21 of the team's 24 points in a 12:37 span to erase the Waves (2-2) lead and forge a four-point advantage, which they would not relinquish en route to the five-point win.

San Diego State returns to action on Thursday, Dec. 10 at Arizona State. The Aztecs and Sun Devils are scheduled to tip off at 7 p.m. PT.

#### **BIG NOTES**

- The Aztecs overcame a 16-point second half deficit for just the fourth time in the last 25 seasons. The last time San Diego State did that
  was against CSUN on Jan. 1, 2019.
- The 16-point deficit matches the sixth largest comeback in the last 25 seasons. The last time the Aztecs overcame a 16-point deficit to win
  was against lowa, 83-73, in Las Vegas last season (Nov. 30, 2019).
- San Diego State had its first non 0-0 tie and its first lead at the 6:17 mark of the second half.
- San Diego State outscored Pepperdine 34-13 to overcome a 16-point deficit and close out the game.

#### **BIG PICTURE**

- San Diego State improves to 4-0. The Aztecs have won their first four games of the season for the second straight season but for just the
  third time in the last 10 seasons (2014-15, 2019-20 and 2020-21).
- The Aztecs extend the following win streaks: 16-game win streak in non-conference regular season win streak, 11-game win streak in non-conference home games, 10-game win streak against teams from the state of California, a seven-game win streak in games played in December and a five-game win streak in games played on a Sunday.
- San Diego State is 18-1 in its last 19 games played at Viejas Arena and has won five straight.
- The Aztecs have won their last four games against the WCC and is 20-3 against the league since Nov. 19, 2009.
- San Diego State is 34-2 since the beginning of the 2019-20 campaign (tied with Gonzaga for the best record in the nation).
- San Diego State improves to 18-36 lifetime against Pepperdine, a team it had not played prior to today since Dec. 22, 1994.

#### SDSU CAREER RECORD BOOK

POIN	ITS			
Rk	Name	Years	GP	3FG
1.	Brandon Heath	04-05-06-07	125	2,189
23.	Matt Mitchell	18-19-20-21	103	1,134

THREE-POINT FIELD GOALS (in existence since 1986-87 season)				
Rk	Name	Years	GP	3FG
1.	Brandon Heath	04-05-06-07	125	281
6.	Jeremy Hemsley	16-17-18-19	134	153
7	Jordan Schakel	18-19-20-21	97	150

6.	Jeremy Hemsley	16-1/-18-19	134	153		
7.	Jordan Schakel	18-19-20-21	97	150		
	Trey Kell	15-16-17-18	134	150		
9.	Matt Mitchell	18-19-20-21	103	140		
THREE-POINT FG ATTEMPTS (in existence since 1986-87 season)						
Rk	Name	Years	GP	3FGA		
1.	Brandon Heath	04-05-06-07	125	798		

THRE	THREE-POINT FG ATTEMPTS (in existence since 1986-87 season)				
Rk	Name	Years	GP	3FGA	
1.	Brandon Heath	04-05-06-07	125	798	
8.	John Sharper	03-04-05-06	119	412	
9.	Matt Mitchell	18-19-20-21	103	393	
10.	Jason Richey	97-98	52	381	
11.	Jordan Schakel	18-19-20-21	97	369	

THRE	THREE-POINT FIELD GOAL PERCENTAGE (min. 40 career three-point FG)				
Rk	Name	Years :	3FG/3FGA	3FG%	
1.	Tony Ross	87-88-89	270/589	45.84	
2.	Al Faux	01-02	106/256	41.41	
3.	Jordan Schakel	18-19-20-21	150/369	40.65	
18.	Jason Richey	97-98	136/381	35.70	
19.	Matt Mitchell	18-19-20-21	140/393	35.62	

FREE	<u>THROWS</u>			
Rk	Name	Years	GP	3FGA
1.	Michael Cage	81-82-83-84	112	488
19.	Jeremy Hemsley	16-17-18-19	134	273
20	Matt Mitchell	18_19_20_21	103	252

FREE THROW PERCENTAGE (min. 40 career free throws)				
Rk	Name	Years	FT/FTA	FT%
_1.	Malachi Flynn	20	120/140	85.71
2.	Jordan Schakel	18-19-20-21	101/118	85.59
3.	Kim Goetz	78-79	135/158	85.44
12.	Chad Nelson	94-95-96-97	415/519	79.96
13	Matt Mitchell	18-19-20-21	252/316	79 74

BLO	CKS (since 1978-79 season)			
Rk.	Player	Years	GP	Blks
1.	Skylar Spencer	13-14-15-16	144	303
15.	Dakarai Allen	14-15-16-17	133	66
16.	Nathan Mensah	19-20-21	51	64

Rk	Name	Years	GP	GS
1.	Billy White	08-09-10-11	134	124
16.	Xavier Thames	12-13-14	97	91
	Marcelo Correa	97-98-99-00-01	112	91
10	Maria Merakali	10 10 00 01	100	0.0

<b>ORIES</b> (since 1975-76 sed	ason)		
Name	Years	GP	Wins
Skylar Spencer	13-14-15-16	144	109
James Rahon	11-12-13	100	78
Matt Mitchell	18-19-20-20	103	77
	Name Skylar Spencer James Rahon	Skylar Spencer 13-14-15-16 James Rahon 11-12-13	Name         Years         GP           Skylar Spencer         13-14-15-16         144

#### SDSU AS A NATIONALLY RANKED TEAM Wks. Pts. CO Rcrd. 2010-11 season - 19 weeks | Highest Final Rank: 6 Rank: 4 Oct. 28, 2010 PS 25 158 0-0 Nov. 15, 2010 25 162 1-0 2 Nov. 22, 2010 18 22 3 567 4-0 17 594 19 Nov. 29, 2010 6-0 4 Dec. 6, 2010 14 759 15 8-0 5 Dec. 13, 2010 11 914 10 10-0 Dec. 20, 2010 1,134 7 12-0 Dec. 27, 2010 1,157 14-0 8 1,198 Jan. 3, 2011 6 6 15-0 9 Jan. 10, 2011 6 1,249 6 17-0 10 Jan. 17, 2011 6 1,294 6 19-0 11 Jan. 24, 2011 4 1 386 4 20-0 12 1,218 Jan. 31, 2011 21-1 13 Feb. 7, 2011 23-1 6 1.259 6 14 Feb. 14, 2011 6 1,256 6 25-1 15 27-1 Feb. 21, 2011 1,327 16 6 17 Feb. 28, 2011 1,151 27-2 29-2 Mar. 7, 2011 18 Mar. 14, 2011 32-2 19 1,322 2011-12 season - 12 weeks | High Rank: inal Rank Dec. 26, 2011 25 119 11-2 Jan. 2, 2012 24 196 25 12-2 2 Jan. 9, 2012 22 313 22 13-2 3 Jan. 16, 2012 16 621 16 12 17 14 15 15-2 4 Jan. 23, 2012 13 17 837 17-2 5 6 7 Jan. 30, 2012 566 18-3 Feb 6 2012 13 728 20-3 8 Feb. 13, 2012 13 688 20-4 Feb. 20, 2012 24 176 25 20-6 Feb. 27, 2012 21 304 23 22-6 10 18 441 21 24-6 11 Mar. 5, 2012 Mar. 12, 2012 22 223 23 26-7 F 12 2012-13 season - 12 Rank: 15 Oct. 26, 2012 PS 13 20 0-0 20 463 25 25 Nov. 12, 2012 128 23 25 0-1 14 2-1 Nov. 19, 2012 98 15 21 15 Nov. 26, 2012 23 17 182 4-1 16 410 Dec 3 2012 17 5-1 15 7-1 18 491 18 Dec. 10, 2012 Dec. 17, 2012 18 493 15 8-1 19 17 557 16 20 Dec. 24, 2012 11-1 19 437 17 21 Dec. 31, 2012 11-2 Jan. 7, 2013 591 15 22 16 12-2 Jan. 14, 2013 15 704 14 14-2 23 Jan. 28, 2013 22 302 20 16-4 2013-14 season - 16 Rank: 5 ıal Rank: Dec. 2, 2013 24 150 5-1 1 25 24 24 Dec. 9, 2013 159 7-1 2 23 176 7-1 Dec. 16, 2013 20 20 19 9-1 4 5 Dec 23 2013 378 Dec. 30, 2013 21 371 10-1 15 Jan. 6, 2014 13 823 12-1 6 7 11 Jan. 13, 2014 10 1,020 14-1 7 7 8 Jan, 20, 2014 1,211 16-1 5 Jan. 27, 2014 5 5 1,337 18-1 Feb. 3, 2014 1,370 19-1 10 5 7 Feb. 10, 2014 5 1,373 21-1 11 Feb. 17, 2014 6 1.232 22-2 12 886 995 13 Feb. 24, 2014 13 23-3 13 10 7 Mar. 3. 2014 10 25-3 14 Mar 10 2014 8 1.143 27 - 315 11 13 29-4 F Mar. 17, 2014 890 16 weeks | Highe 2014-15 season - 7 Rank: 13 Oct. 31, 2014 560 17 PS 17 16 0-0 Nov. 17, 2014 16 564 16 1-0 18 Nov. 24, 2014 15 736 15 3-0 19 Dec. 1, 2014 13 784 14 5-1 20 Dec. 8, 2014 18 390 16 17 6-2 21 Dec. 15, 2014 19 424 7-2 22 Feb. 23, 2015 24 117 22 22-6 1 2019-20 season - 1 ks | Hig Rank. al Rank Dec 9 2019 25 197 24 10-0 20 Dec. 16, 2019 20 10-0 2 431 3 763 14 12 7 Dec. 23, 2019 12-0 15 Dec. 30, 2019 13 780 13-0 5 Jan. 6, 2020 1,130 15-0 6 6 Jan. 13, 2020 1.266 17-0 Jan. 20, 2020 1,422 19-0 Jan. 27<sup>°</sup>, 2020 1,408 21-0 8 Feb. 3, 2020 1,447 4 23-0 4 Feb. 10, 2020 1,422 24-0 10 Feb. 17, 2020 1.404 4 26-0 11 Feb. 24, 2020 5 1.287 5 26-1 12 5 March 2. 2020 5 1,375 28-1 13 1,261 1,279 14 15 March 9, 2020 6 6 30-2 30-2 March 18, 2020 6 Rank: 24 2020-21 season - 1 Dec. 7, 2020 123 4-0

 $^st$  - indicates date of poll.  $^\wedge$  - Indicates date of game.

- San Diego State is 127-4 the last 131 times it has held an opponent to 60 points or less at home.
- San Diego State has won 22 straight games when attempting more free throws than its opponent.

#### STREAKS ON THE LINE FOR THE AZTECS ON THURSDAY

When the Aztecs play at Arizona State on Thursday here are the streaks that are on the line for SDSU:

- 16-game win streak in non-conference regular-season match-ups
- 12-game road win streak (longest active streak in the nation), includes an 11-0 record in road games in 2019-20. Last road loss: March 9, 2019 at Nevada.
- Seven-game win streak in games played in December
- Two-game win streak against Pac-12 opponents

#### MITCHELL NAMED MOUNTAIN WEST PLAYER OF THE WEEK

Senior forward Matt Mitchell was named the Mountain West Conference's Player of the Week for the week ending on Nov. 29. In sweeping both games last week, 73-58 over No. 22 UCLA and 77-58 versus UC Irvine, Mitchell averaged 13.0 points, 3.0 rebounds, 2.0 assists and 2.0 steals to help improve the Aztecs record to 2-0 this year and 32-2 in its last 34 games.

Against UCLA, he was one of the team leaders with 15 points. He knocked down three triples, and added two rebounds, two assists and two steals. It was the 44th time in his career he made multiple three pointers in a game, and the 15th time since the start of last season (33 games at the time). The game was the 100th of Mitchell's Aztec career, and he became the 33rd player in program history to reach the milestone.

Versus UC Irvine, the Riverside, Calif., native, finished with 11 points, four rebounds, two assists and two steals. He scored six points in the first half, with four coming in the final two minutes of the period as the Aztecs pried open a nine-point advantage at halftime en route to a 77-58 victory.

For the week, Mitchell shot .391 from the floor (9-of-23), .364 from distance (4-of-11) and knocked down 4-of-5 from the line. After two games, he leads the Aztecs in scoring, steals (4), is second in assists (4) and fourth in rebounds (6).

This is the first Mountain West weekly award of the season, the first for an Aztec this season, and the first of Mitchell's career.

#### FLYNN TAKEN BY RAPTORS AT NO. 29 IN NBA DRAFT

- Former San Diego State guard Malachi Flynn, was selected by the Toronto Raptors in the first round (29th selection) of the 2020 NBA Draft.
- Flynn is the second Aztec selected in the first round (Kawhi Leonard, San Antonio Spurs, 2011) since Head Coach Brian Dutcher came
  to San Diego State prior to the 1999-2000 season, and he is the third Aztecs overall to be selected in the first round (Michael Cage, Los
  Angeles Clippers, 1984).
- During his single season on The Mesa, Flynn led SDSU in points (564), points per game (17.6), field goals (184), field goal attempts (417),
  three-point field goals (76), three-point field goal attempts (204), free throws (120), free throw attempts (140), assists per
  game (5.1) and steals (56), steals per game (1.8), assist-to-turnover ratio (2.86:1), minutes (1,072) and minutes per game (33.5). In
  addition, he was third on the team in rebounds (143) and rebounds per game (4.5).
- Following the 2019-20 campaign, Flynn became the most decorated Aziec in a single season. He was named a consensus second-team
  All-American after being recognized by The Associated Press, National Association of Basketball Coaches (NABC), United States Basketball
  Writers of America (USBWA) and The Sporting News. With that honor, he joined SDSU Hall of Famers Michael Cage and Kawhi Leonard
  as the third consensus All-American in program history. In addition, he garnered second-team All-American honors from CBS Sports,
  NBC Sports and The Athletic and first-team distinction from Sports Illustrated and STADIUM. He was the Most Valuable Player of both the
  Continental Tires Las Vegas Invitational and Basketball Hall of Fame Classic, an NABC first-team All-District 17 and USBWA All-District IX
  performer.
- Flynn was second Aztec to be named to the John R. Wooden Award All-American Team as well as a finalist for the Bob Cousy Point Guard of the Year, Naismith National Player of the Year, and Lute Olson National Player of the Year Awards. He was first-team All-Mountain West in both the coaches and media polls. He earned the Mountain West Defensive Player of the Year, inclusion on the Mountain West All-Defensive Team in the coaches poll, and inclusion on the Mountain West All-Tournament Team. In the media poll he was Mountain West Newcomer of the Year in addition to twice garnering Mountain West Player of the Week honors and he capped his junior year being named the Mountain West Male Athlete of the Year.

#### CALIFORNIA DREAMIN' FOR SDSU...CALIFORNIA NIGHTMARE FOR IN-STATE OPPONENTS

- San Diego State has opened the 2020-21 season hosting three Division I in-state foes in UCLA, UC Irvine, and Pepperdine, has defeated
  each, and is scheduled to play a total of six regular-season games against California Division I schools.
- Since the start of the Coach Dutcher era (1999-2000), the Aztecs are 111-33 (.771) against 24 of the other 25 current Division I schools
  in California (SDSU has not played Cal Baptist), and have a winning record against all but three of those 24 opponents.
- In the last 82 home games against the those same 24 opponents, and also starting in 1999-2000, San Diego State is 72-11 (.866).
- In program history against the 24 schools, the Aztecs are 445-323 (.579) overall, and SDSU has a winning record against 19 of those 24 programs.

#### **HOME COURT ADVANTAGE**

San Diego State has advanced to the NCAA tournament seven of the last 10 seasons in which a national championship has been crowned, and has an NIT national semifinalist appearance as well during that span. One reason for the success is that Viejas Arena is a very tough place for opponents. Since the start of the 2009-10 campaign, and entering this season, San Diego State has the ninth-highest winning percentage in the country, amassing a 157-21 home record, winning 88.2 percent of its home games during that span.

With the 2020-21 season underway here are a few of the categories to keep an eye on.

- In its last 186 home games, San Diego State has compiled a 164-22 mark, including a 80-9 record against non-conference competition at Viejas Arena.
- Since the start of the 2012-13 campaign, the Aztecs are 117-17 at home, including a 55-8 record in non-conference home contests during that stretch (44-6 against non-top 25 non-conference foes).
- The Aztecs are 51-9 in their last 60 non-conference home games.

#### **MORE HOME COOKING**

- San Diego State is 25-2 in its last 27 home games dating back to Jan. 1, 2019.
- San Diego State ended the 2019-20 season 14-1 at home, with an average scoring margin of +16.0. Of the 15 home games, 12 were
  decided by at least nine points. In SDSU's first four home games this season, its margin of victory has been 20.3 points.
- Last season's 13-game home court win streak, snapped on Feb. 22, 2020, was tied for the eighth-longest in school history and longest since
  the school-record 29-game win streak from Nov. 20, 2013 and ended Feb. 28, 2015.
- The Aztecs are 22-2 in its 24 Mountain West Conference home games since Jan. 24, 2018.
- San Diego State has never had an undefeated home season as a Division I program. The last time the Aztecs made it through the home
  portion of the schedule unscathed was 1966-67. That season, San Diego State went 16-0 at home en route to a 24-5 record. In the Division
  I era, SDSU has ended the home portion of its schedule with a single loss on seven occasions (1977-78, 2009-10, 2010-11, 2012-13,
  2013-14, 2014-15 and 2019-20).

#### **MORE ABOUT THE 2019-20 CHAMPIONS**

- San Diego State won the 2019-20 Mountain West Conference regular-season title by a record five games (the previous record was three
  games). The Aztecs five-game margin was the largest by any team in any conference last season.
- San Diego State clinched the outright regular-season title on Feb. 11, 2020. The Aztecs were the first team in the nation to clinch its
  regular-season title last season and became the first team in the nation to clinch its outright regular-season title with four games remaining
  since Steph Curry's Davidson team in 2007-08.
- San Diego State became the fourth team this century to clinch a regular season outright championship with four games to play.

<u>Team</u>	Year	Conference	Gms. Remaining when Clinched	Final Record	NCAA Result
San Diego State	2019-20	Mountain West	4	30-2	N/A
Davidson	2007-08	Southern	4	29-7	Elite Eight
Stanford	2003-04	Pac-10	4	30-2	Second Round
Cincinnati	1999-00	Conference USA	4	29-4	Second Round

San Diego State finished league play with the best Mountain West Conference record in league history.

Rk. Team	Season	MW Record	Pct.	Top Scorers
1. San Diego State	2019-20	17-1	.944	Malachi Flynn (17.6), Matt Mitchell (12.2),
				Yanni Wetzell (11.5)
2. Utah	2004-05	13-1	.929	Andrew Bogut (20.4), Marc Jackson (10.7)
3. San Diego State	2015-16	16-2	.889	Trey Kell (12.6), Jeremy Hemsley (12.0),
-				W. Shepard (11.3)
San Diego State	2013-14	16-2	.889	Xavier Thames (17.6), Winston Shepard (11.6)

San Diego State's 15-0 conference record was the best start for a Mountain West team in the history of the league.

#### MATT MITCHELL...DID YOU KNOW?

With 22 points against New Mexico on Feb. 11, 2020, senior Matt Mitchell became the 34th player in Aztec men's basketball to reach the 1,000-point career plateau.

#### **BUT....DID YOU KNOW?**

Mitchell enters the 2020-21 season on the precipice of even more rarefied Aztecs territory. He is on the verge of becoming just the third player in the 99-year history of the program to amass 1,000 points, 500 rebounds, 200 assists and 100 steals in his Aztec career.

Having already surpassed 1,000 points last season, Mitchell needs 65 rebounds, 20 assists and 2 steals to reach each of the target numbers.

When he does, he will join Trey Kell (2015-18) and Winston Shepard (2013-16) as the only Aztecs to ever post those numbers wearing an SDSU uniform.

#### **ELITE LEADERS**

In his first three-plus seasons, head coach Brian Dutcher has led the Aztecs to 77 wins, the most by any SDSU coach in the now 100th season of basketball on The Mesa.

Since the start of the 2017-18 season only three coaches, who were hired that year, have amassed at least 77 victories:

- 1. Chris Jan, New Mexico State (85)
- 2. Brian Dutcher, San Diego State (77)
  Bob Richey, Furman (77)

#### 2020-21 PLAYER HONORS

#### Matt Mitchell

**Preseason All-Mountain West** 

Mountain West Player of the Week (Nov. 30)

Julius Erving Award Preseason Watch List First-Team All-Mountian West

- Blue Ribbon College Yearbook
- Lindy's Sports

Ranked the No. 124 in the Top-150

- Lindy's Sports

#### **Terrell Gomez**

Mountian West Newcomer of the Year

- Blue Ribbon College Yearbook

Second Team All-Mountain West

Most Impactful MW Newcomer

Best Shooting Newcomer

No. 1 Signing Coup in the MW

Most Likely Newcomer to Become an All-MW Performer

Ranked the No. 131 in the Top-150

All-Under-6-Foot Team

- Lindy's Sports

#### Jordan Schakel

Third Team All-Mountain West Best Shooter in the MW

- Lindy's Sports

Purple - denotes Mountain West honors

Black - denoted preseason honors

Red - denotes in-season honors

#### 2020-21 SAN DIEGO STATE ALPHABETICAL ROSTER

Most	Recent	Division	I Season
MUDSI	Vereiii	DIAISIOII	ı Jeusuli

No.	Name	Pos.	Ht.	Wt.	Yr.	Exp.	PPG	RPG	APG	Hometown (High School/Previous School)
14	Cade Alger	F	6-9	190	RFr.	ŤR				Ripon, Calif. (Ripon Christian High/Seattle U)
33	Aguek Arop	F	6-6	220	Jr.	2L	3.0	2.2	0.3	Omaha, Neb. (Omaha South High)
21	Jared Barnett	G	6-1	145	So.	1L	0.3	0.0	0.2	Los Angeles, Calif. (Westchestern High)
42	Triston Broughton	G	6-4	190	Fr.	HS				Ladera Ranch, Calif. (Tesoro High)
24	Tyler Broughton	G	6-4	190	Fr.	HS				Ladera Ranch, Calif. (Tesoro High)
5	Lamont Butler	G	6-2	200	Fr.	HS				Moreno Valley, Calif. (Riverside Poly High)
10	Keith Dinwiddie Jı	r. <b>G</b>	6-0	185	Fr.	HS				Los Angeles, Calif. (Fairfax Senior High)
12	Che Evans	F	6-5	210	Fr.	HS				Philadelphia, Pa. (Neumann-Goretti High
3	Terrell Gomez^	G	5-8	165	Sr.	TR	19.8	2.3	2.3	Los Angeles, Calif. (Inglewood High/CSUN)
0	Keshad Johnson	F	6-7	210	So.	1L	1.9	1.7	0.2	Oakland, Calif. (San Leandro High)
31	Nathan Mensah	F	6-10	230	Jr.	2L	6.4	6.4	0.3	Labadi, Accra, Ghana (Findlay Prep (Nev.))
11	Matt Mitchell	F	6-6	235	Sr.	3L	12.2	4.8	1.7	Riverside, Calif. (Roosevelt High)
32	Derek Morhar	G	6-5	165	Fr.	HS				Calabasas, Calif. (Calabasas High)
4	Trey Pulliam	G	6-3	180	Sr.	1L	3.3	1.9	1.9	Bryan, Texas (Consolidated High/Navarro College)
20	Jordan Schakel	G	6-6	200	Sr.	3L	10.0	3.4	0.6	Torrance, Calif. (Bishop Montgomery High)
2	Adam Seiko	G	6-3	210	Jr.	2L	2.9	1.0	0.6	Boston, Mass. (Sierra Canyon High (Calif.))
23	Joshua Tomiać	F	6-9	230	Sr.	TR	1.1	0.5	0.0	Lanzarote, Spain (Canarias Academy/University of Maryland)

<sup>^ -</sup> Stats from the final full season of competition at previous Division I institution

#### 2020-21 SAN DIEGO STATE NUMERICAL ROSTER

	Most	Recent	Division	I Season
--	------	--------	----------	----------

No.	Name	Pos.	Ht.	Wt.	Yr.	Exp.	PPG	RPG	APG	Hometown (High School/Previous School)
0	Keshad Johnson	F	6-7	210	So.	İL	1.9	1.7	0.2	Oakland, Calif. (San Leandro HS)
2	Adam Seiko	G	6-3	210	Jr.	2L	2.9	1.0	0.6	Boston, Mass. (Sierra Canyon High (Calif.))
3	Terrell Gomez^	G	5-8	165	Sr.	TR	19.8	2.3	2.3	Los Angeles, Calif. (Inglewood High/CSUN)
4	Trey Pulliam	G	6-3	180	Sr.	1L	3.3	1.9	1.9	Byron, Texas (Consolidated High/Navarro College)
5	Lamont Butler	G	6-2	200	Fr.	HS				Moreno Valley, Calif. (Riverside Poly High)
10	Keith Dinwiddie Jr	: G	6-0	185	Fr.	HS				Los Angeles, Calif. (Fairfax Senior High)
11	Matt Mitchell	F	6-6	235	Sr.	3L	12.2	4.8	1.7	Riverside, Calif. (Roosevelt High)
12	Che Evans	F	6-5	210	Fr.	HS				Philadelphia, Pa. (Neumann-Goretti High)
14	Cade Alger	F	6-9	190	RFr.	TR				Ripon, Calif. (Ripon Christian High/Seattle U)
20	Jordan Schakel	G	6-6	200	Sr.	3L	10.0	3.4	0.6	Torrance, Calif. (Bishop Montgomery High)
21	Jared Barnett	G	6-1	145	So.	1L	0.3	0.0	0.2	Los Angeles, Calif. (Westchestern High)
23	Joshua Tomiać	F	6-9	230	Sr.	TR	1.1	0.5	0.0	Lanzarote, Canary Islands, Spain (Canarias Academy/Maryland)
24	Tyler Broughton	G	6-4	190	Fr.	HS				Ladera Ranch, Calif. (Tesoro High)
31	Nathan Mensah	F	6-10	230	Jr.	2L	6.4	6.4	0.3	Labadi, Accra, Ghana (Findlay Prep (Nev.))
32	Derek Morhar	G	6-5	165	Fr.	HS				Calabasas, Calif. (Calabasas High)
33	Aguek Arop	F	6-6	220	Jr.	2L	3.0	2.2	0.3	Omaha, Neb. (Omaha South High)
42	Triston Broughton	G	6-4	190	Fr.	HS				Ladera Ranch, Calif. (Tesoro High)

<sup>^ -</sup> Stats from the final full season of competition at previous Division I institution

**Head Coach: Assistant Coaches:** 

**Assistant to the Head Coach: Assistant A.D. - Director of Operations: Director of Player Development:** 

Brian Dutcher (Minnesota, 1982), Fourth Season (22nd Season Overall at SDSU)

David Velasquez (San Diego State, 2007), Eighth Season (19th Season Overall at SDSU)

Chris Acker (Chaminade, 2004), Second Season (Second Season Overall at SDSU)

Jay Morris (Cal State Dominguez Hills, 2010), Third Season (Third Season Overall at SDSU)

Mark Fisher (Michigan, 2001), Eighth Season (19th Season Overall at SDSU)

Matt Soria (San Diego State, 2002), 14th Season (21st Season Overall at SDSU)

JD Pollock (Kennesaw State, 2009), Fourth Season (Fourth Season Overall at SDSU)

#### **PRONOUNCIATIONS**

Keith **Dinwiddie** Keshad Johnson Trey Pulliam Joshua **Tomaić** Cade Alger AL-jer (like Alger Hiss) DIN-wid-ee KEY-shawd tray pull-EE-um toe-MY-itch Nathan Mensah Jordan Schakel Aguek Arop Che Evans uh-GWUK uh-ROPE shay MEN-suh SHACK-ull

Terrell Gomez Triston & Tyler Broughton Derek Morhar Adam Seiko SAY-ko BROUGHT-in TUH-rel MORE-har

# SDSU BROADCAST ROSTER

San Diego State at Arizona State | Desert Financial Arena | Tempe, Ariz. | Dec. 10, 2020



# 0 <u>Keshad Johnson</u>

Forward 6-7, 210, Sophomore - 1L Oakland, Calif. San Leandro High

PPG: **6.5** RPG: **3.0** APG: **1.0** FG%: **56.3** 3FG: **42.9** FT%: **50.0** 



# 2 Adam Seiko

Guard 6-3, 210, Junior - 2L Boston, Mass. Sierra Canyon High (Calif.)

PPG: **2.3** RPG: **3.3** APG: **1.5** FG%: **10.0** 3FG%: **14.3** FT%: **75.0** 



# 3 Terrell Gomez

Guard 5-8, 165, Senior - TR Los Angeles, Calif. Inglewood High/CSUN

PPG: **8.3** RPG: **1.8** APG: **2.0** FG%: **42.3** 3FG%: **36.8** FT%: **100** 



# 4 <u>Trey Pulliam</u>

Guard
6-3, 180, Senior - 1L
Bryan, Texas
Consolidated High/Navarro College
PPG: 6.3 RPG: 2.5 APG: 3.5
FG%: 47.6 3FG%: 33.3 FT%: 50.0



# 5 Lamont Butler

Guard 6-2, 200, Freshman - HS Moreno Valley, Calif. Riverside Poly High

PPG: **2.8** RPG: **0.8** APG: **0.5** FG%: **50.0** 3FG%: **50.0** FT%: **100** 



# 10 Keith Dinwiddie Jr.

Guard 6-0, 185, Freshman - HS Los Angeles, Calif. Fairfax Senior High

PPG: **9.0** RPG: **0.5** APG: **0.0** FG%: **46.2** 3FG%: **54.5** FT%: **00.0** 



# 11 Matt Mitchell

Forward 6-6, 235, Senior - 3L Riverside, Calif. Roosevelt High

PPG: 12.3 RPG: 3.8 APG: 1.8 FG%: 39.5 3FG%: 31.3 FT%: 73.7



# 12 Che Evans

Forward 6-5, 210, Freshman - HS Philadelphia, Pa. Neumann-Goretti High

PPG: 1.0 RPG: 0.5 APG: 0.0 FG%: 25.0 3FG%: 00.0 FT%: 00.0



# 14 Cade Alaer

Forward 6-9, 190, Redshirt Freshman - TR Ripon, Calif. Ripon Christian High/Seattle U

PPG: **0.0** RPG: **0.0** APG: **0.0** FG%: **00.0** 3FG%: **00.0** FT%: **00.0** 



# 20 Jordan Schakel

Forward 6-6, 200, Senior - 3L Torrance, Calif. Bishop Montgomery High

PPG: 12.8 RPG: 3.3 APG: 0.5 FG%: 42.9 3FG%: 36.4 FT%: 92.9



# 21

Jared Barnett

Guard 6-1, 145, Sophomore - SQ Los Angeles, Calif. Westchester Hiah

PPG: **0.0** RPG: **0.5** APG: **0.5** FG%: **00.0** 3FG%: **00.0** FT%: **00.0** 



# 23

Joshua Tomaić
Forward

6-9, 230, Senior - TR Lanzarote, Canary Islands, Spain Canarias Academy/Maryland

PPG: **6.0** RPG: **3.8** APG: **1.0** FG%: **73.3** 3FG%: **20.0** FT%: **100** 



# 24 Tyler Broughton

Guard 6-4, 190, Freshman - HS Ladera Ranch, Calif. Tesoro High

PPG: **0.0** RPG: **0.0** APG: **0.0** FG%: **00.0** 3FG%: **00.0** FT%: **00.0** 



# 31 Nathan Mensah

Forward 6-10, 230, Junior - 2L Labadi, Accra, Ghana Findley Prep (Nev.)

PPG: **7.0** RPG: **6.3** APG: **0.5** FG%: **50.0** 3FG%: **00.0** FT%: **66.7** 



# 32

Derek Morhar

Guard 6-5, 165, Freshman - HS Calabasas, Calif. Calabasas High

PPG: **0.0** RPG: **0.0** APG: **0.0** FG%: **00.0** 3FG%: **00.0** FT%: **00.0** 



# 33 Aguek Arop

Forward 6-6, 220, Junior - 2L Omaha, Neb. Omaha South High

PPG: **7.3** RPG: **5.0** APG: **2.0** FG%: **36.8** 3FG%: **20.0** FT%: **58.3** 



# 42 Triston<u>Broughton</u>

Guard 6-4, 190, Freshman - HS Ladera Ranch, Calif. Tesoro High

PPG: **0.0** RPG: **0.0** APG: **0.0** FG%: **00.0** 3FG%: **00.0** FT%: **00.0** 



Head Coach

Brian Dutcher

4th season (77-26, 39-15 MW)
2019-20 Honors
USA Today National Coach of the Year
NABC Divison I District 17 Coach of the Year
USBWA District IX Coach of the Year
MW Coach of the Year (coaches & media)
Naismith Coach of the Year Finalist



# **BRIAN DUTCHER**

**Head Coach** Fourth Season • 22nd Season Overall at SDSU • Minnesota, 1982

Brian Dutcher enters his fourth season as San Diego State head coach after three years in which he led the Aztecs to three Mountain West title games, its conference-record 11th and 12th Mountain West crowns and back to the NCAA tournament for the first time since 2015. He is the only coach in the 99-year history of San Diego State men's basketball to win at least 20 games in each of his first three seasons at the helm of the program, and over the summer signed a contract extension which will keep him on The Mesa through the 2025-26 season.

In 2019-20 his sayad ripped off a program-record 26 straight wins to open the season and peaked, for eight weeks, at a No. 4 ranking in both the Associated Press and USA Today Coaches top-25 polls, before finishing the regular season at No. 6. The Aztecs went 30-2 on the year, including 17-1 in Mountain West play and Dutcher earned USA Today National Coach of the Year, Mountain West Coach of the Year (in both the coaches and media polls), National Association of Basketball Coaches (NABC) Division I District 17 Coach of the Year and United States Basketball Writers Association (USBWA) District IX Coach of the Year. In addition, he was one of five finalists for the 2020 Werner Ladder Naismith Men's College Coach of the Year Award.

In program history, his team's 30 wins in 2019-20 are the third most in a season and its two defeats are the fewest. SDSU's 17 wins in conference play are the most in program history, and its one loss is the fewest in the Aztecs' Division I era and equals the fewest since 1926-27, when it moved from junior college competition to the National Association of Intercollegiate Athletics (NAIA). San Diego State opened the 2019-20 league slate with a 15-game winning streak which set a new Mountain West record.

Led by junior guard and consensus All-American Malachi Flynn, the team won the Continental Tires Las Vegas Invitational with a blow out victory over Creighton and a 16-point comeback win against lowa in the championship game. A month later, the Aztecs handed Utah a 28-point drubbing in the Basketball Hall of Fame Classic three days after the Utes defeated then No. 6 Kentucky.

In addition to Flynn, forwards Matt Mitchell and Yanni Wetzell and guard KJ Feagin, were recognized by the MW in its postseason awards as well as numerous national outlets.

With the expected return for the postseason of forward Nathan Mensah, who had been sidelined for the final 19 games of the year, San Diego State was poised for a deep run in the NCAA Tournament. The Aztecs were projected to be either a No. 1 or No. 2 seed and some felt were a Final Four team, but the coronavirus pandemic put an end to the postseason and fans were left to wonder what could have been.

In 2017-18, his inaugural season as Aztecs head coach, Dutcher was the only Division I head coach to guide his team to the NCAA Tournament after going 22-10 in the regular season, including winning the 2018 Mountain West Tournament championship.

Dutcher, who took the helm of the program following Steve Fisher's retirement announcement on April 11, 2017, was on The Mesa for all 18 of Fisher's seasons. He held the title of associate head coach/head coach in waiting for the six years prior to his ascension to the top job and is the 15th head coach in the program's history.

Over the course of his 21 years at San Diego State, Dutcher has helped the Aztecs reach the postseason 14 times, including nine trips to the NCAA tournament, win a conference-best 12 Mountain West titles and record 15 seasons of at least 20 victories.

Since 2008-09, Dutcher and SDSU twice advanced to the NCAA Sweet 16 (2011, 2014) and NIT semifinal round (2009, 2016), won at least 25 games eight times and captured nine MW championships (six regular season, three

Dutcher arrived at San Diego State shortly after Fisher was hired on March 26, 1999. In his first year in "America's Finest City," the Aztecs won only five games, but improved upon their win total from the season before. After that. San Diego State posted a 14-14 record in 2000-01, before winning the 2002 MW Championship, earning an NCAA tournament bid, and finishing with a 21-12 record. The 2002-03 campaign saw SDSU receive an NIT invitation, which culminated in the program's first Division I postseason victory.

After helping attract the program's first McDonald's All-American to the 2002-03 squad, Dutcher assisted in securing the signatures of future starters and all-league performers Brandon Heath and Marcus Slaughter. The duo started their first two seasons on The Mesa, leading to the 2005-06 campaign that produced the school's first MW regular-season and tournament title sweep.

The Aztecs advanced to the NCAA tournament and ultimately won a then-school-record 24 games. That appearance led to a string of 10 consecutive postseason berths.

From the 2006-07 campaign through 2008-09, San Diego State registered 20 or more wins and went to three straight NITs. In 2009, the Aztecs advanced to the NIT semifinals and broke the previous school record with 26 victories. That run to the 2009 NIT semifinals was a springboard to the most successful run in SDSU basketball history. Led by future NBA first-round draft pick and two-time NBA champion Kawhi Leonard, the 2009-10 Aztecs won the MW Championship, advanced to the NCAA tournament and fell four points shy of moving on to the second round before finishing with a 25-9 record.

The NCAA experience from the 2009-10 squad proved fruitful in 2010-11, when it returned all five starters, including Leonard, and freshman Jamaal Franklin, who would turn out to be a future MW Player of the Year and NBA draft selection. With Dutcher on staff, SDSU won its first 20 games of the year, shared the MW regular-season title, and captured the MW tournament crown. The Aztecs moved on to the NCAA tournament as a No. 2 seed and won the program's first Division I NCAA tournament game. San Diego State, which was ranked as high as No. 4 and received first-place votes at one point in the season, advanced to the Sweet 16 and fell to the eventual national champion, finishing with a school-record 34 wins, a mark that still stands today. The Aztecs' also found themselves in the final top-25 polls, ranking sixth in the AP and 11th in the USA Today Coaches Poll. Five months after SDSU's record-setting 2010-11 campaign, the University elevated Dutcher to associate head coach/head coach in waiting.

In his first season with his new title. Dutcher and the Aztecs advanced to the 2012 NCAA tournament as an

at-large team and recorded 26 wins. The next season, San Diego State was again an at-large selection to the NCAA tournament, moved on to the round of 32 for the second time in three years and finished with 23 victories.

Another NCAA Sweet 16 run was in the cards in Dutcher's third season as the head coach in waiting. The Aztecs opened the campaign by winning 21 of their first 22 games, including 20 in a row at one point, and were led by seniors Xavier Thames, who would become an NBA draft pick, and Josh Davis. SDSU won the program's second outright Mountain West regular-season title and later swept through two games in Spokane. Washington, to secure its second Sweet 16 appearance in four seasons. San Diego State compiled 31 wins and finished the season ranked 13th in the AP and 12th in the Coaches after rising to as high as fifth nationally in both polls.

The 2014-15 campaign saw the Aztecs spend their fifth straight season in the top 25. In the process of winning 27 games, San Diego State grabbed its second straight MW regular-season crown and earned an at-large invitation to the NCAA tournament where they defeated St. John's in the round of 64. One season later, the Aztecs found themselves in the NIT after winning the MW by three games with a 16-2 record. Nevertheless, San Diego State won three games and qualified for the NIT national semifinals, eventually logging 28 victories.

SDSU completed the 2016-17 slate with a 19-14 record despite experiencing a rash of injuries. The 2016 Hawaiian Airlines Diamond Head Classic champions entered 2017-18 as one of 12 teams to have won at least 19 games in 12 consecutive seasons, which was a sign of things to come in Dutcher's first year.

Dutcher's first roster as head coach featured a pair of seniors that had won multiple Mountain West titles and owned NCAA tournament experience in Trey Kell and Malik Pope.

Prior to coming to SDSU, Dutcher spent 10 seasons on Steve Fisher's bench at Michigan, where the program reached the postseason each year and participated in the NCAA Tournament eight times, including three trips to the Final Four and the championship game including a national championship in 1989.

Conference

Pct.

.667

.667

.389

.611

Postseason; Championships

**NCAA Champions** 

NCAA 2nd Round

NCAA Runner-Up

NCAA Runner-Up

NIT 1st Round

W-L

12-6

12-6

7-11

11-7

15-3

#### **Brian Dutcher Year-By-Year (Division I Only)**

W-L

30-7

23-8

14-15

25-9

31-5

School (Position)

Michigan (AC)

Michigan (AC)

Michigan (AC)

Michigan (AC)

Michigan (AC)

Year

1988-89

1989-90

1990-91

1991-92

1992-93

Overall

Pct.

.811

.742

.483

.735

1993-94	Michigan (AC)	24-8	.750	13-5	.722	NCAA Regional Finalist
1994-95	Michigan (AC)	17-14	.548	11-7	.611	NCAA 1st Round
1995-96	Michigan (AC)	20-12	.625	10-8	.556	NCAA 1st Round
1996-97	Michigan (AC)	24-11	.686	9-9	.500	NIT Champions
1997-98	Michigan (AC)	25-9	.735	11-5	.688	NCAA 2nd Round; Big 10 Tournament
10 Seasons	at UM	233-98	.704	111-67	.624	8 NCAAs, 10 Postseason Appearances
		Ove	rall	Confe	rence	
Year	School (Position)		Pct.	W-L	Pct.	Postseason; Championships
1999-00	SDSU (Asst. HC)	5-23	.179	0-14	.000	, , , , , , , , , , , , , , , , , , , ,
2000-01	SDSU (Asst. HC)	14-14	.500	4-10	.286	
2001-02	SDSU (Asst. HC)	21-12	.636	7-7	.500	NCAA 1st round; MW Tournament
2002-03	SDSU (Asst. HC)	16-14	.533	6-8	.429	NIT second round
2003-04	SDSU (Asst. HC)	14-16	.467	5-9	.357	
2004-05	SDSU (Asst. HC)	11-18	.379	4-10	.286	
2005-06	SDSU (Asst. HC)	24-9	.727	13-3	.813	NCAA 1st Round; MW RS, Tournament
2006-07	SDSU (Asst. HC)	22-11	.667	10-6	.625	NIT 2nd Round
2007-08	SDSU (Asst. HC)	20-13	.606	9-7	.563	NIT 1st Round
2008-09	SDSU (Asst. HC)	26-10	.722	11-5	.688	NIT Semifinals
2009-10	SDSU (Asst. HC)	25-9	.735	11-5	.688	NCAA 1st Round; MW Tournament
2010-11	SDSU (Asst. HC)	34-3	.919	14-2	.875	NCAA Sweet 16; MW RS, Tournament
2011-12	SDSU (HCIW)	26-8	.765	10-4	.714	NCAA 2nd Round; MW RS
2012-13	SDSU (HCIW)	23-11	.676	9-7	.563	NCAA 3rd Round
2013-14	SDSU (HCIW)	31-5	.861	16-2	.889	NCAA Sweet 16; MW RS
2014-15	SDSU (HCIW)	27-9	.750	14-4	.778	NCAA 3rd Round; MW Co-RS
2015-16	SDSU (HCIW)	28-10	.737	16-2	.889	NIT Semifinals; MW RS
2016-17	SDSU (HCIW)	19-14	.576	9-9	.500	
2017-18	SDSU (HC)	22-11	.667	11-7	.611	NCAA 1st Round; MW Tournament
2018-19	SDSU (HC)	21-13	.617	11-7	.611	
2019-20	SDSU (HC)	30-2	.966	17-1	.944	MW Regular Season (postseason canceled)
2020-21	SDSU (HC)	4-0	1.000	0-0	.000	
22nd Seaso	n at SDSU	463-235	.663	207-129	.616	9 NCAAs, 14 Postseason Appearances
		Ove	rall	Confe	rence	_

Pct.

.619

17 NCAAs, 24 Postseason Appearances

W-L

318-196

W-L

696-333

31st Season Career Totals

Pct.

.676

#### Points

Season 14 vs. UC Irvine (11/27/20) Career 14 vs. UC Irvine (11/27/20)

#### Rebounds

Season 5 vs. St. Katherine (12/2/20)
Career 10 vs. Texas Southern (11/5/19)

#### Assists

Career

Season 2 vs. St. Katherine (12/2/20)

2 vs. UCLA (11/25/20)

2 vs. St. Katherine (12/2/20) 2 vs. UCLA (11/25/20)

2 vs. Cal Poly (12/28/19)

#### Field Goals

Season 4 vs. St. Katherine (12/2/20) 4 vs. UC Irvine (11/27/20)

Career 4 vs. St. Katherine (12/2/20) 4 vs. UC Irvine (11/27/20)

#### Field Goals Attempted

Season 8 vs. UC Irvine (11/27/20)
Career 12 vs. Texas Southern (11/5/19)

#### **Three-Point Field Goals**

Season 3 vs. UC Irvine (11/27/20) Career 3 vs. UC Irvine (11/27/20)

#### **Three-Point FG Attempted**

Season 5 vs. UC Irvine (11/27/20) Career 7 vs. Texas Southern (11/5/19)

#### **Free Throws**

Season 3 vs. UC Irvine (11/27/20) Career 3 vs. UC Irvine (11/27/20)

3 vs. San Diego Christian (12/18/19)

#### **Free Throws Attempted**

Season 5 vs. Pepperdine (12/6/20) Career 5 vs. Pepperdine (12/6/20))

#### Steals

Season 1 vs. UC Irvine (11/27/20) Career 3 vs. Texas Southern (11/5/19)

#### **Blocked Shots**

Season 1 vs. St. Katherine (12/2/20) 1 vs. UCLA (11/25/20) Career 1 vs. St. Katherine (12/2/20) 1 vs. UCLA (11/25/20) 1 vs. Texas Southern (11/5/19)

#### Minutes Played

Season 19:28 vs. St. Katherine (12/2/20) Career 21 vs. San Diego Christian (12/18/19)



# 0 • KESHAD JOHNSON

FORWARD ◆ 6-7 ◆ 210 ◆ SOPHOMORE - 1L OAKLAND, CALIF. (SAN LEANDRO HIGH)

#### **Quick Hits**

- Pronounced KEY-shawd
- A four-star prospect (ESPN) and one of the top-25 high school players in the state of California in his senior season.
- As a senior led his team with 14.4 points, 8.0 rebounds, 3.0 assists, 2.3 blocks, 1.9 steals with nine
  double doubles
- As a junior at Envision Academy in Oakland, Calif., he averaged 24.0 points, 12.4 rebounds, 4.2 blocks, 3.4 assists and 2.8 steals while leading the team to the CIF Boys Basketball Division V playoffs
- Is undefeated in his college career in games in which he has appeared (20-0).

#### Season Highlights

- Grabbed three rebs., had two steals, an block and two points vs. No. 22/21 UCLA (11/25).
- Scored a career-best 14 pts, including hitting 3 three-ptrs vs. UC Irvine (11/27) to lead the team in scoring.
- Vs. St. Katherine (12/2) equaled career-bests with four FGs & 2 assists and set a season-high with five rehounds
- Attempted a career-high five FTs vs. Pepperdine (12/6).

#### Tranding

- Among active players nationally, has played in the 3rd most career games (22-0) without a loss.
- One of three players to come off the bench in each of the first four games.

	2020	-21 (	AM	E-RA-	GAN	NE SIA	1151	ICS			J	
Opponent	GS	MP	FG	3FG	FT	O-D-R	PF	TP	Α	TO	s	В
UCLA		13	1-2	0-0	0-0	2-1-3	0	2	2	0	0	1
UC Irvine		17	4-8	3-5	3-4	2-2-4	0	14	0	-1	1	0
St. Katherine		19	4-6	0-2	1-1	1-4-5	1	9	2	1	0	1
Pepperdine		5	0-0	0-0	1-5	0-0-0	0	1	0	0	0	0
at Arizona State												_
BYU												_
vs. Saint Mary's												_
at UNLV												
at UNLV												
<u>Nevada</u>												_
Nevada												_
at Utah State												_
at Utah State												
at Air Force												_
at Air Force												_
Wyoming												_
Wyoming												_
at New Mexico												
at New Mexico												_
San Jose State												_
San Jose State												_
at Fresno State												_
at Fresno State												
Boise State												_
Boise State												_
Colorado State (Postpon	ed)											_
Colorado State (Postpon	ed)											_

DOOD OF CAME BY CAME CTATICTICS

MISCELLANEOUS S	STATS/SA	n diego state	RECORD	
	1 Season		Career	
Category	Games	SDSU W/L	Games	SDSU W/L
Double-Figure Scoring	1	1-0	1	1-0
15-Point Games	0	0-0	0	0-0
Led SDSU in Scoring	0	0-0	0	0-0
Led SDSU in Rebounding	0	0-0	0	0-0
Led SDSU in Assists	0	0-0	0	0-0
Multiple Steals	0	0-0	2	2-0
One Turnover or Less	4	4-0	21	21-0

Consecutive Games	Current	Long
Consecutive Games Played	4	3
Scoring A Point	-	3*
One Turnover or Less	21	21*
* - Denotes an active streak		

#### **JOHNSON CAREER STATISTICS**

		***********	,,,,,,,,,,,,,,,,,,,,,,,,,,,,,,,,,,,,,,,																
Year	G-GS	MinAvg.	FG-FGA	Pct.	3P-3PA	Pct.	FT-FTA	Pct.	OR	DR	Reb	Avg.	PF-D	AT	TO	BS	ST	Pts	Avg.
19-20	18-0	107-5.9	12-34	.353	4-18	.222	6-16	.375	12	18	30	1.7	12-0	4	8	1	5	34	1.9
20-21	4-0	53-13.3	9-16	.563	3-7	.429	5-10	.500	5	7	12	3.0	1-0	4	2	2	1	26	6.5
TOTAL	22-0	160-7.3	21-50	.420	7-25	.280	11-26	.423	17	25	42	1.9	13-0	8	10	3	6	60	2.7

**Points** 

Season 6 vs. Pepperdine (12/6/20)
Career 13 vs. CS Dominguez Hills (12/12/18)

Rebounds

Season 4 vs. Pepperdine (12/6/20) 4 vs. St. Katherine (12/2/20)

Career 5 vs. CS Dominguez Hills (12/12/18)

**Assists** 

on 2 vs. Pepperdine (12/6/20) 2 vs. UC Irvine (11/27/20)

Career 3 vs. Air Force (3/5/20)

Field Goals

Season 1 vs. UC Irvine (11/27/20)
Career 3 at New Mexico (1/29/20)
3 vs. Utah (12/21/19)

3 vs. San Diego Christian (12/18/19) 3 vs. Tennessee State (11/25/19) 3 vs. CS Dominguez Hills (12/12/18)

**Field Goals Attempted** 

Season 4 vs. St. Katherine (12/2/20) 4 vs. UC Irvine (11/27/20) Career 6 at New Mexico (1/29/20)

6 vs. San Diego Christian (12/18/19)

**Three-Point Field Goals** 

Season 1 vs. UC Irvine (11/27/20)
Career 3 vs. Tennessee State (11/25/19)
3 vs. CS Dominguez Hills (12/12/18)

Three-Point FG Attempted

Season 3 vs. St. Katherine (12/2/20)
Career 5 at New Mexico (1/29/20)

**Free Throws** 

Season 6 vs. Pepperdine (12/6/20) Career 6 vs. Pepperdine (12/6/20)

Free Throws Attempted

Season 8 vs. Pepperdine (12/6/20)
Career 8 vs. Pepperdine (12/6/20)

<u>Steals</u>

Season 2 vs. Pepperdine (12/6/20) 2 vs. St. Katherine (12/2/20) Career 3 vs. Jackson State (11/27/18)

**Blocked Shots** 

Season

Career 1 at New Mexico (2/5/19) 1 at San José State (2/2/19)

Minutes Played

Season 19:44 vs. Pepperdine (12/6/20) Career 23 at Boise State (1/5/19) 23 vs. CS Dominguez Hills (12/12/18)



# 2 • ADAM SEIKO

GUARD • 6-3 • 210 • JUNIOR - 2L BOSTON, MASS. (SIERRA CANYON HIGH (CALIF.))

#### **Rankings**

- MW No. T-13 Steals (1.25/g)
- SDSU SINGLE SEASON No. 29 Victories (27 in 2019-20)

#### **Quick Hits**

- Pronounced SAY-co.
- One of the team's top on-ball defenders.
- Can play both point and shooting guard.
- After redshirting in 2017-18, has appeared in 61-of-64 games in the past two seasons.
- Entering 2020-21, 34-of-45 career buckets (75.5 percent) have been from distance and 87-of-105 shots (82.9 percent) have come from beyond the three-point line.
- Entering 2020-21 has averaged 1.2:1 assist-to-turnover ratio and 1.5 turnovers per 40 minutes played.

#### **Season Highlights**

- In the opener against No. 22/21 UCLA (11/25) recored the 57th game in his 62 game career with one turnover or less.
- Hit his first bucket of the season, a three, vs. UC Irvine (11/27).
- Snatched a season-high four rebounds vs. St. Katherine (12/2).
- In a season-high 19:44 vs. Pepperdine (12/6), set career-bests in FT (6) & FTA (8), scoring a season-high six points

	2020	-21 0	SAME	-BY-	GAN	NE STA	TIST	ICS				
Opponent	GS	MP	FG	3FG	FT	O-D-R	PF	TP	Α	TO	s	В
UCLA		17	0-1	0-1	0-0	0-3-3	_1_	0	_1	0	0	0
UC Irvine		12	1-4	1-2	0-0	2-0-2	3	3	2	_1_	1	0
St. Katherine		16	0-4	0-3	0-0	0-4-4	0	0	1	1	2	0
Pepperdine		20	0-1	0-1	6-8	0-4-4	3	6	2	1	2	0
at Arizona State												_
BYU												_
vs. Saint Mary's												_
at UNLV												
at UNLV												_
Nevada												_
Nevada												_
at Utah State												_
at Utah State												_
at Air Force												
at Air Force												_
Wyoming												_
Wyoming												_
at New Mexico												
at New Mexico												
San Jose State												_
San Jose State												_
at Fresno State												_
at Fresno State												_
Boise State												
Boise State												_
Colorado State (Postpo												_
Colorado State (Postpo	oned)											_

MISCELLANEOUS STATS/SAN DIEGO STATE RECORD							
	2020-21 Games	SDSU W/L	Career Games	SDSU W/L			
Double-Figure Scoring	0	0-0	1	1-0			
15-Point Games	0	0-0	0	0-0			
Led SDSU in Scoring	0	0-0	0	0-0			
Led SDSU in Rebounding	0	0-0	0	0-0			
Led SDSU in Assists	1	1-0	1	1-0			
Multiple Steals	2	2-0	5	5-0			
One Turnover or Less	4	4-0	60	46-14			

Consecutive Games	Current	Long
Consecutive Games Played	8	23
Scoring A Point	1	4
One Turnover or Less	10	22
* D + C + I		

#### **SEIKO CAREER STATISTICS**

<b>JEIIV</b>	J CAN	CEN JIAII	21162																
Year	G-GS	MinAvg.	FG-FGA	Pct.	3P-3PA	Pct.	FT-FTA	Pct.	OR	DR	Reb	Avg.	PF-D	AT	TO	BS	ST	Pts	Avg.
18-19	32-0	389-12.2	17-40	.425	14-33	.424	21-28	.750	3	28	31	1.0	27-0	20	19	1	9	69	2.2
19-20	29-0	359-12.4	28-65	.431	20-54	.370	7-9	.778	4	26	30	1.0	27-0	16	10	0	10	83	2.9
20-21	4-0	66-16.5	1-10	.100	1-7	.143	6-8	.750	2	- 11	13	3.3	7-0	6	3	0	5	9	2.3
TOTAL	65-0	814-12.5	46-115	.400	35-94	.372	34-45	.756	9	65	74	1.1	61-0	42	32	1	24	161	2.5

**Points** 

Season 13 vs. St. Katherine (12/2/20) Career 33 vs. Pepperdine (11/12/19)\*

Rebounds

Season 3 vs. Pepperdine (12/6/20)

3 vs. St. Katherine (12/2/20) Career 6 vs. UC Irvine (2/22/20)\* 6 vs. Colgate (11/24/19)\*

6 at UC Irvine (3/9/19)\*
6 vs. Hawai'i (1/6/18)\*

Assists

Season 3 vs. Pepperdine (12/6/20) Career 10 vs. UC Davis (2/1/18)\*

**Field Goals** 

Season 5 vs. St. Katherine (12/2/20) Career 11 at Green Bay (11/25/19)\* 11 at Hawai'i (3/2/19)\*

11 at UC Riverside (1/9/19)\*
11 vs. Morgan State (12/29/18)\*

**Field Goals Attempted** 

Season 7 vs. Pepperdine (12/6/20)
7 vs. St. Katherine (12/2/20)
7 vs. UCLA (11/25/20)
Career 23 at Auburn (11/25/19)\*
23 at Utah Valley (3/19/19)\*

#### **Three-Point Field Goals**

Season 3 vs. St. Katherine (12/2/20)
Career 7 vs. Fresno State (11/30/19)\*
7 vs. Pepperdine (11/12/19)\*
7 vs. Hawai'i (1/17/19)\*

**Three-Point FG Attempted** 

Season 5 vs. Pepperdine (12/6/20) 5 vs. St. Katherine (12/2/20) 5 vs. UC Irvine (11/27/20) Career 14 vs. Fresno State (11/30/19)\* 14 at Utah Valley (3/19/19)\*

#### Free Throws

Season 2 vs. UC Irvine (11/27/20) 2 vs. UCLA (11/25/20) 8 vs. Cal Poly (1/11/20)\* 8 at Portland (12/4/19)\* 8 vs. Cal State Fullerton (2/16/19)\* 8 vs. Cal Poly (2/2/19)\*

**Free Throws Attempted** 

Season 2 vs. UC Irvine (11/27/20) 2 vs. UCLA (11/25/20) Career 10 at Portland (12/4/19)\*

Steals

eason 2 vs. UC Irvine (11/27/20) areer 4 at Portland (12/4/19)\* 4 at San Diego (12/9/18)\*

**Blocked Shots** 

Season Career

Minutes Played

Season 23:24 vs. St. Katherine (12/2/20)
Career 43 vs. UC Davis (2/23/19)\*
43 at Cal Poly (1/12/19)\*
43 vs. Yale (1/5/19)\*

NAMEZ CARRED CTATICTICS

\*-at CSUN



# 3 • TERRELL GOMEZ

GUARD ● 5-8 ● 165 ● SENIOR - TR LOS ANGELES, CALIF. (INGLEWOOD HIGH/CSUN)

2019-20 first-team All-Big West, 2018-19 first-team All-Big West, 2017-18 Big West Freshman of the Year

#### **Rankings**

- MW No. T-10 Three-Point FG (1.75/g); No. T-15 Steals (2.0/g)
- NCAA No. 220 Three-Point FG (7); No. 221 Three Point FG Attempts (19)

#### **Quick Hits**

- Pronounced TUH-rell (like former NFL player Terrell Davis, NOT Terrell Owens)
- A starter in all 96 career games entering the 2020-21 season.
- Led the nation in free throw percentage (.948) in 2019-20.
- Begins 2020-21, 363 points from 2,000 for his college career.
- One of the premier scorers in the nation.

#### Season Highlights

- In the 97th game of his collegiate career, picked up first win vs. a ranked team (No. 22/21 UCLA)
   8 it was also the first time in college he was not a starter.
- Versus UCLA (11/25) reached double figure scoring for the 64th time in the last 67 games.
- Knocked down 2 three-ptrs vs. UC Irvine (11/27) & has multiple threes in 83-of-98 career games.
- Made his first start as an Aztec vs. St. Katherin (12/2).
- Scored a season-high 13 points vs. St. Katherine (12/2), where he also had season-bests in FGs (5), 3FGs (3) and rebounds (3).
- Appeared in the 100th game of his college career vs. Pepperdine (12/6), where he led the team
  in assists (3).

#### **Trending**

- Since the start of the 1996-97 season, is the second player in college basketball to have made at least 300 treys, shot at least .437 from the bonus distance and done so in less than 100 games (John Jenkins, Vanderbilt).
- Is one of four player since the start of the 1996-97 season to have a FT percentage of at least .892
   to have hit 300 threes in his college career.
- One of only two active players to have made 300 three pointers (308 Jhivvan Jackson, UTSA).
- Has appeared in every game of his college career (100).
- Among active players, his 1,670-career points rank 8th overall and his .892 free throw percentage
  is the best in the nation.

ZUZU-ZI GAME-BY-GAME STATISTICS													
Opponent	GS	MP	FG	3FG	FT	O-D-R	PF	TP	Α	TO	S	В	
UČLA		20	3-7	2-4	2-2	0-1-1	1	10	2	3	1	0	
UC Irvine		16	2-5	2-5	2-2	0-0-0	0	8	1	1	2	0	
St. Katherine	*	23	5-7	3-5	0-0	0-3-3	3	13	2	3	1	0	
Pepperdine		22	1-7	0-5	0-0	0-3-3	1	2	3	0	0	0	
at Arizona State												_	
BYU												_	
vs. Saint Mary's												_	
at UNLV												_	
at UNLV													
Nevada												_	
Nevada												_	
at Utah State												_	
at Utah State													
at Air Force													
at Air Force												_	
Wyoming												_	
Wyoming													
at New Mexico													
at New Mexico													
San Jose State												_	
San Jose State												_	
at Fresno State												_	
at Fresno State													
Boise State													
Boise State												_	
Colorado State (Postpo	ned)											_	
Colorado State (Postpo	ned)											_	

2020 21 CAME BY CAME STATISTICS

#### MISCELLANEOUS STATS/CSUN & SAN DIEGO STATE RECORD

2020-	21 Season		Career	
Category	Games	SDSU W/L	Games	CSUN & SDSU W/L
Double-Figure Scoring	2	2-0	83	35-48
15-Point Games	0	0-0	58	28-30
Led Team in Scoring	0	0-0	31	14-17
Led Team in Rebounding	0	0-0	0	0-0
Led Team in Assists	1	1-0	32	11-21
Multiple Steals	1	1-0	15	6-9
One Turnover or Less	3	3-0	50	25-25

Consecutive Games	Current	Lone
Consecutive Games Played	100	100
Without Fouling Out	86	86
Scoring A Point	100	100
One Turnover or Less	3	

<sup>\* -</sup> Denotes an active streak

GUN	IEZ CAI	<u>KEEK SIAI</u>	121172															*.	- at CSUN
Year	G-GS	MinAvg.	FG-FGA	Pct.	3P-3PA	Pct.	FT-FTA	Pct.	OR	DR	Reb	Avg.	PF-D	AT	TO	BS	ST	Pts	Avg.
17-18*	30-30	1,022-34.1	121-277	.437	65-141	.461	44-55	.800	12	60	72	2.4	50-1	109	62	0	19	351	11.7
18-19*	34-34	1,283-37.7	214-476	.450	117-279	.419	107-122	.877	12	58	70	2.1	45-0	96	60	0	36	652	19.2
19-20*	32-32	1,187-37.1	207-472	.439	111-252	.440	109-115	.948	10	70	80	2.5	33-0	74	46	0	26	634	19.8
20-21	4-1	81-20.3	11-26	.423	7-19	.368	4-4	1.000	0	7	7	1.8	5-0	8	4	0	4	33	8.3
TOTAL	100-97	3.573-35.7	553-1.251	.442	300-691	.434	264-296	.892	34	195	229	2.3	133-1	293	172	0	85	1.670	16.7

#### Points

Season 9 vs. UC Irvine (11/27/20) Career 18 at UNLY (1/26/20)

#### Rebounds

Season 4 vs. UCLA (11/25/20) Career 5 at Nevada (2/29/20) 5 vs. Cal Poly (12/28/19)

#### <u>Assists</u>

Season 6 vs. UCLA (11/25/20) Career 7 vs. LIU (11/22/19)

#### **Field Goals**

Season 4 vs. UC Irvine (11/27/20) Career 6 at UNIV (1/26/20)

#### Field Goals Attempted

Season 6 vs. St. Karherine (12/2/20) 6 vs. UC Irvine (11/27/20) 6 vs. UCIA (11/25/20) 6 vs. UCIA (11/25/20) 6 vs. UC Irvine (11/27/20) 6 vs. UC Irvine (11/27/20) 6 vs. UCIA (11/25/20) 6 vs. Fresno State (1/1/20) 6 vs. San Diego Christian (12/18/19)

#### **Three-Point Field Goals**

Season 1 vs. UC Irvine (11/27/20) 1 vs. UCLA (11/25/20) Career 2 at UNLV (1/26/20)

#### Three-Point FG Attempted

Season 2 vs. UC Irvine (11/27/20) 2 vs. UCLA (11/25/20) Career 3 at New Mexico (1/29/20)

#### Free Throws

Season 2 vs. Pepperdine (12/6/20) Career 4 at UNLV (1/26/20)

#### Free Throws Attempted

Season 3 vs. Pepperdine (12/6/20)
Career 6 at UNLV (1/26/20)

#### <u>Steals</u>

Season 4 vs. St. Katherine (12/2/20)
Career 4 vs. St. Katherine (12/2/20)


#### **Blocked Shots**

Season

Career 1 vs. Boise State (1/11/20) 1 vs. San Diego Christian (12/18/19)

#### Minutes Played

Season 28:28 vs. Pepperdine (12/6/20) Career 28:28 vs. Pepperdine (12/6/20)



# 4 • TREY PULLIAM

GUARD ● 6-3 ● 180 ● SENIOR - 1L BRYAN, TEXAS (CONSOLIDATED HIGH/NAVARRO COLLEGE)

#### **Rankings**

- MW No. 2 Assist-to-Turnover Ratio (2.8:1); No. 7 Assists (3.50/g); No. T-13 Steals (1.25/g)
- NCAA No. 113 Assist-to-Turnover Ratio (2.8:1); No. 149 Assists (14)
- SDSU SINGLE SEASON No. 11 Victories (30 in 2019-20)

#### **Quick Hits**

- Can play both point and shooting guard and score from all three levels.
- Last year, averaged 4.3 assists per 40 minutes played and was at a 2.1 assists-to-turnover ratio.
- Competed at Navarro College (Corsicana, Texas) for two seasons where he averaged 11.6 points, 4.9 assists and 3.6 rebounds in 58 games.
- Reached the NJCAA Division I Region XIV championship game in 2018-19.
- Finished Navarro career ranked second in assists (283), fifth in steals (101) and 11th in scoring (671).

#### Season Highlights

- In his first major college start, vs. No. 22/21 UCLA (11/25) scored eight points, had six assists, four rebounds.
- Reached a season-high 9 pts vs. UC Irvine (11/27) and 7 assists through 2 gms leads the team.
- Had four steals, a season-high, vs. St. Katherine (12/2).
- Played a career-high 28:28 vs. Pepperdine (12/6) & led the team in assists for the third time in four names

#### **Trending**

- For his career (36 games) has a 2.0:1 assist-to-turnover ratio.
- In his last 10 games has a 3.8:1 assist-to-turnover ratio.

2020-21 GAME-BY-GAME STATISTICS													
Opponent	GS	MP	FG	3FG	FT	O-D-R	PF	TP	Α	TO	S	В	
UCLA	*	28	3-6	1-2	1-2	2-2-4	2	8	6	2	0	0	
UC Irvine	*	22	4-6	1-2	0-1	0-2-2	0	9	1	0	0	0	
St. Katherine	*	20	3-6	0-1	0-0	0-1-1	0	6	4	0	4	0	
Pepperdine	*	28	0-3	0-1	2-3	0-3-0	1	2	3	3	1	0	
at Arizona State												_	
BYU												_	
vs. Saint Mary's													
at UNLV													
at UNLV													
Nevada												_	
Nevada												_	
at Utah State													
at Utah State													
at Air Force												_	
at Air Force												_	
Wyoming												_	
Wyoming													
at New Mexico													
at New Mexico												_	
San Jose State												_	
San Jose State												_	
at Fresno State													
at Fresno State													
Boise State													
Boise State												_	
Colorado State (Postpo	oned)											_	
Colorado State (Postpo	oned)												

MISCELLANEOUS	STATS/SA	N DIEGO STA	TE RECORD	
2020-	21 Season		Career	
Category	Games	SDSU W/L	Games	SDSU W/L
Double-Figure Scoring	0	0-0	1	1-0
15-Point Games	0	0-0	1	1-0
Led SDSU in Scoring	0	0-0	0	0-0
Led SDSU in Rebounding	0	0-0	0	0-0
Led SDSU in Assists	3	3-0	3	3-0
Multiple Steals	1	1-0	2	2-0
One Turnover or Less	2	2-0	27	25-2

Consecutive Games	Current	Lond
Consecutive Games Played	36	36
Scoring A Point	9	9
One Turnover or Less	-	8
* - Denotes an active streak		

#### **PULLIAM CAREER STATISTICS**

OFF		MINEEL SIE	71121162																
Year	G-GS	MinAvg.	FG-FGA	Pct.	3P-3PA	Pct.	FT-FTA	Pct.	OR	DR	Reb	Avg.	PF-D	AT	TO	BS	ST	Pts	Avg.
19-20	32-0	561-17.5	43-98	.439	7-21	.333	14-22	.636	12	48	60	1.9	42-1	60	28	2	19	107	3.3
20-21	4-4	99-24.8	10-21	.476	2-6	.333	3-6	.500	2	8	10	2.5	3-0	14	5	0	5	25	6.3
TOTAL	36-4	660-18.3	53-119	.445	9-27	.333	17-28	.607	14	56	70	1.9	45-1	74	33	2	24	132	3.7

5 vs. St. Katherine (12-2-20)

Rebounds

3 vs. St. Katherine (12-2-20) Season

**Assists** 

1 vs. St. Katherine (12-2-20) 1 vs. UC Irvine (11/27/20)

**Field Goals** 

2 vs. UC Irvine (11/27/20) Season

Field Goals Attempted

5 vs. UC Irvine (11/27/20) Season

**Three-Point Field Goals** 

1 vs. UC Irvine (11/27/20) Season

**Three-Point FG Attempted** 

2 vs. UC Irvine (11/27/20)

**Free Throws** 

4 vs. St. Katherine (12-2-20) Season

Free Throws Attempted

4 vs. St. Katherine (12-2-20)

**Steals** 

1 vs. St. Katherine (12-2-20) Season 1 vs. UC Irvine (11/27/20)

**Blocked Shots** 

Season 1 vs. Pepperdine (12/6/20)

Minutes Played

16:16 vs. UC Irvine (11/27/20)



# **5** • LAMONT BUTLER

GUARD ● 6-0 ● 200 ● FRESHMAN - HS MORENO VALLEY, CALIF. (RIVERSIDE POLY HIGH)

#### **Quick Hits**

- Rated a four-star recruit by ESPN and three-star talent by Rivals.com and 247Sports.com.
- Named one of the class of 2020's top-50 point guards nationally by ESPN (No. 30).
- Compiled 91 wins in his high school career, culminating in a 27-7 record in 2019-20 including going 12-0 in Ivy League play and winning the conference championship.
- Named Ivy League Most Valuable Player as a senior, as well as a second-team Cal-Hi Sports All-State
- A four-time All-Ivy League and All-State performer and three-time all-county and All-CIF selection, following his sophomore, junior and senior seasons.
- Twice, following his sophomore and senior seasons, reached the CIF Championship game.
- Earned Riverside Kiwanis Tournament MVP as a sophomore, junior and senior.
- Passed NBA Hall of Famer Reggie Miller as Poly's all-time leading scorer with more than 1,800-career points, shooting .432 (642-of-1,485) from the floor, with 559 assists and 271 steals.

- Made his collegiate debut vs. No. 22/21 UCLA (11/25) playing 2:06 mins.
- Scored first bucket of his career, a 3-ptr, finished with five points and dished out his first assist vs.
- Knocked down all four FT shots en route to a season-high six points and snatched the first three rebounds of his college career.
- Against Pepperdine (12/6) had the first block of his career.

Is the only freshman on the team to appear in all four games this year.

	2020	-21 (	SAM	E-BY-	GAN	NE STA	TIST	ICS				
Opponent	GS	MP	FG	3FG	FT	O-D-R	PF	TP	Α	TO	S	E
UCLA		2	0-0	0-0	0-0	0-0-0	_1_	0	0	0	0	(
UC Irvine		16	2-5	1-2	0-0	0-0-0	2	5	1	1	1	(
St. Katherine		14	1-1	0-0	4-4	1-2-3	3	6	1	0	1	(
Pepperdine		2	0-0	0-0	0-0	0-0-0	1	0	0	1	0	_1
at Arizona State												
BYU												
vs. Saint Mary's												
at UNLV												
at UNLV												
Nevada												
Nevada												
at Utah State												
at Utah State												
at Air Force												
at Air Force												
Wyoming												
Wyoming												
at New Mexico												
at New Mexico												
San Jose State												
San Jose State												
at Fresno State												
at Fresno State												
Boise State												
Boise State												
Colorado State (Post	poned)											
Colorado State (Post												

MISCELLANEOUS STATS/SDSU RECORD												
2020-	21 Season		Career									
Category	Games	SDSU W/L	Games	SDSU W/L								
Double-Figure Scoring	0	0-0	0	0-0								
•												
Led team in Scoring	0	0-0	0	0-0								
Led team in Rebounding	0	0-0	0	0-0								
Led team in Assists	0	0-0	0	0-0								
Multiple Three-Pointers	0	0-0	0	0-0								
One Turnover or Less	4	4-0	4	4-0								
Consecutive Games	Current	Long										
Consecutive Games Played	4	4*										
Scoring A Point	-	2*										
One Turnover or Less	4	4*										
* - Denotes an active streak												

#### RIITIFR CARFFR STATISTICS

		/	101140																
Year	G-GS	MinAvg.	FG-FGA	Pct.	3P-3PA	Pct.	FT-FTA	Pct.	OR	DR	Reb	Avg.	PF-D	AT	TO	BS	ST	Pts	Avg.
20-21	4-0	34-8.5	3-6	.500	1-2	.500	4-4	1.000	1	2	3	0.8	7-0	2	2	1	2	11	2.8

Points

Season 12 vs. St. Katherine (12/2/20)

Rebounds

Season 1 vs. St. Katherine (12/2/20)

<u>Assists</u>

Season

Field Goals

Season 4 vs. St. Katherine (12/2/20)

**Field Goals Attempted** 

9 vs. St. Katherine (12/2/20)

**Three-Point Field Goals** 

eason 4 vs. St. Katherine (12/2/20)

Three-Point FG Attempted

Season 8 vs. St. Katherine (12/2/20)

Free Throws

Season

**Free Throws Attempted** 

Season

Steals

Season 1 vs. St. Katherine (12/2/20)

**Blocked Shots** 

Season

**Minutes Played** 

Season 16:27 vs. St. Katherine (12/2/20)



# 10 • KEITH DINWIDDIE JR.

GUARD ● 6-0 ● 185 ● FRESHMAN - HS LOS ANGELES, CALIF. (FAIRFAX SENIOR HIGH)

#### **Quick Hits**

- Named a three-star recruit and one of the class of 2020's top-50 shooting guards nationally (No. 47) by Rivals.com.
- Following the 2019-20 season, he earned Western League Most Valuable Player honors as well
  as co-Player of the Year for both the All-City Open Division & All-CIF LA City Section.
- In two varsity seasons, as a junior and senior, his team went 53-8 overall, including 22-0 in Western League action which resulted in back-to-back league championships.
- As a junior, led his team to the Los Angeles City Section Open Division championship, the No. 5
  ranking in the state and No. 22 in the nation.

**Season Highlights** 

- Made his college debut vs. UC Irvine (11/27) & after settling in knocked down 3 threes in just over a minute.
- Vs. St. Katherine (12/2) drained four 3-pointers for a season-best 12 points & pulled down his first rebound.

#### **Trending**

Has made multiple threes in each of his two appearances this season.

D			2020-21 GAME-BY-GAME STATISTICS												
Opponent	GS	MP	FG	3FG	FT	O-D-R	PF	TP	Α	TO	s	В			
UČLA		DNP													
UC Irvine		4	2-4	2-3	0-0	0-0-0	0	6	0	0	0	(			
St. Katherine		16	4-9	4-8	0-0	0-1-1	1	12	0	1	0	(			
Pepperdine		DNP													
at Arizona State															
BYU															
vs. Saint Mary's															
at UNLV															
at UNLV															
Nevada															
Nevada															
at Utah State															
at Utah State															
at Air Force															
at Air Force															
Wyoming															
Wyoming															
at New Mexico															
at New Mexico															
San Jose State															
San Jose State															
at Fresno State															
at Fresno State															
Boise State															
Boise State															
Colorado State (Postponed															
Colorado State (Postponed	d)														

#### MISCELLANEOUS STATS/SDSU RECORD

2020-	21 Season		Career					
Category	Games	SDSU W/L	Games	SDSU W/L				
Double-Figure Scoring	0	0-0	0	0-0				
Led team in Scoring	0	0-0	0	0-0				
Led team in Rebounding	0	0-0	0	0-0				
Led team in Assists	0	0-0	0	0-0				
Multiple Three-Pointers	1	1-0	1	1-0				
One Turnover or Less	1	1-0	1	1-0				

Consecutive Games	Current	Lor
Consecutive Games Played	1	1
Scoring A Point	1	1
One Turnover or Less	1	

<sup>\* -</sup> Denotes an active streak

#### **DINWIDDIE JR. CAREER STATISTICS**

P1111	· · · · · · · ·	ALL AUTE	FIX A IVIII	91149															
Year	G-GS	MinAvg.	FG-FGA	Pct.	3P-3PA	Pct.	FT-FTA	Pct.	OR	DR	Reb	Avg.	PF-D	AT	TO	BS	ST	Pts	Avg.
20-21	2-0	20-10.0	6-13	.462	6-11	.545	0-0	.000	0	1	1	0.5	1-0	0	1	0	0	18	9.0

#### Points

Season 15 vs. UCLA (11/25/20)
Career 31 vs. Eastern Illinois (11/20/17)

#### Rebounds

Season 5 vs. Pepperdine (12/6/20) Career 12 vs. New Mexico (2/11/20)

#### <u>Assists</u>

Season 3 vs. St. Katherine (12-2-20) Career 9 vs. New Mexico (1/15/19)

#### **Field Goals**

Season 6 vs. UCLA (11/25/20) Career 10 vs. Eastern Illinois (11/20/17)

#### **Field Goals Attempted**

Season 15 vs. UCLA (11/25/20) Career 15 vs. UCLA (11/25/20) 15 vs. New Mexico (2/11/20)

#### **Three-Point Field Goals**

Season 3 vs. UCLA (11/25/20) Career 7 vs. Eastern Illinois (11/20/17)

#### **Three-Point FG Attempted**

Season 7 vs. UCLA (11/25/20) Career 11 vs. Eastern Illinois (11/20/17)

#### Free Throws

Career

Season 5 vs. Pepperdine (12/6/20)

5 vs. St. Katherine (12-2-20) 8 vs. Fresno State (1/1/20) 8 vs. San Diego (12/5/18)

#### Free Throws Attempted

Season 8 vs. St. Katherine (12-2-20) Career 10 vs. San Diego (12/5/18)

#### <u>Steals</u>

Season 2 vs. UC Irvine (11/27/20) 2 vs. UCLA (11/25/20) Career 5 at Boise State (2/16/20)

#### **Blocked Shots**

Season 1 vs. Pepperdine (12/6/20) 1 vs. St. Katherine (12-2-20)

Career 3 vs. Air Force (2/3/18)

#### Minutes Played

Season 31:32 vs. Pepperdine (12/6/20)
Career 37 vs. Utah State (2/1/20)



# 11 • MATT MITCHELL

FORWARD • 6-6 • 235 • SENIOR - 3L RIVERSIDE, CALIF. (ROOSEVELT HIGH)

2019-20 - first-team All-Mountain West (coaches), second-team All-Mountain West (media), second-team NABC All-District 17
Mountain West Player of the Week (11/30/20)

#### **Rankings**

- <u>MW</u> No. T-10 Steals (1.50/g); No. T-13 Free Throw Percentage (.737); No. T-18 Scoring (12 25/n)
- NCAA No. 131 Free Throws (14); No. 136 Free Throw Attempts (19); No. 173 Steals (6)

SDSU CAREER - No. 9 - Three-Point FG (140); No. 9 - Three-Point FG Attempts (393); No. 11 - Conference Victories (39); No. 13 - Free Throw Percentage (79.74); No. T-16 - Victories (76); No. 18 - Games Started (88); No. 19 - Three-Point FG Percentage (35.62); No. 20 - Free Throws (252); No. 23 - Points (1,134)

SDSU SINGLE SEASON - No. 2 - Free Throw Percentage (87.3); No. 11 - Victories (30); No. 19 - Three-Point FG Percentage (39.3)

#### **Quick Hits**

- Returns as the team's leader in scoring (12.2 ppg), FG% (.468, min. 200 att.) & steals (34) and No. 2 in rebs (4.8/g), assists (55), blocks (11), FT% (.873), 3PT% (.393) & minutes (25.7).
- 34th player in program history to score 1,000 career points & has started 88-of-103 games
- Competed in the 100th collegiate game of his career in the season opener vs UCLA (11/25) & is the 33rd player in the program's Division I era to play in 100 games.
- Among active NCAA players his 1,134-career points rank No. 75 and his 103 games played rank No. 43.

#### **Season Highlights**

- Competed in 100th collegiate game of his career in the 2020-21 season opener vs. No. 22/21 UCLA (11/25) where he led the team w/15 pts (SDSU is 22-1 when he scores at least 15 pts in a game).
- Moved into a tie for 23rd in the programs career scoring list with 11 pts vs. UC Irvine (11/27).
- Realized season-bests with three assists and 5 FTs vs. St. Katherine (12/2).
- Reached double figure scoring for the fourth time this season w/ 13 pts vs. Pepperdine (12/6) and pulled down a season-best five rebounds

#### **Trending**

- Enters today's game 60 rebounds, 20 assists and 1 steals from becoming the third player in program history to compile 1,000 points, 500 rebounds, 200 assists and 100 steals. (Trey Kell & Winston Shengard)
- Has scored in double figures in each of the team's four games this year, all wins, and for his career has done so on 61 occasions and SDSU is 47-14 in those contests.
- His 103 career games rank as the 31st most in the SDSU Division I era (1970-71).

	2020	-21 (	GAMI	E-BY-	GAN	NE STA	TIST	ICS				
Opponent	GS	MP	FG	3FG	FT	O-D-R	PF	TP	Α	ΤO	s	В
UCLA	*	31	6-15	3-7	0-1	1-2-2	3	15	2	3	2	0
UC Irvine	*	25	3-8	1-4	4-4	1-3-4	_1_	_11_	2	0	2	0
St. Katherine	*	18	2-5	1-3	5-8	0-4-4	4	10	3	4	1_	_1
Pepperdine	*	32	4-10	0-2	5-6	2-3-5	3	13	0	4	1	_1
at Arizona State												
BYU												
vs. Saint Mary's												
at UNLV												
at UNLV												
Nevada												
Nevada												
at Utah State												_
at Utah State												_
at Air Force												
at Air Force												_
Wyoming												_
Wyoming												_
at New Mexico												_
at New Mexico												
San Jose State												_
San Jose State												_
at Fresno State												_
at Fresno State												_
Boise State												
Boise State												
Colorado State (Postpo												
Colorado State (Postpo	ned)											_

#### MISCELLANEOUS STATS/SAN DIEGO STATE RECORD

2020-	21 Season		Career			
Category	Games	SDSU W/L	Games	SDSU W/L		
Double-Figure Scoring	4	4-0	61	47-14		
15-Point Games	1	1-0	23	22-1		
20-Point Games	0	0-0	8	8-0		
Led SDSU in Scoring	1	1-0	14	11-3		
Led SDSU in Rebounding	0	0-0	14	10-4		
Led SDSU in Assists	0	0-1	6	2-4		
Multiple Steals	2	2-0	24	22-2		
One Turnover or Less	1	1-0	34	26-8		

Consecutive Games	Current	Long
Double-Figure Scoring	4	7
Consecutive Games Played	103	103*
Without Fouling Out	18	21
With A Steal	4	9
One Turnover or Less	-	3

<sup>\* -</sup> Denotes an active streak

#### **MITCHELL CAREER STATISTICS**

Year	G-GS	MinAvg.	FG-FGA	Pct.	3P-3PA	Pct.	FT-FTA	Pct.	OR	DR	Reb	Avg.	PF-D	AT	TO	BS	ST	Pts	Avg.
17-18	33-32	874-26.5	116-258	.450	49-137	.358	65-85	.765	24	107	131	4.0	82-3	57	66	8	36	346	10.5
18-19	34-33	898-26.4	115-248	.405	42-128	.328	77-102	.755	18	122	140	4.1	96-4	61	67	17	23	349	10.3
19-20	32-19	823-25.7	125-267	.468	44-112	.393	96-110	.873	34	120	154	4.8	91-1	55	54	11	34	390	12.2
20-21	4-4	105-26.3	15-38	.395	5-16	.313	14-19	.737	3	12	15	3.8	11-0	7	11	2	6	49	12.3
TOTAL	103-88	2,700-26.2	371-847	.438	140-393	.356	252-316	.797	79	361	440	4.3	280-8	180	198	28	99	1134	11.0

2 vs. St. Katherine (12/2/20)

1 vs. St. Katherine (12/2/20) Season

Assists

Season

Field Goals

1 vs. St. Katherine (12/2/20)

**Field Goals Attempted** 

Season 3 vs. St. Katherine (12/2/20)

**Three-Point Field Goals** 

Season

Three-Point FG Attempted
Season 1 vs. St. Katherine (12/2/20) 1 vs. UC Irvine (11/27/20)

Free Throws

**Free Throws Attempted** 

Season

**Steals** Season

**Blocked Shots** 

Season

Minutes Played

5:21 vs. St. Katherine (12/2/20) Season



# 12 • CHE EVANS

FORWARD • 6-5 • 210 • FRESHMAN - HS PHILADELPHIA, PA. (NEUMANN-GORETTI HIGH)

#### **Quick Hits**

- Pronounced shay.
- A four-start recruit by ESPN and Scout.com, and three-star talent by Rivals.com and 247Sports.com
- Named one of the class of 2020's top-50 small forwards nationally by ESPN (No. 45), Rivals.com (No. 49) and 247Sports.com (No. 38).
- As a senior was a member of the Neumann-Goretti team which posted a 24-4 record, 14-2 in conference play and won the Philadelphia Catholic League championship.
- As a junior, while attending Dulaney High School in Baltimore, Md., averaged 20.5 points, eight rebounds and six assists per game and led the team to the Class 4A North Region championship.

#### Season Highlights

- Made his college debut vs. UC Irvine (11/27) playing 2+ minutes.
- Played a season-high five minutes, score his first points & grabbed his first rebound vs. St. Katherine (12/2).

ZUZU-ZT DAML-DT-DAML STATISTICS													
Opponent UCLA	GS	MP DNP	FG	3FG	FT	O-D-R	PF	TP	A	TO	S	В	
UC Irvine		3	0-1	0-1	0-0	0-0-0	1	0	0	0	0	0	
St. Katherine		5	1-3	0-1	0-0	0-1-1	0	2	0	0	0	0	
Pepperdine Pepperdine		DNP		- 0 1	- 0 0	011			_	<u> </u>	<u> </u>	_	
at Arizona State		Ditti										_	
BYU												_	
vs. Saint Mary's												_	
at UNLV													
at UNLV												_	
Nevada													
Nevada												_	
at Utah State												_	
at Utah State												_	
at Air Force												_	
at Air Force												_	
Wyoming												_	
Wyoming												_	
at New Mexico												_	
at New Mexico												_	
San Jose State San Jose State									_	_	_	—	
at Fresno State												—	
at Fresno State									_	_	_	_	
Boise State									_	_	_	_	
Boise State									_			_	
Colorado State (Postpo	nned)								_			_	
Colorado State (Postpo												_	
												_	

2020-21 GAME-RY-GAME STATISTICS

MISCELLANEOUS STATS/SAN DIEGO STATE RECORD											
2020-	·21 Season		Career								
Category	Games	SDSU W/L	Games	SDSU W/L							
Double-Figure Scoring	0	0-0	0	0-0							
15-Point Games	0	0-0	0	0-0							
Led SDSU in Scoring	0	0-0	0	0-0							
Led SDSU in Rebounding	0	0-0	0	0-0							
Led SDSU in Assists	0	0-0	0	0-0							
Multiple Steals	0	0-0	0	0-0							
One Turnover or Less	2	2-0	2	2-0							


Consecutive Games	Current	Lone
Consecutive Games Played	2	2
Without Fouling Out	2	2
Scoring A Point	1	1
One Turnover or Less	2	2

#### **EVANS CAREER STATISTICS**

	10 4/11/		<u> </u>																
Year	G-GS	MinAvg.	FG-FGA	Pct.	3P-3PA	Pct.	FT-FTA	Pct.	OR	DR	Reb	Avg.	PF-D	AT	TO	BS	ST	Pts	Avg.
20-21	2-0	8-4.0	1-4	.250	0-2	.000	0-0	.000	0	1	1	0.5	1-0	0	0	0	0	2	1.0

# SEASON/CAREER HIGHS Points Season Rebounds Season Assists Season Field Goals Season Field Goals Attempted Season Three-Point Field Goals Season Three-Point FG Attempted Season Free Throws Season Free Throws Season Free Throws Attempted Season Blocked Shots Season Minutes Played

3:44 vs. St. Katherine (12-2-20)



# 14 • CADE ALGER

FORWARD • 6-9 • 190 • REDSHIRT FRESHMAN - TR RIPON, CALIF. (RIPON CHRISTIAN HIGH/SEATTLE U)

#### **Quick Hits**

- Spent 2019-20 as a redshirt at Seattle U.
- As a high school senior averaged 18.0 points, 13.2 rebounds and 3.0 assists (according to Max-Preps.com) and finished his career with more than 1,000 points.
- Led his team to a 20-11 record, 10-2 in Trans Valley League (TVL) play, and a birth in the CIF state tournament in 2018-19 and a two-time first-team All-TVL selection.
- In his senior year (2018-19) was named a first-team Front Row Preps All-Region and CallHiSports.
   com All-State performer as well as D5 Scholar Athlete of the Year.
- As a junior, led team to the CIF Sac-Joaquin Division 6 Section championship, was named Modesto Bee All-District Team and earned the CIF Sac-Joaquin Sportsmanship Award.
- Named Ripon Christian's team MVP as a sophomore and senior.

#### **Season Highlights**

- Made his college debut vs. UC Irvine (11/27) after redshirting at Seattle U in 2019-20.
- Saw a season-high 3:44 of court time vs. St. Katherine (12/2).

	LULU		74									
Opponent	GS	MP	FG	3FG	FT	O-D-R	PF	TP	Α	TO	S	В
UCLA		DNP										
UC Irvine		1_	0-0	0-0	0-0	0-0-0	0	0	0	0	0	0
St. Katherine		4	0-0	0-0	0-0	0-0-0	0	0	0	1	0	0
Pepperdine		DNP										
at Arizona State												_
BYU												
vs. Saint Mary's												
at UNLV												
at UNLV												_
Nevada												_
Nevada												_
at Utah State												
at Utah State												
at Air Force												_
at Air Force												_
Wyoming												_
Wyoming												
at New Mexico												
at New Mexico												
San Jose State												_
San Jose State												_
at Fresno State												
at Fresno State												
Boise State												
Boise State												_
Colorado State (Postpo	ned)											
Colorado State (Postpo	ned)											

2020-21 GAME-BY-GAME STATISTICS

MISCELLANEOUS	STATS/SA	N DIEGO STAT	TE RECORD	
2020-2	21 Season Games	SDSU W/L	Career Games	SDSU W/L
Double-Figure Scoring	0	0-0	0	0-0
15-Point Games	0	0-0	0	0-0
Led SDSU in Scoring	0	0-0	0	0-0
Led SDSU in Rebounding	0	0-0	0	0-0
Led SDSU in Assists	0	0-0	0	0-0
Multiple Three-Pointers	0	0-0	0	0-0
One Turnover or Less	2	2-0	2	2-0
Consecutive Games	Current	Long		
Consecutive Games Played	2	2*		
Without Fouling Out	2	2*		
Scoring A Point				
At Least One Three-Pointer				
One Turnover or Less	2	2*		
* Danatas an activa strauk				

\* - Denotes an active streak

A I /	חזי		DEED	CTAT	ICTI <i>C</i> C
ΔΙ	7 F K	LΔ	KFFK	>IAI	ISTICS

	47		<del></del>																
Year	G-GS	MinAvg.	FG-FGA	Pct.	3P-3PA	Pct.	FT-FTA	Pct.	OR	DR	Reb	Avg.	PF-D	AT	TO	BS	ST	Pts	Avg.
20-21	2-0	5-2.5	0-0	.000	0-0	.000	0-0	.000	0	0	0	0.0	0-0	0	1	0	0	0	0.0

#### Points

Season 17 vs. Pepperdine (12/6/20) Career 19 at BYU (11/9/19)

#### Rebounds

Season 5 vs. Pepperdine (12/6/20) Career 9 vs. UNLV (2/22/20) 9 at New Mexico (1/29/20)

#### **Assists**

Season 1 vs. St. Katherine (12/2/20) 1 vs. UC Irvine (11/27/20) Career 3 vs. Fresno State (3/6/19) 3 vs. CSUN (1/1/19)

#### **Field Goals**

Season 6 vs. Pepperdine (12/6/20) ) Career 7 at BYU (11/9/19)

#### Field Goals Attempted

Season 12 vs. Pepperdine (12/6/20) Career 12 vs. Pepperdine (12/6/20)

#### **Three-Point Field Goals**

Season 3 vs. St. Katherine (12/2/20)
3 vs. UCLA (11/25/20)
Career 5 vs. Air Force (3/5/20)
5 vs. BYU (11/9/19)

#### **Three-Point FG Attempted**

Season 6 vs. Pepperdine (12/6/20) 6 vs. St. Katherine (12/2/20) Career 10 vs. Air Force (3/5/20) 10 vs. LIU (11/22/19)

#### Free Throws

Season 4 vs. Pepperdine (12/6/20)
Career 7 vs. Texas Southern (11/14/18)

#### **Free Throws Attempted**

Season 5 vs. Pepperdine (12/6/20) 5 vs. St. Katherine (12/2/20) Career 7 vs. Texas Southern (11/14/18)

#### Steals

Season 2 vs. St. Katherine (12/2/20) Career 4 vs. Jackson State (11/27/18)

#### Blocked Shots

Season

Career 1 - 8x, last at San Diego (11/20/19)

#### **Minutes Played**

Season 32:10 vs. UCLA (11/25/20) Career 37 at California (12/8/18)



# 20 • JORDAN SCHAKEL

GUARD ● 6-6 ● 200 ● SENIOR - 3L
TORRANCE, CALIF. (BISHOP MONTGOMERY HIGH)
2019-20 - Continental Tires Las Vegas Invitational All-Tournament Team

#### **Rankings**

- <u>MW</u> No. T-3 Free Throw Percentage (.929); No. T-6 Three-Point FG (2.0/g); No. T-14 Scoring (12.75/n)
- NCAA No. 55 Free Throw Percentage (.929); No. 149 Three-Point FG Attempts (22);
   No. 160 Three-Point FG (8); No. 164 Free Throws (13); No. 216 Three-Point FG per game (2.00/a)
- SDSU CAREER No. 2 Free Throw Percentage (85.59);
  - No. 3 Three-Point FG Percentage (40.65); No. 7 Three-Point Field Goals (150); No. 11 - Three-Point FG Attempts (369); No. 16 - Conference Victories (33)
- SDSU SINGLE SEASON No. 6 Three-Point FG Percentage (43.6 in 2020);
- No. 13 Three-Point FG Percentage (41.5 in 2019); No. 11 Victories (30):
- No. 11 Three-Point Field Goals (71 in 2020); No. 18 Three-Point FG Attempts (163);
- No. 27 Three-Point FG Percentage (38.3 in 2018)

#### **Quick Hits**

- Pronounced SHACK-ul
- Entering 2020-21, 70.6 percent (142-of-201) of career buckets are from three-point range.
- Has hit multiple three pointers in 43 games in his career entering 2020-21 and the Aztecs are 35-8 in those games.
- A spot-up shooter who can get to the rim and has improved defensively.
- Entering 2020-21 has played 1,955 career minutes and committed just 41 turnovers (a 0.84 turnovers per 40 minutes played) and a better than 1.6:1 assist-to-turnover ratio.
- Reached double figure scoring in 20-of-32 games in 2019-20 after reaching that plateau 10 times in the previous two seasons (61 games).
- His .407 career three-point FG percentage ranks No. 29 nationally among active players.

#### Season Highlights

- Led team w/15 pts vs. No. 22/21 UCLA (11/25). In 31 double digit scoring games, SDSU is 28-3.
   Sank multiple threes for the 44th time (SDSU is 36-8 in those games).
- Vs. St. Katherine (12/2) paced the offense with 16 points and has a season-best two steals.
- Led the team, and had season-bests with five rebounds and 17 points vs. Pepperdine (12/6). It
  was the 11th time in his career he has scored 15 or more points and in those games, SDSU is 10-1.

#### **Trending**

- With 69 career wins, is two from cracking the programs top-20 in the category and three games from becoming the 14 player in program's DI era (1970-71) to appear in 100 contests.
- Prior to the Pepperdine game, 77.8 percent of his buckets were from the bonus distance and for his
  career 70.9 percent of his scoring out put had been from beyond the arc (149-of-363).
- Versus Pepperdine (12/6) made five two-point buckets and one three pointer. It marked just
  the seventh time, in 97 career games, that he made three-plus more two-point buckets than
  three-pointers.

2020-21 GAME-BY-GAME STATISTICS													
Opponent	GS	MP	FG	3FG	FT	O-D-R	PF	TP	Α	TO	s	В	
UCLA	*	32	4-8	3-5	4-4	0-3-3	3	15	0	0	0	0	
UC Irvine	*	24	1-7	1-5	0-0	0-2-2	2	3	1	1	1	0	
St. Katherine	*	22	4-8	3-6	5-5	0-3-3	1	16	1	1	2	0	
Pepperdine Pepperdine	*	31	6-12	1-6	4-5	1-4-5	0	17	0	2	1	0	
at Arizona State													
BYU													
vs. Saint Mary's													
at UNLV													
at UNLV													
Nevada													
Nevada													
at Utah State													
at Utah State													
at Air Force													
at Air Force													
Wyoming													
Wyoming													
at New Mexico													
at New Mexico													
San Jose State													
San Jose State													
at Fresno State													
at Fresno State													
Boise State													
Boise State													
Colorado State (Postp													
Colorado State (Postp	oned)												

#### MISCELLANEOUS STATS/SAN DIEGO STATE RECORD

2020-	·21 Season		Career	
Category	Games	SDSU W/L	Games	SDSU W/L
Double-Figure Scoring	3	3-0	33	30-3
15-Point Games	3	3-0	11	10-1
Led SDSU in Scoring	3	3-0	8	7-1
Led SDSU in Rebounding	0	0-0	7	6-1
Led SDSU in Assists	0	0-0	2	0-2
Multiple Three-Pointers	2	2-0	45	37-8
One Turnover or Less	3	3-0	87	64-23

Consecutive Games	Current	Long
Consecutive Games Played	45	51
Without Fouling Out	9	29
Scoring A Point	4	20
At Least One Three-Pointer	4	13
One Turnover or Less	-	36

<sup>\* -</sup> Denotes an active streak

#### SCHAKEL CAREER STATISTICS

Year	G-GS	MinAvg.	FG-FGA	Pct.	3P-3PA	Pct.	FT-FTA	Pct.	OR	DR	Reb	Avg.	PF-D	AT	TO	BS	ST	Pts	Avg.
17-18	33-0	455-13.8	33-100	.330	27-78	.346	13-19	.684	18	50	68	2.1	66-1	19	9	3	12	106	3.2
18-19	28-16	629-23.3	63-137	.460	44-102	.431	35-42	.833	19	81	100	3.7	82-5	29	14	4	22	205	7.6
19-20	32-31	849-26.5	105-232	.453	71-163	.436	38-41	.927	22	88	110	3.4	66-1	18	17	2	27	319	10.0
20-21	4-4	109-27.3	15-35	.429	8-22	.364	13-14	.929	1	12	13	3.3	6-0	2	4	0	4	51	12.8
TOTAL	97-51	2,064-21.3	216-508	.425	150-369	.407	101-118	.856	62	231	293	3.0	223-7	69	45	9	65	683	7.0

Points

Season Career

2 vs. Texas Southern (11/5/19)

Rebounds

Season 1 vs. UC Irvine (11/27/20) Career 1 vs. UC Irvine (11/27/20)

<u>Assists</u>

Season 1 vs. St. Katherine (12-2-20) Career 1 vs. St. Katherine (12-2-20) 1 vs. New Mexico (2/11/20)

1 vs. Cal Poly (12/28/19)

#### Field Goals

Season Career

1 vs. Texas Southern (11/5/19)

#### **Field Goals Attempted**

Season 1 vs. St. Katherine (12-2-20)
Career 2 vs. San Diego Christian (12/18/19)
2 vs. Texas Southern (11/5/19)

#### **Three-Point Field Goals**

Season Career

#### **Three-Point FG Attempted**

Season

Career 1 vs. San Diego Christian (12/18/19)

#### Free Throws

Season

Career 1 vs. Cal Poly (12/28/19)

#### **Free Throws Attempted**

Season Career

2 vs. Cal Poly (12/28/19)

#### Steals

Season Career

1 vs. Texas Southern (11/5/19)

#### **Blocked Shots**

Season Career

#### Minutes Played

Season 3:44 vs. St. Katherine (12-2-20)
Career 4 vs. San Diego Christian (12/18/19)



# 21 • JARED BARNETT

GUARD ● 6-1 ● 145 ● SOPHOMORE - SQ PLAYA VISTA, CALIF. (WESTCHESTER HIGH)

#### **Quick Hits**

- Competed in 10 games as a walk-on during the 2019-20 season.
- Was not part of the travel squad during his freshman season.
- As a senior in high school averaged 13.0 points, 6.0 assists and 3.0 rebounds (according to Max-Preps) and guided his team to a 24-5 record and a birth in the Los Angeles City Section finals in 2018-19.
- Earned second-team All-Western League honors his final year at Westchester High School.

#### Season Highlights

- Made his season debut vs. UC Irvine (11/27) and grabbed his first collegiate rebound.
- In a season-high 3:44 vs. St. Katherine (12/2) picked up his first assist and attempted his first shot of the season.

	2020	-21 (	SAMI	E-BY-	GAN	NE STA	TIST	ICS				
Opponent	GS	MP	FG	3FG	FT	O-D-R	PF	TP	Α	TO	s	E
UCLA		DNP										
UC Irvine		1_	0-0	0-0	0-0	0-1-1	0	0	0	1	0	(
St. Katherine		4	0-1	0-0	0-0	0-0-0	0	0	1	0	0	(
Pepperdine Pepperdine		DNP										
at Arizona State												
BYU												
vs. Saint Mary's												
at UNLV												
at UNLV												
Nevada												
Nevada												
at Utah State												
at Utah State												
at Air Force												
at Air Force												
Wyoming												
Wyoming												
at New Mexico												
at New Mexico												
San Jose State												
San Jose State												
at Fresno State												
at Fresno State												
Boise State												
Boise State												
Colorado State (Postpon	ed)											
Colorado State (Postpon	ed)											

MISCELLANEOUS	STATS/SA	N DIEGO STAT	TE RECORD	
2020-2	21 Season		Career	
Category	Games	SDSU W/L	Games	SDSU W/L
Double-Figure Scoring	0	0-0	0	0-0
15-Point Games	0	0-0	0	0-0
Led SDSU in Scoring	0	0-0	0	0-0
Led SDSU in Rebounding	0	0-0	0	0-0
Led SDSU in Assists	0	0-0	0	0-0
Multiple Three-Pointers	0	0-0	0	0-0
One Turnover or Less	2	2-0	12	12-0
Consecutive Games	Current	Long		
Consecutive Games Played	2	3		
Without Fouling Out	12	12*		
Scoring A Point	-	1		
At Least One Three-Pointer	-			
One Turnover or Less	12	12*		

\* - Denotes an active streak

#### **BARNETT CAREER STATISTICS**

DAKI	AELL C	AKEEK JI <i>F</i>	<u> </u>																
Year	G-GS	MinAvg.	FG-FGA	Pct.	3P-3PA	Pct.	FT-FTA	Pct.	OR	DR	Reb	Avg.	PF-D	ΑT	TO	BS	ST	Pts	Avg.
19-20	10-0	16-1.6	1-6	.167	0-1	.000	1-2	.500	0	0	0	0.0	5-0	2	2	0	1	3	0.3
20-21	2-0	5-2.5	0-1	.000	0-0	.000	0-0	.000	0	1	1	0.5	0-0	1	1	0	0	0	0.0
ΤΟΤΔΙ	12-0	21-1.8	1-7	.143	0-1	.000	1-2	.500	0	1	1	0.1	5-0	3	3	0	1	3	0.3

10 vs. Pepperdine (12/6/20) 11 at Ohio State (1/11/18)\* Career

Rebounds

6 vs. St. Katherine (12/2/20) Season 8 vs. Catholic University (12/12/17)\* Career

<u>Assists</u>

Season 3 vs. UC Irvine (11/27/20) 3 vs. UC Irvine (11/27/20) Career

Field Goals

5 vs. Pepperdine (12/6/20) Season 5 vs. Pepperdine (12/6/20)

Field Goals Attempted

6 vs. Pepperdine (12/6/20) Season 6 vs. Pepperdine (12/6/20) Career

#### **Three-Point Field Goals**

1 vs. UC Irvine (11/27/20) Career 1 vs. UC Irvine (11/27/20) 1 vs. Rutgers (12/17/18)\* 1 vs. Minnesota (1/18/18)\* 1 at Michigan (1/15/18)\* 1 at Ohio State (1/11/18)\*

1 vs. Catholic University (12/12/17)\* 1 vs. Gardner-Webb (12/9/17)\*

1 vs. Jackson State (11/20/17)\*

Three-Point FG Attempted
Season 3 vs. UC Irvine (11/27/20) 3 vs. UC Irvine (11/27/20)

Free Throws

1 vs. UCLA (11/25/20) Season 4 at Ohio State (1/11/18)\* Career

Free Throws Attempted

1 vs. UCLA (11/25/20) Career 7 at Ohio State (1/11/18)\*

Steals

3 vs. Pepperdine (12/6/20)) Season Career 3 vs. Pepperdine (12/6/20)

#### **Blocked Shots**

2 vs. Loyola Chicago (12/8/18)\* Career 2 vs. Wisconsin (2/4/18)\*

**Minutes Played** 

18:10 vs. St. Katherine (12/2/20) 25 vs. Minnesota (1/18/18)\*

\*-at Maryland



# 23 • JOSHUA TOMAIĆ

FORWARD • 6-9 • 230 • SENIOR - TR LANZAROTE, CANARY ISLANDS, SPAIN (CANARIAS ACADEMY/MARYLAND)

#### **Rankings**

- MW No. T-10 Steals (1.50/g)
- NCAA No. 173 Steals (6)

#### **Quick Hits**

- Pronounced toe-MY-itch
- When he initially signed with and competed for Maryland, he was reportedly the first Canarian to compete for an NCAA collegiate basketball program.
- Speaks Spanish, English, German and Croatian.
- Has a 7-1 wing span and can play with his back to the basket, step out and hit from long range as well as run the floor.
- A 2020 graduate of Maryland and has one season of eligibility.

#### **Season Highlights**

- Made his SDSU debut vs. No. 22/21 UCLA (11/25) & in 15 minutes grabbed 3 rebs, had 1 assist and 1 steal along with 9 pts, his highest point total since he has 11 at Ohio State (1/11/18).
- Totaled a career-best three assists vs. UC Irvine (11/27).
- Had his best rebounding game of the season with 6 vs. St. Katherine (12/2).
- Reached double figure scoring with 10 pts. vs. Pepperdine (12/6). It was the first time he reached double digits since a game at Ohio State (1-11-18), where he set his career-high w/11.

- In the first four games of the season he has 24 pts. vs. 18 total points in 16 appearances last season at Maryland.
- Among Aztecs who have double-digit shot attempts, his .733 FG percentage leads the team.
- Has logged double-digit minutes in each of the first four games this year; the second longest streak of his career, trailing only a six-game run from Jan. 4-Jan. 22, 2018.

	2020	-21 (	BAMI	E-BY-	GAN	ne sta	TIST	ICS				
Opponent	GS	MP	FG	3FG	FT	O-D-R	PF	TP	Α	TO	S	В
UCLA		15	4-5	0-1	1-1	2-1-3	4	9	1	0	1	0
UC Irvine		17	2-4	1-3	0-0	0-1-1	3	5	3	3	1	0
St. Katherine		18	0-0	0-0	0-0	0-6-6	2	0	0	0	1	0
Pepperdine Pepperdine		14	5-6	0-1	0-0	1-4-5	4	10	0	1	2	0
at Arizona State												
BYU												
vs. Saint Mary's												_
at UNLV												_
at UNLV												_
Nevada												
Nevada												
at Utah State												
at Utah State												_
at Air Force												
at Air Force												
Wyoming												
Wyoming												
at New Mexico												_
at New Mexico												_
San Jose State												
San Jose State												
at Fresno State												
at Fresno State												_
Boise State												_
Boise State												
Colorado State (Postpo	oned)											
Colorado State (Postpo	oned)											_

#### MISCELLANEOUS STATS/MARYLAND & SAN DIEGO STATE RECORD

2020-2	21 Season		Career	
Category	Games	SDSU W/L	Games	UM & SDSU W/I
Double-Figure Scoring	1	1-0	2	1-1
15+ Point Games	0	0-0	0	0-0
Led Team in Scoring	0	0-0	0	0-0
Led Team in Rebounding	0	0-0	2	2-0
Led Team in Assists	1	1-0	1	1-0
10+ Rebound Games	0	0-0	0	0-0

Consecutive Games	Current	Long
Double Figure Scoring	1	1*
With At Least One Assist	-	3
Played 30 or More Minutes	-	
Consecutive Starts	-	1

<sup>\* -</sup> Denotes an active streak

TOM	AIĆ CA	<b>REER STAT</b>	<b>FISTICS</b>														* - a	t Maryland	<u> </u>
Year	G-GS	MinAvg.	FG-FGA	Pct.	3P-3PA	Pct.	FT-FTA	Pct.	OR	DR	Reb	Avg.	PF-D	ΑT	TO	BS	ST	Pts	Avg.
17-18*	26-1	230-8.8	20-31	.645	7-15	.467	10-17	.588	17	30	47	1.8	21-0	8	10	6	0	57	2.2
18-19*	20-1	71-3.6	4-9	.444	0-1	.000	0-1	.000	5	11	16	0.8	11-0	0	5	3	0	8	0.4
19-20*	16-0	54-3.4	8-11	.727	0-2	.000	2-4	.500	4	4	8	0.5	12-0	0	0	1	0	18	1.1
20-21	4-0	64-16.0	11-15	.733	1-5	.200	1-1	1.000	3	12	15	3.8	13-0	4	4	0	6	24	6.0
TOTAL	66-2	410-63	12-66	652	0-72	2/10	12-22	565	20	57	94	12	57-0	12	10	10	2	107	1.6

## SEASON/CAREER HIGHS Rebounds Season **Assists** Season Field Goals Season **Field Goals Attempted Three-Point Field Goals** Season **Three-Point FG Attempted** Season **Free Throws** Free Throws Attempted **Steals** Season **Blocked Shots** Minutes Played 1:00 vs. St. Katherine (12-2-20) Season



# 24 • TYLER BROUGHTON

GUARD • 6-4 • 190 • FRESHMAN - HS LADERA RANCH, CALIF. (TESORO HIGH)

#### **Quick Hits**

- Twin brother Triston is a member of the San Diego State men's basketball team.
- A member of the 2019-20 practice squad, helping the team to a 30-2 record, its 12th MW crown
  and as high as a No. 4 ranking before ending the season at No. 6.
- As a high school senior (2018-19) led the team to the Sea View League (SVL) title averaging 12.0
  points and 5.0 assists (according to MaxPreps.com) and named the SVL's Most Valuable Player.
- Competed in CIF Southern Section playoffs in each of his two varsity seasons (2017-18 & 2018-19).
- Competed in the North-South Orange County All-Star basketball game in 2019.
- Son of former NBA player Chris Mills.

#### Season Highlights

• Made his career debut vs. St. Katherine (12/2).

ZUZU-ZT DAMIL-DT-DAMIL STATISTICS												
Opponent	GS	MP	FG	3FG	FT	O-D-R	PF	TP	Α	TO	S	В
UCLA		DNP										
UC Irvine		DNP										
St. Katherine		1_	0-0	0-0	0-0	0-0-0	0	0	0	0	0	0
Pepperdine		DNP										
at Arizona State												_
BYU												_
vs. Saint Mary's												
at UNLV												
at UNLV												
Nevada												
Nevada												
at Utah State												
at Utah State												
at Air Force												
at Air Force												
Wyoming												_
at New Mexico												
at New Mexico												
San Jose State												
San Jose State												
at Fresno State												
at Fresno State												
Boise State												
Boise State												
Colorado State (Postpo	ned)											
Colorado State (Postpa	ned)											_

2020-21 GAMF-BY-GAMF STATISTICS

MISCELLANEOUS	STATS/SA	N DIEGO STAT	TE RECORD	
2020-2	21 Season		Career	
Category	Games	SDSU W/L	Games	SDSU W/L
Double-Figure Scoring	0	0-0	0	0-0
15-Point Games	0	0-0	0	0-0
Led SDSU in Scoring	0	0-0	0	0-0
Led SDSU in Rebounding	0	0-0	0	0-0
Led SDSU in Assists	0	0-0	0	0-0
Multiple Three-Pointers	0	0-0	0	0-0
One Turnover or Less	1	1-0	1	1-0
Consecutive Games	Current	Long		
Consecutive Games Played	1	1*		
Without Fouling Out	1	1*		
Scoring A Point				
At Least One Three-Pointer				
One Turnover or Less	1	1*		

TVIED		CUTAN		STATISTICS
IILEK	DKUU	GHIUN	CAREER	SIAHSHUS

Year	G-GS	MinAvg.	FG-FGA	Pct.	3P-3PA	Pct.	FT-FTA	Pct.	OR	DR	Reb	Avg.	PF-D	AT	TO	BS	ST	Pts	Avg.
20-21	1-0	1-1.0	0-0	.000	0-0	.000	0-0	.000	0	0	0	0.0	0-0	0	0	0	0	0	0.0

Points

Season 9 vs. St. Katherine (12/2/20) 9 vs. UC Irvine (11/27/20) Career 16 vs. New Mexico (1/15/19)

Rebounds

Feason 7 vs. St. Katherine (12/2/20) 7 vs. UCLA (11/25/20) Career 12 vs. San Jose State (12-8-19)

Career Assists

Season 1 vs. UC Irvine (11/27/20) 1 vs. UCLA (11/25/20) Career 4 vs. San José State (3/2/19)

Field Goals

Season 4 vs. UC Irvine (11/27/20)
Career 7 vs. Grand Canyon (11/13/19)
7 vs. New Mexico (1/15/19)

**Field Goals Attempted** 

Season 7 vs. UC Irvine (11/27/20) Career 9 at San Diego (11/20/19) 9 vs. Nevada (3/15/19)

**Three-Point Field Goals** 

Season Career

**Three-Point FG Attempted** 

Season

Career 1 vs. UCLA (11/25/20)

Free Throws

Season 3 vs. St. Katherine (12/2/20) Career 5 vs. Texas Southern (11/14/18)

**Free Throws Attempted** 

Season 4 vs. St. Katherine (12/2/20) Career 6 vs. Texas Southern (11/14/18)

<u>Steals</u>

Season 1 vs. Pepperdine (12/6/20) 1 vs. UC Irvine (11/27/20) 1 vs. UCLA (11/25/20) Career 2 vs. San Diego Christian (12/18/19) 2 vs. San Jose State (12/8/19) 2 vs. Greighton (11/28/19)

**Blocked Shots** 

eason 1 vs. Pepperdine (12/6/20) 1 vs. St. Katherine (12/2/20) 1 vs. UCLA (11/25/20) Career 4 vs. San Jose State (12/8-/19)

Minutes Played

Season 20:37 vs. Pepperdine (12/6/20)
Career 32 vs. Utah State (2/9/19)



# 31 • NATHAN MENSAH

FORWARD ● 6-10 ● 230 ● JUNIOR - 2L LABADI, ACCRA, GHANA (FINDLEY PREP (NEV.))

#### **Rankings**

- <u>MW</u> No. 9 Rebounds (6.25/g); No. T-10 Offensive Rebounds (2.0/g); No. T-13 - Blocked Shots (0.75/a)
- NCAA No. 214 Rebounds (25); No. 242 Blocks (3)
- SDSU CAREER No. 16 Blocked Shots (64)

#### **Quick Hits\***

- Pronounced MEN-sq
- Started 33 straight games over two seasons before an injury ended his 2019-20 season.
- MW Ranking in 2018-19: 5th in blocks, 10th in offensive rebounds & 16th in rebounds.
- 187 total rebounds and 39 blocks rank eighth and fourth, respectively, in SDSU's Division I freshman history.
- Was on pace to set career-high in nearly every statistical category before his season came to an end after 13 games in 2019-20.

#### **Season Highlights**

- Made his first appearance since Dec. 18, 2019 & led the team w/ 7 rebs. vs. No. 22/21 UCLA (11/25) and hoisted the first three-pointer of his career.
- Scored a season-high 9 pts. (on 4-of-7 FG & 1-of-3 FT) vs. UC Irvine (11/27).
- Vs. St. Katherine (12/2), was an efficient on 3-of-6 FG & 3-of-4 FT for 9 points and led the team in rebounds (7) for the second time this season.

#### Trendina

Through four games committed one turnover in 77 minutes this year (0.5 turnovers per 40 minutes played) and has a 2:1 assist to turnover ratio.

2020-21 GAME-BY-GAME STATISTICS													
Opponent	GS	MP	FG	3FG	FT	O-D-R	PF	TP	Α	TO	S	В	
UCLA	*	19	2-5	0-1	0-0	1-6-7	4	4	1	0	1	_1	
UC Irvine	*	19	4-7	0-0	1-3	3-2-5	2	9	1	0	1	0	
St. Katherine	*	18	3-6	0-0	3-4	2-5-7	0	9	0	0	0		
Pepperdine	*	21	2-4	0-0	2-2	2-4-6	2	6	0	1	1	1	
at Arizona State													
BYU												_	
vs. Saint Mary's												_	
at UNLV													
at UNLV													
Nevada													
Nevada													
at Utah State												_	
at Utah State													
at Air Force												_	
at Air Force												_	
Wyoming												_	
Wyoming												_	
at New Mexico												_	
at New Mexico												_	
San Jose State												_	
San Jose State												_	
at Fresno State												_	
at Fresno State												_	
Boise State												_	
Boise State												_	
Colorado State (Post												_	
Colorado State (Post	ooned)											_	

0000 01 01115 BV 01115 STITISTICS

MISCELLANEOUS	STATS/SA	.n diego stat	TE RECORD	
2020-	21 Season		Career	
Category	Games	SDSU W/L	Games	SDSU W/L
Double-Figure Scoring	0	0-0	10	9-1
15-Point Games	0	0-0	1	1-0
Double-Doubles	0	0-0	3	3-0
10-Rebounding Games	0	0-0	7	7-0
Led SDSU in Scoring	0	0-0	1	1-0
Led SDSU in Rebounding	3	3-0	17	14-3
Led SDSU in Assists	0	0-0	0	0-0
One Turnover or Less	4	4-0	42	31.11

Consecutive Games	Current	Lond
Double-Figure Scoring	-	7
Double-Figure Rebounding	-	7
Consecutive Games Played	4	47
Without Fouling Out	21	20°
Scoring A Point	12	17
One Turnover or Less	5	14

One Turnover or Less

#### **MENSAH CAREER STATISTICS**

MILLIA	<u>JAII V</u>	AINEEN JIF	11131163																
Year	G-GS	MinAvg.	FG-FGA	Pct.	3P-3PA	Pct.	FT-FTA	Pct.	OR	DR	Reb	Avg.	PF-D	AT	TO	BS	ST	Pts	Avg.
18-19	34-20	642-18.9	72-133	.541	0-0	.000	46-65	.708	80	107	187	5.5	94-4	20	22	39	9	190	5.6
19-20	13-13	263-20.2	37-60	.617	0-0	.000	16-25	.640	27	62	89	6.8	30-0	4	14	22	10	90	6.9
20-21	4-4	77-19.3	11-22	.500	0-1	.000	6-9	.667	8	17	25	6.3	8-0	2	1	3	3	28	7.0
TOTAL	51-37	983-19.3	120-215	.558	0-1	.000	68-99	.687	115	186	301	5.9	132-4	26	37	64	22	308	6.0

## SEASON/CAREER HIGHS Season Rebounds Season **Assists** Season Field Goals Season **Field Goals Attempted Three-Point Field Goals** Season **Three-Point FG Attempted** Free Throws Season **Free Throws Attempted Steals** Season **Blocked Shots** Season **Minutes Played**

Season



# 32 • DEREK MORHAR

GUARD • 6-5 • 165 • FRESHMAN - HS CALABASAS, CALIF. (CALABASAS HIGH)

#### **Quick Hits**

- Pronounced MORE-har.
- Earned high school team's Most Valuable Player as a senior, averaging 17.6 points and 5.5 rebounds, and was twice named the team's Most Improved Player (as a sophomore and a junior).
- A first-team All-Marmonte League performer and Ventura County Basketball Coaches Association all-county selection as a senior.
- Won the Marmonte League championship as a junior, with a 7-1 conference record and competed in the CIF Southern Section playoffs.

ZUZU-ZT GAMIL-DT-GAMIL STATISTICS												
Opponent	GS	MP	FG	3FG	FT	O-D-R	PF	TP	Α	TO	S	В
UCLA		DNP										
UC Irvine		DNP										
St. Katherine		DNP										
Pepperdine Pepperdine		DNP										
at Arizona State												
BYU												
vs. Saint Mary's												
at UNLV												
at UNLV												
Nevada												
Nevada												
at Utah State												
at Utah State												
at Air Force												
at Air Force												
Wyoming												
at New Mexico												
at New Mexico												
San Jose State												
San Jose State												
at Fresno State												
at Fresno State												
Boise State												
Boise State												
Colorado State (Post												
Colorado State (Post	poned)											

2020-21 GAME-RY-GAME STATISTICS

## MISCELLANEOUS STATS/SAN DIEGO STATE RECORD

W/L
0-0
0-0
0-0
0-0
0-0
0-0
0-0

Consecutive Games	Current	Long
Consecutive Games Played	-	
Without Fouling Out	-	
Scoring A Point	-	
At Least One Three-Pointer	-	
One Turnover or Less	-	

#### **MORHAR CAREER STATISTICS**

Year	G-GS	MinAvg.	FG-FGA	Pct.	3P-3PA	Pct.	FT-FTA	Pct.	OR	DR	Reb	Avg.	PF-D	AT	TO	BS	ST	Pts Avg.
20-21	0-0	0-0.0	0-0	.000	0-0	.000	0-0	.000	0	0	0	0.0	0-0	0	0	0	0	0 0.0 0-0

Season 10 vs. UCLA (11/25/20) 11 vs. Brown (12/29/18) Career

Rebounds

7 vs. UC Irvine (11/27/20) Season Career 6 vs. Nevada (1/18/20) 6 vs. Grand Canyon (11/13/19)

**Assists** 

3 vs. Pepperdine (12/6/20) Season 3 vs. Pepperdine (12/6/20) Career 3 at UNLV (3/14/19)

3 at Utah State (2/26/19) 3 at Colorado State (2/12/19)

**Field Goals** 

4 vs. UCLA (11/25/20) 4 vs. UCLA (11/25/20) 4 vs. Utah State (3/7/20) 4 at BYU (11/9/19) 4 vs. New Mexico (1/15/19)

4 vs. CS Dominguez Hills (12/12/18)

Field Goals Attempted

9 vs. UCLA (11/25/20) 9 vs. UCLA (11/25/20) Career 9 at BYU (11/9/19)

**Three-Point Field Goals** 

1 vs. Pepperdine (12/6/20) 1 vs. Pepperdine (12/6/20) 1 vs. UNLV (1/26/19)

1 vs. New Mexico (1/15/19) 1 vs. Brown (12/29/18)

Three-Point FG Attempted
Season 3 vs. Pepperdine (12/6/20) Career 3 vs. Pepperdine (12/6/20)

Free Throws

4 vs. UC Irvine (11/27/20) nozna? Career 4 vs. UC Irvine (11/27/20) 4 vs. Brown (12/29/18)

**Free Throws Attempted** 

8 vs. UC Irvine (11/27/20) Season Career 8 vs. UC Irvine (11/27/20)

**Steals** 

Season 2 vs. Pepperdine (12/6/20) 4 at Colorado State (2/12/19) Career

**Blocked Shots** 

Season

2 vs. Utah State (3/7/20) 2 at UNLV (3/14/19) 2 at Utah State (2/26/19) 2 vs. Air Force (1/30/19) 2 vs. CSUN (1/1/19)

**Minutes Played** 

25:45 vs. Pepperdine (12/6/20) 26 at Utah State (2/26/19) Career 26 vs. Nevada (2/20/19)



# 33 • AGUEK AROP

FORWARD • 6-6 • 220 • JUNIOR - 2L OMAHA, NEB. (OMAHA SOUTH HIGH)

#### **Rankings**

- MW No. T-1 Offensive Rebounds (3.0/g); No. T-15 Assists (2.0/g); No. T-18 Rebounds (5.0/q)
- NCAA No. 82- Offensive Rebounds per game (3.0)

#### **Quick Hits**

- Pronounced uh-GWUK uh-ROPE
- Appeared in 53 games, all off the bench, in his first two years.
- Totaled 133 rebounds in his first two seasons (671 minutes) for an average of 7.93 boards per
- Named the 2016 Nebraska Gatorade Player of the Year after leading Omaha South Prep to a Class A state title and a 28-1 record as a junior in high school.

#### **Season Highlights**

- Got his first career start vs. No. 22/21 UCLA (11/25) where he equaled career bests with 4 FG & 9 FGA. Reached double figures for the fist time in the last 39 games (10 pts. vs. New Mexico on
- Led the team with 7 rebs. (3 Off, 4 Def). It was the first time in his 55-game career that he paced the team in the category for a game.
- Three assists led the team vs. Pepperdine (12/6), were a season-high and matched his career best.

#### **Trending**

- Leads the team & the Mountain West in offensive rebounds and ranks second on the squad in total rebs. In the last 24 games has 35 off. & 30 def. boards.
- Is the only player on the team with more offensive boards (9) than defensive (6).

2020-21 GAME-BY-GAME STATISTICS												
Opponent	GS	MP	FG	3FG	FT	O-D-R	PF	TP	Α	TO	s	В
UCLA	*	24	4-9	0-2	2-2	3-1-4	2	10	1	0	0	0
UC Irvine	*	23	0-3	0-0	4-8	3-4-7	4	4	2	1	1	0
St. Katherine		INJ										
Pepperdine	*	26	3-7	1-3	1-2	3-1-4	3	8	3	1	2	0
at Arizona State												
BYU												
vs. Saint Mary's												
at UNLV												
at UNLV												
Nevada												
Nevada												
at Utah State												
at Utah State												
at Air Force												
at Air Force												
Wyoming												
Wyoming												
at New Mexico												
at New Mexico												
San Jose State												
San Jose State												_
at Fresno State												
at Fresno State												
Boise State												
Boise State												
Colorado State (Postpo												_
Colorado State (Postpo	ned)											_

MISCELLANEOUS STATS/SAN DIEGO STATE RECORD												
2020-	21 Season	Career										
Category	Games	SDSU W/L	Games	SDSU W/L								
Double-Figure Scoring	1	1-0	3	2-1								
15-Point Games	0	0-0	0	0-0								
Led SDSU in Scoring	0	0-0	0	0-0								
Led SDSU in Rebounding	1	1-0	1	1-0								
Led SDSU in Assists	1	1-0	3	2-1								
Multiple Steals	1	1-0	3	3-0								
One Turnover or Less	3	3-0	44	30-14								

Consecutive Games	Current	Lon
Consecutive Games Played	1	1
Without Fouling Out	54	54
Scoring A Point	9	9
One Turnover or Less	7	1

\* - Denotes an active streak

<b>VBU</b>	D CA	DEED	CTAT	ISTICS
ANU				

AILOI	CAIL	<u>.LN JIAIIJ</u>	1103																
Year	G-GS	MinAvg.	FG-FGA	Pct.	3P-3PA	Pct.	FT-FTA	Pct.	OR	DR	Reb	Avg.	PF-D	AT	TO	BS	ST	Pts	Avg.
18-19	31-0	453-14.6	37-83	.446	3-15	.200	19-31	.613	34	49	83	2.7	48-1	30	26	18	17	96	3.1
19-20	22-0	218-9.9	32-64	.500	0-6	.000	5-8	.625	26	24	50	2.3	23-0	8	13	5	8	69	3.1
20-21	3-3	72-24.0	7-19	.368	1-5	.200	7-12	.583	9	6	15	5.0	9-0	6	2	0	3	22	7.3
TOTAL	56-3	743-13.3	76-166	.458	4-26	.154	31-51	.608	69	79	148	2.6	80-1	44	41	23	28	187	3.3

## SEASON/CAREER HIGHS Season Rebounds Season **Assists** Season Field Goals Season **Field Goals Attempted Three-Point Field Goals** Season **Three-Point FG Attempted** Season **Free Throws Free Throws Attempted Steals** Season **Blocked Shots** Minutes Played Season



# **42** • TRISTON BROUGHTON

GUARD ● 6-4 ● 190 ● FRESHMAN - HS LADERA RANCH, CALIF. (TESORO HIGH)

#### Quick Hits

- Twin brother Tyler is a member of the San Diego State men's basketball team.
- A member of the 2019-20 practice squad, helping the team to a 30-2 record, its 12th MW crown and as high as a No. 4 ranking before ending the season at No. 6.
- Named an All-Sea View League performer as a sophomore, junior and senior.
- Helped lead the team to the Sea View League championship as a senior (2018-19) averaging 17.0
  points, 6.0 rebounds and 4.0 assists per game.
- Competed in the CIF Southern Section playoffs in each of his three varsity seasons.
- Member of the championship team at the 2018 So Cal Elite Gary Raya Classic where he earned all-tournament honors.
- A three-year team captain.
- Son of former NBA player Chris Mills.

#### **Season Highlights**

• Made his career debut vs. St. Katherine (12/2).

			74			12 9 17 1						
Opponent	GS	MP	FG	3FG	FT	O-D-R	PF	TP	Α	TO	S	В
UČLA		DNP										
UC Irvine		DNP										
St. Katherine		1_	0-0	0-0	0-0	0-0-0	0	0	0	0	0	0
Pepperdine		DNP										
at Arizona State												_
BYU												_
vs. Saint Mary's												
at UNLV												
at UNLV												_
Nevada												_
Nevada												_
at Utah State												
at Utah State												
at Air Force												
at Air Force												_
Wyoming												_
Wyoming												
at New Mexico												
at New Mexico												
San Jose State												
San Jose State												_
at Fresno State												
at Fresno State												
Boise State												
Boise State												
Colorado State (Postpo	ned)											
Colorado State (Postpo	ned)											_

2020-21 GAME-BY-GAME STATISTICS

MISCELLANEOUS STATS/SAN DIEGO STATE RECORD												
2020-2	21 Season		Career									
Category	Games	SDSU W/L	Games	SDSU W/L								
Double-Figure Scoring	0	0-0	0	0-0								
15-Point Games	0	0-0	0	0-0								
Led SDSU in Scoring	0	0-0	0	0-0								
Led SDSU in Rebounding	0	0-0	0	0-0								
Led SDSU in Assists	0	0-0	0	0-0								
Multiple Three-Pointers	0	0-0	0	0-0								
One Turnover or Less	1	1-0	1	1-0								
Consecutive Games	Current	Long										
Consecutive Games Played	1	1*										
Without Fouling Out	1	1*										
Scoring A Point	-	<u>-</u>										
At Least One Three-Pointer	-	<u>-</u>										
One Turnover or Less	1	1*										

TRICTON	<b>BROUGHTOI</b>	M CARFFR	SULLIFICALS
INIJIUN	DRUUGHIUI	A CANEEN	DIAIIDIICO

Year	G-GS	MinAvg.	FG-FGA	Pct.	3P-3PA	Pct.	FT-FTA	Pct.	OR	DR	Reb	Avg.	PF-D	AT	TO	BS	ST	Pts	Avg.
20-21	1-0	1-1.0	0-0	.000	0-0	.000	0-0	.000	0	0	0	0.0	0-0	0	0	0	0	0	0.0

# Ucla

## GAME 1

## San Diego State 73 No. 22/21 UCLA 58

Nov. 25, 2020 | San Diego, Calif. Viejas Arena | Att: 0

SAN DIEGO (AP) — Mick Cronin might not be so eager to bring UCLA back to San Diego State anytime soon after his short-handed Bruins were given a rude welcome by the deep, disruptive Azters conched by old friend Brian Dutcher

Matt Mitchell and Jordan Schakel scored 15 points apiece and SDSU used a suffocating defense and 3-point shots to humble 22nd-ranked UCLA 73-58 on Wednesday night in the season opener for both teams

Mitchell and Schakel hit 3s early in the second half to open a 40-28 lead and the Aztecs dominated the rest of the way at empty Viejas Arena. Aguek Arop and Terrell Gomez scored 10 points each for San Diego State, which was 30-2 last season and expecting its highest seed ever in the NCAA Tournament before it was canceled due to the coronavirus pandemic.

UCLA, which played on SDSU's home court for the first time since December 1991, was without key players Jalen Hill and transfer Johnny Juzang. Chris Smith, the Bruins' only senior, committed his fourth foul midway through the second half and came out — and then fouled out with 4:47 to go. He scored 10 points, none after halftime.

Jaime Jacquez Jr. had 17 points for UCLA, and Cody Riley added 14 points and 12 rebounds. The game was part of a multi-team event that also includes Pepperdine and UC Irvine. UCLA and SDSU had been scheduled to play in a bubble in Orlando, but it fell apart. Longtime pals

Dutcher and Cronin quickly put together this event.

Mitchell and Schakel each hit three 3-pointers, and the Aztecs, picked to repeat as Mountain West Conference regular-season champions, went 9 of 23 from behind the arc

The Bruins, who went 19-12 last year and were picked to win the Pac-12 this season, played well for the first eight minutes before SDSU's defense began to take its toll.

Mitchell hit a jumper to start an 8-0 run midway through the first half that gave the Aztecs a 23-19 lead. Joshua Tomiac made a jumper and fellow senior transfer Gomez hit two free throws before Nathan Mensah sank a baseline jumper.

UCLA ended a six-minute drought when Smith made a one-handed jumper.

Jacquez made a layup to pull the Bruins to 30-28 and was fouled, but missed the free throw Arop hit a layup and two free throws in the final minute for a 34-28 halftime lead. QUOTABLE

"I just think we have great depth," Dutcher said. "We used a lot of guys, 10 guys, and we don't drop off much. This might be as deep a team as we've ever had. UCLA was short-handed. They were missing two players, potentially two starters, so I just think we wore them down. We picked them up full court the entire game and I think we just wore them down to the point where maybe they were on tired legs by the end of the game."

#### CROWD NOISE

Asked if his players were bothered by the faux crowd noise at usually raucous Viejas Arena, Cronin said: "The problem wasn't the crowd noise. The problem was San Diego State, their touahness, their execution."

#### BIG PICTURE

UCLA

Rilev

Smith

Campbell

Bernard

<u>Singleton</u>

Kyman Nwuba

Clark

TEAM

Totals

Mitchell

Pulliam

Mensah

Gomez

Tomaic

Johnson

Seiko

Butler

TEAM

Arop

Jaquez Jr

6-10 3-5

0-2 0-2

0-0 0-0

0-0 0-0

3-7

3-9 0-5 3-4

2-6

San Diego State FG 3FG

0-0 8-13 12

2-5 0-0

0-1 0-0

3-5 4-4

3-7 0-1

0-1 0-0

0-1 1-1

1-2 0-0

0-0 0-0

4-9 0-2

6-15

3-6 1-2 1-2

3-7 2-4 2-2

4-5

2-3

2-2

0-0

0-0

FT

2-2

0-0 0-1

0-0

0-0

27-58 9-23 10-12 34 21 73 16

17-43 7-21 17-24 28 18 58 10

17

14

TP

15

10

10

15 2

10 5 2 200

UCLA: Hill, a 6-10 swinaman, has right knee tendinitis and is day-to-day, Juzana, a transfer from Kentucky, has a stress reaction in his right foot and isn't expected to play this week.

San Diego State: The Aztecs used their trademark tough defense during the first half to force UCLA into 10 turnovers and a scoring drought that allowed SDSU to take the lead.



## GAME 2 San Diego State 77 **UC Irvine 58**

Nov. 27, 2020 | San Diego, Calif. Viejas Arena | Att.: 0

**SAN DIEGO** — Keshad Johnson came off the bench to tally 14 points to carry San Diego State to a 77-58 win over UC Irvine on Friday.

Johnson scored 1.3 of his career-high 1.4 points in the second half on three 3-ptrs, also a career-best, a pair of free throws and a thunderous dunk. In addition to his point output the native of Oakland, Calif., had four rebounds and a steal.

After defeating No. 22/21 UCLA 73-58 two nights earlier, the Aztecs took a little time to get going against the Anteaters.

UC Irvine led by as many as three points four times in the first 17 minutes and San Diego State didn't get more than a one-point advantage until a Trey Pulliam three with 2:55 to play in the half. The hoop sparked a 9-0 run and sent the teams to the intermission with SDSU up 34-25.

Matt Mitchell scored seven of his 11 points in the game, in the first 20 minutes for San Diego State (2-0). Pulliam also finished the half with seven points. Aguek Arop added seven rebounds.

Returning to the floor after the break, the Aztecs pushed the lead to double digits in the first two minutes of the second half and never looked back. Within seven minute the lead was up to 25 and the game was completed with SDSU ahead by 19 points.

The third stingiest defense last season, allowing just 59.5 points per game, has picked up right where it left off giving up 58 points in each of its first two game.

Jordan Schakel scored only 3 points despite coming into the contest as the Aztecs' second leading scorer at 15.0 points per game. He shot 20% from behind the arc (1 of 5).

Brad Greene had 11 points and three assists for the Anteaters (0-2). Dawson Baker added 10 points. Collin Welp had 10 points.



3-5 1-1 1-2

**UC** Irvine Butler

31

27

34

26

31

23 28

19

20

15 13

17

Sau Niedo S	tate	ru	<u> </u>	FI_	т.		<u>Ir</u>	A	10		D	INIT
Mitchell *	k	3-8	1-4	4-4	4	- 1	-11	2	0	2	0	25
Mensah *	k	4-7	0-0	1-3	5	2	9	- 1	0	1	0	19
Arop *	k	0-3	0-0	4-8	7	4	4	2	_1_	1	0	23
Pulliam *	k	4-6	1-2	0-1	2	0	9	1	0	0	0	22
Schakel *	k	1-7	1-5	0-0	2	2	3	1	1	1	0	24
Johnson		4-8	3-5	3-4	4	0	14	0	- 1	1	0	17
Tomaic		2-4	1-3	0-0	1	3	5	3	3	1	0	17
Seiko		1-4	1-2	0-0	2	3	3	2	- 1	-1	0	12
Gomez		2-5	2-5	2-2	0	0	8	1	1	2	0	16
Butler		2-5	1-2	0-0	0	2	5	1	1	1	0	16
Dinwiddie Jr.		2-4	2-3	0-0	0	0	6	0	0	0	0	4
Evans		0-1	0-1	0-0	0	1	0	0	0	0	0	3
Alger		0-0	0-0	0-0	0	0	0	0	0	0	0	1
Barnett		0-0	0-0	0-0	1	0	0	0	1	0	0	1
TEAM					3				0			
Totals	27	-58	9-23	10-12	34	21	73	16	10	5	2	200

Halftime: San Diego State 34, UC Irvine 25 FG%: UC Irvine 47.9, San Diego State 40.3, 3FG%: San Diego State 40.6, UC Irvine 27.8. FT%: San Diego State 63.6, UC Irvine 50.0. Officials: Randy McCall, Eric Curry, Deldre Carr. Technicals: Russell Turner (UC Irvine coach).



## GAME 3 San Diego State 83 St. Katherine 41

Dec. 2. 2020 | San Diego, Calif. Vieigs Areng | Att.: 0

SAN DIEGO — San Diego State's men's basketball recorded its third straight victory to open the 2020-21 season on Wednesday night defeating the University of St. Katherine Firebirds, 83-41, at Steve Fisher Court at Vieins Arena

The Aztecs (3-0) used a 39-2 run in the first half to erase an early 11-9 deficit and seize command of the game.

SDSU had four players in double-digits, led by Jordan Schakel, who posted game-highs of 16 points and four steals, while Terrell Gomez followed closely with 13 points, including 3-for-5 clip from beyond the arc. Gomez has 300 three-pointers for his career, which ranks second in the nation

Freshman Keith Dinwiddie Jr. finished with a career-high 12 points on four threes of his own and Matt Mitchell reached double figures for the 59th time in a Scarlet and Black uniform with 10 points.

SDSU outscored the undersized Firebirds by 16 points in the paint (26-10) as well as 11  $\,$ points on the fast-break (15-4) to help key the victory. In addition, the Aztecs tallied 26 points off 17 Firebirds turnovers and maintained a 40-35 edge in rebounds, including a 36-27 edge on the defensive glass. The Aztecs bench finished with 29 points, marking the third time in as many games this season the bench has scored more than 20 points in a game.

Individually, Nathan Mensah led all players with seven rebounds, while Joshua Tomaic added six boards in the win.

Both SDSU and USK got off to a sluggish start, shooting a combined 13.3 percent from the floor (2-15) during the first four minutes and change, with each side making just one field goal.

After a pair of Mitchell free throws, the Firebirds (1-0) hit consecutive threes and forged their biggest lead of the game at 8-4. Shortly thereafter, Dinwiddie answered with the first of his four

wickets, while Keshad Johnson followed with a dunk to put San Diego State on top 9-8.

The Firebirds moved back in front 11-9, at the 12:51 mark of the half, on a three pointer by Jesus Hernandez Jr. However, less than a minute later, Johnson converted an old-fashioned threepoint play, sparking the Aztecs' 39-2 outburst

Schakel scored seven points during the run, including five free throws, while Mensah added four to help give SDSU a 28-11 cushion by the 7:27 mark.

St. Katherine was held to just five more points in the half, and the Aztecs held a 48-16 advantage at intermission.

SDSU continued to pad its lead in the second half, fashioning its biggest advantage of the evening at 79-30 after a three-pointer by Mitchell with 6:42 remainin

After opening 1-for-8 from the floor, the Aztecs connected on 26 of their final 48 shots, finishing with a .482 field-goal percentage for the evening.

The Firebirds were led by Hernandez's 12 points, all from three-point range San Diego State returns to action on Sunday, Dec. 6, when it hosts Pepperdine. Tipoff is scheduled for 1:30 p.m. PT, and the contest will be aired locally on YurView (Channel 4 on Spectrum and Cox cable systems). The Aztecs and Waves have not met since the 1994-95 campaign.

St. Katherine	FG	3FG	FT	R	F	TP	Α	TO	S	В	MP
Fleming *	1-7	1-4	0-0	2	3	3	1	2	0	0	25
Fields *	3-6	0-1	0-0	4	3	6	2	2	0	0	23
Robinson Jr. *	2-11	1-5	0-0	3	1	5	2	0	0	0	21
Coleman *	0-4	0-2	0-1	4	1	0	2	5	1	0	26
Hernandez Jr *	4-9	4-7	0-0	4	- 1	12	1	2	0	0	23
Meza	0-2	0-2	0-0	2	3	0	2	1	0	0	14
Jackson	1-7	0-2	4-5	1	1	6	1	3	0	0	20
Stanford	0-1	0-0	0-0	3	2	0	0	1	0	0	9
Funk	0-0	0-0	0-0	2	1	0	1	0	0	0	11
Rhodes	2-5	1-2	2-2	2	1	7	1	0	0	0	12
Penn	0-2	0-0	0-0	2	0	0	0	0	1	0	10
Kleiner	1-2	0-1	0-0	0	2	2	0	1	0	0	3
Fukuda	0-0	0-0	0-0	0	0	0	0	0	0	0	1
Vu	0-0	0-0	0-0	0	0	0	0	0	0	0	1
TEAM				5				0			
Totals	14-56	7-26	6-8	34	19	41	13	17	2	0	200
San Diego Sto	ıte FG	3FG	FT	R	F	TP	Α	TO	s	В	MP
Mitchell *	2-5	1-3	5-8	4	4	10	3	4	ī	1	18
11 I +									<u> </u>	_:	

22

23 22

22

16

20

16

16

200

25 2

are	ru	<u> Jru</u>	rı	_ к	<u> </u>	ır	A	10		D	INLE
- 1	2-5	1-3	5-8	4	4	10	3	4	1	1	18
	3-6	0-0	3-4	7	0	9	0	0	0	1	18
	5-7	3-5	0-0	3	3	13	2	0	- 1	0	23
	3-6	0-1	0-0	-1	0	6	4	0	4	0	20
ı	4-8	3-6	5-5	3	1	16	1	1	2	0	22
ı	4-6	0-2	1-1	5	1	9	2	1	0	1	19
(	0-4	0-3	0-0	4	0	0	1	1	2	0	16
	1-1	0-0	4-4	3	3	6	1	0	1	0	14
ı	4-9	4-8	0-0	-1	- 1	12	0	- 1	0	0	16
(	0-0	0-0	0-0	6	2	0	0	0	- 1	0	18
	1-3	0-1	0-0	1	0	2	0	0	0	0	5
(	0-0	0-0	0-0	0	0	0	0	- 1	0	0	4
(	0-1	0-0	0-0	0	0	0	- 1	0	0	0	4
(	0-0	0-0	0-0	0	0	0	0	0	0	0	
(	0-0	0-0	0-0	0	0	0	0	0	0	0	1
				2				0			
27-	561	1-29	18-22	40	15	83	15	9	12	3	200
		2-5 3-6 5-7 3-6 4-8 4-6 0-4 1-1 4-9 0-0 1-3 0-0 0-1 0-0	2.5 1.3 3.6 0.0 5.7 3.5 3.6 0.1 4.8 3.6 4.6 0.2 0.4 0.3 1.1 0.0 4.9 4.8 0.0 0.0 1.3 0.1 0.0 0.0 0.1 0.0 0.1 0.0 0.0 0.0	2.5 1.3 5.8 3.6 0.0 3.7 5.7 3.5 0.0 3.6 0.1 0.0 4.8 3.6 5.5 4.6 0.2 1.1 0.4 0.3 0.0 1.1 0.0 4.4 4.9 4.8 0.0 0.0 0.0 0.0 0.1 0.0 0.0 0.0 0.0 0.0 0.1 0.0 0.0 0.1 0.0 0.0 0.1 0.0 0.0 0.0 0.0 0.0	2.5 1.3 5.8 4 3.6 0.0 3.4 7 5.7 3.5 0.0 3 3.6 0.1 0.0 1 4.8 3.6 5.5 3 4.6 0.2 1.1 5 0.4 0.3 0.0 4 1.1 0.0 4.4 3 4.9 4.8 0.0 1 0.0 0.0 0.0 0.0 1.3 0.1 0.0 1 0.0 0.0 0.0 0.0 0.1 0.0 0.0 0.0 0.1 0.0 0.0 0.0 0.0 0.0 0.0 0.0 0.0 0.0 0.0	2.5 1.3 5.8 4 4 3.6 0.0 3.4 7 0 5.7 3.5 0.0 3 3 3.6 0.1 0.0 1 0 4.8 3.6 5.5 3 1 4.6 0.2 1.1 5 1 0.4 0.3 0.0 4 0 1.1 0.0 4.4 3 3 4.9 4.8 0.0 1 1 0.0 0.0 0.0 6 2 1.3 0.1 0.0 1 0.0 0.0 0.0 0 0.1 0.0 0.0 0 0.1 0.0 0.0 0 0.1 0.0 0.0 0 0.1 0.0 0.0 0 0.1 0.0 0.0 0 0.0 0.0 0.0 0 0.0 0.0 0.0 0 0.0 0.0	2.5 1.3 5.8 4 4 10 3.6 0.0 3.4 7 0 9 5.7 3.5 0.0 3 3 13 3.6 0.1 0.0 1 0 0 4.8 3.6 5.5 3 1 16 4.6 0.2 1.1 5 1 9 0.4 0.3 0.0 4 0 0 1.1 0.0 44 3 3 6 4.9 4.8 0.0 1 1 12 0.0 0.0 0.0 6 2 0 1.3 0.1 0.0 1 0 2 0.0 0.0 0.0 0 0 0 0.1 0.0 0.0 0 0 0 0.1 0.0 0.0 0 0 0 0.0 0.0 0.0 0 0 0 0.0 0.0	2·5 1·3 5·8 4 4 10 3 3·6 0·0 3·4 7 0 9 0 5·7 3·5 0·0 3 3 13 2 3·6 0·1 0·0 1 0 6 4 4·8 3·6 5·5 3 1 16 1 4·6 0·2 1·1 5 1 9 2 0·4 0·3 0·0 4 0 0 1 1·1 0·0 4 4 3 3 6 1 1·1 0·0 4 4 3 3 6 1 4·9 4·8 0·0 1 1 12 0 0·0 0·0 0·0 6 2 0 0 0·1 3 0·1 0·0 1 0 2 0 0·0 0·0 0·0 0 0 0 0 0 0·1 0·0 0·0 0 0 0 0 0 0·1 0·0 0·0 0 0 0 0 0 0·0 0·0 0·0 0 0 0 0 0	2.5 1.3 5.8 4 4 10 3 4 3.6 0.0 3.4 7 0 9 0 0 0 5.7 3.5 0.0 3 3 13 2 0 3.6 0.1 0.0 1 0 6 4 0 4.8 3.6 5.5 3 1 16 1 1 4.6 0.2 1.1 5 1 9 2 1 1.1 0.0 44 0 3 3 6 1 0 4.9 4.8 0.0 1 1 12 0 1 0.0 0.0 0.0 6 2 0 0 0 1.3 0.1 0.0 1 0 2 0 0 0.0 0.0 0.0 0 0 0 0 1 0.1 0.0 0.0 0 0 0 0 0 1 0.1 0.0 0.0 0 0 0 0 0 1 0.0 0.0 0.0 0 0 0 0 0 0 0.0 0.0 0.0 0 0 0 0 0 0	2.5 1.3 5.8 4 4 10 3 4 1 3.6 0.0 3.4 7 0 9 0 0 0 5.7 3.5 0.0 3 3 13 2 0 1 3.6 0.1 0.0 1 0 6 4 0 4 4.8 3.6 5.5 3 1 16 1 1 2 4.6 0.2 1.1 5 1 9 2 1 0 0.4 0.3 0.0 4 0 0 1 1 2 1.1 0.0 4.4 3 3 6 1 0 1 4.9 4.8 0.0 1 1 12 0 1 0 0.0 0.0 0.0 6 2 0 0 0 1 1.3 0.1 0.0 1 0 2 0 0 0 0 0.1 0.0 0.0 0 0 0 0 1 0 0.1 0.0 0.0 0 0 0 0 1 0 0.1 0.0 0.0 0 0 0 0 0 0 0.1 0.0 0.0 0 0 0 0 0 0 0.0 0.0 0.0 0 0 0 0	2-5

Halftime: San Diego State 48, St. Katherine 16. FG%: San Diego State 48.2, St. Katherine 25.0. 3FG%: San Diego State 37.9, St. Katherine 26.9. FT%: San Diego State 81.8, St. Katherine 75.0. Officials: D.G. Nelson, Rick O'Neill, Daryl Gelinas. Technicals: none.

Halftime: San Diego State 34, UCLA 28. FG%: San Diego State 46.6, UCLA 39.5. 3FG%: San
Diego State 39.1, UCLA 33.3. FT%: San Diego State 83.3, UCLA 70.5. Officials: Randy McCall,
Verne Harris, Eric Curry. <b>Technicals:</b> none.

#### 2020-21 RECAPS AND BOX SCORES



## GAME 4 San Diego State 65 Pepperdine 60

Dec. 6, 2020 | San Diego, Calif. Viejas Arena | Att.: 0

SAN DIEGO — The San Diego State men's basketball team used a 24-4 run midway through the second half to erase a 16-point deficit and defeat the Pepperdine Waves, 65-60 on Sunday afternoon at Steve Fisher Court at Viejas Arena.

Jordan Schakel led the offense for the Aztecs (4-0) with 17 points, Matt Mitchell finished with 13 and Joshua Tomaic totaled 10 points.

Down 47-31 with 16:16 left in the game, Tomaic, Schakel and Mitchell combined to score 21 of the team's 24 points in a 12:37 span to erase the Waves (2-2) lead and forge a four-point advantage, which they would not relinquish en route to the five-point win.

San Diego State returns to action on Thursday, Dec. 10 at Arizona State. The Aztecs and Sun Devils are scheduled to tip off at 7 p.m. PT.

#### <u>Pepperdine</u> Edwards Chukwuka 5-9 2-4 8-18 1-1 38 35 4-6 1-2 <u>Altman</u> 1-2 3-10 0-5 40 Smith 6-9 0-1 0-1 26 0-0 Ball 1-3 0-1 11 Polk Jr. 0-2 0-0 0-1 0-0 0-0 TEAM Totals 23-54 7-21 7-10 27 23 San Diego State FG 3FG 4-10 0-2 Mitchell 5-6 2-4 0-0 2-2 Mensah 1-3 1-2 Pulliam 0-3 0-1 2-3 28 Schakel 6-12 1-6 4-5 31 Johnson 0-0 0-0 Seiko 0-1 0-1 6-8 20 1-7 0-5 0-0 0-0 Gomez 0-0 22 0-0 Butler Tomaic 5-6 0-1 0-0 14 TEAM 21-50 2-19 21-31 38 18 65 11 15 11 Totals

Halftime: Pepperdine 34, San Diego State 20. FG%: Pepperdine 42.6, San Diego State 42.0. 3FG%: Pepperdine 33.3, San Diego State 10.5. FT%: Pepperdine 70.0, San Diego State 67.7. Officials: Kevin Brill, Deron White, Mike O'Weill. Technicals: Smith (Pepperdine).



## GAME 5 San Diego State

Arizona State

Dec. 10, 2020 | Tempe, Ariz.

Desert Financial Arena | Att.:



## GAME 6 San Diego State BYU

Dec. 18, 2020 | San Diego, Calif. Viejas Arena | Att.:

## SAN DIEGO STATE SCHEDULE/RESULTS

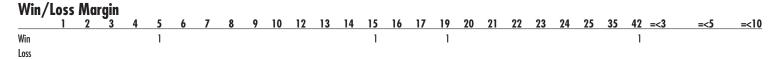
**Record: 3-0** (Home: 3-0, Away: 0-0, Neutral: 0-0) **Mountain West: 0-0** (Home: 0-0, Away: 0-0)

	SDSU					San I	Diego State	High			
Date	NR	Opponent	SD:	SU Result	W-L	Record	MW	Scorer	Rebounder	Assists	<u>Attendance</u>
Nov. 25	rv/rv	(22/21) UCLA	W	73-58	W1	1-0		Mitchell, Schakel - 15	Mensah - 7	Pulliam - 6	0
Nov. 27	rv/rv	UC IRVINE	W	77-58	W2	2-0		Johnson - 14	Arop - 7	Tomaic - 3	0
Dec. 2	rv/rv	ST. KATHERINE	W	83-41	W3	3-0		Schakel - 16	Mensah - 7	Pulliam - 4	0
Dec. 6	rv/rv	PEPPERDINE	W	65-60	W4	4-0		Schakel - 17	Mensah - 6	Arop, Gomez, Pulliam - 3	0
Dec. 10		at Arizona State									
Dec. 18		BYU									
Dec. 22		vs. Saint Mary's#									
Dec. 31		at UNLV*									
Jan. 2		at UNLV*									
<u>Jan. 7</u>		NEVADA*									
Jan. 9		NEVADA*									
Jan. 14		at Utah State*									
Jan. 16		at Utah State*									
Jan. 22		at Air Force*									
<u>Jan. 24</u>		at Air Force*									
Jan. 28		WYOMING*									
Jan. 30		WYOMING*									
Feb. 3		at New Mexico*									
Feb. 5		at New Mexico*									
<u>Feb. 8</u>		SAN JOSE STATE*									
Feb. 10		SAN JOSE STATE									
Feb. 18		at Fresno State*									
Feb. 20		at Fresno State*									
Feb. 25		BOISE STATE*									
<u>Feb. 27</u>		BOISE STATE*									
Dec. 3		COLORADO STATE* (postponed)									
Dec. 5		COLORADO STATE* (postponed)									
Mar. 10		Mountain West First Round									
Mar. 11		Mountain West Quarterfinal									
Mar. 12		Mountain West Semifinal									
Mar. 13		Mountain West Championship									
Caps denotes	s home game	# - Mott Athletics Center (San Luis Obi	sno Calif	) * — Mountain	West Game `-	Mountain West	Men's Basketha	all Championship (Thomas & A	Mack Center: Las Veaas	Nevada) SDSU NR - San Diego State r	ational rankina

Caps denotes home game. # - Mort Athletics Center (San Luis Obispo, Calif.). \* — Mountain West Game. ` - Mountain West Men's Baskerball Championship (Thomas & Mack Center; Las Vegas, Nevada). SDSU NR - San Diego State national ranking (Associated Press and USA Today coaches polls at game time). Time to the right of opponent name indicates time remaining on a game-winning shot. D - Indicates game played during the afternoon.

**Record/Attendance Summary** 

	G	W-L	Total	Average	High	
Home	4	4-0	0	0	0	
Mountain West	0	0-0	0	0	0	
Away	0	0-0	0	0	0	
Mountain West	0	0-0	0	0	0	
Neutral	0	0-0	0	0	0	
Total	0	0-0	0	0	0	
Mountain West	0	0-0	0	0	0	



# **SEASON STATISTICS**

Record: 4-0 (Home: 4-0, Away: 0-0, Neutral: 0-0)

						TOTAL			3-PTS						REBO	UNDS									
No.	Player	GP GS	Min	Avg	FG	FGA	Pct	3FG	FGA	Pct	FT	FTA	Pct	Off	Def	Tot	Avg	PF	FO	Α	TO	Blk	Stl	Pts	Avg
20	SCHAKEL, Jordan	4 4	109	27.3	15	35	.429	8	22	.364	13	14	.929	1	12	13	3.3	6	0	2	4	0	4	51	12.8
11	MITCHELL, Matt	4 4	105	26.3	15	38	.395	5	16	.313	14	19	.737	3	12	15	3.8	11	0	7	-11	2	6	49	12.3
10	DINWIDDIE JR., Keith	2 0	20	10.0	6	13	.462	6	11	.545	0	0	.000	0	1	1	0.5	1	0	0	1	0	0	18	9.0
03	GOMEZ, Terrell	4 1	81	20.3	- 11	26	.423	7	19	.368	4	4	1.000	0	7	7	1.8	5	0	8	4	0	4	33	8.3
33	AROP, Aguek	3 3	72	24.0	7	19	.368	1	5	.200	7	12	.583	9	6	15	5.0	9	0	6	2	0	3	22	7.3
31	MENSAH, Nathan	4 4	77	19.3	11	22	.500	0	1	.000	6	9	.667	8	17	25	6.3	8	0	2	1	3	3	28	7.0
00	JOHNSON, Keshad	4 0	53	13.3	9	16	.563	3	7	.429	5	10	.500	5	7	12	3.0	1	0	4	2	2	1	26	6.5
04	PULLIAM, Trey	4 4	99	24.8	10	21	.476	2	6	.333	3	6	.500	2	8	10	2.5	3	0	14	5	0	5	25	6.3
23	TOMAIC, Joshua	4 0	64	16.0	11	15	.733	1	5	.200	1	1	1.000	3	12	15	3.8	13	0	4	4	0	6	24	6.0
05	BUTLER, Lamont	4 0	34	8.5	3	6	.500	1	2	.500	4	4	1.000	1	2	3	0.8	7	0	2	2	1	2	11	2.8
02	SEIKO, Adam	4 0	66	16.5	1	10	.100	1	7	.143	6	8	.750	2	- 11	13	3.3	7	0	6	3	0	5	9	2.3
12	EVANS, Che	2 0	8	4.0	1	4	.250	0	2	.000	0	0	.000	0	1	1	0.5	1	0	0	0	0	0	2	1.0
42	BROUGHTON, Triston	1 0	1	1.0	0	0	.000	0	0	.000	0	0	.000	0	0	0	0.0	0	0	0	0	0	0	0	0.0
14	ALGER, Cade	2 0	5	2.5	0	0	.000	0	0	.000	0	0	.000	0	0	0	0.0	0	0	0	1	0	0	0	0.0
<u>21</u>	BARNETT, Jared	2 0	5	2.5	0	1	.000	0	0	.000	0	0	.000	0	1	1	0.5	0	0	1	1	0	0	0	0.0
24	BROUGHTON, Tyler	1 0	1	1.0	0	0	.000	0	0	.000	0	0	.000	0	0	0	0.0	0	0	0	0	0	0	0	0.0
	TEAM													6	6	12	3.0	0			3			0	
SAN	DIEGO STATE	4			100	226	.442	35	103	.340	63	87	.724	40	103	143	35.8	72	0	56	44	8	39	298	<u>74.5</u>
<u>OPP</u>	ONENTS	4			77	201	.383	26	86	.302	37	56	.661	29	98	127	31.8	78	2	51	73	10	11	217	<u>54.2</u>

SCORE BY PERIODS:	1 st	2nd	Total
SAN DIEGO STATE	136	162	-298
OPPONENTS	103	114	-917

# **HOME/AWAY STATISTICS**

Home: 4-0

					TOTAL			3-PTS						REBO	UNDS									
No.	Player	GP GS	Min Avg	FG	FGA	Pct	3FG	FGA	Pct	FT	FTA	Pct	Off	Def	Tot	Avg	PF	FO	Α	TO	Blk	Stl	Pts	Avg
20	SCHAKEL, Jordan	4 4	109 27.3	15	35	.429	8	22	.364	13	14	.929	1	12	13	3.3	6	0	2	4	0	4	51	12.8
11	MITCHELL, Matt	4 4	105 26.3	15	38	.395	5	16	.313	14	19	.737	3	12	15	3.8	11	0	7	11	2	6	49	12.3
10	DINWIDDIE JR., Keith	2 0	20 10.0	6	13	.462	6	- 11	.545	0	0	.000	0	1	1	0.5	1	0	0	1	0	0	18	9.0
03	GOMEZ, Terrell	4 1	81 20.3	- 11	26	.423	7	19	.368	4	4	1.000	0	7	7	1.8	5	0	8	4	0	4	33	8.3
33	AROP, Aguek	3 3	72 24.0	7	19	.368	1	5	.200	7	12	.583	9	6	15	5.0	9	0	6	2	0	3	22	7.3
31	MENSAH, Nathan	4 4	77 19.3	11	22	.500	0	1	.000	6	9	.667	8	17	25	6.3	8	0	2	1	3	3	28	7.0
00	JOHNSON, Keshad	4 0	53 13.3	9	16	.563	3	7	.429	5	10	.500	5	7	12	3.0	1	0	4	2	2	1	26	6.5
04	PULLIAM, Trey	4 4	99 24.8	10	21	.476	2	6	.333	3	6	.500	2	8	10	2.5	3	0	14	5	0	5	25	6.3
23	TOMAIC, Joshua	4 0	64 16.0	- 11	15	.733	1	5	.200	1	1	1.000	3	12	15	3.8	13	0	4	4	0	6	24	6.0
05	BUTLER, Lamont	4 0	34 8.5	3	6	.500	1	2	.500	4	4	1.000	1	2	3	0.8	7	0	2	2	1	2	11	2.8
02	SEIKO, Adam	4 0	66 16.5	1	10	.100	1	7	.143	6	8	.750	2	- 11	13	3.3	7	0	6	3	0	5	9	2.3
12	EVANS, Che	2 0	8 4.0	1	4	.250	0	2	.000	0	0	.000	0	1	1	0.5	1	0	0	0	0	0	2	1.0
42	BROUGHTON, Triston	1 0	1 1.0	0	0	.000	0	0	.000	0	0	.000	0	0	0	0.0	0	0	0	0	0	0	0	0.0
14	ALGER, Cade	2 0	5 2.5	0	0	.000	0	0	.000	0	0	.000	0	0	0	0.0	0	0	0	1	0	0	0	0.0
21	BARNETT, Jared	2 0	5 2.5	0	1	.000	0	0	.000	0	0	.000	0	1	1	0.5	0	0	1	1	0	0	0	0.0
24	BROUGHTON, Tyler	1 0	1 1.0	0	0	.000	0	0	.000	0	0	.000	0	0	0	0.0	0	0	0	0	0	0	0	0.0
	TEAM												6	6	12	3.0	0			3			0	
SAN	DIEGO STATE	4		100	226	.442	35	103	.340	63	87	.724	40	103	143	35.8	72	0	56	44	8	39	298	74.5
OPP	ONENTS	4		77	201	.383	26	86	.302	37	56	.661	29	98	127	31.8	78	2	51	73	10	11	217	<b>54.2</b>

SCORE BY PERIODS:	1 st	2nd	Total
SAN DIEGO STATE	136	162	-298
OPPONENTS	103	114	-217

# WIN/LOSS STATISTICS

Wins: 4

						TOTAL			3-PTS						REBO	UNDS									
No.	Player	GP GS	Min	Avg	FG	FGA	Pct	3FG	FGA	Pct	FT	FTA	Pct	Off	Def	Tot	Avg	PF	FO	Α	TO	Blk	Stl	Pts	Avg
20	SCHAKEL, Jordan	4 4	109	27.3	15	35	.429	8	22	.364	13	14	.929	1	12	13	3.3	6	0	2	4	0	4	51	12.8
11	MITCHELL, Matt	4 4	105	26.3	15	38	.395	5	16	.313	14	19	.737	3	12	15	3.8	11	0	7	-11	2	6	49	12.3
10	DINWIDDIE JR., Keith	2 0	20	10.0	6	13	.462	6	11	.545	0	0	.000	0	1	1	0.5	1	0	0	1	0	0	18	9.0
03	GOMEZ, Terrell	4 1	81	20.3	- 11	26	.423	7	19	.368	4	4	1.000	0	7	7	1.8	5	0	8	4	0	4	33	8.3
33	AROP, Aguek	3 3	72	24.0	7	19	.368	1	5	.200	7	12	.583	9	6	15	5.0	9	0	6	2	0	3	22	7.3
31	MENSAH, Nathan	4 4	77	19.3	- 11	22	.500	0	1	.000	6	9	.667	8	17	25	6.3	8	0	2	1	3	3	28	7.0
00	JOHNSON, Keshad	4 0	53	13.3	9	16	.563	3	7	.429	5	10	.500	5	7	12	3.0	1	0	4	2	2	1	26	6.5
04	PULLIAM, Trey	4 4	99	24.8	10	21	.476	2	6	.333	3	6	.500	2	8	10	2.5	3	0	14	5	0	5	25	6.3
23	TOMAIC, Joshua	4 0	64	16.0	11	15	.733	1	5	.200	1_	1_	1.000	3	12	15	3.8	13	0	4	4	0	6	24	6.0
05	BUTLER, Lamont	4 0	34	8.5	3	6	.500	1	2	.500	4	4	1.000	1	2	3	0.8	7	0	2	2	1	2	11	2.8
02	SEIKO, Adam	4 0	66	16.5	1	10	.100	1	7	.143	6	8	.750	2	11	13	3.3	7	0	6	3	0	5	9	2.3
12	EVANS, Che	2 0	8	4.0	1_	4	.250	0	2	.000	0	0	.000	0	1_	1_	0.5	_1_	0	0	0	0	0	2	1.0
42	BROUGHTON, Triston	1 0	1	1.0	0	0	.000	0	0	.000	0	0	.000	0	0	0	0.0	0	0	0	0	0	0	0	0.0
14	ALGER, Cade	2 0	5	2.5	0	0	.000	0	0	.000	0	0	.000	0	0	0	0.0	0	0	0	1	0	0	0	0.0
21	BARNETT, Jared	2 0	5	2.5	0	1	.000	0	0	.000	0	0	.000	0	1	1	0.5	0	0	1	1	0	0	0	0.0
24	BROUGHTON, Tyler	1 0	1	1.0	0	0	.000	0	0	.000	0	0	.000	0	0	0	0.0	0	0	0	0	0	0	0	0.0
	TEAM													6	6	12	3.0	0			3			0	
SAN	DIEGO STATE	4			100	226	.442	35	103	.340	63	87	.724	40	103	143	35.8	72	0	56	44	8	39	298	<b>74.5</b>
OPP	ONENTS	4			77	201	.383	26	86	.302	37	56	.661	29	98	127	31.8	78	2	51	73	10	11	217	<b>54.2</b>

SCORE BY PERIODS:	lst	2nd	Total
SAN DIEGO STATE	136	162	-298
OPPONENTS	103	114	-217

# **QUADRANT 1 GAMES**

Record: 1-0 (Home: 1-0, Away: 0-0, Neutral: 0-0)

						TOTAL			3-PTS						REBO	UNDS									
No.	Player	GP GS	Min	Avg	FG	FGA	Pct	3FG	FGA	Pct	FT	FTA	Pct	Off	Def	Tot	Avg	PF	FO	Α	TO	Blk	Stl	Pts	Avg
11	MITCHELL, Matt	1 1	31	31.0	6	15	.400	3	7	.429	0	1	.000	0	2	2	2.0	3	0	2	3	0	2	15	15.0
20	SCHAKEL, Jordan	1 1	32	32.0	4	8	.500	3	5	.600	4	4	1.000	0	3	3	3.0	3	0	0	0	0	0	15	15.0
33	AROP, Aguek	1 1	23	23.0	4	9	.444	0	2	.000	2	2	1.000	3	1	4	4.0	2	0	1	0	0	0	10	10.0
03	GOMEZ, Terrell	1 0	20	20.0	3	7	.429	2	4	.500	2	2	1.000	0	1	1	1.0	1	0	2	3	0	1	10	10.0
23	TOMAIC, Joshua	1 0	15	15.0	4	5	.800	0	1	.000	1	1	1.000	2	1	3	3.0	4	0	1	0	0	1	9	9.0
04	PULLIAM, Trey	1 1	28	28.0	3	6	.500	1	2	.500	1	2	.500	2	2	4	4.0	2	0	6	2	0	0	8	8.0
31	MENSAH, Nathan	1 1	19	19.0	2	5	.400	0	1	.000	0	0	.000	1	6	7	7.0	4	0	1	0	1	11	4	4.0
00	JOHNSON, Keshad	1 0	13	13.0	1	2	.500	0	0	.000	0	0	.000	2	1	3	3.0	0	0	2	0	1	0	2	2.0
02	SEIKO, Adam	1 0	17	17.0	0	1	.000	0	1	.000	0	0	.000	0	3	3	3.0	1	0	1	0	0	0	0	0.0
05	BUTLER, Lamont	1 0	2	2.0	0	0	.000	0	0	.000	0	0	.000	0	0	0	0.0	1	0	0	0	0	0	0	0.0
	TEAM													2	2	4	4.0	0			2			0	
SAN	DIEGO STATE	1			27	58	.466	9	23	.391	10	12	.833	12	22	34	34.0	21	0	16	10	2	5	73	73.0
<b>OPP</b>	ONENTS	1			17	43	.395	7	21	.333	17	24	.708	7	21	28	28.0	18	1	10	15	2	_1_	58	58.0

SCORE BY PERIODS:	1 st	2nd	Total
SAN DIEGO STATE	34	39	-73
OPPONENTS	28	30	-58

## SAN DIEGO STATE THANKSGIVING CLASSIC

Record: 2-0

						TOTAL			3-PTS						REBO	UNDS									
No.	Player	GP GS	Min	Avg	FG	FGA	Pct	3FG	FGA	Pct	FT	FTA	Pct	Off	Def	Tot	Avg	PF	FO	Α	TO	Blk	Stl	Pts	Avg
<u>11</u>	MITCHELL, Matt	2 2	56	28.0	9	23	.391	4	11	.364	4	5	.800	1	5	6	3.0	4	0	4	3	0	4	26	13.0
03	GOMEZ, Terrell	2 0	36	18.0	5	12	.417	4	9	.444	4	4	1.000	0	1	1	0.5	1	0	3	4	0	3	18	9.0
20	SCHAKEL, Jordan	2 2	56	28.0	5	15	.333	4	10	.400	4	4	1.000	0	5	5	2.5	5	0	1	1	0	1	18	9.0
04	PULLIAM, Trey	2 2	50	25.0	7	12	.583	2	4	.500	1	3	.333	2	4	6	3.0	2	0	7	2	0	0	17	8.5
00	JOHNSON, Keshad	2 0	29	14.5	5	10	.500	3	5	.600	3	4	.750	4	3	7	3.5	0	0	2	1	1	1	16	8.0
33	AROP, Aguek	2 2	46	23.0	4	12	.333	0	2	.000	6	10	.600	6	5	-11	5.5	6	0	3	1	0	1	14	7.0
23	TOMAIC, Joshua	2 0	32	16.0	6	9	.667	1	4	.250	1	1	1.000	2	2	4	2.0	7	0	4	3	0	2	14	7.0
31	MENSAH, Nathan	2 2	38	19.0	6	12	.500	0	1	.000	1	3	.333	4	8	12	6.0	6	0	2	0	1	2	13	6.5
10	DINWIDDIE JR., Keith	1 0	4	4.0	2	4	.500	2	3	.667	0	0	.000	0	0	0	0.0	0	0	0	0	0	0	6	6.0
05	BUTLER, Lamont	2 0	18	9.0	2	5	.400	1	2	.500	0	0	.000	0	0	0	0.0	3	0	1	1	0	1	5	2.5
02	SEIKO, Adam	2 0	30	15.0	1	5	.200	1	3	.333	0	0	.000	2	3	5	2.5	4	0	3	1	0	1	3	1.5
12	EVANS, Che	1 0	3	3.0	0	1	.000	0	1	.000	0	0	.000	0	0	0	0.0	1	0	0	0	0	0	0	0.0
14	ALGER, Cade	1 0	1	1.0	0	0	.000	0	0	.000	0	0	.000	0	0	0	0.0	0	0	0	0	0	0	0	0.0
21	BARNETT, Jared	1 0	1	1.0	0	0	.000	0	0	.000	0	0	.000	0	1	1	1.0	0	0	0	1	0	0	0	0.0
	TEAM													4	3	7	3.5	0			2			0	
SAN	DIEGO STATE	2			52	120	.433	22	55	.400	24	34	.706	25	40	65	32.5	39	0	30	20	2	16	150	<b>75.0</b>
<u>OPP</u>	ONENTS	2			40	91	.440	12	39	.308	24	38	.632	16	50	66	33.0	36	1_	24	40	7	3	116	<u>58.0</u>

 SCORE BY PERIODS:
 1st
 2nd
 Total

 SAN DIEGO STATE
 68
 82
 -150

 OPPONENTS
 53
 63
 -1168

## 2020-21 STATISTICS

## **TEAM GAME-BY-GAME**

Opponent	Site/Date	FG-FGA	Pct	3P-3PA	Pct	FT-FTA	Pct	Off-Def	Tot	PF	AT	TO	BS	ST	1st-2nd	Pts
at (rv/rv) SDSU	Н	27-58	.466	9-23	.391	10-12	.833	12-22	34	21	16	10	2	5	34-39	73
(22/21) UCLA	11/25	17-43	.395	7-21	.333	17-24	.708	7-21	28	18	10	15	2	1	28-30	58
at (rv/rv) SDSU	Н	25-62	.403	13-32	.406	14-22	.636	13-18	31	17	14	10	0	11	34-43	77
UC Irvine	11/27	23-48	.479	5-18	.278	7-4	.500	9-29	38	19	14	25	5	2	25-33	58
at (rv/rv) SDSU	Н	27-56	.482	11-29	.379	18-22	.818	4-36	40	15	15	9	3	12	48-35	83
St. Katherine	12/2	14-56	.250	7-26	.269	6-8	.750	8-26	34	19	13	17	0	2	16-25	41
at (rv/rv) SDSU	Н	21-50	.420	2-19	.105	21-31	.667	11-27	38	18	11	15	3	11	20-45	65
Pepperdine	12/6	23-54	.426	7-21	.333	7-10	.700	5-22	27	23	14	16	3	6	34-26	60

# **TEAM GAME-BY-GAME**

## INDIVIDUAL GAME-BY-GAME (POINTS/REBOUNDS/ASSISTS)

0	0 Keshad Johnson	2 Adam Seiko	3 Terrell Gomez	4 Trey Pulliam	5 Lamont Butler	10 Keith Dinwiddie	11 Matt Mitchell	12 Che Evans	14 Cade	20 Jordan Schakel	21 Jared Barnett	23 Joshua Tomaić	24 Tyler	31 Nathan Mensah	32 Derek Morhar	33 Aguek	42 Triston
Opponent UCLA	2/3/2	0/3/1	10/1/2	8/4/6	0/0/0	(D	15/2/2	CD Evans	Alger (D	15/3/0	CD CD	9/3/1	Broughton (D	4/7/1	CD (D	Arop 10/4/1	Broughton (D
UC IRVINE	14/4/0	3/2/2	8/0/1	9/2/1	5/0/1	6/0/0	11/4/2	0/0/0	0/0/0	3/2/1	0/1/0	5/1/3	CD	9/5/1	CD	4/7/2	CD
ST. KATHERINE	9/5/2	0/4/0	13/3/2	6/1/4	6/3/1	12/1/0	10/4/3	2/1/0	0/0/0	16/3/1	0/0/1	0/6/0	0/0/0	9/7/0	CD	INJ	0/0/0
PEPPERDINE	1/0/0	6/4/2	2/3/3	2/3/3	0/0/0	12/1/0 CD	13/5/0	2/1/U CD	CD	17/5/0	CD	10/5/0	CD	6/6/0	CD	8/4/3	0/0/0 CD
at Arizona State	1/0/0	0/4/2	2/3/3	2/3/3	0/0/0	CD	13/3/0	CD	CD	17/3/0	CD	10/3/0	CD	0/0/0	CD	0/4/3	CD
•																	
BYU																	
vs. Saint Mary's #																	
at UNLV																	
at UNLV																	
NEVADA																	
NEVADA																	
at Utah State																	
at Utah State																	
at Air Force																	
at Air Force																	
WYOMING																	
WYOMING																	
at New Mexico																	
at New Mexico																	
SAN JOSE STATE																	
SAN JOSE STATE																	
at Fresno State																	
at Fresno State																	
BOISE STATE																	

COLORADO STATE (Postponed)
COLORADO STATE (Postponed)

**BOISE STATE** 

Red indicates players started. CD — Did Not Play-Coach's Decision. DND - Did Not Dress. DNT - Did Not Travel. INJ — Did Not Play-Injured. SUSP - Suspension. Caps denotes home game. # - Mott Athletics Center (San Luis Obispo, Calif.). \* — Mountain West Game. ` - Mountain West Men's Basketball Championship (Thomas & Mack Center; Las Vegas, Nevada).

## **STARTING LINEUPS**

F	F	F	G	G	W-L	Record As SDSU Starter	Season	Career*
Mitchell	Mensah	Arop	Pulliam	Schakel	3-0	Aguek Arop	3-0	3-0
F	F	G	G	G		Terrell Gomez	1-0	1-0
Mitchell	Mensah	Gomez	Pulliam	Schakel	1-0	Nathan Mensah	4-0	30-7
						Matt Mitchell	4-0	64-24
						Trey Pulliam	4-0	4-0
						Jordan Schakel	4-0	42-9

<sup>\* -</sup> Aztec career

#### 2020-21 STATISTICS

# **INDIVIDUAL SUPERLATIVES**

Category	San Diego State	Opponent
Points Scored	17 -Jordan Schakel vs. Pepperdine (12-6-20)	22 - Kessler Edwards, Pepperdine (12-6-20)
Field Goals	6 - Matt Mitchell vs. UCLA (11-25-20)/ Jordan Schakel vs. Pepperdine (12-6-20)	8 - Kessler Edwards, Pepperdine (12-6-20)
Field Goals Attempted	15 - Matt Mitchell vs. UCLA (11-25-20)	18 - Kessler Edwards, Pepperdine (12-6-20)
Highest FG Percentage (min. 5 made)	.833 (5-6) - Joshua Tomaic vs. Pepperdine (12-6-20)	.667 (6-9) - Jade Smith, Pepperdine (12-6-20)
Highest FG Percentage (min. 10 made)		
3-Point Field Goals Made	4 - Keith Dinwiddie Jr. vs. St. Katherine (12-2-20)	5 - Kessler Edwards, Pepperdine (12-6-20)
3-Point Field Goals Attempted	7 - Matt Mitchell vs. UCLA (11-25-20)	9 - Kessler Edwards, Pepperdine (12-6-20)
3-Point Field Goal Percentage (min. 4 made)	.500 (4-8) - Keith Dinwiddie Jr. vs. St. Katherine (12-2-20)	.571 (4-7) - Jesus Hernandez Jr., St. Katherine (12-2-20)
3-Point Field Goal Percentage (min. 5 made)		
Free Throws	6 - Adam Seiko vvs. Pepperdine (12-6-20)	8 - Cody Riley, UCLA (11-25-20)
Free Throws Attempted	8 - Adam Seiko vs. Pepperdine (12-6-20)	13 - Cody Reily, UCLA (11-25-20)
Free Throw Percentage (min. 7 made)		.615 (8-13) - Cody Reily, UCLA (11-25-20)
Free Throw Percentage (min. 10 made)		
Offensive Rebounds	3 - Arop vs. UCLA (11-25-20)/vs. Pepperdine (12-6-20); Arop/Mensah vs. UCI (11-27-20)	3 - Cody Riley, UCLA (11-25-20)
Defensive Rebounds	6 - Nathan Mensah vs. UCLA (11-25-20); Tomaic vs. St. Katherine (12-2-20)	9 - Cody Riley, UCLA (11-25-20)
Total Rebounds	7 - Mensah vs. UCLA (11-25-20) & vs. St. Katherine (12-2-20); Aguek Arop vs. UCI (11-27-20)	12 - Cody Riley, UCLA (11-25-20)
Assists	6 - Trey Pulliam vs. UCLA (11-25-20)	7 - Colbey Ross, Pepperdine (12-6-20)
Blocked Shots	1 - (8 times), last Mensah/Mitchell/Butler vs. Pepperdine (12-6-20)	2 - Kessler Edwards, Pepperdine (12-6-20)
Steals	4 - Trey Pulliam vs. St. Katherine (12-2-20)	2 - Kessler Edwards/Kene Chukwuka/Colbey Ross, Pepperdine (12-6-20)
Minutes Played	32:10 - Jordan Schakel vs. UCLA (11-25-20)	39:59 - Colbey Ross, Pepperdine (12-6-20)

# **TEAM SUPERLATIVES**

SDSU High	SDSU Low	Category	Opponent High	Opponent Low
83, vs. USK (12-2-20)	65, vs. Pepperdine (12-6-20)	Points Scored	60, vs. Pepperdine (12-6-20)	41, vs. USK (12-2-20)
27, vs. UCLA (11-25-20); vs. USK (12-2-20)	21, vs. Pepperdine (12-6-20)	Field Goals	23, vs. UCI (11-27-20); vs. Pepperdine (12-6-20)	14, vs. USK (12-2-20)
62, vs. UCI (11-27-20)	55, vs. Pepperdine (12-6-20)	Field Goals Attempted	56, vs. USK (12-2-20)	43, vs. UCLA (11-25-20)
.482, vs. USK (12-2-20)	.403, vs. UCI (11-27-20)	FG Percentage	.479, vs. UCI (11-27-20)	.250, vs. USK (12-2-20)
13, vs. UCI (11-27-20)	2, vs. Pepperdine (12-6-20)	3-Point Field Goals Made	7, vs. UCLA (11-25-20); vs. USK (12-2-20); vs. Pepperdine (12-6-20	) 5, vs. UCI (11-27-20)
32, vs. UCI (11-27-20)	19, vs. Pepperdine (12-6-20)	3-Point Field Goals Attempted	26, vs. USK (12-2-20)	18, vs. UCI (11-27-20)
.406, vs. UCI (11-27-20)	.105, vs. Pepperdine (12-6-20)	3-Point Field Goal Percentage	.333, vs. UCLA (11-25-20); vs. Pepperdine (12-6-20)	.269, vs. USK (12-2-20)
21, vs. Pepperdine (12-6-20)	10, vs. UCLA (11-25-20)	Free Throws Made	17, vs. UCLA (11-25-20)	6, vs. USK (12-2-20)
31, vs. Pepperdine (12-6-20)	12, vs. UCLA (11-25-20)	Free Throws Attempted	24, vs. UCLA (11-25-20)	8, vs. USK (12-2-20)
.833, vs. UCLA (11-25-20)	.636, vs. UCI (11-27-20)	Free Throw Percentage	.750, vs. USK (12-2-20)	.500, vs. UCI (11-27-20)
13, vs. UCI (11-27-20)	4, vs. USK (12-2-20)	Offensive Rebounds	9, vs. UCI (11-27-20)	5, vs. Pepperdine (12-6-20)
36, vs. USK (12-2-20)	18, vs. UCI (11-27-20)	Defensive Rebounds	29, vs. UCI (11-27-20)	21, vs. UCLA (11-25-20)
40, vs. USK (12-2-20)	34, vs. UCLA (11-25-20)	Total Rebounds	38, vs. UCI (11-27-20)	27, vs. Pepperdine (12-6-20)
21, vs. UCLA (11-25-20)	15, vs. USK (12-2-20)	Fouls	23, vs. Pepperdine (12-6-20)	18, vs. UCLA (11-25-20)
0, through four games		Fouled Out	1, vs. UCLA (11-25-20); vs. Pepperdine (12-6-20)	0, vs. UCI (11-27-20); vs. USK (12-2-20)
16, vs. UCLA (11-25-20)	11, vs. Pepperdine (12-6-20)	Assists	14, vs. UCI (11-27-20); vs. Pepperdine (12-6-20)	10, vs. UCLA (11-25-20)
15, vs. Pepperdine (12-6-20)	9, vs. USK (12-2-20)	Turnovers	25, vs. UCI (11-27-20)	15, vs. UCLA (11-25-20)
3, vs. USK (12-2-20), vs. Pepperdine (12-6-20)	2, vs. UCLA (11-25-20)	Blocked Shots	5, vs. UCI (11-27-20)	0, vs. USK (12-2-20)
12, vs. USK (12-2-20)	5, vs. UCLA (11-25-20)	Steals	6, vs. Pepperdine (12-6-20)	1, vs. UCLA (11-25-20)
48 (1st), vs. USK (12-2-20)	20, (1st) vs. Pepperdine (12-6-20)	Points/Half	34 (1st), vs. Pepperdine (12-6-20)	16 (1st), vs. USK (12-2-20)
.556 (2nd), vs. UCLA (11-25-20)	.364 (1st), vs. Pepperdine (12-6-20)	FG Percentage/Half	.520 (1st), vs. Pepperdine (12-6-20)	.200 (1st), vs. USK (12-2-20)
4, vs. UCLA (11-25-20)	2, vs. UCI (11-27-20)	Double-Figure Scorers	4, vs. USK (12-2-20); vs. Pepperdine (12-6-20)	1, vs. USK (12-2-20)
+11, vs. Pepperdine (12-6-20)	-7, vs. UCI (11-27-20)	Rebound Margin	+7, vs. UCI (11-27-20)	-11, vs. Pepperdine (12-6-20)
+32, vs. USK (12-2-20)	-14, vs. Pepperdine (12-6-20)	Halftime Scoring Margin	+14, vs. Pepperdine (12-6-20)	-6, vs. UCLA (11-25-20)

LEADS AND DEFICITS

## **BIGGEST LEADS/TIME IN LEAD/SPECIALTY STATISTICS**

				SDSU Big	Opp Big	l		SDSU in	Opp in		Po	iint	Off	TOs	2nd	Ch.	Ве	ench
Date	Opponent		SDSU Result	Lead	Lead	Ties	LC	Lead	Lead	Tied	SD	Орр	SD	Орр	SD	Орр	SD	Орр
Nov. 25	UCLA#	W	73-58	18	6	1	1	! 28:03	11:00	0:57	24	12	14	12	12	9	21	3
Nov. 27	UC Irvine #	W	77-58	28	3	7	3	! 25:54	8:56	5:10	18	22	26	11	17	6	41	29
Dec. 2	St. Katerine	W	83-41	49	4	2	5	! 33:01	2:58	4:01	26	10	26	10	4	2	29	15
Dec. 6	Pepperdine (D)	W	65-60	6	16	1	1	6:17	33:04	0:39	30	26	15	11	19	3	19	2

Caps denotes home game. ! - Game in which San Diego State never trailed in the second half. D - Game what was played during the day. # - San Diego State Thanksgiving Classic. \* — Mountain West Game. ` - Mountain West Men's Basketball Championship (Thomas & Mack Center; Las Vegas, Nevada).

**MOUNTAIN WEST GAME** 

SDSU Biggest Halftime Lead 32, vs. St. Katherine (12-2-20) SDSU Biggest Halftime Lead Lost NA SDSU Biggest Halftime Lead Lost in a Loss SDSU Biggest Halftime Deficit 14, vs. Pepperdine (12-6-20) SDSU Biggest Halftime Deficit Overcome 14, vs. Pepperdine (12-6-20) SDSU Biggest Halftime Deficit Overcome for Victory 14, vs. Pepperdine (12-6-20) SDSU Biggest Lead 49, vs. St. Katherine (12-2-20) **SDSU Biggest Lead Lost** NA SDSU Biggest Lead Lost in a Loss NA **SDSU Biggest Deficit** 16, vs. Pepperdine (12-6-20) **SDSU Biggest Deficit Overcome** 16, vs. Pepperdine (12-6-20) SDSU Biggest Deficit Overcome in a Victory 16, vs. Pepperdine (12-6-20)

## **MISCELLANEOUS STATISTICS**

	SDSU Team	Leader		Games With					Double-Doubles-	
SEASON	Points	Rebounds	Assists	10+ Pts	20+Pts	30+Pts	10+Rebs	10+Ast	Point/Reb.	Point/Ast.
Cade Alger										
Aguek Arop		1	11	1						
Jared Barnett										
Triston Broughton										
Tyler Broughton										
Lamont Butler										
Keith Dinwiddie Jr.				1						
Che Evans										
Terrell Gomez			1	2						
Keshad Johnson	1			1						
Nathan Mensah		3								
Matt Mitchell	1			4						
Derek Morhar										
Trey Pulliam			3							
Jordan Schakel	3			3						
Adam Seiko										
Joshua Tomaić			1	1						

	SDSU Team Le	ader		Games With					Double-Doubles-	
CAREER	Points	Rebounds	Assists	10+ Pts	20+Pts	30+Pts	10+Rebs	10+Ast	Point/Reb.	Point/Ast.
Cade Alger										
Aguek Arop		1	3	2						
Jared Barnett										
Triston Broughton										
Tyler Broughton										
Lamont Butler										
Keith Dinwiddie Jr.				1						
Che Evans										
Terrell Gomez			1	82	37	6		1		1
Keshad Johnson	1	1		1			1			
Nathan Mensah	1	17		10			7		3	
Matt Mitchell	16	14	7	60	8	1			1	
Derek Morhar										
Trey Pulliam			5	1						
Jordan Schakel	8	8	2	33						
Adam Seiko				1						
Joshua Tomaić			1	2						

DUNKS Season	Gm. High
Aguek Arop1	Ĭ
Keshad Johnson1	1
Joshua Tomaic1	1
Nathan Mensah1	1
TOTAL4	2
TOP SCORING PERFORMANCES	
17, Jordan Schakel vs. Pepperdine (12-6-20)	
16, Jordan Schakel vs. St. Katherine (12-2-20)	
15, Matt Mitchell vs. UCLA (11-25-20)	
15, Jordan Schakel vs. UCLA (11-25-20)	
14, Keshad Johnson vs. UC Irvine (11-27-20)	
13, Matt Mitchell vs. Pepperdine (12-6-20)	
13, Terrell Gomez, vs. St. Katherine (12-2-20)	
12, Keith Dinwiddie Jr. vs. St. Katherine (12-2-20)	
10, Joshua Tomaic vs. Pepperdine (12-6-20)	
10, Matt Mitchell, vs. St. Katherine (12-2-20)	
10, Aguek Arop vs. UCLA (11-25-20)	
10, Terrell Gomez vs. UCLA (11-25-20)	
TOP REBOUNDING PERFORMANCES	

3, Joshua Tomaic vs. Pepperdine (12-6-20) 3, Joshua Tomaic vs. UC Irvine (11-27-20)

#### **TOP 3-POINT FG PERFORMANCES**

- 4, Keith Dinwiddie Jr. vs. St. Katherine (12-2-20)
- 3, Terrell Gomez vs. St. Katherine (12-2-20)
- 3, Jordan Schakel vs. St. Katherine (12-2-20)
- 3, Matt Mitchell vs. UCLA (11-25-20)
- 3, Jordan Schakel vs. UCLA (11-25-20)
- 3, Keshad Johnson vs. UC Irvine (11-27-20)

#### TOP STEALS PERFORMANCES

- 4, Trey Pulliam vs. St. Katherine (12-2-20)
- 3, Joshua Tomaic vs. Pepperdine (12-6-20) 2, Aguek Arop vs. Pepperdine (12-6-20)
- 3, Adam Seiko vs. Pepperdine (12-6-20)
- 2, Adam Seiko vs. St. Katherine (12-2-20)
- 2, Matt Mitchell vs. UCLA (11-25-20)
- 2, Matt Mitchell vs. UC Irvine (11-27-20)
- 2, Terrell Gomez vs. UC Irvine (11-27-20)

#### **GAMES MISSED**

Aguek Arop..

 $^{\ast}$  - conference game. ^ - conference tournament game.

#### TOP ASSISTS PERFORMANCES

- 6, Trey Pulliam vs. UCLA (11-25-20)
- 4, Trey Pulliam vs. St. Katherine (12-2-20)

7, Nathan Mensah vs. St. Katherine (12-2-20)

6, Nathan Mensah vs. Pepperdine (12-6-20) 6, Joshua Tomaic vs. St. Katherine (12-2-20)

7, Aguek Arop vs. UC Irvine (11-27-20) 7, Nathan Mensah vs. UCLA (11-25-20)

- 3, Trey Pulliam vs. Pepperdine (12-6-20)
- 3, Aguek Arop vs. Pepperdine (12-6-20)

#### #0 • KESHAD JOHNSON

	Season	Career
Points	14 vs. UC Irvine, 11-27-20	14 vs. UC Irvine, 11-27-20
Rebounds	5 vs. St. Katherine, 12-2-20	10 vs. Texas Southern, 11-5-19
Assists	2 - 2x; Last vs. St. Katherine, 12-2-20	2 - 3x; Last vs. St. Katherine, 12-2-20
Steals	1 vs. UC Irvine, 11-27-20	3 vs. TX Southern, 11-5-19; vs. SD Christian, 12-18-19
Blocked Shots	1 - 2x; Last vs. St. Katherine, 12-2-20	1 - 3x; Last vs. St. Katherine, 12-2-20
Minutes	19:28 vs. St. Katherine, 12-2-20	21:00 vs. San Diego Christian, 12-18-19
10+ Rebounding Games		1 time (1-0)

#### #2 • ADAM SEIKO

	Season	Career
Points	6 vs. Pepperdine, 12-6-20	13 vs. CS Dominguez Hills, 12-12-18
Rebounds	4 - 2x; Last vs. Pepperdine, 12-6-20	5 vs. CS Dominguez Hills, 12-12-18
Assists	2 - 2x; Last vs. Pepperdine, 12-6-20	3 vs. Air Force^, 3-5-20
Steals	2 - 2x; Last vs. Pepperdine, 12-6-200	3 vs. Jackson State, 11-27-18
Blocked Shots		1 at New Mexico*, 2-5-19
Minutes	19:44 vs. Pepperdine, 12-6-20	23 - two times

#### **#3 • TERRELL GOMEZ**

	Season	Career
Points	13 vs. St. Katherine, 12-2-20	33 vs. Pepperdine+, 11-12-19
Rebounds	3 - 3x; Last vs. Pepperdine, 12-6-20	6 - 4x; Last vs. UC Irvine+, 2-22-20
Assists	3 vs. Pepperdine, 12-6-20	10 vs. UC Davis+, 2-1-18
Steals	2 vs. UC Irvine, 11-27-20	4 - 2x; Last at Portland+, 12-4-19
Minutes	23:24 vs. St. Katherine, 12-2-20	43 - 3x; Last vs. UC Davis+, 2-23-19
10+ Scoring Games	2 times (2-0)	83 times (35-48)
+ - at CSUN		

#### #4 • TREY PULLIAM

	Season	Career
Points	9 vs. UC Irvine, 11-27-20	18 at UNLV*, 1-26-20
Rebounds	4 vs. UCLA, 11-25-20	5 - 2x; Last at Nevada*, 2-28-20
Assists	6 vs. UCLA, 11-25-20	7 vs. LIU, 11-22-19
Steals	4 vs. St. Katherine, 12-2-20	4 vs. St. Katherine, 12-2-20
Blocked Shots	•	1 - 2x; Last vs. Boise State*, 1-11-20
Minutes	28:28vs. Pepperdine, 12-6-20	26:34 at UNLV*, 1-26-20
10+ Scoring Games		1 time (1-0)

#### #5 • LAMONT BUTLER

	Season/Career	
Points	6 vs. St. Katherine, 12-2-20	
Rebounds	3 vs. St. Katherine, 12-2-20	
Assists	1 - 2x; Last vs. St. Katherine, 12-2-20	
Steals	1 - 2x; Last vs. St. Katherine, 12-2-20	
Blocked Shots	1 vs. Pepperdine, 12-6-20	
Minutes	16:16 vs. UC Irvine, 11-27-20	

#### #10 • KEITH DINWIDDIE JR.

	Season/Career	
Points	12 vs. St. Katherine, 12-2-20	
Rebounds	1 vs. St. Katherine, 12-2-20	
Assists	•	
Steals		
Blocked Shots		
Minutes	16:27 vs. St. Katherine, 12-2-20	

#### #11 • MATT MITCHELL

	Season	Career
Points	15 vs. UCLA, 11-25-20	31 vs. Eastern Illinois, 11-20-17
Rebounds	5 vs. Pepperdine, 12-6-20	12 vs. New Mexico*, 1-11-20
Assists	3 vs. St. Katherine, 12-2-20	9 vs. New Mexico*, 1-15-19
Steals	2 vs. UCLA, 11-25-20; vs. UCI, 11-27-20	5 at Boise State*, 2-16-20
Blocked Shots	1 -2x; Last vs. Pepperdine, 12-6-20	3 vs. Air Force*, 2-3-18
Minutes	31:32 vs. Pepperdine, 12-6-20	36:21 vs. Utah State*, 2-1-20
10+ Scoring Games	4 times (4-0)	61 times (47-14)
20+ Scoring Games		8 times (8-0)
30+ Scoring Games		1 time (1-0)
Double-Doubles		1 time (1-0)

#### #12 • CHE EVANS

	Season/Career	
Points	2 vs. St. Katherine, 12-2-20	
Rebounds	1 vs. St. Katherine, 12-2-20	
Assists		
Steals		
Blocked Shots		
Minutes	5:21 vs. St. Katherine, 12-2-20	

#### #14 • CADE ALGER

	Season/Career	
Points		
Rebounds		
Assists		
Steals		
Blocked Shots		
Minutes	3:44 vs. St. Katherine, 12-2-20	

#### **#20 • JORDAN SCHAKEL**

	Season	Career
Points	17 vs. Pepperdine, 12-6-20	19 at Brigham Young, 11-9-19
Rebounds	5 vs. Pepperdine, 12-6-20	9 - 2x; Last: vs. UNLV*, 2-22-20
Assists	1 - 2x; Last: vs. St. Katherine, 12-2-20	3 - 2x; Last: vs. Fresno State^, 3-6-19
Steals	2 vs. St. Katherine, 12-2-20	4 vs. Jackson State, 11-27-18
Blocked Shots	·	1 - 9x; Last: at New Mexico*, 1-29-20
Minutes	32:10 vs. UCLA, 11-25-20	37 at California, 12-8-18
10+ Scoring Games	3 times (3-0)	33 times (30-3)

#### **#21 • JARED BARNETT**

	Season	Career
Points		2 vs. Texas Southern, 11-5-19
Rebounds	1 vs. UC Irvine, 11-27-20	1 vs. UC Irvine, 11-27-20
Assists	1 vs. St. Katherine, 12-2-20	1 - 3x; Last vs. St. Katherine, 12-2-20
Steals		·
Blocked Shots		1 vs. Texas Southern, 11-5-19
Minutes	3:44 vs. St. Katherine, 12-2-20	4 vs. San Diego Christian, 12-18-19

#### #23 • JOSHUA TOMAIĆ

	Season	Career
Points	10 vs. Pepperdine, 12-6-20	11 at Ohio State+, 1-11-18
Rebounds	6 vs. St. Katherine, 12-2-20	8 vs. Catholic University+, 12-12-17
Assists	3 vs. UC Irvine, 11-27-20	3 vs. UC Irvine, 11-27-20
Steals	3 vs. Pepperdine, 12-6-20	3 vs. Pepperdine, 12-6-20
Blocked Shots		2 - 2x; Last vs. Loyola Chicago+, 12-8-18
Minutes	18:10 vs. St. Katherine, 12-2-20	25 vs. Minnesota+, 1-18-18
10+ Scoring Games	1 time (1-0)	2 times (1-1)
± - at Maryland		

## #24 • TYLER BROUGHTON

	Season/Career Season/Career				
Points					
Rebounds					
Assists					
Steals					
Blocked Shots					
Minutes	1:00 vs St Katherine 12-2-20				

#### #31 • NATHAN MENSAH

	Season	Career
Points	9 - 2x; Last: vs. St. Katherine, 12-2-20	16 vs. New Mexico*, 1-15-19
Rebounds	7 - 2x; Last: vs. St. Katherine, 12-2-20	12 vs. San Jose State*, 12-8-19
Assists	1 vs. UCLA, 11-25-20; vs. UCI, 11-27-20	4 vs. San José State*, 3-2-19
Steals	1 - 3x; Last vs. Pepperdine, 12-6-20	2 - 3x; Last vs. San Diego Christian, 12-18-19
Blocked Shots	1 - 3x; Last: vs. Pepperdine, 12-6-20	4 vs. San Jose State*, 12-8-19
Minutes	20:37 vs. Pepperdine, 12-6-20	32 vs. Utah State*, 2-9-19
10+ Scoring Games		10 times (9-1)
10+ Rebounding Games		7 times (7-0)
Double-Doubles		3 times (3-0)

#### #32 • DEREK MORHAR

	Season/Career		
Points			
Rebounds			
Assists			
Assists Steals			
Blocked Shots			
Minutes			
10+ Scoring Games			

<sup>\* -</sup> Mountain West game

<sup>^ -</sup> Mountain West Tournament game

#### #33 • AGUEK AROP

	Season	Career	
Points	10 vs. UCLA, 11-25-20	11, vs. Brown, 12-29-18	
Rebounds	7 vs. UC Irvine, 11-27-20	7 vs. UC Irvine, 11-27-20	
Assists	3 vs. Pepperdine, 12-6-20	3 - 4x; Last vs. Pepperdine, 12-6-20	
Steals	2 vs. Pepperdine, 12-6-20	4, at Colorado State*, 2-12-19	
Blocked Shots		2, four times	
Minutes	25:45 vs. Pepperdine, 12-6-20	26 vs. (6/6) Nevada*, 2-20-19	
10+ Scoring Games	1 time (1-0)	2 times (2-1)	

## #24 • TRISTON BROUGHTON

	Season/Career	
Points		
Rebounds		
Assists		
Steals		
Blocked Shots		
Minutes	1:00 vs. St. Katherine, 12-2-20	

# MISCELLANEOUS STATISTICS

San Diego State's Record When...

Category	2020-21 Season	Dutcher Era	SDSU Streak	Note
ome	4-0	45-6	Won 5	SDSU is 18-1 in its last 19 and 27-2 in its last 29 home games
way		20-14	Won 12	SDSU is 75-43 in its last 118 road games; Aztecs are 73-34 in last 107 road games vs. non-AP top 25 teams
eutral		12-6	Lost 1	Aztecs have won 45 of the last 68 games at neutral sites (45-23); Won three of last five meetings with AP Top 25 teams
oring First		52-13	Won 2	SDSU is 169-47 in its last 216 games in which it has scored first. Last loss: vs. UNLV (2-22-20)
pponent Scores First	4-0	25-13	Won 4	SDSU is 14-1 in its last 15 and 96-39 in its last 135 games in which the opponent has scored first
ading at Half	3-0	64-9	Won 3	SDSU is 33-1 in its last 34 and 127-17 in its last 144 games when ahead at half; Last loss: vs. USU (3-7-20); 113-6 in last 119 at home when leading at half
riling at Half	1-0	11-15	Won 4	SDSU is 16-26 the last 42 times trailing at the half and 42-55 since the start of '10-11
d at Half		1-2	Won 1	SDSU is 8-5 in last 13 games that have been tied at half
ading with 5:00 Left	4-0	71-6	Won 33	Won 324 of last 335; 164-game winning streak snapped vs. Boise State (2-27-16); Last loss before 164-game winning streak: at Wyoming (1-9-10)
iling with 5:00 Left		3-19	Lost 1	SDSU is 10-62 in its last 72; Last win: vs. Colorado State (2-25-20)
d with 5:00 Left		3-1	Won 1	SDSU is 6-4 in last 10 outings
Overtime			Won 3	SDSU is 21-2 in its last 23 in OT; Last loss: at Cincinnati (12-17-14); Won last seven OT home games
SU Outrebounds Opp.	3-0	53-9	Won 5	SDSU is 22-1 in its last 23, 84-16 in its last 100 and 194-35 in its last 229 games.
SU is Outrebounded	1-0	20-16	Won 1	SDSU is 10-1 in its last 11 and 60-46 in its last 106 games when outrebounded; Last win: vs. UC Irvine (11-27-20)
SU Commits Fewer TOs	4-0	56-7	Won 4	SDSU is 28-1 in its last 29 and 101-14 in its last 115 when committing fewer turnovers. Last loss: vs. Utah State (3-7-20)
p. Commits Fewer TOs		17-18	Won 1	SDSU is 80-52 in its last 132 games when committing more turnovers; Last win: at Nevada (2-28-20)
SU More FT Attempts	3-0	51-5	Won 22	SDSU is 189-30 in its last 219 games in the category. Last loss: vs. Fresno State (3-6-19)
p. More FT Attempts	1-0	23-16	Won 13	SDSU is 66-47 in its last 113 games in this category. Last win: vs. Boise State (3-6-20)
SU Shoots Better than Opp.	2-0	65-4	Won 37	SDSU is 67-4 in last 71; 227-14 in last 241 with higher FG pct. Last loss: at Fresno State (1-22-19)
p. Shoots Better than SDSU	2-0	11-22	Won 2	SDSU is 45-70 since the start of '10-11 when the opponent has a higher FG pct.; Last win: vs. Pepperdine (12-6-20)
SU Shoots 50% or Better		30-1	Won 18	70-game win streak snapped at California (12-8-18). Won 82 straight at home when FG pct. >= 50.0 pct. (last loss: UNLY, 1-26-02)
SU Shoots Between 40-50%	4-0	35-13	Won 17	Since March 3, 2010, SDSU is 130-31 overall and 70-9 at home
SU Shoots 40% or Less		12-12	Lost 1	SDSU is 114-23 when shooting 38.9 pct. or better (since Jan. 31, 2015); SDSU is 94-9 since Feb. 22, 2012, at home when shooting at least 38.9 pct.
p. Shoots 50% or Better		1-10	Lost 4	Duke snapped streak of 41 straight SDSU foes to shoot less than 50 pct. in the '15 NCAA tourney
p. Shoots Between 40-50%	2-0	26-13	Won 2	Suffered six losses last season. Last loss: vs. UNLV (2-22-20); Last win: Pepperdine (12-6-20)
p. Shoots 40% or Less	2-0	50-3	Won 28	SDSU is 259-33 in last 292 times the opponent has shot 40 pct. or less;. Last loss: at Fresno State (1-22-19)
SU Bench Outscores Opp.	4-0	1-9	Won 4	SDSU is 20-1 in its last 21 and 168-33 in this category since the beginning of the 2010-11 season; Aztecs are 136-29 in last 165 games
pp. Bench Outscores SDSU	10	34-16	Won 2	SDSU is 90-50 in this category since the beginning of the 2010-11 season
•				
ISU Scores Less Than 60 ISU Scores At Least 60 & Less Than 70	1-0	1-7 18-11	Lost 1 Won 2	SDSU is 24-35 in its last 59 games when scoring less than 60 points; Last win: vs. San Jose State (12-8-19) SDSU is 74-34 in its last 108 games. Last loss: vs. UNLV (2-22-20)
SU Scores Between 70-79	2-0	25-5	Won 12	SDSU is 27-5 in last 32, 114-13 in its last 127 when scoring 70-79. Last loss: vs. Fresno State (3-6-19); 37-3 at home in last 40
SU Scores Between 80-89	1-0	22-3	Won 15	SDSU is 43-5 in its last 48 games when scoring between 80-89 points
SU Scores Between 90-99		10-0	Won 25	The Aztecs have won 25 straight games and are 35-2 since 1999-2000 when scoring 90+ points
SU Scores 100+		1-0	Won 27	The Aztecs have won 27 straight games when reaching triple digits. SDSU is 4-0 in games where it has scored 100+ points since the 1999-2000 season.
op. Scores Less Than 60	3-0	42-1	Won 3	SDSU is 44-1 in its last 45 games in the category and 166-14 in the last 180 games; Last loss: vs. Utah State (3-7-20)
55. 300 03 E033 Muli 00			11011 0	SDSU is 126-4 the last 130 home games when holding the opponent to 60 points or less
pp. Scores Less Than 50	1-0	8-0	Won 12	SDSU is 61-3 in last 64 in this category (losses: at UW, 12-7-14; vs. Wyo., 3-14-15; Little Rock, 11-21-15)
p. Scores Between 50-59	2-0	34-1	Won 2	SDSU is 34-1 in its last 35 games and 75-8 in last 83 games in this category; 68-2 in last 70 home games
p. Scores Between 60-69	1-0	21-6	Won 4	SDSU is 76-28 in the category since the start of 2010-11.
p. Scores Between 70-79		13-6	Won 4	SDSU is 29-27 in its last 56 games when allowing between 70-79 points
p. Scores Between 80-89		1-10	Lost 4	SDSU is 3-15 since the beginning of the 2010-11 season in this category.
p. Scores Between 90-99		0-3	Lost 3	SDSU snapped a 24-game losing streak in the category by winning at TCU (3-3-12)
p. Scores 100+			Lost 9	The Aztecs are 0-3 in this category since the 1999-2000 season.
earing Black		27-18	Won 1	SDSU is 13-1 in last 14 and 70-49 in its last 159 in the black uniforms; Last worn at home: vs. UNLV (2-22-20)
Wearing Alternate Black (Red Writi	ng)	11-1	Won 1	Wore at San Diego, vs. Creighton , at Colorado State, at Utah State, at Wyoming, at Fresno State, at UNLV, at UNM, at Air Force, at Boise, vs. UNLV, at UN
earing Red	2.0	2-0	Won 3	Aztecs are 17-5 in their last 22 when wearing red since the start of 2010-11; Last worn: vs. Nevada (1-18-20)
earing White Wearing Retro White	3-0	4-8	Won 3	Last wore on the road at UNIV (3-14-19); Last neutral: vs. Boise (3-6-20); 15-game win streak snapped vs. Utah State (3-7-20)  Wore vs. USD and vs. No. 2/3 Kansas in 2015-16: vs. Alabama State. Wyomina. Air Force in 2016-17: vs. Georgia and California. USU. CSU in 2017-18
		3-1	Won 2	Wore vs. USD and vs. No. 2/3 Kansas in 2015-16; vs. Alabama State, Wyoming, Air Force in 2016-17; vs. Georgia and California, USD, CSD in 2017-18  SDSU lost to No. 9/9 Syracuse (11-11-12)
aring Camouflage aring Pewter Gray			Lost 1 Won 2	Uniforms made its debut vs. USD (12-15-12); Also worn against UNLV (1-16-13), FS (2-9-13), BSU (3-13-13)
earing Pewier Gray earing Turquoise	1-0	4-0	Won Z Won 7	Uniforms made its debut vs. USD (12-13-12); Also worn against UNLV (1-16-13), PS (2-9-13), BSD (3-13-13)  Made its debut vs. Bakersfield (11-20-14); Also vs. SD Christian (11-18-15), vs. Savannah St. (11-28-16), vs. McNeese (11-17-17), Jackson St. (11-27-18),
uring rorquoise	1-0		TTUII /	Tennessee State (11-25-19), UC Irvine (11-27-20)
Monday		2-1	Won 1	Aztecs are 14-3 on Monday since the beginning of 2010-11. Last loss: vs. (1/1) Duke (11-19-18)
Tuesday		15-5	Won 5	SDSU is 47-12 in its last 59 games played on Tuesday. Last loss: at Utah State (2-26-19)
Wednesday	2-0	16-5	Won 9	SDSU is 31-9 in last 40 and 61-17 in its last 78 games played on Wednesday
Thursday Friday	1-0	7-1 0 n	Won 3	Aztecs played just 30 Thursday games since the start of the 2010-11 season.  SDSI is 21.5 in its last 36 games played on the day.
Friday	1-0	9-0 23-13	Won 9 Lost 1	SDSU is 31-5 in its last 36 games played on the day  SDSU is 77-37 in its last 114 games played on Saturday. Seven-game win streak snapped vs. UNLY (2-22-20)
	1-0	<u> </u>	Won 5	The Azters have played only 26 Sunday games since the beginning of the 2010-11 campaign (18-8)
n Saturday n Sunday				, , , , , , , , , , , , , , , , , , , ,
n Saturday n Sunday				
l Saturday I Sunday November	2-0	20-4	Won 11	SDSU is 54-13 in November since the beginning of the 2010-11 campaign
n Saturday n Sunday November December		13-5	Won 7	The Aztecs are 57-14 in their last 71 games played in December. Last loss: vs. Brown (12-29-18)
n Saturday	2-0			