SAN DIEGO STATE BASKETBALL

14 NCAA Tournament Appearances (7 times in last 10 years) • Record 11-Time Mountain West Conference Champion Contacts: Mike May, Senior Associate AD of Communications and Media Relations (e-mail: mmay@sdsu.edu) • Richard Stern Assistant Media Relations Director (e-mail: rstern@sdsu.edu)

LIVE COVERAGE

TV: CBS Sports Network

Stream: CBS Sports Network Carter Blackburn (play-by-play) Pete Gillen (analyst) John Schriffen (sidelines) Jason Lewis (producer)

Aztec Radio Network: 101.5 KGB / XTRA 1360 / Fox Sports Inland Empire (IE) 1350 / Sirius/XM Channel 81 (pregame starts at 12 p.m. PT on XTRA)

Ted Leitner (play-by-play) Jon Schaeffer (pre, half, post)

Live Stats: GoAztecs.com

Next Media Availability: Date, time and location will be announced at a later date.

SCHEDULE / RESULTS

Record: 20-0 | Home: 11-0, Away: 6-0, Neutral: 3-0 MW Record: 9-0 | Home: 5-0, Away: 4-0

Date	SDSU	Opp.	Opponent (TV/Stream)	Time/Results
0.30			UC SAN DIEGO (Exhibition)	W, 86-51
N.5			TEXAS SOUTHERN	W, 77-42
N.9			at Brigham Young (BYUtv)	W, 76-71
N.13	rv/		GRAND CANYON (STADIUM)	W, 86-61
<u>N.20</u>	rv/rv		at San Diego (Fox Sports West)	W, 66-49
N.22	rv/rv		LIU (MWN)	W, 81-64
N.25	rv/rv		TENNESSEE STATE (MWN)	W, 62-49
<u>N.28</u>	rv/	/rv	#vs. Creighton (SF) (FS1)	W, 83-52
N.29	rv/		#vs. lowa (CH) (FS1)	W, 83-73
D.4	rv/rv		*at Colorado State (STADIUM)	W, 79-57
D.8	rv/rv		*SAN JOSE STATE (FSSD)	W, 59-57
D.18	20/20		SAN DIEGO CHRISTIAN (MWN)	W, 92-48
D.21	20/20		^vs. Utah (Pac-12 Network)	W, 80-52
D.28	15/14		CAL POLY (FSSD)	W, 73-57
J.1	13/12		*FRESNO STATE (STADIUM)	W, 61-52
J.4	13/12	rv/rv	*at Utah State (CBSSN)	W, 77-68
J.8	7/7		*at Wyoming (MWN)	W, 72-52
J.11	7/7		*BOISE STATE (ESPN3)	W, 83-65
J.14	7/6		*at Fresno State (ESPN2)	W, 64-55
J.18	7/6		*NEVADA (CBSSN)	W, 68-55
J.21	4/4		*WYOMING (CBSSN)	W, 72-55
J.26	4/4		*at UNLV (CBSSN)	1 p.m. PT
J.29			*at New Mexico (CBSSN)	7 p.m. MT
F.1			*UTAH STATE (CBSSN)	7 p.m. PT
F.8			*at Air Force (CBSSN)	6 p.m. MT
E.11			*NEW MEXICO (ESPN Networks)	8 p.m. PT
F.16			*at Boise State (CBSSN)	2 p.m. MT
F.22			*UNLV (CBSSN)	4:30 p.m. PT
F.25			*COLORADO STATE (CBSSN)	8 p.m. PT
F.29			*at Nevada (ESPN Networks)	5 p.m. PT
M.4-7			+MW Championship (TBD)	TBD

- Continental Tires Las Vegas Invitational (Thomas & Mack Center; Las Vegas, Nevada)

^- Basketball Hall of Fame Classic (STAPLES Center; Los Angeles, California) * - Mountain West Game

+ - Mountain West Championship Tournament (Thomas & Mack Center; Las Vegas Nevada)

GAME 21

No.4/4 SAN DIEGO STATE AZTECS (20-0; 9-0 MW) at UNLY RUNNIN' REBELS (11-10, 6-2 MW)

Sun., Jan. 26 • 1 p.m. PT (announced) / 1:05 p.m. PT (tip+5 min. slide) • Thomas and Mack Center (18,000) • Las Vegas, Nev.



SAN DIEGO STATE Head Coach: Brian Dutcher Career Record: 63-24 (3rd Season) Record at San Diego State: Same Record vs. UNLV: 4-1

NEWS AND NOTES (through games of Jan. 22)

- Having tied three school records this week (highest AP Top 25 rankings, longest consecutive win streak and best start to a season), San Diego State opens a challenging two-game road stretch at UNLV on Sunday afternoon at Thomas & Mack Center.
- ► San Diego State is the lone remaining undefeated team in the nation at 20-0 and has matched the best start in school history. The Aztecs opened the 2010-11 campaign 20-0 led by Kawhi Leonard (the team finished the season 34-3 and advanced to the NCAA Sweet 16).
- SDSU has also tied the school record for consecutive wins (20), set by the aforementioned 2010-11 team and equaled by the 2013-14 team led by Xavier Thames that also advanced to the Sweet 16 of the NCAA tournament.



UNLV Head Coach: T.J. Otzelberger Career Record: 81-22 (4th season) Record at UNLV: 11-10 (1st season) Record vs. SDSU: 0-0

SERIES INFORMATION

Overall	tied, 36-36
Current Streak	San Diego State, Won 4
Recently	SDSU is 15-1 in last 16
In San Diego	SDSU, 16-13, Won 6
In Las Vegas	UNLV, 22-18, Won 2
Neutral Sites	UNLV, 2-1, Won 1
Last Meeting	SDSU, 63-55, 3-14-19

- ► The Aztecs and Rebels are meeting for the 73rd time in series history with each team having claimed 36 wins. SDSU once trailed the series, 26-6, but is 30-10 against the Rebels in the last 40 meetings. The Aztecs have never had a lead in the all-time series with UNLV.
- Since the start of the 2008-09 season, no Division I team has won more road games against a single opponent than San Diego State's 14 victories over UNLV at Thomas & Mack Center. SDSU's 24 total victories over the Rebels during that time period is one short of the national lead for victories over a single opponent.
- Win streaks on the line Sunday: 20-game win streak overall (longest in the nation, tied for longest in school history), 9-game conference win streak (4th longest win streak in the nation, 3rd longest win streak in school history), 9-game road/neutral win streak (tied for third-longest win streak in school history), 7-game road winning streak (2nd longest win streak in the nation).
- San Diego State is the 10th team to open a season 20-0 since the start of the 2010-11 campaign (the Aztecs also did it in 2010-11). Of the previous nine teams, all nine reached the NCAA tournament and won at least one game, three of them made the national championship game.
- SDSU's 20-game unbeaten streak to open the season is the longest by an NCAA team since Gonzaga started the 2016-17 campaign 29-0 (advanced to the national championship game). Of the last eight remaining unbeaten teams since 2009-10 (excluding the 2015-16 SMU team that was ineligible for postseason and the 2017-18 Arizona State squad that opened 12-0, far and away the shortest win streak during this stretch), one won the national championship, three advanced to national championship games and five advanced to the Sweet 16.
- San Diego State jumped three spots in the AP Poll this week from No. 7 to No. 4. Now nationally ranked for a seventh consecutive week, this tied the highest ranking in school history set on Jan. 24, 2011.
- San Diego State is enjoying its 73rd appearance in the AP Top-25 Poll this week (all have occurred since the start of the 2010-11 campaign). Since the start of the '10-11 season, SDSU's 73 weeks in the top 25 are the 23rd most nationally.
- San Diego State's metrics continue to pace at an elite level. The Aztecs are currently 1st in NET, 1st in strength of record, 8th in KenPom, 9th in Sagarin, 12th in BPI and 14th in RPI.

MOST ROAD WINS

Below is a look at the most road victories by one team over a specific opponent since the start of the 2008-09 campaign.

<u>Rk.</u>	Team	Opponent	Road Wins
1.	San Diego State	UNLV	14
2.	Vermont	Hartford	12
3.	9 tied at		11

San Diego State's 24 total victories, regardless of location, against UNLV since the start of the 2008-09 campaign is one behind the national lead for most victories against a single opponent in that span of time.

FAVORITE VACATION VENUES

Below is a look at the most victories for teams in a non-home venue since the start of the 2008-09 season.

<u>Rk.</u>	Team	Venue	H-A-N	Wins
1.	Kansas	Sprint Center	9-0-29	38
2.	SDSU	Thomas & Mack Center	0-14-17	31

Although San Diego State is second on the list, it is fairly easy to make a case that the Aztecs win total is more impressive given the fact that 9 of the Aztecs' 38 victories have been road games against UNLV. By comparison, Kansas has played no rood games and nine home games at the Sprint Center during this period.

COMBINED WINNING PCT

Below is a look at the nation's best combined winning percentage in football and men's basketball since the start of the 2010-11 season.

<u>Rk.</u>	School	W-L	Pct.
1.	Ohio State	355-117	.752
2.	San Diego State	341-126	.730
3.	Michigan State	346-129	.728
4.	Oregon	351-132	.727
5.	Duke	343-132	.722
6.	Wisconsin	341-136	.715
7.	Louisville	335-136	.711
8.	Kentucky	341-140	.709
9.	Cincinnati	326-135	.707
10.	Arizona	324-143	.694

No. 4/4 San Diego State

2019-20 Record: 20-0 (H: 11-0; A: 6-0; N: 3-0) 9-0 MW

 SDSU has won at least 19 games in 14 straight seasons, by boot has worn recar 17 guines in 14 straight seasons, which is lied for 7th-longest active streak in the nation.
 SDSU has advanced to postseason play in 12 of the last 14 seasons (2006 NCAA, 2007-09 NIT, 2010-15 NCAA, 2016 NIT, 2010-15 NCAA, 2010-15 NCAA, 2010-15 NCAA, 2010-15 NCAA, 2010-15 NCAA, 2010-15 NCAA, 2

SDSU is 12th nationally in winning percentage since the beginning of the 2010-11 season.

big ming of the 2010 is season.
Since its founding in 1999, no men's basketball program has won more Mountain West championships (regular season and tournament) than San Diego State's 11.

26, 26,	11-Time MW	Champions, 12 Postseason Berths in Last 14 Years	 ► SDSU has won 25 straight gms. when leading at the half. ► SDSU has won 27 straight when having a higher F6 pct. 			
Thomas and Mack Nev. January 26	0	Keshad Johnson Forward, 6-7, 208, FrHS Oakland, Calif. (San Leandro HS)	PPG RPG APG FG 3FG FT 19-20 2.0 0.3 32.1 26.7 6/12 MW 1.0 0.8 0.0 1/3 1/2 2/2 Career Highs: Pts: 7, vs. Texas Southern (11-5-19) Rebs: 10, vs. Texas Southern (11-5-19) Asts: 2, vs. cal Poly (12-28-19)	Athletic, talented freshman Only scholarship member of the 2019 dass Played in 14 gms Has 14 pts. in his last 39 mins. on the court (7 games) 28 points and 28 rebounds in 83 minutes of action Played in 4 of last 5 games Rated as a four-star prospect by ESPN, he averaged 14.4 pts., 8.0 rebs., 3.0 assists, 2.3 blocks and 1.9 steals as a senior in HS.		
S	2	Adam Seiko Guard, 6-3, 195, So1L Boston, Mass. (Sierra Canyon HS (Calif.))	PPG RPG APG FG 3FG FT 19-20 3.3 0.9 0.6 47.6 41.2 5/6 MW 2.1 1.1 0.6 37.5 28.6 3/4 Career Highs: Pts.: 13, vs.CSDH (12-12-18) Rebs: 5, vs.CSDH (12-12-18) <u>Asts:</u> 2, 8x, last: at Wyoming (1-8-20)	Had a strk. of 117 TO free minutes earlier this season Played in 50 of 54 games during his tenure, including 18 of 20 games this season Avg. 12.4 minutes per game Has a career 41.8 3FG pct. (28-of-67) Only 22 turnovers in 612 career minutes (1 TO every 27.8 minutes) This season 3 TOs in 223 minutes Scored in 6 of last 10 gms. (29 pts. in 137 mins.).		
at UNLV ' Las Vegas,	3	Aguek Arop Forward, 6-6, 220, So1L Omaha, Neb. (South Omaha HS)	PPG RPG APG FG 3FG FT 19-20 3.3 2.5 0.5 44.2 0/4 5/7 MW 2.0 1.8 0.2 40.0 0/0 2/2 Career Highs: Points: 11, vs. Brown (12-29-18) Rebs: 6, 2x, lost vs. Nevada (1-18-20) Asts: 3, 3x, lost: at UNLV (3-14-19)	Missed 7 games due to an injury to his right shoulder but returned for last 4 gms. (12 mins. vs. Nevada) Provides SDSU with needed post depth due to N. Meshah injury Scored in 22 of last 28 gms. (94 pts.) 17- of-33 rebounds this year are on offensive glass A 6-6 forward with a near 7-foot wingspan Good mid-range game and is deadly from 15-feet.		
	4	Trey Pulliam Guard, 6-3, 180, JrTR Bryan, Texas (Consolidated HS /Navarro College)	PPG RPG APG FG 3FG FT 19-20 3.0 1.7 2.3 39.1 2/9 8/12 MW 3.0 1.2 2.1 42.3 1/4 4/5 Career Highs: Points: 9, vs.SDCC (12-18-19) Rebs: 5, vs. Cal Poly (12-28-19) <u>Asts:</u> 7, vs. Long Island (11-22-19)	1 of 5 players to see action in all 20 games this season Led team in asts. 2 of the last 7 gms CH strk. of scoring in 9 straight games snapped against Boise Has 40 points in his last 10 games (4.0 ppg) Last 8 gms.: 29 pts., 15 rebs., 17 asts Played 12+ minutes in all 20 games this season His 45 assists are third on the team (2.3 apg).		
S	5	Yanni Wetzell Forward, 6-10, 240, SrTR Auckland, New Zealand (Westlake HS (NZ)/Vanderbilt)	PPG RPG APG FG 3FG FT 19-20 12.3 6.4 1.5 60.6 5/17 61.8 MW 12.4 6.1 1.8 61.5 2/5 60.9 Career Highs: Points: 20, 2x, last vs. Boise State (1-11-20) Rebs: 16, vs. Nevada (1-18-20) <u>Asts:</u> 4, 2x, last vs. Boise State (1-11-20)	MW Player of the Week (11-25 & 1-13) Las Vegas Inv. All-Tournament Team 2nd on team in pts. (12.3), 1st in rebs. (6.4) and FG pct. (60.6) 14 of 23 career double-figure scoring games have come this season Last 17 gms.: 13.4 ppg, 6.2 rpg, 63.3 FG pct. (66.2 2FG pct.) Last season: 190 pts., This season: 245 pts Grad. transfer from Vanderbilt.		
01	10	KJ Feagin Guard, 6-1, 190, SrTR Carson, Calif. (Long Beach Poly/Santa Clara)	PPG RPG APG FG 3FG FT 19-20 7.8 3.1 3.2 36.3 34.7 81.0 MW 7.8 3.6 2.3 36.4 36.7 3/5 Career Highs: Points: 32, vs. San Diego (2-10-18) Rebs: 7, vs. San Francisco (12-31-16) Asts: 10, vs. San Francisco (2-3-18)	Career numbers: 1,338 points, 283 rebounds, 392 assists and 76 steals One of only 16 active players to produce those career numbers (and he has the fewest games played (102) on that list Season A/T0 ratio is 1.68 (entered the season w/ 1.72 career A/T0 ratio) Has a trey in sea- son-best eight consecutive games Started 101 of his 103 gms.		
	11	Matt Mitchell Forward, 6-6, 240, Jr2L Riverside, Calif. (Roosevelt HS)	PPG RPG APG FG 3FG FT 19-20 11.3 4.9 1.3 45.6 38.5 83.8 MW 12.9 6.6 0.9 48.1 40.0 87.5 Career Highs: Points: 31, vs. Eastern Illinois (11-20-17) Rebs: 9, 4x. last:: 9, vs. New Mexico (1-15-19)	Started the last seven games in place of N. Mensah Last 7 gms.: 12.1 ppg., 6.0 rpg., 0.9 apg Setting single-season highs for pts. (11.3) and rebs. (4.9) 29-5 in last 2 seasons when he scores 9+ points and 17-1 in his career when he scores 15+ points SDSU is 33-7 when he has multiple assists 921 career pts Last 8 gms.: 27-of-31 FTs (87.1 pct.).		
YE	12	Nolan Narain Forward, 6-10, 230, Sr3L Hamilton, Ontario, Canada (La Lumiere School (Ind.))		to date Played in last 6 of last 7 gms Logged 8 effective minutes (2 pts., 4 rebs.) in win at USU In 5th year w/ program (redshirt in 2015-		
PLAYER NOTES	13	Guard, 6-3, 190, FrRS	19-20 0.7 0.1 0.2 2/8 2/8 0/2	Walk-on guard, who has appeared in nine games this season A red- shirt in 2018-19; played at Miramar College in 2017-18 At Miramar, started 14-of-28 games w/ 9.1 pts, 2.8 rebs and 1.3 ast. averages Recorded his first major college points w/ a three vs. SD Christian (12-18) & hit a three vs. Utah (12-21) His father and uncle played FB at BYU.		
Щ	20	Jordan Schakel Guard, 6-6, 200, Jr21 Torrance, Calif. (Bishop Montgomery HS)	19-20 9.7 3.4 0.5 45.3 43.6 90.0 MW 8.4 2.6 0.6 38.7 34.1 14/14	Las Vegas Inv. All-Tournament Team Career 40.3 3FG shooter Has 22 double-digit scoring games (20 in last 44 games, incl. 12 this year) SDSU is 20-2 in his career when he scores 10+ points 5th among active DI players in fewest TO/40 mins (0.9 per 40 min., 1,600 mins.) Avg 2.8 3-pt FGs/40 mins for career Made muliple 3s in 32 gms.		
STA	21	Jared Barnett Guard, 6-1, 170, FrHS Los Angeles, Calif. (Westchester HS)	19-20 0.3 0.0 0.1 1/5 0/1 1/2	True freshman walk-on from Playa Vista, Calif Has appeared in 9 games with his lone bucket coming in the season opener vs. Texas South- ern (11-5)Was named second-team all-conference as a senior after averaging 13 points six assists and three rebounds per game Received academic honor roll recognition all four of years at Westchester High.		
0	22	Malachi Flynn Guard, 6-1, 185, JrTR Tacoma, Wash. (Bellarmine Prep/Washington State)	19-20 16.6 3.7 5.1 44.9 40.7 83.1 MW 18.0 4.7 4.2 46.5 39.1 92.7	Wooden & Lute Olson National Player of the Year Watch Lists Only player in the nation this season to average 16.5 points, 5 assists with an ATO ratio of 3 or better Basketball Hall of Fame Classic MYP MW Player of the Week (12/2) Las Vegas Inv. MVP Double figures in 19 of 20 games 37 treys in last 16 gms. (2.3 per gm.) Made 36 of last 37 FTA (97.3 pct.).		
E	31	Nathan Mensah Forward, 6-10, 220, So1L Labadi, Accra, Ghana (Findlay Prep (Nev.))	19-20 6.9 6.8 0.3 61.7 0/0 64.0 MW 9.0 9.5 1.0 60.0 0/0 6/7	Has 3 career double-doubles Avg. 13.7 pts. and 13.6 rebs. per 40 mins this season SDSU is 9-1 when he scores 10+ & 7-0 when he has 10+ rebs 26 rebounds in last 4 gms. (6.5 rpg) Last 3 gms.: 11-13 FGs (84.6 pct) 11 strt. gms. with a blocked shot In last 23 seasons, only Kawhi Leonard produced a 10-10-3 blk-2 stl. game as an SDSU frosh.		
SAN DIEGO STAT	35	Joel Mensah Forward, 6-10, 210, So1L Korle Gonno, Accra, Ghana (JSerra Catholic HS (Calif.))	19-20 2.4 1.1 0.0 61.3 0/0 1/3 MW 1.3 0.6 0.0 4/6 0/0 1/2 Career Highs: <u>Points:</u> 6, 2x, last vs. Cal Poly (12/28/19) <u>Rebs:</u> 3, 3x vs. Cal Poly (12/28/19) <u>Asis:</u>	Played 105 minutes, action in 16 games this year Has eclipsed pts. & blocks from last year FG pct. is up 43.4 pct. from 2018-19 Last 6 gms.: 14 pts., 7-10 FGs, 6 rebs., 35 mins Attended JSerra Catholic High in Capistrano, Calif Averaged 15.9 pts, 8.8 rebs, 1.2 stls and 1.4 blks in his senior season Not related to Nathan Mensah.		
SA	Brian 21st se	Tournament in 3rd year Head Coach / 63-24 Been on the si	2017-18 season. a 21 victories in each of his first two seasons as head coach. H Jelines for all of San Diego State's record 11 Mountain H te championships. H	elped guide Michigan to three NCAA national championship game opearances including the program's first national title in 1989. is teams are 55-4 with 27 straight wins when owning a higher FG pct. is teams are 44-3 when the opponent shoots 40 pct. or less from the floor. is teams are 38-5 at home and are 20-1 in its last 21 home games.		

RED indicates probable starter, BLACK indicateseserve, GOLD indicates player is injured and is not expected to play

SCHEDULE/RESULTS

SCUL	EDULE/ RESULIS					
Date	Opponent (Television/Stream)	Time/Result	Note			
0.30	UC SAN DIEGO (Exhibition)	W, 86-51	» SDSU is 4-0 in exhibitions versus UCSD since 2012; Prior to this year the last meeting was a 98-79 win in 2017-18			
N.5	TEXAS SOUTHERN	W, 77-42	» This was the second time in as many years the Aztecs hosted TSU; SDSU is 4-0 all-time against Tigers			
N.9	at BYU (BYUtv)	W, 76-71	» With its win, SDSU broke a 6-game losing streak in Provo dating back to Jan. 8, 2005; SDSU has now won the last four meetings in four different cities			
N.13	GRAND CANYON (STADIUM)	W, 86-61	» This was fourth meeting overall and third in San Diego; the Aztecs defeated GCU for the first time in series history with its 86-61 decision			
1.20	SAN DIEGO (Fox Sports West)	W, 66-49	» SDSU is 11-8 all-time at USD, but has won sseven of the last eight match-ups in Jenny Craig Pavilion, including the last six straight			
1.22	LIU (MWN)	W, 81-64	» This was the first meeting between these programs; LIU is in its first year as the combined athletic programs of the LIU Brooklyn and LIU Post			
1.25	TENNESSEE STATE (MWN)	W, 62-49	» This was the first meeting between these programs; SDSU is 2-0 against HBCUs this year after defeating Texas Southern 77-42 to open the season			
1.28	#vs. (/rv) Creighton (SF) (FS1)	W, 83-52	» The Aztecs improved to 4-3 against Creighton and 2-0 on a neutral court; SDSU won the first neutral court meeting 86-80 in the 2013 Wooden Legacy.			
.29	#vs. lowa (CH) (FS1)	W, 83-73	» In the first meeeting between programs SDSU defeates Iowa for the championship of the 2019 Continental Tires Las Vegas Invitational			
.4	at Colorado State* (STADIUM)	W, 79-57	» SDSU is 11-4 in its last 15 games at CSU. The last two times CSU has lost by double digits in Moby Arena, has been at the hands of San Diego State			
.8	SAN JOSÉ STATE* (FSSD)	W, 59-57	» The Aztecs are 28-8 all-time vs. SJSU at home and 10-1 in their last 11, including seven in a row.			
.18	SAN DIEGO CHRISTIAN (MWN)	W, 92-48	» SDSU is 9-0 all-time vs. SDCC; The 44-point victory is the 13th largest in program history.			
.21	^vs. Utah (Pac-12 Network)	W, 80-52	» SDSU's first appearance in STAPLES Center; Utah leads series 54-20 but Aztecs have won seven of last eight match-ups.			
.28	CAL POLY (FSSD)	W, 73-57	» The Aztecs move to 24-4 all-time vs. Cal Poly at home, have won 12 straight at home and last lost to the Mustangs at home came in the 1959-60 season			
1	FRESNO STATE* (STADIUM)	W, 61-52	» SDSU snapped a three slide at home to Fresno State, but is 7-3 in last 10 contests vs. the Bulldogs at Viejas			
4	at (rv/rv) Utah State* (CBSSN)	W, 77-68	» Rematch of 2019 Mountain West tourney title game; SDSU is 4-1 at USU in the MW era & snapped USU's 15-game home winning streak			
8	at Wyoming* (MWN)	W, 72-52	» Aztecs' first game in Laramie since Dec. 27, 2017; 6-1 in last seven games vs. Cowboys regardless of location			
11	BOISE STATE* (ESPN3)	W, 83-65	» The Aztecs improve to 7-2 all-time at home vs. Boise State, including last season's 71-65 decision in February			
14	at Fresno State* (ESPN2)	W, 64-55	» Teams played for the second time in 15 days; SDSU swept the regular season series for the first time since the 2013-14 season			
18	NEVADA* (CBSSN)	W, 68-55	» SDSU is 7-0 vs. Nevada at home in the MW era and is 9-1 all-time			
21	WYOMING* (CBSSN)	W, 72-55	» SDSU has won 12 straight vs. the Cowboys at home and is 28-11 all-time; 2nd meeting in two weeks			
26	at UNLV* (CBSSN)	1 p.m. PT	» Aztecs 15-1 in last 16 vs. LV (any location); SDSU 9-1 in its last 10 games vs. UNLV at Thomas & Mack Center			
29	at New Mexico* (CBSSN)	7 p.m. MT	» SDSU has won six of the last 10 games played between the teams; Last win at UNM was March 1, 2016			
1	UTAH STATE* (CBSSN)	7 p.m. PT	» SDSU is 6-0 vs. Utah State at home since the Aggies joined the league in '13-14			
8	at Air Force* (CBSSN)	6 p.m. MT	» SDSU is 20-17 lifetime in games played at USAFA; Aztecs are 3-2 in last five visits to the Academy			
11	NEW MEXICO* (ESPN Networks)	8 p.m. PT	» San Diego State is 5-1 in its last six vs. UNM at home			
16	at Boise State* (CBSSN)	2 p.m. MT	» AC Acker returns to Boise; San Diego State will be in search of its first win at Boise State since 2016			
22	UNLV* (CBSSN)	4:30 p.m. PT	» SDSU has won UNLV six straight at home, including a 38-point win in 2018 and a 17-point win last year			
25	COLORADO STATE* (CBSSN)	8 p.m. PT	» The Aztecs have won the last three meetings between the teams; 17-3 vs CSU all-time in Viejas Arena			
29	at Nevada* (ESPN Networks)	5 p.m. PT	» Third straight season teams have met in regular-season final (2nd straight year in Reno)			
.4-7	+Mountain West Championship (TBD)		» SDSU has advanced to the title game in nine of the last 11 seasons			
			» The Aztecs will be in search of their sixth Mountain West tournament championship			
			» San Diego State has won tourney titles in 2002, 2006, 2010, 2011, 2018			
			» SDSU is 32-15 all-time at the MW Championship, representing the best overall record in league history			
			» San Diago Stato has yon a Mountain West high 11 conference scowns (segular corean tournament)			

» San Diego State has won a Mountain West-high 11 conference crowns (regular season, tournament)

Missed conference opponents: Air Force (home) - This is the second time in four seasons the teams have not met twice (2015-16); last time Air Force did not play at SDSU was the 1998-99 season; San Jose State (away) - For the second time in six seasons, the Aztecs will not travel to San Jose for a road game. The combined conference record last season of SDSU's two missed opponents is 9-27.

- Continental Tire Las Vegas Invitational (Orleans Arena - Las Vegas, Nev.); ^ - Basketball Hall of Fame Classic (STAPLES Center - Los Angeles, Calif.); * - Mountain West game. All times are local to the site

- San Diego State is looking for just its third 10-0 conference start of the Mountain West era on Sunday (also: 2013-14 and 2015-16). The Aztecs last two outright regular-season titles have come following an 10-0 start to league play.
- With the fast start, San Diego State finds itself ranked among the nation's elite in several statistical categories, including 3rd in scoring margin (+18.0), 4th in scoring defense (56.7), 5th in three-point field goal percentage differential (+10.3), 5th in three-point field goal defense (27.4), 5th in field goal percentage differential (+10.0), 5th in field goal percentage differential (+10.3), 11th in assist-to-turnover ratio (1.38) and 27th in three-point field goal percentage (37.8).
- San Diego State has four players averaging 9.7 points or more and six players averaging 6.9 points or more. Five Aztec players have scored 19 or more points in a game this season.
- San Diego State leads the Mountain West Conference in many team stats, including scoring margin (+18.0), scoring defense (56.7), field goal percentage defense (36.7), turnover margin (+4.2) and assist-to-turnover ratio (1.38).

PLAYER TIDBITS

Junior guard Malachi Flynn - 16.6 points, 5.1 assists, 3.7 rebounds, 40.7 3FG pct., 3.06 A/TO

- ▶ Only player in the nation averaging 16.5 points, 5 assists and has an assist-to-turnover ratio of at least 3:1.
- ► Ten straight double-figure scoring games and 10+ points in 19-of-20 contests this season.
- Last 6 games: 19.0 ppg, 4.3 rpg, 4.8 apg, 49.3 (36-73) FG pct., 96.8 (30-31) FT pct.
- ► Leads the Mountain West Conference in assists per game and assist-to-turnover ratio.
- ► The Sporting News midseason second-team All-American.
- ▶ Made 30 consecutive free throw attempts, streak was broken, currently made 36 of last 37.
- ► 16 straight games with a trey.
- ▶ 4th in the nation in assist-to-turnover ratio (min. 100 assists), 3.06.
- ► Has 1,122 career points.
- Made 10-of-19 FGA on shots taken with four seconds or less on the shot clock. His PPP in those situations is 1.238 and ranks 8th nationally among players with at least 20 possessions.

Senior forward Yanni Wetzell - 12.3 points, 6.4 rebounds, 1.5 assists, 60.6 FG pct.

- ► Has 14 or more points in each of the last five games; Last 5 games: 17.0 ppg, 7.0 rpg, 2.4 apg, 66.7 FG pct.
- ► Last 17 games: 13.4 ppg, 6.2 rpg, 63.3 FG pct.
- ► Double-figures in six straight games (longest streak of his career).
- ▶ 14-of-23 double-digit scoring games have come this season.

MEDIA RELATIONS

MEDIA RELATIONS OFFICE

Fowler Athletics Center 5302 55th Street, Suite 3014 San Diego, CA 92182 Office: 619.594.5547 Fax: 619.582.6541

MIKE MAY

Senior Associate A.D. of Communications and Media Relations Coaching Staff Interviews E-Mail: mmay@sdsu.edu Office: 619.594.5547 Cell: 619.957.8372

RICHARD STERN

Assistant Media Relations Director Student Athlete Interviews E-Mail: rster@sdsu.edu Office: 619.594.5548 Cell: 408.318.8111

STAY CONNECTED

- ► Athletics Website: goaztecs.com
- ► Twitter: @GoAztecs / @Aztec_MBB
- ► Facebook: facebook.com/goaztecs
- ► Instagram: @goaztecs
- YouTube: youtube.com/goaztecscom

SERIES VS. UNLV

SAN DIEGO STATE & UNLV TIED, 36-36

JAN DIEG	13, Away: 18-22, Neutral: 1-2		
Date	Location		Score
J.8.66	San Diego (PG)	W	91-62
<u>5.8.60</u> F.3.67	Las Vegas	V	64-68
<u>r.ə.o/</u> M.11.67	"'San Diego (PG) (RC)	W	<u>04-00</u> 88-71
D.27.68			74-101
	Las Vegas (NV)	L	
<u>M.15.75</u>	+N-Tempe (17)	L	<u>80-90</u> 113-118
<u>D.11.76</u>	San Diego (SA) (5)		
<u>D.10.77</u>	Las Vegas (10)	L	95-101
<u>J.4.79</u>	San Diego (SA)	W	80-85
<u>F.17.79</u>	Las Vegas		94-91
<u>J.11.80</u>	Las Vegas	L	86-88
<u>F.5.80</u>	San Diego (SA)	L	86-98
<u>J.17.81</u>	San Diego (SA)	L	77-78
F.20.81	Las Vegas	<u> </u>	67-68
<u>J.2.82</u>	Las Vegas	<u> </u>	71-77
F.6.82	San Diego (SA)	W	81-68
<u>M.14.85</u>	+N-Salt Lake City (9)	<u> </u>	80-85
D.20.85	Las Vegas (LV) (12)	<u> </u>	85-105
D.30.91	Las Vegas	L	72-88
<u>D.12.92</u>	San Diego (PG) (22)		77-89
<u>J.9.97</u>	*Las Vegas	L	59-79
<u>F.8.97</u>	*San Diego (SA)		71-78
<u>J.22.00</u>	*Las Vegas	<u> </u>	55-83
M.2.00	*San Diego (CA)		64-85
<u>M.9.00</u>	^Las Vegas (QF)	L	72-77
J.27.01	*Las Vegas		72-82
F.24.01	*San Diego (CA)	W	83-66
<u>J.26.02</u>	*San Diego (CA) (:02.4)	ot-L	79-80
F.23.02	*Las Vegas	ot-L	76-83
M.09.02	^Las Vegas (CH)		78-75
<u>F.11.03</u>	*San Diego (CA)		64-79
<u>M.8.03</u>	*Las Vegas (d)	L	67-83
<u>M.13.03</u>	^Las Vegas (QF)	L	67-83
<u>J.17.04</u>	*San Diego (CA) (d)	W	83-78
<u>F.17.04</u>	*Las Vegas	L	65-68
J.15.05	*Las Vegas	W	81-73
F.12.05	*San Diego (CA) (d)	ot-L	91-93
<u>J.14.06</u>	*San Diego (CA)	W	83-67
F.16.06	*Las Vegas	W	81-70
<u>M.10.06</u>	^N-Denver (SF)	W	63-60
J.23.07	*Las Vegas	L	61-68
F.13.07	*San Diego (CA)	W	67-52
<u>J.26.08</u>	*San Diego (CA) (d)	L	69-72
F.26.08	*Las Vegas	L	58-68
F.3.09	*Las Vegas	ot-W	68-66
<u>M.7.09</u>	*San Diego (CA)	W	57-46
<u>M.12.09</u>	^Las Vegas (QF) (d)	W	71-57
<u>J.13.10</u>	*Las Vegas	L	66-76
F.13.10	*San Diego (VA) (d) (23/25)	W	68-58
<u>M.13.10</u>	^Las Vegas (CH) (d)	W	55-45
J.12.11	*San Diego (VA)	W	55-49
F.12.11	*Las Vegas	W	63-57
<u>M.11.11</u>	^Las Vegas (SF) (:04.9)	W	74-72
<u>J.14.12</u>	*San Diego (VA) (d) (12/12) (:00).3) W	69-67
<u>F.11.12</u>	*Las Vegas (d) (14/16)	L	63-65

SERIES HISTORY VS. MOUNTAIN WEST

VS. CURRENT MEMBERSHIP

	All-Time	MWC*	
School	W-L	W-L	Streak
Air Force	57-24	27-14	Won 1
Boise State	13-7	12-7	Won 2
Colorado State	44-41	32-14	Won 4
Fresno State	64-56	10-8	Won 2
Nevada	18-6	13-3	Won 2
New Mexico	40-48	23-22	Lost 1
San Jose State	41-35	11-1	Won 5
UNLV	36-36	32-19	Won 4
Utah State	12-5	12-2	Won 1
Wyoming	44-41	26-17	Won 3
TOTALS	369-299	198-107	Won 9

- Was a perfect 7-for-7 from the field and produced 17 points, four rebounds and two assists (became the fourth Aztec player during the Brian Dutcher/Steve Fisher era to make at least seven field goals in a game without a miss - joining Nathan Mensah, Aerick Sanders and Billy White).
- 2-time Mountain West Player of the Week (1 of only 2 players this season; also: New Mexico's Joquan Lyle).

Junior forward Matt Mitchell - 11.3 points, 4.9 rebounds, 1.3 assists, 38.5 3FG pct., 83.8 FT pct.

- Despite coming off the bench in 13-of-20 games this season, Mitchell is third on the team in scoring and is third on the team in rebounding.
- 8-71 IF He is averaging career-bests points, rebounds, three-point field goal percentage, steals and blocked shots.
 - ► Scored 10+ points in four straight games and six of the last seven contests.
 - ► Has 36 rebounds in his last six games (6.0 rpg).
 - ▶ In seven games as a starter: 12.1 ppg, 6.0 rpg, 49.1 FG pct.

Junior guard Jordan Schakel - 9.7 points, 3.4 rebounds, 45.3 FG pct., 43.6 3FG pct., 90.0 FT pct.

- ► Has eight or more points in 10 of his last 13 games (double figure in eight of those contests).
- Not only is reaching double figures good for Schakel, it's good for the Aztecs. When Schakel scores 10 or more points in his career, SDSU is 20-2 with 13 straight victories.
- ► The Aztecs are 14-0 at Viejas when the he reaches double figures.
- The sharpshooter has made 41-of-94 attempts from bonus distance (43.6 percent). He is 32nd nationally in three-point field goal percentage (min. 40 3FG made).

LAST TIME OUT

San Diego State used an early 18-4 run to create separation and cruise to a 72-55 victory over Wyoming on Tuesday night at Viejas Arena. The Aztecs had four players reach double figures in scoring led by Malachi Flynn's 18 points, and limited Wyoming to 18 field goals and 55 points.

Notes from the contest:

- ▶ The game is a sellout. It is the fifth sellout of the year, the fifth in a row and the 117th in Viejas history.
- San Diego State led 32-19 at halftime. It is the 18th time in 20 games this season SDSU has taken a lead in to the intermission.
- ► The Aztecs have won 25 straight games when leading at the half, dating back to last season.
- ▶ Wyoming's 19 points at intermission mark the fourth time this season SDSU has held an opponent under 20 points in a half.
- The Aztecs shot over 50 percent from the field for the eighth time this season. SDSU has won 13 straight games when shooting at least 50 percent from the field and 82 straight games at home when shooting at least 50 percent from the field.
- San Diego State outshot its opponent for the 18th time this season. SDSU has won 27 straight games when outshooting its opponent.
- ► The Aztecs had fewer turnovers than their opponent for the 16th time this season.
- ► SDSU trailed for only 18 seconds in the game and led for 38:44 (the other 58 seconds the game was tied).
- ▶ SDSU improved to 44-41 all-time against Wyoming, including a 28-11 record in San Diego.
- ► The Aztecs have won four straight in the series and seven of the past eight meetings.
- ▶ SDSU has won the last 12 games at home vs. Wyoming, dating back to a 66-65 loss on Jan. 3, 2007.
- Malachi Flynn (18 points, 5 rebounds, 5 assists, 4 steals Reached double figures in scoring for the 10th straight game, 19th time this season (his other game was nine points) and 57th time of his career (first 38 came while he was at Washington State)... Led the team in scoring for the 13th time this season and 28th time for his career... Has at least one 3-pointer in 19 of the 20 games this season and multiple 3-pointers in 17 of the 20 games... Led the team in assists for the 13th time this season and 45th time of his career... Was 4-for-4 from the free-throw line and has now made 36 of his last 37 free-throw attempts (.973) dating back to the Cal Poly game on Dec. 28 (he missed his first free throw in that game, but made the last three)... Became just the sixth Aztec (eight times overall) since the 1996-97 season to record at least 18 points, 5 rebounds, 5 assists and 4 steals in the same game, and is the only player to have those numbers and make all of his free-throw attempts.
- Matt Mitchell (15 points, 5-7 FG, 3-4 3PFG, 3 rebounds, 1 steals Scored in double figures for the fourth straight game, 11th time this season and 48th time of his career (SDSU is 35-13 in those games)... Now has scored in double figures in eight of the nine Mountain West games... Scored his 15 points in just 21 minutes of action... Tied a season high with three 3-pointers... Now has 116 3-pointers for his career, which is the 14th most in SDSU history.
- Yanni Wetzell (14 points, 6-8 FG, 4 rebounds, 1 blocked shot, 2 assists) Reached double-figures in scoring for the sixth straight game, 14th time this season and 23rd time of his career... Was 6-for-8 from the field and has shot 50 percent or better in five consecutive games (36-for-54, 66.7 pct. over the stretch).
- Jordan Schakel (11 points, 1 rebound, 1 steals Scored in double-figures for the 12th time this season and 22nd time of his career (SDSU is 20-2 in those games)... Has 23 points over the past two games after scoring just seven over the previous two contests... Had multiple 3-pointers for the 11th time this season and 32nd time of his career (SDSU is 25-7 in those games)... Now has 112 3-pointers for his career, tying Richie Williams (2006-09) for 16th on the program's career lists.
- KJ Feagin (5 points, 2 rebounds, 5 assists, 1 steal) Recorded his fifth game this season with at least five assists and first since San Diego Christian on Dec. 18... Made a 3-pointer for the eighth straight game, his longest streak this season... His +24 plus/minus rating was the highest in the game.

WHEN YOU ARE THE LAST UNBEATEN...

- ▶ At 20-0, San Diego State has posted the best unbeaten record top open a season since Gonzaga opened the 2016-17 campaign with a 29-0 record.
- ▶ This is the first time in school history that the Aztecs have been the lone undefeated team in the nation.
- In the last 10 seasons, the final unbeaten team has: won a national championship, advanced to the championship game three times, made it to the Elite Eight four times and made it to the Sweet 16 five times. Those numbers are even better when they appear when you consider that one of the teams (SMU in 2015-16) was ineligible for postseason and the 2017-18 team (Arizona State) opened with only a 12-0 record.
- ► Last season, Virginia opened the campaign 16-0 en route to winning the national title.

WHAT WE KNOW ABOUT TEAMS THAT START 20-0

- ▶ On Tuesday, San Diego State became the 10th team in the last 10 seasons to open a campaign 20-0.
- ► San Diego State and Syracuse are the only programs to put together multiple 20-0 or better starts in the last decade.
- Of the previous nine teams to do it, all went on to the NCAA tournament and every one of those teams won a game and advanced to at least the round of 32.
- ► Four of those teams made the Elite Eight

Rk.	Team Win Streak To	Start Season	Season	Tourney Result	Final Recor
1.	Kentucky	38-0	2014-15	NCAA Tournament, Final Four	38-1
2.	Wichita State	35-0	2013-14	NCAA Tournament, Round of 32	35-1
3.	Gonzaga	29-0	2016-17	NCAA Tournament, Runner Up	37-5
4.	Syracuse	25-0	2013-14	NCAA Tournament, Round of 32	28-6
5.	Ohio State	24-0	2010-11	NCAA Tournament, Sweet 16	34-3
6.	Murray State	23-0	2011-12	NCAA Tournament, Round of 32	31-2
7.	Arizona	21-0	2013-14	NCAA Tournament, Elite Eight	33-5
8.	San Diego State	20-0	2010-11	NCAA Tournament, Sweet 16	34-3
	Syracuse	20-0	2011-12	NCAA Tournament, Elite Eight	34-3
	San Diego State	20-0	2019-20	, 3	

TOP-25 FACTS

- San Diego State is spending its seventh consecutive week in the AP Top-25 Poll this week, moving up to No. 4.
- ▶ At No. 4, the Aztecs have tied their highest ranking in the AP Poll in school history (also: Jan. 24, 2011).
- ▶ The Aztecs debuted at No. 25 in the poll back on Dec. 9. SDSU has gone from 25 to 20 to 15 to 13 to 7 to 7 to 4.
- ▶ This is the 73rd week that the Aztecs have appeared in the AP Poll and all have come since the start of the 2010-11 campaign.
- San Diego State entered the top-25 in both the AP and Coaches polls on Dec. 9 at No. 25 and No. 24, respectively. It was the first time since Feb. 23, 2015, the team had been ranked by the AP.
- ▶ The Aztecs have been ranked as high No. 4 (Jan. 24, 2011).
- ▶ San Diego State's longest consecutive streak of weeks being ranked in the AP Top-25 is 22 straight polls (Dec. 2, 2013 to Dec. 15, 2014).
- ▶ Prior to this season, the last time the Aztecs were ranked in the Coaches Poll was March 9, 2015.

COMPARING THE STREAKS

Below is a look at the three longest win streaks in school history. Both the 2010-11 and 2013-14 campaigns that produced 20-game win streaks resulted in NCAA Sweet 16 appearance.

Rk.	Season	Strk.	H-A-N	3/Less	9/Less	AP Rk. at End	Dutcher Title	Leading Scorer on Team
1.	2013-14	20	10-7-3	3	10	5	Associate HC/HCIW	Xavier Thames
	2010-11	20	9-7-4	2	7	4	Assistant Head Coach	Kawhi Leonard
3.	2019-20	20	11-6-3	1	5	4	Head Coach	Malachi Flynn

Strk - winning streak. H-A-N - games during the streak played at home, away, neutral. 3/Less - games decided by three points or less. 9/Less - games decided by a single digit (less than 10 points). AP Rk. at End - San Diego State's rank in the Associated Press Poll at the time the streak was broken. Dutcher Title - Title of current head coach Brian Dutcher during that season. Leading Scorer on Team - Leading scorer that season.

BEST EVER?

- Having completed a perfect regular-season non-conference campaign (11-0) for just the fourth time in school history and second time in the last 89 seasons, comparisons can be made between this season and the 2010-11 and 2013-14 teams that advanced to the NCAA Sweet 16.
- Numbers next to the best wins reflects final RPI numbers for the 2010-11 and 2013-14 seasons and current NET numbers for the 2019-20 team.
- Below is a look at those teams and the 2019-20 squad.

Season	2010-11	2013-14	2019-20
Final/Current Record	34-3	31-5	20-0
MW Final/Current Record	14-2	16-2	9-0
Highest AP Ranking	4	5	4
NCAA Tournament	2-seed, Sweet 16	4-seed, Sweet 16	

At this point in time on Jan. 23:

Record	20-0	17-1	20-0
Mountain West Record	5-0	6-0	9-0
Streak	Won, 20	Won, 16	Won, 20
Road/Neutral Record	11-0	8-0	9-0
Best RPI/Net Wins	(35) vs. Wichita State - W, 83-69	(4) at Kansas - W, 61-57	(21) vs. Creighton - W, 83-52
	(50) at Gonzaga - W, 79-76	(17) vs. Creighton - W, 86-80	(32) at Brigham Young - W, 76-71
	(53) vs. Saint Mary's - W, 69-55	(94) vs. Marquette - W, 67-59	(33) Iowa - W, 83-73
	(75) at California - W, 77-57	(102) vs. Washington - W, 70-63	(48) vs. Utah - W, 80-52
Wins Decided By Less Than 10 Pts.		8	5
Wins Decided By 3 Pts. Or Less	1	2	1

STREAKING

San Diego State has a couple of win streaks on the line Tuesday. Among those:

- 20-game winning streak Longest active streak in the nation... Tied for longest in school history... Longest of the Dutcher era... Previous two winning streaks of 20 games resulted in NCAA Sweet 16 seasons.
- 9-game road/neutral win streak Most road/neutral wins without a loss in the nation this season... The third longest win streak in school

SERIES VS. UNLV (continued)

SAN DIEGO STATE & UNLV TIED, 36-36 Home 16-13, Away: 18-22, Neutral: 1-2

	<u>J.16.13</u>	*San Diego (VA) (rv/23)	L	75-82
ecord	F.16.13	*Las Vegas	L	70-72
38-1	<u>J.18.14</u>	*San Diego (VA) (d)	W	63-52
35-1	<u>M.5.14</u>	*Las Vegas	W	73-64
	<u>M.14.14</u>	^Las Vegas (SF)	W	59-51
37-2	J.17.15	*San Diego (VA) (d)	W	53-47
28-6	M.4.15	*Las Vegas	W	60-58
34-3	M.12.15	^Las Vegas (QF)	W	67-64
31-2	J.30.16	*Las Vegas	W	67-52
33-5	M.5.16	*San Diego (VA)	W	92-56
34-3	J.17.17	*Las Vegas	W	64-51
34-3	<u>F.19.17</u>	*San Diego (VA) (d)	W	77-64
J4-J	M.8.17	^Las Vegas (FR) (d)	ot-W	62-52
	J.27.18	*Las Vegas	L	78-88
	F.17.18	*San Diego (VA) (d)	W	94-56
	J.26.19	*San Diego (VA)	W	94-77
	F.23.19	*Las Vegas	W	60-59
	M.14.19	^Las Vegas (QF) (d)	W	63-55

* - confernece game, ^ - conference tournment game, CA - Cox Arena, PG - Peterson Gym, SA - Sports Arena, VA - Viejas Arena, LV - UNLV Rebel Roundup, NV - Nevada Southern Tournament, + - NCAA Division I Tournament," - NAIA Tournament, ' - NAIA District, d - Day Game, FR - First Round, QF - Quarterfinal, SF - Semifinal, CH - Championship, The number after location indicates opponent national ranking. Prior to 1999-2000, ranking refers to only the AP Poll. Time in brackets indicates time left on the clock when the game winning shot was made.

SDSU CAREER LEADERS

THREE-POINT FIELD GOALS (in existence since 1986-87 season)

INKEE-POINT FIELD GUALS (in existence since 1986-87 season)								
Rk	Name	Years	GP	3FG				
1.	Brandon Heath	04-05-06-07	125	281				
2.	Tony Ross	87-88-89	85	270				
3.	Chase Tapley	10-11-12-13	134	223				
4.	D.J. Gay	08-09-10-11	140	219				
5.	John Sharper	03-04-05-06	119	166				
	•							
13.	Chad Nelson	94-95-96-97	112	122				
14.	Matt Mitchell	18-19-20	87	116				
15.	Xavier Thames	12-13-14	97	114				
16.	Richie Williams	06-07-08-09	127	112				
	Jordan Schakel	18-19-20	80	112				

FREE THROW PERCENTAGE (min. 40 career free throws)

LUCE	THROW FERCEMIAOL	(min. 40 career free	inrows)	
Rk	Name	Years	FT/FTA	FT%
1.	Kim Goetz	78-79	135/158	85.44
2.	Mike Spigler	69-70	112/134	83.58
3.	LaBradford Franklin	11-12-13	45/54	83.33
4.	Malachi Flynn	20	69/83	83.13
5.	Xavier Thames	12-13-14	372/449	82.85
6.	Jordan Schakel	18-19-20	77/93	82.79
7.	Steve Malovic	78-79	164/199	82.41
8.	Mohamed Abukar	06-07	186/226	82.30
12.	Jamaal Franklin	11-12-13	349/446	78.25
13.	Brandon Heath	04-05-06-07	114/185	78.24
14.	Matt Mitchell	18-19-20	199/255	78.04

THREE-POINT FIELD GOAL PERCENTAGE

(min. 40 career three-point FG)								
Rk	Name	Years	3FG/3FGA	3FG%				
1.	Tony Ross	87-88-89	270/589	45.84				
2.	Al Faux	01-02	106/256	41.41				
3.	Malachi Flynn	20	44/108	40.74				
4.	John Sharper	03-04-05-06	166/412	40.29				
5.	Jordan Schakel	18-19-20	112/278	40.28				
6.	Chase Tapley	10-11-12-13	223/565	39.47				

2019-20 HONORS

Malachi Flynn

Sporting News Midseason second-team All-American John R. Wooden Award Midseason Watch List Lute Olson Award Midseason Watch List Mountain West Conference Player of the Week (Dec. 2) Most Valuable Player

-Continental Tires Las Vegas Invitational -Air Force Reserve Basketball Hall of Fame Classic

Lute Olson National Player of the Year Watch List First Team All-Mountain West

- CBS Sports Network

- Street & Smith Yearbooks Third Team All-Mountain West

- Lindy's Sports

- Among the Top-10 Impact Mountain West Transfers - CBS Sports Network
- No. 2 Player Nationally who sat out 2018-19 - Lindy's Sports

Mountain West All-Newcomer Team

- Street & Smith Yearbooks

Mountain West Newcomer of the Year - Mountain West Media

KJ Feagin

First Team All-Mountain West

- Biggest Impact On Mountain West
- Top Passer/Playmaker in the Mountain West
- Top Graduate Transfer in the Nation
- Top Post-Graduate Player Entering the Mountain West No. 95 rated player in the Nation
- Lindy's Sports

Mountain West Newcomer of the Year

- Lindy's Sports

- Blue Ribbon Yearbook
- Mountain West All-Newcomer Team
- Street & Smith Yearbooks

Among the Top-10 Impact Mountain West Transfers - CBS Sports Network

- No. 2 point guard among transfers who can play immediately - ESPN
 - ESFN - STADIUM

Matt Mitchell

Second Team All-Mountain West - Lindy's Sports

Nathan Mensah

Top-5 Impact Mountain West Breakout Players - CBS Sports Network

Jordan Schakel

All-Tournament Team -Continental Tires Las Vegas Invitational

Yanni Wetzell

Mountain West Conference Player of the Week (Jan. 13) Mountain West Conference Player of the Week (Nov. 25) All-Tournament Team -Continental Tires Las Vegas Invitational

Tournament Championships

-Continental Tires Las Vegas Invitational

MW Predicted Order of Finish

- No. 2 CBS Sports Network
- No. 2 Street & Smith Yearbooks
- No. 2 Mountian West Media No. 3 - Lindy's Sports
- No. 3 Lindy's Sports

Red - denotes in-season honors

history... Longest road/neutral win streak for the Aztecs in eight years. Other streaks not on the line Saturday:

- ▶ 11-game homecourt win streak San Diego State has won 11 in a row at home and is 20-1 in its last 21 games at Viejas Arena.
- ▶ 12-game regular season non-conference win streak This is the third longest win streak in school history.

FLYNN PICKS UP MORE MIDSEASON HARDWARE

Junior guard **Malachi Flynn** has been name to the John R. Wooden Award and the Lute Olson National Player of the Year award midseason watch lists as well as the Sporting News midseason All-America team in the last several weeks.

- Flynn, one of 25 players in Division I this season, is the third Aztec men's basketball player to be included in the Wooden Watch. Previously Kawhi Leonard was named to the list in 2011 and Jamaal Franklin was selected for the 2013 watch list. Flynn is one of three juniors on the list and the only player from a Mountain West Conference school.
- Flynn was on the Lute Olson Award watch list, at the beginning of the season, and is one of two players from the Mountain West (Sam Merrill, Utah State) on the midseason list.
- Flynn was named a second-team Sporting News midseason All-American last week. He is the only player from the Mountain West and one of four from non-Power-5 conference to appear on the list.

SERIES HISTORY VS. UNLV

- ► The Aztecs and Rebels will meet for the 73rd time in series history with the teams tied 36-36 all-time. The Aztecs once trailed the series, 26-6, (SDSU is 30-10 since that time) and the last time the series was last tied was entering the 1975 game at 2-2.
- The Aztecs have defeated the Runnin' Rebels eight straight times at the MW Championship. The last seven have taken place on the Thomas & Mack Center floor, including the 2010 title game, and the 2011 and 2014 semifinal games.
- Since the start of the 2008-09 season, no Division I team in the country has defeated another Division I team more often that SDSU has defeated UNLV (14).
- San Diego State has won 15 of the last 16 games played between the teams (regardless of location, +11.5 scoring margin).
- Brian Dutcher has been on the SDSU sidelines for 32 of SDSU's 36 victories in the series. Those 32 wins have come against eight different UNLV head coaches (Bill Bayno, Max Good, Charlie Spoonhour, Jay Spoonhour, Lon Kruger, Dave Rice, Todd Simon and Marvin Menzies).
- Since the start of the 2008-09 season, only Kansas has won more games in a building the NCAA does not consider its home venue than the Aztecs 31 victories in Thomas & Mack Center. Kansas has 38 victories in the Sprint Center, but 9 of those are considered home games.
- The Aztecs are 9-1 vs. UNLV in the Thomas & Mack Center since March 5, 2014. That is the most victories by a visiting team vs. the Rebels during that span (Nevada is second with five).
- Since Jan. 1, 2013, San Diego State owns a 16-6 record against the Rebels at the Thomas & Mack Center. The rest of the country is 62-200 at UNLV.
- ▶ The Aztecs have handed the Runnin' Rebels nine of their last 38 home losses (23.7 percent).
- Matt Mitchell averages 12.4 points and 4.2 rebounds in his five games against UNLY. The junior has connected on 18-of-37 field goals (48.6 percent), and is 20-of-24 (83.3 percent) from the charity stripe. In addition, he as 8 assists, 7 steals and two blocks vs. UNLY.
- Jordan Schakel averages 5.0 points, with six of his seven buckets in four games coming from beyond the three-point line. He has three steals and three assists with zero turnovers in 77 minutes of floor time versus the Runnin' Rebels.
- All-time series meetings against UNLV can be found in the right and left column of the previous pages. Career stats of current San Diego State student-athletes against the Runnin' Rebels are located below.

Player	Record	GP	GS	MinAvg.	FG-FGA	Pct.	3FG-3FGA	Pct.	FT-FTA	Pct.	OR	DR	TR	RPG	Ast.	TO	Blk.	Stl.	Pts.	PPG
Matt Mitchell	4-1	5	5	120-28.8	18-37	.486	6-16	.375	20-24	.833	6	15	21	4.2	8	10	2	7	62	12.4
Jordan Schakel	3-1	4	0	77-19.3	7-19	.368	6-18	.333	0-0	.000	2	12	14	3.5	3	0	0	3	20	5.0
Nathan Mensah	3-0	3	3	60-20.0	5-11	.454	0-0	.000	7-11	.636	7	10	17	5.7	0	2	3	0	17	4.3
Aguek Arop	3-0	3	0	49-16.3	5-9	.555	1-2	.500	0-2	.000	2	6	8	2.7	6	5	3	2	11	3.7
Nolan Narain	4-0	4	3	52-13.0	6-16	.375	1-2	.500	0-0	.000	4	9	13	4.3	3	2	0	2	13	3.3
Adam Seiko	3-0	3	0	21-7.0	1-1	1.000	1-1	1.000	3-4	.750	0	3	3	1.0	1	3	0	0	6	2.0

LAST TIME VS. UNLV

[4] SAN DIEGO STATE 63, [5] UNLV 55

March 14, 2019 | Thomas and Mack Center | Las Vegas, Nev. | Att: 7,309

LAS VEGAS - Jalen McDaniels had 25 points and 14 rebounds as San Diego State topped UNLV 63-55 in the quarterfinals of the Mountain West Conference Tournament on Thursday.

Devin Watson had 19 points for San Diego State (20-12). Nathan Mensah added eight points and seven rebounds.

Kris Clyburn had 19 points for the Runnin' Rebels (17-14). Amauri Hardy added 11 points and seven assists. Joel Ntambwe had 10 points and eight rebounds.

SDSU held UNLV to 32 percent shooting from the field and 18 percent on three-point field goals (4-22).

- SDSU records its 20th win of the season. It marks the second straight 20-win season (both of Brian Dutcher's two seasons head coach) and the 13th time in the last 14 seasons.
- ► San Diego State defeats UNLV for the 15th time in the last 16 meetings (15-1).
- San Diego State wins its 27th game in the Thomas & Mack Center since the start of the 2008-09 campaign. That is the highest win total by any team in the nation in any building not designated as a home venue during that time.
- SDSU held UNLV to 18.2 percent on three-point field goals. Since the 1996-97 season, the Aztecs are 35-0 when holding opponents to 18.2 percent or less on three-point field goals.

AZTECS LAST GAME

No. 4 SAN DIEGO STATE 72, WYOMING 55 Jan. 21, 2020 | Viejas Arena | San Diego, Calif. | Att: 12,414

SAN DIEGO -- Malachi Flynn scored 18 points and Yanni Wetzell dominated inside with 14 points for No. 4 San Diego State, which used a suffocating defense to beat Wyoming 72-55 Tuesday night and match the best start in school history at 20-0.

The Aztecs (20-0, 9-0 Mountain West), the nation's only unbeaten team, equaled the 20-0 start by the 2010-11 team led by Kawhi Leonard. That team reached the Sweet 16 for the first time in school history before finishing 34-3.

SDSU also matched the longest winning streak in school history, set with that opening run in 2010-11 and matched by the 2013-14 team, which also reached the Sweet 16.

Matt Mitchell scored 15 and Jordan Schakel 11 for SDSU.

Jake Hendricks scored 20 for Wyoming (5-16, 0-9), which lost its seventh straight game.

The Aztecs played tight defense from the start, sparking an offensive outburst that gave them a 20-9 lead. Flynn and Mitchell hit early 3-pointers and Flynn stole the ball for a coast-to-coast slam dunk. Mitchell had a three-point play and a 3-point shot.

Coach Brian Dutcher rested four starters midway through the first half, allowing Wyoming to close to 20-15 after Hendricks scored nine straight points, making two 3-pointers and making three free throws after he was fouled taking a shot from behind the arc.

With all five starters back in after a timeout, SDSU went on an 11-2 run to pull away. Flynn started it with a step-back jumper and Wetzell had three layups, including one after a steal by Flynn. Jordan Schakel added a 3.

SDSU led 32-19 at halftime. **OBSERVERS**

Dan Gavitt, NCAA vice president of basketball and Mitch Barnhart, Kentucky's athletic director and vice chair of the Division I men's basketball committee, attended the game. They are in Southern California for the NCAA convention, "so we saw this as a great opportunity to come down and see the Aztecs," Gavitt said at halftime. "I've watched them about five times on TV this season, but it's great to get to see them in person.

"Obviously, they have a great defense, but I've been impressed with their offense in the first half tonight. They have great ball handlers who do a good job of getting the ball inside to Wetzell."

SDSU started the day at No. 2 in the NCAA NET Rankings, which replaced RPI as the primary method for NCAA Tournament seeding. ESPN.com projects the Aztecs as the No. 1 seed in the East Region and CBSSports.com has them as No. 1 in the Midwest. POLL IMPLICATIONS

SDSU moved up three spots to No. 4 in The Associated Press Top 25 on Monday, matching the highest position in school history. The Aztecs were No. 4 briefly in 2011 before their 20-game winning streak ended with a loss at BYU, and they dropped to No. 7.

- San Diego State extends the nation's longest winning streak to 20 games.
- ► SDSU's 20-0 start equals its best start in program history (20-0 in 2010-11).
- The nine-aame conference win streak is the third longest in school history.
- San Diego State becomes the 10th team since the start of the 2010-11 season to open a campaign 20-0 (the Aztecs also did it in 2010-11). Of those 10 teams, all made the NCAA Tournament and won a game (at least made the round of 32) with four advancing to at least the Elite Eight.

NET NATIONAL RANKING

- The NCAA announced its first NET (NCAA Evaluation Tool) rankings on Monday, Dec. 16, and San Diego State slotted comfortably at No. 3, behind only Ohio State (No. 1) and Kansas (No. 2).
- Since its initial rankings, the Aztecs, as of Jan. 12, 2020, have been No. 1 for 19 days (including 17 days in a row from 12/22/19-to1/7/20), No. 2 for eight days, No. 3 for eight days and No. 4 four days.
- In the 39 days the NET has been calculated (through Jan. 23, 2020), San Diego State has, by far, spent the most time at the top of the ranking (19 days). Baylor has been No. 1 for 11 days (all in succession), Kansas for eight days, and Ohio State for one day.
- The NET replaced RPI last year as the primary sorting tool for evaluating teams during the season. NET relies on game results, strength of schedule, location, scoring margin, net offensive and defensive efficiency, and the quality of wins and losses to create its rankings.

...AND THEN THERE WAS FOUR...THREE...TWO...ONE

- ▶ When the season started on Nov. 5, all 353 schools that compete at the Division I level were undefeated.
- ► After games on Jan. 15, there was one Division I schools that remained unbeaten...San Diego State.
- According to KenPom, which rates SDSU No. 8 and for weeks predicted SDSU had the best chance to be the last unbeaten, was proven correct with Auburn's 83-64 loss at Alabama (1/15).
- Staying with the KenPom rankings, SDSU will be favored in every game for the rest of the regular season, with the smallest percentage chace of winning is 74 percent at Nevada on Feb. 29.
- SDSU's 20-0 start matches the best start to a season. The 2010-11 Aztecs opened that year 20-0.
- San Diego State's 20-game winning steak is the longest in the nation this year.

MORE AZTEC TIDBITS

- San Diego State is currently 7-0 in January and 59-18 in the last 77 January games.
- ► San Diego State finished November with a 51-13 record in its last 64 November games.
- ► San Diego State finished December 5-0 and is now 55-14 in its last 69 games played in that month.
- ► San Diego State's 20-game win streak is the longest of the Brian Dutcher era and equald the longest in school history.
- ▶ In San Diego State history there have been seven win-streaks of at least 11 games. Brian Dutcher has been on the sidelines for six of them.
- ▶ San Diego State has won 25 straight games and are 56-8 in the Dutcher era when leading at intermission.

AZTECS IN THE TOP-100 NATIONALLY (1/23/20)

TEAM RANKINGS

W/L Percentage (No. 1)	
Scoring Margin (No. 3)	
Scoring Defense (No. 4)	
Three-Point Field Goal Defense (No. 5)	
Field Goal Percentage Defense (No. 6)	
Assist-to-Turnover Ratio (No. 12)	
Turnovers Per Game (No. 15)	
Turnover Margin (No. 17)	+4.2/g
Three-Point Field Goal Percentage (No. 28)	
Total Assists (No. 28)	
Field Goal Percentage (No. 39)	
Assists Per Game (No. 50)	
Fewest Turnovers (No. 51)	
Free Throw Percentage (No. 51)	
Rebounding Margin (No. 54)	
Three-Point Field Goals Made (No. 65)	
Total Rebounds (No. 76)	
Turnovers Forced (No. 78)	
Three-Point Field Goals per Game (No. 91)	
Sccoring Offense (No. 99)	74.7/g

PLAYER RANKINGS

<u> Malachi Flynn (Junior Guard)</u>

Assist-to-Turnover Ratio (No. 10)	
Total Assists (No. 41)	
Assists per Game (No. 54)	5.1/g
Total Steals (No. 61)	35
Total Points (No. 79)	
Free Throw Percentage (No. 88)	
Steals per Game (No. 99)	1.75

Matt Mitchell (Junior Forward)

ree	Throw	Percentage	(No.	7	7)	.8	31
-----	-------	------------	------	---	---	---	----	----

Yanni Wetzell (Senior Forward)

.60
.6

MOUNTAIN WEST STANDINGS (as of 1/23/20)

	Con	ferei	ıce	Overall				
	W	L	Pct.	W	L	Pct		
San Diego St. (4/4)	9	0	1.000	20	0	1.000		
UNLV	6	2	.750	11	10	.524		
New Mexico	5	3	.625	16	5	.762		
Colorado State	5	3	.625	14	7	.667		
Nevada	5	3	.625	12	8	.600		
Utah State	4	4	.500	15	6	.714		
Boise State	4	4	.500	12	8	.600		
Air Force	3	5	.375	9	11	.450		
Fresno State	2	6	.250	6	13	.316		
San Jose State	2	6	.250	6	14	.300		
Wyoming	0	9	.000	5	16	.238		

MOUNTAIN WEST PLAYER OF THE WEEK

	Lindsey Drew, Sr., G, Nevada Jaquan Lyle, Sr., G, New Mexico
Nov. 25	Yanni Wetzel, Sr., F, San Diego State
Dec. 2	Malachi Flynn, Jr., G, San Diego State
Dec. 9	Jalen Harris, Jr., G, Nevada
	Jaquan Lyle, Sr., G, New Mexico
Dec. 16	Carlton Bragg, Jr., F, New Mexico
Dec. 23	Sam Merrill, Sr., G, Utah State
Dec. 30	Derrick Alston, Jr., G, Boise State
Jan. 6	Bryce Hamilton, So., G, UNLV
Jan. 13	Yanni Wetzel, Sr., F, San Diego State
	Marvin Coleman, So., G, UNLV

SDSU AS A NATIONALLY RANKED TEAM

		NALLY K		TEAM		
Date* 2010-11 season -	AP	Pts.	CO nk: 4 Fina	Rcrd.		
Oct. 28, 2010	25	158		0-0	PS	1
Nov. 15, 2010	25	162		1-0		2
Nov. 22, 2010	18	567	22	4-0		3
Nov. 29, 2010	17 14	594 759	19 15	6-0 8-0		4 5
Dec. 6, 2010 Dec. 13, 2010	14	914	10	10-0		6
Dec. 20, 2010	7	1,134	7	12-0		7
Dec. 27, 2010	7	1,157	7	14-0		8
Jan. 3, 2011	6	1,198	6	15-0		9
Jan. 10, 2011 Jan. 17, 2011	6 6	1,249 1,294	6 6	17-0 19-0		10 11
Jan. 24, 2011	4	1,274	4	20-0		12
Jan. 31, 2011	7	1,218	7	21-1		13
Feb. 7, 2011	6	1,259	6	23-1		14
Feb. 14, 2011	6	1,256	6	25-1		15
Feb. 21, 2011 Feb. 28, 2011	6	1,327 1,151	4 9	27-1 27-2		16 17
Mar. 7, 2011	, 7	1,197	6	29-2		18
Mar. 14, 2011	6	1,322	5	32-2	F	19
2011-12 season -					22	
Dec. 26, 2011	25	119		11-2		1
Jan. 2, 2012 Jan. 9, 2012	24 22	196 313	25 22	12-2 13-2		2 3
Jan. 16, 2012	16	621	16	15-2		4
Jan. 23, 2012	13	832	12	17-2		5
Jan. 30, 2012	17	566	17	18-3		6
Feb. 6, 2012	13	728	14	20-3		7
Feb. 13, 2012 Feb. 20, 2012	13 24	688 176	15 25	20-4 20-6		8 9
Feb. 27, 2012	21	304	23	22-6		10
Mar. 5, 2012	18	441	21	24-6		11
Mar. 12, 2012	22	223	23	26-7	F	12
2012-13 season -	12 weeks 20	Highest Kar 463	1k: 15 20	0-0	PS	13
Oct. 26, 2012 Nov. 12, 2012	20	128	20	0-0	L 2	14
Nov. 19, 2012	25	98	25	2-1		15
Nov. 26, 2012	23	182	21	4-1		16
Dec. 3, 2012	17	410	15	5-1		17
Dec. 10, 2012 Dec. 17, 2012	18 18	491 493	15 15	7-1 8-1		18 19
Dec. 24, 2012	17	557	16	11-1		20
Dec. 31, 2012	19	437	17	11-2		21
Jan. 7, 2013	16	591	15	12-2		22
Jan. 14, 2013	15	704	14	14-2		23
Jan. 28, 2013 2013-14 season -	22 16 weeks	302 Highest Ray	20 1k: 5 Fina	16-4 Rank: 1	3	1
Dec. 2, 2013	24	150		5-1		1
Dec. 9, 2013	25	159	24	7-1		2
Dec. 16, 2013	24	176	23	7-1		3
Dec. 23, 2013	20	378 371	20	9-1 10 1		4 5
Dec. 30, 2013 Jan. 6, 2014	21 13	823	19 15	10-1 12-1		6
Jan. 13, 2014	10	1,020	11	14-1		7
Jan, 20, 2014	7	1,211	7	16-1		8
Jan. 27, 2014	5	1,337	5	18-1		9
Feb. 3, 2014	5 5	1,370	5 5	19-1 21-1		10 11
Feb. 10, 2014 Feb. 17, 2014	6	1,373 1,232	7	21-1		12
Feb. 24, 2014	13	886	13	23-3		13
Mar. 3, 2014	10	995	10	25-3		14
Mar. 10, 2014	8	1,143	7	27-3	-	15
Mar. 17, 2014 2014-15 season -	13 7 wooks	890 Highort Paul	 	29-4	F	16
Oct. 31, 2014	16	560	17	0-0	PS	17
Nov. 17, 2014	16	564	16	1-0		18
Nov. 24, 2014	15	736	15	3-0		19
Dec. 1, 2014	13	784	14	5-1		20
Dec. 8, 2014 Dec. 15, 2014	18 19	390 424	16 17	6-2 7-2		21 22
Feb. 23, 2014	24	117	22	22-6		1
2019-20 season -				•		•
Dec. 9, 2019	25	197	24	10-0		1
Dec. 16, 2019	20	431	20	10-0		2
Dec. 23, 2019 Dec. 30, 2019	15 13	763 780	14 12	12-0 13-0		3 4
Jan. 6, 2019	7	1,130	7	15-0		4 5
Jan. 13, 2020	, 7	1,266	6	17-0		6
Jan. 20, 2020	4	1,422	4	19-0		7

NEXT SIGNPOST IS 1,000 POINTS

- San Diego State has one players who is on the precipice of the 1,000 career-points plateau in Matt Mitchell.
- ▶ Mitchell, a junior forward began 2019-20 with 695 points, and after totaling 226 in the first 20 games, is now 79 from the milestone.
 - If Mitchell continues to score at his career pace (10.6 points per game), he will pass 1,000-career points in the team's regular-season home finale vs. Colorado State (Feb. 25).
 - When Mitchell reaches 1,000-career points, he will be the 34th Aztec in program history to reach quadruple digits. He will be the third player in as many years to reach 1,000-points in an Aztecs uniform (Jeremy Hemsley passed 1,000 points in 2018 and finished his career on The Mesa in 2019 with 1,392 points & Malik Pope reached 1,000 points, finishing with 1,111, in his senior season of 2018).

HOME COURT ADVANTAGE

San Diego State has advanced to the NCAA tournament seven of the last 10 seasons and has a NIT national semifinalist appearance as well during that span. One reason for the success is that Viejas Arena is a very tough place for opponents. Since the start of the 2009-10 campaign, and entering this season, San Diego State has the ninth-highest winning percentage in the country, amassing a 143-20 home record, winning 87.7 percent of its home games during that span.

- With the 2019-20 season underway, here are a few statistics to keep an eye on.
- ▶ In its last 238 home games, SDSU has compiled a 209-29 mark, including 121-16 against conference competition at Viejas Arena.
- Since the start of the 2010-11 campaign, the Aztecs are 141-19 at home, including a 59-8 record in conference home contests during that stretch.
- ► The Aztecs are 52-7 in their last 59 conference home games.

WETZELL EARNS SECOND MW PLAYER OF THE WEEK AWARD

- Yanni Wetzell, a graduate transfer originally from Auckland, New Zealand, was named the Mountain West Player of the Week for the week ending on Jan. 13. It is his second MW weekly award after being named the Player of the Week on Nov. 25, 2019.
- ▶ Wetzell averaged 18.5 points, 4.5 rebounds, 3.0 assists and 1.0 steals in 28.5 minutes in two games last week.
- ► He hit 16-of-19 (.842) attempts from the field and 5-of-6 (.833) attempts from the charity stripe in two games.
- Against Boise State, he made 9-of-12 shots tying his career-best for field goals in a game and matched his career-high with four assists. He became the fourth Aztec since the 1996-97 season to record at least 20 points, 5 rebounds and 4 assists, while shooting 75-plus percent from the field in a game.

FLYNN CRUISES PASSED 1,000-CAREER POINTS

- > Junior guard Malachi Flynn began the game versus Fresno State (1/1) eight points away from reaching 1,000 for his career.
- With a layup, which put the Aztecs up 37-27 at the 12:24 mark in the second half, Flynn reached 1,000 career points. He added eight more in hte game to finish with 16 and enters the team's game at Utah State with 1,008-career points.
- Flynn scored 302 points as a freshman and 489 points as a sophomore at Washington State. He enters ther game against Utah Stat with 217 points with the Aztecs this season.

MULTI-TEAM EVENT SUCCESS

- ▶ Since the start of the 2010-11 season San Diego State has competed in 12 Multi-Team Events (MTE).
- San Diego State has played 32 games in those events and has compiled a 27-5 record.
- San Diego State has been crowned champion in seven of the 11 MTEs its competed in since 2010-11, including the 2019 Continental Tires Las Vegas Invitational late last month.

FLYNN NAMED MW PLAYER OF THE WEEK

Malachi Flynn, a junior transfer from Washington State, was named the Mountain West Player of the Week for the week ending on Dec. 1. In three games, Flynn hit 19-of-40 from the floor (.475) averaging 20.0 points to go along with 3.7 assists, 2.7 rebounds, 2.3 steals and had a 1.6:1 assist to turnover ratio. In two games in the Las Vegas Invitational, he totaled 49 points on 15-of-27 shooting, including six threes, and had seven rebounds, seven assists and five steals. The Tacoma, Wash., native, led SDSU in scoring all three games and was the overall leading scorer in two of three contests the team played that week.

Trailing by nine points starting the second half against Iowa in the LVI Championship game, Flynn went 8-of-13 from the field, 3-of-7 from distance and 9-of-9 from the line, scoring 28 points in the half, en route to being named the tournament's MVP.

BRINGING HOME HARDWARE FROM CONTINENTAL TIRES LAS VEGAS INVITATIONAL

- With wins over Creighton (83-52) and Iowa (83-73), the Aztecs won the Las Vegas Invitational, its first exempt tournament title since the 2017 Hawaiian Airlines Diamond Head Classic.
- Malachi Flynn, who was held scoreless in the first half against Iowa but totaled 28 of the team's 51 second-half points en route to the win. In two San Diego State wins, Flynn totaled 49 points on 15-of-27 shooting, including six threes, was 13-for-13 from the line and had seven rebounds, seven assists, and five steals. For his efforts he was named the tournament MVP
- Yanni Wetzell averaged 14.5 points (11-of-15 FG, 1-of-2 3FG, 6-of-8 FT), 4.5 rebounds, 2.0 assists and had a steal and a block and was named to the All-Tournament Team.
- Jordan Schakel was also named to the All-Tournament Team after averaging 13.5 points (10-16 FG & 7-of-10 3FG), 4.5 rebounds, with an assist and two steals.

WETZELL NAMED MW PLAYER OF THE WEEK

Yanni Wetzell, a graduate transfer originally from Auckland, New Zealand, was named the Mountain West Player of the Week for the week ending on Nov. 24. In two games, Wetzell hit 15-of-18 from the floor (.833) averaging 16.5 points to go along with 8.5 rebounds and 1 assist and one steal win a pair of wins. Against USD, he reached career-highs with 20 points and 12 rebounds to become the first Aztec this year to finish a game with a double double.

Wetzell is one of three players this year who has had a game where his shot at least .800 from the floor, grabbed at least 12 boards and was perfect from beyond the three-point line.

2019-20 SAN DIEGO STATE ALPHABETICAL ROSTER

Most Recent Division I Season

No.	Name	Pos.	Ht.	Wt.	Yr.	Exp.	PPG	RPG	APG	Hometown (High School/Previous School)
3	Aguek Arop	F	6-6	220	So.	iι	3.1	2.7	1.0	Omaha, Neb. (Omaha South High)
21	Jared Barnett	G	6-1	170	Fr.	HS				Los Angeles, Calif. (Westchestern High)
10	KJ Feagin	G	6-1	190	Sr.	TR	17.5	2.1	4.0	Carson, Calif. (Long Beach Poly/Santa Clara University)
22	Malachi Flynn	G	6-1	185	Jr.	TR	15.8	3.4	4.3	Tacoma, Wash. (Bellarmine Prep/Washington State University)
13	Caleb Giordano	G	6-3	190	So .	RS				La Mesa, Calif. (Great Oak High/San Diego Miramar College)
0	Keshad Johnson	F	6-7	208	Fr.	HS				Oakland, Calif. (San Leandro High)
35	Joel Mensah	F	6-10	210	So .	1L	1.1	1.1	0.0	Korle Gonno, Accra, Ghana (JSerra Catholic High (Calif.))
31	Nathan Mensah	F	6-10	220	So.	1L	5.6	5.6	0.6	Labadi, Accra, Ghana (Findlay Prep (Nev.))
	Matt Mitchell	F	6-6	240	Jr.	2L	10.3	4.1	1.8	Riverside, Calif. (Roosevelt High)
12	Nolan Narain	F	6-10	230	Sr.	3L	2.9	2.2	0.6	Hamilton, Ontario, Canada (La Lumiere School (Ind.))
4	Trey Pulliam	G	6-3	180	Jr.	TR				Bryan, Texas (Consolidated High/Navarro College)
20	Jordan Schakel	G	6-6	200	Jr.	2L	7.4	3.6	1.1	Torrance, Calif. (Bishop Montgomery High)
2	Adam Seiko	G	6-3	195	So.	11	2.2	1.0	0.6	Boston, Mass. (Sierra Canyon High (Calif.))
5	Yanni Wetzell	F	6-10	240	Sr.	TR	5.9	3.8	0.3	Auckland, New Zealand (Westlake High (NZ)/Saint Mary's (Texas)/Vanderbilt
										-

^ - Stats from the final full season of competition at previous Division I institution

2019-20 SAN DIEGO STATE NUMERICAL ROSTER

	Most Recent Division I Season									
No.	Name	Pos.	Ht.	Wt.	Yr.	Exp.	PPG	RPG	APG	Hometown (High School/Previous School)
0	Keshad Johnson	F	6-7	208	Fr.	ĤS				Oakland, Calif. (San Leandro HS)
2	Adam Seiko	G	6-3	195	So.	1L	2.2	1.0	0.6	Boston, Mass. (Sierra Canyon High (Calif.))
3	Aguek Arop	F	6-6	220	So.	1L	3.1	2.7	1.0	Omaha, Neb. (Omaha South High)
4	Trey Pulliam	G	6-3	180	Jr.	TR				Byron, Texas (Consolidated High/Navarro College)
5	Yanni Wetzell^	F	6-10	240	Sr.	TR	5.9	3.8	0.3	Auckland, New Zealand (Westlake High (NZ)/St. Mary's (Texas)/Vanderbilt)
10	KJ Feagin^	G	6-1	190	Sr.	TR	17.5	2.1	4.0	Carson, Calif. (Long Beach Poly/Santa Clara University)
11	Matt Mitchell	F	6-6	240	Jr.	2L	10.3	4.1	1.8	Riverside, Calif. (Roosevelt High)
12	Nolan Narain	F	6-10	230	Sr.	3L	2.9	2.2	0.6	Hamilton, Ontario, Canada (La Lumiere School (Ind.))
13	Caleb Giordano	G	6-3	190	So.	RS				La Mesa, Calif. (Great Oak High/San Diego Miramar College)
20	Jordan Schakel	G	6-6	200	Jr.	2L	7.4	3.6	1.1	Torrance, Calif. (Bishop Montgomery High)
21	Jared Barnett	G	6-1	170	Fr.	HS				Los Angeles, Calif. (Westchestern High)
22	Malachi Flynn^	G	6-1	185	Jr.	TR	15.8	3.4	4.3	Tacoma, Wash. (Bellarmine Prep/Washington State University)
31	Nathan Mensah	F	6-10	220	So.	1L	5.6	5.5	0.6	Labadi, Accra, Ghana (Findlay Prep (Nev.))
35	Joel Mensah	F	6-10	210	So.	11	1.1	1.0		Korle Gonno, Accra, Ghana (JSerra Catholic High (Calif.))

^ - Stats from the final full season of competition at previous Division I institution

Head Coach: Assistant Coaches:

Assistant to the Head Coach: Assistant A.D. - Director of Operations: Director of Player Development: Brian Dutcher (Minnesota, 1982), Third Season (21st Season Overall at SDSU) David Velasquez (San Diego State, 2007), Seventh Season (18th Season Overall at SDSU) Chris Acker (Chaminade, 2004), First Season (First Season Overall at SDSU) Jay Morris (Cal State Dominguez Hills, 2010), Second Season (Second Season Overall at SDSU) Mark Fisher (Michigan, 2001), Seventh Season (18th Season Overall at SDSU) Matt Soria (San Diego State, 2002), 13th Season (20th Season Overall at SDSU) JD Pollock (Kennesaw State, 2009), Third Season (Third Season Overall at SDSU)

PRONOUNCIATIONS

Aguek Arop uh-GWUK uh-ROPE

KJ Feagin KJ FAY-gun

Malachi Flynn MAL-uh-ky Flynn **Caleb Giordano** KAY-leb GEE-or-dan-o

Keshad Johnson KEY-shawd Johnson

Joel & Nathan Mensah MEN-sa **Trey Pulliam** Trey pull-EE-um

Jordan Schakel Jordan SHACK-ull

Adam Seiko Adam SAY-ko **Yanni Wetzell** YA-knee Wetzell

SDSU BROADCAST ROSTER San Diego State at UNLV | Thomas and Mack Center | Las Vegas, Nev. | January 26, 2020



0 Keshad Johnson Forward 6-7. 208. Freshman-HS Oakland, Calif. San Leandro High PPG: 2.0 RPG: 2.0 APG: 0.3 FG%: 32.1 3FG: 26.7 FT%: 50.0



2 Adam Seiko Guard

6-3, 195, Sophomore-1L Boston, Mass. Sierra Canyon High (Calif.) PPG: 3.3 RPG: 0.9 APG: 0.6 FG%: 47.6 3FG: 41.2 FT%: 83.3



#3

Aquek Arop Forward

6-6, 220, Sophomore-1L Omaha, Neb. Omaha South High PPG: 3.3 RPG: 2.5 APG: 0.5 FG%: 44.2 3FG: 00.0 FT%: 71.4



#4 Trey Pulliam Guard 6-3, 180, Junior-TR Brvan. Texas Consolidated High/Navarro College PPG: 3.0 RPG: 1.7 APG: 2.3 FG%: 39.1 3FG: 22.2 FT%: 66.7



#5 Yanni Wetzell Forward 6-10, 240, Senior-TR Auckland, New Zealand Westlake High (NZ)/Vanderbilt PPG: 12.3 RPG: 6.4 APG: 1.5 FG%: 60.6 3FG: 29.4 FT%: 61.8



#10 KJ Feagin Guard 6-1, 190, Senior-TR Carson, Calif. Long Beach Poly PPG: 7.8 RPG: 3.1 APG: 3.2 FG%: 36.3 3FG: 37.5 FT%: 81.0



#11 Matt Mitchell Forward 6-6, 240, Junior-2L Riverside, Calif. Roosevelt High PPG: 11.3 RPG: 4.9 APG: 1.3 FG%: 45.6 3FG: 38.5 FT%: 83.8



#12 Nolan Narain Forward 6-10, 230, Senior-3L Hamilton, Ontario, Canada La Lumiere School (Ind.)

PPG: 2.0 RPG: 1.9 APG: 0.4 FG%: 54.5 3FG: 0.0 FT%: 50.0



#13 Caleb Giordano Guard 6-3, 190, Freshman-RS La Mesa, Calif. Great Oak High/SD Miramar College PPG: 0.7 RPG: 0.1 APG: 0.2


FG%: 25.0 3FG: 25.0 FT%: 00.0



20 Jordan Schakel Forward 6-7, 200, Junior-2L Torrance, Calif. **Bishop Montgomery High** PPG: 9.7 RPG: 3.4 APG: 0.5 FG%: 45.3 3FG: 43.6 FT%: 90.0



21 **Jared Barnett** Guard 6-1, 170, Freshman-HS Los Angeles, Calif. Westchester High PPG: 0.3 RPG: 0.0 APG: 0.1





22 Malachi Flynn Guard 6-1, 185, Junior-Tr Tacoma, Wash. Bellarmine Prep/Washington State PPG: 16.6 RPG: 3.7 APG: 5.1 FG%: 44.9 3FG: 40.7 FT%: 83.1



31 Nathan Mensah Forward 6-10, 220, Sophomore-1L Labadi, Accra, Ghana Findley Prep (Nev.)

PPG: 6.9 RPG: 6.8 APG: 0.3 FG%: 61.7 3FG: - FT%: 64.0



35 Joel Mensah Forward

6-10, 210, Sophomore-1L Korle Gonno, Accra, Ghana JSerra Catholic High (Calif.)

PPG: 2.4 RPG: 1.1 APG: 0.0 FG%: 61.3 3FG: - FT%: 33.3



Brian Dutcher Head Coach

BRIAN DUTCHER



Head Coach Third Season • 21st Season Overall at SDSU • Minnesota, 1982

Brian Dutcher, a long-time San Diego State men's basketball assistant coach, begins his third season as head coach. Dutcher completed his first year at the helm in 2017-18, following Steve Fisher's retirement announcement on April 11, 2017. Dutcher, who was on Montezuma Mesa for all of Fisher's 18 seasons, held the title of associate head coach/head coach in waiting the previous six years and is the program's 15th head coach.

Last season, Dutcher guided San Diego State to a 21-13 record which included multiple victories over nationally ranked Nevada. He is the only head coach in program history to record 20+ wins in each of his first two seasons and for the second year in a row directed his squad to the championship game of the Mountain West Championship tournament.

In his first season, Dutcher led the Aztecs to the 2018 Mountain West tournament title and the NCAA tournament, the program's first appearance in three seasons. He was the only first-year head coach in the NCAA tournament and SDSU ultimately finished the year with a 22-11 record.

Over the course of his 20-year career at San Diego State, Dutcher has helped the Aztecs reach the postseason 14 times, including nine trips to the NCAA tournament, win a conference-best 11 Mountain West titles and record 14 seasons of at least 20 victories.

Since 2008-09, Dutcher and SDSU twice advanced to the NCAA Sweet 16 (2011, 2014) and NIT semifinal round (2009, 2016), won at least 25 games seven times and captured eight MW championships (five regular season, three tournament).

Dutcher arrived at SDSU shortly after Fisher was hired on March 26, 1999. In his first year in "America's Finest City," the Aztecs won only five games, but improved upon their win total from the season before. After that, San Diego State posted a 14-14 record in 2000-01, before winning the 2002 MW Championship, earning an NCAA tournament bid and finishing with a 21-12 record. The 2002-03 campaign saw SDSU receive an NIT invitation, which culminated in the program's first Division I postseason victory.

After helping attract the first McDonald's All-American to the 2002-03 squad, Dutcher assisted in securing the signatures of future starters and all-league performers Brandon Heath and Marcus Slaughter. The duo started their first two seasons on The Mesa, leading to the 2005-06 season that produced the school's first Mountain West regular-season and tournament title sweep.

The Aztecs advanced to the NCAA tournament and ultimately won a then-school-record 24 games. That appearance led to a string of 10 consecutive postseason berths.

From the 2006-07 campaign through 2008-09, San Diego State registered 20 or more wins and went to three straight NITs. In 2009, the Aztecs advanced to the NIT semifinals and broke the previous school record with 26 victories.

The run to the NIT semifinals was a springboard to the most successful run in SDSU basketball history. Led by future NBA first-round draft pick and NBA champion Kawhi Leonard, the 2009-10 Aztecs won the MW Championship, advanced to the NCAA tournament and fell four points shy of moving on to the second round before finishing with a 25-9 record.

The NCAA experience from the 2009-10 squad proved fruitful in 2010-11 when it returned all five starters, including Leonard, and a freshman named Jamaal Franklin, who would turn out to be a future MW Player of the Year and NBA draft selection. With Dutcher on staff, SDSU won its first 20 games of the year, shared the MW regular-season title and captured the MW tournament crown. The Aztecs moved on to the NCAA tournament as a No. 2 seed and won the program's first Division I NCAA tournament game. San Diego State, which was ranked as high as No. 4 and received first-place votes at one point in the season, advanced to the Sweet 16 and fell to the eventual national champion, finishing with a school-record 34 wins, a mark that still stands today. The Aztecs' also found themselves in the final top-25 polls, ranking sixth in the AP and 11th in the USA Today Coaches Poll.

Five months after SDSU's record-setting 2010-11 campaign, the University elevated Dutcher from associate head coach to associate head coach/head coach in waiting.

In his first season with his new title, Dutcher and the Aztecs advanced to the 2012 NCAA tournament as an at-large team and recorded 26 wins. The next year, SDSU was an at-large selection to the 2013 NCAA tourney, moved on to the round of 32 for the second time in three years and finished with 23 victories.

Another NCAA Sweet 16 run was in the cards in Dutcher's third season as the head coach in waiting. The Aztecs opened the season by winning 21 of their first 22 games, including 20 in a row at one point, and were led by seniors Xavier Thames, who would become an NBA draft pick, and Josh Davis. SDSU won the program's second outright Mountain West regular-season title and later swept through two games in Spokane, Washington, to secure its second Sweet 16 appearance in four seasons. San Diego State compiled 31 wins and finished the season ranked 13th in the AP and 12th in the Coaches after rising to as high as fifth nationally in both polls.

The 2014-15 campaign saw the Aztecs spend their fifth straight season in the top 25. In the process of winning 27 games, San Diego State grabbed its second straight MW regular-season crown and earned an at-large invitation to the NCAA tournament where they defeated St. John's in the round of 64. One season later, the Aztecs found themselves in the NIT after winning the MW by three games with a 16-2 record. Nevertheless, SDSU won three games and qualified for the NIT semifinals, eventually logging 28 victories.

In his final season as associate head coach/head coach in waiting (2016-17), San Diego State posted a 19-14 record despite experiencing a rash of injuries.

Before Dutcher arrived at San Diego State, he served as assistant coach and later associate head coach at Michigan under Fisher. He spent 10 seasons on the Wolverine staff, establishing himself as one of the nation's top assistant coaches. His first year in Ann Arbor was 1989 and resulted in a national title for Michigan as he assisted then-interim head coach Fisher on the bench.

The Bloomington, Minn., native led UM's recruiting efforts in 1990-91 when the Wolverines inked Juwan

Howard, Ray Jackson, Jimmy King, Jalen Rose and Chris Webber. The "Fab Five" is considered perhaps the best recruiting class in NCAA history. Dutcher helped lead that group to nearly 100 wins, two berths in the NCAA championship game and a regional final over a four-year period. He was also on the Michigan staff for an NIT championship (1997).

Dutcher's recruiting prowess, however, was demonstrated by more than just the "Fab Five" haul. Michigan had the nation's top-ranked recruiting class in 1993-94 and in 1994-95, with a group that included Maurice Taylor and Jerod Ward. The accomplishment marked the first time that a university had the nation's top class in consecutive years, according to recruiting analyst Bob Gibbons.

Dutcher was born Oct. 30, 1959, in Alpena, Mich. He attended Jefferson High School in Bloomington, Minn., and went on to earn a bachelor's degree in physical education from Minnesota in 1982. While an undergraduate, he worked for his father, then-Gopher head coach Jim Dutcher. He then spent one season in the prep ranks at Apple Valley (Minn.) High School before becoming a graduate assistant at Illinois, where he earned his master's degree in physical education and athletic administration.

While in Champaign, Dutcher helped Lou Henson lead the Illini to a Big Ten championship, two appearances in the Sweet 16 and one regional final.

Dutcher's first full-time coaching job came at South Dakota State, where he spent three seasons helping turn around the Division II program before departing in 1988 for Michigan.

His final season in Ann Arbor ended with the Wolverines claiming the first-ever Big Ten Tournament championship.

Brian Dutcher Year-By-Year (Division I Only)

31st-Season Career Totals

682-331 .673

310-195 .614

17 NCAAs, 24 Postseason Appearances

		Ove	rall	Confe	rence	
Year	School (Position)	W-L	Pct.	W-L	Pct.	Postseason; Championships
1988-89	Michigan (AC)	30-7	.811	12-6	.667	NCAA Champions
1989-90	Michigan (AC)	23-8	.742	12-6	.667	NCAA 2nd Round
1990-91	Michigan (AC)	14-15	.483	7-11	.389	NIT 1st Round
1991-92	Michigan (AC)	25-9	.735	11-7	.611	NCAA Runner-Up
1992-93	Michigan (AC)	31-5	.861	15-3	.833	NCAA Runner-Up
1993-94	Michigan (AC)	24-8	.750	13-5	.722	NCAA Regional Finalist
1994-95	Michigan (AC)	17-14	.548	11-7	.611	NCAA 1st Round
1995-96	Michigan (AC)	20-12	.625	10-8	.556	NCAA 1st Round
1996-97	Michigan (AC)	24-11	.686	9-9	.500	NIT Champions
1997-98	Michigan (AC)	25-9	.735	11-5	.688	NCAA 2nd Round; Big 10 Tournament
10 Seasons a	t UM	233-98	.704	111-67	.624	8 NCAAs, 10 Postseason Appearances
		Ove	rall	Confe	rence	
Year	School (Position)	W-L	Pct.	W-L	Pct.	Postseason; Championships
1999-00	SDSU (Asst. HC)	5-23	.179	0-14	.000	
2000-01	SDSU (Asst. HC)	14-14	.500	4-10	.286	
2001-02	SDSU (Asst. HC)	21-12	.636	7-7	.500	NCAA 1st round; MW Tournament
2002-03	SDSU (Asst. HC)	16-14	.533	6-8	.429	NIT second round
2003-04	SDSU (Asst. HC)	14-16	.467	5-9	.357	
2004-05	SDSU (Asst. HC)	11-18	.379	4-10	.286	
2005-06	SDSU (Asst. HC)	24-9	.727	13-3	.813	NCAA 1st Round; MW RS, Tournament
2006-07	SDSU (Asst. HC)	22-11	.667	10-6	.625	NIT 2nd Round
2007-08	SDSU (Asst. HC)	20-13	.606	9-7	.563	NIT 1st Round
2008-09	SDSU (Asst. HC)	26-10	.722	11-5	.688	NIT Semifinals
2009-10	SDSU (Asst. HC)	25-9	.735	11-5	.688	NCAA 1st Round; MW Tournament
2010-11	SDSU (Asst. HC)	34-3	.919	14-2	.875	NCAA Sweet 16; MW RS, Tournament
2011-12	SDSU (HCIW)	26-8	.765	10-4	.714	NCAA 2nd Round; MW RS
2012-13	SDSU (HCIW)	23-11	.676	9-7	.563	NCAA 3rd Round
2013-14	SDSU (HCIW)	31-5	.861	16-2	.889	NCAA Sweet 16; MW RS
2014-15	SDSU (HCIW)	27-9	.750	14-4	.778	NCAA 3rd Round; MW Co-RS
2015-16	SDSU (HCIW)	28-10	.737	16-2	.889	NIT Semifinals; MW RS
2016-17	SDSU (HCIW)	19-14	.576	9-9	.500	
2017-18	SDSU (HC)	22-11	.667	11-7	.611	NCAA 1st Round; MW Tournament
2018-19	SDSU (HC)	21-13	.617	11-7	.611	
2019-20	SDSU (HC)	<u>20-0</u>	1.000	9-0	1.000	
21st Season (at SDSU	449-233	.658	199-128	.608	9 NCAAs, 14 Postseason Appearances
		Ove	rall	Confe	rence	
		W-L	Pct.	W-L	Pct.	Postseason

Points Season 7 vs. Texas Southern (11/5/19)

ReboundsSeason10 vs. Texas Southern (11/5/19)

Assists Season 2 vs. Cal Poly (12/28/19)

 Field Goals

 Season
 3 vs. Texas Southern (11/5/19)

 Field Goals Attempted

 Season
 12 vs. Texas Southern (11/5/19)

Three-Point Field Goals Season 2 vs. Grand Canyon (11/13/19)

 Three-Point FG Attempted

 Season
 7 vs. Texas Southern (11/5/19)

Free Throws Season 3 vs. San Diego Christian (12/18/19)

Free Throws Attempted Season 4 vs. San Diego Christian (12/18/19)

Steals

Season 3 vs. Texas Southern (11/5/19)

Blocked Shots Season 1 vs. Texas Southern (11/5/19)

Minutes Played Season 21 vs. San Diego Christian (12/18/19)



Pronounced KEY-shawd.

had nine double doubles

Division V playoffs.

Texas Southern (11/5).

Christian (12/18).

Season Highlights

Quick Hits

.

.

•

.

.

.

.

•

Trending

0 • KESHAD JOHNSON

FORWARD • 6-7 • 208 • FRESHMAN - HS OAKLAND, CALIF. (SAN LEANDRO HS)

A four-star prospect (ESPN) and one of the top-25 high school players in the state his senior year.

As a junior at Envision Academy in Oakland, Calif., he averaged 24.0 points, 12.4 rebounds, 4.2

Grabbed 10 rebounds, had three steals and a block w/7 points in his regular-season debut vs.

Scored multiple three-pointers for the first time in his college career vs. Grand Canyon (11/13).

Logged 21 mintues, went 3-4 from the line and had an assist, all season-bests, vs. San Diego

blocked shots, 3.4 assists and 2.8 steals, and led the team to the CIF State Boys Basketball

Led the team with 12 points against UC San Diego in the team's exhibition game.

Grabbed a game-high 6 rebounds vs. San Diego Christian (12/18).

Set a season-best with two assists vs. Cal Poly (12/28).

Scored five points in six minutes at Wyoming (1/8).

Has appeared in four of the last five games.

As a senior led his team with 14.4 points, 8.0 rebounds, 3.0 assists, 2.3 blocks, 1.9 steals and

2019-20 GAME-BY-GAME STATISTICS

Opponent	GS	FG	3FG	FT	O-D-R	PF	TP	A	TO	B	s	MP
Texas Southern		3-12	1-7	0-2	5-5-10	2	7	0	3	1	3	15
at Brigham Young		0-0	0-0	0-0	0-0-0	1	0	0	0	0	0	5
Grand Canyon		2-4	2-4	0-0	0-2-2	1	6	0	0	0	0	8
at San Diego		0-0	0-0	0-0	0-0-0	1	0	0	0	0	0	6
LIU		0-0	0-0	1-2	0-0-0	0	0	0	1	0	0	3
Tennessee State	DNP											
vs. Creighton		0-1	0-0	0-0	1-2-3	1	0	1	1	0	0	4
vs. Iowa	DNP											
at Colorado State	DNP											
San José State		0-2	0-1	0-0	0-0-0	1	0	0	0	0	0	4
San Diego Christian		1-5	0-1	3-4	2-4-6	1	5	1	1	0	0	21
vs. Utah		2-2	0-0	0-0	0-1-1	0	4	0	0	0	0	2
<u>Cal Poly</u>		0-1	0-1	0-2	1-1-2	0	0	2	1	0	0	7
Fresno State	DNP											
at Utah State	DNP											
at Wyoming		1-1	1-1	2-2	0-1-1	0	5	0	0	0	0	6
Boise State		0-0	0-0	0-0	0-0-0	1	0	0	0	0	0	1
at Fresno State	DNP											
Nevada		0-0	0-0	0-0	0-2-2	1	0	0	1	0	0	1
Wyoming		0-0	0-0	0-0	0-1-1	0	0	0	0	0	0	2
at UNLV												
at New Mexico												
<u>Utah State</u>												
at Air Force												
New Mexico												
at Boise State												
UNLV												
Colorado State												
at Nevada												
at Nevada												

2019	-20 Season		Career	
Category	Games	SDSU W/L	Games	SDSU W/L
Double-Figure Scoring	0	0-0	0	0-0
15-Point Games	0	0-0	0	0-0
Led SDSU in Scoring	0	0-0	0	0-0
Led SDSU in Rebounding	0	0-0	0	0-0
Led SDSU in Assists	0	0-0	0	0-0
Multiple Steals	1	1-0	1	1-0
One Turnover or Less	13	13-0	13	13-0

Consecutive Games	Current	Long
Consecutive Games Played	2	5
Scoring A Point	-	2
One Turnover or Less	13	13*

JOHN	ISON (AREER ST	ATISTICS	5															
Year	G-GS	MinAvg.	FG-FGA	<i>Pct.</i>	3P-3PA	Pct.	FT-FTA	<i>Pct.</i>	OR	DR	Reb	Avg.	PF-D	AT	ТО	BS	ST	Pts	Avg.
19-20	14-0	84-6.0	9-28	.321	4-15	.267	6-12	.500	10	18	28	2.0	10-0	4	8	1	3	28	2.0

-	
Р	oin
	UIII

Season	9 vs. Tennessee State (11/25/19)
Career	13 vs. CS Dominguez Hills (12/12/18)

Rebounds

Season	3 at Colorado State (12/4/19)
Career	5 vs. CS Dominguez Hills (12/12/18

Assists	
Season	2 at Wyoming (1/8/20)
	2 vs. Fresno State (1/1/20)
	2 vs. Cal Poly (12/28/19)
Career	at Wyoming (1/8/20)
	2 vs. Fresno State (1/1/20)
	2 vs. Cal Poly (12/28/19)
	2 at Colorado State (2/12/19)
	2 vs. Air Force (1/30/19)
	2 vs. New Mexico (1/5/19)
	2 vs. CS Dominguez Hills (12/12/18)
	2 vs. Xavier (11/20/18)

Field Goals

Season	3 vs. Utah (12/21/19)
	3 vs. San Diego Christian (12/18/19)
	3 vs. Tennessee State (11/25/19)
Career	3 vs. Utah (12/21/19)
	3 vs. San Diego Christian (12/18/19)
	3 vs. Tennessee State (11/25/19)
	3 vs. CS Dominguez Hills (12/12/18)

Field Goals Attempted

Season	6 vs. San Diego Christian (12/18/19)
Career	6 vs. San Diego Christian (12/18/19)

Three-Point Field Goals

Season	3 vs. Tennessee State (11/25/19)
Career	3 vs. Tennessee State (11/25/19)
	3 vs. CS Dominguez Hills (12/12/18)

Three-Point FG Attempted

Season	4 vs. San Diego Christian (12/18/19)
	4 at Colorado State (12/4/19)
Career	4 vs. San Diego Christian (12/18/19)
	4 at Colorado State (12/4/19)
	4 vs. CS Dominguez Hills (12/12/18)

Free Throws

Season	2 at Colorado State (12/4/19)
	2 vs. Iowa (11/29/19)
Career	4 vs. (S. Dominguez Hills (12/12/18)

Free Throws Attempted

Season	2 vs. Wyoming (1/21/20)
	2 at Colorado State (12/4/19)
	2 vs. Iowa (11/29/19)
Career	4 vs. UNLV (1/26/19)
	4 vs. CS Dominguez Hills (12/12/18)
	4 vs. Jackson State (11/27/18)
	4 vs. (1/1) Duke (11/19/18)

Steals

· · · · · · · · · · · · · · · · · · ·	
Season 2 vs. Texas Southern (11/5/19)
Career 3 vs. Jackson State (11/27/18)

Blocked Shots

Season	
Career	1 at New

Career	1 at New Mexico (2/5/19)
	1 at San José State (2/2/19)

Minutes Played

32-0

18-0

50-0

18-19

19-20

TOTAL

Season	21 vs. San Diego Christian (12/18/19)
Career	23 at Boise State (1/5/19)
	23 vs. CS Dominguez Hills (12/12/18)

SEIKO CAREER 9

389-12.2

224-12.4

613-12.3

17-40


20-42

37-82

.425

.476

.451



3

0

3

.750

.833

.765

ADAM SEIKO GUARD • 6-3 • 195 • SOPHOMORE - 1L

BOSTON, MASS. (SIERRA CANYON HIGH (CALIF.))

2019-20 GAME-BY-GAME STATISTICS

Opponent	GS	FG	3FG	FT	O-D-R	PF	TP	A	TO	B	s	MP
Texas Southern		1-2	0-1	0-0	0-0-0	1	2	1	0	0	2	10
at Brigham Young	DNP											
Grand Canyon		2-3	2-3	0-0	0-0-0	1	6	0	0	0	0	13
at San Diego	DNP											
LIU		0-1	0-1	0-0	0-0-0	0	0	0	0	0	1	3
Tennessee State		3-3	3-3	0-0	0-1-1	0	9	0	0	0	0	11
vs. Creighton		1-2	1-1	0-0	0-2-2	3	0	0	0	0	0	12
vs. Iowa		0-2	0-2	2-2	0-1-1	2	2	1	1	0	0	9
at Colorado State		2-4	2-4	2-2	0-3-3	0	8	1	1	0	0	16
San José State		0-1	0-1	0-0	0-1-1	0	0	0	0	0	0	12
San Diego Christian		3-6	2-4	0-0	0-2-2	4	8	1	0	0	1	21
vs. Utah		3-0	2-2	0-0	0-0-0	2	8	0	0	0	0	11
Cal Poly		1-4	0-3	0-0	0-0-0	1	2	2	0	0	1	15
Fresno State		0-0	0-0	0-0	0-1-1	1	0	2	0	0	0	12
at Utah State		0-1	0-1	0-0	0-2-2	2	0	0	0	0	0	12
at Wyoming		2-4	1-3	0-0	0-0-0	1	5	2	0	0	0	19
Boise State		1-1	0-0	0-0	0-1-1	3	2	0	1	0	1	14
at Fresno State		0-1	0-1	0-0	0-0-0	0	0	0	0	0	0	6
Nevada		0-2	0-2	0-0	0-1-1	0	0	0	0	0	0	14
Wyoming		1-2	1-2	1-2	0-1-1	2	4	0	0	0	0	13
at UNLV												
at New Mexico												
Utah State												
at Air Force												
New Mexico												
at Boise State												
UNLV												
Colorado State												
at Nevada												

MISCELLANEOUS STATS/SAN DIEGO STATE RECORD

2019-3	20 Season		Career	
Category	Games	SDSU W/L	Games	SDSU W/L
Double-Figure Scoring	0	0-0	1	1-0
15-Point Games	0	0-0	0	0-0
Led SDSU in Scoring	0	0-0	0	0-0
Led SDSU in Rebounding	0	0-0	0	0-0
Led SDSU in Assists	1	1-0	1	1-0
Multiple Steals	1	1-0	3	3-0
One Turnover or Less	18	18-0	47	35-12

Consecutive Games	Current	Long
Consecutive Games Played	16	16*
Scoring A Point	1	4
One Turnover or Less	19	19*

rom beyond the arc and scored a season high nine points	<u>at Wy</u> Boise
e committing a turnover.	<u>at Fre</u> <u>Neva</u>

Grabbed a season-high 3 rebounds and hit two crucial three-pointers to propel SDSU to a 79-57 . win at Colorado State (12/4).

Appeared in 32 games as a freshman, all as a reserve, after redshirting in 2017-18

Began his career with 18-straight games of committing one or fewer turnovers.

Shot 17-of-40 (.425) from the field including 14-of-33 (.424) from three-point range in 2018-19.

Scored four points, grabbed four rebounds and had two steals against UC San Diego in the team's

Saw 10 minutes of action against Texas Southern (11/5) & scored two points with two steals and

- Knocked down multiple three-pointers vs. Utah (12/21); has accomplished it in 3 of the last 4 games and 5 times in 10 games this season.
- Had a season-best, which equaled his career-high, with two assists vs. Cal Poly (12/28). .
 - Equaled his season and career-high with two assists vs. Fresno State (1/1).
- Is one of three Aztec guards with an assist-to-turnover ratio of at least 2:1 (3.33:1).

Trending

.

Quick Hits

.

.

•

.

•

.

.

.

.

Pronounced SAY-ko.

Season Highlights

an assist

exhibition game.

Can play both point and shooting guard.

One of the team's top on-ball defenders.

- Has committed just 3 turnovers in 224 minutes this season and went 118 minutes of court action over 9 games, at CSU (12/4) to vs. BSU (1/11), without a turnover.
 - Has hit a three-pointer in 8 of the 18 games in which he has appeared this season.
- Has a 3.33:1 assists-to-turnover ratio this year, is at 1.36:1 for his career, averages 1.46
- turnovers per 40 minutes for his career and just 0.59 turnovers per 40 minutes this season.
- 14-of-20 buckets this season (70.0 percent) and 28-of-37 for his career (75.7 percent) are from three-point range.

9002 11113 (1.	2/12/10/																
STATI	STICS																
ıAva.	FG-FGA	Pct.	3P-3PA	Pct.	FT-FTA	Pct.	OR	DR	Reb	Ava.	PF-D	AT	TO	BS	ST	Pts	

28

16

44

31

16

47

1.0

0.9

0.9

27-0

21-0

48-0

20

10

30

19

3

22

9

6

15

1

0

69

59

128

2.2

3.3

2.6

Scored a season-high six points against Grand Canyon (11/13). Equaled career-bests going 3-for-3 fro

against TSU (11/25). Played 53 minutes this season before

14-33

14-34

28-67

.424

.412

.418

21-28

5-6

26-34

oints		
eason areer	8 at BYU (11/9/19) 11 vs. Brown (12/29/18)	
Pohound	le .	

Season	6 vs. Nevada (1/18/20)
	6 vs. Grand Canyon (11/13/19)
Career	6 vs. Nevada (1/18/20)
	6 vs. Grand Canyon (11/13/19)
	,
Assists	

Season 2 vs. LIU (11/22/19) 2 at San Diego (11/20/19) Career 3 at UNLV (3/14/19) 3 at Utah State (2/26/19) 3 at Colorado State (2/12/19)

Field Goals

Season	4 at BYU (11/9/19)
Career	4 at BYU (11/9/19)
	4 vs. New Mexico (1/15/19)
	4 vs. CS Dominguez Hills (12/12/18

Field Goals Attempted

Season	9 at BYU (11/9/19)
Career	9 at BYU (11/9/19)

Three-Point Field Goals

Season	
Career	1 vs. UNLV (1/26/19)
	1 vs. New Mexico (1/15/19)
	1 vs. Brown (12/29/18)

Three-Point FG Attempted

Season	1 4x last vs. Creighton (11/28/19)
Career	2 vs. CSUN (1/1/19)

Free Throws

Season	2 vs. Nevada (1/18/20)
Career	4 vs. Brown (12/29/18)

Free Throws Attempted

Season	2 vs. Nevada (1/18/20)
	2 vs. Grand Canyon (11/13/19)
	2 vs. Texas Southern (11/5/19)
Career	4 at Utah State (2/26/19)
	4 at Colorado State (2/12/19)
	4 vs. Brown (12/29/18)
	4 at Illinois State (12/1/18)

<u>Steals</u>

Season	1 vs. Wyoming (1/21/20)
	1 vs. Creighton (11/28/19)
	1 at San Diego (11/20/19)
	1 at BYU (11/9/19)
Career	4 at Colorado State (2/12/19)

Blocked Shots

Season Career 2 at UNLV (3/14/19) 2 at Utah State (2/26/19) 2 vs. Air Force (1/30/19) 2 vs. CSUN (1/1/19)

Minutes Played

Season 16 at BYU (11/9/19) Career 26 at Utah State (2/26/19) 26 vs. Nevada (2/20/19)

Forwar Omaha,

Pronounced uh-GWUK uh-ROPE.

Class A state title and 28-1 record.

Appeared in 31 games, all off the bench, as a true freshman.

career-high five rebounds, and picking up his second career steal.

Did not dress against UC San Diego in the team's exhibition game.

Grabbed a career-high six rebounds against Grand Canyon (11/13).

Recorded a season-high two assists at USD (11/20). Equaled a season-best with two assists vs. LIU (11/22).

points, with a 8 boards and an assist in 30 minutes.

Had 83 rebounds in just 453 minutes last season (7.3 rebounds per 40 minutes).

Set a career-high with 11 points in 14 minutes against Brown while also grabbing a then

Named the 2016 Nebraska Gatorade Player of the Year after leading Omaha South Prep to a

In his first action since offseason hip surgery, scored five points in seven minutes against Texas

Scored a season-high 8 pts on a season and career-high four FG & 9 FGA in 16 minutes at BYU

Since returning after missing 7 games due to a shoulder injury, has gone 3-of-8 for a total of 8

Quick Hits

Season Highlights

(11/9).

Southern (11/5).

•

•

•

•

.

•

•

•

Trending

AGUEK AROP

FORWARD • 6-6 • 220 • SOPHOMORE - 1L OMAHA, NEB. (OMAHA SOUTH HIGH)

2019-20 GAME-BY-GAME STATISTICS

GS	FG	3FG	FT	O-D-R	PF	TP	A	T0	B	S	MP
	2-5	0-1	1-2	2-1-3	0	5	0	0	0	0	7
	4-9	0-1	0-0	2-0-2	1	8	0	1	0	0	16
	2-6	0-0	1-2	3-3-6	1	5	0	1	0	0	11
	2-2	0-0	0-0	1-2-3	2	4	2	1	0	1	14
	1-3	0-0	0-0	1-1-2	2	2	2	0	0	0	10
	1-3	0-1	0-0	2-1-3	2	2	0	0	0	0	15
	3-5	0-1	0-0	2-3-5	1	7	1	2	0	1	12
	0-0	0-0	0-0	0-0-0	0	0	1	2	0	0	10
	1-2	0-0	0-0	0-0-0	0	2	0	0	0	0	2
INJ											
INJ											
INJ											
INJ											
INJ											
INJ											
INJ											
	0-2	0-0	0-0	1-0-1	1	0	0	1	0	0	4
	2-2	0-0	0-0	0-1-1	0	4	1	0	0	0	9
	1-4	0-0	2-2	3-3-6	2	4	0	0	0	0	12
	0-0	0-0	0-0	0-1-1	1	0	0	1	1	0	5
										_	
	INJ INJ INJ INJ INJ INJ INJ	2:5 4:9 2:6 2:2 1:3 3:5 0:0 1:2 1NJ 1NJ 1NJ 1NJ 1NJ 1NJ 1NJ 1NJ 2:2 2:2 1:4	2.5 0.1 4.9 0.1 2.6 0.0 2.2 0.0 1.3 0.0 1.3 0.0 1.3 0.1 3.5 0.1 3.5 0.1 1.2 0.0 1.2 0.0 INJ INJ INJ INJ INJ INJ INJ INJ INJ INJ INJ IA	2:5 0-1 1-2 4:9 0-1 0-0 2:6 0-0 1-2 2:2 0-0 0-0 1:3 0-1 0-0 1:3 0-1 0-0 3:5 0-1 0-0 0:0 0-0 0-0 1:2 0-0 0-0 0:0 0-0 0-0 1:2 0-0 0-0 1:2 0-0 0-0 1:2 0-0 0-0 1:2 0-0 0-0 1:12 0-0 0-0 1:12 0-0 0-0 1:12 0-0 0-0 1:12 0-0 0-0 1:11 1:11 1:11 1:11 1:11 1:11 1:11 1:11 1:11 1:11 1:11 1:11	25 0-1 1.2 2-1.3 4.9 0-1 0-0 2.02 2.6 0-0 1.2 3.36 2.2 0-0 0-0 1.2 3.36 2.2 0-0 0-0 1.2 3.36 1.3 0-0 0-0 1.2 3.36 3.5 0-1 0-0 2.13 3.35 0.0 0-0 0-0 2.13 3.35 0-1 0.0 2.35 0.0 0-0 0-0 0-0 0-0 0-0 1.0 1.2 1.2 0-0 0-0 0-0 0-0 0-0 0-0 0.0	2:5 0.1 1.2 2.1.3 0 4:9 0.1 0.0 2.0.2 1 2:6 0.0 1.2 3.3.6 1 2:2 0.0 0.0 1.2 3.3.6 1 2:2 0.0 0.0 1.2.3 2 1.3 0.1 0.0 2.1.3 2 1:3 0.1 0.0 2.1.3 2 1.3 2 1.3 2 1.3 2 1.3 2 1.3 2 1.3 2 1.3 2 1.3 2 1.3 2 1.3 2 1.3 2 1.3 2 1.3 2 1.3 2 1.3 2 3.5 1 0.0 0.0 0.0 0 0 1.1 2 1.2 0.0 0.0 0 0 1 1 1 1 1 1 1 1 1 1 1 1 1 1 1 1 <td>2:5 0-1 1:2 2:1:3 0 5 4:9 0-1 0.0 2:0:2 1 8 2:6 0.0 1:2 3:3:6 1 5 2:2 0.0 0.0 1:2:3:3:2 4 1:3 0.0 0.0 1:1:2 2 2 1:3 0.1 0.0 2:1:3 2 2 1:3 0.0 0.0 1:1:2 2 2 1:3 0.1 0.0 2:1:3 2 2 1:3 0.1 0.0 2:1:3 2 2 1:3 0.1 0.0 2:3:5 1 7 0:0 0.0 0.0 0.0 0 0 0 1:12 0:0 0:0 0:0 0 0 2 1 INJ INJ INJ INJ INJ 0 2 3:6 2 4 </td> <td>2:5 0-1 1:2 2:13 0 5 0 4:9 0-1 0-0 2:0-2 1 8 0 2:6 0-0 1:2 3:3:6 1 5 0 2:6 0-0 1:2 3:3:6 1 5 0 2:6 0-0 1:2 3:3:6 1 5 0 0:2 0-0 0-0 1:2:3 2 4 2 1:3 0-0 0-0 1:1:2 2 2 2 1:3 0-1 0-0 2:3:5 1 7 1 0:0 0-0 0-0 0-0:0 0 0 0 1 1:2 0:0 0:0 0:0-0 0 2 0 1 1:1 0:0 0:0 0:0-0 0:0 2 0 1 1:NU INU INU INU INU INU 1 0 0 <td< td=""><td>2.5 0.1 1.2 2.1.3 0 5 0 0 4.9 0.1 0.0 2.0.2 1 8 0 1 2.6 0.0 1.2 3.3.6 1 5 0 1 2.2 0.0 0.0 1.2 3.3.6 1 5 0 1 2.2 0.0 0.0 1.2.3 2 4 2 1 1.3 0.0 0.0 1.1.2 2 2 2 0 1.3 0.1 0.0 2.1.3 2 0 0 0 1 2 0 0 3.5 0.1 0.0 2.3.5 1 7 1 2 0 0 1 2 0 0 1<!--</td--><td>2.5 0.1 1.2 2.1.3 0 5 0 0 0 4.9 0.1 0.0 2.0.2 1 8 0 1 0 2.6 0.0 1.2 3.3.6 1 5 0 1 0 2.6 0.0 1.2 3.3.6 1 5 0 1 0 2.4 0.0 1.2 3.3.6 1 5 0 1 0 2.2 0.0 0.0 1.7.3 2 4 2 1 0 1.3 0.0 0.0 1.7.3 2 2 0 0 0 3.5 0.1 0.0 2.3.5 1 7 1 2 0 0.0 0.0 0.0 0.0.0 0 0 1 2 0 0 0 0 0 0 0 0 0 0 0 0 0 0</td><td>2:5 0:1 1:2 2:1:3 0 5 0 0 0 0 4:9 0:1 0:0 2:0:2 1 8 0 1 0 0 2:6 0:0 1:2 2:1:3 0 5 0 1 0 0 2:6 0:0 1:2 3:3:6 1 5 0 1 0 0 2:2 0:0 0:0 1:2:3:2 4 2 1 0 0 0 1:3 0:0 0:0 1:1:2 2 2 2 0 0 0 3:5 0:1 0:0 2:3:5 1 7 1 2 0 0 0 1:0 0 0:0 0:0 0:0 0 1 2 0 0 0 0 0 0 0 0 0 0 0 0 0 0 0 0 0</td></td></td<></td>	2:5 0-1 1:2 2:1:3 0 5 4:9 0-1 0.0 2:0:2 1 8 2:6 0.0 1:2 3:3:6 1 5 2:2 0.0 0.0 1:2:3:3:2 4 1:3 0.0 0.0 1:1:2 2 2 1:3 0.1 0.0 2:1:3 2 2 1:3 0.0 0.0 1:1:2 2 2 1:3 0.1 0.0 2:1:3 2 2 1:3 0.1 0.0 2:1:3 2 2 1:3 0.1 0.0 2:3:5 1 7 0:0 0.0 0.0 0.0 0 0 0 1:12 0:0 0:0 0:0 0 0 2 1 INJ INJ INJ INJ INJ 0 2 3:6 2 4	2:5 0-1 1:2 2:13 0 5 0 4:9 0-1 0-0 2:0-2 1 8 0 2:6 0-0 1:2 3:3:6 1 5 0 2:6 0-0 1:2 3:3:6 1 5 0 2:6 0-0 1:2 3:3:6 1 5 0 0:2 0-0 0-0 1:2:3 2 4 2 1:3 0-0 0-0 1:1:2 2 2 2 1:3 0-1 0-0 2:3:5 1 7 1 0:0 0-0 0-0 0-0:0 0 0 0 1 1:2 0:0 0:0 0:0-0 0 2 0 1 1:1 0:0 0:0 0:0-0 0:0 2 0 1 1:NU INU INU INU INU INU 1 0 0 <td< td=""><td>2.5 0.1 1.2 2.1.3 0 5 0 0 4.9 0.1 0.0 2.0.2 1 8 0 1 2.6 0.0 1.2 3.3.6 1 5 0 1 2.2 0.0 0.0 1.2 3.3.6 1 5 0 1 2.2 0.0 0.0 1.2.3 2 4 2 1 1.3 0.0 0.0 1.1.2 2 2 2 0 1.3 0.1 0.0 2.1.3 2 0 0 0 1 2 0 0 3.5 0.1 0.0 2.3.5 1 7 1 2 0 0 1 2 0 0 1<!--</td--><td>2.5 0.1 1.2 2.1.3 0 5 0 0 0 4.9 0.1 0.0 2.0.2 1 8 0 1 0 2.6 0.0 1.2 3.3.6 1 5 0 1 0 2.6 0.0 1.2 3.3.6 1 5 0 1 0 2.4 0.0 1.2 3.3.6 1 5 0 1 0 2.2 0.0 0.0 1.7.3 2 4 2 1 0 1.3 0.0 0.0 1.7.3 2 2 0 0 0 3.5 0.1 0.0 2.3.5 1 7 1 2 0 0.0 0.0 0.0 0.0.0 0 0 1 2 0 0 0 0 0 0 0 0 0 0 0 0 0 0</td><td>2:5 0:1 1:2 2:1:3 0 5 0 0 0 0 4:9 0:1 0:0 2:0:2 1 8 0 1 0 0 2:6 0:0 1:2 2:1:3 0 5 0 1 0 0 2:6 0:0 1:2 3:3:6 1 5 0 1 0 0 2:2 0:0 0:0 1:2:3:2 4 2 1 0 0 0 1:3 0:0 0:0 1:1:2 2 2 2 0 0 0 3:5 0:1 0:0 2:3:5 1 7 1 2 0 0 0 1:0 0 0:0 0:0 0:0 0 1 2 0 0 0 0 0 0 0 0 0 0 0 0 0 0 0 0 0</td></td></td<>	2.5 0.1 1.2 2.1.3 0 5 0 0 4.9 0.1 0.0 2.0.2 1 8 0 1 2.6 0.0 1.2 3.3.6 1 5 0 1 2.2 0.0 0.0 1.2 3.3.6 1 5 0 1 2.2 0.0 0.0 1.2.3 2 4 2 1 1.3 0.0 0.0 1.1.2 2 2 2 0 1.3 0.1 0.0 2.1.3 2 0 0 0 1 2 0 0 3.5 0.1 0.0 2.3.5 1 7 1 2 0 0 1 2 0 0 1 </td <td>2.5 0.1 1.2 2.1.3 0 5 0 0 0 4.9 0.1 0.0 2.0.2 1 8 0 1 0 2.6 0.0 1.2 3.3.6 1 5 0 1 0 2.6 0.0 1.2 3.3.6 1 5 0 1 0 2.4 0.0 1.2 3.3.6 1 5 0 1 0 2.2 0.0 0.0 1.7.3 2 4 2 1 0 1.3 0.0 0.0 1.7.3 2 2 0 0 0 3.5 0.1 0.0 2.3.5 1 7 1 2 0 0.0 0.0 0.0 0.0.0 0 0 1 2 0 0 0 0 0 0 0 0 0 0 0 0 0 0</td> <td>2:5 0:1 1:2 2:1:3 0 5 0 0 0 0 4:9 0:1 0:0 2:0:2 1 8 0 1 0 0 2:6 0:0 1:2 2:1:3 0 5 0 1 0 0 2:6 0:0 1:2 3:3:6 1 5 0 1 0 0 2:2 0:0 0:0 1:2:3:2 4 2 1 0 0 0 1:3 0:0 0:0 1:1:2 2 2 2 0 0 0 3:5 0:1 0:0 2:3:5 1 7 1 2 0 0 0 1:0 0 0:0 0:0 0:0 0 1 2 0 0 0 0 0 0 0 0 0 0 0 0 0 0 0 0 0</td>	2.5 0.1 1.2 2.1.3 0 5 0 0 0 4.9 0.1 0.0 2.0.2 1 8 0 1 0 2.6 0.0 1.2 3.3.6 1 5 0 1 0 2.6 0.0 1.2 3.3.6 1 5 0 1 0 2.4 0.0 1.2 3.3.6 1 5 0 1 0 2.2 0.0 0.0 1.7.3 2 4 2 1 0 1.3 0.0 0.0 1.7.3 2 2 0 0 0 3.5 0.1 0.0 2.3.5 1 7 1 2 0 0.0 0.0 0.0 0.0.0 0 0 1 2 0 0 0 0 0 0 0 0 0 0 0 0 0 0	2:5 0:1 1:2 2:1:3 0 5 0 0 0 0 4:9 0:1 0:0 2:0:2 1 8 0 1 0 0 2:6 0:0 1:2 2:1:3 0 5 0 1 0 0 2:6 0:0 1:2 3:3:6 1 5 0 1 0 0 2:2 0:0 0:0 1:2:3:2 4 2 1 0 0 0 1:3 0:0 0:0 1:1:2 2 2 2 0 0 0 3:5 0:1 0:0 2:3:5 1 7 1 2 0 0 0 1:0 0 0:0 0:0 0:0 0 1 2 0 0 0 0 0 0 0 0 0 0 0 0 0 0 0 0 0

2019-2	20 Season		Career	
Category	Games	SDSU W/L	Games	SDSU W/L
Double-Figure Scoring	0	0-0	2	1-1
15-Point Games	0	0-0	0	0-0
Led SDSU in Scoring	0	0-0	0	0-0
Led SDSU in Rebounding	0	0-0	0	0-0
Led SDSU in Assists	0	0-0	2	1-1
Multiple Steals	0	0-0	2	2-0
One Turnover or Less	11	11-0	35	23-12

Consecutive Games	Current	Long
Consecutive Games Played	4	17
Without Fouling Out	40	40*
Scoring A Point	-	8
One Turnover or Less	5	12

AROI	P CARI	ER STATIS	TICS																
Year	G-GS	MinAvg.	FG-FGA	Pct.	3P-3PA	Pct.	FT-FTA	Pct.	OR	DR	Reb	Avg.	PF-D	AT	TO	BS	ST	Pts	Avg.
18-19	31-0	453-14.6	37-83	.446	3-15	.200	19-31	.613	34	49	83	2.7	48-1	30	26	18	17	96	3.1
<u>19-20</u>	13-0	125-9.6	19-43	.442	0-4	.000	5-7	.714	17	16	33	2.5	13-0	7	8	0	4	43	3.3
TOTAL	44-0	578-13.1	56-126	.444	3-19	.158	24-38	.632	51	65	116	2.6	61-1	37	34	18	21	139	3.2

Points 9 vs. San Diego Christian (12/18/19) Season

Rebounds 5 vs. Cal Poly (12/28/19) Season

Assists

7 vs. LIU (11/22/19) Season

Field Goals 4 vs. San Diego Christian (12/18/19) Season

Field Goals Attempted

6 vs. Fresno State (1/1/20) Season 6 vs. San Diego Christian (12/18/19)

Three-Point Field Goals

1 vs. Cal Poly (12/28/19) Season 1 at Colorado State (12/4/19)

Three-Point FG Attempted 2 vs. Cal Poly (12/28/19) Season

Free Throws

2 vs. Wyoming (1/21/20) Season 2 vs. Cal Poly (12/28/19)

Free Throws Attempted

4 vs. San Diego Christian (12/18/19)) Season

Steals

ison	1 vs. Nevada (1/18/20)
	1 vs. Boise State (1/11/20)
	1 at Wyoming (1/8/20)
	1 at Utah State (1/4/20)
	1 vs. Utah (12/21/19)
	1 vs. San Diego Christian (12/18/19)
	1 vs. San Jose State (12/8/19)
	1 vs. Tennessee State (11/25/19)
	1 at San Diego (11/20/19)
	1 at BYU (11/9/19)

Blocked Shots

1 vs. Boise State (1/11/20) Season 1 vs. San Diego Christian (12/18/19)

Minutes Played

Seaso

1	23 vs.	Wyoming	(1/21/20)
	23 vs.	Fresno Sto	ite (1/1/20)



TREY PULLIAM

GUARD • 6-3 • 180 • JUNIOR - TR BRYAN, TEXAS (CONSOLIDATED HS/NAVARRO COLLEGE)

- Can play both point and shooting guard.
- Scores from all three levels. •
- Competed at Navarro College (Corsicana, Texas) for two seasons where he averaged 11.6 points, 4.9 assists and 3.6 rebounds in 58 games.
- Reached the NJCAA Division I Region XIV championship game in 2018-19. . .
 - Finished his career ranked second in assists (283), fifth in steals (101) and 11th in scoring (671) at Navarro College.

Season Highlights

Quick Hits

- Scored six points, dished out four assists and had a steal against UC San Diego in the team's exhibition game.
- Saw first DI game action against Texas Southern (11/5); grabbed three rebounds .
- Scored his first major college points at BYU (11/9). .
- Dished out a then season-high four assists vs. Grand Canyon (11/13). •
- Scored four points and dished out seven assists (season-high) vs. LIU (11/22). . •
 - His five points vs. TSU (11/25) are a season best.
- Knocked down his first three-pointer of the year at Colorado State (12/4).
- Set major-college highs in points (9), FG (4) & FGA (6) vs. San Diego Christian (12/18).
- 4 rebounds vs. Utah (12/21) is a then major college career-high.
- Set season-highs in rebounds (5), 3pt FGA (2) & FTM (2) vs. Cal Poly (12/28). •
- Equaled his season-high with 6 FGA vs. Fresno State (1/1).

Trending

•

.

•

- Has dished out multiple assists in 7 of the last 10 games (23 total/2.2 per game) with just ۰ six turnovers (3.8:1 assists-to-turnover ratio).
- Had a 17-game streak with at least one assist snapped vs. Nevada (1/18). .
- . Is one of three Aztec guards with an assist-to-turnover ratio of at least 2:1 (2.50:1).
- In the 6 games from SDC -to- WYO, averaged 5.3 pts (59.0 FG%), 2.7 A, 2.6 R in 18 mins per . aame.
- Has committed more than one turnover in a game just four times this season and is at 2.0 turnovers per 40 mintues played this season.

Opponent	GS	FG	3FG	FT	O-D-R	PF	TP	A	TO	В	s	MP
Texas Southern		0-4	0-0	0-0	2-1-3	2	0	0	1	0	0	17
at Brigham Young		1-3	0-0	0-0	1-1-2	1	2	1	1	0	1	13
Grand Canyon		1-3	0-1	0-0	0-2-2	1	2	4	0	0	0	21
at San Diego		0-3	0-0	0-0	0-1-1	1	0	2	1	0	1	19
LIU		2-3	0-1	0-0	0-0-0	1	4	7	2	0	0	20
Tennessee State		2-5	0-1	1.1	0-2-2	0	5	2	1	0	1	15
vs. Creighton		0-2	0-0	0-0	0-0-0	2	0	3	2	0	0	16
vs. Iowa		1-4	0-0	0-0	1-1-2	2	2	2	2	0	0	13
at Colorado State		1-2	1-1	0-0	0-0-0	1	3	2	1	0	0	16
San José State		1-2	0-0	0-0	0-1-1	1	2	1	1	0	1	12
San Diego Christian		4-6	0-0	1-4	2-0-2	1	9	2	0	1	1	18
vs. Utah		1-2	0-0	0-0	1-3-4	2	2	3	1	0	1	15
<u>Cal Poly</u>		2-3	1-2	2-2	1-4-5	1	7	1	1	0	0	16
Fresno State		3-6	0-1	0-0	0-1-1	1	6	3	0	0	0	23
at Utah State		3-5	0-0	1-1	1-0-1	1	7	5	2	0	1	22
at Wyoming		0-0	0-0	1-2	0-1-1	2	1	2	0	0	0	22
Boise State		0-4	0-1	0-0	0-3-3	2	0	3	0	1	1	17
at Fresno State		1-2	0-0	0-0	0-3-3	0	2	1	1	0	0	12
Nevada		2-4	0-1	0-0	0-0-0	0	4	0	1	0	1	13
Wyoming		0-1	0-0	2-2	0-1-1	2	2	2	0	0	0	23
at UNLV												
at New Mexico												
<u>Utah State</u>												
at Air Force												
New Mexico												
at Boise State												
UNLV												
Colorado State												
at Nevada												

2019-	20 Season		Career	
Category	Games	SDSU W/L	Games	SDSU W/L
Double-Figure Scoring	0	0-0	0	0-0
15-Point Games	0	0-0	0	0-0
Led SDSU in Scoring	0	0-0	0	0-0
Led SDSU in Rebounding	0	0-0	0	0-0
Led SDSU in Assists	0	0-0	0	0-0
Multiple Steals	0	0-0	0	0-0
One Turnover or Less	16	16-0	16	16-0

Consecutive Games	Current	Long
Consecutive Games Played	20	20*
Scoring A Point	3	9
One Turnover or Less	5	6

|--|

Year	G-GS	MinAvg.	FG-FGA	Pct.	3P-3PA	Pct.	FT-FTA	Pct.	OR	DR	Reb	Avg.	PF-D	AT	TO	BS	ST	Pts	Avg.
19-20	20-0	345-17.3	25-64	.391	2-9	.222	8-12	.667	9	25	34	1.7	24-0	45	18	2	10	60	3.0

<u>CAREER HIGH</u>

Points	
Season	20 vs. Boise State (1/11/20)
	20 at San Diego (11/20/19)
Career	20 vs. Boise State (1/11/20)
	20 at San Diego (11/20/19)

Rebounds

Season	16 vs. Nevada (1/18/20)
Career	16 vs. Nevada (1/18/20)

<u>Assists</u>

Season	4 vs. Boise State (1/11/20)
	4 vs. Creighton (11/28/19)
Career	4 vs. Boise State (1/11/20)
	4 vs. Creighton (11/28/19)

Field Goals

Season	9 vs. Boise State (1/11/20)
	9 at San Diego (11/20/19)
Career	9 vs. Boise State (1/11/20)
	9 at San Diego (11/20/19)

Field Goals Attempted

Season14 at Fresno State (1/14/20)Career14 at Fresno State (1/14/20)

Three-Point Field Goals

Season	2 vs. Nevada (1/18/20)
Career	2 vs. Nevada (1/18/20)
	2 vs. Savannah State (11/27/18)*

Three-Point FG Attempted

Season	3 vs. Utah (12/21/19)
Career	3 vs. Utah (12/21/19)
	3 at Texas A&M (3/2/19)*
	3 vs. North Carolina State (12/1/18)

Free Throws

Season	5 vs. Creighton (11/28/19)
Career	6 vs. UNC Ashville (12/31/18)*

Free Throws Attempted

Season	6 vs. Cal Poly (12/28/19)
	6 vs. Creighton (11/28/19)
Career	7 vs. UNC Ashville (12/31/18)*

<u>Steals</u>

 Season
 4 vs. Tennessee State (11/25/19)

 Career
 4 vs. Tennessee State (11/25/19)

 4 at Tennessee (2/19/19)*

Blocked Shots

 Season
 3 vs. Grand Canyon (11/13/19)

 Career
 3 vs. Grand Canyon (11/13/19)

Minutes Played

 Season
 36 at Fresno State (1/14/20)

 Career
 36 at Fresno State (1/14/20)

* - at Vanderbilt



YANNI WETZELL

FORWARD • 6-10 • 240 • SENIOR - TR AUCKLAND, NEW ZEALAND (WESTLAKE HIGH (NZ)/SAINT MARY'S (TEXAS)/VANDERBILT UNIVERSITY)

Rankings

.

<u>M₩</u> - No. 1 - Field Goal Percentage (.606); No. 7 - Rebounds (6.35/g); No. 8 - Offensive Rebounds (2.10/g); No. 14 - Defensive Rebounds (4.25/g): No. 18 - Scoring (12.25/g)

Quick Hits

- Earned a degree in economics from Vanderbilt in 2019.
 A graduate transfer be will have one year (2019-20) to complete the second s
- A graduate transfer, he will have one year (2019-20) to compete for San Diego State.
- Is believed to be the first New Zealand national to play for the Aztecs.
- Played in 32 games with 10 starts at Vanderbilt in 2018-19, averaging 5.9 points and 3.8 rebounds.
- Spent freshman and sophomore seasons at St. Mary's University in Texas where he averaged 13.6 points and 6.2 rebounds in 59 games and was the Heartland Conference Freshman of the Year and a second-team All-Heartland Conference performer.

Season Highlights

.

.

.

•

- Mountain West Conference Player of the Week (Jan. 13)
- Mountain West Conference Player of the Week (Nov. 25)
- Continental Tire Las Vegas Invitational All-Tournament Team
- Scored nine points and grabbed a game-high seven rebounds against UC San Diego in the team's exhibition game.
 - Against Texas Southern (11/5) had 8 pts, 9 rebounds, a block, and 2 steals and 2 assists in 22 mins
 - Equaled a career and season high with two assists in each of the team's first three games.
- Established career-highs in points (20) and rebounds (12) at San Diego (11/20), where he was 9-11 from the field and hit his first three of the season. It was his first double double as an Aztec, the third of his career and the first for an SDSU player this season.
 - Reached double digit scoring for the third consecutive game w/ 10 pts against TSU (11/25), it is the longest stretch of his career scoring in double digits.
- Had a career-high four assists vs. Creighton (11/28).
 - Led the team in scoring (17 pts) & rebounds (6) vs. San Diego Christian (12/18).
- Led the team w/6 rebounds vs. Utah (12/21).
 - Led the team w/8 rebounds vs. Cal Poly (12/28).
 - Recorded his second double double (17 pts/16 rebs) of the season vs. Nevada (1/18).
- Set a career-high with 16 rebounds vs. Nevada (1/18).

<u>Trending</u>

- Has reached double figure scoring 14 times in 20 games this season, including 6 of th elast 7 games, compared to 9 times in 32 games last season at Vanderbilt.
- In the last 10 games (SDC-to-WYO) has averaged 14.0 ppg (61-of-100/61.0 FG%) and 6.8 rebs, 1.6 asst & 1.0 stl.
- In the last five games has gone 36-of-54 (66.7%) from the floor, 2-of-3 from beyond the arc & 11-of-14 (78.6%) from the line, while averaging 17.0 pts with 2.4 assists, 0.8 steals, 0.6 blocks and 5.0 rebounds per game.

2019-20 GAME-BY-GAME STATISTICS

<u>MP</u> 22 23 22
23
22
27
31
29
28
30
22
26
19
27
27
21
30
26
31
36
33
32
_
_

MISCELLANEOUS STATS/VANDERBILT & SDSU RECORD

2019-	20 Season		Career	
Category	Games	SDSU W/L	Games	VU & SDSU W/L
Double-Figure Scoring	14	14-0	23	17-6
Led team in Scoring	3	3-0	4	3-1
Led team in Rebounding	7	7-0	11	7-4
Led team in Assists	1	1-0	1	1-0
Multiple Three-Pointers	1	1-0	2	2-0
One Turnover or Less	9	9-0	28	15-13
Consecutive Games	Current	Long		
Consecutive Games Played	52	52*		

LOUSECOUVE GUILLES Fluyeu	52	JZ
Scoring A Point	37	37*
One Turnover or Less		6

WET	ZELL C	AREER ST/	TISTICS															* - Va	ınderbilt
Year	G-GS	MinAvg.	FG-FGA	Pct.	3P-3PA	Pct.	FT-FTA	Pct.	OR	DR	Reb	Avg.	PF-D	AT	TO	BS	ST	Pts	Avg.
18-19*	32-10	591-18.5	68-137	.496	9-34	.265	45-59	.763	40	82	122	3.8	76-3	11	47	19	21	190	5.9
19-20	20-20	543-27.2	103-170	.606	5-17	.294	34-55	.618	42	85	127	6.4	49-0	29	34	11	15	245	12.3
TOTAL	52-30	1134-21.8	171-307	.557	14-51	.275	79-114	.693	82	167	249	4.8	125-3	40	81	30	36	435	8.4

NCAA - No. 23 - Field Goal Percentage (.606); No. 180 - Field Goals Made (103); No. 222 - Total Rebounds (127)

D	н	a	

r units	
Season Career	23 vs. Boise State (1/11/20) 32 vs. San Diego (2/10/18)*

Rebounds

5 at Fresno State (1/14/20)
5 at Utah State (1/4/20)
5 vs. Fresno State (1/1/20)
5 vs. Utah (12/21/19)
5 at BYU (11/9/19)
7 vs. San Francisco (12/31/16)*

<u>Assists</u>

Season 8 vs. San Diego Christian (12/18/19) Career 10 vs. San Francisco (2/3/18)*

Field Goals

 Season
 9 vs. Boise State (1/11/20)

 Career
 14 vs. San Diego (2/10/18)*

Field Goals Attempted

Season 16 vs. Boise State (1/11/20) Career 24 vs. San José State (12/21/17)*

Three-Point Field Goals

Season 5 vs. Boise State (1/11/20) Career 6 vs. San José State (12/21/17)* 6 vs. Pacífic (2/23/17)* 6 vs. Pepperdine (2/16/17)*

Three-Point FG Attempted

Season	7 vs. Boise State (1/11/20)
Career	17 vs. San José State (12/21/17)*

Free Throw

Season	4 vs. Tennessee State (11/25/19
	4 at BYU (11/9/19)
Career	13 vs. Portland (1/2/16)*

Free Throws Attempted

THE THE	otta Alloinpica
Season	4 vs. Tennessee State (11/25/19
	4 at BYU (11/9/19)
Career	14 vs. Portland (1/2/16)*

Steals

Season	2 vs. San Diego Christian (12/18/19
	2 at San Diego (11/20/19)
Career	3 at San Francisco (1/18/18)*
	3 vs. Loyola Marymount (1/21/17)
	3 at Gonzaga (1/28/16)*

Blocked Shots

Season	1 at Utah State (1/4/20)
	1 vs. LIU (11/22/19)
	1 vs. Grand Canyon (11/13/19)
Career	1 at Utah State (1/4/20)
	1 vs. LIU (11/22/19)
	1 vs. Grand Canyon (11/13/19)
	1 vs. Loyola Marymount (2/22/18)

Minutes Played

Season	35 at Fresno State (1/14/20)
	35 vs. Boise State (1/11/20)
	35 vs. Fresno State (1/1/20)
Career	49 vs. San Diego (2/18/17)*

* - Santa Clara University

	1			
		1	9	
	1	14		
		60	-	
	195	MARAT	74	
	A	and the second		
		100		1
			-/	1
Dank				

IO • KJ FEAGIN

GUARD • 6-1 • 190 • SENIOR - TR CARSON, CALIF. (LONG BEACH POLY/SANTA CLARA UNIVERSITY)

<u>Rankings</u>

- <u>MW</u> No. 8 Assist-to-Turnover Ratio (1.68:1); No. 10 Assists (3.20/g)
- NCAA No. 170 Assist-to-Turnover Ratio (1.68:1); No. 223 Total Assists (64)

Quick Hits

•

•

.

.

- Pronounced FAY-gun
- A graduate transfer, who has one year (2019-20) to compete for San Diego State.
- Earned a degree in communications from Santa Clara.
- In four seasons at Santa Clara was a two-time All-WCC performer and a member of the confernece's All-Freshman Team in 2015-16.
- Had scored 1,182 points in his college career, entering the 2019-20 season.
- A McDonald's All-American nominee while attended Long Beach Polytechnic.

<u>Season Highlights</u>

- Scored three points, dished out three assists and grabbed three rebounds against UC San Diego in the team's exhibition game.
- Scored five points in SDSU debut on 2-7 shooting with one three-pointer vs. Texas Southern (11/5)
 - Set season-high in pts (12), rebs (5), 3-pt FG (2), mins (33) and sank a 3-pt w/ 0:51 at BYU (11/9) to give SDSU a 4 pt lead in its 76-71 win.
- Dished out a season-high seven assists & scored 13 points vs. Grand Canyon (11/13).
 - Had a season-high two steals at San Diego (11/20).
- After missing his first two free throws of the season, has knocked down 13 in a row.
- Hit a season-best with 8 assists vs. San Diego Chrisitan (12/18).
- Averaging 4.3 assists in the last 10 games.
- Equaled his season-best with five rebounds and played a season-high 35 minutes vs. Fresno State (1/1).
- At Utah State (1/4) equaled a season-best with five rebounds.
- Scored a season-high 23 points, including hitting 5 threes vs. Boise State (1/11), appearing in the 100th game of his collegiate career.
- Made the 100th start of his collegiate career vs. Nevada (1/18).
- Dished out five assists vs. Wyoming to lead the team.

Trending

.

- In the last four games is averaging 10.3 pts, 3.0 rebs, 2.8 assts. & in that time frame is 16-of-34 from the floor (47.1%), including 8-of-15 from distance (53.3%).
- Has five games with at least five assists and eight games of at least four assists this season.
 Is eight assists from 400 for his collegiate career.

2019-20 GAME-BY-GAME STATISTICS

	2017	20 0	//		onane a						J	
Opponent	GS	FG	3FG	FT	O-D-R	PF	TP	A	TO	B	S	MP
Texas Southern	*	2-7	1-3	0-2	0-0-0	1	5	0	2	0	0	24
at Brigham Young	*	3-8	2-4	4-4	2-3-5	1	12	1	0	0	0	33
Grand Canyon	*	5-7	3-5	0-0	0-2-2	2	13	7	4	1	0	32
at San Diego	*	2-10	1-6	2-2	0-2-0	2	7	4	2	0	2	32
LIU	*	4-9	1-6	0-0	0-1-1	4	9	2	1	1	0	24
Tennessee State	*	2-9	0-3	4-4	0-2-2	1	8	3	0	0	0	30
vs. Creighton	*	1-3	1-1	0-0	0-4-4	1	3	5	2	1	0	25
vs. Iowa	*	3-9	2-4	2-2	1-3-4	3	10	5	4	0	0	29
at Colorado State	*	3-9	0-2	0-0	1-3-4	2	6	2	1	0	1	22
San José State	*	1-10	0-3	1-1	1-3-4	2	3	3	0	0	0	27
San Diego Christian	*	5-8	2-4	0-0	1-3-4	0	12	8	0	0	2	21
vs. Utah	*	0-3	0-1	0-0	0-5-5	2	0	4	2	0	0	28
Cal Poly	*	2-7	1-5	2-2	0-1-1	3	7	4	2	0	0	26
Fresno State	*	3-9	1-3	0-0	1-4-5	1	7	2	5	0	0	35
at Utah State	*	2-8	1-4	1-2	0-5-5	3	6	2	2	1	1	32
at Wyoming	*	3-5	1-2	0-0	0-2-2	3	7	1	4	0	1	22
Boise State	*	9-16	5-7	0-0	0-3-3	0	23	1	0	0	0	35
at Fresno State	*	3-7	1-3	0-0	1-4-5	0	7	2	2	1	0	35
Nevada	*	2-7	1-2	1-2	0-2-2	2	6	3	2	1	2	27
Wyoming	*	2-6	1-4	0-0	0-2-2	0	5	5	3	1	0	33
at UNLV												
at New Mexico												
Utah State												
at Air Force												
New Mexico												
at Boise State												
UNLV												
Colorado State												
at Nevada												

MISCELLANEOUS STATS/SANTA CLARA & SDSU RECORD

	20 Season		Career	
Category	Games	SDSU W/L	Games	SCU & SDSU W/L
Double-Figure Scoring	5	5-0	62	32-30
Led team in Scoring	1	1-0	28	11-17
Led team in Rebounding	0	0-0	4	1-3
Led team in Assists	7	7-0	55	25-30
Multiple Three-Pointers	5	5-0	45	23-22
One Turnover or Less	7	7-0	34	20-14

Consecutive Games	Current	Long
Consecutive Games Played	20	33
Scoring A Point	103	103*
One Turnover or Less	-	4

FEAGIN CAREER STATISTICS *- at Santa							nta Clara												
Year	G-GS	MinAvg.	FG-FGA	Pct.	3P-3PA	Pct.	FT-FTA	Pct.	OR	DR	Reb	Avg.	PF-D	AT	TO	BS	ST	Pts	Avg.
15-16*	31-30	958-30.9	127-288	.441	38-107	.355	60-75	.800	6	72	78	2.5	63-0	117	71	3	18	352	11.4
16-17*	19-18	661-34.8	99-214	.463	51-104	.490	29-33	.879	7	65	65	2.2	42-0	84	40	3	19	278	14.6
17-18*	31-31	1,085-35.0	201-454	.443	61-164	.372	79-91	.868	12	53	53	2.2	69-0	125	72	3	26	542	17.5
18-19*	2-2	53-26.5	4-17	.235	2-7	.286	0-1	.000	1	5	6	2.5	5-0	2	8	0	3	10	5.0
19-20	20-20	571-28.6	57-157	.363	25-72	.347	17-21	.810	8	54	62	3.1	33-0	64	38	6	10	156	7.8
TOTAL	103-101	3328-32.3	488-1130	.432	177-454	.390	185-221	.837	34	249	283	2.7	212-0	392	229	15	76	1338	13.0

19 at Utah State (1/4/20)
31 vs. Eastern Illinois (11/20/17)

Rebounds

Season	9 vs. San Jose State (12/8/19)
Career	9 vs. San Jose State (12/8/19)
	9 at Nevada (3/9/19)
	9 vs. Nevada (2/20/19)
	9 vs. Washington State (11/26/17

Assists

Season	3 vs. San Diego Christian (12/18/19)
	3 vs. LIU (11/22/19)
	3 vs. Grand Canyon (11/13/19)
Career	9 vs. New Mexico (1/15/19)

Field Goals

8 vs. LIU (11/22/19) Season 10 vs. Eastern Illinois (11/20/17) Career

Field Goals Attempted

13 at Colorado State (12/4/19) Season Career 14 vs. Texas Southern (11/14/18) 14 vs. Eastern Illinois (11/20/17)

Three-Point Field Goals

Season	3 vs. Wyoming (1/21/20)
	3 at Utah State (1/4/20)
	3 vs. Creighton (11/28/19)
Career	7 vs. Eastern Illinois (11/20/17)

Three-Point FG Attempted

Season	7 vs. Nevada (1/18/20)
Career	11 vs. Fastern Illinois (11/20/17)

Free Throws

Season	8 vs. Fresno State (1/1/20)
Career	8 vs. Fresno State (1/1/20)
	8 vs. San Diego (12/5/18)

Free Throws Attempted

Season	9 vs. Fresno State (1/1/20)
Career	10 vs. San Diego (12/5/18)

Steals

4 vs. LIU (11/22/19) Season Career 4 vs. LIU (11/22/19)

Blocked Shots

Season	1 vs. Nevada (1/18/20)
	1 at Fresno State (1/14/20)
	1 at Utah State (1/4/20)
	1 vs. Fresno State (1/1/20)
	1 vs. Cal Poly (12/28/19)
	1 vs. San Jose State (12/8/19)
	1 vs. Iowa (11/29/19)
Career	3 vs. Air Force (2/3/18)

Minutes Played

Season 35 vs. Fresno State (1/1/2 Career 36 vs. Brigham Young (12/2) 36 vs. Gonzaga (12/21/17)	2/18)
--	-------

FORWARD \bullet 6-6 \bullet 240 \bullet JUNIOR - 2L RIVERSIDE, CALIF. (ROOSEVELT HIGH)

MATT MITCHELL

Rankings

- MW No. 3 Free Throw Percentage (.838); No. 19 Rebounds (4.90/g) •
- NCAA No. 77- Free Throw Percentage (.838) •
- **SDSU CAREER** No. 14 Free Throw Percentage (78.04); •

```
No. 14 - Three-point FG Made (116); No. 14 - Three-Point FG Attempts (330)
```

Quick Hits .

- Returns in 2019-20 as the team's leader in scoring (10.3 ppg), assists (61) and steals (23).
- Has started 67-of-82 career games, 65-of-67 in his first two seasons as an Aztec. .
- Averaged 10.4 points (42.6 percent shooting), 4.0 rebounds and 1.8 assists in his first two seasons on The Mesa. •
- Began the 2019-20 season 305 point from 1,000 for his Aztecs' career & enters today 130 away.

Season Highlights

•

•

•

•

- Scored a team-high 12 points and grabbed three rebounds against UC San Diego in the team's exhibition aame.*
- In 17 minutes scored 9 pts & garabbed 6 rebs in 17 minutes against Texas Southern (11/5).
- Went 4-of-4 from the line in the last 1:26 at BYU (11/9) to cement the team's victory. .
- Led team w/ season-high 18 pts and had a career-best 4 steals vs. LIU (11/22).
- Hit a season-best three treys vs. Creighton (11/28).
- Picked up his first block of the season vs. Iowa (11/29).
- In the six games from vs. LIU to vs. SJSU averaged 14.2 pts (30-of-47 FG 63.8% & 15-of-• 19 FT - 78.9%) & 5.2 rebs.
- Equaled his career-high with nine rebounds vs. SJSU (12/8), surpassing his season-high of 8 at . CSU (12/4).
- Equaled a season and career-best w/8 free throws and set season-highs in FTA (9) and minutes . played (35) vs. Fresno State (1/1)
 - Made his first start of the season vs. Fresno State (1/1).
- Scored a season-high 19 pts on 7-of-11FG (3-of-4 3pt FG) & lead the team w/7 rebs.
- With 11 pts vs. Nevada (1/18) he moved past 900 career points (906).
- Recorded his fourth straight double figure scoring game with 15 points vs. Wyoming. •

Trending

- Has started the last seven games, after coming off the bendh for the first 13 of the season. •
 - In the last seven games, all starts, he is averaging 12.1 pts., 6.0 rebs., 23-of-26 FT (88.5%), 26-of-53 FG (49.1%), 10-of-24 3pt. FG (41.7%), with 6 assts & 4 steals and 5 blks.
 - In the last six games, he has five double digit scoring games; its the same number he had in the first 13 games of the season.
- Has never missed a game in his Aztecs career (87 games).

2019-20 GAME-BY-GAME STATISTICS

						_						
Opponent	GS	FG	3FG	FT	O-D-R	PF	TP	Α	TO	B	S	MP
Texas Southern		1-7	1-2	6-7	2-4-6	3	9	1	1	0	0	17
at Brigham Young		2-6	0-2	5-6	0-6-6	2	9	2	4	0	0	23
Grand Canyon		3-8	2-4	1-2	1-3-4	3	9	3	0	0	1	20
at San Diego		3-6	0-1	0-0	0-4-4	2	6	2	1	0	1	20
LIU		8-12	2-3	0-0	1-3-4	4	18	3	1	0	4	25
Tennessee State		2-8	0-2	5-6	0-3-3	4	9	1	2	0	1	20
vs. Creighton		5-7	3-3	3-5	0-4-4	2	16	2	1	0	1	19
vs. Iowa		4-6	1-2	2-2	0-3-3	3	11	0	2	1	0	24
at Colorado State		7-13	2-6	2-2	3-5-8	1	18	1	1	0	0	25
San José State		4-11	2-4	3-4	3-6-9	4	13	1	3	1	0	25
San Diego Christian		2-4	1-2	3-3	0-1-1	0	8	3	2	0	2	17
vs. Utah		3-10	1-6	0-0	2-1-3	2	7	1	1	0	3	24
Cal Poly		2-7	0-3	4-5	1-0-1	2	8	0	1	1	2	25
Fresno State	*	3-6].]	8-9	0-6-6	4	15	1	3	1	1	35
at Utah State	*	7-11	3-4	2-2	2-5-7	4	19	1	2	1	2	32
at Wyoming	*	1-7	0-3	3-3	0-8-8	1	5	1	0	0	0	27
Boise State	*	3-5	0-1	4-4	0-7-7	2	10	1	2	0	1	27
at Fresno State	*	3-7	1-5	3-4	1-7-8	5	10	0	2	1	0	31
Nevada	*	4-10	2-7	1-2	1-2-3	3	11	2	1	1	0	28
Wyoming	*	5-7	3-4	2-2	1-2-3	4	15	0	2	1	0	21
at UNLV												
at New Mexico												
Utah State												
at Air Force												
New Mexico									_			
at Boise State												
UNLV												
Colorado State												
at Nevada												
								_				_

MISCELLANEOUS STATS/SAN DIEGO STATE RECORD

2019-	20 Season		Career	
Category	Games	SDSU W/L	Games	SDSU W/L
Double-Figure Scoring	11	11-0	48	35-13
15-Point Games	6	6-0	18	17-1
20-Point Games	0	0-0	6	6-0
Led SDSU in Scoring	2	2-0	13	10-3
Led SDSU in Rebounding	5	5-0	11	7-4
Led SDSU in Assists	0	0-0	5	2-3
Multiple Steals	5	5-0	20	18-2
One Turneyer or Loss	0	0.0	30	22.8

Consecutive Games	Current	Long
Double-Figure Scoring	4	5
Consecutive Games Played	87	87*
Without Fouling Out	2	21
With A Steal	1	9
One Turnover or Less		3

MITCHELL CAREER STATISTICS

			/																
Year	G-GS	MinAvg.	FG-FGA	Pct.	3P-3PA	Pct.	FT-FTA	Pct.	OR	DR	Reb	Avg.	PF-D	AT	TO	BS	ST	Pts	Avg.
17-18	33-32	874-26.5	116-258	.450	49-137	.358	65-85	.765	24	107	131	4.0	82-3	57	66	8	36	346	10.5
18-19	34-33	898-26.4	115-248	.405	42-128	.328	77-102	.755	18	122	140	4.1	96-4	61	67	17	23	349	10.3
19-20	20-7	482-24.1	72-158	.456	25-65	.385	57-68	.838	18	80	98	4.9	55-1	26	32	7	20	226	11.3
TOTAL	87-72	2254-25.9	303-700	.433	116-330	.352	199-255	.780	60	309	369	4.2	233-8	144	165	22	79	921	10.6

Points

Season	3 vs. Wyoming (1/21/20) 3 vs. San Diego Christian (12/18/19)
Career	18 vs. Wyoming (2/14/18)
Dohoum	de

Kebound

Season Career	5 vs. San Diego Christian (12/18/19) 7 vs. CS Dominguez Hills (12/12/18)
Cureer	7 vs. Vashington State (11/26/17)
	7 vs. SD Christian (11/10/17)

<u>Assists</u>

Season	2 vs. San Diego Christian (12/18/19
Career	3 vs. San José State (3/2/19)

Field Goals

Season	1 vs. Wyoming (1/21/20)
	1 vs. Boise State (1/11/20)
	1 at Wyoming (1/8/20)
	1 at Utah State (1/4/20)
	1 vs. San Diego Christian (12/18/19
Career	8 vs. Wyoming (2/14/18)

Field Goals Attempted

 Season
 3 vs. Wyoming (1/21/20)

 Career
 10 vs. Wyoming (2/14/18)

Three-Point Field Goals

Season Career 1 - 9x, last at Utah State (2/26/19)

Three-Point FG Attempted

Season	1 at Utah State (1/4/20)
Career	3 at Utah State (2/26/19)
	3 at Fresno State (1/22/19)

Free Throws

Season	1 vs. Wyoming (1/21/20)
	1 vs. San Diego Christian (12/18/19)
Career	4 vs. Jackson State (11/27/18)
	4 vs. Boise State (2/27/18)

Free Throws Attempted

Season	2 vs. Wyoming (1/21/20)
Career	4 vs. Jackson State (11/27/18)
	4 vs. Texas Southern (11/14/18)
	4 vs. Boise State (2/27/18)
	4 vs. Sacramento State (11/23/17)

Steals Season

Career 2 vs. Bradley (12/3/17)

Blocked Shots

Season1 vs. San Diego Christian (12/18/19)Career2 at Utah State (2/26/19)

Minutes Played

Season17 vs. San Diego Christian (12/18/19)Career28 at Fresno State (1/22/19)



Pronounced NUH-rain

Season Highlights

campaign.

per game.

dishing out one assist.

seasons (since 1996-97).

The only four-year Aztec senior on the team.

Has the eighth-best career field goal percentage (.555, min. 150 FGA) by an Aztec in the last 23

Saw first game action vs. San Diego Christian (12/18) w/ 3 pts, 5 rebs & 2 assists in 17 mins.

Played 4 mins in back-to-back games at Utah State (1/4) and scored his second basket of the

Saw 15 minutes of floor action at Wyoming (1/11) scoring a bucket, grabbing two boards and

In the last five games played is shooting 62.5 percent (5-of-8), with 1.6 rebs, 2.2 pts in 7.8 mins

Has played in 7 of the last 10 games after not appearing in the first 10 games.

Appeared in five straight games (FS-to-FS), the most in succession this season.

Over 40 percent of his rebounds have come on the offensive side (53-of-120, .442).

Appeard in his second game of the season vs. Fresno State (1/1).

.

•

•

•

•

•

.

•

.

.

Trending

12 • NOLAN NARAIN

FORWARD • 6-10 • 230 • SENIOR - 3L HAMILTON, ONTARIO, CANADA (LA LUMIERE SCHOOL (IND.))

2019-20 GAME-BY-GAME STATISTICS

Opponent	GS	FG	3FG	FT	O-D-R	PF	TP	A	T0	B	S	MP
Texas Southern	DNP											
at Brigham Young	DNP											
Grand Canyon	DNP											
at San Diego	DNP											
LIU	DNP											
Tennessee State	DNP											
vs. Creighton	DNP											
vs. Iowa	DNP											
at Colorado State	DNP											
San José State	DNP											
San Diego Christian		1-2	0-0	1-1	2-3-5	3	3	2	4	1	0	17
vs. Utah	DNP											
Cal Poly	DNP											
Fresno State		0-1	0-1	0-0	0-0-0	0	0	0	0	0	0	2
at Utah State		1-2	0-1	0-0	0-4-4	2	2	0	0	0	0	4
at Wyoming		1-1	0-0	0-0	0-2-2	2	2	0	1	0	0	15
Boise State		1-1	0-0	0-1	0-1-1	2	2	1	2	0	0	5
at Fresno State		1-1	0-0	0-0	0-0-0	1	2	0	1	0	0	9
Nevada	DNP											
Wyoming		1-3	0-0	1-2	0-1-1	3	3	0	1	0	0	6
at UNLV												
at New Mexico												
Utah State												
at Air Force												
New Mexico												
at Boise State												
UNLV												
Colorado State												
at Nevada												

MISCELLANEOUS STATS/SAN DIEGO STATE RECORD

2019-	20 Season		Career	
Category	Games	SDSU W/L	Games	SDSU W/L
Double-Figure Scoring	0	0-0	3	2-1
15-Point Games	0	0-0	1	1-0
Led SDSU in Scoring	0	0-0	1	1-0
Led SDSU in Rebounding	0	0-0	1	1-0
Led SDSU in Assists	0	0-0	0	0-0
Multiple Steals	0	0-0	1	1-0
One Turnover or Less	6	6-0	60	41-19

Consecutive Games	Current	Long
Consecutive Games Played	1	18
Without Fouling Out	70	70*
Scoring A Point	5	5
One Turnover or Less	2	17

NARAIN CAREER STATISTICS

Year	G-GS	MinAvg.	FG-FGA	Pct.	3P-3PA	Pct.	FT-FTA	Pct.	OR	DR	Reb	Avg.	PF-D	AT	TO	BS	ST	Pts	Avg.
16-17	9-0	55-6.1	6-18	.333	1-4	.250	0-0	.000	2	7	9	1.0	9-0	0	3	0	1	13	1.4
17-18	23-1	248-10.8	44-64	.688	4-11	.364	15-23	.652	21	25	46	2.0	37-0	7	18	3	5	107	4.7
18-19	31-0	371-12.4	36-73	.493	4-14	.286	9-21	.429	30	35	65	2.2	63-0	18	22	8	8	85	2.8
19-20	7-0	62-8.9	6-11	.545	0-2	.000	2-4	.500	2	11	13	1.9	13-0	3	9	1	0	14	2.0
TOTAL	70-1	746-10.7	94-169	.556	9-31	.290	26-49	.531	57	80	137	2.0	125-0	28	52	12	14	223	3.2

Points	
Season	3 vs. Utah (12/21/19)
	3 vs. San Diego Christian (12/18/19
Rebound	ls
Season	1 vs. San Diego Christian (12/18/19

Assists

1 vs. Utah (12/21/19) Season 1 vs. Texas Southern (11/5/19)

Field Goals

1 vs. Utah (12/21/19) Season 1 vs. San Diego Christian (12/18/19)

Field Goals Attempted

3 vs. San Diego Christian (12/18/19) Season

Three-Point Field Goals

1 vs. Utah (12/21/19) Season 1 vs. San Diego Christian (12/18/19)

Three-Point FG Attempted

3 vs. San Diego Christian (12/18/19) Season

Free Throws Season

Free Throws Attempted 2 vs. Texas Southern (11/5/19) Season

Steals Season

Blocked Shots Season

Minutes Played 6 vs. San Diego Christian (12/18/19) Season



13• CALEB GIORDANO

GUARD • 6-3 • 190 • SOPHOMORE - RS LA MESA, CALIF. (GREAT OAK HIGH/SAN DIEGO MIRAMAR COLLEGE)

Quick Hits Pronounced GEE-or-dan-oh

.

- One of two players from last year's roster who took the season as a redshirt. .
- Spent the 2017-18 season at San Diego Miramar College playing in 28 games with 14 starts. .
- Averaged 9.1 points, 2.8 rebounds and 1.3 assists. •
- . Shot 44.8 percent from the floor, 73.4 percent from the free-throw line and 30.6 percent from three-point range
 - Reached double figures in scoring 11 times with a season-high 24 points.

Season Highlights

- Scored two points against UC San Diego in the team's exhibition game.
- In his first regular season appearance he had an assist in three minutes vs. Texas Southern. . • Scored his first major college points, on a three-pointer vs. San Diego Christian (12/18), where he also grabbed his first rebound and played a season-high six minutes.
- Appeared in back-to-back games (vs. SDC & vs. Utah) for the first time in his career and scored . his first points (a three-pointer) against a major college opponent (vs. Utah - 12/21).

Trending

Has appeared in 7 of the team's last 10 games.

. Is 2-of-6 in the last 7 games with 6 pts in 2.3 mins per game.

2019-20 GAME-BY-GAME STATISTICS

Opponent	GS	FG	3FG	FT	O-D-R	PF	TP	Δ	TO	В	s	MP
Texas Southern		0-0	0-0	0-2	0-0-0	0	0	0	0	0	0	3
at Brigham Young	DNP							-			-	
Grand Canyon	2111	0-2	0-2	0-0	0-0-0	0	0	0	0	0	0	2
at San Diego	DNP							-		-	-	
LIU	DNP											
Tennessee State	DNP											
vs. Creighton	DNP											
rs. Iowa	DNP											
at Colorado State	DNP											
San José State	DNP											
San Diego Christian		1-3	1-3	0-0	1-0-1	0	3	0	0	0	0	6
vs. Utah		1-1	1-1	0-0	0-0-0	0	3	1	0	0	0	3
Cal Poly		0-0	0-0	0-0	0-0-0	0	0	0	0	0	0	1
Fresno State	DNP											
at Utah State	DNP											
at Wyoming		0-1	0-1	0-0	0-0-0	1	0	0	0	0	0	2
Boise State		0-1	0-1	0-0	0-0-0	0	0	0	0	0	0	2
at Fresno State	DNP											
Nevada		0-0	0-0	0-0	0-0-0	0	0	0	0	0	0	1
Wyoming		0-0	0-0	0-0	0-0-0	0	0	0	0	0	0	1
at UNLV												
at New Mexico												
Utah State												
at Air Force												
New Mexico												
at Boise State												
UNLV												
Colorado State												
at Nevada												

2019-	20 Season		Career	
Category	Games	SDSU W/L	Games	SDSU W/L
Double-Figure Scoring	0	0-0	0	0-0
15-Point Games	0	0-0	0	0-0
Led SDSU in Scoring	0	0-0	0	0-0
Led SDSU in Rebounding	0	0-0	0	0-0
Led SDSU in Assists	0	0-0	0	0-0
Multiple Three-Pointers	0	0-0	0	0-0
One Turnover or Less	9	9-0	9	9-0

Consecutive Games	Current	Long
Consecutive Games Played	1	3
Without Fouling Out	9	9*
Scoring A Point	-	2
At Least One Three-Pointer	-	2
One Turnover or Less	9	9*

GIO	RDANO	CAREER S	TATISTIC	S															
Year 18-19	G-GS Redshirt	MinAvg.	FG-FGA	Pct.	3P-3PA	Pct.	FT-FTA	Pct.	OR	DR	Reb	Avg.	PF-D	AT	TO	BS	ST	Pts	Avg.
19-19	9-0	20-2.2	2-8	.250	2-8	.250	0-2	.000	1	0	1	0.1	1-0	2	0	0	0	6	0.7

		•		
Ľ	a		11	ß
-				

Season	19 at BYU (11/9/19)
Career	19 at BYU (11/9/19)

Rebounds

Season	7 at Wyoming (1/8/20)
	7 vs. Cal Poly (12/28/19)
Career	8 vs. Brigham Young (12/22/18)

Assists

2 vs. Texas Southern (11/5/19) Season 3 vs. Fresno State (3/6/19) Career 3 vs. CSUN (1/1/19)

Field Goals

7 at BYU (11/9/19) Season Career 7 at BYU (11/9/19)

Field Goals Attempted

11 vs. LIU (11/22/19) Season Career 11 vs. LIU (11/22/19)

Three-Point Field Goals

5 at BYU (11/9/19) Season Career 5 at BYU (11/9/19)

Three-Point FG Attempted

10 vs. LIU (11/22/19) Season Career 10 vs. LIU (11/22/19)

Free Throws

Season	4 vs. Boise State (1/11/20)
Career	7 vs. Texas Southern (11/14/18)

Free Throws Attempted

Season	4 vs. Boise State (1/11/20)
	4 vs. Cal Poly (12/28/19)
	4 vs. LIU (11/22/19)
Career	7 vs. Texas Southern (11/14/18)

C+-

Season	2 vs. Boise State (1/11/20)
	2 at Wyoming (1/8/20)
	2 vs. San Diego Christian (12/18/19
	2 vs. Creighton (11/28/19)
	2 vs. LIU (11/22/19)
Career	4 vs. Jackson State (11/27/18)

Blocked Shots

1 at San Diego (11/20/19) Season Career 1 - 8x last at San Diego (11/20/19)

Minutes Played

34 vs. lowa (11/29/19) Season Career 37 at California (12/8/18)

20 • JORDAN SCHAKEL

GUARD • 6-6 • 200 • JUNIOR - 2L TORRANCE, CALIF. (BISHOP MONTGOMERY HIGH)

Rankings **MW** - No. 10 - Three-Point FG Made (2.05/g) •

NCAA - No. 174 - Three-Point FG Made (41); No. 248 - Three-point FG per Game (2.05/g) **SDSU CAREER** - No. 5 - Three-point FG Percentage (40.28);

No. 6 - Free Throw Percentage (82.79); No. 16 - Three-Point FG Made (112); No. 20 - Three-Point FG Attempts (278)

Quick Hits

.

•

Pronounced SHACK-ul

- Entering 2019-20 in 1,084 career minutes, had committed just 23 turnovers (less than one turnover per 40 minutes played) and had a better than 2-to-1 career assist-to-turnover ratio. Strength is as a spot-up shooter, but can alos get to the rim and finish.
- Seventy-one percent of his career field goals (95-of-134) are from beyond the arc.
- Has hit multiple three pointers in 17 the last 38 games in which he has played & has made at least on in 29 of those 38 games.
- Won CIF championship as both a freshman and senior at Bishop Montgomery High School. •

Season Highlights

Continental Tire Las Vegas Invitational All-Tournament Team

- Scored nine points (2-of-3 buckets were threes), grabbed three rebounds and had a steal against UC San Diego in the team's exhibition game.
- Led the team with 15 points and equaled a career best with 4 three-pointers vs. Texas Southern (11/5)
- At BYU (11/9), scored a career-high 19 pts, and in the secnd half going 6-of-6 from the floor, including 5-of-5 in 3-pt FGs to propel the Aztecs to a 76-71 win.
- In a season-high 30 mins vs. LIU (11/22), set a season-best two steals and knocked down a season-high three FTs.
- Snagged a season-best six rebounds vs. TSU (11/25). .
- Equaled his season-high with two steals vs. Creighton (11/28).
- With four three-pointers against Iowa, he as hit at least three treys in 5-of-8 games this season.
- Has at least one three-pointer in 9-of10 games this season.
- Dished out the game-winning assist on Malachi Flynn's three pointer with 0.9 seconds to play . against San Jose State.
- Has hit multiple threes in 7-of-12 games this season.
- Vs. Cal Poly (12/28) set a season-best with 7 rebs and equaled season-high with 3 FT & 4 FTA. .
- With a 3-ptr vs. Cal Poly reached 100 in his career and is No. 18 on the program's career list.
- At Utah State hit 3 threes, scored 11 pts. nad grabbed a season-high 7 boards
- . At Wyoming hit 3 threes and scored 11 pts.
- Against Nevada hit 3 triples and scored 12 points. .
- Against Wyoming scored 11 pts and sank 2 threes. .
- Passed 500 career-points vs. Wyoming. .

Trending

- Has hit multiple threes 11 times this season and vs. Wyoming (1/21), reached double-digit scoring for the 12th time this year.
- Has 12 double figure scoring nights (in 20 games) after reaching that plateau 10 times in the previous two seasons (61 games).
- In the last two games is 7-of-15 (46.7 percent) from the floor, 5-of-12 (41.7 percent) from the bonus distance and 4-of- from the line. He has averaged 11.5 pts. and 2.0 rebs in 29.5 minutes per game.
- For the season, 41-of-63 buckets (65.1 percent) have come from beyond the arc.

SCHAREL CAREER STATISTICS

		ANEEN JIP																	
Year	G-GS	MinAvg.	FG-FGA	Pct.	3P-3PA	Pct.	FT-FTA	Pct.	OR	DR	Reb	Avg.	PF-D	AT	το	BS	ST	Pts	Avg.
17-18	33-0	455-13.8	33-100	.330	27-78	.346	13-19	.684	18	50	68	2.1	66-1	19	9	3	12	106	3.2
18-19	28-16	629-23.3	63-137	.460	44-102	.431	35-42	.833	19	81	100	3.7	82-5	29	14	4	22	205	7.6
<u>19-20</u>	20-20	521-26.1	63-139	.453	41-94	.436	27-30	.900	15	52	67	3.4	34-0	10	14	1	15	194	9.7
TOTAL	81-36	1627-20.1	159-380	.418	112-278	.403	77-93	.828	54	183	237	2.9	185-6	59	38	8	49	507	6.3

2019-20 GAME-BY-GAME STATISTICS

Opponent	GS	FG	3FG	FT	O-D-R	PF	ТР	A	то	В	s	МР
Texas Southern	*	5-7	4-5	1-2	2-2-4	0	15	2	0	1	0	24
at Brigham Young	*	7-9	5-7	0-0	1-4-5	2	19	0	3	0	0	26
Grand Canyon	*	2-3	1-2	0-0	0-1-1	3	5	0	0	0	1	20
at San Diego	*	2-5	1-2	2-2	0-1-1	4	7	1	1	1	1	25
LIU	*	4-11	4-10	3-4	0-4-4	1	15	0	0	0	2	30
Tennessee State	*	0-4	0-4	0-0	0-6-6	2	0	0	2	0	0	22
vs. Creighton	*	5-10	3-5	0-0	1-2-3	0	13	1	2	0	2	28
vs. Iowa	*	5-6	4-5	0-0	2-4-6	0	14	0	0	0	0	34
at Colorado State	*	4-10	1-6	0-0	1-3-4	1	9	0	0	0	0	31
San José State	*	4-8	1-3	2-2	1-1-2	2	11	1	0	0	0	28
San Diego Christian	*	3-7	2-4	2-2	2-1-3	0	10	0	0	0	2	18
vs. Utah	*	2-7	2-5	2-2	1-3-4	2	8	1	1	0	0	22
Cal Poly	*	4-8	1-4	3-4	0-7-7	2	12	0	0	0	0	20
Fresno State	*	1-7	0-4	2-2	1-1-2	4	4	1	1	0	1	23
<u>at Utah State</u>	*	4-6	3-4	0-0	1-1-2	1	11	0	2	0	0	31
at Wyoming	*	3-7	3-6	2-2	2-5-7	2	11	1	1	0	2	28
Boise State	*	1-6	1-4	4-4	0-2-2	4	7	1	0	0	2	27
at Fresno State	*	0-3	0-2	0-0	0-0-0	2	0	1	0	0	0	22
Nevada	*	3-7	3-6	3-3	0-3-3	0	12	0	1	0	0	32
Wyoming	*	4-8	2-6	1-1	0-1-1	2	11	0	0	1	0	27
at UNLV												
at New Mexico												
Utah State												
at Air Force												
New Mexico												
at Boise State												
UNLV												
Colorado State												
<u>at Nevada</u>												

2019-	20 Season		Career						
Category	Games	SDSU W/L	Games	SDSU W/L					
Double-Figure Scoring	12	12-0	22	20-2					
15-Point Games	3	3-0	6	5-1					
Led SDSU in Scoring	2	2-0	4	3-1					
Led SDSU in Rebounding	2	2-0	6	6-0					
Led SDSU in Assists	0	0-0	2	0-2					
Multiple Three-Pointers	11	11-0	32	25-7					
One Turnover or Less	16	16-0	74	52-22					

Consecutive Games	Current	Long
Consecutive Games Played	29	51
Vithout Fouling Out	23	23*
coring A Point	2	20
At Least One Three-Pointer	2	9
One Turnover or Less	5	36



Points

Season 2 vs. Texas Southern (11/5/19) Rebounds

Season

A - - * - 4 -

Assists Season 1 vs. Cal Poly (12/28/19)

Field Goals Season 1 vs. Texas Southern (11/5/19)

Field Goals Attempted

Season 2 vs. San Diego Christian (12/18/19) 2 vs. Texas Southern (11/5/19)

Three-Point Field Goals Season

Three-Point FG Attempted Season 1 vs. San Diego Christian (12/18/19)

Free Throws Season 1 vs. Cal Poly (12/28/19)

Free Throws Attempted Season 2 vs. Cal Poly (12/28/19)

Season 2 vs. Cal Poly (12/28/19)

Season 1 vs. Texas Southern (11/5/19)

Blocked Shots

Minutes Played Season 4 vs. San Diego Christian (12/18/19)



21 JARED BARNETT

GUARD • 6-1 • 170 • FRESHMAN - HS PLAYA VISTA, CALIF. (WESTCHESTER HIGH)

Quick Hits

- As a senior averaged 13.0 points, 6.0 assists and 3.0 rebounds (according to MaxPreps).
- Guided his team to a 24-5 record and a birth in the Los Angeles City Section finals in 2018-19.
- Earned second-team All-Western League honors his final year at Westchester High School.
- Named to his school's Academic Honor Roll all four years.

Season Highlights Dished out one of

- Dished out one assist against UC San Diego in the team's exhibition game.
- In his collegiate debut, against Texas Southern, scored 2 pts and had a steal.
- Has appeared in three straight games (vs. SDC, Utah & Cal Poly) for first time in his career.
- Picks up his first career assist, free throw and free throw attempts vs. Cal Poly (12/28).

Trending

•

•

.

Has appeared in three of the last four games.

2019-20 GAME-BY-GAME STATISTICS

GS	FG	3FG	FT	O-D-R	PF	TP	A	TO	B	s	MP
	1-2	0-0	0-0	0-0-0	2	2	0	1	1	0	2
DNT											
	0-0	0-0	0-0	0-0-0	0	0	0	0	0	0	1
DNP											
	0-0	0-0	0-0	0-0-0	0	0	0	0	0	0	0+
DNP											
DNT											
DNT											
DNT											
DNP											
	0-2	0-1	0-0	0-0-0	0	0	0	0	0	0	4
	0-1	0-0	0-0	0-0-0	2	0	0	0	0	0	2
	0-0	0-0	1-2	0-0-0	0	1	1	0	0	0	1
DNP											
DNT											
DNT											
	0-0	0-0	0-0	0-0-0	0	0	0	0	0	0	2
DNP											
	0-0	0-0	0-0	0-0-0	1	0	0	1	0	0	1
	0-0	0-0	0-0	0-0-0	0	0	0	0	0	0	1
	DNT DNP DNP DNT DNT DNT DNT DNP DNP DNP	1.2 DNT 0.0 DNP DNT DNT DNT DNT 0.2 0.1 0.0 DNT DNT 0.0 DNT DNP DNT DNT 0.0 DNT 0.0 DNP DNT 0.0 DNP	1-2 0-0 DNT -0-0 0-0 DNP - - DNT - - - DNT - - - - DNT - - - - - DNT -	1-2 0-0 0-0 DNT	1.2 0.0 0.0 0.0-0 DNT	1.2 0.0 0.0 0.0.0 2 DNT - - - 0.0 0.0 0 DNP - - - 0.0 0.0 0 0 DNP - - - - 0 0 0 0 0 DNP - - - - - 0<	1.2 0.0 0.0 0.0.0 2 2 DNT - - - - 0 0 0 0 0 0 0 0 0 DN DNP - - 0 0.0 0.0 0.0 0 0 0 DN DNT - - - - - - 0 0 0 DN DNT - - 0	1.2 0.0 0.0 0.0.0 2 2 2 DNT - - 0.0 0.0.0 0.0 0	1.2 0.0 0.0 0.0.0 2 2 2 0 1 DNT - - 0 0.0 0.0 0	1.2 0.0 0.0 0.0.0 2 2 0 1 1 DNT - - 0 <	1.2 0.0 0.0 0.2 2 2 0 1 1 0 DNT - - 0.0 0.0 0

2019-	20 Season		Career	
Category	Games	SDSU W/L	Games	SDSU W/L
Double-Figure Scoring	0	0-0	0	0-0
15-Point Games	0	0-0	0	0-0
Led SDSU in Scoring	0	0-0	0	0-0
Led SDSU in Rebounding	0	0-0	0	0-0
Led SDSU in Assists	0	0-0	0	0-0
Multiple Three-Pointers	0	0-0	0	0-0
One Turnover or Less	8	8-0	8	8-0
-				

Consecutive Games	Current	Long
Consecutive Games Played	2	3
Without Fouling Out	9	9*
Scoring A Point	-	1
At Least One Three-Pointer	-	-
One Turnover or Less	9	9*

BARI	NETT C	AREER STA	TISTICS																
Year	G-GS	MinAvg.	FG-FGA	Pct.	3P-3PA	Pct.	FT-FTA	Pct.	OR	DR	Reb	Avg.	PF-D	AT	TO	BS	ST	Pts	Avg.
19-20	9-0	14-1.6	1-5	.200	0-1	.000	1-2	.500	0	0	0	0.0	5-0	1	2	0	1	3	0.3

_					
- D	2	۲	н	ł	7
	U	I	ш	I	ŀ

POINTS	
Season	28 vs. Iowa (11/29/19)
Career	30 vs. Colorado (2/15/18)*
Delem	

Season	6 at Colorado State (12/4/19)
Career	9 vs. Montana State (11/11/16)*

M221212	
Season	10 vs. LIU (11/22/19)
Career	11 vs. Arizona (1/31/18)*

Field Goals

Season	9 vs. Iowa (11/29/19)
Career	11 vs. Colorado (2/15/18)*
	11 vs. Utah Valley (11/30/16)*

Field Goals Attempted

Season	17 at BYU (11/9/19)
Career	21 vs. Stanford (1/11/18)*
	21 vs. Texas Southern (11/12/17)*

Three-Point Field Goals

Season	3 vs. Boise State (1/11/20)
	3 vs. Cal Poly (12/28/19)
	3 at Colorado State (12/4/19)
	3 vs. Iowa (11/29/19)
	3 vs. Creighton (11/28/19)
	3 vs. Tennessee State (11/25/19)
	3 vs. LIU (11/22/19)
	3 vs. Grand Canyon (11/13/19)
Career	7 vs. Stanford (1/11/18)*

-Point EG Atta

Season	10 vs. Iowa (11/29/19)
Career	15 vs. Stanford (1/11/18)*

Free Throws

10 at Utah State (1/4/20) Season Career 10 at Utah State (1/4/20)

Free Throws Attempted

10 at Utah State (1/4/20)
10 at Utah State (1/4/20)
10 vs. Texas Southern (11/12/17)*
5 vs. Cal Poly (12/28/19)
5 vs. Cal Poly (12/28/19)

Blocked Shots

Season	1 vs. Utah (12/21/19)
	1 vs. Texas Southern (11/5/19)
Career	1 vs. Utah (12/21/19)
	1 vs. Texas Southern (11/5/19)
	1 vs. IUPUI (12/16/17)*
	1 at Idaho (12/6/17)*
	1 vs. San José State (11/27/16)*

Minutes Played

40 at Fresno State (1/14/20) Season 42 vs. Oregon (3/7/18)* Career

*-at Washington State

22 • MALACHI FLYNN

GUARD • 6-2 • 185 • JUNIOR - TR TACOMA, WASH. (BELLARMINE PREP/WASHINGTON STATE UNIVERSITY)

Rankings

- MW No. 1 Assists-to-Turnover Ratio (3.06:1); No. 1 Assists (5.05/g); No. 2 - Steals (1.75/g); No. 4 - Free Throw Percentage (.831);
- No. 5 Field Goal Percentage (.449); No. 6 Three-point Field Goals (2.210g); No. 7 - Scoring (16.55/g); No. 11 - Minutes per Game (32.04)
- NCAA No. 10 Assists-to-Turnover Ratio (3.06:1); No. 41 Assists (101);
- No. 54 Assists per Game (5.1/g); No. 61 Total Steals (35);
- No. 79 Total Points (331): No. 88 Free Throw Percentage (.831):
- No. 91 Total Points (313); No. 99 Steals per Game (1.75/g);
- No. 121- Three-Point FG Made (44); No. 123 Total Field Goals Made (109);
- No. 127 Points per Game (16.6); No. 127 Total FG Attempts (243);
- No. 130 Minutes (640:51); No. 133 Free Throws Made (69);
- No. 185 Three-Point Field Goal Attempts (108);
- No. 187 Three-Point FG per Game (2.20/g); No. 202 Field Goal Percentage (.449); No. 212 - Free Throw Attempts (83)
- SDSU CAREER No. 3 Three-point FG Percentage (40.74); No. 5 - Free Throw Percentage (83.13)

Quick Hits

- Pronounced MAL-uh-k-eye
- Washington State transfer who sat out last season and starts 2019-20.
- Voted to the Pac-12 All-Freshmen Honorable Mention team in 2016-17.
- In his final season at WSU was 5th in steals, 5th in three-point field goals made, 6th in . assist-to-turnover ratio, 7th in free throw percentage, 8th in assists, 11th in scoring, 13th in minutes played in the Pac-12..
- Named the state of Washington's high school player of the year for all classifications by the AP, . as well as the AP's State 4A Player of the Year and to the AP's first team all-state.

Season Highlights

•

- Sporting News Midseason second-team All-American
- Mountain West Conference Player of the Week (Nov. 25-Dec. 1)
- Air Force Reserve Basketball Hall of Fame Classic Most Valuable Plaver
- Continental Tire Las Vegas Invitational Tournament Most Valuable Player •
 - Lute Olson National Player of the Year Watch List
 - Lute Olson Award Midseason Watch List
- John R. Wooden Award Midseason Watch List
- Led the team with 15 points and 5 assists and equaled a career-best with 1 block against Texas Southern (11/5).
- At BYU (11/9), led the team in assist (5) for the second game in a row and added 17 points.
- Had a season and team-high nine assists vs. Grand Canyon (11/13).
- Had 10 assists with no turnovers vs. LIU (11/22), becoming the first Aztec in at least 22 years to drop 10 dimes in a game w/o a turnover.
- Had a run from 11:35 to play at USD (11/20) to 11:21 into the game vs. TSU (11/25) where he had 11 assists without a turnover (53:59 total time).
- Led the team w/ a then season-high 21 points vs. Creighton (11/28).
- Scored a season-high 28 points vs. Iowa (11/29), all in the second half, to lead the Aztecs to the Las Vegas Invitational championship & was named the tournament MVP.
- In the three games from vs. Iowa to at CSU, averaged 24.0 pts (23-of-42 FG 55%).
- Hit the game winning three-pointer with 0.9 second to play against San Jose State (12/8).
- Led team with 16 pts & 8 assists in Utah win (12/21) & earned Basketball Hall of Fame Classic MVP honors.
- Set a career-high with five steals vs. Cal Poly (12/28). •
- Is one of three Aztec guards with an assist-to-turnover ratio of 2:1 (3.4:1). •
- Led the team with 22 pts at Utah State (1/4), where he attempted and made 10 free thows, both career-highs. .

Trending

.

.

- Named to the midseason watch lists for the Lute Olson and John R. Wooden Awards last week and a Sporting News second-team Midseason All-American.
- In his last five games, is averaging 18.4pts, (31-of-64 FG 48.4%) including 10-of-29 3pt FG (34.5%) & 20-of-21 FT, 4.8 assists & 1.4 steals.

FLYN	<u>n car</u>	EER STAT	ISTICS														*	- Washingtor	1 State
Year	G-GS	MinAvg.	FG-FGA	Pct.	3P-3PA	Pct.	FT-FTA	Pct.	OR	DR	Reb	Avg.	PF-D	AT	TO	BS	ST	Pts	Avg.
16-17*	31-31	1,027-33.1	104-263	.395	58-150	.387	36-49	.735	8	83	91	2.9	59-0	91	65	1	21	302	9.7
17-18*	31-30	1,035-33.4	162-392	.413	77-228	.338	88-104	.846	22	84	106	3.4	56-0	132	66	2	49	489	15.8
18-19	Redshirt																		
19-20	20-20	641-32.0	109-243	.449	44-108	.407	69-83	.831	12	61	73	3.7	36-0	101	33	2	35	331	16.6
TOTAL	82-81	2703-33.0	375-898	.418	179-486	.368	193-236	.818	42	228	270	3.3	151-0	324	164	5	105	1122	13.7

2019-20 GAME-BY-GAME STATISTICS

Opponent	GS	FG	3FG	FT	O-D-R	PF	TP	A	T0	B	S	MP
Texas Southern	*	6-11	2-4	1-3	0-5-5	0	15	5	0	1	1	25
at Brigham Young	*	6-17	2-5	3-4	0-1-1	4	17	5	3	0	3	38
Grand Canyon	*	5-9	3-5	1-3	0-0-0	3	14	9	0	0	1	23
at San Diego	*	4-11	0-2	2-4	1-2-3	1	10	2	1	0	1	32
LIU	*	4-12	3-9	2-4	2-2-4	3	13	10	0	0	0	31
Tennessee State	*	4-13	3-6	0-0	0-1-1	2	11	4	4	0	2	32
vs. Creighton	*	7-11	3-6	4-4	0-2-2	2	21	3	2	0	2	29
vs. Iowa	*	8-16	3-10	9-9	1-4-5	4	28	4	1	0	3	29
at Colorado State	*	8-15	3-6	4-5	0-6-6	2	23	7	2	0	0	35
San José State	*	3-13	2-4	1-2	2-3-5	0	9	1	2	0	1	35
San Diego Christian	*	3-7	2-3	2-2	1-1-2	1	10	6	2	0	2	20
vs. Utah	*	5-10	2-4	4-5	0-3-3	0	16	8	0	1	2	35
Cal Poly	*	4-12	3-8	3-4	1-4-5	1	14	7	3	0	5	35
Fresno State	*	6-13	1-2	3-3	1-4-5	0	16	1	1	0	0	33
at Utah State	*	5-9	2-5	10-10	0-5-5	3	22	4	2	0	1	31
at Wyoming	*	7-15	2-7	3-3	0-3-3	0	19	4	1	0	3	33
Boise State	*	7-11	3-5	2-2	1-2-3	2	19	6	2	0	2	33
at Fresno State	*	7-14	1-6	7-7	1-4-5	3	22	2	3	0	1	40
Nevada	*	4-13	2-7	4-5	0-5-5	3	14	7	3	0	1	35
Wyoming	*	6-11	2-4	4-4	1-4-5	1	18	5	1	4	0	35
at UNLV												
at New Mexico												
Utah State												
at Air Force												
New Mexico												
at Boise State												
UNLV												
Colorado State												
at Nevada												
												_

MISCELLANEOUS STATS/WSU & SDSU RECORD

2019-	20 Season	Career					
Category	Games	SDSU W/L	Games W	/SU & SDSU W/L			
Double-Figure Scoring	19	19-0	57	39-18			
Double-Figure Assists	1	1-0	2	1-1			
Double-Doubles	1	1-0	2	1-1			
Led team in Scoring	13	13-0	28	20-8			
Led team in Rebounding	1	1-0	4	3-1			
Led team in Assists	13	13-0	45	28-17			
15+ Point Games	12	12-0	34	22-12			
5+ Assist Games	10	10-0	28	20-8			

Consecutive Games	Current	Long
Double Figure Scoring	10	10*
With At Least One Assist	26	26*
Played 30 or More Minutes	9	9*
Consecutive Starts	30	51

 -	ш	<u> </u>	1

UIIIJ	
Season	14 vs. Utah (12/21/19)
	14 vs. Grand Canyon (11/13/19)
Career	16 vs. New Mexico (1/15/19)
	1

Rebounds

Season	12 vs. San Jose State (12-8-19)
Career	12 vs. San Jose State (12-8-19)

Assists

ASSISTS	
Season	1 vs. San Jose State (12-8-19)
	1 at Colorado State (12/4/19)
	1 vs. LIU (11/22/19)
	1 at BYU (11/9/19)
Career	4 vs. San José State (3/2/19)

Field Goals

Season	7 vs. Grand Canyon (11/13/19)
Career	7 vs. Grand Canyon (11/13/19)
	7 vs. New Mexico (1/15/19)

Field Goals Attempted

Season 9 at San Diego (11/20/19) Career 9 at San Diego (11/20/19) 9 vs. Nevada (3/15/19)

Three-Point Field Goals

Season Career

Three-Point FG Attempted

Career

Free Throws

Season4 vs. San Jose State (12-8-19)Career5 vs. Texas Southern (11/14/18)

Free Throws Attempted

Season	5 vs. San Jose State (12-8-19)
Career	6 vs. Texas Southern (11/14/18)

Steals

JICUIJ	
Season	2 vs. San Diego Christian (12/18/19)
	2 vs. San Jose State (12/8/19)
	2 vs. Iowa (11/29/19)
	2 vs. Creighton (11/28/19)
Career	2 vs. San Diego Christian (12/18/19)
	2 vs. San Jose State (12/8/19)
	2 vs. Iowa (11/29/19)
	2 vs. Creighton (11/28/19)

Blocked Shots

Season4 vs. San Jose State (12-8-19)Career4 vs. San Jose State (12-8-19)

Minutes Played

Season	26 vs. San Jose State (12-8-19)
	26 at Colorado State (12/4/19)
Career	32 vs. Utah State (2/9/19)



NCAA - No. 154 - Total Blocks (22)

No relation to teammate Joel Mensah

minimum of 100 shot attempts last season.

UC San Diego in the team's exhibition game.

second time in his 38 game career.

lowa (11/29) in the Las Vegas Invitational.

double figure rebounding and seventh of his career.

and 29 boards (7.3 rpg) w/ 8 blocks and 5 steals. Has missed the past seven games due to injury.

Equaled his season-high with 14 points vs. Utah (12/21)

SDSU CAREER - No. 16 - Blocked Shots (61)

MW Ranking in 2018-19: 5th in blocks, 10th in offensive rebounds, 16th in rebounds.

187 total rebounds and 39 blocks rank eighth and fourth, respectively, in SDSU's Division I

Shot a team-high .541 (72-of-133) from the floor; the only player to shoot over .500 with a

Scored 10 points (5-of-8 FG), grabbed a game-high seven rebounds and had two blocks against

Equaled a career-high w/ 11 boards, which led the team, against Texas Southern (11/5). Grabbed career-high equaling 11 boards, the second game in a row, at BYU (11/9).

Led the team with 14 points on 7-of-8 shooting including a career-high 6 dunks vs. Grand

At San Diego (11/20), reached double figures in scoring for the second game in a row and the

Equaled his season and career-highs in steals (2) & blocks (3) in the championship victory over

Had his first double, third of his career, with 12 pts./12 rebs vs. San Jose State (12/8). 12 rebounds vs. San Jose State are a career-high. It's the third time this season he has reached

In a four game stretch (CSU-to-Utah) had 39 pts (9.8 pp) on 15-of-21 shooting (71.4 percent)

Appeared in all 34 games, earning starts in the final 20 in 2018-19.

Recorded a season and career-best two steals vs. Creighton (11/28).

Equaled a career-best with two steals vs. San Diego Christian (12/18).

Led the team with 39 blocks, had 20 assists and nine steals in 2018-19.

Averaged 5.6 points and 5.5 rebounds in 18.9 minutes per game in 2018-19.

Rankings

Quick Hits

Pronounced MEN-sa

freshman history.

Season Highlights

Canyon (11/13).

•

.

•

•

.

.

.

•

•

.

Trending

31 • NATHAN MENSAH

FORWARD • 6-10 • 225 • SOPHOMORE - 1L LABADI, ACCRA, GHANA (FINDLEY PREP (NEV.))

2019-20 GAME-BY-GAME STATISTICS

	FG	3FG	FT	O-D-R	PF	TP	A	T0	B	S	MP
*	2-5	0-0	1-4	3-8-11	3	5	0	3	1	0	17
*	3-4	0-0	1-4	5-6-11	1	7	1	1	0	0	23
*	7-8	0-0	0-0	1-8-9	3	14	0	0	1	0	21
*	5-9	0-0	0-0	0-5-5	3	10	0	1	2	0	23
*	0-4	0-0	0-0	1-6-7	4	0	1	1	1	1	17
*	2-5	0-0	2-2	3-2-5	0	6	0	0	2	0	20
*	1-2	0-0	1-2	1-5-6		3	0	1	2	2	18
*	0-0	0-0	2-2	0-2-2	3	2	0	1	3	2	17
*	2-2	0-0	2-2	2-5-7	3	6	1	0	1	0	26
	4-8	0-0	4-5	7-5-12	2	12	1	1	4	2	26
	3-3	0-0	1-2	1-4-5	0	7	0	2	2	2	18
	6-8	0-0	2-2	3-2-5	3	14	0	2	1	1	24
*	2-2	0-0	0-0	0-4-4	2	4	0	1	2	0	14
NJ											
NJ											
NJ											
NJ											
NJ											
NJ											
NJ											
	* * * * * * * * * * * * * * NJ NJ NJ NJ	* 3.4 * 7.8 * 5.9 * 0.4 * 2.5 * 1.2 * 0.0 * 2.5 * 1.2 * 0.2 * 2.2 * 4.8 * 3.3 * 6.8 * 2.2 NU NU NU NU	* 3.4 0.0 * 7.8 0.0 * 5.9 0.0 * 0.4 0.0 * 2.5 0.0 * 1.2 0.0 * 2.2 0.0 * 2.2 0.0 * 3.3 0.0 * 6.8 0.0 * 2.2 0.0 NJ NJ NJ NJ NJ	* 3.4 0.0 1.4 * 7.8 0.0 0.0 * 5.9 0.0 0.0 * 0.4 0.0 1.2 * 1.2 0.0 1.2 * 0.2 0.0 2.2 * 1.2 0.0 2.2 * 0.0 0.2 * 2.2 0.0 2.2 * 4.8 0.0 4.5 * 3.3 0.0 1.2 * 6.8 0.0 2.2 * 2.2 0.0 0.0 NJ NJ NJ NJ NJ	* 3.4 0.0 1.4 5.6.11 * 7.8 0.0 0.0 1.8.9 * 5.9 0.0 0.0 1.8.9 * 0.4 0.0 0.0 1.6.7 * 2.5 0.0 2.2 3.2.5 * 1.2 0.0 1.2 1.5.6 * 0.0 0.0 2.2 0.2.2 * 2.2 0.0 2.2 2.5.7 * 4.8 0.0 4.5 7.5.12 * 3.3 0.0 1.2 1.4.5 * 6.8 0.0 2.2 3.2.5 * 3.2 0.0 1.2 1.4.5 * 6.8 0.0 2.2 3.2.5 * 3.2 0.0 0.0 0.4.4 NJ NJ NJ NJ NJ	* 3.4 0.0 1.4 5.6-11 1 * 7.8 0.0 0.0 1.8.9 3 * 5.9 0.0 0.0 1.5.7 3 * 0.4 0.0 0.2 3.5.5 3 * 0.4 0.0 0.0 1.6.7 4 * 2.5 0.0 2.2 3.2.5 0 * 1.2 0.0 0.2 2.2.5 0 * 1.2 0.0 0.2 2.5.7 3 * 0.0 0.1 2.2 2.5.7 3 * 4.8 0.0 4.5 7.5.12 2 * 3.3 0.0 1.2 1.4.5 0 * 6.8 0.0 2.2 3.2.5 3 * 2.2 0.0 0.0 0.4.4 2 NJ NI NI NI NI NI	* 3.4 0.0 1.4 5.6-11 1 7 * 7.8 0.0 0.0 1.8.9 3 14 * 5.9 0.0 0.0 0.5.5 3 10 * 0.4 0.0 0.4 1.6.7 4 0 * 0.4 0.0 0.2 3.2.5 0 6 * 1.2 0.0 1.2 1.5.6 3 3 * 0.0 0.0 2.2 2.5.7 3 6 * 4.8 0.0 4.5 7.5.12 2 12 * 3.3 0.0 1.2 1.4.5 0 7 * 6.8 0.0 2.2 3.2.5 3 14 * 2.2 0.0 0.0 0.4.4 2 4 NJ NI NI NI NI NI NI NI	* 3.4 0.0 1.4 5.6.11 1 7 1 * 7.8 0.0 0.0 1.8.9 3 14 0 * 5.9 0.0 0.0 1.8.9 3 14 0 * 5.9 0.0 0.0 1.6.7 4 0 1 * 2.5 0.0 2.2 3.2.5 0 6 0 * 1.2 0.0 1.2 1.5.6 3 3 0 * 0.0 0.0 2.2 0.2.2 3 2 0 * 2.2 0.0 2.2 2.5.7 3 6 1 * 4.8 0.0 4.5 7.5.12 2 12 1 * 4.8 0.0 4.5 7.5.12 2 12 1 * 4.8 0.0 2.2 1.4.5 0 7 0 * 6.8 0.0 2.2 3.2.5 3 14 0 * 2.2 0.0 0.0 0.4.4 2 4 0 NJ NJ NJ NJ	* 3.4 0.0 1.4 5.6-11 1 7 1 1 * 7.8 0.0 1.4 5.6-11 1 7 1 1 * 7.8 0.0 0.0 1.8-9 3 1.4 0 0 1 * 5.9 0.0 0.0 0.5-5 3 10 0 1 * 0.4 0.0 0.0 1.6-7 4 0 1 1 * 0.4 0.0 0.2 3.2-5 0 6 0 0 1 * 1.2 0.0 1.2 1.5-6 3 3 0 1 * 0.0 0.2 2.2-2 3.7 3 6 1 0 * 4.8 0.0 2.2 2.5-7 3 6 1 0 2 * 3.3 0.0 1.2 1.4.5 0 7 0 <td< td=""><td>* 3.4 0.0 1.4 5.6-11 1 7 1 1 0 * 7.8 0.0 0.0 1.8.9 3 14 0 0 1 * 5.9 0.0 0.0 1.8.9 3 14 0 1 2 * 0.4 0.0 0.1.6.7 4 0 1 1 1 * 2.5 0.0 1.2 2.3.25 0 6 0 0 2 * 1.2 0.0 1.2 1.5.6 3 3 0 1 2 * 0.0 0.0 2.2 2.5.7 3 6 1 0 1 * 1.48 0.0 4.5 7.5.12 2 1.2 1 4 * 3.3 0.0 1.2 1.45 0 7 2 2 2 * 6.8 0.0 2.2 3</td><td>* 3.4 0.0 1.4 5.6.11 1 7 1 1 0 0 * 7.8 0.0 0.0 1.8.9 3 1.4 0 0 1 0 0 * 5.9 0.0 0.0 1.8.9 3 1.4 0 0 1 0 1 0 * 0.4 0.0 0.0 0.5.5 3 10 0 1 1 1 * 0.4 0.0 0.0 1.6.7 4 0 1 1 1 * 2.5 0.0 2.2 3.2.5 0 6 0 0 2.0 * 0.0 0.2 2.2.2 2.2.2 3 3 0 1 2 0 * 1.2 0.0 2.2 2.2.5 3 6 1 0 1 0 * 3.3 0.0 1.2 1.4.5</td></td<>	* 3.4 0.0 1.4 5.6-11 1 7 1 1 0 * 7.8 0.0 0.0 1.8.9 3 14 0 0 1 * 5.9 0.0 0.0 1.8.9 3 14 0 1 2 * 0.4 0.0 0.1.6.7 4 0 1 1 1 * 2.5 0.0 1.2 2.3.25 0 6 0 0 2 * 1.2 0.0 1.2 1.5.6 3 3 0 1 2 * 0.0 0.0 2.2 2.5.7 3 6 1 0 1 * 1.48 0.0 4.5 7.5.12 2 1.2 1 4 * 3.3 0.0 1.2 1.45 0 7 2 2 2 * 6.8 0.0 2.2 3	* 3.4 0.0 1.4 5.6.11 1 7 1 1 0 0 * 7.8 0.0 0.0 1.8.9 3 1.4 0 0 1 0 0 * 5.9 0.0 0.0 1.8.9 3 1.4 0 0 1 0 1 0 * 0.4 0.0 0.0 0.5.5 3 10 0 1 1 1 * 0.4 0.0 0.0 1.6.7 4 0 1 1 1 * 2.5 0.0 2.2 3.2.5 0 6 0 0 2.0 * 0.0 0.2 2.2.2 2.2.2 3 3 0 1 2 0 * 1.2 0.0 2.2 2.2.5 3 6 1 0 1 0 * 3.3 0.0 1.2 1.4.5

MISCELLANEOUS STATS/SAN DIEGO STATE RECORD

2019-	20 Season		Career	
Category	Games	SDSU W/L	Games	SDSU W/L
Double-Figure Scoring	4	4-0	10	9-1
15-Point Games	0	0-0	1	1-0
Double-Doubles	1	1-0	3	3-0
10-Rebounding Games	3	3-0	7	7-0
Led SDSU in Scoring	1	1-0	1	1-0
Led SDSU in Rebounding	6	6-0	14	11-3
Led SDSU in Assists	0	0-0	0	0-0
One Turnover or Less	10	10.0	37	29,12

nsecutive Games	Current	Long
uhla Figura Scaring		2

Co

Double-Figure Scoring	-	2
Double-Figure Rebounding	-	2
Consecutive Games Played	-	47
Without Fouling Out	17	17*
Scoring A Point	8	17
One Turnover or Less	1	15

N. MENSAH CAREER STATISTICS

Year	G-GS	MinAvg.	FG-FGA	Pct.	3P-3PA	Pct.	FT-FTA	Pct.	OR	DR	Reb	Avg.	PF-D	AT	TO	BS	ST	Pts	Avg.
18-19	34-20	642-18.9	72-133	.541	0-0	.000	46-65	.708	80	107	187	5.5	94-4	20	22	39	9	190	5.6
<u>19-20</u>	13-13	263-20.2	37-60	.617	0-0	.000	16-25	.640	27	62	89	6.8	30-0	4	14	22	10	90	6.9
TOTAL	47-33	906-19.3	109-193	.565	0-0	.000	62-90	.689	107	169	276	5.9	124-4	24	36	61	19	280	6.0

Season8 vs. Fresno State (1/1/20)Career8 vs. Fresno State (1/1/20)

Rebounds

 Season
 4 vs. Grand Canyon (11/13/19)

 Career
 4 vs. Grand Canyon (11/13/19)

<u>Assists</u> Season Career

Field Goals

Season4 vs. Fresno State (1/1/20)Career4 vs. Fresno State (1/1/20)

Field Goals Attempted

 Season
 6 vs. Cal Poly (12/28/19)

 Career
 6 vs. Cal Poly (12/28/19)

Three-Point Field Goals

Season Career

Three-Point FG Attempted Season

Career

Free Throws

 Season
 1 vs. San Jose State (12/8/19)

 Career
 2 at Boise State (1/5/19)

 2 vs. Arkansas-Pine Bluff (11/6/18)

Free Throws Attempted

Season2 vs. San Jose State (12/8/19)Career3 vs. CS Dominguez Hills (12/12/18)

Steals

Season	2 vs. Fresno State (1/1/20)
Career	2 vs. Fresno State (1/1/20)

Blocked Shots

Season	2 vs. Fresno State (1/1/20)
Career	2 vs. Fresno State (1/1/20)

Minutes Played

Season	17 vs. Texas Southern (11/5/19)
Career	10 vs. San José State (3/2/19)
	10 vs. CS Dominguez Hills (12/12/18)



35 • JOEL MENSAH

FORWARD • 6-10 • 215 • SOPHOMORE - 1L Korle Gonno, Accra, Ghana (Jsierra Catholic High (Calif.))

Rankings

MW - No. 15 - Blocked Shots (0.56/g)

Quick Hits

- Pronounced MEN-sa.
- Not related to teammate Nathan Mensah.
- Appeared in 15 games, all off the bench, in 2018-19.
 Rated a four-star player and No. 29 among all centers by F
- Rated a four-star player and No. 29 among all centers by ESPN at the time of his signing.

Season Highlights

- Scored 11 points (5-of-6 FG) and grabbed five rebounds against UC San Diego in the team's exhibition game.
- Scored 4 pts, had 3 rebs, both equaling a career-high against Texas Southern (11/5).
- Equaled a season & career-high w/ 4 pts & 4 rebounds in seven mins. vs. Grand Canyon (11/13).
- Recorded a career-high 6 pts on 3-of-5 shooting, also then career-bests vs. LIU (11/22).
- Matched career-best w./ 6 pts on 3-of-6 shooting, also career-bests vs. Cal Poly (12/28)
- Set career-highs in points (8), field goals (4), steals (2) & blocks (2) vs. Fresno State (1/1).

Trending

 Averaging 3.0 pts (9-of-15 - 64.3 FG%), with four blocks and 4 steals in 6.4 mins of floor action in his last 7 appearances.

2019-20 GAME-BY-GAME STATISTICS

Opponent	GS	FG	3FG	FT	O-D-R	PF	TP	Α	TO	B	S	MP
Texas Southern		2-3	0-0	0-0	1-2-3	2	4	0	2	0	1	17
at Brigham Young	DNP											
Grand Canyon		2-3	0-0	0-0	1-3-4	0	4	0	1	0	0	7
<u>at San Diego</u>		1-2	0-0	0-1	0-1-1	0	2	0	0	0	0	3
LIU		3-5	0-0	0-0	0-2-0	0	6	0	0	0	0	5
Tennessee State		1-1	0-0	0-0	0-0-0	1	2	0	0	1	1	6
vs. Creighton		1-1	0-0	0-0	0-0-0	0	2	0	0	1	0	7
<u>vs. lowa</u>		0-0	0-0	0-0	0-0-0	0	0	0	0	0	0	5
at Colorado State		0-1	0-0	0-0	0-0-0	1	0	0	0	0	0	5
San José State		0-1	0-0	1-2	0-1-1	2	1	0	0	0	0	5
San Diego Christian	INJ											
vs. Utah		2-4	0-0	0-0	0-0-0	1	4	0	0	1	0	7
Cal Poly		3-6	0-0	0-0	0-3-3	4	6	0	0	0	1	13
Fresno State		4-4	0-0	0-0	0-2-2	0	8	0	1	2	2	16
<u>at Utah State</u>		0-0	0-0	0-0	0-0-0	0	0	0	0	0	0	2
at Wyoming	INJ											
Boise State		0-0	0-0	0-0	0-0-0	0	0	0	0	0	0	2
at Fresno State	DNP											
Nevada		0-0	0-0	0-0	0-0-0	2	0	0	0	1	0	3
Wyoming		0-0	0-0	0-0	0-1-1	0	0	0	0	0	1	2
at UNLV												
at New Mexico												
Utah State												
at Air Force												
New Mexico												
at Boise State												
UNLV												
Colorado State												
at Nevada												

MISCELLANEOUS STATS/SAN DIEGO STATE RECORD

2019-	-20 Season		Career	
Category	Games	SDSU W/L	Games	SDSU W/L
Double-Figure Scoring	0	0-0	0	0-0
Led SDSU in Scoring	0	0-0	0	0-0
Led SDSU in Rebounding	0	0-0	0	0-0
Led SDSU in Assists	0	0-0	0	0-0
Multiple Three-Pointers	0	0-0	0	0-0
One Turnover or Less	15	15-0	30	24-6
Consecutive Games	Current	long		

Consecutive Games	Current	Long
Consecutive Games Played	2	8
Scoring A Point	-	5
One Turnover or Less	15	15*

J. MENSAH CAREER STATISTICS

<u>J. IVI</u>	.IIJAII	CANLLN .	IAIIJIN																
Year	G-GS	MinAvg.	FG-FGA	Pct.	3P-3PA	Pct.	FT-FTA	Pct.	OR	DR	Reb	Avg.	PF-D	AT	TO	BS	ST	Pts	Avg.
18-19	15-0	81-5.4	5-28	.179	0-0	.000	7-11	.636	4	11	15	1.0	12-0	0	0	2	1	17	1.1
19-20	16-0	105-6.6	19-31	.613	0-0	.000	1-3	.333	2	15	17	1.1	16-0	0	4	9	4	39	2.4
TOTAL	31-0	186-6.0	24-59	.407	0-0	.000	8-14	.571	6	26	32	1.0	28-0	0	4	11	5	56	1.8





GAME 1 San Diego State 77 **Texas Southern 42**

Nov. 5, 2019 | San Diego, Calif. Viejas Arena | Att.: 10,093

SAN DIEGO -- The first 20 minutes of San Diego State's season was a thing of beauty. Jordan Schakel and newcomer Malachi Flynn scored 15 points apiece and Nathan Mensah had 11 rebounds for San Diego State, which ran past Texas Southern 77-42 Tuesday night.

San Diego State led the entire game and was up 40-10 with just less than four minutes to play in the first half. It was 48-13 at halftime, after SDSU made nine 3-pointers and outrebounded Texas Southern 30-16.

SDSU didn't keep up the intensity in the second half.

"Then the second half was just tough to get through," Dutcher said. "We had 10 assists at half then we only had two assists in the second half. I think the thing that would have made it easier is if we'd made some free throws. Games like this, you make your free throws the lead stays what it is, but we missed so many free throws."

Overall, though, Dutcher was pleased.

This is a good team, a good group of guys that appears to be able to defend at a pretty high level. Our defense has been pretty solid and at the end of the day that's how we're going to win, with our defense and our rebounding."

The Tigers of the SWAC didn't crack 20 points until Yahuza Rasas made a layup with 11 minutes to go to make it 57-21.

Texas Southern coach Johnny Jones was ejected after being called for his second

technical of the game, with 7:14 to go. The Aztecs won the opening tipoff and Schakel drained the first of his four 3-pointers in the first half to get the rout started. The junior guard made another shot from behind the arc two minutes later. Flynn's first points with the Aztecs came on a corner 3 for a 15-6 lead. Freshman Keshad Johnson's first points also came on a 3 to give the Aztecs their 40-10 lead. "It felt pretty good," Schakel said of the hot start. "I was glad that it happened in the

first couple minutes to get us off to a good start. I think we played well in the first half. It's always devastating when you're able to make 3s at a high clip like that. We have a lot of good shooters on this team and when we move the ball like that it's bound to happen."

Johnson added 10 rebounds for SDSU, which outrebounded the Tigers 62-41. Tyrik Armstrong led the Tigers with 10 points.



GAME 2 San Diego State 76 **Brigham Young 71**

Nov. 9, 2019 | Provo, Utah Marriott Center | Att.: 12,567

PROVO, Utah -- Jordan Schakel and KJ Feagin each drained a 3-pointer late to help San Diego State get past BYU 76-71 on Saturday.

Schakel hit 5-of-7 from deep and finished with 19 points and Malachi Flynn added 17 points while dishing out five assists for SDSU (2-0) which halted a six-game losing streak in Provo. Feagin finished with 12 points. Nathan Mensah had seven points to go with 11 rebounds

SDSU was up 36-29 at the break.

The Cougars started fast in the second half to go ahead 42-40 after Jake Toolson nailed a 3-pointer with 16:00 remaining. BYU pushed its advantage to 54-46 after a Toolson jumper with 12:48 remaining. The Cougars were still out front 65-60 with 4:18 left before the Aztecs rallied

Schakel and Aguek Arop hit back-to-back treys to tie it at 65-65 before Matt Mitchell made two free throws and Feagin drained his second 3-pointer to take the lead for good. Toolson had 18 points to lead BYU (1-1) with TJ Haws adding 13 and Alex Barcello chipping in 11.



Grand Canyon FG 3FG

Grand Canvon 61 Nov. 13, 2019 | San Diego, Calif. Viejas Arena | Att.: 10,440

GAME 3

San Diego State 86

SAN DIEGO -- First a win at BYU and then finally, a win against pesky Grand Canyon.

It's been a big five-day stretch for San Diego State, which dominated inside and outside against Grand Canyon to win 86-61 Tuesday night. Malachi Flynn and Nathan Mensah each scored 14 points.

KJ Feagin added 13 points for SDSU (3-0), which was coming off a big 76-71 win at former conference rival BYU on Saturday.

Grand Canyon (0-3) had won its previous two games against the Aztecs in San Diego, plus the most recent game in the series, a 76-72 victory in Phoenix on Dec. 7, 2016.

"Coach Dutch (Brian Dutcher) was really on edge coming into this game," Feagin said. "I knew he wanted this win. Coach Dave (Velasquez) talked about how we'd never beat them before and being a part of the team that got the win at BYU, now let's turn around and get Grand Canyon, so I'm happy that we accomplished both missions.

Dutcher said the win was "very satisfying. We knew that we'd lost, since we've been here, Coach (Steve) Fisher and I, twice to Grand Canyon, both important, critical games. At the time it doesn't seem that way but when the season finishes up you have that loss on your record and we knew it hurt us. We wanted to come out and play at a high level because we knew they were a very good opponent."

Dutcher succeeded Fisher as head coach after the 2016-17 season. Leading 15-14, SDSU got hot from inside and outside and raced to a 30-18 lead. Matt

Mitchell hit a 3-pointer and a fall-away jumper during the big run. The Aztecs twice hit consecutive 3-pointers in the first half. Feagin and Mitchell did it early on and then Adam Seiko and Keshad Johnson did it to give SDSU a 36-22 lead with six minutes before halftime

GCU went scoreless for the final five minutes of the first half as SDSU jumped to a 40-24 lead

"Offensively when you have 35 baskets and 25 assists, you're playing the game the right way," Dutcher said. "Overall, offensively we shared the ball as well as we have all year. We ended up outrebounding them for the game, which pleased me." Flynn had nine assists and Feagin had seven.

Texas Souther	n FG	3FG	FT	R	F	TP	A	TO	S	B	MP
Ewing *	2-10	0-0	2-2	8	1	5	0	2	0	0	33
Walker II *	0-6	0-1	0-0	6	2	0	1	3	0	1	22
Armstrong *	5-11	0-2	0-0	2	3	10	2	3	1	0	26
Andrews *	0-1	0-1	0-0	0	1	0	0	0	0	1	16
Brigham *	1-8	0-1	2-2	8	1	4	1	5	1	1	27
Rasas	2-6	0-0	0-0	5	3	4	0	0	0	0	20
Jones	1-8	1-6	0-0	0	0	3	0	0	1	0	19
Hopkins	1-3	1-1	2-4	4	5	5	0	0	0	0	8
Etienne	1-6	1-4	2-2	2	2	5	2	2	0	0	17
Redus	0-0	0-0	2-4	1	1	2	0	2	0	0	7
McClelland	1-3	1-3	0-0	0	1	3	0	0	0	0	2
Lumpkin	0-0	0-0	0-0	0	0	0	0	0	0	0	2
Team				5				3			
Totals	14-62	4-19	10-14	41	22	42	6	20	3	3	200
<u>San Diego Sta</u>		3FG	FT	R	F	TP	A	TO	s	B	MP
Wetzell *	3-7	0-1	2-2	9	3	8	2	1	2	1	22
Wetzell * Mensah, N. *	3-7 2-5	0-1 0-0	2-2 1-4	9 11	3	8 5	2 0	1 3	2 0	1	22 17
Wetzell * Mensah, N. * Feagin *	3-7 2-5 2-7	0-1 0-0 1-3	2-2 1-4 0-2	9 11 0	3 3 1	8 5 5	2 0 0	1 3 2	2 0 0	1 1 0	22 17 24
Wetzell * Mensah, N. * Feagin * Schakel *	3-7 2-5 2-7 5-7	0-1 0-0 1-3 4-5	2-2 1-4 0-2 1-2	9 11 0 4	3 3 1 0	8 5 5 15	2 0 0 2	1 3 2 0	2 0 0 1	1	22 17 24 23
Wetzell * Mensah, N. * Feagin * Schakel * Flynn *	3-7 2-5 2-7 5-7 6-11	0-1 0-0 1-3 4-5 2-4	2-2 1-4 0-2 1-2 1-3	9 11 0 4 5	3 3 1 0 0	8 5 15 15	2 0 0 2 5	1 3 2 0 0	2 0 0 1 1	1 1 0 0 1	22 17 24 23 25
Wetzell * Mensah, N. * Feagin * Schakel * Flynn * Pulliam	3-7 2-5 2-7 5-7 6-11 0-4	0-1 0-0 1-3 4-5 2-4 0-0	2-2 1-4 0-2 1-2 1-3 0-0	9 11 0 4 5 3	3 3 1 0 0 2	8 5 15 15 0	2 0 0 2 5 0	1 3 2 0 0 1	2 0 1 1 0	1 1 0 0 1 0	22 17 24 23 25 17
Wetzell * Mensah, N. * Feagin * Schakel * Flynn * Pulliam Mitchell	3-7 2-5 2-7 5-7 6-11 0-4 1-7	0-1 0-0 1-3 4-5 2-4 0-0 1-2	2-2 1-4 0-2 1-2 1-3 0-0 6-7	9 11 0 4 5 3 6	3 3 1 0 0 2 3	8 5 15 15 0 9	2 0 2 5 0 1	1 3 2 0 0 1 1	2 0 1 1 0 0	1 1 0 0 1 0 0	22 17 24 23 25 17 17
Wetzell * Mensah, N. * Feagin * Schakel * Flynn * Pulliam Mitchell Johnson	3-7 2-5 2-7 5-7 6-11 0-4 1-7 3-12	0-1 0-0 1-3 4-5 2-4 0-0 1-2 1-7	2-2 1-4 0-2 1-2 1-3 0-0 6-7 0-2	9 11 0 4 5 3 6 10	3 3 1 0 0 2 3 2	8 5 15 15 0 9 7	2 0 2 5 0 1 0	1 3 2 0 0 1 1 3	2 0 1 1 0 0 3	1 1 0 0 1 0 0 1	22 17 24 23 25 17 17 15
Wetzell * Mensah, N. * Feagin * Schakel * Flynn * Pulliam Mitchell	3-7 2-5 2-7 5-7 6-11 0-4 1-7 3-12 2-3	0-1 0-0 1-3 4-5 2-4 0-0 1-2 1-7 0-0	2-2 1-4 0-2 1-2 1-3 0-0 6-7 0-2 0-0	9 11 0 4 5 3 6 10 3	3 3 1 0 2 3 2 2	8 5 15 15 0 9 7 4	2 0 2 5 0 1 0	1 3 2 0 1 1 3 2	2 0 1 1 0 3 0	1 1 0 1 0 1 0 1 1	22 17 24 23 25 17 17 15 17
Wetzell * Mensah, N. * Feagin * Schakel * Flynn * Pulliam Mitchell Johnson Mensah, J. Arop	3-7 2-5 2-7 5-7 6-11 0-4 1-7 3-12 2-3 2-5	0-1 0-0 1-3 4-5 2-4 0-0 1-2 1-7 0-0 0-1	2-2 1-4 0-2 1-2 1-3 0-0 6-7 0-2 0-0 1-2	9 11 0 4 5 3 6 10 3 3	3 3 1 0 2 3 2 2 0	8 5 15 15 0 9 7 4 5	2 0 2 5 0 1 0 0 0	1 3 2 0 1 1 3 2 0	2 0 1 1 0 3 0 0	1 1 0 1 0 1 0 1 1 0	22 17 24 23 25 17 17 15 17 7
Wetzell * Mensah, N. * Feagin * Schakel * Flynn * Pulliam Mitchell Johnson Mensah, J. Arop Seiko	3-7 2-5 2-7 5-7 6-11 0-4 1-7 3-12 2-3 2-5 1-2	0-1 0-0 1-3 4-5 2-4 0-0 1-2 1-7 0-0 0-1 0-1	2-2 1-4 0-2 1-2 1-3 0-0 6-7 0-2 0-0 1-2 0-0	9 11 0 4 5 3 6 10 3 3 0	3 3 1 0 2 3 2 2 0 1	8 5 15 15 0 9 7 4 5 2	2 0 2 5 0 1 0 0 0 1	1 3 2 0 1 1 3 2 0 0	2 0 1 1 0 0 3 0 0 2	1 0 0 1 0 1 1 0 0 0	22 17 24 23 25 17 17 15 17 7 10
Wetzell * Mensah, N. * Feagin * Schakel * Flynn * Pulliam Mitchell Johnson Mensah, J. Arop	3-7 2-5 2-7 5-7 6-11 0-4 1-7 3-12 2-3 2-5 1-2 0-0	0-1 0-0 1-3 4-5 2-4 0-0 1-2 1-7 0-0 0-1 0-1 0-1 0-0	2-2 1-4 0-2 1-2 1-3 0-0 6-7 0-2 0-0 1-2 0-0 0-2	9 11 0 4 5 3 6 10 3 3 0 0	3 3 1 0 2 3 2 2 0 1 0	8 5 15 15 9 7 4 5 2 0	2 0 2 5 0 1 0 0 0 1 1	1 3 2 0 1 1 3 2 0 0 0	2 0 1 1 0 3 0 0 2 0	1 0 0 1 0 1 1 0 0 0 0	22 17 24 23 25 17 17 15 17 7 10 3
Wetzell * Mensah, N. * Feagin * Schakel * Flynn * Pulliam Mitchell Johnson Mensah, J. Arop Seiko	3-7 2-5 2-7 5-7 6-11 0-4 1-7 3-12 2-3 2-5 1-2	0-1 0-0 1-3 4-5 2-4 0-0 1-2 1-7 0-0 0-1 0-1	2-2 1-4 0-2 1-2 1-3 0-0 6-7 0-2 0-0 1-2 0-0	9 11 0 4 5 3 6 10 3 3 0	3 3 1 0 2 3 2 2 0 1	8 5 15 15 0 9 7 4 5 2	2 0 2 5 0 1 0 0 0 1	1 3 2 0 1 1 3 2 0 0	2 0 1 1 0 0 3 0 0 2	1 0 0 1 0 1 1 0 0 0	22 17 24 23 25 17 17 15 17 7 10

Halftime: San Diego State 48 Texas Southern 13 FG%: San Diego State 38 9 Texas Southern 22.6. 3FG%: San Diego State 37.5, Texas Southern 21.1. FT%: San Diego State 46.2, Texas Southern 71.4. Officials: Mike Scyphers, James Ford, Crystal Hogan. Technicals: Tyrik Armstrong (2), Head Coach (2), Bench (Texas Southern); Trey Pulliam (SDSU).

28-27 9-24 12-26 62 19 77 12 14 10 5 200

Totals

San Diego Sta	te FG	3FG	FT	R	F	TP	Α	TO	S	B	MP
Wetzell *	1-5	0-1	0-0	6	2	2	2	2	0	1	23
Mensah, N. *	3-4	0-0	1-4	11	1	7	1	1	0	0	23
Feagin *	3-8	2-4	4-4	5	1	12	1	0	0	0	33
Schakel *	7-9	5-7	0-0	5	2	19	0	3	0	0	26
Flynn *	6-17	2-5	3-4	1	4	17	5	3	3	0	38
Arop	4-9	0-1	0-0	2	1	8	0	0	1	0	16
Mitchell	2-6	0-2	5-6	6	2	9	2	4	0	0	23
Pulliam	1-3	0-0	0-0	2	1	2	1	1	1	0	14
Johnson	0-0	0-0	0-0	0	1	0	0	0	0	0	5
Team				5							
Table .	27-61	9-20	13-18	43	15	76	12	14	5	1	200
Totals	27-01	/ 20									
iorais <u>Brigham Youn</u>		3FG	FT	R	F	ТР	A	TO	s	B	MP
					F				S	B 0	<u>MP</u> 27
<u>Brigham Youn</u>	j FG	3FG	FT	R		TP	A	то			
Brigham Youn Nixon *	g FG 3-6	3FG 1-2	FT 0-0	R	5	TP 7	A 2	TO 1	0	0	27
Brigham Youn Nixon * Lee *	g FG 3-6 1-5	3FG 1-2 0-1	FT 0-0 3-3	R 5	5	TP 7 5	A 2 0	TO 1 0	0 0	0 0	27 18
Brigham Youn Nixon * Lee * Barcello *	g FG 3-6 1-5 4-7	3FG 1-2 0-1 1-2	FT 0-0 3-3 2-4	R 5 1 2	5 1 0	TP 7 5 11	A 2 0 0	TO 1 0 2	0 0 3	0 0 0	27 18 28
<mark>Brigham Youn</mark> Nixon * Lee * Barcello * Toolson *	g FG 3-6 1-5 4-7 7-13	3FG 1-2 0-1 1-2 2-5	FT 0-0 3-3 2-4 2-2	R 5 1 2 4	5 1 0 2	TP 7 5 11 18	A 2 0 0 4	TO 1 0 2 1	0 0 3 2	0 0 0 0	27 18 28 32
Brigham Youn Nixon * Lee * Barcello * Toolson * Haws *	g FG 3-6 1-5 4-7 7-13 5-14	3FG 1-2 0-1 1-2 2-5 1-5	FT 0-0 3-3 2-4 2-2 2-3	R 5 1 2 4 4	5 1 0 2 3	TP 7 5 11 18 13	A 2 0 0 4 6	TO 1 0 2 1 2	0 0 3 2 2	0 0 0 0 1	27 18 28 32 32
Brigham Youn Nixon * Lee * Barcello * Toolson * Haws * Seljaas	g FG 3-6 1-5 4-7 7-13 5-14 3-4	3FG 1-2 0-1 1-2 2-5 1-5 2-3	FT 0-0 3-3 2-4 2-2 2-3 0-0	R 5 1 2 4 4 3	5 1 0 2 3 5	TP 7 5 11 18 13 8	A 0 0 4 6 0	TO 1 2 1 2 0	0 0 3 2 2 2 2	0 0 0 1 0	27 18 28 32 32 19
Brigham Youn Nixon * Lee * Barcello * Toolson * Haws * Seljaas Harding	FG 3-6 1-5 4-7 7-13 5-14 3-4 2-3	3FG 1-2 0-1 1-2 2-5 1-5 2-3 1-2	FT 0-0 3-3 2-4 2-2 2-3 0-0 4-4	R 5 1 2 4 4 3 3	5 1 0 2 3 5 1	TP 7 5 11 18 13 8 9	A 0 0 4 6 0 2	TO 1 2 1 2 0 1	0 0 3 2 2 2 2 1	0 0 0 1 0 0	27 18 28 32 32 19 23
Brigham Youn Nixon * Lee * Barcello * Toolson * Haws * Seljaas Harding Troy	FG 3-6 1-5 4-7 7-13 5-14 3-4 2-3 0-0	3FG 1-2 0-1 1-2 2-5 1-5 2-3 1-2 0-0	FT 0-0 3-3 2-4 2-2 2-3 0-0 4-4 0-0	R 5 1 2 4 4 3 3 0	5 1 0 2 3 5 1 0	TP 7 5 11 18 13 8 9 0	A 0 0 4 6 0 2 0	TO 1 2 1 2 0 1 1	0 0 3 2 2 2 1 0	0 0 0 1 0 0 0	27 18 28 32 32 19 23 8

Halftime: San Diego State 36, Brigham Young 29. FG%: Brigham Young 44.6, San Diego State 44.3. 3FG%: San Diego State 45.0, Brigham Young 33.3. FT%: Brigham Young 81.3, San Diego State 72.2. Officials: Randy McCall, John Higgins, Nate Harris. Technicals: none.

Lever *	1-4	0-0	2-2	2	5	4	2	2	0	0	20
Brown *	4-9	0-1	2-2	1	1	10	1	2	2	0	36
Blacksher, Jr. *	3-9	1-3	7-9	10	0	14	2	0	1	0	39
Jenkins *	5-11	2-7	3-4	4	1	15	0	2	0	0	36
Johnson *	3-11	1-6	3-6	6	4	10	3	4	1	0	35
Rhymes	3-8	0-1	2-2	5	1	8	0	2	0	0	23
Okpoh	0-0	0-0	0-0	1	1	0	0	0	0	0	4
Bangai	0-0	0-0	0-0	1	1	0	0	0	0	0	6
Team				2							
Totals	19-52	4-18 1	9-25	32	14	61	8	12	4	0	200
San Diego St	ate FG	3FG	FT	R	F	TP	A	TO	s	B	MP
Wetzell *	4-8	0-1	0-0	6	1	8	2	1	0	3	22
Mensah, N. *	7-8	0-0	0-0	9	3	14	0	0	0	1	21
Feagin *	5-7	3-5	0-0	2	2	13	7	4	0	1	32
Schakel *	2-3	1-2	0-0	1	3	5	0	0	1	0	20
Flynn *	5-9	3-5	1-3	0	3	14	9	0	1	0	23
Mitchell	3-8	2-4	1-2	4	3	9	3	0	1	0	20
Pulliam	1-3	0-1	0-0	2	1	2	4	0	0	0	21
Arop	2-6	0-0	1-2	6	1	5	0	1	0	0	11
Johnson	2-4	2-4	0-0	2	1	6	0	0	0	0	8
Seiko	2-3	2-3	0-0	0	1	6	0	0	0	0	13
Mensah, J.	2-3	0-0	0-0	4	0	4	0	1	0	0	7
Giordano	0-2	0-2	0-0	0	0	0	0	0	0	0	2
Barnett	0-0	0-0	0-0	0	0	0	0	0	0	0	1
Team				1							
Totals	35-64	13-27	3-7	37	19	86	25	7	3	5	200

FT R F TP A TO S

B MP

Halftime: San Diego State 40. Grand Canvon 24. FG%: San Diego State 54.7. Grand Canyon 35.5. 3FG%: San Diego State 48.1, Grand Canyon 22.2. FT%: Grand Canyon 76.0, San Diego State 42.9. Officials: Bob Staffen, Larry Spaulding, Deldre Carr. Technicals: Matt Mitchell (SDSU),





GAME 4 San Diego State 66 San Diego 49

Nov. 20, 2019 | San Diego, Calif. Jenny Craig Pavilion | Att.: 4,524

SAN DIEGO -- San Diego State unleashed senior transfer Yanni Wetzell against the University of San Diego and the results were impressive.

The senior transfer set career-highs with 20 points and 12 rebounds for San Diego State, which beat the Toreros 66-49 Wednesday night to remain undefeated.

It was Wetzell's first double-double at SDSU and his third in Division I. He had two double-doubles last year at Vanderbilt.

"It was fun," Wetzell said. "My first few games I was just finding my rhythm and it was nice to get out there and finally put those bunnies (close-in shots) on the rim and stretch the floor a little and find my rhythm overall."

San Diego State, which improved to 4-0 for the first time since the 2014-15 season, avenged last year's 12-point home loss to the Toreros (2-4). Wetzell's previous career-highs were 16 points against UNC Asheville on

Dec. 31 and 11 rebounds against Arkansas on March 6.

The 6-foot-10 New Zealander made 9 of 11 shots as he scored from inside and outside. He showed a nice touch with everything from a hook shot, a jump hook and a 3-pointer. He made two of the Aztecs' final three shots of the first half and had 13 points in the first 20 minutes to help the Aztecs to a 34-26 lead. He then opened the second half with a hook shot and a 3-pointer to extend the lead to 13 points.

"I thought Yanni would have an advantage in this game. That's the beauty of having a week off," coach Brian Dutcher said. "I thought we had an advantage inside against their power forward and Yanni proved that to be true. He played with great poise and patience and strength and had a really nice game for us, both scoring and rebounding."

He had a rough game at BYU on Nov. 9, missing several inside shots.

"It was just a matter of finding my rhythm. I know that I make those shots in practice every day and I'm just happy it came today. It was just a matter of keeping my confidence high."

Malachi Flynn and Nathan Mensah had 10 apiece for SDSU. Noel Coleman scored 10 for USD.

FT R

F TP

TO

San Diego State FG 3FG



Nov. 22, 2019 | San Diego, Calif. Viejas Arena | Att.: 10,243

GAME 5

San Diego State 81

LIU 64

SAN DIEGO -- San Diego State let the LIU Sharks hang around into the second half before putting them away with an impressive closing burst that kept the Aztecs undefeated

Matt Mitchell scored 12 of his 18 points in the second half and had a hand in two sweet plays as San Diego State won 81-64 Friday night.

Jordan Schakel scored 15 and had three big 3-pointers in the second half for SDSU (5-0), while Yanni Wetzell and Malachi Flynn scored 13 apiece. Flynn had 10 assists

The Aztecs outscored LIU 18-10 in the final six minutes, with Mitchell, Flynn and Schakel leading the way.

SDSU's closing run started when Mitchell stole the ball and passed to Flynn, who found Wetzell for a reverse layup for a 65-54 lead.

Mitchell hit three shots down the stretch, Flynn had consecutive 3-pointers and Schakel hit the last of his three 3-pointers in the half and fourth overall.

Earlier in the second half, Flynn flashed through the key, took a pass from Mitchell on the baseline and dished to Wetzell for a slam dunk and a 54-44 lead

It was the second game in double digits for Wetzell, a senior transfer from Vanderbilt. The big New Zealander was coming off career-highs of 20 points and 12 rebounds in a 66-49 win against San Diego on Wednesday night.

Dutcher said it "was a challenge today obviously" facing LIU's zone. "This is the first zone that we've seen all year and we saw 40 minutes of it. We did some good things against it."

The Aztecs got three straight 3-point shots during an 11-0 run in the first half that gave them control. KJ Feagin, Schakel and Mitchell each connected from behind the arc and Aguek Arop then hit a long jumper for a 17-7 lead. SDSU's biggest lead was 28-15 after Joel Mensah hit a jumper with 8:53 before halftime

SDSU led 38-32 at halftime

FG 3FG

5-13 3-8

> 1-3 1-2 0-0 4 6

4-7 0-0 2-4 2 3 10 2 2 0 0 35

3-7 0-0 4-5 10 1 10 0 8 1

3-5

0-0

2-7 1-6 4-5

0-4 0-0 0-0 7 4 0

4-9 1-6 0-0

4-11

4-12

8-12

2-3 0-1 0-0 0 1 4 7 2 0 0

3-5 0-0 0-0 2

0-0 0-0 1.2 0 0

0-1 0-1 0-0 0 0 0 0 0

0-0 0-0 0-0 0

1-3 2-4

> 1-2 2-2

0-0 0-4

20-46 7-21 17-26 35

3EG

0-0 6-7

> 4-10 3-4

3-9 2-4

0-0 2-3 1-3

1-2

0-0 2 2

0-0

32-67 10-30 7-12 31 21 81 26

LIU

Flowers

Cotton

Batts

Aaosto

Clark

Ndim

Bradley

Team

Totals

Wetzell

Feagin

Schakel

Flynn

Arop

. Mitchell

Pulliam

Johnson

Seiko

Rarnett

Team

Totals

Mensah, J

Mensah, N.

San Diego State FG

Jackson Jr

Jashaun Agosto and Raiquan Clark each scored 10 points for LIU of the Northeast Conference.

> 2-2 3 3 2 15

3-4 5

> 1 0 9 3 2 0

> > 16 64 11

4

3

4

0

1

8

0 0

9

9 2

15 0

13

2 2 ۵

18

0 0

10

3

0

0

0 0



GAME 6 San Diego State 62 **Tennessee State 49**

Nov. 25, 2019 | San Diego, Calif. Viejas Arena | Att.: 10,430

SAN DIEGO -- San Diego State rallied just in time to improve to 6-0 for the first time since Kawhi Leonard led the Aztecs to the best season in school history eight years ago.

Malachi Flynn scored 11 points and Yanni Wetzell added 10 for the streaky Aztecs, who beat Tennessee State 62-49 Monday night.

SDSU shot poorly all night, finishing at 35.7%, but righted itself midway through the second half

SDSU is 6-0 for the first time since 2010-11, when Leonard lead them to a 20-0 start and the school's first Sweet 16 berth. The Aztecs finished 34-3 after a loss to eventual national champion UConn.

Flynn hit a big 3-pointer in the closing minute to reach double digits. Wetzell scored in double digits in three straight games for the first time in his career. He hit two more of his sweet post-up hook shots, the first one to open scoring and the second one early in the second half.

Matt Mitchell and Trey Pulliam keyed a 9-0 run midway through the second half to give the Aztecs the lead for good.

With the score tied at 31, Mitchell made a three throw and a three-point play, and Pulliam hit a runner in the key and converted a three-point play as the Aztecs surged to a 40-31 lead.

The Tigers rattled off consecutive baskets by Michael Littlejohn, Shakem Johnson and Mark Freeman to pull within four.

San Diego State then got hot again, with Flynn and Adam Seiko hitting 3-point shots and Wetzell making a fast-break layup to push the lead to 48-37. Mitchell and Adam Seiko had nine points apiece. Seiko hit three 3-pointers

and Littlejohn scored 21 for Tennessee State (3-3).

The Tigers outscored SDSU 13-4 in the final nine minutes of the first half. SDSU led 21-10 after Nathan Mensah's layup and then went the rest of the half without making a field goal.

The Tigers pulled back into it and took a 22-21 lead on Mark Freeman's 3-pointer with 3:45 left. Ben Kone hit the first of two free throws before the Aztecs closed the half with two free throws by Wetzell and KJ Feagin to take a 25-23 lead

This was an unbracketed game in the Las Vegas Invitational

35 25

21

37 15

12

20

31

17

24

30 31

10

20

5

3

3 Λ

0+

0

0 0

0

0

٥

2 2 200

0

0

2

0

0

4 Λ 25

0

0 0

0 0

6 8 2 200

۵

0

0

21

Tennessee Sta	ite FG	3FG	FT	R	F	TP	A	TO	s	В	MP
Johnson *	4.4	0-0	0-0	2	<u> </u>	8	0	2	1	1	20
Washington *	2-5	1-4	2-2	6	2	7	ĩ	í	i	i	28
Littlejohn *	8-16	5-10	0-0	ĩ	ĩ	21	i	3	2	Ö	34
Marshall Jr. *	0-5	0-2	1-2	4	i	1	i	4	õ	Õ	32
Harris *	0-7	0-3	2-2	6	4	2	2	2	Ő	ĩ	29
Kone	1-3	0-1	3-4	5	i	5	ĩ	2	Õ	0 0	16
Egbuta	0-0	0-0	0-0	1	2	0	Ó	0	0	Ō	7
Brown	0-0	0-0	0-0	0	ī	Ō	Ō	2	Ō	Ō	4
Moody	0-1	0-1	0-0	2	1	0	1	0	0	0	6
Freeman	2-7	1-4	0-0	2	4	5	4	1	1	0	25
Team				5				1			-
Totals	17-48	7-25	8-10	34	22	49	11	18	5	3	200
<u>San Diego Sta</u>	te FG	3FG	FT	R	F	TP	A	TO	s	B	MP
San Diego Sta Wetzell *	te FG 3-5	3FG 0-1	FT 4-4	R 5	F 2	TP 10	A 0	TO 2	S 0	B 0	<u>MP</u> 29
			4-4 2-2	5			0				
Wetzell *	3-5	0-1	4-4	5	2	10	0	2	0	0	29
Wetzell * Mensah, N. *	3-5 2-5	0-1 0-0	4-4 2-2	5	2 0 1 2	10 6	0 0 3 0	2 0 0 2	0 0 0 0	0	29 20
Wetzell * Mensah, N. * Feagin *	3-5 2-5 2-9	0-1 0-0 0-3	4-4 2-2 4-4	5 5 2	2 0 1	10 6 8	0 0 3	2 0 0	0 0 0	0 2 0	29 20 30
Wetzell * Mensah, N. * Feagin * Schakel *	3-5 2-5 2-9 0-4	0-1 0-0 0-3 0-4	4-4 2-2 4-4 0-0	5 5 2 6	2 0 1 2	10 6 8 0	0 0 3 0	2 0 0 2	0 0 0 0	0 2 0 0	29 20 30 22
Wetzell * Mensah, N. * Feagin * Schakel * Flynn *	3-5 2-5 2-9 0-4 4-13	0-1 0-0 0-3 0-4 3-6	4-4 2-2 4-4 0-0 0-0	5 5 2 6 1	2 0 1 2 2	10 6 8 0 11	0 0 3 0 3	2 0 0 2 4	0 0 0 0 2	0 2 0 0 0	29 20 30 22 32
Wetzell * Mensah, N. * Feagin * Schakel * Flynn * Mitchell	3-5 2-5 2-9 0-4 4-13 2-8	0-1 0-0 0-3 0-4 3-6 0-2	4-4 2-2 4-4 0-0 0-0 5-6	5 5 2 6 1 3	2 0 1 2 2 4 0 1	10 6 8 0 11 9 5 2	0 0 3 0 3 1	2 0 0 2 4 2	0 0 0 0 2 1	0 2 0 0 0 0 0	29 20 30 22 32 20
Wetzell * Mensah, N. * Feagin * Schakel * Flynn * Mitchell Pulliam	3-5 2-5 2-9 0-4 4-13 2-8 2-5	0-1 0-0 0-3 0-4 3-6 0-2 0-1	4-4 2-2 4-4 0-0 0-0 5-6 1-1	5 5 2 6 1 3 2	2 0 1 2 2 4 0	10 6 8 0 11 9 5 2 2	0 0 3 0 3 1 2	2 0 0 2 4 2 1	0 0 0 2 1 1	0 2 0 0 0 0 0 0	29 20 30 22 32 20 15
Wetzell * Mensah, N. * Feagin * Schakel * Flynn * Mitchell Pulliam Mensah, J.	3-5 2-5 2-9 0-4 4-13 2-8 2-5 1-1	0-1 0-0 0-3 0-4 3-6 0-2 0-1 0-0	4-4 2-2 4-4 0-0 0-0 5-6 1-1 0-0	5 5 2 6 1 3 2 0	2 0 1 2 2 4 0 1	10 6 8 0 11 9 5 2	0 0 3 0 3 1 2 0	2 0 2 4 2 1 0	0 0 0 2 1 1 1	0 2 0 0 0 0 0 0 1	29 20 30 22 32 20 15 6
Wetzell * Mensah, N. * Feagin * Schakel * Flynn * Mitchell Pulliam Mensah, J. Arop	3-5 2-5 2-9 0-4 4-13 2-8 2-5 1-1 1-3	0-1 0-0 0-3 0-4 3-6 0-2 0-1 0-0 0-1	4-4 2-2 4-4 0-0 0-0 5-6 1-1 0-0 0-0	5 5 2 6 1 3 2 0 3 1 7	2 0 1 2 2 4 0 1 2	10 6 8 0 11 9 5 2 2	0 0 3 0 3 1 2 0 0	2 0 2 4 2 1 0 0	0 0 0 2 1 1 1 0	0 2 0 0 0 0 0 0 1 0	29 20 30 22 32 20 15 6 15

Halftime: San Diego State 38, LIU 32. FG%: San Diego State 47.8, LIU 43.5. 3FG%: San Diego State 33.3, LIU 33.3. FT%: LIU 65.4, San Diego State 58.3. Officials: Tommy Nunez, D.G. Nelon, Kirby Sitton, Technicals: none,

Halftime: San Diego State 25, Tennessee State 23. FG%: San Diego State 35.7, Tennessee State 35.4. 3FG%: San Diego State 28.6, Tennessee State 28.0. FT%: San Diego State 94.1, Tennessee State 80.0. Officials: Gregory Nixon, Kelly Pfeifer, Kevin Brill. Technicals: Wesley Harris (Tennessee State).

Wetzell	*	9-11	1-1	1-2	12	3	20	1	3	2	0	27
Mensah, N.	*	5-9	0-0	0-0	5	3	10	0	1	0	2	23
Feagin	*	2-10	1-6	2-2	2	2	7	4	2	2	0	32
Schakel	*	2-5	1-2	2-2	1	4	7	1	1	1	1	25
Flynn	*	4-11	0-2	2-4	3	1	10	2	1	1	0	32
Arop		2-2	0-0	0-0	3	2	4	2	1	1	0	14
Mitchell		3-6	0-1	0-0	4	2	6	2	1	1	0	20
Pulliam		0-3	0-0	0-0	1	1	0	2	1	1	0	19
Johnson		0-0	0-0	0-0	0	1	0	0	0	0	0	6
Mensah, J.		1-2	0-0	0-1	1	0	2	0	0	0	1	3
Team					1				1			
Totals		28-59	3-12	7-11	33	19	66	14	12	9	4	200
<u>San Diego</u>		FG	3FG	FT	R	F	TP	A	TO	s	B	MP
<u>San Diego</u> Floresca	*	FG 2-7	3FG 0-3	FT 4-4	R 3	F 5	<u>TP</u> 8	A 3	TO 4	S 0	B 1	<u>MP</u> 23
	*									-		
Floresca Jean-Marie Humphrey		2-7	0-3	4-4	3	5	8	3	4	-	1	23
Floresca Jean-Marie Humphrey Hartfield	*	2-7 3-7	0-3 0-1	4-4 4-6	3 10	5	8 10 4 3	3 0	4	0	1 0	23 28
Floresca Jean-Marie Humphrey	*	2-7 3-7 2-7	0-3 0-1 0-2	4-4 4-6 0-0	3 10 0	5 4 1	8 10 4	3 0 1	4 4 4	0 1 1	1 0 0	23 28 26
Floresca Jean-Marie Humphrey Hartfield Calcaterra Sullivan	* * *	2-7 3-7 2-7 0-4	0-3 0-1 0-2 0-4	4-4 4-6 0-0 3-8	3 10 0 5	5 4 1 3	8 10 4 3	3 0 1 0	4 4 4 3	0 1 1	1 0 0 1	23 28 26 37
Floresca Jean-Marie Humphrey Hartfield Calcaterra	* * *	2-7 3-7 2-7 0-4 2-6	0-3 0-1 0-2 0-4 0-2	4-4 4-6 0-0 3-8 1-1	3 10 0 5 1	5 4 1 3 1	8 10 4 3 5	3 0 1 0 0	4 4 4 3 0	0 1 1 0 1	1 0 0 1 0	23 28 26 37 16

Halftime: San Diego State 34, San Diego 26. FG%: San Diego State 47.5, San Diego 35.4. 3FG%: San Diego State 25.0, San Diego 15.8. FT%: San Diego State 63.3, San Diego 63.2. Officials: Randy McCall, Mike Scyphers, David Hall. Technicals: none.

17-48 3-19 12-19 29 19 49

<u>Team</u> Totals

9 19

4





GAME 7 San Diego State 83 Creighton 52

Nov. 28, 2019 | Las Vegas, Nev. Orleans Arena | Att.: 4,855

LAS VEGAS -- Malachi Flynn had 21 points as the San Diego State Aztecs won their seventh consecutive game to open the season, easily defeating Creighton 83-52 in the Continental Tires Las Vegas Invitational on Thursday night.

Trailing 22-20 with 7:08 to play in the first half, San Diego State went on an 18-0 run in a little over six minutes to break the game open and took a 40-25 lead into the intermission.

The run featured four three-pointers, including a pair from Matt Mitchell, who scored eight points in the spurt and finished the game with 16.

Yanni Wetzell added 15 points, his fourth straight game in double figures in the scoring column, and Jordan Schakel had 13 points for San Diego State.

The Aztecs out rebounded the Bluejays 37-21 and forced Creighton in to 15 turnovers which they used to score 23 points. The Aztecs biggest lead of the game was 36 (81-45) points with 2:56 to play before taking the 83-52 victory.

Mitch Ballock had 12 points for the Bluejays (4-2). Shereef Mitchell added 10 points.

San Diego State plays Iowa for the championship of the 2019 Continental Tires Las Vegas Invitational on Friday at 5 p.m. and Creighton plays Texas Tech in the consolation dame at 7:30 p.m.



LAS VEGAS -- Malachi Flynn scored all of his 28 points after halftime to lead San Diego State past Iowa 83-73 as the Aztecs rallied from a 16-point first-half deficit in Las Vegas Invitational championship game on Friday night.

GAME 8

San Diego State 83

lowa 73

Nov. 29, 2019 | Las Vegas, Nev.

Orleans Arena | Att.: 4,855

Flynn, the tournament's MVP, also had five rebounds and four assists while going 9 of 9 from the free-throw line.

Jordan Schakel and Yanni Wetzell each had 14 points for the Aztecs (8-0) - their best start since 2010-11, when they were also was 8-0.

CJ Fredrick led Iowa (5-2) with 16 points. Connor McCaffery added 15 and Joe Toussaint had 13. Luka Garza, who is averaging over 20 points per game, had nine points on 3-for-8 shooting and eight rebounds.

San Diego State took the lead for good on Wetzell layup with 14:01 left after trailing by 16 with 3:05 remaining until halftime.

After the Aztecs led for most of the early portions of the first half, Iowa took the lead on a five-point possession, 20-17, after free throws by Toussaint and Garza. That also started a 22-4 run building Iowa's largest lead at 37-21, before leading 41-32 at halftime.

This was the first meeting between the teams.

HARDWARE FOR THE AZTECS

Malachi Flynn, who was held scoreless in the first half against Iowa but totaled 28 of his team's 51 second-half points en route to the win. In two San Diego State wins, Flynn totaled 49 points on 15-of-27 shooting, including six threes, was 13-for-13 from the line and had seven rebounds, seven assists, and five steals. For his efforts he was named the tournament MVP.

Yanni Wetzell averaged 14.5 points (11-of-15 FG, 1-of-2 3FG, 6-of-8 FT), 4.5 rebounds, 2.0 assists and had a steal and a block and was named to the All-Tournament Team.

Jordan Schakel was also named to the All-Tournament Team after averaging 13.5 points (10-16 FG & 7-of-10 3FG), 4.5 rebounds, with an assist and two steals



GAME 9 San Diego State 79 Colorado State 57

Dec. 4, 2019 | Fort Collins, Colo. Moby Arena | Att.: 3,419

FORT COLLINS, Colo. -- Malachi Flynn had 23 points as San Diego State stretched its season-opening winning streak to nine games, rolling past Colorado State 79-57 on Wednesday night.

The game marked the Mountain West Conference opener for both teams. Matt Mitchell had 18 points and a season-high eight rebounds for San Diego State (9-0, 1-0 Mountain West Conference). Nathan Mensah added seven rehounds

Colorado State totaled 25 second-half points, a season low for the team. Nico Carvacho had 16 points, 11 rebounds and three assists for the Rams (6-4, 0-1). Kendle Moore added 14 points.

BIG PICTURE

San Diego State: For just the second time in the 99 seasons of the program, San Diego State has opened a season 9-0 (the Aztecs opened the 2010-11 campaign 20-0)... The 22-point victory was the largest for SDSU in 40 all-time meetings with Colorado State in Fort Collins. This marked the seventh time in nine games this season that the Aztecs did not trail in the second half.

Colorado State: The Rams last two double-diait home losses have come at the hands of San Diego State.

San Diego S	ta	te FG	3FG	FT	R	F	TP	Α	TO	S	B	MP
Wetzell	*	5-8	0-1	5-6	6	2	15	4	2	0	1	28
Mensah, N.	*	1-2	0-0	1-2	6	3	3	0	1	2	2	18
Feagin	*	1-3	1-1	0-0	4	1	3	5	2	0	1	25
Schakel	*	5-10	3-5	0-0	3	0	13	1	2	2	0	28
Flynn	*	7-11	3-6	4-4	2	2	21	3	2	2	0	29
Mitchell		5-7	3-3	3-5	4	2	16	2	1	1	0	19
Mensah, J.		1-1	0-0	0-0	0	3	2	0	0	0	1	7
Pulliam		0-2	0-0	0-0	0	2	0	3	2	0	0	16
Arop		3-5	0-1	1-1	5	1	7	1	2	1	0	12
Seiko		1-2	1-1	0-0	2	1	3	0	0	0	0	12
Johnson		0-1	0-0	0-0	3	1	0	1	1	0	0	4
Team					2				1			
Totals		29-521	1-18	14-18	37	18	83	20	16	8	5	200
Creighton		FG	3FG	FT	R	F	TP	A	TO	s	B	MP
Bishop	*	2-4	0-0	2-4	5	4	6	2	3	2	0	22
Alexander	*	3-11	1-4	1-2	3	0	8	0	3	0	1	31
Zegarowski	*	3-16	1-10	0-0	2	1	7	1	4	1	0	32
Jefferson	*	2-3	0-0	0-2	3	4	4	1	1	0	0	14
Ballock	*	5-9	2-6	0-1	4	0	12	2	0	1	0	32
Mitchell		3-4	0-0	4-4	0	2	10	2	0	2	0	23

Jones 1-1 0-0 1-2 2 4 3 0 3 ٥ 0 18 Canfield 0 0-0 0-0 0-0 1 2 0 0 0 13 Windham 1-2 0-1 0-1 0 0 0 2 0 0 0 9 0-2 0-0 0-0 0 2 0 0 2 6 Scurry Team 20-52 4-23 8-16 21 18 52 10 15 8 1 200 Totals

Halftime: San Diego State 40, Creighton 25. FG%: San Diego State 55.8, Creighton 38.5. 3FG%: San Diego State 61.1, Creighton 17.4. FT%: San Diego State 77.8, Creighton 50.0. Officials: Kelly Self, Darron George, Olandis Poole. Technicals: none.

ite FG	3FG	FT	R	F	TP	A	TO	S	B	MP
6-9	1-1	1-2	3	3	14	0	1	1	0	30
0-0	0-0	2-2	2	3	2	0	1	2	3	17
3-9	2-4	2-2	4	3	10	5	4	0	0	29
5-6	4-5	0-0	6	0	14	0	0	0	0	34
8-16	3-10	9-9	5	4	28	4	1	3	0	29
0-0	0-0	0-0	0	0	0	0	0	0	0	5
1-4	0-0	0-0	2	2	2	2	2	0	0	13
4-6	1-2	2-2	3	3	11	0	2	0	1	24
0-0	0-0	0-0	0	0	0	1	2	0	0	10
0-2	0-0	2-2	1	2	2	1	1	0	0	9
			3				1			
27-521	1-24 1	8-19	29	20	83	13	15	6	4	200
FG	3FG	FT	R	F	TP	A	TO	s	В	MP
3-8	1-3	2-2	8	4	9	1	2	1	0	25
1-4	1-3	0-0	0	2	3	2	3	2	0	23
6-10	2-5	2-3	3	1	16	5	ĩ	ĩ	Ő	32
6-10 2-10	2-5 1-4	2-3 0-0	3 1	1 0	-			-	-	
			-		16	5	1	1	0	32
2-10	1-4	0-0	1	Ó	16 5	5 0	1 0	1 0	0	32 26
2-10 5-7	1-4 2-3	0-0 3-4	1 5	0 4	16 5 15	5 0 3	1 0 0	1 0 0	0 0 0	32 26 28
2-10 5-7 2-11	1-4 2-3 0-2	0-0 3-4 9-9	1 5 1	0 4 1	16 5 15 13	5 0 3 4	1 0 0 4	1 0 0 2	0 0 0 0	32 26 28 22
2-10 5-7 2-11 0-0	1-4 2-3 0-2 0-0	0-0 3-4 9-9 0-0	1 5 1 2	0 4 1 3	16 5 15 13 0	5 0 3 4 0	1 0 0 4 1	1 0 0 2 0	0 0 0 0 0	32 26 28 22 11
2-10 5-7 2-11 0-0 1-1	1-4 2-3 0-2 0-0 1-1	0-0 3-4 9-9 0-0 0-0	1 5 1 2 2	0 4 1 3 3	16 5 15 13 0 3	5 0 3 4 0 0	1 0 0 4 1 1	1 0 2 0 2	0 0 0 0 0 0	32 26 28 22 11 17
	0-0 3-9 5-6 8-16 0-0 1-4 4-6 0-0 0-2 27-52 FG 3-8	6-9 1-1 0.0 0.0 3-9 2.4 5-6 4.5 8-16 3-10 0.0 0.0 1.4 0.0 4.6 1-2 0.0 0.0 0.2 0.0 0.2 0.0 27-521 1-24 FG 3FG 3.8 1-3	6.9 1-1 1-2 0-0 0-0 2-2 3.9 2.4 2-2 5-6 4.5 0-0 8-16 3-10 9.9 0-0 0-0 0-0 1-4 0-0 0-0 4-6 1-2 2.2 0-0 0-0 0-0 4-6 1-2 2.2 0-0 0-0 0-0 0-2 0-0 2.2 27-5211-24 18-19 FG 3FG FT 3-8 1-3 2.2	6-9 1-1 1-2 3 0-0 0-2 2 2 3-9 2-4 2-2 4 5-6 4-5 0-0 6 8-16 3-10 9-9 5 0-0 0-0 0 1 1-4 0-0 0-0 0 0-2 0-0 0-0 0 0-2 0-0 0-0 0 0-2 0-0 0-0 0 0-2 0-0 2-2 3 0-0 0-0 0 0 0-2 0-0 2-2 3 0-0 0-0 2 1 3-8 1-3 2 1	6-9 1-1 1-2 3 3 0-0 0-0 2.2 2 3 3-9 2.4 2.2 4 3 5-6 4.5 0-0 6 0 8-16 3-10 9.9 5 4 0-0 0-0 0 0 0 1-4 0-0 0-0 2 2 46 1-2 2.2 3 3 0-0 0-0 0.0 0 0 0-2 0-0 0.4 0 0 0 0-2 0-0 2.2 3 3 3 0-0 0-0 0.4 0 0 0 0-2 0-0 2.2 3 3 3 0-0 0-0 0.2 3 3 3 0-0 0-0 2.2 3 3 3 0-10 2.2 3 3 3 3	6-9 1-1 1-2 3 3 14 0-0 0-2 2 3 2 3 2 3-9 2.4 2.2 4 3 10 5-6 4.5 0-0 6 14 8-16 3-10 9-9 5 4 28 0-0 0-0 0-0 2 2 2 4-6 1-2 2.2 3 3 11 0-0 0-0 0-0 2 2 2 4-6 1-2 2.2 3 3 11 0-0 0-0 0-0 0 0 0 0-2 0-0 2-2 3 3 11 0-0 0-0 0-0 0 0 0 0 0-2 0-0 2-2 3 3 12 2 2 2 -3 3 12 2 3 3 14 <td>6-9 1-1 1-2 3 3 14 0 0-0 0-2 2 3 2 0 3-9 2.4 2.2 4 3 10 5 5-6 4.5 0-0 6 0 1.4 0 8-16 3-10 9.9 5 4 28 4 0-0 0-0 0 0 0 0 0 1-4 0.0 0.0 0 2 2 2 2 4 4-6 1-2 2.2 3 3 11 0 0-0 0-0 0.0 0 0 0 1 0 0-0 0.0 2.2 1 2 2 1 1 0 0-0 0.0 2.0 1 2 2 1 1 10-2 0.0 2.2 1 2 2 1 1 10-2<td>6-9 1-1 1-2 3 3 14 0 1 0-0 0-0 2-2 2 3 2 0 1 3-9 2-4 2-2 4 3 10 5 4 5-6 4-5 0-0 6 0 14 0 0 8-16 3-10 9-9 5 4 28 4 1 0-0 0-0 0 0 0 0 0 0 1-4 0-0 0-0 2 2 2 2 4 1 0 2 0-0 0-0 0 0 0 0 1 2 2 0-0 0-0 0 0 0 1 2 2 1 1 2 0-0 0-0 0 0 0 0 1 2 1 1 2 0-0 0-0 2 2 2 1 1 1 1 2 0-0 0-0 0</td><td>6-9 1-1 1-2 3 3 14 0 1 1 0-0 0-0 2-2 2 3 2 0 1 2 3-9 2-4 2-2 4 3 10 5 4 0 8-6 4-5 0-0 6 0 14 0 0 0 8-16 3-10 9-9 5 4 28 4 1 3 0-0 0-0 0 0 0 0 0 0 0 1-4 0-0 0-2 2 2 2 2 0 0 0-0 0-0 0 0 0 1 2 0 0 0-46 1-2 2-2 3 3 11 0 2 0 0-2 0-0 2-0 1 2 1 1 1 1 0-2 0-0 2-2 1 1 2 1 1 1 0-2 0 2-2 <t< td=""><td>6-9 1-1 1-2 3 3 14 0 1 1 0 0-0 0-0 2-2 2 3 2 0 1 2 3 3-9 2-4 2-2 4 3 10 5 4 0 0 0 0 8-16 3-10 9-9 5 4 28 4 1 3 0 0-0 0-0 0 0 0 0 0 0 0 0 1-4 0-0 0-2 2 2 2 2 0 1 4-6 1-2 2-2 3 3 11 0 2 0 1 4-6 1-2 2-2 3 3 11 0 2 0 1 4-6 1-2 2-2 3 3 11 0 2 0 1 0-0 0-0 0 0 0 1 2 0 0 0-2 0-0 2-2 1</td></t<></td></td>	6-9 1-1 1-2 3 3 14 0 0-0 0-2 2 3 2 0 3-9 2.4 2.2 4 3 10 5 5-6 4.5 0-0 6 0 1.4 0 8-16 3-10 9.9 5 4 28 4 0-0 0-0 0 0 0 0 0 1-4 0.0 0.0 0 2 2 2 2 4 4-6 1-2 2.2 3 3 11 0 0-0 0-0 0.0 0 0 0 1 0 0-0 0.0 2.2 1 2 2 1 1 0 0-0 0.0 2.0 1 2 2 1 1 10-2 0.0 2.2 1 2 2 1 1 10-2 <td>6-9 1-1 1-2 3 3 14 0 1 0-0 0-0 2-2 2 3 2 0 1 3-9 2-4 2-2 4 3 10 5 4 5-6 4-5 0-0 6 0 14 0 0 8-16 3-10 9-9 5 4 28 4 1 0-0 0-0 0 0 0 0 0 0 1-4 0-0 0-0 2 2 2 2 4 1 0 2 0-0 0-0 0 0 0 0 1 2 2 0-0 0-0 0 0 0 1 2 2 1 1 2 0-0 0-0 0 0 0 0 1 2 1 1 2 0-0 0-0 2 2 2 1 1 1 1 2 0-0 0-0 0</td> <td>6-9 1-1 1-2 3 3 14 0 1 1 0-0 0-0 2-2 2 3 2 0 1 2 3-9 2-4 2-2 4 3 10 5 4 0 8-6 4-5 0-0 6 0 14 0 0 0 8-16 3-10 9-9 5 4 28 4 1 3 0-0 0-0 0 0 0 0 0 0 0 1-4 0-0 0-2 2 2 2 2 0 0 0-0 0-0 0 0 0 1 2 0 0 0-46 1-2 2-2 3 3 11 0 2 0 0-2 0-0 2-0 1 2 1 1 1 1 0-2 0-0 2-2 1 1 2 1 1 1 0-2 0 2-2 <t< td=""><td>6-9 1-1 1-2 3 3 14 0 1 1 0 0-0 0-0 2-2 2 3 2 0 1 2 3 3-9 2-4 2-2 4 3 10 5 4 0 0 0 0 8-16 3-10 9-9 5 4 28 4 1 3 0 0-0 0-0 0 0 0 0 0 0 0 0 1-4 0-0 0-2 2 2 2 2 0 1 4-6 1-2 2-2 3 3 11 0 2 0 1 4-6 1-2 2-2 3 3 11 0 2 0 1 4-6 1-2 2-2 3 3 11 0 2 0 1 0-0 0-0 0 0 0 1 2 0 0 0-2 0-0 2-2 1</td></t<></td>	6-9 1-1 1-2 3 3 14 0 1 0-0 0-0 2-2 2 3 2 0 1 3-9 2-4 2-2 4 3 10 5 4 5-6 4-5 0-0 6 0 14 0 0 8-16 3-10 9-9 5 4 28 4 1 0-0 0-0 0 0 0 0 0 0 1-4 0-0 0-0 2 2 2 2 4 1 0 2 0-0 0-0 0 0 0 0 1 2 2 0-0 0-0 0 0 0 1 2 2 1 1 2 0-0 0-0 0 0 0 0 1 2 1 1 2 0-0 0-0 2 2 2 1 1 1 1 2 0-0 0-0 0	6-9 1-1 1-2 3 3 14 0 1 1 0-0 0-0 2-2 2 3 2 0 1 2 3-9 2-4 2-2 4 3 10 5 4 0 8-6 4-5 0-0 6 0 14 0 0 0 8-16 3-10 9-9 5 4 28 4 1 3 0-0 0-0 0 0 0 0 0 0 0 1-4 0-0 0-2 2 2 2 2 0 0 0-0 0-0 0 0 0 1 2 0 0 0-46 1-2 2-2 3 3 11 0 2 0 0-2 0-0 2-0 1 2 1 1 1 1 0-2 0-0 2-2 1 1 2 1 1 1 0-2 0 2-2 <t< td=""><td>6-9 1-1 1-2 3 3 14 0 1 1 0 0-0 0-0 2-2 2 3 2 0 1 2 3 3-9 2-4 2-2 4 3 10 5 4 0 0 0 0 8-16 3-10 9-9 5 4 28 4 1 3 0 0-0 0-0 0 0 0 0 0 0 0 0 1-4 0-0 0-2 2 2 2 2 0 1 4-6 1-2 2-2 3 3 11 0 2 0 1 4-6 1-2 2-2 3 3 11 0 2 0 1 4-6 1-2 2-2 3 3 11 0 2 0 1 0-0 0-0 0 0 0 1 2 0 0 0-2 0-0 2-2 1</td></t<>	6-9 1-1 1-2 3 3 14 0 1 1 0 0-0 0-0 2-2 2 3 2 0 1 2 3 3-9 2-4 2-2 4 3 10 5 4 0 0 0 0 8-16 3-10 9-9 5 4 28 4 1 3 0 0-0 0-0 0 0 0 0 0 0 0 0 1-4 0-0 0-2 2 2 2 2 0 1 4-6 1-2 2-2 3 3 11 0 2 0 1 4-6 1-2 2-2 3 3 11 0 2 0 1 4-6 1-2 2-2 3 3 11 0 2 0 1 0-0 0-0 0 0 0 1 2 0 0 0-2 0-0 2-2 1

Halftime: Iowa 41, San Diego State 32. FG%: San Diego State 51.9, Iowa 40.4. 3FG%: San Diego State 45.8, Iowa 39.1. FT%: an Diego State 94.7, Iowa 90.0. Officials: Ray Natili, Darren George, Brian O'Connell. Technicals: KJ Feagin (San Diego State), Connor McCafferv (lowa).

Carvacho. Martin Moore Stevens Edwards Roddy Thomas Tonje Team	* * *	5-15 2-7 4-6 3-10 2-4 1-3 1-1 0-0	0-0 0-3 2-3 0-3 0-1 0-2 0-0 0-0	6-12 0-0 4-4 1-1 0-0 2-2 0-0 0-0	11 3 2 0 3 2 0 0 3 2 0 0 3	2 2 1 1 3 1 0	16 4 14 7 4 4 2 0	3 1 1 5 1 1 0	3 0 1 0 3 0 0	1 0 1 0 1 0 0 0	0 1 0 0 1 0 0	32 21 28 32 24 21 8 1
Martin Moore Stevens Edwards Roddy Thomas	*	5-15 2-7 4-6 3-10 2-4 1-3 1-1	0-3 2-3 0-3 0-1 0-2 0-0	0-0 4-4 1-1 0-0 2-2 0-0	3 2 0 3 2 0	2 2 1 1 3 1	16 4 14 7 4 4 2	3 1 1 1 5 1 1	3 0 1 0 0 3 0	0 1 0 1 0 0	0 1 0 0 0 1 0	21 28 32 24 21 8
Martin Moore Stevens Edwards Roddy	*	5-15 2-7 4-6 3-10 2-4 1-3	0-3 2-3 0-3 0-1 0-2	0-0 4-4 1-1 0-0 2-2	3 2 0 3 2	2 2 1 1 3	16 4 14 7 4 4	3 1 1 1 5 1	3 0 1 0 0 3	0 1 0 1 0	0 1 0 0 0 1	21 28 32 24 21
Martin Moore Stevens Edwards	*	5-15 2-7 4-6 3-10 2-4	0-3 2-3 0-3 0-1	0-0 4-4 1-1 0-0	3 2 0 3	2 2 2 1 1	16 4 14 7 4	3 1 1 1 5	3 0 1 0 0	0 1 0 1	0 1 0 0	21 28 32 24
Martin Moore Stevens	*	5-15 2-7 4-6 3-10	0-3 2-3 0-3	0-0 4-4 1-1	3 2 0	2 2 2 1	16 4 14 7	3 1 1 1	3 0 1 0	0 1 0	0 1 0 0	21 28 32
Martin Moore	*	5-15 2-7 4-6	0-3 2-3	0-0 4-4	3	2 2 2	16 4 14	3 1 1	3 0 1	0 1	0 1 0	21 28
Martin	*	5-15 2-7	0-3	0-0	3	2	16 4	3 1	3 0	Ö	0 1	21
		5-15				2	16	3	3	•	0	
Carvacho.	*		0-0	6-12	11		-			i	-	32
Thistlewood	*	2-6	2-6	0-1	3	4	6	1	1	1	0	34
Colorado S	tat	e FG	3FG	FT	R	F	TP	A	TO	s	В	MP
Totals		30-61	9-26	10-11	40	15	79	15	7	2	1	200
Team					4							
Mensah, J.		0-1	0-0	0-0	0	1	0	0	0	0	0	5
Arop		1-2	0-0	0-0	0	0	2	0	0	0	0	2
Seiko		2-4	2-4	2-2	3	0	8	1	1	0	0	16
Mitchell		7-13	2-6	2-2	8	1	18	1	1	0	0	25
Pulliam		1-2	1-1	0-0	0	1	3	2	1	0	0	16
Flynn	*	8-15	3-6	4-5	6	2	4	7	2	0	0	35
Schakel	*	4-10	1-6	0-0	4	1	9	0	0	0	0	31
Feagin	*	3-9	0-2	0-0	4	2	6	2	1	1	0	22
	÷.	2-2	0-0	2-2	7	3	6	1	0	0	1	26
Mensah, N.	*		0-1	0-0	4	- 4	- 4				0	22

San Diego State FG 3FG FT R F TP A TO S

Halftime: San Diego State 38, Colorado State 32, FG%: San Diego State 49.2, Colorado State 38.5. 3FG%: San Diego State 34.6, Colorado State 22.2. FT%: San Diego State 90.9, Colorado State 65.0. Officials: David Hall, Verne Harris, Randy Heimerman. Technicals: none





GAME 10 San Diego State 59 San Jose State 57

Dec. 8, 2019 | San Diego, Calif. Viejas Arena | Att.: 11,925

SAN DIEGO -- San Diego State was a second away from its first loss when Malachi Flynn let fly with a long 3-pointer. It found nothing but net, sending Viejas Arena into a frenzy and continuing the Aztecs' remarkable start.

Flynn hit a 3-pointer with nine-tenths of a second left to give the cold-shooting Aztecs a thrilling 59-57 victory over San Jose on Sunday for the Aztecs' first 10-0 start in nine seasons.

SDSU (2-0 Mountain West Conference) is off to its best start since opening 20-0 behind Kawhi Leonard in 2010-11. That team finished 34-3 after reaching the Sweet 16 for the first time.

The next stop for the Attecs could be The Associated Press Top 25 for the first time in four years.

The Aztecs were in trouble after a flurry of 3-pointers by the Spartans in the final five minutes, including one by by Brae Ivey for a 55-54 lead. Seneca

Knight added added a nice bank shot for a three-point lead for SJSU (3-7, 0-2). But Matt Mitchell hit two free throws with 41.3 seconds to go, Knight missed

two free throws and Mitchell rebounded KJ Feagin's missed 3-pointer with about 10 seconds left. After an SDSU timeout, the Aztecs retained possession following a held ball. Jordan Schakel passed to Flynn for his big shot.

Mitchell finished with 13 points, Nathan Mensah 12 points and 12 rebounds, and Schakel 11 points.

Knight had 15 for the Spartans while Ivey had 13 and Ralph Agee 12. The Aztecs shot just 32% and let the Spartans pull within four points three

times midway through the second half. The Spartans got consecutive 3-pointers by Knight and Christian Anigwe to

pull to 52-49 and silence the crowd with 4:18 to go.

BIG PICTURE

San Jose State: The Spartans have lost five straight. They trailed No. 25 Utah State by three at halftime on Wednesday night before losing 71-59.

San Diego State: The Aztecs should move into the AP Top 25 on Monday. They were 28th last week, 23 points shy of being ranked. They haven't been ranked since they were No. 24 on Feb. 28, 2015. They lost their next game to Boise State.



<u>GAME 11</u> No. 20 San Diego State 92 San Diego Christian 48

Dec. 18, 2019 | San Diego, Calif. Viejas Arena | Att.: 10,158

SAN DIEGO -- No. 20 San Diego State got the laugher it needed to ease back into action after a 10-day layoff for finals.

Yanni Wetzell scored¹17⁻ points and the Aztecs beat NAIA San Diego Christian 92-48 on Wednesday night to remain undefeated. It was the 13th-largest margin of victory in school history.

SDSU (11-0) hadn't played since beating San Jose State by two points by home on Dec. 8. The Aztecs were playing for the first time since jumping into The Associated Press Top 25. They moved up five spots Monday despite not playing last week.

The Aztecs are off to their best start since opening 20-0 behind Kawhi Leonard in 2010-11, when they reached the Sweet 16 for the first time and finished 34-3. They are one of four remaining undefeated teams.

KJ Feagin added 12 points and Malachi Flynn and Jordan Schakel had 10 apiece for SDSU.

The Aztecs used it to get their legs back after the long layoff and to prepare for Saturday's game against Utah at Staples Center in Los Angeles. That's the last of four hig non-conference games the Aztecs are hoping will bolster their resume for an at-large NCAA Tournament bid in case they don't win the Mountain West Conference tournament and the automatic bid that comes with it.

SDSU has already won at BYU, and beat Creighton and Iowa to win the Las Vegas Invitational.

SDSU had 24 assists, led by Feagin with eight. The Aztecs had a lot of slam dunks and worked on their press against the outmanned Hawks.

Bryce Parsons gave the Hawks a 2-0 lead before the Aztecs went on a 14-0 run. The Hawks pulled within single digits before SDSU used an 8-0 run to take control for good. Wetzell had another slam and a free throw, and Matt Mitchell converted a three-point play for a 27-16 lead. SDSU led 45-27 at halftime.

San Diego Christian's Marc Combs scored all 14 of his points in the first half.

BIG PICTURE

San Diego State: The Aztecs were playing as a ranked team for the first time since Feb. 28, 2015, when they were No. 24 and lost at home to Boise State to fall out of the rankings.



Dec. 21, 2019 | Los Angeles, Calif. STAPLES Center | Att.: 4,296

LOS ANGELES -- Malachi Flynn and San Diego State head into Christmas off one of their most impressive wins of the season.

Flynn scored 16 points to lead the 20th-ranked Aztecs to a 80-52 victory over Utah on Satin the Basketball Hall of Fame Classic at Staples Center. Yanni Wetzell and Nathan Mensah added 14 points apiece for the Aztecs

(12-0), who remain one of the nation's four unbeaten teams. They are also off to the second-best start in program history.

San Diego State dominated inside with a 42-20 advantage in points in the paint. They led 29-19 at halftime with 18 of their points coming inside.

The Utes — who upset No. 6 Kentucky on Wednesday — came in shooting 50.2% from the field but were 15 of 48 on Saturday. That is their second worst-shooting game in Larry Krystkowiak's nine seasons as coach.

Timmy Allen led Utah (9-3) with 21 points. The Utes didn't make a field goal in the final 3:33.

It is the second time this season the Aztecs have held a team under 32% from the field. Their shooting was much better as they went 31 of 63.

The Aztecs scored the first seven points and roared to a 15-2 lead. The Utes did not get on the scoreboard until the 16:16 mark and trailed by double digits when Wetzell hit a 3-pointer to make it 12-2 with 15:19 remaining.

San Diego State's largest lead in the first half was 14. It was up 29-19 at halftime and extended it to 34 during the final minute.

TIP INS

San Diego State joins Auburn, Duquesne and Liberty as the remaining unbeaten teams. ... Allen also had six rebounds, marking the eighth game he has led the Utes in both scoring and rebounding. ... Wetzell led the Aztecs with six boards. ... San Diego State has won seven of its last eight against Utah.

<u>San Jose S</u>	tat	<u>e FG</u>	3FG	FT	R	F	TP	A	<u>T0</u>	S	B	MP
Anigwe	*	2-4	2-4	0-0	5	4	6	0	2	0	1	24
Japhet-Mathias	*	0-2	0-1	0-0	1	3	0	0	0	0	0	8
lvey	*	4-12	3-9	2-2	3	1	13	4	1	1	0	36
Moore	*	4-8	0-2	1-2	3	1	9	3	1	1	0	35
Knight	*	5-9	2-4	3-5	4	2	15	2	2	1	1	28
Chappell		1-4	0-1	0-0	2	2	2	2	1	1	0	12
Washington		0-1	0-0	0-0	0	1	0	0	0	0	0	4
Agee		5-9	1-2	1-2	10	1	12	0	12	1	0	28
Lane		0-1	0-1	0-0	1	0	0	0	0	0	0	3
Smith		0-1	0-1	0-0	0	0	0	1	0	1	0	5
LeCesne		0-3	0-1	0-0	3	12	0	1	1	0	2	17
Team					7				1			
Totals		21-55	8-26	7-11	39	18	57	13	11	6	4	200
San Diego	Sta	te FG	3FG	FT	R	F	TP	A	TO	S	B	MP
Wetzell	*	3-7	0-0	2-4	3	3	8	0	1	1	0	26
Mensah, N.	*	4-8	0-0	4-5	12	2	12	1	1	2	4	26
Feagin	*	1-10	0-3	1-1	4	2	3	3	0	0	0	27
Schakel	*	4-8	1-3	2-2	2	2	11	1	0	0	0	28
Flynn	*	3-13	2-4	1-2	5	0	9	1	2	1	0	35
Mitchell		4-11	2-4	3-4	9	4	13	1	3	10	1	25
Mensah, J.		0-1	0-0	1-2	1	2	1	0	0	0	0	5
Pulliam		1-2	0-0	0-0	1	1	2	1	1	1	0	12
Johnson		0-2	0-1	0-0	0	1	0	0	0	0	0	4
									-			
Seiko		0-1	0-0	0-0	1	0	0	0	0	0	0	12
Seiko Team		0-1	0-0	0-0	1	0	0	0	0	0	0	12

Halftime: San Diego State 30, San Jose State 25. F6%: San Jose State 38.2, San Diego State 31.7. 3F6%: San Diego State 31.3, San Jose State 30.8, FT%: San Diego State 70.0, San Jose State 63.6. Officials: Randy McCall, Kipp Kisssinger, Tom O'Neill. Technicals: none

SD Christian	FG	3FG	FT	R	F	TP	Α	TO	S	B	MP
Nyivih *	0-3	0-0	2-2	4	3	2	1	0	4	2	25
Chapotin *	0-0	0-0	0-0	2	2	0	0	2	2	0	11
Zhang *	0-3	0-2	0-0	0	0	0	0	0	0	0	6
Parsons *	3-7	0-1	0-0	4	2	6	0	2	0	0	18
Shelmidine *	2-6		0-0	0	4	4	3	1	0	0	21
Ruiz	0-3		0-0	4	0	0	1	0	1	0	17
Jackson	2-5		0-0	3	1	5	1	1	0	0	13
Gause	0-2	0-1	0-0	0	1	0	0	2	0	0	12
McKay	0-0	0-0	0-0	1	0	0	0	1	0	0	6
Combs	6-10		0-0	0	2	14	0	2	0	0	16
Funk	1-1		0-0	0	2	2	0	0	0	0	6
Gutierrez	0-1	0-1	0-0	1	0	0	0	1	0	0	6
Harris	3-8		0-0	2	1	6	2	0	1	0	18
Blea	1-7		3-3	0	2	5	0	2	0	0	10
Dean	2-4	0-1	0-0	6	2	4	0	2	0	0	15
Team				3				2			
Totals	20-60	3-20	5-5	30	22	48	8	18	8	2	200
San Diego St	ate FG	3FG	FT	R	F	TP	A	TO	s	В	MP
Wetzell *	7-10	0-1	3-4	6	1	17	1	1	2	1	19
Mensah, N. *	3-3	0-0	1-2	5	0	7	0	2	2	2	18
Feagin *	5-8	2-4	0-0	4	0	12	8	0	2	0	21
Schakel *	3-7	2-4	2-2	3	0	10	0	0	2	0	18
Flynn *	3-7	2-3	2-2	2	2	10	6	2	2	0	20
Johnson	1-5	0-1	3-4	6	1	5	1	1	0	0	21
Seiko	3-6	2-4	0-0	2	4	8	1	0	1	0	21
Pulliam	4-6	0-0	1-4	2	1	9	2	0	1	1	18
Mitchell	2-4	1-2	3-3	1	0	8	3	2	2	0	17
Narain	1-2	0-0	1-1	5	3	3	2	4	0	1	17
Giordano	1-3	1-3	0-0	1	0	3	0	0	0	0	6
Barnett	0-2	0-1	0-0	0	0	0	0	0	0	0	4
Team				6							
Totals	33-63	10-23	16-22	43	12	92	24	12	14	5	200

Halftime: San Diego State 45, SD Christian 27. FG%: San Diego State 52.4, SD Christian 33.3. 3FG%: San Diego State 43.5, SD Christian 15.0. FT%: SD Christian 100.0, San Diego State 72.7. Officials: Shawn Lehigh, Deron White, Wilson Holland. Technicals: none.

Utah		FG	3FG	FT	R	F	TP	Α	TO	S	B	MF
Allen	*	6-14	3-5	6-8	6	3	21	2	3	0	0	34
Battin	*	1-4	0-1	2-2	4	3	4	0	0	0	0	23
Carlson	*	0-0	0-0	0-0	0	1	0	0	2	0	0	- 13
Gach	*	2-9	2-6	2-3	4	1	8	1	5	0	0	30
Jones	*	2-7	1-5	0-0	4	0	5	2	2	2	0	2
Jantunen		1-5	0-1	2-2	5	3	4	2	0	1	0	20
Thioune		1-1	0-0	0-0	2	4	2	0	1	0	0	12
Benchley		0-1	0-1	0-0	1	0	0	0	0	0	0	
Plummer		2-4	1-1	0-0	1	1	5	0	1	0	0	1
Ballstaedt		0-2	0-0	0-0	0	0	0	0	0	0	0	1
Van Komen		0-0	0-0	0-0	0	0	0	0	0	0	2	1
Haddock		0-0	0-0	3-4	0	0	3	0	0	0	0	1
King		0-1	0-1	0-0	0	0	0	0	0	0	0	1
					2				3			
Team												
Team Totals		15-48	7-23	15-19	29	16	52	7	17	3	2	200
Totals					29			-	17	-	-	
Totals San Diego		nte FG	3FG	FT	29 R	F	TP	A	17 TO	s	В	M
Totals	Sto *		3FG 1-3		29	F		A	17 <u>TO</u> 2	-	-	M
Totals San Diego		<u>ite FG</u> 6-12 6-8	3FG	FT	29 R 6 6	F 3 3	TP	A 0 1	17 TO 2 2	s	В	MI 27
Totals San Diego Wetzell Mensah, N. Feagin	*	<u>ite FG</u> 6-12	3FG 1-3	FT 1-4	29 R 6	F 3 3 2	TP 14	A	17 <u>TO</u> 2	S 0	B 0	21 24 24
Totals <u>San Diego</u> Wetzell Mensah, N.	*	<u>ite FG</u> 6-12 6-8	3FG 1-3 0-0	FT 1-4 2-2	29 R 6 6 5 4	F 3 3 2 2	TP 14 14	A 0 1 4 1	17 TO 2 2	S 0 1 0 0	B 0 1	MI 21 24 21
Totals <u>San Diego</u> Wetzell Mensah, N. Feagin Schakel Flynn	* * *	nte FG 6-12 6-8 0-3 2-7 5-10	3FG 1-3 0-0 0-1	FT 1-4 2-2 0-0 2-2 4-5	29 R 6 5 4 3	F 3 3 2 2 0	TP 14 14 0 8 16	A 0 1 4 1 8	17 TO 2 2 2 2	S 0 1 0 0 2	B 0 1 0	MI 21 24 21 21 31
Totals <u>San Diego</u> Wetzell Mensah, N. Feagin Schakel Flynn Mitchell	* * *	tte FG 6-12 6-8 0-3 2-7	3FG 1-3 0-0 0-1 2-5	FT 1-4 2-2 0-0 2-2	29 R 6 6 5 4	F 3 3 2 2	TP 14 14 0 8	A 0 1 4 1	17 <u>TO</u> 2 2 2 1	S 0 1 0 0	B 0 1 0 0	MI 21 24 21 21 31
Totals <u>San Diego</u> Wetzell Mensah, N. Feagin Schakel Flynn	* * *	nte FG 6-12 6-8 0-3 2-7 5-10	3FG 1-3 0-0 0-1 2-5 2-4	FT 1-4 2-2 0-0 2-2 4-5	29 R 6 5 4 3	F 3 3 2 2 0	TP 14 14 0 8 16	A 0 1 4 1 8	17 TO 2 2 2 1 0	S 0 1 0 0 2	B 0 1 0 0 1	MI 22 24 25 25 31 24
Totals <u>San Diego</u> Wetzell Mensah, N. Feagin Schakel Flynn Mitchell	* * *	nte FG 6-12 6-8 0-3 2-7 5-10 3-10	3FG 1-3 0-0 0-1 2-5 2-4 1-6	FT 1-4 2-2 0-0 2-2 4-5 0-0	29 R 6 5 4 3 3	F 3 3 2 2 0 2	TP 14 14 0 8 16 7	A 0 1 4 1 8 1	17 TO 2 2 2 1 0 1	S 0 1 0 0 2 3	B 0 1 0 0 1 0	MI 2 2 2 2 3 3 2 4 1
Totals San Diego Wetzell Mensah, N. Feagin Schakel Flynn Mitchell Pulliam	* * *	tte FG 6-12 6-8 0-3 2-7 5-10 3-10 1-2	3FG 1-3 0-0 0-1 2-5 2-4 1-6 0-0	FT 1-4 2-2 0-0 2-2 4-5 0-0 0-0	29 R 6 5 4 3 3 4	F 3 3 2 2 0 2 2 0 2	TP 14 14 0 8 16 7 2	A 0 1 4 1 8 1 3	17 TO 2 2 2 1 0 1 1	S 0 1 0 0 2 3 1	B 0 1 0 0 1 0 0	MI 2 2 2 2 3 2 3 2 1
Totals San Diego Wetzell Mensah, N. Feagin Schakel Flynn Mitchell Pulliam Mensah, J. Seiko Johnson	* * *	tte FG 6-12 6-8 0-3 2-7 5-10 3-10 1-2 2-4	3FG 1-3 0-0 0-1 2-5 2-4 1-6 0-0 0-0	FT 1-4 2-2 0-0 2-2 4-5 0-0 0-0 0-0 0-0	29 R 6 5 4 3 3 4 0	F 3 3 2 2 0 2 2 1 2 1 2 0	TP 14 14 0 8 16 7 2 4 8 4	A 0 1 4 1 8 1 3 0	17 TO 2 2 2 1 0 1 1 0	S 0 1 0 2 3 1 0	B 0 1 0 0 1 0 0 1	MR 24 25 25 35 24 15 11
Totals San Diego Wetzell Mensah, N. Feagin Schakel Flynn Mitchell Pulliam Mensah, J. Seiko	* * *	tte FG 6-12 6-8 0-3 2-7 5-10 3-10 1-2 2-4 3-0	3FG 1-3 0-0 0-1 2-5 2-4 1-6 0-0 0-0 2-2	FT 1-4 2-2 0-0 2-2 4-5 0-0 0-0 0-0 0-0 0-0	29 R 6 5 4 3 3 4 0 0	F 3 3 2 2 0 2 2 1 2	TP 14 14 0 8 16 7 2 4 8	A 0 1 4 1 8 1 3 0 0	17 2 2 2 1 0 1 1 0 0	S 0 1 0 2 3 1 0 0	B 0 1 0 0 1 0 0 1 0 1 0	MR 24 25 25 35 24 15 11
Totals San Diego Wetzell Mensah, N. Feagin Schakel Flynn Mitchell Pulliam Mensah, J. Seiko Johnson	* * *	te FG 6-12 6-8 0-3 2-7 5-10 3-10 1-2 2-4 3-0 2-2	3FG 1-3 0-0 0-1 2-5 2-4 1-6 0-0 0-0 2-2 0-0	FT 1-4 2-2 0-0 2-2 4-5 0-0 0-0 0-0 0-0 0-0 0-0 0-0	29 R 6 6 5 4 3 3 4 0 0 1	F 3 3 2 2 0 2 2 1 2 1 2 0	TP 14 14 0 8 16 7 2 4 8 4 8	A 0 1 4 1 8 1 3 0 0 0	17 70 2 2 2 1 0 1 1 0 0 0 0	S 0 1 0 2 3 1 0 0 0	B 0 1 0 1 0 0 1 0 0 1 0 0	MI 2 2 2 2 2 3 3 2 1 1
Totals San Diego Wetzell Mensah, N. Feagin Schakel Flynn Mitchell Pulliam Mensah, J. Seiko Johnson Giordano	* * *	te FG 6-12 6-8 0-3 2-7 5-10 3-10 1-2 2-4 3-0 2-2 1-1	3FG 1-3 0-0 0-1 2-5 2-4 1-6 0-0 0-0 2-2 0-0 1-1	FT 1-4 2-2 0-0 2-2 4-5 0-0 0-0 0-0 0-0 0-0 0-0 0-0 0	R 6 5 4 3 3 4 0 0 1 0	F 3 3 2 2 0 2 2 1 2 1 2 0 0 2 0 2 0 0 2 0 0 0 0	TP 14 14 0 8 16 7 2 4 8 4 3	A 0 1 4 1 8 1 3 0 0 0 0 1	17 2 2 2 1 0 1 1 0 0 0 0 0	S 0 1 0 2 3 1 0 0 0 0	B 0 1 0 1 0 0 1 0 0 0 0	

Halftime: San Diego State 29, Utah 19. FG%: San Diego State 49.2, Utah 31.3. 3FG%: San Diego State 40.9, Utah 30.4. FT%: Utah 78.9, San Diego State 69.2. Officials: Deron White, Ryan Holmes, Tom Spitzmagel. Technicals: none.





GAME 13 No. 15 San Diego State 73 Cal Poly 57

> Dec. 28, 2019 | San Diego, Calif. Viejas Arena | Att.: 12,414

SAN DIEGO -- San Diego State didn't look anything like the nation's 15thranked team for a long stretch of the first half against scrappy Cal Poly.

The Aztecs missed inside shots, had free throws clang off the rim and big man Yanni Wetzell and guard KJ Feagin air-balled 3-point shots. And then the stunner: The Mustangs raced back from a 10-point deficit to

and then the stunner: the Mustangs raced back from a 10-point dericit to take a 23-22 lead to hush the crowd at Viejas Arena. That's when SDSU finally woke up. Wetzell started a 9-0 run that closed the

first half and the Aztecs won 73-57 to continue their best start in nine seasons. Malachi Flynn scored 14 points and Wetzell and Jordan Schakel added 12

points apiece for the Aztecs (13-0), who are one of three undefeated teams nationally.

SDSU remains on its hottest start since 2010-11, when it opened 20-0 behind Kawhi Leonard and reached the Sweet 16 for the first time before finishing 34-3. SDSU, Auburn and Liberty are the nation's only undefeated teams.

After leading just 31-23 at halftime, SDSU opened it up early in the first half. Flynn hit two long 3-pointers, including one that banked in, and Feagin also hit a shot from behind the arc. Wetzell, a New Zealander, made three close in shots to help the Aztecs take a 50-31 lead.

Kyle Colvin scored 13 points and Junior Ballard had 12 for the Mustangs. Alimamy Koroma had 12 rebounds.

The Aztecs frittered away an early 18-8 lead and let the Mustangs go ahead 23-22 on Koroma's two free throws with 2:41 before halftime. The Mustangs also got 3-pointers by Colvin and Ballard in surprising the Aztecs.

SDSU turned it on in the final 1:40 to take a 31-23 halftime lead. After Matt Mitchell missed a 3-pointer, Koroma rebounded but Wetzell stole the ball and scored. Flynn and Schakel had layups before Mitchell followed Flynn's missed 3 with a slam dunk, was fouled and made the free throw.

SDSU forced a season-high 23 turnovers.

	FG	3FG	FT	R	F	TP	A	TO	S	В	MP
*	1-2	0-0	3-4	2	3	5	1	0	0	0	21
*	0-6	0-1	3-4	12	3	3	0	3	1	1	25
*	0-3	0-0	3-6	1	0	3	2	3	1	1	25
*	3-10	1-4	0-0	4	2	7	0	3	0	3	23
*	4-12	1-5	3-3	5	3	12	0	3	0	0	28
	0-2	0-1	1-2	2	3	1	2	1	0	0	15
	0-2	0-2	0-0	2	3	0	0	0	0	0	8
	2-2	2-2	0-0	0	0	6	0	1	0	0	4
	0-0	0-0	0-0	0	1	0	1	0	0	0	3
	0-1	0-0	0-2	3	1	0	0	0	0	0	4
	3-5	1-3	0-0	0	3	7	1	1	0	1	20
	5-7	3-5	0-1	6	4	12	1	7	0	2	24
				3				1			
	18-52	8-23	13-22	40	26	57	8	23	2	8	200
		3FG		R	F	TP	A	TO	S	B	MP
*	5-10	0-1	2-6	8		12	0	2	0	2	27
*	2-2	0-0	0-0	4	2	4	0	1	2	0	14
*	2-7	1-5	2-2	1	3	7	4	2	0	0	26
*	4-8	1-4	3-4	7	2	12	0	0	0	0	20
*	4-12	3-8	3-4	5	1	14	7	3	0	5	35
	0-1	0-1	0-2	2	0	0	2	1	0	0	7
	1-4	0-3	0-0	0	1	2	2	0	0	1	15
	2-3	1-2	2-2	5	1	7	1	1	0	0	16
	2-7	0-3	4-5	1	2	8	0	1	1	2	25
	0-0	0-0	0-0	0	0	0	0	0	0	0	1
	0-0 0-0	0-0 0-0		0 0	0 0	0 1	0 1	0 0	0 0	0 0	1
				•	-	•	-	•	-	-	
	* * * * * *	* 1-2 * 0-6 * 0-3 * 3-10 * 4-12 0-2 2-22 0-0 0-1 3-5 5-7 18-52 State FG * 5-10 * 2-7 * 2-7 * 4-8 * 4-12 0-1 1-4 * 2-3	* 1-2 0-0 * 0-6 0-1 * 3-10 1-4 * 4-12 1-5 0-2 0-1 0-2 0-2 2-2 2-2 0-0 0-0 0-1 0-0 3-5 1-3 5-7 3-5 * 5-10 0-1 * 2-2 0-0 * 5-10 0-1 * 2-2 0-0 * 5-10 0-1 * 4-8 1-4 * 4-12 3-8 0-1 0-1 1-4 -3 2-3 -4 * 4-12 3-8 0-1 0-1 1-4 -3 2-3 -2 1-5 * -1 -1 -1 -1 -1 -1 -1 -1 -1 -1	* 1-2 0.0 3.4 * 0.6 0.1 3.4 * 0.3 0.0 3.6 * 3.10 1.4 0.0 * 4.12 1.5 3.3 0.2 0.1 1.2 0.2 0.2 0.0 2.2 2.2 0.0 0.4 0.0 0.0 0.1 0.0 0.2 3.5 1.3 0.0 5.7 3.5 0.1 * 5.10 0.1 2.6 * 5.2 0.0 0.0 * 2.7 1.5 2.2 State FG 3FG FI * 5.10 0.1 2.6 * 4.8 1.4 3.4 * 4.12 3.8 3.4 0.1 0.1 0.1 0.2 * 4.8 1.4 3.4							

Totals 25-60 6-2717-27 37 18 73 17 11 3 11 200

Halftime: San Diego State 31, Cal Poly 23. FG%: San Diego State 41.7, Cal Poly 34.6. 3FG%: Cal Poly 34.8, San Diego State 22.2. FT%: San Diego State 63.0, Cal Poly 59.1. Officials: Chris Rastatter, Mike Scyphers, Brady Chelette. Technicals: none.



GAME 14 No. 13 San Diego State 61 Fresno State 52

> Jan. 1, 2020 | San Diego, Calif. Viejas Arena | Att.: 12,414

SAN DIEGO -- Undefeated and 13th-ranked San Diego State passed the first test of its toughest stretch of the season when it outlasted old friend Justin Hutson and undermanned Fresno State.

Malachi Flynn scored 16 points and Matt Mitchell had 15 for SDSU, which beat the Bulldogs 61-52 Wednesday to remain one of two undefeated teams nationally.

Mitchell had three big baskets in the second half in his first start of the season and Flynn, a transfer guard, scored his 1,000th career point as SDSU (14-0, 3-0 Mountain West) remains on its hottest start in nine seasons. The Aztecs haven't been this good since 2010-11, when they opened 20-0 behind Kawhi Leonard and reached the Sweet 16 for the first time before finishing 34-3.

SDSU and Auburn remain the nation's only undefeated teams. The Aztecs snapped a five-game losing streak to the Bulldogs, who had won their last three games at Viejas Arena.

Jarred Hyder scored 23 for Fresno State (4-10, 0-3), which was without leading scorer Nate Grimes, out with a wrist injury.

Mitchell, starting in place of sophomore forward Nathan Menshah (respiratory ailment) hit a long jumper just inside of nine minutes to go and then drained a 3-pointer for a 46-36 lead.

Earlier in the half, Mitchell had a nice spin-move layup followed by a free throw, and then Flynn made a pretty left-handed layup gave SDSU a 33-23 lead.

Joel Mensah had consecutive baskets to help give SDSU a cushion after the Bulldogs had pulled within five points with 13 minutes to play.

Flynn and KJ Feagin scored four points apiece during a 10-0 run at the end of the first half that gave the Aztecs a 25-17 lead after they struggled earlier against the Bulldogs.

Flynn started the run with a 3-pointer with 5:14 to go and added a free throw after a technical foul against Mustafa Lawrence. Flynn fed Feagin for a baseline reverse layup, Feagin hit a jumper and Trey Pulliam made a runner.

Fresno State had taken an early lead after 3-pointers by Hyder and New Williams.

Fresno Sta	te	FG	3FG	FT	R	F	TP	Α	TO	S	B	MP
Robinson	*	4-5	0-0	3-5	3	4	11	0	3	2	0	25
Diouf	*	1-2	0-0	0-0	3	4	2	0	3	1	0	16
Williams	*	2-12	1-5	0-0	5	0	5	0	3	0	2	38
Lawrence	*	2-7	1-4	0-0	2	1	5	0	2	0	1	15
Agau	*	1-7	0-3	0-0	8	3	2	1	4	0	0	33
Hyder		8-17	2-7	5-5	5	0	23	2	1	0	2	37
Holland		0-1	0-0	4-6	7	3	4	1	0	0	0	29
Rojas		0-1	0-1	0-0	0	0	0	0	0	1	0	7
Team					1				2			
Totals		18-52	4-20	12-16	34	15	52	4	18	4	5	200
San Diego	Sta	te FG	3FG	FT	R	F	TP	A	TO	s	B	MP
Wetzell	*	2-3	0-0	1-3	8	4	5	2	3	0	1	21
Mitchell	*						2	7	3	0		21
	*	3-6	1-1	8-9	6	4	15	1	3 3	1	1	35
	*	3-6 3-9	1-1 1-3	8-9 0-0	6 5			-		-		
Feagin Schakel					-	4	15	1	3	1	i	35
Feagin	*	3-9	1-3	0-0	5	4	15 7	1	3 5	1 0	1 0	35 35
Feagin Schakel Flynn	*	3-9 1-7	1-3 0-4	0-0 2-2	5 2	4 1 4	15 7 4	1 2 1	3 5 1	1 0 0	1 0 1	35 35 23
Feagin Schakel	*	3-9 1-7 6-13	1-3 0-4 1-2	0-0 2-2 3-3	5 2 5	4 1 4 0	15 7 4 16	1 2 1 1	3 5 1 1	1 0 0 0	1 0 1 0	35 35 23 33
Feagin Schakel Flynn Seiko	*	3-9 1-7 6-13 0-0	1-3 0-4 1-2 0-0	0-0 2-2 3-3 0-0	5 2 5 1	4 1 4 0 1	15 7 4 16 0	1 2 1 1 2	3 5 1 1 0	1 0 0 0 0	1 0 1 0 0	35 35 23 33 12
Feagin Schakel Flynn Seiko Pulliam	*	3-9 1-7 6-13 0-0 3-6	1-3 0-4 1-2 0-0 0-1	0-0 2-2 3-3 0-0 0-0	5 2 5 1 1	4 1 4 0 1 1	15 7 4 16 0 6	1 2 1 1 2 3	3 5 1 1 0 0	1 0 0 0 0	1 0 1 0 0 0	35 35 23 33 12 23
Feagin Schakel Flynn Seiko Pulliam Narain	*	3-9 1-7 6-13 0-0 3-6 0-1	1-3 0-4 1-2 0-0 0-1 0-1	0-0 2-2 3-3 0-0 0-0 0-0	5 2 5 1 1 0	4 1 4 0 1 1 0	15 7 4 16 0 6 0	1 2 1 1 2 3 0	3 5 1 0 0 0	1 0 0 0 0 0 0	1 0 1 0 0 0 0	35 35 23 33 12 23 23 2

Halftime: San Diego State 25, Fresno State 17. FG%: San Diego State 44.9, Fresno State 34.6. **3FG%**: San Diego State 25.0, Fresno State 20.0. FT%: San Diego State 82.4, Fresno State 75.0. Officials: Randy McCall, Eric Curry, Bo Boroski. Technicals: Mustafa Lawrence (Fresno State).



Jan. 4, 2020 | Logan, Utah Dee Glen Smith Spectrum | Att.: 10,017

LOGAN, Utah -- Stout defense is a cornerstone of success for San Diego State this season. It certainly helped the No. 13 Aztecs extend their unbeaten start in a tough road environment.

Malachi Flynn scored 22 points, Matt Mitchell added 19 and San Diego State beat Utah State 77-68 on Saturday night to improve to 15-0. The Aztecs own the nation's longest winning streak. Auburn is the only other undefeated Division I team.

San Diego State (15-0, 4-0 Mountain West) snapped the Aggies' 15-game home winning streak and beat them for the 12th time in the last 14 meetings. The Aztecs shot 51% from the field and scored 13 points off 11 turnovers.

Sam Merrill had 26 points and Neemias Queta added 15 points and 14 rebounds for the Aggies. Utah State (13-4, 2-2) lost back-to-back games for the first time since coach Craig Smith took over the program before the start of the 2018-19 season.

Consecutive 3-pointers from Flynn and Mitchell sparked a 10-1 run that helped the Aztecs take a 21-12 lead with 7:18 left in the first half. Flynn's outside basket barely beat the shot-clock buzzer before a media timeout. Utah State enabled the run by going more than five minutes without scoring.

San Diego State made six straight baskets to stay in front after the Aggies started to hit shots. Trey Pulliam capped the stretch with a jumper to give the Aztecs their largest first-half lead at 34-23.

Many of their first-half baskets came after executing high ball screens to perfection. San Diego State forced Utah State to defend late into the shot clock on possession after possession.

The Aztecs eventually built a 16-point lead early in the second half, going up 53-37 when Jordan Schakel buried a 3-pointer to cap a string of three straight San Diego State baskets.

Diogo Brito and Merrill nailed successive 3s to spark a 12-3 run. Queta finished it off with a dunk that cut the Aztecs' lead to 56-49.

Mitchell scored back-to-back baskets to keep the Aggies from getting closer. They helped San Diego State open a 63-50 lead with 5:41 left.

San Diego State outrebounded Utah State 34-30 and had four players with at least five rebounds. Mitchell led the way with a team-high seven. The Aztecs have finished with more rebounds than 11 of their 15 opponents this season.

San Diego	Sta	te FG	3FG	FT	R	F	TP	Α	TO	S	B	MP
Wetzell	*	5-11	0-1	0-2	3	4	10	1	4	0	0	30
Mitchell	*	7-11	3-4	2-2	7	4	19	1	2	1	2	32
Feagin	*	2-8	1-4	1-2	5	3	6	2	2	1	1	32
Schakel	*	4-6	3-4	0-0	2	1	11	0	2	0	0	31
Flynn	*	5-9	2-5	10-10	5	3	22	4	2	0	1	31
Seiko		0-1	0-1	0-0	2	2	0	0	0	0	0	12
Pulliam		3-5	0-0	1-1	1	1	7	5	2	0	1	22
Narain		1-2	0-1	0-0	4	2	2	0	0	0	0	8
Mensah, J.		0-0	0-0	0-0	0	0	0	0	0	0	0	2
Team					3							
Totals	2	27-53	9-20	14-17	34	20	77	13	14	2	5	200
Utah Stat	е	FG	3FG	FT	R	F	TP	A	TO	S	В	MP
Bean	*	4-7	0-1	0-0	4	2	8	2	1	1	3	28
Queta	*	5-8	0-0	5-7	14	3	15	3	3	3	1	30
Merrill	*	8-21	3-12	7-8	1	3	26	1	2	0	2	38
n .									4		7	50
Porter	*	3-6	1-2	2-5	2	4	9	5	ĺ	Ö	Ó	36
Porter Miller	*	3-6 1-5	1-2 0-3		2	-					-	
				2-5	-	4	9	5	1	0	0	36
Miller		1-5	0-3	2-5 0-0	2	4 1	9 2	5	1 1	0 0	0	36 29
Miller Bairstow		1-5 1-1	0-3 1-1	2-5 0-0 0-0	2 0	4 1 0	9 2 3	5 2 0	1 1 0	0 0 0	0 0 0	36 29 4
Miller Bairstow Anderson		1-5 1-1 0-2	0-3 1-1 0-1	2-5 0-0 0-0 0-0	2 0 0	4 1 0 0	9 2 3 0	5 2 0 1	1 1 0 0	0 0 0 0	0 0 0 0	36 29 4 6
Miller Bairstow Anderson Brito		1-5 1-1 0-2 1-3	0-3 1-1 0-1 1-3	2-5 0-0 0-0 0-0 2-4	2 0 0 5	4 1 0 0 3	9 2 3 0 5	5 2 0 1 2	1 1 0 0 3	0 0 0 0	0 0 0 0 1	36 29 4 6 23

Halftime: San Diego State 34, Utah State 27. F6%: San Diego State 50.9, YUtah State 42.6. 3F6%: San Diego State 45.0, Utah State 26.1. FT%: San Diego State 82.4, Utah State 66.7. Officials: Tony Padilla, Michael Irving, Rick O'Neill. Technicals: none.





GAME 16 No. 7 San Diego State 72 Wvomina 52

Jan. 8. 2020 | Laramie, Wvo. Areng-Auditorium | Att.: 2.941

LARAMIE, Wyo. -- The seventh-ranked and undefeated San Diego State Aztecs were ready for whatever awaited them in Laramie.

They planned ahead to deal with the 7,220-foot elevation, which can sap a player's strength. They had no intention of being upset by the Wyoming Cowboys, who have beaten ranked Aztecs teams before, but not this night.

Malachi Flynn scored 19 points, Yanni Wetzell added 17 and the the Aztecs beat Wyoming 72-52 on Wednesday night to remain one of the nation's two undefeated teams

San Diego State (16-0, 5-0 Mountain West) continued its hottest start since 2010-11, when it opened 20-0 behind Kawhi Leonard and reached the Sweet 16 for the first time, finishing a school-record 34-3.

Jordan Schakel added 11 points for the Aztecs, whose 16-game winning streak is the longest in the country. San Diego State and Auburn are the nation's only undefeated teams. Auburn beat Vanderbilt on Wednesday night to improve to 14-0.

To combat the elevation, coach Brian Dutcher had the Aztecs return home Sunday after winning at Utah State on Saturday night. They then took a charter flight to Wyoming on Tuesday night.

The plan worked. San Diego State was a little sloppy early and let Wyoming get within three points on Hunter Maldonado's 3-pointer with just less than eight minutes left in the first half.

San Diego State then closed the half on a 14-6 run to take a 32-21 lead. Wetzell arabbed Flynn's missed 3 for a dunk and then fed Adam Seiko for a layup. Schakel hit two 3-pointers while Seiko and Flynn each added a bucket.

San Diego State lost the last two times it played in Laramie while in the Top 25, 68-62 as the fifth-ranked team on Feb. 11, 2014, and 58-45 as No. 15 on lan 19 2013

Flynn, Schakel and KJ Feagin each hit a 3-pointer in the first four minutes of the second half to push the lead to 47-30

Hunter Maldonado scored 18 points for Wyoming (5-11, 0-5), the

conference's last-place team. Hunter Thompson added 15 for the Cowboys, who lost their third straight.

The short-handed Aztecs continued to be without Nathan Mensah (respiratory ailment) and Aguek Arop (shoulder), and Joel Mensah was sidelined with back spasms.

San Diego	Sto	ite FG	3FG	FT	R	F	TP	A	TO	S	B	MP
Wetzell	*	7-7	0-0	3-3	4	2	17	2	2	0	1	26
Mitchell	*	1-7	0-3	3-3	8	1	5	1	0	0	0	27
Feagin	*	3-5	1-2	0-0	2	3	7	1	4	0	1	22
Schakel	*	3-7	3-6	2-2	7	2	11	1	1	0	2	28
Flynn	*	7-15	2-7	3-3	3	0	19	4	1	0	3	33
Johnson		1-1	1-1	2-2	1	0	5	0	0	0	0	6
Seiko		2-4	1-3	0-0	0	1	5	2	0	0	0	19
Pulliam		0-0	0-0	1-2	1	2	1	2	0	0	1	22
Narain		1-1	0-0	0-0	2	2	2	0	1	0	0	15
Giordano		0-1	0-1	0-0	0	1	0	0	0	0	0	2
Team						2						
Totals		25-48	8-23	14-15	30	14	72	13	10	0	8	200
Wyoming		FG	3FG	FT	R	F	TP	A	TO	S	B	MP
Thompson	*	6-13	1-4	2-3	5	2	15	0	3	2	0	31
Hendricks	*	0-5	0-4	3-4	5	2	3	3	1	0	0	38
Banks	*	1-1	0-0	0-0	3	0	2	1	1	0	0	18
Foster	*	2-7	1-5	2-3	5	2	7	0	3	0	1	33
Maldonado	*	6-20	3-7	3-4	7	4	18	2	2	0	2	37
Marble		2-4	0-1	2-2	0	4	6	0	0	0	1	24
Fronstrom		0-0	0-0	0-0	0	0	0	0	0	0	0	1
Taylor		0-0	0-0	1-2	1	0	1	0	1	0	0	9
Milton		0-1	0-1	0-0	0	0	0	1	0	0	0	9
Team					1							
Totals		17-51	5-22	13-18	27	14	52	7	11	2	4	200

Halftime: San Diego State 32, Wyoming 21. FG%: San Diego State 52.1, Wyoming 33.3. 3FG%: San Diego State 34.8, Wyoming 22.7. FT%: San Diego State 93.3, Wyoming 72.2. **Officials:** Bob Staffen, Keith Kimble, Kelly Pfeifer. **Technicals:** Matt Mitchell (San Diego State),



GAME 17 No. 7 San Diego State 83 **Boise State 65**

> Jan. 11, 2020 | San Diego, Calif. Viejas Arena | Att.: 12,414

SAN DIEGO -- With Viejas Arena rocking like it did during Kawhi Leonard's short stay at San Diego State, KJ Feagin and the No. 7 Aztecs knocked out Boise State in the opening minutes.

Feagin made three 3-pointers in the first seven minutes and Malachi Flynn added two, helping the Aztecs race to a 14-point lead. They never let up, beating the Broncos 83-65 on Saturday night to remain undefeated and continue chasing school history.

Feagin scored 16 of his season-high 23 points in the first half, Yanni Wetzell added 20 and Flynn had 19 for the Aztecs (17-0, 6-0 Mountain West). San Diego State and Auburn remain the nation's only undefeated teams.

"From the first jumper I knew that it was going to be one of those breakout games," said Feagin, a graduate transfer from Santa Clara. "I'm just happy to get out of that slump I was in, so now it's about stringing some good games along and not letting it be just one out of the few games that I play well."

Feagin made four 3-pointers to help SDSU to a 48-25 halftime lead.

"KJ Feagin showed up offensively," coach Brian Dutcher said. "He's been good all year so everybody's been waiting for the breakout game and this is definitely the breakout aame."

SDSU continued its hottest start since 2010-11, when it opened 20-0 behind Leonard and reached the Sweet 16 for the first time before finishing a school-record 34-3

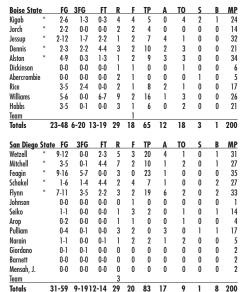
RJ Williams scored 16 for Boise State (11-7, 3-3).

The Aztecs gave the sellout crowd plenty to cheer about. After they took a 23-9 lead, BSU pulled within eight points on Williams' slam dunk, but the Aztecs answered with an 18-2 run to blow it open.

Feagin made consecutive shots for a 33-19 lead, Jordan Schakel drained a 3 and Wetzell had a lavup. Flynn and Wetzell made impressive shots on consecutive possessions for a 45-21 lead. Flynn dribbled between his legs, stepped back and hit a long 3. Wetzell made a post-up hook.

Feagin matched his season high of 13 with more than 6 1/2 minutes left in the first half. His previous season high was against Grand Canyon on Nov. 13. BSU tied its season-high with 18 turnovers.

"They just blitzkrieged us," Boise State coach Leon Rice said. "We tried to help on the post a little bit and whack, whack, whack, three 3s.



Halftime: San Diego State 48, Boise State 25. FG%: San Diego State 52.5, Boise State 47.9. 3FG%: San Diego State 47.4, Boise State 30.0. FT%: San Diego State 85.7, Boise State 68.4. Officials: Gregory Nixon, Deldre Carr, Brad Gaston. Technicals: none.



GAME 18 No. 7 San Diego State 64 Fresno State 55

> Jan. 14. 2020 | Fresno, Calif. Save Mart Center | Att.: 6,773

FRESNO, Calif. -- San Diego State won't make any scoring highlight reels with games like their one against Fresno State, yet the Aztecs might make it deep into the NCAA Tournament. In a contest in which they had no 3-point game, the No. 7 the Aztecs relied on a suffocating defense to shut down Fresno State 64-55 on Tuesday night.

San Diego State (18-0, 7-0 Mountain West Conference) remains one of two unbeaten teams in Division 1, along with Auburn. The Aztecs extended two nation-leading streaks: 18 consecutive victories, and nine straight road or neutral-site wins.

"I was leaving the hotel (earlier) and saw Clemson beat Duke on the road," Aztecs coach Brian Dutcher said. "I told these guys, 'Everyone knows you're ranked and they bring their best effort. Enjoy every one of them. What you're doing is not easy. Winning on the road is the hardest thing in basketball. Your perfect record on the road is unheard of."

San Diego State hasn't been 18-0 since the 2010-11 team advanced to the Sweet 16. The Aztecs experienced just their fifth victory by single digits, due in part to an offense that missed 15 of 18 3-point attempts and had no offensive rebounds in the first 30 minutes.

"Both teams did a good job on defense, said guard Malachi Flynn, who led all scorers with 20 points. "They did a really good job of making us make shots.

It took a 7-0 run in the final 5:32 of the first half to give the Aztecs a 26-21 lead at the break, and a meandering 11-6 run to open the second half for a 37-27 lead. The latter run was punctuated by Flynn's midcourt steal and layup. A 10-point lead qualified as a blowout, the way the Aztecs play defense

Fresno State (5-12, 1-5) shot 28.6% in the first half, and 36.4% overall.

"Points were hard to come by." Dutcher said. "You have to love the aame to enjoy that game. We can suffer through bad offense because our defense is so good. We may struggle shooting but we're going to be in the game because our defense never falters.

"Defense travels,"he said

Orlando Robinson led the Bulldogs with 18 points.

					_	_					_	
<u>San Diego</u>	Sto		3FG	FT	R	F	TP	A	TO	S	B	MP
Wetzell	*	7-14	0-1	3-3	6	3	17	2	1	1	0	36
Mitchell	*	3-7	1-5	3-4	8	5	10	0	2	1	0	31
Feagin	*	3-7	1-3	0-0	5	0	7	2	2	1	0	35
Schakel	*	0-3	0-2	0-0	0	2	0	1	0	0	0	22
Flynn	*	7-14	1-6	7-7	5	3	22	2	3	0	1	40
Seiko		0-1	0-1	0-0	0	0	0	0	0	0	0	6
Arop		2-2	0-0	0-0	1	0	4	1	0	0	0	9
Pulliam		1-2	0-0	0-0	3	0	2	1	1	0	0	12
Narain		1-1	0-0	0-0	0	1	2	0	1	0	0	9
Team						3						
Totals		24-51	3-18 1	3-14	31	14	64	9	10	3	1	200
Fresno Sto	ite	FG	3FG	FT	R	F	TP	Α	TO	S	В	MP
Robinson	*	6-12	0-1	6-6	6	2	18	2	3	1	2	33
Grimes	*	1-5	0-1	2-2	7	2	4	0	1	0	0	30
Williams	*	5-8	3-5	2-3	1	3	15	2	0	0	1	32
Hyder	*	1-8	0-1	0-0	4	2	2	2	1	0	0	34
Holland	*	1-3	1-3	0-0	5	2	3	0	2	0	0	28
Blackwell		1-4	0-3	0-0	3	0	2	1	3	0	1	19
Campbell		5-15	1-3	0-0	4	2	11	0	1	1	0	24
Team			-		2							
Totals		20-55	5-171	0-11	32	13	55	7	12	2	4	200

Halftime: San Diego State 26, Fresno State 21, FG%: San Diego State 47, 1, Fresno State 36.4. 3FG%: Fresno State 29.4, San Diego State 16.7. FT%: San Diego State 92.9, Fresno State 90.9. Officials: Randy McCall, Verne Harris, Michael Irving. Technicals: none



GAME 19 No. 7 San Diego State 68 Nevada 55

Jan. 18, 2020 | San Diego, Calif. Viejas Arena | Att.: 12,414

SAN DIEGO -- San Diego State home basketball games are starting to feel like they did back in the Kawhi Leonard era, when a packed Viejas Arena rocked and the Aztecs reached the Sweet 16 for the first time.

This time, it's a trio of transfers leading the No. 7 Aztecs back into national prominence. New Zealander Yanni Wetzell stepped up with 17 points and a career-high 16 rebounds Saturday night for SDSU, which got hot in the second half and beat Nevada 68-55 to remain the nation's only undefeated team.

The Aztecs pulled within one of the best opening streak in school history, a 20-0 run led by Leonard in 2010-11. That team finished a school-best 34-3.

With fellow big man Nathan Mensah missing his sixth straight game with a respiratory ailment, Wetzell had his best game with SDSU.

"I was just that much more extra aggressive," said Wetzell, a graduate transfer from Vanderbilt. "We were down a couple at half and I knew that as a fifth-year senior I had to step up and try to lead these guys a little. I was just trying to be as aggressive as I can on the boards."

Wetzell's only mistake, it seemed, was an inadvertent tip-in that gave Nevada its only points during a 17-2 Aztecs run in the second half.

Malachi Flynn scored 14 points for San Diego State (19-0, 8-0 Mountain West), and Jordan Schakel had 12. Matt Mitchell added 11 points.

Trailing 35-33 at halftime, SDSU changed up its ball-screen defense and staggered Nevada to send a charge through Viejas Arena.

Jalen Harris, the Mountain West's second-leading scorer, had 16 of his 19 points in the first half for Nevada (11-8, 4-3), which withered offensively in the . second half. Jazz Johnson scored 13.

Nevada shot 14.7% in the second half and 28.1% for the game.

SDSU trailed 35-33 at halftime, but grabbed control in the opening minutes of the second half. Wetzell fed Schakel for a 3, Mitchell had a reverse layup and Flynn made a layup for a 40-35 lead, forcing Alford to take a timeout and firing up the crowd.

Nevada tied it at 40 when Johnson made a layup and then hit a 3.

But SDSU quickly jumped to an eight-point lead on Mitchell's bucket off a rebound, a free throw by KJ Feagin, a corner 3 by Mitchell and a jumper by Wetzell

SDSU shut down the Wolf Pack after that.

It was just the second time this season SDSU trailed at halftime.

Nevada		FG	3FG	FT	R	F	TP	A	TO	S	В	MP
Robinson	*	0-3	0-0	4-5	2	1	4	3	0	1	1	19
Reyes	*	0-0	0-0	0-0	3	2	0	0	0	1	0	11
Harris	*	7-16	5-10	0-0	7	0	19	3	5	0	0	38
Drew	*	1-10	0-3	1-2	9	4	3	2	3	0	1	33
Johnson	*	4-12	3-8	2-3	3	2	13	1	3	0	1	36
Zouzoua		1-6	0-3	0-0	3	1	2	0	0	0	0	19
Milling		1-3	1-1	2-3	0	0	5	1	0	0	0	12
Meeks		1-4	1-3	0-0	0	2	3	0	1	0	1	15
Hymes		1-3	0-0	2-2	5	2	4	0	2	0	1	17
Team					3	*2						
Totals		16-57	10-28	11-15	35	14	55	10	14	2	5	200
San Diego	o Sta	ite FG	3FG	FT	R	F	TP	A	TO	s	В	MP
Wetzell	*	7-13	2-2	1-1	16	1	17	2	2	2	1	33
Mitchell	*	4-10	2-7	1-2	3	3	11	2	1	1	0	28
Feagin	*	2-7	1-2	1-2	2	2	6	3	2	1	2	27
		L-1	1-7	1-7								
Schakel	*	3-7	3-6	3-3	3	Ō	12	Ő	ĩ	0	Ō	32
	*				-	-	-	-	-		-	
Schakel		3-7	3-6	3-3	3	Õ	12	Ō	ī	0	0	32

Totals	23-60	10-27	12-15	42	15	68	14	12	5	5	200
Team				4							
Mensah, J.	0-0	0-0	0-0	0	2	0	0	0	1	0	3
Barnett	0-0	0-0	0-0	0	1	0	0	1	0	0	1
Giordano	0-0	0-0	0-0	0	0	0	0	0	0	0	1
Pulliam	2-4	0-1	0-0	0	0	4	0	1	0	1	13
Arop	1-4	0-0	2-2	6	2	4	0	0	0	0	12
Seiko	0-2	0-2	0-0	- 1	0	0	0	0	0	0	14

Halftime: Nevada 35, San Diego State 33. FG%: San Diego State 38.3, Nevada 28.1. 3FG%: Nevada 37.0, Sasn Diego State 35.7. FT%: San Diego State 80.0, Nevada 73.3 Officials: John Higgins, Casey McClellan, Brad Ferrie. Technicals: none. - points scored by the other team (wrong basket)



GAME 20 No. 4 San Diego State 72 Wyoming 55

> Jan.21, 2020 | San Diego, Calif. Viejas Arena | Att.: 12,414

SAN DIEGO -- Malachi Flynn scored 18 points and Yanni Wetzell dominated inside with 14 points for No. 4 San Diego State, which used a suffocating defense to beat Wyoming 72-55 Tuesday night and match the best start in school history at 20-0

The Aztecs (20-0, 9-0 Mountain West), the nation's only unbeaten team, equaled the 20-0 start by the 2010-11 team led by Kawhi Leonard. That team reached the Sweet 16 for the first time in school history before finishing 34-3.

SDSU also matched the longest winning streak in school history, set with that opening run in 2010-11 and matched by the 2013-14 team, which also reached the Sweet 16

Matt Mitchell scored 15 and Jordan Schakel 11 for SDSU.

Jake Hendricks scored 20 for Wyoming (5-16, 0-9), which lost its seventh straiaht aame.

The Aztecs played tight defense from the start, sparking an offensive outburst that gave them a 20-9 lead. Flynn and Mitchell hit early 3-pointers and Flynn stole the ball for a coast-to-coast slam dunk. Mitchell had a three-point play and a 3-point shot.

Coach Brian Dutcher rested four starters midway through the first half, allowing Wyoming to close to 20-15 after Hendricks scored nine straight points, making two 3-pointers and making three free throws after he was fouled taking a shot from behind the arc.

With all five starters back in after a timeout, SDSU went on an 11-2 run to pull away. Flynn started it with a step-back jumper and Wetzell had three layups, including one after a steal by Flynn. Jordan Schakel added a 3.

SDSU led 32-19 at halftime. POLL IMPLICATIONS

SDSU moved up three spots to No. 4 in The Associated Press Top 25 on Monday, matching the highest position in school history. The Aztecs were No. 4 briefly in 2011 before their 20-game winning streak ended with a loss at BYU, and they dropped to No. 7.

BIG PICTURE

San Diego State: The Aztecs remain without center Nathan Mensah, who missed his seventh straight game with a respiratory ailment.

Wyoming		FG	3FG	FT	R	F	TP	A	TO	s	В	MP
Thompson	*	2-4	0-1	0-0	1	4	1	0	2	0	0	22
Hendricks	*	6-15	5-12	3-3	4	1	20	1	0	1	0	37
Banks	*	1-1	0-0	0-1	2	0	2	2	2	0	0	16
Foster	*	0-4	0-2	0-0	0	1	0	1	1	0	0	14
Maldonado	*	3-6	0-0	1-2	4	3	7	4	7	2	0	38
Marble		4-9	1-4	3-4	5	2	12	1	1	1	0	33
Taylor		1-1	0-0	6-6	2	4	8	2	2	1	0	25
Milton		1-1	0-0	0-0	2	2	2	0	0	0	0	8
Porter		0-1	0-1	0-0	0	1	0	0	0	0	1	2
Fronstrom		0-0	0-0	0-0	1	0	0	0	0	0	0	5
Team					6				1			
Totals		18-42	6-201	3-16	27	18	55	11	16	5	1	200
San Diego	Sta	nte FG	3FG	FT	R	F	TP	A	TO	s	В	MP
Wetzell	*	6-8	0-0	2-4	4	1	14	2	2	0	1	32
Mitchell	*	5-7	3-4	2-2	3	4	15	0	2	1	0	21
Feagin	*	2-6	1-4	0-0	2	0	5	5	3	1	0	33
Schakel	*	4-8	2-6	1-1	1	2	11	0	0	1	0	27
Flynn	*	6-11	2-4	4-4	5	1	18	5	1	4	0	35
Seiko		1-2	1-2	1-2	1	2	4	0	0	0	0	13
Arop		0-0	0-0	0-0	1	1	0	0	1	1	0	5
Pulliam		0-1	0-0	2-2	1	2	2	2	0	0	0	23
Narain		1-3	0-0	1-2	1	3	3	0	1	0	0	6
Mensah, J.		0-0	0-0	0-0	1	0	0	0	0	0	1	2
Johnson		0-0	0-0	0-0	1	0	0	0	0	0	0	2
Giordano		0-0	0-0	0-0	0	0	0	0	0	0	0	1
Barnett		0-0	0-0	0-0	0	0	0	0	0	0	0	1
Team						3						
Totals		25-46	9-20 1	3-17	24	16	72	14	10	8	2	200

Halftime: San Diego State 32, Wyoming 19. FG%: San Diego State 54.3, Wyoming 42.9. 3FG%: San Diego State 45.0, Wyoming 30.0. FT%: Wyoming 76.5, San Diego State 81.3. Officials: David Hall, Eric Curry, Mike Reed. Technicals: none.

Individual Season Records



AIN WEST-RECORD 11 CONFERENCE CHAMPIONSHIPS

San Diego State's all-time season records are listed below. The number beneath Rk. indicates the ranking on the all-time records list since SDSU started playing basketball in 1921 or since the statistic was created unless otherwise noted. Beneath the DI column is the ranking since San Diego State started competing at the Division I level in 1970-71. A complete key can be found at the end of this list.

Poi	nts			
Rk	DI	Name	Pts.	Yr.
1.	1.	Michael Cage (Sr.)	686	84
2.	2.	Brandon Heath (Sr.)	637	07
3.	3.	Xavier Thames (Sr.)	633	14
4.	4.	Anthony Watson (Sr.)	630	86
5.	5.	Brandon Heath (Jr.)	607	06
6.	-	Bob Brady (Jr.)	585	53
7.	6.	Jamaal Franklin (Jr.)	560	13
8.	7.	Randy Holcomb (Sr.)	558	02
9.	8.	Jamaal Franklin (So.)	557	12
		Kawhi Leonard (So.)	557	11
11.	10.	Michael Cage (Jr.)	547	83
12.	11.	Anthony Watson (Jr.)	544	85
13.	12.	Devin Watson (Sr.)	543	19
14.	13.	Jalen McDaniels (So.)	541	19
15.	14.	Chase Tapley (Jr.)	537	12
16.	15.	Brandon Heath (So.)	532	05
		Kim Goetz (Sr.)	532	79
18.	-	Tony Pinkins (Sr.)	529	57
19.	-	Bernie Finlay (Sr.)	522	60
	-	Tony Pinkins (Jr.)	522	56
21.	17.	Shawn Jamison (Jr.)	520	90
		Steve Copp (Sr.)	520	76
23.	19.	Tony Bland (Jr.)	519	02
24.	20.	Mohamed Abukar (Sr.)	505	07
25.	21.	Kyle Spain (Sr.)	504	09
26.	22.	Marcus Slaughter (Jr.)	494	06
		Al Faux (Sr.)	494	02
		Marty Dow (Sr.)	494	91
29.	25.	Tony Bland (Sr.)	493	03

Scoring Average

Rk	<u> </u>	Name (Class)	PPG	Yr.
1.	1.	Michael Cage (Sr.)	24.5	84
2.	2.	Anthony Watson (Sr.)	22.5	86
3.	-	Bob Brady (Jr.)	20.9	53
4.	3.	Kim Goetz (Sr.)	20.5	79
5.	-	Bernie Finlay (Sr.)	20.1	60
6.	-	Tony Pinkins (Sr.)	19.6	57
7.	4.	Michael Cage (Jr.)	19.5	83
8.	5.	Brandon Heath (Sr.)	19.3	07
9.	-	Bob Brady (Sr.)	18.7	54
10.	6.	Brandon Heath (Jr.)	18.4	06
	-	Von Jacobsen (So.)	18.4	69
12.	7.	Brandon Heath (So.)	18.34	05
13.	8.	Carlus Groves (Sr.)	18.27	94
14.	-	Tony Pinkins (Jr.)	18.0	56
15.	9.	Steve Copp (Sr.)	17.9	76
16.	10.	Marcus Slaughter (So.)	17.8	05
17.	11.	Will Connelly (So.)	17.7	75
18.	12.	Jason Richey (Jr.)	17.6	97
19.	13.	Xavier Thames (Sr.)	17.58	14
20.	14.	Anthony Watson (Jr.)	17.5	85
21.	15.	Steve Malovic (Sr.)	17.44	79
22.	16.	Jamaal Franklin (So.)	17.41	12
23.	17.	Jason Richey (Sr.)	17.36	<u>98</u>
24.	18.	Zach Jones (Jr.)	17.1	81
25.	19.	Al Faux (Sr.)	17.0	02
		Marty Dow (Sr.)	17.0	91
27.	21.	Jamaal Franklin (Jr.)	16.97	13
28.	22.	Randy Holcomb (Sr.)	16.91	02
29.	23.	Kim Goetz (Jr.)	16.89	78
30.	24.	Shawn Jamison (Jr.)	16.8	<u>90</u>
31.	25.	Will Connelly (Jr.)	16.6	76

Rel	IUOC	nds		
Rk	DI	Name (Class)	Rebs.	Yr.
1.	-	Al Skalecky (Jr.)	394	67
2.	1.	Kawhi Leonard (So.)	380	11
3.	-	Al Skalecky (So.)	356	66
4.	2.	Michael Cage (Fr.)	355	81
5.	3.	Michael Cage (Jr.)	354	83
6.	4.	Michael Cage (Sr.)	352	84
7.	5.	Chris McMurray (Jr.)	350	72
8.	-	Tony Pinkins (Jr.)	346	56
9.	6.	Josh Davis (Sr.)	342	14
10.	-	Al Skalecky (Sr.)	340	68
11.	7.	Kawhi Leonard (Fr.)	336	10
12.	8.	Marcus Slaughter (Jr.)	329	06
13.	9.	Jamaal Franklin (Jr.)	312	13
14.	10.	Malcolm Thomas (Sr.)	301	11
15.	11.	Randy Holcomb (Sr.)	296	02
16.	12.	Aerick Sanders (Sr.)	295	04
17.	13.	Jalen McDaniels (So.)	281	19
18.	-	Eric Martensen (Jr.)	278	69
19.	-	Larry Meek (So.)	277	63
20.	14.	Marty Dow (Sr.)	274	91
21.	15.	Steve Malovic (Sr.)	265	79
22.	16.	Malcolm Thomas (Jr.)	260	10
23.	17.	Will Connelly (Jr.)	258	76
24.	18.	Joel Kramer (Jr.)	257	77
25.	19.	Michael Cage (So.)	256	82
26.	20.	Joel Kramer (Sr.)	255	78
27.	21.	Jamaal Franklin (So.)	252	12
		Leonard Allen (Sr.)	252	85
29.	23.	Jalen McDaniels (Fr.)	248	18
		Steve Copp (Sr.)	248	76
		Will Connelly (So.)	248	75

Rebound Average

Rk	DI	Name (Class)	RPG	Yr.
1.	-	Al Skalecky (So.)	13.7	66
2.	-	Al Skalecky (Jr.)	13.6	67
3.	1.	Michael Cage (Fr.)	13.1	81
4.	2.	Michael Cage (Jr.)	12.64	83
5.	-	Al Skalecky (Sr.)	12.59	68
6.	3.	Michael Cage (Sr.)	12.57	84
7.	4.	Chris McMurray (Jr.)	12.50	72
8.	-	Tony Pinkins (Jr.)	11.9	56
9.	5.	Marcus Slaugther (Jr.)	11.0	06
10.	-	Larry Meek (Sr.)	10.68	65
<u>11.</u>	-	Larry Meek (So.)	10.654	63
12.	6.	Kawhi Leonard (So.)	10.56	11
13.	7.	Chris McMurray (Sr.)	10.1	73
14.	8.	Josh Davis (Sr.)	10.06	14
15.	9.	Kawhi Leonard (Fr.)	9.9	10
16.	10.	Aerick Sanders (Sr.)	9.83	04
17.	11.	Steve Malovic (Sr.)	9.81	79
18.	12.	Jamaal Franklin (Jr.)	9.45	13
19.	13.	Marty Dow (Sr.)	9.4	91
20.	14.	Will Connelly (So.)	9.19	75
21.	15.	Joel Kramer (Jr.)	9.18	77
22.	16.	Steve Copp (Jr.)	9.15	75
23.	17.	Joel Kramer (Sr.)	9.11	78
24.	18.	Randy Holcomb (Sr.)	8.97	02
25.	19.	Marcus Slaughter (So.)	8.96	05
26.	20.	Will Connelly (Jr.)	8.90	76
27.	21.	Eddy Gordon (Fr.)	8.85	80
28.	22.	Michael Cage (So.)	8.83	82
<u>29.</u>	23.	Gary Schneider (Sr.)	8.80	71

Assists

30.

in existence	since	1972-73	season	
		10		

24. Larry Jones (Jr.)

31. 25. Steve Copp (Sr.)

8.7 72

8.6 76

Rk	Name (Class)	Asts.	Yr.
1.	Tony Gwynn (Jr.)	221	80
2.	Keith Smith (Jr.)	212	82
3.	Dean Decker (Sr.)	176	78
4.	Wesley Stokes (Jr.)	175	04
5.	Creon Dorsey (Jr.)	171	85
6.	Tony Gwynn (Sr.)	164	81
7.	Ray Leary (Sr.)	163	76
8.	Tony Gwynn (So)	153	79
9.	Richie Williams (So.)	151	07
10.	Raymond King (Fr.)	150	96
<u> </u>	Bryan Williams (Jr.)	148	88
12.	Devin Watson (Sr.)	142	19
13.	Arthur Massey (Sr.)	139	91
14.	Keith Smith (Sr.)	137	83
15.	Jeff Konek (Jr.)	132	84
16.	Dean Decker (Jr.)	131	
17.	Xavier Thames (So.)	128	12
18.	Richie Williams (Fr.)	127	06
19.	Richie Williams (Sr.)	126	09
20.	Michael Best (Sr.)	125	90
21.	Devin Watson (Jr.)	124	18
	Deandre Moore (So.)	124	03
23.	Deandre Moore (Sr.)	122	01
	Chad Nelson (Jr.)	122	96
25.	Mike Dodd (Sr.)	121	79

lss	ist	Ave	rage	;
ı exi	stenc	e since	1977-	73 seas

iii exisiei	ice since 1772-75 seuson		
Rk	Name (Class)	APG	Yr.
1.	Tony Gwynn (Jr.)	8.2	80
2.	Keith Smith (Jr.)	7.3	82
3.	Tony Gwynn (Sr.)	6.31	81
4.	Dean Decker (Sr.)	6.28	78
5.	Wesley Stokes (Jr.)	5.8	04
6.	Bryan Williams (Jr.)	5.8	88
7.	Keith Smith (Sr.)	5.71	83
8.	Tony Gwynn (So.)	5.67	79
9.	Ray Leary (Sr.)	5.6	76
10.	Creon Dorsey (Jr.)	5.5	85

Field Goals

Rk	DI	Name (Class)	FG	Yr.
1.	1.	Michael Cage (Sr.)	250	84
2.	2.	Anthony Watson (Sr.)	246	86
3.	3.	Kim Goetz (Sr.)	229	79
4.	4.	Brandon Heath (Sr.)	225	07
5.	5.	Anthony Watson (Jr.)	222	85
6.	6.	Randy Holcomb (Sr.)	220	02
7.	7.	Jalen McDaniels (So.)	212	19
8.	8.	Kawhi Leonard (So.)	211	11
9.	9.	Marty Dow (Sr.)	207	91
		Steve Copp (Sr.)	207	76
11.	11.	Kim Goetz (Jr.)	206	78
12.	12.	Brandon Heath (Jr.)	204	06
13.	13.	Shawn Jamison (Jr.)	203	90
14.	14.	Chase Tapley (Jr.)	200	12
		Aerick Sanders (Sr.)	200	04
16.	16.	Will Connelly (So.)	196	75

17.	17.	Steve Malovic (Sr.)	192	79
18.	18.	Michael Cage (Jr.)	191	83
19.	19.	Xavier Thames (Sr.)	188	14
20.	20.	Will Connelly (Jr.)	187	76
21.	21.	Mohamed Abukar (Sr.)	185	07
		Tony Bland (Jr.)	185	02
		Zach Jones (Jr.)	183	81
24.	24.	Tony Bland (Sr.)	180	03
25.	25.	Jimmy Harris (Sr.)	179	72

Field Goal Attempts

DI	Name (Class)	FGA	Yr.	
1.	Brandon Heath (Sr.)	534	07	
2.	Anthony Watson (Sr.)	520	86	
3.	Brandon Heath (Jr.)	481	06	
4.	Kawhi Leonard (So.)	475	11	
	Anthony Watson (Jr.)	475	85	
6.	Xavier Thames (Sr.)	457	14	
7.	Jalen McDaniels (So.)	455	19	
8.	Kim Goetz (Sr.)	451	79	
9.	Michael Cage (Sr.)	445	84	
10.	Chase Tapley (Jr.)	440	12	
11.	Brandon Heath (So.)	432	05	
12.	Chris McMurray (Jr.)	428	72	
13.	Randy Holcomb (Sr.)	426	02	
14.	Devin Watson (Sr.)	421	19	
15.	Steve Copp (Sr.)	417	76	
16.	Tony Bland (Jr.)	416	02	
17.	Jimmy Harris (Sr.)	413	72	
18.	Will Connelly (So.)	410	75	
19.	Jamaal Franklin (Jr.)	409	13	
20.	Kim Goetz (Jr.)	401	78	
21.	Jamaal Franklin (So.)	400	12	
22.	Will Connelly (Jr.)	397	76	
23.	Mohamed Abukar (Sr.)	392	07	
24.	Tony Bland (Sr.)	392	03	
25.	Trey Kell (So.)	390	16	

Field Goal Percentage min

min. 5 FGA per game					
Rk	DI	Name (Class)	Pct.	Yr.	
1.	-	Danny Newport (Fr.)	79.9	54	
2.	1.	Billy White (So.)	66.3	09	
3.	2.	Billy White (Fr.)	61.5	08	
4.	3.	Leon Carter (Sr.)	60.5	96	
5.	4.	Leonard Allen (Sr.)	60.1	85	
7.	5.	Kevin Betts (Sr.)	59.8	98	
8.	6.	Jerome Habel (Jr.)	59.6	07	
9.	7.	Jalen McDaniels (Fr.)	58.6	18	
10.	8.	Billy White (Jr.)	58.3	10	
11.	9.	Mitch McMullen (Sr.)	58.0	89	
12.	10.	Joe McNaull (So.)	57.9	92	
13.	11.	Von Jacobsen (Sr.)	57.3	71	
14.	12.	Marty Dow (Sr.)	57.2	91	
15.	13.	Michael Cage (Jr.)	57.0	83	
16.	14.	Kevin Betts (Jr.)	56.9	97	
17.	15.	Shawn Jamison (Jr.)	56.23	90	
18.	16.	Leonard Allen (So.)	56.20	83	
19.	17.	Billy White (Sr.)	56.18	11	
		Michael Cage (Sr.)	56.18	84	
21.	19.	Steve Malovic (Jr.)	56.0	78	
22.	20.	Michael Kennedy (Sr.)	55.93	85	
23.	21.	Leonard Allen (Jr.)	55.88	84	
24.	22.	Roy Kruiswyk (Sr.)	55.84	98	

1

Individual Season Records



 25.
 23.
 Michael Cage (Fr.)
 55.83

 26.
 24.
 Aerick Sanders (Sr.)
 55.4

 27.
 25.
 Myron Epps (Jr.)
 54.88

81

04

01

Three-Point Field Goals

in existe	nce since 1986-87 season		
Rk	Name (Class)	3FGs	Yr.
1.	Tony Ross (Fr.)	104	87
2.	Tony Ross (So.)	100	88
3.	Brandon Heath (Jr.)	98	06
4.	Devin Watson (Sr.)	89	19
5.	Brandon Heath (Sr.)	87	07
6.	John Sharper (Sr.)	79	06
7.	Chase Tapley (Jr.)	77	12
8.	D.J. Gay (Sr.)	73	11
9.	Jason Richey (Sr.)	72	98
10.	Trey Kell (So.)	71	16
11.	Chase Tapley (Sr.)	70	13
12.	Kyle Spain (Sr.)	67	09
13.	Al Faux (Sr.)	66	02
14.	Tony Ross (Jr.)	66	89
15.	Jason Richey (Jr.)	64	97
16.	Xavier Thames (Sr.)	61	14
	D.J. Gay (Jr.)	61	10
18.	Jeremy Hemsley (So.)	56	17
	Michael Best (Sr.)	56	90
20.	Josko Visnjic (Jr.)	55	98
21.	Agel Quinn (Sr.)	54	15
22.	James Rahon (So.)	53	11
23.	Max Hoetzel (So.)	52	17
24.	Jamaal Franklin (So.)	51	12
	Michael Best (Jr.)	51	89

Three-Point Field Goal Atts. in existence since 1986-87 season Rk Name (Class) 3FGA Y

Rk	Name (Class)	3FGA	<u>Yr.</u>
1.	Brandon Heath (Sr.)	247	07
2.	Brandon Heath (Jr.)	240	06
3.	Devin Watson (Sr.)	233	19
4.	Tony Ross (Fr.)	223	87
5.	Tony Ross (So.)	213	88
6.	D.J. Gay (Sr.)	204	11
7.	Jason Richey (Sr.)	202	98
8.	John Sharper (Sr.)	188	06
9.	Chase Tapley (Sr.)	186	13
10.	Trey Kell (So.)	185	16
11.	Josko Visnjic (Jr.)	179	98
	Jason Richey (Jr.)	179	97
13.	Chase Tapley (Jr.)	178	12
14.	Michael Best (Sr.)	173	90
15.	Kyle Spain (Sr.)	171	09
16.	Xavier Thames (Sr.)	164	14
17.	Al Faux (Sr.)	161	02
18.	D.J. Gay (Jr.)	160	10
	Brandon Heath (Fr.)	160	04
20.	Jamaal Franklin (So.)	157	12
21.	Tony Ross (Jr.)	153	89
22.	Derric Croft (Jr.)	152	94
23.	Brandon Heath (So.)	151	05
24.	Jeremy Hemsley (So.)	150	17
	Max Hoetzel (So.)	150	17
	Jamaal Franklin (Jr.)	150	13

Three-Point FG Percentage

 Rk
 Name (Class)
 Pct.
 Yr.

 1.
 Jason Hamilton (Fr.)
 50.0
 93

2.	Tony Ross (So.)	46.9	88
3.	Chad Nelson (Fr.)	46.7	94
4.	Tony Ross (Fr.)	46.6	87
5.	Richie Williams (So.)	45.8	07
6.	James Rahon (So.)	43.4	11
7.	Chase Tapley (Jr.)	43.3	12
8.	Tony Ross (Jr.)	43.1	89
9.	Michael Best (Jr.)	42.9	89
10.	Al Faux (Jr.)	42.1	01
11.	John Sharper (Sr.)	42.0	06
12.	Jordan Schakel (So	.) 41.5	19
13.	Al Faux (Sr.)	41.0	02
14.	Brady Trenkle (So.)	40.84	97
15.	Brandon Heath (Jr.)	40.83	06
16.	Steve Sir (Fr.)	40.4	03
17.	John Sharper (So.)	40.0	04
18.	Malik Pope (Jr.)	39.21	17
19.	Kyle Spain (Sr.)	39.18	09
20.	Deandre Moore (Jr.)	39.0	02
21.	Devin Watson (Jr.)	38.9	18
22.	Kyle Spain (Jr.)	38.6	08
23.	Trey Kell (So.)	38.4	16
24.	Jordan Schakel (Fr.)	38.3	18
25.	Devin Watson (Sr.)	38.2	19

Free Throws

IICC IIIIUWS				
Rk	DI	Name (Class)	FT	Yr.
1.	-	Bob Brady (Jr.)	213	53
2.	1.	Xavier Thames (Sr.)	196	14
3.	2.	Marcus Slaughter (Jr.)	192	06
4.	3.	Michael Cage (Sr.)	186	84
	-	Bernie Finlay (Sr.)	186	60
6.	4.	Jamaal Franklin (Jr.)	180	13
7.	-	Tony Pinkins (So.)	170	55
8.	5.	Michael Cage (Jr.)	165	83
	-	Tony Pinkins (Sr.)	165	57
10.	6.	Jamaal Franklin (So.)	160	12
	-	Tony Pinkins (Jr.)	150	56
12.	-	Bob Brady (Sr.)	145	54
13.	7.	Chad Nelson (Sr.)	142	97
14.	8.	Marcus Slaughter (So.)	141	05
15.	9.	Anthony Watson (Sr.)	138	86
16.	10.	Winston Shepard (Sr.)	137	16
		Kyle Spain (Sr.)	137	09
		Leonard Allen (Sr.)	137	85
19.	13.	Brandon Heath (So.)	132	05
20.	14.	John Martens (Sr.)	130	86
21.	15.	Jason Richey (Jr.)	122	97
		Chad Nelson (So.)	122	95
23.	17.	Tony Bland (Jr.)	120	02
24.	18.	Devin Watson (Sr.)	118	19
25.	19.	Lorrenzo Wade (Jr.)	116	08
		Mohamed Abukar (Sr.)	116	07
27.	21.	Shawn Jamison (Jr.)	114	<u>90</u>
28.	22.	Tony Bland (Sr.)	113	03
29.	23.	Trey Kell (Jr.)	111	17
		Zylan Cheatham (Fr.)	111	16
31.	25.	Kawhi Leonard (So.)	110	11

Free Throw Attempts

DI	Name (Class)	FTA	Yr.
1.	Marcus Slaughter (Jr.)	252	06
2.	Michael Cage (Sr.)	251	84
3.	Xavier Thames (Sr.)	235	14
4.	Shawn Jamison (Jr.)	232	90
5.	Jamaal Franklin (Jr.)	229	13
6.	Michael Cage (Jr.)	221	83
7.	Leonard Allen (Sr.)	204	85

Winston Shepard (So.)	202	14
Marcus Slaughter (So.)	202	05
Jamaal Franklin (So.)	200	12
Winston Shepard (Sr.)	194	16
John Martens (Sr.)	183	86
Anthony Watson (Sr.)	182	86
Mitch McMullen (Jr.)	181	88
Mitch McMullen (Sr.)	175	89
Lorrenzo Wade (Jr.)	173	08
Myron Epps (So.)	172	00
Tony Bland (Sr.)	171	03
Tony Bland (Jr.)	169	04
Malcolm Thomas (Jr.)	167	10
Randy Holcomb (Sr.)	167	02
Chad Nelson (Sr.)	166	97
Kyle Spain (Sr.)	164	09
Mike Mackell (Sr.)	164	03
Malcolm Thomas (Sr.)	162	11
	Jamaal Franklin (So.) Winston Shepard (Sr.) John Martens (Sr.) Mitch McMullen (Jr.) Mitch McMullen (Jr.) Mitch McMullen (Sr.) Lorenzo Wade (Jr.) Myron Epps (So.) Tony Bland (Sr.) Tony Bland (Jr.) Malcolm Thomas (Jr.) Randy Holcomb (Sr.) Chad Nelson (Sr.) Kyle Spain (Sr.)	Marcus Slaughter (So.) 202 Jamaal Franklin (So.) 200 Winston Shepard (Sr.) 194 John Martens (Sr.) 183 Anthony Watson (Sr.) 182 Mitch McMullen (Jr.) 181 Mitch McMullen (Jr.) 181 Mitch McMullen (Sr.) 175 Lorrenzo Wade (Jr.) 173 Myron Epps (So.) 172 Tony Bland (Sr.) 169 Malcolm Thomas (Jr.) 167 Randy Holcomb (Sr.) 167 Chad Nelson (Sr.) 166 Kyle Spain (Sr.) 164

Free Throw Percentage min. 3 FTA per game

min. 🤇	3 FTA _I	per game		
Rk	DI	Name (Class)	Pct.	Yr.
1.	1.	Kim Goetz (Sr.)	90.2	79
2.	2.	Jason Richey (Sr.)	85.7	98
3.	3.	Chad Nelson (Sr.)	85.5	97
4.	4.	Gary Schneider (Sr.)	85.2	
5.	5.	Brandon Heath (Jr.)	84.9	06
6.	6.	Steve Malovic (Sr.)	83.7	79
7.	7.	Kyle Spain (Sr.)	83.5	09
8.	8.	Xavier Thames (Sr.)	83.4	14
9.	-	Mike Spilger (Sr.)	83.3	70
	-	Bob Brady (Sr.)	83.3	54
11.	9.	Mohamed Abukar (Sr.)	82.9	07
12.	10.	Xavier Thames (So.)	82.8	12
13.	-	Bernie Finlay (So.)	82.6	59
14.	11.	Brandon Heath (So.)	82.0	05
15.	12.	Courtie Miller (Jr.)	81.7	93
16.	13.	Mark Delsman (Sr.)	81.3	77
17.	14.	Courtie Miller (Sr.)	81.1	94
		Steve Malovic (Jr.)	81.1	78
19.	16.	Jamaal Franklin (So.)	80.0	12
		Kyle Spain (Jr.)	80.0	08
21.	18.	Chad Nelson (Jr.)	79.8	96
22.	20.	Tony Gwynn (Jr.)	79.0	80
23.	21.	Jalen McDaniels (Fr.)	78.8	18
24.	22.	Jamaal Franklin (Jr.)	78.6	13
25.	23.	Jimmy Wilkins (Jr.)	78.5	71
26.	24.	Chris McMurray (Jr.)	78.4	72
27.	25.	Anthony Watson (Jr.)	78.1	85
		Pete Geoff (Sr.)	78.1	73

Blocks

in existence since 1978-79 season Rk Name (Class) Blks. Yr. Skylar Spencer (Jr.) 91 15 1 Skylar Spencer (So.) 89 14 2 Leonard Allen (Sr.) 82 3 85 Malcolm Thomas (Sr.) 75 11 Skylar Spencer (Sr.) 72 16 Valentine Izundu (Sr.) 53 17 Malcolm Thomas (Jr.) 52 10 7. 8. Skylar Spencer (Fr.) 51 13 9. Michael Cage (Sr.) 47 84 10. Marty Dow (Sr.) 46 91 Leonard Allen (Jr.) 46 84 12. Leonard Allen (Fr.) 82 45 Eddy Gordon (Fr.) 13. 43 80

MOUNTAIN WEST-RECORD 11 CONFERENCE CHAMPIONSHIPS

Steals

existence	since	1978-79	season

in existei	ice since 1978-79 season		
Rk	Name (Class)	Stls.	Yr.
1.	Richie Williams (Sr.)	77	09
2.	Anthony Watson (Jr.)	74	85
3.	Richie Williams (So.)	69	07
4.	Matt Watts (Sr.)	65	99
	Michael Best (Sr.)	65	90
6.	Brandon Heath (Sr.)	64	07
7.	Brandon Heath (So.)	63	05
	Raymond King (Fr.)	63	96
7.	Creon Dorsey (Jr.)	63	85
10.	Lorrenzo Wade (So.)	62	07

Minutes Played since 1978-79 season

Rk	Name (Class)	Min.	Yr.
1.	D.J. Gay (Sr.)	1,302	11
2.	Brandon Heath (Sr.)	1,217	07
3.	JJ O'Brien (Sr.)	1,183	15
4.	D.J. Gay (Jr.)	1,175	10
5.	Kawhi Leonard (So.)	1,172	11
6.	Brandon Heath (Jr.)	1,164	06
7.	Chase Tapley (Jr.)	1,157	12
8.	Devin Watson (Sr.)	1,155	19
9.	Tony Bland (Jr.)	1,140	02
10.	Malcolm Thomas (Sr.)	1,126	11
11.	Xavier Thames (Sr.)	1,126	14
12.	Richie Williams (So.)	1,123	07
13.	Jamaal Franklin (Jr.)	1,091	13
14.	Richie Williams (Sr.)	1,090	09
15.	Michael Cage (Sr.)	1,085	84
16.	Trey Kell (So.)	1,084	16
17.	Shawn Jamison (Jr.)	1,082	90
18.	Michael Cage (So.)	1,076	82
19.	Michael Cage (Jr.)	1,070	83
20.	Winston Shepard (Sr.)	1,067	16
	Randy Holcomb (Sr.)	1,067	02
22.	Kawhi Leonard (Fr.)	1,064	10
23.	Malcolm Thomas (Jr.)	1,063	10
24.	Mohamed Abukar (Sr.)	1,061	07
25.	Lorrenzo Wade (Jr.)	1,059	08

Efficiency Points since 1978-79 season

since 197	'8-/9 season		
Rk	Name (Class)	Pts.	Yr.
1.	Michael Cage (Sr.)	820	84
2.	Kawhi Leonard (So.)	725	11
3.	Michael Cage (Jr.)	717	83
4.	Jamaal Franklin (Jr.)	659	13
5.	Marcus Slaughter (Jr.)	643	06
6.	Aerick Sanders (Sr.)	634	04
7.	Malcolm Thomas (Sr.)	628	11
8.	Steve Malovic (Sr.)	620	79
9.	Kawhi Leonard (Fr.)	597	10
10.	Jalen McDaniels (So.)	589	19
	Marty Dow (Sr.)	589	91
12.	Randy Holcomb (Sr.)	584	02
13.	Leonard Allen (Sr.)	584	85
14.	Xavier Thames (Sr.)	558	14
15.	Jamaal Franklin (So.)	545	12
16.	Michael Cage (Fr.)	537	81
17.	Anthony Watson (Sr.)	527	86
18.	Malcolm Thomas (Jr.)	525	10
19.	Jalen McDaniels (Fr.)	519	18
20.	Chase Tapley (Jr.)	517	12
21.	Leon Carter (Sr.)	504	96
22.	Brandon Heath (Sr.)	503	07
			_

SAN DIEGO STATE MEN'S BASKETBALL MEDIA GUIDE

Individual Season Records

23.	Rodney Hawkins (Sr.)	503	98
24.	Marcus Slaughter (So.)	492	05
25.	Malik Pope (Sr.)	484	18

Efficiency Average

since	1978-79 season		
Rk	Name (Class)	EPG	Yr.
1.	Michael Cage (Sr.)	29.29	84
2.	Michael Cage (Jr.)	25.61	83
3.	Steve Malovic (Sr.)	22.96	79
4.	Marcus Slaughter (Jr.)	21.43	06
5.	Aerick Sanders (Sr.)	21.13	04
6.	Marty Dow (Sr.)	20.31	91
7.	Kawhi Leonard (So.)	20.14	11
8.	Jamaal Franklin (Jr.)	19.97	13
9.	Michael Cage (Fr.)	19.89	81
10.	Leonard Allen (Sr.)	18.84	85
11.	Anthony Watson (Sr.)	18.82	86
12.	Kim Goetz (Sr.)	18.23	79
13.	Marcus Slaughter (So.)	18.22	05
14.	Randy Holcomb (Sr.)	17.70	02
15.	Kawhi Leonard (Fr.)	17.55	10
16.	Leon Carter (Sr.)	17.38	96
17.	Rodney Hawkins (Sr.)	17.34	88
18.	Jalen McDaniels (So.)	17.32	19
19.	Jamaal Franklin (So.)	17.03	12
20.	Malcolm Thomas (Sr.)	16.97	11
21.	Eddy Gordon (Fr.)	16.78	80
22.	Joe McNaull (So.)	15.93	92
23.	Michael Cage (So.)	15.86	82
24.	Jalen McDaniels (Fr.)	15.73	18
25.	Carlus Groves (Sr.)	15.68	94

Pts.-Rebs.-Assists (PRA) since 1972-73 season

Rk	Name (Class)	PRA	Yr.
1.	Michael Cage (Sr.)	1,050	84
2.	Kawhi Leonard (So.)	1,028	11
3.	Jamaal Franklin (Jr.)	981	13
4.	Michael Cage (Jr.)	932	83
5.	Randy Holcomb (Sr.)	911	02
6.	Jalen McDaniels (So.)	894	19
7.	Brandon Heath (Sr.)	884	07
8.	Marcus Slaughter (Jr.)	879	06
9.	Anthony Watson (Sr.)	868	86
10.	Jamaal Franklin (So.)	856	12
11.	Xavier Thames (Sr.)	853	14
12.	Kawhi Leonard (Fr.)	834	10
13.	Brandon Heath (Jr.)	832	06
	Steve Copp (Sr.)	832	76
15.	Aerick Sanders (Sr.)	808	04
16.	Malcolm Thomas (Sr.)	807	11
17.	Steve Malovic (Sr.)	793	79
18.	Devin Watson (Sr.)	791	19
19.	Marty Dow (Sr.)	786	91
20.	Will Connelly (Jr.)	771	76
21.	Winston Shepard (Sr.)	768	16
22.	Tony Bland (Jr.)	762	02
23.	Chase Tapley (Jr.)	760	12
24.	Shawn Jamison (Jr.)	759	90
25.	Marcus Slaughter (So.)	757	05

PRA Average

	since 1972-73 season		
Rk	Name (Class)	PRA/G	Yr.
1.	Michael Cage (Sr.)	37.50	84
2.	Michael Cage (Jr.)	33.29	83

3.	Anthony Watson (Sr.)	31.00	86
4.	Jamaal Franklin (Jr.)	29.73	13
5.	Steve Malovic (Sr.)	29.37	79
6.	Marcus Slaughter (Jr.)	29.30	06
7.	Steve Copp (Sr.)	28.69	76
8.	Chris McMurray (Jr.)	28.64	72
9.	Kawhi Leonard (So.)	28.56	11
10.	Marcus Slaughter (So.)	28.04	05
11.	Randy Holcomb (Sr.)	27.61	02
12.	Will Connelly (So.)	27.52	75
13.	Marty Dow (Sr.)	27.10	91
14.	Aerick Sanders (Sr.)	26.93	04
15.	Brandon Heath (Sr.)	26.78	07
16.	Kim Goetz (Sr.)	26.77	79
17.	Jamaal Franklin (So.)	26.75	12
18.	Will Connelly (Jr.)	26.59	76
19.	Jalen McDaniels	26.29	19
20.	Carlus Groves (Sr.)	25.95	94
21.	Brandon Heath (So.)	25.52	05
22.	Jason Richey (Jr.)	25.48	97
23.	Brandon Heath (Jr.)	25.21	06
24.	Steve Copp (Jr.)	25.11	75
25.	Steffond Johnson (Sr.)	24.76	86

Victories

DI	Name (Class)	Wins	Yr.
1.	Brian Carlwell (Sr.)	34	11
	D.J. Gay (Sr.)	34	11
	James Rahon (So.)	34	11
	Malcolm Thomas (Sr.)	34	11
5.	Kawhi Leonard (So.)	33	11
	Billy White (Sr.)	33	11
7.	Matt Shrigley (Fr.)	31	14
	Skylar Spencer (So.)	31	14
	Xavier Thames (Sr.)	31	14
	Chase Tapley (So.)	31	11
11.	Josh Davis (Sr.)	30	14
	JJ O'Brien (So.)	30	14
	Winston Shepard (So.)	30	14
14.	Dwayne Polee II (Jr.)	29	14
	Ageel Quinn (Jr.)	29	14
16.	Dakarai Allen (Jr.)	28	16
	Angelo Chol (Sr.)	28	16
	Zylan Cheatham (Fr.)	28	16
	Trey Kell (So.)	28	16
	Malik Pope (So.)	28	16
	Skylar Spencer (Sr.)	28	16
	Tim Shelton (Jr.)	28	11
23.	Jeremy Hemsley (Fr.)	27	16
	Winston Shepard (Sr.)	27	16
	JJ O'Brien (Sr.)	27	16
	Winston Shepard (Jr.)	27	16
	Skylar Spencer (Jr.)	27	16

Key For the purposes of this book, anytime a season is listed as one year, the back half of the season is designated. (e.g. 1989-90 is 90).

Efficiency Rating - ((PTS + REB + AST + STL + BLK) ((FGA - FGM) + (FTA - FTM) + TO)) / G.

Ð

Individual Career Records



97-98

82-83-84-85

55 6.290

116 6.24

MOUNTAIN WEST-RECORD 11 CONFERENCE CHAMPIONSHIPS

Roy Kruiswyk

Leonard Allen

San Diego State's all-time career records are listed below. The number beneath Rk. indicates the ranking on the all-time records list since SDSU started playing basketball in 1921 or since the statistic was created unless otherwise noted. Beneath the DI column is the ranking since San Diego State started competing at the Division I level in 1970-71. A complete key can be found at the end of this list.

Ρο	ints				
Rk		Name	Years	GP	Points
1.	1.	Brandon Heath	04-05-06-07	125	2,189
2.	2.	Michael Cage	81-82-83-84	112	1,846
3.	3.	Anthony Watson	83-84-85-86	110	1,735
4.	4.	Chase Tapley	10-11-12-13	134	1,526
5.	-	Tony Pinkins	55-56-57	82	1,475
6.	5.	Trey Kell	15-16-17-18	134	1,403
	6.	Winston Shepard	13-14-15-16	139	1,401
8.	7.	Jeremy Hemsley	16-17-18-19	134	1,392
9.	-	Bob Brady	52-53-54	74	1,389
<u>10.</u>	8.	Steve Copp	73-74-75-76	93	1,307
<u>11.</u>	9.	Billy White	08-09-10-11	134	1,294
12.	-	Al Skalecky	66-67-68	82	1,271
13.	10.	Tony Ross	87-88-89	85	1,259
14.	11.	Xavier Thames	12-13-14	97	1,232
15.	12.	Kyle Spain	06-07-08-09	115	1,230
<u>16.</u>	13.	Chad Nelson	94-95-96-97	112	1,225
17.	14.	Marcus Slaughter	04-05-06	87	1,211
18.	15.	Lorrenzo Wade	07-08-09	92	1,200
<u>19.</u>	16.	Will Connelly	75-76-77	82	1,188
19.	-	Von Jacobsen	69-70-71	78	1,188
<u>21.</u>	17.	Jamaal Franklin	11-12-13	87	1,181
22.	18.	D.J. Gay	08-09-10-11	140	1,178
<u>23.</u>	19.	Malik Pope	15-16-17-18	125	1,111
<u>24.</u>	-	Bernie Finlay	58-59-60	73	1,110
<u>25.</u>	20.	Myron Epps	99-00-01-02	113	1,090
<u>26.</u>	21.	Eddie Morris	80-81-82-83	105	1,089
<u>27.</u>	-	Danny Newport	54-55-56	76	1,048
<u>28.</u>	-	Milton Phelps	39-40-41	97	1,043
<u>29.</u>	-	Dave Miller	66-67-68	82	1,034
<u>30.</u>	22.	Leonard Allen	82-83-84-85	116	1,019
<u>31.</u>	23.	Tony Bland	02-03	63	1,012
32.	24.	Kim Goetz	78-79	54	1,005
33.	25.	Randy Holcomb	01-02	61	1,002
34.	26.	Kawhi Leonard	10-11	70	990
-		Matt Mitchell	18-19-20	87	921

Scoring Average

min.	600	points

Rk	DI	Name	Years	GP	PPG
1.	-	Bob Brady	52-53-54	74	18.8
2.	1.	Kim Goetz	78-79	54	18.6
3.	-	Tony Pinkins	55-56-57	83	18.1
4.	2.	Brandon Heath	04-05-06-07	125	17.51
5.	3.	Jason Richey	97-98	52	17.46
6.	4.	Michael Cage	81-82-83-84	112	16.5
7.	5.	Randy Holcomb	01-02	61	16.4
8.	6.	Tony Bland	02-03	63	16.1
9.	7.	Anthony Watson	83-84-85-86	110	15.8
10.	-	Al Skalecky	66-67-68	82	15.5
11.	-	Von Jacobsen	69-70-71	77	15.4
12.	8.	Chris McMurray	72-73	42	15.238
13.	9.	Steve Malovic	78-79	55	15.236
14.	-	Bernie Finlay	58-59-60	73	15.205
15.	10.	Mohamed Abukar	06-07	54	15.167
16.	-	Dick Maureau	61-62	49	15.1
17.	11.	Marty Dow	90-91	52	14.9
18.	12.	Jimmy Harris	71-72	54	14.814
19.	13.	Tony Ross	87-88-89	85	14.812
20.	14.	Zack Jones	81-82	54	14.7
21.	15.	Will Connelly	75-76-77	82	14.5
22.	-	Bob Lundgren	67-68	45	14.3
23.	16.	Devin Watson	18-19	67	14.18
24.	17.	Kawhi Leonard	10-11	70	14.14

<u>25. 18.</u>	Steve Copp	73-74-75-76	93 14.054
26. 18.	Marcus Slaughter	04-05-06	87 13.92
27. 20.	Al Faux	01-02	57 13.84
28. 21.	Mitch McMullen	88-89	58 13.78
29. 22.	Matt Watts	98-99	53 13.68
30. 23.	Jamaal Franklin	11-12-13	87 13.6
31. 24.	Jalen McDaniels	18-19	67 13.224
32. 25.	Lorrenzo Wade	07-08-09	92 13.0
33. 26.	Xavier Thames	12-13-14	97 12.701

Rebounds

ке	Kebounas							
Rk	DI	Name	Years	GP	Rebs.			
1.	1.	Michael Cage	81-82-83-84	112	1,317			
2.	-	Al Skalecky	66-67-68	82	1,090			
3.	2.	Marcus Slaughter	04-05-06	87	775			
4.	-	Larry Meek	63-64-65	75	764			
5.	3.	Steve Copp	73-74-75-76	93	737			
6.	4.	Leonard Allen	82-83-84-85	116	724			
7.	5.	Kawhi Leonard	10-11	70	716			
8.	6.	Joel Kramer	74-76-77-79	99	711			
9.	7.	Winston Shepard	13-14-15-16	139	708			
10.	8.	Aerick Sanders	01-02-03-04	109	686			
<u>11.</u>	9.	Skylar Spencer	13-14-15-16	144	652			
12.	-	Noel Mickelsen	54-55-56	79	642			
13.	10.	Will Connelly	75-76-77	82	641			
14.	11.	Malik Pope	15-16-17-18	125	636			
15.	12.	Eddy Gordon	80-81-82-83	107	631			
16.	13.	Billy White	08-09-10-11	134	614			
17.	14.	Jamaal Franklin	11-12-13	87	605			
18.	-	Tony Pinkins	55-56-57	82	604			
19.	15.	Kyle Spain	06-07-08-09	115	<u>596</u>			
20.	16.	Joe McNaull	91-92-93	86	572			
21.	17.	Malcolm Thomas	10-11	71	561			
<u>22.</u>	18.	Jalen McDaniels	18-19	67	529			
23.	19.	Marcelo Correa	97-98-99-00-01	112	522			
<u>24.</u>	20.	Trey Kell	15-16-17-18	134	518			
25.	21.	Myron Epps	99-00-01-02	113	508			
<u>26.</u>	22.	JJ O'Brien	13-14-15	105	502			
<u>27.</u>	23.	Chris McMurray	72-73	42	<u>492</u>			
28.	24.	Steve Malovic	78-79	55	484			
<u>29.</u>	25.	Randy Holcomb	01-02	61	481			
30.	26.	Allen Bunting	74-75-76	78	456			
		-						

Rebound Average

NG	Nebudia Arciage						
Rk	DI	Name	Years	GP	RPG		
<u>l.</u>	-	Al Skalecky	66-67-68	82	13.3		
2.	1.	Michael Cage	81-82-83-84	112	11.8		
3.	2.	Kawhi Leonard	10-11	70	10.2		
4.	3.	Marcus Slaughter	04-05-06	87	8.9		
5.	4.	Steve Malovic	78-79	55	8.8		
6.	5.	Marty Dow	90-91	52	7.98		
7.	6.	Steve Copp	73-74-75-76	93	7.9247		
8.	7.	Larry Jones	72-73	53	7.9245		
9.	8.	Malcolm Thomas	10-11	71	7.90		
10.	9.	Jalen McDaniels	18-19	67	7.896		
11.	10.	Randy Holcomb	01-02	61	7.89		
12.	11.	Will Connelly	75-76-77	82	7.82		
13.	12.	Joel Kramer	74-76-77-78	99	7.2		
14.	13.	Mitch McMullen	88-89	58	7.03		
15.	14.	Jamaal Franklin	11-12-13	87	6.95		
16.	15.	Leon Carter	95-96	57	6.93		
17.	16.	John Anderson	73-74	52	6.8		
18.	17.	Joe McNaull	91-92-93	86	6.7		
19.	18.	Aerick Sanders	01-02-03-04	109	6.294		

Assists

20. 19.

21. 20.

	2-/3 season			
Rk	Name	Years	GP A	<u>ssists</u>
1.	Tony Gwynn	78-79-80-81	107	590
2.	Richie Williams	06-07-08-09	127	479
3.	Chad Nelson	94-95-96-97	112	412
4.	Brandon Heath	04-05-06-07	125	394
5.	Mark Delsman	74-75-76-77	109	376
6.	Anthony Watson	83-84-85-86	110	356
7.	Keith Smith	82-83	53	349
8.	D.J. Gay	08-09-10-11	140	344
9.	Deandre Moore	01-02-03	88	339
10.	Trey Kell	15-16-17-18	134	320
11.	Xavier Thames	12-13-14	97	16
12.	Winston Shepard	13-14-15-16	139	315
13.	Dean Decker	77-78	56	307
14.	Chase Tapley	10-11-12-13	134	303
15.	Jeremy Hemsley	16-17-18-19	134	286
16.	Ray Leary	74-75-76	76	279
17.	Lorrenzo Wade	07-08-09	92	275
18.	Mike Dodd	76-77-78-79	91	271
19.	Devin Watson	18-19	67	266
20.	Creon Dorsey	85-86	59	263

Assist Average

			•	
min. 50	games:	since	1972-73	seaso

Rk	Name	Years	GP	APG
1.	Keith Smith	82-83	53	6.6
2.	Tony Gwynn	78-79-80-81	107	5.51
3.	Dean Decker	77-78	56	5.48
4.	Creon Dorsey	85-86	59	4.5
5.	Michael Best	89-90	56	4.3
6.	Devin Watson	18-19	67	3.97
7.	Deandre Moore	01-02-03	88	3.85
8.	Richie Williams	06-07-08-09	127	3.77
9.	Jeff Konek	85	57	3.702
10.	Chad Nelson	94-95-96-97	112	3.679

Field Goals

Rk	DI	Name	Years	GP	FG	
1.	1.	Brandon Heath	04-05-06-07	125	749	
2.	2.	Anthony Watson	83-84-85-86	110	702	
3.	3.	Michael Cage	81-82-83-84	112	679	
4.	4.	Chase Tapley	10-11-12-13	134	573	
5.	5.	Billy White	08-09-10-11	134	529	
6.	6.	Steve Copp	73-74-75-76	93	507	
7.	-	Tony Pinkins	55-56-57	82	495	
8.	7.	Jeremy Hemsley	16-17-18-19	134	483	
		Eddie Morris	80-81-82-83	105	483	
10.	-	Al Skalecky	66-67-68	82	481	
11.	9.	Will Connelly	75-76-77	82	477	
12.	10.	Winston Shepard	13-14-15-16	139	466	
13.	11.	Trey Kell	15-16-17-18	134	461	
	-	Bob Brady	52-53-54	74	461	
15.	12.	Von Jacobsen	69-70-71	78	457	
16.	13.	Lorrenzo Wade	07-08-09	92	448	
17.	14.	Kim Goetz	78-79	54	435	
18.	15.	Malik Pope	15-16-17-18	125	421	
19.	16.	Tony Ross	87-88-89	85	413	
20.	17.	Myron Epps	99-00-01-02	113	407	

4



21.	18.	Joel Kramer	74-76-77-78	99	406
22.	19.	Marcus Slaughter	04-05-06	87	403
23.	20.	Leonard Allen	82-83-84-85	116	396

Field Goal Attempts

Rk	Name	Years	GP	FGA
1.	Brandon Heath	04-05-06-07	125	1,815
2.	Anthony Watson	83-84-85-86	110	1,576
3.	Chase Tapley	10-11-12-13	134	1,247
4.	Michael Cage	81-82-83-84	112	1,238
5.	Trey Kell	15-16-17-18	134	1,212
6.	Winston Shepard	13-14-15-16	139	1,164
7.	Jeremy Hemsley	16-17-18-19	134	1,135
8.	Steve Copp	73-74-75-76	93	1,126
9.	Eddie Morris	80-81-82-83	105	1,098
10.	D.J. Gay	08-09-10-11	140	1,046
11.	Will Connelly	75-76-77	82	1,020
12.	Lorrenzo Wade	07-08-09	92	977
13.	Xavier Thames	12-13-14	97	949
14.	Tony Ross	87-88-89	85	933
15.	Kyle Spain	06-07-08-09	115	912
16.	Malik Pope	15-16-17-18	125	910
17.	Billy White	08-09-10-11	134	881
18.	Jamaal Franklin	11-12-13	87	857
19.	Kim Goetz	78-79	54	852
20.	Marcus Slaughter	04-05-06	87	844

Field Goal Percentage minimum 500 career attempts

Rk	DI	Name	Years	FG/FGA	FG%
1.	1.	Billy White	08-09-10-11	529/881	60.0
2.	2.	Leonard Allen	82-83-84-85	396/692	57.2
3.	3.	Mitch McMullen	88-89	296/527	56.2
4.	4.	Marty Dow	90-91	309/557	55.5
5.	5.	Steve Malovic	78-79	337/609	55.3
6.	-	Danny Newport	54-55-56	379/686	55.2
7.	6.	Michael Cage	81-82-83-84	679/1,238	54.8
8.	7.	Aerick Sanders	01-02-03-04	334/619	54.0
9.	8.	Malcolm Thomas	10-11	298/553	53.9
10.	9.	Mike Mackell	02-03	291/543	53.6
<u>11.</u>	10.	Joe McNaull	91-92-93	333/627	53.1
12.	11.	Joel Kramer	74-76-77-78	406/779	52.1
13.	12.	Mike Dodd	76-77-78-79	392/758	51.7
<u>14.</u>	13.	Kim Goetz	78-79	435/852	51.1
<u>15.</u>	14.	Myron Epps	99-00-01-02	407/803	50.7
<u>16.</u>	15.	Jalen McDaniels	18-19	338/670	50.4
<u>17.</u>	16.	Marcelo Correa 9	7-98-99-00-01	273/546	50.0
<u>18.</u>	17.	Jimmy Wilkins	71-72	253/517	48.9
19.	18.	Zach Jones	81-82	323/668	48.4
<u>20.</u>	19.	JJ O'Brien	13-14-15	361/751	48.1
21.	20.	Mohamed Abukar	06-07	303/634	47.8

Three-Point Field Goals

in existence since 1986-87 season

Rk	Name	Years	GP	3FG
1.	Brandon Heath	04-05-06-07	125	281
2.	Tony Ross	87-88-89	85	270
3.	Chase Tapley	10-11-12-13	134	223
4.	D.J. Gay	08-09-10-11	140	219
5.	John Sharper	03-04-05-06	119	166
6.	Jeremy Hemsley	16-17-18-19	134	153
7.	Trey Kell	15-16-17-18	134	150
8.	Devin Watson	18-19	67	138
	Matt Shrigley	14-15-16-17	113	138
10.	Jason Richey	97-98	52	136
<u>11.</u>	Kyle Spain	06-07-08-09	115	130

	<u>29</u> 22
13. Chad Nelson 94-95-96-97 112 1	
14. Matt Mitchell 18-19-20 87 1	16
15. Xavier Thames 12-13-14 97 1	14
16. Richie Williams 06-07-08-09 127 1	12
Jordan Schakel 18-19-20 81 1	12
18. Michael Best 89-90 56 1	07
19. Al Faux 01-02 57 1	06
20. Jamaal Franklin 11-12-13 87 1	00

Three-Point Field Goal Attempts in existence since 1986-87 season

Rk	Name	Years	GP	3FGA
1.	Brandon Heath	04-05-06-07	125	798
2.	D.J. Gay	08-09-10-11	140	607
3.	Tony Ross	87-88-89	85	589
4.	Chase Tapley	10-11-12-13	134	565
5.	Trey Kell	15-16-17-18	134	485
6.	Jeremy Hemsley	16-17-18-19	134	443
7.	Matt Shrigley	14-15-16-17	113	420
8.	John Sharper	03-04-05-06	119	412
9.	Jason Richey	97-98	52	381
10.	James Rahon	11-12-13	100	368
<u>11.</u>	Devin Watson	18-19	67	359
12.	Chad Nelson	94-95-96-97	112	337
13.	Kyle Spain	06-07-08-09	115	332
14.	Matt Mitchell	18-19-20	87	330
15.	Jamaal Franklin	11-12-13	87	328
16.	Xavier Thames	12-13-14	97	320
17.	Richie Williams	06-07-08-09	127	303
18.	Michael Best	89-90	56	292
19.	David Abramowitz	99-00-01	79	284
20.	Jordan Schakel	18-19-20	81	278

Three-Point Field Goal Percentage

minimum 40 career three-point field goals

Rk	Name	Years	3FG/3FGA	3FG%
1.	Tony Ross	87-88-89	270/589	45.84
2.	Al Faux	01-02	106/256	41.41
3.	Malachi Flynn	20	44/108	40.74
4.	John Sharper	03-04-05-06	166/412	40.29
5.	Jordan Schakel	18-19-20	112/278	40.28
6.	Steve Sir	03-04	47/118	39.83
7.	Chase Tapley	10-11-12-13	223/565	39.47
8.	Kyle Spain	06-07-08-09	130/332	39.16
9.	Devin Watson	18-19	138/359	38.44
10.	Malik Pope	15-16-17-18	92/241	38.17
11.	Richie Williams	06-07-08-09	112/303	36.96
12.	Michael Best	89-90	107/292	36.64
13.	Tony Clark	92-93	52/142	36.62
14.	Chad Nelson	94-95-96-97	122/337	36.20
14.	D.J. Gay	08-09-10-11	219/607	36.08
16.	Ageel Quinn	14-15	82/228	35.96
16.	Jason Richey	97-98	136/381	35.70
18.	Xavier Thames	12-13-14	114/320	35.63
19.	Max Montana	17-18	93/263	35.36
20.	Brandon Heath	04-05-06-07	281/798	35.21

Free Throws

Rk	DI	Name	Years	GP	FT
1.	1.	Michael Cage	81-82-83-84	112	488
2.	-	Tony Pinkins	55-56-57	82	485
3.	-	Bob Brady	52-53-54	74	467
4.	2.	Winston Shepard	13-14-15-16	139	428
		Chad Nelson	94-95-96-97	112	415
6.	4.	Brandon Heath	04-05-06-07	125	410
7.	5.	Marcus Slaughter	04-05-06	87	388
		•			

8. 6.	Xavier Thames	12-13-14	97	372
9	Bernie Finlay	58-59-60	73	352
10. 7.	Jamaal Franklin	11-12-13	87	349
<u>11. 8.</u>	Kyle Spain	06-07-08-09	115	336
12. 9.	Trey Kell	15-16-17-18	134	331
	Anthony Watson	83-84-85-86	110	331
14	Al Skalecky	66-67-68	82	309
15. 11.	Courtie Miller	90-91-92-93-94	101	302
16. 12.	Steve Copp	73-74-75-76	93	293
17	Danny Newport	54-55-56	76	290
18. 13.	Myron Epps	99-00-01-02	113	274
19. 14.	Jeremy Hemsley	16-17-18-19	134	273
20. 15.	Tony Gwynn	78-79-80-81	107	245
21. 16.	Lorrenzo Wade	07-08-09	92	240
17.	Will Connelly	75-76-77	82	234
18.	Tony Bland	02-03	63	233
19.	Leonard Allen	82-83-84-85	116	227
20.	Billy White	08-09-10-11	134	221

Free Throw Attempts

DI	Name	Years	GP	FTA
1.	Michael Cage	81-82-83-84	112	667
2.	Winston Shepard	13-14-15-16	139	653
3.	Marcus Slaughter	04-05-06	87	530
4.	Brandon Heath	04-05-06-07	125	524
5.	Chad Nelson	94-95-96-97	112	519
6.	Trey Kell	15-16-17-18	134	468
7.	Myron Epps	99-00-01-02	113	466
8.	Jamaal Franklin	11-12-12	87	446
	Anthony Watson	83-84-85-86	110	446
10.	Xavier Thames	12-13-14	97	443
11.	Steve Copp	73-74-75-76	93	439
12.	Kyle Spain	06-07-08-09	115	434
13.	Jeremy Hemsley	16-17-18-19	134	406
14.	Courtie Miller	90-91-92-93-94	101	398
15.	Will Connelly	75-76-77	82	376
16.	Leonard Allen	82-83-84-85	116	369
17.	Mitch McMullen	88-89	58	356
18.	Lorrenzo Wade	07-08-09	92	341
19.	Tony Bland	02-03	63	340
20.	Tony Gwynn	78-79-80-81	107	334

Free-Throw Percentage minimum 40 career free throws

Rk	DI	Name	Years	FT/FTA	FT%
1.	1.	Kim Goetz	78-79	135/158	85.44
2.	-	Mike Spigler	69-70	112/134	83.58
3.	2.	LaBradford Franklin	11-12-13	45/54	83.33
4.	3.	Malachi Flynn	20	69/83	83.13
5.	4.	Xavier Thames	12-13-14	372/449	82.85
6.	5.	Jordan Schakel	18-19-20	77/93	82.79
7.	6.	Steve Malovic	78-79	164/199	82.41
8.	7.	Mohamed Abukar	06-07	186/226	82.30
9.	8.	Jason Richey	97-98	218/271	80.44
10.	9.	Tony Ross	87-88-89	163/203	80.30
<u>11.</u>	10.	Chad Nelson	94-95-96-97	415/519	79.96
12.	11.	Jamaal Franklin	11-12-13	349/446	78.25
13.	12.	Brandon Heath	04-05-06-07	410/524	78.24
14.	13.	Matt Mitchell	18-19-20	199/255	78.04
15.	14.	Mike Dodd	76-77-78-79	144/185	77.84
<u>16.</u>	-	Bernie Finlay	58-59-60	352/453	77.70
17.	15.	Kyle Spain	06-07-08-09	336/434	77.42
18.	16.	Max Montana	17-18	54/70	77.14
19.	17.	Chris McMurray	72-73	130/169	76.92
20.	18.	Joel Kramer	74-76-77-78	137/179	76.54
21.	19.	Jimmy Wilkins	71-72	149/195	76.41
22.	20.	Chase Tapley	10-11-12-13	157/206	76.21



MOUNTAIN WEST-RECORD 11 CONFERENCE CHAMPIONSHIPS

Blocks

DIUCKS				
since 1978	8-79 season			
Rk	Name	Years	GP	Blk.
1.	Skylar Spencer	13-14-15-16	144	303
2.	Leonard Allen	82-83-84-85	116	214
3.	Malcolm Thomas	10-11	71	127
4.	Michael Cage	81-82-83-84	112	118
5.	Joe McNaull	91-92-93	86	114
6.	Malik Pope	15-16-17-18	125	113
7.	Aerick Sanders	01-02-03-04	109	105
8.	Billy White	08-09-10-11	134	102
9.	Marcelo Correa	97-98-99-00-01	112	100
10.	Marcus Slaughter	04-05-06	87	78
<u>11.</u>	Lorrenzo Wade	07-08-09	92	72
12.	Eddy Gordon	80-81-82-83	107	71
13.	Marty Dow	90-91	52	68
	Rodney Hawkins	86-87-88	70	68
15.	Dakarai Allen	14-15-16-17	133	66
16.	Nathan Mensah	19-20	47	61
17.	Leon Carter	95-96	57	58
18.	Marc Carter	94-95	56	55
19.	Chase Tapley	10-11-12-13	134	54
20.	Valentine Izundu	17	30	53

Steals

since	1978-79	season

Rk	Name	Years	GP	Steals
1.	Richie Williams	06-07-08-09	127	246
2.	Brandon Heath	04-05-06	125	217
3.	Anthony Watson	83-84-85-86	110	192
4.	Chase Tapley	10-11-12-13	134	187
5.	Chad Nelson	94-95-96-97	112	175
6.	Billy White	08-09-10-11	134	149
7.	Tony Gwynn	78-79-80-81	107	141
8.	Kyle Spain	06-07-08-09	115	137
9.	Eddie Morris	80-81-82-83	105	131
10.	Trey Kell	15-16-17-18	134	126
	D.J. Gay	08-09-10-11	140	126
	Matt Watts	98-99	53	126
	Michael Best	89-90	56	126
	Michael Cage	81-82-83-84	112	126
15.	Lorrenzo Wade	07-08-09	92	125
16.	Dakarai Allen	14-15-16-17	133	121
17.	Xavier Thames	12-13-14	97	120
18.	Deandre Moore	01-02-03	88	114
19.	Eddy Gordon	80-81-82-83	107	111
20.	Creon Dorsey	85-86	59	109

Games Played Rk DI Na

• ••				
Rk	DI	Name	Years	GP
1.	1.	Skylar Spencer	13-14-15-16	144
2.	2.	D.J. Gay	08-09-10-11	140
3.	3.	Winston Shepard	13-14-15-16	139
4.	4.	Jeremy Hemsley	16-17-18-19	134
		Trey Kell	15-16-17-18	134
		Chase Tapley	10-11-12-13	134
		Billy White	08-09-10-11	134
8.	8.	Dakarai Allen	14-15-16-17	133
9.	9.	Richie Williams	06-07-08-09	127
10.	10.	Malik Pope	15-16-17-18	125
		Brandon Heath	04-05-06-07	125
12.	12.	Matt Thomas	05-06-07-08-09	124
13.	13.	John Sharper	03-04-05-06	119
14.	14.	Leonard Allen	82-83-84-85	116
15.	15.	Kyle Spain	06-07-08-09	115
16.	16.	Matt Shrigley	14-15-16-17	113
		Myron Epps	99-00-01-02	113

	Berry Randle	93-94-95-96	113
19. 19.	Marcelo Correa	97-98-99-00-01	112
	Chad Nelson	94-95-96-97	112
	Michael Cane	81-82-83-84	112

Games Started since 1978-79

Rk	Name	Years	GP	GS
1.	Billy White	08-09-10-11	134	124
2.	D.J. Gay	08-09-10-11	140	120
	Brandon Heath	04-05-06-07	125	120
4.	Chase Tapley	10-11-12-13	134	114
5.	Trey Kell	15-16-17-18	134	112
	Michael Cage	81-82-83-84	112	112
7.	Leonard Allen	82-83-84-85	116	110
8.	Richie Williams	06-07-08-09	127	109
9.	JJ O'Brien	13-14-15	105	104
10.	Chad Nelson	94-95-96-97	112	103
11.	Skylar Spencer	13-14-15	144	102
12.	Winston Shepard	13-14-15	139	101
13.	Jeremy Hemsley	16-17-18-19	134	95
	Kyle Spain	06-07-08-09	115	95
15.	Anthony Watson	83-84-85-86	110	93
16.	Xavier Thames	12-13-14	97	91
	Marcelo Correa	97-98-99-00-01	112	91
18.	Myron Epps	99-00-01-02	113	81
19.	Marcus Slaughter	04-05-06	87	74
20.	Lorrenzo Wade	07-08-09	92	73
	Deandre Moore	01-02-03	88	73

Consecutive Games Started since 1980-81 season

Since 170	IV-01 Seuson			
Rk	Name	Years	GP	CGS
1.	Michael Cage	81-82-83-84	112	112
2.	Chad Nelson	94-95-96-97	112	103
3.	Brandon Heath	04-05-06-07	125	85
4.	Skylar Spencer	13-14-15-16	144	76
5.	D.J. Gay	08-09-10-11	140	71
6.	Leonard Allen	82-83-84-85	116	70
7.	Malcolm Thomas	10-11	71	68
8.	Devin Watson	2018-19	67	67
9.	Trey Kell	15-16-17	106	66
10.	Kawhi Leonard	10-11	70	64
11.	Winston Shepard	13-14-15-16	139	62
	JJ O'Brien	13-14-15	105	62
13.	Randy Holcomb	01-02	61	61
14.	Matt Mitchell	18-19	67	60
	Aerick Sanders	01-02-03-04	109	60
16.	Myron Epps	99-00-01-02	113	58
17.	Chris Walters	1993-94	57	57
	Joe McNaull	91-92-93	86	57
19.	Jamaal Franklin	11-12-13	87	55
	Kevin Betts	97-98	55	55
	Anthony Watson	83-84-85-86	110	55

Minutes Played since 1978-79 season

Name Rk Years GP Min. Brandon Heath 04-05-06-07 1. 125 4,275 2. Michael Cage 81-82-83-84 112 4,262 3. D.J. Gay 08-09-10-11 140 4,222 4. Chase Tapley 10-11-12-13 134 3,813 5. Richie Williams 06-07-08-09 127 3,780 Chad Nelson 94-95-96-97 103 3,692 6. Trey Kell 134 3,640 _7. 15-16-17-18 3,632 8. Jeremy Hemsley 16-17-18-19 134 9. Winston Shepard 13-14-15-16 139 3,583

10.	Billy White	08-09-10-11	134	3,532
11.	Anthony Watson	83-84-85-86	110	3,330
12.	Leonard Allen	82-83-84-85	116	3,191
13.	Skylar Spencer	13-14-15-16	144	3,100
14.	JJ O'Brien	13-14-15	105	3,077
15.	Xavier Thames	12-13-14	97	3,035
16.	Myron Epps	99-00-01-02	113	2,971
17.	Kyle Spain	06-07-08-09	115	2,948
18.	Lorrenzo Wade	07-08-09	92	2,911
19.	Malik Pope	15-16-17-18	125	2,732
<u>20.</u>	Marcus Slaughter	04-05-06	87	2,659

Efficiency Points since 1978-79 season

	8-79 season			
Rk	Name	Years	GP E	ff. Pts.
1.	Michael Cage	81-82-83-84	112	2,534
2.	Brandon Heath	04-05-06-07	125	1,652
3. 4.	Billy White	08-09-10-11	134	1,635
4.	Chase Tapley	10-11-12-13	134	1,574
5. 6.	Marcus Slaughter	04-05-06	87	1,495
6.	Steve Copp	73-74-75-76	93	1,450
7.	Joel Kramer	74-76-77-78	99	1,407
8.	Leonard Allen	82-83-84-85	116	1,395
9.	Chad Nelson	94-95-96-97	112	1,351
10.	Winston Shepard	13-14-15-16	139	1,343
11.	Anthony Watson	83-84-85-86	110	1,337
12.	Kawhi Leonard	10-11	70	1,322
13.	Malik Pope	15-16-17-18	125	1,311
14.	Kyle Spain	06-07-08	115	1,308
15.	Trey Kell	15-16-17-18	134	1,302
16.	Aerick Sanders	01-02-03-04	109	1,276
17.	Jamaal Franklin	11-12-13	87	1,282
18.	Skylar Spencer	13-14-15-16	144	1,252
19.	Lorrenzo Wade	07-08-09	92	1,244
20.	Richie Williams	06-07-08-09	127	1,220

Efficiency Average min. 50 games; since 1978-79 season

Rk	Name	Years	GP	EPG
1.	Michael Cage	81-82-83-84	112	22.63
2.	Steve Malovic	78-79	55	20.67
3.	Kawhi Leonard	10-11	70	18.89
4.	Marty Dow	90-91	52	17.52
5.	Marcus Slaughter	04-05-06	87	17.18
6.	Jalen McDaniels	18-19	67	16.54
7.	Malcolm Thomas	10-11	71	16.24
8.	Kim Goetz	78-79	54	16.09
9.	Steve Copp	73-74-75-76	93	15.59
10.	Randy Holcomb	01-02	61	15.34
11.	Will Connelly	75-76-77	82	14.83
12.	Jamaal Franklin	11-12-13	87	14.74
13.	Jason Richey	97-98	52	14.40
14.	Joel Kramer	74-76-77-78	99	14.21
15.	Mohamed Abukar	06-07	54	14.20
16.	Leon Carter	95-96	57	13.82
17.	Mitch McMullen	88-89	58	13.78
18.	Lorrenzo Wade	07-08-09	92	13.52
19.	Tony Bland	02-03	63	13.27
20.	Brandon Heath	04-05-06-07	125	13.22

Points-Rebounds-Assists son

since	1972-73	seas

Rk	Name	Years	GP	PRA
1.	Michael Cage	81-82-83-84	112	3,261
2.	Brandon Heath	04-05-06-07	125	3,002
3.	Anthony Watson	83-84-85-86	110	2,453
4.	Winston Shepard	13-14-15-16	139	2,424

6



MOUNTAIN WEST-RECORD 11 CONFERENCE CHAMPIONSHIPS

5.	Trey Kell	15-16-17-18	134	2,241
6.	Chase Tapley	10-11-12-13	134	2,238
7.	Steve Copp	73-74-75-76	93	2,215
8.	Marcus Slaughter	04-05-06	87	2,099
9.	Billy White	08-09-10-11	134	2,069
10.	Chad Nelson	94-95-96-97	112	2,007
11.	Jeremy Hemsley	16-17-18-19	134	2,000
12.	Kyle Spain	06-07-08-09	115	1,959
13.	Jamaal Franklin	11-12-13	87	1,952
14.	Lorrenzo Wade	07-08-09	92	1,918
15.	Will Connelly	75-76-77	82	1,901
16.	Malik Pope	15-16-17-18	124	1,869
17.	Kawhi Leonard	10-11	70	1,862
18.	Xavier Thames	12-13-14	97	1,833
19.	Joel Kramer	74-76-77-78	99	1,822
20.	Richie Williams	06-07-08-09	127	1,807

Victories since 1975-76

J-70			
Name	Years	GP	Wins
Skylar Spencer	13-14-15-16	144	109
D.J. Gay	08-09-10-11	140	105
Winston Shepard	13-14-15-16	139	104
Chase Tapley	10-11-12-13	134	103
Billy White	08-09-10-11	134	101
Dakarai Allen	14-15-16-17	133	99
Trey Kell	15-16-17-18	134	92
Jeremy Hemsley	16-17-18-19	134	87
Malik Pope	15-16-17-18	125	86
Matt Shrigley	14-15-16-17	113	85
Tim Shelton	08-09-10-11-12	109	85
Richie Williams	06-07-08-09	127	85
JJ O'Brien	13-14-15	105	80
Kyle Spain	06-07-08-09	115	80
James Rahon	11-12-13	100	78
Leonard Allen	82-83-84-85	116	76
Xavier Thames	12-13-14	97	75
Matt Thomas	05-06-07-08-09	124	74
Brandon Heath	04-05-06-07	125	71
Jamaal Franklin	11-12-13	87	68
	Name Skylar Spencer D.J. Gay Winston Shepard Chase Tapley Billy White Dakarai Allen Trey Kell Jeremy Hemsley Malik Pope Matt Shrigley Tim Shelton Richie Williams JJ O'Brien Kyle Spain James Rahon Leonard Allen Xavier Thames Matt Thomas Brandon Heath	Name Years Skylar Spencer 13-14-15-16 D.J. Gay 08-09-10-11 Winston Shepard 13-14-15-16 Chase Tapley 10-11-12-13 Billy White 08-09-10-11 Dakarai Allen 14-15-16-17 Trey Kell 15-16-17-18 Jeremy Hemsley 16-17-18-19 Malik Pope 15-16-17-18 Matt Shrigley 14-15-16-17 Tim Shelton 08-09-10-11-12 Richie Williams 06-07-08-09 JJ O'Brien 13-14-15 Kyle Spain 06-07-08-09 James Rahon 11-12-13 Leonard Allen 82-83-84-85 Xavier Thames 12-13-14 Matt Thomas 05-06-07-08-09	Name Years GP Skylar Spencer 13-14-15-16 144 D.J. Gay 08-09-10-11 140 Winston Shepard 13-14-15-16 139 Chase Tapley 10-11-12-13 134 Billy White 08-09-10-11 134 Dakarai Allen 14-15-16-17 133 Trey Kell 15-16-17-18 134 Jeremy Hemsley 16-17-18-19 134 Malik Pope 15-16-17 133 Tim Shelton 08-09-10-11-12 109 Richie Williams 06-07-08-09 127 JJ O'Brien 13-14-15 105 Kyle Spain 06-07-08-09 115 James Rahon 11-12-13 100 Leonard Allen 82-83-84-85 116 Xavier Thames 12-13-14 97 Matt Thomas 05-06-07-08-09 124

Conference Victories

since 197	75-76			
Rk	Name	Years	CGP	Wins
1.	Winston Shepard	13-14-15-16	70	55
	Skylar Spencer	13-14-15-16	70	55
3.	Dakarai Allen	14-15-16-17	68	51
4	Matt Shrigley	14-15-16-17	64	49
5.	Trey Kell	15-16-17-18	68	48
	Malik Pope	15-16-17-18	67	48
7.	Jeremy Hemsley	16-17-18-19	69	45
	D.J. Gay	08-09-10-11	64	45
9.	Billy White	08-09-10-11	56	43
10.	Chase Tapley	10-11-12-13	59	41
11.	JJ O'Brien	13-14-15	51	39
	Richie Williams	06-07-08-09	60	39
13.	Kyle Spain	06-07-08-09	51	36
	Leonard Allen	82-83-84-85	64	36
15.	Xavier Thames	12-13-14	44	33
	Michael Cage	81-82-83-84	64	33
17.	Matt Thomas	05-06-07-08-09	59	32
	Brandon Heath	04-05-06-07	60	32
	Anthony Watson	83-84-85-86	64	32
20.	James Rahon	11-12-13	44	31

Key For the purposes of this book, anytime a season is listed as one year, the back half of the season is designated. (e.g. 1989-90 is 90). Efficiency Rating - ((PTS + REB + AST + STL + BLK) - ((FGA - FGM) + (FTA - FTM) + TO)) / G.

Div. I Freshman Season Records



Points

Name

Tony Ross

Jeremy Hemsley

Kawhi Leonard

Brandon Heath

Jalen McDaniels

Presnell Gilbert

Anthony Watson

Eddie Morris

Matt Mitchell

Eddy Gordon

RECORDS	Po <u>Rk</u> 1. 2. 3. 4. 5. 6.
ы	1.
	2.
S	3.
R	4.
8	5.
2	6.
Z	
SC	<u>8.</u> 9.
E.	9.
N	9.
FRESHMAN SEASON RECORDS	Sco <u>Rk</u> 1. 2. 3. 4. 5
Ľ.	Rk
Ξ.	<u>l.</u>
N	2.
DIVISION I	3.
Σ	4.
D	5

Sco	Scoring Average				
Rk	Name	PPG			
1.	Tony Ross	16.3			
2.	Presnell Gilbert	15.4			
3.	Brandon Heath	13.8			
4.	Eddie Morris	13.3			
5	Eddy Gordon	128			

Points

455

443

433

413

346

345

345

338

319

319

Year

1987

2016

2010

2004

2018

2018

1980

1977

1983

1980

Year 1987

1977

3.	Brandon Heath	13.8	2004
4.	Eddie Morris	13.3	1980
5.	Eddy Gordon	12.8	1980
6.	Kawhi Leonard	12.7	2010
7.	Jeremy Hemsley	12.0	2016
8.	Myron Epps	11.8	1999
9.	Anthony Watson	11.4	1983
10.	Michael Cage	10.9	1981

Rehounds

Nenonina				
Rk	Name	Rebounds	Year	
1.	Michael Cage	355	1981	
2.	Kawhi Leonard	336	2010	
3.	Jalen McDaniels	248	2018	
4.	Eddy Gordon	239	1980	
5.	Zylan Cheatham	205	2016	
6.	Marcus Slaughter	204	2004	
7.	Billy White	195	2008	
8.	Nathan Mensah	187	2019	
9.	Steve Copp	173	1973	
10.	Tim Shelton	161	2009	

Rebound Average

Name	RPG	Year
Michael Cage	13.1	1981
Kawhi Leonard	9.9	2010
Eddy Gordon	8.9	1980
Jalen McDaniels	7.5	2018
Marcus Slaughter	6.8	2004
Steve Copp	6.7	1973
Presnell Gilbert	6.5	1977
Billy White	5.9	2008
Kyle Spain	5.6	2006
Myron Epps	5.6	1999
	Michael Cage Kawhi Leonard Eddy Gordon Jalen McDaniels Marcus Slaughter Steve Copp Presnell Gilbert Billy White Kyle Spain	Michael Cage13.1Kawhi Leonard9.9Eddy Gordon8.9Jalen McDaniels7.5Marcus Slaughter6.8Steve Copp6.7Presnell Gilbert6.5Billy White5.9Kyle Spain5.6

Assists

Rk	Name	Assists	Year
1.	Raymond King	150	1996
2.	Richie Williams	127	2006
3.	Mark Delsman	120	1974
4.	Bradley Jackson	101	2000
5.	Jason Hamilton	97	1993
6.	Chad Nelson	90	1994
7.	Anthony Watson	85	1983
8.	Tracy Dildy	73	1986
9.	Chase Tapley	72	2010
10	Jaramy Hamelay	68	2016

Assist Average

Rk	Name	APG	Year
1.	Raymond King	5.2	1996
2.	Mark Delsman	4.6	1974
3.	Richie Williams	3.8	2006
4.	Jason Hamilton	3.7	1993
5.	Bradley Jackson	3.6	2000
6.	Chad Nelson	3.2	1994
7.	Anthony Watson	3.0	1983
8.	Tracy Dildy	2.5	1986
9.	David Abramowitz	2.3	1999
10.	Chase Tapley	2.2	2010

Blocks

PIC	un j		
Rk	Name	Blocks	Year
1.	Skylar Spencer	51	2013
2.	Leonard Allen	45	1982
3.	Eddy Gordon	43	1980
4.	Nathan Mensah	39	2019
5.	Joe McNaull	32	1991
6.	Zylan Cheatham	26	2016
7.	Billy White	25	2008
	Evan Burns	25	2003
9.	Malik Pope	24	2015
10.	Kawhi Leonard	24	2010

Steals

Rk	Name	Steals	Year
1.	Raymond King	63	1996
2.	Richie Williams	58	2006
3.	Jason Hamilton	55	1993
4.	Kawhi Leonard	47	2010
	Billy White	47	2008
6.	Brandon Heath	41	2004
7.	Tracy Dildy	40	1986
8.	Bradley Jackson	38	2000
9.	Chase Tapley	37	2010
10.	Matt Mitchell	36	2018
	Chad Nelson	36	1994

Field Goals

Rk	Name	FG	Varr
KK	Name	ru	Year
1.	Kawhi Leonard	166	2010
2.	Tony Ross	152	1987
3.	Eddy Gordon	149	1980
4.	Presnell Gilbert	148	1977
5.	Jeremy Hemsley	147	2016
6.	Brandon Heath	144	2004
	Eddie Morris	144	1980
8.	Anthony Watson	132	1983
9.	Jalen McDaniels	126	2018
10.	Billy White	118	2008
	•		

Field Goal Attempts

Rk	Name	FGA	Year
1.	Brandon Heath	368	2004
2.	Kawhi Leonard	365	2010
3.	Tony Ross	364	1987
4.	Jeremy Hemsley	342	2016
5.	Eddie Morris	326	1980
6.	Presnell Gilbert	321	1977
7.	Anthony Watson	320	1983
8.	Eddy Gordon	312	1980
9.	Matt Mitchell	258	2018
10.	Myron Epps	241	1999

Field Goal Percentage

min. :	5 FGA per game		
Rk	Name	Pct.	Year
1.	Billy White	61.5	2008
2.	Jalen McDaniels	58.6	2018
3.	Michael Cage	55.8	1981
4.	Zylan Cheatham	52.8	2016
5.	Tim Shelton	50.2	2009
6.	Chase Tapley	50.0	2010
7.	Kyle Spain	49.5	2006
8.	Evan Burns	49.2	2003
9.	Myron Epps	48.1	1999
10.	Eddy Gordon	47.8	1980

Three-Point Field Goals in existence since 1986-87 season

m chistence since 1700 07 season				
Rk	Name	3FGs	Year	
1.	Tony Ross	104	1987	
2.	Matt Mitchell	49	2018	
3.	Brandon Heath	48	2004	
4.	Steve Sir	46	2003	
5.	D.J. Gay	45	2008	
6.	Jeremy Hemsley	42	2016	
7.	Matt Shrigley	40	2014	
8.	Chase Tapley	35	2010	
9.	David Abramowitz	29	1999	
10.	Jason Hamilton	28	1993	

Three-Point Field Goal

Attempts

in existence since 1986-87 season

Rk	Name	3FGA	Year
1.	Tony Ross	223	1987
2.	Brandon Heath	160	2004
3.	Matt Mitchell	137	2018
4.	D.J. Gay	121	2008
5.	Jeremy Hemsley	118	2016
6.	Steve Sir	114	2003
7.	Matt Shrigley	113	2014
8.	Chase Tapley	93	2010
9.	David Abramowitz	87	1999
10.	Robert Ringo	84	1992

Three-Point Field Goal Pct.

min 20 3FGs; in existence since 1986-87 season				
Rk	Name	Pct.	Yea	
1.	Jason Hamilton	50.0	1993	
	Chad Nelson	46.7	1994	
3.	Tony Ross	46.6	1987	
4.	Steve Sir	40.4	2003	
5.	Chase Tapley	37.6	2010	
6.	D.J. Gay	37.2	2008	
7.	Matt Mitchell	35.8	2018	
8.	Jeremy Hemsley	35.6	2016	
9.	Matt Shrigley	35.4	2014	
10.	Jordan Schakel	34.6	2018	

Free Throws

Rk	Name	FT	Year
1.	Zylan Cheatham	111	2016
2.	Jeremy Hemsley	107	2016
3.	Jalen McDaniels	89	2018
4.	Kawhi Leonard	85	2010
5.	Brandon Heath	77	2004
6.	Myron Epps	76	1999
7.	Steve Copp	76	1973
8.	Matt Mitchell	65	2018

NTAIN WEST-RECORD 11 CONFERENCE CHAMPIONSHIPS

Matt Thomas	65	2005
Michael Cage	65	1981

Free Throw Attempts

	Rk	Name	FTA	Year
_	1.	Zylan Cheatham	155	2016
_	2.	Myron Epps	147	1999
_	3.	Jeremy Hemsley	141	2016
_	4.	Kawhi Leonard	117	2010
	5.	Jalen McDaniels	113	2018
_		Steve Copp	113	1973
_	7.	Brandon Heath	110	2004
_	8.	Vincent Okotie	96	1999
_	9.	Matt Thomas	95	2005
1	10.	Kyle Spain	92	2006

Free-Throw Percentage min 25 ETA por ann

min. 2.3 r IA per game				
Rk	Name	Pct.	Year	
1.	Jalen McDaniels	78.8	2018	
2.	Matt Mitchell	76.5	2018	
3.	Jeremy Hemsley	75.9	2016	
4.	Michael Cage	75.6	1981	
5.	Bradley Jackson	74.0	2000	
6.	Chad Nelson	73.2	1994	
7.	Kawhi Leonard	72.6	2010	
8.	Marcus Slaughter	72.4	2004	
9.	Zylan Cheatham	71.6	2016	
	Richie Williams	71.6	2006	

Minutes Played

since	1978-79	seas
JIIICO	.,,,,,,	3643

SHILE	177077 Scuson		
Rk	Name	Min.	Year
1.	Kawhi Leonard	1,064	2010
2.	Michael Cage	1,031	1981
3.	Raymond King	1,016	1996
4.	Jeremy Hemsley	1,014	2016
5.	Billy White	946	2008
6.	Richie Williams	935	2006
7.	Brandon Heath	897	2004
8.	Matt Mitchell	874	2018
	Jason Hamilton	874	1993
10.	Bradley Jackson	830	2000

Efficiency Points

Rk	Name	Points	Year
1.	Kawhi Leonard	597	2010
2.	Michael Cage	537	1981
3.	Jalen McDaniels	519	2018
4.	Eddy Gordon	453	1980
5.	Billy White	429	2008
6.	Zylan Cheatham	390	2016
7.	Marcus Slaughter	360	2004
8.	Matt Mitchell	350	2018
9.	Nathan Mensah	343	2019
10.	Jeremy Hemsley	339	2016

Efficiency Average since 1978-79 season

Rk	Name	EPG	Year
1.	Michael Cage	19.89	1981
2.	Kawhi Leonard	17.55	2010
3.	Eddy Gordon	16.78	1980
4.	Jalen McDaniels	15.73	2018

_
8



MOUNTAIN WEST-RECORD 11 CONFERENCE CHAMPIONSHIPS

5.	Billy White	13.00	2008
6.	Marcus Slaughter	12.00	2004
7.	Evan Burns	11.69	2003
8.	Kyle Spain	11.43	2006
9.	Matt Mitchell	10.61	2018
10.	Jason Hamilton	10.42	1993

Points-Rebs.-Assists (PRA)

since	1972-73 season		
Rk	Name	PRA	Year
1.	Kawhi Leonard	834	2010
2.	Michael Cage	661	1981
3.	Eddy Gordon	630	1980
4.	Jalen McDaniels	622	2018
5.	Jeremy Hemsley	600	2016
6.	Tony Ross	551	1987
7.	Brandon Heath	546	2004
8.	Zylan Cheatham	541	2016
9.	Matt Mitchell	534	2018
10.	Presnell Gilbert	516	1977

PRA Average

since 1	972-73 season		
Rk	Name	PRAPG	Year
1.	Kawhi Leonard	24.53	2010
2.	Michael Cage	24.48	1981
3.	Presnell Gilbert	23.45	1977
4.	Eddy Gordon	23.33	1980
5.	Tony Ross	19.68	1987
6.	Jalen McDaniels	18.85	2018
7.	Steve Copp	18.31	1973
8.	Brandon Heath	18.20	2004
9.	Eddie Morris	18.08	1980
10.	Myron Epps	17.96	1999

SAN DIEGO STATE SCHEDULE/RESULTS

Record: 20-0 (Home: 11-0, Away: 6-0, Neutral: 3-0) Mountain West: 9-0 (Home: 5-0, Away: 4-0)

	SDSU							San Diego State Hig	h		
Date	NR	Opponent	SDSU	J Result	W-L	Record	MW	Scorer	Rebounder	Assists	Attendance
Nov. 5		TEXAS SOUTHERN	W	77-42	W1	1-0		Flynn, Schakel - 15	N. Mensah - 11	Flynn - 5	10,093
Nov. 9		at Brigham Young (D)	W	76-71	W2	2-0		Schakel - 19	N. Mensah - 11	Flynn - 5	12,567
Nov. 13	rv/	GRAND CANYON	W	86-61	W3	3-0		Flynn, N. Mensah - 14	N. Mensah - 9	Flynn - 9	10,440
Nov. 20	rv/rv	at San Diego	W	66-49	W4	4-0		Wetzell - 20	Wetzell - 12	Feagin - 4	4,524
Nov. 22	rv/rv	LIU	W	81-64	W5	5-0		Mitchell - 18	N. Mensah - 7	Flynn - 10	10,243
Nov. 25	rv/rv	TENNESSEE STATE	W	62-49	W6	6-0		Flynn - 11	Schakel - 6	Flynn - 4	10,430
Nov. 28	rv/	vs. (/rv) Creighton (SF) \$	W	83-52	W7	7-0		Flynn - 21	N. Mensah, Wetzell - 6	Feagin - 5	4,855
Nov. 29	rv/	vs. Iowa (CH) \$	W	83-73	W8	8-0		Flynn - 28	Schakel - 6	Feagin - 5	4,855
Dec. 4	rv/rv	at Colorado State*	W	79-57	W9	9-0	1-0	Flynn - 23	Mitchell - 8	Flynn - 7	3,419
Dec. 8	rv/rv	SAN JOSE STATE* (:00.9) (D)	W	59-57	W10	10-0	2-0	Mitchell - 13	N. Mensah - 12	Feagin - 3	11,925
Dec. 18	20/20	SAN DIEGO CHRISTIAN	W	92-48	W11	11-0		Wetzell - 17	Wetzell, Johnson - 6	Feagin - 8	10,158
Dec. 21	20/20	vs. Utah #	W	80-52	W12	12-0		Flynn - 16	Wetzell - 6	Flynn - 8	8,296
Dec. 28	15/14	CAL POLY (D)	W	73-57	W13	13-0		Flynn - 14	Wetzell - 8	Flynn - 7	(c) 12,414
Jan. 1	13/12	FRESNO STATE* (D)	W	61-52	W14	14-0	3-0	Flynn - 16	Wetzell - 8	Pulliam - 3	(c) 12,414
Jan. 4	13/12	at (rv/rv) Utah State*	W	77-68	W15	15-0	4-0	Flynn - 22	Mitchell - 7	Pulliam - 5	(c) 10,017
Jan. 8	7/7	at Wyoming*	W	72-52	W16	16-0	5-0	Flynn - 19	Mitchell - 8	Flynn - 4	2,941
Jan. 11	7/7	BOISE STATE*	W	83-65	W17	17-0	6-0	Feagin - 23	Mitchell - 7	Flynn - 6	(c) 12,414
Jan. 14	7/6	at Fresno State*	W	64-55	W18	18-0	7-0	Flynn - 22	Mitchell - 8	Feagin, Flynn, Wetze	ell - 2 6,773
Jan. 18	7/6	NEVADA*	W	68-55	W19	19-0	8-0	Wetzell - 17	Wetzell - 16	Flynn - 7	(c) 12,414
Jan. 21	4/4	WYOMING*	W	72-55	W20	20-0	9-0	Flynn - 18	Flynn - 5	Feagin, Flynn - 5	(c) 12,414
Jan. 26	4/4	at UNLV* (D)									
Jan. 29		at New Mexico*									
Feb. 1		UTAH STATE*									
Feb. 8		at Air Force*									
Feb. 11		NEW MEXICO*									
Feb. 16		at Boise State* (D)									
Feb. 22		UNLV* (D)									
Feb. 25		COLORADO STATE*									
Feb. 29		at Nevada*									
March 4-7		Mountain West Men's Basketball	Championshj	ip'							

Caps denotes home game. \$ - Continental Tire Las Vegas Invitational (Orleans Arena; Las Vegas, Nevada). # Basketball Hall of Fame Classic Presented By Citi (STAPLES Center; Los Angeles, Calif.). * – Mountain West Game. `- Mountain West Men's Basketball Championship (Thomas & Mack Center; Las Vegas, Nevada). c - Capacity crowd. SDSU NR - San Diego State national ranking (*Associated Press* and *USA Today* coaches polls at game time). Time to the right of opponent name indicates time remaining on a game-winning shot. D - Indicates game played during the afternoon.

Record/Attendance Summary

		G	W-L		1	lotal	A	verage	9	Hig	h													
Home		11	11-0)	125	,359		11,39	5	12,4	414, 5x	, last: v	s. Wyoi	ning (1	-21-20))								
Mountain West		5	5-0		61	,581		12,310	6	12,4	414, 4x	, last: v	s. Wyoi	ning (1	-21-20))								
Away		6	6-0		40	,241		6,70	7	12,	567 at l	Brighan	n Young	(Nov.9)									
Mountain West		4	4-0		23	,150		5,78	3	10,0)17 at	Utah Sta	ite (Jan	. 4)										
Neutral		3	3-0		18	,006		6,00	2	8,2	96 vs. L	Itah (De	ec. 21)											
Total		20	20-0)	171	,192		8,56)	12,	567 at l	Brighan	n Young	(Nov.9)									
Mountain West		9	9-0		82	,334		9,14	3	12,4	414, 4x	, last: v	s. Wyoı	ning (1	-21-20))								
Win/Loss Margin																								
1 2 3 4	5	6	7	8	9	10	11	12	13	14	15	16	17	18	20	22	25	28	31	35	44	=<3	=<5	=<10
Win 1	1				3	1			2			1	3	1	1	1	1	1	1	1	1	1	2	6
Loss																								

SEASON STATS

							TOTA	L		3-PT	5					REBC	OUNDS									
No.	Player	GP	GS	Min	Avg	FG	FGA	Pct	3FG	FGA	Pct	FT	FTA	Pct	Off	Def	Tot	Avg	PF	FO	A	TO	Blk	Stl	Pts	Avg
22	FLYNN, Malachi	20	20	641	32.0	109	243	.449	44	108	.407	69	83	.831	12	61	73	3.7	36	0	101	33	2	35	331	16.6
05	WETZELL, Yanni	20	20	543	27.2	103	170	.606	5	17	.294	34	55	.618	42	85	127	6.4	49	0	29	34	11	15	245	12.3
11	MITCHELL, Matt	20	7	482	24.1	72	158	.456	25	65	.385	57	68	.838	18	80	98	4.9	55	1	26	32	7	20	226	11.3
20	SCHAKEL, Jordan	20	20	521	26.1	63	139	.453	41	94	.436	27	30	.900	15	52	67	3.4	34	0	10	14	1	15	194	9.7
10	FEAGIN, KJ	20	20	571	28.6	57	157	.363	25	72	.347	17	21	.810	8	54	62	3.1	33	0	64	38	6	10	156	7.8
31	MENSAH, Nathan	13	13	263	20.2	37	60	.617	0	0	.000	16	25	.640	27	62	89	6.8	30	0	4	14	22	10	90	6.9
04	PULLIAM, Trey	20	0	345	17.3	25	64	.391	2	9	.222	8	12	.667	9	25	34	1.7	24	0	45	18	2	10	60	3.0
02	SEIKO, Adam	18	0	224	12.4	20	42	.476	14	34	.412	5	6	.833	0	16	16	0.9	21	0	10	3	0	6	59	3.3
03	AROP, Aguek	13	0	125	9.6	19	43	.442	0	4	.000	5	7	.714	17	16	33	2.5	13	0	7	8	0	4	43	3.3
35	MENSAH, Joel	16	0	105	6.6	19	31	.613	0	0	.000	1	3	.333	2	15	17	1.1	16	0	0	4	9	4	39	2.4
00	JOHNSON, Keshad	14	0	84	6.0	9	28	.321	4	15	.267	6	12	.500	10	18	28	2.0	10	0	4	8	1	3	28	2.0
12	NARAIN, Nolan	7	0	62	8.9	6	11	.545	0	2	.000	2	4	.500	2	11	13	1.9	13	0	3	9	1	0	14	2.0
13	GIORDANO, Caleb	9	0	20	2.2	2	8	.250	2	8	.250	0	2	.000	1	0	1	0.1	1	0	2	0	0	0	6	0.7
21	BARNETT, Jared	9	0	14	1.6	1	5	.200	0	1	.000	1	2	.500	0	0	0	0.0	5	0	1	2	0	1	3	0.3
	TEAM														36	35	71	3.6	0			4			0	
SAN	DIEGO STATE	20				542	1159	.468	162	429	.378	248	330	.752	199	530	729	36.5	340	1	306	221	62	133	494	74.7
OPP	ONENTS	20				384	1047	.367	118	432	.273	246	342	.719	174	453	627	31.4	353	-	204	303	43	105	134	56.7

SCORE BY PERIODS:	1 st	2nd	Total
SAN DIEGO STATE	696	798	- 1,494
OPPONENTS	504	630	- 1,134

Mountain West: 9-0 (Home: 5-0, Away: 4-0)

							TOTAI	L		3-PT	5					REBC	UNDS									
No.	Player	GP	GS	Min	Avg	FG	FGA	Pct	3FG	FGA	Pct	FT	FTA	Pct	Off	Def	Tot	Avg	PF	FO	Α	TO	Blk	Stl	Pts	Avg
22	FLYNN, Malachi	9	9	311	34.6	53	114	.465	18	46	.391	38	41	.927	6	36	42	4.7	14	0	38	17	0	13	162	18.0
11	MITCHELL, Matt	9	7	251	27.9	37	77	.481	14	35	.400	28	32	.875	11	48	59	6.6	28	1	8	16	5	5	116	12.9
05	WETZELL, Yanni	9	9	257	28.6	48	78	.615	2	5	.400	14	23	.609	19	36	55	6.1	25	0	16	17	4	6	112	12.4
20	SCHAKEL, Jordan	9	9	249	27.7	24	62	.387	14	41	.341	14	14	1.000	6	17	23	2.6	18	0	5	5	0	6	76	8.4
10	FEAGIN, KJ	9	9	269	29.9	28	77	.364	11	30	.367	3	5	.600	4	28	32	3.6	13	0	21	19	3	6	70	7.8
04	PULLIAM, Trey	9	0	160	17.8	11	26	.423	1	4	.250	4	5	.800	1	10	11	1.2	10	0	19	6	1	5	27	3.0
02	SEIKO, Adam	9	0	118	13.1	6	16	.375	4	14	.286	3	4	.750	0	10	10	1.1	9	0	5	2	0	1	19	2.1
31	MENSAH, Nathan	2	2	51	25.5	6	10	.600	0	0	.000	6	7	.857	9	10	19	9.5	5	0	2	1	5	2	18	9.0
12	NARAIN, Nolan	6	0	45	7.5	5	9	.556	0	2	.000	1	3	.333	0	8	8	1.3	10	0	1	5	0	0	11	1.8
03	AROP, Aguek	5	0	32	6.4	4	10	.400	0	0	.000	2	2	1.000	4	5	9	1.8	4	0	1	2	0	1	10	2.0
35	MENSAH, Joel	7	0	35	5.0	4	6	.667	0	0	.000	1	2	.500	0	4	4	0.6	5	0	0	1	4	2	9	1.3
00	JOHNSON, Keshad	5	0	12	2.4	1	3	.333	1	2	.500	2	2	1.000	1	3	4	0.8	3	0	0	1	0	0	5	1.0
13	GIORDANO, Caleb	4	0	6	1.5	0	2	.000	0	2	.000	0	0	.000	0	0	0	0.0	1	0	0	0	0	0	0	0.0
21	BARNETT, Jared	3	0	4	1.3	0	0	.000	0	0	.000	0	0	.000	0	0	0	0.0	1	0	0	1	0	0	0	0.0
	TEAM														15	14	29	3.2	0			1			0	
SAN	DIEGO STATE	9				227	490	.463	65	181	.359	116	140	.829	76	229	305	33.9	146	1	116	94	22	47	635	70.6
OPPO	DNENTS	9				176	466	.378	54	194	.278	108	150	.720	83	197	280	31.1	142	-	94	119	25	41	516	57.3

SCORE BY PERIODS:	1 st	2nd	Total
SAN DIEGO STATE	298	337	- 635
OPPONENTS	222	294	- 516

HOME/AWAY STATS

Ho	no.	11	٥. ا
1101	IIC.		1-U

							TOTA	L		3-PT	5					REBO	UNDS									
No.	Player	GP	GS	Min	Avg	FG	FGA	Pct	3FG	FGA	Pct	FT	FTA	Pct	Off	Def	Tot	Avg	PF	FO	A	TO	Blk	Stl	Pts	Avg
22	FLYNN, Malachi	11	11	339	30.8	52	125	.416	26	57	.456	23	32	.719	9	31	40	3.6	17	0	61	18	1	19	153	13.9
05	WETZELL, Yanni	11	11	294	26.7	55	90	.611	2	7	.286	20	33	.606	25	50	75	6.8	23	0	16	16	8	10	132	12.0
11	MITCHELL, Matt	11	4	259	23.5	37	85	.435	14	33	.424	37	44	.841	10	37	47	4.3	33	0	16	18	4	13	125	11.4
20	SCHAKEL, Jordan	11	11	272	24.7	31	76	.408	19	52	.365	21	24	.875	6	29	35	3.2	20	0	5	4	0	10	102	9.3
10	FEAGIN, KJ	11	11	314	28.5	37	95	.389	16	45	.356	8	11	.727	3	23	26	2.4	16	0	38	19	3	5	98	8.9
31	MENSAH, Nathan	7	7	133	19.0	20	35	.571	0	0	.000	8	13	.615	16	37	53	7.6	14	0	2	8	13	5	48	6.9
04	PULLIAM, Trey	11	0	196	17.8	17	41	.415	1	8	.125	6	9	.667	5	15	20	1.8	12	0	24	7	2	5	41	3.7
02	SEIKO, Adam	11	0	138	12.5	12	25	.480	8	20	.400	1	2	.500	0	8	8	0.7	13	0	6	1	0	6	33	3.0
35	MENSAH, Joel	10	0	76	7.6	15	23	.652	0	0	.000	1	2	.500	2	14	16	1.6	11	0	0	4	6	4	31	3.1
00	JOHNSON, Keshad	9	0	60	6.7	6	24	.250	3	14	.214	4	10	.400	9	14	23	2.6	7	0	3	7	1	3	19	2.1
03	AROP, Aguek	7	0	62	8.9	7	23	.304	0	2	.000	4	6	.667	12	10	22	3.1	9	0	2	3	0	1	18	2.6
12	NARAIN, Nolan	4	0	30	7.5	3	7	.429	0	1	.000	2	4	.500	2	5	7	1.8	8	0	3	7	1	0	8	2.0
13	GIORDANO, Caleb	7	0	15	2.1	1	6	.167	1	6	.167	0	2	.000	1	0	1	0.1	0	0	1	0	0	0	3	0.4
21	BARNETT, Jared	8	0	12	1.5	1	4	.250	0	1	.000	1	2	.500	0	0	0	0.0	3	0	1	2	0	1	3	0.4
	TEAM														21	21	42	3.8	0			0			0	
SAN	DIEGO STATE	11				294	659	.446	90	246	.366	136	194	.701	121	294	415	37.7	186	0	178	114	39	82	814	74.0
OPPO	DNENTS	11				204	574	.355	67	240	.279	128	179	.715	103	273	376	34.2	203	-	102	188	26	52	605	55.0

SCORE BY PERIODS:	l st	2nd	Total
SAN DIEGO STATE	395	419	- 814
OPPONENTS	263	342	- 605

Road/Neutral: 9-0 (Away: 6-0, Neutral: 3-0)

							TOTAL			3-PT	5					REBC	UNDS	;								
No.	Player	GP	GS	Min	Avg	FG	FGA	Pct	3FG	FGA	Pct	FT	FTA	Pct	Off	Def	Tot	Avg	PF	FO	A	TO	Blk	Stl	Pts	Avg
22	FLYNN, Malachi	9	9	302	33.6	57	118	.483	18	51	.353	46	51	.902	3	30	33	3.7	19	0	39	15	1	16	178	19.8
05	WETZELL, Yanni	9	9	249	27.7	48	80	.600	3	10	.300	14	22	.636	17	35	52	5.8	26	0	13	18	3	5	113	12.6
11	MITCHELL, Matt	9	3	223	24.8	35	73	.479	11	32	.344	20	24	.833	8	43	51	5.7	22	1	10	14	3	7	101	11.2
20	SCHAKEL, Jordan	9	9	249	27.7	32	63	.508	22	42	.524	6	6	1.000	9	23	32	3.6	14	0	5	10	1	5	92	10.2
10	FEAGIN, KJ	9	9	257	28.6	20	62	.323	9	27	.333	9	10	.900	5	31	36	4.0	17	0	26	19	3	5	58	6.4
31	MENSAH, Nathan	6	6	130	21.7	17	25	.680	0	0	.000	8	12	.667	11	25	36	6.0	16	0	2	6	9	5	42	7.0
02	SEIKO, Adam	7	0	86	12.3	8	17	.471	6	14	.429	4	4	1.000	0	8	8	1.1	8	0	4	2	0	0	26	3.7
03	AROP, Aguek	6	0	63	10.5	12	20	.600	0	2	.000	1	1	1.000	5	6	11	1.8	4	0	5	5	0	3	25	4.2
04	PULLIAM, Trey	9	0	149	16.6	8	23	.348	1	1	1.000	2	3	.667	4	10	14	1.6	12	0	21	11	0	5	19	2.1
00	JOHNSON, Keshad	5	0	24	4.8	3	4	.750	1	1	1.000	2	2	1.000	1	4	5	1.0	3	0	1	1	0	0	9	1.8
35	MENSAH, Joel	6	0	29	4.8	4	8	.500	0	0	.000	0	1	.000	0	1	1	0.2	5	0	0	0	3	0	8	1.3
12	NARAIN, Nolan	3	0	32	10.7	3	4	.750	0	1	.000	0	0	.000	0	6	6	2.0	5	0	0	2	0	0	6	2.0
13	GIORDANO, Caleb	2	0	5	2.5	1	2	.500	1	2	.500	0	0	.000	0	0	0	0.0	1	0	1	0	0	0	3	1.5
21	BARNETT, Jared	1	0	2	2.0	0	1	.000	0	0	.000	0	0	.000	0	0	0	0.0	2	0	0	0	0	0	0	0.0
	TEAM														15	14	29	3.2	0			4			0	
SAN I	DIEGO STATE	9				248	500	.496	72	183	.393	112	136	.824	78	236	314	34.9	154	1	127	107	23	51	680	75.6
OPPO	NENTS	9				180	473	.381	51	192	.266	118	163	.724	71	180	251	27.9	150	-	102	115	17	53	529	58.8

SCORE BY PERIODS:	1 st	2nd	Total
SAN DIEGO STATE	301	379	- 680
OPPONENTS	241	288	- 529

WIN/LOSS STATS

Wins: 20

							TOTA	L		3-PT	S					REBC	DUNDS	5								
No.	Player	GP	GS	Min	Avg	FG	FGA	Pct	3FG	FGA	Pct	FT	FTA	Pct	Off	Def	Tot	Avg	PF	FO	Α	TO	Blk	Stl	Pts	Avg
22	FLYNN, Malachi	20	20	641	32.0	109	243	.449	44	108	.407	69	83	.831	12	61	73	3.7	36	0	101	33	2	35	331	16.6
05	WETZELL, Yanni	20	20	543	27.2	103	170	.606	5	17	.294	34	55	.618	42	85	127	6.4	49	0	29	34	11	15	245	12.3
11	MITCHELL, Matt	20	7	482	24.1	72	158	.456	25	65	.385	57	68	.838	18	80	98	4.9	55	1	26	32	7	20	226	11.3
20	SCHAKEL, Jordan	20	20	521	26.1	63	139	.453	41	94	.436	27	30	.900	15	52	67	3.4	34	0	10	14	1	15	194	9.7
10	FEAGIN, KJ	20	20	571	28.6	57	157	.363	25	72	.347	17	21	.810	8	54	62	3.1	33	0	64	38	6	10	156	7.8
31	MENSAH, Nathan	13	13	263	20.2	37	60	.617	0	0	.000	16	25	.640	27	62	89	6.8	30	0	4	14	22	10	90	6.9
04	PULLIAM, Trey	20	0	345	17.3	25	64	.391	2	9	.222	8	12	.667	9	25	34	1.7	24	0	45	18	2	10	60	3.0
02	SEIKO, Adam	18	0	224	12.4	20	42	.476	14	34	.412	5	6	.833	0	16	16	0.9	21	0	10	3	0	6	59	3.3
03	AROP, Aguek	13	0	125	9.6	19	43	.442	0	4	.000	5	7	.714	17	16	33	2.5	13	0	7	8	0	4	43	3.3
35	MENSAH, Joel	16	0	105	6.6	19	31	.613	0	0	.000	1	3	.333	2	15	17	1.1	16	0	0	4	9	4	39	2.4
00	JOHNSON, Keshad	14	0	84	6.0	9	28	.321	4	15	.267	6	12	.500	10	18	28	2.0	10	0	4	8	1	3	28	2.0
12	NARAIN, Nolan	7	0	62	8.9	6	11	.545	0	2	.000	2	4	.500	2	11	13	1.9	13	0	3	9	1	0	14	2.0
13	GIORDANO, Caleb	9	0	20	2.2	2	8	.250	2	8	.250	0	2	.000	1	0	1	0.1	1	0	2	0	0	0	6	0.7
21	BARNETT, Jared	9	0	14	1.6	1	5	.200	0	1	.000	1	2	.500	0	0	0	0.0	5	0	1	2	0	1	3	0.3
	TEAM														36	35	71	3.6	0			4			0	
SAN	DIEGO STATE	20				542	1159	.468	162	429	.378	248	330	.752	199	530	729	36.5	340	1	306	221	62	133	1494	74.7
OPP	DNENTS	20				384	1047	.367	118	432	.273	246	342	.719	174	453	627	31.4	353	-	204	303	43	105	1134	56.7

SCORE BY PERIODS:	1 st	2nd	Total
SAN DIEGO STATE	696	798	- 1,494
OPPONENTS	504	630	- 1,134

Losses: 0

QUADRANT 1 GAMES

												-														
							TOTA	L		3-PTS	5					REBO	UNDS									
No.	Player	GP	GS	Min	Avg	FG	FGA	Pct	3FG	FGA	Pct	FT	FTA	Pct	Off	Def	Tot	Avg	PF	FO	A	TO	Blk	Stl	Pts	Avg
22	Malachi Flynn	3	3	96	32.0	21	44	.477	8	21	.381	16	17	.941	1	7	8	2.7	10	0	12	6	0	8	66	22.0
20	Jordan Schakel	3	3	89	29.7	17	25	.680	12	17	.706	0	0	.000	4	10	14	4.7	2	0	1	5	0	2	46	15.3
11	Matt Mitchell	3	0	65	21.7	11	19	.579	4	7	.571	10	13	.769	0	13	13	4.3	7	0	4	7	1	1	36	12.0
05	Yanni Wetzell	3	3	81	27.0	12	22	.545	1	3	.333	6	8	.750	2	13	15	5.0	7	0	6	5	2	1	31	10.3
10	KJ Feagin	3	3	87	29.0	7	20	.350	5	9	.556	6	6	1.000	3	10	13	4.3	5	0	11	6	1	0	25	8.3
03	Aguek Arop	3	0	38	12.7	7	14	.500	0	2	.000	1	1	1.000	4	3	7	2.3	2	0	2	4	0	2	15	5.0
31	Nathan Mensah	3	3	58	19.3	4	6	.667	0	0	.000	4	8	.500	6	13	19	6.3	7	0	1	3	5	4	12	4.0
02	Adam Seiko	2	0	22	11.0	1	4	.250	1	3	.333	2	2	1.000	0	3	3	1.5	3	0	1	1	0	0	5	2.5
04	Trey Pulliam	3	0	43	14.3	2	9	.222	0	0	.000	0	0	.000	2	2	4	1.3	5	0	6	5	0	1	4	1.3
35	Joel Mensah	2	0	12	6.0	1	1	1.000	0	0	.000	0	0	.000	0	0	0	0.0	3	0	0	0	1	0	2	1.0
00	Keshad Johnson	2	0	9	4.5	0	1	.000	0	0	.000	0	0	.000	1	2	3	1.5	2	0	1	1	0	0	0	0.0
	TEAM														7	3	10	3.3	0			2			0	
SAN	DIEGO STATE	3				83	165	.503	31	62	.500	45	55	.818	30	79	109	36.3	53	0	45	45	10	19	242	80.7
OPPC	DNENTS	3				68	165	.412	21	70	.300	39	52	.750	23	54	77	25.7	56	-	42	37	2	27	196	65.3

Record: 3-0 (Home: 0-0, Away: 1-0, Neutral: 2-0)

SCORE BY PERIODS:	1 st	2nd	Total
SAN DIEGO STATE	108	134	- 242
OPPONENTS	95	101	- 196

LAS VEGAS INVITATIONAL

Record: 2-0

							TOTAI	L		3-PTS	;					REBO	UNDS									
No.	Player	GP	GS	Min	Avg	FG	FGA	Pct	3FG	FGA	Pct	FT	FTA	Pct	Off	Def	Tot	Avg	PF	FO	A	TO	Blk	Stl	Pts	Avg
22	FLYNN, Malachi	2	2	58	29.0	15	27	.556	6	16	.375	13	13	1.000	1	6	7	3.5	6	0	7	3	0	5	49	24.5
05	WETZELL, Yanni	2	2	58	29.0	11	17	.647	1	2	.500	6	8	.750	2	7	9	4.5	5	0	4	3	1	1	29	14.5
11	MITCHELL, Matt	2	0	43	21.5	9	13	.692	4	5	.800	5	7	.714	0	7	7	3.5	5	0	2	3	1	1	27	13.5
20	SCHAKEL, Jordan	2	2	63	31.5	10	16	.625	7	10	.700	0	0	.000	3	6	9	4.5	0	0	1	2	0	2	27	13.5
10	FEAGIN, KJ	2	2	54	27.0	4	12	.333	3	5	.600	2	2	1.000	1	7	8	4.0	4	0	10	6	1	0	13	6.5
03	AROP, Aguek	2	0	22	11.0	3	5	.600	0	1	.000	1	1	1.000	2	3	5	2.5	1	0	2	4	0	1	7	3.5
02	SEIKO, Adam	2	0	22	11.0	1	4	.250	1	3	.333	2	2	1.000	0	3	3	1.5	3	0	1	1	0	0	5	2.5
31	MENSAH, Nathan	2	2	35	17.5	1	2	.500	0	0	.000	3	4	.750	1	7	8	4.0	6	0	0	2	5	4	5	2.5
04	PULLIAM, Trey	2	0	29	14.5	1	6	.167	0	0	.000	0	0	.000	1	1	2	1.0	4	0	5	4	0	0	2	1.0
35	MENSAH, Joel	2	0	12	6.0	1	1	1.000	0	0	.000	0	0	.000	0	0	0	0.0	3	0	0	0	1	0	2	1.0
00	JOHNSON, Keshad	1	0	4	4.0	0	1	.000	0	0	.000	0	0	.000	1	2	3	3.0	1	0	1	1	0	0	0	0.0
	TEAM														3	2	5	2.5	0			2			0	
SAN	DIEGO STATE	2				56	104	.538	22	42	.524	32	37	.865	15	51	66	33.0	38	0	33	31	9	14	166	83.0
OPPC	ONENTS	2				43	109	.394	13	46	.283	26	36	.722	19	31	50	25.0	38	0	26	29	1	16	125	62.5
SCOF	RE BY PERIODS:		1 st	2nd		Total																				
SAN D	DIEGO STATE		72	94		-166																				

OPPONENTS 66 59

-125

TEAM GAME-BY-GAME

Opponent	Site/Date	FG-FGA	Pct	3P-3PA	Pct	FT-FTA	Pct	Off-Def	Tot	PF	AT	TO	BS	ST	1 st-2nd	Pts
at SDSU	H	28-72	.389	9-24	.375	12-26	.462	26-36	62	19	12	14	10	5	48-29	77
Texas Southern	11/5	14-62	.226	4-19	.211	10-14	.714	14-27	41	22	6	20	3	3	13-29	42
SDSU	А	27-61	.443	9-20	.450	13-18	.722	15-28	43	15	12	14	1	5	36-40	76
at Brigham Young	11/9	25-56	.446	8-24	.333	13-16	.813	4-23	27	18	16	8	1	11	29-42	71
at (rv/) SDSU	H	35-64	.547	13-27	.481	3-7	.429	8-29	37	19	25	7		3	40-46	86
Grand Canyon	11/13	19-52	.365	4-18	.401	19-25	.429	9-23	32	14	8	12	0	4	40-40 24-37	61
(rv/rv) SDSU	A	28-59	.475	3-12	.250	7-11	.636	8-25	33	19	14	12	4	9	34-32	66
at San Diego	11/20	17-48	.354	3-19	.158	12-19	.632	7-22	29	19	9	19	2	4	26-23	49
at (rv/rv) SDSU	H	32-67	.478	10-30	.333	7-12	.583	7-24	31	21	26	6		8	38-43	81
LIU	 11/22	20-46	.435	7-21	.333	17-26	.654	5-30	35	16	11	21	2	2	32-32	64
at (rv/rv) SDSU	H	20-66	.357	6-21	.286	16-17	.941	8-27	35	14	9	11	5	3	25-37	62
Tennessee State	11/25	17-48	.354	7-25	.280	8-10	.800	5-29	34	22	11	18	3	5	23-26	49
(rv/) SDSU	N	29-52	.558	11-18	.611	14-18	.778	7-30	37	18	20	16	5	8	40-43	83
vs. (/rv) Creighton (\$-SF)	11/28	20-52	.385	4-23	.174	8-16	.500	6-15	21	18	10	15	1	8	25-27	52
(rv/) SDSU	N	27-52	.519	11-24	.458	18-19	.947	8-21	29	20	13	15	4	6	32-51	83
vs. Iowa (\$-CH)	11/29	23-57	.404	9-23	.391	18-20	.900	13-16	29	20	16	14	0	8	41-32	71
(rv/rv) SDSU	A	30-61	.492	9-26	.346	10-11	.909	12-28	40	15	15	7	1	2	38-41	79
at Colorado State	12/4	20-52	.385	4-18	.222	13-20	.650	7-20	27	16	14	8	2	4	32-25	57
at (rv/rv) SDSU	H	20-63	.317	5-16	.313	14-20	.700	18-26	44	17	8	8	5	5	30-29	59
San Jose Staté	12/8	21-55	.382	8-26	.308	7-11	.636	11-28	39	18	13	11	4	6	25-32	57
at (20/20) SDSU	H	33-63	.524	10-23	.435	16-22	.727	17-26	43	12	24	12	5	14	45-47	92
San Diego Christian	12/18	20-60	.333	3-20	.150	5-5	1.000	13-17	30	22	8	18	2	8	27-21	48
(20/20) SDSU	N	31-63	.492	9-22	.409	9-13	.692	12-25	37	19	18	9	3	7	29-51	80
vs. Utah #	12/21	15-48	.313	7-23	.304	15-19	.789	7-22	29	16	7	17	2	3	19-33	52
at (15/14) SDSU	H	25-60	.417	6-27	.222	17-27	.630	7-30	37	18	17	11	3	11	31-42	73
Cal Poly	12/28	18-52	.346	8-23	.348	13-22	.591	8-32	40	26	8	23	2	8	23-34	57
at (13/12) SDSU	H	22-49	.449	3-12	.250	14-17	.824	7-24	31	15	12	14	3	5	25-36	61
Fresno State	1/1	18-52	.346	4-20	.200	12-16	.750	13-21	34	15	4	18	4	5	17-35	52
(13/12) SDSU	A	27-53	.509	9-20	.450	14-17	.824	7-27	34	20	13	14	2	5	34-43	77
at (rv/rv) Utah State	1/4	23-54	.426	6-23	.261	16-24	.667	9-21	30	16	16	11	5	7	27-41	68
(7/7) SDSU	A	25-48	.521	8-23	.348	14-15	.933	4-26	30	14	13	10	0	8	32-40	72
at Wyoming	1/8	17-51	.333	5-22	.227	13-18	.722	8-19	27	14	7	11	2	4	21-31	52
at (7/7) SDSU	H	31-59	.525	9-19	.474	12-14	.857	6-23	29	20	17	9	1	8	48-35	83
Boise State	1/11	23-48	.479	6-20	.300	13-19	.684	7-22	29	18	12	18	3	1	25-40	65
(7/6) SDSU	A	24-51	.471	3-18	.167	13-14	.929	5-26	31	14	9	10	3	1	26-38	64
at Fresno State	1/14	20-55	.364	5-17	.294	10-11	.909	10-22	32	13	7	12	2	4	21-34	55
at (7/6) SDSU	H	23-60	.383	10-27	.370	12-15	.800	12-30	42	15	14	12	5	5	33-35	68
Nevada	1/18	16-57	.281	10-28	.357	11-15	.733	10-25	35	14	10	14	2	5	35-20	55
at (4/4) SDSU	H	25-46	.543	9-20	.450	13-17	.765	5-19	24	16	14	10	2	8	32-40	72
Wyoming	1/21	18-42	.429	6-20	.300	13-16	.813	8-19	27	18	11	16	1	5	19-36	55
(4/4) SDSU at UNLV	A 1/26															
SDSU at New Mexico	A 1/29															
at SDSU Utah State	H 2/1															
SDSU at Air Force	A 2/8															
at SDSU New Mexico	H 2/111															
SDSU at Boise State	A 2/16															

TEAM GAME-BY-GAME

Opponent	Site/Date	FG-FGA	Pct	3P-3PA	Pct	FT-FTA	Pct	Off-Def	Tot	PF	AT	TO	BS	ST	1 st-2nd	Pts
at SDSU UNLV	H 2/22															
at SDSU Colorado State	H 2/25															
SDSU at Nevada	A 2/29															

INDIVIDUAL GAME-BY-GAME (POINTS/REBS./ASTS.)

	0	2	3	4	5	10	11	12	13	20	21	22	31	35
	Keshad	Adam	Aguek	Trey	Yanni	KJ	Matt	Nolan	Caleb	Jordan	Jared	Malachi	Nathan	Joel
Opponent	Johnson	Seiko	Arop	Pulliam	Wetzell	Feagin	Mitchell	Narain	Giordano	Schakel	Barnett	Flynn	Mensah	Mensah
TEXAS SOUTHERN	7/10/0	2/0/1	5/3/0	0/3/0	8/9/2	5/0/0	9/6/1	CD	0/0/1	15/4/2	2/0/0	15/5/5	5/11/0	4/3/0
at Brigham Young	0/0/0	CD	8/2/0	2/2/1	2/6/2	12/5/1	9/6/2	CD	CD	19/5/0	DNT	17/1/5	7/11/1	CD
GRAND CANYON	6/2/0	6/0/0	5/6/0	2/2/4	8/6/2	13/2/7	9/4/3	CD	0/0/0	5/1/0	0/0/0	14/0/9	14/9/0	4/4/0
at San Diego	0/0/0	CD	4/3/2	0/1/2	20/12/1	7/2/4	6/4/2	CD	INJ	7/1/1	CD	10/3/2	10/5/0	2/1/0
LIU	0/0/0	0/0/0	2/2/2	4/0/7	13/5/1	9/1/2	18/4/3	CD	INJ	15/4/0	0/0/0	13/4/10	0/7/1	6/2/0
TENNESSEE STATE	CD	9/1/0	2/3/0	2/2/1	10/5/0	8/2/3	9/3/1	CD	INJ	0/6/0	CD	11/1/4	6/6/0	2/0/0
vs. Creighton (\$-SF)	0/3/1	3/2/0	7/5/1	0/0/3	15/6/4	3/4/5	16/4/2	CD	INJ	13/3/1	DNT	21/2/3	3/6/0	2/0/0
vs. Iowa (\$-CH)	CD	2/1/1	0/0/1	2/2/2	14/3/0	10/4/5	11/3/0	CD	CD	14/6/0	DNT	28/5/4	2/2/2	0/0/0
at Colorado State	CD	8/3/1	2/0/0	3/0/2	4/4/1	6/4/2	18/8/1	CD	CD	9/4/0	DNT	23/6/7	6/7/1	0/0/0
SAN JOSE STATE	0/0/0	0/1/0	INJ	2/1/1	8/3/0	3/4/3	13/9/1	CD	CD	11/ 2 /1	CD	9/5/1	12/12/1	1/1/0
SAN DIEGO CHRISTIAN	5/6/1	8/2/1	INJ	9/2/2	17/6/1	12/4/8	8/1/3	3/5/2	3/1/0	10/3/0	0/0/0	10/2/6	7/5/0	INJ
vs. Utah#	4/1/0	8/0/0	INJ	2/4/3	14/6/0	0/5/4	7/3/1	CD	3/0/1	8/4/1	0/0/0	16/3/8	7/3/1	4/0/0
CAL POLY	0/2/2	2/0/2	INJ	7/5/1	12/8/0	7/1/4	8/1/0	CD	0/0/0	12/7/0	1/0/1	14/5/7	4/4/0	6/3/0
FRESNO STATE*	CD	0/1/2	INJ	6/1/3	5/8/2	7/5/2	15/6/1	0/0/0	CD	4/2/1	CD	16/5/1	INJ	8/2/0
at Utah State*	CD	0/2/0	INJ	7/1/5	10/5/1	6/5/2	19/7/1	2/4/0	CD	11/2/0	DNT	19/7/1	INJ	0/0/0
at Wyoming*	5/1/0	5/0/2	INJ	1/1/2	17/4/2	7/2/1	5/8/1	2/2/0	0/0/0	11/7/1	DNT	19/3/5	INJ	INJ
BOISE STATE*	0/0/0	2/1/0	0/1/0	0/3/3	20/5/4	23/3/1	10/7/1	2/1/1	0/0/0	7/2/1	0/0/0	19/3/6	INJ	0/0/0
at Fresno State*	CD	0/0/0	4/1/1	2/3/1	17/6/2	7/5/2	10/8/0	2/0/0	CD	0/0/1	DNT	22/5/2	INJ	CD
NEVADA*	0/2/0	0/1/0	4/6/0	4/0/0	17/16/2	6/2/3	11/3/2	CD	0/0/0	12/3/0	0/0/0	14/5/7	INJ	0/0/0
WYOMING*	0/1/0	4/1/0	0/1/0	2/1/2	14/4/2	5/2/5	15/3/0	3/1/0	0/0/0	11/1/0	0/0/0	18/5/5	INJ	0/1/0
at UNLV*														
at New Mexico*														
UTAH STATE*														
at Air Force*														
NEW MEXICO*														
at Boise State*														
UNLV*														
COLORADO STATE*														
at Nevada*														
Mountain West Men's Bas	ketball Cham	pionshjp'												

Red indicates players started. CD – Did Not Play-Coach's Decision. DND - Did Not Dress. DNT - Did Not Travel. INJ – Did Not Play-Injured. SUSP - Suspension. Caps denotes home game. \$ - Continental Tire Las Vegas Invitational. # Basketball Hall of Fame Classic Presented By Citi. * – Mountain West Game. ` - Mountain West Men's Basketball Championship (Thomas & Mack Center; Las Vegas, Nevada).

STARTING LINEUPS

F	F	G/F	G	G	W-L	Record As SDSU Starter	Season	Career*
Wetzell	N. Mensah	Schakel	Flynn	Feagin	13-0	KJ Feagin	20-0	20-0
Wetzell	Mitchell	Schakel	Flynn	Feagin	7-0	Malachi Flynn	20-0	20-0
						Nathan Mensah	13-0	26-7
						Matt Mitchell	7-0	50-22
						Nolan Narain		1-0
						Jordan Schakel	20-0	29-7
						Yanni Wetzell	20-0	20-0

* Aztec career

INDIVIDUAL SUPERLATIVES

Catomany	San Diego State	0
Category Points Scored	28 - Malachi Flynn vs. Iowa (11-29-19)	Opponent 26 - Sam Merrill, Utah State (1-4-20)
Field Goals	9 - KJ Feagin vs. Boise State (1-11-20); Yanni Wetzell at San Diego (11-20-19)	8 - 3x, last: Sam Merrill, Utah State (1-4-20)
Field Goals Attempted	17 - Malachi Flynn at Brigham Young (11-9-19)	21 - Sam Merrill, Utah State (1-4-20)
Highest FG Percentage (min. 5 made)	.875 (7-8) - Nathan Mensah vs. Grand Canyon (11-13-19)	.714 (5-7) - Connor McCaffery, Iowa (11-29-19)
Highest FG Percentage (min. 10 made)	N/A	N/A
3-Point Field Goals Made	5 - KJ Feagin vs. Boise State (1-11-20); Jordan Schakel at Brigham Young (11-9-19)	5 - Jake Hendricks, Wyoming; Jalen Harris, Nevada; Michael Littlejohn, Tennessee State
3-Point Field Goals Attempted	10 - Jordan Schakel vs. LIU (11-22-19)	12 - Jake Hendricks, Wyoming; (1-21-20); Sam Merrill, Utah State (1-4-20)
3-Point Field Goal Percentage (min. 4 made)	.800 (4-5) - Jordan Schakel vs. Texas Southern (11-5-19), vs. Iowa (11-29-19)	.500 (5-10) - Jalen Harris, Nevada (1-18-20); Michael Littlejohn, Tennessee State (11-25-19)
3-Point Field Goal Percentage (min. 5 made)	.714 (5-7) - Feagin vs. Boise State (1-11-20); Schakel at Brigham Young (11-9-19)	.500 (5-10) - Jalen Harris, Nevada (1-18-20); Michael Littlejohn, Tennessee State (11-25-19)
Free Throws	10 - Malachi Flynn at Utah State (1-4-20)	9 - Joe Toussaint, Iowa (11-29-19)
Free Throws Attempted	10 - Malachi Flynn at Utah State (1-4-20)	12 - Nico Carvacho, Colorado State (12-4-19)
Free Throw Percentage (min. 7 made)	1.000 (10-10) Malachi Flynn at Utah State (1-4-20)	1.000 (9-9) - Joe Toussaint, Iowa (11-29-19)
Free Throw Percentage (min. 10 made)	1.000 (10-10) Malachi Flynn at Utah State (1-4-20)	NA
Offensive Rebounds	7 - Nathan Mensah vs. San Jose State (12-8-19)	6 - Nico Carvacho, Colorado State (12-4-19)
Defensive Rebounds	11 - Yanni Wetzell vs. Nevada (1-18-20)	13 - Neemias Queta, Utah State (1-4-20)
Total Rebounds	16 - Yanni Wetzell vs. Nevada (1-18-20)	14 - Neemias Queta, Utah State (1-4-20)
Assists	10 - Malachi Flynn vs. LIU (11-22-19)	6 - TJ Haws, Brigham Young (11-9-19)
Blocked Shots	4- Nathan Mensah vs. San Jose State (12-8-19)	2 - 5x, last: Abu Kigab vs. Boise State (1-11-20)
Steals	5 - Malachi Flynn vs. Cal Poly (12-28-19)	4 - Jared Nyivih, San Diego Christian (12-18-19)
Minutes Played	40 - Malachi Flynn at Fresno State (1-14-20)	38:52 - Jovan Blacksher Jr., Grand Canyon (11-13-19)

TEAM SUPERLATIVES

SDSU High	SDSU Low	Catomory	Onnonent High	Onnonent Law
92, vs. San Diego Christian (12-18-19)	59, vs. San Jose State (12-8-19)	Category Points Scored	Opponent High 73, vs. Iowa (11-29-19)	42, vs. Texas Southern (11-5-19)
35, vs. Grand Canyon (11-13-19)	20, 2x, last :vs. San Jose State (12-8-19)	Field Goals	25, at Brigham Young (11-9-19)	14, vs. Texas Southern (11-5-19)
72, vs. Texas Southern (11-5-19)	46, vs. Wyoming (1-21-20)	Field Goals Attempted	62, vs. Texas Southern (11-5-19)	42, vs. Wyoming (1-21-20)
.556, vs. Creighton (11-29-19)	.317 vs. San Jose State (12-8-19)	FG Percentage	.479, vs. Boise State (1-11-20)	.226, vs. Texas Southern (11-5-19)
13, vs. Grand Canyon (11-13-19)	3, 3x, last: at Fresno State (1-14-20)	3-Point Field Goals Made	10, vs. Nevada (1-18-20)	3, at San Diego, vs. San Diego Christian
30, vs. LIU (11-22-19)	12, vs. Fresno State (1-1-20); at San Diego (11-20-19)		28, vs. Nevada (1-18-20)	17, at Fresno State (1-14-20)
.611, vs. Creighton (11-29-19)	.167, at Fresno State (1-14-20)	3-Point Field Goal Percentage	.391, vs. Iowa (11-29-19)	.150, vs. San Diego Christian (12-18-19)
18, vs. Iowa (11-29-19)	3, vs. Grand Canyon (11-13-19)	Free Throws Made	19, vs. Grand Canyon (11-13-19)	5, vs. San Diego Christian (12-18-19)
27, vs. Cal Poly (12-28-19)	7, vs. Grand Canyon (11-13-19)	Free Throws Attempted	26, vs. LIU (11-22-19)	5, vs. San Diego Christian (12-18-19)
.947, vs. Iowa (11-29-19)	.429, vs. Grand Canyon (11-13-19)	Free Throw Percentage	1.000, vs. San Diego Christian (12-18-19)	.500 vs. Creighton (11-29-19)
26, vs. Texas Southern (11-5-19)	4, at Wyoming (1-8-20)	Offensive Rebounds	14, vs. Texas Southern (11-5-19)	4, at Brigham Young (11-9-19)
36, vs. Texas Southern (11-5-19)	19, vs. Wyoming (1-21-20)	Defensive Rebounds	32, vs. Cal Poly (12-28-19)	15, vs. Creighton (11-29-19)
62, vs. Texas Southern (11-5-19)	24, vs. Wyoming (1-21-20)	Total Rebounds	41, vs. Texas Southern (11-5-19)	21, vs. Creighton (11-29-19)
21, vs. LIU (11-22-19)	12, vs. San Diego Christian (12-18-19)	Fouls	26, vs. Cal Poly (12-28-19)	13 at Fresno State (1-14-20)
1, at Fresno State (1-14-20)	0, 19 times	Fouled Out	2, at Brigham Young (11-9-19)	0 - many times
26, vs. LIU (11-22-19)	8, vs. San Jose State (12-8-19)	Assists	16 - 3x, last: at Utah State (1-4-20)	4, vs. Fresno State (1-1-20)
16, vs. Creighton (11-29-19)	6, vs. LIU (11-22-19)	Turnovers	23, vs. Cal Poly (12-28-19)	8, at CSU (12-4-19); at BYU (11-9-19)
5, 6x last vs. Nevada (1-18-20)	0, at Wyoming (1-8-20)	Blocked Shots	5, at Utah State (1-4-20)	0, two times, last vs. Iowa (11-29-19)
14, vs. San Diego Christian (12-18-19)	1, at Fresno State (1-14-20)	Steals	11, at Brigham Young (11-9-19)	2, vs. LIU (11-22-19)
			<u> </u>	· · · · · · · · · · · · · · · · · · ·
51 (2nd), vs. Utah (12-21-19); vs. Iowa (11-29-19)	25 (1st), vs. Tennessee State (11-25-19)	Points/Half	42 (2nd), at Brigham Young (11-9-19)	13 (1st), vs. Texas Southern (11-5-19)
.632 (2nd), vs. Wyoming (1-21-20)	.273 (2nd), vs. San Jose State (12-8-19)	FG Percentage/Half	.565 (2nd), vs. Boise State (1-11-20)	.147 (2nd) vs. Nevada (1-18-20)
5, vs. Iowa (11-29-19)	2, 4x, last: , vs. Fresno State (1-1-20)	Double-Figure Scorers	4, vs. Grand Canyon (11-13-19)	1, 4x, last vs. Utah (12-21-19)
+21, vs. Texas Southern (11-5-19)	-4, vs. LIU (11-22-19)	Rebound Margin	-21, vs. Texas Southern (11-5-19)	+4, vs. LIU (11-22-19)
+35, vs. Texas Southern (11-5-19)	-9 vs. Iowa (11-29-19)	Halftime Scoring Margin	+9, vs. Iowa (11-29-19)	-2, vs. Tennessee State (11-25-19)

BIGGEST LEADS/TIME IN LEAD/SPECIALTY STATS

				SDSU Big	Opp Big			SDSU in	Opp in		Pa	int	Off [•]	TOs	2nd	Ch.	Ber	nch
Date	Opponent	S	DSU Result	Lead	Lead	Ties	LC	Lead	Lead	Tied	SD	Орр	SD	Орр	SD	Орр	SD	Орр
Nov. 5	TEXAS SOUTHERN	W	77-42	41	0	0	0	! 39:44	0:00	0:00	32	16	23	12	27	3	29	22
Nov. 9	at Brigham Young (D)	W	76-71	9	9	4	3	22:45	15:21	1:54	22	30	10	16	14	5	19	17
Nov. 13	GRAND CANYON	W	86-61	27	2	2	4	! 37:30	1:34	0:56	38	16	16	4	10	7	32	8
Nov. 20	at San Diego	W	66-49	24	0	0	0	! 38:48	0:00	0:12	40	18	22	4	10	16	12	19
Nov. 22	LIU	W	81-64	17	1	2	2	! 36:53	0:18	2:49	30	20	26	5	3	12	31	18
Nov. 25	TENNESSEE STATE	W	62-49	13	2	4	2	! 33:41	1:52	4:27	24	12	14	10	4	5	27	10
Nov. 28	vs. (/rv) Creighton \$	W	83-52	36	2	4	3	! 35:20	1:27	3:13	32	20	23	14	6	7	28	15
Nov. 29	vs. Iowa \$	W	83-73	10	16	4	5	18:36	18:16	3:08	20	22	15	17	10	10	15	25
Dec. 4	at Colorado State*	W	79-57	22	2	5	5	! 34:31	1:48	3:41	34	24	9	9	12	4	31	10
Dec. 8	SAN JOSE STATE* (D)	W	59-57	13	3	0	2	36:58	1:48	1:14	22	18	10	5	27	12	16	14
Dec. 18	SAN DIEGO CHRISTIAN	W	92-48	44	2	1	1	! 37:39	1:05	1:08	46	20	29	16	14	11	36	36
Dec. 21	vs. Utah #	W	80-52	30	0	0	0	! 39:45	0:00	0:15	42	10	17	6	13	8	28	14
Dec. 28	CAL POLY (D)	W	73-57	24	1	2	2	! 36:51	0:58	1:53	34	14	24	12	13	7	24	27
Jan. 1	FRESNO STATE* (D)	W	61-52	16	5	1	2	! 31:20	6:47	1:49	32	22	11	11	3	9	14	27
Jan. 4	at (rv/rv) Utah State*	W	77-68	16	1	1	4	! 37:52	1:14	0:54	32	32	13	11	9	10	9	8
Jan. 8	at Wyoming*	W	72-52	23	1	1	2	! 37:57	1:34	0:29	34	22	16	4	7	6	13	7
Jan. 11	BOISE STATE*	W	83-65	25	0	0	0	! 39:37	0:15	0:00	42	28	16	8	5	6	4	30
Jan. 14	at Fresno State*	W	64-55	16	5	5	4	! 24:40	9:51	5:01	32	28	13	8	1	7	8	13
Jan. 18	NEVADA*	W	68-55	19	4	5	7	28:51	8:37	2:32	22	10	15	11	10	9	8	14
Jan. 21	WYOMING*	W	72-55	20	2	0	1	! 38:44	0:18	0:58	30	18	18	9	2	8	9	22
Jan. 26	at UNLV* (D)																	
Jan. 29	at New Mexico*																	
Feb. 1	UTAH STATE*																	
Feb. 8	at Air Force*																	
Feb. 11	NEW MEXICO*																	
Feb. 16	at Boise State* (D)																	
Feb. 22	UNLV* (D)																	
Feb. 25	COLORADO STATE*																	
Feb. 29	at Nevada*																	
March 4-7	Mountain West Men's Basketba	ll Championsh	jp'															

Caps denotes home game. ! - Game in which San Diego State never trailed in the second half. D - Game what was played during the day. \$ - Continental Tire Las Vegas Invitational. # Basketball Hall of Fame Classic Presented By Citi. * – Mountain West Game. ` - Mountain West Game.` - Mountain West Ga

LEADS AND DEFICITS	SEASON	MOUNTAIN WEST GAME
SDSU Biggest Halftime Lead	35, vs. Texas Southern (11-5-19)	23 vs. Boise State (1-11-20)
SDSU Biggest Halftime Lead Lost	7, at Brigham Young (11-9-19)	6, at Colorado State (12-4-19)
SDSU Biggest Halftime Lead Lost in a Loss	NA	NA
SDSU Biggest Halftime Deficit	9, vs. Iowa (11-29-19)	2, vs. Nevada (1-18-20)
SDSU Biggest Halftime Deficit Overcome	9, vs. Iowa (11-29-19)	2, vs. Nevada (1-18-20)
SDSU Biggest Halftime Deficit Overcome for Victory	9, vs. Iowa (11-29-19)	2, vs. Nevada (1-18-20)
SDSU Biggest Lead	44, vs. San Diego Christian (12-18-19)	25, vs. Boise State (1-11-20)
SDSU Biggest Lead Lost	13, vs. San Jose State (12-8-19)	13, vs. San Jose State (12-8-19)
SDSU Biggest Lead Lost in a Loss	NA	NA
SDSU Biggest Deficit	16, vs. Iowa (11-29-19)	5, at Fresno State (1-14-20); vs. Fresno State (1-1-20)
SDSU Biggest Deficit Overcome	16, vs. Iowa (11-29-19)	5, at Fresno State (1-14-20); vs. Fresno State (1-1-20)
SDSU Biggest Deficit Overcome in a Victory	16, vs. Iowa (11-29-19)	5, at Fresno State (1-14-20); vs. Fresno State (1-1-20)

MISCELLANEOUS STATISTICS

	Team Leader			Games With					Double-Doubl	es
SEASON	Points	Rebounds	Assists	10+ Pts	20+Pts	30+Pts	10+Rebs	10+Ast	Point/Reb.	Point/Ast.
Aguek Arop										
Jared Barnett										
KJ Feagin	1		7	5	1					
Malachi Flynn	13	1	13	19	5			1		1
Caleb Giordano										
Keshad Johnson		1					1			
Joel Mensah										
Nathan Mensah	1	6		4			3		1	
Matt Mitchell	2	5		11						
Nolan Narain										
Mike Pope										
Trey Pullian			2							
Jordan Schakel	2	2		12						
Adam Seiko										
Yani Wetzell	3	7	1	14	2		2		2	

	Team Leader			Games With					Double-Doubl	es
CAREER	Points	Rebounds	Assists	10+ Pts	20+Pts	30+Pts	10+Rebs	10+Ast	Point/Reb.	Point/Ast.
Aguek Arop			2	2						
Jared Barnett										
KJ Feagin	28	4	55	62	19	1		1		1
Malachi Flynn	13	1	13	57	17	1		2		2
Caleb Giordano										
Keshad Johnson		1					1			
Joel Mensah										
Nathan Mensah	1	14		10			7		3	
Matt Mitchell	13	11	5	48	6	1				
Nolan Narain	1	1		3						
Mike Pope										
Trey Pullian			2							
Jordan Schakel	4	6	2	22						
Adam Seiko				1						
Yanni Wetzell	4	11	1	23	2		5		4	

DUNKS	SEASON	GM. HIGH
Yanni Wetzell	15	3
Nathan Mensah	13	6
Joel Mensah	8	2
Aquek Arop	2	1
Matt Mitchell	2	2
KJ Feagin	1	1
Malachi Flynn	1	1
Keshad Johnson	1	1
Jordan Schakel	1	1
TOTAL		7

TOP SCORING PERFORMANCES

- 28, Malachi Flynn vs. Iowa (11-29-19) 23, KJ Feagin vs. Boise State* (1-11-20) 23, Malachi Flynn at Colorado State* (12-4-19) 22, Malachi Flynn at Fresno State* (1-14-20) 22, Malachi Flynn at Utah State* (1-4-20) 21, Malachi Flynn vs. Creighton (11-28-19) 20, Yanni Wetzell vs. Boise State* (1-11-20) 20, Yanni Wetzell at San Diego (11-20-19) 19, Malachi Flynn vs. Boise State* (1-11-20) 19, Malachi Flynn at Wyoming* (1-8-20) 19, Matt Mitchell at Utah State* (1-4-20) 19, Jordan Schakel at Brigham Young (11-9-19) 18, Malachi Flynn vs. Wyoming* (1-21-20) 18, Matt Mitchell at Colorado State* (12-4-19) 18, Matt Mitchell vs. LIU (11-22-19) 17, Yanni Wetzell vs. Nevada* (1-18-20) 17, Yanni Wetzell at Fresno State* (1-14-20) 17, Yanni Wetzell at Wyoming* (1-8-20) 17, Yanni Wetzell vs. San Diego Christian (12-18-19)
- 17, Malachi Flynn at Brigham Young (11-9-19) 16, Malachi Flynn vs. Utah (12-21-19) 16, Malachi Flynn vs. Fresno State (1-1-20) 16, Matt Mitchell vs. Creighton (11-28-19) 15, Matt Mitchell vs. Wyoming* (1-21-20) 15, Yanni Wetzell vs. Creighton (11-28-19) 15, Jordan Schakel vs. LIU (11-22-19) 15, Malachi Flynn vs. Texas Southern (11-5-19) 15. Jordan Schakel vs. Texas Southern (11-5-19)

TOP REBOUNDING PERFORMANCES

16, Yanni Wetzell vs. Nevada* (1-18-20) 12, Nathan Mensah vs. San Jose State (12-8-19) 12, Yanni Wetzell at San Diego (11-20-19) 11, Nathan Mensah at Brigham Young (11-9-19) 11, Nathan Mensah vs. Texas Southern (11-5-19) 10, Keshad Johnson vs. Texas Southern (11-5-19) 9, Nathan Mensah vs. Grand Canyon (11-13-19) 9, Yanni Wetzell vs. Texas Southern (11-5-19)

TOP ASSISTS PERFORMANCES

10, Malachi Flynn vs. LIU (11-22-19) 9. Malachi Flynn vs. Grand Canvon (11-13-19) 8, Malachi Flynn vs. Utah (12-21-19) 8, KJ Feagin vs. San Diego Christian (12-18-19) 7, Malachi Flynn vs. Nevada* (1-18-20) 7, Malachi Flynn vs. Cal Poly (12-28-19) 7, Malachi Flynn at Colorado State* (12-4-19) 7, KJ Feagin vs. Grand Canyon (11-13-19) 6, Malachi Flynn vs. Boise State* (1-11-20) 6, Malachi Flynn vs. San Diego Christian (12-18-19) 5, KJ Feagin vs. Wyoming* (1-21-20)

5, Malachi Flynn vs. Wyoming* (1-21-20) 5, Trey Pulliam at Utah State* (1-4-20) 5, KJ Feagin vs. Iowa (11-29-19) 5, KJ Feagin vs. Creighton (11-28-19) 5, Malachi Flynn at Brigham Young (11-9-19) 5, Malachi Flynn vs. Texas Southern (11-5-19)

TOP 3-POINT FG PERFORMANCES

5. KJ Feggin vs. Boise State* (1-11-20) 5, Jordan Schakel at Brigham Young (11-9-19) 4, Jordan Schakel vs. Iowa (11-29-19) 4, Jordan Schakel vs. LIU (11-22-19) 4, Jordan Schakel vs. Texas Southern (11-5-19)

TOP STEALS

5, Malachi Flynn vs. Cal Poly (12-28-19) 4, Malachi Flynn vs. Wyoming* (1-21-20) 4, Matt Mitchell vs. LIU (11-22-19) 3, Matt Mitchell vs. Utah (12-21-19) 3, Malachi Flynn vs. Iowa (11-29-19) 3, Malachi Flynn at Brigham Young (11-9-19) 3, Keshad Johnson vs. Texas Southern (11-5-19)

GAMES MISSED

Nathan Mensah	 	
Joel Mensah	 	
TOTAL	 	

* - conference game. ` - conference tournament game.

SEASON/CAREER HIGHS

#0 • KESHAD JOHNSON

	Season/Career
Points	7 vs. Texas Southern, 11-5-19
Rebounds	10 vs. Texas Southern, 11-5-19
Assists	2 vs. Cal Poly, 12-28-19
Steals	3 vs. Texas Southern, 11-5-19; vs. San Diego Christian, 12-18-19
Blocked Shots	1 vs. Texas Southern, 11-5-19
Minutes	21:00 vs. San Diego Christian, 12-18-19
10+ Scoring Games	
10+ Rebounding Games	1 time (1-0)

#2 • ADAM SEIKO

	Season	Career
Points	9 vs. Tennessee State, 11-25-19	13 vs. CS Dominguez Hills, 12-12-18
Rebounds	3 at Colorado State*, 12-4-19	5 vs. CS Dominguez Hills, 12-12-18
Assists	2 - 3x, last: at Wyoming*, 1-8-20	2 - 8x, at Wyoming*, 1-8-20
Steals	2 vs. Texas Southern, 11-5-19	3 vs. Jackson State, 11-27-18
Blocked Shots		1 at New Mexico*, 2-5-19
Minutes	21 vs. San Diego Christian, 12-18-19	23 - two times

#3 • AGUEK AROP

	Season	Career
Points	8 at Brigham Young, 11-9-19	11 vs. Brown, 12-29-18
Rebounds	6 - 2x, last: vs. Nevada*, 1-18-20	6 - 2x, last: vs. Nevada*, 1-18-20
Assists	2 - two times	3 - three times
Steals	1 - 4x, last: vs. Wyoming* (1-21-20)	4 at Colorado State*, 2-12-19
Blocked Shots		2 - four times
Minutes	16:11 at Brigham Young, 11-9-19	26 vs. (6/6) Nevada*, 2-20-19
10+ Scoring Games		2 times (1-1)

#4 • TREY PULLIAM

	Season/Career
Points	9 vs. San Diego Christian, 12-18-19
Rebounds	5 vs. Cal Poly, 12-28-19
Assists	7 vs. LIU, 11-22-19
Steals	1 - 10x, last: vs. Nevada*, 1-18-20
Blocked Shots	1 - 2x, last: vs. Boise State*, 1-11-20
Minutes	23:17 vs. Wyoming* (1-21-20)

#5 • YANNI WETZELL

	Season	Career
Points	20 - 2x, last: vs. Boise State*, 1-11-20	20 - 2x, last: vs. Boise State*, 1-11-20
Rebounds	16 vs. Nevada*, 1-18-20	16 vs. Nevada*, 1-18-20
Assists	4 - 2x, last: vs. Boise State*, 1-11-20	4 - 2x, last: vs. Boise State*, 1-11-20
Steals	2 - 4x, last : vs. Cal Poly, 12-28-19	4 at (5) Tennessee, 2-19-19
Blocked Shots	3 vs. Grand Canyon, 11-13-19	3 vs. Grand Canyon, 11-13-19
Minutes	36 at Fresno State*, 1-14-20	36 at Fresno State*, 1-14-20
10+ Scoring Games	14 times (14-0)	23 times (17-6)
20+ Scoring Game	2 times (2-0)	2 times (2-0)
10+ Rebounding Games	2 times (2-0)	5 times (2-3)
Double-Doubles	2 time (2-0)	4 times (2-2)

#10 • KJ FEAGIN

	Season	Career
Points	23 vs. Boise State*, 1-11-20	32 vs. San Diego, 2-10-18
Rebounds	5 - 5x, last: at Fresno State*, 1-14-20	7 vs. San Francisco, 12-31-16
Assists	8 vs. San Diego Christian, 12-18-19	10 vs. San Francisco, 2-3-18
Steals	2 - 4x, last: vs. Nevada*, 1-18-20	3 - three times
Blocked Shots	1 - 6x, last: vs. Nevada*, 1-18-20	1 - 14x, last: vs. Nevada*, 1-18-20
Minutes	35 - 3x, last: at Fresno State*, 1-14-20	49 vs. San Diego (2-18-17)
10+ Scoring Games	5 times (5-0)	62 times (32-30)
20+ Scoring Games	1 time (1-0)	19 times (8-11)
Double-Doubles		1 time (0-1)

#11 • MATT MITCHELL

	Season	Career
Points	19 at Utah State*, 1-4-20	31 vs. Eastern Illinois, 11-20-17
Rebounds	9 vs. San Jose State*, 12-8-19	9 - four times
Assists	4 vs. Grand Canyon, 11-13-19	9 vs. New Mexico*, 1-15-19
Steals	4 vs. LIU, 11-22-19	4 vs. LIU, 11-22-19
Blocked Shots	1 - 7x, last: vs. Nevada*, 1-18-20	3 vs. Air Force*, 2-3-18
Minutes	35 vs. Fresno State*, 1-1-20	36 - two times
10+ Scoring Games	11 times (11-0)	48 times (35-13)
20+ Scoring Games		6 times (6-0)
30+ Scoring Games		1 time (1-0)

#12 • NOLAN NARAIN

	Season	Career
Points	3 - 2x; vs. Wyoming* (1-21-20)	18 vs. Wyoming*, 2-14-18
Rebounds	5 vs. San Diego Christian, 12-18-19	7 - three times
Assists	2 vs. San Diego Christian, 12-18-19	3 vs. San José State*, 3-2-19
Steals		1 - eight times
Blocked Shots	1 vs. San Diego Christian, 12-18-19	2 at Utah State*, 2-26-19
Minutes	17 vs. San Diego Christian, 12-18-19	28 at Fresno State*, 1-22-19
10+ Scoring Games	- · · ·	2 times

#13 • CALEB GIORDANO

	Season/Career	
Points	3 - 2x, last: vs. Utah, 12-21-19	
Rebounds	1 vs. San Diego Christian, 12-18-19	
Assists	1 - 2x, last: vs. Utah, 12-21-19	
Steals		
Blocked Shots		
Minutes	6 vs. San Diego Christian, 12-18-19	

#20 • JORDAN SCHAKEL

	Season	Career
Points	19 at Brigham Young, 11-9-19	19 at Brigham Young, 11-9-19
Rebounds	7 - 2x: at Wyoming*, 1-8-20	8 vs. Brigham Young, 12-22-18
Assists	2 vs. Texas Southern, 11-5-19	3 - two times
Steals	2 - 4x last: vs. Boise State*, 1-11-20	4 vs. Jackson State, 11-27-18
Blocked Shots	1 at San Diego, 11-20-19	1 - eight times, last at San Diego, 11-20-19
Minutes	33:54 vs. Iowa (11-29-19)	37 at California, 12-8-18
10+ Scoring Games	12 times (12-0)	22 times (20-2)

#21 • JARED BARNETT

	Season/Career	
Points	2 vs. Texas Southern, 11-5-19	
Rebounds		
Assists	1 vs. Cal Poly, 12-28-19	
Steals		
Blocked Shots	1 vs. Texas Southern, 11-5-19	
Minutes	4 vs. San Diego Christian, 12-18-19	

#22 • MALACHI FLYNN

	Season	Career
Points	28 vs. Iowa (11-29-19)	30 vs. Colorado, 2-15-18
Rebounds	6 at Colorado State*, 12-4-19	9 vs. Montana State, 11-11-16
Assists	9 vs. Grand Canyon, 11-13-19	11 vs. (9) Arizona, 1-31-18
Steals	5 vs. Cal Poly, 12-28-19	5 vs. Cal Poly, 12-28-19
Blocked Shots	1 - 2x; last: vs. Utah, 12-21-19	1 - five times
Minutes	40 at Fresno State*, 1-14-20	42 vs. Oregon, 3-7-12
10+ Scoring Games	19 times (19-0)	57 times (39-18)
20+ Scoring Games	5 times (5-0)	17 times (10-7)
30+ Scoring Games		1 time (1-0)
Double-Dobules	1 time (1-0)	2 times (1-1)

#31 • NATHAN MENSAH

Season	Career
4 - 2x, last: vs. Utah, 12-21-19	16 vs. New Mexico*, 1-15-19
2 vs. San Jose State*, 12-8-19	12 vs. San Jose State*, 12-8-19
- four times	4 vs. San José State*, 3-2-19
2 - 3x, last vs. San Diego Christian, 12-18-19	2 - 3x, last vs. San Diego Christian, 12-18-19
l vs. San Jose State*, 12-8-19	4 vs. San Jose State*, 12-8-19
26:00 at Colorado State*, 12-4-19	32 vs. Utah State*, 2-9-19
1 times (4-0)	10 times (9-1)
3 times (3-0)	7 times (7-0)
vs. San Jose State*, 12-8-19	3 times (3-0)
	4 - 2x, last: vs. Utah, 12-21-19 2 vs. San Jose State*, 12-8-19 - four times - 3x, last vs. San Diego Christian, 12-18-19 vs. San Jose State*, 12-8-19 6:00 at Colorado State*, 12-4-19 times (4-0) times (3-0)

#35 • JOEL MENSAH

	Season	Career	
Points	8 vs. Fresno State*, 1-1-20	8 vs. Fresno State*, 1-1-20	
Rebounds	4 vs. Grand Canyon, 11-13-19	4 vs. Grand Canyon, 11-13-19	
Assists			
Steals	2 vs. Fresno State*, 1-1-20	2 vs. Fresno State*, 1-1-20	
Blocked Shots	2 vs. Fresno State*, 1-1-20	2 vs. Fresno State*, 1-1-20	
Minutes	17:02 vs. Texas Southern, 11-5-19	17:02 vs. Texas Southern, 11-5-19	

MISCELLANEOUS STATISTICS

San Diego State's Record When...

<i>c</i> .	2019-20		SDSU	N .
Category	Season 11-0	Era 38-5	Streak Won 11	Note SINCI in 20.1 in last 21 home and 8.04.1.4 in its last 100.50.7 in its last 45.14M home annex (since lan. 24.2012); 1.4 straight MW vine style commod ve Evenes (2.4.10)
Home	6-0	15-14	Won 11 Won 7	SDSU is 20-1 in last 21 home gms. & 94-14 in its last 108; 58-7 in its last 65 MW home games (since Jan. 26, 2013); 14-straight MW wins strk. snapped vs. Fresno (3-6-19) SDSU is 70-43 in its last 113 road games; Aztecs are 68-34 in last 102 road games vs. non-AP top 25 teams
Away				
Neutral	3-0	10-5	Won 3	Aztecs have won 43 of the last 65 games at neutral sites (43-22); Won three of last five meetings with AP Top 25 teams
Scoring First	14-0	46-12	Won 15	SDSU is 163-46 in its last 209 games in which it has scored first. Last loss: at Utah State (2-26-19)
Opponent Scores First	6-0	17-12	Won 6	SDSU is 88-38 in its last 126 games in which it has scored first
Leading at Half	18-0	56-8	Won 25	SDSU is 10-50 in his last 125 games when ahead at half; 109-6 in last 115 at home when leading at half; Last loss: at New Mexico (2-5-19)
Trailing at Half	2-0	6-14	Won 2	SDSU is 11-25 the last 36 times trailing at the half and 37-54 since the start of '10-11
Tied at Half	20	0-2	Lost 2	SDSU is 7-5 in last 12 games that have been tied at half
Leading with 5:00 Left	19-0	58-6	Won 20	Won 311 of last 322; 164-game winning streak snapped vs. Boise State (2-27-16); Last loss before 164-game winning streak: at Wyoming (1-9-10)
Trailing with 5:00 Left	1-0	2-17	Won 1	SDSU is 9-60 in its last 69; Last win: at BYU (11-9-19)
Tied with 5:00 Left		3-1	Won 1	SDSU is 6-4 in last 10 outings
In Overtime			Won 3	SDSU is 21-2 in its last 23 in OT; Last loss: at Cincinnati (12-17-14); Won last seven OT home games
SDSU Outrebounds Opp.	13-0	45-8	Won 14	SDSU is 76-15 in its last 91 and 186-34 in its last 220 games.
SDSU is Outrebounded	5-0	15-15	Won 5	SDSU is 55-45 in its last 100 games when outrebounded; Last win: vs. Wyoming (1-21-20)
SDSU Commits Fewer TOs	16-0	44-6	Won 16	SDSU is 89-13 in its last 102 when committing fewer turnovers. Last loss: vs. Utah State (3-16-19)
Opp. Commits Fewer TOs	4-0	15-17	Won 4	SDSU is 78-51 in its last 129 games when committing more turnovers; Last win: at Utah State (1-4-20)
SDSU More FT Attempts	10-0	41-5	Won 12	SDSU is 179-30 in its last 209 games in the category. Last loss: vs. Fresno State (3-6-19)
Opp. More FT Attempts	9-0	19-16	Won 9	SDSU is 62-47 in its last 109 games in this category. Last win: at Utah State (1-4-20)
SDSU Shoots Better than Opp.	18-0	55-4	Won 27	SDSU is 57-4 in last 61; 217-14 in last 231 with higher FG pct. Last loss: at Fresno State (1-22-19)
Opp. Shoots Better than SDSU	2-0	7-20	Won 2	SDSU is 57 44 m dist of, 217 44 m dist 251 with higher to per, clust loss, at resite state (1222-17) SDSU is 41-68 since the start of '10-11 when the opponent has a higher FG pct.; Last win: vs. San Jose State (12-8-19)
SDSU Shoots 50% or Better	8-0	25-1	Won 13	70-game win streak snapped at California (12-8-18). Won 82 straight at home when FG pct. $>=$ 50.0 pct. (last loss: UNLV, 1-26-02)
SDSU Shoots Between 40-50%	8-0	27-13	Won 9	Since March 3, 2010, SDSU is 122-31 overall and 64-9 at home
SDSU Shoots 40% or Less	4-0	11-10	Won 4	SDSU is 84-20 when shooting 38.9 pct. or better (since Jan. 31, 2015); SDSU is 91-8 since Feb. 22, 2012, at home when shooting at least 38.9 pct.
Opp. Shoots 50% or Better		1-10	Lost 4	Duke snapped streak of 41 straight SDSU foes to shoot less than 50 pct. in the '15 NCAA tourney
Opp. Shoots Between 40-50%	6-0	18-11	Won 6	Suffered six losses last season. Last loss: vs. Utah State (3-16-19); Last win: vs. Boise State (1-11-20)
Opp. Shoots 40% or Less	14-0	44-3	Won 22	SDSU is 253-33 in last 286 times the opponent has shot 40 pct. or less;. Last loss: at Fresno State (1-22-19)
SDSU Bench Outscores Opp.	11-0	32-8	Won 11	SDSU is 159-32 in this category since the beginning of the 2010-11 season; Aztecs are 127-28 in last 155 games
Opp. Bench Outscores SDSU	8-0	29-15	Won 10	SDSU is 85-49 in this category since the beginning of the 2010-11 season
	1.0	1.4		
SDSU Scores Less Than 60	1-0	1-6	Won 1	SDSU is 24-34 in its last 58 games when scoring less than 60 points; Last win: vs. San Jose State (12-8-19)
SDSU Scores At Least 60 & Less Than 70	5-0	16-10	Won 12	SDSU is 72-33 in its last 105 games. Last loss: at Fresno State (1-22-19)
SDSU Scores Between 70-79 SDSU Scores Between 80-89	7-0	20-5 15-3	Won 7	SDSU is 22-5 in last 27, 109-13 in its last 122 when scoring 70-79. Last loss: vs. Fresno State (3-6-19); 35-3 at home in last 38 SDSU is 36-5 in its last 41 games when scoring between 80-89 points
SDSU Scores Between 90-99	<u>6-0</u> 1-0	10-0	Won 8 Won 25	The Aztecs have won 25 straight games and are 35-2 since 1999-2000 when scoring 90+ points
SDSU Scores 100+	1-0	1-0	Won 25 Won 27	The Azters have won 25 straight games when reaching triple digits. SDSU is 4-0 in games where it has scored 100+ points since the 1999-2000 season.
2020 20163 100+		1-0	1011 27	The Aziets have won 27 straight games when reaching tiple agits, 3030 is to in games where it has screar toot points since the 17772000 season.
Opp. Scores Less Than 60	14-0	36-0	Won 38	SDSU is 160-12 in the category in last 172 games; Last loss: at Colorado State (2-25-17)
				SDSU is 124-4 the last 128 home games when holding the opponent to 60 points or less
Opp. Scores Less Than 50	4-0	7-0	Won 11	SDSU is 60-3 in last 63 in this category (losses: at UW, 12-7-14; vs. Wyo., 3-14-15; Little Rock, 11-21-15)
Opp. Scores Between 50-59	10-0	29-0	Won 29	SDSU is 70-7 in last 77 games in this category; 65-2 in last 67 home games
Opp. Scores Between 60-69	4-0	15-5	Won 4	SDSU is 70-27 in the category since the start of 2010-11.
Opp. Scores Between 70-79	2-0	11-6	Won 2	SDSU is 27-27 in its last 54 games when allowing between 70-79 points
Opp. Scores Between 80-89		1-10	Lost 4	SDSU is 3-15 since the beginning of the 2010-11 season in this category.
Opp. Scores Between 90-99		0-3	Lost 3	SDSU snapped a 24-game losing streak in the category by winning at TCU (3-3-12)
Opp. Scores 100+			Lost 9	The Aztecs are 0-3 in this category since the 1999-2000 season.
Woaring Plack	8-0	22-17	Won 8	SDSU is 37-30 in last 67 and 65-48 in its last 113 in the black uniforms; Last worn at home: vs. (6/6) Nevada (2-20-19)
Wearing Black				Wore at San Diego (11-20-19); vs. Creighton (11-28-19), at Colorado State (12-4-19), at Utah State (1-4-20), at Wyoming (1-9-20) and at Fresno State
Wearing Alternate Black (Red Writing) Wearing Red	<u>6-0</u> 2-0	<u>6-0</u> 2-0	Won 6 Won 3	Aztecs are 17-5 in their last 22 when wearing red since the start of 2010-11; Last worn: vs. Nevada (1-18-20)
Wearing White	9-0	36-7	Won 10	Last wore on the road at UNLV (3-14-19); Last neutral: vs. Utah (12-21-19); Eight-game win streak snapped vs. Fresno State (3-6-19)
Wearing Retro White	70	3-1	Won 2	Wore vs. USD and vs. No. 2/3 Kansas in 2015-16: vs. Alabama State. Wvomina. Air Force in 2016-17: vs. Georaia and California. USU. CSU in 2017-18
Wearing Camouflage			Lost 1	SDSU lost to No. 9/9 Syracuse (11-11-12)
Wearing Pewter Gray			Won 2	Uniforms made its debut vs. USD (12-15-12): Also worn against UNLV (1-16-13). FS (2-9-13). BSU (3-13-13)
Wearing Turquoise	1-0	3-0	Won 6	Made its debut vs. Bakersfield (11-20-14); Also vs. SD Christian (11-18-15), vs. Savannah St. (11-28-16), vs. McNeese (11-17-17), Jackson St. (11-27-18)
On Monday	1-0	2-1	Won 1	Aztecs are 14-3 on Monday since the beginning of 2010-11. Last loss: vs. (1/1) Duke (11-19-18)
On Tuesday	3-0	13-5	Won 3	SDSU is 45-12 in its last 57 games played on Tuesday. Last loss: at Utah State (2-26-19)
On Wednesday	6-0	13-5	Won 6	SDSU is 28-9 in last 37 and 58-17 in its last 75 games played on Wednesday
On Thursday	1-0	6-1	Won 2	Aztecs played just 29 Thursday games since the start of the 2010-11 season.
On Friday	1-0	6-0	Won 6	SDSU is 29-5 in its last 34 games played on the day
On Saturday	5-0	19-11	Won 5	SDSU is 74-35 in its last 109 games played on Saturday. Five-game win streak snapped at (17/18) Nevada (3-9-19)
On Sunday	1-0	2-1	Won 2	The Aztecs have played only 23 Sunday games since the beginning of the 2010-11 campaign (15-8)
In November	8-0	18-4	Won 9	SDSU is 52-13 in November since the beginning of the 2010-11 campaign
In December	5-0	10-4	Won 9 Won 5	The Aztecs are 55-14 in their last 69 games played in December. Last loss: vs. Brown (12-29-18)
In January	7-0	15-7	Won 9	SDSU is 43-14 in last 57 and 59-18 in last 77 January games
In February	, ,	12-4	Lost 1	SDSU is 39-17 in its last 56 games played during the month
In March		7-4	Lost 1	The Aztecs are 53-21 in their last 74 March games
			•	3