# BASEBALL 20

# **2019 GAME NOTES**

## 2000, 2013, 2014, 2015, 2017, 2018 MOUNTAIN WEST CONFERENCE TOURNAMENT CHAMPIONS

#### MEDIA CONTACT: Martin Foley (martin.foley@sdsu.edu)

#### 2019 SCHEDULE/RESULTS

FEBRUARY		
15	SAN FRANCISCO MWN	W 8-4
16	SAN FRANCISCO	L 8-9
16	SAN FRANCISCO	W 6-3
19	#NR/25 UC IRVINE 1360	W 9-3
22	UTAH% MWN	W 3-2
23	OKLAHOMA%	L 0-1
24	KANSAS STATE%	W 10-7
26 March	SAN DIEGO MWN	L 2-4
1	at Air Force* MWN	L 5-9
2	at Air Force*	PPD
3	at Air Force*	CLD
5	#14/11 TEXAS TECH 1360	L 1-5
6	#14/11 TEXAS TECH	L 9-12
8	NEVADA* MWN	W 3-1
9	NEVADA* MWN	W 8-5
10	NEVADA* MWN	L 5-6 (10)
12	at CSUN	W 11-5
15	SEATTLE	W 6-5 (10)
16	SEATTLE	W 12-8
17	SEATTLE	W 11-5
19	at Loyola Marymount	L1-5
22	at New Mexico* MWN	W 4-2
23	at New Mexico* MWN	W 19-3
24	at New Mexico* MWN	L 4-13
25 26	ARIZONA 1360	W 6-4 L 2-5
20 29	CALIFORNIA BAPTIST 1360 FRESNO STATE*	L 2-5 L 4-5
30	FRESNO STATE* MWN	L 4-3
30	FRESNO STATE* MWN	W 11-6
APRIL	TRESHO STATE	W 11-0
2	at #6/7 Oregon State PAC-12 PLUS	W 4-3
3	at #6/7 Oregon State PAC-12 PLUS	L 1-8
5	at Nevada*	L 7-8
6	at Nevada* <sup>MWN</sup>	W 6-2
7	at Nevada*	W 11-3
9 12	LOYOLA MARYMOUNT 1360	W 4-2
12	at Cal State Fullerton at Cal State Fullerton	W 6-1 W 13-7
13	at Cal State Fullerton at Cal State Fullerton	W 13-7 L 2-7
14	at #NR/21 UC Irvine	L 2-7 L 5-6
18	AIR FORCE*^	W 4-3
19	(DH) AIR FORCE*	L 2-5
19	(DH) AIR FORCE* MWN	W 6-3
20	AIR FORCE* MWN	W 5-4
23	at San Diego 1360	W 4-2
26	at UNLV* MWN	W 11-4
27	at UNLV* <sup>MWN</sup>	L 4-5
28	at UNLV* <sup>MWN</sup>	L 1-5
MAY		
3	SAN JOSE STATE*	W 7-6 (11)
4	SAN JOSE STATE* MWN	W 10-8
5 6	SAN JOSE STATE* 1360	W 9-7
	#NR/25 BRIGHAM YOUNG	W 10-5
10 11	at Fresno State* <sup>MWN</sup> at Fresno State* <sup>MWN</sup>	6:00 pm
12	at Fresno State* <sup>MWN</sup>	6:00 pm 1:00 pm
16	NEW MEXICO* MWN	6:00 pm
17	NEW MEXICO* MWN	6:00 pm
18	NEW MEXICO* MWN	1:00 pm
23-26	Mountain West Championships (Reno, Nev.)	TBD
31-June 3	NCAA Regionals	TBD
June 7-10	NCAA Super Regionals	TBD
June 15-26	College World Series (Omaha, Neb.)	TBD

Home games in CAPS \*Denotes MW conference contest % Tony Gwynn Legacy (San Diego, Calif.) Times in PT unless otherwise noted # Ranking from D1Baseball.com/Baseball America at the time of the game ^Game was a continuation of a PPD game at Air Force on 4/2

SAN DIEGO STATE AZTECS	FRESNO STATE BULLDOGS							
2019 Record	2019 Record							
<u>SDSU</u> QUIC	IK STATS FS							
	G AVERAGE							
4.04EARNED R	UN AVERAGE							
.962FIELDING	PERCENTAGE969							
.368 ON BASE	PERCENTAGE							
.401SLUGGING	PERCENTAGE							
1.83 STRIKEOUT	Z/WALK RATIO2.51							
.258 OPPONENT BA	ATTING AVERAGE252							
SDSU EXPECTED STA	RTING PITCHERS FS							
RHP Justin Goossen-Brown (5-3, 3.25 ERA) Friday, May	10 - 6:00 p.m. RHP Ryan Jensen (8-1, 3.63 ERA)							
RHP Michael Paredes (2-2, 4.89 ERA) Saturday, May								
RHP Aaron Eden (4-1, 3.31 ERA) Sunday, May	12 - 1:00 p.m. LHP Nikoh Mitchell (2-4, 4.81 ERA)							

#### **AZTEC STORYLINES**

FOUR IN FOUR: After recording four wins in a four-day stretch, second-place standing San Diego State travels to first-place Fresno State for a weekend series starting Friday at 6:00 p.m.

All three games will air on the Mountain West Network. Links to follow along with live stats and to watch live are available on GoAztecs. com.

**HERE'S THE SITUATION:** Major regular-season championship implications are on the line this weekend in Fresno. Below are a list of all possible scenarios this weekend and how those situations would look heading into the final weekend of the season.

**SDSU sweeps FS** - SDSU needs one Fresno State loss vs. UNLV or two wins vs. New Mexico to clinch regular season championship. **SDSU wins 2-of-3** - SDSU enters final weekend down 0.5 games against FS. SDSU would need to win more game against New Mexico than the number of wins that FS records against UNLV in the final weekend to clinch regular season championship. **FS wins 2-of-3** - SDSU needs to sweep New Mexico and FS needs to be swept by UNLV to clinch regular season championship. **FS sweeps** - FS clinches regular season championship.

**SERIES HISTORY WITH FS:** After Fresno State took two-of-three at Tony Gwynn Stadium on March 29-31, the all-time series between the Aztecs and Bulldogs is tied at 101-101. SDSU's series loss against Fresno State earlier this season is the Aztecs' only home series loss.

2019 MW STANDINGS									
Team	Conference	Overal							
Fresno State	15-7-1	30-13-1							
San Diego State	14-9	30-19							
UNLV	12-12	25-23							
San Jose State	12-12	19-29							
Air Force	10-13	22-24							
Nevada	11-16	25-24							
New Mexico	8-13-1	20-25-1							

#### QUICK FACTS

<b>~</b>	OICKTACIJ
Location	
Founded	
Enrollment	
Nickname	Aztecs
Colors	Scarlet and Black
Home Field	Tony Gwynn Stadium (3,000)
Surface	Natural Grass
Affiliation	NCAA Division I
	Mountain West
President	Dr. Adela de la Torre
Athletics Director	John David Wicker
Alma Mater	Mississippi State (1992)
Athletic Department	Phone(619) 594-3019

#### **BASEBALL HISTORY**

Seasons of Baseball	83rd
First Season of Baseball	
All-Time Record	2495-1658-37
NCAA Tournament Appearances	

#### **COACHING STAFF**

Head CoachMark Martinez (Mesa State '84)
Overall Record 173-122 (5th year)
Record at SDSU 173-122 (5th year)
Pitching Coach Sam Peraza (SDSU '02)
Asst Coach/Recruiting Joe Oliviera (Pacific '09)
Volunteer Asst CoachDanny Benedetti (St. John's '09)
Director of Player Development Eric Lally
Graduate Assistant Danny Sheehan
Graduate Assistant Cody Thompson
Athletic Trainer Ian Baldwin
Strength & Conditioning James Chassin
Student Manager Matt Jaffe
Student ManagerJustin Lawrence

#### **MEDIA RELATIONS**

Assoc. A.D. Media	RelationsMike May
Office Phone	(619) 594-5547
Baseball Contact	Martin Foley (@mart_fo)
	martin.foley@sdsu.edu
Office Phone	(619) 594-5242
Cell Phone	(603) 339-8650
Office Fax	(619) 582-6541
Website	

#### SOCIAL MEDIA

Primary Athletics Twitter/IG	
Primary Athletics Facebook	acebook.com/GoAztecs
Baseball Twitter/IG	@SDSUBaseball

**30-WIN MARK:** SDSU secured its sixth 30+ win season in the last seven years in Monday's 10-5 win over Brigham Young. The Aztecs are the only team in the Mountain West to have won 30 or more games six times in the last seven years.

SDSU's run of six 30+ wins over the last seven years marks the first time since 1992-98 that the Aztecs have recorded six 30+ win seasons over a seven-year span.

**SWEEP OF THE SPARTANS:** SDSU scored 25 runs in a three-game sweep of San Jose State, securing sole possession of second-place in the conference. The Aztecs hit .324 as a team for the series and improved to 17-2 in their last 19 games against the Spartans.

#### SWINGING IT WELL AT THE RIGHT TIME:

SDSU has scored seven or more runs in four consecutive games, marking the first time since May 21-23, 2015, that the Aztecs have posted seven or more runs in four consecutive games. SDSU scored seven or more runs in five consecutive games to open the 2015 Mountain West Championships in Reno, Nevada, before ultimately claiming the tournament title with a 6-4 win over New Mexico.

**BACK ON THE ROAD:** While SDSU has been redhot at Tony Gwynn Stadium, having won nine of their last 10 home games, the Aztecs have an 11-9 record in road games this season and a 6-5 record in road games against conference opponents. Casey Schmitt leads the team with a .356 average on the road and has reached base in 14 consecutive road games.

#### CASEY SCHMITT HEATING UP AT THE PLATE

AND ON THE MOUND: Casey Schmitt has recorded multiple hits in each of SDSU's last five games and six of his last seven. Over Schmitt's last seven games, the sophomore is hitting .519 (14for-27) with two home runs, a double, and 11 RBIs.

On the mound, Schmitt has been dominant over his last nine outings (13 IP), owning a 1.38 ERA with five saves.

TALE OF TWO SEASONS: Over the last 24 games, San Diego State relievers have combined for a 2.53 ERA, .242 opponent batting average,

#### AZTEC STORYLINES

and have struck out 117 batters in 113.2 innings.

Over the first 25 games of the season, the SDSU bullpen owned a 5.17 ERA and .265 opponent batting average.

SCHMITT CLIMBING SDSU'S ALL-TIME SAVES LEADER CHART: With eight saves this season, Casey Schmitt is in a tie for fifth in program history with Mark Williamson with 17 career saves. In his second season as the Aztecs closer, Schmitt owns a career 2.37 ERA over 39 career appearances.

Royce Ring (2000-02) 26 Addison Reed (2008-10) 24 CJ Saylor (2014-17) 24 Michael Cederoth (2011-14) 20 **Casey Schmitt (2018-present) 17** Mark Williamson (1981-82) 17

#### PLAYING WELL DESPITE THE INJURY BUG:

The Aztecs, who started the season with Logan Boyer, Harrison Pyatt, and Brad Wegman as their three weekend starters have needed to use 11 different starters in the 2019 season due to injuries suffered by all three. SDSU's 11 different starting pitchers used are their most since using 12 in 2012.

**RUDICK MAKING HISTORY:** Matt Rudick has reached base in 35 consecutive Mountain West games, marking the longest in-conference on-base streak for the Aztecs since Quintin Berry reached base in 48 consecutive Mountain West games from 2005-06. Berry, who went on to play parts of five seasons in Major League Baseball, reached base in every single one of his Mountain West games played.

Earlier this season, Rudick posted a 21-game hitting streak -- the third longest hitting streak by an Aztec since 2000. Rudick's 21-game hitting streak marks as the sixth longest streak in the nation this season. **CALIFORNIA LOVE:** Since 2014, the Aztecs lead all Division I California programs in win total. Also, over that span, SDSU is 106-51 (.675) when playing teams based in California.

Team	Wins
San Diego State	215
Stanford	213
UC Santa Barbara	205
Cal State Fullerton	204
Sacramento State	200

**SEEING DOUBLE:** SDSU leads the nation with 60 double plays turned this season. Since the start of the 2017 season, SDSU's 186 double plays turned are the most among any team in the nation.

**STRANGE BUT TRUE:** The Aztecs are going through an uncharacteristic season in terms of fielding, owning a .962 fielding percentage in 2019 -- the program's lowest since a .959 mark in 2012. However, the Aztecs have found ways to win games despite defensive miscues, as the Aztecs are 8-1 this season when recording three or more errors.

#### **ADRIAN MARDUENO IS REALLY GOOD:**

Including Collegiate Baseball National Player of the Week, Perfect Game National Pitcher of the Week, and Mountain West Pitcher of the Week awards received on April 8-9, Marudeno has been the Mountain West's most dominant arm during the 2019 season, leading the conference in ERA (1.57) and opponent batting average (.178).

Mardueno, who led the Aztecs in inherited runners stranded percentage as both a freshman and sophomore, leads the Aztecs once again as a junior, having stranded 78.2 percent (25 of 32) of his inherited base runners this season. Since April 2, Mardueno has stranded 16 of his last 17 inherited runners and each of his last 11.

Mardueno's ERA also stands as 13th best in the country, while his 5.40 hits allowed per nine innings is 15th best in the country. Mardueno is one of just five pitchers in the country to be in the top 15 of both ERA and hits allowed per nine innings, joined by Georgia's Emerson Hancock, UCLA's Ryan Garcia, Navy's Noah Song, and Flordia Gulf Coast's Mason Studstill. Mardueno, who logged a 4-0 record and 0.82 ERA over 22 innings pitched in the month of April, was named a San Diego Sports Assocation Star of the Month for his efforts.

**STRIKEOUTS GALORE:** SDSU has recorded 22 games with 10 or more strikeouts, the most since recording 23 double-digit strikeout games in 2009. In 2009, Stephen Strasburg recorded 10 or more strikeouts in 13 of his 15 starts during his Golden Spikes Award-winning season.

The Aztecs are 15-7 in their 22 games when striking out 10 or more batters.

SDSU has recorded 428 strikeouts, averaging 8.8 strikeouts per nine innings this season. Should the Aztecs continue that pace for the remainder of the regular season, SDSU would enter the Mountain West Championships with 481 strikeouts over 55 games.

SDSU has not posted a 500+ strikeout season since 2015, where SDSU logged 510 punchouts over 64 games. The Aztecs have had five previous seasons with 500 or more strikeouts in its 83-year history, including a program record of 581 in 1997.

FIVE, IT'S A MAGIC NUMBER: SDSU is 60-10 in their last 70 games when scoring five or more runs.

**REBOUNDING QUICKLY:** SDSU is 43-13 in their last 55 games following a loss.

**UNDER PRESSURE:** SDSU is 29-15 in their last 44 one-run games.

**EYEING 2,500:** With a 35-win season in 2019, the Aztecs would become the 27th team in the nation to reach the 2,500-win threshold and become just the fourth California program to do so, joining USC, Fresno State, and Stanford.

**PRESEASON FAVORITES:** Mountain West head coaches named SDSU the preseason favorite in the conference, collecting four first-place votes and 32 overall points. SDSU also placed Casey Schmitt, Logan Boyer, and Julian Escobedo on the all-MW preseason team, leaving SDSU in a tie with Nevada for most selections on the preseason all-conference team. SDSU is preseason favorites for the first time since 2014, when SDSU was co-preseason favorites with New Mexico.

In addition, both D1Baseball.com and Baseball America have also projected SDSU to win the Mountain West.

#### **Mountain West Preseason Poll**

Rank	Team (1st-place votes)	Points
1.	San Diego State (4)	32
2.	Nevada (2)	29
3.	Fresno State (1)	28
4.	UNLV	24
5.	Air Force	14
6.	New Mexico	12
7.	San José State	8

#### IN THE NATIONAL CONVERSATION: The

Aztecs are one of 18 teams in the country to have reached a regional five times in the last six seasons, one of 13 teams in the country to have won 39 or more games five times in the last six years, and one of nine teams to have hit .300 or better in each of the last two seasons. SDSU is one of just three west coast programs to have played in five regionals since 2013, joined by only Oregon State and Cal State Fullerton.

Teams that have reached five regionals in the last six years: Arkansas, Cal State Fullerton, Clemson, Dallas Baptist, Florida, Florida State, Indiana, Louisville, LSU, Mississippi State, NC State, Oklahoma State, Ole Miss, Oregon State, Rice, San Diego State, Texas A&M, Vanderbilt

**ONLY ONES:** The Aztecs are the only team in the country to have won five conference tournament championships in the last six seasons.

#### **EXPECTED FRIDAY NIGHT STARTER**



#### **CAREER-HIGHS**

Innings Pitched9 (vs. San Jose Stat							
5/12/18)							
Walks 5 (vs. San Jose State 5/3/19)							
Strikeouts 10 (vs. Michigan 2/26/18)							
Batters Faced32 (vs. San Jose State							
5/12/18)							



# **#48 JUSTIN GOOSSEN-BROWN**

SENIOR - 13- RHP - 13-6'2" - 130 - 13- SHERMAN OAKS, CALIFORNIA - 13- LA VALLEY JC

\*Only pitcher in the Mountain West to be in the top five in ERA (3.25, fifth), wins (5, T-5th) and strikeouts (61, fifth)... Leads the MW with 74.2 innings pitched... 6th in opponent batting average (.242).

**2018 (JUNIOR):** Made 19 appearances including 10 starts, recording a 3.72 ERA over 58 innings pitched... In his first SDSU start, struck out 10 while not surrendering a walk in 6.1 innings pitched against Michigan, becoming the first Aztec pitcher since Bubba Derby in 2015 to record 10 strikeouts with zero walks... Recorded SDSU's only complete game of the season against San Jose State on May 12, allowing just one run on six hits against the Spartans... Allowed more than one earned run in just four of his 19 appearances... Owned a 4-0 record and 2.30 ERA at home while holding opponents to a .205 batting average at Tony Gwynn Stadium... Owned a 2.51 ERA in his nine relief appearances.

**PERSONAL:** Justin Elliott Goossen-Brown was born April 4, 1996, in Sherman Oaks, Calif. ... Son of Thomas Brown and Sandra Goossen-Brown ... Uncle, Greg Goossen, played in the Major Leagues from 1965-70 including four years with the New York Mets ... Brother, Josh Goossen-Brown played three seasons at Cal State Northridge and one year at University of San Diego ... Currently a graduate student studying homeland security.


#### 2019 GAME-BY-GAME

Date	OPPONENT	GS	IP	Н	R	ER	BB	SO	2B	3B	HR	WP	BK	HBP	IBB	Score	W	L	S	ERA
<u>Feb 15, 2019</u>	SAN FRANCISCO		2.0	2	1	1	0	2	1	0	0	1	0	0	0	8-4	0	0	0	4.50
<u>Feb 19, 2019</u>	UC IRVINE	*	3.0	0	0	0	1	2	0	0	0	0	0	0	0	9-3	0	0	0	1.80
<u>Feb 22, 2019</u>	UTAH		2.1	2	2	1	0	1	1	0	0	0	0	0	0	3-2	0	0	0	2.45
<u>Feb 24, 2019</u>	KANSAS STATE		3.0	1	0	0	1	4	0	0	0	0	0	0	0	10-7	1	0	0	1.74
<u>Mar 01, 2019</u>	Air Force		4.2	5	4	4	1	3	0	0	0	0	0	1	0	5-9	1	0	0	3.60
<u>Mar 05, 2019</u>	TEXAS TECH		0.1	4	2	2	0	1	0	0	0	0	0	0	0	1-5	1	0	0	4.70
<u>Mar 08, 2019</u>	NEVADA	*	5.0	6	1	0	1	6	1	0	0	0	0	2	0	3-1	2	0	0	3.54
<u>Mar 12, 2019</u>	CSUN	*	2.0	0	0	0	1	2	0	0	0	1	0	0	0	11-5	2	0	0	3.22
<u>Mar 16, 2019</u>	SEATTLE	*	3.1	8	6	4	1	3	0	0	0	0	0	0	0	12-8	2	0	0	4.21
<u>Mar 23, 2019</u>	New Mexico	*	7.0	9	3	3	2	3	3	1	0	0	0	0	0	19-3	3	0	0	4.13
<u>Mar 30, 2019</u>	FRESNO STATE	*	7.0	4	1	1	2	7	0	0	1	0	0	2	0	0-2	3	1	0	3.63
<u>Apr 06, 2019</u>	Nevada	*	8.0	4	1	1	1	9	1	1	0	0	0	1	0	6-2	4	1	0	3.21
<u>Apr 12, 2019</u>	Cal State Fullerton	*	6.0	3	0	0	2	4	0	0	0	1	0	2	0	6-1	5	1	0	2.85
<u>Apr 19, 2019</u>	AIR FORCE-1	*	8.2	6	5	4	2	8	1	0	2	1	0	0	0	2-5	5	2	0	3.03
<u>Apr 27, 2019</u>	at UNLV	*	6.1	8	5	5	2	4	2	0	1	1	1	0	0	4-5	5	3	0	3.39
<u>May 03, 2019</u>	SAN JOSE STATE	*	5.2	6	4	1	5	2	1	0	0	1	0	2	0	7-6	5	3	0	3.25=
<u>Totals</u>		11	74.2	68	35	27	22	61	11	2	4	6	1	10	0	110-70	5	3	0	3.25


#### **CAREER STATS**

Year	ERA	W	L	App	GS	CG	SHO	CBO	SV	IP	H	R	ER	BB	SO	2B	3B	HR	BF	B/Avg	WP	HBP	BK	SFA	SHA
2018	3.72	5	3	19	10	1	0	0	1	58.0	65	33	24	14	38	5	1	3	252	.283	4	4	0	1	3
2019	3.25	5	3	17	11	0	0	0	0	74.2	68	35	27	22	61	11	2	4	318	.242	6	10	1	2	3
TOTAL	3.46	10	6	36	21	1	0	0	1	132.2	133	68	51	36	99	16	3	7	570	.260	10	14	1	3	6

#### **EXPECTED SATURDAY NIGHT STARTER**



#### **CAREER-HIGHS**



# MICHAEL PAREDES

#### FRESHMAN - B- RHP - B-5-11-B-178 - B-SAN DIEGO, CALIFORNIA - B- SAN DIEGO HS

**HIGH SCHOOL:** Four-year varsity letterwinner at nearby San Diego High School for head coach Will Mercado... Played middle infield and pitched for the Cavers... Earned Team MVP honors three times and was named San Diego City League Player of the Year twice... Earned second team All-CIF honors and named a 2018 San Diego County All-Star... Hit .382 over high school career while owning a 2.02 earned run average on the mound... Totaled 182 strikeouts over prep career... Led team to a 2015 Division 4 CIF Championship as a freshman.

**PERSONAL:** Michael Paredes was born on July 27, 2000 in San Diego, California... Son of Michael and Allison Paredes... Participated in the Academy of Finance at San Diego HS and was SDHS's 2018 salutatorian... Business management major at SDSU... Aspires to play professional baseball... Lists former NBA player Allen Iverson as his favorite athlete.

#### 2019 GAME-BY-GAME

Date	OPPONENT	GS	IP	H	R	ER	BB	SO	2B	3B	HR	WP	BK	HBP	IBB	Score W-L	SV ERA
<u>Feb 19, 2019</u>	UC IRVINE		0.2	1	0	0	1	2	0	0	0	1	0	0	0	9-3 0-0	0 0.00
<u>Feb 24, 2019</u>	KANSAS STATE		0.2	0	0	0	0	0	0	0	0	1	0	0	0	10-7 0-0	0 0.00
<u>Mar 06, 2019</u>	TEXAS TECH		0.2	0	0	0	0	1	0	0	0	0	0	0	0	9-12 0-0	0 0.00
<u>Mar 10, 2019</u>	NEVADA		0.2	0	0	0	0	1	0	0	0	0	0	0	0	5-6 0-0	0 0.00
<u>Mar 12, 2019</u>	CSUN		2.2	4	2	2	1	3	0	0	1	0	0	0	0	11-5 0-0	0 3.38
<u>Mar 16, 2019</u>	SEATTLE		4.1	2	1	1	0	8	0	0	1	0	0	0	0	12-8 1-0	0 2.79
<u>Mar 22, 2019</u>	New Mexico		0.2	2	2	1	1	0	2	0	0	1	0	0	0	4-2 1-0	0 3.48
<u>Mar 26, 2019</u>	CALIFORNIA BAPTIS	T *	6.0	5	3	3	0	7	1	0	1	1	0	0	0	2-5 1-1	0 3.86
<u>Mar 31, 2019</u>	FRESNO STATE		2.2	4	2	1	0	0	2	0	0	0	0	0	0	11-6 1-1	0 3.79
<u>Apr 05, 2019</u>	Nevada		5.2	4	4	2	3	9	1	0	1	0	0	0	2	7-8 1-2	0 3.65
<u>Apr 13, 2019</u>	Cal State Fullerton		3.2	8	4	4	1	4	1	0	1	1	0	0	0	13-7 1-2	0 4.45
<u>Apr 19, 2019</u>	AIR FORCE-2	*	6.1	1	2	2	4	8	0	0	1	0	0	0	0	6-3 1-2	0 4.15
<u>Apr 26, 2019</u>	at UNLV	*	5.0	6	1	1	3	2	0	0	1	0	0	0	0	11-4 2-2	0 3.86
<u>May 04, 2019</u>	SAN JOSE STATE	*	2.2	7	6	6	3	1	2	0	0	1	0	1	0	9-7 2-2	0 4.89
Totals		4	42.1	44	27	23	17	46	9	0	7	6	0	1	2	119-83 2-2	0 4.89

											CARE	ER S	TATS												
Year	ERA	W	L	App	GS	CG	SHO	CBO	SV	IP	H	R	ER	BB	SO	2B	3B	HR	BF	B/Avg	WP	HBP	BK	SFA	SHA
2019	4.89	2	2	14	4	0	0	0	0	42.1	44	27	23	17	46	9	0	7	191	.259	6	1	0	1	2
TOTAL	4.89	2	2	14	4	0	0	0	0	42.1	44	27	23	17	46	9	0	7	191	.259	6	1	0	1	2

#### **EXPECTED SUNDAY AFTERNOON STARTER**



CAREER-HIGHS Innings Pitched......7.1 (vs. New Mexico 3/22/19) Walks......4 (vs. Fresno State 3/29/19) Strikeouts......7 (vs. Nevada 3/10/19)





# AARON EDEN

FRESHMAN - B- RHP - B-6-1-B-230 - B-LOS ANGELES, CALIFORNIA - B- NORCO HS

#### \*7th best ERA in the Mountain West (3.31), second among MW freshmen \*3rd in MW in innings pitched (70.2), 14th in opponent batting average (.293)

**HIGH SCHOOL:** Four-year letter winner at Norco HS in Corona, California... Played both pitcher and designated hitter for the Cougars... Named team MVP, team Most Valuable Pitcher, and was a first team all-league selection... Led the Big 8 in strikeouts during his senior year with 78... 2018 Perfect Game All-American Honorable Mention... Named to Press Enterprise HS Gametime First Team with a 10-1 record and 1.30 earned run average as a senior... Also recruited by Long Beach State and Pepperdine.

**PERSONAL:** Son of Jammie Hill and Aaron Eden... His brother, Chandler, played baseball at Texas Tech (2016) and Oregon State (2014) before being drafted by the Los Angeles Dodgers in the 25th round of the 2016 MLB First-Year Player Draft... Majoring in Computer Science... Aspires to work in aerospace or engineering... Enjoys cleaning shoes, reading, working out, watching movies and listening to music in his free time... Lists favorite music artists as Meek Mill, Dom Kennedy, 2pac among others... Lists favorite athlete as 16-year MLB veteran Dave Stewart.

#### 2019 GAME-BY-GAME

Date	OPPONENT	GS	IP	H	R	ER	BB	SO	2B	3B	HR	WP	BK	HBP	IBB	Score W-L SV	V ERA
<u>Feb 16, 2019</u>	SAN FRANCISCO-2		2.0	3	1	1	0	1	0	0	0	0	0	1	0	6-3 0-0 0	4.50
<u>Feb 19, 2019</u>	UC IRVINE		1.1	0	0	0	0	0	0	0	0	0	0	0	0	9-3 0-0 0	<u>2.70</u>
<u>Feb 23, 2019</u>	OKLAHOMA		2.0	2	0	0	1	3	0	0	0	0	0	0	0	0-1 0-0 0	<u>1.69</u>
<u>Feb 26, 2019</u>	SAN DIEGO	*	6.1	2	0	0	2	2	0	0	0	1	0	0	0	2-4 0-0 0	0.77
<u>Mar 05, 2019</u>	TEXAS TECH	*	5.0	6	1	1	0	3	1	0	0	0	0	0	0	1-5 0-0 0	1.08
<u>Mar 10, 2019</u>	NEVADA	*	5.0	6	2	2	2	7	0	0	0	0	0	0	0	5-6 0-0 0	1.66
<u>Mar 15, 2019</u>	SEATTLE	*	4.0	8	4	3	2	1	1	1	0	0	0	1	0	6-5 0-0 0	2.45
<u>Mar 22, 2019</u>	New Mexico	*	7.1	6	0	0	0	2	1	0	0	0	0	1	0	4-2 1-0 0	<u>) 1.91</u>
<u>Mar 29, 2019</u>	FRESNO STATE	*	6.0	6	4	4	4	7	3	0	0	1	0	0	0	4-5 1-0 0	<u>2.54</u>
<u>Apr 05, 2019</u>	Nevada	*	3.0	9	4	4	1	1	2	0	0	0	0	0	0	7-8 1-0 0	3.21
<u>Apr 09, 2019</u>	LMU	*	6.0	5	2	1	1	2	0	0	1	0	0	0	0	4-2 2-0 0	3.00
<u>Apr 14, 2019</u>	Cal State Fullerton		2.2	3	0	0	0	0	0	0	0	0	0	0	0	2-7 2-0 0	<u>2.84</u>
<u>Apr 18, 2019</u>	AIR FORCE		5.2	5	1	1	1	1	0	0	0	0	0	1	0	4-3 3-0 0	<u>2.72</u>
<u>Apr 23, 2019</u>	San Diego	*	2.0	4	1	1	1	1	1	0	0	0	0	0	0	4-2 3-0 0	<u>2.78</u>
<u>Apr 28, 2019</u>	UNLV	*	5.1	7	3	1	1	5	0	0	1	1	0	0	0	1-5 3-1 0	2.69
<u>May 05, 2019</u>	SAN JOSE STATE	*	7.0	9	8	7	2	2	2	0	0	0	0	1	0	10-8 4-1 0	3.31
<u>Totals</u>		11	70.2	81	31	26	18	38	11	1	2	3	0	5	0	69-69 4-1 0	<u>3.31</u>

**CAREER STATS** 

Year	ERA	W	L	Арр	GS	CG	SHO	CBO	SV	IP	H	R	ER	BB	SO	2B	3B	HR	BF	B/Avg	WP	HBP	BK	SFA	SHA
2019	3.31	4	1	16	- 11	0	0	0	0	70.2	81	31	26	18	38	- 11	1	2	307	.293	3	5	0	3	5
TOTAL	3.31	4	1	16	- 11	0	0	0	0	70.2	81	31	26	18	38	- 11	1	2	307	.293	3	5	0	3	5

#### 1 JULIAN ESCOBEDO • OF • JUNIOR • 5-11 • 175 • SAN DIEGO, CALIF. Preseason All-MW team; 2018 All-Mountain West Second Team honoree Had 31-game on-base streak snapped on Tuesday - longest by Aztec since 2015 No. 5 2019 MLB draft prospect in MW according to Baseball America Has reached base in 18 consecutive home games and 26 consecutive MW games 2 RYAN ORR • C • JUNIOR • 5-10 • 170 • SAN DIEGO, CALIF. • Hit .276 with two home runs and 13 RBIs for Holy Springs Salamanders last summer Did not record an error behind the plate in 69 chances last season Hit .382 while owning a 2.02 earned run average at San Diego HS Three-time Team MVP at SDHS, all-CIF second team in 2018 Threw out two of a potential six base stealers in 2018 Threw out 31% of runners in Holy Springs last summer 3 JACOB MAEKAWA • IF • JUNIOR • 5-9 • 170 • MILILANI, HAWAII Only returning player to start all 60 games last season Recorded .356 on base percentage for Holy Springs Salamanders last summer Entered 2018 NCAA postseason with 10-game on-base streak and hit .333 over that span Logged a .972 fielding percentage at second base last season (7 errors, 253 chances) 5 DEVYN LOPEZ • IF • FRESHMAN • 5-8 • 165 • SAN BERNADINO. CALIF Two-time all-league selection at Cajon HS in San Bernadino, California Hit .300 with a .373 OBP during senior season No. 219 ranked player among class of 2018 high school players in California 6 ANGELO ARMENTA · IF · SENIOR · 5-10 · 190 · MONROVIA, CALIF. Recorded a .239 batting average over 86 career games at USC Posted a strong .979 fielding percentage at shortstop last year for the Trojans Logged a career-best .282 batting average as a junior in 2016; missed 2017 (injury) Has committed just three errors in 130 career chances entering 2019 8 CASEY SCHMITT • IF/RHP • SOPHOMORE • 6-2 • 200 • SAN DIEGO, CALIF. 2019 NCBWA Preseason Second Team All-American; Collegiate Baseball Third Team AA • Set SDSU's single-season ERA record with 0.28 mark •Only player in nation with sub-1.00 ERA (min. 15 IP) and 30+ RBIs in 2018 2018 Baseball America First Team Freshman All-American - first Aztec since Strasburg 9 MATT RUDICK • OF • SOPHOMORE • 5-9 • 170 • SAN DIEGO, CALIF. • Hit .325 with three home runs and 29 RBIs for Willmar Stingers last summer .319 batting average in 2018 - best by Aztec freshman in MW era (since 2000) Advanced runners on 62.7% of opportunities - best rate on 2018 team Posted .419 OBP in 2018 - second-best among Mountain West freshmen 10 ADRIAN MARDUENO • RHP • JUNIOR • 5-10 • 170 • UPLAND, CALIF. All-Alaska Baseball League First Team honoree; 0.00 ERA in 19.2 innings pitched for Anchorage Bucs • Has led the team each of the last two years in inherited runners stranded percentage (65.9 percent in 2018) • Tied for the team lead in wins (7) last season despite not making a start • Led Aztec bullpen in 2018 with 30 appearances; logged 11.38 K's per nine (2nd best on team) 12 DAVID ALAMILLO • IF • FRESHMAN • 6-0 • 160 • BAKERSFIELD, CALIF. All-Area honoree at Centennial High in Bakersfield, California Earned Team MVP and Rookie of the Year honors during HS career Led Big 8 conference with 78 strikeouts Recorded a .387 batting average over prep career No. 250 ranked player among class of 2018 high school players in California 13 CASEY O'SULLIVAN • RHP • SOPHOMORE • 6-2 • 185 • SAN DIEGO, CALIF. •All-Alaska Baseball League Second Team honoree for Anchoarge Bucs last summer • Posted 23 consecutive scoreless innings for Anchorage from June 30 - July 22 Posted .219 opponent batting average last season; .206 opp. avg with 2 outs Did not allow an earned run in 15 of 19 outings last season 14 MIKE JARVIS • IF/OF • JUNIOR • 5-10 • 180 • SAN DIEGO, CALIF. Went 20-for-30 on stolen base attempts over two years at Saddleback JC Two-time all-league selection at nearby Clairemont High Hit .297 with 18 extra-base hits over 75 career games at Saddleback

#### 18 JOE FITZHUGH · C · SOPHOMORE · 6-2 · 185 · LAS VEGAS, NEV

- Appeared in 14 games in 2018 with seven starts at catcher as a true freshman
- Hit first career home run at Air Force on April 8
- •Threw out a pair of runners last season
- Ranked as No. 1 catcher among class of 2017 high school players in Nevada
- 20 MICHAEL PAREDES IF/RHP FRESHMAN 5-11 178 SAN DIEGO, CALIF
- Two-time San Diego City Player of the Year at San Diego HS

- •No. 140 ranked player among class of 2018 high school players in California

#### 21 BRIAN LEONHARDT · IF/LHP · FRESHMAN · 6-2 · 190 · SAN DIEGO CALIF.

- Two-time all-CIF selection at Eastlake High School
- Hit .415 with 5 HR while owning an 11-1 record on the mound during senior season
- Three-time Metro-Mesa All-League honoree

#### No. 72 ranked player among class of 2018 high school players in California

#### 22 JADEN FEIN • OF • FRESHMAN • 6-3 • 202 • SIMI VALLEY, CALIF.

- Member of 15U USA Baseball National Team that won goald at COPABE Pan-American Games Named to all-academic team during high school career
- No. 9 ranked outfielder among class of 2018 high school players in California
- No. 45 ranked player among class of 2018 high school players in California

#### 23 CHAD BIBLE • OF • SENIOR • 6-1 • 225 • VALENCIA, CALIF.

- 2018 All-Mountain West Second Team selection
- One of two players last season to earn multiple MW Player of the Week awards
- Participated in 2018 Alaska Baseball League Home Run Derby
- Finished 6th in MW with nine home runs, 13th with 42 RBIs, and 20th with .327 BA

#### 25 NOAH KAAGAN • OF • FRESHMAN • 6-1 • 208 • SAN DIEGO, CALIF.

- Hit .282 with 10 home runs over 87 varisty games at Rancho Bernardo HS
- Earned all-academic status during high school career
- No. 55 ranked player among class of 2018 high school players in California

#### 30 DANIEL RITCHESON · RHP · SOPHOMORE · 6-4 · 205 · NORTHRIDGE, CALIF.

- Did not pitch after April 7 of last season due to injury
- Pitched three innings of one-hit relief against eventual national runner up Arkansas
- Drafted by Toronto in 23rd round of 2017 MLB Draft
- Recorded seven strikeouts against Air Force on April 7 in five innings pitched

#### 33 CHRISTIAN WINSTON • LHP • SOPHOMORE • 6-5 • 180 • BARSTOW, CALIF

- Did not allow a run in 10 of his 14 appearances in 2018
- Did not allow more than two hits in any of his 14 outings last season
- Allowed only one extra-base hit last season
- Posted a 2.30 ERA over his last 15.2 innings pitched with Peninsula Oilers last season
- 35 AARON EDEN · RHP · FRESHMAN · 6-1 · 230 · LOS ANGELES, CALIF.
- Went 10-1 with a 1.30 earned run average during senior season
- •No. 71 ranked player among class of 2018 high school players in California

#### 36 JACOB FLORES · LHP · SOPHOMORE · 6-4 · 210 · OXNARD, CALIF.

- Pitched 2 shutout innings in 2018 Alaska Baseball League Championship for Anchorage
- Held opponents scoreless in 11 of his 17 outings last season
- Posted a 1.69 ERA in non-conference play last season; 2.61 ERA at home in 2018
- Held opponents to a .148 batting average with two outs (4-for-27)

#### 39 TROY MELTON • RHP • FRESHMAN • 6-4 • 190 • ANAHEIM, CALIF.

- Recorded a 2.34 ERA with 48 strikeouts in 59.2 innings pitched during senior season
- Team MVP, Orange County All-Star, and North Hills League MVP in 2018
- Led Canyon HS to a pair of North Hills League Championships
- No. 215 ranked player among class of 2018 high school players in California

- First-Team All-Big 8 and Team MVP at Norco HS

- Walked 30 times last season against just 31 strikeouts

#### **BIO NOTES (continued)**

#### 41 DERON JOHNSON · C · FRESHMAN · 6-0 · 190 · POWAY, CALIF.

- Hit .336 with 24 RBIs as a senior at Poway HS in 2018
- Played catcher and first base for Poway HS
- His father, Deron, played baseball at San Diego State in 1985 and 1986

#### 42 TRE BROWN · RHP · JUNIOR · 6-3 · 170 · SAN DIEGO, CALIF.

- Alaska Baseball League All-Star last summer; 2-1, 1.45 ERA in 14 appearances
- Did not allow a run in 10 of his 14 appearances last summer
- •Made two appearances last season, both against UC Irvine
- •One of four players on the roster from Eastlake HS (Schmitt, Escobedo, Leonhardt)

#### 44 CODY RAWSON • C • FRESHMAN • 6-0 • 185 • FONTANA, CALIF.

- •Two-time all-Baseline League Second Team selction
- •Helped team reach semifinals of CIF tournament during sophomore season
- No. 185 ranked player among class of 2018 high school players in California

#### 47 JACOB CRUCE · IF · JUNIOR · 6-3 · 180 · BENTWOOD, CALIF.

- Led San Joaquin Delta College to CCCAA State Championship; team-high 11 HRs
- Finished second on 2018 SJDC team with 59 RBIs
- Recorded a pair of multi-homer games last season
- Opened 2018 season with a 17-game hitting streak

#### 48 JUSTIN GOOSSEN-BROWN · RHP · SENIOR · 6-2 · 190 · SAN DIEGO, CALIF.

- Threw SDSU's only complete games last season (May 12 vs. San Jose State)
- •4-0 with 2.30 ERA and 205 opponent batting average in home games last season
- Owned a 2.51 ERA as a reliever last season
- Became first Aztec since 2015 to have 10 K's and 0 BB's in a game (vs. Michigan 2/26/18)

#### TEAM GAME-HIGHS RATTING

	DAIIING	
At bats:	45	AT NEW MEXICO (MAR 23, 2019)
RUNS SCORED:	19	AT NEW MEXICO (MAR 23, 2019)
Hits:	20	AT NEW MEXICO (MAR 23, 2019)
RBIs:	18	AT NEW MEXICO (MAR 23, 2019)
DOUBLES:	6	AT AIR FORCE (APR 18, 2019)
Triples:	2	vs Seattle (Mar 17, 2019)
	2	vs Air Force (Apr 19, 2019)
Home runs:	5	AT UNLV (APR 26, 2019)
Total bases:	32	at New Mexico (Mar 23, 2019)
Walks:	9	(3 Games)
Strikeouts:	14	vs Texas Tech (Mar 05, 2019)
Sac hits:	2	vs Seattle (Mar 15, 2019)
	2	AT LMU (MAR 19, 2019)
SAC FLIES:	3	AT CSUN (MAR 12, 2019)
STOLEN BASES:	4	vs San Francisco (Feb 16, 2019)
	4	vs San Jose State (May 03, 2019)
Hit by pitch:	4	vs Nevada (Mar 09, 2019)
	4	at Nevada (Apr 05, 2019)
CAUGHT STEALING:	2	vs UC Irvine (Feb 19, 2019)
	2	vs Utah (Feb 22, 2019)
Runners LOB:	13	vs Texas Tech (Mar 05, 2019)
	13	vs Texas Tech (Mar 06, 2019)
Hit into DP:	3	vs San Jose State (May 04, 2019)

FIELDING

Putouts:	33	vs San Jose State (May 03, 2019)
Assists:	18	vs Fresno State (Mar 29, 2019)
Errors:	5	vs Fresno State (Mar 31, 2019)
	5	AT NEVADA (APR 05, 2019)
PASSED BALLS:	4	vs Nevada (Mar 09, 2019)
DPs turned:	3	(5 games )

**P**ITCHING

INNINGS PITCHED:	11.0	vs San Jose State (May 03, 2019)
Runs allowed:	13	AT NEW MEXICO (MAR 24, 2019)
Earned runs:	11	vs Texas Tech (Mar 06, 2019)
WALKS ALLOWED:	10	vs Texas Tech (Mar 06, 2019)
	10	vs San Jose State (May 04, 2019)
Strikeouts:	17	vs San Francisco (Feb 15, 2019)
Hits allowed:	15	vs Nevada (Mar 10, 2019)
	15	vs San Jose State (May 04, 2019)
DOUBLES ALLOWED:	4	(3 Games)
TRIPLES ALLOWED:	1	(7 games )
Homers allowed:	2	(5 games )
Wild pitches:	4	(3 Games)
Hit batters:	4	vs San Jose State (May 04, 2019)

#### **INDIVIDUAL GAME-HIGHS**

	BATTING	
At bats:	6	(7 games )
Runs scored:	4	FITZHUGH, Joe at New Mexico (Mar 23, 2019)
Hits:	5	SCHMITT, CASEY AT UNLV (APR 26, 2019)
RBIs:	5	(3 GAMES)
Doubles:	2	(5 GAMES )
Triples:	1	(14 games )
Home runs:	2	SCHMITT, CASEY AT UNLV (APR 26, 2019)
	2	JARVIS, MIKE AT UNLV (APR 26, 2019)
Total bases:	11	SCHMITT, CASEY AT UNLV (APR 26, 2019)
Walks:	3	JARVIS, MIKE VS TEXAS TECH (MAR 06, 2019)
	3	RUDICK, MATT VS SAN JOSE STATE (MAY 03, 2019)
Strikeouts:	4	ESCOBEDO, JULIAN VS NEVADA (MAR 10, 2019)
	4	FEIN, JADEN AT UNLV (APR 26, 2019)
Sac hits:	1	(20 games )
Sac flies:	2	FITZHUGH, Joe vs Fresno State (Mar 31, 2019)
Stolen bases:	2	(3 GAMES)
Hit by pitch:	2	(3 GAMES)
CAUGHT STEALING:	1	(19 GAMES )
Runners LOB:	6	JOHNSON, DERON VS SEATTLE (MAR 17, 2019)

FIELDING

PUTOUTS: Assists: Errors: PASSED BALL

17	FITZHUGH, JOE VS SAN FRANCISCO (FEB 15, 2019)
7	ARMENTA, ANGELO VS SAN JOSE STATE (MAY 03, 2019)
2	(4 games )
4	ORR, RYAN VS NEVADA (MAR 09, 2019)

PITCHING

INNINGS PITCHED:	8.2	GOOSSEN-BROWN, Jus vs Air Force (Apr 19, 2019)
Runs allowed:	8	EDEN, Aaron vs San Jose State (May 05, 2019)
Earned runs:	7	EDEN, Aaron vs San Jose State (May 05, 2019)
WALKS ALLOWED:	5	GOOSSEN-BROWN, JUS VS SAN JOSE STATE (MAY 03, 2019)
	5	RITCHESON, DANIEL VS BYU (MAY 06, 2019)
Strikeouts:	10	BOYER, LOGAN VS SAN FRANCISCO (FEB 15, 2019)
Hits allowed:	9	(3 Games)
DOUBLES ALLOWED:	3	(4 games )
TRIPLES ALLOWED:	1	(7 games )
Homers allowed:	2	BOYER, LOGAN VS SAN FRANCISCO (FEB 15, 2019)
	2	GOOSSEN-BROWN, Jus vs Air Force (Apr 19, 2019)
Wild pitches:	4	RITCHESON, DANIEL AT OREGON STATE (APR 03, 2019)
Hit batters:	3	PYATT, Harrison vs Nevada (Mar 09, 2019)

			NU	MERICA	L ROST	ER		ALPHABETICAL	
No.	Name	Pos.	B-T	Ht.	Wt.	Yr.	Hometown / Last School	12 David Alamillo	IF
1	Julian Escobedo	OF	L-L	5-11	175	Jr.	San Diego, Calif. / Eastlake HS	6 Angelo Armenta	IF
2	Ryan Orr	C	R-R	5-10	170	Jr.	San Diego, Calif. / La Costa Canyon HS	23 Chad Bible 15 Logan Boyer	OF RHP
3	Jacob Maekawa	IF	R-R	5-9	170	Jr.	Mililani, Hawai'i / Mid-Pacific Institute	42 Tre Brown	RHP
5	Devyn Lopez	IF	R-R	5-8	165	Fr.	San Bernadino, Calif. / Cajon HS	47 Jacob Cruce	IF
6	Angelo Armenta	IF	S-R	5-10	190	R-Sr.	Monrovia, Calif. / USC	35 Aaron Eden	IF
8	Casey Schmitt	IF/RHP	R-R	6-2	200	So.	San Diego, Calif. / Eastlake HS	1 Julian Escobedo	OF
9	Matt Rudick	OF	L-L	5-9	170	So.	San Diego, Calif. / Scripps Ranch HS	22 Jaden Fein	OF
10	Adrian Mardueno	RHP	R-R	5-10	170	Jr.	Upland, Calif. / Upland HS	18 Joe Fitzhugh 36 Jacob Flores	C LHP
12	David Alamillo	IF	R-R	6-0	160	Fr.	Bakersfield, Calif. / Centennial HS	48 Justin Goossen-Brown	RHP
13	Casey O'Sullivan	RHP	R-R	6-2	185	So.	San Diego, Calif. / Valhalla HS	14 Mike Jarvis	IF
14	Mike Jarvis	IF	R-R	5-10	180	Jr.	San Diego, Calif. / Saddleback College	41 Deron Johnson	C
15	Logan Boyer	RHP	R-R	6-3	215	Jr.	Chandler, Ariz. / Hamilton HS	25 Noah Kaagan	OF
18	Joe Fitzhugh	C	R-R	6-2	185	So.	Las Vegas, Nev. / Arbor View HS	21 Brian Leonhardt 5 Devyn Lopez	LHP/IF IF
20	Michael Paredes	RHP/IF	R-R	5-11	178	Fr.	San Diego, Calif. / San Diego HS	3 Jacob Maekawa	IF
21	Brian Leonhardt	LHP/IF	L-L	6-2	190	Fr.	San Diego, Calif. / Eastlake HS	10 Adrian Mardueno	RHP
22	Jaden Fein	OF	R-R	6-3	202	Fr.	Simi Valley, Calif. / Royal HS	39 Troy Melton	RHP
23	Chad Bible	OF	R-R	6-1	202	R-Sr.	Valencia, Calif. / College of the Canyons	13 Casey O'Sullivan	RHP
25 25		OF		6-1	208	Fr.		2 Ryan Orr	( חווח /ור
	Noah Kaagan		R-R				San Diego, Calif. / Rancho Bernardo HS	20 Michael Paredes 31 Harrison Pyatt	RHP/IF RHP
28	Brad Wegman	RHP	R-R	6-3	205	R-Sr.	Temecula, Calif. / USC	44 Cody Rawson	C KIII
30	Daniel Ritcheson	RHP	R-R	6-4	205	So.	Northridge, Calif. / Alemany HS	30 Daniel Ritcheson	RHP
31	Harrison Pyatt	RHP	R-R	6-5	220	Sr.	Corona, Calif. / Esperanza HS	9 Matt Rudick	OF
33	Christian Winston	LHP	L-L	6-5	180	So.	Barstow, Calif. / Barstow HS	8 Casey Schmitt	IF/RHP
35	Aaron Eden	RHP	R-R	6-1	230	Fr.	Los Angeles, Calif. / Norco HS	28 Brad Wegman	RHP
36	Jacob Flores	LHP	L-L	6-4	210	So.	Oxnard, Calif. / Rio Mesa HS	33 Christian Winston	LHP
39	Troy Melton	RHP	R-R	6-4	190	Fr.	Anaheim, Calif. / Canyon HS	BREAKDOWN Returning Letterwinners	16
41	Deron Johnson	C	L-R	6-0	190	Fr.	Poway, Calif. / Poway HS	Newcomers	
42	Tre Brown	RHP	R-R	6-3	170	Jr.	San Diego, Calif. / Eastlake HS	Hometown California	27
44	Cody Rawson	C	R-R	6-0	185	Fr.	Fontana, Calif. / Damien HS	San Diego County Nevada	1
47	Jacob Cruce	IF	L-R	6-3	180	Jr.	Bentwood, Calif. /San Joaquin Delta JC	Hawaii Arizona	
48	Justin Goossen-Brown	RHP	L-R	6-2	190	R-Sr.	Sherman Oaks, Calif. / L.A. Valley JC	Class Freshmen	
DD	ONUNCIATION GUI	וב			C	ολομινι	G STAFF	Sophomore	

#### **PRONUNCIATION GUIDE**

#### **COACHING STAFF**

 Position
 3

 LHP
 3

 RHP
 12

Transfer ...... 6

#1 Julian Escobedo - ess-ko-BAY-doe	Head Coach	Mark Martinez
#3 Jacob Maekawa - may-CAH-wuh	Pitching Coach	
	Assistant Coach/Recruiting Coordinator	
	Volunteer Assistant Coach	
		'
#21 Brian Leonhardt - lee-in-heart	Director of Player Development	'
#22 Jaden Fein - fine	Graduate Assistant	
#25 Noah Kaagan - kay-gun	Graduate Assistant	Cody Thompson
5 / 5		

# HEAD COACH MARK MARTINEZ



#### Fifth Season (as head coach, 14th overall at SDSU) Alma Mater: Mesa State '84

		Ove	rall		М	W		
Year		W	L	Pct.	W	L	Pct.	<u> </u>
1984-88 (Asst	@ Mesa State)	147	80	.648				
1989-2005 (As	sst @ New Mexico)	467	491	.487	104	81	.562	
2006-14 (Asst	@ SDSU)	273	267	.506	125	101	.553	
2015	!*	41	23	.641	19	10	.655	2
2016		21	38	.356	11	19	.367	6
2017	!*	42	21	.667	20	10	.667	2
2018	!*	39	21	.650	18	12	.600	2
<u>2019</u>		30	19	.612	14	9	.609	
Total (HC)		173	122	.586	82	60	.577	
	* Mo	ountain W	lest Toui	rnament	Champio	nship (3	)	
					, pearance			

Mark Martinez heads into his fifth season as head coach and 14th at SDSU in 2019 after being named the late Tony Gwynn's successor on August 20, 2014.

During his fourth season as head coach in 2018, Martinez became the fastest head coach in Mountain West history to win three conference championships. In 2017, Martinez logged his 100th win as head coach and became the fastest head coach in program history to reach the century mark.

Martinez led SDSU to a 39-21 performance in 2018, leaving the Aztecs as one of 13 teams in the nation to have won 39 or more games four times in the past five years. Since the start of the 2014 season — Martinez's final year as SDSU's head assistant coach under Gwynn — the Aztecs have recorded 185 wins, the most among all Division I California programs.

San Diego State will enter the 2019 season as the only team in Division I baseball with five conference tournament championships in the last six seasons. SDSU is one of 18 programs in the nation to have played in five NCAA Regionals in the last six years and one of just two programs in California, joined by only Cal State Fullerton. Statistically, the Aztecs are one of just nine teams to have hit .300 or better in each of the last two seasons and will enter 2019 having led the MW in earned run average in back-to-back seasons.

Martinez, who has been a part of 1,030 collegiate baseball wins since starting his coaching career in 1984, enters his fifth season as a head coach with a record of 143-103 (.581). Under his watch, SDSU has reached its highest academic progress rate, highest team grade point average, and highest total of scholar-athletes in its 82-year history. Last April, Martinez received the Center for Community Solutions Champions Award, recognizing his efforts in starting healthy relationships and consent education training with SDSU baseball student-athletes and coaches.

Fifteen Aztecs have been selected by the MLB First-Year Player draft and 10 Aztecs have been named Mountain West scholar athletes (3.5 GPA or better) since 2015. Martinez has also directed 21 student-athletes to all-MW honors over the last four seasons, including back-to-back MW Pitchers of the Year (Brett Seeburger – 2017, Garrett Hill – 2018) and 2017 MW Player of the Year Danny Sheehan.

Martinez entered the start of his head coaching career with 31 years

of coaching experience as an assistant coach, split between nine years on Gwynn's Aztec staff (2006–2014), 17 years at New Mexico (1989–2005), and five seasons at his alma mater Mesa State (1984–1988). With Gwynn, Martinez helped SDSU end an 18-year drought from the NCAA postseason with an appearance in 2009.

He has also helped build an academic program that saw the highest APR in the history of the program last season, as well as the most scholar-athletes and highest team GPA in the history of the program.

Martinez has had 42 players drafted in his time at San Diego State, and had seven of those draft picks make the major leagues (Stephen Strasburg, Addison Reed, Justin Masterson, Bruce Billings, Quintin Berry, Lance Zawadski, and Greg Allen).

In 2017, Martinez guided SDSU to a 42-21 record and a fourth conference title in the past five seasons. Statistically, his offense was among the national leaders in several categories while the defense set a school record for fielding percentage. He also helped produce the Mountain West Tony Gwynn Player of the Year (Danny Sheehan) and the league's Pitcher of the Year (Brett Seeburger). A total of six Aztecs earned all-conference honors while two (Sheehan, Tyler Adkison) were recognized as third-team All-Americans In his inaugural season at the helm of the Aztec program, Martinez saw his team capture its third consecutive Mountain West Championship and earn a third straight berth in the NCAA Regionals.

The team's final 41-23 record marked the first time the Aztecs finished with back-to-back 40-win campaigns since the 1990 and 1991 seasons. Seven Aztecs earned all-league honors and the team produced a Freshman All-American, three All-West Region selections, three members of the NCAA Regional all-tournament team and five athletes on the conference championship all-tourney team including the MVP for the third year in a row. Four players (Bubba Derby, Steven Pallares, Mark Seyler, Ty France) were taken in the 2015 Major League draft as well. During the 2014 season, Martinez helped lead the Aztecs to their second consecutive conference championship. The overall 42-21 record was the best win percentage in 30 years of the program. The Aztecs also made their second consecutive regional, playing in Lafayette, Louisiana, as the No. 3 seed.

After the season, the 2014 Aztecs saw six players drafted (Michael Cederoth, Greg Allen, Brad Haynal, Tim Zier, Brandon Thomas and Justin Hepner) and saw another sign as an undrafted free agent (Evan Potter). Of the six players that signed after the 2014 season, only one (Cederoth) had been drafted before their time at San Diego State. In addition closer Michael Cederoth was also named a Baseball America First-Team All-American while third baseman Ty France was named a Baseball America Third Team All-American. Martinez was also an integral part of recruiting the 2014 recruiting class, which was ranked as the 19th-best freshman class in the country by Baseball America.

Martinez was hired as an assistant coach on July 28, 2005, arriving at SDSU after 17 years as an assistant at the University of New Mexico. His responsibilities included being in charge of the Aztec infielders and serving as SDSU's third base coach during games. In addition, is involved with the Aztec baseball camps and clinics, a series of seminars offered each winter and summer. During his tenure as a hitting and infield coach at New Mexico, Martinez was a key member in leading the Lobo offense that became one of the most prominent in the nation under his tutelage. New Mexico was ranked among the top 11 teams in the nation in hitting his final four seasons and the Lobos were ranked among the top 10 in batting, slugging, doubles, triples and homers in 2005. He also helped lead the Lobos to the 2000 Mountain West Conference regular-season title. Over his 17 seasons with New Mexico. he coached 47 all-conference selections and four conference players of the year. UNM also produced eight All-Americans, four freshman All-Americans and four Academic All-Americans during that span. In addition, 31 players were drafted in his 17 years at UNM.

Martinez came to New Mexico in 1988 after a five-year stint as an assistant coach at his alma mater, Mesa State College in Grand Junction, Colo. He was an assistant there from 1984-88. Martinez played shortstop at Mesa State from 1982-84, earning all-conference and all-district honors as a senior. He received his bachelor's degree in physical education in 1984. He completed his master's in sports administration from New Mexico in January 1990. In addition to his work with the Lobos, Martinez gained valuable experience in the summers of 1993 and 1994 as head coach of the Mat-su Miners in the Alaska Summer League.

Born Dec. 18, 1961, in Aurora, Colo., Martinez graduated from Longmont (Colo.) High School in 1980. He and wife, Jada Lucey Martinez, formerly UNM's associate athletic director for development, have two children: a daughter, Marissa, and a son, Cade

$\mathbf{A}$	Ί	E	[	R	E	(	0	R	D	N	Η	E	N	•••
		-	-			-	÷.		-	 н				

AZIEC RECORD WHE	N
Overall	
Current Streak	
Last 5	
Last 10	
Mountain West	
MW at home	
MW on road	
Non-conference	
Pac-12	
Big West	
Home	
Road	
Following loss	
Following win	
February	5-3, WI
March	
April	
May	
June	
in California	
in Nevada	,
in Colorado	
in New Mexico	,
in Oregon	
vs RH starter vs LH starter	
Leading after 6	
Tied after 6	
Trailing after 6	
Leading after 7	
Tied after 7	
Trailing after 7	,
Leading after 8	
Tied after 8	
Trailing after 8	
Extra Innings	
Walk-offs	
One-run games	
Aztecs score first	17-6 <sup>′</sup> . W1
Opponent scores first	
Shutouts	0-Ź, L2
Aztecs score less than 3	0-10, Ĺ11
Aztecs score 3-4	
Aztecs score 5+	
Aztecs hit HR	16-4, W9
Series Openers	8-2, W2
Series Finales	6-4, W1
Midweeks	7-7, W2
on Sunday	5-4, W1
on Monday	2-0, W5
on Tuesday	5-5, W1
on Wednesday	0-2, L2
on Friday	9-4, W3
on Saturday	
Aztecs make no errors	10-4, W1
Aztecs outhit opponent	
Series record (weekend)	9-2, W1
Series sweeps (three games)	2 0 1//2

				N	NONTH-B	Y-MON	ITH TE	AM BA	TTING							
Month	AVG	GP	W-L	AB	R	H	2B	3B	HR	RBI	TB	SLG%	BB	HBP	SO	OBP
February	.278	8	5-3	248	46	69	17	0	1	44	89	.359	44	8	56	.399
March	.287	19	10-9	656	122	188	31	9	12	107	273	.416	69	25	132	.370
April	.261	18	11-7	616	96	161	35	4	12	86	240	.390	57	15	99	.337
May	.329	4	4-0	140	36	46	9	1	2	30	63	.450	26	2	30	.435
TOTAL	.280	49	30-19	1660	300	464	92	14	27	267	665	.401	196	50	317	.368

				l	MONTH-B	Y-MON	TH TEAM PI	TCHING					
Month	ERA	W	L	CG	SHO	SV	IP	H	R	ER	BB	SO	B/Avg
February	3.38	5	3	0	0	2	72.0	57	33	27	38	94	.215
March	4.55	10	9	0	0	3	170.0	175	106	86	86	166	.271
April	3.56	11	7	0	0	5	156.2	144	78	62	81	144	.248
May	4.97	4	0	0	0	2	38.0	48	26	21	28	24	.320
TOTAL	4.04	30	19	0	0	12	436.2	424	243	196	233	428	.258

					STA	RTERS/BL	JLLPEN								
Month	ERA W L SV IP H R ER BB SO B/Avg														
Starters	4.25	11	12	-	211.2	211	119	100	90	176	.264				
Bullpen	3.84	19	7	12	255.0	213	124	96	143	252	.253				

				2019 \	V-L BY P	OSITION (S	TARTS)					
PITCHER: 35 EDEN, Aaron 48 GOOSSEN-BROWN, Ju 31 PYATT, Harrison 8 SCHMITT, Casey 20 PAREDES, Michael	11 11 8 4 4	(5-6) (8-3) (6-2) (2-2) (3-1)	3   14 5	OND BASE: MAEKAWA, JARVIS, Mil LOPEZ, Devy	lacob ce	22 18 9		(16-6) (9-9) (5-4)	RIGHT FIELD: 22 FEIN, Jad 14 JARVIS, M 9 RUDICK, N 12 ALAMILLO	en ike latt	18 15 14 2	(9-9) (13-2) (7-7) (1-1)
15 BOYER, Logan 13 O'SULLIVAN, Casey 21 LEONHARDT, Brian 28 WEGMAN, Brad 10 MARDUENO, Adrian	3 2 2 2 1	(3-1) (2-1) (1-1) (2-0) (1-1) (0-1) (0-1)	8 SH(	RD BASE: Schmitt, Co Alamillo, Maekawa, Drtstop:	David Iacob	44 4 1		(27-17) (3-1) (0-1)	DESIGNATED 23 BIBLE, Ch 21 LEONHAR 8 SCHMITT, C 41 JOHNSON	ad DT, Brian Casey , Deron	31 7 3 3	(21-10) (5-2) (2-1) (2-1)
30 RITCHESON, Daniel CATCHER: 2 ORR, Ryan 18 FITZHUGH, Joe 41 JOHNSON, Deron	23 22 4	(0-1) (14-9) (12-10) (4-0)	LEF 91 23 14	ARMENTA, A T FIELD: RUDICK, Ma BIBLE, Chao JARVIS, Mil	tt I Xe	49 35 9 3 2		(30-19) (23-12) (5-4) (2-1)	47 CRUCE, Ja 18 FITZHUGH 14 JARVIS, M	l, Joe	2 2 1	(0-2) (0-2) (0-1)
FIRST BASE: 21 LEONHARDT, Brian 22 FEIN, Jaden	34 15	(20-14) (10-5)	CEN	LEONHÁRD Iter field: Escobedo,	,	2 49		(0-2)] (30-19)				
				2019 W-L	BY BATI	ING ORDE	R (STAR	(TS)				
LEADOFF: 9 RUDICK, Matt 2ND SPOT:	49	(30-19)	23 21 18	ł SPOT: BIBLE, Chao LEONHARD FITZHUGH,	Joe	19 19 5 3 1		(12-7) (13-6) (2-3)	2 ORR, Ryan 23 BIBLE, Ch 21 LEONHAR 41 JOHNSON	DT, Brian	4 4 3 2	(3-1) (2-2) (1-2) (2-0)
1 ESCOBEDO, Julian 14 JARVIS, Mike 6 ARMENTA, Angelo 2 ORR, Ryan 12 ALAMILLO, David	29 11 6 2 1	(19-10) (5-6) (4-2) (1-1) (1-0)	2 8 47	JARVIS, Mil ORR, Ryan SCHMITT, Ca CRUCE, Jaco	sey	3 1 1 1		(2-1) (0-1) (1-0) (0-1)	8TH SPOT: 2 ORR, Ryan 22 FEIN, Jada 8 SCHMITT, 18 FITZHUGH 41 JOHNSON 12 ALAMULO	en Lasev	15 9 6	(10-5) (3-6) (5-1)
3RD SPOT: 6 ARMENTA, Angelo 8 SCHMITT, Casey	27 22	(15-12) (15-7)	21 23 14 22	ł SPOT: LEONHARD BIBLE, Chao JARVIS, Mił FEIN, Jader	1	14 14 7 6 3 2 1		(7-7) (9-5) (5-2) (5-1) (0-3) (2-0) (1-0)	1 FSCORFDO	, Davia Iulian	9 6 5 4 3 2 1	(3-6) (5-1) (3-2) (4-0) (1-2) (1-2) (2-0) (0-1)
CLEANUP: 6 ARMENTA, Angelo 1 ESCOBEDO, Julian 8 SCHMITT, Casey 21 LEONHARDT, Brian	16 10 8 6	(11-5) (6-4) (3-5) (3-3)	12	FITZHUGH, SCHMITT, Co ESCOBEDO, Alamillo, Johnson,	Julian David	3 2 1 1 1		(0-3) (2-0) (1-0) (1-0) (0-1)	14 JARVIS, M 47 CRUCE, Ja 21 LEONHAR 9TH SPOT: 3 MAEKAWA	lacoh	23	(1-0)
18 FITZHUGH, Joe 23 BIBLE, Chad 22 FEIN, Jaden	6 4 3 2	(2-2) (3-0) (2-0)	8 18 14	H SPOT: FEIN, Jader SCHMITT, Ca FITZHUGH, JARVIS, Mil ESCOBEDO,	sey Joe te	11 8 7 6 4		(7-4) (3-5) (5-2) (4-2) (3-1)	5 LOPEZ, De 14 JARVIS, M 22 FEIN, Jadd 1 ESCOBEDO 12 ALAMILLO 2 ORR, Ryan	vyn ike n , Julian , David	9 8 5 2 1 1	(5-4) (6-2) (2-3) (0-2) (1-0) (0-1)
				<u>2019</u>	RUNS SC	ORED BY I	NNING					
San Diego State Opponents		1 39 24	2 27 24	3 46 25	4 43 36	5 25 28	6 51 15	7 14 25	8 43 34	9 8 29	EX 4 3	<u>TOTAL</u> 300 243

#### SCHEDULE/RESULTS

DATE	OPPONENT	<b>RESULT/TIME</b>	WP	LP	S	ATT	TOG	<u>W-L (CONF</u>
Feb. 15	San Francisco	W 8-4	BOYER (1-0)	ORNIDO (0-1)		1013	3:34	1-0
Feb. 16	San Francisco	L 8-9	WASHBURN (1-0)	SCHMITT (0-1)	STEELE (1)	1283	3:19	1-1
Feb. 17	San Francisco	W 6-3	WINSTON (1-0)	PHAM (0-1)	MARDUENO (1)	1283	3:49	2-1
Feb. 19	#NR/25 UC Irvine	W 9-3	O'SULLIVAN (1-0)	GARCIA (1-1)		427	3:25	3-1
Feb. 22	Utah%	W 3-2	O'SULLIVAN (2-0)	MACIVER (0-1)	SCHMITT (1)	967	3:12	4-1
Feb. 23	Oklahoma%	L O-1	WILES (2-0)	PYATT (0-1)	RUFFCORN (3)	1643	3:06	4-2
Feb. 24	Kansas State%	W 10-7	GOOSSEN-BROWN (1-0)			1007	3:21	5-2
Feb. 26	San Diego	L 2-4	DOLAK (1-1)	O'SULLIVAN (2-1)	BROWN (1)	403	3:20	5-3
March 1	Air Force*	L 5-9	GILBERT (2-0)	BOYER (1-1)		105	2:43	5-4 (0-1)
March 5	#14/11 Texas Tech	L 1-5	DALLAS (1-0)	O'SULLIVAN (2-2)		405	3:36	5-5
March 6	#14/11 Texas Tech	L 9-12	FLOYD (2-1)	ESCOBEDO (0-1)	DOBBINS (1)	169	4:11	5-6
March 8 March 9	Nevada* Nevada*	W 3-1 W 8-5	GOOSSEN-BROWN (2-0)		SCHMITT (2)	745	3:16	6-6 (1-1)
March 9 March 10	Nevada*	w o-s L 5-6 (10)	WINSTON (2-0)	SHARTS (2-2)	O'SULLIVAN (1)	431 391	3:28 4:04	7-6 (2-1)
March 10 March 12	CSUN	W 11-5	BONNENFANT (2-1)	SCHMITT (0-2) SODERSTEN (0-1)	FORD (1)	338	4.04 3:33	7-7 (2-2) 8-7
March 12 March 15	Seattle U	W 11-5 W 6-5 (10)	MARDUENO (1-0) O'SULLIVAN (3-2)	BILLIG (0-1)		530 543	3:33 4:08	0-7 9-7
March 16	Seattle U	W 12-8		CHRISTIANSON (0-1)		681	3:35	10-7
March 17	Seattle U	W 12-0 W 11-5	SCHMITT (1-2)	JEMAL (0-3)		681	3:15	11-7
March 19	Loyola Marymount	L 1-5	BURGE (3-0)	MARDUENO (1-1)		439	2:37	11-8
March 22	New Mexico*	W 4-2	EDEN (1-0)	SLATEN (2-2)	O'SULLIVAN (2)	547	2:53	12-8 (3-2)
March 22 March 23	New Mexico*	W 19-3	GOOSSEN-BROWN (3-0)		O JOLLIVAN (2)	573	3:10	13-8 (4-2)
March 23 March 24	New Mexico*	L 4-13	SCHMITT (1-3)	COFFEY (2-2)	EMOND (5)	325	3:25	13-9 (4-3)
March 25	Arizona	W 6-4	RITCHESON (1-0)	WEEMS (2-2)		741	4:20	14-9
March 26	Cal Baptist	L 2-5	MCCARVEL (2-0)	PAREDES (1-1)	AMRHEIN (3)	295	2:29	14-10
March 29	Fresno State*	L 4-5	CARVAJAL (2-0)	FLORES (0-1)	ARIAS (5)	609	2:57	14-11 (4-4
March 30	Fresno State*	L 0-2		OOSSEN-BROWN (3-1)	ARIAS (6)	769	2:20	14-12 (4-5
March 31	Fresno State*	W 11-6	SCHMITT (2-3)	MITCHELL (1-4)		679	3:05	15-12 (5-5
April 2	#6/7 Oregon State	W 4-3	MARDUENO (2-1)	TWEEDT (1-2)		3268	3:09	16-12
April 3	#6/7 Oregon State	L 1-8	PFENNIGS (1-1)	RITCHESON (1-1)		3247	2:40	16-13
April 5	Nevada*	L 7-8	POWELL (1-0)	PAREDES (1-2)		546	3:17	16-14 (5-6
April 6	Nevada*	W 6-2	GOOSSEN-BROWN (4-1)			651	2:32	17-14 (6-6
April 7	Nevada*	W 11-3	MARDUENO (3-1)	GOMEZ (1-2)		691	3:06	18-14 (7-6
April 9	Loyola Marymount	W 4-2	EDEN (2-0)	FINKELNBURG (0-3)	SCHMITT (3)	291	2:48	19-14
April 12	Cal State Fullerton	W 6-1	GOOSSEN-BROWN (5-1)	BIBEE (4-5)		1955	3:14	20-14
April 13	Cal State Fullerton	W 13-7	LEONHARDT (1-0)	LUCKHAM (3-4)		1891	3:10	21-14
April 14	Cal State Fullerton	L 2-7	KNORR (3-2)	O'SULLIVAN (3-3)	BROWN (1)	1646	2:53	21-15
April 16	#NR/21 UC Irvine	L 5-6	BOCKO (4-1)	PYATT (0-2)	RASHI (8)	412	3:32	21-16
April 18	Air Force*	W 4-3	EDEN (3-0)	HARGREAVES (2-3)	SCHMITT (4)	181	N/A	22-16 (8-6
April 19	Air Force*	L 2-5		OOSSEN-BROWN (5-2)	PRICE (2)	204	2:30	22-17(8-7
April 19	Air Force*	W 6-3	MARDUENO (4-1)	CHILCUTT (2-4)		469	2:56	23-17(9-7
April 20	Air Force*	W 5-4	FLORES (1-1)	NICHOLS (2-5)	SCHMITT (5)	361	3:04	24-17(10-7
April 23	San Diego	W 4-2	MARDUENO (5-1)	MILLER (2-4)	SCHMITT (6)	846	3:22	25-17
April 26	UNLV*	W 11-4	PAREDES (2-2)	JABARA (1-5)	FLORES (1)	446	2:40	26-17(11-7
April 27	UNLV*	L 4-5		OOSSEN-BROWN (5-3)	COFER (10)	1006	2:35	26-18(11-8
April 28	UNLV*	L 1-5	MADDUX (3-3)	EDEN (3-1)		446	2:12	26-19(11-9
May 3	San Jose State*	W 7-6 (11)	SCHMITT (3-3)	BONTA-SMITH (3-2)	C (1111)	619	4:23	27-19(12-9
May 4	San Jose State*	W 9-7	FLORES (2-1)	CADOLA (5-2)	SCHMITT (7)	827	4:08	28-19(13-9
May 5	San Jose State*	W 10-8	EDEN (4-1)	CLARK (2-3)	SCHMITT (8)	431	3:38	29-19(14-9
May 6	#NR/25 BYU	W 10-5	RITCHESON (2-1)	LESSAR (3-2)		101	3:30	30-19
May 10	Fresno State*	6:00 p.m. PT						
May 11	Fresno State*	6:00 p.m. PT						
May 12	Fresno State*	1:00 p.m. PT						
May 16	New Mexico*	6:00 p.m. PT						
May 17	New Mexico*	6:00 p.m. PT						
Nay 18	New Mexico*	1:00 p.m. PT	HOME GAMES IN RED - % TONY G	WYNN I FGΔCY - *MW				
			TIGHTE ORMED IN NED - /0 TONT 0	MININELUACI - MW				

#### 2019 San Diego State Baseball Overall Statistics for San Diego State (as of May 06, 2019) (All games Sorted by Batting avg)

Record: 30-19 Home: 19-10 Away: 11-9 Conference: 14-9

Player	avg	gp-gs	ab	r	h	2b	3b	hr	rbi	tb	slg%	bb	hp	so	qdp	ob%	sf	sh	sb-att	ро	а	e	fld%
8 SCHMITT, Casey		47-47	174	40	59	8	2	5	34	86	.494	24	7	26	2	.437	1	0	4-5	42	80	8	.938
9 RUDICK, Matt	.316	49-49	209	43	66	12	3	0	27	84	.402	24	5	18	2	.396	2	2	5-11	89	4	1	.989
22 FEIN, Jaden	.306	40-33	124	20	38	9	2	4	20	63	.508	8	3	32	1	.363	0	3	2-2	145	6	3	.981
6 ARMENTA, Angelo	.299	49-49	184	40	55	14	1	1	33	74	.402	28	9	31	10	.411	3	1	4-5	71	129	14	.935
23 BIBLE, Chad	.280	45-40	143	24	40	6	0	6	28	64	.448	19	8	40	4	.390	2	0	5-8	19	2	0	1.000
21 LEONHARDT, Brian	.273	44-43	161	20	44	14	1	1	34	63	.391	14	1	29	2	.328	4	2	2-3	258	22	10	.966
1 ESCOBEDO, Julian	.255	49-49	192	34	49	7	0	5	31	71	.370	22	4	35	6	.342	1	4	7-12	103	7	3	.973
14 JARVIS, Mike	.254	45-37	130	28	33	7	2	4	23	56	.431	15	10	27	2	.374	0	2	6-6	81	55	6	.958
20 PAREDES, Michael	.500	2-0	2	1	1	1	0	0	1	2	1.000	0	0	1	0	.500	0	0	0-0	3	6	1	.900
2 ORR, Ryan	.250	30-23	92	12	23	2	3	0	8	31	.337	11	1	14	1	.330	2	2	0-1	196	23	1	.995
18 FITZHUGH, Joe	.250	25-24	76	16	19	7	0	1	16	29	.382	9	0	19	2	.315	4	0	1-1	181	14	4	.980
3 MAEKAWA, Jacob	.243	27-23	70	11	17	1	0	0	7	18	.257	8	1	21	0	.321	2	1	1-2	39	62	4	.962
5 LOPEZ, Devyn	.212	18-9	33	4	7	1	0	0	2	8	.242	5	0	6	1	.316	0	1	1-1	22	26	2	.960
12 ALAMILLO, David	.208	22-6	24	2	5	0	0	0	1	5	.208	3	1	4	0	.321	0	2	0-0	3	5	2	.800
41 JOHNSON, Deron	.206	18-7	34	5	7	3	0	0	2	10	.294	6	0	10	1	.325	0	0	0-0	40	7	1	.979
47 CRUCE, Jacob	.083	11-2	12	0	1	0	0	0	0	1	.083	0	0	4	0	.083	0	0	0-0	3	1	0	1.000
Totals	.280	49	1660	300	464	92	14	27	267	665	.401	196	50	317	34	.368	21	20	38-57	1310	498	71	.962
Opponents	.258	49	1641	243	424	70	7	24	202	580	.353	233	51	428	47	.364	19	26	47-62	1282	475	53	.971

LOB - Team (365), Opp (418). DPs turned - Team (60), Opp (44). CI - Team (1), FITZHUGH 1. IBB - Team (6), ESCOBEDO 2, SCHMITT 2, BIBLE 2, Opp (8). Picked off - FEIN 2, ESCOBEDO 2, LEONHARDT 2, ALAMILLO 1, SCHMITT 1, D. LOPEZ 1.

#### (All games Sorted by Earned run avg)

Player	era	w-l	app gs	cg	sho	sv	ip	h	r	er	bb	so	2b	Зb	hr l	b/avg	wp	hp	bk sf	a sh	าล
10 MARDUENO, Adrian	1.57	5-1	23 1	0	0/0	1	51.2	31	15	9	26	58	5	2	0	.178	3	3	1	1	4
48 GOOSSEN-BROWN, Jus	3.25	5-3	17 11	0	0/0	0	74.2	68	35	27	22	61	11	2	4	.242	6	10	1	2	3
35 EDEN, Aaron	3.31	4-1	16 11	0	0/0	0	70.2	81	31	26	18	38	11	1	2	.293	3	5	0	3	5
39 MELTON, Troy	0.00	0-0	2 0	0	0/0	0	1.1	3	1	0	0	2	0	0	0	.429	0	2	0	C	0
36 FLORES, Jacob	3.41	2-1	17 0	0	0/0	1	29.0	32	17	11	24	32	4	0	1	.286	3	4	0	2	1
8 SCHMITT, Casey	4.21	3-3	18 4	0	0/0	8	36.1	37	22	17	12	36	8	0	1	.272	4	3	0	3	4
15 BOYER, Logan	4.61	1-1	43	0	0/0	0	13.2	10	7	7	11	22	4	0	2	.204	0	2	0	D	0
20 PAREDES, Michael	4.89	2-2	14 4	0	0/0	0	42.1	44	27	23	17	46	9	0	7	.259	6	1	0	1	2
31 PYATT, Harrison	4.91	0-2	88	0	0/0	0	18.1	11	13	10	16	19	4	0	2	.175	5	8	0	D	1
13 O'SULLIVAN, Casey	4.99	3-3	21 2	0	0/0	2	30.2	31	19	17	25	39	5	0	1	.279	6	4	0	4	4
33 WINSTON, Christian	5.49	2-0	18 0	0	0/0	0	19.2	25	15	12	16	19	2	0	2	.321	3	3	0	0	1
30 RITCHESON, Daniel	5.84	2-1	12 1	0	0/0	0	24.2	20	19	16	28	34	2	0	0	.222	11	1	1	1	1
21 LEONHARDT, Brian	6.62	1-0	92	0	0/0	0	17.2	24	13	13	12	17	3	1	1	.343	3	3	0	1	0
28 WEGMAN, Brad	7.20	0-0	22	0	0/0	0	5.0	6	5	4	3	5	2	1	0	.300	1	1	0	1	0
1 ESCOBEDO, Julian	36.00	0-1	1 0	0	0/0	0	1.0	1	4	4	3	0	0	0	1	.250	1	1	0	)	0
Totals	4.04	30-19	49 49	0	0/0	12	436.2	424	243	196	233	428	70	7	24	.258	55	51	3 1	9 2	26
Opponents	5.35	19-30	49 49	0	2/2	13	427.1	464	300	254	196	317	92	14	27	.280	48	50	42	1 2	20

PB - Team (23), ORR 13, FITZHUGH 7, D. JOHNSON 3, Opp (11). Pickoffs - Team (6), FITZHUGH 2, FLORES 1, PYATT 1, ORR 1, BOYER 1, Opp (9). SBA/ATT - ORR (23-30), FITZHUGH (19-26), MARDUENO (11-12), EDEN (8-11), GOOSSEN-BROW (4-6), WINSTON (3-5), RITCHESON (5-5), SCHMITT (4-4), BOYER (2-4), D. JOHNSON (4-4), FLORES (3-4), M. PAREDES (3-4), PYATT (2-3), C.O'SULLIVAN (1-3), LEONHARDT (1-1).

#### 2019 San Diego State Baseball Conference statistics for San Diego State (as of May 07, 2019) (Conference games only Sorted by Batting avg)

Record: 14-9 Home: 8-4 Away: 6-5 Conference: 14-9

		1				-					-1-0/					- h 0/	- 6	- <b>b</b>	<b>ch att</b>		-	•	fld%
Player	avg	gp-gs	ab	r	h	20	30	nr	rbi		slg%	bb	np	so g	Jap	ob%	ST		sb-att	ро	а		
8 SCHMITT, Casey	.368	23-23	87	20	32	5	0	3	20	46	.529	14	2	10	2	.466	0	0	2-3	24	46	5	.933
22 FEIN, Jaden	.367	19-15	60	10	22	8	2	2	12	40	.667	1	0	15	0	.377	0	2	1-1	73	3	2	.974
9 RUDICK, Matt	.316	23-23	98	24	31	5	2	0	14	40	.408	14	2	9	2	.409	1	0	2-4	50	1	1	.981
6 ARMENTA, Angelo	.303	23-23	89	16	27	6	1	1	21	38	.427	10	4	14	8	.387	3	0	1-2	31	68	8	.925
14 JARVIS, Mike	.284	22-20	67	16	19	5	1	2	12	32	.478	5	6	16	1	.385	0	1	2-2	47	35	3	.965
23 BIBLE, Chad	.224	20-18	67	13	15	0	0	4	10	27	.403	10	3	20	3	.350	0	0	2-3	15	2	0	1.000
1 ESCOBEDO, Julian	.217	23-23	92	11	20	3	0	1	11	26	.283	7	1	14	4	.277	1	3	1-2	43	3	2	.958
21 LEONHARDT, Brian	.203	20-19	79	7	16	4	0	0	9	20	.253	4	0	14	0	.241	0	0	1-1	127	7	6	.957
12 ALAMILLO, David	.500	9-2	4	1	2	0	0	0	1	2	.500	1	0	0	0	.600	0	2	0-0	0	0	1	.000
20 PAREDES, Michael	.500	2-0	2	1	1	1	0	0	1	2	1.000	0	0	1	0	.500	0	0	0-0	3	2	1	.833
18 FITZHUGH, Joe	.324	11-11	34	9	11	4	0	1	9	18	.529	3	0	8	0	.359	2	0	1-1	52	4	2	.966
41 JOHNSON, Deron	.263	11-4	19	2	5	2	0	0	1	7	.368	2	0	8	0	.333	0	0	0-0	14	4	1	.947
5 LOPEZ, Devyn	.250	8-3	12	2	3	1	0	0	0	4	.333	2	0	1	0	.357	0	0	1-1	9	6	1	.938
2 ORR, Ryan	.245	16-12	53	8	13	1	2	0	1	18	.340	7	0	8	1	.333	0	0	0-0	109	12	1	.992
3 MAEKAWA, Jacob	.207	11-10	29	6	6	1	0	0	5	7	.241	2	1	10	0	.273	1	0	0-0	16	26	1	.977
47 CRUCE, Jacob	.143	6-1	7	0	1	0	0	0	0	1	.143	0	0	2	0	.143	0	0	0-0	0	0	0	.000
Totals	.280	23	799	146	224	46	8	14	127	328	.411	82	19	150	21	.358	8	8	14-20	617	241	38	.958
Opponents	.263	23	791	115	208	40	3	12	95	290	.367	95	28	181	22	.360	5	15	23-26	608	236	29	.967

LOB - Team (162), Opp (202). DPs turned - Team (27), Opp (26). IBB - Team (4), SCHMITT 2, ESCOBEDO 1, BIBLE 1, Opp (4). Picked off - FEIN 2, SCHMITT 1.

#### (Conference games only Sorted by Earned run avg)

Player	era	w-l	app gs	cg	sho	sv	ip	h	r	er	bb	so	2b	3b	hr l	b/avg	wp	hp	bk s	fa s	sha
48 GOOSSEN-BROWN, Jus	3.27	3-3	8 7	0	0/0	0	52.1	48	24	19	16	42	9	2	4	.244	3	8	1	2	2
35 EDEN, Aaron	4.35	3-1	76	0	0/0	0	39.1	48	22	19	11	25	8	0	1	.308	2	3	0	1	5
20 PAREDES, Michael	4.94	1-1	73	0	0/0	0	23.2	24	17	13	14	21	7	0	3	.250	2	1	0	0	2
39 MELTON, Troy	0.00	0-0	1 0	0	0/0	0	1.0	2	0	0	0	1	0	0	0	.400	0	1	0	0	0
13 O'SULLIVAN, Casey	1.80	0-0	8 1	0	0/0	2	10.0	9	3	2	8	9	1	0	1	.243	1	2	0	0	0
36 FLORES, Jacob	1.88	2-1	60	0	0/0	1	14.1	14	5	3	9	15	1	0	1	.255	1	2	0	1	1
30 RITCHESON, Daniel	2.25	0-0	3 0	0	0/0	0	4.0	3	1	1	5	4	0	0	0	.214	2	0	0	0	0
10 MARDUENO, Adrian	2.57	2-0	11 0	0	0/0	0	21.0	16	10	6	14	27	3	1	0	.211	0	1	0	0	1
21 LEONHARDT, Brian	3.38	0-0	1 0	0	0/0	0	2.2	4	1	1	2	2	0	0	0	.444	0	2	0	0	0
33 WINSTON, Christian	4.32	1-0	8 0	0	0/0	0	8.1	9	7	4	6	7	2	0	0	.273	1	1	0	0	0
31 PYATT, Harrison	5.40	0-0	33	0	0/0	0	6.2	4	6	4	6	8	2	0	1	.174	3	3	0	0	1
8 SCHMITT, Casey	5.59	2-2	92	0	0/0	5	19.1	23	14	12	2	16	4	0	1	.299	2	3	0	1	3
15 BOYER, Logan	15.00	0-1	1 1	0	0/0	0	3.0	4	5	5	2	4	3	0	0	.308	0	1	0	0	0
Totals	3.89	14-9	23 23	0	0/0	8	205.2	208	115	89	95	181	40	3	12	.263	17	28	1	5	15
Opponents	5.28	9-14	23 23	0	1/1	6	202.2	224	146	119	82	150	46	8	14	.280	16	19	3	8	8

PB - Team (12), ORR 9, FITZHUGH 2, D. JOHNSON 1, Opp (2). Pickoffs - Team (2), ORR 1, PYATT 1, Opp (3). SBA/ATT - ORR (14-16), FITZHUGH (8-9), MARDUENO (7-7), GOOSSEN-BROW (3-5), EDEN (4-5), M. PAREDES (2-2), WINSTON (2-2), SCHMITT (2-2), RITCHESON (1-1), BOYER (1-1), PYATT (1-1), D. JOHNSON (1-1).

#### 2019 San Diego State Baseball Team Game-by-Game for San Diego State (as of May 09, 2019) Batting (All games)

Date	Opponent	ab	r	h	rbi	2b	3b	hr	tb	bb	ibb	sb	CS	hbp	sac	sf	adp	k	ро	а	е	lob	avq
Feb 15	SAN FRANCISCO	32	8	8	8	1	0	1	12	6	0	1	0	2	0	0	1	5	27	5	0	8	.250
Feb 16	SAN FRANCISCO	37	8	14	8	4	0	0	18	4	0	0	1	1	1	1	0	5	27	8	2	9	.319
Feb 16	SAN FRANCISCO	31	6	10	6	3	0	0	13	7	0	4	0	0	0	0	1	6	27	9	0	8	.320
Feb 19	UC IRVINE	29	9	10	9	4	0	0	14	9	1	1	2	0	1	1	0	8	27	11	1	7	.326
Feb 22	UTAH	27	3	6	2	1	0	0	7	2	0	2	2	0	1	0	2	5	27	7	2	3	.308
Feb 23	OKLAHOMA	31	0	5	0	1	0	0	6	4	0	1	0	0	0	0	0	12	27	8	1	8	.283
Feb 24	KANSAS STATE	31	10	12	9	2	0	0	14	7	0	1	1	2	0	1	2	7	27	10	0	7	.298
Feb 26	SAN DIEGO	30	2	4	2	1	0	0	5	5	0	0	1	3	0	0	0	8	27	16	2	9	.278
*Mar 01	at Air Force	36	5	10	4	1	1	0	13	2	0	1	1	0	0	0	0	10	24	6	1	6	.278
Mar 05	TEXAS TECH	30	1	8	1	0	0	0	8	9	0	1	1	1	0	1	0	14	27	10	1	13	.277
Mar 06	TEXAS TECH	38	9	13	9	2	1	1	20	8	0	1	0	1	1	1	0	4	27	15	2	13	.284
*Mar 08	NEVADA	27	3	5	3	2	1	0	9	4	0	1	0	2	1	1	0	5	27	12	2	8	.277
*Mar 09	NEVADA	29	8	8	5	2	0	0	10	6	0	0	0	4	0	1	2	2	27	12	2	8	.277
*Mar 10	NEVADA	41	5	13	5	0	0	2	19	5	0	0	0	0	1	0	1	9	30	10	1	12	.281
Mar 12	at CSUN	35	11	11	9	4	1	1	20	2	0	1	1	2	0	3	0	8	27	9	2	4	.283
Mar 15	SEATTLE	35	6	10	5	0	1	0	12	5	1	0	1	3	2	1	1	8	30	9	4	11	.283
Mar 16	SEATTLE	35	12	12	10	1	0	0	13	5	0	0	1	2	1	0	1	6	27	9	4	7	.287
Mar 17	SEATTLE	37	11	15	11	4	2	1	26	4	0	0	0	1	1	1	1	2	27	11	2	9	.294
Mar 19	at LMU	29	1	5	1	0	0	1	8	2	0	0	0	2	2	0	0	3	24	13	0	7	.289
*Mar 22	at New Mexico	34	4	8	4	0	1	1	13	2	0	1	0	0	1	0	1	10	27	11	3	6	.286
*Mar 23	at New Mexico	45	19	20	18	4	1	2	32	3	0	0	0	2	1	1	0	7	27	12	0	6	.296
*Mar 24	at New Mexico	38	4	13	4	4	0	0	17	0	0	1	0	0	0	0	2	6	24	15	3	7	.299
Mar 25	ARIZONA	33	6	9	6	2	0	1	14	4	0	2	0	3	1	0	0	6	27	9	1	11	.297
Mar 26	CALIFORNIA BAPTIST	34	2	7	2	0	0	1	10	2	0	1	0	0	0	0	0	11	27	10	0	7	.294
*Mar 29	FRESNO STATE	36	4	7	2	2	0	0	9	4	1	0	0	0	0	0	1	7	27	18	0	9	.289
*Mar 30	FRESNO STATE	29	0	3	0	0	0	0	3	1	0	0	0	0	0	0	1	9	27	9	1	3	.283
*Mar 31	FRESNO STATE	35	11	11	8	3	0	1	17	1	0	1	0	2	0	2	0	5	27	14	5	5	.284
Apr 02	at Oregon State	35	4	9	3	1	0	1	13	2	0	1	0	2	0	1	0	7	27	9	0	9	.283
Apr 03	at Oregon State	28	1	3	0	0	0	0	3	2	0	0	0	0	0	0	2	6	24	5	2	2	.278
*Apr 05	at Nevada	30	7	4	5	1	0	0	5	8	1	0	1	4	0	0	1	11	26	9	5	8	.274
*Apr 06	at Nevada	35	6	11	6	2	0	0	13	1	0	1	0	1	0	0	2	7	27	4	0	4	.275
*Apr 07	at Nevada	42	11	15	8	3	0	1	21	4	0	1	0	0	0	0	1	6	27	12	0	8	.278
Apr 09	LMU	34	4	9	4	3	0	0	12	5	0	1	0	0	0	0	0	6	27	12	3	11	.278
Apr 12	at Cal State Fullerton	33	6	9	6	1	0	2	16	5	0	1	1	0	0	1	0	5	27	8	0	6	.278
Apr 13	at Cal State Fullerton	42	13	16	13	2	1	1	23	2	0	1	1	2	1	0	0	3	27	11	1	7	.281
Apr 14	at Cal State Fullerton	31	2	6	2	2	0	0	8	1	0	0	0	2	0	0	1	1	24	12	1	5	.279
Apr 16	at UC Irvine	33	5	7	5	4	0	0	11	4	0	1	0	1	0	1	0	9	24	8	1	7	.277
*Apr 18	at Air Force	34	4	8	4	6	0	0	14	1	0	0	0	1	1	0	1	7	27	11	4	6	.276
*Apr 19	AIR FORCE	34	2	6	2	3	0	0	9	2	0	0	1	1	0	0	0	4	27	8	1	8	.274
*Apr 19	AIR FORCE	33	6	12	6	2	2	0	18	4	0	0	1	0	1	0	0	5	27	11	1	8	.276
*Apr 20	AIR FORCE	33	5	7	4	2	1	1	14	3	0	0	0	0	0	0	0	6	27	8	1	7	.274
Apr 23	at San Diego	33	4	9	2	0	0	1	12	4	0	1	0	0	0	0	1	7	27	14	0	6	.274
*Apr 26	at UNLV	41	11	15	11	0	0	5	30	3	0	0	0	0	0	0	1	6	27	9	1	6	.277
*Apr 27	at UNLV	34	4	8	4	1	0	0	9	4	0	0	0	0	0	0	2	2	24	7	0	7	.276
*Apr 28	at UNLV	31	1	7	1	2	0	0	9	2	1	1	0	1	0	1	2	1	24	5	2	7	.275
*May 03	SAN JOSE STATE	39	7	11	6	1	1	0	14	9	1	4	1	0	1	0	1	10	33	15	3	10	.275
*May 04	SAN JOSE STATE	33	9	12	7	1	0	1	16	6	0	2	0	0	0	1	2	9	27	12	0	7	.277
*May 05	SAN JOSE STATE	30	10	10	10	4	0	0	14	7	0	0	1	1	1	1	0	6	27	11	2	6	.278
May 06	BYU	38	10	13	7	3	0	1	19	4	0	2	0	1	0	0	0	5	27	9	1	9	.280
Totals		1660	300	464	267	92	14	27	665	196	6	38	19	50	20	21	34	317	1310	498	71	365	.280

#### 2019 San Diego State Baseball Team Game-by-Game for San Diego State (as of May 09, 2019) Pitching (All games)

Date	Opponent	ip	h	٢	er	bb	SO	2b	3b	hr	wp	bk	hbp	dp	ibb	score	w-l	SV	era
Feb 15	SAN FRANCISCO	9.0	6	4	4	6	17	1	0	2	2	0	2	0	0	8-4	1-0	0	4.00
Feb 16	SAN FRANCISCO	9.0	9	9	7	4	15	4	0	0	2	0	1	0	0	8-9	1-1	0	5.50
Feb 16	SAN FRANCISCO	9.0	8	3	3	3	15	1	0	1	1	0	2	2	0	6-3	2-1	1	4.67
Feb 19	UC IRVINE	9.0	7	3	2	4	12	0	0	0	2	0	2	1	0	9-3	3-1	1	4.00
Feb 22	UTAH	9.0	8	2	1	5	12	2	0	0	0	0	0	0	0	3-2	4-1	2	3.40
Feb 23	OKLAHOMA	9.0	5	1	1	5	12	0	0	0	1	0	2	1	0	0-1	4-2	2	3.00
Feb 24	KANSAS STATE	9.0	9	7	7	8	8	1	1	0	3	0	1	1	0	10-7	5-2	2	3.57
Feb 26	SAN DIEGO	9.0	5	4	2	3	3	1	0	0	1	1	0	0	0	2-4	5-3	2	3.38
*Mar 01	at Air Force	8.0	10	9	9	3	7	4	0	0	0	0	2	0	0	5-9	5-4	2	4.05
Mar 05	TEXAS TECH	9.0	13	5	5	3	7	2	0	0	0	0	0	1	0	1-5	5-5	2	4.15
Mar 06	TEXAS TECH	9.0	9	12	11	10	6	1	0	2	2	0	1	3	1	9-12	5-6	2	4.78
*Mar 08	NEVADA	9.0	7	1	0	1	10	1	0	0	1	0	3	2	0	3-1	6-6	3	4.37
*Mar 09	NEVADA	9.0	3	5	3	7	12	2	0	0	4	0	3	1	0	8-5	7-6	4	4.27
*Mar 10	NEVADA	10.0	15	6	6	4	12	0	0	0	0	0	0	1	0	5-6	7-7	4	4.36
Mar 12	at CSUN	9.0	9	5	3	6	11	0	0	1	3	0	0	1	0	11-5	8-7	4	4.27
Mar 15	SEATTLE	10.0	10	5	4	6	12	1	1	0	0	0	3	3	1	6-5	9-7	4	4.22
Mar 16	SEATTLE	9.0	11	8	5	3	11	0	0	1	0	0	1	1	0	12-8	10-7	4	4.27
Mar 17	SEATTLE	9.0	7	5	5	7	10	2	0	0	4	0	0	3	0	11-5	11-7	4	4.31
Mar 19	at LMU	8.0	9	5	5	1	6	1	1	1	2	0	1	1	0	1-5	11-8	4	4.37
*Mar 22	at New Mexico	9.0	8	2	1	2	2	3	0	0	2	0	1	3	0	4-2	12-8	5	4.20
*Mar 23	at New Mexico	9.0	9	3	3	4	4	3	1	0	1	0	0	2	0	19-3	13-8	5	4.14
*Mar 24	at New Mexico	8.0	14	13	10	6	6	4	0	0	1	0	1	2	1	4-13	13-9	5	4.43
Mar 25	ARIZONA	9.0	8	4	3	9	14	1	0	1	2	0	0	2	1	6-4	14-9	5	4.37
Mar 26	CALIFORNIA BAPTIST	9.0	9	5	5	4	9	1	0	1	2	0	0	0	0	2-5	14-10	5	4.40
*Mar 29	FRESNO STATE	9.0	9	5	5	5	10	3	0	0	1	0	0	0	0	4-5	14-11	5	4.42
*Mar 30	FRESNO STATE	9.0	5	2	1	3	10	1	0	1	0	0	2	1	0	0-2	14-12	5	4.29
*Mar 31	FRESNO STATE	9.0	10	6	2	2	7	2	0	0	0	0	1	1	0	11-6	15-12	5	4.20
Apr 02	at Oregon State	9.0	8	3	3	4	9	3	0	0	0	0	1	1	0	4-3	16-12	5	4.16
Apr 03	at Oregon State	8.0	9 12	8	7	9	8	1	0	0	4	0	0	0	1	1-8	16-13	5	4.27
*Apr 05	at Nevada	8.2	13	8	6	4	10	3	0	1	0	0	0	2	2	7-8	16-14	5	4.34
*Apr 06	at Nevada	9.0	6	2	2	1	10	2	1	0	0	0	1	0	0	6-2	17-14	5	4.26
*Apr 07	at Nevada LMU	9.0	8 6	3	3 1	2	11	0	0	2	•	0 0	0	2	0	11-3 4-2	18-14	5 6	4.22
Apr 09		9.0	4	2	1	2	5 11		0		0 1		2	2		4-2 6-1	19-14		4.12
Apr 12 Apr 13	at Cal State Fullerton at Cal State Fullerton	9.0 9.0	4	7	6	5 7	11 6	0 2	0	0 1	2	0 0	2	2 0	0 0	13-7	20-14 21-14	6 6	4.03 4.09
Apr 13 Apr 14	at Cal State Fullerton	9.0 8.0	10	7	4	7	3	0	0	0	2 1	0	0	1	0	2-7	21-14	6	4.09
Apr 14 Apr 16	at UC Irvine	8.0	6	6	4	9	12	1	0	0	2	0	1	2	0	2-7 5-6	21-13	6	4.10
*Apr 18	at Air Force	9.0	7	3	2	5	5	0	0	0	0	0	3	0	0	4-3	22-16	7	4.10
*Apr 19	AIR FORCE	9.0	6	5	4	2	9	1	0	2	1	0	0	0	0	4-5 2-5	22-10	7	4.10
*Apr 19	AIR FORCE	9.0	3	3	3	6	13	1	0	1	0	0	0	0	0	6-3	23-17	7	4.07
*Apr 20	AIR FORCE	9.0	7	4	4	6	9	0	0	2	1	0	3	2	0	5-4	24-17	8	4.07
Apr 23	at San Diego	9.0	10	2	2	2	5	2	0	0	0	0	1	3	0	4-2	25-17	9	4.02
*Apr 26	at UNLV	9.0	13	4	2	4	4	1	0	1	0	0	0	2	0	11-4	26-17	10	3.97
*Apr 27	at UNLV	8.0	8	5	5	3	6	2	0	1	1	1	0	0	0	4-5	26-18	10	4.01
*Apr 28	at UNLV	8.0	9	5	1	3	8	0	1	1	1	0	0	2	1	1-5	26-19	10	3.95
*May 03	SAN JOSE STATE	11.0	11	6	3	7	8	2	0	0	1	0	2	0	0	7-6	27-19	10	3.91
*May 04	SAN JOSE STATE	9.0	15	7	7	10	4	2	0	0	1	0	4	2	0	9-7	28-19	11	3.98
*May 05	SAN JOSE STATE	9.0	12	8	7	5	4	2	0	0	0	0	1	2	0	10-8	29-19	12	4.04
May 06	BYU	9.0	10	5	4	6	8	2	0	0	1	1	2	2	0	10-5	30-19	12	4.04
Totals		436.2	424	243	196	233	428	70	7	24	55	3	51	60	8	300-243	30-19	12	4.04

#### 2019 San Diego State Baseball Miscellaneous Stats for San Diego State (as of May 09, 2019) (All games)

Multiple Hit Games	2	3	4	5+	Total
8 SCHMITT, Casey	14	2	1	1	18
9 RUDICK, Matt	15	2	1	-	18
1 ESCOBEDO, Julian	10	5	-	-	15
6 ARMENTA, Angelo	12	3	-	-	15
21 LEONHARDT, Brian	11	3	-	-	14
22 FEIN, Jaden	9	1	1	-	11
23 BIBLE, Chad	8	1	-	-	9
14 JARVIS, Mike	7	1	-	-	8
2 ORR, Ryan	6	-	-	-	6
3 MAEKAWA, Jacob	5	-	-	-	5
18 FITZHUGH, Joe	2	-	1	-	3
41 JOHNSON, Deron	1	-	-	-	1
TEAM	100	18	4	1	123

Multiple RBI Games	2	3	4	5+	Total
8 SCHMITT, Casey	6	4	-	-	10
1 ESCOBEDO, Julian	5	2	-	1	8
6 ARMENTA, Angelo	5	3	-	-	8
21 LEONHARDT, Brian	3	-	4	-	7
18 FITZHUGH, Joe	3	1	1	-	5
9 RUDICK, Matt	3	1	-	1	5
23 BIBLE, Chad	1	1	3	-	5
22 FEIN, Jaden	3	1	-	-	4
14 JARVIS, Mike	3	-	-	1	4
2 ORR, Ryan	2	-	-	-	2
5 LOPEZ, Devyn	1	-	-	-	1
3 MAEKAWA, Jacob	-	1	-	-	1
TEAM	35	14	8	3	60

Hitting Strooks	Longost	Current	Deschod Pass Streaks	Longost	Current
Hitting Streaks		Current	Reached Base Streaks		
9 RUDICK, Matt	21	8	9 RUDICK, Matt	29	13
6 ARMENTA, Angelo	12	2	22 FEIN, Jaden	14	14
18 FITZHUGH, Joe	9	2	8 SCHMITT, Casey	13	9
23 BIBLE, Chad	8	4	6 ARMENTA, Angelo	13	2
21 LEONHARDT, Brian	7	1	23 BIBLE, Chad	13	4
8 SCHMITT, Casey	7	7	3 MAEKAWA, Jacob	10	4
22 FEIN, Jaden	7	6	14 JARVIS, Mike	9	-
14 JARVIS, Mike	7	-	5 LOPEZ, Devyn	9	-
5 LOPEZ, Devyn	6	-	18 FITZHUGH, Joe	9	2
1 ESCOBEDO, Julian	5	5	21 LEONHARDT, Brian	8	5
2 ORR, Ryan	5	1	2 ORR, Ryan	8	1
3 MAEKAWA, Jacob	4	-	1 ESCOBEDO, Julian	7	5
41 JOHNSON, Deron	2	2	12 ALAMILLO, David	3	1
12 ALAMILLO, David	2	-	41 JOHNSON, Deron	2	2
47 CRUCE, Jacob	1	-	20 PAREDES, Michael	1	1
20 PAREDES, Michael	1	1	47 CRUCE, Jacob	1	-

Reached Base Streaks	Longest	Current
9 RUDICK, Matt	29	13
22 FEIN, Jaden	14	14
8 SCHMITT, Casey	13	9
6 ARMENTA, Angelo	13	2
23 BIBLE, Chad	13	4
3 MAEKAWA, Jacob	10	4
14 JARVIS, Mike	9	-
5 LOPEZ, Devyn	9	-
18 FITZHUGH, Joe	9	2
21 LEONHARDT, Brian	8	5
2 ORR, Ryan	8	1
1 ESCOBEDO, Julian	7	5
12 ALAMILLO, David	3	1
41 JOHNSON, Deron	2	2
20 PAREDES, Michael	1	1
47 CRUCE, Jacob	1	-

39 MELTON, Troy 36 FLORES, Jacob 8 SCHMITT, Casey 15 BOYER, Logan 20 PAREDES, Michael 31 PYATT, Harrison 13 O'SULLIVAN, Casey 33 WINSTON, Christian 30 RITCHESON, Daniel 21 LEONHARDT, Brian 28 WEGMAN, Brad 1 ESCOBEDO, Julian Totals Opponents	Player 10 MARDUENO, Adrian 48 GOOSSEN-BROWN, Ju 35 EDEN, Aaron	20 PAREDES, Michael 2 ORR, Ryan 18 FITZHUGH, Joe 3 MAEKAWA, Jacob 5 LOPEZ, Devyn 12 ALAMILLO, David 41 JOHNSON, Deron 47 CRUCE, Jacob Totals Opponents	Player 8 SCHMITT, Casey 9 RUDICK, Matt 22 FEIN, Jaden 6 ARMENTA, Angelo 23 BIBLE, Chad 21 LEONHARDT, Brian 1 ESCOBEDO, Julian 14 JARVIS, Mike
0.00 3.41 4.21 4.91 5.84 5.84 5.84 5.84 5.84 5.84 5.84 5.84	ERA 3.25 3.31	.250 2258 2268 2268 2268 2268 2268 2268 2268	.255 254 254 255 255 255 255 255 255 255
19-30 -4-0-1-2-2-3-2-1-3-2-0- -4-0-1-2-3-2-2-1-3-2-0-0-1-2-2-0-2-2-2-2-2-2-2-2-2-2-2-2-2	4-1 4-1	2-0 30-23 25-24 27-23 18-9 22-6 18-7 18-7 18-7 49-49	G-GS 47-47 49-49 49-49 49-49 49-49 49-49
49 49 49 49 49 49 49 49 49 40 40 40 40 40 40 40 40 40 40 40 40 40	App 16	22 24 24 24 24 24 24 1660 1641	AB 209 124 184 184 192
4 <u>4</u> 00040040000000000000000000000000000	⇒ ⇒ → GS	243 243	28 28 28 28 28 28 28 28 28 20 20 20 20 20 20 20 20 20 20 20 20 20
000000000000000000000000000000000000000		4 4	
N0000000000000000000000000000000000000	0000		334944053865 <u>5</u> ⊥
±±±±±±±±±±±±±±±±±±±±±±±±±±±±±±±±±±±±±	SEASON SV 0 7 0 7	70 70 70	77464928EAS
1.1 29.0 36.1 13.2 19.2 24.2 19.2 17.2 19.2 24.2 17.2	ON 1P 74.2 70.2	300 300 300 300 300 300 300 300 300 300	2010 2010 2010 2010 2010 2010 2010 2010
4 4		2020	
$\omega N$	games ⊥ 68 81		
300 300 300 300 300 300 300 300 300 300	s Sort 15 35 31	233 5 5	BB Hb 24 24 28 28 19 14 14 15 15
11 11 11 11 11 11 11 12 12 12 12 12 12 1	ed by ER 27 26	5 <u>5</u> 00 - 0 - 0 - 0 - 0 - 0 - 0 - 0 - 0 - 0	$\Box \vdash \Box \otimes \odot \otimes \frown 4 \bigcirc$
$\begin{array}{c} 122\\ 123\\ 233\\ 233\\ 233\\ 223\\ 225\\ 225\\ 225\\ 2$	Earne 88 26 18	10 4 2 4 2 4 2 4 2 4 2 4 2 4 2 4 2 4 2 4	26 SF 27 7
$\begin{array}{r} 32\\32\\32\\32\\32\\32\\32\\32\\32\\32\\32\\32\\32\\3$	All games Sorted by Earned run avg)         H       R       ER       BB       SO       EF         31       15       9       26       58       3.         68       35       27       22       61       3.         81       31       26       18       38       3.	0-0 0-1 1-1 1-2 1-2 1-2 1-1 0-0 0-0 0-0 0-0 47-62	5-11 5-11 5-8 5-8 5-8 5-8 5-8 5-8 5-8 5-8 5-8 5-8
0.00 3.60 5.14 5.20 7.20 36.00	avg) ERA 3.46 3.31	.234 .235 .208 .208	.301 .259 .254 .254
0-1-2-0- 0-2-0-3-1-2-1-1-0-0-0-0-0-0-0-0-0-0-0-0-0-0-0-0	₩-L 10-6 4-1	2-0 69-39 39-31 110-86 18-9 22-6 18-7 11-2	G-GS 105-97 108-106 40-33 49-49 110-100 44-43 151-131 45-131
$^{+22}$	4pp 78 16	158 288 24 102 124 12	AB 356 124 184 161 130
004848000000	<b>12</b>	05245001	2882942883 <sub>∞</sub>
000000000000		) 5 7 5 9 0 1 1 1 7 5 7 66 1 7 5 7 66	
000000000000000000000000000000000000000	o o o C		
0000-2000720	0 1 10	-4r <sup>±</sup> -0ω0	CAREER 20 2 9 20 2 16 6 19 2 14 1 14 1 21 4 7 2 7 2
1.1 50.0 194.1 50.0 50.0 17.2 1.0	ER □P 103.0 70.2	000000000000000000000000000000000000000	2 4 15 15 15 15 15 15 15 15 15 15 15 15 15
193 193 193 193 193 193 193 193 193 193	0 81 81 81	1111 1111 1111 1111 1111 1111 1111 1111 1111	RBI 7233 2066 666 62
_			
4 5 13 7 19 20 1 20 1 20 1 20 1 20 1 20 1 20 1 2	31 31 31 31 31 31 31 31 31 31 31 31 31 3	063502040 00102140	BB Hbp 35 8 58 11 27 22 27 22 14 1 16 8
4 4 4 3 3 3 3 3 3 3 3 3 3 4 5 5 7 7 8 0 0 0 0 0 0 0 0 0 0 0 0 0 0 0 0 0	51 26 26		
3 3 12 6 2 4 2 9 7 2 2 3 0 3 3 12 6 2 4 3 9 7 2 2 3 0	<b>18 35 35</b> ₿	4 0 0 1 <del>0</del> 1 1 0	SO Sb 55 4 94 7 78 19 27 6
175 65 177 57 65 57 65 57 65 57 65 57 65 57 57 57 57 57 57 57 57 57 57 57 57 57	<b>124</b> 38	0-0 0-0 0-0 0-0 0-0 0-0 0-0 0-0 0-0 0-0	Sb-Att 4-5 10-21 2-2 4-5 7-14 2-3 19-26 6-6

# 2019 San Diego State Baseball Individual Season/Career Summary for San Diego State (as of May 09, 2019) (All games Sorted by Batting avg)

Record: 30-19 Home: 19-10 Away: 11-9 Conference: 14-9

## CAREER/SEASON HIGHS

2019	#10 ADRIAN MARDUENO (JR)	CAREER
Same	INNINGS PITCHED	
Same	WALKS	
Same	STRIKEOUTS	
2010		(1055D
	#12 DAVID ALAMILLO (FR)	
	HITS	1 (Five times)
	DOUBLES	
	TRIPLES	
	HOME RUNS.	
Same		1 (Five times)
Same		
Same	RUNS1 (vs	. Kansas State 2/24/19, vs. Nevada 3/10/19)
Same	WALKS	
Same	STRIKEOUTS	
	AT BATS	
		(

2019	#13 CASEY O'SULLIVAN (FR)	
3.0 (at Nevada 4/7/19)	INNINGS PITCHED	
Same	WALKS	4 (at Oregon State 4/3/19)
	STRIKEOUTS	
Julie		

2019	#14 MIKE JARVIS (JC-TR)	CAREER
Same	HITS	
Same	DOUBLES	1 (Seven times)
Same	TRIPLES	exas Tech 3/6/19, at New Mexico 3/22/19)
Same	HOME RUNS	
Same	TOTAL BASES	
Same		
Same		
Same	WALKS	
Same	STRIKEOUTS	
Same	AT BATS	
Same	STOLEN BASES	

Same	2019	#15 LOGAN BOYER (JR)	
Same	Same		(vs. San Francisco 2/15/19, vs. Utah 2/22/19)
	Same	WALKS	
Same	Same	STRIKEOUTS	

2019	#18 JOE FITZHUGH (SO)	
Same	HITS	
Same	DOUBLES	
	TRIPLES	
1 (at New Mexico 3/23/19)	HOME RUNS	1 (at Air Force 4/8/18, at New Mexico 3/23/19)
Same	TOTAL BASES	
Same		
Same	RUNS	
Same	WALKS	
Same	STRIKEOUTS	
6 (at New Mexico 3/23/19)	AT BATS	6 (at Air Force 5/14/17, at New Mexico 3/23/19)
Same	STOLEN BASES	1 (at New Mexico 3/22/19

2019		
Same	HITS	1 (vs. Fresno State 3/31/19)
Same	DOUBLES	1 (vs. Fresno State 3/31/19)
	TRIPLES	
	HOME RUNS	
	TOTAL BASES	
Same		1 (vs. Fresno State 3/31/19)
	RUNS	
	WALKS	
	STRUCK OUT	1 (vs. Fresno State 3/31/19)
Same	AT BATS	
	STOLEN BASES	
Same	INNINGS PITCHED	6.1 (vs. Air Force 4/19/19)
Same	STRIKEOUTS	
Same	WALKS ALLOWED	

2019	#21 BRIAN LEONHARDT (FR)	
Same	HITS	
Same	DOUBLES	2 (vs. UC Irvine 2/19/19, vs. LMU 4/9/19)
Same	TRIPLES	
Same		
Same	TOTAL BASES	
Same		
Same	STOLEN BASES 1 (vs. S	an Francisco 2/15/19, at New Mexico 3/24/19)
Same	INNINGS PITCHED	.1 (vs. Arizona 3/25/19, at San Diego 4/23/19)
Same		on State 4/2/19, at Cal State Fullerton 4/13/19)
Same	STRIKEOUTS	

2019	#1 JULIAN ESCOBEDO (JR)	
3 (Five times)	HITS	4 (at Cal Poly 3/17/18, at New Mexico 5/6/18)
	DOUBLES	
	TRIPLES	
1 (Five times)	HOME RUNS	
Same	TOTAL BASES	
Same		
	RUNS3 (at UC Ri	
2 (Five times)	WALKS	
Same	STRIKEOUTS	
6 (Three times)	AT BATS	
1 (Seven times)	STOLEN BASES	1 (16 times)

		CAREER
Same	HITS	
1 (at Air Force 3/1/19, at Cal State Fullerton 4/14/19)	DOUBLES	
Same	TRIPLES	
	HOME RUNS	
Same	TOTAL BASES	4 (at Cal State Fullerton 4/13/19, vs. Air Force 4/20/19)
Same	RBI	
Same	RUNS	
Same	WALKS	
1 (14 times)	STRIKEOUTS	

2019	#3 JACOB MAEKAWA (JR)	CAREER
2 (Five times)	HITS	8 (vs. New Mexico 3/31/18, at New Mexico 5/4/18)
1 (vs. San Jose State 5/5/19)	DOUBLES	
Same	HOME RUNS	
2 (Six times)	TOTAL BASES	
Samo	RRI	3 (vc. San Jose State 5/5/10)
1 (Seven times)	RUNS	2 (vs. San Jose State 5/13/18)
1 (Eight times)	WALKS	
Same	STRIKEOUTS	
4 (Nine times)	AT BATS	
	STOLEN BASES	

2019	#5 DEVYN LOPEZ (FR)	CAREER
Same	HITS	
Same	DOUBLES	
	TRIPLES	
	HOME RUNS	
Same	TOTAL BASES	
Same		
Same	RUNS	
Same	WALKS	
Same	STRIKEOUTS	
Same	AT BATS	

2019	.#6 ANGELO ARMENTA	(SR) CAREER
3 (Three times).	HITS	
2 (vs. San Francisco 2/16/19)	DOUBLES	2 (at Arizona State 5/29/16, vs. San Francisco 2/16/19)
Same	TRIPLES	
1 (at New Mexico 3/22/19)	HOME RUNS	
4 (Four times)	TOTAL BASES	
3 (Three times)	RBI	
3 (vs. Seattle 3/16/19, at Cal State Fullerton 4/13/19	)RUNS	
2 (Eight times)	WALKS	3 (vs. Villanova 2/23/18)
2 (Five times)	STRIKEOUTS	
6 (at New Mexico 3/23/19)	AT BATS	
Same	STOLEN BASES	

2019		
Same	HITS	
1 (Eight times)	DOUBLES	
Same	TRIPLES	
Same	HOME RUNS	
Same		
3 (Four times)		
3 (at Cal State Fullerton 4/13/19)	RUNS	3 (at New Mexico 5/4/18, at Cal State Fullerton 4/13/19)
2 (Seven times)	STRUCK OUT	
5 (Nine times)	AT BATS	
Same	STOLEN BASES	
Same	INNINGS PITCHED	
Same	WALKS	
Same	STRIKEOUTS	

2019	#9 MATT RUDICK (SO)	CAREER
Same	HITS	
Same	DOUBLES	
1 (Three times)	TRIPLES	1 (Five times)
	HOME RUNS	
Same	TOTAL BASES	
Same	RBI	
3 (vs. Texas Tech 3/6/19, vs. Fresno State 3/31/19)	RUNS	
3 (vs. San Jose State 5/3/19)	WALKS	3 (at San Diego 3/13/18, vs. San Jose State 5/3/19)
2 (Four times)	STRIKEOUTS	
1 (Five times)	STOLEN BASES	1 (Eight times)

## CAREER/SEASON HIGHS

2019	#41 DERON JOHNSON	CAREER
Same	HITS	
Same	DOUBLES	
	TDIDIEC	
	HOME RUNS	
Same	TOTAL BASES	
Same		1 (vs. Seattle 3/17/19, at Air Force 4/18/19)
Same	RUNS	
Same	WALKS	
Same	STRIKEOUTS	
Same		

2019	#42 TRE BROWN (JR)	CAREER
	STRIKEOUTS	
	BATTERS FACED	

2019	#44 CODY RAWSON (FR)	CAREER
	DOUBLES	
	TRIPLES	
	HOME RUNS	
	TOTAL BASES	
	RRI	
	PIINC	
	WALKS	
	AT BATS	

2019	#47 JACOB CRUCE (JC-TR)	CAREER
Same	HITS	
	DOUBLES	
	TRIPLES	
	HOME RUNS	
Same		1 (at Air Force 3/1/19)
	WALKS	
Same	STRIKEOUTS	2 (vs. Oklahoma 2/23/19, at Air Force 3/1/19)
Same		

2019	#48 JUSTIN GOOSSEN-BROWN (SR)	
8.2 (vs. Air Force 4/19/19)	INNINGS PITCHED	
Same	WALKS	
9 (at Nevada 4/6/19)	STRIKEOUTS	
		·

2019	#22 JADEN FEIN (FR)	
Same	HITS	
Same	DOUBLES	
Same		1 (at New Mexico 3/23/19, vs. Air Force 4/19/19)
	HOME RUNS	
Same	TOTAL BASES	7 (at New Mexico 3/23/19, vs. Fresno State 3/31/19)
Same		
Same		3 (at New Mexico 3/23/19, vs. Fresno State 3/31/19)
Same	WALKS	1 (Eight times)
Same	STRIKEOUTS	
Same	AT BATS	
Same	STOLEN BASES	

2019	#23 CHAD BIBLE (SR)	
3 (vs. Air Force 4/19/19)	HITS	
1 (Six times)		Riverside 4/24/18, at San Jose State 3/4/18)
	TRIPLES 1 (vs. Cal State Fulle	rton 4/13/18, vs. UC Santa Barbara 2/17/18)
1 (Six times)	HOME RUNS	1 (14 times)
6 (at CSUN 3/12/19)	TOTAL BASES	
4 (Three times)	RBI	
4 (Three times) 3 (at New Mexico 3/23/19)	RUNS	
2 (Three times)	WALKS	
3 (vs. Seattle 3/16/19, at Nevada 4/5/19)	STRIKEOUTS	
5 (Three times)		
1 (Five times)	STOLEN BASES	

2019	#25 NOAH KAAGAN (FR)	
	HITS	
	DOUBLES	
	HOME RUNS	
	TOTAL BASES	
	RRI	
	RIINS	
	WALKS	
	STRIKEOUTS	
	AT RATS	
	STOLEN BASES	

2019	INNINGS PITCHED 6.0 (vs. Coppin S 	itate 2/18/17, vs. Washington State 3/18/17) est 2/25/17, vs. Washington State 3/18/17)
5 (vs. San Francisco 2/16/19)		

2019	#30 DANIEL RITCHESON (SO)	CAREER
Same	INNINGS PITCHED	5.2 (vs. BYU 5/6/19)
Same	WALKS	
Same	STRIKEOUTS	

2019	#31 HARRISON PYATT (SR)	
5.1 (vs. Nevada 3/9/19)	INNINGS PITCHED	
4 (vs. Nevada 3/9/19, at UC Irvine 4/16/19)	WALKS	
7 (vs. Nevada 3/9/19)	STRIKEOUTS	9 (vs. UNLV 4/27/18)

2019	#33 CHRISTIAN WINSTON (SO)	
2.0 (vs. Texas Tech 3/6/19, at LMU 3/19/19)	INNINGS PITCHED	
Same		as State 2/24/19, vs. California Baptist 3/26/19)
Same	STRIKEOUTS	

2019	#35 AARON EDEN (FR)	
Same	INNINGS PITCHED	7.1 (at New Mexico 3/22/19)
Same	WALKS	
Same	STRIKEOUTS	. Nevada 3/10/19, vs. Fresno State 3/29/19)

2019	#36 JACOB FLORES (SO)	CAREER
Same	INNINGS PITCHED	4.0 (vs. Air Force 4/20/19, at UNLV 4/26/19)
Same	WALKS	
Same	STRIKEOUTS	

2019#	39 TROY MELTON (FI	R) CAREER
Same	INNINGS PITCHED	
	WALKS	
Same	STRIKEOUTS	
Same		

Feb 15, 2019 at San Diego, Calif.         San Francisco         000 021 001 - 4 6 2 (0-1)         San Diego State       004 013 00X - 8 8 0 (1-0)         WP-Logan Boyer (1-0) LP: Riley Ornido (0-1)         HR: Julian Escobedo (1) T-3:34 A-1014         Logan Boyer struck out a career-high 10 while Julian Escobedo drove in a career-high five runs and hit his first home run of the season in a 8-4 win.         •       San Diego State has won its third consecutive season opener, good for the team's longest streak since winning each of its season openers from 2007-09.         •       SDSU improved to 14-5 in season-opening weekends since the start of the 2013 season.         •       SDSU improved to 38-4 in its last 42 games when scoring five or more runs         •       SDSU's 17 strikeouts mark as the most since SDSU struck out 24 at UNLV on April 19, 2013 (17-inning game). The 17 strikeouts also mark as the most in a nine-inning game since striking out 17 against Air Force on May 8, 2009.	Feb 16, 2019 at San Diego, Calif.         San Francisco       300 020 004 - 9 9 1 (1-1)         San Diego State       413 000 000 - 8 14 0 (1-1)         WP-Julian Washburn (1-0) LP: Casey Schmitt (0-1) S: Joey Steele (1)         T-3:19 A-1284         SDSU fell victim to a four-run ninth inning, losing a 8-3 lead the team built after three innings. Casey O'Sullivan shined for the Aztecs out of the bullpen, striking out a career-high seven.         San Diego State saw its 86-game winning streak when leading after eight innings come to a close after the 9-8 loss in game 1. The Aztecs also had an 18-game winning streak when leading after six innings and a 22-game winning streak when leading after seven.         Preseason all-American closer Casey Schmitt saw his run of 25.1 consecutive scoreless innings come to a close.	Feb 16, 2019 at San Diego, Calif.         San Francisco       020 001 001 - 3 8 2 (1-2)         San Diego State       030 000 30X - 6 10 0 (2-1)         WP-Christian Winston (1-0) LP-Alex Pham (0-1) S: Adrian Mardueno (1)         HR: Jonathan Allen (1) T-3:49 A-1284         A two-RBI single by Julian Escobedo gave SDSU a 5-3 lead in         the seventh inning while the bullpen was anchored by Adrian         Mardueno and Christian Winston, who recorded each of the last         nine outs of the game via strikeout.         - San Diego State recorded 15 or more strikeouts for the third         consecutive game, marking the first time in the Mountain West era         (since 2000). The Aztecs recorded 47 strikeouts in just 27 innings         this weekend, good for a 15.67 strikeouts per nine innings ratio.         The 47 strikeouts also stands as the most in a single series during         the Mountain West era.         - SDSU recorded 22 runs for the weekend, however, the Aztecs         produced 16 two-out RBIs for the series.
Feb 19, 2019 at San Diego, Calif.         UC Irvine       000 111 001 - 3 7 0 (2-2)         San Diego State       300 050 10X - 9 10 1 (3-1)         WP-Casey O'Sullivan (1-0) LP- Alonso Garcia (1-1)       T-3:25 A-427         Brian Leonhardt doubled twice and went 3-for-4 with four RBIs to lead the Aztecs at the plate. Starter Justin Goossen-Brown pitched three hitless innings, while Casey O'Sullivan earned the win, stranding the bases loaded with no outs before finishing his outing with four strikeouts in two innings pitched.         •       San Diego State has opened the year at 3-1 for the second consecutive season         •       SDSU struck out 12 or more batters for the fourth consecutive game, marking the first time since at least 2000 SDSU has done so         •       SDSU improved to 4-2 in its last six home games against UC Irvine.         •       SDSU improved to 41-5 in their last 46 games when scoring five or more runs         •       SDSU won its fourth consecutive midweek contest dating back to last season         •       SDSU scored six or more runs in each of the first four games of the season since doing so in 2008	Feb 22, 2019 at San Diego, Calif.         Utah       000 000 020 - 2 8 2 (1-3) <u>San Diego State</u> 002 000 01X - 3 6 2 (4-1)         WP-Casey O'Sullivan (2-0) LP-Ian MacIver (0-1) S-Casey Schmitt-1         T-3:12 A-967         Matt Rudick hit a go-ahead single in the bottom of the eighth while Casey Schmitt got out of a bases-loaded, no-out situation in the ninth inning to preserve a 3-2 win over Utah.         - San Diego State won its 103rd all-time game against Utah, good for the third-most win against any other program (New Mexico - 114, Air Force 108)         - SDSU improved to 16-7 in their last 23 one-run games         - San Diego State registered 12 or more strikeouts for the fifth consecutive game.         - Caseu Schmitt recorded his 10th career save, putting him in a tie for 14th in program history.	Feb 23 2019 at San Diego, Calif.         Oklahoma       000 010 000 - 1 5 1 (6-0)         San Diego State       000 000 000 - 0 5 1 (4-2)         WP-Nathan Wiles (2-0) LP-Harrison Pyatt (0-1) S Jason Ruffcorn         (3) T-3:06 A-1643         Despite a strong start from Harrison Pyatt, the Aztecs fell 1-0 after         Oklahoma scored its lone run in the top of the fifth when Milan         Walla drove in Brady Harlan on an RBI single. Angelo Armenta       reached base four times, going 2-for-2 in addition to drawing a         pair of walks. Pyatt was dealt the tough-luck loss after 4.2 innings       with just two hits and one run allowed while striking out five.         San Diego State was shutout for just the third time in the last 68 games         San Diego State recorded 12 strikeouts for the sixth consecutive game. Before the 2019 season, SDSU had not recorded 12 or more strikeouts in four consecutive games since at least 2000.         The loss marks as SDSU's first loss when allowing just one run since falling 1-0 against USC on March 7, 2017.
Feb 24, 2019 at San Diego, Calif.         Kansas State       003 010 012 - 7 9 0 (3-5)         San Diego State       001 108 00X - 10 12 0 (5-2)         WP-Justin Goossen-Brown (1-0) LP- Will Brennan (0-2)         T-3:21 A-1007         San Diego State scored eight runs in the bottom of the sixth, featuring RBIs from Brian Leonhardt, Jaden Fein, Jacob Maekawa, and Matt Rudick before a three-RBI by Chad Bible delivered the game-determining runs. Justin Goossen-Brown posted three innings of shutout, one-hit relief to earn the win.         •       San Diego State improved to 28-1 when scoring 10 or more runs since the start of the 2017 season.         •       SDSU's eight-run sixth inning marks as the biggest single-inning offensive outburst since scoring 10 against Fresno State in the first inning on May 25, 2017.         •       Justin Goossen-Brown earned the sixth win of his career after making his third pitching appearance for the week. For the week, Goossen-Brown hurled 8.1 innings and posted a 1.08 ERA with a .111 batting average and seven strikeouts.	Feb 26, 2019 at San Diego, Calif.         San Diego       000 000 040 - 4 5 0 (6-3)         San Diego State       000 000 02X - 2 4 2 (5-3)         WP-Jack Dolak (1-1) LP-Casey O'Sullivan (2-1) S-Cade Brown (1)         T-3:20 A-403         In his first collegiate start, Aaron Eden posted 6.1 innings of shutout baseball while only allowing two hits. Unfortunately for the Aztecs, SDSU fell victim to a four-run eighth inning featuring a pair of Aztec errors and a balk.         .       SDSU falls to 10-6 in its last 16 meetings with San Diego.	March 1 2018 at Colorado Springs, Colo USAF Academy San Diego State       003 000 200 - 5 10 1 (5-4)         Air Force       010 500 21X - 9 10 2 (6-3)         WP-Jake Gilbert (2-0) LP-Logan Boyer (1-1)         T-2:43 A-105         Angelo Armenta went 3-for-4 with two RBIs in a 9-5 loss against         Air Force to open Mountain West play. Air Force erased SDSU's 3-1         lead using a five-run, four-hit fourth inning that featured a pair of         walks and a hit by pitch.         •       SDSU has lost consecutive games for the first time this         season and just the eighth time since the start of the 2017 season.         SDSU has not lost three consecutive games since April 29 – May         1, 2016 when the team suffered a three-game sweep against         Nevada.         •       SDSU falls to 35-7 in games following a loss since the start of the 2017 season.         •       SDSU falls to 17-9 in their last 26 meetings with Air Force.         SDSU and Air Force are even at 8-8 in the last 16 games in Colorado Springs.         •       SDSU falls to 41-6 in their last 47 games when scoring five or more runs.

OAME RECAILS/ TOSTOAME NOTES				
Mar 5, 2019 at San Diego Calif. #14/11 Texas Tech 100 001 300 - 5 13 0 (7-3) San Diego State 001 000 000 - 1 8 1 (5-5) WP-Micah Dallas (1-0) LP-Casey O'Sullivan T-3:36 A-405 Aaron Eden logged his second consecutive quality start, but the Aztecs fell, 5-1 after Texas Tech used a Dylan Neuse RBI double in the sixth before adding three insurance runs in the seventh. • SDSU had a span of 146 consecutive games without suffering a three-game losing streak come to a close after Tuesday night's loss. • SDSU falls to 35-8 in games following a loss over the last three seasons. • Aaron Eden had a streak of 10 consecutive scoreless innings snapped, but has allowed just one run over his last 14.2 innings pitched. Eden currently boasts a team-best 1.08 ERA with a team-high 16.2 innings pitched after starting recording his second consecutive quality start. • SDSU drew nine walks, the most in a single game since walking nine times against Fresno State on April 21, 2018. • SDSU left a season-high 13 runners on base. 13 runners left on base also marks as the 2018 team's season-high, which it did on three occasions last year.	Mar 6, 2019 at San Diego, Calif. #14/11 Texas Tech 000 031 044 - 12 9 2 (8-3) <u>San Diego State 210 200 040 - 913 2 (5-6)</u> WPTaylor Floyd (2-1) LP: Julian Escobedo (0-1) S: Hunter Dobbins T-4:11 A-169 HR-Julian Escobedo (2) Despite jumping out to a 5-0 lead and taking a 9-8 lead in the bottom of the eighth, a Cameron Warren grand slam with two outs in the ninth inning gave Texas Tech a 12-9 win. - In his first career start, Casey Schmitt went three innings with zero runs and only one hit allowed. - Matt Rudick recorded a career-high four hits. - The two teams combined for 18 pitchers used and 366 pitches thrown.	Mar 8, 2019 at San Diego, Calif.         Nevada       000 001 000 - 1 7 1 (7-5)         San Diego State       020 010 04X - 3 5 2 (6-6)         WP - Justin Goossen-Brown (2-0) LP-Ryan Anderson (3-1) S-Casey Schmitt (2)         T-3:16 A-745         Justin Goossen-Brown, making his first weekend start of the season, allowed just one unearned run to score over his five innings of work. The senior right-hander finished his outing with six strikeouts while allowing one walk.         SDSU snapped a four-game losing streak – the team's first four-game losing streak since April 26 – May 1, 2016 – and improve to 36-9 in games following a loss since the start of the season.         SDSU recorded their seventh 10+ strikeout game of the season.         SDSU bas won six of their last 10 meetings with Nevada.         SDSU bas wor six of their last 24 games when holding their opponent to two or fewer runs.		
Mar 9, 2019 at San Diego, Calif.           Nevada         010 111 100 - 5 3 2 (7-6)           San Diego State         000 204 11X - 8 8 2 (7-6)           WP-Christian Winston (2-0) LP-Owen Sharts (2-2) S-Casey 0'Sullivan (1)         T-3:28 A-431           SDSU used a three-run double by Matt Rudick to take the lead in the bottom of the sixth. Harrison Pyatt went 5.1 innings, striking out seven while only allowing two hits.           •         SDSU clinched a series win over Nevada with tonight's win, marking the first time SDSU has beaten Nevada in a three-game series since April 7-9, 2017. It is the first time SDSU has won back-to-back games against the Wolf Pack since March 10-11, 2017.           •         SDSU will go for its first weekend sweep of the season tomorrow. SDSU has recorded three weekend sweeps since the last time the team was last swept and are 13-3 in their last 16 games when playing on Sunday. A win tomorrow would also mark as SDSU's first sweep over Nevada since April 5-7, 2013.           •         SDSU allowed a season-low three hits, the team's lowest total since allowing two ot New Mexico on May 4, 2018.           •         SDSU has won seven of their last 11 meetings with Nevada.	Mar 10, 2019 at San Diego, Calif.           Nevada         010 100 002 2 - 6 15 0 (8-6)           San Diego State         010 200 001 1 - 5 13 1 (7-7)           WP-Bradley Bomenfont (2-1) LP-Cosey Schmitt (0-2) S-Gram Ford (1)         T-4:04 A-391 HR-Chad Bible (1), Casey Schmitt (1)           The Aztecs held a 3-2 lead heading into the ninth inning, but a         Tyler Bosetti RBI and a Daniel Perry RBI single pushed the Wolf           Pack ahead, 4-3. The Aztecs immediately responded in the bottom half of the ninth, with Brian Leonhardt singling home Matt Rudick to push the game into extra innings.           After Leonhardt's game-tying single, the Aztecs came mere inches from winning in walk-off fashion, as a ball off the bat of Jaden Fein was headed for the ground in shallow centerfield, but was snagged by shortstop Wyatt Tilley on a full-extension catch to prevent Angelo Armenta from scoring from third base.           The Wolf Pack struck for four hits in the 10th, taking a 6-4 lead after Bosetti recorded his second late-stage RBI of the game to create a two-run cushion.           On the mound Aztec starter Aaron Eden made his third consecutive impressive start for the Aztecs, recording seven strikeouts in five innings while only allowing two runs.	Mar 12, 2019 at Northridge, Calif.         San Diego State       000 223 103 - 11 11 2 (8-7)         CSUN       001 010 120 - 5 9 2 (8-9)         WP-Adrian Mardueno (1-0) LP-Blake Sodersten (0-1)       T-3:33 A-338 HR-Chad Bible (2)         Behind multi-RBI performances by Chad Bible and Julian Escobe- do, the San Diego State baseball team scored a season-high 11         runs in an 11-5 win over CSUN.         Chad Bible recorded a pair of extra-base hits, including his second home run of the season, while Casey Schmitt went 3-for-4.         - SDSU improves to 8-1 in its last nine games against CSUN.         - SDSU improves to 25-8 against the Big West over the last three seasons.         - Angelo Armenta extended his hitting streak to 10 games.		
Mar 15, 2019 at San Diego, Calif.           Seattle         001 120 100 0 - 5 10 2 (4-13)           San Diego State         000 300 200 1 - 6 10 4 (9-7)           WP-Casey O'Sullivan (3-2) LP- Jarrod Billig (0-1)           T-4:08 A-543           Matt Rudick hit a walk-off single to score Joe Fitzhugh with two outs in the bottom of the 10th as the San Diego State baseball team won its series opener against Seattle, 6-5. SDSU improves to 9-7 on the year, while Seattle falls to 4-13.           The game-winning run transpired after Fitzhugh was able to reach base on an error by Seattle third baseman Austin Lively and later moved up to second on a wild pitch.           SDSU received a trio of impressive relief performances, including Christian Winston (1.1 IP, 1 H, 0 R, 1 BB, 2 K), Adrian Mardueno (2.2 IP, 1 H, 1 R, 2 BB, 7 K), and Casey O'Sullivan (2 IP, 0 H, 0 R, 1 BB, 2 K). Mardueno struck out each of the first three batters he faced before striking out the side in order in the top of the eighth.	Mar 16, 2019 at San Diego, Calif.           Seattle         021 400 100 - 8 11 2 (4-14)           San Diego State         005 132 01X - 12 12 4 (10-7)           WP-Michael Paredes (1-) LP-Ethan Christianson (0-1)         T-3:35 A-681           After SDSU's five-run third, Seattle immediately responded with a four-run fourth to reclaim a 7-5 lead. Matt Rudick drove in a run in the top of the fourth on a 4-3 ground out, and in the fifth with two outs, Joe Fitzhugh hit a bases-clearing 3-RBI double down the left field line to give SDSU a 9-7 lead.           The Aztecs scored for the fourth consecutive frame in the sixth, using another 2-RBI single by Leonhardt to plate both Armenta and Rudick. Leonhardt later capped his impressive night with an eighth-inning RBI single to bring the score to its final 12-8.           Michael Paredes earned his first career win, firing 4.1 innings of relief with his lone blemish being a seventh-inning solo home run by Seattle's Austin Lively. Paredes struck out more than half of the batters he faced, finishing with eight punchouts while scattering just two hits without allowing a walk.	Mar 17, 2019 at Northridge, Calif.           Seattle         002 000 120 - 5         7         2         (4-15)           San Diego State         010 410 05X - 11 15         2         (1-7)           WP-casey Schmitt (1-2) IP- Alex Jemal (0-3)           T-3:15 A-681 HR-Casey Schmitt (1)           Behind standout performances from sophomores Casey Schmitt           and Matt Rudick, the San Diego State baseball team finished a           three-game sweep of Seattle after at 11-5 win.           Schmitt led the Aztecs both on the mound and at the plate, earning his first win of the season throwing five innings while allowing           two runs on four hits with three walks and six strikeouts. At the           plate, Schmitt finished a triple shy of the cycle, going 4-for-5 with           two runs scored and two RBIs.           Schmitt set or tied career-highs in innings pitched (five), strikeouts           Schmitt set or tied career-highs in innings pitched (five), strikeouts           (six), and hits (four). His offensive outburst began in the second           In addition to Rudick and Schmitt, Escobedo posted a multi-hit           performance, going 3-for-5 with an RBI and a run scored, while <td <="" colspan="2" td=""></td>		

Mar 19, 2019 at Los Angeles, Calif. San Diego State 000 010 000 - 1 5 0 (11-8) LMU 100 011 11X - 5 9 0 (12-7) WP-Alexander Burge (3-0) LP-Adrian Mardueno (1-1) T-2:37 A-439 HR-Jaden Fein (1) The San Diego State baseball team had its four-game winning streak come to a close on Tuesday night, falling to Loyola Marymount 5-1 at Page Stadium. Jaden Fein hit his first career home run in the top of the fifth, erasing what was a 1-0 lead for LMU after sending a 1-1 offering from Nate Madole over the left-centerfield wall. With his performance today, Adrian Mardueno has an ERA of 1.31 on the season the best among qualified Aztec pitchers (1 IP per game played)	Mar 22 2019 at Albuquerque, N.M. San Diego State 000 310 000 - 4 8 3 (12-8) New Mexico 000 000 002 - 2 8 0 (11-10) WP-Aaron Eden (1-0) IP-J. Slaten (2-2) S-Casey 0'Sullivan (2) T-3:53 A -547 HR-Angelo Armenta (1) Behind Aaron Eden's 7.1 shutout innings and Angelo Armenta's two-run home run in the fourth inning, the San Diego State baseball team defeated New Mexico, 4-2. Making his fifth start of the season, Eden earned his much-awaited first college win, throwing 7.1 masterful innings with zero runs and six hits allowed. After allowing one hit in each of the first three innings, Eden shutdown the Lobos in the middle innings, keeping New Mexico hitless from the start of the fourth until a Lobo leadoff single in the seventh. After each of the first nine SDSU batters were retired, the Aztecs broke through in the fourth after a two-run home run by Armenta gave the Aztecs a 2-0 lead. SDSU capped a three-run fourth inning with Chad Bible scoring Casey Schmitt on a fielder's choice. SDSU scored its final run of the game an inning later, with Matt Rudick singling through the left side of the infield to bring home Mike Jarvis, who kick-started the inning with a triple to left-center.	Mar 23, 2019 at Albuquerque, N.M. San Diego State 212 226 040 - 19 20 0 (13-8) New Mexico 000 200 010 - 3 9 1 (11-11) WP-Justin Goossen-Brown (3-0) LP- Nathaniel Garley (4-1) T-3:10 A-573 HR-Chad Bible (2), Joe Fitzhugh (1) All nine players in the San Diego State starting lineup recorded either multiple hits or drove in multiple runs as the Aztecs posted a season-high 19 runs and 20 hits in a 19-3 drubbing of New Mexico. - SDSU has won back-to-back regular-season series at New Mexico for the first time since 1989-90. Last year's series win at New Mexico was the Aztecs' first since 2004. - The Aztecs have won seven of their last nine games in Albuquer- que (includes 2017 Mountain West Championships). - 15 runs scored against New Mexico is the team's most against the Lobos since scoring 28 in a 28-10 win over UNM on May 14, 2005, in Albuquerque. SDSU's 16-run margin of victory over UNM is also the largest since that 28-10 win. - SDSU's 16-run margin of victory is its largest since defeating UC Riverside 19-1 on April 24, 2018. SDSU's 19 runs are also the most in a single game since that win against UCR. - SDSU is season-highs in runs (19), at-bats (45), hits (20), RBIs (18), and total bases (32).
Mar 24, 2019 at Albuquerque, N.M.         San Diego State       000 300 010 - 4 13 3 (13-9)         New Mexico       000 414 40X - 13 14 1 (12-11)         WP-Brian Coffey (2-2) LP-Casey Schmitt (1-3) S-Emond (3)       T-3:25 A-913         The Aztecs jumped out to a 3-0 lead in the fourth inning, using a leadoff single by Angelo Armenta and a Joe Fitzhugh double to give the Aztecs runners at second and third with two outs. Mike Jarvis drove in both Fitzhugh and Armenta on a double to left before later coming around to score on a RBI single by Jaden Fein.         Unfortunately for SDSU, the Lobos immediately responded with a four-run, four-hit bottom half of the fourth to take a 4-3 lead. The Lobos also posted a four-run sixth and a four-run seventh to distance themselves from the Aztecs in the middle stages of the game.         • SDSU falls to 7-2 when scoring first this season.         • Five Aztecs recorded multi-hit performances including Matt Rudick (team-leading 10th multi-hit game of the season), Julian Escobedo (seventh of the season), Brian Leonhardt (ninth of the season), Mike Jarvis (fourth of the season) and Jaden Fein (fourth of the season).	Mar 25, 2019 at San Diego, Calif. <u>Arizona</u> 100 110 010 - 4 8 2 (13-11) <u>San Diego State</u> 201 000 03X - 6 9 1 (14-9) WP-Daniel Ritcheson (1-0) LP-Avery Weems (2-2) T-4:20 A-711 HR- Casey Schmitt (3) Trailing 4-3 heading into the bottom of the eighth, Joe Fitzhugh kick-started the late-inning rally with a one-out double. Fitzhugh advanced to third on a Ryan Orr groundout and later scored on a Matt Rudick single cutting through the left side of the infield to knot the score at 4-4. Angelo Armenta delivered the go-ahead knock, ripping a line drive into right-center to score Rudick. Casey Schmitt later brought home an insurance run, singling to right to score Mike Jarvis. - SDSU is 9-3 in its last 12 games. That stretch marks as the best 12-game stretch for the Aztecs since going 10-2 from April 15, 2018 - May 5, 2018. - San Diego State improves to 6-1 in its last seven games against members of the Pac-12. - SDSU recorded its 14th double-digit strikeout game of the season with 14 punch outs, surpassing the 2018 season total of 13. 9-for-15 (.600) with six runs scored.	Mar 26, 2019 at San Diego, Calif. California Baptist 002 010 020 - 5 9 0 (17-8) <u>San Diego State 101 100 000 - 2 7 0 (14-10)</u> WP-Jacob McCarvel (2-0) LP-Michael Paredes (1-1) S-Matt Amrhein (3) T-2:29 A-295 HR-Mike Jarvis (1) Michael Paredes posted a quality start on the mound for the Aztecs despite the loss. The freshman hurled six innings and allowed three runs on five hits while striking out seven with no walks. Paredes started his outing off with a pair of strikeouts in each of the game's first two frames. SDSU quickly gave Paredes an early lead to work with, as Mike Jarvis hit first home run of the season in the bottom of the first to put SDSU up 1-0. With the Aztecs down 2-1 in the bottom of the fourth after CBU posted a two-run third, Chad Bible hit a RBI single to bring Casey Schmitt home and tie up the score 2-2 in the bottom of the fourth. - SDSU falls to 2-2 all-time against California Baptist. This is the first meeting where the home team has lost. - Matt Rudick extended his hitting streak to 16 games. - Chad Bible (2-for-4) and Jaden Fein (2-for-4) recorded their fourth and fifth mutii-hit games of the season, respectively.
Mar 29, 2019 at San Diego, Calif. Fresno State 000 400 001 - 5 9 3 (12-7) <u>San Diego State 010 000 430 - 4 7 0 (14-11)</u> WP-0scar Cavajal (2-0) LP-Jacob Flores (0-1) S-Jamie Arias (5) T-2:57 A-609 SDSU used a three-run eighth inning scoring three runs all with two outs to tie the game at 4-4. Joe Fitzhugh hit a 2-RBI double to cut the deficit to 4-3, and a Fresno State throwing error allowed the game-tying run to score in the next at bat. McCarthy Tatum gave the Bulldogs a 5-4 lead in the ninth with an RBI single. Matt Rudick opened the bottom of the ninth with a single, but Jamie Arias retired each of the next three batters he faced to secure Fresno State's 5-4 win. - SDSU pitching recorded its 15th double-digit strikeout game of the season, the team's most 10+ strikeout performances since recording 20 in 2015. - The all-time series between the Aztecs and Bulldogs is now tied at 100-100. - SDSU falls to 38-10 in its last 48 games following a loss.	Mar 30, 2019 at San Diego, Calif. Fresno State 000 100 001 - 2 5 1 (13-7) <u>San Diego State 000 000 000 - 0 3 1 (14-12)</u> WP: Davis More (5-0 LP:Justin Goossen-Brown (3-1) S-Jamie Arias (6) T-2:20 A-769 Justin Goossen-Brown posted an impressive start for the Aztecs, allowing just one run a McCarthy Tatum fourth-inning solo home run over a seven-inning start with four hits, two walks, and a season-high seven strikeouts. Goossen-Brown worked efficiently throughout the night, using 101 pitches over his outing while lowering his season ERA to 3.63. The Aztecs broke up Fresno State starter Davis Moore's no-hit bid in the sixth inning, as Chad Bible and Matt Rudick both recorded infield singles in the frame. Both runners were left stranded, however, as the sixth-inning scoring threat ended after Mike Jarvis lined out to Fresno State shortstop JT Arruda.	Mar 31, 2019 at San Diego, Calif. Fresno State 010 200 021 - 6 10 3 (13-8) <u>San Diego State 310 105 01X - 11 11 5 (15-12)</u> WP-casey Schmitt (2-3) LP-Nikoh Mitchell (1-4) T-305 A-679 HR-Jaden Fein (2) San Diego State snapped a three-game losing streak, as Jaden Fein led the Aztecs offensively, going 3-for-4 with a solo home run, three runs scored and a double, falling just a triple shy of the cycle. Casey Schmitt and Angelo Armenta also contributed multi-hit performances, with both going 2-for-4 with a pair of runs scored. On the mound, Casey Schmitt earned his second win of the season, throwing five innings with four hits, one earned run, one walk allowed while striking out four - The all-time series between the Aztecs and Bulldogs is now tied at 101-101. - SDSU has scored seven or more runs in each of the last four games that followed being shutout. - Matt Rudick extended his hitting streak to 19 games with an eighth-inning single, marking the longest hitting streak since Steven Pallares recorded a 21-game hitting streak in 2015. - SDSU is 32-1 in their last 33 games when scoring 10 or more runs.

	DAME RECAILY I OSTOAME NOTE.	
Apr, 2 2019 at Corvallis, Ore.         San Diego State       110 020 000 - 4 9 0 (16-12)         #6/7 Oregon State       030 000 000 - 3 8 1 (19-12)         WF.Adrian Mardueno (2-1) LP- Sam Tweedt (1-2)       H:         With Mardueno (2-1) LP- Sam Tweedt (1-2)       H:         With Mardueno van early perfect for the duration of his outing, allowing just wo hits and one walk over his seven innings of relief. Mardueno, who retired 21 of the 24 Beaver batters he faced, recorded six strikeouts. Mardueno's seven innings pitched set a new career-high, while his six strikeouts is just one shy of his career-high of seven which he set on March 25 gaginst Seattle.         Mardueno's biggest spot came upon entering the game, as Upland, Calif. product entered the third inning with a bases-loaded, no-out situation. Mardueno's biggest spot came upon entering the game, as Upland, Calif. product entered the third inning with a bases-loaded, no-out situation.         Mardueno's seven in insigs pitched set 1 games and has won four straight.         Souting Tory Claunch into an inning-ending 6-4-3 double play to end the there at and keep it a 3-2 Aztec deficit.         SUSU improves to 7-1 in its last 12 games and has won four straight.         SubU's win against No. 6/7 Oregon State is fied for the program's fuerous time of the straige beat oregon State 6-5 in collise nMarcu 28, 2010.         Beavers were also tranked No. 5 San Diego 15-2 on Feb. 23, 2008.         Beavers were also tranked No. 5 San Diego 15-2 on Feb. 23, 2008.         Beavers were also tranked No. 5 San Diego 15-2 on Feb. 23, 2008. <t< td=""><td>Apr, 3 2019 at Corvallis, Ore.San Diego State010 000 000 - 1 3 2 (16-13)#6/7 Oregon State401 000 30X - 8 9 0 (20-6-1)WP. Pfennigs (1-1) LP. Daniel Ritcheson (1-1)T-2:40 A-3247The Beavers scored quickly to distance themselves from the Aztecsearly on, scoring four runs before the first out of the game wasrecorded. Despite the rough start, Daniel Ritcheson settled inafterward, retiring each of the next seven batters he faced.The Aztecs scored their only run of the game in the second withJoe Fitzhugh scoring on a 6-4-3 double play starting the inningwith a leadoff walk.Casey O'Sullivan posted 2.1 scoreless innings out of the bullpen,allowing just one hit and working around four walks allowed.O'Sullivan also recorded four strikeouts, bringing his season totalto a team-high 36.After the Aztecs got out of bases-loaded jams in both the fifth andsixth innings, the Beavers broke through with a trio of runs in theseventh to bring the score to its final 8-1.</td><td>Apr 5, 2019 at Reno, Nev.San Diego State020 003 002 - 7 4 5 (18-14)Nevada112 300 001 - 8 13 1 (16-13)WP-Cooper Powell (1-0) LP-Michael Paredes (1-2)T-3:17 A-546fter erosing a 7-2 deficit with three runs in the sixth and two runs in theninth, the San Diego State baseball team ultimately fell after Nevada'sWyatt Tilley hit a bases-loaded walk-off single in the bottom of the ninth toend the game, 8-7.The walk-off runce after a two-run top of the ninth for the Aztecs to tiethe game, as Deron Johnson pinch-hit single kick-started the late-inningrally. Johnson eventually came around to score after an error by Nevadaleft fielder Daniel Perry and Matt Rudick later scored the game-tying run toknot the game at 7-7.Micheel Paredes struck out a career-high nine in an impressive reliefperformance, allowing just four hits and two earned runs over the course of5.2 innings pitched. After Paredes gave up two hits against the first threebatters he faced in the bottom of the fourth, the freshman right-hander didont allow a hit until Joshua Zamora's lead-off double in the top of the ninth Mat Rudick had a 21-game hitting streak come to a close, marking thehird-longest hitting streak by an Aztec during the Mountain West erasince 2000) SDSU had a seven-game winning streak when scoring five or more runscome runs.</td></t<>	Apr, 3 2019 at Corvallis, Ore.San Diego State010 000 000 - 1 3 2 (16-13)#6/7 Oregon State401 000 30X - 8 9 0 (20-6-1)WP. Pfennigs (1-1) LP. Daniel Ritcheson (1-1)T-2:40 A-3247The Beavers scored quickly to distance themselves from the Aztecsearly on, scoring four runs before the first out of the game wasrecorded. Despite the rough start, Daniel Ritcheson settled inafterward, retiring each of the next seven batters he faced.The Aztecs scored their only run of the game in the second withJoe Fitzhugh scoring on a 6-4-3 double play starting the inningwith a leadoff walk.Casey O'Sullivan posted 2.1 scoreless innings out of the bullpen,allowing just one hit and working around four walks allowed.O'Sullivan also recorded four strikeouts, bringing his season totalto a team-high 36.After the Aztecs got out of bases-loaded jams in both the fifth andsixth innings, the Beavers broke through with a trio of runs in theseventh to bring the score to its final 8-1.	Apr 5, 2019 at Reno, Nev.San Diego State020 003 002 - 7 4 5 (18-14)Nevada112 300 001 - 8 13 1 (16-13)WP-Cooper Powell (1-0) LP-Michael Paredes (1-2)T-3:17 A-546fter erosing a 7-2 deficit with three runs in the sixth and two runs in theninth, the San Diego State baseball team ultimately fell after Nevada'sWyatt Tilley hit a bases-loaded walk-off single in the bottom of the ninth toend the game, 8-7.The walk-off runce after a two-run top of the ninth for the Aztecs to tiethe game, as Deron Johnson pinch-hit single kick-started the late-inningrally. Johnson eventually came around to score after an error by Nevadaleft fielder Daniel Perry and Matt Rudick later scored the game-tying run toknot the game at 7-7.Micheel Paredes struck out a career-high nine in an impressive reliefperformance, allowing just four hits and two earned runs over the course of5.2 innings pitched. After Paredes gave up two hits against the first threebatters he faced in the bottom of the fourth, the freshman right-hander didont allow a hit until Joshua Zamora's lead-off double in the top of the ninth Mat Rudick had a 21-game hitting streak come to a close, marking thehird-longest hitting streak by an Aztec during the Mountain West erasince 2000) SDSU had a seven-game winning streak when scoring five or more runscome runs.
Apr 6, 2019 at Reno, Nev.           San Diego State         000 004 200 - 6 11 0 (17-14)           Nevada         100 000 001 - 2 6 1 (16-14)           WP-Justin Goossen-Brown (4-1) LP-Owen Sharts (2-6)         T-2:32 A-651           After allowing a first-inning run, Goossen-Brown held the Wolf Pack score-less for the remaining seven innings of his outing and finished his night with nine strikeouts while only allowing one walk and four hits.           Goossen-Brown settled in dominating fashion, keeping Nevada hitless over his final 4.2 innings pitched.           The SDSU lineup was held scoreless for the first five innings, but a four-run sixth inning provided Goossen-Brown with more than enough run support.           Casey Schmitt tied the game at 1-1 with a single scoring Matt Rudick, while in the next at bat, Angelo Armenta scored both Schmitt and Escobedo on a 2-RBI down the left field line. SDSU capped the sixth-inning scoring with a Mike Jarvis RBI double, allowing Armenta to cross home plate.           In the ensuing inning, Escobedo drove home Devyn Lopez and Ryan Orr on a single to bring the score to 6-1.           Justin Goossen-Brown's eight innings stands as the longest outing by an Aztec this season and the longest state Goossen-Brown threw a nine-inning complete game against San Jose State on May 12, 2018.           SDSU is 6-1 this season in Goossen-Brown's seven starts and 9-3 when Goossen-Brown makes a pitching appearance.           Julian Escobedo recorded his team-leading sixth multi-RBI game of the season.           SDSU is 40-12 in their last 52 games following a loss.           SDSU is 50-9 in their last 52	Apr 7, 2019 at Reno, Nev. San Diego State 304 400 000 - 11 15 0 (18-14) <u>Nevada 100 100 010 - 3 8 1 (16-15)</u> WP.Adrian Mardueno LP.Daton Gomez T-3:06 A-691 SDSU came out swinging immediately, using five consecutive base hits to start the game to build an early 3-0 lead. Angelo Armenta, Brian Leonhardt, and Mike Jarvis all drove in runs in SDSU's three-run first. After a Dillon Shrum homer in the bottom of the first cut the Aztec lead to 3-1, Brian Leonhardt and Bible broke things open in the third. Leonhardt brought home Casey Schmitt on an RBI single before Chad Bible hit his team-leading fourth home run of the season - a three-run shot to give the Aztecs a 7-1 lead. The Aztecs tagged the Wolf Pack for another four runs an inning later with an error by Joshua Zamora allowing the first two pair of runs to score. Bible capped the fourth inning with a single up the middle, scoring Mike Jarvis from second for an 11-1 SDSU lead. Mardueno, who impressed earlier this week with seven shutout innings at No. 6/7 Oregon State, finished his outing with 4.0 shutout innings, one hit and one walk allowed to earn the win.	Apr 11, 2019 at San Diego, Calif.         Loyola Marymount       001 010 000 - 2 6 1 (20-12)         San Diego State       300 000 01X - 4 9 3 (19-14)         WP- Aaron Eden (2-0) IP-Mark Finkelnburg (0-3) 5-Casey Schmitt (3)         T-2:48 A-291         Both Aaron Eden and Casey Schmitt shined on the mound for the Aztecs, with Eden starting on the mound and earning his second win of the season after six innings with five hits and one earned run allowed. Schmitt, making his first relief appearance since March 10, kept the Lions quiet, earning his third save of the year with three innings pitched, three strikeouts, and one hit.         The Aztecs were quick to score the game's first runs, as Matt Rudick posted a lead-off double in the bottom of the first and later scored on a one-out Angelo Armenta single to centerfield.         Brian Leonhardt hit the first of his two doubles later in the frame, allowing Schmitt to score on a well-hit line drive to right field.         • With Aaron Eden and Casey Schmitt allowing just two walks combined, it marks as the third consecutive game where the Aztecs have surrendered two or fewer walks. It is the first time the Aztecs have had two or fewer walks allowed in three straight games since May 19-25, 2018.         • SDSU is 5-2 in their last seven games against LMU and have won four consecutive home games against the Lions.
Apr 12, 2019 at Fullerton, Calif.         San Diego State       110 020 020 - 6 9 0 (20-14) Cal State Fullerton         Out optimized and the state of the state	Apr 13, 2019 at Fullerton, Calif.           San Diego State         306 000 130 - 13 16 1 (18-14)           Cal State Fullerton         000 310 201 - 7 11 1 (16-15)           WP.Brian Leonhardt (1-0) LP. Kyle Luckham (3-4)         T-3:10 A-1891 HR-Julian Escobedo (4)           The Aztecs scored nine runs before the end of the third inning to jump out to a 9-0 lead with three runs in the first and a six-spot in the third. Julian Escobedo opened up the scoring with a solo home run in the first, giving the junior outfielder his fourth home run of the seeson and his second of the series. Brian Leonhardt and Chad Bible both logged RBI singles before the completion of the three-run first inning.           Casey Schmitt and Angelo Armenta led off the third inning with a hit by pitch and single, respectively, before Leonhardt drove both in on his team-leading 14th double of the season. Jaden Fein drove in Leonhardt on an RBI single just before Mike Jarvis brought in a pair on a 2-RBI single to left field. Matt Rudick capped the six-run third inning with a single through the right side, scoring Jarvis.           With the win, SDSU clinches its first road series win at Cal State Fullerton since 1965. The Aztecs had either lost or split seven consecutive series in Fullerton heading into this weekend's series.           Over SDSU's current season-best five-game winning streak, the Aztecs are hitting 323 as a team while limiting their opponents to a .215 average. On the mound, SDSU pitchers collectively own a 2.60 ERA over the winning streak, while the Aztec lineup has tagged opposing pitchers for a 7.16 ERA.	Apr 14, 2019 at Fullerton, Calif. San Diego State 020 000 000 - 2 6 1 (21-15) Cal State Fullerton 103 000 03X - 7 10 0 (15-17) WP-Michael Knorr (3-2) IP-Casey 0'Sullivan (3-3) T-2:53 A-1646 After Cal State Fullerton took a 1-0 lead in the bottom of the first, the Aztecs responded with Jaden Fein's two-run single in the top of the second scoring both Brian Leonhardt and Chad Bible for a 2-1 edge. Unfortunately for SDSU, that was all the offense the Aztecs were able to muster, as Cal State Fullerton regained the lead with a three-run bottom of the third before taking advantage of an Aztec error in a three-run bottom of the eighth. Despite the loss, the Aztec bullpen performed well, as Aaron Eden, Adrian Mardueno and Casey Schmitt combined for 5.1 innings without surrendering an earned run. Aztec starter Casey 0'Sullivan fell to 3-3 on the year, allowing four earned runs on five hits and three walks. Eden shined in the middle stages of the game, posting 2.2 shutout innings with only three hits allowed and no walks.

GAME KECAPS/ PUSIGAME NUTES				
Apr 16, 2019 at Irvine, Calif.         San Diego State       102 100 100 - 5 7 1 (21-16)         #NR/21 UC Irvine       050 010 00X - 6 6 0 (22-9)         WP-Jordan Bocko (4-1) LP-Harrison Pyatt (0-2) S-Taylor Rashi (8)         7.32 A-412         We see unable to overcome multiple one-run deficits despite stand- out performances out of the bullpen by Jacob Flores and Casey Schmitt. The duo held UC1 to just one hit over the game's final three innings, including Schmitt's effort in the bottom of the eighth where the sophomore struck out the side in order.         Daile Ritcheson pitched a season-high four innings, allowing five hits, three runs, three walks while striking out a career-high eight.         Seven different Aztecs recorded one hit apiece. Armenta's three RBIs led all players and tied his season-high.         The Aztecs were hindered by nine walks, a hit by pitch, two wild pitches, and a pair of passed balls.         SDSU falls to 17-3 when out-hitting their opponent and has a 13-game winning streak in that situation snapped.         SDSU recorded 12 strikeouts, giving the Aztecs their 21st 10+ strikeout game of the season. That marks as the most 10+ strikeout games in a sigle season. Since SDSU recorded 23 in 2009.         SDSU falls to 27-10 against the Big West since the start of the 2017 season.	Apr 18, 2019 at USAFA, Colo./San Diego, Calif.         San Diego State       110 020 000 - 4 8 4 (22-16)         Air Force       000 010 002 - 3 7 1 (16-20)         WP-Aaron Eden (3-0) LP-Matt Hargreaves (2-3) S-Casey Schmitt (4)         T-N/A A-181         In a game resumed from a snowy postponement in Colorado Springs on March 2, the San Diego State baseball team finished its game against Air Force with a 4-3 win on Thursdoy night at Tony Gwynn Stadium.         In Colorado Springs on March 2, SDSU set the tone early in the first with a double to right field by lead-off batter Matr Rudick. Angelo Armenta then hit an RBI single to center field for Rudick to score, putting the Aztes: in the lead 1-0. The Aztes odded another run in the steond, with Degme Tom being continued.         1,129 miles away and 47 days later, Aaron Eden came into the game with one out and two runners on in the bottom of the second. Eden stranded both of those inherited runners forcing Tommy Gillman to fly out to right field and a 1-3 groundout against Cole Blatford.         Aztec sgot their Thursday-night scoring started n the top of the fifth, with Chad Bible and Devyn Lopez scoring on a double by Armento to make it a 4-0 Aztec advantage. Air Force responded with their first run on an RBI single to shortstop by Nic Ready in the bottom of the season. On the mound, Schmitt recorded the 13th save of his career (T-7th in SDSU history) and recorded his fourth consecutive appearance without allowing an earned run.         - Adrian Mardueno had a streak of 18 consecutive innings without allowing an earned run snapped in the ninth inning.	Apr 19, 2019 at San Diego, Calif. (Game 1)         Air Force       220 000 010 - 5 6 4 (17-20)         San Diego State       000 002 000 - 2 6 1 (22-17)         WP-Jack Gilbert (4-2) LP-Justin Gossen-Brown (5-2) S-Nathan Price (2)         T-2:30 A-204         Air Force used a pair of homers and an Ashton Easly RBI single in the game's first two innings to take an early 4-0 lead. Starting in the third inning, however, Justin Goossen-Brown settled in nicely, allowing just one hit over his next seven innings pitched and at one point, retiring 15 consecutive batters before allowing a leadoff walk in the top of the eighth.         Goossen-Brown finished the day with 8.2 innings pitched the longest outing by an Aztec this season with six hits, four earned runs, two walks, and eight strikeouts. Christian Winston came in of relief of Goossen-Brown, who finished his outing with 116 pitches, and struck out the only batter he faced.         While Goossen-Brown held the Falcons at bay, the Aztecs put together a two-run sixth inning with a Casey Schmitt RBI double, scoring Matt Rudick, and an infield single by Angelo Armenta to score Schmitt.         The Aztecs brought the tying run to the plate with one out in the ninth after Jaden Fein recorded a one-out double and David Alamillo drew a four-pitch walk. Falcons reliever Nathan Price was able to force pinch hitter Jacob Cruce to fly out to deep center before Rudick flew out to left to end the game.		
Apr 19, 2019 at San Diego, Calif. (Game 2)           Air Force         100 000 110 - 3 3 1 (17-21)           San Diego State         201 000 03X - 6 12 1 (23-17)           WP-Adrian Mardueno (4-1) LP- Luke Chillcut         T-2:56 A-469           A go-ahead RBI double by Mike Jarvis and a 2-RBI triple by Matt Rudick highlighted a game-clinching three-run eighth inning in a 6-3 win for SDSU in the nightcap. Air Force, which tied the game at 3-3 in the top of the eighth with a Rob Dau RBI single, was held to just three hits - the lowest hit total posted by the Aztec pitching staff this season.           The duo of starter Michael Paredes and reliever Adrian Mardueno collectively allowed just three hits while striking out 13 over 8.2 innings pitched. Paredes three w 6.1 innings in his first career weekend start, allowing only one hit while surrendering two earned runs with four walks and eight strikeouts.           Paredes allowed a Tommy Gillman solo home run in the top of the first, but settled in and did not allow a hit for his remaining six innings. After recording a frame-opening strikeout in the seventh, Paredes ron into some control issues, walking the next two batters he faced before SDSU made the move to the bullpen.           A base-loaded walk allowed Air Force to cut the lead to 3-2 in the seventh, but Adrian Mardueno, who inherited a base-loaded situation and a 2-0 count, fought back and stranded all three inherited runners to preserve the one-run Aztec lead.           Marduene earned the win on the mound for SDSU, throwing 2.1 innings with two hits, one run, owalks, and five strikeouts. With his seventh-inning effort, Mardueno has stranded 12 of the last 13 runners he has inherited.	Apr 20, 2019 at San Diego Calif.           Air Force         200 001 001 - 4 7 3 (17-22)           San Diego State         003 110 00X - 5 7 1 (24-17)           WP-Jacob Flores (1-1) LP-Ethan Nichols (2-5) S-Casey Schmitt (5)           T-3:04 A-361           After starter Harrison Pyatt was replaced due to injury after a pair of           batters, Jacob Flores performed impressively in his short-notice appearance,           logging a career-high four innings while allowing just two hits with two           wolks and a career-high free strikeouts.           Trailing 2-0 heading to the bottom of the third, the Aztecs claimed the           lead with a 2-RBI double by Casey Schmitt down the left field line, scoring           both Angelo Armenta and Mike Jarvis. An inning later, Jarvis posted an           RBI double of his own before Jaden Fein made it three consecutive innings           with an Aztec run after launching his team-leading fourth home run of the           season in the bottom of the fifth to make it a 5-2 lead.           Fein's home run proved to be an important insurance run, as the Falcons           clipped the lead to 5-4 with a solo home run in the ninth.           - San Diego State improves to 25-10 in their last 35 games against Air Force           and 9-3 in their last 12 home games against the Falcons.           - Matt Rudick extended his in-conference on-base streak to 29 games,           which carries over 12 games from the 2018 season.	Apr         23, 2019 at San Diego Calif.           San Diego State         010 100 020 - 4         9         0         (25-17)           San Diego         011 000 000 - 1         10         1         (25-16)           WP-Adrian Mardueno (5-1) LP-Jake Miller (2-4) S-Casey Schmitt (6)         T-3:22 A-846 HR-Brian Leonhardt (1)           SDSU opened the scoring with Brian Leonhardt (1)         SDSU opened the scoring with Brian Leonhardt's first career home run in the top of the second, as the freshman took a 3-1 fastball over the wall in right-center field. USD made the lead shortlived, however, scoring a run in the bottom half of the second before taking a 2-1 lead in the third.           SDSU tied the game in the fourth with Angele Armenta crossing home on a wild pitch after hitting a one-out single earlier in the inning.           The Aztecs took the lead on a Chad Bible infield single that was kicked around by the Toeror middle infield. The defensive lapse allowed both Julian Escobedo and Casey Schmitt to score for a 4-2 Aztec lead.           In addition to his second-inning sole home run, Leonhardt also impressed on the mound, allowing just two hits and one run over 3.1 innings of work. Leonhardt recorded three strikeouts on the night and retired 10 of the 12 batters he faced.           The Aztecs are now 8-1 all-time at Fowler Park and 15-3 in their last 18 when playing against far Diego as the raad team. SDSU bus outscred USD 51-22 over the nine games at Fowler Park.           SUSU Umproves to 11-6 in their last 17 games against the Toreros         The Aztecs turne three double plays on the night, bringing their nation-leading secson total to 50.		
Apr San Diego State26, 2019 at Las Vegas, Nev.San Diego State200 006 030 - 1115 1 (26-17) 010 001 002 - 4 13 0 (22-20)WP-Michael Paredes (2-2) LP-Cameron Jabara (1-5) S-Jacob Flores (1) T-2:40 A-446 HR-Julian Escobedo (1); Casey Schmitt (2); Mike Jarvis (2) The San Diego State baseball team used five home runs in an 11-4 win at UNLV at Earl E. Stadium. The five home runs in an 11-4 win at UNLV at Earl E. Stadium. The five home runs in an 11-4 win at UNLV at Earl E. Stadium. The five home runs in an 11-4 win at UNLV at Earl E. Stadium. The five home runs in an 11-4 win at first.SDSU got a six-run sixth inning started with Schmitt's first home run - a first-pitch solo shot to left before Jaden Fein singled home Chad Bible to make it a 4-1 advantage.On the very next pitch Jarvis saw, the junior infielder launched his second home run and fourth of the season, pushing SDSU's lead to 9-2 in the eighth inning. Three batters later, Schmitt hit his second home run of the season - a two-run home run to give SDSU its 10th and 11th runs of the game. Schmitt' finished his day with a career-high five hits, going 5-for-5 with three RBIs. Schmitt's five hits are also the most by an Aztec this season.The Aztecs went 8-for-16 with runners on base and 3-for-6 with runners in scoring position while holding the Rebels to a 6-for-24 success rate with runners on and a 2-for-10 mark with runners in scoring position.	Apr 27, 2019 at Las Vegas, Nev. San Diego State 011 000 002 - 4 8 0 (26-18) UNLV 002 030 00X - 5 8 1 (24-20) WP-Ryan Hare (7-2) LP-Justin Goossen-Brown (5-3) S-Jackson Cofer (10) T-2:35 A-1,006 A two-out ninth-inning single by Matt Rudick scored a pair of Aztec runs and cut UNLV's lead to just one, but the San Diego State baseball team fell just short at Earl E. Stadium, falling to the Rebels 5-4. SDSU had a 2-0 lead after a Joe Fitzhugh second-inning RBI single and a Casey Schmitt third-inning RBI base hit. The Rebels made the lead short lived after a two-run single by Edarian Williams tied the game in the bottom of the third. UNLV took its first lead of the game in the fifth, as a Bryson Stott solo home run gave the Rebels its first run in a three-run fifth inning. - SDSU sees its eight-game winning streak against UNLV come to a close. The Aztecs are now 8-3 in their last 11 games in Las Vegas.	Apr 28, 2019 at Las Vegas, Nev. San Diego State 001 000 000 - 1 7 2 (26-19) <u>UNLV 100 020 20X - 5 9 0 (25-20)</u> WP-Chase Madux (3-3) LP-Aaron Eden (3-1) T-2:12 A-446 The San Diego State baseball team fell victim to a pair of run-producing errors in a 5-1 loss at Earl E. Stadium. Aaron Eden and Adrian Mardueno combined to allow just one earned run, but two errors allowed four unearned runs to score. After Eden surrendered a leadoff home run to Bryson Stott in the top of the first, the freshman settled in nicely, finishing his outing with five strikeouts in 5.1 innings while scattering seven hits. Mardueno allowed two hits over his 2.2 innings and did not allow an earned run while striking out three. Mardueno and Eden held the Rebels hitless over 13 at-bats with runners in scoring position. SDSU tied the game at 1-1 in the top of the third, using an Angelo Armenta sartifies fly to left field to score Mike Jarvis. The errors committed by the Aztecs in the fifth and seventh innings allowed two runs to score on each play and brought the score to its final 5-1. - SDSU's one run scored today is tied for its lowest total in Las Vegas since being shutout by the Rebels on March 28, 2003 (SDSU has been held to one run in Las Vegas just three times over its last 37 games).		


May 5, 2019 at San Diego, Calif. May 4, 2019 at San Diego, Calif. May 3, 2019 at San Diego, Calif. 020 020 100 01 - 6 11 1 (19-27) 204 000 100 - 7 15 1 (19-28) San Jose State 101 120 030 - 8 12 0 (19-29) San Jose State San Jose State San <u>Diego State</u> 000 703 00X - 10 10 2 (29-19) San Diego State 200 012 000 02 - 7 11 3 (27-19) San Diego State 053 100 00X - 9 12 0 (28-19) WP-Casey Schmitt (3-3) LP-Fineas Bonta-Smith (3-2) WP-Aaron Eden (4-1) LP-Jonathan Clark (2-3) S-Casey Schmitt (8) WP-Jacob Flores (2-1) LP-Tevin Cadola (5-2) S-Casey Schmitt (7) T-3:38 A-431 T-4:23 A-619 T-4:08 A-827 The San Diego State baseball team completed a three-game sweep of San The San Diego State baseball team scored all nine of its runs over a three-inning span to Angelo Armenta's two-out 11th-inning single scored Matt Rudick and Casey Schmitt to give the San Diego State baseball team a 7-6 win over San Jose State on Friday night. defeat San Jose State, 9-7, at Tony Gwynn Stadium on Saturday night Jose State with a 10-8 at Tony Gwynn Stadium on Sunday afternoon. The Aztecs faced a 6-5 deficit heading into their half of the 11th inning after the Facing a 2-0 deficit, Chad Bible's fifth home run of the season set the tone for a After the Spartans scored single runs in the first, third, and fourth, the Spartans took the lead on Blake Berry's sacrifice fly. five-run, five-hit second inning that gave the Aztecs a 5-2 edge. After Bible homered, Aztecs broke out for a seven-run fourth inning featuring a Brian Leonhardt With two outs and Rudick at first base, Schmitt singled through the right side of the Jacob Maekawa and Matt Rudick hit back-to-back RBI singles. Later in the inning. Casev bases-loaded walk, a Jacob Maekawa bases-clearing 3-RBI double, a Julian infield to give the Aztecs runners at the corners. Schmitt later stole second base, Schmitt drew a bases-loaded walk and Angelo Armenta hit a sacrifice fly to cap the Escobedo RBI double, and a 2-RBI single by Casey Schmitt. providing Armenta -- who was down to his final strike -- with a chance at driving in second-inning outburst. A pair of SJSU tallies in the fifth cut the Aztec lead to 7-5 but Schmitt the game-winning run on a base hit. Armenta converted on the opportunity, poking a The Spartans immediately responded with four runs of their own in the top of the third, single through the middle of the field on a 1-2 offering from Spartan closer Fineas Del but the Aztecs continued to swing the bats well in the early stages, posting a three-run continued his red-hot weekend with an RBI double in the sixth to score Matt third inning to take an 8-6 lead. A Spartan error allowed SDSU to tie the game at 6-6 Bonta Smith. Rudick. Angelo Armenta and Jaden Fein followed, recording a sacrifice fly Schmitt, who scored the game-winning run, also earned the win on the mound, throwing before Schmitt recorded a go-ahead 2-RBI single to center to score both Rudick and and an RBI double, respectively, to stretch the lead to 10-5. two innings of relief with one run and three hits allowed Maekawa The Spartans threatened in the top of the fourth, loading the bases with a hit by pitch In the ninth, Casey Schmitt took over after Mardueno surrendered back-to-SDSU's top six hitters in the order featuring Rudick, Escobedo, Schmitt, Armenta, Bible, and back-to-back walks. Brian Leonhardt then took over on the mound for SDSU and proceeded to battle back from a 3-0 count to strikeout SJSU's Aaron Pleschner to end back one-out singles. Schmitt walked the first batter he faced, but worked and Fein, combined for nine of SDSU's 11 hits. Escobedo, Schmitt, and Fein led the Aztecs with two hits apiece. Rudick also walked three times and reached base in four of the threat. around it, forcing Jack Colette to pop out to second base before striking out SDSU increased its nation-leading double play total to 56 with a pair of twin-killings on his six plate appearances pinch hitter Johnny Mendoza on three pitches to end the game. Saturday night. Both came in crucial parts of the game, as a 5-3 double play featuring The Aztecs went 7-for-17 with runners in scoring position while limiting the Spartans to an impressive swipe tag by first baseman Jaden Fein got SDSU out of a two-man-on jam. Schmitt was credited with his eighth save of the season and his second of In the next inning, Leonhardt induced a bases-loaded ground ball against Pleschner for a just a 3-for-14 clip with run-scoring opportunities the weekend. Aaron Eden provided the Aztecs with a seven-inning start to 4-3 double play turned by Maekawa. - Tonight's game marks as SDSU's second walk-off win of the season (also Matt Rudick earn the win and improve to 4-1 on the year. RBI single vs. Seattle on March 15 in 10th inning) and third game this season that has SDSU has won eight of its last nine home games. - SDSU is 16-2 in their last 18 games against San Jose State - Despite allowing 10 walks and three hit by pitches, the Aztecs were able to strand 18 ended in a walk off. Schmitt and Ryan Orr went 2-for-5 and 2-for-4, respectively, to lead the Az-- SDSU improves to 15-2 in their last 17 games against SJSU. tec lineup. As a team, SDSU went 5-for-11 with runners in scoring position. Spartan runners on hase May 6, 2019 at San Diego, Calif. 110 000 012 - 5 10 2 (31-13) **Brigham Young** 303 100 03X - 10 13 1 (30-19) San Diego State WP-Daniel Ritcheson (2-1) LP-Jarod Lessar (3-2) T-3:30 A-101 The San Diego State baseball team extended its win streak to four with a 10-5 win over No. NR/25 Brigham Young on Monday night at Tony Gwynn Stadium The scoring started early for both sides, as the Aztecs responded to a single unearned Cougar run in the first with a three-run effort in the bottom half of the inning. Matt Rudick and Angelo Armenta both scored on wild pitches and Chad Bible scored Julian Escobedo on a ground out to second base in the first inning. The Aztecs recorded another three-spot in the third, using Bible's team-leading sixth home run of the season -- a three-run shot to left-center -- extending the lead to 6-2. Daniel Ritcheson took over on the mound for SDSU in the second and faced some control issues, but settled in nicely after a three-walk second inning. From there, Ritcheson finished his 5.2 innings of work with only one hit and four hits allowed while striking out six to earn his second win of the season. Angelo Armenta tied his season-high with three hits in a 3-for-5 showing at the plate. Bible finished the day with four RBIs -- tying his career-high -- while Rudick, Escobedo, and Schmitt all recorded two hits and scored two times each. Aztec pitching held the Cougars to a 2-for-13 clip with runners in scoring position. SDSU's top four hitters of Rudick, Escobedo, Schmitt, and Armenta combined to go 9-for-19 (.474) with eight runs scored, while every starter in the Aztec lineup recorded at least one hit.

# **2019 TV/RADIO ROSTER**









**#2 RYAN** ORR



MAEKAWA

**#5 DEVYN** LOPEZ



**#6 ANGELO** 

ARMENTA



**#8 CASEY SCHMITT** 



**#9 MATT** 

**RUDICK** 

#21 BRIAN

**LEONHARDT** 

#10 ADRIAN





#12 DAVID **ALAMILLO** 



#13 CASEY **O'SULLIVAN** 




#14 MIKE **JARVIS** 



#15 LOGAN BOYER



**FITZHUGH** 



#20 MIKE PAREDES



**#22 JADEN** FEIN



#23 CHAD BIBLE



#25 NOAH KAAGAN



#28 BRAD WEGMAN





#30 DANIEL **RITCHESON** 



**#31 HARRISON PYATT** 



**#33 CHRISTIAN** WINSTON



#35 AARON **EDEN** 



#36 JACOB **FLORES** 



#39 TROY **MELTON** 



#41 DERON JOHNSON







#42 TRE **BROWN** 



#44 CODY RAWSON

#47 JACOB CRUCE



#48 JUSTIN **GOOSSEN-BROWN** 



Peraza makes pitching changes and mound visits. Oliviera coaches third base, Benedetti coaches first base.