# BASEBALL

# **2019 GAME NOTES**

#### 2000, 2013, 2014, 2015, 2017, 2018 MOUNTAIN WEST CONFERENCE TOURNAMENT CHAMPIONS

#### MEDIA CONTACT: Martin Foley (martin.foley@sdsu.edu)

#### 2019 SCHEDULE/RESULTS

FEBRUARY		
15	SAN FRANCISCO MWN	W 8-4
16	SAN FRANCISCO	L 8-9
16	SAN FRANCISCO	W 6-3
19	#NR/25 UC IRVINE 1360	W 9-3
22		W 3-2
23	OKLAHOMA%	L 0-1
24	KANSAS STATE%	W 10-7
26 March	SAN DIEGO MWN	L 2-4
1	at Air Force* <sup>MWN</sup>	L 5-9
2	at Air Force*	PPD
3	at Air Force*	CLD
5	#14/11 TEXAS TECH 1360	L 1-5
6	#14/11 TEXAS TECH	L 9-12
8	NEVADA* <sup>MWN</sup>	W 3-1
9	NEVADA* <sup>MWN</sup>	W 8-5
10	NEVADA* <sup>MWN</sup>	L 5-6 (10)
12	at CSUN	W 11-5
15	SEATTLE U	W 6-5 (10)
16	SEATTLE U	W 12-8
17	SEATTLE U	W 11-5
19	at Loyola Marymount	L1-5
22	at New Mexico* <sup>MWN</sup>	W 4-2
23	at New Mexico* MWN	W 19-3
24	at New Mexico* <sup>MWN</sup>	L 4-13
25	ARIZONA 1360	W 6-4
26	CALIFORNIA BAPTIST 1360	L 2-5
29	FRESNO STATE*	L 4-5
30	FRESNO STATE* MWN	L 0-2
31 April	FRESNO STATE* MWN	W 11-6
2	at #6/7 Oregon State PAC-12 PLUS	W 4-3
3	at #6/7 Oregon State PAC-12 PLUS	L 1-8
5	at Nevada*	L 7-8
6	at Nevada* <sup>MWN</sup>	W 6-2
7	at Nevada*	W 11-3
9	LOYOLA MARYMOUNT 1360	W 4-2
12	at Cal State Fullerton	W 6-1
13	at Cal State Fullerton	W 13-7
14	at Cal State Fullerton	L 2-7
16	at #NR/21 UC Irvine	L 5-6
18		pm (IP 2-0)
19	(DH) AIR FORCE*	2:00 pm
19	(DH) AIR FORCE* MWN	6:00 pm
20	AIR FORCE* MWN	1:00 pm
23	at San Diego <sup>1360</sup>	6:00 pm
26 27	at UNLV* at UNLV*	6:00 pm
28	at UNLV*	6:00 pm 1:00 pm
MAY		1.00 pill
3	SAN JOSE STATE MWN	6:00 pm
4	SAN JOSE STATE 1360	6:00 pm
5	SAN JOSE STATE 1360	1:00 pm
6	BYU	6:00 pm
10	at Fresno State*	6:00 pm
11	at Fresno State*	6:00 pm
12	at Fresno State*	1:00 pm
16	NEW MEXICO* MWN	6:00 pm
	NEW MEXICO* MWN	6:00 pm
17		
18	NEW MEXICO* MWN	1:00 pm
18 23-26	Mountain West Championships (Reno, Nev.)	TBD
18 23-26 31-June 3	Mountain West Championships (Reno, Nev.) NCAA Regionals	TBD TBD
18 23-26	Mountain West Championships (Reno, Nev.)	ŤBD

Home games in CAPS \*Denotes MW conference contest % Tony Gwynn Legacy (San Diego, Calif.) ! at Lake Elsinore Stadium Times in PT unless otherwise noted # Ranking from D1Baseball.com/Baseball America at the time of the game

SAN DIEGO STATE AZTECS	AIR FORCE FALCONS					
2019 Record	2019 Record					
<u>SDSU</u> QUI	CK STATS AF					
	G AVERAGE274					
4.16EARNED I	RUN AVERAGE					
.961FIELDING	PERCENTAGE968					
.369 ON BASE	PERCENTAGE					
.391SLUGGINO	G PERCENTAGE					
1.98 STRIKEOU	T/WALK RATIO1.61					
.255 OPPONENT B	ATTING AVERAGE					
SDSU EXPECTED STA	ARTING PITCHERS AF					
RHP Aaron Eden (2-0, 2.84 ERA) Thursday, Apr	ril 18 - 6:00 p.m. RHP Zach Argo (1-1, 3.66 ERA)					
RHP Justin Goossen-Brown (5-1, 2.85 ERA) Friday, April TBD Friday, April	19 - 2:00 p.m. RHP Jake Gilbert (3-2, 1.90 ERA) 19 - 6:00 p.m. RHP Matt Hargreaves (2-2, 4.46 ERA)					
RHP Harrison Pyatt (0-2, 4.50 ERA) Saturday, April	il 20 - 1:00 p.m. LHP Ethan Nichols (2-4, 8.49 ERA)					

#### AZTEC STORYLINES

**FINALLY BACK HOME:** San Diego State returns to Tony Gwynn Stadium for its first home weekend series in three weeks. The Aztecs welcome Air Force and to start the series, Thursday will feature a continuation of a game postponed on March 2. San Diego State currently leads 2-0 in the bottom of the second.

Friday will feature a doubleheader at 2:00 p.m. and 6:00 p.m. Saturday's finale is scheduled at 1:00 p.m.

The Mountain West Network will pick up both Friday's 6:00 p.m. game and Saturday's 1:00 p.m. game. Links to watch or follow along with live stats are on GoAztecs.com.

#### SERIES HISTORY AGAINST AIR FORCE:

The Aztecs are 15-2 in their last 17 home games against Air Force. SDSU is 108-29

all-time against the Falcons, marking the second-most wins against any other opponent (New Mexico in first at 116).

Overall, the Aztecs are 22-9 in their last 31 games against the Falcons.

BULLPEN TURNING IT AROUND: Over

the last 12 games, San Diego State relievers have combined for a 2.84 ERA, .222 opponent batting average, and have struck out 69 batters in 57 innings. Prior to those 12 games, the SDSU bullpen owned a 5.17 ERA and .265 opponent batting average.

**SERIES WIN AT FULLERTON:** The Aztecs won their first road series at Cal State Fullerton since 1965 this weekend, winning each of the first two games 6-1 and 13-7 before falling in the finale, 7-2. SDSU has won six of its last eight games against the Titans,

2019	MW STANDINGS	
Team	Conference	Overall
San Jose State	12-6	18-19
Fresno State	8-6	21-12
San Diego State	7-6	21-16
UNLV	9-9	22-16
Nevada	8-10	19-17
Air Force	6-9	16-19
New Mexico	7-11	16-20

#### QUICK FACTS

Location	San Diego, Calif. 92182
Founded	
Enrollment	
Nickname	Aztecs
Colors	Scarlet and Black
Home Field	. Tony Gwynn Stadium (3,000)
Surface	Natural Grass
Affiliation	NCAA Division I
Conference	Mountain West
President	Dr. Adela de la Torre
Athletics Director	John David Wicker
Alma Mater	Mississippi State (1992)
Athletic Department	Phone

#### **BASEBALL HISTORY**

Seasons of Baseball	83rd
First Season of Baseball	
All-Time Record	. 2486-1655-37
NCAA Tournament Appearances	14

#### **COACHING STAFF**

Head CoachMark Martinez (Mesa State '84)
Overall Record164-119 (5th year)
Record at SDSU
Pitching Coach Sam Peraza (SDSU '02)
Asst Coach/Recruiting Joe Oliviera (Pacific '09)
Volunteer Asst CoachDanny Benedetti (St. John's '09)
Director of Player Development Eric Lally
Graduate Assistant Danny Sheehan
Graduate Assistant Cody Thompson
Athletic Trainer Ian Baldwin
Strength & Conditioning James Chassin
Student Manager Matt Jaffe
Student Manager Justin Lawrence

#### **MEDIA RELATIONS**

Assoc. A.D. Media Rela	ntionsMike May 619) 594-5547
Office Phone	(619) 594-5547
Baseball Contact	Martin Foley (@mart_fo)
Email	martin.foley@sdsu.edu
Office Phone	(619) 594-5242
Cell Phone	(603) 339-8650
Office Fax	(619) 582-6541
Website	(603) 339-8650 (619) 582-6541 GoAztecs.com

#### SOCIAL MEDIA

Primary Athletics Twitter/IG	
Primary Athletics Facebook	acebook.com/GoAztecs
Baseball Twitter/IG	@SDSUBaseball

marking the best eight-game stretch against CSF in program history.

SDSU's first two wins gave the Aztecs three consecutive wins when playing at Goodwin Field, marking the first time over 35 all-time meetings in Fullerton that the Aztecs had won three in a row.

Chad Bible, Brian Leonhardt, and Julian Escobedo led the Aztecs with five hits each for the series. Leonhardt drove in a team-high five runs over the weekend, while Escobedo hit his third and fourth home runs of the season in Fullerton.

Justin Goossen-Brown recorded his fourth consecutive quality start on Friday night, earning the win after six shutout innings with only three hits allowed. Over Goossen-Brown's last 21 innings pitched the senior has allowed just two earned runs.

#### SUCCESS AT TONY GWYNN STADIUM: The

Aztecs set a Tony Gwynn Stadium record (since 1997) with 25 home wins last season, besting the previous mark of 24 set in 1997, 2002, and 2014. Since the start of the 2012 season, the Aztecs are 142-93 (.603) when playing at home.

**CALIFORNIA LOVE:** Since 2014, the Aztecs lead all Division I California programs in win total. Also, over that span, SDSU is 102-51 (.671) when playing teams based in California.

Team	Wins <b>Wins</b>
San Diego State	206
Stanford	203
<b>Cal State Fullerton</b>	199
UC Santa Barbara	195
Sacramento State	193

**STRIKEOUTS GALORE:** SDSU has recorded 21 games with 10 or more strikeouts, the most since recording 23 double-digit strikeout games in 2009. In 2009, Stephen Strasburg recorded 10 or more strikeouts in 13 of his 15 starts during his Golden Spikes Award-winning season.

SCHEDULE UPDATES: In addition to this weekend's changes, on May 6, the Aztecs will play Brigham Young at Lake Elsinore Stadium, home of

#### AZTEC STORYLINES

the Lake Elsinore Storm, single-A affiliate of the San Diego Padres. First pitch is scheduled for 6:00 p.m.

**IMPACT FRESHMAN:** Freshman Brian Leonhardt drove in a team-high six runs last week while recording a trio of multi-hit performances. Leonhardt currently rides a seven-game hitting streak, leads the team with 14 multi-hit games this season, and is fourth in the conference with 14 doubles.

With 18 games still remaining on the regular-season schedule, Leonhardt has recorded four games with four or more RBIs, which is tied for the most 4+ RBI performances since Nick Romero had five 4+ RBI showings in 2008. Jordan Verdon (2018), Tyler Adkison (2017), Seby Zavala (2015), and Brandon Meredith (2010) also had four 4+ RBI games.

#### ADRIAN MARDUENO IS REALLY GOOD:

Including Collegiate Baseball National Player of the Week, Perfect Game National Pitcher of the Week, and Mountain West Pitcher of the Week awards received on April 8-9, Marudeno has been the Mountain West's most dominant arm during the 2019 season, leading the conference in ERA (1.40) and opponent batting average (.138). Mardueno leads the conference in ERA by half a run (Air Force's Jake Gilbert is second at 1.90) and opposing batting average by .051 percentage points (UNLV's Ryan Hare is second at .189).

Mardueno posted a pair of scoreless performances against Cal State Fullerton, extending is streak of not allowing an earned run to 17 innings. Over that span, Mardueno has allowed just six hits and has struck out 19 batters.

Mardueno, who led the Aztecs in inherited runners stranded percentage as both a freshman and sophomore, leads the Aztecs once again as a junior, having stranded 72 percent of his inherited base runners. Over his streak of 17 innings without allowing an earned run, Mardueno has stranded nine of a possible 10 inherited runners.

Mardueno's ERA also stands as 18th best in the country, while his 3.96 hits allowed per nine innings is second-best in the nation, trailing only

Omaha's Spencer Koelewyn (3.76 hits per nine).

**SEEING DOUBLE:** SDSU leads the nation with 45 double plays turned this season. Since the start of the 2017 season, SDSU's 171 double plays turned are the most among any team in the nation.

FIVE, IT'S A MAGIC NUMBER: SDSU is 53-10 in their last 63 games when scoring five or more runs.

**REBOUNDING QUICKLY:** SDSU is 40-13 in their last 53 games following a loss.

**UNDER PRESSURE:** SDSU is 27-15 in their last 42 one-run games.

**EYEING 2,500:** With a 35-win season in 2019, the Aztecs would become the 27th team in the nation to reach the 2,500-win threshold and become just the fourth California program to do so, joining USC, Fresno State, and Stanford.

**PRESEASON FAVORITES:** Mountain West head coaches named SDSU the preseason favorite in the conference, collecting four first-place votes and 32 overall points. SDSU also placed Casey Schmitt, Logan Boyer, and Julian Escobedo on the all-MW preseason team, leaving SDSU in a tie with Nevada for most selections on the preseason all-conference team. SDSU is preseason favorites for the first time since 2014, when SDSU was co-preseason favorites with New Mexico.

In addition, both D1Baseball.com and Baseball America have also projected SDSU to win the Mountain West.

#### **Mountain West Preseason Poll**

<u>Rank</u>	Team (1st-place votes)	<b>Points</b>
1.	San Diego State (4)	32
2.	Nevada (2)	29
3.	Fresno State (1)	28
4.	UNLV	24
5.	Air Force	14
6.	New Mexico	12
7.	San José State	8

reached a regional five times in the last six seasons, one of 13 teams in the country to have won 39 or more games five times in the last six years, and one of nine teams to have hit .300 or better in each of the last two seasons. SDSU is one of just three west coast programs to have played in five regionals since 2013, joined by only Oregon State and Cal State Fullerton.

Teams that have reached five regionals in the last six years: Arkansas, Cal State Fullerton, Clemson, Dallas Baptist, Florida, Florida State, Indiana, Louisville, LSU, Mississippi State, NC State, Oklahoma State, Ole Miss, Oregon State, Rice, San Diego State, Texas A&M, Vanderbilt

**ONLY ONES:** The Aztecs are the only team in the country to have won five conference tournament championships in the last six seasons.

#### IN THE NATIONAL CONVERSATION: The

Aztecs are one of 18 teams in the country to have

#### **EXPECTED THURSDAY STARTER**



CAREER-HIGHS Innings Pitched......7.1 (vs. New Mexico 3/22/19) Walks......4 (vs. Fresno State 3/29/19) Strikeouts......7 (vs. Nevada 3/10/19)





# **AARON EDEN**

FRESHMAN - B- RHP - B-6-1-B-230 - B-LOS ANGELES, CALIFORNIA - B- NORCO HS

**HIGH SCHOOL:** Four-year letter winner at Norco HS in Corona, California... Played both pitcher and designated hitter for the Cougars... Named team MVP, team Most Valuable Pitcher, and was a first team all-league selection... Led the Big 8 in strikeouts during his senior year with 78... 2018 Perfect Game All-American Honorable Mention... Named to Press Enterprise HS Gametime First Team with a 10-1 record and 1.30 earned run average as a senior... Also recruited by Long Beach State and Pepperdine.

**PERSONAL:** Son of Jammie Hill and Aaron Eden... His brother, Chandler, played baseball at Texas Tech (2016) and Oregon State (2014) before being drafted by the Los Angeles Dodgers in the 25th round of the 2016 MLB First-Year Player Draft... Majoring in Computer Science... Aspires to work in aerospace or engineering... Enjoys cleaning shoes, reading, working out, watching movies and listening to music in his free time... Lists favorite music artists as Meek Mill, Dom Kennedy, 2pac among others... Lists favorite athlete as 16-year MLB veteran Dave Stewart.

#### 2019 GAME-BY-GAME

Date	OPPONENT	GS	IP	H	R	ER	BB	SO	2B	3B	HR	WP	BK	HBP	IBB	Score	W-L	SV ERA
<u>Feb 16, 2019</u>	SAN FRANCISCO-2		2.0	3	1	1	0	1	0	0	0	0	0	1	0	6-3	0-0	0 4.50
<u>Feb 19, 2019</u>	UC IRVINE		1.1	0	0	0	0	0	0	0	0	0	0	0	0	9-3	0-0	0 2.70
<u>Feb 23, 2019</u>	OKLAHOMA		2.0	2	0	0	1	3	0	0	0	0	0	0	0	0-1	0-0	0 1.69
<u>Feb 26, 2019</u>	SAN DIEGO	*	6.1	2	0	0	2	2	0	0	0	1	0	0	0	2-4	0-0	0 0.77
<u>Mar 05, 2019</u>	TEXAS TECH	*	5.0	6	1	1	0	3	1	0	0	0	0	0	0	1-5	0-0	0 1.08
<u>Mar 10, 2019</u>	NEVADA	*	5.0	6	2	2	2	7	0	0	0	0	0	0	0	5-6	0-0	0 1.66
<u>Mar 15, 2019</u>	SEATTLE	*	4.0	8	4	3	2	1	1	1	0	0	0	1	0	6-5	0-0	0 2.45
<u>Mar 22, 2019</u>	New Mexico	*	7.1	6	0	0	0	2	1	0	0	0	0	1	0	4-2	1-0	0 1.91
<u>Mar 29, 2019</u>	FRESNO STATE	*	6.0	6	4	4	4	7	3	0	0	1	0	0	0	4-5	1-0	0 2.54
<u>Apr 05, 2019</u>	Nevada	*	3.0	9	4	4	1	1	2	0	0	0	0	0	0	7-8	1-0	0 3.21
<u>Apr 09, 2019</u>	LMU	*	6.0	5	2	1	1	2	0	0	1	0	0	0	0	4-2	2-0	0 3.00
<u>Apr 14, 2019</u>	Cal State Fullerton		2.2	3	0	0	0	0	0	0	0	0	0	0	0	2-7	2-0	0 2.84
Totals		8	50.2	56	18	16	13	29	8	1	1	2	0	3	0	50-51	2-0	0 2.84

**CAREER STATS** CB0 ER SO ER/ SHO SV IP BB 2B BF B/Avo HR App 2019 2.84 12 0 50.2 56 18 16 13 29 <u>219</u> .286 0 50.2 56 18 16 29 219 2.84 8 .286 3 TOTAL 2





#### **CAREER-HIGHS**

Innings Pitched9 (vs. San Jose State
5/12/18)
Walks 2 (Three times)
Strikeouts 10 (vs. Michigan 2/26/18)
Batters Faced32 (vs. San Jose State
5/12/18)



# **#48 | JUSTIN GOOSSEN-BROWN**

SENIOR - - RHP - - 6'2" - - 190 - - SHERMAN OAKS, CALIFORNIA - - LA VALLEY JC

\*Has allowed just two earned runs over his last 21 innings pitched (0.86 ERA) \*Enters this weekend with four consecutive quality starts

**2018 (JUNIOR):** Made 19 appearances including 10 starts, recording a 3.72 ERA over 58 innings pitched... In his first SDSU start, struck out 10 while not surrendering a walk in 6.1 innings pitched against Michigan, becoming the first Aztec pitcher since Bubba Derby in 2015 to record 10 strikeouts with zero walks... Recorded SDSU's only complete game of the season against San Jose State on May 12, allowing just one run on six hits against the Spartans... Allowed more than one earned run in just four of his 19 appearances... Owned a 4-0 record and 2.30 ERA at home while holding opponents to a .205 batting average at Tony Gwynn Stadium... Owned a 2.51 ERA in his nine relief appearances.

#### 2019 GAME-BY-GAME

Date	OPPONENT	GS	IP	H	R	ER	BB	SO	2B	3B	HR	WP	BK	HBP	IBB	Score	W	L	S	ERA
<u>Feb 15, 2019</u>	SAN FRANCISCO		2.0	2	1	1	0	2	1	0	0	1	0	0	0	8-4	0	0	0	4.50
<u>Feb 19, 2019</u>	UC IRVINE	*	3.0	0	0	0	1	2	0	0	0	0	0	0	0	9-3	0	0	0	1.80
<u>Feb 22, 2019</u>	UTAH		2.1	2	2	1	0	1	1	0	0	0	0	0	0	3-2	0	0	0	2.45
<u>Feb 24, 2019</u>	KANSAS STATE		3.0	1	0	0	1	4	0	0	0	0	0	0	0	10-7	1	0	0	1.74
<u>Mar 01, 2019</u>	Air Force		4.2	5	4	4	1	3	0	0	0	0	0	1	0	5-9	1	0	0	3.60
<u>Mar 05, 2019</u>	TEXAS TECH		0.1	4	2	2	0	1	0	0	0	0	0	0	0	1-5	1	0	0	4.70
<u>Mar 08, 2019</u>	NEVADA	*	5.0	6	1	0	1	6	1	0	0	0	0	2	0	3-1	2	0	0	3.54
<u>Mar 12, 2019</u>	CSUN	*	2.0	0	0	0	1	2	0	0	0	1	0	0	0	11-5	2	0	0	3.22
<u>Mar 16, 2019</u>	SEATTLE	*	3.1	8	6	4	1	3	0	0	0	0	0	0	0	12-8	2	0	0	4.21
<u>Mar 23, 2019</u>	New Mexico	*	7.0	9	3	3	2	3	3	1	0	0	0	0	0	19-3	3	0	0	4.13
<u>Mar 30, 2019</u>	FRESNO STATE	*	7.0	4	1	1	2	7	0	0	1	0	0	2	0	0-2	3	1	0	3.63
<u>Apr 06, 2019</u>	Nevada	*	8.0	4	1	1	1	9	1	1	0	0	0	1	0	6-2	4	1	0	3.21
<u>Apr 12, 2019</u>	Cal State Fullerton	*	6.0	3	0	0	2	4	0	0	0	1	0	2	0	6-1	5	1	0	2.85
Totals		8	53.2	48	21	17	13	47	7	2	1	3	0	8	0	93-52	5	1	0	2.85

#### **CAREER STATS**

												-	-												
Year	ERA	W	L	App	GS	CG	SHO	CBO	SV	IP	H	R	ER	BB	SO	2B	3B	HR	BF	B/Avg	WP	HBP	BK	SFA	SHA
2018	3.72	5	3	19	10	1	0	0	1	58.0	65	33	24	14	38	5	1	3	252	.283	4	4	0	1	3
2019	2.85	5	1	13	8	0	0	0	0	53.2	48	21	17	13	47	7	2	1	224	.241	3	8	0	2	2
TOTAL	3.30	10	4	32	18	1	0	0	1	111.2	113	54	41	27	85	12	3	4	476	.263	7	12	0	3	5

#### **EXPECTED SATURDAY STARTER**



#### CAREER-HIGHS

Innings Pitched .... 8.0 (vs. Long Beach State 4/3/18) Walks......4 (vs. New Mexico 3/30/18) Strikeouts......9 (vs. UNLV 4/27/18)



# #31 HARRISON PYATT

**2018 (JUNIOR):** Finished tied for the team and conference lead with 15 starts and recorded a total of 17 appearances on the year... Recorded a .215 opponent batting average, the second best average among qualified pitchers in the Mountain West... Posted a 4.68 ERA and 4-4 record... 4.68 ERA marked as the 10th best in the conference... 70 strikeouts marked as the seventh most in the MW and 20 batters struck out looking marked as the sixth highest...Finished 10th in the MW with 73 innings pitched... Allowed only two home runs on the year, tied for the lowest number among qualified pitchers in the MW... Took a pair of no-hitters into the seventh inning or later, first against Long Beach State on April 3 where Pyatt did not allow a hit until a two-out double in the eighth inning... Also had a no-hit bit at New Mexico on May 4 until allowing a one-out double in the seventh... Struck out a career-high nine against UNLV on April 27 while also pitching six shutout innings with only three hits allowed in a 1-0 win... Struck out at least five in seven of his 15 starts... Had a streak of 18.2 consecutive scoreless innings from April 13 - May 4, lowering his season ERA from 4.50 to 3.44... Entered season 17th in SDSU history with 31 career games started.

#### 2019 GAME-BY-GAME

Date	OPPONENT	GS	IP	H	R	ER	BB	SO	2B	3B	HR	WP	BK	HBP	IBB	Score	W	L	SV	ERA
<u>Feb 16, 2019</u>	SAN FRANCISCO-2	*	4.0	4	2	2	2	5	1	0	1	1	0	1	0	6-3	0	0	0	4.50
<u>Feb 23, 2019</u>	OKLAHOMA	*	4.2	2	1	1	3	5	0	0	0	1	0	2	0	0-1	0	1	0	3.12
<u>Mar 02, 2019</u>	Air Force	*	1.1	0	0	0	2	1	0	0	0	0	0	0	0	2-0	0	2	0	4.15
<u>Mar 09, 2019</u>	NEVADA	*	5.1	2	4	2	4	7	2	0	0	3	0	3	0	8-5	0	1	0	3.21
<u>Apr 13, 2019</u>	Cal State Fullerton	*	1.0	0	0	0	1	0	0	0	0	0	0	0	0	13-7	0	1	0	3.00
<u>Apr 16, 2019</u>	UC Irvine	*	1.0	0	3	3	4	0	0	0	0	0	0	1	0	5-6	0	2	0	4.50
Totals		6	17.1	8	10	8	16	18	3	0	1	5	0	7	0	34-22	0	2	0	4.15

#### **CAREER STATS**

Year	ERA	W	L	App	GS	CG	SHO	CBO	SV	IP	H	R	ER	BB	SO	2B	3B	HR	BF	B/Avg	WP	HBP	BK	SFA	<u>SHA</u>
2016	5.69	1	6	17	- 11	0	0	0	0	61.2	77	47	39	24	45	16	3	4	287	.316	3	7	3	3	8
2017	5.23	3	2	22	5	0	0	0	0	41.1	47	27	24	14	41	10	4	6	185	.288	2	5	0	0	3
2018	4.68	4	4	17	15	0	0	1	0	73.0	58	46	38	38	70	19	1	2	327	.215	10	14	1	4	1
2019	4.15	0	2	6	6	1	1	0	0	17.1	8	10	8	16	18	3	0	1	81	.140	5	7	0	0	1
TOTAL	5.07	8	14	62	37	1	1	1	0	193.1	190	130	109	92	174	48	8	13	880	.259	20	33	4	7	13

#### POSITION PLAYER/BULLPEN NOTES 1 JULIAN ESCOBEDO • OF • JUNIOR • 5-11 • 175 • SAN DIEGO, CALIF. Preseason All-MW team; 2018 All-Mountain West Second Team honoree Had 31-game on-base streak snapped on Tuesday - longest by Aztec since 2015 No. 5 2019 MLB draft prospect in MW according to Baseball America Has reached base in 18 consecutive home games and 26 consecutive MW games 2 RYAN ORR • C • JUNIOR • 5-10 • 170 • SAN DIEGO, CALIF. • Hit .276 with two home runs and 13 RBIs for Holy Springs Salamanders last summer Did not record an error behind the plate in 69 chances last season Threw out two of a potential six base stealers in 2018 Threw out 31% of runners in Holy Springs last summer 3 JACOB MAEKAWA • IF • JUNIOR • 5-9 • 170 • MILILANI, HAWAII Only returning player to start all 60 games last season Recorded .356 on base percentage for Holy Springs Salamanders last summer Entered 2018 NCAA postseason with 10-game on-base streak and hit .333 over that span Logged a .972 fielding percentage at second base last season (7 errors, 253 chances) 5 DEVYN LOPEZ • IF • FRESHMAN • 5-8 • 165 • SAN BERNADINO. CALIF Two-time all-league selection at Cajon HS in San Bernadino, California Hit .300 with a .373 OBP during senior season No. 219 ranked player among class of 2018 high school players in California 6 ANGELO ARMENTA · IF · SENIOR · 5-10 · 190 · MONROVIA, CALIF. Recorded a .239 batting average over 86 career games at USC Posted a strong .979 fielding percentage at shortstop last year for the Trojans Logged a career-best .282 batting average as a junior in 2016; missed 2017 (injury) Has committed just three errors in 130 career chances 8 CASEY SCHMITT • IF/RHP • SOPHOMORE • 6-2 • 200 • SAN DIEGO, CALIF 2019 NCBWA Preseason Second Team All-American; Collegiate Baseball Third Team AA • Set SDSU's single-season ERA record with 0.28 mark •Only player in nation with sub-1.00 ERA (min. 15 IP) and 30+ RBIs in 2018 2018 Baseball America First Team Freshman All-American - first Aztec since Strasburg 9 MATT RUDICK • OF • SOPHOMORE • 5-9 • 170 • SAN DIEGO, CALIF. • Hit .325 with three home runs and 29 RBIs for Willmar Stingers last summer .319 batting average in 2018 - best by Aztec freshman in MW era (since 2000) Advanced runners on 62.7% of opportunities - best rate on 2018 team Posted .419 OBP in 2018 - second-best among Mountain West freshmen 10 ADRIAN MARDUENO • RHP • JUNIOR • 5-10 • 170 • UPLAND, CALIF. All-Alaska Baseball League First Team honoree; 0.00 ERA in 19.2 innings pitched for Anchorage Bucs • Has led the team each of the last two years in inherited runners stranded percentage (65.9 percent in 2018) • Tied for the team lead in wins (7) last season despite not making a start • Led Aztec bullpen in 2018 with 30 appearances; logged 11.38 K's per nine (2nd best on team) 12 DAVID ALAMILLO • IF • FRESHMAN • 6-0 • 160 • BAKERSFIELD, CALIF. All-Area honoree at Centennial High in Bakersfield, California Earned Team MVP and Rookie of the Year honors during HS career Recorded a .387 batting average over prep career No. 250 ranked player among class of 2018 high school players in California 13 CASEY O'SULLIVAN • RHP • SOPHOMORE • 6-2 • 185 • SAN DIEGO, CALIF.

- •All-Alaska Baseball League Second Team honoree for Anchoarge Bucs last summer
- Posted 23 consecutive scoreless innings for Anchorage from June 30 July 22
- Posted .219 opponent batting average last season; .206 opp. avg with 2 outs
- Did not allow an earned run in 15 of 19 outings last season
- 14 MIKE JARVIS IF/OF JUNIOR 5-10 180 SAN DIEGO, CALIF.
- Went 20-for-30 on stolen base attempts over two years at Saddleback JC
- Two-time all-league selection at nearby Clairemont High
- Hit .297 with 18 extra-base hits over 75 career games at Saddleback
- Walked 30 times last season against just 31 strikeouts

- 18 JOE FITZHUGH · C · SOPHOMORE · 6-2 · 185 · LAS VEGAS, NEV
- Appeared in 14 games in 2018 with seven starts at catcher as a true freshman
- Hit first career home run at Air Force on April 8
- •Threw out a pair of runners last season
- Ranked as No. 1 catcher among class of 2017 high school players in Nevada
- 20 MICHAEL PAREDES IF/RHP FRESHMAN 5-11 178 SAN DIEGO, CALIF
- Two-time San Diego City Player of the Year at San Diego HS
- Hit .382 while owning a 2.02 earned run average at San Diego HS
   Three-time Team MVP at SDHS, all-CIF second team in 2018
- •No. 140 ranked player among class of 2018 high school players in California

#### 21 BRIAN LEONHARDT · IF/LHP · FRESHMAN · 6-2 · 190 · SAN DIEGO CALIF.

- Two-time all-CIF selection at Eastlake High School
- Hit .415 with 5 HR while owning an 11-1 record on the mound during senior season
- Three-time Metro-Mesa All-League honoree

#### No. 72 ranked player among class of 2018 high school players in California

#### 22 JADEN FEIN • OF • FRESHMAN • 6-3 • 202 • SIMI VALLEY, CALIF.

- Member of 15U USA Baseball National Team that won goald at COPABE Pan-American Games Named to all-academic team during high school career
- No. 9 ranked outfielder among class of 2018 high school players in California
- No. 45 ranked player among class of 2018 high school players in California

#### 23 CHAD BIBLE • OF • SENIOR • 6-1 • 225 • VALENCIA, CALIF.

- 2018 All-Mountain West Second Team selection
- One of two players last season to earn multiple MW Player of the Week awards
- Participated in 2018 Alaska Baseball League Home Run Derby
- Finished 6th in MW with nine home runs, 13th with 42 RBIs, and 20th with .327 BA

#### 25 NOAH KAAGAN • OF • FRESHMAN • 6-1 • 208 • SAN DIEGO, CALIF.

- Hit .282 with 10 home runs over 87 varisty games at Rancho Bernardo HS
- Earned all-academic status during high school career
- No. 55 ranked player among class of 2018 high school players in California

#### 30 DANIEL RITCHESON · RHP · SOPHOMORE · 6-4 · 205 · NORTHRIDGE, CALIF.

- Did not pitch after April 7 of last season due to injury
- Pitched three innings of one-hit relief against eventual national runner up Arkansas
- Drafted by Toronto in 23rd round of 2017 MLB Draft
- Recorded seven strikeouts against Air Force on April 7 in five innings pitched

#### 33 CHRISTIAN WINSTON • LHP • SOPHOMORE • 6-5 • 180 • BARSTOW, CALIF

- Did not allow a run in 10 of his 14 appearances in 2018
- Did not allow more than two hits in any of his 14 outings last season
- Allowed only one extra-base hit last season
- Posted a 2.30 ERA over his last 15.2 innings pitched with Peninsula Oilers last season
- 35 AARON EDEN · RHP · FRESHMAN · 6-1 · 230 · LOS ANGELES, CALIF.
- First-Team All-Big 8 and Team MVP at Norco HS
- Went 10-1 with a 1.30 earned run average during senior season
- Led Big 8 conference with 78 strikeouts
- •No. 71 ranked player among class of 2018 high school players in California

#### 36 JACOB FLORES · LHP · SOPHOMORE · 6-4 · 210 · OXNARD, CALIF.

- Pitched 2 shutout innings in 2018 Alaska Baseball League Championship for Anchorage
- Held opponents scoreless in 11 of his 17 outings last season
- Posted a 1.69 ERA in non-conference play last season; 2.61 ERA at home in 2018
- Held opponents to a .148 batting average with two outs (4-for-27)

#### 39 TROY MELTON • RHP • FRESHMAN • 6-4 • 190 • ANAHEIM, CALIF.

- Recorded a 2.34 ERA with 48 strikeouts in 59.2 innings pitched during senior season
- Team MVP, Orange County All-Star, and North Hills League MVP in 2018
- Led Canyon HS to a pair of North Hills League Championships
- No. 215 ranked player among class of 2018 high school players in California

#### **BIO NOTES (continued)**

#### 41 DERON JOHNSON · C · FRESHMAN · 6-0 · 190 · POWAY, CALIF.

- Hit .336 with 24 RBIs as a senior at Poway HS in 2018
- Played catcher and first base for Poway HS
- His father, Deron, played baseball at San Diego State in 1985 and 1986

#### 42 TRE BROWN · RHP · JUNIOR · 6-3 · 170 · SAN DIEGO, CALIF

- Alaska Baseball League All-Star last summer; 2-1, 1.45 ERA in 14 appearances
- •Did not allow a run in 10 of his 14 appearances last summer
- •Made two appearances last season, both against UC Irvine
- One of four players on the roster from Eastlake HS (Schmitt, Escobedo, Leonhardt)

#### 44 CODY RAWSON • C • FRESHMAN • 6-0 • 185 • FONTANA, CALIF.

- •Two-time all-Baseline League Second Team selction
- •Helped team reach semifinals of CIF tournament during sophomore season
- No. 185 ranked player among class of 2018 high school players in California

#### 47 JACOB CRUCE · IF · JUNIOR · 6-3 · 180 · BENTWOOD, CALIF.

- Led San Joaquin Delta College to CCCAA State Championship; team-high 11 HRs
- Finished second on 2018 SJDC team with 59 RBIs
- Recorded a pair of multi-homer games last season
- Opened 2018 season with a 17-game hitting streak

#### 48 JUSTIN GOOSSEN-BROWN · RHP · SENIOR · 6-2 · 190 · SAN DIEGO, CALIF.

- Threw SDSU's only complete games last season (May 12 vs. San Jose State)
- •4-0 with 2.30 ERA and 205 opponent batting average in home games last season
- Owned a 2.51 ERA as a reliever last season
- Became first Aztec since 2015 to have 10 K's and 0 BB's in a game (vs. Michigan 2/26/18)

### Batting 45 AT NEW MEXICO (MAR 23, 2019)

TEAM GAME-HIGHS

AT BATS:

HIT BATTERS:

RUNS SCORED:	19	AT NEW MEXICO (MAR 23, 2019)
Hirts:	20	AT NEW MEXICO (MAR 23, 2019)
RBIs:	18	AT NEW MEXICO (MAR 23, 2019)
DOUBLES:	4	(6 GAMES )
TRIPLES:	2	vs Seattle (Mar 17, 2019)
Home runs:	2	(3 Games)
Total bases:	32	AT NEW MEXICO (MAR 23, 2019)
Walks:	9	vs UC Irvine (Feb 19, 2019)
	9	vs Texas Tech (Mar 05, 2019)
S TRIKEOUTS:	14	vs Texas Tech (Mar 05, 2019)
Sac hits:	2	vs Seattle (Mar 15, 2019)
	2	AT LMU (3/19/2019)
Sac flies:	3	AT CSUN (MAR 12, 2019)
STOLEN BASES:	4	vs San Francisco (Feb 16, 2019)
HIT BY PITCH:	4	vs Nevada (Mar 09, 2019)
-	4	at Nevada (Apr 05, 2019)
CAUGHT STEALING:	2	VS UC IRVINE (FEB 19, 2019)
	2	vs Utah (Feb 22, 2019)
RUNNERS LOB:	13	vs Texas Tech (Mar 05, 2019)
	13	vs Texas Tech (Mar 06, 2019)
Hit into DP:	2	(8 games )
_	Fielding	
Putouts:	30	vs Nevada (Mar 10, 2019)
	30	vs Seattle (Mar 15, 2019)
Assists:	18	vs Fresno State (Mar 29, 2019)
Errors:	5	vs Fresno State (Mar 31, 2019)
<b>D</b>	5	at Nevada (Apr 05, 2019)
PASSED BALLS:	4	vs Nevada (Mar 09, 2019)
DPs turned:	3	(4 games )
	Pitching	
INNINGS PITCHED:	10.0	vs Nevada (Mar 10, 2019)
D	10.0	vs Seattle (Mar 15, 2019)
RUNS ALLOWED:	13	AT NEW MEXICO (MAR 24, 2019)
Earned runs:	11	vs Texas Tech (Mar 06, 2019)
WALKS ALLOWED:	10	vs Texas Tech (Mar 06, 2019)
Strikeouts:	17	vs San Francisco (Feb 15, 2019)
HITS ALLOWED:	15	vs Nevada (Mar 10, 2019)
	4	(3 Games)
TRIPLES ALLOWED:	1	(4 Games)
Doubles allowed: Triples allowed: Homers allowed:	1	(4 Games) (3 Games)
TRIPLES ALLOWED:	1	(4 Games)

#### INDIVIDUAL GAME-HIGHS BATTING At bats: FITZHUGH, JOE AT NEW MEXICO (MAR 23, 2019) RUNS SCORED: (4 GAMES RBIS ESCOBEDO, JULIAN VS SAN FRANCISCO (FEB 15, 2019 RUDICK, MATT VS SEATTLE (MAR 17, 2019) DOUBLES: (3 GAMES TRIPLES: 9 GAMES (1) Gomes (1) Cames SCHMITT, Casey vs Seattle (Mar 17, 2019) FITZHUGH, JOE AT NEW MEXICO (Mar 23, 2019) JARVIS, Mike vs Tekas Tech (Mar 06, 2019) ECCOPEDO Lunum Mar 2000 Home runs: TOTAL BASES: WALKS: ESCOBEDO, JULIAN VS NEVADA (MAR 10, 2019 STRIKEOUTS: SAC HITS: 15 GAMES SAC FLIES: FITZHUGH, JOE (MAR 31, 2019 ARMENTA, ANGELO VS SAN FRANCISCO (FEB 16, 2019 STOLEN BASES JARVIS, Mike vs Arizona (Mar 25, 2019) (3 Games) HIT BY PITCH: Caught stealing JOHNSON, DERON VS SEATTLE (MAR 17, 2019 RUNNERS LOB FIELDING FITZHUGH, JOE VS SAN FRANCISCO (FEB 15, 2019) MAEKAWA, JACOB VS SAN DIEGO (FEB 26, 2019) JARVIS, MIKE VS TEXAS TECH (MAR 06, 2019) JARVIS, MIKE AT NEW MEXICO (MAR 23, 2019) PUTOUTS Assists: LEONHARDT, BRIAN VS TEXAS TECH (MAR 06, 2019) ERRORS: EDEN, AARON VS SEATTLE (MAR 05, 2019 EDEN, AARON VS SEATTLE (MAR 15, 2019 LEONHARDT, BRIAN AT NEW MEXICO (MAR 22, 2019 ORR, RYAN VS NEVADA (MAR 09, 2019) PASSED BALLS: Pitching 8.0 GOOSSEN-BROWN, Justin at Nevada (Apr 06, 2019) GOOSSEN-BROWN, Jus vs Seattle (Mar 16, 2019) BOYER, Logan at Air Force (Mar 01, 2019) INNINGS PITCHED: RUNS ALLOWED: EARNED RUNS: SCHMITT, CASEY AT NEW MEXICO (MAR 24, 2019) WALKS ALLOWED: GAMES BOYER, LOGAN VS SAN FRANCISCO (FEB 15, 2019) SEN-BROWN, Jus at New Mexico (Mar 23, 2019) EDEN, Aaron (at Nevada Apr 05, 2019) STRIKFOUTS: G00 HITS ALLOWED: DOUBLES ALLOWED: **3** GAMES TRIPLES ALLOWED: (4 GAMES BOYER, Logan vs San Francisco (Feb 15, 2019) Ritcheson, Daniel (at Oregon State Apr 03, 2019) PYATT, Harrison vs Nevada (Mar 09, 2019) Homers allowed: WILD PITCHES:

			NU	MERICA	L ROST	ER		ALPHABETICAL	
No.	Name	Pos.	B-T	Ht.	Wt.	Yr.	Hometown / Last School	12 David Alamillo	IF
1	Julian Escobedo	OF	L-L	5-11	175	Jr.	San Diego, Calif. / Eastlake HS	6 Angelo Armenta	IF
2	Ryan Orr	C	R-R	5-10	170	Jr.	San Diego, Calif. / La Costa Canyon HS	23 Chad Bible	OF RHP
3	Jacob Maekawa	IF	R-R	5-9	170	Jr.	Mililani, Hawai'i / Mid-Pacific Institute /	15 Logan Boyer 42 Tre Brown	RHP
5	Devyn Lopez	IF	R-R	5-8	165	Fr.	San Bernadino, Calif. / Cajon HS	47 Jacob Cruce	IF
6	Angelo Armenta	IF	S-R	5-10	190	R-Sr.	Monrovia, Calif. / USC	35 Aaron Eden	IF
8	Casey Schmitt	IF/RHP	R-R	6-2	200	So.	San Diego, Calif. / Eastlake HS	1 Julian Escobedo	OF
9	Matt Rudick	OF	L-L	5-9	170	So.	San Diego, Calif. / Scripps Ranch HS	22 Jaden Fein	OF
10	Adrian Mardueno	RHP	R-R	5-10	170	Jr.	Upland, Calif. / Upland HS	18 Joe Fitzhugh 36 Jacob Flores	C LHP
12	David Alamillo	IF	R-R	6-0	160	Fr.	Bakersfield, Calif. / Centennial HS	48 Justin Goossen-Brown	RHP
13	Casey O'Sullivan	RHP	R-R	6-2	185	So.	San Diego, Calif. / Valhalla HS	14 Mike Jarvis	IF
14	Mike Jarvis	IF	R-R	5-10	180	Jr.	San Diego, Calif. / Saddleback College	41 Deron Johnson	C
15	Logan Boyer	RHP	R-R	6-3	215	Jr.	Chandler, Ariz. / Hamilton HS	25 Noah Kaagan	OF
18	Joe Fitzhugh	C	R-R	6-2	185	So.	Las Vegas, Nev. / Arbor View HS	21 Brian Leonhardt 5 Devyn Lopez	LHP/IF IF
20	Michael Paredes	RHP/IF	R-R	5-11	178	Fr.	San Diego, Calif. / San Diego HS	3 Jacob Maekawa	IF
21	Brian Leonhardt	LHP/IF	L-L	6-2	190	Fr.	San Diego, Calif. / Eastlake HS	10 Adrian Mardueno	RHP
22	Jaden Fein	OF	R-R	6-3	202	Fr.	Simi Valley, Calif. / Royal HS	39 Troy Melton	RHP
23	Chad Bible	OF	R-R	6-1	202	R-Sr.	Valencia, Calif. / College of the Canyons	13 Casey O'Sullivan	RHP
25 25		OF		6-1	208	Fr.		2 Ryan Orr	( DUD /IF
	Noah Kaagan		R-R				San Diego, Calif. / Rancho Bernardo HS	20 Michael Paredes 31 Harrison Pyatt	RHP/IF RHP
28	Brad Wegman	RHP	R-R	6-3	205	R-Sr.	Temecula, Calif. / USC	44 Cody Rawson	KIII (
30	Daniel Ritcheson	RHP	R-R	6-4	205	So.	Northridge, Calif. / Alemany HS	30 Daniel Ritcheson	RHP
31	Harrison Pyatt	RHP	R-R	6-5	220	Sr.	Corona, Calif. / Esperanza HS	9 Matt Rudick	OF
33	Christian Winston	LHP	L-L	6-5	180	So.	Barstow, Calif. / Barstow HS	8 Casey Schmitt	IF/RHP
35	Aaron Eden	RHP	R-R	6-1	230	Fr.	Los Angeles, Calif. / Norco HS	28 Brad Wegman	RHP
36	Jacob Flores	LHP	L-L	6-4	210	So.	Oxnard, Calif. / Rio Mesa HS	33 Christian Winston	LHP
39	Troy Melton	RHP	R-R	6-4	190	Fr.	Anaheim, Calif. / Canyon HS	BREAKDOWN Returning Letterwinners	16
41	Deron Johnson	C	L-R	6-0	190	Fr.	Poway, Calif. / Poway HS	Newcomers	
42	Tre Brown	RHP	R-R	6-3	170	Jr.	San Diego, Calif. / Eastlake HS	Hometown California	27
44	Cody Rawson	C	R-R	6-0	185	Fr.	Fontana, Calif. / Damien HS	San Diego County Nevada	1
47	Jacob Cruce	IF	L-R	6-3	180	Jr.	Bentwood, Calif. /San Joaquin Delta JC	Hawaii Arizona	
48	Justin Goossen-Brown	RHP	L-R	6-2	190	R-Sr.	Sherman Oaks, Calif. / L.A. Valley JC	Class Freshmen	
DD	ONUNCIATION GUI	)E			C		G STAFF	Sophomore	

#### **PRONUNCIATION GUIDE**

#### **COACHING STAFF**

 Position
 3

 LHP
 3

 RHP
 12

Transfer ...... 6

#1 Julian Escobedo - ess-ko-BAY-doe	Head Coach	Mark Martinez
	Pitching Coach	
	Assistant Coach/Recruiting Coordinator	
	Volunteer Assistant Coach	
#20 Michael Paredes - Pa-ray-days	Director of Player Development	· · ·
#21 Brian Leonhardt - lee-in-heart	Graduate Assistant	
	Graduate Assistant	
#25 Noull Ruuguli - Ruy-yoli		

# HEAD COACH MARK MARTINEZ



#### Fifth Season (as head coach, 14th overall at SDSU) Alma Mater: Mesa State '84

		Ove	rall		М	W		
Year		W	L	Pct.	W	L	Pct.	Finish
1984-88 (Asst (	@ Mesa State)	147	80	.648				
1989-2005 (As	st @ New Mexico)	467	491	.487	104	81	.562	
2006-14 (Asst (	@ SDSU)	273	267	.506	125	101	.553	
2015	!*	41	23	.641	19	10	.655	2
2016		21	38	.356	11	19	.367	6
2017	!*	42	21	.667	20	10	.667	2
2018	!*	39	21	.650	18	12	.600	2
2019		21	15	.563	7	6	.538	
Total (HC)		164	119	.579	75	57	.568	
	* Mo	ountain W	est Tou	nament	Champio	nship (3	)	
					pearance			

Mark Martinez heads into his fifth season as head coach and 14th at SDSU in 2019 after being named the late Tony Gwynn's successor on August 20, 2014.

During his fourth season as head coach in 2018, Martinez became the fastest head coach in Mountain West history to win three conference championships. In 2017, Martinez logged his 100th win as head coach and became the fastest head coach in program history to reach the century mark.

Martinez led SDSU to a 39-21 performance in 2018, leaving the Aztecs as one of 13 teams in the nation to have won 39 or more games four times in the past five years. Since the start of the 2014 season — Martinez's final year as SDSU's head assistant coach under Gwynn — the Aztecs have recorded 185 wins, the most among all Division I California programs.

San Diego State will enter the 2019 season as the only team in Division I baseball with five conference tournament championships in the last six seasons. SDSU is one of 18 programs in the nation to have played in five NCAA Regionals in the last six years and one of just two programs in California, joined by only Cal State Fullerton. Statistically, the Aztecs are one of just nine teams to have hit .300 or better in each of the last two seasons and will enter 2019 having led the MW in earned run average in back-to-back seasons.

Martinez, who has been a part of 1,030 collegiate baseball wins since starting his coaching career in 1984, enters his fifth season as a head coach with a record of 143-103 (.581). Under his watch, SDSU has reached its highest academic progress rate, highest team grade point average, and highest total of scholar-athletes in its 82-year history. Last April, Martinez received the Center for Community Solutions Champions Award, recognizing his efforts in starting healthy relationships and consent education training with SDSU baseball student-athletes and coaches.

Fifteen Aztecs have been selected by the MLB First-Year Player draft and 10 Aztecs have been named Mountain West scholar athletes (3.5 GPA or better) since 2015. Martinez has also directed 21 student-athletes to all-MW honors over the last four seasons, including back-to-back MW Pitchers of the Year (Brett Seeburger – 2017, Garrett Hill – 2018) and 2017 MW Player of the Year Danny Sheehan.

Martinez entered the start of his head coaching career with 31 years

of coaching experience as an assistant coach, split between nine years on Gwynn's Aztec staff (2006–2014), 17 years at New Mexico (1989–2005), and five seasons at his alma mater Mesa State (1984–1988). With Gwynn, Martinez helped SDSU end an 18-year drought from the NCAA postseason with an appearance in 2009.

He has also helped build an academic program that saw the highest APR in the history of the program last season, as well as the most scholar-athletes and highest team GPA in the history of the program.

Martinez has had 42 players drafted in his time at San Diego State, and had seven of those draft picks make the major leagues (Stephen Strasburg, Addison Reed, Justin Masterson, Bruce Billings, Quintin Berry, Lance Zawadski, and Greg Allen).

In 2017, Martinez guided SDSU to a 42-21 record and a fourth conference title in the past five seasons. Statistically, his offense was among the national leaders in several categories while the defense set a school record for fielding percentage. He also helped produce the Mountain West Tony Gwynn Player of the Year (Danny Sheehan) and the league's Pitcher of the Year (Brett Seeburger). A total of six Aztecs earned all-conference honors while two (Sheehan, Tyler Adkison) were recognized as third-team All-Americans In his inaugural season at the helm of the Aztec program, Martinez saw his team capture its third consecutive Mountain West Championship and earn a third straight berth in the NCAA Regionals.

The team's final 41-23 record marked the first time the Aztecs finished with back-to-back 40-win campaigns since the 1990 and 1991 seasons. Seven Aztecs earned all-league honors and the team produced a Freshman All-American, three All-West Region selections, three members of the NCAA Regional all-tournament team and five athletes on the conference championship all-tourney team including the MVP for the third year in a row. Four players (Bubba Derby, Steven Pallares, Mark Seyler, Ty France) were taken in the 2015 Major League draft as well. During the 2014 season, Martinez helped lead the Aztecs to their second consecutive conference championship. The overall 42-21 record was the best win percentage in 30 years of the program. The Aztecs also made their second consecutive regional, playing in Lafayette, Louisiana, as the No. 3 seed.

After the season, the 2014 Aztecs saw six players drafted (Michael Cederoth, Greg Allen, Brad Haynal, Tim Zier, Brandon Thomas and Justin Hepner) and saw another sign as an undrafted free agent (Evan Potter). Of the six players that signed after the 2014 season, only one (Cederoth) had been drafted before their time at San Diego State. In addition closer Michael Cederoth was also named a Baseball America First-Team All-American while third baseman Ty France was named a Baseball America Third Team All-American. Martinez was also an integral part of recruiting the 2014 recruiting class, which was ranked as the 19th-best freshman class in the country by Baseball America.

Martinez was hired as an assistant coach on July 28, 2005, arriving at SDSU after 17 years as an assistant at the University of New Mexico. His responsibilities included being in charge of the Aztec infielders and serving as SDSU's third base coach during games. In addition, is involved with the Aztec baseball camps and clinics, a series of seminars offered each winter and summer. During his tenure as a hitting and infield coach at New Mexico, Martinez was a key member in leading the Lobo offense that became one of the most prominent in the nation under his tutelage. New Mexico was ranked among the top 11 teams in the nation in hitting his final four seasons and the Lobos were ranked among the top 10 in batting, slugging, doubles, triples and homers in 2005. He also helped lead the Lobos to the 2000 Mountain West Conference regular-season title. Over his 17 seasons with New Mexico. he coached 47 all-conference selections and four conference players of the year. UNM also produced eight All-Americans, four freshman All-Americans and four Academic All-Americans during that span. In addition, 31 players were drafted in his 17 years at UNM.

Martinez came to New Mexico in 1988 after a five-year stint as an assistant coach at his alma mater, Mesa State College in Grand Junction, Colo. He was an assistant there from 1984-88. Martinez played shortstop at Mesa State from 1982-84, earning all-conference and all-district honors as a senior. He received his bachelor's degree in physical education in 1984. He completed his master's in sports administration from New Mexico in January 1990. In addition to his work with the Lobos, Martinez gained valuable experience in the summers of 1993 and 1994 as head coach of the Mat-su Miners in the Alaska Summer League.

Born Dec. 18, 1961, in Aurora, Colo., Martinez graduated from Longmont (Colo.) High School in 1980. He and wife, Jada Lucey Martinez, formerly UNM's associate athletic director for development, have two children: a daughter, Marissa, and a son, Cade

۸71		RECO	חם	WU	E٨	
AL	EC I	<b>VECU</b>	Kυ	VVΠ	ΕI	

AZTEC RECORD WHEN.	•••
Overall	
Current Streak	
Last 5	3-2
Last 10	
Mountain West	7-6, W2
MW at home	3-3, W1
MW on road	2-2, L1
Non-conference	14-10, L2
Pac-12	3-1, L1
Big West	
Home	
Road	
Following loss	9-7, L1
Following win	
February	
March	
April	
Μαγ	
June	
in California	,
in Nevada	,
in Colorado	
in New Mexico	
in Oregon	I-I, LI
vs RH starter	
vs LH starter Leading after 6	
Tied after 6	
Trailing after 6	
Leading after 7	
Tied after 7	'
Trailing after 7	,
Leading after 8	'
Tied after 8	
Trailing after 8	
Extra Innings	'
Walk-offs	
One-run games	
Aztecs score first	
Opponent scores first	8-11, L1
Shutouts	
Aztecs score less than 3	
Aztecs score 3-4	
Aztecs score 5+	
Aztecs hit HR	'
Series Openers	
Series Finales	
Midweeks	
on Sunday	
on Monday	
on Tuesday	
on Wednesday	
on Friday	
on Saturday	
Aztecs make no errors	
Aztecs outhit opponent	
Series record (weekend) Series sweeps (three games)	
series sweehs (iiiiee Anilies)	I-U, W/

				Ν	NONTH-B	Y-MON	ITH TE	AM BA	TTING							
Month	AVG	GP	W-L	AB	R	H	2B	3B	HR	RBI	TB	SLG%	BB	HBP	SO	OBP
February	.278	8	5-3	248	46	69	17	0	1	44	89	.359	44	8	56	.399
March	.287	19	10-9	656	122	188	31	9	12	107	273	.416	69	25	132	.370
April	.264	10	6-4	352	61	93	22	1	5	54	132	.375	34	12	63	.347
TOTAL	.279	38	22-16	1256	229	350	70	10	18	205	494	.393	147	45	251	.370

				ĺ	MONTH-B	Y-MON	TH TEAM PI	TCHING					
Month	ERA	W	L	CG	SHO	SV	IP	H	R	ER	BB	SO	B/Avg
February	3.38	5	3	0	0	2	72.0	57	33	27	38	94	.215
March	4.55	10	9	0	0	3	170.0	175	106	86	86	166	.271
<u>April</u>	3.99	6	4	0	0	1	88.0	81	47	39	52	86	.251
TOTAL	4.15	22	16	0	0	6	330.0	313	186	152	176	346	.254

					STA	RTERS/BI	JLLPEN				
Month	ERA	W	L	SV	IP	H	R	ER	BB	SO	B/Avg
Starters	3.90	9	9	-	161.2	154	81	70	67	142	.258
Bullpen	4.38	12	7	6	168.1	159	105	82	109	204	.250

				2019	W-L BY P(	OSITION (S	TARTS)						
PITCHER: 35 EDEN, Aaron 48 GOOSSEN-BROWN, Ju	8	(3-5) (7-1)		FIRST BASE: 21 LEONHAR 22 FEIN, Jad		32 5		(19-13) (2-3)	21 LEONHA 23 Bible, C	had	2 1		-2) -1)
31 PYATT, Harrison 8 SCHMITT, Casey 15 BOYER, Logan 28 WEGMAN, Brad	5 4 3 2	(3-2) (2-2) (2-1) (1-1)		SECOND BAS 3 MAEKAWA	, Jacob	17		(11-6)	CENTER FIEL 1 ESCOBED	0, Julian	37	(2)	1-16)
13 O'SULLIVÀN, Casey 21 LEONHARDT, Brian 20 PAREDES, Michael	2 2 1	(1-1) (2-0) (0-1)		14 JARVIS, N 5 Lopez, De Third Base:	evyn	12 8		(5-7) (5-3)	RIGHT FIELI 22 FEIN, Ja 14 JARVIS, 9 RUDICK,	den Mike	18 12 6	(10	-9) 0-2) -4)
10 MARDUEŃO, Adrian 30 RITCHESON, Daniel	1 1	(0-1) (0-1)		8 SCHMITT, 12 Alamillo 3 Maekawa	Casey ), David	32 4 1		(18-14) (3-1) (0-1)	12 ALAMILL	.0, David	1		4)  -1)
CATCHER: 18 FITZHUGH, Joe 2 ORR, Ryan 41 JOHNSON, Deron	21 15 1	(11-10 (9-6) (1-0)	)	SHORTSTOP: 6 ARMENTA,	, Angelo	37		(21-16)	23 BIBLE, C 8 Schmitt, 47 Cruce, 1	had , Casey Iacob	28 3 2	(2- (0-	8-10) -1) -2)
T JOINJON, DEION	I	(1-0)		LEFT FIELD: 9 RUDICK, N 14 JARVIS, N		31 3		(19-12) (2-1)	41 JOHNŚO 14 Jarvis, 21 Leonha	Mike	2 1 1	(0-	-1)  -1)  -1)
			•	2019 W-	L BY BATT	ING ORDE	R (STAR	(TS)					
LEADOFF:: 9 RUDICK, Matt	37	(21-16)	I	8 SCHMITT, Ca 2 ORR, Ryan	sey	1 1		(1-0) (0-1)	8TH SPOT: 22 FEIN, Jad	en	9	(3-	-6)
2ND SPOT: 1 ESCOBEDO, Julian 14 JARVIS, Mike 6 ARMENTA, Angelo 2 ORR, Ryan	20 11 4 2	(13-7) (5-6) (2-2) (1-1)		6TH SPOT: 23 BIBLE, Cha 21 LEONHARD 14 JARVIS, Mi 18 FITZHUGH,	Joe	12 9 7 3 2 1		(7-5) (4-5) (5-2) (0-3)	22 FEIN, Jad 2 ORR, Ryar 8 SCHMITT 18 FITZHUGH 12 ALAMILLO 14 JARVIS, N 1 ESCOBEDO	like	9 7 6 5 3 2 2 1	(5- (5- (1- (2- (0-	-6) -2) -2) -2) -2) -0) -2) -0)
3RD SPOT: 6 ARMENTA, Angelo 8 SCHMITT, Casey	26 11	(14-12) (7-4)		8 SCHMITT, C 12 ALAMILLO, 22 FEIN, Jade 41 JOHNSON, 1 ESCOBEDO,	asey David N Deron	2 1 1 1		(0-3) (2-0) (1-0) (1-0) (0-1) (1-0)	1 ESCOBEDO 41 JOHNSON 47 CRUCE, Jo 21 LEONHAR 9TH SPOT:	DT, Brian	1 1 1	(0-	-0)  -1) -0)
CLEANUP: 1 ESCOBEDO, Julian 8 SCHMITT, Casey 21 LEONHARDT, Brian 6 ARMENTA, Angelo 18 FITZHUGH, Joe 23 BIBLE, Chad	9 8 6 7 4 3	(5-4) (3-5) (3-3) (5-2) (2-2) (3-0)		7TH SPOT: 22 FEIN, Jade 8 SCHMITT, Co 18 FITZHUGH	n usey	8 75 4 3 3 2 1		(5-3) (2-5) (5-0) (3-1)	3 MAEKAWA 5 LOPEZ, De 22 FEIN, Jad 14 JARVIS, N 1 ESCOBEDO 12 ALAMILLO	like ), Julian ), David	18 8 5 2 2 1	(2- (0- (1-	1-7) -3) -0) -2) -0)
STH SPOT: 21 LEONHARDT, Brian 23 BIBLE, Chad 18 FITZHUGH, Joe 14 JARVIS, Mike 47 CRUCE, Jacob	17 10 4 3 1	(11-6) (6-4) (1-3) (2-1) (0-1)		2 ORR, Ryan 23 BIBLE, Cha 14 JARVIS, Mi 1 ESCOBEDO, 21 LEONHARD 41 JOHNSON,	T, Brian	3 3 2 1		(2-2) (1-2) (2-1) (0-2) (1-0)	2 ORR, Ryar	I	I	(0-	1-1)
,	•	11	•		RUNS SC	ORED BY I	NNING						
<u> </u>		1	2	3	4	5	6	7	8	9	EX	TOTAL	
San Diego State Opponents		30 14	20 17	34 17	32 35	21 18	38 13	14 20	32 28	6 22	2 2	227 186	

#### SCHEDULE/RESULTS

DATE	OPPONENT	<b>RESULT/TIME</b>	WP	LP	S	ATT	TOG	<u>W-L (CONF</u>
Feb. 15	San Francisco	W 8-4	BOYER (1-0)	ORNIDO (0-1)		1013	3:34	1-0
Feb. 16	San Francisco	L 8-9	WASHBURN (1-0)	SCHMITT (0-1)	STEELE (1)	1283	3:19	1-1
Feb. 17	San Francisco	W 6-3	WINSTON (1-0)	PHAM (0-1)	MARDUENO (1)	1283	3:49	2-1
Feb. 19	#NR/25 UC Irvine	W 9-3	O'SULLIVAN (1-0)	GARCIA (1-1)		427	3:25	3-1
Feb. 22	Utah%	W 3-2	O'SULLIVAN (2-0)	MACIVER (0-1)	SCHMITT (1)	967	3:12	4-1
Feb. 23	Oklahoma%	L 0-1	WILES (2-0)	PYATT (0-1)	RUFFCORN (3)	1643	3:06	4-2
Feb. 24	Kansas State%	W 10-7	GOOSSEN-BROWN (1-0)	BRENNAN (0-1)		1007	3:21	5-2
Feb. 26	San Diego	L 2-4	DOLAK (1-1)	O'SULLIVAN (2-1)	BROWN (1)	403	3:20	5-3
March 1	Air Force*	L 5-9	GILBERT (2-0)	BOYER (1-1)		105	2:43	5-4 (0-1)
March 3	Air Force*	CLD	-	-	-	-	-	-
March 5	#14/11 Texas Tech	L 1-5	<b>DALLAS (1-0)</b>	O'SULLIVAN (2-2)		405	3:36	5-5
March 6	#14/11 Texas Tech	L 9-12	FLOYD (2-1)	ESCOBEDO (0-1)	DOBBINS (1)	169	4:11	5-6
March 8	Nevada*	W 3-1	GOOSSEN-BROWN (2-0)	ANDERSON (3-1)	SCHMITT (2)	745	3:16	6-6 (1-1)
March 9	Nevada*	W 8-5	WINSTON (2-0)	SHARTS (2-2)	O'SULLIVAN (1)	431	3:28	7-6 (2-1)
March 10	Nevada*	L 5-6 (10)	BONNENFANT (2-1)	SCHMITT (0-2)	FORD (1)	391	4:04	7-7 (2-2)
March 12	CSUN	W 11-5	MARDUENO (1-0)	SODERSTEN (0-1)		338	3:33	8-7
March 15	Seattle U	W 6-5 (10)	O'SULLIVAN (3-2)	BILLIG (0-1)		543	4:08	9-7
March 16	Seattle U	W 12-8	PAREDES (1-0)	CHRISTIANSON (0-1)		681	3:35	10-7
March 17	Seattle U	W 11-5	SCHMITT (1-2)	JEMAL (0-3)		681	3:15	11-7
March 19	Loyola Marymount	L 1-5	BURGE (3-0)	MARDUENO (1-1)		439	2:37	11-8
March 22	New Mexico*	W 4-2	EDEN (1-0)	SLATEN (2-2)	O'SULLIVAN (2)	547	2:53	12-8 (3-2)
March 23	New Mexico*	W 19-3	GOOSSEN-BROWN (3-0)	GARLEY (4-1)		573	3:10	13-8 (4-2)
March 24	New Mexico*	L 4-13	SCHMITT (1-3)	COFFEY (2-2)	EMOND (5)	325	3:25	13-9 (4-3)
March 25	Arizona	W 6-4	<b>RITCHESON (1-0)</b>	WEEMS (2-2)		741	4:20	14-9
March 26	Cal Baptist	L 2-5	MCCARVEL (2-0)	PAREDES (1-1)	AMRHEIN (3)	295	2:29	14-10
March 29	Fresno State*	L 4-5	CARVAJAL (2-0)	FLORES (0-1)	ARIAS (5)	609	2:57	14-11 (4-4
March 30	Fresno State*	L 0-2		OOSSEN-BROWN (3-1)	ARIAS (6)	769	2:20	14-12 (4-5
March 31	Fresno State*	W 11-6	SCHMITT (2-3)	MITCHELL (1-4)		679	3:05	15-12 (5-5
April 2	#6/7 Oregon State	W 4-3	MARDUENO (2-1)	TWEEDT (1-2)		3268	3:09	16-12
April 3	#6/7 Oregon State	L 1-8	PFENNIGS (1-1)	RITCHESON (1-1)		3247	2:40	16-13
April 5	Nevada*	L 7-8	POWELL (1-0)	PAREDES (1-2)		546	3:17	16-14 (5-6
April 6	Nevada*	W 6-2	GOOSSEN-BROWN (4-1)			651	2:32	17-14 (6-6
April 7	Nevada*	W 11-3	MARDUENO (3-1)	GOMEZ (1-2)		691	3:06	18-14 (7-6
April 9	Loyola Marymount	W 4-2		FINKELNBURG (0-3)	SCHMITT (3)	291	2:48	19-14
April 12	Cal State Fullerton	W 6-1	GOOSSEN-BROWN (5-1)	BIBEE (4-5)		1955	3:14	20-14
April 13	Cal State Fullerton	W 13-7	LEONHARDT (1-0)	LUCKHAM (3-4)		1891	3:10	21-14
April 14	Cal State Fullerton	L 2-7	KNORR (3-2)	O'SULLIVAN (3-3)	BROWN (1)	1646	2:53	21-15
, April 16	#NR/21 UC Irvine	L 5-6	BOCKO (4-1)	PYATT (0-2)	RASHI (8)	412	3:32	21-16
April 18	Air Force*	6:00 p.m. PT (IP 2-0)						
April 19	Air Force	2:00 p.m. PT						
, April 19	Air Force*	6:00 p.m. PT						
April 20	Air Force*	1:00 p.m. PT						
April 23	San Diego	6:00 p.m. PT						
April 26	UNLV*	6:00 p.m. PT						
April 27	UNLV*	6:00 p.m. PT						
April 28	UNLV*	1:00 p.m. PT						
May 3	San Jose State*	6:00 p.m. PT						
May 4	San Jose State*	6:00 p.m. PT						
May 5	San Jose State*	1:00 p.m. PT						
May 6	BYU	6:00 p.m. PT						
May 10	Fresno State*	6:00 p.m. PT						
May 11	Fresno State*	6:00 p.m. PT						
May 12	Fresno State*	1:00 p.m. PT						
1147 I L		6:00 p.m. PT						
-								
May 16 May 17	New Mexico* New Mexico*	6:00 p.m. PT						

#### 2019 San Diego State Baseball Overall Statistics for San Diego State (as of Apr 16, 2019) (All games Sorted by Batting avg)

Record: 21-16 Home: 13-9 Away: 8-7 Conference: 7-6

Player	avg	gp-gs	ab	r	h	2b	3b	hr	rbi	tb	slg%	bb	hp	so	gdp	ob%	sf	sh	sb-att	ро	а	е	fld%
8 SCHMITT, Casey	.317	35-35	126	31	40	3	2	3	17	56	.444	19	6	25	2	.428	1	0	1-2	28	57	6	.934
21 LEONHARDT, Brian	.315	35-35	130	17	41	14	1	0	32	57	.438	10	1	21	2	.359	4	2	2-3	241	22	9	.967
9 RUDICK, Matt	.306	37-37	160	29	49	9	2	0	22	62	.388	14	5	18	1	.376	2	2	3-8	62	4	1	.985
6 ARMENTA, Angelo	.304	37-37	138	32	42	11	1	1	24	58	.420	24	7	24	5	.432	0	1	4-4	53	99	10	.938
23 BIBLE, Chad	.293	33-29	99	17	29	6	0	4	21	47	.475	14	7	28	4	.410	2	0	3-5	0	0	0	.000
1 ESCOBEDO, Julian	.257	37-37	144	25	37	6	0	4	26	55	.382	16	4	28	4	.345	1	3	7-11	76	5	2	.976
14 JARVIS, Mike	.238	34-28	101	20	24	5	2	2	16	39	.386	12	10	20	2	.374	0	1	5-5	60	35	4	.960
20 PAREDES, Michael	.500	1-0	2	1	1	1	0	0	1	2	1.000	0	0	1	0	.500	0	0	0-0	2	5	0	1.000
22 FEIN, Jaden	.291	28-23	86	16	25	4	1	3	14	40	.465	5	2	24	0	.344	0	2	0-0	61	2	2	.969
18 FITZHUGH, Joe	.250	22-21	68	15	17	6	0	1	15	26	.382	8	0	18	2	.313	4	0	1-1	180	14	4	.980
2 ORR, Ryan	.241	20-15	58	9	14	2	1	0	8	18	.310	9	1	8	0	.343	2	2	0-1	138	16	1	.994
3 MAEKAWA, Jacob	.236	22-18	55	7	13	0	0	0	3	13	.236	6	1	15	0	.313	2	1	1-2	30	48	4	.951
12 ALAMILLO, David	.208	16-5	24	2	5	0	0	0	1	5	.208	2	1	4	0	.296	0	1	0-0	3	5	2	.800
5 LOPEZ, Devyn	.207	13-8	29	3	6	0	0	0	2	6	.207	4	0	6	1	.303	0	1	1-1	19	22	1	.976
41 JOHNSON, Deron	.118	10-3	17	3	2	0	0	0	1	2	.118	4	0	5	1	.286	0	0	0-0	18	2	0	1.000
47 CRUCE, Jacob	.100	7-2	10	0	1	0	0	0	0	1	.100	0	0	4	0	.100	0	0	0-0	3	1	0	1.000
Totals	.277	37	1247	227	346	67	10	18	203	487	.391	147	45	249	24	.369	18	16	28-43	986	378	55	.961
Opponents	.255	37	1229	186	313	55	6	16	157	428	.348	174	35	345	36	.359	16	22	40-54	968	357	38	.972

LOB - Team (278), Opp (305). DPs turned - Team (45), Opp (30). CI - Team (1), FITZHUGH 1. IBB - Team (4), BIBLE 2, ESCOBEDO 2, Opp (7). Picked off - LEONHARDT 2, ESCOBEDO 2, FEIN 1, D. LOPEZ 1, ALAMILLO 1.

#### (All games Sorted by Earned run avg)

Player	era	w-l	app gs	cg	sho	sv	ip	h	r	er	bb	so	2b	Зb	hr l	b/avg	wp	hp	bk s	fa s	sha
10 MARDUENO, Adrian	1.40	3-1	17 1	0	0/0	1	38.2	17	9	6	19	43	4	1	0	.138	3	2	1	1	4
35 EDEN, Aaron	2.84	2-0	12 8	0	0/0	0	50.2	56	18	16	13	29	8	1	1	.286	2	3	0	3	4
48 GOOSSEN-BROWN, Jus	2.85	5-1	13 8	0	0/0	0	53.2	48	21	17	13	47	7	2	1	.241	3	8	0	2	2
39 MELTON, Troy	0.00	0-0	2 0	0	0/0	0	1.1	3	1	0	0	2	0	0	0	.429	0	2	0	0	0
20 PAREDES, Michael	4.45	1-2	11 1	0	0/0	0	28.1	30	18	14	7	35	7	0	5	.261	5	0	0	1	2
36 FLORES, Jacob	4.50	0-1	14 0	0	0/0	0	20.0	22	14	10	18	25	3	0	1	.289	3	2	0	1	1
31 PYATT, Harrison	4.50	0-2	55	0	0/0	0	16.0	8	10	8	14	17	3	0	1	.151	5	7	0	0	1
15 BOYER, Logan	4.61	1-1	4 3	0	0/0	0	13.2	10	7	7	11	22	4	0	2	.204	0	2	0	0	0
8 SCHMITT, Casey	4.76	2-3	12 4	0	0/0	3	28.1	30	20	15	10	29	7	0	0	.270	4	2	0	2	2
13 O'SULLIVAN, Casey	4.94	3-3	17 2	0	0/0	2	27.1	26	17	15	20	37	4	0	1	.265	5	2	0	3	4
33 WINSTON, Christian	6.75	2-0	14 0	0	0/0	0	16.0	23	15	12	14	16	2	0	2	.354	3	2	0	0	1
30 RITCHESON, Daniel	7.13	1-1	10 1	0	0/0	0	17.2	15	17	14	20	26	2	0	0	.231	10	1	0	1	1
28 WEGMAN, Brad	7.20	0-0	22	0	0/0	0	5.0	6	5	4	3	5	2	1	0	.300	1	1	0	1	0
21 LEONHARDT, Brian	8.18	1-0	62	0	0/0	0	11.0	18	10	10	9	12	2	1	1	.375	3	0	0	1	0
1 ESCOBEDO, Julian	36.00	0-1	1 0	0	0/0	0	1.0	1	4	4	3	0	0	0	1	.250	1	1	0	0	0
Totals	4.16	21-16	37 37	0	0/0	6	328.2	313	186	152	174	345	55	6	16	.255	48	35	1	16	22
Opponents	5.30	16-21	37 37	0	2/2	11	322.2	346	227	190	147	249	67	10	18	.277	36	45	1	18	16

PB - Team (18), ORR 10, FITZHUGH 7, D. JOHNSON 1, Opp (9). Pickoffs - Team (5), FITZHUGH 2, FLORES 1, BOYER 1, PYATT 1, Opp (7). SBA/ATT - FITZHUGH (19-26), ORR (17-23), EDEN (7-10), MARDUENO (7-8), GOOSSEN-BROW (4-5), RITCHESON (4-4), M. PARE (3-4), FLORES (3-4), SCHMITT (4-4), WINSTON (2-4), BOYER (2-4), PYATT (2-3), D. JOHNSON (3-3), C.O'SULLIVAN (1-3), LEONHARE (1-1).

#### 2019 San Diego State Baseball Conference statistics for San Diego State (as of Apr 08, 2019) (Conference games only Sorted by Batting avg)

I		1				21	<b>.</b>	<b>.</b>	<b>b</b> .:		-1-0/	<b>b b</b>	<b>b</b>	~~ ~	- 4 -	ob%	c.f	ch	sb-att	ро	а		fld%
Player	avg	gp-gs	ab	r	h	20	30	nr	rbi	tb		bb	np										
6 ARMENTA, Angelo	.353	13-13	51	11	18	4	1	1	12	27	.529	7	2	8	3	.450	0	0	1-1	18	44	4	.939
8 SCHMITT, Casey	.319	13-13	47	14	15	1	0	1	5	19	.404	10	1	10	2	.448	0	0	0-1	10	25	3	.921
9 RUDICK, Matt	.288	13-13	59	12	17	2	1	0	9	21	.356	4	2	9	1	.348	1	0	0-1	25	1	1	.963
21 LEONHARDT, Brian	.278	13-13	54	5	15	4	0	0	8	19	.352	2	0	9	0	.304	0	0	1-1	111	7	5	.959
14 JARVIS, Mike	.262	12-12	42	8	11	3	1	0	5	16	.381	2	6	11	1	.380	0	0	1-1	28	21	1	.980
1 ESCOBEDO, Julian	.231	13-13	52	5	12	2	0	0	7	14	.269	2	1	7	2	.268	1	2	1-1	21	1	1	.957
12 ALAMILLO, David	.500	4-1	4	1	2	0	0	0	1	2	.500	0	0	0	0	.500	0	1	0-0	0	0	1	.000
20 PAREDES, Michael	.500	1-0	2	1	1	1	0	0	1	2	1.000	0	0	1	0	.500	0	0	0-0	2	1	0	1.000
22 FEIN, Jaden	.357	9-7	28	6	10	3	1	1	6	18	.643	0	0	8	0	.357	0	1	0-0	7	0	2	.778
18 FITZHUGH, Joe	.346	8-8	26	8	9	3	0	1	8	15	.577	2	0	7	0	.367	2	0	1-1	51	4	2	.965
5 LOPEZ, Devyn	.250	4-2	8	1	2	0	0	0	0	2	.250	1	0	1	0	.333	0	0	1-1	7	4	0	1.000
23 BIBLE, Chad	.219	10-9	32	7	7	0	0	3	8	16	.500	5	2	10	3	.359	0	0	1-1	0	0	0	.000
2 ORR, Ryan	.217	7-5	23	5	5	1	0	0	1	6	.261	5	0	3	0	.357	0	0	0-0	56	6	1	.984
47 CRUCE, Jacob	.167	3-1	6	0	1	0	0	0	0	1	.167	0	0	2	0	.167	0	0	0-0	0	0	0	.000
41 JOHNSON, Deron	.167	4-1	6	1	1	0	0	0	0	1	.167	0	0	3	0	.167	0	0	0-0	0	0	0	.000
3 MAEKAWA, Jacob	.118	7-6	17	2	2	0	0	0	1	2	.118	1	1	5	0	.200	1	0	0-0	9	14	1	.958
Totals	.280	13	457	87	128	24	4	7	72	181	.396	41	15	94	12	.355	5	4	7-9	347	144	23	.955
Opponents	.262	13	447	65	117	29	2	4	55	162	.362	44	15	111	14	.346	3	11	17-19	345	140	17	.966

Record: 7-6 Home: 3-3 Away: 4-3 Conference: 7-6

LOB - Team (90), Opp (108). DPs turned - Team (17), Opp (14). IBB - Team (2), BIBLE 1, ESCOBEDO 1, Opp (3). Picked off - FEIN 1.

#### (Conference games only Sorted by Earned run avg)

Player	era	w-I	app gs	cc	sho	sv	ip	h	r	er	bb	so	2b	3b	hr l	b/avg	wp	hp	bk s	fa s	sha
48 GOOSSEN-BROWN, Jus	2.56	3-1	5 4		0/0	0	31.2	28	10	9	7	28	5	2	1	.241	0	6	0	2	1
35 EDEN, Aaron	4.22	1-0	4 4	C	0/0	0	21.1	27	10	10	7	17	6	0	0	.318	1	1	0	1	4
30 RITCHESON, Daniel	0.00	0-0	2 0	C	0/0	0	2.2	2	0	0	2	2	0	0	0	.222	1	0	0	0	0
39 MELTON, Troy	0.00	0-0	1 0	(	0/0	0	1.0	2	0	0	0	1	0	0	0	.400	0	1	0	0	0
13 O'SULLIVAN, Casey	2.16	0-0	51	(	0/0	2	8.1	9	3	2	3	8	1	0	1	.273	1	1	0	0	0
10 MARDUENO, Adrian	2.61	1-0	6 0	(	0/0	0	10.1	6	4	3	7	12	2	0	0	.171	0	0	0	0	1
31 PYATT, Harrison	3.38	0-0	1 1	(	0/0	0	5.1	2	4	2	4	7	2	0	0	.118	3	3	0	0	1
36 FLORES, Jacob	3.38	0-1	3 (	(	0/0	0	5.1	4	2	2	3	8	0	0	1	.211	1	0	0	0	1
20 PAREDES, Michael	3.72	0-1	4 0	(	0/0	0	9.2	10	8	4	4	10	5	0	1	.244	1	0	0	0	2
8 SCHMITT, Casey	7.30	1-2	4 2	. (	0/0	1	12.1	16	12	10	1	10	3	0	0	.296	2	2	0	0	1
33 WINSTON, Christian	7.71	1-0	4 (	(	0/0	0	4.2	7	7	4	4	4	2	0	0	.350	1	0	0	0	0
15 BOYER, Logan	15.00	0-1	1 1	(	0/0	0	3.0	4	5	5	2	4	3	0	0	.308	0	1	0	0	0
Totals	3.97	7-6	13 13	; (	0/0	3	115.2	117	65	51	44	111	29	2	4	.262	11	15	0	3	11
Opponents	5.24	6-7	13 13	. (	) 1/1	4	115.0	128	87	67	41	94	24	4	7	.280	10	15	0	5	4

PB - Team (8), ORR 6, FITZHUGH 2. Pickoffs - Team (1), PYATT 1, Opp (1). SBA/ATT - ORR (9-10), FITZHUGH (8-9), EDEN (3-4), MARDUENO (4-4), GOOSSEN-BROW (3-4), SCHMITT (2-2), M. PAREDES (2-2), BOYER (1-1), WINSTON (1-1), PYATT (1-1).

#### 2019 San Diego State Baseball Team Game-by-Game for San Diego State (as of Apr 17, 2019) Batting (All games)

Date	Opponent	ab	r	h	rbi	2b	3b	hr	tb	bb	ibb	sb	CS	hbp	sac	sf	gdp	k	ро	а	е	lob	avg
Feb 15	SAN FRANCISCO	32	8	8	8	1	0	1	12	6	0	1	0	2	0	0	1	5	27	5	0	8	.250
Feb 16	SAN FRANCISCO	37	8	14	8	4	0	0	18	4	0	0	1	1	1	1	0	5	27	8	2	9	.319
Feb 16	SAN FRANCISCO	31	6	10	6	3	0	0	13	7	0	4	0	0	0	0	1	6	27	9	0	8	.320
Feb 19	UC IRVINE	29	9	10	9	4	0	0	14	9	1	1	2	0	1	1	0	8	27	11	1	7	.326
Feb 22	UTAH	27	3	6	2	1	0	0	7	2	0	2	2	0	1	0	2	5	27	7	2	3	.308
Feb 23	OKLAHOMA	31	0	5	0	1	0	0	6	4	0	1	0	0	0	0	0	12	27	8	1	8	.283
Feb 24	KANSAS STATE	31	10	12	9	2	0	0	14	7	0	1	1	2	0	1	2	7	27	10	0	7	.298
Feb 26	SAN DIEGO	30	2	4	2	1	0	0	5	5	0	0	1	3	0	0	0	8	27	16	2	9	.278
*Mar 01	at Air Force	36	5	10	4	1	1	0	13	2	0	1	1	0	0	0	0	10	24	6	1	6	.278
Mar 05	TEXAS TECH	30	1	8	1	0	0	0	8	9	0	1	1	1	0	1	0	14	27	10	1	13	.277
Mar 06	TEXAS TECH	38	9	13	9	2	1	1	20	8	0	1	0	1	1	1	0	4	27	15	2	13	.284
*Mar 08	NEVADA	27	3	5	3	2	1	0	9	4	0	1	0	2	1	1	0	5	27	12	2	8	.277
*Mar 09	NEVADA	29	8	8	5	2	0	0	10	6	0	0	0	4	0	1	2	2	27	12	2	8	.277
*Mar 10	NEVADA	41	5	13	5	0	0	2	19	5	0	0	0	0	1	0	1	9	30	10	1	12	.281
Mar 12	at CSUN	35	11	11	9	4	1	1	20	2	0	1	1	2	0	3	0	8	27	9	2	4	.283
Mar 15	SEATTLE	35	6	10	5	0	1	0	12	5	1	0	1	3	2	1	1	8	30	9	4	11	.283
Mar 16	SEATTLE	35	12	12	10	1	0	0	13	5	0	0	1	2	1	0	1	6	27	9	4	7	.287
Mar 17	SEATTLE	37	11	15	11	4	2	1	26	4	0	0	0	1	1	1	1	2	27	11	2	9	.294
Mar 19	at LMU	29	1	5	1	0	0	1	8	2	0	0	0	2	2	0	0	3	24	13	0	7	.289
*Mar 22	at New Mexico	34	4	8	4	0	1	1	13	2	0	1	0	0	1	0	1	10	27	11	3	6	.286
*Mar 23	at New Mexico	45	19	20	18	4	1	2	32	3	0	0	0	2	1	1	0	7	27	12	0	6	.296
*Mar 24	at New Mexico	38	4	13	4	4	0	0	17	0	0	1	0	0	0	0	2	6	24	15	3	7	.299
Mar 25	ARIZONA	33	6	9	6	2	0	1	14	4	0	2	0	3	1	0	0	6	27	9	1	11	.297
Mar 26	CALIFORNIA BAPTIST	34	2	7	2	0	0	1	10	2	0	1	0	0	0	0	0	11	27	10	0	7	.294
*Mar 29	FRESNO STATE	36	4	7	2	2	0	0	9	4	1	0	0	0	0	0	1	7	27	18	0	9	.289
*Mar 30	FRESNO STATE	29	0	3	0	0	0	0	3	1	0	0	0	0	0	0	1	9	27	9	1	3	.283
*Mar 31	FRESNO STATE	35	11	11	8	3	0	1	17	1	0	1	0	2	0	2	0	5	27	14	5	5	.284
Apr 02	at Oregon State	35	4	9	3	1	0	1	13	2	0	1	0	2	0	1	0	7	27	9	0	9	.283
Apr 03	at Oregon State	28	1	3	0	0	0	0	3	2	0	0	0	0	0	0	2	6	24	5	2	2	.278
*Apr 05	at Nevada	30	7	4	5	1	0	0	5	8	1	0	1	4	0	0	1	11	26	9	5	8	.274
*Apr 06	at Nevada	35	6	11	6	2	0	0	13	1	0	1	0	1	0	0	2	7	27	4	0	4	.275
*Apr 07	at Nevada	42	11	15	8	3	0	1	21	4	0	1	0	0	0	0	1	6	27	12	0	8	.278
Apr 09	LMU	34	4	9	4	3	0	0	12	5	0	1	0	0	0	0	0	6	27	12	3	11	.278
Apr 12	at Cal State Fullerton	33	6	9	6	1	0	2	16	5	0	1	1	0	0	1	0	5	27	8	0	6	.278
Apr 13	at Cal State Fullerton	42	13	16	13	2	1	1	23	2	0	1	1	2	1	0	0	3	27	11	1	7	.281
Apr 14	at Cal State Fullerton	31	2	6	2	2	0	0	8	1	0	0	0	2	0	0	1	1	24	12	1	5	.279
Apr 16	at UC Irvine	33	5	7	5	4	0	0	11	4	0	1	0	1	0	1	0	9	24	8	1	7	.277
*Mar 02	at Air Force	9	2	4	2	3	0	0	7	0	0	0	0	0	1	0	0	2	4	2	0	2	.279
Totals		1256	229	350	205	70	10	18	494	147	4	28	15	45	17	18	24	251	990	380	55	280	.279

#### 2019 San Diego State Baseball Team Game-by-Game for San Diego State (as of Apr 17, 2019) Pitching (All games)

Date	Opponent	ip	h	r	er	bb	SO	2b	3b	hr	wp	bk	hbp	dp	ibb	score	w-l	SV	era
Feb 15	SAN FRANCISCO	9.0	6	4	4	6	17	1	0	2	2	0	2	0	0	8-4	1-0	0	4.00
Feb 16	SAN FRANCISCO	9.0	9	9	7	4	15	4	0	0	2	0	1	0	0	8-9	1-1	0	5.50
Feb 16	SAN FRANCISCO	9.0	8	3	3	3	15	1	0	1	1	0	2	2	0	6-3	2-1	1	4.67
Feb 19	UC IRVINE	9.0	7	3	2	4	12	0	0	0	2	0	2	1	0	9-3	3-1	1	4.00
Feb 22	UTAH	9.0	8	2	1	5	12	2	0	0	0	0	0	0	0	3-2	4-1	2	3.40
Feb 23	OKLAHOMA	9.0	5	1	1	5	12	0	0	0	1	0	2	1	0	0-1	4-2	2	3.00
Feb 24	KANSAS STATE	9.0	9	7	7	8	8	1	1	0	3	0	1	1	0	10-7	5-2	2	3.57
Feb 26	SAN DIEGO	9.0	5	4	2	3	3	1	0	0	1	1	0	0	0	2-4	5-3	2	3.38
*Mar 01	at Air Force	8.0	10	9	9	3	7	4	0	0	0	0	2	0	0	5-9	5-4	2	4.05
Mar 05	TEXAS TECH	9.0	13	5	5	3	7	2	0	0	0	0	0	1	0	1-5	5-5	2	4.15
Mar 06	TEXAS TECH	9.0	9	12	11	10	6	1	0	2	2	0	1	3	1	9-12	5-6	2	4.78
*Mar 08	NEVADA	9.0	7	1	0	1	10	1	0	0	1	0	3	2	0	3-1	6-6	3	4.37
*Mar 09	NEVADA	9.0	3	5	3	7	12	2	0	0	4	0	3	1	0	8-5	7-6	4	4.27
*Mar 10	NEVADA	10.0	15	6	6	4	12	0	0	0	0	0	0	1	0	5-6	7-7	4	4.36
Mar 12	at CSUN	9.0	9	5	3	6	11	0	0	1	3	0	0	1	0	11-5	8-7	4	4.27
Mar 15	SEATTLE	10.0	10	5	4	6	12	1	1	0	0	0	3	3	1	6-5	9-7	4	4.22
Mar 16	SEATTLE	9.0	11	8	5	3	11	0	0	1	0	0	1	1	0	12-8	10-7	4	4.27
Mar 17	SEATTLE	9.0	7	5	5	7	10	2	0	0	4	0	0	3	0	11-5	11-7	4	4.31
Mar 19	at LMU	8.0	9	5	5	1	6	1	1	1	2	0	1	1	0	1-5	11-8	4	4.37
*Mar 22	at New Mexico	9.0	8	2	1	2	2	3	0	0	2	0	1	3	0	4-2	12-8	5	4.20
*Mar 23	at New Mexico	9.0	9	3	3	4	4	3	1	0	1	0	0	2	0	19-3	13-8	5	4.14
*Mar 24	at New Mexico	8.0	14	13	10	6	6	4	0	0	1	0	1	2	1	4-13	13-9	5	4.43
Mar 25	ARIZONA	9.0	8	4	3	9	14	1	0	1	2	0	0	2	1	6-4	14-9	5	4.37
Mar 26	CALIFORNIA BAPTIST	9.0	9	5	5	4	9	1	0	1	2	0	0	0	0	2-5	14-10	5	4.40
*Mar 29	FRESNO STATE	9.0	9	5	5	5	10	3	0	0	1	0	0	0	0	4-5	14-11	5	4.42
*Mar 30	FRESNO STATE	9.0	5	2	1	3	10	1	0	1	0	0	2	1	0	0-2	14-12	5	4.29
*Mar 31	FRESNO STATE	9.0	10	6	2	2	7	2	0	0	0	0	1	1	0	11-6	15-12	5	4.20
Apr 02	at Oregon State	9.0	8	3	3	4	9	3	0	0	0	0	1	1	0	4-3	16-12	5	4.16
Apr 03	at Oregon State	8.0	9	8	7	9	8	1	0	0	4	0	0	0	1	1-8	16-13	5	4.27
*Apr 05	at Nevada	8.2	13	8	6	4	10	3	0	1	0	0	0	2	2	7-8	16-14	5	4.34
*Apr 06	at Nevada	9.0	6	2	2	1	10	2	1	0	0	0	1	0	0	6-2	17-14	5	4.26
*Apr 07	at Nevada	9.0	8	3	3	2	11	1	0	2	1	0	1	2	0	11-3	18-14	5	4.22
Apr 09	LMU	9.0	6	2	1	2	5	0	0	1	0	0	0	2	0	4-2	19-14	6	4.12
Apr 12	at Cal State Fullerton	9.0	4	1	1	5	11	0	0	0	1	0	2	2	0	6-1	20-14	6	4.03
Apr 13	at Cal State Fullerton	9.0	11	7	6	7	6	2	1	1	2	0	0	0	0	13-7	21-14	6	4.09
Apr 14	at Cal State Fullerton	8.0	10	7	4	7	3	0	0	0	1	0	0	1	0	2-7	21-15	6	4.10
Apr 16	at UC Irvine	8.0	6	6	6	9	12	1	0	0	2	0	1	2	0	5-6	21-16	6	4.16
*Mar 02	at Air Force	1.1	0	0	0	2	1	0	0	0	0	0	0	0	0	2-0	22-16	6	4.15
Totals		330.0	313	186	152	176	346	55	6	16	48	1	35	45	7	229-186	22-16	6	4.15
						-			-	-	-			-				-	

#### 2019 San Diego State Baseball Miscellaneous Stats for San Diego State (as of Apr 17, 2019) (All games)

<b>Multiple Hit Games</b>	2	3	4	5+	Total
21 LEONHARDT, Brian	11	3	-	-	14
9 RUDICK, Matt	11	1	1	-	13
8 SCHMITT, Casey	9	2	1	-	12
6 ARMENTA, Angelo	9	2	-	-	11
1 ESCOBEDO, Julian	6	5	-	-	11
22 FEIN, Jaden	5	1	1	-	7
23 BIBLE, Chad	7	-	-	-	7
14 JARVIS, Mike	5	1	-	-	6
3 MAEKAWA, Jacob	4	-	-	-	4
18 FITZHUGH, Joe	2	-	1	-	3
2 ORR, Ryan	3	-	-	-	3
TEAM	72	15	4	0	91

Multiple RBI Games	2	3	4	5+	Total
21 LEONHARDT, Brian	3	-	4	-	7
1 ESCOBEDO, Julian	4	2	-	1	7
6 ARMENTA, Angelo	4	2	-	-	6
18 FITZHUGH, Joe	3	1	1	-	5
8 SCHMITT, Casey	4	1	-	-	5
23 BIBLE, Chad	1	1	2	-	4
14 JARVIS, Mike	3	-	-	-	3
9 RUDICK, Matt	1	1	-	1	3
22 FEIN, Jaden	2	1	-	-	3
2 ORR, Ryan	2	-	-	-	2
5 LOPEZ, Devyn	1	-	-	-	1
TEAM	28	9	7	2	46

Hitting Strooks	Longost	Current
Hitting Streaks	Longest	
9 RUDICK, Matt	21	2
6 ARMENTA, Angelo	12	2
18 FITZHUGH, Joe	9	-
23 BIBLE, Chad	8	4
8 SCHMITT, Casey	7	2
21 LEONHARDT, Brian	7	-
5 LOPEZ, Devyn	6	-
2 ORR, Ryan	5	2
1 ESCOBEDO, Julian	5	-
14 JARVIS, Mike	5	1
22 FEIN, Jaden	4	4
3 MAEKAWA, Jacob	4	-
12 ALAMILLO, David	2	-
41 JOHNSON, Deron	1	1
20 PAREDES, Michael	1	1
47 CRUCE, Jacob	1	-

#### Reached Base Streaks Longest Current

9 RUDICK, Matt	29	2
6 ARMENTA, Angelo	13	2
8 SCHMITT, Casey	13	12
23 BIBLE, Chad	13	6
3 MAEKAWA, Jacob	10	-
18 FITZHUGH, Joe	9	-
5 LOPEZ, Devyn	8	8
21 LEONHARDT, Brian	8	-
2 ORR, Ryan	8	6
14 JARVIS, Mike	7	1
1 ESCOBEDO, Julian	7	-
22 FEIN, Jaden	4	4
12 ALAMILLO, David	3	-
41 JOHNSON, Deron	2	2
47 CRUCE, Jacob	1	-
20 PAREDES, Michael	1	1

39 MELTON, Troy 20 PAREDES, Michael 36 FLORES, Jacob 31 PYATT, Harrison 15 BOYER, Logan 8 SCHMITT, Casey 33 WINSTON, Christian 30 RITCHESON, Daniel 28 WEGMAN, Brad 21 LEONHARDT, Brian 1 ESCOBEDO, Julian Totals Opponents	Player 10 MARDUENO, Adrian 35 EDEN, Aaron 48 GOOSSEN-BROWN, Ju	20 PAREDES, Michael 22 FEIN, Jaden 18 FITZHUGH, Joe 2 ORR, Ryan 3 MAEKAWA, Jacob 12 ALAMILLO, David 5 LOPEZ, Devyn 41 JOHNSON, Deron 47 CRUCE, Jacob Totals Opponents	Player 8 SCHMITT, Casey 21 LEONHARDT, Brian 9 RUDICK, Matt 6 ARMENTA, Angelo 23 BIBLE, Chad 1 ESCOBEDO, Julian 14 JARVIS, Mike
0.00 4.45 4.45 4.45 4.45 4.45 4.45 4.45	ERA 2.84 2.85	.291 .291 .291 .2250 .207 .207 .207 .207 .207 .207	.317 .293 .257 .257
16 22 16 24 16 24 16 24 16 24 16 24 16 24 16 24 16 24 26 26 26 26 26 26 26 26 26 26 26 26 26	5-223 ->-2- 	1-0 28-23 20-15 22-21 20-15 22-18 16-5 13-8 10-3 37-37 37-37	G-GS 35-35 37-37 37-37 37-37 37-37 37-37 37-37 34-28
37 10 20 11 12 14 12 14 12 14 12 14 12 14 12 14 12 14 12 14 12 14 12 14 14 12	App 17 13	1229 1229 1229 1229 1247 1229	130 138 138 101 144
3700004050-0	<b>8 8 - 8</b>	± 23 ± 2	
••••••	000	ယ ယ	20 20 217 217 217 217 217 217
N0000000000000	ooo	3345 3345 3345 3345 3345 3345 3345 3345	41 41 41 41 41 41 41 22 24 24
± 5000000000000000000000000000000000000	ooj	5500000064-	5661943
1.1 28.1 28.1 16.0 13.2 28.1 27.1 17.2 17.2 17.2 17.2 328.2	<u> </u>	6 <sup>1</sup> 00000-0-0	200-2-2 B H
2200020200		6 8 0 0 0 0 0 0 0 0 0 0 0 0 0 0 0 0 0 0	ת <mark>3000 ← 4 4 0</mark>
33 33 46 55 30 0 82 30 30 30 30 30 30 30 30 30 30 30 30 30	(So 17 48	157 157	16 22 22 23 27 BE
10 10 10 10 10 10 10 10 10 10 10 10 10 1	rted b 9 21	174 174 174	BB 10 12 14 14 14 14 14 15 16 16 17 16 17 16 17 16 17 16 17 17 17 17 17 17 17 17 17 17
190 190 190	y Earr 6 16	35 5 5 0 0 0 0 1 1 0 0 0 1 1 0 0 0 0 1 1 0 0 0 0 1 0	10477516p
174 174 174 174 174 174 174 174 174 174	Sorted by Earned run avg           R         ER         BB         SO           9         6         19         43           18         16         13         29           21         17         13         47	249 345	22 22 22 22 22 22 22 22 22 22 22 22 22
249 249 249 249 249 249 249 249 249 249	n avg) SO 43 29 47	40-54 40-54 40-54	3b-Att 1-2 3-5 5-5 5-5
0.00 4.45 3.40 6.49 7.20 8.18 8.18	ERA 2.84 3.30	.291 .226 .228 .228 .228 .207 .167 .100	A∨Q .2888 .313 .314 .316 .278
0-1000040280-10 10020044142020	11-3 2-0 10-4	1.0 28-23 37-29 106-82 17-6 13-8 11-4 7-2	G-GS 94-86 36-36 97-95 38-38 98-89 98-89 140-120 34-28
- 6 2 <sup>2</sup> 8633262312	App 72 32	866 124 274 274 18 10	AB 309 335 309 101
0~9 <sup>2</sup> 84908990	<b>18 8 -</b>		
000000000000000000000000000000000000000	<b>~~~</b>	022247862	20 854 32 73 75 <i>∞</i>
00000000 <u>-</u> 000	o o o o	→365 <sup>2225</sup> →	122 125 125 125 125
0000-22200-00		<u>~404</u> 00000	5 20 9 1 1 1 1 6 CARE
1 42 60.1 1 52.2 1.1 1.0 1.0	ER 90.0 111.2	00000-0-0	
_		0000-00000	<b>263</b> →004
18 18 18 18	73 113	022474744	RB 49 85 16 7
4058022888884	<b>54 8 8</b> ₽	0200580440	BB Ht 224 130 Ht 12 12 12 12 12 12 12 12 12 12 12 12 12 1
109 109 109 109 109 109 109 109 109 109	416 41	000-44000	10 8 2 7 1 - 7
3938223812293070 39382238	27 <b>13</b> 46 BB	456403344	20 1
025933324452	109 85	001091200 001012200	Sb-Att 1-2 2-3 8-18 8-18 4-4 19-25 5-5

2019 San Diego State Baseball Individual Season/Career Summary for San Diego State (as of Apr 17, 2019) ( Sorted by Batting avg)

# Record: 21-16 Home: 13-9 Away: 8-7 Conference: 7-6

1-16 Home: 13-9 Away: 8-7 Conference

## CAREER/SEASON HIGHS

Same Same	#10 ADRIAN MARDUENO (JR). 	7.0 (at Oregon State 4/2/19) 4 (at New Mexico 3/24/19)
2019	#12 DAVID ALAMILLO (FR)	CAREER
Same	HITS	1 (Five times)
	DOUBLES	
	TOTAL BASES	
Samo		1 (vc Freeno Stato 3/21/10)
Same	RUNS	1 (vs. Kansas State 2/24/19, vs. Nevada 3/10/19)
Same		
Same	STRIKEOUTS	1 (Four times)
	AT BATS	· · · · · · · · · · · · · · · · · · ·

2019	#13 CASEY O'SULLIVAN (FR)	CAREER
3.0 (at Nevada 4/7/19)		
4 (at Oregon State 4/3/19)	WALKS	4 (at Oregon State 4/3/19)
Same	STRIKEOUTS	

2019	#14 MIKE JARVIS (JC-	TR) CAREER
Same	HITS	
Same	TRIPLES	
Same	HOME RUNS	.1 (vs. California Baptist 3/26/19, at Oregon State 4/2/19) 
Same	TOTAL BASES	
Same	RBI	
Same	RUNS	
Same	WALKS	
Same	STRIKEOUTS	
Same	AT BATS	
Same	STOLEN BASES	

2019	#15 LOGAN BOYER (JR)	
Same	INNINGS PITCHED	ın Francisco 2/15/19, vs. Utah 2/22/19)
Same		
Same	STRIKEOUTS	

2019	#18 JOE FITZHUGH (SO)	CAREER
Same	HITS	
Same	DOUBLES	
	TRIPLES	
1 (at New Mexico 3/23/19)	HOME RUNS	1 (at Air Force 4/8/18, at New Mexico 3/23/19)
Same	TOTAL BASES	
Same		
Same		
Same	WALKS	
Same	STRIKEOUTS	
6 (at New Mexico 3/23/19)	AT BATS	6 (at Air Force 5/14/17, at New Mexico 3/23/19)
Same	STOLEN BASES	

2019	#20 MICHAEL PAREDES (FR)	CAREER
	HITS	1 (vs. Fresno State 3/31/19)
	DOUBLES	1 (vs. Fresno State 3/31/19)
	TRIPLES	
	HOME RUNS	
		1 (vs. Fresno State 3/31/19)
	RUNS	
	WALKS	
	STRUCK OUT	1 (vs. Fresno State 3/31/19)
	AT BATS	2 (vs. Fresno State 3/31/19)
	STOLEN BASES	
Same	INNINGS PITCHED	6.0 (vs. Calitornia Baptist 3/26/19)
Same	STRIKEOUTS	

2019		
Same	HITS	
Same	DOUBLES	
Same	TRIPLES	
Same		
Same		
Same	RUNS	
Same	WALKS	
Same	STRUCK OUT	
Same	AT BATS	
Same	STOLEN BASES	San Francisco 2/15/19, at New Mexico 3/24/19)
Same	INNINGS PITCHED	
Same	WALKS	

2019#1 .	JULIAN ESCOBEDO	D (JR) CAREER
	TRIPLES	
1 (Four times)	HOME RUNS	
Same	TOTAL BASES	
2 (Eight times)	RUNS	3 (at UC Riverside 4/24/18, vs. UC Santa Barbara 2/17/18)
2 (Four times)	WALKS	
6 (vs. Texas Tech 3/6/19, at Cal State Fullerton 4/13/19)	AT BATS	
1 (Seven times)	STOLEN BASES	

2019	#2 RYAN ORR (JR)	CAREER
Same	HITS	
1 (at Air Force 3/1/19, at Cal State Fullerton 4/14/19)		
Same	TRIPLES	
	HOME RUNS	
Same	TOTAL BASES	
Same	RBI	
1 (Nine times)	RUNS	
Same	WALKS	2 (vs. Kansas State 2/24/19, vs. Nevada 3/8/19)
1 (Eight times)	STRIKEOUTS	
5 (at Air Force 3/1/19, at Nevada 4/7/19)	AT BATS	
		1 (at San Jose State 5/5/17)

2019	#3 JACOB MAEKAWA (JR)	CAREER
	DOUBLES	1 (Ten times)
	TRIPLES	
	HOME RUNS	
2 (Four times)	TOTAL BASES	
1 (Three times)		
1 (Seven times)	RUNS	
1 (Six times)	WALKS	
Same	STRIKEOUTS	
4 (Seven times)	AT BATS	
1 (vs. Oklahoma 2/23/19)	STOLEN BASES	

2019	#5 DEVYN LOPEZ (FR)	
Same	HITS	
	DOUBLES	
	TRIPLES	
	HOME RUNS	
Same	TOTAL BASES	1 (Five times)
Same		
Same	RUNS	1 (Three times)
Same	WALKS	1 (Four times)
Same	STRIKEOUTS	
Same	AT BATS	4 (Four times)

2019	.#6 ANGELO ARMENTA (	(SR) CAREER
3 (at Air Force 3/1/19, at New Mexico 3/23/19)	HITS	
2 (vs. San Francisco 2/16/19)	DOUBLES	2 (at Arizona State 5/29/16, vs. San Francisco 2/16/19)
4 (Three times)	TOTAL BASES	
		3 (Three times)
2 (Seven times)	WALKS	
2 (Three times)	STRIKEOUTS	
		6 (at Arizona State 5/29/16, at New Mexico 3/23/19)
Same	STOLEN BASES	

2019	#8 CASEY SCHMITT (SO)	CAREER
4 (vs. Seattle 3/17/19)	HITS	
1 (Three times)	DOUBLES	
Same	TRIPLES	
1 (Three times)		
Same	TOTAL BASES	
3 (vs. Arizona 3/25/19)	RBI	
3 (vs. Arizona 3/25/19) 3 (at Cal State Fullerton 4/13/19)	RUNS	3 (at New Mexico 5/4/18, at Cal State Fullerton 4/13/19)
Same	WALKS DRAWN	
5 (Five times)	AT BATS	
1 (vs. Utah 2/22/19)	STOLEN BASES	1 (11 times)
Same	INNINGS PITCHED	
Same	WALKS	
Same	STRIKEOUTS	

2019	#9 MATT RUDICK (SO)	CAREER
1 (at Air Force 3/1/19, vs. Seattle 3/17/19)	TRIPLES	
·	HOME RUNS	
Same	TOTAL BASES	
3 (vs. Texas Tech 3/6/19, vs. Fresno State 3/31/19) 2 (vs. UC Irvine 2/19/19, vs. LMU 4/9/19)	RUNS	
2 (vs. UC Irvine 2/19/19, vs. LMU 4/9/19)	WALKS	
2 (Four times)	STRIKEOUTS	
6 (at Nevada 4/7/19)	AT BATS	
1 (vs. Utah 2/22/19, vs. California Baptist 3/26/19)	STOLEN BASES	

## CAREER/SEASON HIGHS

2019	#41 DERON JOHNSON	CAREER
Same	HITS	
	DOUBLES	
	TRIPLES	
	HOMEDIINS	
	TOTAL BASES	
Same	WALKS	
Same	STRIKEOUTS	1 (Five times)
Same	AT BATS	4 (vs. Seattle 3/17/19)

2019	#42 TRE BROWN (JR)	
	WALKS	
	BATTERS FACED	

2019	#44 CODY RAWSON (FR)	CAREER
	HITS	
	DOUBLES	
	TRIPLES	
	HOMERIINS	
	ΤΟΤΛΙ ΡΛΟΕς	
	RRI	
	RIINS	
	WALKS	
	STRIKEDIITS	
	AT RATS	

2019	#47 JACOB CRUCE (JC-TR)	CAREER
Same	HITS	
	DOUBLES	. ,,,
	TRIPLES	
	HOME RUNS	
Same		
	RBI	(
	RUNS	
	WALKS	
Same	STRIKEOUTS	
Same		

	#48 JUSTIN GOOSSEN-BROWN (SR)	
8.0 (at Nevada 4/6/19)	INNINGS PITCHED	
2 (Three times)	WALKS	
9 (at Nevada 4/6/19)	STRIKEOUTS	

2019	#22 JADEN FEIN (FR)	CAREER
Same	HITS	
Same	TRIPLES	
	HOME RUNS	
		7 (at New Mexico 3/23/19, vs. Fresno State 3/31/19)
Same		3 (at New Mexico 3/23/19, vs. Fresno State 3/31/19)
Same	WALKS	
Same	AT BATS	

2019	#23 CHAD BIBLE (SR)	
2 (Seven times)	HITS	
I (Six times)		UC Riverside 4/24/18, at San Jose State 3/4/18)
	TRIPLES 1 (vs. Cal State F	ullerton 4/13/18, vs. UC Santa Barbara 2/17/18)
1 (Four times)	HOME RUNS	1 (12 times)
6 (at CSUN 3/12/19)	TOTAL BASES	
4 (vs. CSUN 3/12/19, at Nevada 4/7/19)	RBI	
3 (at New Mexico 3/23/19)	RUNS	
2 (vs. San Francisco 2/15/19, at Nevada 4/5/19)	WALKS	
3 (vs. Seattle 3/16/19, at Nevada 4/5/19)	STRIKEOUTS	
5 (Three times)	AT BATS	
1 (Three times)	STOLEN BASES	1 (Five times)

2019	#25 NOAH KAAGAN (FR)	CAREER
	ALLE	
	DOUBLES	
	TOTAL BASES	
	WALKS	
	STRIKEOUTS	
	AT BATS	
	STOLEN RASES	

2019	¥28 BRAD WEGMAN (SR)	CAREER
4.0 (vs. San Francisco 2/16/19)	INNINGS PITCHED. 6.0 (vs. Coppin State	2/18/17, vs. Washington State 3/18/17)
2 (vs. San Francisco 2/16/19)		/25/17, vs. Washington State 3/18/17)
5 (vs. San Francisco 2/16/19)	STRIKEOUTS	

2019	#30 DANIEL RITCHESON (SO)	CAREER
4.0 (at UC Irvine 4/16/19)	INNINGS PITCHED	5 (at Air Force 5/7/18)
4 (vs. Texas Tech 3/6/19)	WALKS	4 (at Air Force 5/7/18, vs. Texas Tech 3/6/19)
Same	STRIKEOUTS	8 (at UC Irvine 4/16/19)

2019	#31 HAKKISON PYATI (SK)	CAREER
5.1 (vs. Nevada 3/9/19)	INNINGS PITCHED	
4 (vs. Nevada 3/9/19, at UC Irvine 4/16/19)	WALKS.	
7 (vs. Nevada 3/9/19)	STRIKEOUTS	

2019	#33 CHRISTIAN WINSTON (SO)	
2.0 (vs. Texas Tech 3/6/19, at LMU 3/19/19)	INNINGS PITCHED	
Same		s State 2/24/19, vs. California Baptist 3/26/19)
Same	STRIKEOUTS	

CAREER
Mexico 3/22/19)
o State 3/29/19)
o State 3/29/19)

2019	¥36 JACOB FLORES (SO	) CAREER
2.1 (vs. Arizona 3/25/19, vs. Fresno State 3/29/19)	INNINGS PITCHED	
Same	WALKS	
Same	STRIKEOUTS	4 (at Nevada 4/7/19, at Cal State Fullerton 4/12/19)

2019	#39 TROY MELTON (FR)	
Same	INNINGS PITCHED	
	WALKS	
Same	STRIKEOUTS	IC Irvine 2/19/19, at New Mexico 3/24/19)
Same	BATTERS FACED	

Feb 15, 2019 at San Diego, Calif.         San Francisco       000 021 001 - 4 6 2       (0-1)         San Diego State       004 013 00X - 8 8 0       (1-0)         WP-Logan Boyer (1-0) LP: Riley Ornido (0-1)       HR: Julian Escobedo (1) T-3:34 A-1014       Logan Boyer struck out a career-high 10 while Julian Escobedo drove in a career-high five runs and hit his first home run of the season in a 8-4 win.         San Diego State has won its third consecutive season opener, good for the team's longest streak since winning each of its season openers from 2007-09.       SDSU improved to 14-5 in season-opening weekends since the start of the 2013 season.         SDSU improved to 38-4 in its last 42 games when scoring five or more runs       SDSU's 17 strikeouts mark as the most since SDSU struck out 24 at UNLV on April 19, 2013 (17-inning game). The 17 strikeouts also mark as the most in a nine-inning game since striking out 17 against Air Force on May 8, 2009.	Feb 16, 2019 at San Diego, Calif.         San Francisco       300 020 004 - 9 9 1 (1-1)         San Diego State       413 000 000 - 8 14 0 (1-1)         WP-Julian Washburn (1-0) LP: Casey Schmitt (0-1) S: Joey Steele (1)         T-3:19 A-1284         SDSU fell victim to a four-run ninth inning, losing a 8-3 lead the team built after three innings. Casey O'Sullivan shined for the Aztecs out of the bullpen, striking out a career-high seven.         San Diego State saw its 86-game winning streak when leading after eight innings come to a close after the 9-8 loss in game 1. The Aztecs also had an 18-game winning streak when leading after six innings and a 22-game winning streak when leading after seven.         Preseason all-American closer Casey Schmitt saw his run of 25.1 consecutive scoreless innings come to a close.	Feb 16, 2019 at San Diego, Calif.San Francisco020 001 001 - 3 8 2(1-2)San Diego State030 000 30X - 6 10 0(2-1)WP-Christian Winston (1-0) LP-Alex Pham (0-1) S: Adrian Mardueno (1)HR: Jonathan Allen (1) T-3:49 A-1284A two-RBI single by Julian Escobedo gave SDSU a 5-3 lead in the seventh inning while the bullpen was anchored by Adrian Mardueno and Christian Winston, who recorded each of the last nine outs of the game via strikeout San Diego State recorded 15 or more strikeouts for the third consecutive game, marking the first time in the Mountain West era (since 2000). The Aztecs recorded 47 strikeouts in just 27 innings this weekend, good for a 15.67 strikeouts per nine innings ratio. The 47 strikeouts also stands as the most in a single series during the Mountain West era SDSU recorded 22 runs for the weekend, however, the Aztecs produced 16 two-out RBIs for the series.
Feb 19, 2019 at San Diego, Calif.         UC Irvine       000 111 001 - 3 7 0 (2-2)         San Diego State       300 050 10X - 9 10 1 (3-1)         WP-Casey O'Sullivan (1-0) LP- Alonso Garcia (1-1)       T-3:25 A-427         Brian Leonhardt doubled twice and went 3-for-4 with four RBIs to lead the Aztecs at the plate. Starter Justin Goossen-Brown pitched three hitless innings, while Casey O'Sullivan earned the win, stranding the bases loaded with no outs before finishing his outing with four strikeouts in two innings pitched.         •       San Diego State has opened the year at 3-1 for the second consecutive season         •       SDSU struck out 12 or more batters for the fourth consecutive game, marking the first time since at least 2000 SDSU has done so         •       SDSU improved to 4-2 in its last six home games against UC Irvine.         •       SDSU improved to 41-5 in their last 46 games when scoring five or more runs         •       SDSU won its fourth consecutive midweek contest dating back to last season         •       SDSU scored six or more runs in each of the first four games of the season since doing so in 2008	Feb 22, 2019 at San Diego, Calif.         Utah       000 000 020 - 2 8 2 (1-3) <u>San Diego State</u> 002 000 01X - 3 6 2 (4-1)         WP-Casey O'Sullivan (2-0) LP-Ian MacIver (0-1) S-Casey Schmitt-1         T-3:12 A-967         Matt Rudick hit a go-ahead single in the bottom of the eighth while Casey Schmitt got out of a bases-loaded, no-out situation in the ninth inning to preserve a 3-2 win over Utah.         - San Diego State won its 103rd all-time game against Utah, good for the third-most win against any other program (New Mexico - 114, Air Force 108)         - SDSU improved to 16-7 in their last 23 one-run games         - San Diego State registered 12 or more strikeouts for the fifth consecutive game.         - Caseu Schmitt recorded his 10th career save, putting him in a tie for 14th in program history.	Feb 23 2019 at San Diego, Calif.         Oklahoma       000 010 000 - 1 5 1 (6-0)         San Diego State       000 000 000 - 0 5 1 (4-2)         WP-Nathan Wiles (2-0) LP-Harrison Pyatt (0-1) S Jason Ruffcorn         (3) T-3:06 A-1643         Despite a strong start from Harrison Pyatt, the Aztecs fell 1-0 after         Oklahoma scored its lone run in the top of the fifth when Milan         Walla drove in Brady Harlan on an RBI single. Angelo Armenta       reached base four times, going 2-for-2 in addition to drawing a         pair of walks. Pyatt was dealt the tough-luck loss after 4.2 innings       with just two hits and one run allowed while striking out five.         San Diego State was shutout for just the third time in the last 68 games         San Diego State recorded 12 strikeouts for the sixth consecutive game. Before the 2019 season, SDSU had not recorded 12 or more strikeouts in four consecutive games since at least 2000.         The loss marks as SDSU's first loss when allowing just one run since falling 1-0 against USC on March 7, 2017.
Feb 24, 2019 at San Diego, Calif.         Kansas State       003 010 012 - 7 9 0 (3-5)         San Diego State       001 108 00X - 10 12 0 (5-2)         WP-Justin Goossen-Brown (1-0) LP- Will Brennan (0-2)         T-3:21 A-1007         San Diego State scored eight runs in the bottom of the sixth, featuring RBIs from Brian Leonhardt, Jaden Fein, Jacob Maekawa, and Matt Rudick before a three-RBI by Chad Bible delivered the game-determining runs. Justin Goossen-Brown posted three innings of shutout, one-hit relief to earn the win.         •       San Diego State improved to 28-1 when scoring 10 or more runs since the start of the 2017 season.         •       SDSU's eight-run sixth inning marks as the biggest single-inning offensive outburst since scoring 10 against Fresno State in the first inning on May 25, 2017.         •       Justin Goossen-Brown earned the sixth win of his career after making his third pitching appearance for the week. For the week, Goossen-Brown hurled 8.1 innings and posted a 1.08 ERA with a .111 batting average and seven strikeouts.	Feb 26, 2019 at San Diego, Calif.         San Diego       000 000 040 - 4 5 0 (6-3)         San Diego State       000 000 02X - 2 4 2 (5-3)         WP-Jack Dolak (1-1) LP-Casey O'Sullivan (2-1) S-Cade Brown (1)         T-3:20 A-403         In his first collegiate start, Aaron Eden posted 6.1 innings of shutout baseball while only allowing two hits. Unfortunately for the Aztecs, SDSU fell victim to a four-run eighth inning featuring a pair of Aztec errors and a balk.         .       SDSU falls to 10-6 in its last 16 meetings with San Diego.	March 1 2018 at Colorado Springs, Colo USAF Academy San Diego State       003 000 200 - 5 10 1 (5-4)         Air Force       010 500 21X - 9 10 2 (6-3)         WP-Jake Gilbert (2-0) LP-Logan Boyer (1-1)         T-2:43 A-105         Angelo Armenta went 3-for-4 with two RBIs in a 9-5 loss against         Air Force to open Mountain West play. Air Force erased SDSU's 3-1         lead using a five-run, four-hit fourth inning that featured a pair of         walks and a hit by pitch.         •       SDSU has lost consecutive games for the first time this         season and just the eighth time since the start of the 2017 season.         SDSU has not lost three consecutive games since April 29 – May         1, 2016 when the team suffered a three-game sweep against         Nevada.         •       SDSU falls to 35-7 in games following a loss since the start of the 2017 season.         •       SDSU falls to 17-9 in their last 26 meetings with Air Force.         SDSU and Air Force are even at 8-8 in the last 16 games in Colorado Springs.         •       SDSU falls to 41-6 in their last 47 games when scoring five or more runs.

	JAIML KLCALJ/TOJTOAML NOTL.	
Mar 5, 2019 at San Diego Calif. #14/11 Texas Tech 100 001 300 - 5 13 0 (7-3) <u>San Diego State 001 000 000 - 1 8 1 (5-5)</u> WP-Micah Dallas (1-0) LP-Casey O'Sullivan T-3:36 A-405 Aaron Eden logged his second consecutive quality start, but the Aztecs Fell, 5-1 after Texas Tech used a Dylan Neuse RBI double in the sixth before adding three insurance runs in the seventh. SDSU had a span of 146 consecutive games without suffering a three-game losing streak come to a close after Tuesday night's loss. SDSU falls to 35-8 in games following a loss over the last three seasons. Aaron Eden had a streak of 10 consecutive scoreless innings snapped, but has allowed just one run over his last 14.2 innings pitched. Eden currently boasts a team-best 1.08 ERA with a team-high 16.2 innings pitched after starting recording his second consecutive quality start. SDSU drew nine walks, the most in a single game since walking nine times against Fresno State on April 21, 2018. SDSU left a season-high 13 runners on base. 13 runners left on base also marks as the 2018 team's season-high, which it did on three occasions last year.	Mar 6, 2019 at San Diego, Calif. #14/11 Texas Tech 000 031 044 - 12 9 2 (8-3) <u>San Diego State 210 200 040 - 9 13 2 (5-6)</u> WPTaylor Hoyd (2-1) LP: Julian Escobedo (0-1) S: Hunter Dobbins T-4:11 A-169 HR-Julian Escobedo (2) Despite jumping out to a 5-0 lead and taking a 9-8 lead in the bottom of the eighth, a Cameron Warren grand slam with two outs in the ninth inning gave Texas Tech a 12-9 win. - In his first career start, Casey Schmitt went three innings with zero runs and only one hit allowed. - Matt Rudick recorded a career-high four hits. - The two teams combined for 18 pitchers used and 366 pitches thrown.	Mar 8, 2019 at San Diego, Calif.         Nevada       000 001 000       1       7       1       (7-5)         San Diego State       020 010 04X       - 3       5       2       (6-6)         WP - Justin Goossen-Brown       (2-0) LP-Ryan Anderson (3-1) S-Casey Schmitt (2)       T-3:16 A-745         Justin Goossen-Brown, making his first weekend start of the season, allowed just one unearned run to score over his five innings of work. The senior right-hander finished his outing with six strikeouts while allowing one walk.         •       SDSU snapped a four-game losing streak – the team's first four-game losing streak since April 26 – May 1, 2016 – and improve to 36-9 in games following a loss since the start of the 2017 season.         •       SDSU recorded their seventh 10+ strikeout game of the season.         •       SDSU has won six of their last 10 meetings with Nevada.         •       SDSU bias won six of their last 10 meetings with Nevada.         •       SDSU improved to 23-1 in its last 24 games when holding their opponent to two or fewer runs.
Mar 9, 2019 at San Diego, Calif.           Nevada         010 111 100 - 5 3 2 (7-6)           San Diego State         000 204 11X - 8 8 2 (7-6)           WP-Christian Winston (2-0) LP-Owen Sharts (2-2) S-Casey 0'Sullivan (1)           T-3:28 A-431           SDSU used a three-run double by Matt Rudick to take the lead in the bottom of the sixth. Harrison Pyatt went 5.1 innings, striking out seven while only allowing two hits.           SDSU clinched a series win over Nevada with tonight's win, marking the first time SDSU has beaten Nevada in a three-game series since April 7-9, 2017. It is the first time SDSU has won back-to-back games against the Wolf Pack since March 10-11, 2017.           SDSU will go for its first weekend sweep of the season tomorrow. SDSU has recorded three weekend sweeps since the last time the team was last swept and are 13-3 in their last 16 games when playing on Sunday. A win tomorrow would also mark as SDSU's first sweep over Nevada since April 5-7, 2013.           SDSU allowed a season-low three hits, the team's lowest total since allowing two at New Mexico on May 4, 2018.           SDSU has won seven of their last 11 meetings with Nevada.	Mar 10, 2019 at San Diego, Calif.Nevada010 100 002 2 - 6 15 0 (8-6)San Diego State010 200 001 1 - 5 13 1 (7-7)WP-Bradley Bonnenfant (2-1) LP-Casey Schmitt (0-2) S-Grant Ford (1)T-4:04 A-391 HR-Chad Bible (1), Casey Schmitt (1)The Aztecs held a 3-2 lead heading into the ninth inning, but aTyler Bosetti RBI and a Daniel Perry RBI single pushed the WolfPack ahead, 4-3. The Aztecs immediately responded in the bottomhalf of the ninth, with Brian Leonhardt singling home Matt Rudickto push the game into extra innings.After Leonhardt's game-tying single, the Aztecs came mere inchesfrom winning in walk-off fashion, as a ball off the bat of JadenFein was headed for the ground in shallow centerfield, but wassnagged by shortstop Wyatt Tilley on a full-extension catch toprevent Angelo Armenta from scoring from third base.The Wolf Pack struck for four hits in the 10th, taking a 6-4 leadafter Bosetti recorded his second late-stage RBI of the game tocreate a two-run cushion.On the mound Aztec starter Aaron Eden made his third consecutiveimpressive start for the Aztecs, recording seven strikeouts in fiveinnings while only allowing two runs.	Mar 12, 2019 at Northridge, Calif. San Diego State 000 223 103 - 11 11 2 (8-7) CSUM 001 010 120 - 5 9 2 (8-9) WP-Adrian Mardueno (1-0) LP-Blake Sodersten (0-1) T-3:33 A-338 HR-Chad Bible (2) Behind multi-RBI performances by Chad Bible and Julian Escobe- do, the San Diego State baseball team scored a season-high 11 runs in an 11-5 win over CSUN. Chad Bible recorded a pair of extra-base hits, including his second home run of the season, while Casey Schmitt went 3-for-4. - SDSU improves to 8-1 in its last nine games against CSUN. - SDSU improves to 25-8 against the Big West over the last three seasons. - Angelo Armenta extended his hitting streak to 10 games.
Mar 15, 2019 at San Diego, Calif.Seattle001 120 100 0 - 5102(4-13)San Diego State000 300 200 1 - 6104(9-7)WP-Casey O'Sullivan (3-2) LP-Jarrod Billig (0-1)T-4:08 A-543Traces and the state of the sta	Mar 16, 2019 at San Diego, Calif.           Seattle         021 400 100 - 8 11 2 (4-14)           San Diego State         005 132 01X - 12 12 4 (10-7)           WP-Michael Paredes (1-) LP-Ethan Christianson (0-1)           T-3:35 A-681           After SDSU's five-run third, Seattle immediately responded with a four-run fourth to reclaim a 7-5 lead. Matt Rudick drove in a run in the top of the fourth on a 4-3 ground out, and in the fifth with two outs, Joe Fitzhugh hit a bases-clearing 3-RBI double down the left field line to give SDSU a 9-7 lead.           The Aztecs scored for the fourth consecutive frame in the sixth, using another 2-RBI single by Leonhardt to plate both Armenta and Rudick. Leonhardt later capped his impressive night with an eighth-inning RBI single to bring the score to its final 12-8.           Michael Paredes earned his first career win, firing 4.1 innings of relief with his lone blemish being a seventh-inning solo home run by Seattle's Austin Lively. Paredes struck out more than half of the batters he faced, finishing with eight punchouts while scattering just two hits without allowing a walk.	Mar 17, 2019 at Northridge, Calif.         Seattle       002 000 120 - 5       7       2       (4-15)         San Diego State       010 410 05X - 11       15       2       (11-7)         WP-Casey Schmitt       (1-2) LP- Alex Jernal (0-3)       T-3:15 A-681 HR-Casey Schmitt (1)         Behind standout performances from sophomores Casey Schmitt and Matt Rudick, the San Diego State baseball team finished a three-game sweep of Seattle after at 11-5 win.         Schmitt led the Aztecs both on the mound and at the plate, earning his first win of the season throwing five innings while allowing two runs on four hits with three walks and six strikeouts. At the plate, Schmitt finished a triple shy of the cycle, going 4-for-5 with two runs scored and two RBIs.         Schmitt set or tied career-highs in innings pitched (five), strikeouts (six), and hits (four). His offensive outburst began in the second inning with a high fly ball finding its way over the left-field wall for the sophomore's second home run of the season.         In addition to Rudick and Schmitt, Escobedo posted a multi-hit performance, going 3-for-5 with a RBI and a run scored, while Leonhardt went 2-for-4 with a run scored and two RBIs.

Mar 19, 2019 at Los Angeles, Calif. San Diego State 000 010 000 - 1 5 0 (11-8) LMU 100 011 11X - 5 9 0 (12-7)	Mar 22 2019 at Albuquerque, N.M. San Diego State 000 310 000 - 4 8 3 (12-8) New Mexico 000 000 002 - 2 8 0 (11-10)	Mar 23, 2019 at Albuquerque, N.M. San Diego State 212 226 040 - 19 20 0 (13-8) New Mexico 000 200 010 - 3 9 1 (11-11)
WP-Alexander Burge (3-0) LP-Adrian Mardueno (1-1)	WP-Aaron Eden (1-0) LP-J. Slaten (2-2) S-Casey O'Sullivan (2)	WP-Justin Goossen-Brown (3-0) LP- Nathaniel Garley (4-1)
T-2:37 A-439 HR-Jaden Fein (1) The San Diego State baseball team had its four-game winning streak come to a close on Tuesday night, falling to Loyola Marymount 5-1 at Page Stadium.	T-3:53 A-547 HR-Angelo Armenta (1) Behind Aaron Eden's 7.1 shutout innings and Angelo Armenta's two-run home run in the fourth inning, the San Diego State baseball team defeated New Mexico, 4-2.	T-3:10 A-573 HR-Chad Bible (2), Joe Fitzhugh (1) All nine players in the San Diego State starting lineup recorded either multiple hits or drove in multiple runs as the Aztecs posted a season-high 19 runs and 20 hits in a 19-3 drubbing of New Mexico.
Jaden Fein hit his first career home run in the top of the fifth, erasing what was a 1-0 lead for LMU after sending a 1-1 offering from Nate Madole over the left-centerfield wall. With his performance today, Adrian Mardueno has an ERA of 1.31 on the season the best among qualified Aztec pitchers (1 IP per game played)	Making his fifth start of the season, Eden earned his much-awaited first college win, throwing 7.1 masterful innings with zero runs and six hits allowed. After allowing one hit in each of the first three innings, Eden shutdown the Lobos in the middle innings, keeping New Mexico hitless from the start of the fourth until a Lobo leadoff single in the seventh. After each of the first nine SDSU batters were retired, the Aztecs	<ul> <li>Nextco.</li> <li>SDSU has won back-to-back regular-season series at New Mexico for the first time since 1989-90. Last year's series win at New Mexico was the Aztecs' first since 2004.</li> <li>The Aztecs have won seven of their last nine games in Albuquer que (includes 2017 Mountain West Championships).</li> <li>15 runs scored against New Mexico is the team's most against the Lobos since scoring 28 in a 28-10 win over UNM on May 14, 2005, in Albuquerque. SDSU's 16-run margin of victory over UN.</li> </ul>
	broke through in the fourth after a two-run home run by Armenta gave the Aztecs a 2-0 lead. SDSU capped a three-run fourth inning with Chad Bible scoring Casey Schmitt on a fielder's choice. SDSU scored its final run of the game an inning later, with Matt Rudick singling through the left side of the infield to bring home Mike Jarvis, who kick-started the inning with a triple to left-center.	is also the largest since that 28-10 win. - SDSU's 16-run margin of victory is its largest since defeating U( Riverside 19-1 on April 24, 2018. SDSU's 19 runs are also the most in a single game since that win against UCR. - SDSU improves to 31-1 in its last 32 games when scoring 10 or more runs. - SDSU set season-highs in runs (19), at-bats (45), hits (20), RBIs (18), and total bases (32).
Mar 24, 2019 at Albuquerque, N.M.           San Diego State         000 300 010         -         4         13         3         (13-9)           New Mexico         000 414 40X         -         13         1         (12-11)           WP-Brian Coffey (2-2) LP-Casey Schmitt (1-3) S-Emond (3)         T-3:25 A-913         -	Mar 25, 2019 at San Diego, Calif.           Arizona         100 110 010 - 4 8 2 (13-11)           San Diego State         201 000 03X - 6 9 1 (14-9)           WP-Daniel Rincheson (1-0) LP-Avery Weems (2-2)         T-4:20 A-711 HR- Casey Schmitt (3)	Mar 26, 2019 at San Diego, Calif.           California Baptist         002 010 020 - 5         9         0         (17-8)           San Diego State         101 100 000 - 2         7         0         (14-10)           WP-Jacob McCarvel (2-0) LP-Michael Paredes (1-1) S-Matt Amrhein (3)         T-2:29 A-295 HR-Mike Jarvis (1)
The Aztecs jumped out to a 3-0 lead in the fourth inning, using a leadoff single by Angelo Armenta and a Joe Fitzhugh double to give the Aztecs runners at second and third with two outs. Mike Jarvis drove in both Fitzhugh and Armenta on a double to left before later coming around to score on a RBI single by Jaden Fein.	Trailing 4-3 heading into the bottom of the eighth, Joe Fitzhugh kick-started the late-inning rally with a one-out double. Fitzhugh advanced to third on a Ryan Orr groundout and later scored on a Matt Rudick single cutting through the left side of the infield to knot the score at 4-4.	Michael Paredes posted a quality start on the mound for the Aztecs despite the loss. The freshman hurled six innings and allowed three runs on five hits while striking out seven with no walks. Paredes started his outing off with a pair of strikeouts in each of the game's first two frames.
Unfortunately for SDSU, the Lobos immediately responded with a four-run, four-hit bottom half of the fourth to take a 4-3 lead. The Lobos also posted a four-run sixth and a four-run seventh to distance themselves from the Aztecs in the middle stages of the	Angelo Armenta delivered the go-ahead knock, ripping a line drive into right-center to score Rudick. Casey Schmitt later brought home an insurance run, singling to right to score Mike Jarvis.	SDSU quickly gave Paredes an early lead to work with, as Mike Jarvis hit first home run of the season in the bottom of the first t put SDSU up 1-0.
game. - SDSU falls to 7-2 when scoring first this season. - Five Aztecs recorded multi-hit performances including Matt Rudick (team-leading 10th multi-hit game of the season), Julian Escobedo (seventh of the season), Brian Leonhardt (ninth of the season), Mike Jarvis (fourth of the season) and Jaden Fein (fourth of the season).	<ul> <li>SDSU is 9-3 in its last 12 games. That stretch marks as the best 12-game stretch for the Aztecs since going 10-2 from April 15, 2018 - May 5, 2018.</li> <li>San Diego State improves to 6-1 in its last seven games against members of the Pac-12.</li> <li>SDSU recorded its 14th double-digit strikeout game of the season with 14 punch outs, surpassing the 2018 season total of 13. 9-for-15 (.600) with six runs scored.</li> </ul>	With the Aztecs down 2-1 in the bottom of the fourth after CBU posted a two-run third, Chad Bible hit a RBI single to bring Casey Schmitt home and tie up the score 2-2 in the bottom of the fourtl - SDSU falls to 2-2 all-time against California Baptist. This is the first meeting where the home team has lost. - Matt Rudick extended his hitting streak to 16 games. - Chad Bible (2-for-4) and Jaden Fein (2-for-4) recorded their fourth and fifth mutli-hit games of the season, respectively.
Mar 29, 2019 at San Diego, Calif.           Fresno State         000 400 001 - 5 9 3 (12-7)           San Diego State         010 000 430 - 4 7 0 (14-11)           WP-Oscar Carvejal (2-0) LP-Jacob Flores (0-1) S-Jamie Arias (5)         T-2:57 A-609	Mar 30, 2019 at San Diego, Calif. Fresno State 000 100 001 - 2 5 1 (13-7) San Diego State 000 000 000 - 0 3 1 (14-12) WP- Davis Moore (S-0 LP-Justin Goossen-Brown (3-1) S-Jamie Arias (6) T-2:20 A-769	Mar 31, 2019 at San Diego, Calif. Fresno State 010 200 021 - 6 10 3 (13-8) San Diego State 310 105 01X - 11 11 5 (15-12) WP-Casey Schmitt (2-3) IP-Nikoh Mitchell (1-4) T-305 A-679 HR-Jaden Fein (2)
SDSU used a three-run eighth inning scoring three runs all with two outs to tie the game at 4-4. Joe Fitzhugh hit a 2-RBI double to cut the deficit to 4-3, and a Fresno State throwing error allowed the game-tying run to score in the next at bat.	Justin Goossen-Brown posted an impressive start for the Aztecs, allowing just one run a McCarthy Tatum fourth-inning solo home run over a seven-inning start with four hits, two walks, and a season-high seven strikeouts. Goossen-Brown worked efficiently throughout the night, using 101 pitches over his outing while	San Diego State snapped a three-game losing streak, as Jaden Fein led the Aztecs offensively, going 3-for-4 with a solo home run, three runs scored and a double, falling just a triple shy of th cycle. Casey Schmitt and Angelo Armenta also contributed multi- performances, with both going 2-for-4 with a pair of runs scored
McCarthy Tatum gave the Bulldogs a 5-4 lead in the ninth with an RBI single. Matt Rudick opened the bottom of the ninth with a single, but Jamie Arias retired each of the next three batters he faced to secure Fresno State's 5-4 win.	lowering his season ERA to 3.63. The Aztecs broke up Fresno State starter Davis Moore's no-hit bid in the sixth inning, as Chad Bible and Matt Rudick both recorded infield singles in the frame. Both runners were left stranded,	On the mound, Casey Schmitt earned his second win of the seaso throwing five innings with four hits, one earned run, one walk allowed while striking out four
- SDSU pitching recorded its 15th double-digit strikeout game of the season, the team's most 10+ strikeout performances since recording 20 in 2015. - The all-time series between the Aztecs and Bulldogs is now tied at 100-100.	however, as the sixth-inning scoring threat ended after Mike Jarvis lined out to Fresno State shortstop JT Arruda.	- The all-time series between the Aztecs and Bulldogs is now tied at 101-101. - SDSU has scored seven or more runs in each of the last four games that followed being shutout. - Matt Rudick extended his hitting streak to 19 games with an
- SDSU falls to 38-10 in its last 48 games following a loss.		eighth-inning single, marking the longest hitting streak since Steven Pallares recorded a 21-game hitting streak in 2015. - SDSU is 32-1 in their last 33 games when scoring 10 or more runs.

	GAME RECAPS/POSTGAME NOTES	S
Apr, 2 2019 at Corvallis, Ore.         San Diego State       110 020 0000 - 4 9 0 (16-12)         #6/7 Oregon State       030 000 000 - 3 8 1 (19-6-1)         WP-Adrian Mardueno (2-1) LP- Sam Tweedt (1-2)         HR: Mike Jarvis (2) T-3:09 A-3268         Mardueno was nearly perfect for the duration of his outing, allowing just two hits and one walk over his seven innings of relief. Mardueno, who retired 21 of the 24 Beaver batters he faced, recorded six strikeouts.         Mardueno's seven innings pitched set a new career-high, while his six strikeouts is just one shy of his career-high of seven which he set on March 15 against Seattle.         Mardueno's biggest spot came upon entering the game, as Upland, Calif. product entered the third inning with a bases-loaded, no-out situation.         Mardueno's biggest spot came upon entering the game, as Upland, Calif. product entered the third inning with a bases-loaded, no-out situation.         SoSU improves to 7-1 in its last 12 games and has won four straight against the Pac-12. Over that span, SDSU has won five one-run games.         SDSU improves to 7-1 in its last 12 games and has won four straight against the Pac-12. Over that span, SDSU has won five one-run games.         SDSU's win against No. 6/7 Oregon State is tied for the program's highest-ranked win since defeating No. 5 San Diego 15-2 on Feb. 23, 2008. The Beavers were also ranked No. 7 when SDSU beat Oregon State 6-5 in Corvallis on March 28, 2016.         Since 2015, SDSU improves to 6-7 against teams that played in the College World Series the year prior.         SDSU is 2-2 this season against nationally ranked teams.	Apr, 3 2019 at Corvallis, Ore.San Diego State010 000 000 - 1 3 2 (16-13)#6/7 Oregon State401 000 30X - 8 9 0 (20-6-1)WP. Pfennigs (1-1) LP. Daniel Ritcheson (1-1)T-2:40 A-3247The Beavers scored quickly to distance themselves from the Aztecs early on, scoring four runs before the first out of the game was recorded. Despite the rough start, Daniel Ritcheson settled in afterward, retiring each of the next seven batters he faced.The Aztecs scored their only run of the game in the second with Joe Fitzhugh scoring on a 6-4-3 double play starting the inning with a leadoff walk.Casey O'Sullivan posted 2.1 scoreless innings out of the bullpen, allowing just one hit and working around four walks allowed. O'Sullivan also recorded four strikeouts, bringing his season total to a team-high 36.After the Aztecs got out of bases-loaded jams in both the fifth and sixth innings, the Beavers broke through with a trio of runs in the seventh to bring the score to its final 8-1.	Apr 5, 2019 at Reno, Nev.           San Diego State         020 003 002 - 7 4 5 (18-14)           Nevada         112 300 001 - 8 13 1 (16-13)           WP-Cooper Powell (1-0) LP-Michael Paredes (1-2)         T-3:17 A-546           fter erasing a 7-2 deficit with three runs in the sixth and two runs in the ninth, the San Diego State baseball team ultimately fell after Nevada's           Wyatt Tilley hit a bases-loaded walk-off single in the bottom of the ninth to end the game, 8-7.           The walk-off run came after a two-run top of the ninth for the Aztecs to tie the game, as a Deron Johnson pinch-hit single kick-started the late-inning rully. Johnson eventually came around to score after an error by Nevada left fielder Daniel Perry and Matt Rudick later scored the game-tying run to knot the game at Crow at Camora's law of the other and the curse of 5.2 innings pitched. After Paredes gave up two hits against the first three batters he faced in the bottom of the fourth, the freshman right-hander did not allow a hit until Joshua Zamora's lead-off double in the top of the ninth.           • Matt Rudick had a 21-game hitting streak when scoring five or more runs come to a close and are 49-9 in their last 58 games when scoring five or more runs.
Apr 6, 2019 at Reno, Nev. San Diego State 000 004 200 - 6 11 0 (17-14) <u>Nevada 100 000 001 - 2 6 1 (16-14)</u> WP-Justin Goossen-Brown (4-1) LP-Owen Sharts (2-6) T-2:32 A-651 After allowing a first-inning run, Goossen-Brown held the Wolf Pack score- less for the remaining seven innings of his outing and finished his night with nine strikeouts while only allowing one walk and four hits. Goossen-Brown settled in dominating fashion, keeping Nevada hitless over his final 4.2 innings pitched. The SDSU lineup was held scoreless for the first five innings, but a four-run sixth inning provided Goossen-Brown with more than enough run support. Casey Schmitt tied the game at 1-1 with a single scoring Matt Rudick, while in the next at bat, Angelo Armenta scored both Schmitt and Escobedo on a 2-RBI down the left field line. SDSU capped the sixth-inning scoring with a Mike Jarvis RBI double, allowing Armenta to cross home plate. In the ensuing inning, Escobedo drove home Devyn Lopez and Ryan Orr on a single to bring the score to 6-1. - Justin Goossen-Brown's eight innings stands as the longest outing by an Aztec this season in Goossen-Brown's seven starts and 9-3 when Goossen-Brown makes a pitching appearance. - JUlian Escobedo recorded his team-leading sixth multi-RBI game of the season. - SDSU is 40-12 in their last 52 games following a loss. - SDSU is 50-9 in their last 59 games when scoring five or more runs.	Apr 7, 2019 at Reno, Nev. San Diego State 304 400 000 - 11 15 0 (18-14) <u>Nevada 100 100 010 - 3 8 1 (16-15)</u> WP.Adrian Mardueno LP.Dalton Gomez T-3:06 A-691 SDSU came out swinging immediately, using five consecutive base hits to start the game to build an early 3-0 lead. Angelo Armenta, Brian Leonhardt, and Mike Jarvis all drove in runs in SDSU's three-run first. After a Dillon Shrum homer in the bottom of the first cut the Aztec lead to 3-1, Brian Leonhardt and Bible broke things open in the third. Leonhardt brought home Casey Schmitt on an RBI single before Chad Bible hit his team-leading fourth home run of the season a three-run shot to give the Aztecs a 7-1 lead. The Aztecs tagged the Wolf Pack for another four runs an inning later with an error by Joshua Zamora allowing the first two pair of runs to score. Bible capped the fourth inning with a single up the middle, scoring Mike Jarvis from second for an 11-1 SDSU lead. Mardueno, who impressed earlier this week with seven shutout innings at No. 6/7 Oregon State, finished his outing with 4.0 shutout innings, one hit and one walk allowed to earn the win.	Apr 11, 2019 at San Diego, Calif.           Loyola Marymount         001 010 000 - 2 6 1 (20-12)           San Diego State         300 000 01X - 4 9 3 (19-14)           WP-Aron Eden (2-0) LP-Mark Finkelinburg (0-3) S-Casey Schmitt (3)           T-2:48 A-291           Both Aaron Eden and Casey Schmitt shined on the mound for the Aztecs, with Eden starting on the mound and earning his second win of the season after six innings with five hits and one earned run allowed. Schmitt, making his first relief appearance since March 10, kept the Lions quiet, earning his third save of the year with three innings pitched, three strikeouts, and one hit.           The Aztecs were quick to score the game's first runs, as Matt Rudick posted a lead-off double in the bottom of the first and later scored on a one-out Angelo Armenta single to centerfield.           Brian Leonhardt hit the first of his two doubles later in the frame, allowing Schmitt to score on a well-hit line drive to right field.           - With Aaron Eden and Casey Schmitt allowing just two walks combined, it marks as the third consecutive game where the Aztecs have bad two or fewer walks. It is the first time the Aztecs have bad two or fewer walks allowed in three straight games since May 19-25, 2018.           - SDSU is 5-2 in their last seven games against LMU and have won four consecutive home games against the Lions.
Apr 12, 2019 at Fullerton, Calif. San Diego State 110 020 020 - 6 9 0 (20-14) <u>Cal State Fullerton 000 000 010 - 1 4 0 (14-16)</u> WP-Justin Goossen-Brown (5-1) LP-Tanner Bibee (4-5) i-3:14 A-1955 HR-Jaden Fein (3) Julian Escobedo (3) Three of SDSU's six runs came via a home run, as Jaden Fein hit a solo somer to lead off the second inning and Julian Escobedo's third of the season. In the fifth. Both homers marked as Fein and Escobedo's third of the season. In the mound, Justin Goossen-Brown posted six shutout innings with only hree hits allowed while walking two and striking out four. After allowing a leadoff single in the third, Goossen-Brown faced retired each of the text nine batters and faced the minimum over his next 12 batters faced, allowing just one hit by pitch over that run. SDSU has won five of the last six meetings with Cal State Fullerton and have won back-to-back games at Goodwin Field. It is the first time since 1976-77 that SDSU has won back-to-back games against Cal State Fullerton is the road team. SDSU improves to 26-8 against the Big West since the start of the 2017 eason and extend their win streak against Big West to six. SDSU improves to 101-49 (.673) over its last 150 games against California-based programs. Justin Goossen-Brown recorded his fourth consecutive quality start and over the last four games. Justin Goossen-Brown tecorded his fourth consecutive quality start and over his last three starts, Goossen-Brown has thrown 21 innings and allowed just two earned runs (0.86 ERA) on 11 hits and five walks while ecording 20 strikeouts. The Aztecs are 7-1 in Goossen-Brown's eight starts his season.	Apr 13, 2019 at Fullerton, Calif.           San Diego State         306 000 130 - 13 16 1 (18-14)           Cal State Fullerton         000 310 201 - 7 11 1 (16-15)           WP.Brion Leonhardt (1-0) LP. Kyle Luckham (3-4)         1-3:10 A-1891 HR.Julian Escobedo (4)           The Aztecs scored nine runs before the end of the third inning to jump out to a 9-0 lead with three runs in the first and a six-spot in the third. Julian Escobedo opened up the scoring with a solo home run in the first, giving the junior outfielder his fourth home run of the second of the series. Brian Leonhardt and Chad Bible both logged RBI singles before the completion of the three-run first inning.           Casey Schmitt and Angelo Armenta led off the third inning with a hit by pitch and single, respectively, before Leonhardt drove both in on his team-leading 14th double of the season. Jaden Fein drove in Leonhardt on an RBI single just before Mike Jarvis brought in a pair on a 2-RBI single to left field. Matt Rudick capped the six-run third inning with a single through the right side, scoring Jarvis.           With the win, SDSU clinches its first road series win at Cal State Fullerton since 1965. The Aztecs had either lost or split seven consecutive series in Fullerton heading into this weekend's series.           Over SDSU's current season-best five-game winning streak, the Aztecs are hitting 323 as a team while limiting their opponents to a 2.15 average. On the mound, SDSU pitchers collectively own a 2.60 ERA over the winning streak, while the Aztec lineup has tagged opposing pitchers for a 7.16 ERA.	Apr 14, 2019 at Fullerton, Calif. San Diego State 020 000 000 - 2 6 1 (21-15) <u>Cal State Fullerton 103 000 03X - 7 10 0 (15-17)</u> WP:Michaek Norr (3-2) LP-Casey 0'Sullivan (3-3) T-2:53 A-1646 After Cal State Fullerton took a 1-0 lead in the bottom of the first, the Aztecs responded with Jaden Fein's two-run single in the top of the second scoring both Brian Leonhardt and Chad Bible for a 2-1 edge. Unfortunately for SDSU, that was all the offense the Aztecs were able to muster, as Cal State Fullerton regained the lead with a three-run bottom of the third before taking advantage of an Aztec error in a three-run bottom of the eighth. Despite the loss, the Aztec bullpen performed well, as Aaron Eden, Adrian Mardueno and Casey Schmitt combined for 5.1 innings without surrendering an earned run. Aztec starter Casey O'Sullivan fell to 3-3 on the year, allowing four earned runs on five hits and three walks. Eden shined in the middle stages of the game, posting 2.2 shutout innings with only three hits allowed and no walks.


	•	
Apr 16, 2019 at Irvine, Calif. San Diego State 102 100 100 - 5 7 1 (21-16) <u>#NR/21 UC Irvine 050 010 00X - 6 6 0 (22-9)</u> WP-Jordan Bocko (4-1) LP-Harrison Pyatt (0-2) S-Taylor Rashi (8) T-3:32 A-412 The Aztecs were unable to overcome multiple one-run deficits despite stand- out performances out of the bullpen by Jacob Flores and Casey Schmitt. The duo held UCI to just one hit over the game's final three innings, including Schmitt's effort in the bottom of the eighth where the sophomore struck out the side in order. Daniel Ritcheson pitched a season-high four innings, allowing five hits, three runs, three walks while striking out a career-high eight. Seven different Aztecs recorded one hit apiece. Armenta's three RBIs led all players and tied his season-high. The Aztecs were hindered by nine walks, a hit by pitch, two wild pitches, and a pair of passed balls. - SDSU falls to 17-3 when out-hitting their opponent and has a 13-game winning streak in that situation snapped. - SDSU treorded 12 strikeouts, giving the Aztecs their 21st 10+ strikeout game of the season. That marks as the most 10+ strikeout games in a single season since SDSU recorded 23 in 2009. - SDSU falls to 27-10 against the Big West since the start of the 2017		
- JUST fulls to 27 - 10 against the big west since the start of the 2017 Season.		

# **2019 TV/RADIO ROSTER**









#2 RYAN ORR



MAEKAWA

**#5 DEVYN** LOPEZ



**#6 ANGELO** 

ARMENTA



**#8 CASEY SCHMITT** 



**#9 MATT** 

**RUDICK** 

#21 BRIAN

**LEONHARDT** 

#10 ADRIAN





#12 DAVID **ALAMILLO** 



#13 CASEY **O'SULLIVAN** 




#14 MIKE **JARVIS** 




#15 LOGAN BOYER



**FITZHUGH** 



#20 MIKE PAREDES



**#22 JADEN** FEIN



#23 CHAD BIBLE



#25 NOAH KAAGAN



#28 BRAD WEGMAN





**#30 DANIEL RITCHESON** 



**#31 HARRISON PYATT** 



**#33 CHRISTIAN** WINSTON



#35 AARON **EDEN** 



#36 JACOB **FLORES** 



#39 TROY **MELTON** 



#41 DERON JOHNSON







#42 TRE **BROWN** 



#44 CODY RAWSON

#47 JACOB CRUCE



#48 JUSTIN **GOOSSEN-BROWN** 



Peraza makes pitching changes and mound visits. Oliviera coaches third base, Benedetti coaches first base.