# SAN DIEGO STATE 2019 GAME NOTES

### BASEBALL


#### 2000, 2013, 2014, 2015, 2017, 2018 MOUNTAIN WEST CONFERENCE TOURNAMENT CHAMPIONS

#### MEDIA CONTACT: Martin Foley (martin.foley@sdsu.edu)

#### 2019 SCHEDULE/RESULTS

FEBRUARY		
15	SAN FRANCISCO MWN	W 8-4
16	SAN FRANCISCO	L 8-9
16	SAN FRANCISCO	W 6-3
19	#NR/25 UC IRVINE 1360	W 9-3
22	UTAH% <sup>MWN</sup>	W 3-2
23	OKLAHOMA%	L 0-1
24	KANSAS STATE%	W 10-7
26	SAN DIEGO MWN	L 2-4
MARCH	. <b>А. Г. — *</b> МWN	1.5.0
1 2	at Air Force <sup>* MWN</sup>	L 5-9 PPD
3	at Air Force* at Air Force*	PPD
5 5	#14/11 TEXAS TECH <sup>1360</sup>	L 1-5
6	#14/11 TEXAS TECH	L 9-12
8	NEVADA* <sup>MWN</sup>	W 3-1
9	NEVADA* MWN	W 8-5
10	NEVADA* MWN	L 5-6 (10)
12	at CSUN	W 11-5
15	SEATTLE U	W 6-5 (10)
16	SEATTLE U	W 12-8
17	SEATTLE U	W 11-5
19	at Loyola Marymount	L 1-5
22	at New Mexico* MWN	W 4-2
23	at New Mexico* MWN	W 19-3
24	at New Mexico* MWN	L 4-13
25	ARIZONA 1360	W 6-4
26	CALIFORNIA BAPTIST 1360	L 2-5
29	FRESNO STATE*	L 4-5
30	FRESNO STATE* MWN	L 0-2
31	FRESNO STATE* MWN	W 11-6
APRIL		F.0F
2 3	at #6/7 Oregon State <sup>PAC-12 PLUS</sup> at #6/7 Oregon State <sup>PAC-12 PLUS</sup>	5:35 pm 5:35 pm
5	at Nevada* <sup>MWN</sup>	6:00 pm
6	at Nevada* <sup>MWN</sup>	
		6:UU bm
7	at Nevada* <sup>MWN</sup>	6:00 pm 1:00 pm
7	at Nevada* 🗤	1:00 pm
7 9 12 13	at Nevada* <sup>MWN</sup> LOYOLA MARYMOUNT <sup>1360</sup>	1:00 pm 6:00 pm
7 9 12	at Nevada* <sup>MWN</sup> LOYOLA MARYMOUNT <sup>1360</sup> at Cal State Fullerton	1:00 pm 6:00 pm 7:00 pm
7 9 12 13 14 16	at Nevada* <sup>MWN</sup> LOYOLA MARYMOUNT <sup>1360</sup> at Cal State Fullerton at Cal State Fullerton at Cal State Fullerton at UC Irvine	1:00 pm 6:00 pm 7:00 pm 6:00 pm 1:00 pm 6:30 pm
7 9 12 13 14 16 18	at Nevada* <sup>MWN</sup> LOYOLA MARYMOUNT <sup>1360</sup> at Cal State Fullerton at Cal State Fullerton at Cal State Fullerton at UC Irvine AIR FORCE* <sup>MWN</sup>	1:00 pm 6:00 pm 7:00 pm 6:00 pm 1:00 pm 6:30 pm 6:00 pm
7 9 12 13 14 16 18 19	at Nevada* MWN LOYOLA MARYMOUNT <sup>1360</sup> at Cal State Fullerton at Cal State Fullerton at Cal State Fullerton at UC Irvine AIR FORCE* MWN AIR FORCE* MWN	1:00 pm 6:00 pm 7:00 pm 6:00 pm 1:00 pm 6:30 pm 6:00 pm 6:00 pm
7 9 12 13 14 16 18 19 20	at Nevada* MWN LOYOLA MARYMOUNT <sup>1360</sup> at Cal State Fullerton at Cal State Fullerton at Cal State Fullerton at UC Irvine AIR FORCE* MWN AIR FORCE* MWN AIR FORCE* MWN	1:00 pm 6:00 pm 7:00 pm 6:00 pm 1:00 pm 6:30 pm 6:00 pm 6:00 pm 1:00 pm
7 9 12 13 14 16 18 19 20 23	at Nevada* MWN LOYOLA MARYMOUNT <sup>1360</sup> at Cal State Fullerton at Cal State Fullerton at UC Irvine AIR FORCE* MWN AIR FORCE* MWN AIR FORCE* MWN at San Diego	1:00 pm 6:00 pm 7:00 pm 6:00 pm 1:00 pm 6:30 pm 6:00 pm 6:00 pm 1:00 pm 6:00 pm
7 9 12 13 14 16 18 19 20 23 26	at Nevada* MWN LOYOLA MARYMOUNT <sup>1360</sup> at Cal State Fullerton at Cal State Fullerton at UC Irvine AIR FORCE* MWN AIR FORCE* MWN AIR FORCE* MWN at San Diego at UNLV*	1:00 pm 6:00 pm 7:00 pm 6:00 pm 1:00 pm 6:30 pm 6:00 pm 1:00 pm 6:00 pm 6:00 pm 6:00 pm
7 9 12 13 14 16 18 19 20 23 26 27	at Nevada* MWN LOYOLA MARYMOUNT <sup>1360</sup> at Cal State Fullerton at Cal State Fullerton at Cal State Fullerton at UC Irvine AIR FORCE* MWN AIR FORCE* MWN AIR FORCE* MWN at San Diego at UNLV*	1:00 pm 6:00 pm 7:00 pm 6:00 pm 1:00 pm 6:30 pm 6:00 pm 1:00 pm 6:00 pm 6:00 pm 6:00 pm 6:00 pm
7 9 12 13 14 16 18 19 20 23 22 23 26 27 28	at Nevada* MWN LOYOLA MARYMOUNT <sup>1360</sup> at Cal State Fullerton at Cal State Fullerton at UC Irvine AIR FORCE* MWN AIR FORCE* MWN AIR FORCE* MWN at San Diego at UNLV*	1:00 pm 6:00 pm 7:00 pm 6:00 pm 1:00 pm 6:30 pm 6:00 pm 1:00 pm 6:00 pm 6:00 pm 6:00 pm
7 9 12 13 14 16 18 19 20 23 26 27 28 MAY	at Nevada* MWN LOYOLA MARYMOUNT <sup>1360</sup> at Cal State Fullerton at Cal State Fullerton at UC Irvine AIR FORCE* MWN AIR FORCE* MWN AIR FORCE* MWN at San Diego at UNLV* at UNLV*	1:00 pm 6:00 pm 7:00 pm 6:00 pm 1:00 pm 6:30 pm 6:00 pm 6:00 pm 6:00 pm 6:00 pm 6:00 pm 6:00 pm
7 9 12 13 14 16 18 19 20 23 26 27 28 <u>MAY</u> 3	at Nevada* MWN LOYOLA MARYMOUNT <sup>1360</sup> at Cal State Fullerton at Cal State Fullerton at UC Irvine AIR FORCE* MWN AIR FORCE* MWN AIR FORCE* MWN at San Diego at UNLV* at UNLV* at UNLV* SAN JOSE STATE MWN	1:00 pm 6:00 pm 7:00 pm 6:00 pm 1:00 pm 6:30 pm 6:00 pm 6:00 pm 6:00 pm 6:00 pm 1:00 pm 6:00 pm
7 9 12 13 14 16 18 19 20 23 26 27 27 28 <u>MAY</u> 3 4	at Nevada* MWN LOYOLA MARYMOUNT <sup>1360</sup> at Cal State Fullerton at Cal State Fullerton at UC Irvine AIR FORCE* MWN AIR FORCE* MWN AIR FORCE* MWN at San Diego at UNLV* at UNLV* at UNLV* saN JOSE STATE <sup>MWN</sup> SAN JOSE STATE <sup>MWN</sup> SAN JOSE STATE <sup>1360</sup>	1:00 pm 6:00 pm 7:00 pm 6:00 pm 1:00 pm 6:30 pm 6:00 pm 6:00 pm 6:00 pm 1:00 pm 6:00 pm 6:00 pm 6:00 pm 6:00 pm 6:00 pm
7 9 12 13 14 16 18 19 20 23 26 27 28 <u>MAY</u> 3 4 5	at Nevada* MWN LOYOLA MARYMOUNT <sup>1360</sup> at Cal State Fullerton at Cal State Fullerton at UC Irvine AIR FORCE* MWN AIR FORCE* MWN AIR FORCE* MWN at San Diego at UNLV* at UNLV* sAN JOSE STATE <sup>MWN</sup> SAN JOSE STATE <sup>MWN</sup> SAN JOSE STATE <sup>1360</sup> SAN JOSE STATE <sup>1360</sup>	1:00 pm 6:00 pm 7:00 pm 6:00 pm 1:00 pm 6:00 pm 6:00 pm 6:00 pm 6:00 pm 6:00 pm 6:00 pm 6:00 pm 6:00 pm 1:00 pm 6:00 pm 1:00 pm
7 9 12 13 14 16 18 19 20 23 26 27 28 <u>MAY</u> 3 4 5 6	at Nevada* MWN LOYOLA MARYMOUNT <sup>1360</sup> at Cal State Fullerton at Cal State Fullerton at UC Irvine AIR FORCE* MWN AIR FORCE* MWN AIR FORCE* MWN at San Diego at UNLV* at UNLV* at UNLV* SAN JOSE STATE <sup>MWN</sup> SAN JOSE STATE <sup>1360</sup> SAN JOSE STATE <sup>1360</sup> BYU <sup>1360</sup>	1:00 pm 6:00 pm 7:00 pm 6:00 pm 6:00 pm 6:00 pm 6:00 pm 6:00 pm 6:00 pm 6:00 pm 6:00 pm 6:00 pm 1:00 pm 6:00 pm 6:00 pm 6:00 pm 6:00 pm 6:00 pm
7 9 12 13 14 16 18 19 20 23 26 27 28 <u>MAY</u> 3 4 5 5 6 10	at Nevada* MWN LOYOLA MARYMOUNT <sup>1360</sup> at Cal State Fullerton at Cal State Fullerton at UC Irvine AIR FORCE* MWN AIR FORCE* MWN AIR FORCE* MWN at San Diego at UNLV* at UNLV* at UNLV* SAN JOSE STATE <sup>MWN</sup> SAN JOSE STATE <sup>1360</sup> SAN JOSE STATE <sup>1360</sup> BYU <sup>1360</sup> at Fresno State*	1:00 pm 6:00 pm 7:00 pm 6:00 pm
7 9 12 13 14 16 18 19 20 23 26 27 28 <u>MAY</u> 3 4 5 5 6 10 11	at Nevada* MWN LOYOLA MARYMOUNT <sup>1360</sup> at Cal State Fullerton at Cal State Fullerton at UC Irvine AIR FORCE* MWN AIR FORCE* MWN AIR FORCE* MWN at San Diego at UNLV* at UNLV* SAN JOSE STATE <sup>MWN</sup> SAN JOSE STATE <sup>MWN</sup> SAN JOSE STATE <sup>1360</sup> BYU <sup>1360</sup> at Fresno State* at Fresno State*	1:00 pm 6:00 pm 7:00 pm 6:00 pm
7 9 12 13 14 16 18 19 20 23 26 27 28 <u>MAY</u> 3 4 5 6 10 11 11 12	at Nevada* MWN LOYOLA MARYMOUNT <sup>1360</sup> at Cal State Fullerton at Cal State Fullerton at Cal State Fullerton at UC Irvine AIR FORCE* MWN AIR FORCE* MWN AIR FORCE* MWN AIR FORCE* MWN at San Diego at UNLV* at UNLV* at UNLV* sAN JOSE STATE MWN SAN JOSE STATE <sup>1360</sup> SAN JOSE STATE <sup>1360</sup> SAN JOSE STATE <sup>1360</sup> BYU <sup>1360</sup> at Fresno State* at Fresno State*	1:00 pm 6:00 pm 7:00 pm 6:00 pm 1:00 pm 6:30 pm 6:00 pm 6:00 pm 6:00 pm 6:00 pm 6:00 pm 6:00 pm 1:00 pm 6:00 pm 6:00 pm 6:00 pm 6:00 pm 1:00 pm 6:00 pm 1:00 pm 6:00 pm
7 9 12 13 14 16 18 19 20 23 26 27 28 <u>MAY</u> 3 4 5 6 10 11 12 12 16	at Nevada* MWN LOYOLA MARYMOUNT <sup>1360</sup> at Cal State Fullerton at Cal State Fullerton at UC Irvine AIR FORCE* MWN AIR FORCE* MWN AIR FORCE* MWN AIR FORCE* MWN at San Diego at UNLV* at UNLV* at UNLV* at UNLV* sAN JOSE STATE <sup>1360</sup> SAN JOSE STATE <sup>1360</sup> SAN JOSE STATE <sup>1360</sup> BYU <sup>1360</sup> at Fresno State* at Fresno State* AFRESNO State* NEW MEXICO* MWN	1:00 pm 6:00 pm 7:00 pm 6:00 pm 1:00 pm 6:30 pm 6:00 pm
7 9 12 13 14 16 18 19 20 23 26 27 28 <u>MAY</u> 3 4 5 6 10 11 12 16 17	at Nevada* MWN LOYOLA MARYMOUNT 1360 at Cal State Fullerton at Cal State Fullerton at UC Irvine AIR FORCE* MWN AIR FORCE* MWN AIR FORCE* MWN AIR FORCE* MWN AIR FORCE* MWN AIR FORCE* MWN SAN JOSE STATE MWN SAN JOSE STATE MWN SAN JOSE STATE 1360 SAN JOSE STATE 1360 SAN JOSE STATE 1360 BYU 1360 at Fresno State* at Fresno State* at Fresno State* At Fresno State* MEW MEXICO* MWN	1:00 pm 6:00 pm 7:00 pm 6:00 pm 6:00 pm 6:30 pm 6:00 pm
7 9 12 13 14 16 18 19 20 23 26 27 28 <u>MAY</u> 3 4 5 6 10 11 12 16 17 18	at Nevada* MWN LOYOLA MARYMOUNT 1360 at Cal State Fullerton at Cal State Fullerton at UC Irvine AIR FORCE* MWN AIR FORCE* MWN AIR FORCE* MWN AIR FORCE* MWN AIR FORCE* MWN AIR FORCE* MWN SAN JOSE STATE 1360 SAN JOSE STATE 1360 SAN JOSE STATE 1360 SAN JOSE STATE 1360 BYU 1360 at Fresno State* at Fresno State* at Fresno State* At Fresno State* MEW MEXICO* MWN NEW MEXICO* MWN	1:00 pm 6:00 pm 7:00 pm 6:00 pm 1:00 pm 6:00 p
7 9 12 13 14 16 18 19 20 23 26 27 28 <u>MAY</u> 3 4 5 6 10 11 12 16 17	at Nevada* MWN LOYOLA MARYMOUNT 1360 at Cal State Fullerton at Cal State Fullerton at UC Irvine AIR FORCE* MWN AIR FORCE* MWN AIR FORCE* MWN AIR FORCE* MWN at San Diego at UNLV* at UNLV* at UNLV* SAN JOSE STATE 1360 SAN JOSE STATE 1360 SAN JOSE STATE 1360 BYU 1360 at Fresno State* at Fresno State* at Fresno State* at Fresno State* At Fresno State* At Fresno State* MEW MEXICO* MWN NEW MEXICO* MWN NEW MEXICO* MWN NEW MEXICO* MWN	1:00 pm 6:00 pm 7:00 pm 6:00 pm
7 9 12 13 14 16 18 19 20 23 26 27 27 28 <u>MAY</u> 3 4 5 6 10 11 12 16 17 18 23-26	at Nevada* MWN LOYOLA MARYMOUNT 1360 at Cal State Fullerton at Cal State Fullerton at UC Irvine AIR FORCE* MWN AIR FORCE* MWN AIR FORCE* MWN AIR FORCE* MWN AIR FORCE* MWN AIR FORCE* MWN SAN JOSE STATE 1360 SAN JOSE STATE 1360 SAN JOSE STATE 1360 SAN JOSE STATE 1360 BYU 1360 at Fresno State* at Fresno State* at Fresno State* At Fresno State* MEW MEXICO* MWN NEW MEXICO* MWN	1:00 pm 6:00 pm 7:00 pm 6:00 pm 1:00 pm 6:00 pm 1:00 pm
7 9 12 13 14 16 18 19 20 23 26 27 28 <u>MAY</u> 3 4 5 6 10 11 12 16 17 18 23-26 31-June 3	at Nevada* <sup>MWN</sup> LOYOLA MARYMOUNT <sup>1360</sup> at Cal State Fullerton at Cal State Fullerton at UC Irvine AIR FORCE* <sup>MWN</sup> AIR FORCE* <sup>MWN</sup> AIR FORCE* <sup>MWN</sup> AIR FORCE* <sup>MWN</sup> at San Diego at UNLV* at UNLV* at UNLV* at UNLV* SAN JOSE STATE <sup>MWN</sup> SAN JOSE STATE <sup>1360</sup> SAN JOSE STATE <sup>1360</sup> BYU <sup>1360</sup> at Fresno State* at Fresno State* at Fresno State* at Fresno State* at Fresno State* MEW MEXICO* <sup>MWN</sup> NEW MEXICO* <sup>MWN</sup> NEW MEXICO* <sup>MWN</sup> Mountain West Championships (Reno, Nev.) NCAA Regionals	1:00 pm 6:00 pm 7:00 pm 6:00 pm 1:00 pm 6:00 pm 6:00 pm 1:00 pm 6:00 pm 6:00 pm

Home games in CAPS \*Denotes MW conference contest % Tony Gwynn Legacy (San Diego, Calif.) Times in PT unless otherwise noted # Ranking from D1Baseball.com/Baseball America at the time of the game



#### AZTEC STORYLINES

**SPRING BREAK:** SDSU opens its April schedule and a five-game spring break road trip with a two-game roadtrip at Oregon State.

Both games will be streamed on Pac-12 Plus and will be streamed live on the Pac-12 Plus Facebook page.

**TIME TO HIT THE ROAD, A LOT:** With 21 of SDSU's 34 home games already played, the Aztecs will play at Tony Gwynn Stadium for only six games during April. SDSU played at home 13 times during March -- the same total as SDSU's home games for the remainder of the season.

Originally scheduled for a three-game series, SDSU will make up both games that were postponed at Air Force in early March on the weekend of April 18-20. Times/dates are still to be announced.

**HEADING BACK TO CORVALLIS:** After competing in the Corvallis Regional hosted by Oregon State in 2018, SDSU makes its third trip to Corvallis since since 2016. SDSU is 1-3 all-

time in Corvallis.

#### **SERIES HISTORY AGAINST THE BEAVERS:**

The Aztecs are 7-12-1 all-time against Oregon State, including a two-game split at OSU in 2016. SDSU took the opener, 6-5, which snapped a four-game skid against the Beavers in the alltime series. 18 of the 20 previous meetings have been played in San Diego.

#### **OUR GOOD FRIENDS FROM THE PAC-12:**

SDSU is 6-1 in its last seven games against members of the Pac-12, including wins over Arizona and Utah this season.

Last seven games vs. Pac-12 programs April 4, 2017 vs. UCLA - W, 5-4 May 2, 2017 at UCLA - W, 8-6 June 3, 2017 vs. UCLA\* - W, 3-2 (13) Feb. 23, 2018 vs. Arizona\*\* - W, 3-2 (10) March 6, 2018 at Arizona - L, 4-13 Feb. 22, 2019 vs. Utah\*\* - W, 3-2 March 25, 2019 vs. Arizona - W, 6-4 \* 2017 NCAA Regional in Long Beach, Calif. \*\* Tony Gwynn Legacy Tournament

2019	MW STANDINGS	
Team	Conference	Overall
San Jose State	8-4	14-14
Air Force	4-3	12-12
San Diego State	5-5	15-12
New Mexico	6-6	14-13
Fresno State	4-5	13-8
UNLV	5-7	17-13
Nevada	5-7	14-13

#### QUICK FACTS

	QUICKTACIS				
Location	San Diego, Calif. 92182				
Founded					
Enrollment					
Nickname	Aztecs				
Colors	Scarlet and Black				
Home Field	. Tony Gwynn Stadium (3,000)				
Surface	Natural Grass				
Affiliation	NCAA Division I				
	Mountain West				
President	Dr. Adela de la Torre				
Athletics Director	John David Wicker				
Alma Mater	Mississippi State (1992)				
Athletic Department	Phone(619) 594-3019				

#### **BASEBALL HISTORY**

Seasons of Baseball	83rd
First Season of Baseball	
All-Time Record	. 2480-1651-37
NCAA Tournament Appearances	14

#### **COACHING STAFF**

lead CoachMark Martinez (Mesa State '84)
Overall Record
Record at SDSU158-115 (5th year)
Pitching Coach Sam Peraza (SDSU '02)
Asst Coach/RecruitingJoe Oliviera (Pacific '09)
/olunteer Asst CoachDanny Benedetti (St. John's '09)
Director of Player Development Eric Lally
Graduate Assistant Danny Sheehan
Graduate Assistant Cody Thompson
Athletic TrainerIan Baldwin
Strength & Conditioning James Chassin
Student Manager Matt Jaffe
Student ManagerJustin Lawrence

#### **MEDIA RELATIONS**

Assoc. A.D. Media Rela	ıtions
Office Phone	(619) 594-5547
Baseball Contact	Martin Foley (@mart_fo)
Email	martin.foley@sdsu.edu (619) 594-5242
Office Phone	(619) 594-5242
Cell Phone	(603) 339-8650
Office Fax	(619) 582-6541
Website	(603) 339-8650 (619) 582-6541 GoAztecs.com

#### SOCIAL MEDIA

Primary Athletics Twitter/IG.	@GoAztecs
Primary Athletics Facebook	
Baseball Twitter/IG	@SDSUBaseball

#### TWO OF THE BEST ON THE WEST COAST: San Diego State and Oregon State, the defending national champions and currently No. 6 in the nation in D1Baseball.com's latest ranking, are two of three west coast programs to have played in five NCAA Regionals in the

The Aztecs and Beavers in 2018 were also two of five teams in the country to hit .300 or better, have an ERA of 4.05 or lower, and a fielding percentage of .973 or better. Only New Mexico State, Ole Miss, and Minnesota were in that category last season.

last six years, joined only by Cal State Fullerton.

Entering the NCAA postseason last year, SDSU was hitting .305 as a team with a 3.90 team ERA. At that point, the only team in the country to have better marks in both statistics was Oregon State.

**TAKING ON THE CHAMPS:** SDSU is playing the defending national champion for the first time since May 30, 2009, when the Aztecs played Fresno State, which won the 2008 national championship. The Aztecs won that game, 4-1, to stay alive in NCAA Regional play at the Irvine Regional.

#### PLAYING AGAINST TEAMS WITH CWS EXPE-

**RIENCE:** Since 2015, San Diego State is 5-7 against teams that played in the College World Series the year prior. Before that stretch, the Aztecs were in a 14-game losing streak against those opponents.

**RUDICK ON FIRE:** Matt Rudick currently rides a career-long 19-game hitting streak, which is the longest by an Aztec since Steven Pallares recorded a 21-game hitting streak in 2015.

Over Rudick's 19-game hitting streak, the sophomore is hitting a team-best .381 (32-for-84), with teamOhighs in extra-base hits (seven), RBIs (17) and doubles (five).

<u>Longest SDSU hitting streaks since 2010:</u> Mitch Blackburn (2010) - 23 Cory Vaughn (2010) - 21 Tim Zier (2012) - 21 Steven Pallares (2015) - 21 **Matt Rudick (2019) - 19** Alan Trejo (2017) - 18 Danny Sheehan (2017) - 17 Chris Wilson (2011) - 15

**PITCHERS WHO RAKE:** San Diego State pitchers Michael Paredes, Casey Schmitt, Julian Escobedo and Brian Leonhardt have all had at bats while pitching this season. Combined, those four two-way players are hitting .385 (5-for-13) with three RBIs and three extra-base hits (2 2B, HR) when hitting as the Aztecs pitcher.

#### AZTEC STORYLINES

WHERE WE RANK IN THE MW: The Aztecs are the only team in the Mountain West to be hitting .280 or better while having an ERA under 4.50. Both SDSU's .284 batting average and 4.20 ERA rank third in the conference.

Matt Rudick is sixth in the Mountain West with a .345 batting average and fourth in the league with 40 hits, while Angelo Armenta is also sixth in the league with a .448 on-base percentage. The Aztecs have five players with an on-base percentage of .395 or better (Armenta - .448, Rudick - .412, Casey Schmitt - .410, Chad Bible - .402, and Mike Jarvis - .395), making the Aztecs the only team in the league with that distinction.

Aaron Eden is fourth in the league with a 2.54 earned run average and 11th with a .262 opponent batting average while Justin Goossen-Brown and Casey O'Sullivan are sixth and seventh, respectively, with 34 and 32 strikeouts.

**SEEING DOUBLE:** SDSU's 32 double plays turned are the second most in the country, trailing only George Washington's 35. Since the start of the 2017 season, SDSU's 158 double plays turned are the most among any team in the nation.

**MAKING THE MOST OF IT:** Due to injuries on the pitching staff, SDSU has had to use nine different starters during the 2019 season. Those nine starters feature five pitchers who had never started a college game before this season, including true freshmen Aaron Eden, Michael Paredes, and Brian Leonhardt and Casey Schmitt and Adrian Mardueno, who had been used strictly as relievers prior to the start of this season. All three of SDSU's opening weekend starters have not pitched in each of the last three weekend series and have not made an appearance since opening-day starter Logan Boyer threw 0.2 of an inning at CSUN on Mrach 12.

Despite the variety of starting pitchers used, SDSU starters collectively own a 3.47 ERA, a .246 opponent batting average, and have struck out 119 batters in 124.2 innings.

**STRIKEOUTS GALORE:** SDSU has exceeded its 2018 total of 13 double-digit strikeout games, needing just 23 games this season to record 14 10+ strikeout games. The Aztecs are currently 29th in the country averaging 9.8 strikeouts per nine innings.

Despite not even being halfway through the season, SDSU's 16 10+ strikeout games are the most since the 2015 team recorded 20 double-digit strikeout performances. **CALIFORNIA LOVE:** Since 2014, the Aztecs lead all Division I California programs in win total. Also, over that span, SDSU is 99-49 (.669) when playing in-state counterparts.

Team	Wins
San Diego State	200
Stanford	197
Cal State Fullerton	196
Sacramento State	188
UC Santa Barbara	187

**EYEING 2,500:** With a 35-win season in 2019, the Aztecs would become the 27th team in the nation to reach the 2,500-win threshold and become just the fourth California program to do so, joining USC, Fresno State, and Stanford.

**PRESEASON FAVORITES:** Mountain West head coaches named SDSU the preseason favorite in the conference, collecting four first-place votes and 32 overall points. SDSU also placed Casey Schmitt, Logan Boyer, and Julian Escobedo on the all-MW preseason team, leaving SDSU in a tie with Nevada for most selections on the preseason all-conference team. SDSU is preseason favorites for the first time since 2014, when SDSU was co-preseason favorites with New Mexico.

In addition, both D1Baseball.com and Baseball America have also projected SDSU to win the Mountain West.

#### **Mountain West Preseason Poll**

Rank	Team (1st-place votes)	Points
1.	San Diego State (4)	32
2.	Nevada (2)	29
3.	Fresno State (1)	28
4.	UNLV	24
5.	Air Force	14
6.	New Mexico	12
7.	San José State	8

#### **MW Preseason All-Conference Team**

Name	Cl.	Pos.	School
Nic Ready	Sr.	1B	Air Force
Zach Ashford	Sr.	OF	Fresno State
Carter Bins	Jr.	C	Fresno State
Kaleb Foster	Sr.	C	Nevada
Jake Jackson	So.	RHP	Nevada
Joshua Zamora	So.	3B	Nevada
Jared Mang	Sr.	OF	New Mexico
Logan Boyer	Jr.	RHP	SDSU
Julian Escobedo	Jr.	OF	SDSU
Casey Schmitt	So.	RHP	SDSU
Andrew Mitchel	Sr.	LHP	USLS
Max Smith	Sr.	OF	UNLV
Bryson Stott	Jr.	SS	UNLV

**CLASS OF THE MOUNTAIN WEST:** In addition to winning their fifth conference crown in the last six years, SDSU led the conference in nearly every team

pitching category last season including earned run average (4.03), opposing batting average (.253), strikeouts (467), wins (39), saves (19), hits allowed per nine innings (8.67), fewest runs allowed (291), fewest earned runs allowed (240), fewest extra-base hits allowed (125), fewest triples allowed (9), and fewest home runs allowed (26).

**SUCCESS AT TONY GWYNN STADIUM:** The Aztecs set a Tony Gwynn Stadium record (since 1997) with 25 home wins last season, besting the previous mark of 24 set in 1997, 2002, and 2014. Since the start of the 2012 season, the Aztecs are 141-93 (.603) when playing at home.

#### PRESEASON ALL-AMERICAN CASEY SCHMITT:

After a record-setting freshman season, sophomore RHP/IF Casey Schmitt was recognized as a preseason all-American by both the National Collegiate Baseball Writers Assocation (Second Team) and Collegiate Baseball Newspaper (Third Team). After setting SDSU's single-season ERA record (minimum 30 IP) at 0.28, Schmitt was the first Aztec to become a Baseball America First Team Freshman All-American since Stephen Strasburg did so in 2007.

Schmitt entered 2019 having thrown 25.1 scoreless innings and was the only player in the nation last season to have an ERA under 1.00 (minimum 15 IP) and drive in 30 or more runs at the plate. In the Mountain West Championships, Schmitt became the first freshman in the league to win Most Valuable Player since SDSU's Ty France did so in 2013.

**REPLACING WHAT'S GONE:** The Aztecs lost four position player starters -- all drafted by MLB teams -- and two pitchers who ranked near the top of the Mountain West. Chase Calabuig, SDSU's all-time games played leader and leading hitter last season, was drafted in the 27th round by Oakland, while Jordan Verdon, the team's leader in home runs, extra-base hits, and RBIs a year ago, was picked by Detroit in the 23rd round. Starting shortstop David Hensley and starting catcher Dean Nevarez were picked up by Houston (26th round) and Seattle (19th round), respectively. 2018 Mountain West Co-Pitcher of the Year Garrett Hill was drafted by Detroit in the 26th round.

SDSU also lost the Mountain West's all-time pitching appearances leader, Jacob Erickson, who ended his career with 120 appearances. Erickson recorded a 2.37 ERA against Mountain West opponents -- good for the second-best mark among all qualified pitchers in the conference. Erickson, an all-MW second team honoree, also led the conference in strikeout-to-walk ratio.

IN THE NATIONAL CONVERSATION: The Aztecs are one of 18 teams in the country to have reached a regional five times in the last six seasons, one of 13 teams in the country to have won 39 or more games five times in the last six years, and one of nine teams to have hit .300 or better in each of the last two seasons. SDSU is one of just three west coast programs to have played in five regionals since 2013, joined by only Oregon State and Cal State Fullerton.

Teams that have reached five regionals in the last six years: Arkansas, Cal State Fullerton, Clemson, Dallas Baptist, Florida, Florida State, Indiana, Louisville, LSU, Mississippi State, NC State, Oklahoma State, Ole Miss, Oregon State, Rice, San Diego State, Texas A&M, Vanderbilt

**ONLY ONES:** The Aztecs are the only team in the country to have won five conference tournament championships in the last six seasons.


**GOOD IN ALL ASPECTS:** The Aztecs were one of five teams in the country last season to have a batting average above .300, an ERA below 4.05, and a fielding percentage above .973 last season, joined by only Oregon State, New Mexico State, Ole Miss, and Minnesota.

**HOMEGROWN:** 11 players on the SDSU roster are from San Diego county. Last season, San Diego natives accounted for 411 of SDSU's 632 hits (65 percent) while San Diego native pitchers pitchers combined for a 1.67 earned run average over 64.1 innings pitched.

#### **EXPECTED TUESDAY STARTER**



<b>CAREER-HIGHS</b>							
Innings Pitched 3.1 (vs. Arizona 3/25/19)							
Walks1 (Three times)							
Strikeouts5 (vs. Arizona 3/25/19)							



# **#21 BRIAN LEONHADT**

#### FRESHMAN - B-LHP - B-6-2 - B-190 - B-SAN DIEGO, CALIFORNIA - B-EASTLAKE HS

**HIGH SCHOOL:** Four-year varsity letterwinner at nearby Eastlake High School in Chula Vista, California for head coach David Gallegos... Two-time all-CIF selection... 3-time Metro Mesa All-League honoree... Earned MVP and Player of the Year honors in high school... Earned Best Pitcher award in 2014 for Team USA All-Development team... Hit .415 with five home runs while owning a 11-1 record on the mound... Led team three Metro Mesa league championships, a state championship, and a CIF open division championship.. Also played shooting guard for the basketball team and was a two-time team MVP... No. 7-ranked LHP among class of 2018 high school players according to Perfect Game.

**PERSONAL:** Brian Leonhardt was born on June 2, 2000 in San Diego, California... Son of Karla and Brian... Aspires to be a teacher after college... Both of his parents are also teachers... Social science major at SDSU... Also recruited by San Diego, Oregon, Cal Poly and Arizona State... Lists Chicago Cubs third baseman Kris Bryant as his favorite athlete.

#### 2019 GAME-BY-GAME

Date	OPPONENT	GS	IP	H	R	ER	BB	SO	2B	3B	HR	WP	BK	HBP	IBB	Score	W	L	SV	ERA
Feb 24, 2019	KANSAS STATE		1.0	4	2	2	0	2	0	0	0	0	0	0	0	10-7	0	0	0	18.00
<u>Mar 06, 2019</u>	TEXAS TECH		0.1	1	1	1	1	0	0	0	0	1	0	0	0	9-12	0	0	0	20.25
<u>Mar 17, 2019</u>	SEATTLE		2.0	2	1	1	1	1	0	0	0	1	0	0	0	11-5	0	0	0	10.80
<u>Mar 25, 2019</u>	ARIZONA	*	3.1	4	1	1	1	5	1	0	1	0	0	0	0	6-4	0	0	0	6.75
Totals		1	6.2	11	5	5	3	8	1	0	1	2	0	0	0	36-28	0	0	0	6.75

	CAREER STATS																								
Year	ERA	W	L	Арр	GS	CG	SHO	CBO	SV	IP	H	R	ER	BB	SO	2B	3B	HR	BF	B/Avg	WP	HBP	BK	SFA	SHA
2019	6.75	0	0	4	1	0	0	0	0	6.2	11	5	5	3	8	1	0	1	33	.379	2	0	0	1	0
TOTAL	6.75	0	0	4	1	0	0	0	0	6.2	11	5	5	3	8	1	0	1	33	.379	2	0	0	1	0

#### POSITION PLAYER/BULLPEN NOTES 1 JULIAN ESCOBEDO • OF • JUNIOR • 5-11 • 175 • SAN DIEGO, CALIF. Preseason All-MW team; 2018 All-Mountain West Second Team honoree Had 31-game on-base streak snapped on Tuesday - longest by Aztec since 2015 No. 5 2019 MLB draft prospect in MW according to Baseball America Has reached base in 18 consecutive home games and 26 consecutive MW games 2 RYAN ORR • C • JUNIOR • 5-10 • 170 • SAN DIEGO, CALIF. • Hit .276 with two home runs and 13 RBIs for Holy Springs Salamanders last summer Did not record an error behind the plate in 69 chances last season Threw out two of a potential six base stealers in 2018 Threw out 31% of runners in Holy Springs last summer 3 JACOB MAEKAWA • IF • JUNIOR • 5-9 • 170 • MILILANI, HAWAII Only returning player to start all 60 games last season Recorded .356 on base percentage for Holy Springs Salamanders last summer Entered 2018 NCAA postseason with 10-game on-base streak and hit .333 over that span Logged a .972 fielding percentage at second base last season (7 errors, 253 chances) 5 DEVYN LOPEZ • IF • FRESHMAN • 5-8 • 165 • SAN BERNADINO. CALIF Two-time all-league selection at Cajon HS in San Bernadino, California Hit .300 with a .373 OBP during senior season No. 219 ranked player among class of 2018 high school players in California 6 ANGELO ARMENTA · IF · SENIOR · 5-10 · 190 · MONROVIA, CALIF. Recorded a .239 batting average over 86 career games at USC Posted a strong .979 fielding percentage at shortstop last year for the Trojans Logged a career-best .282 batting average as a junior in 2016; missed 2017 (injury) Has committed just three errors in 130 career chances 8 CASEY SCHMITT • IF/RHP • SOPHOMORE • 6-2 • 200 • SAN DIEGO, CALIF 2019 NCBWA Preseason Second Team All-American; Collegiate Baseball Third Team AA • Set SDSU's single-season ERA record with 0.28 mark •Only player in nation with sub-1.00 ERA (min. 15 IP) and 30+ RBIs in 2018 2018 Baseball America First Team Freshman All-American - first Aztec since Strasburg 9 MATT RUDICK • OF • SOPHOMORE • 5-9 • 170 • SAN DIEGO, CALIF. • Hit .325 with three home runs and 29 RBIs for Willmar Stingers last summer .319 batting average in 2018 - best by Aztec freshman in MW era (since 2000) Advanced runners on 62.7% of opportunities - best rate on 2018 team Posted .419 OBP in 2018 - second-best among Mountain West freshmen 10 ADRIAN MARDUENO • RHP • JUNIOR • 5-10 • 170 • UPLAND, CALIF. All-Alaska Baseball League First Team honoree; 0.00 ERA in 19.2 innings pitched for Anchorage Bucs • Has led the team each of the last two years in inherited runners stranded percentage (65.9 percent in 2018) • Tied for the team lead in wins (7) last season despite not making a start • Led Aztec bullpen in 2018 with 30 appearances; logged 11.38 K's per nine (2nd best on team) 12 DAVID ALAMILLO • IF • FRESHMAN • 6-0 • 160 • BAKERSFIELD, CALIF. All-Area honoree at Centennial High in Bakersfield, California Earned Team MVP and Rookie of the Year honors during HS career Recorded a .387 batting average over prep career No. 250 ranked player among class of 2018 high school players in California 13 CASEY O'SULLIVAN • RHP • SOPHOMORE • 6-2 • 185 • SAN DIEGO, CALIF.

- •All-Alaska Baseball League Second Team honoree for Anchoarge Bucs last summer
- Posted 23 consecutive scoreless innings for Anchorage from June 30 July 22
- Posted .219 opponent batting average last season; .206 opp. avg with 2 outs
- Did not allow an earned run in 15 of 19 outings last season
- 14 MIKE JARVIS IF/OF JUNIOR 5-10 180 SAN DIEGO, CALIF.
- Went 20-for-30 on stolen base attempts over two years at Saddleback JC
- Two-time all-league selection at nearby Clairemont High
- Hit .297 with 18 extra-base hits over 75 career games at Saddleback
- Walked 30 times last season against just 31 strikeouts

- 18 JOE FITZHUGH · C · SOPHOMORE · 6-2 · 185 · LAS VEGAS, NEV
- Appeared in 14 games in 2018 with seven starts at catcher as a true freshman
- Hit first career home run at Air Force on April 8
- •Threw out a pair of runners last season
- Ranked as No. 1 catcher among class of 2017 high school players in Nevada
- 20 MICHAEL PAREDES IF/RHP FRESHMAN 5-11 178 SAN DIEGO, CALIF
- Two-time San Diego City Player of the Year at San Diego HS
- Hit .382 while owning a 2.02 earned run average at San Diego HS
   Three-time Team MVP at SDHS, all-CIF second team in 2018
- •No. 140 ranked player among class of 2018 high school players in California

#### 21 BRIAN LEONHARDT · IF/LHP · FRESHMAN · 6-2 · 190 · SAN DIEGO CALIF.

- Two-time all-CIF selection at Eastlake High School
- Hit .415 with 5 HR while owning an 11-1 record on the mound during senior season
- Three-time Metro-Mesa All-League honoree

#### No. 72 ranked player among class of 2018 high school players in California

#### 22 JADEN FEIN • OF • FRESHMAN • 6-3 • 202 • SIMI VALLEY, CALIF.

- Member of 15U USA Baseball National Team that won goald at COPABE Pan-American Games Named to all-academic team during high school career
- No. 9 ranked outfielder among class of 2018 high school players in California
- No. 45 ranked player among class of 2018 high school players in California

#### 23 CHAD BIBLE • OF • SENIOR • 6-1 • 225 • VALENCIA, CALIF.

- 2018 All-Mountain West Second Team selection
- One of two players last season to earn multiple MW Player of the Week awards
- Participated in 2018 Alaska Baseball League Home Run Derby
- Finished 6th in MW with nine home runs, 13th with 42 RBIs, and 20th with .327 BA

#### 25 NOAH KAAGAN • OF • FRESHMAN • 6-1 • 208 • SAN DIEGO, CALIF.

- Hit .282 with 10 home runs over 87 varisty games at Rancho Bernardo HS
- Earned all-academic status during high school career
- No. 55 ranked player among class of 2018 high school players in California

#### 30 DANIEL RITCHESON · RHP · SOPHOMORE · 6-4 · 205 · NORTHRIDGE, CALIF.

- Did not pitch after April 7 of last season due to injury
- Pitched three innings of one-hit relief against eventual national runner up Arkansas
- Drafted by Toronto in 23rd round of 2017 MLB Draft
- Recorded seven strikeouts against Air Force on April 7 in five innings pitched

#### 33 CHRISTIAN WINSTON • LHP • SOPHOMORE • 6-5 • 180 • BARSTOW, CALIF

- Did not allow a run in 10 of his 14 appearances in 2018
- Did not allow more than two hits in any of his 14 outings last season
- Allowed only one extra-base hit last season
- Posted a 2.30 ERA over his last 15.2 innings pitched with Peninsula Oilers last season
- 35 AARON EDEN · RHP · FRESHMAN · 6-1 · 230 · LOS ANGELES, CALIF.
- First-Team All-Big 8 and Team MVP at Norco HS
- Went 10-1 with a 1.30 earned run average during senior season
- Led Big 8 conference with 78 strikeouts
- •No. 71 ranked player among class of 2018 high school players in California

#### 36 JACOB FLORES · LHP · SOPHOMORE · 6-4 · 210 · OXNARD, CALIF.

- Pitched 2 shutout innings in 2018 Alaska Baseball League Championship for Anchorage
- Held opponents scoreless in 11 of his 17 outings last season
- Posted a 1.69 ERA in non-conference play last season; 2.61 ERA at home in 2018
- Held opponents to a .148 batting average with two outs (4-for-27)

#### 39 TROY MELTON • RHP • FRESHMAN • 6-4 • 190 • ANAHEIM, CALIF.

- Recorded a 2.34 ERA with 48 strikeouts in 59.2 innings pitched during senior season
- Team MVP, Orange County All-Star, and North Hills League MVP in 2018
- Led Canyon HS to a pair of North Hills League Championships
- No. 215 ranked player among class of 2018 high school players in California

#### **BIO NOTES (continued)**

#### 41 DERON JOHNSON · C · FRESHMAN · 6-0 · 190 · POWAY, CALIF.

- •Hit .336 with 24 RBIs as a senior at Poway HS in 2018 •Played catcher and first base for Poway HS
- •His father, Deron, played baseball at San Diego State in 1985 and 1986

#### 42 TRE BROWN · RHP · JUNIOR · 6-3 · 170 · SAN DIEGO, CALIF

- Alaska Baseball League All-Star last summer; 2-1, 1.45 ERA in 14 appearances
- Did not allow a run in 10 of his 14 appearances last summer
- •Made two appearances last season, both against UC Irvine
- One of four players on the roster from Eastlake HS (Schmitt, Escobedo, Leonhardt)

#### 44 CODY RAWSON • C • FRESHMAN • 6-0 • 185 • FONTANA, CALIF.

- •Two-time all-Baseline League Second Team selction
- •Helped team reach semifinals of CIF tournament during sophomore season
- No. 185 ranked player among class of 2018 high school players in California

#### 47 JACOB CRUCE · IF · JUNIOR · 6-3 · 180 · BENTWOOD, CALIF.

- Led San Joaquin Delta College to CCCAA State Championship; team-high 11 HRs
   Finished second on 2018 SJDC team with 59 RBIs
- Recorded a pair of multi-homer games last season
- Opened 2018 season with a 17-game hitting streak

#### 48 JUSTIN GOOSSEN-BROWN · RHP · SENIOR · 6-2 · 190 · SAN DIEGO, CALIF.

- •Threw SDSU's only complete games last season (May 12 vs. San Jose State)
- •4-0 with 2.30 ERA and .205 opponent batting average in home games last season
- Owned a 2.51 ERA as a reliever last season
- Became first Aztec since 2015 to have 10 K's and 0 BB's in a game (vs. Michigan 2/26/18)

#### BATTING 45 at New Mexico (Mar at New Mexico (Mar at New Mexico (Mar at New Mexico (Mar At bats: Runs scored Hits: RBIs DOUBLES: GAME TRIPLES: vs Seattle (Mar vs Nevada (Mar 1 Home runs: vs nevada (MAR 1) at New Mexico (Mar 2; vs UC Irvine (Feb 1) vs Texas Tech (Mar 0) vs Texas Tech (Mar 0) Total bases: WALKS: S TRIKEOUTS: vs lexas lech (Mar US vs Seattle (Mar US at LMU (3/19 at CSUN (Mar 12 vs San Francisco (Feb 16 vs Nevada (Mar O9 vs UC Irvine (Feb 19 vs Utah (Feb 22 Sac hits: SAC FLIES: Stolen bases: Hit by pitch: **CAUGHT STEALING** RUNNERS LOB vs Texas Tech (Mar 05 vs Texas Tech (Mar O6 HIT INTO DP: FIELDING **P**UTOUTS: vs Nevada (Mar 10 vs Fresho State (Mar 11, 201 vs Fresho State (Mar 29, 201 vs Fresho State (Mar 31, 201 Assists: Errors: PASSED BALLS: DPs turned: vs Nevada (Mar 09, 2019 **14** GAMES <u>Pitching</u> INNINGS PITCHED: vs Nevada (Mar 10 vs Seattle (Mar 15, at New Mexico (Mar 24, RUNS ALLOWED: vs Texas Tech (Mar O6, vs Texas Tech (Mar O6, vs San Francisco (Feb 15, EARNED RUNS: Walks allowed Strikeouts: vs Nevada (Mar 10 2019 HITS ALLOWED: Doubles allowed: GAMES **FRIPLES ALLOWED:** vs San Francisco (Feb 15, 2019) vs Texas Tech (Mar 06, 2019) vs Nevada (Mar 09, 2019) vs Crattie (Mar 17, 2019) Homers allowed WILD PITCHES:

HIT BATTERS:

**TEAM GAME-HIGHS** 

	INDIVIDUAL GAME	-HIGHS
	BATTING	
At bats:	6	(4 games )
Runs scored:	4	FITZHUGH, Joe at New Mexico (Mar 23, 2019)
Нлз:	4	(4 games )
RBIs:	5	ESCOBEDO, JULIAN VS SAN FRANCISCO (FEB 15, 2019)
-	5	RUDICK, MATT VS SEATTLE (MAR 17, 2019)
Doubles:	2	(3 Games)
TRIPLES:	1	(9 GAMES )
HOME RUNS:		(12 GAMES )
TOTAL BASES:	8	SCHMITT, CASEY VS SEATTLE (MAR 17, 2019)
	8	FITZHUGH, JOE AT NEW MEXICO (MAR 23, 2019)
Walks:	3	JARVIS, MIKE VS TEXAS TECH (MAR 06, 2019)
Strikeouts:	4	ESCOBEDO, JULIAN VS NEVADA (MAR 10, 2019)
SAC HITS:		(15 GAMES )
SAC FLIES:	2	FITZHUGH, JOE (MAR 31, 2019)
STOLEN BASES:	2	ARMENTA, Angelo vs San Francisco (Feb 16, 2019)
II	2	JARVIS, Mike vs Arizona (Mar 25, 2019)
Ніт ву рітсн:	2	JARVIŠ, Mike vs Nevada (Mar 09, 2019)
C	<u></u>	JARVIS, Mike vs Arizona (Mar 25, 2019)
CAUGHT STEALING:	6	(12 games ) JOHNSON, Deron vs Seattle (Mar 17, 2019)
RUNNERS LOB:	0	JUHNSUN, DEKUN VS SEATILE (MAR 17, 2019)
	Fielding	
Ритоить:	17	FITZHUGH. JOE VS SAN FRANCISCO (FEB 15. 2019)
Assists:	6	MAEKAWA, JACOB VS SAN TRANCISCO (FEB 15, 2017)
A33515.	6	JARVIS, MIKE VS TEXAS TECH (MAR 06, 2019)
	6	JARVIS, MIKE AT NEW MEXICO (MAR 23, 2019)
Errors:	2	LEONHARDT, BRIAN VS TEXAS TECH (MAR 06, 2019)
ERRORJ.	2	EDEN, AARON VS SEATTLE (MAR 00, 2017)
	2	LEONHARDT, Brian at New Mexico (Mar 22, 2019)
PASSED BALLS:	4	ORR. RYAN VS NEVADA (MAR 09, 2019)
TOYS SILEY		
	PITCHING	
INNINGS PITCHED:	7.1	EDEN, Aaron at New Mexico (Mar 22, 2019)
RUNS ALLOWED:	6	GOOSSEN-BROWN, JUS VS SEATTLE (MAR 16, 2019)
EARNED RUNS:	5	BOYER, LOGAN AT AIR FORCE (MAR 01, 2019)
	5	SCHMITT, CASEY AT NEW MEXICO (MAR 24, 2019)
WALKS ALLOWED:	4	(5 GAMES )
Strikeouts:	10	BOYER, LOGAN VS SAN FRANCISCO (FEB 15, 2019)
Hits allowed:	9	GOOSSEN-BROWN, JUS AT NEW MEXICO (MAR 23, 2019)
DOUBLES ALLOWED:	3	(3 Games)
TRIPLES ALLOWED:	1	(4 games )
Homers allowed:	2	BOYER, LOGAN VS SAN FRANCISCO (FEB 15, 2019)
Wild pitches:	3	PYATT, HARRISON VS NEVADA (MAR 09, 2019)
Hit batters:	3	PYATT, Harrison vs Nevada (Mar 09, 2019)

			NU	MERICA	L ROST	ER		ALPHABETICAL	
No.	Name	Pos.	B-T	Ht.	Wt.	Yr.	Hometown / Last School	12 David Alamillo	IF
1	Julian Escobedo	OF	L-L	5-11	175	Jr.	San Diego, Calif. / Eastlake HS	6 Angelo Armenta	IF
2	Ryan Orr	C	R-R	5-10	170	Jr.	San Diego, Calif. / La Costa Canyon HS	23 Chad Bible	OF RHP
3	Jacob Maekawa	IF	R-R	5-9	170	Jr.	Mililani, Hawai'i / Mid-Pacific Institute /	15 Logan Boyer 42 Tre Brown	RHP
5	Devyn Lopez	IF	R-R	5-8	165	Fr.	San Bernadino, Calif. / Cajon HS	47 Jacob Cruce	IF
6	Angelo Armenta	IF	S-R	5-10	190	R-Sr.	Monrovia, Calif. / USC	35 Aaron Eden	IF
8	Casey Schmitt	IF/RHP	R-R	6-2	200	So.	San Diego, Calif. / Eastlake HS	1 Julian Escobedo	OF
9	Matt Rudick	OF	L-L	5-9	170	So.	San Diego, Calif. / Scripps Ranch HS	22 Jaden Fein	OF
10	Adrian Mardueno	RHP	R-R	5-10	170	Jr.	Upland, Calif. / Upland HS	18 Joe Fitzhugh 36 Jacob Flores	C LHP
12	David Alamillo	IF	R-R	6-0	160	Fr.	Bakersfield, Calif. / Centennial HS	48 Justin Goossen-Brown	RHP
13	Casey O'Sullivan	RHP	R-R	6-2	185	So.	San Diego, Calif. / Valhalla HS	14 Mike Jarvis	IF
14	Mike Jarvis	IF	R-R	5-10	180	Jr.	San Diego, Calif. / Saddleback College	41 Deron Johnson	C
15	Logan Boyer	RHP	R-R	6-3	215	Jr.	Chandler, Ariz. / Hamilton HS	25 Noah Kaagan	OF
18	Joe Fitzhugh	C	R-R	6-2	185	So.	Las Vegas, Nev. / Arbor View HS	21 Brian Leonhardt 5 Devyn Lopez	LHP/IF IF
20	Michael Paredes	RHP/IF	R-R	5-11	178	Fr.	San Diego, Calif. / San Diego HS	3 Jacob Maekawa	IF
21	Brian Leonhardt	LHP/IF	L-L	6-2	190	Fr.	San Diego, Calif. / Eastlake HS	10 Adrian Mardueno	RHP
22	Jaden Fein	OF	R-R	6-3	202	Fr.	Simi Valley, Calif. / Royal HS	39 Troy Melton	RHP
23	Chad Bible	OF	R-R	6-1	202	R-Sr.	Valencia, Calif. / College of the Canyons	13 Casey O'Sullivan	RHP
25 25		OF		6-1	208	Fr.		2 Ryan Orr	( DUD /IF
	Noah Kaagan		R-R				San Diego, Calif. / Rancho Bernardo HS	20 Michael Paredes 31 Harrison Pyatt	RHP/IF RHP
28	Brad Wegman	RHP	R-R	6-3	205	R-Sr.	Temecula, Calif. / USC	44 Cody Rawson	KIII (
30	Daniel Ritcheson	RHP	R-R	6-4	205	So.	Northridge, Calif. / Alemany HS	30 Daniel Ritcheson	RHP
31	Harrison Pyatt	RHP	R-R	6-5	220	Sr.	Corona, Calif. / Esperanza HS	9 Matt Rudick	OF
33	Christian Winston	LHP	L-L	6-5	180	So.	Barstow, Calif. / Barstow HS	8 Casey Schmitt	IF/RHP
35	Aaron Eden	RHP	R-R	6-1	230	Fr.	Los Angeles, Calif. / Norco HS	28 Brad Wegman	RHP
36	Jacob Flores	LHP	L-L	6-4	210	So.	Oxnard, Calif. / Rio Mesa HS	33 Christian Winston	LHP
39	Troy Melton	RHP	R-R	6-4	190	Fr.	Anaheim, Calif. / Canyon HS	BREAKDOWN Returning Letterwinners	16
41	Deron Johnson	C	L-R	6-0	190	Fr.	Poway, Calif. / Poway HS	Newcomers	
42	Tre Brown	RHP	R-R	6-3	170	Jr.	San Diego, Calif. / Eastlake HS	Hometown California	27
44	Cody Rawson	C	R-R	6-0	185	Fr.	Fontana, Calif. / Damien HS	San Diego County Nevada	1
47	Jacob Cruce	IF	L-R	6-3	180	Jr.	Bentwood, Calif. /San Joaquin Delta JC	Hawaii Arizona	
48	Justin Goossen-Brown	RHP	L-R	6-2	190	R-Sr.	Sherman Oaks, Calif. / L.A. Valley JC	Class Freshmen	
DD	ONUNCIATION GUI	)E			C		G STAFF	Sophomore	

#### **PRONUNCIATION GUIDE**

#### **COACHING STAFF**

 Position
 3

 LHP
 3

 RHP
 12

Transfer ...... 6

#1 Julian Escobedo - ess-ko-BAY-doe	Head Coach	Mark Martinez
	Pitching Coach	
	Assistant Coach/Recruiting Coordinator	
	Volunteer Assistant Coach	
#20 Michael Paredes - Pa-ray-days	Director of Player Development	· · ·
#21 Brian Leonhardt - lee-in-heart	Graduate Assistant	· · · · · · · · · · · · · · · · · · ·
	Graduate Assistant	
#25 Noull Ruuguli - Ruy-yoli		

# HEAD COACH MARK MARTINEZ



#### Fifth Season (as head coach, 14th overall at SDSU) Alma Mater: Mesa State '84

		Ove	rall		М	W		
Year		W	L	Pct.	W	L	Pct.	Finish
1984-88 (Asst @	Ø Mesa State)	147	80	.648				
1989-2005 (Assi	t @ New Mexico)	467	491	.487	104	81	.562	
<u>2006-14 (Asst @</u>	© SDSU)	273	267	.506	125	101	.553	
2015	*	41	23	.641	19	10	.655	2
2016		21	38	.356	11	19	.367	6
2017	!*	42	21	.667	20	10	.667	2
2018	!*	39	21	.650	18	12	.600	2
<u>2019</u>		15	12	.590	5	5	.571	
Total (HC)		158	115	.578	73	56	.569	
	* Mo	ountain W	lest Toui	)				
					pearance			

Mark Martinez heads into his fifth season as head coach and 14th at SDSU in 2019 after being named the late Tony Gwynn's successor on August 20, 2014.

During his fourth season as head coach in 2018, Martinez became the fastest head coach in Mountain West history to win three conference championships. In 2017, Martinez logged his 100th win as head coach and became the fastest head coach in program history to reach the century mark.

Martinez led SDSU to a 39-21 performance in 2018, leaving the Aztecs as one of 13 teams in the nation to have won 39 or more games four times in the past five years. Since the start of the 2014 season — Martinez's final year as SDSU's head assistant coach under Gwynn — the Aztecs have recorded 185 wins, the most among all Division I California programs.

San Diego State will enter the 2019 season as the only team in Division I baseball with five conference tournament championships in the last six seasons. SDSU is one of 18 programs in the nation to have played in five NCAA Regionals in the last six years and one of just two programs in California, joined by only Cal State Fullerton. Statistically, the Aztecs are one of just nine teams to have hit .300 or better in each of the last two seasons and will enter 2019 having led the MW in earned run average in back-to-back seasons.

Martinez, who has been a part of 1,030 collegiate baseball wins since starting his coaching career in 1984, enters his fifth season as a head coach with a record of 143-103 (.581). Under his watch, SDSU has reached its highest academic progress rate, highest team grade point average, and highest total of scholar-athletes in its 82-year history. Last April, Martinez received the Center for Community Solutions Champions Award, recognizing his efforts in starting healthy relationships and consent education training with SDSU baseball student-athletes and coaches.

Fifteen Aztecs have been selected by the MLB First-Year Player draft and 10 Aztecs have been named Mountain West scholar athletes (3.5 GPA or better) since 2015. Martinez has also directed 21 student-athletes to all-MW honors over the last four seasons, including back-to-back MW Pitchers of the Year (Brett Seeburger – 2017, Garrett Hill – 2018) and 2017 MW Player of the Year Danny Sheehan.

Martinez entered the start of his head coaching career with 31 years

of coaching experience as an assistant coach, split between nine years on Gwynn's Aztec staff (2006–2014), 17 years at New Mexico (1989–2005), and five seasons at his alma mater Mesa State (1984–1988). With Gwynn, Martinez helped SDSU end an 18-year drought from the NCAA postseason with an appearance in 2009.

He has also helped build an academic program that saw the highest APR in the history of the program last season, as well as the most scholar-athletes and highest team GPA in the history of the program.

Martinez has had 42 players drafted in his time at San Diego State, and had seven of those draft picks make the major leagues (Stephen Strasburg, Addison Reed, Justin Masterson, Bruce Billings, Quintin Berry, Lance Zawadski, and Greg Allen).

In 2017, Martinez guided SDSU to a 42-21 record and a fourth conference title in the past five seasons. Statistically, his offense was among the national leaders in several categories while the defense set a school record for fielding percentage. He also helped produce the Mountain West Tony Gwynn Player of the Year (Danny Sheehan) and the league's Pitcher of the Year (Brett Seeburger). A total of six Aztecs earned all-conference honors while two (Sheehan, Tyler Adkison) were recognized as third-team All-Americans In his inaugural season at the helm of the Aztec program, Martinez saw his team capture its third consecutive Mountain West Championship and earn a third straight berth in the NCAA Regionals.

The team's final 41-23 record marked the first time the Aztecs finished with back-to-back 40-win campaigns since the 1990 and 1991 seasons. Seven Aztecs earned all-league honors and the team produced a Freshman All-American, three All-West Region selections, three members of the NCAA Regional all-tournament team and five athletes on the conference championship all-tourney team including the MVP for the third year in a row. Four players (Bubba Derby, Steven Pallares, Mark Seyler, Ty France) were taken in the 2015 Major League draft as well. During the 2014 season, Martinez helped lead the Aztecs to their second consecutive conference championship. The overall 42-21 record was the best win percentage in 30 years of the program. The Aztecs also made their second consecutive regional, playing in Lafayette, Louisiana, as the No. 3 seed.

After the season, the 2014 Aztecs saw six players drafted (Michael Cederoth, Greg Allen, Brad Haynal, Tim Zier, Brandon Thomas and Justin Hepner) and saw another sign as an undrafted free agent (Evan Potter). Of the six players that signed after the 2014 season, only one (Cederoth) had been drafted before their time at San Diego State. In addition closer Michael Cederoth was also named a Baseball America First-Team All-American while third baseman Ty France was named a Baseball America Third Team All-American. Martinez was also an integral part of recruiting the 2014 recruiting class, which was ranked as the 19th-best freshman class in the country by Baseball America.

Martinez was hired as an assistant coach on July 28, 2005, arriving at SDSU after 17 years as an assistant at the University of New Mexico. His responsibilities included being in charge of the Aztec infielders and serving as SDSU's third base coach during games. In addition, is involved with the Aztec baseball camps and clinics, a series of seminars offered each winter and summer. During his tenure as a hitting and infield coach at New Mexico, Martinez was a key member in leading the Lobo offense that became one of the most prominent in the nation under his tutelage. New Mexico was ranked among the top 11 teams in the nation in hitting his final four seasons and the Lobos were ranked among the top 10 in batting, slugging, doubles, triples and homers in 2005. He also helped lead the Lobos to the 2000 Mountain West Conference regular-season title. Over his 17 seasons with New Mexico. he coached 47 all-conference selections and four conference players of the year. UNM also produced eight All-Americans, four freshman All-Americans and four Academic All-Americans during that span. In addition, 31 players were drafted in his 17 years at UNM.

Martinez came to New Mexico in 1988 after a five-year stint as an assistant coach at his alma mater, Mesa State College in Grand Junction, Colo. He was an assistant there from 1984-88. Martinez played shortstop at Mesa State from 1982-84, earning all-conference and all-district honors as a senior. He received his bachelor's degree in physical education in 1984. He completed his master's in sports administration from New Mexico in January 1990. In addition to his work with the Lobos, Martinez gained valuable experience in the summers of 1993 and 1994 as head coach of the Mat-su Miners in the Alaska Summer League.

Born Dec. 18, 1961, in Aurora, Colo., Martinez graduated from Longmont (Colo.) High School in 1980. He and wife, Jada Lucey Martinez, formerly UNM's associate athletic director for development, have two children: a daughter, Marissa, and a son, Cade

AZTEC RECORD WHEN	
Overall	
Current Streak	
Last 5	
Last 10	
Mountain West	
MW at home	
MW on road	2-2, L1
Non-conference	10-7, L1
Pac-12	2-0, W3
Big West	
Home	12-9, W1
Road	3-3, L1
Following loss	8-5, W1
Following win	6-7, L2
February	5-3, W1
March	10-9, W1
April	0-0, W5
May	0-0, W3
June	0-0, L3
in California	
in Nevada	
in Colorado	· · ·
in New Mexico	
in Oregon	
vs RH starter	
vs LH starter	
Leading after 6	
Tied after 6	
Trailing after 6	
Leading after 7	13-3, W6
Tied after 7	
Trailing after 7	
Leading after 8	,
Tied after 8	· ·
Trailing after 8	
Extra Innings	
Walk-offs	· · ·
One-run games	· · ·
Aztecs score first	
Opponent scores first	
Shutouts	U-Z, LZ
Aztecs score less than 3	U-6, L/
Aztecs score 3-4	
Aztecs score 5+	
Aztecs hit HR	
Series Openers	
Series Finales	
Midweeks	
on Sunday on Monday	
on Tuesday	
on Thursday	
on Friday	
on Saturday	
Aztecs make no errors	
Aztecs outhit opponent	
Series record	
Series sweeps (three games)	
561155 5400ps (11100 guilles)	

	MONTH-BY-MONTH TEAM BATTING															
Month	AVG	GP	W-L	AB	R	H	2B	3B	HR	RBI	TB	SLG%	BB	HBP	SO	OBP
February	.278	8	5-3	248	46	69	17	0	1	44	89	.359	44	8	56	.399
March	.287	19	10-9	656	122	188	31	9	12	107	273	.416	69	25	132	.370
TOTAL	.284	27	15-12	904	168	257	48	9	13	151	362	.400	113	33	188	.378

	MONTH-BY-MONTH TEAM PITCHING														
Month	ERA	W	L	CG	SHO	SV	IP	H	R	ER	BB	SO	B/Avg		
February	3.38	5	3	0	0	2	72.0	57	33	27	38	94	.215		
March	4.55	10	9	0	0	3	170.0	175	106	86	86	166	.271		
TOTAL	4.20	15	12	0	0	5	242.0	232	139	113	124	260	.255		

					STA	RTERS/BL	JLLPEN				
Month	ERA	W	L	SV	IP	H	R	ER	BB	SO	B/Avg
Starters	3.47	6	6	-	124.2	113	57	48	47	119	.246
Bullpen	4.99	9	6	5	117.1	119	82	65	77	141	.264

2019 W-L BY POSITION (STARTS) PITCHER: SECOND BASE: CENTER FIELD:														
35 EDEN, Aaron 48 GOOSSEN-BROWN, Ju 8 SCHMITT, Casey	6 6 4	(2-4) (5-1) (2-2) (2-1)		E: A, Jacob Aike	17 8 2		(11-6) (3-5) (1-1)	CENTER FIEL 1 ESCOBED RIGHT FIELD	0, Julian	27	(	15-12)		
15 BOYER, Logan 31 PYATT, Harrison 28 WEGMAN, Brad 21 LEONHARDT, Brian 10 MARDUENO, Adrian	3 3 2 1 1	(2-1) (1-1) (1-0) (0-1)	THIRD BASE: 8 Schmitt, 12 Alamillo 3 Maekawa	Casey D, David	22 4 1			22 FEIN, Jac 14 JARVIS, J 9 RUDICK, 12 ALAMILL	len Nike Matt	14 9 3 1	()	7-7) 7-2) 1-2) 0-1)		
20 PAREDES, Michael CATCHER: 18 FITZHUGH, Joe 2 ORR, Ryan	1 17 9	(0-1) (10-7) (4-5)	SHORTSTOP: 6 Armenta Left Field:		27		(15-12)	DESIGNATEL 23 BIBLE, C 8 SCHMITT, 47 CRUCE, J	1ad Casey acob	20 3 2 1	()	13-7) 2-1) 0-2)		
41 JOHNSON, Deron FIRST BASE: 21 LEONHARDT, Brian	1 25	(1-0)	9 RUDICK, I 14 JARVIS, N 21 LEONHAF	Aike 🛛	24 2 1		(14-10) (1-1) (0-1)	14 JARVIŠ, 41 Johnso	nike N, Deron	1		0-1) 0-1)		
22 FEIN, Jaden	2	(1-1)	0010 W				TC)							
LEADOFF:			2019 W- 8 Schmitt, C	L BY BATTI	NG UKDE 1	K (SIAK	(1-0)							
9 RUDICK, Matt 27 2ND SPOT: 1 ESCOBEDO, Julian 14 JARVIS, Mike 2 ORR, Ryan 6 ARMENTA, Angelo	(15-12) 13 11 2 1	(8-5) (5-6) (1-1) (1-0)	6TH SPOT: 21 LEONHARD 23 BIBLE, Cha 18 FITZHUGH 8 SCHMITT, C 12 ALAMILLO.	)T, Brian d , Joe asey . David	9 8 3 2 1		(4-5) (5-3) (0-3) (2-0) (1-0)	8TH SPOT: 22 FEIN, Jada 8 SCHMITT, ( 18 FITZHUGH 12 ALAMILLO 14 JARVIS, M 1 ESCOBEDO	asey , Joe , David ike	6 6 3 2 1 1	(	2-4) 5-1) 3-1) 1-2) 2-0) 0-2) 0-1)		
3RD SPOT: 6 ARMENTA, Angelo 8 SCHMITT, Casey	26 1	(14-12) (1-0)	22 FEIN, Jadé 41 JOHNSON, 14 JARVIS, Mi 1 ESCOBEDO,	n Deron ke	     		(1-0) (0-1) (1-0) (1-0)	47 CRUCE, Ja 41 JOHNSON 2 ORR, Ryan 21 LEONHAR	Deron	1 1 1	(	0-1) 1-0) 0-1) 1-0)		
CLEANUP: 1 ESCOBEDO, Julian 8 SCHMITT, Casey 21 LEONHARDT, Brian 23 BIBLE, Chad 18 FITZHUGH, Joe	9 8 6 3 1	(5-4) (3-5) (3-3) (3-0) (1-0)	7TH SPOT: 8 SCHMITT, C 18 FITZHUGH 2 ORR, Ryan 22 FEIN, Jade 14 JARVIS, Mi 22 DRUS, Chi	, Joe n ke	7 5 4 3 2 2		(2-5) (5-0) (3-1) (3-1) (1-2) (0-2) (1-1)	9TH SPOT: 3 MAEKAWA 22 FEIN, Jada 5 LOPEZ, De 12 ALAMILLO 2 ORR, Ryan	vyn , David	18 5 2 1 1	(	11-7) 2-3) 1-1) 1-0) 0-1)		
5TH SPOT: 21 LEONHARDT, Brian 23 BIBLE, Chad 18 FITZHUGH, Joe 14 JARVIS, Mike 2 ORR, Ryan 47 CRUCE, Jacob	10 7 4 3 1 1	(6-4) (5-2) (1-3) (2-1) (0-1) (0-1)	23 BIBLE, Cha 1 ESCOBEDO,	u Julian	2		(1-1)							
				RUNS SCC		NNING								
San Diego State Opponents		17 1	2 <u>3</u> 222 310	4 27 28	5 17 16	6 31 12	7 10 15	8 26 23	9 4 19	EX 2 2	<u>TOTAL</u> 168 139			

#### SCHEDULE/RESULTS

DATE	OPPONENT	<b>RESULT/TIME</b>	WP	LP	S	ΑΠ	TOG	W-L (CONF)
Feb. 15	San Francisco	W 8-4	BOYER (1-0)	ORNIDO (0-1)		1013	3:34	1-0
Feb. 16	San Francisco	L 8-9	WASHBURN (1-0)	SCHMITT (0-1)	STEELE (1)	1283	3:19	1-1
Feb. 17	San Francisco	W 6-3	WINSTON (1-0)	PHAM (0-1)	MARDUENO (1)	1283	3:49	2-1
Feb. 19	#NR/25 UC Irvine	W 9-3	O'SULLIVAN (1-0)	GARCIA (1-1)		427	3:25	3-1
Feb. 22	Utah%	W 3-2	O'SULLIVAN (2-0)	MACIVER (0-1)	SCHMITT (1)	967	3:12	4-1
Feb. 23	Oklahoma%	L 0-1	WILES (2-0)	PYATT (0-1)	<b>RUFFCORN (3)</b>	1643	3:06	4-2
Feb. 24	Kansas State%	W 10-7	GOOSSEN-BROWN (1-0)	BRENNAN (0-1)		1007	3:21	5-2
Feb. 26	San Diego	L 2-4	DOLAK (1-1)	O'SULLIVAN (2-1)	BROWN (1)	403	3:20	5-3
March 1	Air Force*	L 5-9	GILBERT (2-0)	BOYER (1-1)		105	2:43	5-4 (0-1)
March 2	Air Force*	PPD	-	-	-	-	-	-
March 3	Air Force*	PPD	-	-	-	-	-	-
March 5	#14/11 Texas Tech	L 1-5	DALLAS (1-0)	O'SULLIVAN (2-2)		405	3:36	5-5
March 6	#14/11 Texas Tech	L 9-12	FLOYD (2-1)	ESCOBEDO (0-1)	DOBBINS (1)	169	4:11	5-6
March 8	Nevada*	W 3-1	GOOSSEN-BROWN (2-0)	ANDERSON (3-1)	SCHMITT (2)	745	3:16	6-6 (1-1)
March 9	Nevada*	W 8-5	WINSTON (2-0)	SHARTS (2-2)	O'SULLIVAN (1)	431	3:28	7-6 (2-1)
March 10	Nevada*	L 5-6 (10)	BONNENFANT (2-1)	SCHMITT (0-2)	FORD (1)	391	4:04	7-7 (2-2)
March 12	CSUN	W 11-5	MARDUENO (1-0)	SODERSTEN (0-1)		338	3:33	8-7
March 15	Seattle U	W 6-5 (10)	O'SULLIVAN (3-2)	BILLIG (0-1)		543	4:08	9-7
March 16	Seattle U	W 12-8	PAREDES (1-0)	CHRISTIANSON (0-1)		681	3:35	10-7
March 17	Seattle U	W 11-5	SCHMITT (1-2)	JEMAL (0-3)		681	3:15	11-7
March 19	Loyola Marymount	L 1-5	BURGE (3-0)	MARDUENO (1-1)		439	2:37	11-8
March 22	New Mexico*	W 4-2	EDEN (1-0)	SLATEN (2-2)	O'SULLIVAN (2)	547	2:53	12-8 (3-2)
March 23	New Mexico*	W 19-3	GOOSSEN-BROWN (3-0)			573	3:10	13-8 (4-2)
March 24	New Mexico*	L 4-13	SCHMITT (1-3)	COFFEY (2-2)	EMOND (5)	325		13-9 (4-3)
March 25	Arizona	W 6-4	RITCHESON (1-0)	WEEMS (2-2)		741	4:20	14-9
March 26	Cal Baptist	L 2-5	MCCARVEL (2-0)	PAREDES (1-1)	AMRHEIN (3)	295	2:29	14-10
March 29	Fresno State*	L 4-5	CARVAJAL (2-0)	FLORES (0-1)	ARIAS (5)	609	2:57	14-11 (4-4)
March 30	Fresno State*	L 0-2		OOSSEN-BROWN (3-1)	ARIAS (6)	769		14-12 (4-5)
March 31	Fresno State*	W 11-6	SCHMITT (2-3)	MITCHELL (1-4)		679		15-12 (5-5)
April 2	Oregon State	5:35 p.m. PT						
April 3	Oregon State	5:35 p.m. PT						
April 5	Nevada*	6:00 p.m. PT						
April 6	Nevada*	6:00 p.m. PT						
April 7	Nevada*	1:00 p.m. PT						
April 9	Loyola Marymount	6:00 p.m. PT						
April 12	Cal State Fullerton	7:00 p.m. PT						
April 13	Cal State Fullerton	6:00 p.m. PT						
April 14	Cal State Fullerton	1:00 p.m. PT						
April 16	UC Irvine	6:30 p.m. PT						
April 18	Air Force*	6:00 p.m. PT						
April 19	Air Force*	6:00 p.m. PT						
April 20	Air Force*	1:00 p.m. PT						
April 23	San Diego	6:00 p.m. PT						
April 26	UNLV*	6:00 p.m. PT						
April 27	UNLV*	6:00 p.m. PT						
April 28	UNLV*	1:00 p.m. PT						
May 3	San Jose State*	6:00 p.m. PT						
May 4	San Jose State*	6:00 p.m. PT						
May 5	San Jose State*	1:00 p.m. PT						
May 6	BAN	6:00 p.m. PT						
May 10	Fresno State*	6:00 p.m. PT						
May 10 May 11	Fresno State*	6:00 p.m. PT						
	Fresno State*							
May 12 May 16		1:00 p.m. PT						
May 16	New Mexico*	6:00 p.m. PT 6:00 p.m. PT						
May 17								
May 17 May 18	New Mexico* New Mexico*	1:00 p.m. PT						

#### 2019 San Diego State Baseball Overall Statistics for San Diego State (as of Mar 31, 2019) (All games Sorted by Batting avg)

Record: 15-12 Home: 12-9 Away: 3-3 Conference: 5-5

Player	avg	gp-gs	ab	r	h	2b	3b	hr	rbi	tb	slg%	bb	hp	so	qdp	ob%	sf	sh	sb-att	po	а	е	fld%
9 RUDICK, Matt	.345	27-27	116	23	40	8	2	0	20	52	.448	11	3	13	1	.412	1	2	2-5	42	4	1	.979
8 SCHMITT, Casey	.322	25-25	90	20	29	1	2	3	15	43	.478	12	2	19	1	.410	1	0	1-2	17	44	5	.924
6 ARMENTA, Angelo	.310	27-27	100	23	31	8	1	1	17	44	.440	20	5	20	4	.448	0	1	3-3	41	71	6	.949
21 LEONHARDT, Brian	.299	26-26	97	12	29	10	1	0	20	41	.423	8	1	16	2	.345	4	2	2-3	197	15	7	.968
23 BIBLE, Chad	.275	23-20	69	13	19	2	0	3	15	30	.435	10	6	21	3	.402	2	0	2-4	0	0	0	.000
14 JARVIS, Mike	.257	24-20	70	15	18	3	2	1	9	28	.400	9	7	13	1	.395	0	1	3-3	43	26	4	.945
1 ESCOBEDO, Julian	.250	27-27	100	17	25	4	0	2	20	35	.350	15	4	21	3	.367	1	3	6-9	53	3	1	.982
20 PAREDES, Michael	.500	1-0	2	1	1	1	0	0	1	2	1.000	0	0	1	0	.500	0	0	0-0	0	4	0	1.000
22 FEIN, Jaden	.328	21-16	61	13	20	4	1	2	9	32	.525	4	2	17	0	.388	0	2	0-0	36	1	1	.974
18 FITZHUGH, Joe	.288	18-17	59	12	17	6	0	1	14	26	.441	5	0	13	1	.328	3	0	1-1	150	14	4	.976
3 MAEKAWA, Jacob	.236	22-18	55	7	13	0	0	0	3	13	.236	6	1	15	0	.313	2	1	1-2	30	48	4	.951
2 ORR, Ryan	.222	13-9	36	7	8	1	0	0	6	9	.250	7	1	7	0	.356	1	1	0-1	91	13	1	.990
12 ALAMILLO, David	.217	14-5	23	2	5	0	0	0	1	5	.217	2	1	4	0	.308	0	1	0-0	3	5	2	.800
47 CRUCE, Jacob	.100	7-2	10	0	1	0	0	0	0	1	.100	0	0	4	0	.100	0	0	0-0	3	1	0	1.000
41 JOHNSON, Deron	.091	7-2	11	2	1	0	0	0	1	1	.091	3	0	3	1	.286	0	0	0-0	8	2	0	1.000
<u>5 LOPEZ, Devyn</u>	.000	4-2	5	1	0	0	0	0	0	0	.000	1	0	1	0	.167	0	1	0-0	5	3	0	1.000
Totals	.284	27	904	168	257	48	9	13	151	362	.400	113	33	188	17	.378	15	15	21-33	726	288	42	.960
Opponents	.255	27	910	139	232	42	4	11	118	315	.346	124	29	260	25	.358	13	14	27-39	701	258	32	.968

LOB - Team (211), Opp (226). DPs turned - Team (33), Opp (22). CI - Team (1), FITZHUGH 1. IBB - Team (3), ESCOBEDO 2, BIBLE 1, Opp (4). Picked off - LEONHARDT 2, ESCOBEDO 2, FEIN 1, ALAMILLO 1, D. LOPEZ 1.

#### (All games Sorted by Earned run avg)

Player	era	w-l	app g	js	cg	sho	sv	ip	h	r	er	bb	so	2b	3b	hr l	b/avg	wp	hp	bk s	fa s	sha
35 EDEN, Aaron	2.54	1-0	9	6	0	0/0	0	39.0	39	12	11	11	26	6	1	0	.262	2	3	0	3	2
48 GOOSSEN-BROWN, Jus	3.63	3-1	11	6	0	0/0	0	39.2	41	20	16	10	34	6	1	1	.268	2	5	0	1	2
39 MELTON, Troy	0.00	0-0	2	0	0	0/0	0	1.1	3	1	0	0	2	0	0	0	.429	0	2	0	0	0
10 MARDUENO, Adrian	2.16	1-1	13	1	0	0/0	1	25.0	13	8	6	14	26	2	1	0	.159	3	1	1	1	3
31 PYATT, Harrison	3.21	0-1	3	3	0	0/0	0	14.0	8	7	5	9	17	3	0	1	.170	5	6	0	0	1
20 PAREDES, Michael	3.79	1-1	9	1	0	0/0	0	19.0	18	10	8	3	22	5	0	3	.243	4	0	0	1	0
13 O'SULLIVAN, Casey	4.19	3-2	14	0	0	0/0	2	19.1	15	11	9	13	32	2	0	0	.221	4	1	0	2	2
15 BOYER, Logan	4.61	1-1	4	3	0	0/0	0	13.2	10	7	7	11	22	4	0	2	.204	0	2	0	0	0
36 FLORES, Jacob	5.06	0-1	9	0	0	0/0	0	10.2	12	9	6	9	13	2	0	0	.293	2	2	0	1	1
8 SCHMITT, Casey	5.79	2-3	9	4	0	0/0	2	23.1	28	18	15	7	22	7	0	0	.298	4	2	0	2	2
30 RITCHESON, Daniel	5.91	1-0	8	0	0	0/0	0	10.2	6	9	7	15	16	1	0	0	.167	4	1	0	0	0
33 WINSTON, Christian	6.59	2-0	11	0	0	0/0	0	13.2	21	13	10	13	15	1	0	2	.368	3	2	0	0	1
21 LEONHARDT, Brian	6.75	0-0	4	1	0	0/0	0	6.2	11	5	5	3	8	1	0	1	.379	2	0	0	1	0
28 WEGMAN, Brad	7.20	0-0	2	2	0	0/0	0	5.0	6	5	4	3	5	2	1	0	.300	1	1	0	1	0
1 ESCOBEDO, Julian	36.00	0-1	1	0	0	0/0	0	1.0	1	4	4	3	0	0	0	1	.250	1	1	0	0	0
Totals	4.20	15-12	27 2	27	0	0/0	5	242.0	232	139	113	124	260	42	4	11	.255	37	29	1	13	14
Opponents	5.32	12-15	27 2	27	0	2/2	9	233.2	257	168	138	113	188	48	9	13	.284	28	33	0	15	15

PB - Team (13), ORR 8, FITZHUGH 5, Opp (9). Pickoffs - Team (4), FITZHUGH 2, BOYER 1, PYATT 1, Opp (7). SBA/ATT - FITZHUGH (13-20), ORR (13-17), MARDUENO (7-8), EDEN (4-6), WINSTON (2-4), BOYER (2-4), GOOSSEN-BROW (2-3), C.O'SULLIVAN (1-3), SCH (3-3), PYATT (2-3), RITCHESON (2-2), M. PAREDES (1-2), D. JOHNSON (1-1), LEONHARDT (1-1).

#### 2019 San Diego State Baseball Conference statistics for San Diego State (as of Apr 01, 2019) (Conference games only Sorted by Batting avg)

Record: 5-5 Home: 3-3 Away: 2-2 Conference: 5-5

Player	avg	gp-gs	ab	r	h	2b :	3b	hr	rbi	tb	slg%	bb	hp	50 g	jdp	ob%	sf	sh	sb-att	ро	а	е	fld%
22 FEIN, Jaden	.400	8-6	25	6	10	3	1	1	5	18	.720	0	0	7	0	.400	0	1	0-0	6	0	1	.857
6 ARMENTA, Angelo	.359	10-10	39	8	14	3	1	1	9	22	.564	5	2	6	2	.457	0	0	1-1	16	34	3	.943
9 RUDICK, Matt	.341	10-10	44	9	15	2	1	0	9	19	.432	4	1	5	1	.400	1	0	0-0	20	1	1	.955
14 JARVIS, Mike	.281	9-9	32	6	9	1	1	0	3	12	.375	1	3	8	1	.361	0	0	1-1	21	20	1	.976
8 SCHMITT, Casey	.278	10-10	36	10	10	0	0	1	4	13	.361	8	0	8	1	.409	0	0	0-1	8	21	3	.906
21 LEONHARDT, Brian	.233	10-10	43	3	10	3	0	0	2	13	.302	0	0	8	0	.233	0	0	1-1	93	6	3	.971
1 ESCOBEDO, Julian	.154	10-10	39	2	6	1	0	0	5	7	.179	2	1	6	1	.209	1	2	0-0	17	0	0	1.000
12 ALAMILLO, David	.500	4-1	4	1	2	0	0	0	1	2	.500	0	0	0	0	.500	0	1	0-0	0	0	1	.000
20 PAREDES, Michael	.500	1-0	2	1	1	1	0	0	1	2	1.000	0	0	1	0	.500	0	0	0-0	0	0	0	.000
18 FITZHUGH, Joe	.391	7-7	23	6	9	3	0	1	8	15	.652	0	0	4	0	.360	2	0	1-1	40	4	2	.957
2 ORR, Ryan	.267	5-3	15	4	4	1	0	0	1	5	.333	4	0	3	0	.421	0	0	0-0	35	5	1	.976
23 BIBLE, Chad	.217	7-7	23	5	5	0	0	2	4	11	.478	3	2	5	2	.357	0	0	1-1	0	0	0	.000
47 CRUCE, Jacob	.167	3-1	6	0	1	0	0	0	0	1	.167	0	0	2	0	.167	0	0	0-0	0	0	0	.000
3 MAEKAWA, Jacob	.118	7-6	17	2	2	0	0	0	1	2	.118	1	1	5	0	.200	1	0	0-0	9	14	1	.958
41 JOHNSON, Deron	.000	2-0	2	0	0	0	0	0	0	0	.000	0	0	2	0	.000	0	0	0-0	0	0	0	.000
5 LOPEZ, Devyn	.000	1-0	0	0	0	0	0	0	0	0	.000	0	0	0	0	.000	0	0	0-0	0	0	0	.000
Totals	.280	10	350	63	98	18	4	6	53	142	.406	28	10	70	8	.346	5	4	5-6	267	119	18	.955
Opponents	.259	10	347	52	90	23	1	1	44	118	.340	37	13	80	10	.351	2	7	12-14	264	108	14	.964

LOB - Team (70), Opp (87). DPs turned - Team (13), Opp (9). IBB - Team (1), ESCOBEDO 1, Opp (1). Picked off - FEIN 1.

#### (Conference games only Sorted by Earned run avg)

Player	era	w-I	app gs	cq	sho	sv	ip	h	r	er	bb	so	2b	3b	hr l	b/avg	wp	hp	bk si	as	ha
35 EDEN, Aaron	2.95	1-0	3 3	0	0/0	0	18.1	18	6	6	6	16	4	0	0	.254	1	1	0	1	2
48 GOOSSEN-BROWN, Jus	3.04	2-1	4 3	0	0/0	0	23.2	24	9	8	6	19	4	1	1	.270	0	5	0	1	1
8 SCHMITT, Casey	7.30	1-2	4 2	0	0/0	1	12.1	16	12	10	1	10	3	0	0	.296	2	2	0	0	1
13 O'SULLIVAN, Casey	0.00	0-0	4 0	0	0/0	2	5.1	4	1	0	3	7	0	0	0	.200	1	0	0	0	0
30 RITCHESON, Daniel	0.00	0-0	2 0	0	0/0	0	2.2	2	0	0	2	2	0	0	0	.222	1	0	0	0	0
39 MELTON, Troy	0.00	0-0	1 0	0	0/0	0	1.0	2	0	0	0	1	0	0	0	.400	0	1	0	0	0
36 FLORES, Jacob	2.70	0-1	2 0	0	0/0	0	3.1	2	1	1	2	4	0	0	0	.182	0	0	0	0	1
31 PYATT, Harrison	3.38	0-0	1 1	0	0/0	0	5.1	2	4	2	4	7	2	0	0	.118	3	3	0	0	1
10 MARDUENO, Adrian	4.26	0-0	50	0	0/0	0	6.1	5	4	3	6	6	2	0	0	.217	0	0	0	0	1
20 PAREDES, Michael	4.50	0-0	3 0	0	0/0	0	4.0	6	4	2	1	1	4	0	0	.316	1	0	0	0	0
33 WINSTON, Christian	7.36	1-0	3 0	0	0/0	0	3.2	5	6	3	4	3	1	0	0	.313	1	0	0	0	0
15 BOYER, Logan	15.00	0-1	1 1	0	0/0	0	3.0	4	5	5	2	4	3	0	0	.308	0	1	0	0	0
Totals	4.04	5-5	10 10	0	0/0	3	89.0	90	52	40	37	80	23	1	1	.259	10	13	0	2	7
Opponents	4.91	5-5	10 10	0	1/1	4	88.0	98	63	48	28	70	18	4	6	.280	9	10	0	5	4

PB - Team (6), ORR 5, FITZHUGH 1. Pickoffs - Team (1), PYATT 1, Opp (1). SBA/ATT - ORR (8-9), FITZHUGH (4-5), MARDUENO (4-4), GOOSSEN-BROW (2-3), SCHMITT (2-2), EDEN (1-2), BOYER (1-1), WINSTON (1-1), PYATT (1-1).

#### 2019 San Diego State Baseball Team Game-by-Game for San Diego State (as of Apr 01, 2019) Batting (All games)

Date	Opponent	ab	r	h	rbi	2b	3b	hr	tb	bb	ibb	sb	CS	hbp	sac	sf	gdp	k	ро	а	е	lob	avg
Feb 15	SAN FRANCISCO	32	8	8	8	1	0	1	12	6	0	1	0	2	0	0	1	5	27	5	0	8	.250
Feb 16	SAN FRANCISCO	37	8	14	8	4	0	0	18	4	0	0	1	1	1	1	0	5	27	8	2	9	.319
Feb 16	SAN FRANCISCO	31	6	10	6	3	0	0	13	7	0	4	0	0	0	0	1	6	27	9	0	8	.320
Feb 19	UC IRVINE	29	9	10	9	4	0	0	14	9	1	1	2	0	1	1	0	8	27	11	1	7	.326
Feb 22	UTAH	27	3	6	2	1	0	0	7	2	0	2	2	0	1	0	2	5	27	7	2	3	.308
Feb 23	OKLAHOMA	31	0	5	0	1	0	0	6	4	0	1	0	0	0	0	0	12	27	8	1	8	.283
Feb 24	KANSAS STATE	31	10	12	9	2	0	0	14	7	0	1	1	2	0	1	2	7	27	10	0	7	.298
Feb 26	SAN DIEGO	30	2	4	2	1	0	0	5	5	0	0	1	3	0	0	0	8	27	16	2	9	.278
*Mar 01	at Air Force	36	5	10	4	1	1	0	13	2	0	1	1	0	0	0	0	10	24	6	1	6	.278
Mar 05	TEXAS TECH	30	1	8	1	0	0	0	8	9	0	1	1	1	0	1	0	14	27	10	1	13	.277
Mar 06	TEXAS TECH	38	9	13	9	2	1	1	20	8	0	1	0	1	1	1	0	4	27	15	2	13	.284
*Mar 08	NEVADA	27	3	5	3	2	1	0	9	4	0	1	0	2	1	1	0	5	27	12	2	8	.277
*Mar 09	NEVADA	29	8	8	5	2	0	0	10	6	0	0	0	4	0	1	2	2	27	12	2	8	.277
*Mar 10	NEVADA	41	5	13	5	0	0	2	19	5	0	0	0	0	1	0	1	9	30	10	1	12	.281
Mar 12	at CSUN	35	11	11	9	4	1	1	20	2	0	1	1	2	0	3	0	8	27	9	2	4	.283
Mar 15	SEATTLE	35	6	10	5	0	1	0	12	5	1	0	1	3	2	1	1	8	30	9	4	11	.283
Mar 16	SEATTLE	35	12	12	10	1	0	0	13	5	0	0	1	2	1	0	1	6	27	9	4	7	.287
Mar 17	SEATTLE	37	11	15	11	4	2	1	26	4	0	0	0	1	1	1	1	2	27	11	2	9	.294
3/19/2019	at LMU	29	1	5	1	0	0	1	8	2	0	0	0	2	2	0	0	3	24	13	0	7	.289
*Mar 22	at New Mexico	34	4	8	4	0	1	1	13	2	0	1	0	0	1	0	1	10	27	11	3	6	.286
*Mar 23	at New Mexico	45	19	20	18	4	1	2	32	3	0	0	0	2	1	1	0	7	27	12	0	6	.296
*Mar 24	at New Mexico	38	4	13	4	4	0	0	17	0	0	1	0	0	0	0	2	6	24	15	3	7	.299
Mar 25	ARIZONA	33	6	9	6	2	0	1	14	4	0	2	0	3	1	0	0	6	27	9	1	11	.297
Mar 26	CALIFORNIA BAPTIST	34	2	7	2	0	0	1	10	2	0	1	0	0	0	0	0	11	27	10	0	7	.294
*Mar 29	FRESNO STATE	36	4	7	2	2	0	0	9	4	1	0	0	0	0	0	1	7	27	18	0	9	.289
*Mar 30	FRESNO STATE	29	0	3	0	0	0	0	3	1	0	0	0	0	0	0	1	9	27	9	1	3	.283
*Mar 31	FRESNO STATE	35	11	11	8	3	0	1	17	1	0	1	0	2	0	2	0	5	27	14	5	5	.284
Totals		904	168	257	151	48	9	13	362	113	3	21	12	33	15	15	17	188	726	288	42	211	.284

#### 2019 San Diego State Baseball Team Game-by-Game for San Diego State (as of Apr 01, 2019) Pitching (All games)

Date	Opponent	ip	h	r	er	bb	SO	2b	3b	hr	wp	bk	hbp	dp	ibb	score	W-l	SV	era
Feb 15	SAN FRANCISCO	9.0	6	4	4	6	17	1	0	2	2	0	2	0	0	8-4	1-0	0	4.00
Feb 16	SAN FRANCISCO	9.0	9	9	7	4	15	4	0	0	2	0	1	0	0	8-9	1-1	0	5.50
Feb 16	SAN FRANCISCO	9.0	8	3	3	3	15	1	0	1	1	0	2	2	0	6-3	2-1	1	4.67
Feb 19	UC IRVINE	9.0	7	3	2	4	12	0	0	0	2	0	2	1	0	9-3	3-1	1	4.00
Feb 22	UTAH	9.0	8	2	1	5	12	2	0	0	0	0	0	0	0	3-2	4-1	2	3.40
Feb 23	OKLAHOMA	9.0	5	1	1	5	12	0	0	0	1	0	2	1	0	0-1	4-2	2	3.00
Feb 24	KANSAS STATE	9.0	9	7	7	8	8	1	1	0	3	0	1	1	0	10-7	5-2	2	3.57
Feb 26	SAN DIEGO	9.0	5	4	2	3	3	1	0	0	1	1	0	0	0	2-4	5-3	2	3.38
*Mar 01	at Air Force	8.0	10	9	9	3	7	4	0	0	0	0	2	0	0	5-9	5-4	2	4.05
Mar 05	TEXAS TECH	9.0	13	5	5	3	7	2	0	0	0	0	0	1	0	1-5	5-5	2	4.15
Mar 06	TEXAS TECH	9.0	9	12	11	10	6	1	0	2	2	0	1	3	1	9-12	5-6	2	4.78
*Mar 08	NEVADA	9.0	7	1	0	1	10	1	0	0	1	0	3	2	0	3-1	6-6	3	4.37
*Mar 09	NEVADA	9.0	3	5	3	7	12	2	0	0	4	0	3	1	0	8-5	7-6	4	4.27
*Mar 10	NEVADA	10.0	15	6	6	4	12	0	0	0	0	0	0	1	0	5-6	7-7	4	4.36
Mar 12	at CSUN	9.0	9	5	3	6	11	0	0	1	3	0	0	1	0	11-5	8-7	4	4.27
Mar 15	SEATTLE	10.0	10	5	4	6	12	1	1	0	0	0	3	3	1	6-5	9-7	4	4.22
Mar 16	SEATTLE	9.0	11	8	5	3	11	0	0	1	0	0	1	1	0	12-8	10-7	4	4.27
Mar 17	SEATTLE	9.0	7	5	5	7	10	2	0	0	4	0	0	3	0	11-5	11-7	4	4.31
3/19/2019	at LMU	8.0	9	5	5	1	6	1	1	1	2	0	1	1	0	1-5	11-8	4	4.37
*Mar 22	at New Mexico	9.0	8	2	1	2	2	3	0	0	2	0	1	3	0	4-2	12-8	5	4.20
*Mar 23	at New Mexico	9.0	9	3	3	4	4	3	1	0	1	0	0	2	0	19-3	13-8	5	4.14
*Mar 24	at New Mexico	8.0	14	13	10	6	6	4	0	0	1	0	1	2	1	4-13	13-9	5	4.43
Mar 25	ARIZONA	9.0	8	4	3	9	14	1	0	1	2	0	0	2	1	6-4	14-9	5	4.37
Mar 26	CALIFORNIA BAPTIST	9.0	9	5	5	4	9	1	0	1	2	0	0	0	0	2-5	14-10	5	4.40
*Mar 29	FRESNO STATE	9.0	9	5	5	5	10	3	0	0	1	0	0	0	0	4-5	14-11	5	4.42
*Mar 30	FRESNO STATE	9.0	5	2	1	3	10	1	0	1	0	0	2	1	0	0-2	14-12	5	4.29
*Mar 31	FRESNO STATE	9.0	10	6	2	2	7	2	0	0	0	0	1	1	0	11-6	15-12	5	4.20
Totals		242.0	232	139	113	124	260	42	4	11	37	1	29	33	4	168-139	15-12	5	4.20

#### 2019 San Diego State Baseball Miscellaneous Stats for San Diego State (as of Apr 01, 2019) (All games)

Multiple Hit Games	2	3	4	5+	Total
9 RUDICK, Matt	10	1	1	-	12
21 LEONHARDT, Brian	8	2	-	-	10
6 ARMENTA, Angelo	6	2	-	-	8
8 SCHMITT, Casey	5	2	1	-	8
1 ESCOBEDO, Julian	4	3	-	-	7
22 FEIN, Jaden	4	1	1	-	6
14 JARVIS, Mike	4	1	-	-	5
23 BIBLE, Chad	4	-	-	-	4
3 MAEKAWA, Jacob	4	-	-	-	4
18 FITZHUGH, Joe	2	-	1	-	3
2 ORR, Ryan	1	-	-	-	1
TEAM	52	12	4	0	68

Multiple RBI Games	2	3	4	5+	Total
18 FITZHUGH, Joe	3	1	1	-	5
8 SCHMITT, Casey	4	1	-	-	5
1 ESCOBEDO, Julian	2	2	-	1	5
6 ARMENTA, Angelo	3	1	-	-	4
21 LEONHARDT, Brian	2	-	2	-	4
9 RUDICK, Matt	1	1	-	1	3
23 BIBLE, Chad	1	1	1	-	3
14 JARVIS, Mike	2	-	-	-	2
22 FEIN, Jaden	1	1	-	-	2
2 ORR, Ryan	2	-	-	-	2
TEAM	21	8	4	2	35

Hitting Streaks	Longest	Current
9 RUDICK, Matt	19	19
6 ARMENTA, Angelo	12	1
18 FITZHUGH, Joe	9	-
23 BIBLE, Chad	8	1
8 SCHMITT, Casey	7	1
21 LEONHARDT, Brian	5	-
1 ESCOBEDO, Julian	5	-
14 JARVIS, Mike	5	1
2 ORR, Ryan	5	-
3 MAEKAWA, Jacob	4	-
22 FEIN, Jaden	3	1
12 ALAMILLO, David	2	1
47 CRUCE, Jacob	1	-
20 PAREDES, Michael	1	1
41 JOHNSON, Deron	1	-

<b>Reached Base Strea</b>	ks Longest	Current

9 RUDICK, Matt	21	21
8 SCHMITT, Casey	13	1
6 ARMENTA, Angelo	13	1
23 BIBLE, Chad	13	1
3 MAEKAWA, Jacob	10	-
18 FITZHUGH, Joe	9	-
21 LEONHARDT, Brian	8	-
2 ORR, Ryan	8	-
14 JARVIS, Mike	7	1
1 ESCOBEDO, Julian	7	-
22 FEIN, Jaden	4	1
12 ALAMILLO, David	3	1
20 PAREDES, Michael	1	1
47 CRUCE, Jacob	1	-
5 LOPEZ, Devyn	1	-
41 JOHNSON, Deron	1	-

39 MELTON, Troy 10 MARDUENO, Adrian 31 PYATT, Harrison 20 PAREDES, Michael 13 O'SULLIVAN, Casey 15 BOYER, Logan 36 FLORES, Jacob 8 SCHMITT, Casey 30 RITCHESON, Daniel 33 WINSTON, Christian 21 LEONHARDT, Brian 28 WEGMAN, Brad 1 ESCOBEDO, Julian Totals Opponents	Player 35 EDEN, Aaron 48 GOOSSEN-BROWN, Ju	20 PAREDES, Michael 22 FEIN, Jaden 18 FITZHUGH, Joe 3 MAEKAWA, Jacob 2 ORR, Ryan 12 ALAMILLO, David 47 CRUCE, Jacob 41 JOHNSON, Deron 5 LOPEZ, Devyn Totals Opponents	Player 9 RUDICK, Matt 8 SCHMITT, Casey 6 ARMENTA, Angelo 21 LEONHARDT, Brian 23 BIBLE, Chad 14 JARVIS, Mike 1 ESCOBEDO, Julian
0.00 2.16 3.21 5.06 5.79 5.20 6.75 5.20 5.20 5.20 5.20	ERA 3.63	.328 .228 .228 .228 .228 .228 .228 .228	.345 .275 .257
12-12 12-12 12-12	1-0 3-1	1-0 21-16 18-17 13-9 14-5 7-2 7-2 7-2 27-27 27-27	G-GS 27-27 25-25 26-26 23-20 24-20 27-27
22 27 27 22 27 22 27 22 27 22 22 22 22 2	1400 1400	904 555556 910 910 910	100 100 100 100 100
27 77 02 100 40 30 1 3 10	<b>6 6</b>		12223 1772 1772
000000000000000000000000000000000000000	000	NN	
N0000000000000000	0 0 O	2257 2257	40 25 25
©000000000000000000000000000000000000	SV SV	4280000-064-	4 3 2 0 8 → 8 SEAS
1.1 242.0 233.2 242.0 233.2	0000	0-0000000000	
NN		11000000120	×→30→30⊼
232 4 6 <sup>1</sup> 2 6 8 2 1 0 5 8 8 3 3	l game ⊣ 41	1150-0-6-34-9-1	20 9 5 17 5 20 20 9 5 17 5 20 20 9 5 17 5 20
168 168 168	% Sor 12 20	1113 124 124	10 10 10 10 10 10 10 10 10 10 10 10 10 1
138 138 138 138 138 138 138 138 138 138	11 16	$\begin{array}{c} 33\\ 29\\ 33\\ 33\\ 33\\ 33\\ 33\\ 33\\ 33\\ 33\\ 33\\ 3$	<sup>Ο</sup> σωστυ – σμ 4
112 124 124 124 124 124 124 124 124 124	/ Earn 11 10	117 117 117 117 117 117 117 117 117 117	23262632
188 160 160 160 160 160 160 160 170 170 170 170 170 170 170 170 170 17	All games Sorted by Earned run avg)           H         R         ER         BB         SO         EF           39         12         11         11         26         2.           41         20         16         10         34         3.	0-0 0-0 0-0 0-0 0-0 0-0 0-0 0-0 0-0 0-0	6-9 6-9 6-9 6-9 6-9
4.00 4.260 4.260 4.260 4.260 4.03 4.03 4.03 4.03 4.03 4.03 4.03	avg) ERA 3.69	.2217 .000 .000	A<0 .283 .299 .299 .279 .279
00004444747 -00044447	8-4	1-0 21-16 32-24 105-81 52-25 52-25 7-2 7-2 7-2 7-2 7-2	G-GS 86-84 83-75 27-27 26-26 88-80 24-20 24-20
2132233 259882 259882	App 30		227 100 20 305 20 305 20 70 20 70 20 70 20 70 20 70 20 70 20 70
024004400400	<b>16</b> 0		5057075 <sup>m</sup>
	<b>→ 0</b>	<u>-20025453</u>	79 <b>5</b> 5 123 33 66 ∞
0000000000000	o O	0	1112 777 77 299 96 113
000100000000	AREER	-4∂5ω0000	<b>10 10 10 10 10 10 10 10</b>
190.0 190.0 190.0 190.0 190.0 1.0 5.0 1.0	ER IP 97.2	0000000-0	
_		00000-1000	4 - 12 0 - 4 0 F
$^{+3}$	106 39	0 1 0 1 27 6 9 1	RB 51 9 59 0 7 7 7 8 51 9 59 0 7 7 7 8 51 9 59 0 7 7 7 8 51 9 7 7 7 7 8 51 9 7 7 7 7 8 51 9 7 7 7 7 7 7 7 7 7 7 7 7 7 7 7 7 7 7
4 5 5 17 22 28 8 2 10 7 4 5 5 17 7 22 28 8 2 10 7 12 7 5 1	53 12	-40±0000∠	59 9 18 8 22 23 5 HE
103 107 107 107 107 107 107 107 107 107 107	<b>40</b> 11 ⊞	004-44+000	8 7 20 - 5 3 9 9 0 1
333 <sup>2</sup> 335 <sup>2</sup> 5 <sup>3</sup> 35 <sup>4</sup> 0	<b>11</b> BB	13442259771	SO S
0 5 8 2 3 4 5 2 2 3 4 5 2 2 3 4 5 2 2 3 4 5 2 2 3 2 2 3 4 5 2 2 3 2 2 3 2 2 3 2 2 3 2 2 3 2 2 3 2 2 3 3 2 3 3 2 3 3 2 3 3 2 3 3 2 3 3 2 3 3 2 3 3 2 3 3 2 3 3 2 3 3 2 3 3 2 3 3 2 3 3 3 2 3 3 3 2 3 3 3 3 2 3	SO 72	0-0 0-0 0-0 0-0 0-0 0-0 0-0 0-0 0-0 0-0	1-2-3 1-2-3 18-23 18-23

# 2019 San Diego State Baseball Individual Season/Career Summary for San Diego State (as of Apr 01, 2019) (All games Sorted by Batting avg)

Record: 15-12 Home: 12-9 Away: 3-3 Conference: 5-5

t: 15-12 Home: 12-9 Away: 3-3 Conference

## CAREER/SEASON HIGHS

	#10 ADRIAN MARDUENO (JR) INNINGS PITCHED	
	STRIKEOUTS	
	#12 DAVID ALAMILLO (FR)	CADEEL
ame	#TZ DAVID ALAMILLO (TK) HITS	
	DOUDLEC	
	TRIPLES	
	HOME RUNS	
ame	TOTAL BASES	1 (Five times
ame		
ame	RUNS.	1 (vs. Kansas State 2/24/19, vs. Nevada 3/10/19
	WALKE	1 /un Tauma Task 2 // /10 un Camila 2 /17 /10
ame	WALKS	
ame ame		

2019	#13 CASEY O'SULLIVAN (FR)	CAREER
2.2 (vs. San Francisco 2/16/19)	INNINGS PITCHED	
3 (vs. Arizona 3/25/19)	WALKS	3 (vs. New Mexico 3/30/18, vs. Arizona 3/25/19)

2019	#14 MIKE JARVIS (JC-TR)	CAREER
Same	HITS	
Same	DOUBLES	
Same	TRIPLES	1 (vs. Texas Tech 3/6/19, at New Mexico 3/22/19)
Same	HOME RUNS	
Same	TOTAL BASES	
Same	RBI	2 (vs. San Francisco 2/16/19, at New Mexico 3/24/19)
Same	RUNS	
Same	WALKS	
Same	STRIKEOUTS	
Same	AT BATS	
Same	STOLEN BASES	

	#15 LOGAN BOYER (JR)	
Same	INNINGS PITCHED	San Francisco 2/15/19, vs. Utah 2/22/19)
Same	WALKS	
Same	STRIKEOUTS	

2019	#18 JOE FITZHUGH (SO)	CAREER
Same	HITS	
Same	DOUBLES	
	TRIPLES	· · ·
1 (at New Mexico 3/23/19)	HOME RUNS	1 (at Air Force 4/8/18, at New Mexico 3/23/19)
Same	TOTAL BASES	
Same		
Same	RUNS	
Same	WALKS	
Same	STRIKEOUTS	
6 (at New Mexico 3/23/19)	AT BATS	6 (at Air Force 5/14/17, at New Mexico 3/23/19)

2019	#20 MICHAEL PAREDES (FR)	CAREER
	HITS	1 (vs. Fresno State 3/31/19)
	DOUBLES	
	TRIPLES	
	HOMERINS	
	TOTAL RASES	
	DDI	1 (vc. Froeno Stato 3/31/10)
	RIINS	
	WALKS	
	STRUCK OUT	1 / Ensure Charles 0 /01 /10)
	AT BATS	2 (vc. Fracno Stato 2/21/10)
	STOLEN RASES	
Cuma	INNINGS PITCHED	6.0 (vs. California Bantist 3/26/19)
Samo	STRIKEOUTS	8 (vc Sonttlo 3/16/10)
	JIMILEOOIJ	

2019	#21 BRIAN LEONHARDT (FR)	) CAREER
Same	HITS	
Same	DOUBLES	
Same	TRIPLES	
	HOME RUNS.	
Same		vs. San Francisco 2/16/19, vs. Kansas State 2/24/19)
Same	WALKS	
Same	STRUCK OUT	
Same	AT BATS	
Same	STOLEN BASES	(vs. San Francisco 2/15/19, at New Mexico 3/24/19)
Same	INNINGS PITCHED	
Same	WALKS	1 (Three times)

		(JR) CAREER
3 (Three times)	HITS	
1 (Four times)	DOUBLES	
1 (vs. San Francisco 2/15/19, vs. Texas Tech 3/6/19)	HOME RUNS	
Same	TOTAL BASES	
Same	RBI	
		3 (at UC Riverside 4/24/18, vs. UC Santa Barbara 2/17/18)
2 (Four times)	WALKS	
6 (vs. Texas Tech 3/6/19)	AT BATS	
1 (Six times)	STOLEN BASES	

2019	#2 RYAN ORR (JR)	
Same	HITS	
1 (at Air Force 3/1/19)	DOUBLES	1 (Three times)
		· · ·
	HOME RUNS	
Same	TOTAL BASES	
		2 (vs. UC Irvine 2/19/19, vs. Texas Tech 3/6/19)
1 (Seven times)	RUNS	
		2 (vs. Kansas State 2/24/19, vs. Nevada 3/8/19)
1 (Seven times)	STRIKEOUTS	2 (vs. UCLA 4/4/17, vs. Grand Canyon 2/25/18)
5 (at Air Force 3/1/19)	AT BATS	
	STOLEN BASES	

2019	#3 JACOB MAEKAWA (JR)	
2 (Four times)		New Mexico 3/31/18, at New Mexico 5/4/18)
	DOUBLES	1 (Ten times)
	TRIPLES	
	HOME RUNS	
2 (Four times)	TOTAL BASES	
1 (Three times)	RRI	2 (Seven times)
1 (Seven times)	RUNS	
1 (Six times)	WALKS	
Same	STRIKEOUTS	
4 (Seven times)	AT BATS	
1 (vs. Oklahoma 2/23/19)	STOLEN BASES	

2019	#5 DEVYN LOPEZ (FR)	CAREER
	HITS	
	DOUBLES	
	TRIPLEC	
	TOTAL RASES	
	RBI	
Same	RUNS	
Same	WALKS	
Same		
Same		
		(15, 74, 25, 77, 77)

2019	#6 ANGELO ARMENTA (	SR) CAREER
3 (at Air Force 3/1/19, at New Mexico 3/23/19)	HITS	
2 (vs. San Francisco 2/16/19)	DOUBLES	2 (at Arizona State 5/29/16, vs. San Francisco 2/16/19)
Same	TRIPLES	
1 (at New Mexico 3/22/19)	HOME RUNS	
4 (Three times)	TOTAL BASES	
2 (Three times)	STRIKEOUTS	
6 (at New Mexico 3/23/19)	AT BATS	6 (at Arizona State 5/29/16, at New Mexico 3/23/19)
Same	STOLEN BASES	

2019	#8 CASEY SCHMITT (SO)	CAREER
4 (vs. Seattle 3/17/19)		
1 (vs. Seattle 3/17/19) Same	DOUBLES	
Same	TRIPLES	
1 (Three times)	HOME RUNS	
Same	TOTAL BASES	
3 (vs. Arizona 3/25/19)		
2 (Seven times)	RUNS	
1 (12 times)	WALKS DRAWN	1 (19 times)
2 (Four times)	STRUCK OUT	
5 (Four times)	AT BATS	
1 (vs. Utah 2/22/19)		
Same		
Same	WALKS	
Same	STRIKEOUTS	

2019	#9 MATT RUDICK (SO)	
Same	HITS	
Same	DOUBLES	
1 (at Air Force 3/1/19, vs. Seattle 3/17/19)	TRIPLES	1 (Four times)
	HOME RUNS	
Same	TOTAL BASES	
Same	RBI	
3 (vs. Texas Tech 3/6/19, vs. Fresno State 3/31/19)	RUNS	
2 (vs. UC Irvine 2/19/19)	WALKS	
2 (Three times)	STRIKEOUTS	
5 (12 times) 1 (vs. Utah 2/22/19, vs. California Baptist 3/26/19)	STOLEN BASES	

## CAREER/SEASON HIGHS

2019	#41 DERON JOHNSON	
Same	HITS	1 (vs. Seattle 3/17/19)
	DOUBLES	
	HOME RUNS	
	TOTAL BASES	
		1 (vs. Seattle 3/17/19)
	RUNS	
Same		
Same	STRIKEOUTS	1 (Three times)
Same	AT BATS	4 (vs. Seattle 3/17/19)

2019	#42 TRE BROWN (JR)	CAREER
	INNINGS PITCHED	
	WALKS	
	STRIKEOUTS	
	BATTERS FACED	

2019	#44 CODY RAWSON (FR)	CAREER
	HITS	
	TRIPLES	
	HOME RUNS	
	TOTAL RASES	
	RRI	
	RIINS	
	WALKS	
	STRIKFOLITS	
	AT RATS	

2019	#47 JACOB CRUCE (JC-TR)	
Same	HITS	
	DOUBLES	
	TRIPLES	
Same		
	RBI	
	RUNS	
	WALKS.	
Same	STRIKEOUTS	2 (vs. Oklahoma 2/23/19. at Air Force 3/1/19)
	AT BATS	

2019#48 JUSTIN GOOSSEN-BROWN (SR)	CAREER
7.0 (at New Mexico 3/23/19, vs. Fresno State 3/30/19)INNINGS PITCHED	
2 (at New Mexico 3/23/19, vs. Fresno State 3/30/19) WALKS	
7 (vs. Fresno State 3/30/19)STRIKEOUTS	

2019	#22 JADEN FEIN (FR).	CAREER
Same	HITS	
Same	DOUBLES	
Same	TRIPLES	
Same	HOME RUNS	
Same	TOTAL BASES	7 (at New Mexico 3/23/19, vs. Fresno State 3/31/19)
Same		
Same		3 (at New Mexico 3/23/19, vs. Fresno State 3/31/19)
Same	WALKS	
Same		
Same	AT BATS	
	STOLEN BASES	

2019	#23 CHAD BIBLE (SR)	CAREER
2 (Four times) 1 (vs. Kansas State 2/24/19, at CSUN 3/12/19)	HITS	4 (at UNLV 3/24/18)
	TRIPLES 1 (vs. Cal Stat	e Fullerton 4/13/18, vs. ÚC Santa Barbara 2/17/18)
1 (Three times)	HOME RUNS	1 (Nine times)
6 (at CSUN 3/12/19)	TOTAL BASES	
4 (vs. Nevada 3/10/19, at CSUN 3/12/19)	RBI	
3 (at New Mexico 3/23/19)		
2 (vs. San Francisco 2/15/19)	WALKS	2 (at UNLV 3/25/18, vs. San Francicso 2/15/19)
3 (vs. Seattle 3/16/19)	STRIKEOUTS	
5 (vs. Seattle 3/16/19, vs. Arizona 3/25/19)	AT BATS	
1 (vs. San Francisco 2/16/19, vs. Nevada 3/8/19)	STOLEN BASES	1 (Four times)

0010	#25 NOAH KAAGAN (FR)	CAREER
2019	#25 NUAH KAAGAN (FK)	CAREER
	HIIS	
	DOUBLES	
	TRIPLES	
	HOME RUNS	
	TOTAL BASES	
	RUNS	
	WALKS	
	STRIKEOUTS	
	AT RATS	
	STOLEN BASES	

2019	#28 BRAD WEGMAN (SR)	CAREER
4.0 (vs. San Francisco 2/16/19)	INNINGS PITCHED. 6.0 (vs. Coppin State	2/18/17, vs. Washington State 3/18/17)
2 (vs. San Francisco 2/16/19) 5 (vs. San Francisco 2/16/19)		2/25/17, vs. Washington State 3/18/17) 5 (Five times)

2019	#30 DANIEL RITCHESON (SO)	CAREER
2.0 (vs. San Francisco 2/15/19, at New Mexico 3	3/23/19)INNINGS PITCHED	
4 (vs. Texas Tech 3/6/19)	WALKS	
5 (vs. San Francisco 2/15/19)	STRIKEOUTS	

2019	#31 HARRISON PYATT (SR)	
5.1 (vs. Nevada 3/9/19) 4 (vs. Nevada 3/9/19) 7 (vs. Nevada 3/9/19)	INNINGS PITCHED	
4 (vs. Nevada 3/9/19)	WALKS	4 (vs. New Mexico 3/30/18, vs. Nevada 3/9/19)
7 (vs. Nevada 3/9/19)	STRIKEOUTS	

2019	#33 CHRISTIAN WINSTON (SO)	
2.0 (vs. Texas Tech 3/6/19, at LMU 3/19/19)	INNINGS PITCHED	
Same		sas State 2/24/19, vs. California Baptist 3/26/19) 4 (vs. San Francisco 2/16/19)
Same	STRIKEOUTS	

2019	#35 AARON EDEN (FR)	
Same	INNINGS PITCHED	
Same	WALKS	
Same		evada 3/10/19, vs. Fresno State 3/29/19)

2019 2.1 (vs. Arizona 3/25/19, vs. Fresno State 3/29/19) Same	INNINGS PITCHED	
3 (vs. Arizona 3/25/19)	STRIKEOUTS	
2010	#20 TROV MELTON (ER)	CADEED

2019	#39 TROY MELTON (FR)	
Same	INNINGS PITCHED	
	WALKS	
Same		Irvine 2/19/19, at New Mexico 3/24/19)
Same	BATTERS FACED	

## GAME RECAPS/POSTGAME NOTES

Feb 15, 2019 at San Diego, Calif.         San Francisco         000 021 001 - 4 6 2 (0-1)         San Diego State       004 013 00X - 8 8 0 (1-0)         WP-Logan Boyer (1-0) LP: Riley Ornido (0-1)         HR: Julian Escobedo (1) T-3:34 A-1014         Logan Boyer struck out a career-high 10 while Julian Escobedo drove in a career-high five runs and hit his first home run of the season in a 8-4 win.         •       San Diego State has won its third consecutive season opener, good for the team's longest streak since winning each of its season openers from 2007-09.         •       SDSU improved to 14-5 in season-opening weekends since the start of the 2013 season.         •       SDSU improved to 38-4 in its last 42 games when scoring five or more runs         •       SDSU's 17 strikeouts mark as the most since SDSU struck out 24 at UNLV on April 19, 2013 (17-inning game). The 17 strikeouts also mark as the most in a nine-inning game since striking out 17 against Air Force on May 8, 2009.	Feb 16, 2019 at San Diego, Calif.         San Francisco       300 020 004 - 9 9 1 (1-1)         San Diego State       413 000 000 - 8 14 0 (1-1)         WP-Julian Washburn (1-0) LP: Casey Schmitt (0-1) S: Joey Steele (1)         T-3:19 A-1284         SDSU fell victim to a four-run ninth inning, losing a 8-3 lead the team built after three innings. Casey O'Sullivan shined for the Aztecs out of the bullpen, striking out a career-high seven.         San Diego State saw its 86-game winning streak when leading after eight innings come to a close after the 9-8 loss in game 1. The Aztecs also had an 18-game winning streak when leading after six innings and a 22-game winning streak when leading after seven.         Preseason all-American closer Casey Schmitt saw his run of 25.1 consecutive scoreless innings come to a close.	Feb 16, 2019 at San Diego, Calif.         San Francisco       020 001 001 - 3 8 2 (1-2)         San Diego State       030 000 30X - 6 10 0 (2-1)         WP-Christian Winston (1-0) LP-Alex Pham (0-1) S: Adrian Mardueno (1)         HR: Jonathan Allen (1) T-3:49 A-1284         A two-RBI single by Julian Escobedo gave SDSU a 5-3 lead in         the seventh inning while the bullpen was anchored by Adrian         Mardueno and Christian Winston, who recorded each of the last         nine outs of the game via strikeout.         - San Diego State recorded 15 or more strikeouts for the third         consecutive game, marking the first time in the Mountain West era         (since 2000). The Aztecs recorded 47 strikeouts in just 27 innings         this weekend, good for a 15.67 strikeouts per nine innings ratio.         The 47 strikeouts also stands as the most in a single series during         the Mountain West era.         - SDSU recorded 22 runs for the weekend, however, the Aztecs         produced 16 two-out RBIs for the series.
Feb 19, 2019 at San Diego, Calif.         UC Irvine       000 111 001 - 3 7 0 (2-2)         San Diego State       300 050 10X - 9 10 1 (3-1)         WP-Casey O'Sullivan (1-0) LP- Alonso Garcia (1-1)       T-3:25 A-427         Brian Leonhardt doubled twice and went 3-for-4 with four RBIs to lead the Aztecs at the plate. Starter Justin Goossen-Brown pitched three hitless innings, while Casey O'Sullivan earned the win, stranding the bases loaded with no outs before finishing his outing with four strikeouts in two innings pitched.         •       San Diego State has opened the year at 3-1 for the second consecutive season         •       SDSU struck out 12 or more batters for the fourth consecutive game, marking the first time since at least 2000 SDSU has done so         •       SDSU improved to 4-2 in its last six home games against UC Irvine.         •       SDSU improved to 41-5 in their last 46 games when scoring five or more runs         •       SDSU won its fourth consecutive midweek contest dating back to last season         •       SDSU scored six or more runs in each of the first four games of the season since doing so in 2008	Feb 22, 2019 at San Diego, Calif.         Utah       000 000 020 - 2 8 2 (1-3) <u>San Diego State</u> 002 000 01X - 3 6 2 (4-1)         WP-Casey O'Sullivan (2-0) LP-Ian MacIver (0-1) S-Casey Schmitt-1         T-3:12 A-967         Matt Rudick hit a go-ahead single in the bottom of the eighth while Casey Schmitt got out of a bases-loaded, no-out situation in the ninth inning to preserve a 3-2 win over Utah.         - San Diego State won its 103rd all-time game against Utah, good for the third-most win against any other program (New Mexico - 114, Air Force 108)         - SDSU improved to 16-7 in their last 23 one-run games         - San Diego State registered 12 or more strikeouts for the fifth consecutive game.         - Caseu Schmitt recorded his 10th career save, putting him in a tie for 14th in program history.	Feb 23 2019 at San Diego, Calif.         Oklahoma       000 010 000 - 1 5 1 (6-0)         San Diego State       000 000 000 - 0 5 1 (4-2)         WP-Nathan Wiles (2-0) LP-Harrison Pyatt (0-1) S Jason Ruffcorn         (3) T-3:06 A-1643         Despite a strong start from Harrison Pyatt, the Aztecs fell 1-0 after         Oklahoma scored its lone run in the top of the fifth when Milan         Walla drove in Brady Harlan on an RBI single. Angelo Armenta       reached base four times, going 2-for-2 in addition to drawing a         pair of walks. Pyatt was dealt the tough-luck loss after 4.2 innings       with just two hits and one run allowed while striking out five.         San Diego State was shutout for just the third time in the last 68 games         San Diego State recorded 12 strikeouts for the sixth consecutive game. Before the 2019 season, SDSU had not recorded 12 or more strikeouts in four consecutive games since at least 2000.         The loss marks as SDSU's first loss when allowing just one run since falling 1-0 against USC on March 7, 2017.
Feb 24, 2019 at San Diego, Calif.         Kansas State       003 010 012 - 7 9 0 (3-5)         San Diego State       001 108 00X - 10 12 0 (5-2)         WP-Justin Goossen-Brown (1-0) LP- Will Brennan (0-2)         T-3:21 A-1007         San Diego State scored eight runs in the bottom of the sixth, featuring RBIs from Brian Leonhardt, Jaden Fein, Jacob Maekawa, and Matt Rudick before a three-RBI by Chad Bible delivered the game-determining runs. Justin Goossen-Brown posted three innings of shutout, one-hit relief to earn the win.         •       San Diego State improved to 28-1 when scoring 10 or more runs since the start of the 2017 season.         •       SDSU's eight-run sixth inning marks as the biggest single-inning offensive outburst since scoring 10 against Fresno State in the first inning on May 25, 2017.         •       Justin Goossen-Brown earned the sixth win of his career after making his third pitching appearance for the week. For the week, Goossen-Brown hurled 8.1 innings and posted a 1.08 ERA with a .111 batting average and seven strikeouts.	Feb 26, 2019 at San Diego, Calif.         San Diego       000 000 040 - 4 5 0 (6-3)         San Diego State       000 000 02X - 2 4 2 (5-3)         WP-Jack Dolak (1-1) LP-Casey O'Sullivan (2-1) S-Cade Brown (1)         T-3:20 A-403         In his first collegiate start, Aaron Eden posted 6.1 innings of shutout baseball while only allowing two hits. Unfortunately for the Aztecs, SDSU fell victim to a four-run eighth inning featuring a pair of Aztec errors and a balk.         .       SDSU falls to 10-6 in its last 16 meetings with San Diego.	March 1 2018 at Colorado Springs, Colo USAF Academy San Diego State       003 000 200 - 5 10 1 (5-4)         Air Force       010 500 21X - 9 10 2 (6-3)         WP-Jake Gilbert (2-0) LP-Logan Boyer (1-1)         T-2:43 A-105         Angelo Armenta went 3-for-4 with two RBIs in a 9-5 loss against         Air Force to open Mountain West play. Air Force erased SDSU's 3-1         lead using a five-run, four-hit fourth inning that featured a pair of         walks and a hit by pitch.         •       SDSU has lost consecutive games for the first time this         season and just the eighth time since the start of the 2017 season.         SDSU has not lost three consecutive games since April 29 – May         1, 2016 when the team suffered a three-game sweep against         Nevada.         •       SDSU falls to 35-7 in games following a loss since the start of the 2017 season.         •       SDSU falls to 17-9 in their last 26 meetings with Air Force.         SDSU and Air Force are even at 8-8 in the last 16 games in Colorado Springs.         •       SDSU falls to 41-6 in their last 47 games when scoring five or more runs.

## GAME RECAPS/POSTGAME NOTES

	JAIML KLCAI J/T UJTUAIML NUTL.	
Mar 5, 2019 at San Diego Calif. #14/11 Texas Tech 100 001 300 - 5 13 0 (7-3) <u>San Diego State 001 000 000 - 1 8 1 (5-5)</u> WP-Logan Boyer (1-0) LP: Riley Ornido (0-1) HR: Julian Escobedo (1) T-3:34 A-1014 Aaron Eden logged his second consecutive quality start, but the Aztecs fell, 5-1 after Texas Tech used a Dylan Neuse RBI double in the sixth before adding three insurance runs in the seventh. SDSU had a span of 146 consecutive games without suffering a three-game losing streak come to a close after Tuesday night's loss. SDSU falls to 35-8 in games following a loss over the last three seasons. Aaron Eden had a streak of 10 consecutive scoreless innings pitched. Eden currently boasts a team-best 1.08 ERA with a team-high 16.2 innings pitched after starting recording his second consecutive quality start. SDSU drew nine walks, the most in a single game since walking nine times against Fresno State on April 21, 2018. SDSU left a season-high 13 runners on base. 13 runners left on base also marks as the 2018 team's season-high, which it did on three occasions last year.	Mar 6, 2019 at San Diego, Calif. #14/11 Texas Tech 000 031 044 - 12 9 2 (8-3) <u>San Diego State 210 200 040 - 913 2 (5-6)</u> WPTaylor Hoyd (2-1) LP: Julian Escobedo (0-1) S: Hunter Dobbins T-4:11 A-169 HR-Julian Escobedo (2) Despite jumping out to a 5-0 lead and taking a 9-8 lead in the bottom of the eighth, a Cameron Warren grand slam with two outs in the ninth inning gave Texas Tech a 12-9 win. - In his first career start, Casey Schmitt went three innings with zero runs and only one hit allowed. - Matt Rudick recorded a career-high four hits. - The two teams combined for 18 pitchers used and 366 pitches thrown.	Mar 8, 2019 at San Diego, Calif.         Nevada       000 001 000 - 1 7 1 (7-5)         San Diego State       020 010 04X - 3 5 2 (6-6)         WP - Justin Goossen-Brown (2-0) LP-Ryan Anderson (3-1) S-Casey Schmitt (2)         T-3:16 A-745         Justin Goossen-Brown, making his first weekend start of the season, allowed just one unearned run to score over his five innings of work. The senior right-hander finished his outing with six strikeouts while allowing one walk.         SDSU snapped a four-game losing streak — the team's first four-game losing streak since April 26 — May 1, 2016 — and improve to 36-9 in games following a loss since the start of the 2017 season.         SDSU recorded their seventh 10+ strikeout game of the season.         SDSU has won six of their last 10 meetings with Nevada.         SDSU improved to 23-1 in its last 24 games when holding their opponent to two or fewer runs.
Mar 9, 2019 at San Diego, Calif.           Nevada         010 111 100 - 5 3 2 (7-6)           San Diego State         000 204 11X - 8 8 2 (7-6)           WP-Christian Winston (2-0) LP-Owen Sharts (2-2) S-Casey 0'Sullivan (1)           T-3:28 A-431           SDSU used a three-run double by Matt Rudick to take the lead in the bottom of the sixth. Harrison Pyatt went 5.1 innings, striking out seven while only allowing two hits.           SDSU clinched a series win over Nevada with tonight's win, marking the first time SDSU has beaten Nevada in a three-game series since April 7-9, 2017. It is the first time SDSU has won back-to-back games against the Wolf Pack since March 10-11, 2017.           SDSU will go for its first weekend sweep of the season tomorrow. SDSU has recorded three weekend sweeps since the last time the team was last swept and are 13-3 in their last 16 games when playing on Sunday. A win tomorrow would also mark as SDSU's first sweep over Nevada since April 5-7, 2013.           SDSU allowed a season-low three hits, the team's lowest total since allowing two at New Mexico on May 4, 2018.           SDSU has won seven of their last 11 meetings with Nevada.	Mar 10, 2019 at San Diego, Calif.           Nevada         010 100 002 2 - 6 15 0 (8-6) <u>San Diego State</u> 010 200 001 1 - 5 13 1 (7-7)           WP-Bradley Bonnenfant (2-1) LP-Casey Schmitt (0-2) S-Grant Ford (1)         T-4:04 A-391 HR-Chad Bible (1), Casey Schmitt (1)           The Aztecs held a 3-2 lead heading into the ninth inning, but a         Tyler Bosetti RBI and a Daniel Perry RBI single pushed the Wolf           Pack ahead, 4-3. The Aztecs immediately responded in the bottom half of the ninth, with Brian Leonhardt singling home Matt Rudick to push the game into extra innings.           After Leonhardt's game-tying single, the Aztecs came mere inches from winning in walk-off fashion, as a ball off the bat of Jaden Fein was headed for the ground in shallow centerfield, but was snagged by shortstop Wyatt Tilley on a full-extension catch to prevent Angelo Armenta from scoring from third base.           The Wolf Pack struck for four hits in the 10th, taking a 6-4 lead after Bosetti recorded his second late-stage RBI of the game to create a two-run cushion.           On the mound Aztec starter Aaron Eden made his third consecutive impressive start for the Aztecs, recording seven strikeouts in five innings while only allowing two runs.	Mar 12, 2019 at Northridge, Calif.         San Diego State       000 223 103 - 11 11 2 (8-7)         CSUN 001 010 120 - 5 9 2 (8-9)         WP-Adrian Mardueno (1-0) LP-Bloke Sodersten (0-1)         T-3:33 A-338 HR-Chad Bible (2)         Behind multi-RBI performances by Chad Bible and Julian Escobe-         do, the San Diego State baseball team scored a season-high 11         runs in an 11-5 win over CSUN.         Chad Bible recorded a pair of extra-base hits, including his second         home run of the season, while Casey Schmitt went 3-for-4.         - SDSU improves to 8-1 in its last nine games against CSUN.         - SDSU improves to 25-8 against the Big West over the last three seasons.         - Angelo Armenta extended his hitting streak to 10 games.
Mar 15, 2019 at San Diego, Calif.           Seattle         001 120 100 0 - 5 10 2 (4-13)           San Diego State         000 300 200 1 - 6 10 4 (9-7)           WP-casey O'Sullivan (3-2) LP-Jarrod Billig (0-1)           T-4:08 A-543         Matt Rudick hit a walk-off single to score Joe Fitzhugh with two outs in the bottom of the 10th as the San Diego State baseball team won its series opener against Seattle, 6-5. SDSU improves to 9-7 on the year, while Seattle falls to 4-13.           The game-winning run transpired after Fitzhugh was able to reach base on an error by Seattle third baseman Austin Lively and later moved up to second on a wild pitch.           SDSU received a trio of impressive relief performances, including Christian Winston (1.1 IP, 1 H, 0 R, 1 BB, 2 K), Adrian Mardueno (2.2 IP, 1 H, 1 R, 2 BB, 7 K), and Casey O'Sullivan (2 IP, 0 H, 0 R, 1 BB, 2 K). Mardueno struck out each of the first three batters he faced before striking out the side in order in the top of the eighth. Mardueno's seven strikeouts set a new career-high for the junior.	Mar 16, 2019 at San Diego, Calif.           Seattle         021 400 100 - 8 11 2 (4-14)           San Diego State         005 132 01X - 12 12 4 (10-7)           WP-Michael Paredes (1-) LP-Ethan Christianson (0-1)         T-3:35 A-681           After SDSU's five-run third, Seattle immediately responded with a four-run fourth to reclaim a 7-5 lead. Matt Rudick drove in a run in the top of the fourth on a 4-3 ground out, and in the fifth with two outs, Joe Fitzhugh hit a bases-clearing 3-RBI double down the left field line to give SDSU a 9-7 lead.           The Aztecs scored for the fourth consecutive frame in the sixth, using another 2-RBI single by Leonhardt to plate both Armenta and Rudick. Leonhardt later capped his impressive night with an eighth-inning RBI single to bring the score to its final 12-8.           Michael Paredes earned his first career win, firing 4.1 innings of relief with his lone blemish being a seventh-inning solo home run by Seattle's Austin Lively. Paredes struck out more than half of the batters he faced, finishing with eight punchouts while scattering just two hits without allowing a walk.	Mar 17, 2019 at Northridge, Calif.           Seattle         002 000 120 - 5         7         2         (4-15)           San Diego State         010 410 05X - 11 15         2         (11-7)           WP-casey Schmitt (1-2) LP- Alex Jemal (0-3)           T-3:15 A-681 HR-Casey Schmitt (1)           Behind standout performances from sophomores Casey Schmitt and Matt Rudick, the San Diego State baseball team finished a three-game sweep of Seattle after at 11-5 win.           Schmitt led the Aztecs both on the mound and at the plate, earning his first win of the season throwing five innings while allowing two runs on four hits with three walks and six strikeouts. At the plate, Schmitt finished a triple shy of the cycle, going 4-for-5 with two runs scored and two RBIs.           Schmitt set or tied career-highs in innings pitched (five), strikeouts (six), and hits (four). His offensive outburst began in the second inning with a high fly ball finding its way over the left-field wall for the sophomore's second home run of the season.           In addition to Rudick and Schmitt, Escobedo posted a multi-hit performance, going 3-for-5 with a RBI and a run scored, while Leonhardt went 2-for-4 with a run scored and two RBIs.

# GAME RECAPS/POSTGAME NOTES


Mar 19, 2019 at Los Angeles, Calif. San Diego State 000 010 000 - 1 5 0 (11-8) LMU 100 011 11X - 5 9 0 (12-7)	Mar 22 2019 at Albuquerque, N.M. San Diego State 000 310 000 - 4 8 3 (12-8) New Mexico 000 000 002 - 2 8 0 (11-10)	Mar 23, 2019 at Albuquerque, N.M. San Diego State 212 226 040 - 19 20 0 (13-8) New Mexico 000 200 010 - 3 9 1 (11-11)
WP-Alexander Burge (3-0) LP-Adrian Mardueno (1-1)	WP-Aaron Eden (1-0) LP-J. Slaten (2-2) S-Casey O'Sullivan (2)	WP-Justin Goossen-Brown (3-0) LP- Nathaniel Garley (4-1)
T-2:37 A-439 HR-Jaden Fein (1) The San Diego State baseball team had its four-game winning streak come to a close on Tuesday night, falling to Loyola Marymount 5-1 at Page Stadium.	T-3:53 A-547 HR-Angelo Armenta (1) Behind Aaron Eden's 7.1 shutout innings and Angelo Armenta's two-run home run in the fourth inning, the San Diego State baseball team defeated New Mexico, 4-2.	T-3:10 A-573 HR-Chad Bible (2), Joe Fitzhugh (1) All nine players in the San Diego State starting lineup recorded either multiple hits or drove in multiple runs as the Aztecs posted a season-high 19 runs and 20 hits in a 19-3 drubbing of New Mexico.
Jaden Fein hit his first career home run in the top of the fifth, erasing what was a 1-0 lead for LMU after sending a 1-1 offering from Nate Madole over the left-centerfield wall. With his performance today, Adrian Mardueno has an ERA of 1.31 on the season the best among qualified Aztec pitchers (1 IP per game played)	Making his fifth start of the season, Eden earned his much-awaited first college win, throwing 7.1 masterful innings with zero runs and six hits allowed. After allowing one hit in each of the first three innings, Eden shutdown the Lobos in the middle innings, keeping New Mexico hitless from the start of the fourth until a Lobo leadoff single in the seventh. After each of the first nine SDSU batters were retired, the Aztecs	<ul> <li>SDSU has won back-to-back regular-season series at New Mexico for the first time since 1989-90. Last year's series win at New Mexico was the Aztecs' first since 2004.</li> <li>The Aztecs have won seven of their last nine games in Albuquer que (includes 2017 Mountain West Championships).</li> <li>15 runs scored against New Mexico is the team's most against the Lobos since scoring 28 in a 28-10 win over UNM on May 14, 2005, in Albuquerque. SDSU's 16-run margin of victory over UN.</li> </ul>
	broke through in the fourth after a two-run home run by Armenta gave the Aztecs a 2-0 lead. SDSU capped a three-run fourth inning with Chad Bible scoring Casey Schmitt on a fielder's choice. SDSU scored its final run of the game an inning later, with Matt Rudick singling through the left side of the infield to bring home Mike Jarvis, who kick-started the inning with a triple to left-center.	<ul> <li>is also the largest since that 28-10 win.</li> <li>SDSU's 16-run margin of victory is its largest since defeating UC Riverside 19-1 on April 24, 2018. SDSU's 19 runs are also the most in a single game since that win against UCR.</li> <li>SDSU improves to 31-1 in its last 32 games when scoring 10 or more runs.</li> <li>SDSU set season-highs in runs (19), at-bats (45), hits (20), RBIs (18), and total bases (32).</li> </ul>
Mar 24, 2019 at Albuquerque, N.M.           San Diego State         000 300 010 - 4 13 3 (13-9)           New Mexico         000 414 40X - 13 14 1 (12-11)           WP-Brian Coffey (2-2) LP-Casey Schmitt (1-3) S-Emond (3)         T-3:25 A-913	Mar 25, 2019 at San Diego, Calif.           Arizona         100 110 010 - 4         8         2         (13-11)           San Diego State         201 000 03X - 6         9         1         (14-9)           WP-Daniel Ritcheson (1-0) LP-Avery Weems (2-2)         T-4:20 A-711 HR- Casey Schmitt (3)         T-4:20 A-711 HR- Casey Schmitt (3)         T-4:20 A-711 HR- Casey Schmitt (3)	Mar 26, 2019 at San Diego, Calif.           California Baptist         002 010 020 - 5         9         (17-8)           San Diego State         101 100 000 - 2         7         (14-10)           WP-Jacob McCarvel (2-0) LP-Michael Paredes (1-1) S-Matt Amrhein (3)           T-2:29         A-295         HR-Mike Jarvis (1)
The Aztecs jumped out to a 3-0 lead in the fourth inning, using a leadoff single by Angelo Armenta and a Joe Fitzhugh double to give the Aztecs runners at second and third with two outs. Mike Jarvis drove in both Fitzhugh and Armenta on a double to left before later coming around to score on a RBI single by Jaden Fein.	Trailing 4-3 heading into the bottom of the eighth, Joe Fitzhugh kick-started the late-inning rally with a one-out double. Fitzhugh advanced to third on a Ryan Orr groundout and later scored on a Matt Rudick single cutting through the left side of the infield to knot the score at 4-4.	Michael Paredes posted a quality start on the mound for the Aztecs despite the loss. The freshman hurled six innings and allowed three runs on five hits while striking out seven with no walks. Paredes started his outing off with a pair of strikeouts in each of the game's first two frames.
Unfortunately for SDSU, the Lobos immediately responded with a four-run, four-hit bottom half of the fourth to take a 4-3 lead. The Lobos also posted a four-run sixth and a four-run seventh to distance themselves from the Aztecs in the middle stages of the	Angelo Armenta delivered the go-ahead knock, ripping a line drive into right-center to score Rudick. Casey Schmitt later brought home an insurance run, singling to right to score Mike Jarvis.	SDSU quickly gave Paredes an early lead to work with, as Mike Jarvis hit first home run of the season in the bottom of the first t put SDSU up 1-0.
game.	- SDSU is 9-3 in its last 12 games. That stretch marks as the best 12-game stretch for the Aztecs since going 10-2 from April 15,	With the Aztecs down 2-1 in the bottom of the fourth after CBU posted a two-run third, Chad Bible hit a RBI single to bring Casey
<ul> <li>SDSU falls to 7-2 when scoring first this season.</li> <li>Five Aztecs recorded multi-hit performances including Matt Rudick (team-leading 10th multi-hit game of the season), Julian Escobedo (seventh of the season), Brian Leonhardt (ninth of the season), Mike Jarvis (fourth of the season) and Jaden Fein (fourth of the season).</li> </ul>	2018 - May 5, 2018. - San Diego State improves to 6-1 in its last seven games against members of the Pac-12. - SDSU recorded its 14th double-digit strikeout game of the season with 14 punch outs, surpassing the 2018 season total of 13. 9-for-15 (.600) with six runs scored.	Schmitt home and tie up the score 2-2 in the bottom of the fourth - SDSU falls to 2-2 all-time against California Baptist. This is the first meeting where the home team has lost. - Matt Rudick extended his hitting streak to 16 games. - Chad Bible (2-for-4) and Jaden Fein (2-for-4) recorded their fourth and fifth mutli-hit games of the season, respectively.
Mar 29, 2019 at San Diego, Calif. Fresno State 000 400 001 - 5 9 3 (12-7) San Diego State 010 000 430 - 4 7 0 (14-11) WP-Oscar Carvajal (2-0) LP-Jacob Flores (0-1) S-Jamie Arias (5) T-2:57 A-609	Mar 30, 2019 at San Diego, Calif. Fresno State 000 100 001 - 2 5 1 (13-7) <u>San Diego State 000 000 000 - 0 3 1 (14-12)</u> WP- Davis Moore (5-0 LP-Justin Goossen-Brown (3-1) S-Jamie Arias (6) T-2:20 A-769	Mar 31, 2019 at San Diego, Calif. Fresno State 010 200 021 - 6 10 3 (13-8) San Diego State 310 105 01X - 11 11 5 (15-12) WP-Casey Schmitt (2-3) LP-Nikoh Mitchell (1-4) T-305 A-679 HR-Jaden Fein (2)
SDSU used a three-run eighth inning scoring three runs all with two outs to tie the game at 4-4. Joe Fitzhugh hit a 2-RBI double to cut the deficit to 4-3, and a Fresno State throwing error allowed the game-tying run to score in the next at bat.	Justin Goossen-Brown posted an impressive start for the Aztecs, allowing just one run a McCarthy Tatum fourth-inning solo home run over a seven-inning start with four hits, two walks, and a season-high seven strikeouts. Goossen-Brown worked efficiently throughout the night, using 101 pitches over his outing while	San Diego State snapped a three-game losing streak, as Jaden Fein led the Aztecs offensively, going 3-for-4 with a solo home run, three runs scored and a double, falling just a triple shy of th cycle. Casey Schmitt and Angelo Armenta also contributed multi- performances, with both going 2-for-4 with a pair of runs scored
McCarthy Tatum gave the Bulldogs a 5-4 lead in the ninth with an RBI single. Matt Rudick opened the bottom of the ninth with a single, but Jamie Arias retired each of the next three batters he faced to secure Fresno State's 5-4 win.	lowering his season ERA to 3.63. The Aztecs broke up Fresno State starter Davis Moore's no-hit bid in the sixth inning, as Chad Bible and Matt Rudick both recorded infield singles in the frame. Both runners were left stranded,	On the mound, Casey Schmitt earned his second win of the seaso throwing five innings with four hits, one earned run, one walk allowed while striking out four
- SDSU pitching recorded its 15th double-digit strikeout game of the season, the team's most 10+ strikeout performances since recording 20 in 2015. - The all-time series between the Aztecs and Bulldogs is now tied	however, as the sixth-inning scoring threat ended after Mike Jarvis lined out to Fresno State shortstop JT Arruda.	- The all-time series between the Aztecs and Bulldogs is now tied at 101-101. - SDSU has scored seven or more runs in each of the last four games that followed being shutout.
at 100-100. - SDSU falls to 38-10 in its last 48 games following a loss.		<ul> <li>Matt Rudick extended his hitting streak to 19 games with an eighth-inning single, marking the longest hitting streak since Steven Pallares recorded a 21-game hitting streak in 2015.</li> <li>SDSU is 32-1 in their last 33 games when scoring 10 or more runs.</li> </ul>

# **2019 TV/RADIO ROSTER**









**#2 RYAN** ORR



MAEKAWA



**#5 DEVYN** LOPEZ



**#8 CASEY SCHMITT** 



**#9 MATT** 

**RUDICK** 



**#10 ADRIAN** MARDUENO



#12 DAVID **ALAMILLO** 





#13 CASEY **O'SULLIVAN** 



#15 LOGAN BOYER



**#6 ANGELO** 

ARMENTA

#18 JOE **FITZHUGH** 



#20 MIKE PAREDES



#21 BRIAN

**LEONHARDT** 



FEIN



#23 CHAD BIBLE



#25 NOAH KAAGAN



**JARVIS** 

#28 BRAD WEGMAN




**#30 DANIEL RITCHESON** 







**#31 HARRISON PYATT** 



**#33 CHRISTIAN** WINSTON



#35 AARON **EDEN** 







#48 JUSTIN **GOOSSEN-BROWN** 



#36 JACOB **FLORES** 



#39 TROY **MELTON** 



#41 DERON JOHNSON







#42 TRE **BROWN** 



#44 CODY RAWSON



CRUCE





Peraza makes pitching changes and mound visits. Oliviera coaches third base, Benedetti coaches first base.