

SAN DIEGO STATE BASKETBALL

14 NCAA Tournament Appearances (7 times in last 9 years) • Record 11-Time Mountain West Champion

Contacts: Mike May, Senior Associate AD of Communications and Media Relations (e-mail: mmay@sdsu.edu) ♦ Lauren Weaver, Media Relations Coordinator (e-mail: lweaver@sdsu.edu)

LIVE COVERAGE

TV: Pac-12 Network; Pac-12 Bay Area; **Live Stream:** Pac-12.com



NETWORK

Guy Haberman (play-by-play)
Mike Montgomery (analyst)
Michael Molinari (producer)

Aztecs Radio Network: 101.5 KGB / XTRA 1360 / Fox Sports Inland Empire (IE) 1350 (pregame starts at 7 p.m. PT on XTRA)



Ted Leitner (play-by-play)
Jon Schaeffer (pre, half, post)



Live Stats: GoAztecs.com

SCHEDULE / RESULTS

Record: 5-3 | Home: 3-1, Away: 1-0, Neutral: 1-2

MW Record: 0-0 | Home: 0-0, Away 0-0

Date	SDSU Opp.	Opponent (TV/Stream)	Time / Result
N.1	rv/--	Chaminade - Exhibition	W, 68-63
N.6	rv/--	Arkansas-Pine Bluff	W, 76-60
N.14		Texas Southern	W, 103-64
N.19	1/1	#vs. Duke (ESPN2)	L, 64-90
N.20		#vs. Xavier (ESPN2)	W, 79-74
N.21	rv/rv	#vs. Iowa State (ESPN2)	L, 57-87
N.27		Jackson State (FOX Sports San Diego)	W, 87-44
D.1		Sat Illinois State (ESPN+)	W, 75-65
D.5		San Diego (STADIUM/Facebook)	L, 61-73
D.8		at California (Pac-12 Network/Pac-12 Bay Area) 7:30 p.m. PT	
D.12		Cal State Dominguez Hills	7 p.m. PT
D.22		Brigham Young (CBS Sports Network)	4 p.m. PT
D.29		Brown (FOX Sports San Diego)	5 p.m. PT
J.1		CSUN	Noon PT
J.5		*at Boise State (CBS Sports Network)	8 p.m. MT
J.8		*Wyoming (CBS Sports Network)	7 p.m. PT
J.12		*at Air Force (ESPN3)	2 p.m. MT
J.15		*New Mexico (CBS Sports Network)	8 p.m. PT
J.22		*at Fresno State (ESPNU)	8 p.m. PT
J.26		*UNLV (CBS Sports Network)	5 p.m. PT
J.30		*Air Force (STADIUM/Facebook)	7 p.m. PT
F.2		*at San José State (Mountain West Network)	6 p.m. PT
F.5		*at New Mexico (ESPN2)	9 p.m. MT
F.9		*Utah State (ESPN3)	7 p.m. PT
F.12		*at Colorado State (ESPN2)	9 p.m. MT
F.16		*Boise State (CBS Sports Network)	4 p.m. PT
F.20		*Nevada (CBS Sports Network)	8 p.m. PT
F.23		*at UNLV (ESPNU)	7 p.m. PT
F.26		*at Utah State (CBS Sports Network)	7:30 p.m. MT
M.2		*San José State (FOX Sports San Diego)	7 p.m. PT
M.6		*Fresno State (CBS Sports Network)	7 p.m. PT
M.9		*at Nevada (CBS Sports Network)	7:30 p.m. PT
M.13-16		+at MW Championship (TBD)	TBD

- Maui Jim Maui Invitational (Lahaina Civic Center; Lahaina, Hawaii); * - Mountain West game; + - MW Championship (Thomas & Mack Center; Las Vegas, Nev.)

GAME 9

SAN DIEGO STATE AZTECS (5-3; 0-0 MW) vs. CALIFORNIA GOLDEN BEARS (2-5; 0-0 PAC-12)

Sat., Dec. 8 :: 7:30 p.m. PT :: Haas Pavilion (11,858) :: Berkeley, Calif.



SAN DIEGO STATE

Head Coach: Brian Dutcher
Career Record: 27-14 (2nd Season)
Record at San Diego State: 27-14 (2nd Season)
Record vs. California: 0-1



CALIFORNIA

Head Coach: Wyking Jones
Career Record: 10-29 (2nd Season)
Record at California: 10-29 (2nd Season)
vs. SDSU: 1-0

SCENE SETTER (through the games of Wed., Dec. 5)

- San Diego State plays its third game in eight days in the third different location when the Aztecs travel to Berkeley, Calif., to face Pac-12 opponent California.
- This marks the 13th meeting between the two schools, with San Diego State owning a 7-5 series lead. The Aztecs have won four of the last five encounters.
- The Aztecs and Golden Bears are meeting for the fourth consecutive season, the sixth time this decade and the 10th time since 2001.
- San Diego State has handed California two of its last 20 non-conference defeats.
- SDSU is 11-10 in its last 21 games against Pac-12 teams (at the time of the game). Five of the 10 losses have come to teams ranked in the AP Top 16 at the time of the game.
- Since the start of the 2010-11 campaign, San Diego State's 11 victories against the Pac-12 Conference ranks third among non-Pac 12 teams, trailing only Kansas (15) and Gonzaga (15).
- SDSU has responded to its last four losses with a victory in the next game. The Aztecs are 10-3 in the Brian Dutcher era in the game immediately following a defeat.
- San Diego State is 14-4 in its last 18 games - regardless of location - dating back to last season.
- The Aztecs have won its last three road games (tied for the 13th longest active streak in the nation).
- San Diego State is 12-2 in its last 14 contests against teams that were not ranked in the AP Top 25 at game time.
- SDSU has won its last five games played on Saturday.
- Senior guard Devin Watson is one of eight players in the nation to average at least four assists and three three-point field goals per game this season.
- Senior guard Jeremy Hemsley, who owns a pair of victories over California in his career, needs just 10 points to pass D.J. Gay for 21st place, 13 points to pass Lorenzo Wade for 20th place and 20 points to pass Will Connelly and Von Jacobsen for 18th place on the school's career scoring list.

Series Information

	San Diego State, 7-5
Overall	San Diego State, 7-5
Current Streak	Cal, 1 (SDSU 4-1 last 5)
In San Diego	Tied, 3-3
In Berkeley	Tied, 2-2
Neutral Sites	SDSU, 2-0
Last Meeting	Cal 63, @SDSU 62, D.9.17

LAST TIME OUT (through the games of Wed., Dec. 5)

- After shooting 59.1 percent in the first half, San Diego State connected on just five second-half field goals in a 73-61 loss to San Diego on Wednesday at Viejas Arena. The loss snapped SDSU's two-game winning streak.
- San Diego State's nine-game home win streak was snapped.
- San Diego State's eight-game home winning streak against USD was snapped.
- San Diego State's 11-game indoor winning streak vs. USD was snapped.
- San Diego State drops to 14-4 in its last 18 games dating back to last season.
- San Diego State drops the 50th all-time meeting between the teams and now leads the series, 31-19.
- San Diego State drops to 16-3 in its last 19 games against teams that were in the West Coast Conference at the time of the game.
- San Diego State drops to 48-12 in its 60 games played during the month of December.

ROAD WARRIORS

Since the start of the 2010-11 campaign, SDSU has the 10th best road record in the country (through Dec. 6, 2018).

Rk.	School	Record	Pct.
1.	Wichita State	76-16	.826
2.	Gonzaga	69-17	.802
3.	Saint Mary's	64-25	.719
4.	Kansas	58-25	.699
5.	Arizona	59-28	.678
6.	Villanova	65-32	.670
7.	VCU	60-35	.632
8.	Cincinnati	57-34	.626
9.	Stephen F. Austin	69-42	.622
10.	San Diego State	58-36	.617

IMPROVED OFFENSE

It is early but KenPom efficiency ratings show how SDSU's offense is trending in the correct direction.

Season	Rating	Rk.
2018-19	107.6	88
2017-18	110.5	77
2016-17	104.0	183
2015-16	104.8	171
2014-15	104.9	162
2013-14	110.4	86
2012-13	107.7	78
2011-12	107.0	95
2010-11	114.1	28

SDSU CAREER SCORING LIST

Below is a list of San Diego State's all-time leaders in scoring. In school history, 33 players have reached the 1,000-point plateau (list current entering today).

Rk.	School	Pct.
16.	Marcus Slaughter, 04-05-06	1,211
17.	Lorenzo Wade, 07-08-09	1,200
18.	Will Connelly, 75-76-77	1,188
	Von Jacobsen, 69-70-71	1,188
20.	Jamaal Franklin, 11-12-13	1,181
21.	D.J. Gay, 08-09-10-11	1,178
22.	Jeremy Hemsley, 16-17-18-19	1,169
23.	Malik Pope, 15-16-17-18	1,111

San Diego State Aztecs

2018-19 Record: 5-3 (H: 3-1; A: 1-0; N: 1-2); 0-0 MW
12 Postseason Berths in Last 13 Years, 11-Time MW Champions

- The Aztecs have won at least 19 games in 13 straight seasons, which is tied for the 7th-longest active streak in the nation.
- San Diego State has advanced to postseason play in 12 of the last 13 seasons (2006 NCAA, 2007-09 NIT, 2010-15 NCAA, 2016 NIT, 2018 NCAA).

- Trends:**
- SDSU is 15th nationally in winning percentage since the beginning of 2010-11.
 - San Diego State has won 70 straight games when shooting 50 percent or better from the field.
 - The Aztecs have won 15 straight when having a higher FG pct.

	PPG	RPG	APG	FG	3FG	FT	
0 Devin Watson <i>Guard, 6-1, 183, Sr.-1L</i> <i>Oceanside, Calif. (San Francisco)</i>	'18-19 16.6 Career 13.8	2.9 2.3	4.5 3.8	46.9 41.3	42.1 35.6	76.0 73.9	Career Highs: Points: 33 - two times Rebounds: 8 vs. Coppin State (12-18-15) Assists: 9 at Arizona State (11-14-17)
2 Adam Seiko / SAY-ko / <i>Guard, 6-3, 195, Fr.-RS</i> <i>Boston, Mass. (Sierra Canyon HS (Calif.))</i>	'18-19 2.3 Career	0.6 same as season	0.5	36.4	3/7	70.0	Career Highs: Points: 8 vs. Duke (11-19-18) Rebounds: 3 vs. Jackson St. (11-27-18) Assists: 2 vs. Xavier (11-20-18)
3 Aguek Arop / uh-GWUK uh-ROPE / <i>Forward, 6-6, 220, Fr.-HS</i> <i>Omaha, Neb. (Omaha South HS)</i>	'18-19 1.6 Career	3.0 same as season	0.6	33.3	0/3	3/4	Career Highs: Points: 7 at Illinois St. (12-1-18) Rebounds: 4 - four times Assists: 2 vs. Jackson St. (11-27-18)
4 Michael Sohikish / so-HE-kish / <i>Guard, 5-9, 160, Sr.-SQ</i> <i>San Diego, Calif. (University City HS)</i>	'18-19 0.0 Career 0.5	0.0 0.1	0.2 0.2	0/2 3/11	0/1 0/5	0/0 2/4	Career Highs: Points: 4 vs. SD Christian (11-10-17) Rebounds: 1 - two times Assists: 1 - three times
5 Jalen McDaniels <i>Forward, 6-10, 195, So.-1L</i> <i>Federal Way, Wash. (Federal Way HS)</i>	'18-19 14.3 Career 11.2	8.0 7.6	2.4 1.2	45.2 54.5	26.3 23.7	67.6 76.0	Career Highs: Points: 26 vs. Xavier (11-20-18) Rebounds: 15 at Illinois St. (12-1-18) Assists: 5 vs. Ark.-Pine Bluff (11-6-18)
11 Matt Mitchell <i>Forward, 6-6, 240, So.-1L</i> <i>Riverside, Calif. (Roosevelt HS)</i>	'18-19 12.8 Career 10.9	4.0 4.0	1.9 1.8	43.3 44.6	31.3 34.9	77.3 76.7	Career Highs: Points: 31 vs. Eastern Illinois (11-20-17) Rebounds: 9 vs. Wash. St. (11-26-17) Assists: 6 vs. California (12-9-17)
20 Jordan Schakel / SHACK-ull / <i>Guard, 6-6, 200, So.-1L</i> <i>Torrance, Calif. (Bishop Montgomery HS)</i>	'18-19 8.6 Career 4.3	4.4 2.5	1.0 0.7	47.5 37.1	46.4 37.7	94.7 81.6	Career Highs: Points: 16 vs. Tx. Southern (11-14-18) Rebounds: 7 - two times Assists: 2 - six times
23 Ed Chang <i>Forward, 6-8, 215, Fr.-HS</i> <i>Papillion, Neb. (Garfield HS (Wash.))</i>	'18-19 1.5 Career	0.3 same as season	0.3	2/4	2/4	0/0	Career Highs: Points: 3 - two times Rebounds: 1 vs. Tx. Southern (11-14-18) Assists: 1 vs. Jackson St. (11-27-18)
24 Nolan Narain <i>Forward, 6-10, 230, Jr.-2L</i> <i>Hamilton, Ontario, Canada (La Lumiere School (Ind.))</i>	'18-19 3.9 Career 3.8	3.1 2.0	0.6 0.3	66.7 61.9	1/2 35.3	60.0 63.6	Career Highs: Points: 18 vs. Wyoming (2-14-18) Rebounds: 7 - two times Assists: 2 vs. Bradley (12-3-17)
31 Nathan Mensah / MEN-sah / <i>Forward, 6-10, 225, Fr.-HS</i> <i>Labadi, Accra, Ghana (Findlay Prep (Nev.))</i>	'18-19 3.9 Career	5.5 same as season	0.5	42.9	0/0	59.1	Career Highs: Points: 11 vs. Tx. Southern (11-14-18) Rebounds: 11 vs. Jackson St. (11-27-18) Assists: 2 vs. Tx. Southern (11-14-18)
35 Joel Mensah / MEN-sah / <i>Forward, 6-10, 215, Fr.-HS</i> <i>Korle Gonno, Accra, Ghana (JSerra Catholic HS (Calif.))</i>	'18-19 1.8 Career	1.0 same as season	0.0	30.0	0/0	3/4	Career Highs: Points: 4 vs. Tx. Southern (11-14-18) Rebounds: 5 vs. Iowa State (11-21-18) Assists: 1 vs. Iowa State (11-21-18)
42 Jeremy Hemsley <i>Guard, 6-3, 195, Sr.-3L</i> <i>Rancho Cucamonga, Calif. (Damien HS)</i>	'18-19 10.3 Career 10.7	2.5 2.2	2.1 2.0	42.4 42.4	30.0 34.1	71.4 68.4	Career Highs: Points: 30 at Nevada (1-4-17) Rebounds: 7 vs. San José State (1-10-17) Assists: 9 vs. Savannah State (11-28-16)

1 of 8 players in the nation avg. 4+ asts. & 3 3FGM... Career numbers: 1,406 points, 235 rebounds, 384 assists... 72 career double-figure scoring games, including 24 of last 30... Last 24 gms: 50-113 3FG (.442)... 27 career 20+pt. games... 3FGM in 11 str. gms... SDSU is 19-6 when he shoots 40 percent or better from the field and 15-2 when he shoots 40 percent or better and has two TO or less.

One of seven players to see action in every game (88 mins.)... Career-high eight points (2-for- 3FGs) vs. Duke... Coming off of a redshirt season... Three-star signee by Rivals... Sierra Canyon went 27-3, and was ranked No. 5 in California and No. 15 nationally his senior year... Known for defending opposing team's best perimeter player in high school... Strong guard who can shoot the three-point shot.

CH 7 pts. at Ill. St... Played 12+ mins. each of the last three games... A 6-6 forward with a near 7-foot wingspan that is expected to see significant time this season... Tremendous defender and a gifted athlete that can play above the rim... Good mid-range game and is deadly from 15-feet and in... Has been hindered a bit during camp due to a hip injury... Very intelligent on the floor who has helped the other freshman adjust.

Walk-on who has seen action in 15 career games, including four games this season... Fifth-year in the program... A civil engineer major who served as a student-manager before earning playing time... Career totals: 8 points, 2 rebounds, 3 assist, 36 minutes and just 3 turnover... Saw action in his first Mountain West game vs. Utah State (12-30-17).

CH 9 str. games with 10+ pts. (14.7)... Multiple assists in three consecutive games for the first time in his career (8)... Career FG pct. 54.5... CH 26 pts, 8 rebs, 3 blocked shots vs. Xavier... Against UAPB, became 4th SDSU player in last 23 seasons to post 15+ pts., 9+ rebs., 5+ asts. and 3+ stls in a game (Franklin, Leonard, Tapley)... One of 4 Fr. in the country last season to post 10.5 pts., 7.5 rebs. and shoot 58+ pct. from the field last season.

41 career starts (40 straight)... Att. CH 10 FTA on Wed. (17 FTA last 2 gms.)... 26 gms. w/at least 10+ pts.... 45 3FG in last 32 gms... 18 of last 21 gms. w/a 3FG when attempting 3FG... Made 15 straight FTA at one point this season... SDSU is 15-5 when he has multiple assists... Averaged the third most minutes on the team as a freshman last season... Will likely see more time on the low post this season.

Has 4 double-digit scoring games in 41-game career (has 4 in last 7 gms)... 2nd Aztec in last 22 seasons to produce 3 3FGM, 7 rebs. and 100 pct. FT game (Jamaal Franklin)... 1 TO or less in 34 straight games (9 TO, 526 mins.)... His effort in workouts has reached legendary status... Great rebounder for his size... Averaged 13.8 mins. and played in all 33 games as a Fr... 9 TOs last season (455 mins.).

Played 15 minutes total in 4 gms... Tremendous shooter (once made nine 3FG in one half of a HS game)... Did not play in high school last season... Attended Papillion-La Vista High in Papillion, Neb. For three years as a prep before finishing at Garfield High in Seattle... Was a two-time all-state selection in Nebraska... Tabbed a four-star recruit by ESPN.

Played in 39 career games, including seven this season... Starting fourth year in the program (redshirt in 2015-16 campaign)... Scored the best basketball of his career near the end of last season... Played a career-high 18 points in 18 minutes of action against Wyoming (2-14-18)... In a five-game stretch late last season, he had 43 points and 14 rebounds... An ankle injury has limited his practice time in the lead up to the season.

Played CH 23 mins. at Illinois St. (4 pts., 10 rebs.)... Has 24 rebs. in last 3 gms. (53 mins.)... 11 pts. & 5 rebs in 20 mins. vs. JSU... An injury on the middle finger of his left (shooting) hand forced him to miss about four weeks... He was cleared on Oct. 31 and is now practicing with the team again... He is playing with a hard brace on that finger... Nathan and Joel Mensah are not related.

Played 23 minutes, action in 5 of 8 gms... A hard working center expected to see the floor this season... Is a good shooter with range out to 15 feet... Has a very good motor... Attended JSerra Catholic High in Capistrano, Calif... Averaged 15.9 points, 8.8 rebounds, 1.2 steals and 1.4 blocked shots in his senior season... Nathan and Joel Mensah are not related.

22nd in school history w/ 1,169 career points (10.7 ppg)... 125 career treys (7-11th in SDSU history)... Started 71 of 109 games in his career... Led team in scoring 27x and in assists 33x... SDSU is 17-3 when he has at least four assists and 26-14 when he has one TO or less... Has 9 career 20-pt. games... Double figures in scoring 62x... Career numbers: 1,169 points, 218 assists, 242 rebounds, 79 stls., 125 3FGs.

red indicates probable starter, black indicates reserve, outline indicates player is injured; gold indicates player is not expected to play.

SCHEDULE / RESULTS

Date	Opponent (Television/Stream)	Time/Result	Note
N.1	Chaminade - Exhibition	W, 68-63	► Four Aztec starters score in double figures as SDSU overcomes 11-point deficit; FG pct.: SDSU 51.1 pct., Chaminade 37.7 pct.
N.6	Arkansas-Pine Bluff	W, 76-60	► Watson CH 6 3FGs (20 pts.); McDaniels 4th Aztec in last 23 seasons w/ 15+ pts., 9+ rebs., 5+ asts., 3+ stls.; 4 starters 10+ pts.
N.14	Texas Southern	W, 103-64	► Six Aztecs score 10+ including all five starters; SDSU never trailed; Mitchell: 21 pts., 5 rebs.; Schakel: 16 pts., 3-3 3FGs, 7 rebs
N.19	#vs. No. 1/3 Duke (ESPN2)	L, 64-90	► Duke makes 10-of-25 from three-point range (9 in first half); Watson: 15 pts. (3-6 3FG); 4 SDSU players score 11 or more pts.
N.20	#vs. Xavier (ESPN2)	W, 79-74	► SDSU rallies from a 19-point deficit to win; McDaniels first SDSU player since Jamaal Franklin to record 26 pts., 8 rebs., and 3 blocks
N.21	#vs. rv Iowa State (ESPN2)	L, 57-87	► Iowa State makes 14 treys and has a 41-27 edge on the glass; Mitchell: 14 points, 6 rebounds; McDaniels: 10 pts., 7 rebs.
N.27	Jackson State (FOX Sports San Diego)	W, 87-44	► SDSU scores first 11 points and leads wire-to-wire; FG pct: SDSU 50.9, Jackson State 25.9; Five SDSU players in double figures
D.1	at Illinois State (ESPN+)	W, 75-65	► Aztecs snap Illinois State's 10-game homecourt win streak; McDaniels 10th career double-double, 12 pts., CH 15 rebs.; Watson: 23 pts.
D.5	San Diego (STADIUM/Facebook)	L, 61-73	► SDSU FG pct. by half: 59.1, 22.7; SDSU win streak of 11 straight series victories indoors is snapped; first series loss at home since '00
D.8	at California (Pac-12 Network, Pac-12 Bay Area)	7:30 p.m. PT	► Aztecs fell last year, 63-62, at home; SDSU leads series, 7-5 (4-1 in last five); First Berkeley trip since 2010
D.12	Cal State Dominguez Hills	7 p.m. PT	► San Diego State has never faced Cal State Dominguez Hills in 97 seasons of basketball
D.22	Brigham Young (CBS Sports Network)	4 p.m. PT	► First meeting since 2014; SDSU has won last two games in series; First meeting in Viejas since Feb. 26, 2011
D.29	Brown (FOX Sports San Diego)	5 p.m. PT	► Second series meeting and first since Dec. 28, 1979, which was won by the Bears in San Diego, 71-64
J.1	CSUN	Noon PT	► First meeting since 2014; SDSU has won four straight in the series, all of which have been in San Diego
J.5	*at Boise State (CBS Sports Network)	8 p.m. MT	► San Diego State will be in search of its first win at Boise State since 2016; SDSU fell last year at BSU, 83-80
J.8	*Wyoming (CBS Sports Network)	7 p.m. PT	► Only meeting of the season; SDSU has won 10 straight vs. the Cowboys at home and is 26-11 all-time
J.12	*at Air Force (ESPN3)	2 p.m. MT	► SDSU won at Air Force last season, 67-56, to improve to 20-16 all-time at the USAF Academy
J.15	*New Mexico (CBS Sports Network)	8 p.m. PT	► SDSU will face UNM at home for the first time since 2016-17; SDSU is 4-1 in its last five vs. UNM at home
J.22	*at Fresno State (ESPN)	8 p.m. PT	► The Aztecs are 5-3 in their last eight games at Fresno St.; SDSU will look to avenge last year's 79-61 road loss
J.26	*UNLV (CBS Sports Network)	5 p.m. PT	► SDSU is 12-1 in its last 13 games vs. UNLV and has won five straight at home, including last year's 38-point win
J.30	*Air Force (STADIUM/Facebook)	7 p.m. PT	► San Diego State has won 13 straight home games vs. Air Force, including last season's 81-50 decision
F.2	*at San José State (Mountain West Network)	6 p.m. PT	► The Aztecs are 4-1 vs. the Spartans on the road since SJSU joined the Mountain West in 2013-14
F.5	*at New Mexico (ESPN2)	9 p.m. MT	► SDSU has split the last four meetings at New Mexico, but will be looking to avenge 2017-18's four-point loss
F.9	*Utah State (ESPN3)	7 p.m. PT	► SDSU is 5-0 vs. USU at home since the Aggies joined the league in '13-14; SDSU is 10-0 vs. USU in the MW era
F.12	*at Colorado State (ESPN2)	9 p.m. MT	► The Aztecs defeated the Rams in Moby Arena last season, 77-68; SDSU is 9-4 in its last 13 games at CSU
F.16	*Boise State (CBS Sports Network)	4 p.m. PT	► The Aztecs are 5-2 all-time at home vs. Boise State, including last season's 72-64 decision in February
F.20	*Nevada (CBS Sports Network)	8 p.m. PT	► SDSU is 5-0 vs. Nevada at home in the MW era, including last year's five-point win, and is 7-1 all-time
F.23	*at UNLV (ESPN)	7 p.m. PT	► San Diego State is 7-1 in its last eight games vs. UNLV inside Thomas & Mack Center
F.26	*at Utah State (CBS Sports Network)	7:30 p.m. MT	► SDSU is making its first trip to Utah State since a 66-62 win in 2016-17; SDSU is 3-0 at USU in the MW era
M.2	*San José State (FOX Sports San Diego)	7 p.m. PT	► The Aztecs are 26-8 all-time vs. SJSU at home and 8-1 in their last nine, including five in a row
M.6	*Fresno State (CBS Sports Network)	7 p.m. PT	► SDSU has lost two straight at home to FS, but is 6-2 in last eight; SDSU has won 13 straight Senior Night games
M.9	*at Nevada (CBS Sports Network)	7:30 p.m. PT	► Second straight season the teams have met in the final game of the regular season; SDSU won last year, 79-74
M.13-16	+at Mountain West Championship (TBD)	TBD	► San Diego State will look to defend their 2018 MW tournament title; SDSU has advanced to the title game in eight of the last 10 seasons

- Maui Jim Maui Invitational (Lahaina Civic Center; Lahaina, Hawaii), * - Mountain West game, + - MW Championship (Thomas & Mack Center; Las Vegas, Nev.)

- San Diego State had its winning streak snapped when leading at the half at 15 games. The Aztecs are now 87-13 in their last 100 games when leading at the half.
- **Devin Watson – game-high 22 points, 2 rebounds, 3 assists**
Scored in double figures for the seventh time this season (in eight games), the 72nd time in his career and the 30th time at SDSU (21-9)... Led the team in scoring for the fourth time this year and 13th time as an Aztec... Led the team in assists for the sixth time this season and the 18th time at SDSU... Has made multiple three-point field goals in six consecutive games (17 during that span).
- **Matt Mitchell – 13 points, 4 rebounds, 3 assists**
Reached double figures in scoring for the sixth time this season and 26th time of his career.
- **Jalen McDaniels – 12 points, 8 rebounds, 2 assists**
Scored in double figures for a career-best ninth straight game... Posted his 28th career double-figure scoring game (20-8)... Led the Aztecs in rebounding for the 25th time in his career (20-5).

SERIES HISTORY VS. CALIFORNIA

- San Diego State leads the all-time series, 7-5, and will be meeting California for the fourth straight season.
- SDSU has won four straight in the series, which is the longest winning streak by any team.
- Two of the last three get-togethers have been on neutral courts, once in Las Vegas (2015) and in Sacramento (2016).
- San Diego State has won four of the last five meetings, with one of those wins coming in Berkeley (2010).
- In SDSU's four most recent victories (2006, 2010, 2011, 2015, 2016), the Aztecs have won by an average of 11.8 points.
- Below is a look at current San Diego State career stats against California. Jeremy Hemsley has a pair of victories over the Golden Bears and in three career games vs. California, is averaging 14.0 points and 3.0 rebounds.

Player	Record	GP	GS	Min.-Avg.	FG-FGA	Pct.	3FG-3FGA	Pct.	FT-FTA	Pct.	OR	DR	Reb.	RPG	Ast.	TO	Blk.	Stl.	Pts.	PPG
Jeremy Hemsley	2-1	3	2	89-29.7	11-31	.355	3-6	.500	17-21	.810	2	7	9	3.0	5	6	2	0	42	14.0
Matt Mitchell	0-1	1	1	35-35.0	5-8	.625	3-6	.500	0-0	.000	1	2	3	3.0	6	1	0	2	13	13.0
Jalen McDaniels	0-1	1	0	23-23.0	3-4	.750	0-0	.000	3-3	1.000	0	4	4	4.0	1	0	0	0	9	9.0
Devin Watson	0-1	1	1	31-31.0	0-6	.000	0-6	.000	2-2	1.000	0	4	4	4.0	1	3	0	1	2	2.0
Jordan Schakel	0-1	1	0	2-2.0	0-0	.000	0-0	.000	0-0	.000	0	0	0	0.0	0	0	0	0	0	0.0
Nolan Narain	0-1	1	0	1-1.0	0-0	.000	0-0	.000	0-0	.000	0	0	0	0.0	0	0	0	0	0	0.0

MEDIA RELATIONS

MEDIA RELATIONS OFFICE

Fowler Athletics Center
5302 55th Street, Suite 3014
San Diego, CA 92115
■ Office: 619.594.5547
■ Fax: 619.582.6541

MIKE MAY

Senior Associate A.D. of Communications and Media Relations

- Coaching staff and student-athlete interviews
- E-Mail: mmay@sdsu.edu
- Office: (619) 594-5547
- Cell: (619) 957-8372

LAUREN WEAVER

Media Relations Coordinator

- Credentials
- E-Mail: lweaver@sdsu.edu
- Office: (619) 594-5547

STAY CONNECTED

- Athletics Website: goaztecs.com
- Twitter: @GoAztecs / @Aztec_MBB
- Facebook: facebook.com/goaztecs
- Instagram: @goaztecs / @aztec_mbb
- YouTube: youtube.com/goaztecscom

AMONG THE BEST

BEST FOOTBALL AND MEN'S BASKETBALL WINNING PERCENTAGE SINCE THE BEGINNING OF THE 2010-11 ACADEMIC YEAR (through Dec. 1)

Rk.	Team	W	L	Pct.
1.	Ohio State	315	96	76.6
2.	► San Diego State	295	111	72.7
3.	Michigan State	301	114	72.5
4.	Wisconsin	302	115	72.4
5.	Oregon	302	116	72.2
6.	Louisville	296	116	71.8
7.	Duke	296	117	71.7
8.	Arizona	295	117	71.6
9.	Cincinnati	281	119	70.3
10.	Kentucky	295	125	70.2

BEST MEN'S BASKETBALL WINNING PERCENTAGE SINCE THE BEGINNING OF THE 2010-11 SEASON (through Dec. 2)

Rk.	Team	W	L	Pct.
1.	Gonzaga	252	45	84.8
2.	Kansas	251	53	82.6
3.	Wichita State	237	54	81.4
4.	Kentucky	247	62	79.9
5.	Duke	239	60	79.9
6.	Arizona	237	61	79.5
7.	Saint Mary's	216	65	76.9
8.	Villanova	225	68	76.8
9.	North Carolina	234	74	76.0
10.	Stephen F. Austin	205	66	75.6
11.	Louisville	223	73	75.3
12.	Virginia	211	70	75.1
13.	► San Diego State	215	73	74.7
14.	Cincinnati	214	73	74.6
15.	Belmont	204	70	74.5

SERIES VS. CALIFORNIA

SAN DIEGO STATE LEADS, 7-5

Home: 3-3, Away: 2-2, Neutral: 2-0

Date	Location	Score
J.15.40	San Diego (AG)	L 34-36
J.4.41	Berkeley	W 29-28
J.12.42	San Diego (AG)	W 27-26
D.11.04	San Diego (SL) (CA)	L 57-60
D.6.05	Berkeley	L 64-82
N.18.06	San Diego (CA)	W 86-79
N.24.07	Berkeley (d)	L 69-77
D.8.10	Berkeley	W 77-57
D.4.11	San Diego (VA) (d) (24/23)	W 64-63
N.26.15	N - Las Vegas (LI) (14/13)	W 72-58
N.21.16	N - Sacramento	W 77-65
D.9.17	San Diego (VA)	L 62-63

AG - Aztec Gym, CA - Cox Arena, VA - Viejas Arena, d - Day Game, N - Neutral Site, SL - San Diego SLAM, LI - Las Vegas Invitational, (#/#) - Opponent National Ranking

SERIES HISTORY VS. PAC-12

VS. CURRENT MEMBERSHIP

School	W-L	Most Recent
Arizona	7-24	N.26.14
Arizona State	10-18	N.14.17
California	7-5	D.9.17
Colorado	3-3	J.5.76
Oregon	3-3	D.2.97
Oregon State	0-1	D.17.71
Stanford	0-4	D.16.97
UCLA	6-16	D.1.12
USC	3-10	N.25.12
Utah	19-54	N.16.15
Washington	2-3	M.21.16
Washington State	0-6	N.26.17
TOTALS	60-147	

LAST MEETING WITH CALIFORNIA

California 63, San Diego State 62

Dec. 9, 2017 ♦ San Diego, Calif. ♦ Viejas Arena ♦ Att.: 11,381

SAN DIEGO - San Diego State rallied from a 14-point second-half deficit, but let the game slip away in the final minutes, falling to California at home, 63-62.

The Aztecs trailed by their largest margin with 16:53 left in the second half (48-34) and found themselves down, 53-40, with 13:10 to go in the game. A methodical comeback by SDSU, one that saw it outscore the Golden Bears, 18-3, over an 8:43 span, gave the home side a 58-56 lead with 4:27 to play.

California, which led by five points at halftime, halted the Aztec run with a pair of free throws to level the score, but Matt Mitchell scored his fifth consecutive point to get SDSU back in front. Both teams missed three-pointers on their next possessions, while Malik Pope followed with one of two free throws.

Leading, 61-58, Mitchell stole the ball from Justice Sueing and Jeremy Hemsley wound up being fouled, sending the junior to the line. Hemsley, however, made just one of two tries and eight seconds later, Don Coleman completed a three-point play with 42 seconds left.

A turnover by Mitchell with 11 seconds to go forced SDSU to foul and Juhwan Harris-Dyson made both attempts to put the visitors ahead by one. Then with just under eight seconds left, Devin Watson raced down the court, handed the ball off to Hemsley, who missed from the top of three-point arc as time expired.

Pope, who scored San Diego State's first 13 points of the game, finished with a game-high 20 points and a team-best eight rebounds. Mitchell had 13 points and a career-high six assists, and Hemsley contributed 13 points off the bench.

SDSU welcomed back Trey Kell to the starting lineup after he missed two games due to an ankle injury. The guard, however, sustained a quad injury in the first half was limited to just three second-half minutes.

California	FG	3FG	FT	R	F	TP	A	T	B	S	MP
Sueing*	5-10	2-4	0-0	6	3	12	0	3	1	4	34
Lee*	3-4	0-0	0-0	3	5	6	2	2	1	1	25
McNeill*	3-5	2-3	2-2	0	4	10	1	1	0	1	26
Coleman*	6-15	0-1	7-9	7	4	19	5	4	0	3	40
Hamilton*	0-1	0-0	0-0	0	1	0	1	1	0	0	12
Harris-Dyson	1-1	0-0	2-2	2	0	4	0	0	0	0	9
Okoroh	4-10	0-0	1-2	10	4	9	1	4	0	2	33
Winston	0-1	0-1	0-0	0	0	0	0	0	0	0	6
Anticevich	0-2	0-2	3-4	4	0	3	0	0	0	0	15
Team				1					2		
Totals	22-49	4-11	15-19	33	21	63	10	17	2	11	200

SDSU	FG	3FG	FT	R	F	TP	A	T	B	S	MP
Mitchell*	5-8	3-6	0-0	3	4	13	6	1	0	2	35
Pope*	7-11	1-2	5-6	8	3	20	1	3	2	2	36
Rooks*	0-1	0-0	0-0	2	1	0	1	0	0	0	8
Watson*	0-6	0-6	2-2	4	1	2	1	3	0	1	31
Kell*	1-6	1-4	0-0	0	1	3	3	2	1	1	18
McDaniels	3-4	0-0	3-3	4	3	9	1	0	0	0	23
Montana	1-7	0-6	0-0	3	3	2	0	0	0	0	20
Schakel	0-0	0-0	0-0	0	0	0	0	0	0	0	2
Narain	0-0	0-0	0-0	0	1	0	0	0	0	0	1
Hemsley	3-6	1-4	6-8	0	2	13	2	5	0	0	26
Team				0							
Totals	20-49	6-28	16-19	24	19	62	15	14	3	6	200

Halftime: California 39, San Diego State 34. FG%: California 44.9, San Diego State 40.8. 3FG%: California 36.4, San Diego State 21.4. FT%: San Diego State 84.2, California 78.9. Officials: Chris Rastatter, Michael Irving, Keith Kimble. Technicals: None.

SDSU VS. THE PAC-12

- San Diego State is 60-147 lifetime against the current configuration of the Pac-12 Conference.
- Of late, the Aztecs have had remarkable success against the conference, posting a 16-10 in its last 26 games vs. current members of the Pac-12 Conference and 17-11 since the start of the 2009-10 season.
- SDSU is 11-10 in its last 21 games against Pac-12 teams (at the time of the game). Five of the 10 losses have come to teams ranked in the AP Top 16 at the time of the game.
- Since the start of the 2010-11 campaign, San Diego State's 11 victories against the Pac-12 Conference ranks third among non-Pac 12 teams, trailing only Kansas (15) and Gonzaga (15).
- In the Brian Dutcher/Steve Fisher era (since 1999-00), San Diego State has turned its fortune around against Pac-12 foes. The pair was 2-15 in its first 17 contests against teams that called the Pac-12 home at game time (through Dec. 10, 2008). Since that time, the Aztecs are 12-11 against the league.
- Despite the recent success, SDSU has lost its last four games to Pac-12 teams and is looking for its first road win at a Pac-12 school since defeating USC, 66-60, on Nov. 25, 2012.

SAN DIEGO STATE SNAPSHOT

- In its first eight games, San Diego State has started two seniors and three sophomores.
- The Aztecs have a wealth of experience in the backcourt with a pair of seniors. Devin Watson, who is in his third year with the program after playing two seasons at the Univ. of San Francisco, leads the team this season in scoring (16.6), minutes played (35.6), assists (4.5) and has connected on 24-of-57 attempts from beyond the arc (42.1 percent). Jeremy Hemsley, has played extensively for San Diego State the last four seasons logging 109 games and 71 starts. He is averaging 30.9 minutes (second on the team), 10.3 points, and is considered the team's best defender.
- The other three starters come from the Aztecs' sensational sophomore class of Jalen McDaniels, Matt Mitchell and Jordan Schakel. Through eight games the group has averaged 35.7 points and 79.3 minutes. The three players also have chipped in 131 rebounds, 42 assists and 20 steals to date.
- San Diego State currently has four players in double figures - all of whom start. In addition to Watson and Hemsley, sophomore forward McDaniels is second on the team (14.3) and sophomore forward Mitchell (12.8) also average in double figures.
- To date, the Aztecs defense has been very impressive. SDSU's eight opponents shot a combined 39.3 percent from the field, 29.9 percent from three-point distance and are averaging 13.4 turnovers and 69.6 points.

SEASON SCENE SETTER

- Dutcher welcomes back three returning starters in redshirt sophomore forward Jalen McDaniels (2018 all-MW third team by media, honorable mention by coaches) sophomore forward Matt Mitchell and senior guard Devin Watson. The trio played in all 33 games a year ago with Watson starting every game, Mitchell receiving the opening nod 32 times (starting the final 31 outings) and McDaniels starting 21 of the final 22 contests (did not start on Senior Night).
- The aforementioned threesome ranked No. 2, 3 and 4 in scoring in 2017-18 with Watson leading the way at 12.2 points and falling

seven points shy of tying outgoing senior Malik Pope for the team lead in the category. Mitchell and McDaniels, meanwhile, each finished with 10.5 scoring averages.

- SDSU returns from last year its leader in rebounding average (McDaniels - 7.5), assists (Watson - 124), steals (Mitchell - 36), field-goal percentage (McDaniels - .586), free-throw percentage (McDaniels - .788), three-point field-goal percentage (Watson - .389), three-pointers (Mitchell and Watson - 49) and minutes (Watson - 1,031).
- Senior guard **Jeremy Hemsley** and junior forward **Nolan Narain** are back for their respective seasons after receiving the starting nod at different times throughout the 2017-18 campaign. Hemsley (7.3 ppg, 1.22 a/to) played in 32 of 33 games last year, starting seven times, and enters '18-19 with 63 starting assignments in 101 career games, which is the most on the active roster. Narain, meanwhile, started once in 23 games and averaged career highs in every category (4.7 ppg, 2.0 rpg, .688 FG).
- Sophomore guard **Jordan Schakel** returns as one of the team's top three-point threats. Hailing from Torrance, Schakel ranked fourth on the team last year in three-point makes (27) and percentage (.346; min. 40 3FGA), while playing in all 33 games (13.8 mpg). Schakel averaged 3.2 points and 2.1 rebounds, and took great care of the ball, committing just nine turnovers in 455 minutes. In fact, he only had one multi-turnover game all season and finished the year with 26 straight one-turnover-or-less outings.

THE PROGRAM (through the games of Wed., Dec. 5)

- Head coach **Brian Dutcher** is in his second season at the helm after guiding San Diego State to a 22-11 record in his first season. He was the only first-year coach to lead his team to the NCAA tournament in 2018. In 96 previous seasons of Aztec basketball, no head coach had won more games and/or won a conference title in his first year until Dutcher accomplished the feat.
- San Diego State had advanced to the NCAA tournament seven times in the last nine seasons, making Sweet 16 appearances in both 2011 and 2014. Only 26 schools nationally have played in at least seven of the last nine NCAA tourneys.
- The Aztecs' NCAA appearance in 2018 was their first since 2015, and their 12th postseason berth in the last 13 years (8 NCAA, 4 NIT).
- SDSU claimed its Mountain West-leading 11th conference title last year and broke a tie with New Mexico by claiming its fifth MW tournament crown. The Aztecs, who played in their fourth Mountain West championship game in the last five seasons, won the tourney for the first time since 2011.
- San Diego State has been one of the elite programs in the nation since the start of the 2010-11 season, posting a cumulative record of 215-74. SDSU's .744 winning percentage is the 15th-best nationally over the last eight years. *See left column on the previous page for complete list*
- SDSU enters the new year having won at least 20 games and advanced to the postseason in 12 of the last 13 years (8 NCAA, 4 NIT). In the last 13 seasons, the Aztecs have averaged 25.2 victories.
- The Aztecs have won the Mountain West regular-season crown (outright or shared) five times in the last eight years.
- San Diego State has won at least 19 games in 13 consecutive seasons.

JALEN IS BACK FOR MORE

- After a phenomenal freshman debut, Jalen McDaniels is back for his sophomore campaign with the Aztecs. McDaniels, who spent the offseason auditioning for NBA teams, withdrew from the draft just prior to the deadline.
- McDaniels, who focused on being a becoming a better long-range shooter while working with NBA teams this past summer, is looking to better on a remarkable debut campaign.
- Currently, McDaniels is averaging 14.3 points and 8.0 rebounds per game. No SDSU player has averaged 14 points and eight rebounds since Jamaal Franklin during the 2012-13 campaign (17.0 ppg, 9.5 rpg). Only five Aztec players have done it in the last 22 seasons (Jamaal Franklin, Randy Holcomb, Kawhi Leonard, Aerick Sanders, Marcus Slaughter (twice)).
- Jalen posted a special game in the 2018-19 season-opening victory against Arkansas-Pine Bluff. The sophomore became the first SDSU player in nearly seven years and just the fourth Aztec player, regardless of class, in the last 22 seasons to produce a game with at least 15 points, nine rebounds, five assists and three steals. He joined:

Player	Opponent / Date	Pts.	Rebs.	Asst.	Stls.	MP	NBA Perf.
Kawhi Leonard	vs. Wichita State / Dec. 4, 2010	16	12	5	4	34	+27
Chase Tapley	vs. Bryant / Nov. 11, 2011	20	11	6	3	38	+31
Jamaal Franklin	vs. Redlands / Dec. 30, 2011	26	10	5	6	28	+37
Jalen McDaniels	vs. Texas Southern / Nov. 6, 2018	15	9	5	3	27	+23

- McDaniels has scored in double figures in all eight games this season and has reached double figures in a career-high nine consecutive games dating back to last season.
- San Diego State is 5-0 this season and 23-8 in his career when McDaniel connects on at least 40 percent or better from the field.
- The Aztecs are 13-2 when McDaniel scores at least 14 points and shoots at least 40 percent from the field.

Below is a look at a few of his accomplishments last season:

- For starters, McDaniels averaged 10.5 points, 7.5 rebounds and shot 58.6 percent from the field and 78.8 percent from the line last season. He led the team in rebounding as a freshman last season.
- McDaniels was one of just four freshman in the nation to average 10.5 points, 7.5 rebounds and connect on at least 58 percent from the field. Other than McDaniels, Iowa State's Cameron Lard is the only other 2017-18 freshman who returned for his sophomore campaign.
- He is the only San Diego State player, regardless of class, to post those numbers over an entire season in at least 22 seasons.
- For comparison sake, SDSU great Kawhi Leonard averaged 12.7 points and 9.9 rebounds as a freshman in 2009-10. However, McDaniels had an edge in field-goal percentage as Leonard connected on 45.5 percent from the field and 72.6 percent from the line.

HEMSLEY CLIMBING CHARTS IN 4TH SEASON

- In his senior season, Jeremy Hemsley is in rare company. A native of Rancho Cucamonga, Calif., Hemsley will spend this season climbing the Aztecs career statistical charts in many categories.
- Here are a few of the categories to keep an eye on:

'18-19 MW PRESEASON POLL

Rk. School (1st-Place Votes)

1.	Nevada – 207 (18)
2.	► San Diego State – 188 (1)
3.	New Mexico – 153
4.	Boise State – 139
5.	Fresno State – 138
6.	UNLV – 122
7.	Wyoming – 88
8.	Colorado State – 80
9.	Utah State – 78
10.	Air Force – 42
11.	San José State – 19

MOUNTAIN WEST STANDINGS

Since start of 2008-09 season, Mountain West games only.

Rk.	School	W	L	Pct.	GB
1.	► San Diego State	121	47	.720	-
2.	New Mexico	111	57	.661	10
3.	Boise State	71	49	.592	26
4.	Fresno State	59	47	.557	31
5.	Nevada	57	49	.538	33
6.	UNLV	88	80	.524	33
7.	Colorado State	84	84	.500	37
8.	Utah State	40	50	.444	42
9.	Wyoming	68	100	.405	53
10.	Air Force	45	123	.268	76
11.	San Jose State	13	77	.144	69

MOUNTAIN WEST CHAMPIONSHIPS (11)

Regular Season Championships (6, record)

2006
2011
2012
2014
2015
2016

Tournament Championships (5, record)

2002
2006
2010
2011
2018

MOST MW MBB TITLES

Current members

Rk.	Team	MW Titles
1.	► San Diego State	11
2.	New Mexico	8
3.	Nevada	3
	UNLV	3
	Wyoming	3
6.	Air Force	1
	Boise State	1
	Colorado State	1
	Fresno State	1

MOST MW MBB COACHING TITLES

Rk.	Team	MW Titles
1.	► Steve Fisher, San Diego State	10
2.	Steve Alford, New Mexico	6
3.	Dave Rose, Brigham Young	4
4.	Steve Cleveland, Brigham Young	3
	Eric Musselman, Nevada	3

SDSU CAREER LEADERS

POINTS

Rk.	Player	Years	GP	Points
1.	Brandon Heath	04-05-06-07	125	2,189
2.	Michael Cage	81-82-83-84	112	1,846
3.	Anthony Watson	83-84-85-86	110	1,735
4.	Chase Tapley	10-11-12-13	134	1,526
5.	Tony Pinkins	55-56-57	82	1,475

17.	Lorenzo Wade	07-08-09	92	1,200
18.	Will Connelly	75-76-77	82	1,188
	Von Jacobsen	69-70-71	78	1,188
20.	Jamaal Franklin	11-12-13	87	1,181
21.	D.J. Gay	08-09-10-11	140	1,178
22.	► Jeremy Hemsley	16-17-18-19	108	1,169
23.	Malik Pope	15-16-17-18	125	1,111

ASSISTS

Rk.	Player	Years	GP	Assists
1.	Tony Gwynn	78-79-80-81	107	590
2.	Richie Williams	06-07-08-09	127	479
3.	Chad Nelson	94-95-96-97	112	412
4.	Brandon Heath	04-05-06-07	125	394
5.	Mark Delsman	74-75-76-77	109	376

15.	Ray Leary	74-75-76	76	279
16.	Lorenzo Wade	07-08-09	92	275
17.	Mike Dodd	76-77-78-79	91	271
18.	Creon Dorsey	85-86	59	263
19.	Bryan Williams	88-89	48	243
20.	Michael Best	89-90	56	238
21.	► Jeremy Hemsley	16-17-18-19	108	218
22.	Tony Bland	02-03	63	213

THREE-POINT FIELD GOALS

Rk.	Player	Years	GP	3FGM
1.	Brandon Heath	04-05-06-07	125	281
2.	Tony Ross	87-88-89	85	270
3.	Chase Tapley	10-11-12-13	134	223
4.	D.J. Gay	08-09-10-11	140	219
5.	John Sharper	03-04-05-06	119	166
6.	Trey Kell	15-16-17-18	134	150
7.	Matt Shrigley	14-15-16-17	113	138
8.	Jason Richey	97-98	52	136
9.	Kyle Spain	06-07-08-09	115	130
10.	James Rahon	11-12-13	100	129
11.	► Jeremy Hemsley	16-17-18-19	108	125
12.	Chad Nelson	94-95-96-97	112	122

- First off, Hemsley is a member of the 1,000-point, 200 rebound, 200 assist club. In school history, there have been 33 players to score 1,000 points at San Diego State and 24 to record 200 rebounds, but in the Brian Dutcher/Steve Fisher era only nine players have reached the 1,000-200-200 club. The players to accomplish that since 1999-2000 are (listed chronologically): Tony Bland, Brandon Heath, Lorenzo Wade, D.J. Gay, Chase Tapley, Xavier Thames, Winston Shepard, Trey Kell and Hemsley.
- Hemsley has 1,169 points. That ranks 22nd on the school's all-time list (15 points shy of D.J. Gay in 21st place).
- Hemsley has 218 assists. That ranks 21st on the school's all-time list.
- Hemsley has 125 three-point field goals. That ranks 11th in school history (four shy of James Rahon in 10th place).
- Hemsley has played 2,876 minutes. That ranks 18th on the school's all-time list.
- Hemsley has 240 made free throws. That is tied for 20th on the school's all-time list.

TOUGH AT HOME

- San Diego State has advanced to the NCAA tournament seven of the last nine seasons and has a NIT national semifinalist appearance as well during that span. One reason for the success is that the Aztecs have been a very tough out as Viejas Arena.
 - Since the start of the 2009-10 campaign, San Diego State has the 11th-highest winning percentage in the country, amassing a 132-18 home record, winning 88.0 percent of its home games during that span.
- Here are a few tidbits on the recent home success.
- In its last 153 home games, San Diego State has compiled a 135-18 mark, including a 66-8 record against non-conference competition at Viejas.
 - Since the start of the 2012-13 campaign, the Aztecs are 87-14 at home, including a 41-7 record in non-conference home contests during that stretch (39-5 against non-top 25 non-conference foes).
 - The Aztecs are 33-6 in their last 39 non-conference home games.

PRESEASON MOUNTAIN WEST CONFERENCE POLL

- San Diego State has been picked second in the annual Mountain West preseason media poll.
- The preseason favorite, according to the media that regularly cover the conference, is Nevada, which won the 2017-18 regular-season title. The Wolf Pack earned 207 points and 18 first-place votes to finish in front of SDSU, the reigning Mountain West tournament champions who garnered 188 points and one first-place tally.
- The Aztecs won the MW tournament crown a season ago when they beat New Mexico in the final. The Lobos' run to the championship game set them up for a third-place finish in this year's preseason poll. UNM picked up 153 points to finish ahead of fourth-place Boise State (139 points) and fifth-place Fresno State (138).
- UNLV (6th; 122 points), Wyoming (7th; 88) and Colorado State (8th; 80) were the next three teams to fall in line behind the Bulldogs with Utah State (9th; 78), Air Force (10th; 42) and San José State (11th; 19) rounding out the poll.
- SDSU has finished either first or second in the Mountain West preseason poll and received at least one first-place vote in each of the last five years. It is also the 10th time in 20 seasons the Aztecs have been picked first or second in the poll. All 10 times, additionally, have occurred in the last 14 years.
- Despite being considered the second-best team in the league, San Diego State did not have a player voted to the preseason all-conference team or as one of the of-the-year award winners (player, freshman, newcomer).
- The Aztecs are set to return three of their top four scorers from last season (Devin Watson, Matt Mitchell, Jalen McDaniels) and four of their top six (Watson, Mitchell, McDaniels, Jeremy Hemsley) off a 2017-18 team that went 22-11, won their Mountain West-high 11th conference title and advanced to the NCAA tournament for the seventh time in the last nine years.

LAST TIME OUT

SAN DIEGO 73, SAN DIEGO STATE 61 (game 8)

Dec. 5, 2018 | Steve Fisher Court at Viejas Arena

- San Diego connected on seven three-point field goals after intermission and shot 56.0 percent after the break to overcome a halftime deficit and defeat San Diego State, 73-61.
- The Toreros snapped the Aztecs 11-game win streak in the series in games played indoors and won enemy ground for the first time since 2000.
- The Aztecs played stellar defense in the first half, limiting USD to 35.7 percent field goal shooting and 0-for-11 from beyond the arc. Despite the strong performance on that side of the floor, the Aztecs, which led by as many as nine points, only entered halftime with a seven-point lead.
- San Diego used a 16-5 run to open the second half to build a four-point advantage. The Aztecs took their final lead of the evening on a pair of free throws by sophomore Jordan Schakel with 10:57 to play.
- USD responded with a 10-0 run to take an eight-point advantage with 7:23 to play.
- The Aztecs made a final push, cutting the deficit to four points on a Devin Watson basket with 3:04 to play, but USD drew a foul late in the shot clock, converted two free throws and SDSU could draw no closer.
- San Diego State was led by Watson, who tallied a game-high 22 points and added three assists. Sophomore Matt Mitchell added 13 points, four rebounds and three assists for SDSU. McDaniels reached double-figures for a career-high ninth straight game with 12 points.
- USD, who had six different players make a three-point basket in the game, was led by Isaiah Pineiro with 21 points and five rebounds.

SDSU BROADCAST ROSTER

San Diego State at California | Berkeley, Calif. | Dec. 8, 2018



0
DEVIN WATSON

Guard
6-1, 183, Senior-1L
Oceanside, Calif.
Univ. of San Francisco

PPG: 16.6 RPG: 2.9 APG: 4.5
FG%: 46.9 3FG: 42.1 FT%: 76.0



2
ADAM SEIKO

Guard
6-3, 195, Freshman-RS
Boston, Mass.
Sierra Canyon High (Calif.)

PPG: 2.3 RPG: 0.6 APG: 0.5
FG%: 4/11 3FG: 3/7 FT%: 70.0



3
AGUEK AROP

Forward
6-6, 220, Freshman-HS
Omaha, Neb.
Omaha South High

PPG: 1.6 RPG: 3.0 APG: 0.6
FG%: 33.3 3FG: 0/3 FT%: 3/4



4
MICHAEL SOHIKISH

Guard
5-9, 160, Senior-SQ
San Diego, Calif.
University City High

PPG: 0.0 RPG: 0.0 APG: 0.3
FG%: 0/2 3FG: 0/1 FT%: 0/0



5
JALEN MCDANIELS

Forward
6-10, 195, Sophomore-1L
Federal Way, Wash.
Federal Way High

PPG: 14.3 RPG: 8.0 APG: 2.4
FG%: 45.2 3FG: 26.3 FT%: 67.6



11
MATT MITCHELL

Forward
6-6, 230, Sophomore-1L
Riverside, Calif.
Roosevelt High


PPG: 12.8 RPG: 4.0 APG: 1.9
FG%: 43.3 3FG: 31.3 FT%: 77.3



20
JORDAN SCHAKEL

Guard
6-6, 200, Sophomore-1L
Torrance, Calif.
Bishop Montgomery High

PPG: 8.6 RPG: 4.4 APG: 1.0
FG%: 47.5 3FG: 46.4 FT%: 94.7



23
ED CHANG

Forward
6-8, 215, Freshman-HS
Papillion, Neb.
Garfield High (Wash.)

PPG: 1.5 RPG: 0.3 APG: 0.3
FG%: 2/4 3FG: 2/4 FT%: 0/0



24
NOLAN NARAIN

Forward
6-10, 230, Junior-2L
Hamilton, Ontario, Canada
La Lumiere School (Ind.)


PPG: 3.9 RPG: 3.1 APG: 0.6
FG%: 66.7 3FG: 1/2 FT%: 60.0



31
NATHAN MENSAH

Forward
6-10, 225, Freshman-HS
Labadi, Accra, Ghana
Findlay Prep (Nev.)

PPG: 3.9 RPG: 5.5 APG: 0.5
FG%: 42.9 3FG: 0/0 FT%: 59.1



35
JOEL MENSAH

Forward
6-10, 215, Freshman-HS
Korle Gonno, Accra, Ghana
JSerra Catholic High (Calif.)

PPG: 1.8 RPG: 1.0 APG: 0.0
FG%: 3/10 3FG: 0/0 FT%: 3/4



42
JEREMY HEMSLEY

Guard
6-3, 195, Senior-3L
Rancho Cucamonga, Calif.
Damien High

PPG: 10.3 RPG: 2.5 APG: 2.1
FG%: 42.4 3FG: 30.0 FT%: 71.4



HEAD COACH
BRIAN DUTCHER

- 2nd season as head coach
- 20th year at SDSU
- 1989 NCAA champion
- 3 NCAA title game appearances
- 17 NCAA tournament appearances
- 11-time Mountain West champion



ASSISTANT COACH
ROD PALMER



ASSISTANT COACH
DAVE VELASQUEZ



ASSISTANT COACH
JAY MORRIS



ASST. TO HEAD COACH
MARK FISHER

2018-19 SAN DIEGO STATE ALPHABETICAL ROSTER

No.	Name	Pos.	Ht.	Wt.	Yr.	Exp.	Most Recent Div. I Season			Hometown (High School/Previous School)
							PPG	RPG	APG	
3	Aguek Arop	F	6-6	220	Fr.	HS	--	--	--	Omaha, Neb. (Omaha South High)
23	Ed Chang	F	6-8	215	Fr.	HS	--	--	--	Papillion, Neb. (Garfield High (Wash.))
13	Caleb Giordano	G	6-3	190	So.	JC	--	--	--	La Mesa, Calif. (Great Oak High/San Diego Miramar College)
42	Jeremy Hemsley	G	6-3	195	Sr.	3L	7.3	1.7	2.1	Rancho Cucamonga, Calif. (Damien High)
5	Jalen McDaniels	F	6-10	195	So.	1L	10.5	7.5	0.9	Federal Way, Wash. (Federal Way High)
35	Joel Mensah	F	6-10	215	Fr.	HS	--	--	--	Accra, Ghana (JSerra Catholic High (Calif.))
31	Nathan Mensah	F	6-10	225	Fr.	HS	--	--	--	Accra, Ghana (Findlay Prep (Nev.))
11	Matt Mitchell	F	6-6	240	So.	1L	10.5	4.0	1.7	Riverside, Calif. (Roosevelt High)
24	Nolan Narain	F	6-10	225	Jr.	2L	4.7	2.0	0.3	Hamilton, Ontario, Canada (La Lumiere School (Ind.))
20	Jordan Schakel	G	6-6	200	So.	1L	3.2	2.1	0.6	Torrance, Calif. (Bishop Montgomery High)
2	Adam Seiko	G	6-3	195	Fr.	RS	--	--	--	Boston, Mass. (Sierra Canyon High (Calif.))
4	Michael Sohikish	G	5-9	160	Sr.	SQ	0.7	0.2	0.2	San Diego, Calif. (University City High)
0	Devin Watson	G	6-1	183	Sr.	1L	12.2	2.6	3.8	Oceanside, Calif. (El Camino High/San Francisco)

2018-19 SAN DIEGO STATE NUMERICAL ROSTER

No.	Name	Pos.	Ht.	Wt.	Yr.	Exp.	Most Recent Div. I Season			Hometown (High School/Previous School)
							PPG	RPG	APG	
0	Devin Watson	G	6-1	183	Sr.	1L	12.2	2.6	3.8	Oceanside, Calif. (El Camino High/San Francisco)
2	Adam Seiko	G	6-3	195	Fr.	RS	--	--	--	Boston, Mass. (Sierra Canyon High (Calif.))
3	Aguek Arop	F	6-6	220	Fr.	HS	--	--	--	Omaha, Neb. (Omaha South High)
4	Michael Sohikish	G	5-9	160	Sr.	SQ	0.7	0.2	0.2	San Diego, Calif. (University City High)
5	Jalen McDaniels	F	6-10	195	So.	1L	10.5	7.5	0.9	Federal Way, Wash. (Federal Way High)
11	Matt Mitchell	F	6-6	240	So.	1L	10.5	4.0	1.7	Riverside, Calif. (Roosevelt High)
13	Caleb Giordano	G	6-3	190	So.	JC	--	--	--	La Mesa, Calif. (Great Oak High/San Diego Miramar College)
20	Jordan Schakel	G	6-6	200	So.	1L	3.2	2.1	0.6	Torrance, Calif. (Bishop Montgomery High)
23	Ed Chang	F	6-8	215	Fr.	HS	--	--	--	Papillion, Neb. (Garfield High (Wash.))
24	Nolan Narain	F	6-10	225	Jr.	2L	4.7	2.0	0.3	Hamilton, Ontario, Canada (La Lumiere School (Ind.))
31	Nathan Mensah	F	6-10	225	Fr.	HS	--	--	--	Accra, Ghana (Findlay Prep (Nev.))
35	Joel Mensah	F	6-10	215	Fr.	HS	--	--	--	Accra, Ghana (JSerra Catholic High (Calif.))
42	Jeremy Hemsley	G	6-3	195	Sr.	3L	7.3	1.7	2.1	Rancho Cucamonga, Calif. (Damien High)

Head Coach:

Brian Dutcher (Minnesota, 1982), Second Season (20th Season Overall at SDSU)

Assistant Coaches:

Rod Palmer (UC Irvine, 1990), First Season

David Velasquez (San Diego State, 2007), Sixth Season (17th Season Overall at SDSU)

Jay Morris (Cal State Dominguez Hills, 2010), First Season

Assistant to the Head Coach:

Mark Fisher (Michigan, 2001), Sixth Season (17th Season Overall at SDSU)

Assistant A.D.-Director of Operations:

Matt Soria (San Diego State, 2002), 12th Season (19th Season Overall at SDSU)

Director of Player Development:

JD Pollock (Kennesaw State, 2009), Second Season

ELIGIBLE IN 2019-20

No.	Name	Pos.	Ht.	Wt.	Yr.	Exp.	Most Recent Div. I Season			Hometown (High School/Previous School)
							PPG	RPG	APG	
22	Malachi Flynn	G	6-2	180	Jr.	TR	15.8	3.4	4.3	Tacoma, Wash. (Bellarmine Prep/Washington State)

PRONUNCIATIONS

Aguek Arop

uh-GWUK uh-rope

Jordan Schakel

Jordan SHACK-kull

Malachi Flynn

MAL-uh-ky Flynn

Adam Seiko

Adam SAY-ko

Michael Sohikish

Michael so-HE-kish



BRIAN DUTCHER

Head Coach • 27-13 record as head coach at San Diego State and overall

2nd Season • 20th Season Overall at SDSU • Minnesota, 1982

Brian Dutcher, a long-time San Diego State men's basketball assistant coach, is entering his second season as head coach after a first year in which he led the Aztecs to their Mountain West-high 11th conference title and back to the NCAA tournament for the first time since 2015. Dutcher, who took over the helm of the program following Steve Fisher's retirement announcement on April 11, 2017, was on The Mesa for all of Fisher's 18 seasons. He held the title of associate head coach/head coach in waiting for six years and is the program's 15th head coach.

Over the course of his time at San Diego State, Dutcher helped the Aztecs reach the postseason 14 times, including nine trips to the NCAA tournament, win a conference-best 11 Mountain West titles and record 13 seasons of at least 20 victories.

Since 2008-09, Dutcher and SDSU twice advanced to the NCAA Sweet 16 (2011, 2014) and NIT semifinal round (2009, 2016), won at least 25 games seven times and captured eight MW championships (five regular season, three tournament).

Dutcher arrived at SDSU shortly after Fisher was hired on March 26, 1999. In his first year in "America's Finest City," the Aztecs won only five games, but improved upon their win total from the season before. After that, San Diego State posted a 14-14 record in 2000-01, before winning the 2002 MW Championship, earning an NCAA tournament bid and finishing with a 21-12 record. The 2002-03 campaign saw SDSU receive an NIT invitation, which culminated in the program's first Division I postseason victory.

After helping attract the first McDonald's All-American to the 2002-03 squad, Dutcher assisted in securing the signatures of future starters and all-league performers Brandon Heath and Marcus Slaughter. The duo started their first two seasons on The Mesa, leading to the 2005-06 season that produced the school's first Mountain West regular-season and tournament title sweep.

The Aztecs advanced to the NCAA tournament and ultimately won a then-school-record 24 games. That appearance led to a string of 10 consecutive postseason berths.

From the 2006-07 campaign through 2008-09, San Diego State registered 20 or more wins and went to three straight NITs. In 2009, the Aztecs advanced to the NIT semifinals and broke the previous school record with 26 victories.

The run to the NIT semifinals was a springboard to the most successful run in SDSU basketball history. Led by future NBA first-round draft pick and NBA champion Kawhi Leonard, the 2009-10 Aztecs won the MW Championship, advanced to the NCAA tournament and fell four points shy of moving on to the second round before finishing with a 25-9 record.

The NCAA experience from the 2009-10 squad proved fruitful in 2010-11 when it returned all five starters, including Leonard, and a freshman named Jamaal Franklin, who would turn out to be a future MW Player of the Year and NBA draft selection. With Dutcher on staff, SDSU won its first 20 games of the year, shared the MW regular-season title and captured the MW tournament crown. The Aztecs moved on to the NCAA tournament as a No. 2 seed and won the program's first Division I NCAA tournament game. San Diego State, which was ranked as high as No. 4 and received first-place votes at one point in the season, advanced to the Sweet 16 and fell to the eventual national champion, finishing with a school-record 34 wins, a mark that still stands today. The Aztecs' also found themselves in the final top-25 polls, ranking sixth in the AP and 11th in the USA Today Coaches Poll.

Five months after SDSU's record-setting 2010-11 campaign, the University elevated Dutcher from associate head coach to associate head coach/head coach in waiting.

In his first season with his new title, Dutcher and the Aztecs advanced to the 2011-12 NCAA tournament as an at-large team and recorded 26 wins. The next season, SDSU was again an at-large selection to the 2013 NCAA tournament, moved on to the round of 32 for the second time in three years and finished with 23 victories.

Another NCAA Sweet 16 run was in the cards in Dutcher's third season as the head coach in waiting. The Aztecs opened the season by winning 21 of their first 22 games, including 20 in a row at one point, and were led by seniors Xavier Thames, who would become an NBA draft pick, and Josh Davis. SDSU won the program's second outright Mountain West regular-season title and later swept through two games in Spokane, Washington, to secure its second Sweet 16 appearance in four seasons. San Diego State compiled 31 wins and finished the season ranked 13th in the AP and 12th in the Coaches after rising to as high as fifth nationally in both polls.

The 2014-15 campaign saw the Aztecs spend their fifth straight season in the top 25. In the process of winning 27 games, San Diego State grabbed its second straight MW regular-season crown and earned an at-large invitation to the NCAA tournament where they defeated St. John's in the round of 64. One season later, the Aztecs found themselves in the NIT after winning the MW by three games with a 16-2 record. Nevertheless, San Diego State won three games and qualified for the NIT national semifinals, eventually logging 28 victories.

Last season, SDSU won six consecutive games to end the regular season and all three in the MW tournament to capture the program's 11th league crown to return to the NCAA tournament. Despite the NCAA first-round exit, SDSU finished the campaign with a 22-11 record, with the 22 wins representing the most by a first-year Aztec men's basketball head coach and the second-most among first-year coaches last season.

Before Dutcher arrived at San Diego State, he served as assistant coach and later associate head coach at Michigan under Fisher. He spent 10 seasons on the Wolverine staff, establishing himself as one of the nation's top assistant coaches. His first year in Ann Arbor was 1989 and resulted in a national title for Michigan as he assisted then-interim head coach Fisher on the bench.

The Bloomington, Minn., native led UM's recruiting efforts in 1990-91 when the Wolverines inked Juwan Howard, Ray Jackson, Jimmy King, Jalen Rose and Chris Webber. The "Fab Five" is considered perhaps the best recruiting class in NCAA history. Dutcher helped lead that group to nearly 100 wins, two berths in the NCAA championship game and a regional final over a four-year period. He was also on the Michigan staff for an NIT championship (1997).

Dutcher's recruiting prowess, however, was demonstrated by more than just the "Fab Five" haul. Michigan had the nation's top-ranked recruiting class in 1993-94 and in 1994-95, with a group that included Maurice Taylor and Jerod Ward. The accomplishment marked the first time that a university had the nation's top class in consecutive years, according to recruiting analyst Bob Gibbons.

Dutcher was born Oct. 30, 1959, in Alpena, Mich. He attended Jefferson High School in Bloomington, Minn., and went on to earn a bachelor's degree in physical education from Minnesota in 1982. While an undergraduate, he worked for his father, then-Gopher head coach Jim Dutcher. He then spent one season in the prep ranks at Apple Valley (Minn.) High School before becoming a graduate assistant at Illinois, where he earned his master's degree in physical education and athletic administration.

While in Champaign, Dutcher helped Lou Henson lead the Illini to a Big Ten championship, two appearances in the Sweet 16 and one regional final.

Dutcher's first full-time coaching job came at South Dakota State, where he spent three seasons helping turn around the Division II program before departing in 1988 for Michigan.

His final season in Ann Arbor ended with the Wolverines claiming the first-ever Big Ten Tournament championship.

Brian Dutcher Year-By-Year (Division I Only)

Year	School (Position)	Overall		Conference		Postseason; Championships
		W-L	Pct.	W-L	Pct.	
1988-89	Michigan (AC)	30-7	.811	12-6	.667	NCAA Champions
1989-90	Michigan (AC)	23-8	.742	12-6	.667	NCAA 2nd Round
1990-91	Michigan (AC)	14-15	.483	7-11	.389	NIT 1st Round
1991-92	Michigan (AC)	25-9	.735	11-7	.611	NCAA Runner-Up
1992-93	Michigan (AC)	31-5	.861	15-3	.833	NCAA Runner-Up
1993-94	Michigan (AC)	24-8	.750	13-5	.722	NCAA Regional Finalist
1994-95	Michigan (AC)	17-14	.548	11-7	.611	NCAA 1st Round
1995-96	Michigan (AC)	20-12	.625	10-8	.556	NCAA 1st Round
1996-97	Michigan (AC)	24-11	.686	9-9	.500	NIT Champions
1997-98	Michigan (AC)	25-9	.735	11-5	.688	NCAA 2nd Round; Big 10 Tournament
10 Seasons at UM		233-98	.704	111-67	.624	8 NCAs, 10 Postseason Appearances

Year	School (Position)	Overall		Conference		Postseason; Championships
		W-L	Pct.	W-L	Pct.	
1999-00	SDSU (Asst. HC)	5-23	.179	0-14	.000	
2000-01	SDSU (Asst. HC)	14-14	.500	4-10	.286	
2001-02	SDSU (Asst. HC)	21-12	.636	7-7	.500	NCAA 1st round; MW Tournament
2002-03	SDSU (Asst. HC)	16-14	.533	6-8	.429	NIT second round
2003-04	SDSU (Asst. HC)	14-16	.467	5-9	.357	
2004-05	SDSU (Asst. HC)	11-18	.379	4-10	.286	
2005-06	SDSU (Asst. HC)	24-9	.727	13-3	.813	NCAA 1st Round; MW RS, Tournament
2006-07	SDSU (Asst. HC)	22-11	.667	10-6	.625	NIT 2nd Round
2007-08	SDSU (Asst. HC)	20-13	.606	9-7	.563	NIT 1st Round
2008-09	SDSU (Asst. HC)	26-10	.722	11-5	.688	NIT Semifinals
2009-10	SDSU (Asst. HC)	25-9	.735	11-5	.688	NCAA 1st Round; MW Tournament
2010-11	SDSU (Asst. HC)	34-3	.919	14-2	.875	NCAA Sweet 16; MW RS, Tournament
2011-12	SDSU (HCiW)	26-8	.765	10-4	.714	NCAA 2nd Round; MW RS
2012-13	SDSU (HCiW)	23-11	.676	9-7	.563	NCAA 3rd Round
2013-14	SDSU (HCiW)	31-5	.861	16-2	.889	NCAA Sweet 16; MW RS
2014-15	SDSU (HCiW)	27-9	.750	14-4	.778	NCAA 3rd Round; MW Co-RS
2015-16	SDSU (HCiW)	28-10	.737	16-2	.889	NIT Semifinals; MW RS
2016-17	SDSU (HCiW)	19-14	.576	9-9	.500	
2017-18	SDSU (HC)	22-10	.686	11-7	.611	NCAA; MW Tournament
2018-19	SDSU (HC)	5-3	.625	0-0	.000	
19 Seasons at SDSU		413-222	.650	179-121	.597	9 NCAs, 14 Postseason Appearances

29-Season Career Totals	Overall		Conference		Postseason
	W-L	Pct.	W-L	Pct.	
	646-320	.669	290-188	.607	17 NCAs, 24 Postseason Appearances

SEASON / CAREER HIGHS

Points

Season 23 at Illinois State (12-1-18)
 Career 33 vs. Pepperdine (3-5-16)
 33 vs. Gonzaga (1-2-16)

Rebounds

Season 4 vs. (1/1) Duke (11-19-18)
 4 vs. Arkansas-Pine Bluff (11-6-18)
 Career 8 vs. Coppin State (12-18-15)

Assists

Season 8 vs. Texas Southern (11-14-18)
 Career 9 at Arizona State (11-14-17)

Field Goals

Season 9 vs. San Diego (12-5-18)
 Career 12 vs. Gonzaga (1-2-16)

Field Goals Attempted

Season 14 vs. San Diego (12-5-18)
 14 at Illinois State (12-1-18)
 14 vs. Xavier (11-20-18)
 Career 26 vs. Gonzaga (1-2-16)

Three-Point Field Goals

Season 6 vs. Arkansas-Pine Bluff (11-6-18)
 Career 6 vs. Arkansas-Pine Bluff (11-6-18)

Three-Point FG Attempted

Season 11 vs. Xavier (11-20-18)
 Career 12 vs. Gonzaga (1-2-16)

Free Throws

Season 7 vs. Xavier (11-20-18)
 Career 14 vs. UC Riverside (11-21-15)

Free Throws Attempted

Season 9 at Illinois State (12-1-18)
 Career 17 at Pacific (2-25-16)

Steals

Season 2 vs. Jackson State (11-27-18)
 2 vs. (1/1) Duke (11-19-18)
 Career 6 at Florida Gulf Coast (11-25-14)

Blocked Shots

Season
 Career

Minutes Played

Season 40 vs. San Diego (12-5-18)
 Career 42 vs. Santa Clara (2-6-16)
 42 vs. Gonzaga (1-2-16)



0 • DEVIN WATSON

GUARD • 6-1 • 183 • SENIOR - 1L
 OCEANSIDE, CALIF. (SAN FRANCISCO)

Big Notes

- 1 of 8 players in the nation to average at least 4.0 assists and 3.0 three-point field goals per game.
- Has scored or assisted on 41.5 percent over SDSU's field goals this year (45 field goals/36 assists: 81 of 195 field goals).
- Has four 20-point games on the season (SDSU has played eight games total).

NCAA Rankings (through Dec. 5)

- 48th in minutes per game (35:36), 59th in three-point field goals per game (3.00), 78th in three-point field goal percentage (.421), 79th in three-point field goals (24)

Mountain West Rankings (through Dec. 5)

- 3rd in minutes per game (35:36), 4th in assists per game (4.5), 4th in three-point field goals per game (3.00), 4th in three-point field goal percentage (.421), 4th in three-point field goal attempts (57), T-4th in three-point field goals (24), 5th in total minutes (284:49), T-5th in assists (36), 6th in field goal percentage (.469), 8th in points per game (16.6)

Quick Hits

- In his last 29 games, he has made 62-of-140 three-point attempts (44.3 percent).
- Reached double figures in 24 of the last 31 games (13.0 ppg; 403 points).
- In his last 31 games, he has 122 assists and 64 turnovers (1.91 ast./TO ratio).
- Averaging 3.9 assists in his last 15 games (58 assists, 32 turnovers).
- In 18 away/neutral games last season, he averaged 13.4 points (241 points).
- Has reached double figures in scoring in 25 of his last 31 road/neutral games.
- Has eight games of at least 25 points in his career.
- Has multiple assists in 43 of his last 50 games.

Season Highlights

- Leads SDSU in points (133), points per game (16.6), minutes (285 (No. 2 is 247)), assists (36), assists per game (4.5), field goals (45), field goal attempts (96), three-point field goals (24) and three-point field goal attempts (57).
- Has scored in double figures seven of the team's eight games (SDSU is 5-2 in those games), including four games with at least 20 points (3-1).
- Has three or more assists in seven of the team's eight games (5-2).
- Posted a team-high 20 points on 7-of-12 shooting in the opener against Arkansas-Pine Bluff... Made a career-high six three-pointers, going 6-for-10 from three-point range... Scored or assisted on 41.7 percentage of SDSU's field goals (10 of 24).
- Had 14 points and eight assists against Texas Southern... The eight assists were just one off a career high.
- Averaged 14.7 points and 3.7 assists at the Maui Jim Maui Invitational... At the Maui led the team in minutes played (104, 34.7), three-pointers (9), assists (11, 3.7) and steals (3, 1.0), while ranking second in points (44, 14.7)... Had a team-high 15 points (5-8 FG, 3-6 3FG) against No. 1/1 Duke in the opener... Recorded 21 points and a game-high seven assists, playing a season-high 39 minutes in the win vs. Xavier. Scored or assisted on 46.2 percent of SDSU's field goals (12 of 26).
- Scored a season and game-high 23 points with seven assists at Illinois State... It was his third 20-point game of the season, seventh as an Aztec and 26th of his career... Scored or assisted on 51.9 percent of SDSU's field goals (14 of 27).
- Had a game-high 22 points vs. San Diego, playing all 40 minutes for his second career time as an Aztec (other time was Nov. 30, 2017 at San Diego)... Scored or assisted on a remarkable 66.7 percent SDSU's field goals (12 of 18).

2018-19 GAME-BY-GAME STATISTICS

Opponent	GS	FG	3FG	FT	O-D-R	PF	TP	A	TO	B	S	MP
Arkansas-Pine Bluff	*	7-12	6-10	0-0	0-4-4	1	20	3	3	0	1	38
Texas Southern	*	5-12	1-4	3-4	0-2-2	1	14	8	3	0	0	32
vs. (1/1) Duke	*	5-8	3-6	202	1-3-4	3	15	3	3	0	2	34
vs. Xavier	*	5-14	4-11	7-8	1-2-3	1	21	7	3	0	1	39
vs. Iowa State	*	3-11	2-6	0-0	1-1-2	0	8	1	2	0	0	31
Jackson State	*	4-11	2-7	0-0	0-3-3	1	10	4	2	0	2	33
at Illinois State	*	7-14	3-7	6-9	0-3-3	1	23	7	4	0	0	38
San Diego	*	9-14	3-6	1-2	0-2-2	2	22	3	4	0	0	40
at California												
Cal State Dominguez Hills												
Brigham Young												
Brown												
CSUN												
at Boise State												
Wyoming												
at Air Force												
New Mexico												
at Fresno State												
UNLV												
Air Force												
at San Jose State												
at New Mexico												
Utah State												
at Colorado State												
Boise State												
Nevada												
at UNLV												
at Utah State												
San Jose State												
Fresno State												
at Nevada												

MISCELLANEOUS STATS / SAN DIEGO STATE RECORD

Category	2018-19 Season		Career	
	Games	SDSU W/L	Games	SDSU W/L
Double-Figure Scoring	7	5-2	72*	21-9
Double-Figure Assists	0	0-0	0	0-0
Double-Doubles	0	0-0	0	0-0
Lead SDSU in Scoring	4	2-2	13	8-5
Lead SDSU in Rebounding	0	0-0	0	0-0
Lead SDSU in Assists	6	4-2	18	10-8
20+ Point Games	4	3-1	27	6-2
15+ Point Games	5	3-2	41	9-5
5+ Assist Games	3	3-0	36	9-4
Consecutive Games	Current	Long		
Double-Figure Scoring	3	19		
With At Least 1 Assist	50	50		
Played 30 or More Minutes	11	19		

* - 42 double-digit scoring games came while at San Francisco.

▶ WATSON CAREER STATISTICS

Year	G-GS	Min.-Avg.	FG-FGA	Pct.	3P-3PA	Pct.	FT-FTA	Pct.	OR	DR	Reb	Avg.	PF-D	AT	TO	BS	ST	Pts	Avg.
14-15*	31-17	732-23.6	82-214	.383	16-64	.250	81-111	.730	13	39	52	1.7	58-2	78	59	0	31	261	8.4
15-16*	30-30	1,041-34.7	192-459	.418	65-186	.349	159-217	.733	9	65	74	2.5	53-2	146	89	0	27	608	20.3
17-18	33-33	1,031-31.2	130-319	.408	49-126	.389	95-126	.754	17	69	86	2.6	47-0	124	60	0	32	404	12.2
18-19	8-8	285-35.6	45-96	.469	24-57	.421	19-25	.760	3	20	23	2.9	10-0	36	24	0	6	133	16.6
Totals	102-88	3,089-30.3	449-1,088	.413	154-433	.356	354-479	.739	42	193	235	2.3	168-4	384	232	0	96	1,406	13.8

* - San Francisco

CAREER HIGHS

Points

Career 8 vs. (1/1) Duke (11-19-18)

Rebounds

Career 3 vs. Jackson State (11-27-18)

Assists

Career 2 vs. Xavier (11-20-18)

Field Goals

Career 2 vs. (1/1) Duke (11-19-18)

Field Goals Attempted

Career 2 vs. Iowa State (11-21-18)
2 vs. (1/1) Duke (11-19-18)
2 vs. Texas Southern (11-14-18)
2 vs. Arkansas-Pine Bluff (11-6-18)

Three-Point Field Goals

Career 2 vs. (1/1) Duke (11-19-18)

Three-Point FG Attempted

Career 2 vs. Iowa State (11-21-18)
2 vs. (1/1) Duke (11-19-18)

Free Throws

Career 3 vs. Jackson State (11-27-18)

Free Throws Attempted

Career 4 vs. Jackson State (11-27-18)
4 vs. (1/1) Duke (11-19-18)

Steals

Career 3 vs. Jackson State (11-27-18)

Blocked Shots

Career

Minutes Played

Career 16 vs. Iowa State (11-21-18)



2 • ADAM SEIKO

GUARD • 6-3 • 195 • FRESHMAN - RS
BOSTON, MASS. (SIERRA CANYON HIGH (CALIF.))

Quick Hits

- Pronounced SAY-ko.
- Made his collegiate debut against Arkansas-Pine Bluff in the opener on Nov. 6, scoring two points in 11 minutes.
- Redshirted last season.
- Rated a three-star player by Rivals at the time of his signing.
- Averaged 10.4 points (.430 3FG), 3.2 rebounds, 2.0 assists and 1.6 steals as a senior, according to MaxPreps.
- Helped SCHS to a 27-3 record (7-0 Gold Coast League), a No. 5 state ranking and a No. 15 national ranking in 2016-17, according to MaxPreps.

Season Highlights

- Is 3-for-7 (.429) from three-point range this season and 1-for-4 (.250) on two-point field goals.
- Has played at least 10 minutes in seven of the eight games this season.
- Scored his first career collegiate bucket - a runner in the lane - in his first career game against Arkansas-Pine Bluff, playing 11 minutes total off the bench.
- Scored 13 points (4.3 avg.) off the bench in the three games (most points off the bench for SDSU) at the Maui Jim Maui Invitational, going 3-for-5 (.600) from three-point range... Posted a career-high eight points (2-2 3PG, 2-4 FT) against No. 1/1 Duke.
- Recorded three steals against Jackson State after not recording one over his first 58 minutes this season across five games, while adding a career-high three rebounds.

2018-19 GAME-BY-GAME STATISTICS

Opponent	GS	FG	3FG	FT	O-D-R	PF	TP	A	TO	B	S	MP
Arkansas-Pine Bluff	1-2	0-1	0-0	0-0-0	0	2	0	0	0	0	0	11
Texas Southern	0-2	0-0	0-0	1-0-1	2	0	1	1	0	0	0	10
vs. (1/1) Duke	2-2	2-2	2-4	0-0-0	1	8	0	0	0	0	0	11
vs. Xavier	0-1	0-1	0-0	1-0-1	0	0	2	0	0	0	0	10
vs. Iowa State	1-2	1-2	2-2	0-0-0	1	5	0	1	0	0	0	16
Jackson State	0-0	0-0	3-4	0-3-3	1	3	1	1	0	3	3	15
at Illinois State	0-0	0-0	0-0	0-0-0	2	0	0	0	0	0	0	4
San Diego	0-2	0-1	0-0	0-0-0	1	0	0	0	0	1	1	11
at California												
Cal State Dominguez Hills												
Brigham Young												
Brown												
CSUN												
at Boise State												
Wyoming												
at Air Force												
New Mexico												
at Fresno State												
UNLV												
Air Force												
at San Jose State												
at New Mexico												
Utah State												
at Colorado State												
Boise State												
Nevada												
at UNLV												
at Utah State												
San Jose State												
Fresno State												
at Nevada												

MISCELLANEOUS STATS / SAN DIEGO STATE RECORD

Category	2018-19 Season	
	Games	SDSU W/L
Double-Figure Scoring	0	0-0
15-Point Games	0	0-0
Led SDSU in Scoring	0	0-0
Led SDSU in Rebounding	0	0-0
Led SDSU in Assists	0	0-0
Multiple Steals	1	1-0
One Turnover or Less	8	5-3
Consecutive Games	Current	Long
Consecutive Games Played	8	8
Scoring A Point	0	2
One Turnover or Less	8	8

► SEIKO CAREER STATISTICS

Year	G-GS	Min.-Avg.	FG-FGA	Pct.	3P-3PA	Pct.	FT-FTA	Pct.	OR	DR	Reb	Avg.	PF-D	AT	TO	BS	ST	Pts	Avg.
18-19	8-0	88-11.0	4-11	.364	3-7	.429	7-10	.700	2	3	5	0.6	8-0	4	3	0	4	18	2.3

CAREER HIGHS

Points

Career 7 at Illinois State (12-1-18)

Rebounds

Career 4 at Illinois State (12-1-18)
4 vs. Jackson State (11-27-18)
4 vs. (1/1) Duke (11-19-18)
4 vs. Texas Southern (11-14-18)

Assists

Career 2 vs. Jackson State (11-27-18)

Field Goals

Career 2 at Illinois State (12-1-18)

Field Goals Attempted

Career 4 at Illinois State (12-1-18)

Three-Point Field Goals

Career

Three-Point FG Attempted

Career 1 vs. San Diego (12-5-18)
1 vs. Jackson State (11-27-18)
1 vs. (1/1) Duke (11-19-18)

Free Throws

Career 3 at Illinois State (12-1-18)

Free Throws Attempted

Career 4 at Illinois State (12-1-18)

Steals

Career 1 vs. (1/1) Duke (11-19-18)

Blocked Shots

Career 1 vs. Jackson State (11-27-18)
1 vs. (1/1) Duke (11-19-18)

Minutes Played

Career 16 vs. San Diego (12-5-18)



3 • AGUEK AROP

FORWARD • 6-6 • 220 • FRESHMAN - HS
OMAHA, NEB. (OMAHA SOUTH PREP)

Quick Hits

- Pronounced uh-GWUK uh-ROPE.
- Made his collegiate debut in the 2018-19 opener against Arkansas Pine-Bluff.
- Named the 2016 Nebraska Gatorade Player of the Year after leading Omaha South Prep to a Class A state title and 28-1 record.
- In 2016-17, led Nebraska's Class A in points (17.1) and rebounds (9.8).
- Spent 2017-18 at The Skill Factory, a prep school outside of Atlanta, Ga., helping this team to a 44-6 record, averaging 21 points, 12 rebounds and four assists.

Season Highlights

- Has 21 rebounds on the season in just 80 minutes this season (10.5 rebounds per 40 minutes).
- Played nine minutes in the opener against Arkansas Pine-Bluff, his first career collegiate game.
- Had four rebounds and his first two points against Texas Southern before fouling out in 14 minutes.
- Grabbed four rebounds with his first career block and steal vs. No. 1/1 Duke at the Maui Jim Maui Invitational in eight minutes.
- Had four rebounds against Jackson State, while adding a career-high two assists.
- Had a career-high seven points and four rebounds in 12 minutes at Illinois State (entered the game with four points in 52 minutes of action on the season).

2018-19 GAME-BY-GAME STATISTICS

Opponent	GS	FG	3FG	FT	O-D-R	PF	TP	A	TO	B	S	MP
Arkansas-Pine Bluff	0-0	0-0	0-0	1-1-2	1	0	0	0	0	0	0	9
Texas Southern	1-1	0-0	0-0	1-3-4	5	2	0	3	0	0	0	14
vs. Duke	1-3	0-1	0-0	0-4-4	1	2	0	0	1	1	1	8
vs. Xavier	Did Not Play-CD											
vs. Iowa State	0-1	0-0	0-0	0-1-1	1	0	1	0	0	0	0	8
Jackson State	0-1	0-1	0-0	0-4-4	1	0	2	1	1	0	0	13
at Illinois State	2-4	0-0	3-4	4-0-4	1	7	0	1	0	0	0	12
San Diego	0-2	0-1	0-0	1-1-2	1	0	1	1	0	0	0	16
at California												
Cal State Dominguez Hills												
Brigham Young												
Brown												
CSUN												
at Boise State												
Wyoming												
at Air Force												
New Mexico												
at Fresno State												
UNLV												
Air Force												
at San Jose State												
at New Mexico												
Utah State												
at Colorado State												
Boise State												
Nevada												
at UNLV												
at Utah State												
San Jose State												
Fresno State												
at Nevada												

MISCELLANEOUS STATS / SAN DIEGO STATE RECORD

Category	2018-19 Season Games	SDSU W/L
Double-Figure Scoring	0	0-0
Double-Doubles	0	0-0
10-Rebounding Games	0	0-0
Led SDSU in Scoring	0	0-0
Led SDSU in Rebounding	0	0-0
Led SDSU in Assists	0	0-0
Multiple Steals	0	0-0
One Turnover or Less	5	2-3
Consecutive Games	Current	Long
Consecutive Games Played	4	4
Without Fouling Out	5	5
Scoring A Point	0	2
One Turnover or Less	5	5

▶ AROP CAREER STATISTICS

Year	G-GS	Min.-Avg.	FG-FGA	Pct.	3P-3PA	Pct.	FT-FTA	Pct.	OR	DR	Reb	Avg.	PF-D	AT	TO	BS	ST	Pts	Avg.
18-19	7-0	80-11.4	4-12	.333	0-3	.000	3-4	.750	7	14	21	3.0	11-1	4	6	2	1	11	1.6

SEASON / CAREER HIGHS

Points

Season
Career 4 vs. SD Christian (11-10-17)

Rebounds

Season
Career 1 vs. Eastern Illinois (11-20-17)
1 vs. SD Christian (11-10-17)

Assists

Season 1 vs. Jackson State (11-27-18)
Career 1 vs. Jackson State (11-27-18)
1 vs. Colorado State (1-24-18)
1 vs. Sacramento State (11-23-17)

Field Goals

Season
Career 1 vs. San José State (1-9-18)
1 vs. SD Christian (11-10-17)

Field Goals Attempted

Season 2 vs. Texas Southern (11-14-18)
Career 2 vs. Texas Southern (11-14-18)
2 vs. Colorado State (1-24-18)

Three-Point Field Goals

Season
Career

Three-Point FG Attempted

Season 1 vs. Texas Southern (11-14-18)
Career 2 vs. Colorado State (1-24-18)

Free Throws

Season
Career 2 vs. SD Christian (11-10-17)

Free Throws Attempted

Season
Career 2 vs. Bradley (12-3-17)
2 vs. SD Christian (11-10-17)

Steals

Season 1 vs. (1/1) Duke (11-19-18)
Career 1 vs. (1/1) Duke (11-19-18)
1 vs. San José State (1-9-18)
1 vs. Sacramento State (11-23-17)

Blocked Shots

Season
Career

Minutes Played

Season 3 vs. Jackson State (11-27-18)
3 vs. Texas Southern (11-14-18)
Career 6 vs. Sacramento State (11-23-17)



4 • MICHAEL SOHIKISH

GUARD • 5-9 • 160 • SENIOR - SQ
SAN DIEGO, CALIF. (UNIVERSITY CITY HIGH)

Quick Hits

- Pronounced so-HE-kish.
- Former team manager.
- Played in 11 games last season and in 15 for his career.
- Has just three turnovers in 36 career minutes of action.
- Named team co-captain for the Centurions and was a San Diego Union-Tribune All-Academic Team selection in 2013 and 2014.
- Led University City in scoring his final two seasons.
- During his senior season in 2014, he helped the Centurions to a 15-12 record, which was a seven-win improvement over the year before, while averaging 13.6 points, 5.6 assists and 2.1 steals.

Season Highlights

- Played the final two minutes of the game in the opener against Arkansas Pine-Bluff without recording a stat.
- Missed a pair of field goals in three minutes against Texas Southern.
- Had a steal in one minute of action vs. No. 1/1 Duke at the Maui Jim Maui Invitational.
- Recorded an assist in three minutes vs. Jackson State.

2018-19 GAME-BY-GAME STATISTICS

Opponent	GS	FG	3FG	FT	O-D-R	PF	TP	A	TO	B	S	MP
Arkansas-Pine Bluff	0-0	0-0	0-0	0-0-0	0	0	0	0	0	0	0	2
Texas Southern	0-2	0-1	0-0	0-0-0	0	0	0	0	0	0	0	3
vs. Duke	0-0	0-0	0-0	0-0-0	0	0	0	0	0	0	1	1
vs. Xavier	Did Not Play-CD											
vs. Iowa State	Did Not Play-CD											
Jackson State	0-0	0-0	0-0	0-0-0	0	0	1	1	0	0	0	3
at Illinois State	Did Not Play-CD											
San Diego	Did Not Play-CD											
at California												
Cal State Dominguez Hills												
Brigham Young												
Brown												
CSUN												
at Boise State												
Wyoming												
at Air Force												
New Mexico												
at Fresno State												
UNLV												
Air Force												
at San Jose State												
at New Mexico												
Utah State												
at Colorado State												
Boise State												
Nevada												
at UNLV												
at Utah State												
San Jose State												
Fresno State												
at Nevada												

MISCELLANEOUS STATS / SAN DIEGO STATE RECORD

Category	2018-19 Season		Career	
	Games	SDSU W/L	Games	SDSU W/L
Double-Figure Scoring	0	0-0	0	0-0
Led SDSU in Scoring	0	0-0	0	0-0
Led SDSU in Rebounding	0	0-0	0	0-0
Led SDSU in Assists	0	0-0	0	0-0
Multiple Steals	0	0-0	0	0-0
One Turnover or Less	4	3-1	15	13-2
Consecutive Games	Current	Long		
Consecutive Games Played	0	5		
Without Fouling Out	15	15		
Scoring A Point	0	1		
One Turnover or Less	15	15		

► SOHIKISH CAREER STATISTICS

Year	G-GS	Min.-Avg.	FG-FGA	Pct.	3P-3PA	Pct.	FT-FTA	Pct.	OR	DR	Reb	Avg.	PF-D	AT	TO	BS	ST	Pts	Avg.
17-18	11-0	27-2.5	3-9	.333	0-4	.000	2-4	.500	0	2	2	0.2	3-0	2	2	0	2	8	0.7
18-19	4-0	9-2.3	0-2	.000	0-1	.000	0-0	.000	0	0	0	0.0	0-0	1	1	0	1	0	0.0
Totals	15-0	36-2.4	3-11	.273	0-5	.000	2-4	.500	0	2	2	0.1	3-0	3	3	0	3	8	0.5

SEASON / CAREER HIGHS

Points

Season 26 vs. Xavier (11-20-18)
Career 26 vs. Xavier (11-20-18)

Rebounds

Season 15 at Illinois State (12-1-18)
Career 15 at Illinois State (12-1-18)

Assists

Season 5 vs. Arkansas-Pine Bluff (11-6-18)
Career 5 vs. Arkansas-Pine Bluff (11-6-18)

Field Goals

Season 9 vs. Xavier (11-20-18)
Career 9 vs. Xavier (11-20-18)

Field Goals Attempted

Season 14 at Illinois State (12-1-18)
14 vs. Iowa State (11-21-18)
14 vs. Xavier (11-21-18)
Career 14 at Illinois State (12-1-18)
14 vs. Iowa State (11-21-18)
14 vs. Xavier (11-21-18)
14 vs. UNLV (2-17-18)

Three-Point Field Goals

Season 3 vs. Xavier (11-20-18)
Career 3 vs. Xavier (11-20-18)

Three-Point FG Attempted

Season 5 vs. Xavier (11-20-18)
Career 5 vs. Xavier (11-20-18)

Free Throws

Season 6 vs. San Diego (12-5-18)
Career 10 at San José State (2-24-18)

Free Throws Attempted

Season 8 vs. San Diego (12-5-18)
8 vs. Xavier (11-20-18)
Career 12 vs. Houston (3-15-18)

Steals

Season 3 vs. Texas Southern (11-14-18)
3 vs. Arkansas-Pine Bluff (11-6-18)
Career 4 vs. San José State (1-9-18)

Blocked Shots

Season 3 vs. Xavier (11-20-18)
Career 3 vs. Xavier (11-20-18)
3 at San José State (2-24-18)

Minutes Played

Season 39 at Illinois State (12-1-18)
Career 39 at Illinois State (12-1-18)



5 • JALEN MCDANIELS

FORWARD • 6-10 • 195 • SOPHOMORE - 1L
FEDERAL WAY, WASH. (FEDERAL WAY HIGH)

Big Note

- Currently, McDaniels is averaging 14.3 points and 8.0 rebounds per game. No SDSU player has averaged 14 points and eight rebounds since Jamaal Franklin during the 2012-13 campaign (17.0 ppg, 9.5 rpg). Only five Aztec players have done it in the last 22 seasons (Jamaal Franklin, Randy Holcomb, Kawhi Leonard, Aeric Sanders, Marcus Slaughter (twice)).

Mountain West Rankings (through Dec. 5)

- 6th in rebounds (64), T-6th in offensive rebounds per game (2.3), 7th in rebounds per game (8.0), 8th in defensive rebounds per game (5.8), T-8th in double-doubles (1)

Quick Hits

- Tested the NBA waters last year, ultimately pulling his name from the draft on the last day.
- One of only four freshmen in the country last season to average 10.5 points, 7.5 rebounds and shoot 58 percent or better from the field.
- Led the team last season in points, rebounding, field-goal percentage and free throw percentage in conference games only.
- Had a team-high nine double-doubles last season as a redshirt freshman.
- Averaged 10.7 points, 8.0 rebounds and 2.0 assists, and shot 60.0 percent from the floor and 80.0 percent from the free-throw line at the 2018 MW tournament.
- Named MW Player of the Week on Feb. 19, 2018, after averaging 17.0 points, 8.0 rebounds, 2.0 assists and 1.5 steals, while shooting 60.9 percent from the field (14-23) and 75.0 percent from the free-throw line (6-8) in wins over Wyoming and UNLV.
- Posted two double-digit rebounding performances in the first nine games of his career. It was the most by an Aztec freshman since Kawhi Leonard had three in the first nine games of his career back in 2009-10.
- Committed one turnover or less in all but nine games last season.
- In his last 34 games he has connected on 159-of-282 field-goal attempts (56.4 percent), while averaging 12.6 points and 8.2 rebounds (430 points, 278 rebounds).
- Is averaging 14.7 points and 8.1 rebounds over his last nine games (132 points, 73 rebounds).

Season Highlights

- Leads the team in offensive rebounds (18), defensive rebounds (46), total rebounds (64) and rebounds per game (8.0).
- Has led the team in rebounding in seven of the eight games this season.
- Has scored in double figures in all eight games this season and nine straight dating back to last season.
- Has at least 10 points and seven rebounds in six of the eight games this season.
- Had a big opening night against Arkansas Pine-Bluff, scoring 15 points to go along with nine rebounds, a career-high five assists and three steals... Became just the fourth Aztec since the 1996-97 season to finish a game with at least 15 points, 9 rebounds, 5 assists and 3 steals (also Jamaal Franklin vs. Redlands on Dec. 30, 2011, Chase Tapley vs. Bryant on Nov. 11, 2011 and Kawhi Leonard vs. Wichita State on Dec. 4, 2010)... Ended up leading the team in rebounds (9), assists (5) and steals (3).
- Averaged 15.7 points, 6.7 rebounds and 1.7 blocks at the Maui Jim Maui Invitational, leading the team in each category... Scored a career-high 26 points (9-14 FG, 3-5 3FG, 5-8 FT) with eight rebounds and a career-high-tying three blocked shots in SDSU's 19-point come-from-behind victory vs. Xavier... Became the third Aztec since the 1996-97 season (fourth time overall) with at least 25 points, eight rebounds and three blocked shots in the same game (also Jamaal Franklin twice, Randy Holcomb once)... Made a career-high 3 three-pointers in the Xavier game after entering the game with just six for his career.
- Posted his first double-double of the season (10th of his career) with 12 points and 15 rebounds at Illinois State.

2018-19 GAME-BY-GAME STATISTICS

Opponent	GS	FG	3FG	FT	O-D-R	PF	TP	A	TO	B	S	MP
Arkansas-Pine Bluff	*	5-11	1-2	4-6	4-5-9	3	15	5	1	0	3	27
Texas Southern	*	5-12	1-2	3-4	2-7-9	4	14	1	3	0	3	23
vs. Duke	*	3-9	0-0	5-7	1-4-5	3	11	3	3	2	0	30
vs. Xavier	*	9-14	3-5	5-8	2-6-8	2	26	1	3	3	0	36
vs. Iowa State	*	5-14	0-3	0-1	2-5-7	4	10	1	1	0	0	27
Jackson State	*	6-10	0-2	2-2	1-2-3	2	14	4	7	0	1	26
at Illinois State	*	6-14	0-2	0-1	5-10-15	3	12	2	1	0	1	39
San Diego	*	3-9	0-3	6-8	1-7-8	5	12	2	4	0	0	29
at California												
Cal State Dominguez Hills												
Brigham Young												
Brown												
CSUN												
at Boise State												
Wyoming												
at Air Force												
New Mexico												
at Fresno State												
UNLV												
Air Force												
at San Jose State												
at New Mexico												
Utah State												
at Colorado State												
Boise State												
Nevada												
at UNLV												
at Utah State												
San Jose State												
Fresno State												
at Nevada												

MISCELLANEOUS STATS / SAN DIEGO STATE RECORD

Category	2018-19 Season		Career	
	Games	SDSU W/L	Games	SDSU W/L
Double-Figure Scoring	8	5-3	28	20-8
15-Point Games	2	2-0	12	10-2
Double-Doubles	1	1-0	10	9-1
10-Rebounding Games	1	1-0	12	10-2
15-Rebounding Games	1	1-0	1	1-0
Led SDSU in Scoring	1	1-0	10	8-2
Led SDSU in Rebounding	7	4-3	25	20-5
Led SDSU in Assists	3	2-1	3	2-1
Multiple Steals	2	2-0	10	8-2
One Turnover or Less	3	2-1	26	19-7
Consecutive Games	Current	Long		
Double-Figure Scoring	9	9		
Double-Figure Rebounding	0	2		
Consecutive Games Played	41	41		
Without Fouling Out	0	24		
One Turnover or Less	0	11		
With Multiple Steals	0	4		
With a Three-Pointer	0	3		

► MCDANIELS CAREER STATISTICS

Year	G-GS	Min.-Avg.	FG-FGA	Pct.	3P-3PA	Pct.	FT-FTA	Pct.	OR	DR	Reb	Avg.	PF-D	AT	TO	BS	ST	Pts	Avg.
17-18	33-21	815-24.7	126-215	.586	4-19	.211	89-113	.788	74	174	248	7.5	77-1	29	36	19	27	345	10.5
18-19	8-8	237-29.6	42-93	.452	5-19	.263	25-37	.676	18	46	64	8.0	26-1	19	23	5	8	114	14.3
Totals	41-29	1,052-25.7	168-308	.545	9-38	.237	114-150	.760	92	220	312	7.6	103-2	48	59	24	35	459	11.2

SEASON / CAREER HIGHS

Points

Season 21 vs. Texas Southern (11-14-18)
 Career 31 vs. Eastern Illinois (11-20-17)

Rebounds

Season 6 vs. Jackson State (11-27-18)
 6 vs. Iowa State (11-21-18)
 Career 9 vs. Washington State (11-26-17)

Assists

Season 4 vs. Arkansas-Pine Bluff (11-6-18)
 Career 6 vs. California (12-9-17)

Field Goals

Season 7 vs. Texas Southern (11-14-18)
 Career 10 vs. Eastern Illinois (11-20-17)

Field Goals Attempted

Season 14 vs. Texas Southern (11-14-18)
 Career 14 vs. Texas Southern (11-14-18)
 14 vs. Eastern Illinois (11-20-17)

Three-Point Field Goals

Season 3 vs. Jackson State (11-27-18)
 Career 7 vs. Eastern Illinois (11-20-17)

Three-Point FG Attempted

Season 6 vs. Jackson State (11-27-18)
 Career 11 vs. Eastern Illinois (11-20-17)

Free Throws

Season 8 vs. San Diego (12-5-18)
 Career 8 vs. San Diego (12-5-18)

Free Throws Attempted

Season 10 vs. San Diego (12-5-18)
 Career 10 vs. San Diego (12-5-18)

Steals

Season 1 at Illinois State (12-1-18)
 1 vs. Jackson State (11-27-18)
 1 vs. Iowa State (11-21-18)
 1 vs. (1/1) Duke (11-19-18)
 1 vs. Texas Southern (11-14-18)
 1 vs. Arkansas-Pine Bluff (11-6-18)
 Career 3 vs. Nevada (3-9-18)
 3 vs. Boise State (2-27-18)
 3 vs. UNLV (2-17-18)
 3 vs. Eastern Illinois (11-20-17)

Blocked Shots

Season 1 vs. Jackson State (11-27-18)
 1 vs. Xavier (11-20-18)
 Career 3 vs. Air Force (2-3-18)

Minutes Played

Season 35 vs. San Diego (12-5-18)
 Career 36 vs. Gonzaga (12-21-17)



11 • MATT MITCHELL

FORWARD • 6-6 • 240 • SOPHOMORE - 1L
 RIVERSIDE, CALIF. (ROOSEVELT HIGH)

Quick Hits

- Started 32 games as a true freshman, including 31 straight to end the year.
- Tied Devin Watson for the team lead in three-point field goals (49) last season.
- Returns as the team's second-leading scorer (10.5 points; tied with Jalen McDaniels).
- Last 17 games: 64-134 FG (47.8 percent).
- Has made 100 of his last 208 field-goal attempts (48.1 percent) over his last 24 games and 63-for-104 from two-point range (60.6 percent).
- Has at least one steal in 25 of his last 33 games (36 steals).
- Made at least one three-point field goal in 30 of his last 38 games.
- Entered the Eastern Illinois game (Nov. 20, 2017) having made just two of his first 18 shots (0-10 3FG) on the season before going for 31 points (10-14 FG, 7-11 3FG) in 29 minutes.

Season Highlights

- Has reached double digits in scoring in six of the team's eight games this season and at least nine points in all eight games.
- Has at least one three-pointer in six of eight games this year and multiple three-pointers in three games.
- Had 10 points, five rebounds and four assists in the opener against Arkansas Pine-Bluff, knocking down a pair of three-pointers.
- Led the team in scoring with 21 points, five rebounds and three assists vs. Texas Southern in just 22 minutes.
- Averaged 11.3 points per game while making 13 of 14 free-throws (.929) at the Maui Jim Maui Invitational... Led the team with 14 points, while adding six rebounds, against Iowa State in the fifth-place game.
- Had a game-high-tying 15 points with six rebounds and three assists vs. Jackson State, making 3 of 6 three-pointers.
- Scored 13 points against San Diego, buoyed by an 8-for-10 outing from the free-throw line... Both the eight made free-throws and 10 attempts were career highs.

2018-19 GAME-BY-GAME STATISTICS

Opponent	GS	FG	3FG	FT	O-D-R	PF	TP	A	TO	B	S	MP
Arkansas-Pine Bluff	*	3-9	2-5	2-2	1-4-5	1	10	4	4	0	1	29
Texas Southern	*	7-14	1-5	6-9	0-5-5	1	21	3	1	0	1	22
vs. Duke	*	3-9	0-4	5-6	1-2-3	4	11	0	2	0	1	27
vs. Xavier	*	3-5	1-3	2-2	0-1-1	3	9	1	1	1	0	15
vs. Iowa State	*	3-7	2-4	6-6	1-5-6	2	14	0	1	0	1	28
Jackson State	*	5-10	3-6	2-2	2-4-6	0	15	3	1	1	1	25
at Illinois State	*	3-9	0-4	3-7	1-1-2	4	9	1	2	0	1	20
San Diego	*	2-4	1-1	8-10	1-3-4	5	13	3	1	0	0	35
at California												
Cal State Dominguez Hills												
Brigham Young												
Brown												
CSUN												
at Boise State												
Wyoming												
at Air Force												
New Mexico												
at Fresno State												
UNLV												
Air Force												
at San Jose State												
at New Mexico												
Utah State												
at Colorado State												
Boise State												
Nevada												
at UNLV												
at Utah State												
San Jose State												
Fresno State												
at Nevada												

MISCELLANEOUS STATS / SAN DIEGO STATE RECORD

Category	2018-19 Season		Career	
	Games	SDSU W/L	Games	SDSU W/L
Double-Figure Scoring	6	3-3	26	15-11
15-Point Games	2	2-0	8	7-1
20-Point Games	1	1-0	3	3-0
Led SDSU in Scoring	3	2-1	9	6-3
Led SDSU in Rebounding	0	0-0	3	1-2
Led SDSU in Assists	1	0-1	4	1-3
Multiple Steals	0	0-0	10	9-1
One Turnover or Less	4	3-1	14	9-5
Consecutive Games	Current	Long		
Double-Figure Scoring	1	5		
Consecutive Games Played	41	41		
Without Fouling Out	0	14		
With A Steal	0	9		
One Turnover or Less	0	3		

► MITCHELL CAREER STATISTICS

Year	G-GS	Min.-Avg.	FG-FGA	Pct.	3P-3PA	Pct.	FT-FTA	Pct.	OR	DR	Reb	Avg.	PF-D	AT	TO	BS	ST	Pts	Avg.
17-18	33-32	874-26.5	116-258	.450	49-137	.358	65-85	.765	24	107	131	4.0	82-3	57	66	8	36	346	10.5
18-19	8-8	201-25.1	29-67	.433	10-32	.313	34-44	.773	7	25	32	4.0	20-1	15	13	2	6	102	12.8
Totals	41-40	1,075-26.2	145-325	.446	59-169	.349	99-129	.767	31	132	163	4.0	102-4	72	79	10	42	448	10.9

SEASON / CAREER HIGHS

Points

Season 16 vs. Texas Southern (11-14-18)
 Career 16 vs. Texas Southern (11-14-18)

Rebounds

Season 7 at Illinois State (12-1-18)
 7 vs. Texas Southern (11-14-18)
 Career 7 at Illinois State (12-1-18)
 7 vs. Texas Southern (11-14-18)
 7 vs. Washington State (11-26-17)

Assists

Season 2 vs. Iowa State (11-21-18)
 2 vs. Arkansas-Pine Bluff (11-6-18)
 Career 2 vs. Iowa State (11-21-18)
 2 vs. Arkansas-Pine Bluff (11-6-18)
 2 vs. UNLV (2-17-18)
 2 vs. Wyoming (2-14-18)
 2 vs. Colorado State (1-24-18)
 2 vs. San José State (1-9-18)
 2 vs. Washington State (11-26-17)

Field Goals

Season 5 vs. Jackson State (11-27-18)
 5 vs. Xavier (11-20-18)
 Career 5 vs. Jackson State (11-27-18)
 5 vs. Xavier (11-20-18)
 5 vs. Wyoming (2-14-18)

Field Goals Attempted

Season 7 vs. Xavier (11-20-18)
 Career 7 vs. Xavier (11-20-18)
 7 vs. San José State (1-9-18)
 7 vs. Sacramento State (11-23-17)

Three-Point Field Goals

Season 3 vs. Xavier (11-20-18)
 3 vs. Texas Southern (11-14-18)
 Career 4 vs. Wyoming (2-14-18)

Three-Point FG Attempted

Season 5 vs. Iowa State (11-21-18)
 5 vs. Xavier (11-20-18)
 Career 5 vs. Iowa State (11-21-18)
 5 vs. Xavier (11-20-18)
 5 vs. UNLV (2-17-18)
 5 vs. Wyoming (2-14-18)
 5 vs. Air Force (2-3-18)
 5 vs. McNeese (11-17-17)

Free Throws

Season 7 vs. Texas Southern (11-14-18)
 Career 7 vs. Texas Southern (11-14-18)

Free Throws Attempted

Season 7 vs. Texas Southern (11-14-18)
 Career 7 vs. Texas Southern (11-14-18)

Steals

Season 4 vs. Jackson State (11-27-18)
 Career 4 vs. Jackson State (11-27-18)

Blocked Shots

Season 1 vs. Texas Southern (11-14-18)
 Career 1 vs. Texas Southern (11-14-18)
 1 at New Mexico (1-20-18)
 1 at Wyoming (12-27-17)
 1 vs. McNeese (11-17-17)

Minutes Played

Season 31 vs. Xavier (11-20-18)
 Career 31 vs. Xavier (11-20-18)



20 • JORDAN SCHAKEL

GUARD • 6-6 • 200 • SOPHOMORE - 11
 TORRANCE, CALIF. (BISHOP MONTGOMERY HIGH)

Big Notes

- Is 1 of 8 players in the country who is shooting at least 47.5 percent from the floor, 92.5 percent from the free-throw line and 45.0 percent from three-point range (min. 40 field goal attempts).
- Is tied for 11th in the country in free-throw percentage (.947, min. 19 free-throw attempts), having made his first 16 before missing his last attempt.

Quick Hits

- One of four players to see action in all 33 games last season.
- Made 27 three-pointers in 33 games last season.
- Has just 14 turnovers in 652 minutes for his career (0.86 turnovers per 40 minutes).
- One turnover or less in 34 straight games (526 minutes).

Season Highlights

- Leads the Aztecs in three-point field goal percentage (.464, 13-for-28) and free-throw percentage (.947, 18-for-19).
- Earned his first career start in the opener against Arkansas-Pine Bluff, recording seven points, five rebounds, two assists and a steal in a then career-high 28 minutes, going 4-for-4 from the free-throw line.
- Followed with a career-high 16 points and seven rebounds in 25 minutes against Texas Southern... Became just the second Aztec to record at least 3 three-pointers, 7 rebounds and a perfect outing from the free-throw line (7-for-7) since the 1996-97 season (also Jamaal Franklin on March 16, 2012 vs. North Carolina State in the NCAA Tournament).
- Averaged 8.7 points and 3.3 rebounds per game at the Maui Jim Maui Invitational, making 6-of-14 three-pointers (.429)... His best game was against Xavier, when he scored 13 points to go along with five rebounds, going 5-for-7 from the field and 3-for-5 from three-point range.
- Came up with 15 points (5-for-6 FG, 2-for-3 3FG, 3-for-4 FT) and a career-high four steals against Jackson State (had two steals entering the game in his first 132 minutes of the season)... Missed his final free-throw attempt after making his first three, snapping his streak of 16 straight makes to start the season.

2018-19 GAME-BY-GAME STATISTICS

Opponent	GS	FG	3FG	FT	O-D-R	PF	TP	A	TO	B	S	MP
Arkansas-Pine Bluff	*	1-6	1-4	4-4	1-4-5	1	7	2	1	0	1	28
Texas Southern	*	3-4	3-3	7-7	2-5-7	3	16	0	0	1	1	25
vs. Duke	*	1-5	1-4	2-2	2-2-4	4	5	1	1	0	0	26
vs. Xavier	*	5-7	3-5	0-0	0-5-5	5	13	1	1	0	0	31
vs. Iowa State	*	3-6	2-5	0-0	0-1-1	4	8	2	1	0	0	22
Jackson State	*	5-6	2-3	3-4	1-1-2	3	15	1	1	0	4	26
at Illinois State	*	1-3	1-2	0-0	0-7-7	5	3	0	0	0	0	25
San Diego	*	0-3	0-2	2-2	1-3-4	5	2	1	0	0	0	14
at California												
Cal State Dominguez Hills												
Brigham Young												
Brown												
CSUN												
at Boise State												
Wyoming												
at Air Force												
New Mexico												
at Fresno State												
UNLV												
Air Force												
at San Jose State												
at New Mexico												
Utah State												
at Colorado State												
Boise State												
Nevada												
at UNLV												
at Utah State												
San Jose State												
Fresno State												
at Nevada												

MISCELLANEOUS STATS / SAN DIEGO STATE RECORD

Category	2018-19 Season		Career	
	Games	SDSU W/L	Games	SDSU W/L
Double-Figure Scoring	3	3-0	4	4-0
15-Point Games	2	2-0	2	2-0
Led SDSU in Scoring	1	1-0	1	1-0
Led SDSU in Rebounding	0	0-0	0	0-0
Led SDSU in Assists	1	0-1	1	0-1
Multiple Three-Pointers	4	3-1	12	8-4
One Turnover or Less	7	4-3	39	26-13
Consecutive Games	Current	Long		
Consecutive Games Played	41	41		
Without Fouling Out	0	18		
Scoring A Point	11	11		
One Turnover or Less	34	34		

► SCHAKEL CAREER STATISTICS

Year	G-GS	Min.-Avg.	FG-FGA	Pct.	3P-3PA	Pct.	FT-FTA	Pct.	OR	DR	Reb	Avg.	PF-D	AT	TO	BS	ST	Pts	Avg.
17-18	33-0	455-13.8	33-100	.330	27-78	.346	13-19	.684	18	50	68	2.1	66-1	19	9	3	12	106	3.2
18-19	8-8	197-24.6	19-40	.475	13-28	.464	18-19	.947	7	28	35	4.4	30-3	8	5	1	6	69	8.6
Totals	41-8	652-15.9	52-140	.371	40-106	.377	31-38	.816	25	78	103	2.5	96-4	27	14	4	18	175	4.3

CAREER HIGHS

Points

Season
Career 30 vs. Colorado (2-15-18)

Rebounds

Season
Career 9 vs. Montana State (11-11-16)

Assists

Season
Career 11 vs. Arizona (1-31-18)

Field Goals

Season
Career 11 vs. Colorado (2-15-18)
11 vs. Utah Valley (11-30-16)

Field Goals Attempted

Season
Career 21 vs. Stanford (1-11-18)
21 vs. Texas Southern (11-12-17)

Three-Point Field Goals

Season
Career 7 vs. Stanford (1-11-18)

Three-Point FG Attempted

Season
Career 15 vs. Stanford (1-11-18)

Free Throws

Season
Career 7 vs. Oregon (3-1-18)
7 vs. Texas Southern (11-12-17)

Free Throws Attempted

Season
Career 10 vs. Texas Southern (11-12-17)

Steals


Season
Career 4 vs. Oregon (3-1-18)

Blocked Shots

Season
Career 1 vs. IUPUI (12-16-17)
1 at Idaho (12-6-17)
1 vs. San José State (11-27-16)

Minutes Played

Season
Career 42 vs. Oregon (3-7-18)



22 • MALACHI FLYNN

GUARD • 6-2 • 180 • JUNIOR - TR
TACOMA, WASH. (BELLARMINE PREP/WASHINGTON STATE)

Quick Hits

- Pronounced MAL-uh-ky.
- Will sit out the 2018-19 campaign after transferring from Washington State.
- Is coming off his best season in Pullman, averaging career highs in scoring (15.8), rebounding (2.3), assists (4.3) and steals (1.6).
- An all-Pac-12 Freshman Team honorable mention selection in 2016-17.
- Named to the Pac-12 All-Academic Second Team in 2017-18.
- Made a team-leading 77 three-pointers (seventh in WSU single-season history) last year, the most by a Cougar since Klay Thompson set the school record with 98 in 2011.
- Posted the 11th-best free throw percentage in WSU single-season history (.846) in 2017-18.
- Named Most Valuable Player of the Wooden Legacy, averaging 18.6 points and shooting 12-of-24 from 3-point range in three games, including 24 in the championship win over San Diego State.
- Ended the season scoring in double figures in nine of the final 11 games.
- Had a career-high 30 points in a win over Colorado (2-15-18).
- Compiled 1,625 career points at Bellarmine Prep in Tacoma, Wash., ranking second in school history.
- His 743 points in his final year set a Bellarmine Prep single-season scoring record, breaking the mark set by current NBA player, Avery Bradley, in 2008.
- As a senior, was named the Washington state player of the year for all classifications by the Associated Press, as well as the AP's State 4A Player of the Year and to the AP's first team all-State.

MISCELLANEOUS STATS / SAN DIEGO STATE RECORD

Category	2018-19 Season Games	SDSU W/L	Career Games	Career SDSU W/L
Double-Figure Scoring	0	0-0	38	
Double-Doubles	0	0-0	1	
Led SDSU in Scoring	0	0-0	0	
Led SDSU in Rebounding	0	0-0	0	
Led SDSU in Assists	0	0-0	0	
15+ Point Games	0	0-0	22	
20+ Point Games	0	0-0	12	
2+ Assist Games	0	0-0	51	
Consecutive Games	Current	Long		
Double-Figure Scoring	1	6		
With At Least 1 Assist	6	26		
Played 30 or More Minutes	1	6		

* - 38 double-digit scoring games came while at Washington State.

► FLYNN CAREER STATISTICS

* - Washington State

Year	G-GS	Min.-Avg.	FG-FGA	Pct.	3P-3PA	Pct.	FT-FTA	Pct.	OR	DR	Reb	Avg.	PF-D	AT	TO	BS	ST	Pts	Avg.
16-17*	31-31	1,027-33.1	104-263	.395	58-150	.387	36-49	.735	8	83	91	2.9	59-0	91	65	1	21	302	9.7
17-18*	31-30	1,035-33.4	162-392	.413	77-228	.338	88-104	.846	22	84	106	3.4	56-0	132	66	2	49	489	15.8
Totals	62-61	2,062-33.3	266-655	.406	135-378	.357	124-153	.810	30	167	197	3.2	115-0	223	131	3	70	791	12.8

CAREER HIGHS

Points

Career 3 vs. Jackson State (11-27-18)
3 vs. Texas Southern (11-14-18)

Rebounds

Career 1 vs. Texas Southern (11-14-18)

Assists

Career 1 vs. Jackson State (11-27-18)

Field Goals

Career 1 vs. Jackson State (11-27-18)
1 vs. Texas Southern (11-14-18)

Field Goals Attempted

Career 2 vs. Jackson State (11-27-18)

Three-Point Field Goals

Career 1 vs. Jackson State (11-27-18)
1 vs. Texas Southern (11-14-18)

Three-Point FG Attempted

Career 2 vs. Jackson State (11-27-18)

Free Throws

Career

Free Throws Attempted

Career

Steals


Career

Blocked Shots

Career 2 vs. Jackson State (11-27-18)

Minutes Played

Career 5 vs. Jackson State (11-27-18)



23 • ED CHANG

FORWARD • 6-8 • 215 • FRESHMAN - HS
PAPILLION, NEB. (GARFIELD HIGH (WASH.))

Quick Hits

- Was a two-time all-state selection in Nebraska who averaged 18.1 points, 7.7 rebounds, 4.0 blocked shots and 1.2 steals as junior for Papillion La Vista.
- During his junior campaign, he reached the 1,000-point mark for his career and led the Monarchs to a 2016-17 Class A runner-up finish.
- Averaged 15.9 points and 9.5 rebounds as a sophomore.
- Did not play his senior year after moving to Washington, but was the No. 1 player in the state of Nebraska at the time of his relocation.

Season Highlights

- Has played in four games for a total of 15 minutes, making a pair of three-pointers and adding two blocks.
- After not playing against Arkansas-Pine Bluff, made his collegiate debut late vs. Texas Southern, making a three-pointer on his only shot attempt and adding a defensive rebound in three minutes of action.
- Had a three-pointer and his first two career blocks in five minutes vs. Jackson State.

2018-19 GAME-BY-GAME STATISTICS

Opponent	GS	FG	3FG	FT	O-D-R	PF	TP	A	TO	B	S	MP
Arkansas-Pine Bluff												
Texas Southern	1-1	1-1	0-0	0-0	0-1-1	0	3	0	0	0	0	3
vs. Duke	0-0	0-0	0-0	0-0-0	0-0-0	0	0	0	0	0	0	4
vs. Xavier												
vs. Iowa State	0-1	0-1	0-0	0-0-0	0	0	0	0	0	0	0	3
Jackson State	1-2	1-2	0-0	0-0-0	0	3	1	1	2	0	5	
at Illinois State												
San Diego												
at California												
Cal State Dominguez Hills												
Brigham Young												
Brown												
CSUN												
at Boise State												
Wyoming												
at Air Force												
New Mexico												
at Fresno State												
UNLV												
Air Force												
at San Jose State												
at New Mexico												
Utah State												
at Colorado State												
Boise State												
Nevada												
at UNLV												
at Utah State												
San Jose State												
Fresno State												
at Nevada												

MISCELLANEOUS STATS / SAN DIEGO STATE RECORD

Category	2018-19 Season	
	Games	SDSU W/L
Double-Figure Scoring	0	0-0
Led SDSU in Scoring	0	0-0
Led SDSU in Rebounding	0	0-0
Led SDSU in Assists	0	0-0
Multiple Three-Pointers	0	0-0
One Turnover or Less	4	2-2
Consecutive Games	Current	Long
Consecutive Games Played	0	2
Scoring A Point	1	1
One Turnover or Less	4	4

▶ CHANG CAREER STATISTICS

Year	G-GS	Min.-Avg.	FG-FGA	Pct.	3P-3PA	Pct.	FT-FTA	Pct.	OR	DR	Reb	Avg.	PF-D	AT	TO	BS	ST	Pts	Avg.
18-19	4-0	15-3.8	2-4	.500	2-4	.500	0-0	.000	0	1	1	0.3	0-0	1	1	2	0	6	1.5

SEASON / CAREER HIGHS

Points

Season 11 vs. Jackson State (11-27-18)
Career 18 vs. Wyoming (2-14-18)

Rebounds

Season 5 vs. Xavier (11-20-18)
5 vs. Texas Southern (11-14-18)
Career 7 vs. Washington State (11-26-17)
7 vs. SD Christian (11-10-17)

Assists

Season 1 vs. Iowa State (11-21-18)
1 vs. Xavier (11-20-18)
1 vs. Texas Southern (11-14-18)
1 vs. Arkansas-Pine Bluff (11-6-18)
Career 2 vs. UNLV (2-17-18)
2 vs. Bradley (12-3-17)

Field Goals

Season 3 vs. Jackson State (11-27-18)
3 vs. Texas Southern (11-14-18)
Career 8 vs. Wyoming (2-14-18)

Field Goals Attempted

Season 4 vs. Jackson State (11-27-18)
Career 10 vs. Wyoming (2-14-18)

Three-Point Field Goals

Season 1 vs. Jackson State (11-27-18)
Career 1 at San José State (2-24-18)
1 vs. UNLV (2-17-18)
1 vs. Wyoming (2-14-18)
1 vs. McNeese (11-17-17)
1 at Utah State (2-15-17)

Three-Point FG Attempted

Season 1 vs. Jackson State (11-27-18)
1 vs. Xavier (11-20-18)
Career 2 vs. UNLV (2-17-18)

Free Throws

Season 4 vs. Jackson State (11-27-18)
Career 4 vs. Jackson State (11-27-18)
4 vs. Boise State (2-27-18)

Free Throws Attempted

Season 4 vs. Jackson State (11-27-18)
4 vs. Texas Southern (11-14-18)
Career 4 vs. Jackson State (11-27-18)
4 vs. Texas Southern (11-14-18)
4 vs. Boise State (2-27-18)
4 vs. Sacramento State (11-23-17)

Steals

Season 1 vs. Jackson State (11-27-18)
1 vs. Xavier (11-20-18)
1 vs. (1/1) Duke (11-19-18)
Career 2 vs. Bradley (12-3-17)

Blocked Shots

Season 1 vs. Iowa State (11-21-18)
1 vs. Xavier (11-20-18)
1 vs. Texas Southern (11-14-18)
Career 1 vs. Iowa State (11-21-18)
1 vs. Xavier (11-20-18)
1 vs. Texas Southern (11-14-18)
1 at San José State (2-24-18)
1 vs. Fresno State (1-17-18)
1 vs. Washington State (11-26-17)

Minutes Played

Season 19 vs. Xavier (11-20-18)
Career 24 vs. Sacramento State (11-23-17)



24 • NOLAN NARAIN

FORWARD • 6-10 • 230 • JUNIOR - 2L
HAMILTON, ONTARIO, CANADA (LA LUMIERE SCHOOL (IND.))

Quick Hits

- Last 15 games played: 4.7 points (70 points), 2.5 rebounds (37 rebounds), 64.3 percent from field (27-42), 11.9 minutes (179).
- More than 40 percent of his career rebounds have come on the offensive side (32 of 77; 41.6 percent).
- Set career highs in every statistical category in 2017-18.
- Played in nine of the final 12 games of the 2017-18 season (5.0 points, 10.2 minutes).
- Scored 18 points vs. Wyoming (2-14-18) after only scoring 12 points in seven Mountain West games entering the contest vs. the Cowboys.
- Scored in 13 of his last 19 games played.
- Grabbed at least one rebound in 30 of his last 36 outings.
- Only missed 20 shots last season.

Season Highlights

- Has the team's best field goal percentage (.667) this season, making 10-of-15 shots.
- Ranks in a tie for second in the Mountain West in field goal percentage (.667, min. 10 FGM).
- In 11 minutes off the bench in the opener against Arkansas-Pine Bluff, recorded four points (2 of 3 FG) and three rebounds.
- Had eight points (3-for-3 FG) and five rebounds in 13 minutes vs. Texas Southern.
- Had four points, five rebounds, one blocked shot, one assist and one steal in SDSU's 19-point come-from-behind win over Xavier... Was the team's only player to record at least one point, rebound, blocked shot, assist and steal in the game.
- Had a season-high 11 points in 12 minutes off the bench against Jackson State, which was his first double-digit scoring game of the season and third of his career.
- Did not travel to the Illinois State game (flu) and only played four minutes the next game against San Diego because of the illness.

2018-19 GAME-BY-GAME STATISTICS

Opponent	GS	FG	3FG	FT	O-D-R	PF	TP	A	TO	B	S	MP
Arkansas-Pine Bluff	2-3	0-0	0-0	1-2-3	4	4	1	2	0	0	0	11
Texas Southern	3-3	0-0	2-4	3-2-5	1	8	1	0	1	0	13	
vs. Duke	0-1	0-0	0-2	0-2-2	3	0	0	1	0	1	18	
vs. Xavier	2-3	0-1	0-0	2-3-5	3	4	1	1	1	1	19	
vs. Iowa State	0-1	0-0	0-0	0-3-3	2	0	1	3	1	0	16	
Jackson State	3-4	1-1	4-4	3-1-4	2	11	0	1	0	1	12	
at Illinois State	Did Not Travel-Flu											
San Diego	0-0	0-0	0-0	0-0-0	1	0	0	0	0	0	4	
at California												
Cal State Dominguez Hills												
Brigham Young												
Brown												
CSUN												
at Boise State												
Wyoming												
at Air Force												
New Mexico												
at Fresno State												
UNLV												
Air Force												
at San Jose State												
at New Mexico												
Utah State												
at Colorado State												
Boise State												
Nevada												
at UNLV												
at Utah State												
San Jose State												
Fresno State												
at Nevada												

MISCELLANEOUS STATS / SAN DIEGO STATE RECORD

Category	2018-19 Season		Career Games	Career SDSU W/L
	Games	SDSU W/L		
Double-Figure Scoring	1	1-0	3	2-1
15-Point Games	0	0-0	1	1-0
Led SDSU in Scoring	0	0-0	1	1-0
Led SDSU in Rebounding	0	0-0	0	0-0
Led SDSU in Assists	0	0-0	0	0-0
Multiple Steals	0	0-0	1	1-0
One Turnover or Less	5	3-2	33	23-10
Consecutive Games	Current	Long		
Consecutive Games Played	1	10		
Without Fouling Out	39	39		
Scoring A Point	0	5		
One Turnover or Less	2	13		

► NARAIN CAREER STATISTICS

Year	G-GS	Min.-Avg.	FG-FGA	Pct.	3P-3PA	Pct.	FT-FTA	Pct.	OR	DR	Reb	Avg.	PF-D	AT	TO	BS	ST	Pts	Avg.
16-17	9-0	55-6.1	6-18	.333	1-4	.250	0-0	.000	2	7	9	1.0	9-0	0	3	0	1	13	1.4
17-18	23-1	248-10.8	44-64	.688	4-11	.364	15-23	.652	21	25	46	2.0	37-0	7	18	3	5	107	4.7
18-19	7-0	93-13.3	10-15	.667	1-2	.500	6-10	.600	9	13	22	3.1	16-0	4	8	3	3	27	3.9
Totals	39-1	396-10.2	60-97	.619	6-17	.353	21-33	.636	32	45	77	2.0	62-0	11	29	6	9	147	3.8

CAREER HIGHS

Points

Career 11 vs. Texas Southern (11-14-18)

Rebounds

Career 11 vs. Jackson State (11-27-18)

Assists

Career 2 vs. Texas Southern (11-14-18)

Field Goals

Career 3 vs. Texas Southern (11-14-18)

Field Goals Attempted

Career 5 vs. Jackson State (11-27-18)

Three-Point Field Goals

Career

Three-Point FG Attempted

Career

Free Throws

Career 5 vs. Texas Southern (11-14-18)

Free Throws Attempted

Career 6 vs. Texas Southern (11-14-18)

Steals

Career 1 at Illinois State (12-1-18)
1 vs. Texas Southern (11-14-18)

Blocked Shots

Career 2 vs. San Diego (12-5-18)
2 vs. Texas Southern (11-14-18)

Minutes Played

Career 23 at Illinois State (12-1-18)



31 • NATHAN MENSAH

FORWARD • 6-10 • 225 • FRESHMAN - HS
ACCRA, GHANA (FINDLAY PREP (NEV.))

Big Notes

- Has 44 rebounds this year in just 125 minutes (14.1 rebounds per 40 minutes).
- Only two players in the country have more rebounds than his 44 in fewer minutes (125).

Quick Hits

- Pronounced men-ZAH.
- No relation to fellow freshman Joel Mensah.
- Prepped at powerhouse Findlay Prep in Nevada.
- Considered the 14th-best center nationally and a four-star signee by ESPN.
- Averaged 8.3 points, 7.0 rebounds and 1.5 blocked shots in 2017-18 at for a 32-5 Findlay Prep team.
- Prior to his time at Findlay, played at Prolific Prep in Napa, Calif., where he led the 2016-17 squad to a 29-2 record, a No. 13 national ranking and a No. 4 rating in the state.

Season Highlights

- Leads San Diego State with nine blocked shots.
- Has multiple rebounds in all eight games this year, including five-plus in five games.
- Had back-to-back games with double digits in rebounds (21 total) against Jackson State (11) and at Illinois State (10).
- Has at least one blocked shots in seven of the eight games.
- Made his collegiate debut in the opener against Arkansas-Pine Bluff, making two free-throws with three rebounds and a blocked shot in 13 turnover-free minutes.
- Had a breakout game in 20 minutes against Texas Southern, scoring 11 points with five rebounds, two blocked shots and two assists, going 3-for-4 from the field and 5-for-6 from the charity stripe.
- Grabbed 12 rebounds in 39 minutes off the bench at the Maui Jim Maui Invitational (12.3 rebounds per 40 minutes), including five apiece against Xavier and in the fifth-place game vs. Iowa State.
- Had a career-high 11 rebounds in just 14 minutes of action vs. Jackson State... Became SDSU's first player this season to reach double figures in rebounds, leading the team for the first time of his career... The 11 rebounds are tied for the second most in a game this season for a player that logged 14 or less minutes.
- Grabbed 10 rebounds and scored four points at Illinois State, recording this second straight double-digit rebounding game.

2018-19 GAME-BY-GAME STATISTICS

Opponent	GS	FG	3FG	FT	O-D-R	PF	TP	A	TO	B	S	MP
Arkansas-Pine Bluff	0-2	0-0	2-4	1-2-3	1	2	0	0	1	0	13	
Texas Southern	3-4	0-0	5-6	2-3-5	2	11	2	1	2	1	20	
vs. Duke	0-3	0-0	0-0	1-1-2	2	0	1	0	0	0	10	
vs. Xavier	1-2	0-0	0-0	3-2-5	3	2	0	1	1	0	15	
vs. Iowa State	0-0	0-0	1-2	3-2-5	1	1	1	1	1	0	14	
Jackson State	2-5	0-0	1-3	1-10-11	2	5	0	1	1	0	14	
at Illinois State	1-3	0-0	2-2	4-6-10	4	4	0	1	1	1	23	
San Diego	2-2	0-0	2-5	2-1-3	3	6	0	0	2	0	16	
at California												
Cal State Dominguez Hills												
Brigham Young												
Brown												
CSUN												
at Boise State												
Wyoming												
at Air Force												
New Mexico												
at Fresno State												
UNLV												
Air Force												
at San Jose State												
at New Mexico												
Utah State												
at Colorado State												
Boise State												
Nevada												
at UNLV												
at Utah State												
San Jose State												
Fresno State												
at Nevada												

MISCELLANEOUS STATS / SAN DIEGO STATE RECORD

Category	2018-19 Season Games	SDSU W/L
Double-Figure Scoring	1	1-0
15-Point Games	0	0-0
Double-Doubles	0	0-0
10-Rebounding Games	2	2-0
Led SDSU in Scoring	0	0-0
Led SDSU in Rebounding	1	1-0
Led SDSU in Assists	0	0-0
One Turnover or Less	6	4-2
Consecutive Games	Current	Long
Double-Figure Scoring	0	1
Double-Figure Rebounding	0	2
Consecutive Games Played	8	8
Without Fouling Out	8	8
Scoring A Point	5	5
One Turnover or Less	8	8

► N. MENSAH CAREER STATISTICS

Year	G-GS	Min.-Avg.	FG-FGA	Pct.	3P-3PA	Pct.	FT-FTA	Pct.	OR	DR	Reb	Avg.	PF-D	AT	TO	BS	ST	Pts	Avg.
18-19	8-0	125-15.6	9-21	.429	0-0	.000	13-22	.591	17	27	44	5.5	18-0	4	5	9	2	31	3.9

CAREER HIGHS

Points

Career 4 vs. Texas Southern (11-14-18)

Rebounds

Career 3 vs. Jackson State (11-28-18)

Assists

Career

Field Goals

Career 2 vs. Texas Southern (11-14-18)

Field Goals Attempted

Career 3 vs. Texas Southern (11-14-18)

Three-Point Field Goals

Career

Three-Point FG Attempted

Career

Free Throws

Career 2 vs. Arkansas-Pine Bluff (11-6-18)

Free Throws Attempted

Career 2 vs. Iowa State (11-21-18)
2 vs. Arkansas-Pine Bluff (11-6-18)

Steals


Career

Blocked Shots

Career

Minutes Played

Career 6 vs. Jackson State (11-28-18)
6 vs. Texas Southern (11-14-18)



35 • JOEL MENSAH

FORWARD • 6-10 • 215 • FRESHMAN - HS
ACCRA, GHANA (JSERRA CATHOLIC HIGH (CALIF.))

Quick Hits

- Pronounced men-ZAH.
- No relation to fellow freshman Nathan Mensah.
- Averaged 15.9 points, 8.8 rebounds, 1.2 steals and 1.4 blocked shots in his final season at JSerra High.
- Was a four-star player, ranking No. 29 among all centers nationally, according to ESPN.

Season Highlights

- Has yet to commit a turnover in 23 minutes this season.
- Has played in five of the team's eight games.
- Played his first career game in the opener vs. Arkansas-Pine Bluff, scoring two points on a pair of free-throws in four minutes.
- Registered four points and two rebounds vs. Texas Southern.
- Had two points and a career-high three rebounds in six minutes vs. Jackson State.

2018-19 GAME-BY-GAME STATISTICS

Opponent	GS	FG	3FG	FT	O-D-R	PF	TP	A	TO	B	S	MP
Arkansas-Pine Bluff	0-2	0-0	2-2	0-0-0	1	2	0	0	0	0	0	4
Texas Southern	2-3	0-0	0-0	1-1-2	0	4	0	0	0	0	0	6
vs. Duke	0-2	0-0	0-0	0-0-0	0	0	0	0	0	0	0	4
vs. Xavier	Did Not Play-CD											
vs. Iowa State	0-1	0-0	1-2	0-0-0	0	1	0	0	0	0	0	3
Jackson State	1-2	0-0	0-0	0-3-3	0	2	0	0	0	0	0	6
at Illinois State	Did Not Play-CD											
San Diego	Did Not Play-CD											
at California												
Cal State Dominguez Hills												
Brigham Young												
Brown												
CSUN												
at Boise State												
Wyoming												
at Air Force												
New Mexico												
at Fresno State												
UNLV												
Air Force												
at San Jose State												
at New Mexico												
Utah State												
at Colorado State												
Boise State												
Nevada												
at UNLV												
at Utah State												
San Jose State												
Fresno State												
at Nevada												

MISCELLANEOUS STATS / SAN DIEGO STATE RECORD

Category	2018-19 Season	
	Games	SDSU W/L
Double-Figure Scoring	0	0-0
Led SDSU in Scoring	0	0-0
Led SDSU in Rebounding	0	0-0
Led SDSU in Assists	0	0-0
One Turnover or Less	5	3-2
Consecutive Games	Current	Long
Consecutive Games Played	0	3
Scoring A Point	2	2
One Turnover or Less	5	5

► J. MENSAH CAREER STATISTICS

Year	G-GS	Min.-Avg.	FG-FGA	Pct.	3P-3PA	Pct.	FT-FTA	Pct.	OR	DR	Reb	Avg.	PF-D	AT	TO	BS	ST	Pts	Avg.
18-19	5-0	23-4.6	3-10	.300	0-0	.000	3-4	.750	1	4	5	1.0	1-0	0	0	0	0	9	1.8

SEASON / CAREER HIGHS

Points

Season 17 at Illinois State (12-1-18)
Career 30 at Nevada (1-4-17)

Rebounds

Season 5 at Illinois State (12-1-18)
Career 7 vs. San José State (1-10-17)

Assists

Season 4 vs. Xavier (11-20-18)
Career 9 vs. Savannah State (11-28-16)

Field Goals

Season 7 at Illinois State (12-1-18)
Career 12 at Nevada (1-4-17)

Field Goals Attempted

Season 13 at Illinois State (12-1-18)
Career 25 at Nevada (1-4-17)

Three-Point Field Goals

Season 2 at Illinois State (12-1-18)
2 vs. Arkansas-Pine Bluff (11-6-18)
Career 7 at Grand Canyon (12-7-16)

Three-Point FG Attempted

Season 5 at Illinois State (12-1-18)
5 vs. Arkansas-Pine Bluff (11-6-18)
Career 12 at Nevada (1-4-17)

Free Throws

Season 4 vs. Jackson State (11-27-18)
4 vs. Iowa State (11-21-18)
4 vs. (1/1) Duke (11-19-18)
Career 10 vs. New Mexico (2-6-16)

Free Throws Attempted

Season 6 vs. Jackson State (11-27-18)
Career 10 vs. New Mexico (2-6-16)

Steals

Season 3 at Illinois State (12-1-18)
3 vs. Arkansas-Pine Bluff (11-6-18)
Career 4 at Wyoming (2-24-16)

Blocked Shots

Season 1 at Illinois State (12-1-18)
1 vs. Arkansas-Pine Bluff (11-6-18)
Career 2 vs. Fresno State (3-8-18)
2 vs. San José State (1-10-17)
2 vs. California (11-21-16)
2 vs. Wyoming (12-30-15)
2 at Utah (11-16-15)

Minutes Played

Season 39 at Illinois State (12-1-18)
Career 39 at Illinois State (12-1-18)



42 • JEREMY HEMSLEY

GUARD • 6-3 • 195 • SENIOR - 3L
RANCHO CUCAMONGA, CALIF. (DAMIEN HIGH)

San Diego State Career Rankings

- 10th in three-point field goal attempts (367), 11th in three-point field goals (125), 13th in field goal attempts (948), 17th in free-throw attempts (351), 18th in minutes played (2,876), 19th in field goals (402), T-20th in free throws (240), 21st in assists (218), 22nd in points (18th in DI history) (1,169)

Quick Hits

- Became the 32nd member of the school's 1,000-point club at UNLV (1-27-18).
- Is 64 for his last 144 from the field (44.4 percent) over his last 23 games.
- SDSU is 17-3 when he has at least four assists, 16-6 when he scores at least 15 points and 36-14 when he commits one turnover or less.
- Had multiple assists in 21 of 36 games last season and at least three in 17 of them.
- Was 3-for-3 from three-point range at Colorado State (1-2-18), it was just the 19th time in the last 20 seasons that an Aztec player was perfect from beyond the arc (min: 3FGA) and the first time since Matt Shrigley on March 21, 2016.

Season Highlights

- Has reached double figures in scoring in five of the team's eight games.
- Has multiple assists in six of the eight games this season.
- Made 11 straight free-throw attempts over a period of four games from Nov. 14 (Texas Southern) to Nov. 21 (Iowa State).
- Had 14 points, three assists and three steals in a start in the opener against Arkansas-Pine Bluff, making 5 of 9 field goals.
- Was 10-for-10 from the free-throw line at the Maui Jim Maui Invitational, averaging 8.7 points per game... Had 12 points and a season-high four rebounds vs. No. 1/1 Duke.
- Recorded a season-high 17 points to go along with five rebounds, three assists and three steals at Illinois State, making 7 of 13 field goal attempts.

2018-19 GAME-BY-GAME STATISTICS

Opponent	GS	FG	3FG	FT	O-D-R	PF	TP	A	TO	B	S	MP
Arkansas-Pine Bluff	*	5-9	2-5	2-4	0-1-1	1	14	3	1	1	3	28
Texas Southern	*	4-7	1-2	1-2	0-2-2	1	10	2	1	0	1	29
vs. Duke	*	4-11	0-4	4-4	0-4-4	2	12	0	3	0	1	28
vs. Xavier	*	1-5	0-1	2-2	0-1-1	1	4	4	2	0	0	35
vs. Iowa State	*	3-7	0-0	4-4	0-1-1	2	10	2	1	0	1	31
Jackson State	*	2-6	1-2	4-6	1-2-3	3	9	3	2	0	1	22
at Illinois State	*	7-13	2-5	1-3	2-3-5	4	17	3	5	1	3	39
San Diego at California	*	2-8	0-1	2-3	0-3-3	2	6	0	2	0	1	35
Cal State Dominguez Hills												
Brigham Young												
Brown												
CSUN												
at Boise State												
Wyoming												
at Air Force												
New Mexico												
at Fresno State												
UNLV												
Air Force												
at San Jose State												
at New Mexico												
Utah State												
at Colorado State												
Boise State												
Nevada												
at UNLV												
at Utah State												
San Jose State												
Fresno State												
at Nevada												

MISCELLANEOUS STATS / SAN DIEGO STATE RECORD

Category	2018-19 Season		Career Games	Career SDSU W/L
	Games	SDSU W/L		
Double-Figure Scoring	4	2-2	61	41-20
Double-Figure Assists	0	0-0	0	0-0
Double-Doubles	0	0-0	0	0-0
Led SDSU in Scoring	0	0-0	27	16-11
Led SDSU in Rebounding	0	0-0	0	0-0
Led SDSU in Assists	1	0-1	32	21-11
15+ Point Games	1	1-0	22	16-6
5+ Assist Games	0	0-0	12	11-1
One Turnover or Less	2	1-1	49	35-14
Consecutive Games	Current	Long		
Double-Figure Scoring	0	8		
With At Least 1 Assist	0	11		
Played 30 or More Minutes	2	4		

► HEMSLEY CAREER STATISTICS

Year	G-GS	Min.-Avg.	FG-FGA	Pct.	3P-3PA	Pct.	FT-FTA	Pct.	OR	DR	Reb	Avg.	PF-D	AT	TO	BS	ST	Pts	Avg.
15-16	37-25	1,014-27.4	147-342	.430	42-118	.356	107-141	.759	19	70	89	2.4	82-3	68	71	12	27	443	12.0
16-17	32-31	917-28.7	146-352	.415	56-150	.373	64-102	.627	16	62	78	2.4	67-1	66	64	9	20	412	12.9
17-18	32-7	698-21.8	81-188	.431	21-79	.266	49-80	.613	6	49	55	1.7	58-0	67	55	5	21	232	7.3
18-19	8-8	247-30.9	28-66	.424	6-20	.300	20-28	.714	3	17	20	2.5	16-0	17	17	2	11	82	10.3
Totals	109-71	2,876-26.4	402-948	.424	125-367	.341	240-351	.684	44	198	242	2.2	223-4	218	207	28	79	1,169	10.7



Game 1

San Diego State 76
Arkansas-Pine Bluff 60

Nov. 6, 2018 ♦ San Diego, Calif.
Viejas Arena ♦ Att.: 11,077

SAN DIEGO - Senior guard Devin Watson connected on a career-high six three-point field goals and had a team-high 20 points as San Diego State opened its 2018-19 campaign with a 76-60 victory over Arkansas-Pine Bluff at Viejas Arena.

It was the sixth straight season-opening win for SDSU and the Aztecs have now won 14 consecutive home openers (regardless of the game being a season opener).

San Diego State led 39-36 with 17:38 to play when the Aztecs went on a 15-2 run to open up a comfortable 16-point lead. Senior guard Jeremy Hemsley had seven points during the spurt and was one of three Aztecs (Jordan Schakel and Watson) to connect on a trey during the decisive run.

The lead grew to 23 points (following a 30-10 run) before the Aztecs settled for the 16-point final margin.

San Diego State's trademark stellar defense on full display, limited Arkansas-Pine Bluff to 35.7 percent field goal shooting and forced the Golden Lions into 18 turnovers.

Watson recorded his fifth game with the Aztecs with at least 20 points, a figure he has reached 24 times in his career. His six treys are the fourth most by an Aztec player in Viejas Arena history.

Hemsley added 14 points, three assists and three steals. Sophomore forward Jalen McDaniels narrowly missed a double-double with 15 points and team highs with nine rebounds and five assists. Sophomore forward Matt Mitchell rounded out four Aztec players in double figures with 10 points and five rebounds.

McDaniels became just the fourth Aztec player in the last 22 seasons to record at least 15 points, nine rebounds, five assists and three steals in a game, joining Jamaal Franklin, Kawhi Leonard and Chase Tapley.

Ark.-Pine Bluff	FG	3FG	FT	R	F	TP	A	TO	B	S	MP
Banyard	* 3-4	2-3	3-4	5	4	11	0	1	1	3	23
Banks	* 0-1	0-0	0-0	3	2	0	0	1	0	0	13
Robertson	* 0-1	0-0	0-0	1	0	0	1	1	0	0	11
Jackson	* 1-8	0-6	5-5	0	4	7	3	2	1	1	28
McKnight	* 12-26	5-10	0-0	8	1	29	1	6	0	2	39
Whitfield	0-1	0-0	0-0	0	0	0	0	0	0	0	3
Hardy	0-0	0-0	0-0	0	0	0	1	0	0	0	6
Wallace	0-2	0-1	0-0	1	0	0	0	0	0	0	7
Doss	3-11	1-7	4-5	5	3	11	2	0	0	1	29
Posey	0-1	0-1	0-0	1	1	0	1	0	0	1	9
Basse	1-1	0-0	0-0	4	2	0	6	0	0	0	15
Smith	0-0	0-0	0-0	4	3	0	0	1	0	1	17
Team			5								
Totals	20-56	8-28	12-14	37	22	60	9	18	2	9	200

SDSU	FG	3FG	FT	R	F	TP	A	TO	B	S	MP
McDaniels	* 5-11	1-2	4-6	9	3	15	5	1	0	3	27
Mitchell	* 3-9	2-5	2-2	5	1	10	4	4	0	1	29
Watson	* 7-12	6-10	0-0	4	1	20	3	3	0	1	38
Schakel	* 1-6	1-4	4-4	5	1	7	2	1	0	1	28
Hemsley	* 5-9	2-5	2-4	1	1	14	3	1	1	3	28
Seiko	1-2	0-1	0-0	0	0	2	0	0	0	0	11
Arop	0-0	0-0	0-0	2	1	0	0	0	0	0	9
Sohikish	0-0	0-0	0-0	0	0	0	0	0	0	0	2
Narain	2-3	0-0	0-0	3	4	4	1	2	0	0	11
Mensah, N.	0-2	0-0	204	3	1	2	0	0	1	0	13
Mensah, J.	0-2	0-0	2-2	0	1	2	0	0	0	0	4
Team			3								
Totals	24-56	12-27	16-22	35	14	76	18	12	2	9	200

Halftime: San Diego State 36, Arkansas-Pine Bluff 29. **FG%:** San Diego State 42.9, Arkansas-Pine Bluff 35.7. **3FG%:** San Diego State 44.4, Arkansas-Pine Bluff 28.6. **FT%:** San Diego State 72.7, Arkansas-Pine Bluff 85.7. **Officials:** Michael Irving, Bill Vinovich, Steve Olson. **Technical:** Jalen McDaniels (San Diego State).



Game 2

San Diego State 103
Texas Southern 64

Nov. 14, 2018 ♦ San Diego, Calif.
Viejas Arena ♦ Att.: 10,507

SAN DIEGO - Six San Diego State players scored in double figures, including all five starters, as the Aztecs never trailed and cruised to a 103-64 victory over Texas Southern.

San Diego State, which improved to 2-0 for the first time in four seasons, received a game-high 21 points from Matt Mitchell. The sophomore also added five rebounds and three assists.

Classmate Jordan Schakel had a career-high 16 points on 3-of-3 three-point field goal shooting and 7-of-7 from the charity stripe, and had seven rebounds.

Sophomore Jalen McDaniels added 14 points and a game-high nine rebounds, while Devin Watson poured in 14 points and had eight assists for SDSU. Senior Jeremy Hemsley scored 10 points and freshman Nathan Mensah came off the bench to score 11 points and pull down five rebounds.

San Diego State scored the first eight points of the game and led by as many as 41 points in claiming the team's eighth straight home win.

The Aztecs produced its highest point total in nearly five years (118 vs. Saint Katherine College, Dec. 27, 2013) connected on 52.3 percent from the field and was 27-of-36 from the free throw line.

Meanwhile, SDSU limited the Tigers to 33.3 percent field goal shooting and forced 14 turnovers on the evening.

San Diego State won for the 68th straight time when shooting at least 50 percent from the field and has won 71 consecutive contests when shooting 50 percent and committing 13 or fewer turnovers.

Texas Southern	FG	3FG	FT	R	F	TP	A	TO	B	S	MP
Butler	* 1-5	0-2	0-1	1	1	2	2	3	0	0	22
Combs	* 7-12	0-1	1-2	9	3	15	0	2	0	0	32
Reed	* 3-11	1-3	0-0	6	5	7	0	3	0	0	14
Patterson	* 2-8	1-4	0-0	4	2	5	4	2	0	0	17
McClelland	* 1-5	0-2	1-2	2	2	3	2	0	0	1	27
Bruce	4-13	2-7	5-6	1	4	15	2	0	0	3	29
Jones	2-6	0-3	2-2	2	2	6	0	0	0	0	11
Hopkins	1-5	0-0	1-3	4	4	3	0	3	0	1	25
Armstrong	3-6	1-4	0-0	0	2	7	3	0	0	2	11
Lumpkin	0-0	0-0	0-0	1	0	0	1	0	0	0	3
Dobbins	0-1	0-0	1-2	2	2	1	0	1	0	0	9
Team			4								
Totals	24-72	5-26	11-18	36	27	64	14	14	0	7	200

SDSU	FG	3FG	FT	R	F	TP	A	TO	B	S	MP
McDaniels	* 5-12	1-2	3-4	9	4	14	1	3	0	3	23
Mitchell	* 7-14	1-5	6-9	5	1	21	3	1	0	1	32
Watson	* 5-12	1-4	3-4	2	1	14	8	3	0	0	22
Schakel	* 3-4	3-3	7-7	7	3	16	0	0	1	1	25
Hemsley	* 4-7	1-2	1-2	2	1	10	2	1	0	1	29
Seiko	0-2	0-0	0-0	1	2	0	1	1	0	0	10
Arop	1-1	0-0	0-0	4	5	2	0	3	0	0	14
Sohikish	0-2	0-1	0-0	0	0	0	0	0	0	0	3
Chang	1-1	1-1	0-0	1	0	3	0	0	0	0	3
Narain	3-3	0-0	2-4	5	1	8	1	0	1	0	13
Mensah, N.	3-4	0-0	5-6	5	2	11	2	1	2	1	20
Mensah, J.	2-3	0-0	0-0	2	0	4	0	0	0	0	6
Team			5								
Totals	34-65	8-18	27-36	48	20	103	18	13	4	7	200

Halftime: San Diego State 49, Texas Southern 28. **FG%:** San Diego State 52.3, Texas Southern 33.3. **3FG%:** San Diego State 44.4, Texas Southern 19.2. **FT%:** San Diego State 75.0, Texas Southern 61.1. **Officials:** Rick Batsell, Shawn Lehigh, Jimmy Casas. **Technical:** Trayvon Reed (Texas Southern).



Game 3

No. 1/1 Duke 90
San Diego State 64

Nov. 19, 2018 ♦ Lahaina, Hawaii
Lahaina Civic Center ♦ Att.: 2,400

LAHAINA, Hawaii - Duke made five of its first seven attempts from beyond the arc to build a 13-point advantage in the opening 10 minutes of the game and the top-ranked Blue Devils defeated San Diego State, 90-64, in the opening day of the Maui Jim Maui Invitational.

San Diego State held Duke without an opening possession and quickly got a transition follow basket from sophomore Matt Mitchell to put the Aztecs on top, 2-0. It was the only lead of the day for SDSU.

The Blue Devils feature one of the nation's most dangerous lineups and on this day that fearsome unit made nine first-half three-point field goals to build a 49-32 halftime advantage.

Senior Jeremy Hemsley and sophomore Jalen McDaniels made consecutive lay ups early in the second half to cut the deficit to 13, but the Aztecs were not able to draw any closer.

Despite the loss, there were plenty of positive takeaways for SDSU. The Aztecs made 27 trips to the line and drew 25 fouls on the Blue Devils. McDaniels and Mitchell tied for team-high honors by drawing five fouls apiece.

San Diego State was led by senior guard Devin Watson's 15 points. Hemsley added 12 points and McDaniels and Mitchell each chipped in with 11 points apiece.

Duke was led R.J. Barrett who had 20 points and five assists. The Aztecs held Zion Williams, a projected NBA lottery pick, to 13 points on 5-of-11 attempts from the line.

The game marked just the fourth all-time matchup between the Aztecs against the nation's top ranked team. On two occasions, the opponent has been the Blue Devils.

Duke	FG	3FG	FT	R	F	TP	A	TO	B	S	MP
Williamson	* 5-11	1-3	2-3	6	2	13	1	2	1	5	18
Reddish	* 6-10	2-5	2-3	2	3	16	2	2	0	1	21
Barrett	* 5-14	3-6	7-9	4	4	20	5	1	0	0	25
Bolden	* 1-1	0-0	2-4	4	3	4	0	0	1	0	16
Jones	* 6-7	2-2	0-3	1	1	14	2	2	0	1	23
Goldwire	0-3	0-2	1-2	0	1	1	0	1	0	0	16
O'Connell	2-3	0-1	0-0	4	0	4	0	3	0	0	17
Vrankovic	0-0	0-0	2-4	4	3	2	1	1	0	0	2
Robinson	1-2	0-1	0-0	2	1	2	0	1	1	0	8
DeLaurier	0-1	0-1	2-2	6	5	2	0	0	0	0	11
White	3-5	2-4	4-4	8	1	12	1	2	1	0	29
Buckmire	0-0	0-0	0-0	0	0	0	0	0	0	0	3
Besser	0-0	0-0	0-0	0	1	0	0	0	0	0	2
Team			2								
Totals	29-57	10-25	22-34	43	25	90	12	15	4	7	200

SDSU	FG	3FG	FT	R	F	TP	A	TO	B	S	MP
McDaniels	* 3-9	0-0	5-7	5	3	11	3	3	2	0	31
Mitchell	* 3-9	0-4	5-6	3	4	11	0	2	0	1	27
Watson	* 5-8	3-6	2-2	4	3	15	3	3	0	2	34
Schakel	* 1-5	1-4	2-2	4	4	5	1	1	0	0	26
Hemsley	* 4-11	0-4	4-4	4	2	12	0	3	0	1	28
Mensah, N.	0-3	0-0	0-0	2	2	0	1	0	0	0	10
Narain	0-1	0-0	2-2	3	0	0	1	0	1	0	18
Seiko	2-2	2-2	2-4	0	1	8	0	0	0	0	11
Arop	1-3	0-1	0-0	4	1	2	0	0	1	1	8
Chang	0-0	0-0	0-0	0	0	0	0	0	0	0	4
Mensah, J.	0-2	0-0	0-0	0	0	0	0	0	0	0	3
Sohikish	0-0	0-0	0-0	0	0	0	0	0	0	0	1
Team			2								
Totals	19-53	6-21	20-27	30	23	64	8	13	3	7	200

Halftime:



Game 4

San Diego State 79
Xavier 74

Nov. 20, 2018 ♦ Lahaina, Hawaii
Lahaina Civic Center ♦ Att.: 2,400

LAHAINA, Hawaii - San Diego State made one of the most dramatic comebacks in school history, overcoming a 19-point deficit, to defeat Xavier, 79-74, on the second day of the Maui Jim Maui Invitational.

The Aztecs trailed 32-13 with 9:21 to play in the first half against a Musketeers' program that is the defending Big East Conference champions, was a No. 1-seed in the NCAA tournament and finished the campaign 29-6.

SDSU scored the next seven points as part of a 27-5 run to cut the deficit to three points at half.

After allowing the opening basket of the second half, the Aztecs went on a 17-2 run to open up a nine-point advantage. In all, SDSU outscored Xavier, 45-17, over approximately a 20-minute period in the middle of the game.

San Diego State was led by sophomore sensation Jalen McDaniels. McDaniels scored a career-high 26 points on the strength of 9-of-14 shooting, including a career-high three three-point field goals. He added eight rebounds and three blocked shots.

Senior guard Devin Watson tallied 21 points, including four three-point field goals, and added a game-high seven assists. Sophomore guard Jordan Schakel made three three's en route to a 13-point, five-rebound performance.

San Diego State shot 53.8 percent from the field and ran its winning streak to 68 games when shooting at least 50 percent from the floor. Equally impressive was the fact the Aztecs outbounded their bigger Big East opponent, 33-29.

The comeback was the third largest in SDSU recorded history and the largest in Brian Dutcher's tenure as SDSU's head coach.

Xavier raced out to the big lead by making eight of its first 10 and 13 of its first 19 field goal attempts. As if that was not bad enough, the Musketeers converted on five of its first seven attempts from beyond the arc.

Xavier	FG	3FG	FT	R	F	TP	A	TO	B	S	MP
Jones *	4-6	0-0	0-2	5	4	8	0	1	1	1	15
Marshall *	2-9	1-5	3-4	6	4	8	5	0	0	1	34
Scruggs *	5-15	0-5	1-1	6	5	11	2	1	0	3	33
Castlin *	1-3	1-3	0-0	2	3	2	2	0	1	1	11
Goodin *	7-11	3-5	3-4	1	2	20	3	1	0	1	37
James	0-0	0-0	0-0	0	0	0	0	0	0	0	3
Weluge	0-2	0-2	0-0	1	0	0	0	2	0	0	14
Hankins	6-8	0-0	3-4	4	1	15	0	1	0	0	25
Harden	3-6	3-5	0-0	0	1	9	0	0	0	0	11
Kennedy	0-0	0-0	0-0	0	1	0	0	0	0	0	16
Team				6				3			
Totals	28-60	8-25	10-15	29	20	74	12	11	1	7	74

SDSU	FG	3FG	FT	R	F	TP	A	TO	B	S	MP
McDaniels *	9-14	3-5	5-8	8	2	26	1	3	3	0	26
Mitchell *	3-5	1-3	2-2	1	3	9	1	1	1	0	15
Watson *	5-14	4-11	7-8	3	1	21	7	3	1	0	39
Schakel *	5-7	3-5	0-0	5	5	13	1	1	0	0	31
Hemsley *	1-5	0-1	2-2	1	1	4	4	2	0	0	35
Seiko	0-1	0-1	0-0	1	0	2	0	0	0	0	10
Mensah, N.	1-2	0-0	0-0	3	2	0	1	1	0	0	15
Narain	2-3	0-1	0-0	5	3	4	1	0	1	1	19
Team				4				2			
Totals	26-51	11-27	16-20	33	18	79	17	13	6	2	200

Halftime: Xavier 40, San Diego State 37. **FG%:** San Diego State 51.0, Xavier 46.7. **3FG%:** San Diego State 40.7, Xavier 32.0. **FT%:** San Diego State 80.0, Xavier 66.7. **Officials:** Pat Driscoll, Don Daily, Bernard Clinton. **Technical:** none.



Game 5

Iowa State 87
San Diego State 57

Nov. 21, 2018 ♦ Lahaina, Hawaii
Lahaina Civic Center ♦ Att.: 2,400

LAHAINA, Hawaii - For the third straight day San Diego State ran into a team that opened the game on fire and on this day the Aztecs did not have an answer.

Iowa State made three of its first four three-point field goal attempts of the game, had nine treys at intermission and 14 for the contest in an 87-57 victory over San Diego State in the fifth-place game on the Maui Jim Maui Invitational.

Unlike the previous two games, when San Diego State overcame hot shooting starts to compete for 40 minutes against top-ranked Duke or produce a historic comeback against Xavier the day before, SDSU did not have the legs to mount a comeback on this day.

Iowa State raced out to an 18-6 lead by the first media timeout and the Aztecs clawed back to a 20-16 deficit with 12:45 to play in the first half. The Cyclones then used a 12-2 run to open the lead up and SDSU got no closer than nine points the rest of the way.

Sophomore forward Matt Mitchell scored a team-high 14 points and added six rebounds. Sophomore forward Jalen McDaniels, who was limited to 27 minutes due to foul trouble, had 10 points and seven boards. Senior guard Jeremy Hemsley added 10 points on the day.

Iowa State was paced by Marial Shayok, who tallied 21 points on 8-of-12 shooting. Michael Jacobson added 19 points and eight rebounds, while Terrence Lewis came off the bench to score 16 points in 21 minutes of action.

SDSU	FG	3FG	FT	R	F	TP	A	TO	B	S	MP
McDaniels *	5-14	0-3	0-1	7	4	10	1	1	0	0	27
Mitchell *	3-7	2-4	6-6	6	2	14	0	1	0	1	28
Watson *	3-11	2-6	0-0	2	0	8	1	2	0	0	31
Schakel *	3-6	2-5	0-0	1	4	8	2	1	0	0	22
Hemsley *	3-7	0-0	4-4	1	2	10	2	1	0	1	31
Narain	0-1	0-0	0-0	3	2	0	1	3	1	0	16
Mensah, N.	0-0	0-0	1-2	5	1	1	1	1	0	1	14
Arop	0-1	0-0	0-0	1	1	0	1	0	0	0	8
Chang	0-1	0-1	0-0	0	0	0	0	0	0	0	3
Seiko	1-2	1-2	2-2	0	1	5	0	1	0	0	16
Mensah, J.	0-1	0-0	1-2	0	0	1	0	0	0	0	3
Team				1							
Totals	18-51	7-21	14-17	27	17	57	9	11	2	2	200

Iowa State	FG	3FG	FT	R	F	TP	A	TO	B	S	MP
Jacobson *	5-9	0-1	9-9	8	2	19	2	1	0	0	30
Weiler-Babb *	3-9	3-7	0-0	7	1	9	6	0	0	1	34
Shayok *	8-12	4-6	1-1	3	2	21	0	1	0	1	28
Horton-Tucker *	1-11	0-4	2-3	7	1	4	5	0	0	2	30
Haliburton *	3-7	3-7	0-0	8	3	9	1	1	2	2	38
Lewis	5-7	2-4	4-4	1	0	16	1	0	0	0	11
Griffin	1-2	1-2	1-3	1	1	4	0	0	0	1	6
Condit	1-1	0-0	0-0	2	4	2	0	1	0	0	11
Steyer	1-1	1-1	0-0	2	1	3	2	0	0	0	2
Team				2				2			
Totals	28-59	14-32	17-20	41	15	87	17	6	2	7	200

Halftime: Iowa State 46, San Diego State 32. **FG%:** Iowa State 47.5, San Diego State 35.3. **3FG%:** Iowa State 43.8, San Diego State 33.3. **FT%:** Iowa State 85.0, San Diego State 82.4. **Officials:** Eric Curry, Tom Kelly, Brian Dorsey. **Technical:** none.



Game 6

San Diego State 87
Jackson State 44

Nov. 27, 2018 ♦ San Diego, Calif.
Viejas Arena ♦ Att.: 10,453

SAN DIEGO - San Diego State dominated both ends of the court from the opening tip and recorded its widest margin of victory against a Division I opponent in 32 years as the Aztecs defeated Jackson State, 87-44.

The Aztecs, coming off a 30-point loss six days earlier, scored the first 11 points of the game, raced to a 24-5 advantage and built a 49-21 halftime lead.

Five San Diego State players scored in double figures, led by sophomores Matt Mitchell and Jordan Schakel. Mitchell had 15 points to go along with six rebounds and three assists and Schakel had 15 points and four steals.

Classmate Jalen McDaniels had 14 points and junior forward Nolan Narain came off the bench to add 11 points and four rebounds.

Offensively, San Diego State was efficient, connecting on 50.9 percent of its field goal attempts, including 57.6 percent of its two-point field goal attempts. The Aztecs had 20 assists on 29 field goal attempts.

San Diego State has now won 70 consecutive games when shooting 50 percent or better from the floor.

Defensively, the Aztecs limited Jackson State to 25.9 percent from the field, the lowest mark for an SDSU opponent in the Brian Dutcher era. This was just the 33rd time this season that a Division I opponent was held to less than 30 percent field goal shooting and was forced into more than 20 turnovers (23).

With the victory, San Diego State has followed each of its last four defeats with a victory in the next game.

Jackson State	FG	3FG	FT	R	F	TP	A	TO	B	S	MP
Johnson *	0-5	0-0	0-0	2	4	0	1	1	1	0	17
McKinnis *	0-2	0-0	0-0	1	1	0	0	1	2	0	17
Walls *	2-9	0-3	2-4	3	2	6	0	5	0	4	28
Howell *	3-10	0-2	3-4	5	2	9	3	3	1	2	27
Bozeman *	2-6	2-4	3-4	4	2	9	0	3	0	1	24
Berry	0-1	0-1	0-0	0	0	0	0	0	0	0	5
Shelton	0-3	0-3	0-0	1	0	0	0	0	0	0	6
Walker	0-1	0-0	2-2	0	0	2	1	4	0	0	5
Howard	3-8	1-4	0-0	6	3	7	1	1	0	0	25
Brown	2-6	0-2	0-0	0	4	4	3	3	0	1	18
Love	1-2	1-1	0-0	1	2	3	0	1	1	0	8
Spencer	2-4	0-0	0-0	5	3	4	0	0	0	1	19
Clopton	0-1	0-0	0-0	0	0	0	1	0	0	0	1
Team				1							
Totals	15-58	4-20	10-14	29	23	44	9	23	5	9	200

SDSU	FG	3FG	FT	R	F	TP	A	TO	B	S	MP
McDaniels *	6-10	0-2	2-2	3	2	14	4	7	0	1	26
Mitchell *	5-10	3-6	2-2	6	0	15	3	1	1	1	25
Watson *	4-11	2-7	0-0	3	1	10	4	2	0	2	33
Schakel *	5-6	2-3	3-4	2	3	15	1	1	0	4	26
Hemsley *	2-6	1-2	4-6	3	3	9	3	2	0	1	22
Seiko	0-0	0-0	3-4	3	1	3	1	1	0	3	15
Arop	0-1	0-1	0-0	4	1	0	2	1	1	0	13
Sahikish	0-0	0-0	0-0	0	0	0	1	1	0	0	3
Chang	1-2	1-2	0-0	0	0	0	3	1	1	2	0
Narain	3-4	1-1	4-4	4	2	11	0	1	0	1	15
Mensah, N.	2-5	0-0	1-3	11	2	5	0	1	1	0	14
Mensah, J.	1-2	0-0	0-0	3	0	2	0	0	0	0	6
Team				2				2			
Totals	29-57	10-24	19-25	44	16	87	20	21	5	13	200

Halftime: San Diego State 49, Jackson State 21. **FG%:** San Diego State 50.9, Jackson State 25.9. **3FG%:** San Diego State 41.7, Jackson State 20.0. **FT%:** San Diego State 76.0, Jackson State 71.4. **Officials:** Kipp Kissinger, Brad Ferrie, Marques Pettigrew. **Technical:** San Diego State Bench.



Game 7

San Diego State 75
Illinois State 65

Dec. 1, 2018 ♦ Normal, Ill.
Redbird Arena ♦ Att.: 6,245

NORMAL, Ill. - San Diego State received strong play from its starting senior backcourt and used a relentless team effort on the glass and on the defensive end to pick up a road win at Illinois State, 75-65.

The game was part of the eighth annual Mountain West - Missouri Valley Challenge and the SDSU victory helped the Mountain West salvage a tie in the 10-games played between the teams this season.

The Aztecs snapped the Redbirds 10-game homecourt winning streak thanks in part to Devin Watson's season-high 23 points and game-high seven assists and classmate Jeremy Hemsley timely shooting en route to 17 points and five rebounds.

Possibly overlooked was another outstanding performance by sophomore Jalen McDaniels who reached double figures for a personal-best eighth straight game. McDaniels recorded his 10th career double-double with 12 points and a personal-high 15 rebounds.

The Aztecs had their best rebounding game of the season, with a 47-36 rebound advantage in the contest. It marked the second straight game in which the Aztecs enjoyed a double-digit advantage on the glass after being outrebounded in three of the first five contests of the season. The -11 rebound margin marked the worst of the season for the Redbirds.

SDSU limited Illinois State to 31.0 percent field goal shooting, its lowest percentage in nearly 21 months, since No. 21 Wichita State limited the Redbirds to 29.3 percent on March 5, 2017.

San Diego State led for 37:20 of the contest, including the entire second half. The Aztecs were never really in danger in the second half, but when Illinois State cut the deficit to 55-49 with 11:37 to play, the Aztecs responding with an 8-0 run. Hemsley converted on a basket and followed it with a try on the next possession and Watson made a three-pointer of his own to push the lead back to 14 points.

SDSU	FG	3FG	FT	R	F	TP	A	TO	B	S	MP
Watson	* 7-14	3-7	6-9	3	1	23	7	4	0	0	38
McDaniels	* 6-14	0-2	0-1	15	3	12	2	1	0	1	39
Mitchell	* 3-9	0-4	3-7	2	4	9	1	2	0	1	20
Schakel	* 1-3	1-2	0-0	7	5	3	0	0	0	0	25
Hemsley	* 7-13	2-5	1-3	5	4	17	3	5	1	3	39
Seiko	0-0	0-0	0-0	0	2	0	0	0	0	0	4
Arop	2-4	0-0	3-4	4	1	7	0	1	0	0	12
Mensah, N.	1-3	0-0	2-2	10	4	4	0	1	1	1	23
Team				1							
Totals	27-60	6-20	15-26	47	24	75	13	14	2	6	200

Illinois State	FG	3FG	FT	R	F	TP	A	TO	B	S	MP
Copeland	* 4-13	1-6	0-0	3	2	9	2	0	0	0	25
Evans	* 1-8	0-3	0-0	3	4	2	1	2	0	0	29
Fayne	* 2-8	0-0	12-15	3	5	16	1	0	0	1	31
Tinsley	* 2-7	0-5	2-2	6	2	6	1	0	1	3	27
Yarbrough	* 4-12	0-2	8-12	13	3	16	2	6	0	0	33
Gassman	0-1	0-1	0-0	0	1	0	0	1	0	1	9
Jefferson	4-7	4-7	2-2	1	3	14	1	2	0	0	32
Idowu	1-2	0-0	0-0	3	2	2	0	0	0	0	14
Team				4							
Totals	18-58	5-24	24-31	36	22	65	8	11	1	5	200

Halftime: San Diego State 37, Illinois State 32. **FG%:** San Diego State 45.0, Illinois State 31.0. **3FG%:** San Diego State 30.0, Illinois State 20.8. **FT%:** Illinois State 77.4, San Diego State 57.7. **Officials:** Eric Curry, Randy Heimerman, Tom O'Neil. **Technical:** Jeremy Hemsley (San Diego State).



Game 8

San Diego 73
San Diego State 61

Dec. 5, 2018 ♦ San Diego, Calif.
Viejas Arena ♦ Att.: 11,082

SAN DIEGO - San Diego connected on seven three-point field goals after intermission and shot 56.0 percent after the break to overcome a halftime deficit and defeat San Diego State, 73-61.

The Toreros snapped the Aztecs 11-game win streak in the series in games played indoors and won enemy ground for the first time since 2000.

The Aztecs played stellar defense in the first half, limiting USD to 35.7 percent field goal shooting and 0-for-11 from beyond the arc. Despite the strong performance on that side of the floor, the Aztecs, which led by as many as nine points, only entered halftime with a seven-point lead.

San Diego used a 16-5 run to open the second half to build a four-point advantage. The Aztecs took their final lead of the evening on a pair of free throws by sophomore Jordan Schakel with 10:57 to play.

USD responded with a 10-0 run to take an eight-point advantage with 7:23 to play.

The Aztecs made a final push, cutting the deficit to four points on a Devin Watson basket with 3:04 to play, but USD drew a foul late in the shot clock, converted two free throws and SDSU could draw no closer.

San Diego State was led by Watson, who tallied a game-high 22 points and added three assists. Sophomore Matt Mitchell added 13 points, four rebounds and three assists for SDSU. McDaniels reached double-figures for a career-high ninth straight game with 12 points.

USD, who had six different players make a three-point basket in the game, was led by Isaiah Pineiro with 21 points and five rebounds.

San Diego	FG	3FG	FT	R	F	TP	A	TO	B	S	MP
Pineiro	* 7-14	1-3	6-9	5	5	21	2	5	0	0	32
Floresca	* 2-6	1-3	2-2	4	5	7	4	0	0	0	19
Williams	* 3-8	1-6	0-0	3	3	7	4	1	0	0	38
Carter III	* 4-10	2-6	0-1	2	4	10	2	1	1	1	32
Wright	* 5-9	1-3	7-9	4	2	18	2	2	0	3	40
Calcaterra	0-0	0-0	1-2	0	0	1	0	0	0	0	0+
Hyllon	0-0	0-0	0-0	1	0	0	0	0	1	0	3
Jonah	0-1	0-0	0-3	4	1	0	0	0	1	0	8
Martinez	0-0	0-0	0-0	0	0	0	0	0	0	0	1
Ferguson	0-0	0-0	0-0	0	0	0	0	0	0	0	2
Sullivan	3-5	1-3	2-4	7	3	9	0	0	2	0	25
Team				2							
Totals	24-53	7-24	18-30	32	23	73	14	9	5	4	200

San Diego State	FG	3FG	FT	R	F	TP	A	TO	B	S	MP
McDaniels	* 3-9	0-3	6-8	8	5	12	2	4	0	0	29
Mitchell	* 2-4	1-1	8-10	4	5	13	3	1	0	0	35
Watson	* 9-14	3-6	1-2	2	2	22	3	4	0	0	40
Schakel	* 0-3	0-2	2-2	4	5	2	1	0	0	0	14
Hemsley	* 2-8	0-1	2-3	3	2	6	0	2	0	1	35
Seiko	0-2	0-1	0-0	0	1	0	0	0	0	1	11
Arop	0-2	0-1	0-0	2	1	0	1	1	0	0	16
Narain	0-0	0-0	0-0	0	1	0	0	0	0	0	4
Mensah, N.	2-2	0-0	2-5	3	3	6	0	0	2	0	16
Team				4							
Totals	18-44	4-15	21-30	30	25	61	10	12	2	2	200

Halftime: San Diego State 33, San Diego 26. **FG%:** San Diego 45.3, San Diego State 40.9. **3FG%:** San Diego 29.2, San Diego State 26.7. **FT%:** San Diego State 70.0, San Diego 60.0. **Officials:** Gregory Nixon, Mike Scyphers, Doran Gotschall. **Technical:** Jalen McDaniels (San Diego State).

SAN DIEGO STATE SCHEDULE/RESULTS

Record: 5-3 (Home: 3-1, Away: 1-0, Neutral: 1-2)
 Mountain West: 0-0 (Home: 0-0, Away: 0-0)

Date	SDSU NR	Opponent	SDSU Result	W-L	Record	MW	Scorer	San Diego State High		
								Rebounder	Assists	Attendance
Nov. 6	rv/--	ARKANSAS-PINE BLUFF	W 76-60	W1	1-0		Watson - 20	McDaniels - 9	McDaniels - 5	11,077
Nov. 14		TEXAS SOUTHERN	W 103-64	W2	2-0		Mitchell - 21	McDaniels - 9	Watson - 8	10,507
Nov. 19		vs. (1/1) Duke # (QF)	L 90-64	L1	2-1		Watson - 15	McDaniels - 5	McDaniels/Watson - 3	2,400 (c)
Nov. 20		vs. Xavier # (C-SF)	W 79-74	W1	3-1		McDaniels - 26	McDaniels - 8	Watson - 7	2,400 (c)
Nov. 21		vs. (rv/rv) Iowa State # (5P)	L 87-57	L1	3-2		Mitchell - 14	McDaniels - 7	Schakel/Hemsley - 2	2,400 (c)
Nov. 27		JACKSON STATE	W 87-44	W1	4-2		Mitchell/Schakel - 15	N. Mensah - 11	McDaniels/Watson - 4	10,453
Dec. 1		at Illinois State S	W 75-65	W2	5-2		Watson - 23	McDaniels - 15	Watson - 7	6,245
Dec. 5		SAN DIEGO	L 73-61	L1	5-3		Watson - 22	McDaniels - 8	Mitchell/Watson - 3	11,082
Dec. 8		at California								
Dec. 12		CAL STATE DOMINGUEZ HILLS								
Dec. 22		BRIGHAM YOUNG								
Dec. 29		BROWN								
Jan. 1		CSUN								
Jan. 5		at Boise State*								
Jan. 8		WYOMING*								
Jan. 12		at Air Force*								
Jan. 15		NEW MEXICO*								
Jan. 22		at Fresno State*								
Jan. 26		UNLV*								
Jan. 30		AIR FORCE*								
Feb. 2		at San José State*								
Feb. 5		at New Mexico*								
Feb. 9		UTAH STATE*								
Feb. 12		at Colorado State*								
Feb. 16		BOISE STATE*								
Feb. 20		NEVADA*								
Feb. 23		at UNLV*								
Feb. 26		at Utah State*								
March 2		SAN JOSÉ STATE*								
March 6		FRESNO STATE*								
March 9		at Nevada*								

Caps denotes home game. # - Maui Jim Maui Invitational (Lahaina Civic Center; Lahaina, Hawaii). S - Mountain West-Missouri Valley Challenge. * - Mountain West Game. ` - Mountain West Men's Basketball Championship (Thomas & Mack Center; Las Vegas, Nevada). c - Capacity crowd. SDSU NR - San Diego State national ranking (*Associated Press* and *USA Today* coaches polls at game time). Time to the right of opponent name indicates time remaining on a game-winning shot.

Record/Attendance Summary

	G	W-L	Total	Average	High
Home	4	3-1	43,119	10,780	11,082
Mountain West					
Away	1	1-0	6,245	6,245	6,245
Mountain West					
Neutral	3	1-2	7,200	2,400	2,400
Total	8	5-3	56,564	7,071	11,082
Mountain West					

Win/Loss Margin

	1	2	3	4	5	6	9	10	11	12	13	14	15	16	18	20	22	24	26	28	30	39	43	=<3	=<5	=<10	
Win					1			1						1								1	1			1	1
Loss										1									1		1						1

SEASON STATS

Record: 5-3 (Home: 3-1, Away: 1-0, Neutral: 1-2)

No.	Player	GP	GS	Min	Avg	TOTAL			3-PTS			FT			REBOUNDS				PF	FO	A	TO	Blk	Stl	Pts	Avg	
						FG	FGA	Pct	3FG	FGA	Pct	FT	FTA	Pct	Off	Def	Tot	Avg									
00	WATSON, Devin	8	8	285	35.6	45	96	.469	24	57	.421	19	25	.760	3	20	23	2.9	10	0	36	24	0	6	133	16.6	
05	MCDANIELS, Jalen	8	8	237	29.6	42	93	.452	5	19	.263	25	37	.676	18	46	64	8.0	26	1	19	23	5	8	114	14.3	
11	MITCHELL, Matt	8	8	201	25.1	29	67	.433	10	32	.313	34	44	.773	7	25	32	4.0	20	1	15	13	2	6	102	12.8	
42	HEMSLEY, Jeremy	8	8	247	30.9	28	66	.424	6	20	.300	20	28	.714	3	17	20	2.5	16	0	17	17	2	11	82	10.3	
20	SCHAKEL, Jordan	8	8	197	24.6	19	40	.475	13	28	.464	18	19	.947	7	28	35	4.4	30	3	8	5	1	6	69	8.6	
31	MENSAH, Nathan	8	0	125	15.6	9	21	.429	0	0	.000	13	22	.591	17	27	44	5.5	18	0	4	5	9	2	31	3.9	
24	NARAIN, Nolan	7	0	93	13.3	10	15	.667	1	2	.500	6	10	.600	9	13	22	3.1	16	0	4	8	3	3	27	3.9	
02	SEIKO, Adam	8	0	88	11.0	4	11	.364	3	7	.429	7	10	.700	2	3	5	0.6	8	0	4	3	0	4	18	2.3	
03	AROP, Aquek	7	0	80	11.4	4	12	.333	0	3	.000	3	4	.750	7	14	21	3.0	11	1	4	6	2	1	11	1.6	
35	MENSAH, Joel	5	0	23	4.6	3	10	.300	0	0	.000	3	4	.750	1	4	5	1.0	1	0	0	0	0	0	9	1.8	
23	CHANG, Ed	4	0	15	3.8	2	4	.500	2	4	.500	0	0	.000	0	1	1	0.3	0	0	1	1	2	0	6	1.5	
04	SOHIKISH, Michael	4	0	9	2.3	0	2	.000	0	1	.000	0	0	.000	0	0	0	0.0	0	0	1	1	0	1	0	0.0	
TEAM															11	11	22	2.8	1				3				0
SAN DIEGO STATE		8				195	437	.446	64	173	.370	148	203	.729	85	209	294	36.8	157	6	113	109	26	48	602	75.2	
OPPONENTS		8				186	473	.393	61	204	.299	124	176	.705	100	183	283	35.4	177	-	95	107	20	55	557	69.6	

SCORE BY PERIODS:	1st	2nd	OT	2OT	Total
SAN DIEGO STATE	305	297			602
OPPONENTS	271	286			557

Mountain West: 0-0 (Home: 0-0, Away: 0-0)

HOME/AWAY STATS

Home: 3-1

No.	Player	GP	GS	Min	Avg	TOTAL			3-PTS			FT			REBOUNDS				PF	FO	A	TO	Blk	Stl	Pts	Avg
						FG	FGA	Pct	3FG	FGA	Pct	FT	FTA	Pct	Off	Def	Tot	Avg								
00	WATSON, Devin	4	4	143	35.8	25	49	.510	12	27	.444	4	6	.667	0	11	11	2.8	5	0	18	12	0	3	66	16.5
11	MITCHELL, Matt	4	4	111	27.8	17	37	.459	7	17	.412	18	23	.783	4	16	20	5.0	7	1	13	7	1	3	59	14.8
05	MCDANIELS, Jalen	4	4	105	26.3	19	42	.452	2	9	.222	15	20	.750	8	21	29	7.3	14	1	12	15	0	7	55	13.8
20	SCHAKEL, Jordan	4	4	93	23.3	9	19	.474	6	12	.500	16	17	.941	5	13	18	4.5	12	1	4	2	1	6	40	10.0
42	HEMSLEY, Jeremy	4	4	114	28.5	13	30	.433	4	10	.400	9	15	.600	1	8	9	2.3	7	0	8	6	1	6	39	9.8
31	MENSAH, Nathan	4	0	63	15.8	7	13	.538	0	0	.000	10	18	.556	6	16	22	5.5	8	0	2	2	6	1	24	6.0
24	NARAIN, Nolan	4	0	40	10.0	8	10	.800	1	1	1.000	6	8	.750	7	5	12	3.0	8	0	2	3	1	1	23	5.8
35	MENSAH, Joel	3	0	16	5.3	3	7	.429	0	0	.000	2	2	1.000	1	4	5	1.7	1	0	0	0	0	0	8	2.7
23	CHANG, Ed	2	0	8	4.0	2	3	.667	2	3	.667	0	0	.000	0	1	1	0.5	0	0	1	1	2	0	6	3.0
02	SEIKO, Adam	4	0	47	11.8	1	6	.167	0	2	.000	3	4	.750	1	3	4	1.0	4	0	2	2	0	4	5	1.3
03	AROP, Aguek	4	0	52	13.0	1	4	.250	0	2	.000	0	0	.000	3	9	12	3.0	8	1	3	5	1	0	2	0.5
04	SOHIKISH, Michael	3	0	8	2.7	0	2	.000	0	1	.000	0	0	.000	0	0	0	0.0	0	0	1	1	0	0	0	0.0
TEAM															5 9 14 3.5				1				2		0	
SAN DIEGO STATE		4				105 222 .473			34 84 .405			83 113 .735			41 116 157 39.2				75 4		66 58		13 31		327 81.8	
OPPONENTS		4				83 239 .347			24 98 .245			51 76 .671			46 88 134 33.5				95 -		46 64		12 29		241 60.2	

SCORE BY PERIODS:	1st	2nd	OT	2OT	Total
SAN DIEGO STATE	167	160			327
OPPONENTS	104	137			241

Road/Neutral: 2-2 (Away: 1-0, Neutral: 1-2)

No.	Player	GP	GS	Min	Avg	TOTAL			3-PTS			FT			REBOUNDS				PF	FO	A	TO	Blk	Stl	Pts	Avg
						FG	FGA	Pct	3FG	FGA	Pct	FT	FTA	Pct	Off	Def	Tot	Avg								
00	WATSON, Devin	4	4	142	35.5	20	47	.426	12	30	.400	15	19	.789	3	9	12	3.0	5	0	18	12	0	3	67	16.8
05	MCDANIELS, Jalen	4	4	132	33.0	23	51	.451	3	10	.300	10	17	.588	10	25	35	8.8	12	0	7	8	5	1	59	14.8
42	HEMSLEY, Jeremy	4	4	133	33.2	15	36	.417	2	10	.200	11	13	.846	2	9	11	2.8	9	0	9	11	1	5	43	10.8
11	MITCHELL, Matt	4	4	90	22.5	12	30	.400	3	15	.200	16	21	.762	3	9	12	3.0	13	0	2	6	1	3	43	10.8
20	SCHAKEL, Jordan	4	4	104	26.0	10	21	.476	7	16	.438	2	2	1.000	2	15	17	4.3	18	2	4	3	0	0	29	7.3
02	SEIKO, Adam	4	0	41	10.3	3	5	.600	3	5	.600	4	6	.667	1	0	1	0.3	4	0	2	1	0	0	13	3.3
03	AROP, Aguek	3	0	28	9.3	3	8	.375	0	1	.000	3	4	.750	4	5	9	3.0	3	0	1	1	1	1	9	3.0
31	MENSAH, Nathan	4	0	62	15.5	2	8	.250	0	0	.000	3	4	.750	11	11	22	5.5	10	0	2	3	3	1	7	1.8
24	NARAIN, Nolan	3	0	53	17.7	2	5	.400	0	1	.000	0	2	.000	2	8	10	3.3	8	0	2	5	2	2	4	1.3
35	MENSAH, Joel	2	0	7	3.5	0	3	.000	0	0	.000	1	2	.500	0	0	0	0.0	0	0	0	0	0	0	1	0.5
23	CHANG, Ed	2	0	7	3.5	0	1	.000	0	1	.000	0	0	.000	0	0	0	0.0	0	0	0	0	0	0	0	0.0
04	SOHIKISH, Michael	1	0	1	1.0	0	0	.000	0	0	.000	0	0	.000	0	0	0	0.0	0	0	0	0	0	1	0	0.0
TEAM															6 2 8 2.0				0				1		0	
SAN DIEGO STATE		4				90 215 .419			30 89 .337			65 90 .722			44 93 137 34.2				82 2		47 51		13 17		275 68.8	
OPPONENTS		4				103 234 .440			37 106 .349			73 100 .730			54 95 149 37.2				82 -		49 43		8 26		316 79.0	

SCORE BY PERIODS:	1st	2nd	OT	2OT	Total
SAN DIEGO STATE	138	137			275
OPPONENTS	167	149			316

WIN/LOSS STATS

Wins: 5

No.	Player	GP	GS	Min	Avg	TOTAL			3-PTS			FT	FTA	Pct	REBOUNDS				PF	FO	A	TO	Blk	Stl	Pts	Avg	
						FG	FGA	Pct	3FG	FGA	Pct				Off	Def	Tot	Avg									
00	WATSON, Devin	5	5	180	36.0	28	63	.444	16	39	.410	16	21	.762	1	14	15	3.0	5	0	29	15	0	4	88	17.6	
05	MCDANIELS, Jalen	5	5	151	30.2	31	61	.508	5	13	.385	14	21	.667	14	30	44	8.8	14	0	13	15	3	8	81	16.2	
11	MITCHELL, Matt	5	5	111	22.2	21	47	.447	7	23	.304	15	22	.682	4	15	19	3.8	9	0	12	9	2	4	64	12.8	
42	HEMSLEY, Jeremy	5	5	153	30.6	19	40	.475	6	15	.400	10	17	.588	3	9	12	2.4	10	0	15	11	2	8	54	10.8	
20	SCHAKEL, Jordan	5	5	135	27.0	15	26	.577	10	17	.588	14	15	.933	4	22	26	5.2	17	2	4	3	1	6	54	10.8	
24	NARAIN, Nolan	4	0	55	13.8	10	13	.769	1	2	.500	6	8	.750	9	8	17	4.3	10	0	3	4	2	2	27	6.8	
31	MENSAH, Nathan	5	0	85	17.0	7	16	.438	0	0	.000	10	15	.667	11	23	34	6.8	12	0	2	4	6	2	24	4.8	
03	AROP, Aguek	4	0	48	12.0	3	6	.500	0	1	.000	3	4	.750	6	8	14	3.5	8	1	2	5	1	0	9	2.3	
35	MENSAH, Joel	3	0	16	5.3	3	7	.429	0	0	.000	2	2	1.000	1	4	5	1.7	1	0	0	0	0	0	8	2.7	
23	CHANG, Ed	2	0	8	4.0	2	3	.667	2	3	.667	0	0	.000	0	1	1	0.5	0	0	1	1	2	0	6	3.0	
02	SEIKO, Adam	5	0	50	10.0	1	5	.200	0	2	.000	3	4	.750	2	3	5	1.0	5	0	4	2	0	3	5	1.0	
04	SOHIKISH, Michael	3	0	8	2.7	0	2	.000	0	1	.000	0	0	.000	0	0	0	0.0	0	0	1	1	0	0	0	0.0	
TEAM																											
SAN DIEGO STATE		5				140	289	.484	47	116	.405	93	129	.721	63	144	207	41.4	92	3	86	73	19	37	420	84.0	
OPPONENTS		5				105	304	.345	30	123	.244	67	92	.728	63	104	167	33.4	114	-	52	77	9	37	307	61.4	

SCORE BY PERIODS:	1st	2nd	OT	2OT	Total
SAN DIEGO STATE	208	212			420
OPPONENTS	150	157			307

Losses: 3

No.	Player	GP	GS	Min	Avg	TOTAL			3-PTS			FT	FTA	Pct	REBOUNDS				PF	FO	A	TO	Blk	Stl	Pts	Avg	
						FG	FGA	Pct	3FG	FGA	Pct				Off	Def	Tot	Avg									
00	WATSON, Devin	3	3	105	35.0	17	33	.515	8	18	.444	3	4	.750	2	6	8	2.7	5	0	7	9	0	2	45	15.0	
11	MITCHELL, Matt	3	3	90	30.0	8	20	.400	3	9	.333	19	22	.864	3	10	13	4.3	11	1	3	4	0	2	38	12.7	
05	MCDANIELS, Jalen	3	3	86	28.7	11	32	.344	0	6	.000	11	16	.688	4	16	20	6.7	12	1	6	8	2	0	33	11.0	
42	HEMSLEY, Jeremy	3	3	94	31.3	9	26	.346	0	5	.000	10	11	.909	0	8	8	2.7	6	0	2	6	0	3	28	9.3	
20	SCHAKEL, Jordan	3	3	62	20.7	4	14	.286	3	11	.273	4	4	1.000	3	6	9	3.0	13	1	4	2	0	0	15	5.0	
02	SEIKO, Adam	3	0	38	12.7	3	6	.500	3	5	.600	4	6	.667	0	0	0	0.0	3	0	0	1	0	1	13	4.3	
31	MENSAH, Nathan	3	0	40	13.3	2	5	.400	0	0	.000	3	7	.429	6	4	10	3.3	6	0	2	1	3	0	7	2.3	
03	AROP, Aguek	3	0	32	10.7	1	6	.167	0	2	.000	0	0	.000	1	6	7	2.3	3	0	2	1	1	1	2	0.7	
35	MENSAH, Joel	2	0	7	3.5	0	3	.000	0	0	.000	1	2	.500	0	0	0	0.0	0	0	0	0	0	0	1	0.5	
24	NARAIN, Nolan	3	0	38	12.7	0	2	.000	0	0	.000	0	2	.000	0	5	5	1.7	6	0	1	4	1	1	0	0.0	
23	CHANG, Ed	2	0	7	3.5	0	1	.000	0	1	.000	0	0	.000	0	0	0	0.0	0	0	0	0	0	0	0	0.0	
04	SOHIKISH, Michael	1	0	1	1.0	0	0	.000	0	0	.000	0	0	.000	0	0	0	0.0	0	0	0	0	0	1	0	0.0	
TEAM																											
SAN DIEGO STATE		3				55	148	.372	17	57	.298	55	74	.743	22	65	87	29.0	65	3	27	36	7	11	182	60.7	
OPPONENTS		3				81	169	.479	31	81	.383	57	84	.679	37	79	116	38.7	63	-	43	30	11	18	250	83.3	

SCORE BY PERIODS:	1st	2nd	OT	2OT	Total
SAN DIEGO STATE	97	85			182
OPPONENTS	121	129			250

VS. NATIONALLY RANKED OPPONENTS

Record: 0-1 (Home: 0-0, Away: 0-0, Neutral: 0-1)

No.	Player	GP	GS	Min	Avg	TOTAL			3-PTS			FT			REBOUNDS				PF	FO	A	TO	Blk	Stl	Pts	Avg														
						FG	FGA	Pct	3FG	FGA	Pct	FT	FTA	Pct	Off	Def	Tot	Avg																						
00	WATSON, Devin	1	1	34	34.0	5	8	.625	3	6	.500	2	2	1.000	1	3	4	4.0	3	0	3	3	0	2	15	15.0														
42	HEMSLEY, Jeremy	1	1	28	28.0	4	11	.364	0	4	.000	4	4	1.000	0	4	4	4.0	2	0	0	3	0	1	12	12.0														
05	MCDANIELS, Jalen	1	1	30	30.0	3	9	.333	0	0	.000	5	7	.714	1	4	5	5.0	3	0	3	3	2	0	11	11.0														
11	MITCHELL, Matt	1	1	27	27.0	3	9	.333	0	4	.000	5	6	.833	1	2	3	3.0	4	0	0	2	0	1	11	11.0														
02	SEIKO, Adam	1	0	11	11.0	2	2	1.000	2	2	1.000	2	4	.500	0	0	0	0.0	1	0	0	0	0	0	8	8.0														
20	SCHAKEL, Jordan	1	1	26	26.0	1	5	.200	1	4	.250	2	2	1.000	2	2	4	4.0	4	0	1	1	0	0	5	5.0														
03	AROP, Aquek	1	0	8	8.0	1	3	.333	0	1	.000	0	0	.000	0	4	4	4.0	1	0	0	0	1	1	2	2.0														
24	NARAIN, Nolan	1	0	18	18.0	0	1	.000	0	0	.000	0	2	.000	0	2	2	2.0	3	0	0	1	0	1	0	0.0														
31	MENSAH, Nathan	1	0	10	10.0	0	3	.000	0	0	.000	0	0	.000	1	1	2	2.0	2	0	1	0	0	0	0	0.0														
23	CHANG, Ed	1	0	4	4.0	0	0	.000	0	0	.000	0	0	.000	0	0	0	0.0	0	0	0	0	0	0	0	0.0														
35	MENSAH, Joel	1	0	4	4.0	0	2	.000	0	0	.000	0	0	.000	0	0	0	0.0	0	0	0	0	0	0	0	0.0														
04	SOHIKISH, Michael	1	0	1	1.0	0	0	.000	0	0	.000	0	0	.000	0	0	0	0.0	0	0	0	0	0	1	0	0.0														
TEAM															2	0	2	2.0	0			0																		
SAN DIEGO STATE		1				19	53	.358	6	21	.286	20	27	.741	8	22	30	30.0	23	0	8	13	3	7	64	64.0														
OPONENTS		1				29	57	.509	10	25	.400	22	34	.647	14	29	43	43.0	25	-	12	15	4	7	90	90.0														

SCORE BY PERIODS:	1st	2nd	OT	2OT	Total
SAN DIEGO STATE	32	32			64
OPONENTS	49	41			90

INDIVIDUAL GAME-BY-GAME (POINTS/REBS./ASTS.)

	0	2	3	4	5	11	13	20	23	24	31	35	42
	Devin	Adam	Aguek	Michael	Jalen	Matt	Caleb	Jordan	Ed	Nolan	Nathan	Joel	Jeremy
Opponent	Watson	Seiko	Arop	Sohikish	McDaniels	Mitchell	Giordano	Schakel	Chang	Narain	Mensah	Mensah	Hemsley
ARKANSAS-PINE BLUFF	20/4/3	2/0/0	0/2/0	0/0/0	15/9/5	10/5/4	DND	7/5/2	CD	4/3/1	2/3/0	2/0/0	14/1/3
TEXAS SOUTHERN	14/2/8	0/1/1	2/4/0	0/0/0	14/9/1	21/5/3	DND	16/7/0	3/1/0	8/5/1	11/5/2	4/2/0	10/2/2
vs. (1/1) Duke # (QF)	15/4/3	8/0/0	2/4/0	0/0/0	11/5/3	11/3/0	DNT	5/4/1	0/0/0	0/2/0	0/2/1	0/0/0	12/4/0
vs. Xavier # (C-SF)	21/3/7	0/1/2	CD	CD	26/8/1	9/1/1	DNT	13/5/1	CD	4/5/1	2/5/0	CD	4/1/4
vs. (rv/rv) Iowa State # (5P)	8/2/1	5/0/0	0/1/1	CD	10/7/1	14/6/0	DNT	8/1/2	0/0/0	0/3/1	1/5/1	1/0/0	10/1/2
JACKSON STATE	10/3/4	3/3/1	0/4/2	0/0/1	14/3/4	15/6/3	DND	15/2/1	3/0/1	11/4/0	5/11/0	2/3/0	9/3/3
at Illinois State S	23/3/7	0/0/0	7/4/0	CD	12/15/2	9/2/1	DNT	3/7/0	CD	DNT-Flu	4/10/0	CD	17/5/3
SAN DIEGO	22/2/3	0/0/0	0/2/1	CD	12/8/2	13/4/3	DND	2/4/1	CD	0/0/0	6/3/0	CD	6/3/0
at California													
CAL STATE DOMINGUEZ HILLS													
BRIGHAM YOUNG													
BROWN													
CSUN													
at Boise State*													
WYOMING*													
at Air Force*													
NEW MEXICO*													
at Fresno State*													
UNLV*													
AIR FORCE*													
at San José State*													
at New Mexico*													
UTAH STATE*													
at Colorado State*													
BOISE STATE*													
NEVADA*													
at UNLV*													
at Utah State*													
SAN JOSÉ STATE*													
FRESNO STATE*													
at Nevada*													

Red indicates players started. CD – Did Not Play-Coach's Decision. DND - Did Not Dress. DNT - Did Not Travel. INJ – Did Not Play-Injured. SUSP - Suspension. Caps denotes home game. # - Maui Jim Maui Invitational (Lahaina Convention Center; Lahaina, Hawaii). S - Mountain West-Missouri Valley Challenge. * – Mountain West Game. ` - Mountain West Men's Basketball Championship (Thomas & Mack Center; Las Vegas, Nevada).

STARTING LINEUPS

F	F	G	G	G	W-L	Record As SDSU Starter	Season	Career*
McDaniels	Mitchell	Hemsley	Schakel	Watson	5-3	Jeremy Hemsley	5-3	44-27
						Jalen McDaniels	5-3	18-11
						Matt Mitchell	5-3	27-13
						Nolan Narain		1-0
						Jordan Schakel	5-3	5-3
						Devin Watson	5-3	27-14
						* Aztec career		

INDIVIDUAL SUPERLATIVES

Category	San Diego State	Opponent
Points Scored	26 - Jalen McDaniels vs. Xavier (11-20-18)	29 - Martaveous McKnight, Arkansas-Pine Bluff (11-6-18)
Field Goals	9 - Jalen McDaniels vs. Xavier (11-20-18); Devin Watson vs. USD (12-5-18)	12 - Martaveous McKnight, Arkansas-Pine Bluff (11-6-18)
Field Goals Attempted	14 - Matt Mitchell, once; Jalen McDaniels, three times; Devin Watson, three times	26 - Martaveous McKnight, Arkansas-Pine Bluff (11-6-18)
Highest FG Percentage (min. 5 made)	.833 (5-6) - Jordan Schakel vs. Jackson State (11-27-18)	.857 (6-7) - Tre Jones, (1/1) Duke (11-19-20)
Highest FG Percentage (min. 10 made)	N/A	.462 (12-26) - Martaveous McKnight, Arkansas-Pine Bluff (11-6-18)
3-Point Field Goals Made	6 - Devin Watson vs. Arkansas-Pine Bluff (11-6-18)	5 - Martaveous McKnight, Arkansas-Pine Bluff (11-6-18)
3-Point Field Goals Attempted	11 - Jeremy Hemsley vs. (1/1) Duke (11-19-18); Devin Watson vs. Xavier (11-20-18)	10 - Martaveous McKnight, Arkansas-Pine Bluff (11-6-18)
3-Point Field Goal Percentage (min. 4 made)	.600 (6-10) - Devin Watson vs. Arkansas-Pine Bluff (11-6-18)	.667 (4-6) - Marial Shayok, Iowa State (11-21-18)
3-Point Field Goal Percentage (min. 5 made)	.600 (6-10) - Devin Watson vs. Arkansas-Pine Bluff (11-6-18)	.500 (5-10) - Martaveous McKnight, Arkansas-Pine Bluff (11-6-18)
Free Throws	8 - Matt Mitchell vs. San Diego (12-5-18)	12 - Phil Fayne, Illinois State (12-1-18)
Free Throws Attempted	10 - Matt Mitchell vs. San Diego (12-5-18)	15 - Phil Fayne, Illinois State (12-1-18)
Free Throw Percentage (min. 7 made)	1.000 (7-7) - Matt Mitchell vs. Texas Southern (11-14-18)	1.000 (9-9) - Michael Jacobson, Iowa State (11-21-18)
Free Throw Percentage (min. 10 made)	N/A	.800 (12-15) - Phil Fayne, Illinois State (12-1-18)
Offensive Rebounds	5 - Jalen McDaniels at Illinois State (12-1-18)	5 - Michael Jacobson, Iowa State (11-21-18)
Defensive Rebounds	10 - N. Mensah vs. Jackson State (11-27-18); McDaniels at Illinois State (12-1-18)	10 - Milik Yarbrough, Illinois State (12-1-18)
Total Rebounds	15 - Jalen McDaniels at Illinois State (12-1-18)	13 - Milik Yarbrough, Illinois State (12-1-18)
Assists	8 - Devin Watson vs. Texas Southern (11-14-18)	6 - Nick Weiler-Babb, Iowa State (11-21-18)
Blocked Shots	3 - Jalen McDaniels vs. Xavier (11-20-18)	2 - Tyrese Haliburton, Iowa State (11-21-18); Finn Sullivan, San Diego (12-5-18)
Steals	4 - Jordan Schakel vs. Jackson State (11-27-18)	5 - Zion Williamson, (1/1) Duke (11-19-18)
Minutes Played	40 - Devin Watson vs. San Diego (12-5-18)	40 - Isaiah Wright, San Diego (12-5-18)

TEAM SUPERLATIVES

SDSU High	SDSU Low	Category	Opponent High	Opponent Low
103 vs. Texas Southern (11-14-18)	57 vs. Iowa State (11-21-18)	Points Scored	90, (1/1) Duke (11-19-18)	44, Jackson State (11-27-18)
34 vs. Texas Southern (11-14-18)	18 vs. Iowa State (11-21-18); vs. San Diego (12-5-18)	Field Goals	29, (1/1) Duke (11-19-18)	15, Jackson State (11-27-18)
65 vs. Texas Southern (11-14-18)	44 vs. San Diego (12-5-18)	Field Goals Attempted	72, Texas Southern (11-14-18)	53, San Diego (12-5-18)
.523 vs. Texas Southern (11-14-18)	.353 vs. Iowa State (11-21-18)	FG Percentage	.509, (1/1) Duke (11-19-18)	.259, Jackson State (11-27-18)
12 vs. Arkansas-Pine Bluff (11-6-18)	4 vs. San Diego (12-5-18)	3-Point Field Goals Made	14, Iowa State (11-21-18)	4, Jackson State (11-27-18)
27 vs. Arkansas-Pine Bluff (11-6-18); vs. Xavier (11-20-18)	15 vs. San Diego (12-5-18)	3-Point Field Goals Attempted	32, Iowa State (11-21-18)	20, Jackson State (11-27-18)
.444 vs. Arkansas-Pine Bluff (11-6-18); Texas Southern (11-14-18)	.267 vs. San Diego (12-5-18)	3-Point Field Goal Percentage	.438, Iowa State (11-21-18)	.192, Texas Southern (11-14-18)
27 vs. Texas Southern (11-14-18)	14 vs. Iowa State (11-21-18)	Free Throws Made	24, Illinois State (12-1-18)	10, Jackson State (11-27-18)
36 vs. Texas Southern (11-14-18)	17 vs. Iowa State (11-21-18)	Free Throws Attempted	34, (1/1) Duke (11-19-18)	14, UAPB (11-6-18); Jackson State (11-27-18)
.824 vs. Iowa State (11-21-18)	.577 at Illinois State (12-1-18)	Free Throw Percentage	.857, Arkansas-Pine Bluff (11-6-18)	.600, San Diego (12-5-18)
17 at Illinois State (12-1-18)	6 vs. San Diego (12-5-18)	Offensive Rebounds	16, Texas Southern (11-14-18)	10, three times
34 vs. Jackson State (11-27-18)	19 vs. Iowa State (11-21-18)	Defensive Rebounds	29, (1/1) Duke (11-19-18)	16, Xavier (11-20-18)
48 vs. Texas Southern (11-14-18)	27 vs. Iowa State (11-21-18)	Total Rebounds	43, (1/1) Duke (11-19-18)	29, Xavier (11-20-18); Jackson State (11-27-18)
25 vs. San Diego (12-5-18)	14 vs. Arkansas-Pine Bluff (11-6-18)	Fouls	27, Texas Southern (11-14-18)	15, Iowa State (11-21-18)
3 vs. San Diego (12-5-18)	0, four times	Fouled Out	2, San Diego (12-5-18)	0, Arkansas-Pine Bluff (11-6-18); Iowa State (11-21-18)
20 vs. Jackson State (11-27-18)	8 vs. (1/1) Duke (11-19-18)	Assists	23, Jackson State (11-27-18)	8, Illinois State (12-1-18)
21 vs. Jackson State (11-27-18)	11 vs. Iowa State (11-21-18)	Turnovers	23, Jackson State (11-27-18)	6, Iowa State (11-21-18)
6 vs. Xavier (11-20-18)	2, four times	Blocked Shots	5, Jackson State (11-27-18); San Diego (12-5-18)	0, Texas Southern (11-14-18)
13 vs. Jackson State (11-27-18)	2, three times	Steals	9, UAPB (11-6-18); Jackson State (11-27-18)	4, San Diego (12-5-18)
54 (2nd) vs. Texas Southern (11-14-18)	25 (2nd) vs. Iowa State (11-21-18)	Points/Half	49 (1st), Duke (11-19-18)	21 (1st), Jackson State (11-27-18)
.567 (1st) vs. Texas Southern (11-14-18)	.227 (2nd) vs. San Diego (12-5-18)	FG Percentage/Half	.538 (2nd), Duke (11-19-18)	.194 (2nd), Jackson State (11-27-18)
6 vs. Texas Southern (11-14-18)	3, four times	Double-Figure Scorers	5, (1/1) Duke (11-19-18)	0, Jackson State (11-27-18)
+15 vs. Jackson State (11-27-18)	-24 vs. Iowa State (11-21-18)	Rebound Margin	+24, Iowa State (11-21-18)	-15, Jackson State (11-27-18)
+28 vs. Jackson State (11-27-18)	-17 vs. (1/1) Duke (11-19-18)	Halftime Scoring Margin	+17, Duke (11-19-18)	-28, Jackson State (11-27-18)

BIGGEST LEADS/TIME IN LEAD/SPECIALTY STATS

Date	Opponent	SDSU Result	SDSU Big		Opp Big		Ties	LC	SDSU in		Opp in	Tied	Paint		Off TOs		2nd Ch.		Bench	
			Lead	Lead	Lead	Lead			SD	Opp			SD	Opp	SD	Opp	SD	Opp		
Nov. 6	ARKANSAS-PINE BLUFF	W 76-60	23	3	4	2	34:26	1:34	4:00	22	16	26	17	17	5	10	13			
Nov. 14	TEXAS SOUTHERN	W 103-64	41	0	0	0	39:34	0:00	0:25	44	34	23	13	22	6	28	32			
Nov. 19	vs. (1/1) Duke # (QF)	L 90-64	2	35	0	1	0:05	39:00	0:39	18	32	8	20	9	14	10	23			
Nov. 20	vs. Xavier # (C-SF)	W 79-74	9	19	1	1	13:08	25:07	1:45	20	36	13	17	12	8	6	24			
Nov. 21	vs. (rv/rv) Iowa State # (5P)	L 87-57	0	33	0	0	0:00	39:48	0:12	10	22	3	17	7	16	7	25			
Nov. 27	JACKSON STATE	W 87-44	43	0	0	0	39:10	0:00	0:23	22	8	24	18	10	2	24	20			
Dec. 1	at Illinois State S	W 75-65	14	3	0	1	37:20	2:00	0:40	32	18	17	13	17	16	11	16			
Dec. 5	SAN DIEGO	L 73-61	9	12	5	3	23:34	12:52	3:34	18	28	7	14	11	5	6	10			
Dec. 8	at California																			
Dec. 12	CAL STATE DOMINGUEZ HILLS																			
Dec. 22	BRIGHAM YOUNG																			
Dec. 29	BROWN																			
Jan. 1	CSUN																			
Jan. 5	at Boise State*																			
Jan. 8	WYOMING*																			
Jan. 12	at Air Force*																			
Jan. 15	NEW MEXICO*																			
Jan. 22	at Fresno State*																			
Jan. 26	UNLV*																			
Jan. 30	AIR FORCE*																			
Feb. 2	at San José State*																			
Feb. 5	at New Mexico*																			
Feb. 9	UTAH STATE*																			
Feb. 12	at Colorado State*																			
Feb. 16	BOISE STATE*																			
Feb. 20	NEVADA*																			
Feb. 23	at UNLV*																			
Feb. 26	at Utah State*																			
March 2	SAN JOSÉ STATE*																			
March 6	FRESNO STATE*																			
March 9	at Nevada*																			

Caps denotes home game. # - Maui Jim Maui Invitational (Lahaina Civic Center; Lahaina, Hawaii). S - Mountain West-Missouri Valley Challenge. * - Mountain West Game. ` - Mountain West Men's Basketball Championship (Thomas & Mack Center; Las Vegas, Nevada).

LEADS AND DEFICITS	SEASON	MOUNTAIN WEST GAME
SDSU Biggest Halftime Lead	28 vs. Jackson State (11-27-18)	
SDSU Biggest Halftime Lead Lost	7 vs. San Diego (12-5-18)	
SDSU Biggest Halftime Lead Lost in a Loss	7 vs. San Diego (12-5-18)	
SDSU Biggest Halftime Deficit	17 vs. (1/1) Duke (11-19-18)	
SDSU Biggest Halftime Deficit Overcome	3 vs. Xavier (11-20-18)	
SDSU Biggest Halftime Deficit Overcome for Victory	3 vs. Xavier (11-20-18)	
SDSU Biggest Lead	43 vs. Jackson State (11-27-18)	
SDSU Biggest Lead Lost	12 vs. San Diego (12-5-18)	
SDSU Biggest Lead Lost in a Loss	12 vs. San Diego (12-5-18)	
SDSU Biggest Deficit	35 vs. (1/1) Duke (11-19-18)	
SDSU Biggest Deficit Overcome	19 vs. Xavier (11-20-18)	
SDSU Biggest Deficit Overcome in a Victory	19 vs. Xavier (11-20-18)	

MISCELLANEOUS STATISTICS

SEASON	Team Leader -----			Games With -----					Double-Doubles	
	Points	Rebounds	Assists	10+ Pts	20+Pts	30+Pts	10+Rebs	10+Ast	Point/Reb.	Point/Ast.
Aguek Arop										
Jeremy Hemsley			1	5						
Jalen McDaniels	1	7	3	8	1		1		1	
Joel Mensah										
Nathan Mensah		1		1			2			
Matt Mitchell	3		2	6	1					
Nolan Narain				1						
Jordan Schakel	1		1	3						
Adam Seiko										
Michael Sohikish										
Devin Watson	4		6	7	4					

CAREER	Team Leader -----			Games With -----					Double-Doubles	
	Points	Rebounds	Assists	10+ Pts	20+Pts	30+Pts	10+Rebs	10+Ast	Point/Reb.	Point/Ast.
Aguek Arop										
Jeremy Hemsley	27		32	62	9	1				
Jalen McDaniels	9	25	3	26	1		12		10	
Joel Mensah										
Nathan Mensah		1		1			2			
Matt Mitchell	9	3	4	26	3	1				
Nolan Narain	1			3						
Jordan Schakel	1		1	4						
Adam Seiko										
Michael Sohikish										
Devin Watson	13		18	72	27	3				

DUNKS	SEASON	GM. HIGH
Jeremy Hemsley	3	1
Joel Mensah	1	1
Nathan Mensah	3	2
Jalen McDaniels	10	3
Nolan Narain	2	1
TOTAL	19	4

TOP SCORING PERFORMANCES
26, Jalen McDaniels vs. Xavier (11-20-18)
23, Devin Watson at Illinois State (12-1-18)
22, Devin Watson vs. San Diego (12-5-18)
21, Devin Watson vs. Xavier (11-20-18)
21, Matt Mitchell vs. Texas Southern (11-14-18)
20, Devin Watson vs. Arkansas-Pine Bluff (11-6-18)
17, Jeremy Hemsley at Illinois State (12-1-18)
16, Jordan Schakel vs. Texas Southern (11-14-18)
15, Jalen McDaniels vs. Arkansas-Pine Bluff (11-6-18)
15, Devin Watson vs. (1/1) Duke (11-19-18)
15, Matt Mitchell vs. Jackson State (11-27-18)
15, Jordan Schakel vs. Jackson State (11-27-18)

TOP REBOUNDING PERFORMANCES
15, Jalen McDaniels at Illinois State (12-1-18)
11, Nathan Mensah vs. Jackson State (11-27-18)
10, Nathan Mensah at Illinois State (12-1-18)
9, Jalen McDaniels vs. Arkansas-Pine Bluff (11-6-18)
9, Jalen McDaniels vs. Texas Southern (11-14-18)
8, Jalen McDaniels vs. Xavier (11-20-18)
8, Jalen McDaniels vs. San Diego (12-5-18)

TOP ASSIST PERFORMANCES
8, Devin Watson vs. Texas Southern (11-14-18)
7, Devin Watson vs. Xavier (11-20-18)
7, Devin Watson at Illinois State (12-1-18)
5, Jalen McDaniels vs. Arkansas-Pine Bluff (11-6-18)

TOP 3-POINT FG PERFORMANCES
6, Devin Watson vs. Arkansas-Pine Bluff (11-6-18)

TOP STEALS
4, Jordan Schakel vs. Jackson State (11-27-18)
3, Jeremy Hemsley vs. Arkansas-Pine Bluff (11-6-18)
3, Jalen McDaniels vs. Arkansas-Pine Bluff (11-6-18)
3, Jalen McDaniels vs. Texas Southern (11-14-18)
3, Adam Seiko vs. Jackson State (11-27-18)
3, Jeremy Hemsley at Illinois State (12-1-18)

GAMES MISSED	
Nolan Narain	1
TOTAL	N/A

* - conference game. ^ - conference tournament game.

SEASON/CAREER HIGHS

#0 • DEVIN WATSON

	Season	Career
Points	23 at Illinois State, 12-1-18	33 - two times
Rebounds	4 - two times	8 vs. Coppin State, 12-18-15
Assists	8 vs. Texas Southern, 11-14-18	9 at Arizona State, 11-14-17
Steals	2 - two times	6 at Florida Gulf Coast, 11-25-14
Blocked Shots		
Minutes	40 vs. San Diego, 12-5-18	42 - two times
10+ Scoring Games	6 times (4-2)	71 times
20+ Scoring Games	4 times (3-1)	27 times
30+ Scoring Games		3 times

#2 • ADAM SEIKO

	Season/Career
Points	8 vs. (1/1) Duke, 11-19-18
Rebounds	3 vs. Jackson State, 11-27-18
Assists	2 vs. Xavier, 11-20-18
Steals	3 vs. Jackson State, 11-27-18
Blocked Shots	
Minutes	16 vs. Iowa State, 11-21-18

#3 • AGUEK AROP

	Season/Career
Points	7 at Illinois State, 12-1-18
Rebounds	4 - four times
Assists	2 vs. Jackson State, 11-27-18
Steals	1 vs. (1/1) Duke, 11-19-18
Blocked Shots	1 - two times
Minutes	16 vs. San Diego, 12-5-18

#4 • MICHAEL SOHIKISH

	Season	Career
Points		4 vs. San Diego Christian, 11-10-17
Rebounds		1 - two times
Assists	1 vs. Jackson State, 11-27-18	1 - two times
Steals	1 vs. (1/1) Duke, 11-19-18	1 - three times
Blocked Shots		
Minutes	3 - two times	6 vs. Sacramento State, 11-23-17

#5 • JALEN MCDANIELS

	Season	Career
Points	26 vs. Xavier, 11-20-18	19 at Colorado State, 1-2-18
Rebounds	15 at Illinois State, 12-1-18	15 at Illinois State, 12-1-18
Assists	5 vs. Arkansas-Pine Bluff, 11-6-18	5 vs. Arkansas-Pine Bluff, 11-6-18
Steals	3 - two times	4 vs. San José State, 1-9-18
Blocked Shots	3 vs. Xavier, 11-20-18	3 - two times
Minutes	39 at Illinois State, 12-1-18	39 at Illinois State, 12-1-18
10+ Scoring Games	8 times (5-3)	26 times
20+ Scoring Games	1 time (1-0)	1 time
10+ Rebounding Games	1 time (1-0)	12 times
Double-Doubles	1 time (1-0)	10 times

#11 • MATT MITCHELL

	Season	Career
Points	21 vs. Texas Southern, 11-14-18	31 vs. Eastern Illinois, 11-20-17
Rebounds	6 - two times	9 vs. Washington State, 11-26-17
Assists	4 vs. Arkansas-Pine Bluff, 11-16-18	6 vs. California, 12-9-17
Steals	1 - six times	3 - four times
Blocked Shots	1 - two times	3 vs. Air Force, 2-3-18
Minutes	35 vs. San Diego, 12-5-18	36 vs. Gonzaga, 12-21-17
10+ Scoring Games	6 times (3-3)	26 times
20+ Scoring Games	1 time (1-0)	3 times
30+ Scoring Games		1 time

#13 • CALEB GIORDANO

	Season/Career
Points	
Rebounds	
Assists	
Steals	
Blocked Shots	
Minutes	

#20 • JORDAN SCHAKEL

	Season	Career
Points	16 vs. Texas Southern, 11-14-18	16 vs. Texas Southern, 11-14-18
Rebounds	7 - two times	7 - three times
Assists	2 - two times	2 - seven times
Steals	4 vs. Jackson State, 11-27-18	4 vs. Jackson State, 11-27-18
Blocked Shots	1 vs. Texas Southern, 11-14-18	1 - four times
Minutes	31 vs. Xavier, 11-20-18	31 vs. Xavier, 11-20-18
10+ Scoring Games	3 times (3-0)	4 times

#22 • MALACHI FLYNN

	Season	Career
Points		30 vs. Colorado, 2-15-18
Rebounds		9 vs. Montana State, 11-11-16
Assists		11 vs. Arizona, 1-31-18
Steals		4 vs. Oregon, 3-1-18
Blocked Shots		1 - three times
Minutes		42 vs. Oregon, 3-7-18
10+ Scoring Games		38 times
20+ Scoring Games		12 times
30+ Scoring Games		1 time

#23 • ED CHANG

	Season/Career
Points	3 - two times
Rebounds	1 vs. Texas Southern, 11-14-18
Assists	1 vs. Jackson State, 11-27-18
Steals	
Blocked Shots	2 vs. Jackson State, 11-27-18
Minutes	5 vs. Jackson State, 11-27-18

#24 • NOLAN NARAIN

	Season	Career
Points	11 vs. Jackson State, 11-27-18	18 vs. Wyoming, 2-14-18
Rebounds	5 - two times	7 - two times
Assists	1 - four times	2 - two times
Steals	1 - three times	1 - two times
Blocked Shots	1 - two times	1 - two times
Minutes	19 vs. Xavier, 11-20-18	24 vs. Sacramento State, 11-23-17
10+ Scoring Games	1 time (1-0)	2 times

#31 • NATHAN MENSAH

	Season/Career
Points	11 vs. Texas Southern, 11-14-18
Rebounds	11 vs. Jackson State, 11-27-18
Assists	2 vs. Texas Southern, 11-14-18
Steals	1 - two times
Blocked Shots	2 vs. Texas Southern, 11-14-18; vs. San Diego, 12-5-18
Minutes	23 at Illinois State, 12-1-18
10+ Scoring Games	1 time (1-0)
10+ Rebounding Games	2 times (2-0)

#35 • JOEL MENSAH

	Season/Career
Points	4 vs. Texas Southern, 11-14-18
Rebounds	3 vs. Jackson State, 11-27-18
Assists	
Steals	
Blocked Shots	
Minutes	6 - two times

#42 • JEREMY HEMSLEY

	Season	Career
Points	17 at Illinois State, 12-1-18	30 at Nevada, 1-4-17
Rebounds	5 at Illinois State, 12-1-18	7 vs. San José State, 1-10-17
Assists	4 vs. Xavier, 11-20-18	9 vs. Savannah State, 11-28-16
Steals	3 - two times	4 at Wyoming, 2-24-16
Blocked Shots	1 - two times	2 - five times
Minutes	39 at Illinois State, 12-1-18	39 at Illinois State, 12-1-18
10+ Scoring Games	5 times (3-2)	62 times
20+ Scoring Games		9 times
30+ Scoring Games		1 time

MISCELLANEOUS STATISTICS

San Diego State's Record When...

Category	2018-19 Season	Dutcher Era	SDSU Streak	Note
Home	3-1	16-3	Lost 1	SDSU is 72-12 in its last 84 home games and 45-6 in its last 51 MW home games (since Jan. 26, 2013). Last loss: vs. San Diego (12-5-18)
Away	1-0	5-7	Won 3	SDSU is 60-36 in its last 96 road games; Aztecs are 59-28 in last 87 road games vs. non-AP top 25 teams
Neutral	1-2	6-4	Lost 1	Aztecs have won 39 of the last 60 games at neutral sites (39-21); Won two of last four meetings with AP Top 25 teams
Scoring First	3-2	21-8	Lost 1	SDSU is 138-42 in its last 180 games in which it has scored first. Last loss: vs. San Diego (12-5-18)
Opponent Scores First	2-1	6-6	Won 1	SDSU is 77-32 in its last 109 games in which the opponent has scored first
Leading at Half	4-1	25-5	Lost 1	SDSU is 87-13 in its last 100 games when ahead at half; 90-6 in last 96 at home when leading at half. Last loss: vs. San Diego (12-5-18)
Trailing at Half	1-2	2-7	Lost 1	SDSU is 7-18 the last 25 times trailing at the half and 33-47 since the start of '10-11
Tied at Half		0-2	Lost 2	SDSU is 7-5 in last 12 games that have been tied at half
Leading with 5:00 Left	5-0	26-4	Won 16	Won 279 of last 288; 164-game winning streak snapped vs. Boise State (2-27-16); Last loss before 164-game winning streak: at Wyoming (1-9-10)
Trailing with 5:00 Left	0-3	0-10	Lost 21	SDSU is 7-53 in its last 60; Last win: vs. Utah State (3-10-16)
Tied with 5:00 Left		1-0	Won 1	SDSU is 4-3 in last seven outings
In Overtime			Won 3	SDSU is 21-2 in its last 23 in OT; Last loss: at Cincinnati (12-17-14); Won last seven OT home games
SDSU Outrebounds Opp.	4-0	21-6	Won 4	SDSU is 52-13 in its last 65 and 162-32 in its last 194 games. Last loss: vs. Houston (3-15-18)
SDSU is Outrebounded	1-3	5-7	Lost 3	SDSU is 45-37 in its last 82 games when outrebounded; Last win: vs. Arkansas-Pine Bluff (11-6-18)
SDSU Commits Fewer TOs	3-1	18-3	Won 1	SDSU is 63-10 in its last 73 when committing fewer turnovers. Last loss: vs. (1/1) Duke (11-19-18)
Opp. Commits Fewer TOs	2-2	7-10	Lost 1	SDSU is 70-44 in its last 114 games when committing more turnovers; Last win: at Illinois State (12-1-18)
SDSU More FT Attempts	4-0	22-2	Won 4	SDSU is 160-27 in its last 187 games in the category. Last loss: vs. Houston (3-15-18)
Opp. More FT Attempts	1-2	3-10	Won 1	SDSU is 46-41 in its last 87 games in this category. Last win: at Illinois State (12-1-18)
SDSU Shoots Better than Opp.	5-0	24-2	Won 15	SDSU is 26-2 in last 28; 187-12 in last 199 with higher FG pct. Last loss: at New Mexico (1-20-18)
Opp. Shoots Better than SDSU	0-3	2-12	Lost 9	SDSU is 36-60 since the start of '10-11 when the opponent has a higher FG pct.; Last win: vs. Gonzaga (12-21-17)
SDSU Shoots 50% or Better	3-0	12-0	Won 70	Won 70 straight; Last loss: at No. 15 UNM (2-6-10); Won 74 straight at home when FG pct. >= 50.0 pct. (last loss: UNLV, 1-26-02)
SDSU Shoots 40-50%	2-1	12-9	Lost 1	Since March 3, 2010, SDSU is 107-27 overall and 56-8 at home
SDSU Shoots 40% or Less	0-2	3-5	Lost 3	SDSU is 75-16 when shooting 38.9 pct. or better (since Jan. 31, 2015); SDSU is 74-5 since Feb. 22, 2012, at home when shooting at least 38.9 pct.
Opp. Shoots 50% or Better	0-1	0-5	Lost 7	Duke snapped streak of 41 straight SDSU foes to shoot less than 50 pct. in the '15 NCAA tourney
Opp. Shoots 40-50%	1-2	8-8	Lost 2	Suffered seven losses last season. Last loss: vs. San Diego (12-5-18)
Opp. Shoots 40% or Less	4-0	19-1	Won 4	SDSU is 228-31 in last 259 games. Last loss: vs. Houston (3-15-18)
SDSU Bench Outscores Opp.	1-0	16-5	Won 1	SDSU is 143-29 in this category since the beginning of the 2010-11 season; Aztecs are 111-25 in last 136 games
Opp. Bench Outscores SDSU	4-3	10-9	Lost 1	SDSU is 66-43 in this category since the beginning of the 2010-11 season
SDSU Scores Less Than 60	0-1	0-2	Lost 3	SDSU is 23-30 in its last 53 games when scoring less than 60 points; Last win: vs. Air Force (3-1-17)
SDSU Scores At Least 60 & Less Than 70	0-2	3-7	Lost 3	SDSU is 59-30 in its last 89 games. Last loss: vs. San Diego (12-5-18)
SDSU Scores Between 70-79	3-0	11-3	Won 6	SDSU is 13-3 in last 16, 100-11 in its last 111 when scoring 70-79. Last loss: at New Mexico (1-20-18); 32-2 at home in last 34
SDSU Scores Between 80-89	1-0	7-2	Won 4	SDSU is 28-4 in its last 32 games when scoring between 80-89 points
SDSU Scores Between 90-99		5-0	Won 20	The Aztecs have won 20 straight games and are 25-2 since 1999-2000 in this category
SDSU Scores 100+	1-0	1-0	Won 27	The Aztecs have won 27 straight games when reaching triple digits. SDSU is 4-0 in games where it has scored 100+ points since the 1999-2000 season.
Opp. Scores Less Than 60	1-0	13-0	Won 15	SDSU is 137-12 in the category in last 149 games; Last loss: at Colorado State (2-25-17)
Opp. Scores Less Than 50	1-0	2-0	Won 6	SDSU is 115-4 the last 119 home games when holding the opponent to 60 points or less
Opp. Scores Between 50-59		10-0	Won 11	SDSU is 55-3 in last 58 in this category (at UW, 12-7-14; vs. Wyo., 3-14-15; Little Rock, 11-21-15)
Opp. Scores Between 60-69	3-0	7-2	Won 3	SDSU is 52-7 in last 59 games in this category; 56-2 in last 58 home games
Opp. Scores Between 70-79	1-1	7-4	Lost 1	SDSU is 62-24 in the category since the start of 2010-11.
Opp. Scores Between 80-89	0-1	0-5	Lost 6	SDSU is 23-25 in its last 48 games when allowing between 70-79 points
Opp. Scores Between 90-99	0-1	0-3	Lost 3	SDSU is 2- since the beginning of the 2010-11 season in this category.
Opp. Scores 100+			Lost 9	SDSU snapped a 24-game losing streak in the category by winning at TCU (3-3-12)
Wearing Black	1-1	9-9	Won 1	SDSU is 25-22 in last 47 and 53-40 in its last 93 in the black uniforms; Last worn at Illinois State (12-1-18)
Wearing Red			Won 1	Aztecs are 15-5 in their last 20 when wearing red since the start of 2010-11; Last worn: at San José State (2-21-15)
Wearing White	3-2	16-5	Lost 1	Last wore on the road at Maui Jim Maui Invitational (vs. (1/1) Duke, 11-19-18, and vs. Xavier, 11-20-18)
Wearing Retro White		3-1	Won 2	Wore vs. USD and vs. No. 2/3 Kansas in 2015-16; vs. Alabama State, Wyoming, Air Force in 2016-17; vs. Georgia and California, USU, CSU in 2017-18
Wearing Camouflage			Lost 1	SDSU lost to No. 9/9 Syracuse (11-11-12)
Wearing Pewter Gray			Won 2	Uniforms made its debut vs. USD (12-15-12); Also worn against UNLV (1-16-13), FS (2-9-13), BSU (3-13-13)
Wearing Turquoise	1-0	2-0	Won 5	Made its debut vs. Bakersfield (11-20-14); Also vs. SD Christian (11-18-15), vs. Savannah St. (11-28-16), vs. McNeese (11-17-17), Jackson St. (11-27-18)
On Monday	0-1	1-1	Lost 1	Aztecs are 13-3 on Monday since the beginning of 2010-11. Last loss: vs. (1/1) Duke (11-19-18)
On Tuesday	3-0	6-2	Won 4	SDSU is 38-9 in its last 47 games played on Tuesday. Last loss: at Fresno State (2-6-18)
On Wednesday	1-2	4-4	Lost 2	SDSU is 19-8 in last 27 and 49-16 in its last 65 games played on Wednesday
On Thursday		4-1	Lost 1	Aztecs played just 27 Thursday games since the start of the 2010-11 season
On Friday		4-0	Won 4	SDSU is 27-5 in its last 32 games played on the day
On Saturday	1-0	7-5	Won 5	SDSU is 62-29 in its last 91 games played on Saturday
On Sunday		1-1	Won 1	The Aztecs have played only 22 Sunday games since the beginning of the 2010-11 campaign (14-8)
In November	4-2	10-4	Won 1	SDSU is 44-13 in November since the beginning of the 2010-11 campaign
In December	1-1	4-3	Lost 1	The Aztecs are 48-12 in their last 60 games played in December. Last loss: vs. San Diego (12-5-18)
In January		3-4	Lost 1	SDSU is 31-11 in last 42 and 47-15 in last 62 January games
In February		6-2	Won 5	SDSU is 33-15 in its last 48 games played during the month
In March		4-1	Lost 1	The Aztecs are 50-18 in their last 68 March games