SAN DIEGO STATE BASKETBALL

14 NCAA Tournament Appearances (7 times in last 9 years) + Record 11-Time Mountain West Conference Champion

Contacts: Mike May, Senior Associate AD of Communications and Media Relations (e-mail: mmay@sdsu.edu ◆ Lauren Weaver, Media Relations Coordinator (e-mail: lweaver@sdsu.edu)

LIVE COVERAGE

TV: none: Live Stream: none

Aztecs Radio Network: 101.5 KGB / XTRA 1360 / Fox Sports Inland Empire (IE) 1350 (pregame starts at 7 p.m. PT on XTRA)

Ted Leitner (play-by-play)

Jon Schaeffer (pre, half, post)



Live Stats: GoAztecs.com

Tickets: Tickets are available through GoAztecs.com or at the Viejas Arena ticket office.

Next Media Availibilty: Prior to Mon. Nov. 5 practice at Viejas Arena. Coach Dutcher and select student-athletes will have informal media avalibility courtside between 12:45 - 1 p.m. PT.

SCHEDULE / RESULTS

N.1	Date	SDSU	Орр.	Opponent (TV/Stream)	Time / Result
N.14	N.1	rv/		Chaminade - Exhibition	W, 68-63
N.19	N.6	rv/		Arkansas-Pine Bluff	7 p.m. PT
M.20	N.14			Texas Southern	7 p.m. PT
M.21	N.19			#vs. Duke (ESPN2)	Noon HT
N.27	N.20			#vs. TBD (ESPN2 or ESPN) 9	:30 a.m./3 p.m. HT
N.27	N.21			#vs. TBD (ESPN Networks)	TBD
D.5	N.27				o) 7:30 p.m. PT
D.5	D.1			at Illinois State (ESPN3/ESPN+)	2 p.m. CT
D.12 Cal State Dominguez Hills 7 p.m. PT	D.5				•
D.12 Cal State Dominguez Hills 7 p.m. PT	D.8			at California (Pac-12 Networks)	7:30 p.m. PT
D.22 Brigham Young (CBS Sports Network) 4 p.m. PT	D.12				7 p.m. PT
J.1 CSUN	D.22			Brigham Young (CBS Sports Netwo	
J.1 CSUN	D.29			Brown (FOX Sports San Diego)	5 p.m. PT
J.8				CSUN	Noon PT
J.8	J.5			*at Boise State (CBS Sports Networ	k) 8 p.m. MT
J.12	J.8				
J.15	J.12				2 p.m. MT
J.22	J.15			*New Mexico (CBS Sports Network)	
J.30	J.22				
F.2	J.26			*UNLV (CBS Sports Network)	5 p.m. PT
F.5	J.30			*Air Force (STADIUM)	7 p.m. PT
F.9	F.2			*at San José State (Mountain We	st Network) 6 p.m. PT
E.12	F.5			*at New Mexico (ESPN2)	9 p.m. MT
F.16 *Boise State (IBS Sports Network) 4 p.m. PT F.20 *Nevada (IBS Sports Network) 8 p.m. PT F.23 *at UNLV (ISPNIU) 7 p.m. PT F.26 *at Utah State (IBS Sports Network) 7:30 p.m. MT M.2 *San José State (IFOX Sports Network) 7 p.m. PT M.6 *Fresno State (IBS Sports Network) 7 p.m. PT M.9 *at Nevada (IBS Sports Network) 7:30 p.m. PT	F.9			*Utah State (ESPN3)	7 p.m. PT
E.16 *Boise State (CBS Sports Network) 4 p.m. PT E.20 *Nevada (CBS Sports Network) 8 p.m. PT E.23 *at UNLV (ESPNU) 7 p.m. PT E.26 *at Utah State (CBS Sports Network) 7:30 p.m. MT M.2 *San José State (FOX Sports Son Diego) 7 p.m. PT M.6 *Fresno State (CBS Sports Network) 7 p.m. PT M.9 *at Nevada (CBS Sports Network) 7:30 p.m. PT	F.12			*at Colorado State (ESPN2)	9 p.m. MT
F.20 *Nevada (GBS Sports Network) 8 p.m. PT F.23 *at UNLV (ESPNU) 7 p.m. PT F.26 *at Utlah State (GBS Sports Network) 7:30 p.m. MT M.2 *San José State (FDX Sports San Diego) 7 p.m. PT M.6 *Fresno State (GBS Sports Network) 7 p.m. PT M.9 *at Nevada (GBS Sports Network) 7:30 p.m. PT	F.16			*Boise State (CBS Sports Network)	
F.26 *at Utah State (CBS Sports Network) 7:30 p.m. MT M.2 *San José State (FOX Sports San Diego) 7 p.m. PT M.6 *Fresno State (GBS Sports Network) 7 p.m. PT M.9 *at Nevada (GBS Sports Network) 7:30 p.m. PT	F.20				
M.2 *San José State (FOX Sports San Diego) 7 p.m. PT M.6 *Fresno State (CBS Sports Network) 7 p.m. PT M.9 *at Nevada (CBS Sports Network) 7:30 p.m. PT	F.23			*at UNLV (ESPNU)	7 p.m. PT
M.2 *San José State (FOX Sports San Diego) 7 p.m. PT M.6 *Fresno State (CBS Sports Network) 7 p.m. PT M.9 *at Nevada (CBS Sports Network) 7:30 p.m. PT	F.26			*at Utah State (CBS Sports Network	7:30 p.m. MT
M.6 *Fresno State (CBS Sports Network) 7 p.m. PT M.9 *at Nevada (CBS Sports Network) 7:30 p.m. PT	M.2				
M.9 *at Nevada (CBS Sports Network) 7:30 p.m. PT	M.6			*Fresno State (CBS Sports Network)	
M.13-16 +at MW Championship (TBD) TBD	M.9				
	M.13-	16		+at MW Championship (TBD)	TBD

- Maui Jim Maui Invitational (Lahaina Civic Center; Lahaina, Hawaii); *
- Mountain West game; + - MW Championship (Thomas & Mack Center; Las Veaas. Nev.)

GAME 1 :: SEASON OPENER | CHAMPIONSHIP BANNER UNVEILING

ARK.-PINE BLUFF GOLDEN LIONS (0-0; 0-0 PWC) at No. rv/-- SAN DIEGO STATE AZTECS (0-0; 0-0 MW)
TUES., NOV. 6 :: 7 p.m. PT :: STEVE FISHER COURT AT VIEJAS ARENA (12,414) :: SAN DIEGO, CALIF.



SAN DIEGO STATE

Head Coach: Brian Dutcher
Career Record: 22-11 (2nd Season)
Record at San Diego State: 22-11 (2nd Season)
Record vs. Arkansas-Pine Bluff: 0-0



ARK.-PINE BLUFF

Head Coach: George Ivory Career Record: 120-201 (11th Season) Record at UAPB: 120-201 (11th Season) vs. SDSU: 0-2

NEWS AND NOTES (Entering 2018-19 season)

- San Diego State enters its 98th season of basketball, its 49th season at the Division I level and the second under the direction of Brian Dutcher on Tuesday Nov. 6, with a contest against Arkansas-Pine Bluff.
- Prior to the game, San Diego State will unveil the 2018 Mountain West Conference championship banner. Last season, SDSU claimed its 11th MW men's basketball championship overall, defeating Fresno State (64-52), No. 22/23 Nevada (90-73) and New Mexico (82-75) to secure the school's fifth Mountain West tournament title.

:: SERIES INFORMATION

Overall	San Diego State, 2-0
Current Streak	San Diego State, 2
In San Diego	San Diego State, 2-0
In Pine Bluff	no meetings
Neutral Sites	no meetings
Last Meeting	SDSU, 79-43, 11-21-12

- San Diego State and Arkansas-Pine Bluff will meet for the third time in school history. The Aztecs defeated the Golden Lions 93-61 on Dec. 29, 2008 and 79-43 on Nov. 21, 2012. Both previous encounters came at Viejas Arena.
- Since Feb. 14, 2018, San Diego State's 9-1 record is tied for the third-highest winning percentage in the country, trailing only Michigan (13-1) and Loyola Chicago (11-1).
- Head coach Brian Dutcher begins his second season at the helm after guiding San Diego State to a 22-11 record. He was the only first-year coach to lead his team to the NCAA tournament in 2018. In 96 previous seasons of Aztec basketball, no head coach had won more games and/or won a conference title in his first year until Dutcher accomplished the feat.
- SDSU has won five straight season openers and 12 of the last 13 lid-lifters. The one hiccup came in 2012-13 opener when San Diego State fell to No. 9/9 Syracuse on the USS Midway. That gives SDSU a win in its last 12 season-opening games played indoors.
- The Aztecs have won 12 straight season-opening games against unranked teams, a streak that dates back to the 2005-06 campaign. SDSU's last loss to an unranked foe on opening night occurred on Nov. 19, 2004, when it was on the wrong end of an 80-72 score in double overtime against UC Santa Barbara. SDSU has also won eight straight openers that have taken place at home.
- SDSU tuned up for the regular season by winning its 26th consecutive exhibition game with a 68-63 victory over Chaminade last Thursday at Viejas Arena. The Aztecs trailed by 11 late in the first half but used an 18-0 run to flip the script. The Aztecs played without two players expected to contribute this season - freshman forward Aguek Arop (hip) and freshman forward Nathan Mensah (left index finger).
- The Aztecs had four starters reach double figures in the victory over the Silverswords. Sophomore forward Matt Mitchell had 16 points (5-7 FGs), five rebounds and four assists, while sophomore guard Jordan Schakel added 16 points (5-7 FGs, 3-3 3FGs) in the SDSU win. Sophomore forward Jalen McDaniels added 14 points and seven rebounds and senior guard Jeremy Hemsley contributed 11 points (5-8 FGs) and two assists.
- The class breakdown of San Diego State's 68 points in the exhibition game is: 16 by seniors, 6 by juniors, 46 by sophomores and 0 by freshmen.
- The minutes breakdown by class reflect that trend as well, with 66 by seniors, 18 by juniors, 92 by sophomores, 24 by freshmen.

ENDING THE YEAR RIGHT

Below is a look at the best Division I records in the nation since Feb. 14, 2018.

Rk.	School	W-L	Pct.
1.	Michigan	13-1	.929
2.	Loyola Chicago	11-1	.917
3.	San Diego State	9-1	.900
	Gonzaga	9-1	.900
5.	Radford	8-1	.889
6.	Bucknell	7-1	.875
	Fairfield	7-1	.875
	New Mexico	7-1	.875
	Virginia	7-1	.875
10.	Villanova	13-2	.867

TOUGH AT HOME

Since the start of the 2009-10 campaign, San Diego State has the ninth best home record in the country.

record in the country.			
Rk.	School	Record	Pct.
1.	Kentucky	150-8	.949
2.	Kansas	146-9	.942
3.	Duke	140-9	.940
4.	Wichita State	136-13	.913
5.	Stephen F. Austin	125-12	.912
6.	Belmont	110-11	.909
	Gonzaga	130-13	.909
8.	Arizona	138-14	.908
9.	San Diego State	129-17	.884
10.	Saint Mary's	144-20	.878

JALEN McDANIELS

Last season as a freshman, McDaniels was nothing short of amazing, averaging 10.5 points and 7.5 rebounds. His productivity picked up after the new year. Below is a look at his production over the last 20 games

Category	Number
Points	12.9
Rebounds	8.4
FG Pct.	61.5
FT Pct.	79.5
Steals	22
Blocked Shots	14

2017-18 Record	liego State Aztecs 1: 22-11; 11-7 MW Berths in Last 13 Years, 11-Time MW Champions	sons, which is t nation. • — San Diego Stat the last 13 sea	re won at least 19 games in 13 straight sea- tied for the 7th-longest active streak in the te has advanced to postseason play in 12 of asons (2006 NCAA, 2007-09 NIT, 2010-15 IT, 2018 NCAA).	Trends: - SDSU is 12th nationally in winning percentage since the beginning of 2010-11, trailing Gonzaga, Kansas, Wichita State, Kentucky, Duke, Arizona, SMC, Villanova, UNC, SFA and Louisville. - San Diego State has won 67 straight games when shooting 50 percent or better from the field.
0	Devin Watson Guard, 6-1, 183, Sr1L Oceanside, Calif. (San Francisco)	17-18 12.2 MW 11.8 Career Highs:	2.6 3.8 40.8 38.9 75.4	Career numbers: 1,273 points, 212 rebounds, 348 assists 65 career double-figure scoring games, 23 last season, 17 of last 23 Last 16 gms: 26-56 3F6 (.464) 23 career 20+pt. games 13.6 career ppg 2.07 a/to last season Multiple assists in 35 of last 41 gms SDSU is 16-4 when he shoots 40 percent or better from the field and 15-2 when he shoots 40 percent or better and has two TO or less.
2	Adam Seiko / SAY-ko / Guard, 6-3, 195, FrRS Boston, Mass. (Sierra Canyon HS (Calif.))	PPG 17-18 MW Career Highs:	RPG APG FG 3FG FT Points: Rebounds: Assists:	Coming off of a redhsirt season Three-star signee by Rivals Averaged 10.4 points, 3.2 rebounds, 2.0 assists, 1.6 steals as a senior at Sierra Canyon High Sierra Canyon went 27-3, and was ranked No. 5 in California and No. 15 nationally his senior year Known for defending opposing team's best perimeter player in high school Strong guard who can shoot the three-point shot.
3	Aguek Arop / uh-GWUK uh-ROPE / Forward, 6-6, 220, FrHS Omaha, Neb. (Omaha South HS)	PPG 17-18 MW Career Highs:	RPG APG FG 3FG FT Points: Rebounds: Assists: Assists:	A 6-6 forward with a near 7-foot wingspan that is expected to see signifi- cant time this season Tremendous defender and a gifted athlete that can play above the rim Good mid-range game and is deadly from 15-feet and in Has been hindered a bit during camp due to a hip injury Very intelligent on the floor who has helped the other freshman adjust Has been compared to former Aztec JJ. O'Brien with his on-court play.
4	Michael Sohikish / so-HE-kish/ Guard, 5-9, 160, SrSQ San Diego, Calif. (University City HS)	PPG 17-18 0.7 MW 0.5 Career Highs:	0.2 0.2 3/9 0/4 2/4	Walk-on who has played in 11 games last season A civil engineer major who served as a student-manager before earning playing time Career totals: 8 points, 2 rebounds, 2 assist, 27 minutes and just 2 turnover Saw action in his first Mountain West game vs. Utah State (12-30-17) Also saw action against: SD Christian, ASU, McNeese, EIU, Sac. St., Bradley, SJSU, CSU, AF, Nevada.
5	Jalen McDaniels Forward, 6-10, 195, So1L Federal Way, Wash. (Federal Way HS)	PPG 17-18 10.5 MW 12.6 Career Highs:		Had one of the best statistical seasons in the country for a freshman last season One of 4 Fr, in the country last season to post 10.5 pts., 7.5 rebs. and shoot 58+ pct. from the field Played in all 33 games and started 21 of the final 22 (did not start "senior night") Has 9 double-doubles (7 vs. MW) Eleven 10+ rebound games (8 vs. MW) Career averages at home: 11.3 ppg, 7.9 rpg, 64 FG pct.
11	Matt Mitchel Foward, 6-6, 240, So1L Riverside, Calif. (Roosevelt HS)	PPG 17-18 10.5 MW 10.6 Career Highs:		33 career starts (32 straight) Averaged the third most minutes on the team as a freshman last season 19 gms. w/at least 10+ pts 35 3FG in last 24 gms 13 of last 15 gms. w/a 3FG when attempting 3FG CH 31 pts. (10-14 FG, 7-11 3FG) vs. EIU Will likely see more time on the low post this season Has the ability to be a key facilitator on offense.
20	Jordan Schake /SHACK-ull/ Guard, 6-6, 200, So11 Torrance, Calif. (Bishop Montgomery HS)	PPG 17-18 3.2 MW 3.6 Career Highs:	2.1 0.6 33.0 34.6 68.4	His effort in workouts has reached legendary status Always been a great catch and shoot player, has added the ability to score off the dribble Great rebounder for his size Averaging 13.8 mins. and played in all 33 games as a Fr 1 TO or less in 26 straight games (4TO, 329 mins.) 9 TOs last season (455 mins.) 27 3FG last season CH 14 pts. (4-5 3FG), 5 rebs., 2 ast., 1 stl., 17 min. vs. Wyo.
23	Ed Chang Forward, 6-8, 215, FrHS Papillion, Neb. (Garfield HS (Wash.))	PPG 17-18 MW Career Highs:	RPG APG FG 3FG FT Points: Rebounds: </th <th>Tremendous shooter (once made nine 3FG in one half of a HS game) Did not play in high school last season Attended Papillion-La Vista High in Papillion, Neb. for three years as a prep before finishing at Garfield High in Seattle Was a two-time all-state selection in Nebraska Tabbed a four-star recruit by ESPN.</th>	Tremendous shooter (once made nine 3FG in one half of a HS game) Did not play in high school last season Attended Papillion-La Vista High in Papillion, Neb. for three years as a prep before finishing at Garfield High in Seattle Was a two-time all-state selection in Nebraska Tabbed a four-star recruit by ESPN.
24	Noan Narain Forward, 6-10, 230, Jr2L Hamilton, Ontario, Canada (La Lumiere School (Ind.))	PPG 17-18 4.7 MW 4.6 Career Highs:	RPG APG FG 3FG FT 2.0 0.3 68.8 36.4 65.2 1.5 0.3 65.6 3/7 71.4 Points: 18 vs. Wyoming (2-14-18) Rebounds: 7 - two times Assists: 2 vs. Bradley (12-3-17)	Played in 32 career games (23 last season) Starting fourth year in the program (redshirt in 2015-16 campaign) Played the best basketball of his career near the end of last season Scored a career-high 18 points in 18 minutes of action against Wyoming (2-14-18) In a five-game stretch late last season, he had 43 points and 14 rebounds An ankle injury has limited his practice time of late.
31	Nathan Mensah Forward, 6-10, 225, FrHS Labadi, Accra, Ghana (Findlay Prep (Nev.))	PPG 17-18 MW Career Highs:	RPG APG FG 3FG FT	Extremely strong freshman player expected to see significant playing time this season An injury on the middle finger of his left (shooting) hand has forced him to miss about four weeks He was cleared on Oct. 31 and will start practicing with the team again He is playing with a hard brace on that finger Nathan and Joel Menash are not related
35	Joel Mensah Forward, 6-10, 215, FrHS Korle Gonno, Accra, Ghana (JSerra Catholic HS (Calif.))	PPG 17-18 MW Career Highs:	RPG APG FG 3FG FT	A hard working center expected to see the floor this season Is a good shooter with range out to 15 feet Has a very good motor Attended JSerra Catholic High in Capistrano, Calif Averaged 15.9 points, 8.8 rebounds, 1.2 steals and 1.4 blocked shots in his senior season Nathan and Joel Menash are not related .
42	Jeremy Hemsley Guard, 6-3, 195, Sr3L Rancho Cucamonga, Calif. (Damien HS)	PPG 17-18 7.3 MW 7.1 Career Highs:		1,087 career points (10.8 ppg) 119 career treys (12th in SDSU history) Started 63 of 101 games in his career Led team in scoring 27x and in assists 32x SDSU is 16-3 when he has at least four assists and 34-13 when he has one T0 or less Has 9 career 20-pt. games Double figures in scoring 57x Career numbers: 1,087 points, 201 assists, 222 rebounds, 119 3FGs.

SCH	SCHEDULE / RESULTS				
Date	Opponent (Television/Stream)	Time/Result	Note		
N.1	Chaminade - Exhibition	W, 68-63	► Four Aztec starters score in double figures as SDSU overcomes 11-point deficit; FG pct.: SDSU 51.1 pct., Chaminade 37.7 pct.		
N.6	Arkansas-Pine Bluff	7 p.m. PT	► SDSU has won five straight season openers; SDSU is 2-0 vs. UAPB and will face them for first time since '12-13		
N.14	Texas Southern	7 p.m. PT	▶ Maui Invitational mainland game; First meeting since 2012 (W, 74-62); SDSU is 2-0 all-time vs. Texas Southern		
N.19	#vs. Duke (ESPN2)	Noon HT	► First meeting since 2015 NCAA tournament; San Diego State trails all-time series, 0-2		
N.20	#vs. Auburn/Xavier (ESPN2/ESPN)	9:30 a.m./3 p.m. HT	▶ The Aztecs are 4-2 at the Maui Invitational in their last two appearances (5-4 overall)		
N.21	#vs. TBD (ESPN Networks)	TBD	▶ SDSU has played in the title game of an in-season event eight straight times, including the 2014 Maui Invite		
N.27	Jackson State (FOX Sports San Diego)	7:30 p.m. PT	► First meeting between the Aztecs and the Southwestern Athletic Conference school		
D.1	at Illinois State (ESPN3/ESPN+)	2 p.m. CT	► Second time in four seasons the teams have met in the Challenge; All-time series is tied, 2-2		
D.5	San Diego (STADIUM)	7 p.m. PT	▶ SDSU has won eight straight in the series at Viejas; SDSU leads the all-time series, 31-18; Won at USD in '17-18		
D.8	at California (Pac-12 Networks)	7:30 p.m. PT	▶ Aztecs fell last year, 63-62, at home; SDSU leads series, 7-5 (4-1 in last five); First Berkeley trip since 2010		
D.12	Cal State Dominguez Hills	7 p.m. PT	► San Diego State has never faced Cal State Dominguez Hills in 97 seasons of basketball		
D.22	Brigham Young (CBS Sports Network)	4 p.m. PT	► First meeting since 2014; SDSU has won last two games in series; First meeting in Viejas since Feb. 26, 2011		
D.29	Brown (FOX Sports San Diego)	5 p.m. PT	► Second series meeting and first since Dec. 28, 1979, which was won by the Bears in San Diego, 71-64		
J.1	CSUN	Noon PT	▶ First meeting since 2014; SDSU has won four straight in the series, all of which have been in San Diego		
J.5	*at Boise State (CBS Sports Network)	8 p.m. MT	► San Diego State will be in search of its first win at Boise State since 2016; SDSU fell last year at BSU, 83-80		
J.8	*Wyoming (CBS Sports Network)	7 p.m. PT	▶ Only meeting of the season; SDSU has won 10 straight vs. the Cowboys at home and is 26-11 all-time		
J.12	*at Air Force (ESPN3)	2 p.m. MT	▶ SDSU won at Air Force last season, 67-56, to improve to 20-16 all-time at the USAF Academy		
J.15	*New Mexico (CBS Sports Network)	8 p.m. PT	▶ SDSU will face UNM at home for the first time since 2016-17; SDSU is 4-1 in its last five vs. UNM at home		
J.22	*at Fresno State (ESPNU)	8 p.m. PT	▶ The Aztecs are 5-3 in their last eight games at Fresno St.; SDSU will look to avenge last year's 79-61 road loss		
J.26	*UNLV (CBS Sports Network)	5 p.m. PT	▶ SDSU is 12-1 in its last 13 games vs. UNLV and has won five straight at home, including last year's 38-point win		
J.30	*Air Force (STADIUM)	7 p.m. PT	► San Diego State has won 13 straight home games vs. Air Force, including last season's 81-50 decision		
F.2	*at San José State (Mountain West Network)	6 p.m. PT	▶ The Aztecs are 4-1 vs. the Spartans on the road since SJSU joined the Mountain West in 2013-14		
F.5	*at New Mexico (ESPN2)	9 p.m. MT	▶ SDSU has split the last four meetings at New Mexico, but will be looking to avenge 2017-18's four-point loss		
F.9	*Utah State (ESPN3)	7 p.m. PT	▶ SDSU is 5-0 vs. USU at home since the Aggies joined the league in '13-14; SDSU is 10-0 vs. USU in the MW era		
F.12	*at Colorado State (ESPN2)	9 p.m. MT	▶ The Aztecs defeated the Rams in Moby Arena last season, 77-68; SDSU is 9-4 in its last 13 games at CSU		
F.16	*Boise State (CBS Sports Network)	4 p.m. PT	▶ The Aztecs are 5-2 all-time at home vs. Boise State, including last season's 72-64 decision in February		
F.20	*Nevada (CBS Sports Network)	8 p.m. PT	▶ SDSU is 5-0 vs. Nevada at home in the MW era, including last year's five-point win, and is 7-1 all-time		
F.23	*at UNLV (ESPNU)	7 p.m. PT	► San Diego State is 7-1 in its last eight games vs. UNLV inside Thomas & Mack Center		
F.26	*at Utah State (CBS Sports Network)	7:30 p.m. MT	▶ SDSU is making its first trip to Utah State since a 66-62 win in 2016-17; SDSU is 3-0 at USU in the MW era		
M.2	*San José State (FOX Sports San Diego)	7 p.m. PT	▶ The Aztecs are 26-8 all-time vs. SJSU at home and 8-1 in their last nine, including five in a row		
M.6	*Fresno State (CBS Sports Network)	7 p.m. PT	▶ SDSU has lost two straight at home to FS, but is 6-2 in last eight; SDSU has won 13 straight Senior Night games		
M.9	*at Nevada (CBS Sports Network)	7:30 p.m. PT	► Second straight season the teams have met in the final game of the regular season; SDSU won last year, 79-74		
M.13-1	M.13-16 +at Mountain West Championship (TBD)				
# - Mau	ii Jim Maui Invitational (Lahaina Civic Center,	: Lahaina, Hawaii), * - Mou	ıntain West game, + - MW Championship (Thomas & Mack Center; Las Vegas, Nev.)		

ABOUT SAN DIEGO STATE

- Dutcher welcomes back three returning starters in redshirt sophomore forward Jalen McDaniels (2018 all-MW third team by media, honorable mention by coaches) sophomore forward Matt Mitchell and senior guard Devin Watson. The trio played in all 33 games a year ago with Watson starting every game, Mitchell receiving the opening nod 32 times (starting the final 31 outings) and McDaniels starting 21 of the final 22 contests (did not start on Senior Night).
- The aforementioned threesome ranked No. 2, 3 and 4 in scoring in 2017-18 with Watson leading the way at 12.2 points and falling seven points shy of tying outgoing senior Malik Pope for the team lead in the category. Mitchell and McDaniels, meanwhile, each finished with 10.5 scoring averages.
- SDSU returns from last year its leader in rebounding average (McDaniels 7.5), assists (Watson 124), steals (Mitchell 36), field-goal percentage (McDaniels .586), free-throw percentage (McDaniels .788), three-point field-goal percentage (Watson .389), three-pointers (Mitchell and Watson 49) and minutes (Watson 1.031).
- Senior guard Jeremy Hemsley and junior forward Nolan Narain are back for their respective seasons after receiving the starting nod at different times throughout the 2017-18 campaign. Hemsley (7.3 ppg, 1.22 a/to) played in 32 of 33 games last year, starting seven times, and enters '18-19 with 63 starting assignments in 101 career games, which is the most on the active roster. Narain, meanwhile, started once in 23 games and averaged career highs in every category (4.7 ppg, 2.0 rpg, .688 FG).
- Sophomore guard Jordan Schakel returns as one of the team's top three-point threats. Hailing from Torrance, Schakel ranked fourth on the team last year in three-point makes (27) and percentage (.346; min. 40 3FGA), while playing in all 33 games (13.8 mpg). Schakel averaged 3.2 points and 2.1 rebounds, and took great care of the ball, committing just nine turnovers in 455 minutes. In fact, he only had one multi-turnover game all season and finished the year with 26 straight one-turnover-or-less outings.

OPENERS

San Diego State opens its 98th season of basketball and the 49th at the Division I level on Tuesday against Arkansas-Pine Bluff. The Aztecs have been strong in season-opening games:

- This is the 98th season of basketball at San Diego State and the Aztecs are 64-33 in season opening games.
- This is the 49th season of Division I basketball at San Diego State and the Aztecs are 29-19 in season-opening games.
- San Diego State has won its last 13 home openers (regardless of if the game was the season opener).
- The Aztecs have won five consecutive season openers regardless of location.

MEDIA RELATIONS

MEDIA RELATIONS OFFICE

Fowler Athletics Center 5302 55th Street, Suite 3014 San Diego, CA 92182

- Office: 619.594.5547
- Fax: 619.582.6541

MIKE MAY

Senior Associate A.D. of Communications and Media Relations

- Coaching staff and student-athlete interviews
- E-Mail: mmay@sdsu.edu
- Office: (619) 594-5547
- Cell: (619) 957-8372

LAUREN WEAVER

Media Relations Coordinator

- Credentials
- E-Mail: lweaver@sdsu.edu
- Office: (619) 594-5547

STAY CONNECTED

- Athletics Website: goaztecs.com
- Twitter: @GoAztecs / @Aztec MBB
- Facebook: facebook.com/goaztecs
- Instagram: @goaztecs / @aztec_mbb
- YouTube: youtube.com/goaztecscom

SERIES VS. ARK.-PINE BLUFF

SAN DIEGO STATE LEADS, 2-0

Home: 2-0, Away: 0-0, Neutral: 0-0

Date	Location		Score
D.29.08	H - Cox Arena	W	93-61
N.21.12	H - Viejas Arena	W	79-43

SERIES HISTORY VS. SWAC

٧Ç	CHRRENT	MEMBERSHIP

School	W-L	Most Recent	
Alabama A&M			
Alabama State	1-0	Dec. 12, 2016	
Alcorn State			
Arkansas-Pine Bluff	2-0	Nov. 21, 2012	
Grambling State			
Jackson State			
Mississippi Valley State			
Prairie View A&M	1-0	Dec. 4, 1982	
Southern Univ.			
Texas Southern	2-0	Dec. 3, 2012	
TOTALS	6-0		

PRESEASON MOUNTAIN WEST POLL

Rk.	School (1st-Place Votes)
1.	Nevada — 207 (18)
2.	San Diego State — 188 (1)
3.	New Mexico — 153
4.	Boise State — 139
5.	Fresno State — 138
6.	UNLV — 122
7.	Wyoming — 88
8.	Colorado State — 80
9.	Utah State — 78
10.	Air Force — 42
11.	San José State — 19

THE SERIES

San Diego State owns a 2-0 series advantage against Arkansas-Pine Bluff, with a 93-61 victory on Dec. 29, 2008 and 79-43 win on Nov. 21, 2012. Tidbits on the previous meetings:

- San Diego State held Arkansas-Pine Bluff in check during the previous two meetings. The Golden Lions shot a combined 39.8 percent (43-of-108) from the field and just 20.0 percent (5-of-25) from three-point range in the two previous games.
- The Aztecs held the Golden Lions without a made three-point field goal in the 2012 encounter (0-for-11). That marks the last time San Diego State held an opponent without a made three-point basket. On eight occasions since that game, SDSU has held the opposition to exactly one three-point field goal.
- Jamaal Franklin recorded a double-double in the 2012 game, with 15 points and 11 rebounds.
- In the 2008 game, three Aztec players came off the bench to score in double figures (Mehdi Cheriet 14 points, Ryan Amoroso 13 points and Lorrenzo Wade 12 points). Kyle Spain led all scorers with 15 points.
- How much have times changed at San Diego State? The attendance at the 2008 game was 4,441.
- San Diego State is 6-0 against the current members of the SWAC.

JALEN IS BACK FOR MORE

After a phenomenal freshman debut, Jalen McDaniels is back for his sophomore campaign with the Aztecs. McDaniels, who spent the offseason auditioning for NBA teams, withdrew from the draft just prior to the deadline.

McDaniels, who focused on being a becoming a better long-range shooter while working with NBA teams this past summer, is looking to better on a remarkable debut campaign.

Below is a look at a few of his accomplishments last season:

- For starters, McDaniels averaged 10.5 points, 7.5 rebounds and shot 58.6 percent from the field and 78.8 percent from the line last season. He led the team in rebounding as a freshman last season.
- McDaniels was one of just four freshman in the nation to average 10.5 points, 7.5 rebounds and connect on at least 58 percent from the field. Other than McDaniels, Iowa State's Cameron Lard is the only other 2017-18 freshman who returned for his sophomore campaign.
- He is the only San Diego State player, regardless of class, to post those numbers over an entire season in at least 22 seasons.
- For comparison sake, SDSU great Kawhi Leonard averaged 12.7 points and 9.9 rebounds as a freshman in 2009-10. However, McDaniels had an edge in field-goal percentage as Leonard connected on 45.5 percent from the field and 72.6 percent from the line.

HEMSLEY CLIMBING CHARTS IN 4TH SEASON

Jeremy Hemsley enters his senior season in rare company. A native of Rancho Cucamonga, Calif., Hemsley will spend this season climbing the Aztecs career statistical charts in many categories.

As he embarks on his senior campaign, here are a few of the categories to keep an eye on:

- First off, Hemsley is a member of the 1,000-point, 200 rebound, 200 assist club. In school history, there have been 33 players to score 1,000 points at San Diego State and 24 to record 200 rebounds, but in the Brian Dutcher/Steve Fisher era only nine players have reached the 1,000-200-200 club. The players to accomplish that since 1999-2000 are (listed chronologically): Tony Bland, Brandon Heath, Lorrenzo Wade, D.J. Gay, Chase Tapley, Xavier Thames, Winston Shepard, Trey Kell and Hemsley.
- Hemsley has 1,087 points. That ranks 26th on the school's all-time list and he is 24 points away from climbing into the 22nd spot.
- Hemsley has 201 assists. That ranks 24th on the school's all-time list. He is 12 away from being in the 21st position.
- Hemsley has 119 three-point field goals. That ranks 12th in school history.
- Hemsley has 220 made free throws. That is good for 20th in school history.
- Hemsley has played 2,629 minutes. That ranks 20th on the school's all-time list.

TOUGH AT HOME

San Diego State has advanced to the NCAA tournament seven of the last nine seasons and has a NIT national semifinalist appearance as well during that span. One reason for the success is that the Aztecs have been a very tough out as Viejas Arena.

Since the start of the 200-10 campaign, San Diego State has the ninth-highest winning percentage in the country, amassing a 129-17 home record, winning 88.4 percent of its home games during that span.

As he embarks on his senior campaign, here are a few of the categories to keep an eye on.

- In its last 149 home games, San Diego State has compiled a 132-17 mark, including a 63-7 record against non-conference competition at Vieias.
- Since the start of the 2012-13 campaign, the Aztecs are 84-13 at home, including a 38-6 record in non-conference home contests during that stretch (36-4 against non-top 25 non-conference foes).
- The Aztecs are 30-5 in their last 35 non-conference home games.
- Currently, San Diego State has a modest six-game win streak at Viejas.

PRESEASON MOUNTAIN WEST CONFERENCE POLL

San Diego State has been picked second in the annual Mountain West preseason media poll.

The preseason favorite, according to the media that regularly cover the conference, is Nevada, which won the 2017-18 regularseason title. The Wolf Pack earned 207 points and 18 first-place votes to finish in front of SDSU, the reigning Mountain West tournament champions who garnered 188 points and one first-place tally.

The Aztecs won the MW tournament crown a season ago when they beat New Mexico in the final. The Lobos' run to the championship game set them up for a third-place finish in this year's preseason poll. UNM picked up 153 points to finish ahead of fourth-place Boise State (139 points) and fifth-place Fresno State (138).

UNLY (6th; 122 points), Wyoming (7th; 88) and Colorado State (8th; 80) were the next three teams to fall in line behind the Bulldogs with Utah State (9th; 78), Air Force (10th; 42) and San José State (11th; 19) rounding out the poll.

SDSU has finished either first or second in the Mountain West preseason poll and received at least one first-place vote in each of the last five years. It is also the 10th time in 20 seasons the Aztecs have been picked first or second in the poll. All 10 times, additionally, have occurred in the last 14 years.

Despite being considered the second-best team in the league, San Diego State did not have a player voted to the preseason all-conference team or as one of the of-the-year award winners (player, freshman, newcomer).

The Aztecs are set to return three of their top four scorers from last season (Devin Watson, Matt Mitchell, Jalen McDaniels) and four of their top six (Watson, Mitchell, McDaniels, Jeremy Hemsley) off a 2017-18 team that went 22-11, won their Mountain West-high 11th conference title and advanced to the NCAA tournament for the seventh time in the last nine years.

LAST TIME OUT

SAN DIEGO STATE 68, CHAMINADE 63 (exhibition)

Nov. 1, 2018 | Steve Fisher Court at Viejas Arena

In a tale of two halves, the San Diego State men's basketball team rallied for a 68-63 triumph over a pesky Chaminade squad in its lone exhibition game of the season Thursday night at Steve Fisher Court at Viejas Arena.

The Aztecs used an 18-0 run over a span of 8:42 through intermission to overcome a 37-26 deficit and win their 26th consecutive exhibition contest.

SDSU was paced by the tandem of Jordan Schakel and Matt Mitchell, who scored 16 points apiece, while Jalen McDaniels (14 pts.) and Jeremy Hemsley (11 pts.) surpassed the double-digit scoring plateau.

The Aztecs were outrebounded 35-32, including a 13-6 spread on the offensive glass, and connected on just 5-of-16 three-point field goals (31.3 percent). Despite those deficiencies, the Scarlet and Black sank 10 more free throws (15-5) and outscored the Silverswords in the paint 36-20 to help key its hard-fought victory.

SDSU tallied the first three baskets of the game, grabbing a 7-0 advantage on a Hemsley layup with four minutes elapsed. However, Chaminade methodically clawed its way back, taking a 16-15 lead on a triple by Tyler Cartaino at the 8:26 mark in the period.

The Aztecs responded with a Watson trey, but the Silverswords unleashed a 21-8 blitz over the next 6:18 to take their biggest lead of the night at 37-26 with 1:41 left before halftime. Chaminade drilled five three-pointers during that stretch, including three by Grant Dressler, who led all players with 18 points on the evening, while Andre Arissol capped the run with a three-ball of his.

However, SDSU closed with six straight points, including a layup by Mitchell with 22 seconds on the clock, which provided a harbinger for the second half.

The Aztecs maintained the momentum after the break, scoring 12 additional points, punctuated by a Mitchell layup and subsequent free throw with just under 14 minutes remaining, which put the hosts in front for good. SDSU capitalized on some cold shooting by Chaminade, which misfired on 10 straight field-goal attempts, including two right before intermission.

Erik Schieve ended the Silverswords' drought by banking in a layup at the 12:45 mark, but Schakel dialed up from long range on the ensuing possession to put the Aztecs up 47-39.

Chaminade would not go quietly, trimming the deficit to 56-53 on Dressler free throw with 5:17 to go. SDSU responded with a 9-4 spurt over the next two minutes and change, culminating with a thunderous dunk by McDaniels, which restored the Aztecs' eight-point bulge at 65-57.

Unfazed, the Silverswords remained within striking distance, narrowing the gap to 66-63 on a Dressler basket with 52 seconds remaining. However, SDSU survived the threat, as Mitchell hit two foul shots down the stretch, while a pair of Chaminade three-point attempts went awry.

In addition to his point production, McDaniels tied teammate Nolan Narain for game-high honors with seven rebounds, while Mitchell and Watson (four steals) dished out four assists each.

Conversely, Arissol was the only other Chaminade player to reach double figures, tossing in 13 points, while Roman Young and Nick Anderson handed out three assists each.

AMONG THE BEST

BEST FOOTBALL AND MEN'S BASKETBALL WINNING PERCENT-AGE SINCE THE BEGINNING OF THE 2010-11 ACADEMIC YEAR (through Nov. 3)

Rk.	Team	W	L	Pct.
1.	Ohio State	305	95	76.3
2.	► San Diego State	290	106	73.2
3.	Michigan State	294	110	72.8
4.	Oregon	296	112	72.5
5.	Wisconsin	294	112	72.4
6.	Louisville	291	111	72.4
7.	Arizona	290	113	72.0
8.	Duke	288	114	71.6
9.	Kentucky	286	123	69.9
10.	Cincinnati	272	117	69.9

BEST MEN'S BASKETBALL WINNING PERCENTAGE SINCE THE BEGINNING OF THE 2010-11 SEASON (start of 2018-19 sea-

Rk.	Team	W	L	Pct.
1.	Gonzaga	244	45	84.4
2.	Kansas	245	53	82.2
3.	Wichita State	233	51	82.0
4.	Kentucky	240	61	79.7
5.	Duke	232	59	79.7
6.	Arizona	231	59	79.7
7.	Saint Mary's	212	61	77.7
8.	Villanova	219	66	76.8
9.	North Carolina	228	72	76.0
10.	Stephen F. Austin	200	64	75.8
11.	Louisville	218	71	75.4
12.	► San Diego State	210	71	74.7
13.	Virginia	204	70	74.5
14.	Cincinnati	207	72	74.2
15.	Belmont	198	69	74.2

2018-19 SAN DIEGO STATE ALPHABETICAL ROSTER

							Most Re	cent Div.	l Season	
No.	Name	Pos.	Ht.	Wt.	Yr.	Exp.	PPG	RPG	APG	Hometown (High School/Previous School)
3	Aguek Arop	F	6-6	220	Fr.	HŠ				Omaha, Neb. (Omaha South High)
23	Ed Chang	F	6-8	215	Fr.	HS				Papillion, Neb. (Garfield High (Wash.))
13	Caleb Giordano	G	6-3	190	So.	JC				La Mesa, Calif. (Great Oak High/San Diego Miramar College)
42	Jeremy Hemsley	G	6-3	195	Sr.	3L	7.3	1.7	2.1	Rancho Cucamonga, Calif. (Damien High)
5	Jalen McDaniels	F	6-10	195	So.	1L	10.5	7.5	0.9	Federal Way, Wash. (Federal Way High)
35	Joel Mensah	F	6-10	215	Fr.	HS				Accra, Ghana (JSerra Catholic High (Calif.))
31	Nathan Mensah	F	6-10	225	Fr.	HS				Accra, Ghana (Findlay Prep (Nev.))
_ 11	Matt Mitchell	F	6-6	240	So.	1L	10.5	4.0	1.7	Riverside, Calif. (Roosevelt High)
24	Nolan Narain	F	6-10	225	Jr.	2L	4.7	2.0	0.3	Hamilton, Ontario, Canada (La Lumiere School (Ind.))
20	Jordan Schakel	G	6-6	200	So.	1L	3.2	2.1	0.6	Torrance, Calif. (Bishop Montgomery High)
2	Adam Seiko	G	6-3	195	Fr.	RS				Boston, Mass. (Sierra Canyon High (Calif.))
4	Michael Sohikish	G	5-9	160	Sr.	SQ	0.7	0.2	0.2	San Diego, Calif. (University City High)
0	Devin Watson	G	6-1	183	Sr.	1L	12.2	2.6	3.8	Oceanside, Calif. (El Camino High/San Francisco)

2018-19 SAN DIEGO STATE NUMERICAL ROSTER

							Most Re	cent Div.	l Season	
No.	Name	Pos.	Ht.	Wt.	Yr.	Exp.	PPG	RPG	APG	Hometown (High School/Previous School)
0	Devin Watson	G	6-1	183	Sr.	1Ĺ	12.2	2.6	3.8	Oceanside, Calif. (El Camino High/San Francisco)
2	Adam Seiko	G	6-3	195	Fr.	RS				Boston, Mass. (Sierra Canyon High (Calif.))
3	Aguek Arop	F	6-6	220	Fr.	HS				Omaha, Neb. (Omaha South High)
4	Michael Sohikish	G	5-9	160	Sr.	SQ	0.7	0.2	0.2	San Diego, Calif. (University City High)
5	Jalen McDaniels	F	6-10	195	So.	1L	10.5	7.5	0.9	Federal Way, Wash. (Federal Way High)
- 11	Matt Mitchell	F	6-6	240	So.	1L	10.5	4.0	1.7	Riverside, Calif. (Roosevelt High)
13	Caleb Giordano	G	6-3	190	So.	JC				La Mesa, Calif. (Great Oak High/San Diego Miramar College)
20	Jordan Schakel	G	6-6	200	So.	1L	3.2	2.1	0.6	Torrance, Calif. (Bishop Montgomery High)
23	Ed Chang	F	6-8	215	Fr.	HS				Papillion, Neb. (Garfield High (Wash.))
24	Nolan Narain	F	6-10	225	Jr.	2L	4.7	2.0	0.3	Hamilton, Ontario, Canada (La Lumiere School (Ind.))
31	Nathan Mensah	F	6-10	225	Fr.	HS				Accra, Ghana (Findlay Prep (Nev.))
35	Joel Mensah	F	6-10	215	Fr.	HS				Accra, Ghana (JSerra Catholic High (Calif.))
42	Jeremy Hemsley	G	6-3	195	Sr.	3L	7.3	1.7	2.1	Rancho Cucamonga, Calif. (Damien High)

Head Coach: Brian Dutcher (Minnesota, 1982), Second Season (20th Season Overall at SDSU)

Assistant Coaches: Rod Palmer (UC Irvine, 1990), First Season

David Velasquez (San Diego State, 2007), Sixth Season (17th Season Overall at SDSU)

Jay Morris (Cal State Dominguez Hills, 2010), First Season

Assistant to the Head Coach: Mark Fisher (Michigan, 2001), Sixth Season (17th Season Overall at SDSU)

Assistant A.D.-Director of Operations: Matt Soria (San Diego State, 2002), 12th Season (19th Season Overall at SDSU)

Director of Player Development: JD Pollock (Kennesaw State, 2009), Second Season

ELIGIBLE IN 2019-20

							Most Re	ecent Div.	l Season	
No.	Name	Pos.	Ht.	Wt.	Yr.	Exp.	PPG	RPG	APG	Hometown (High School/Previous School)
22	Malachi Flynn	G	6-2	180	Jr.	TŘ	15.8	3.4	4.3	Tacoma, Wash. (Bellarmine Prep/Washington State)

PRONUNCIATIONS


Aguek Arop uh-GWUK uh-rope

Jordan Schakel Jordan SHACK-kull

Malachi Flynn MAL-uh-ky Flynn

Adam Seiko Adam SAY-ko

Michael Sohikish Michael so-HE-kish



BRIAN DUTCHER

Head Coach

2nd Season • 20th Season Overall at SDSU • Minnesota, 1982

Brian Dutcher, a long-time San Diego State men's basketball assistant coach, is entering his second season as head coach after a first year in which he led the Aztecs to their Mountain West-high 11th conference title and back to the NCAA tournament for the first time since 2015. Dutcher, who took over the helm of the program following Steve Fisher's retirement announcement on April 11, 2017, was on The Mesa for all of Fisher's 18 seasons. He held the title of associate head coach/head coach in waiting for six years and is the program's 15th head coach.

Over the course of his time at San Diego State, Dutcher helped the Aztecs reach the postseason 14 times, including nine trips to the NCAA tournament, win a conference-best 11 Mountain West titles and record 13 seasons of at least 20 victories.

Since 2008-09, Dutcher and SDSU twice advanced to the NCAA Sweet 16 (2011, 2014) and NIT semifinal round (2009, 2016), won at least 25 games seven times and captured eight MW championships (five regular season, three tournament).

Dutcher arrived at SDSU shortly after Fisher was hired on March 26, 1999. In his first year in "America's Finest City," the Aztecs won only five games, but improved upon their win total from the season before. After that, San Diego State posted a 14-14 record in 2000-01, before winning the 2002 MW Championship, earning an NCAA tournament bid and finishing with a 21-12 record. The 2002-03 campaign saw SDSU receive an NIT invitation, which culminated in the program's first Division I postseason victory.

After helping attract the first McDonald's All-American to the 2002-03 squad, Dutcher assisted in securing the signatures of future starters and all-league performers Brandon Heath and Marcus Slaughter. The duo started their first two seasons on The Mesa, leading to the 2005-06 season that produced the school's first Mountain West regular-season and tournament title sweep.

The Aztecs advanced to the NCAA tournament and ultimately won a then-school-record 24 games. That appearance led to a string of 10 consecutive postseason berths.

From the 2006-07 campaign through 2008-09, San Diego State registered 20 or more wins and went to three straight NITs. In 2009, the Aztecs advanced to the NIT semifinals and broke the previous school record with 26 victories.

The run to the NIT semifinals was a springboard to the most successful run in SDSU basketball history. Led by future NBA first-round draft pick and NBA champion Kawhi Leonard, the 2009-10 Aztecs won the MW Championship, advanced to the NCAA tournament and fell four points shy of moving on to the second round before finishing with a 25-9 record.

The NCAA experience from the 2009-10 squad proved fruitful in 2010-11 when it returned all five starters, including Leonard, and a freshman named Jamaal Franklin, who would turn out to be a future MW Player of the Year and NBA draft selection. With Dutcher on staff, SDSU won its first 20 games of the year, shared the MW regular-season title and captured the MW tournament crown. The Aztecs moved on to the NCAA tournament as a No. 2 seed and won the program's first Division I NCAA tournament game. San Diego State, which was ranked as high as No. 4 and received first-place votes at one point in the season, advanced to the Sweet 16 and fell to the eventual national champion, finishing with a school-record 34 wins, a mark that still stands today. The Aztecs' also found themselves in the final top-25 polls, ranking sixth in the AP and 11th in the USA Today Coaches Poll.

Five months after SDSÜ's record-setting 2010-11 campaign, the University elevated Dutcher from associate head coach to associate head coach/head coach in waiting.

In his first season with his new title, Dutcher and the Aztecs advanced to the 2011-12 NCAA tournament as an at-large team and recorded 26 wins. The next season, SDSU was again an at-large selection to the 2013 NCAA tournament, moved on to the round of 32 for the second time in three years and finished with 23 victories.

Another NCAA Sweet 16 run was in the cards in Dutcher's third season as the head coach in waiting. The Aztecs opened the season by winning 21 of their first 22 games, including 20 in a row at one point, and were led by seniors Xavier Thames, who would become an NBA draft pick, and Josh Davis. SDSU won the program's second outright Mountain West regular-season title and later swept through two games in Spokane, Washington, to secure its second Sweet 16 appearance in four seasons. San Diego State compiled 31 wins and finished the season ranked 13th in the AP and 12th in the Coaches after rising to as high as fifth nationally in both polls.

The 2014-15 campaign saw the Aztecs spend their fifth straight season in the top 25. In the process of winning 27 games, San Diego State grabbed its second straight MW regular-season crown and earned an atlarge invitation to the NCAA tournament where they defeated St. John's in the round of 64. One season later, the Aztecs found themselves in the NIT after winning the MW by three games with a 16-2 record. Nevertheless, San Diego State won three games and qualified for the NIT national semifinals, eventually logging 28 victories.

Last season, SDSU won six consecutive games to end the regular season and all three in the MW tournament to capture the program's 11th league crown to return to the NCAA tournament. Despite the NCAA first-round exit, SDSU finished the campaign with a 22-11 record, with the 22 wins representing the most by a first-year Aztec men's basketball head coach and the second-most among first-year coaches last season. Before Dutcher arrived at San Diego State, he served as assistant coach and later associate head coach at Michigan under Fisher. He spent 10 seasons on the Wolverine staff, establishing himself as one of the nation's top assistant coaches. His first year in Ann Arbor was 1989 and resulted in a national title for Michigan as he assisted then-interim head coach Fisher on the bench.

The Bloomington, Minn., native led UM's recruiting efforts in 1990-91 when the Wolverines inked Juwan Howard, Ray Jackson, Jimmy King, Jalen Rose and Chris Webber. The "Fab Five" is considered perhaps the best recruiting class in NCAA history. Dutcher helped lead that group to nearly 100 wins, two berths in the NCAA championship game and a regional final over a four-year period. He was also on the Michigan staff for an NIT championship (1997).

Dutcher's recruiting prowess, however, was demonstrated by more than just the "Fab Five" haul. Michigan had the nation's top-ranked recruiting class in 1993-94 and in 1994-95, with a group that included Maurice Taylor and Jerod Ward. The accomplishment marked the first time that a university had the nation's top class in consecutive years, according to recruiting analyst Bob Gibbons.

Dutcher was born Oct. 30, 1959, in Alpena, Mich. He attended Jefferson High School in Bloomington, Minn., and went on to earn a bachelor's degree in physical education from Minnesota in 1982. While an undergraduate, he worked for his father, then-Gopher head coach Jim Dutcher. He then spent one season in the prep ranks at Apple Valley (Minn.) High School before becoming a graduate assistant at Illinois, where he earned his master's degree in physical education and athletic administration.

While in Champaign, Dutcher helped Lou Henson lead the Illini to a Big Ten championship, two appearances in the Sweet 16 and one regional final.

Dutcher's first full-time coaching job came at South Dakota State, where he spent three seasons helping turn around the Division II program before departing in 1988 for Michigan.

His final season in Ann Arbor ended with the Wolverines claiming the first-ever Big Ten Tournament championship.

Conference

Postseason; Championships

Brian Dutcher Year-By-Year (Division I Only)

School (Position) W-L

1988-89 Michigan (A	C) 30-7	.811	12-6	.667	NCAA Champions
1989-90 Michigan (A		.742	12-6	.667	NCAA 2nd Round
1990-91 Michigan (A		.483	7-11	.389	NIT 1st Round
1991-92 Michigan (A		.735	11-7	.611	NCAA Runner-Up
1992-93 Michigan (A		.861	15-3	.833	NCAA Runner-Up
1993-94 Michigan (A		.750	13-5	.722	NCAA Regional Finalist
1994-95 Michigan (A		.548	11-7	.611	NCAA 1st Round
1995-96 Michigan (A		.625	10-8	.556	NCAA 1st Round
1996-97 Michigan (A		.686	9-9	.500	NIT Champions
1997-98 Michigan (A	•	.735	11-5	.688	NCAA 2nd Round; Big 10 Tournament
10 Seasons at UM	233-98	.704	111-67	.624	8 NCAAs, 10 Postseason Appearances
TO JEUSONS UT OM	233-70	.704	111-07	.027	o NCAAS, TO TOSISEUSOII Appeurunces
	0ver	all	Confer	ence	
Year School (Posit	tion) W-L	Pct.	W-L	Pct.	Postseason; Championships
1999-00 SDSU (Asst.	HC) 5-23	.179	0-14	.000	, , ,
2000-01 SDSU (Asst.	HC) 14-14	.500	4-10	.286	
2001-02 SDSU (Asst.	HC) 21-12	.636	7-7	.500	NCAA 1st round; MW Tournament
2002-03 SDSU (Asst.	HC) 16-14	.533	6-8	.429	NIT second round
2003-04 SDSU (Asst.	HC) 14-16	.467	5-9	.357	
2004-05 SDSU (Asst.	HC) 11-18	.379	4-10	.286	
2005-06 SDSU (Asst.	HC) 24-9	.727	13-3	.813	NCAA 1st Round; MW RS, Tournament
2006-07 SDSU (Asst.	HC) 22-11	.667	10-6	.625	NIT 2nd Round
2007-08 SDSU (Asst.	HC) 20-13	.606	9-7	.563	NIT 1st Round
2008-09 SDSU (Asst.	HC) 26-10	.722	11-5	.688	NIT Semifinals
2009-10 SDSU (Asst.	HC) 25-9	.735	11-5	.688	NCAA 1st Round; MW Tournament
2010-11 SDSU (Asst.	HC) 34-3	.919	14-2	.875	NCAA Sweet 16; MW RS, Tournament
2011-12 SDSU (HCIW	26-8	.765	10-4	.714	NCAA 2nd Round; MW RS
2012-13 SDSU (HCIW	23-11	.676	9-7	.563	NCAA 3rd Round
2013-14 SDSU (HCIW) 31-5	.861	16-2	.889	NCAA Sweet 16; MW RS
2014-15 SDSU (HCIW) 27-9	.750	14-4	.778	NCAA 3rd Round; MW Co-RS
2015-16 SDSU (HCIW) 28-10	.737	16-2	.889	NIT Semifinals; MW RS
2016-17 SDSU (HCIW) 19-14	.576	9-9	.500	
2017-18 SDSU (HC)	22-10	.686	11-7	.611	NCAA; MW Tournament
19 Seasons at SDSU	408-219	.651	179-121	.597	9 NCAAs, 14 Postseason Appearances
	0ver	all	Confer	ence	
	W-L	Pct.	W-L	Pct.	Postseason
29-Season Career Totals	641-317	.669	290-188	.607	17 NCAAs, 24 Postseason Appearances

SEASON / CAREER HIGHS

Points

Season

Career 33 vs. Pepperdine (3-5-16)

33 vs. Gonzaga (1-2-16)

Rebounds

Season

Career 8 vs. Coppin State (12-18-15)

Assists

Season

Career 9 at Arizona State (11-14-17)

Field Goals

Season

Career 12 vs. Gonzaga (1-2-16)

Field Goals Attempted

Season

Career 26 vs. Gonzaga (1-2-16)

Three-Point Field Goals

Season

Career 5 vs. Gonzaga (1-2-16)

Three-Point FG Attempted

Season

Career 12 vs. Gonzaga (1-2-16)

Free Throws

Season Career

14 vs. UC Riverside (11-21-15)

Free Throws Attempted

Season

Career 17 at Pacific (2-25-16)

Steals

Season

Career 6 at Florida Gulf Coast (11-25-14)

Blocked Shots

Season

Career


Minutes Played

Francisco

Season

Career 42 vs. Santa Clara (2-6-16)

42 vs. Gonzaga (1-2-16)



0 • DEVIN WATSON

GUARD ● 6-1 ● 183 ● SENIOR - 1L OCEANSIDE, CALIF. (SAN FRANCISCO)

Quick Hits

- In his last 21 games, he has made 38-of-81 three-point attempts (46.9 percent).
- Reached double figures in 17 of the last 23 games (11.7 ppg; 270 points).
- In his last 23 games, he has 86 assists and 40 turnovers.
- Averaging 3.1 assists in his last seven games (22 assists, 8 turnovers).
- In 18 away/neutral games last season, he averaged 13.4 points (241 points).
- Has reached double figures in scoring in 22 of his last 27 road/neutral games.
- Has eight games of at least 25 points in his career.
- Has multiple assists in 36 of his last 42 games.

Season Highlights

 Had five points, four assists and four steals against Chaminade in the team's exhibition game.

	ZU	לו-טוי	GAM	F-RJ.	GAME 3	IAIIS	11172					
Opponent	GS	FG	3FG	FT	O-D-R	PF	TP	Α	TO	В	S	MP
Arkansas-Pine Bluff												
Texas Southern												
vs. Duke												
vs. TBD												
vs. TBD												
Jackson State												
at Illinois State												
San Diego												
at California												
Cal State Dominguez Hills	5											
Brigham Young												
Brown												
CSUN												
at Boise State												
Wyoming												
at Air Force												
New Mexico												
at Fresno State												
UNLV												
Air Force												
at San Jose State												
at New Mexico												
Utah State												
at Colorado State												
Boise State												
Nevada												
at UNLV												
at Utah State												
San Jose State												
Fresno State												
at Nevada												

2018-19 GAME-RY-GAME STATISTICS

2018-	19 Season		Career	
Category	Games	SDSU W/L	Games	SDSU W/L
Oouble-Figure Scoring	0	0-0	65*	16-7
Oouble-Figure Assists	0	0-0	0	0-0
Oouble-Doubles	0	0-0	0	0-0
ed SDSU in Scoring	0	0-0	9	6-3
ed SDSU in Rebounding	0	0-0	0	0-0
ed SDSU in Assists	0	0-0	12	6-6
F. D.t. C.	٥	0.0	2/	/ 1
5+ Point Games	0	0-0	36	6-3
+ Assist Games	0	0-0	33	6-4
Consecutive Games	Current	Long		
Oouble-Figure Scoring	0	19		
Vith At Least 1 Assist	42	42		
Played 30 or More Minutes	3	19		
Consecutive Made FTs	0	N/A		

► WATSON CAREER STATISTICS

- San

Year	G-GS	MinAvg.	FG-FGA	Pct.	3P-3PA	Pct.	FT-FTA	Pct.	OR	DR	Reb	Avg.	PF-D	AT	TO	BS	ST	Pts	Avg.
14-15*	31-17	732-23.6	82-214	.383	16-64	.250	81-111	.730	13	39	52	1.7	58-2	78	59	0	31	261	8.4
15-16*	30-30	1,041-34.7	192-459	.418	65-186	.349	159-217	.733	9	65	74	2.5	53-2	146	89	0	27	608	20.3
17-18	33-33	1,031-31.2	130-319	.408	49-126	.389	95-126	.754	17	69	86	2.6	47-0	124	60	0	32	404	12.2

CAREER HIGHS Points Career Rebounds Career Assists Career **Field Goals** Career **Field Goals Attempted Three-Point Field Goals** Career **Three-Point FG Attempted** Career **Free Throws** Career **Free Throws Attempted** Career Steals Career **Blocked Shots** Career **Minutes Played**



2 • ADAM SEIKO

GUARD ◆ 6-3 ◆ 195 ◆ FRESHMAN - RS BOSTON, MASS. (SIERRA CANYON HIGH (CALIF.))

Quick Hits

- Pronounced SAY-ko.
- Redshirted last season.
- Rated a three-star player by Rivals at the time of his signing.
- Averaged 10.4 points (.430 3FG), 3.2 rebounds, 2.0 assists and 1.6 steals as a senior, according to MaxPreps.
- Helped SCHS to a 27-3 record (7-0 Gold Coast League), a No. 5 state ranking and a No. 15 national ranking in 2016-17, according to MaxPreps.

	20	18-19	GAM	E-BY	-GAME S	TATIS	TICS					
Opponent	GS	FG	3FG	FT	O-D-R	PF	TP	A	TO	В	S	MP
Arkansas-Pine Bluff												
Texas Southern												
vs. Duke												
vs. TBD												
vs. TBD												
Jackson State												
at Illinois State												
San Diego												
at California												
Cal State Dominguez Hill	S											
Brigham Young												
Brown												
CSUN												
at Boise State												
Wyoming												
at Air Force												
New Mexico												
at Fresno State												
UNLV												
Air Force												
at San Jose State												
at New Mexico												
Utah State												
at Colorado State												
Boise State												
Nevada												
at UNLV												
at Utah State												
San Jose State												
Fresno State												
at Nevada												

2018	-19 Season		
itegory	Games	SDSU W/L	
ouble-Figure Scoring	0	0-0	
-Point Games	0	0-0	
d SDSU in Scoring	0	0-0	
	0		
d SDSU in Rebounding		0-0	
d SDSU in Assists	0	0-0	
ultiple Steals	0	0-0	
ne Turnover or Less	0	0-0	
onsecutive Games	Current		
		Long	
nsecutive Games Played	0	0	
ithout Fouling Out	0	0	
oring A Point	0	0	
ne Turnover or Less	0	0	

Career

SEASON / CAREER HIGHS **Points** Career Rebounds Career Assists Career **Field Goals** Career Field Goals Attempted **Three-Point Field Goals** Career **Three-Point FG Attempted** Career **Free Throws** Career **Free Throws Attempted** Career Steals Career **Blocked Shots** Career

Minutes Played Career



3 • AGUEK AROP

FORWARD ● 6-6 ● 220 ● FRESHMAN - HS OMAHA, NEB. (OMAHA SOUTH PREP)

Quick Hits

- Pronounced uh-GWUK uh-ROPE.
- Named the 2016 Nebraska Gatorade Player of the Year after leading Omaha South Prep to a Class A state title and 28-1 record.
- In 2016-17, led Nebraska's Class A in points (17.1) and rebounds (9.8).
- Spent 2017-18 at The Skill Factory, a prep school outside of Atlanta, Ga., helping this team to a 44-6 record, averaging 21 points, 12 rebounds and four assists.

	20	18-19	GAM	E-BY	-GAME S	TATIS	TICS					
Opponent	GS	FG	3FG	FT	O-D-R	PF	TP	Α	TO	В	S	MF
Arkansas-Pine Bluff												
Texas Southern												
vs. Duke												
vs. TBD												
vs. TBD												
Jackson State												
at Illinois State												
San Diego												
at California												
Cal State Dominguez Hill	s											
Brigham Young												
Brown												
CSUN												
at Boise State												
Wyoming												
at Air Force												
New Mexico												
at Fresno State												
UNLV												
Air Force												
at San Jose State												
at New Mexico												
Utah State												
at Colorado State												
Boise State												
Nevada												
at UNLV												
at Utah State												
San Jose State												
Fresno State												
at Nevada												

2018	-19 Season		
Category	Games	SDSU W/L	
Double-Figure Scoring	0	0-0	
15-Point Games	0	0-0	
Double-Doubles	0	0-0	
10-Rebounding Games	0	0-0	
Led SDSU in Scoring	0	0-0	
Led SDSU in Rebounding	0	0-0	
Led SDSU in Assists	0	0-0	
Multiple Steals	0	0-0	
One Turnover or Less	0	0-0	
Consecutive Games	Current	Long	
Consecutive Games Played	0	0-0	
Without Fouling Out	0	0-0	
Scoring A Point	0	0-0	
One Turnover or Less	0	0-0	

Points

Season

Career 4 vs. SD Christian (11-10-17)

Rebounds

Season

Career 1 vs. Eastern Illinois (11-20-17) 1 vs. SD Christian (11-10-17)

Assists

Season

Career 1 vs. Colorado State (1-24-18) 1 vs. Sacramento State (11-23-17)

1 vs. sucrumento state (11-2)

Field Goals

Season

Career 1 vs. San José State (1-9-18) 1 vs. SD Christian (11-10-17)

Field Goals Attempted

Season

Career 2 vs. Colorado State (1-24-18)

Three-Point Field Goals

Season Career

Three-Point FG Attempted

Season

Career 2 vs. Colorado State (1-24-18)

Free Throws

Season

Career 2 vs. SD Christian (11-10-17)

Free Throws Attempted

Season

Career 2 vs. Bradley (12-3-17) 2 vs. SD Christian (11-10-17)

Steals

Season

Career 1 vs. San José State (1-9-18)

1 vs. Sacramento State (11-23-17)

Blocked Shots

Career

Minutes Played

Season Career

Season

6 vs. Sacramento State (11-23-17)



4 • MICHAEL SOHIKISH

GUARD • 5-9 • 160 • SENIOR - SQ SAN DIEGO, CALIF. (UNIVERSITY CITY HIGH)

Quick Hits

- Pronounced so-HE-kish.
- Former team manager.
- Played in 11 games last season.
- Named team co-captain for the Centurions and was a San Diego Union-Tribune All-Academic Team selection in 2013 and 2014.
- Led University City in scoring his final two seasons.
- During his senior season in 2014, he helped the Centurions to a 15-12 record, which
 was a seven-win improvement over the year before, while averaging 13.6 points, 5.6
 assists and 2.1 steals.

Season Highlights

■ Did not play in the exhibition against Chaminade.

Opponent	GS	FG	3FG	FT	O-D-R	PF	TP	Α	TO	В	S	MP
Arkansas-Pine Bluff												
Texas Southern												
vs. Duke												
vs. TBD												
vs. TBD												
Jackson State												
at Illinois State												
San Diego												
at California												
Cal State Dominguez Hills												
Brigham Young												
Brown												
CSUN												
at Boise State												
Wyoming												
at Air Force												
New Mexico												
at Fresno State												
UNLV												
Air Force												
at San Jose State												
at New Mexico												
Utah State												
at Colorado State												
Boise State												
Nevada												
at UNLV												
at Utah State												
San Jose State												
Fresno State												
at Nevada												

2018	-19 Season		Career	
Category	Games	SDSU W/L	Games	SDSU W/
Double-Figure Scoring	0	0-0	0	0-
15-Point Games	0	0-0	0	0-
Led SDSU in Scoring	0	0-0	0	0-
Led SDSU in Rebounding	0	0-0	0	0-
Led SDSU in Assists	0	0-0	0	0-
Multiple Steals	0	0-0	0	0-
One Turnover or Less	0	0-0	11	10-
Consecutive Games	Current	Long		
Consecutive Games Played	0	5		
Without Fouling Out	11	11		
Scoring A Point	0	1		
One Turnover or Less	11	11		

► SOHIKISH CAREER STATISTICS

Year	G-GS	MinAvg.	FG-FGA	Pct.	3P-3PA	Pct.	FT-FTA	Pct.	OR	DR	Reb	Avg.	PF-D	AT	TO	BS	ST	Pts	Avg.
17-18	11-0	27-2.5	3-9	.333	0-4	.000	2-4	.500	0	2	2	0.2	3-0	2	2	0	2	8	0.7
18-19																			
Totals	11-0	27-2.5	3-9	.333	0-4	.000	2-4	.500	0	2	2	0.2	3-0	2	2	0	2	8	0.7

Points

Season

Career 19 at Colorado State (1-2-18)

Rebounds

Season

areer 13 vs. Air Force (2-3-18) 13 vs. Fresno State (1-17-18)

13 vs. Sacramento State (11-23-17)

Assists Season

Career 4 vs. Nevada (3-9-18)

Field Goals

Season

Career 8 vs. UNLV (2-17-18) 8 at Colorado State (1-2-18)

Field Goals Attempted

Season

Career 14 vs. UNLV (2-17-18)

Three-Point Field Goals

Season

Career 1 vs. Houston (3-15-18) 1 at Air Force (2-21-18) 1 at Nevada (2-10-18)

1 vs. Bradley (12-3-17)

Three-Point FG Attempted

Season

Career 2 vs. Houston (3-15-18) 2 at Nevada (2-10-18)

2 vs. San José State (1-9-18) 2 vs. Bradley (12-3-17) 2 vs. Eastern Illinois (11-20-17)

Free Throws

Season

Career 10 at San José State (2-24-18)

Free Throws Attempted

Season

Career 12 vs. Houston (3-15-18)

Steals

Season

Career 4 vs. San José State (1-9-18)

Blocked Shots

Season Career

3 at San José State (2-24-18)

Minutes Played

Season

Career 36 vs. Boise State (2-27-18) 36 vs. Fresno State (1-17-18)



5 • JALEN MCDANIELS

FORWARD • 6-10 • 195 • SOPHOMORE - 1L FEDERAL WAY, WASH. (FEDERAL WAY HIGH)

Quick Hits

- Tested the NBA waters last year, ultimately pulling his name from the draft on the last day.
- One of only four freshmen in the country last season to average 10.5 points, 7.5 rebounds and shoot 58 percent or better from the field.
- Led the team last season in points, rebounding, field-goal percentage and free throw percentage in conference games only.
- Had a team-high nine double-doubles last season as a redshirt freshman.
- Averaged 10.7 points, 8.0 rebounds and 2.0 assists, and shot 60.0 percent from the floor and 80.0 percent from the free-throw line at the 2018 MW tournament.
- Named MW Player of the Week on Feb. 19, 2018, after averaging 17.0 points, 8.0 rebounds, 2.0 assists and 1.5 steals, while shooting 60.9 percent from the field (14-23) and 75.0 percent from the free-throw line (6-8) in wins over Wyoming and UNLV.
- In his last 26 games he has connected on 117-of-189 field-goal attempts (61.9 percent), while averaging 12.2 points and 8.2 rebounds (316 points, 214 rebounds).
- Posted two double-digit rebounding performances in the first nine games of his career. It was the most by an Aztec freshman since Kawhi Leonard had three in the first nine games of his career back in 2009-10.
- Has made 89 of his last 109 free throws (81.7 percent) after starting his career 0for-4, covering four games.
- Committed one turnover or less in all but nine games last season.

Season Highlights

■ Had 14 points and seven rebounds in the exhibition game against Chaminade.

	20	10-1.	/ UAIII	E-DI	OAINE 3	IAIIJ	1103					
Opponent	GS	FG	3FG	FT	O-D-R	PF	TP	Α	TO	В	S	MP
Arkansas-Pine Bluff												
Texas Southern												
vs. Duke												
vs. TBD												
vs. TBD												
Jackson State												
at Illinois State												
San Diego												
at California												
Cal State Dominguez Hills												
Brigham Young												
Brown												
CSUN												
at Boise State												
Wyoming												
at Air Force												
New Mexico												
at Fresno State												
UNLV												
Air Force												
at San Jose State												
at New Mexico												
Utah State												
at Colorado State												
Boise State												
Nevada												
at UNLV												
at Utah State												
San Jose State												
Fresno State												
at Nevada												

2018-19 GAME-BY-GAME STATISTICS

2018	-19 Season		Career	
Category	Games	SDSU W/L	Games	SDSU W/
Double-Figure Scoring	0	0-0	18	13-
15-Point Games	0	0-0	10	8-
Double-Doubles	0	0-0	9	8-
10-Rebounding Games	0	0-0	11	9.
Led SDSU in Scoring	0	0-0	9	7-
Led SDSU in Rebounding	0	0-0	18	16-
Led SDSU in Assists	0	0-0	0	0-
Multiple Steals	0	0-0	8	6-
One Turnover or Less	0	0-0	23	17-
Consecutive Games	Current	Long		
Consecutive Games Played	33	33		
Without Fouling Out	9	23		
Scoring A Point	31	30		
One Turnover or Less	0	11		

► MCDANIELS CAREER STATISTICS

Year	G-GS	MinAvg.	FG-FGA	Pct.	3P-3PA	Pct.	FT-FTA	Pct.	OR	DR	Reb	Avg.	PF-D	AT	TO	BS	ST	Pts	Avg.
17-18	33-21	815-24.7	126-215	.586	4-19	.211	89-113	.788	74	174	248	7.5	77-1	29	36	19	27	345	10.5
18-19																			
Totals	33-21	815-24.7	126-215	.586	4-19	.211	89-113	.788	74	174	248	7.5	77-1	29	36	19	27	345	10.5

Points

Season

Career 31 vs. Eastern Illinois (11-20-17)

Rebounds

Season

Career 9 vs. Washington State (11-26-17)

Assists

Season

Career 6 vs. California (12-9-17)

Field Goals

Season

Career 10 vs. Eastern Illinois (11-20-17)

Field Goals Attempted

Season

Career 14 vs. Eastern Illinois (11-20-17)

Three-Point Field Goals

Season

Career 7 vs. Eastern Illinois (11-20-17)

Three-Point FG Attempted

Seasor

Career 11 vs. Eastern Illinois (11-20-17)

Free Throws

Season

Career 5 vs. UNLV (2-17-18)

Free Throws Attempted

Season

Career 6 vs. Washington State (11-26-17)

Steals

Season

Career 3 vs. Nevada (3-9-18)

3 vs. Boise State (2-27-18)

3 vs. UNLV (2-17-18) 3 vs. Eastern Illinois (11-20-17)

Blocked Shots

Season Career

3 vs. Air Force (2-3-18)

Minutes Played

Season

Career 36 vs. Gonzaga (12-21-17)



11 • MATT MITCHELL

FORWARD ◆ 6-6 ◆ 240 ◆ SOPHOMORE - 1L RIVERSIDE, CALIF. (ROOSEVELT HIGH)

Quick Hits

- Started 32 games as a true freshman, including 31 straight to end the year.
- Tied Devin Watson for the team lead in three-point field goals (49) last season.
- Returns as the team's second-leading scorer (10.5 points; tied with Jalen McDaniels).
- Last nine games: 35-67 FG (52.2 percent), 14-35 3FG (40.0 percent).
- Has made 71 of his last 140 field-goal attempts (50.7 percent) over his last 18 games and 47-for-75 from two-point range (62.7 percent).
- Has at least one steal in 19 of his last 25 games (30 steals).
- Has made 49 of his last 127 three-point attempts (38.6 percent) after starting his career by going 0-for-10, covering three games.
- Made at least one three-point field goal in 24 of his last 30 games.
- Entered the Eastern Illinois game having made just two of his first 18 shots (0-10 3FG) on the season before going for 31 points (10-14 FG, 7-11 3FG) in 29 minutes.

Season Highlights

Had 16 points, five rebounds and four steals in the exhibition game against Chaminade.

Opponent	GS	FG	3FG	FT	O-D-R	PF	TP	Α	TO	В	S	MP
Arkansas-Pine Bluff												
Texas Southern												
vs. Duke												
vs. TBD												
vs. TBD												
Jackson State												
at Illinois State												
San Diego												
at California												
Cal State Dominguez Hills												
Brigham Young												
Brown												
CSUN												
at Boise State												
Wyoming												
at Air Force												
New Mexico												
at Fresno State												
UNLV												
Air Force												
at San Jose State												
at New Mexico												
Utah State												
at Colorado State												
Boise State												
Nevada												
at UNLV												
at Utah State												
San Jose State												
Fresno State												
at Nevada												

2018-19 GAME-BY-GAME STATISTICS

2018	-19 Season		Career	
Category	Games	SDSU W/L	Games	SDSU W/I
Double-Figure Scoring	0	0-0	20	12-8
15-Point Games	0	0-0	6	5-
Led SDSU in Scoring	0	0-0	6	4-5
Led SDSU in Rebounding	0	0-0	3	1-5
Led SDSU in Assists	0	0-0	3	1-5
Multiple Steals	0	0-0	10	9-
One Turnover or Less	0	0-0	10	6-4
Consecutive Games	Current	Long		
Consecutive Games Played	33	33		
Without Fouling Out	7	11		
Scoring A Point	33	33		
With A Steal	0	9		
One Turnover or Less	1	2		

► MITCHELL CAREER STATISTICS

Year	G-GS	MinAvg.	FG-FGA	Pct.	3P-3PA	Pct.	FT-FTA	Pct.	OR	DR	Reb	Avg.	PF-D	AT	TO	BS	ST	Pts	Avg.
17-18	33-32	874-26.5	116-258	.450	49-137	.358	65-85	.765	24	107	131	4.0	82-3	57	66	8	36	346	10.5
18-19																			
Totals	33-32	874-26.5	116-258	.450	49-137	.358	65-85	.765	24	107	131	4.0	82-3	57	66	8	36	346	10.5

CAREER HIGHS Points Career Rebounds Career Assists Career **Field Goals** Career **Field Goals Attempted Three-Point Field Goals** Career **Three-Point FG Attempted** Career **Free Throws** Career **Free Throws Attempted** Career Steals Career **Blocked Shots** Career **Minutes Played**

Career



13 • CALEB GIORDANO

GUARD ◆ 6-3 ◆ 190 ◆ SOPHOMORE - TR LA MESA, CALIF. (GREAT OAK HIGH/SAN DIEGO MIRAMAR COLLEGE)

Quick Hits

- Spent one season at San Diego Miramar College, playing in 28 games with 14 starts.
- Averaged 9.1 points, 2.8 rebounds and 1.3 assists at San Diego Miramar College.
- Reached double figures in scoring 11 times with a season-high 24 points coming against West LA College.

Opponent	GS	FG	3FG	FT	O-D-R	PF	TP	Α	TO	В	S	MP		
Arkansas-Pine Bluff														
Texas Southern														
vs. Duke														
vs. TBD														
vs. TBD														
Jackson State														
at Illinois State														
San Diego														
at California														
Cal State Dominguez Hill	s													
Brigham Young														
Brown														
CSUN														
at Boise State														
Wyoming														
at Air Force														
New Mexico														
at Fresno State														
UNLV														
Air Force														
at San Jose State														
at New Mexico														
Utah State														
at Colorado State														
Boise State														
Nevada														
at UNLV														
at Utah State														
San Jose State														
Fresno State														
at Nevada														

2018	-19 Season		
Category	Games	SDSU W/L	
Double-Figure Scoring	0	0-0	
15-Point Games	0	0-0	
Led SDSU in Scoring	0	0-0	
Led SDSU in Rebounding	0	0-0	
Led SDSU in Assists	0	0-0	
Multiple Steals	0	0-0	
One Turnover or Less	0	0-0	
Consecutive Games	Current	l	
Consecutive Games Played	Current	Long O	
Without Fouling Out	0	0	
Scoring A Poin	0	0	
With A Steal	0	0	
One Turnover or Less	0	0	

► GIORDANO CAREER STATISTICS

Points

Season

Career 14 vs. Wyoming (2-14-18)

Rebounds

Season

Career 7 vs. Washington State (11-26-17)

Assists

Season Career

2 vs. UNLV (2-17-18)

2 vs. Wyoming (2-14-18)

2 vs. Colorado State (1-24-18)

2 vs. San José State (1-9-18)

2 vs. Washington State (11-26-17)

Field Goals

Season

Career 5 vs. Wyoming (2-14-18)

Field Goals Attempted

Season Career

7 vs. San José State (1-9-18)

7 vs. Sacramento State (11-23-17)

Three-Point Field Goals

Season

Career 4 vs. Wyoming (2-14-18)

Three-Point FG Attempted

Season

Career 5 vs. UNLV (2-17-18)

5 vs. Wyoming (2-14-18)

5 vs. Air Force (2-3-18)

5 vs. McNeese (11-17-17)

Free Throws

Season

Career 2 vs. Houston (3-15-18)

2 vs. Nevada (3-9-18)

2 vs. Air Force (2-3-18)

2 vs. Bradley (12-3-17)

2 vs. SD Christian (11-10-17)

Free Throws Attempted

Season

Career 4 vs. Nevada (3-9-18)

Steals

Season Career

2 vs. San José State (1-9-18)

Blocked Shots

Season

areer 1 at New Mexico (1-20-18)

1 at Wyoming (12-27-17)

1 vs. McNeese (11-17-17)

Minutes Played

Season

Career 26 vs. Washington State (11-26-17)



20 • JORDAN SCHAKEL

GUARD ◆ 6-6 ◆ 200 ◆ SOPHOMORE - 1L TORRANCE, CALIF. (BISHOP MONTGOMERY HIGH)

Quick Hits

- Is 8-for-23 from three-point distance (34.8 percent) over his last 10 games.
- One of four players to see action in all 33 games last season.
- Made 27 three-pointers in 33 games last season.
- Had just nine turnovers in 455 minutes last season (0.79 turnovers per 40 minutes).
- One turnover or less in 26 straight games (329 minutes).

Season Highlights

 Recorded 16 points against Chaminade in the exhibition game, going 5-for-7 from the field, including a 3-for-3 outing from the 3-point range.

Opponent	GS	FG	3FG	FT	O-D-R	PF	TP	Α	TO	В	S	MP
Arkansas-Pine Bluff												
Texas Southern												
vs. Duke												
vs. TBD												
vs. TBD												
Jackson State												
at Illinois State												
San Diego												
at California												
Cal State Dominguez Hills												
Brigham Young												
Brown												
CSUN												
at Boise State												
Wyoming												
at Air Force												
New Mexico												
at Fresno State												
UNLV												
Air Force												
at San Jose State												
at New Mexico												
Utah State												
at Colorado State												
Boise State												
Nevada												
at UNLV												
at Utah State												
San Jose State												
Fresno State												
at Nevada												

2018	-19 Season		Career	
Category	Games	SDSU W/L	Games	SDSU W/
Double-Figure Scoring	0	0-0	1	1-
15-Point Games	0	0-0	0	0-
Led SDSU in Scoring	0	0-0	0	0-
Led SDSU in Rebounding	0	0-0	0	0-
Led SDSU in Assists	0	0-0	0	0-
Multiple Three-Pointers	0	0-0	8	5-
One Turnover or Less	0	0-0	32	22-1
Consecutive Games	Current	Long		
Consecutive Games Played	33	33		
Without Fouling Out	15	17		
Scoring A Point	3	7		
One Turnover or Less	26	26		

SCHAKEL CAREER STATISTICS

Year	G-GS	MinAvg.	FG-FGA	Pct.	3P-3PA	Pct.	FT-FTA	Pct.	OR	DR	Reb	Avg.	PF-D	AT	TO	BS	ST	Pts	Avg.
17-18	33-0	455-13.8	33-100	.330	27-78	.346	13-19	.684	18	50	68	2.1	66-1	19	9	3	12	106	3.2
18-19																			
Totals	33-0	455-13.8	33-100	.330	27-78	.346	13-19	.684	18	50	68	2.1	66-1	19	9	3	12	106	3.2

SEASON / CAREER HIGHS

Points

Season

Career 30 vs. Colorado (2-15-18)

Rebounds

Season

Career 9 vs. Montana State (11-11-16)

Assists

Season Career 11 vs. Arizona (1-31-18)

Field Goals

Season

Career 11 vs. Colorado (2-15-18) 11 vs. Utah Valley (11-30-16)

Field Goals Attempted

Season

Career 21 vs. Stanford (1-11-18)

21 vs. Texas Southern (11-12-17)

Three-Point Field Goals

Season Career

reer 7 vs. Stanford (1-11-18)

Three-Point FG Attempted

Season

Career 15 vs. Stanford (1-11-18)

Free Throws

Season

Career 7 vs. Oregon (3-1-18)

7 vs. Texas Southern (11-12-17)

Free Throws Attempted

Season

Career 10 vs. Texas Southern (11-12-17)

Steals

Season

Career 4 vs. Oregon (3-1-18)

Blocked Shots

Season

Career 1 vs. IUPUI (12-16-17)


1 at Idaho (12-6-17)

1 vs. San José State (11-27-16)

Minutes Played

Season

Career 42 vs. Oregon (3-7-18)



22 • MALACHI FLYNN

GUARD ● 6-2 ● 180 ● JUNIOR - TR

TACOMA, WASH. (BELLARMINE PREP/WASHINGTON STATE)

Quick Hits

- Pronounced MAL-uh-ky.
- Will sit out the 2018-19 campaign after transferring from Washington State.
- Is coming off his best season in Pullman, averaging career highs in scoring (15.8), rebounding (2.3), assists (4.3) and steals (1.6).
- An all-Pac-12 Freshman Team honorable mention selection in 2016-17.
- Named to the Pac-12 All-Academic Second Team in 2017-18.
- Made a team-leading 77 three-pointers (seventh in WSU single-season history) last year, the most by a Cougar since Klay Thompson set the school record with 98 in 2011
- Posted the 11th-best free throw percentage in WSU single-season history (.846) in 2017-18.
- Named Most Valuable Player of the Wooden Legacy, averaging 18.6 points and shooting 12-of-24 from 3-point range in three games, including 24 in the championship win over San Diego State.
- Ended the season scoring in double figures in nine of the final 11 games.
- Had a career-high 30 points in a win over Colorado (2-15-18).
- Compiled 1,625 career points at Bellarmine Prep in Tacoma, Wash., ranking second in school history
- His 743 points in his final year set a Bellarmine Prep single-season scoring record, breaking the mark set by current NBA player, Avery Bradley, in 2008.
- As a senior, was named the Washington state player of the year for all classifications by the Associated Press, as well as the AP's State 4A Player of the Year and to the AP's first team all-State.

					-GAME S							
Opponent	GS	FG	3FG	FT	O-D-R	PF	TP	Α	TO	В	S	MP
Arkansas-Pine Bluff												
Texas Southern												
vs. Duke												
vs. TBD												
vs. TBD												
Jackson State												
at Illinois State												
San Diego												
at California												
Cal State Dominguez Hills												
Brigham Young												
Brown												
CSUN												
at Boise State												
Wyoming												
at Air Force												
New Mexico												
at Fresno State												
UNLV												
Air Force												
at San Jose State												
at New Mexico												
Utah State												
at Colorado State												
Boise State												
Nevada												
at UNLV												
at Utah State												
San Jose State												
Fresno State												
at Nevada												

2018-	19 Season		Career	Care
Category	Games	SDSU W/L	Games	SDSU W/
Double-Figure Scoring	0	0-0	38	
Double-Doubles	0	0-0	1	
Led SDSU in Scoring	0	0-0	0	
Led SDSU in Rebounding	0	0-0	0	
Led SDSU in Assists	0	0-0	0	
15+ Point Games	0	0-0	22	
20+ Point Games	0	0-0	12	
2+ Assist Games	0	0-0	51	
Consecutive Games	Current	Long		
Double-Figure Scoring	1	6		
With At Least 1 Assist	6	26		
Played 30 or More Minutes	1	6		

* - 38 double-digit scoring games came while at Washington State


► FLYNN CAREER STATISTICS

Washington State

Year	G-GS	MinAvg.	FG-FGA	Pct.	3P-3PA	Pct.	FT-FTA	Pct.	OR	DR	Reb	Avg.	PF-D	ΑT	TO	BS	ST	Pts	Avg.
16-17*	31-31	1,027-33.1	104-263	.395	58-150	.387	36-49	.735	8	83	91	2.9	59-0	91	65	1	21	302	9.7

CAREER HIGHS Points Career Rebounds Career Assists Career **Field Goals** Career **Field Goals Attempted Three-Point Field Goals** Career **Three-Point FG Attempted** Career **Free Throws** Career **Free Throws Attempted** Career Steals Career **Blocked Shots** Career **Minutes Played**

Career



23 • ED CHANG

FORWARD ● 6-8 ● 215 ● FRESHMAN - HS PAPILLION, NEB. (GARFIELD HIGH (WASH.))

Quick Hits

- Was a two-time all-state selection in Nebraska who averaged 18.1 points, 7.7 rebounds, 4.0 blocked shots and 1.2 steals as junior for Papillion La Vista.
- During his junior campaign, he reached the 1,000-point mark for his career and led the Monarchs to a 2016-17 class A runner-up finish.
- Averaged 15.9 points and 9.5 rebounds as a sophomore.
- Did not play his senior year after moving to Washington, but was the No. 1 player in the state of Nebraska at the time of his relocation.

Season Highlights

Played four minutes in the exhibition against Chaminade.

Opponent	GS	FG	3FG	FT	O-D-R	PF	TP	Α	TO	В	S	MP
Arkansas-Pine Bluff												
Texas Southern												
vs. Duke												
vs. TBD												
vs. TBD												
Jackson State												
at Illinois State												
San Diego												
at California												
Cal State Dominguez Hills	5											
Brigham Young												
Brown												
CSUN												
at Boise State												
Wyoming												
at Air Force												
New Mexico												
at Fresno State												
UNLV												
Air Force												
at San Jose State												
at New Mexico												
Utah State												
at Colorado State												
Boise State												
Nevada												
at UNLV												
at Utah State												
San Jose State												
Fresno State												
at Nevada												

2018-19 GAME-BY-GAME STATISTICS

2018	3-19 Season		
tegory	Games	SDSU W/L	
uble-Figure Scoring	0	0-0	
Point Games	0	0-0	
I CDCII : C:	0	0-0	
SDSU in Scoring	0		
SDSU in Rebounding	0	0-0	
SDSU in Assists	0	0-0	
Itiple Three-Pointers	0	0-0	
e Turnover or Less	0	0-0	
nsecutive Games	Current	Laur	
		Long	
secutive Games Played	0	0	
hout Fouling Out	0	0	
ring A Point	0	0	
e Turnover or Less	0	0	

► CHANG CAREER STATISTICS

SEASON / CAREER HIGHS

Points

Season

Career 18 vs. Wyoming (2-14-18)

Rebounds

Season

Career 7 vs. Washington State (11-26-17)

7 vs. SD Christian (11-10-17)

Assists

Season

Career 2 vs. UNLV (2-17-18)

2 vs. Bradley (12-3-17)

Field Goals

Season

Career 8 vs. Wyoming (2-14-18)

Field Goals Attempted

Season

Career 10 vs. Wyoming (2-14-18)

Three-Point Field Goals

Season

Career 1 at San José State (2-24-18) 1 vs. UNLV (2-17-18)

1 vs. Wyoming (2-14-18)

1 vs. McNeese (11-17-17) 1 at Utah State (2-15-17)

Three-Point FG Attempted

Season

Career 2 vs. UNLV (2-17-18)

Free Throws

Season Career

4 vs. Boise State (2-27-18)

Free Throws Attempted

Season

Career 4 vs. Boise State (2-27-18)

4 vs. Sacramento State (11-23-17)

Steals

Season Career

2 vs. Bradley (12-3-17)

Blocked Shots

Season Career

1 at San José State (2-24-18) 1 vs. Fresno State (1-17-18)

1 vs. Washington State (11-26-17)

Minutes Played

Season

Career 24 vs. Sacramento State (11-23-17)



24 • NOLAN NARAIN

FORWARD ● 6-10 ● 230 ● JUNIOR - 2L HAMILTON, ONTARIO, CANADA (LA LUMIERE SCHOOL (IND.))

Quick Hits

- Last eight games played: 5.4 points, 1.9 rebounds, 63.0 percent from field (17-27), 10.8 minutes.
- More than 40 percent of his career rebounds have come on the offensive side (23 of 55; 41.8 percent).
- Set career highs in every statistical category in 2017-18.
- Played in nine of the final 12 games of the 2017-18 season (5.0 points, 10.2 minutes).
- Scored 18 points vs. Wyoming (2-14-18) after only scoring 12 points in seven Mountain West games entering the contest vs. the Cowboys.
- Scored in nine of his last 12 games played.
- Grabbed at least one rebound in 24 of his last 30 outings.
- Only missed 20 shots last season.

Season Highlights

Had six points and seven rebounds against Chaminade in the exhibition game.

	ZU	10-1	JUAIN	C-D)	-GAME S	IAIIS	шС					
Opponent	GS	FG	3FG	FT	O-D-R	PF	TP	Α	TO	В	S	MP
Arkansas-Pine Bluff												
Texas Southern												
vs. Duke												
vs. TBD												
vs. TBD												
Jackson State												
at Illinois State												
San Diego												
at California												
Cal State Dominguez Hills												
Brigham Young												
Brown												
CSUN												
at Boise State												
Wyoming												
at Air Force												
New Mexico												
at Fresno State												
UNLV												
Air Force												
at San Jose State												
at New Mexico												
Utah State												
at Colorado State												
Boise State												
Nevada												
at UNLV												
at Utah State												
San Jose State												
Fresno State												
at Nevada												

2018	-19 Season		Career	Caree
Category	Games	SDSU W/L	Games	SDSU W/
Double-Figure Scoring	0	0-0	2	1-
15-Point Games	0	0-0	1	1-
Led SDSU in Scoring	0	0-0	1	1-
Led SDSU in Rebounding	0	0-0	0	0-
Led SDSU in Assists	0	0-0	0	0-
Multiple Steals	0	0-0	1	1-
One Turnover or Less	0	0-0	28	20-
Consecutive Games	Current	Long		
Consecutive Games Played	0	10		
Without Fouling Out	32	32		
Scoring A Point	0	5		
One Turnover or Less	8	13		

► NARAIN CAREER STATISTICS

Year	G-GS	MinAvg.	FG-FGA	Pct.	3P-3PA	Pct.	FT-FTA	Pct.	OR	DR	Reb	Avg.	PF-D	ΑT	TO	BS	ST	Pts	Avg.
16-17	9-0	55-6.1	6-18	.333	1-4	.250	0-0	.000	2	7	9	1.0	9-0	0	3	0	1	13	1.4
17-18	23-1	248-10.8	44-64	.688	4-11	.364	15-23	.652	21	25	46	2.0	37-0	7	18	3	5	107	4.7
18-19																			
Totals	32-1	303-9.5	50-82	.610	5-15	.333	15-23	.652	23	32	55	1.7	46-0	7	21	3	6	120	3.8

SEASON / CAREER HIGHS **Points** Career Rebounds Career Assists Career **Field Goals** Career **Field Goals Attempted Three-Point Field Goals** Career **Three-Point FG Attempted** Career **Free Throws** Career **Free Throws Attempted** Career Steals Career **Blocked Shots** Career

Minutes Played Career



31 • NATHAN MENSAH

FORWARD ● 6-10 ● 225 ● FRESHMAN - HS ACCRA, GHANA (FINDLAY PREP (NEV.))

Quick Hits

- Pronounced men-ZAH.
- Prepped at powerhouse Findlay Prep in Nevada.
- Considered the 14th-best center nationally and a four-star signee by ESPN.
- Averaged 8.3 points, 7.0 rebounds and 1.5 blocked shots in 2017-18 at for a 32-5 Findlay Prep team.
- Prior to his time at Findlay, played at Prolific Prep in Napa, Calif., where he led the 2016-17 squad to a 29-2 record, a No. 13 national ranking and a No. 4 rating in the state.

Season Highlights

■ Missed the exhibition game against Chaminade with an injury.

Opponent	GS	FG	3FG	FT	O-D-R	PF	TP	Α	TO	В	S	MP
Arkansas-Pine Bluff												
Texas Southern												
vs. Duke												
vs. TBD												
vs. TBD												
Jackson State												
at Illinois State												
San Diego												
at California												
Cal State Dominguez Hills												
Brigham Young												
Brown												
CSUN												
at Boise State												
Wyoming												
at Air Force												
New Mexico												
at Fresno State												
UNLV												
Air Force												
at San Jose State												
at New Mexico												
Utah State												
at Colorado State												
Boise State												
Nevada												
at UNLV												
at Utah State												
San Jose State												
Fresno State												
at Nevada												

2018-19 GAME-BY-GAME STATISTICS

2018	-19 Season		
Category	Games	SDSU W/L	
Double-Figure Scoring	0	0-0	
15-Point Games	0	0-0	
I denem to control	0	0.0	
Led SDSU in Scoring	0	0-0	
Led SDSU in Rebounding	0	0-0	
Led SDSU in Assists	0	0-0	
Multiple Three-Pointers	0	0-0	
One Turnover or Less	0	0-0	
Consecutive Games	Current	Long	
Consecutive Games Played	0	0	
Without Fouling Out	0	0	
Scoring A Point	0	0	
One Turnover or Less	0	0	

► N. MENSAH CAREER STATISTICS

SEASON / CAREER HIGHS **Points** Career Rebounds Career Assists Career **Field Goals** Career **Field Goals Attempted Three-Point Field Goals** Career Three-Point FG Attempted Career **Free Throws** Career **Free Throws Attempted** Career Steals Career **Blocked Shots** Career

Minutes Played Career



35 • JOEL MENSAH

FORWARD ◆ 6-10 ◆ 215 ◆ FRESHMAN - HS ACCRA, GHANA (JSERRA CATHOLIC HIGH (CALIF.))

Quick Hits

- Pronounced men-ZAH.
- Averaged 15.9 points, 8.8 rebounds, 1.2 steals and 1.4 blocked shots in his final season at JSerra High.
- Was a four-star player, ranking No. 29 among all centers nationally, according to FSPN

Season Highlights

■ Had three rebounds in the exhibition game against Chaminade.

Onnonont	GS	FG	3FG	FT	O-D-R	PF	TP	Α	TO	В	S	MP
Opponent Arkansas-Pine Bluff	US	го	aru	П	U-U-K	rr	ır	A	10	D	3	MIP
Texas Southern												
vs. Duke												
vs. TBD								_		_	_	
vs. TBD												
Jackson State												
at Illinois State												
San Diego												
at California												
Cal State Dominguez Hills												
Brigham Young												
Brown												
CSUN												
at Boise State												
Wyoming												
at Air Force												
New Mexico												
at Fresno State												
UNLV												
Air Force												
at San Jose State												
at New Mexico												
Utah State												
at Colorado State												
Boise State												
Nevada												
at UNLV												
at Utah State												
San Jose State												
Fresno State												
at Nevada												

2018-19 GAME-BY-GAME STATISTICS

2018	-19 Season		
Category	Games	SDSU W/L	
Double-Figure Scoring	0	0-0	
15-Point Games	0	0-0	
Led SDSU in Scoring	0	0-0	
Led SDSU in Rebounding	0	0-0	
Led SDSU in Assists	0	0-0	
Multiple Three Deinters	0	0-0	
Multiple Three-Pointers			
One Turnover or Less	0	0-0	
Consecutive Games	Current	Long	
Consecutive Games Played	0	0	
Without Fouling Out	0	0	
Scoring A Point	0	0	
One Turnover or Less	0	0	

▶ J. MENSAH CAREER STATISTICS

SEASON / CAREER HIGHS

Points

Season

Career 30 at Nevada (1-4-17)

Rebounds

Season

Career 7 vs. San José State (1-10-17)

Assists

Season Career 9 vs. Savannah State (11-28-16)

Field Goals

Season

Career 12 at Nevada (1-4-17)

Field Goals Attempted

Season

Career 25 at Nevada (1-4-17)

Three-Point Field Goals

Season

Career 7 at Grand Canyon (12-7-16)

Three-Point FG Attempted

Season

Career 12 at Nevada (1-4-17)

Free Throws

Season

Career 10 vs. New Mexico (2-6-16)

Free Throws Attempted

Season

Career 10 vs. New Mexico (2-6-16)

Steals

Season Career

4 at Wyoming (2-24-16)

Blocked Shots

Season Career

2 vs. Fresno State (3-8-18) 2 vs. San José State (1-10-17) 2 vs. California (11-21-16) 2 vs. Wyoming (12-30-15) 2 at Utah (11-16-15)

Minutes Played

Season Career 38 vs. New Mexico (2-6-16)



42 • JEREMY HEMSLEY

GUARD ◆ 6-3 ◆ 195 ◆ SENIOR - 3L RANCHO CUCAMONGA, CALIF. (DAMIEN HIGH)

Quick Hits

- Became the 32nd member of the school's 1,000-point club at UNLV (1-27-18).
- Is 41 for his last 86 from the field (47.7 percent) over his last 15 games.
- SDSU is 16-3 when he has at least four assists, 15-6 when he scores at least 15 points and 34-13 when he commits one turnover or less.
- Had multiple assists in 18 of 32 games last season and at least three in 13 of them.
- Was 3-for-3 from three-point range at Colorado State (1-2-18), it was just the 19th time in the last 20 seasons that an Azec player was perfect from beyond the arc (min: 3FGA) and the first time since Matt Shrigley on March 21, 2016.

Season Highlights

■ Had 11 points on 5-of-8 shooting against Chaminade in the exhibition game.

Opponent	GS	FG	3FG	FT	O-D-R	PF	TP	Α	TO	В	S	MP
Arkansas-Pine Bluff												
Texas Southern												
vs. Duke												
vs. TBD												
vs. TBD												
Jackson State												
at Illinois State												
San Diego												
at California												
Cal State Dominguez Hills												
Brigham Young												
Brown												
CSUN												
at Boise State												
Wyoming												
at Air Force												
New Mexico												
at Fresno State												
UNLV												
Air Force												
at San Jose State												
at New Mexico												
Utah State												
at Colorado State												
Boise State												
Nevada												
at UNLV												
at Utah State												
San Jose State												
Fresno State												
at Nevada												

2018-19 GAME-BY-GAME STATISTICS

2018-	-10 Season		Career	Caree
Category	Games	SDSU W/L	Games	SDSU W/
Double-Figure Scoring	0	0-0	57	39-1
Double-Figure Assists	0	0-0	0	0-
Double-Doubles	0	0-0	0	0-
Led SDSU in Scoring	0	0-0	27	16-1
Led SDSU in Rebounding	0	0-0	0	0-
Led SDSU in Assists	0	0-0	31	21-1
15+ Point Games	0	0-0	21	15-
5+ Assist Games	0	0-0	12	11-
One Turnover or Less	0	0-0	47	34-1
Consecutive Games	Current	Long		
Double-Figure Scoring	0	8		
With At Least 1 Assist	0	11		
Played 30 or More Minutes	0	4		
Consecutive Made FTs	2	17		

► HEMSLEY CAREER STATISTICS

Year	G-GS	MinAva.	FG-FGA	Pct.	3P-3PA	Pct.	FT-FTA	Pct.	OR	DR	Reb	Ava.	PF-D	AT	TO	BS	ST	Pts	Avg.
15-16	37-25	1,014-27.4	147-342	.430	42-118	.356	107-141	.759	19	70	89	2.4	82-3	68	71	12	27	443	12.0
16-17	32-31	917-28.7	146-352	.415	56-150	.373	64-102	.627	16	62	78	2.4	67-1	66	64	9	20	412	12.9
17-18	32-7	698-21.8	81-188	.431	21-79	.266	49-80	.613	6	49	55	1.7	58-0	67	55	5	21	232	7.3
18-19																			
Totals	101-63	2,629-26.0	374-882	.424	119-347	.343	220-323	.681	41	181	222	2.2	207-4	201	190	26	68	1,087	10.8



2018 MOUNTAIN WEST CHAMPIONS | MW-RECORD 11 CONFERENCE CHAMPIONSHIPS

Game-By-Game Results

Record: 22-11 (Home: 13-2, Away: 4-7, Neutral: 5-2) Mountain West: 11-7 (Home: 8-1, Away: 3-6)

	SDSU					•	,	San D	iego State High		
Date	NR	Opponent	SDSI	J Result	W-L	Record	MW	Scorer	Rebounder	Assists	Attendance
Nov. 10		SAN DIEGO CHRISTIAN	W	91-52	W1	1-0		Pope - 20	Mitchell - 8	Hemsley - 6	11,285
Nov. 14		at Arizona State	L	68-90	L1	1-1		Kell - 16	Kell - 10	Watson - 9	6,640
Nov. 17		MCNEESE	W	83-52	W1	2-1		Watson - 20	Pope - 9	Watson - 8	10,702
Nov. 20		EASTERN ILLINOIS	W	94-63	W2	3-1		Mitchell - 31	Pope - 11	Kell - 7	9,821
Nov. 23		vs. Sacramento State#	W	89-52	W3	4-1		Watson - 12	McDaniels - 13	Hemsley - 3	2,131
Nov. 24		vs. [/rv] Georgia#	W	75-68	W4	5-1		Watson - 16	Kell - 9	Kell - 5	2,513
Nov. 26		vs. Washington State#	L	86-93	L1	5-2		Watson - 23	Mitchell - 9	Watson - 6	1,733
Nov. 30		at San Diego	W	66-57	W1	6-2		Watson - 26	Pope - 9	Pope, Rooks - 2	4,536
Dec. 3		BRADLEY	W	75-52	W2	7-2		McDaniels - 14	McDaniels - 12	Hemsley - 5	11,102
Dec. 9	/rv	CALIFORNIA	L	62-63	L1	7-3		Pope - 20	Pope - 8	Mitchell - 6	11,381
Dec. 21		(12/15) GONZAGA	W	72-70	W1	8-3		McDaniels, Mitchell - 15	McDaniels - 10	Kell - 4	12,414 (c)
Dec. 27		at Wyoming*	L	69-82	L1	8-4	0-1	Pope - 21	McDaniels - 10	Watson - 4	4,823
Dec. 30		UTAH STATE*	W	79-59	W1	9-4	1-1	Watson - 15	McDaniels - 8	Hemsley - 4	12,414 (c)
Jan. 2		at Colorado State*	W	77-68	W2	10-4	2-1	McDaniels - 19	McDaniels - 10	Watson - 5	3,020
Jan. 9		SAN JOSÉ STATE*	W	85-49	W3	11-4	3-1	Montana, Pope - 17	McDaniels - 7	Kell - 7	11,761
Jan. 13		at [/rv] Boise State*	L	80-83	L1	11-5	3-2	Watson - 19	Pope - 9	Watson - 8	10,874 (c)
Jan. 17		FRESNO STATE*	L	73-77	L2	11-6	3-3	Kell, McDaniels - 14	McDaniels - 13	Kell - 5	11,358
Jan. 20		at New Mexico* (0:22)	L	75-79	L3	11-7	3-4	Pope, Watson - 14	Pope - 8	Watson - 7	11,418
Jan. 24		COLORADO STATE*	W	97-78	W1	12-7	4-4	Montana - 20	McDaniels - 6	Watson - 6	11,144
Jan. 27		at UNLV*	L	78-88	L1	12-8	4-5	Hemsley - 19	Mitchell, Pope - 8	Watson - 4	11,137
Feb. 3		AIR FORCE*	W	81-50	W1	13-8	5-5	McDaniels - 16	McDaniels - 13	Mitchell, Watson - 4	11,482
Feb. 6		at Fresno State*	L	61-79	L1	13-9	5-6	Mitchell - 16	Pope - 10	Mitchell, Montana - 2	6,128
Feb. 10		at (23/23) Nevada*	L	58-83	L2	13-10	5-7	Mitchell - 12	Pope - 13	Hemsley - 4	10,134
Feb. 14		WYOMING*	W	87-77	W1	14-10	6-7	Narain - 18	Pope - 9	Kell - 6	10,494
Feb. 17		UNLV*	W	94-56	W2	15-10	7-7	Mitchell - 21	McDaniels - 12	Kell - 6	11,180
Feb. 21		at Air Force*	W	67-56	W3	16-10	8-7	Mitchell - 17	McDaniels - 7	Kell - 8	1,868
Feb. 24		at San José State*	W	71-59	W4	17-10	9-7	McDaniels - 16	McDaniels - 10	Kell - 9	2,642
Feb. 27		(rv/) BOISE STATE*	W	72-64	W5	18-10	10-7	McDaniels - 15	McDaniels - 10	Kell, Watson - 4	11,211
March 3		(21/21) NEVADA*	W	79-74	W6	19-10	11-7	Kell - 17	McDaniels - 9	Kell - 9	12,414 (c)
March 8		vs. [4] Fresno State` (QF)	W	64-52	W7	20-10		Kell - 16	Kell, McDaniels, Rooks - 7	Hemsley - 3	6,753
March 9		vs. [1] (22/22) Nevada` (SF)	W	90-73	W8	21-10		Watson - 20	McDaniels - 12	Kell - 5	8,224
March 10		vs. [3] New Mexico` (CH)	W	82-75	W9	22-10		Kell - 28	McDaniels, Pope - 5	Watson - 5	8,456
March 15	rv/rv	vs. [6] (21/19) Houston^ (1R)	L	65-67	L1	22-11		McDaniels - 18	Pope - 11	Kell - 4	14,019

Caps denotes home game. # - Wooden Legacy (Titan Gym; Fullerton, Calif.). * — Mountain West Game. ` - Mountain West Men's Basketball Championship (Thomas & Mack Center; Las Vegas, Nev.). ^ - NCAA Men's Basketball Championship (INTRUST Bank Arena; Wichita, Kan.). QF - Quarterfinal. SF - Semifinal. CH - Championship. 1R - First Round. c - Capacity crowd. SDSU NR - San Diego State national ranking (Associated Press and USA Today coaches polls at game time). Time to the right of the opponent name indicates time remaining on a game-winning shot.

Attendance					
	G	W-L	Total	Average	High
Home	15	13-2	170,163	11,344	12,414 - three times
Mountain West	9	8-1	103,458	11,495	12,414 vs. No. 21/21 Nevada (March 3), Utah State (Dec. 30)
Away	11	4-7	73,220	6,656	11,418 at New Mexico (Jan. 20)
Mountain West	9	3-6	62,044	6,894	11,418 at New Mexico (Jan. 20)
Neutral	7	5-2	43,829	6,261	14,019 vs. No. 21/19 Houston (March 15)
Total	33	22-11	287,212	8,703	14,019 vs. No. 21/19 Houston (March 15)
Mountain West	18	11-7	165,502	9,195	12,414 vs. No. 21/21 Nevada (March 3), Utah State (Dec. 30)



2018 MOUNTAIN WEST CHAMPIONS | MW-RECORD 11 CONFERENCE CHAMPIONSHIPS

Individual Statistics - All Games (22-11)

							TOTA	L		3-PT	S					REBO	OUNDS									
No.	Player	GP	GS	Min	Avg	FG	FGA	Pct	3FG	FGA	Pct	FT	FTA	Pct	Off	Def	Tot	Avg	PF	FO	Α	TO	Blk	Stl	Pts	Avg
21	POPE, Malik	32	32	842	26.3	168	323	.520	14	39	.359	61	89	.685	70	146	216	6.8	71	0	38	58	37	23	411	12.8
00	WATSON, Devin	33	33	1031	31.2	130	319	.408	49	126	.389	95	126	.754	17	69	86	2.6	47	0	124	60	0	32	404	12.2
11	MITCHELL, Matt	33	32	874	26.5	116	258	.450	49	137	.358	65	85	.765	24	107	131	4.0	82	3	57	66	8	36	346	10.5
05	MCDANIELS, Jalen	33	21	815	24.7	126	215	.586	4	19	.211	89	113	.788	74	174	248	7.5	77	1	29	36	19	27	345	10.5
03	KELL, Trey	28	27	797	28.5	98	255	.384	26	90	.289	72	97	.742	17	99	116	4.1	36	0	114	44	6	31	294	10.5
42	HEMSLEY, Jeremy	32	7	698	21.8	81	188	.431	21	79	.266	49	80	.613	6	49	55	1.7	58	0	67	55	5	21	232	7.3
10	MONTANA, Max	26	0	426	16.4	59	152	.388	41	113	.363	20	28	.714	19	58	77	3.0	47	1	20	19	4	9	179	6.9
24	NARAIN, Nolan	23	1	248	10.8	44	64	.688	4	- 11	.364	15	23	.652	21	25	46	2.0	37	0	7	18	3	5	107	4.7
20	SCHAKEL, Jordan	33	0	455	13.8	33	100	.330	27	78	.346	13	19	.684	18	50	68	2.1	66	1	19	9	3	12	106	3.2
45	ROOKS, Kameron	28	12	309	11.0	34	58	.586	0	0	.000	15	29	.517	45	50	95	3.4	35	0	7	12	21	6	83	3.0
31	GILL-CAESAR, Montaque	7	0	78	11.1	10	26	.385	4	13	.308	6	9	.667	4	- 11	15	2.1	5	0	4	9	1	2	30	4.3
04	SOHIKISH, Michael	11	0	27	2.5	3	9	.333	0	4	.000	2	4	.500	0	2	2	0.2	3	0	2	2	0	2	8	0.7
	TEAM														51	44	95	2.9	0			6			0	
SAN	DIEGO STATE	33				902	1967	.459	239	709	.337	502	702	.715	366	884	1250	37.9	564	6	488	394	107	206	2545	77.1
OPPO	NENTS	33				795	1908	.417	251	767	.327	399	549	.727	294	783	1077	32.6	638		440	443	109	201	2240	67.9

SCORE BY PERIODS: OT 20T Total SAN DIEGO STATE 1,258 1,287 - 2,545 OPPONENTS 1,009 1,231 - 2,240

Individual Statistics - Mountain West Games (11-7)

							TOTA	L		3-PT	S					REBO	UNDS									
No.	Player	GP	GS	Min	Avg	FG	FGA	Pct	3FG	FGA	Pct	FT	FTA	Pct	Off	Def	Tot	Avg	PF	FO	Α	TO	Blk	Stl	Pts	Avg
05	MCDANIELS, Jalen	18	17	504	28.0	86	137	.628	2	8	.250	52	64	.813	47	106	153	8.5	46	1	16	23	12	21	226	12.6
21	POPE, Malik	17	17	474	27.9	94	189	.497	6	22	.273	29	40	.725	46	73	119	7.0	39	0	21	34	20	11	223	13.1
00	WATSON, Devin	18	18	567	31.5	69	162	.426	31	67	.463	44	63	.698	10	31	41	2.3	26	0	73	33	0	12	213	11.8
11	MITCHELL, Matt	18	18	489	27.2	70	148	.473	25	70	.357	26	35	.743	12	52	64	3.6	51	2	32	33	5	22	191	10.6
10	MONTANA, Max	17	0	291	17.1	46	110	.418	33	82	.402	11	15	.733	13	44	57	3.4	33	1	18	12	3	4	136	8.0
42	HEMSLEY, Jeremy	17	3	362	21.3	45	97	.464	13	43	.302	18	35	.514	2	19	21	1.2	29	0	31	26	0	9	121	7.1
03	KELL, Trey	15	15	429	28.6	39	116	.336	11	44	.250	26	36	.722	10	48	58	3.9	18	0	72	22	3	20	115	7.7
20	SCHAKEL, Jordan	18	0	252	14.0	21	62	.339	19	49	.388	3	5	.600	13	22	35	1.9	42	1	11	4	2	8	64	3.6
24	NARAIN, Nolan	12	1	111	9.3	21	32	.656	3	7	.429	10	14	.714	4	14	18	1.5	15	0	3	7	2	1	55	4.6
45	ROOKS, Kameron	13	1	97	7.5	14	21	.667	0	0	.000	3	10	.300	13	14	27	2.1	13	0	1	3	9	3	31	2.4
31	GILL-CAESAR, Montaque	1	0	14	14.0	2	4	.500	2	4	.500	0	1	.000	1	1	2	2.0	2	0	0	2	0	0	6	6.0
04	SOHIKISH, Michael	4	0	10	2.5	1	5	.200	0	3	.000	0	0	.000	0	0	0	0.0	2	0	1	1	0	1	2	0.5
	TEAM														25	25	50	2.8	0			3			0	
SANI	DIEGO STATE	18				508	1,083	.469	145	399	.363	222	318	.698	196	449	645	35.8	316	5	279	203	56	112 1	,383	76.8
OPPO	NENTS	18				443	1,005	.441	147	414	.355	228	316	.722	160	414	574	31.9	319		250	232	55	96 1	1,261	70.1

SCORE BY PERIODS: OT 20T Total 1st 2nd SAN DIEGO STATE 683 700 - 1,383 OPPONENTS 578 683 - 1,261



2018 MOUNTAIN WEST CHAMPIONS | MW-RECORD 11 CONFERENCE CHAMPIONSHIPS

Individual Statistics - Home Games (13-2)

							TOTA	L		3-PT	5					REBO	UNDS									
No.	Player	GP	GS	Min	Avg	FG	FGA	Pct	3FG	FGA	Pct	FT	FTA	Pct	Off	Def	Tot	Avg	PF	FO	Α	TO	Blk	Stl	Pts	Avg
21	POPE, Malik	15	15	384	25.6	85	144	.590	9	20	.450	30	41	.732	27	67	94	6.3	24	0	19	23	13	12	209	13.9
05	MCDANIELS, Jalen	15	8	368	24.5	64	100	.640	1	10	.100	40	55	.727	36	83	119	7.9	29	1	17	14	10	16	169	11.3
00	WATSON, Devin	15	15	432	28.8	51	126	.405	15	45	.333	46	61	.754	4	33	37	2.5	21	0	55	30	0	11	163	10.9
11	MITCHELL, Matt	15	15	403	26.9	52	123	.423	23	65	.354	28	35	.800	7	49	56	3.7	28	1	36	25	6	25	155	10.3
03	KELL, Trey	13	12	343	26.4	40	91	.440	15	39	.385	34	46	.739	5	33	38	2.9	22	0	60	13	3	13	129	9.9
42	HEMSLEY, Jeremy	15	3	332	22.1	37	80	.463	10	36	.278	28	42	.667	2	20	22	1.5	26	0	43	28	2	14	112	7.5
10	MONTANA, Max	12	0	188	15.7	31	79	.392	21	60	.350	13	16	.813	7	33	40	3.3	19	0	10	7	2	4	96	8.0
24	NARAIN, Nolan	12	0	125	10.4	28	37	.757	3	5	.600	10	12	.833	10	14	24	2.0	15	0	6	7	1	2	69	5.8
20	SCHAKEL, Jordan	15	0	212	14.1	19	57	.333	15	43	.349	7	10	.700	13	19	32	2.1	29	0	11	3	1	7	60	4.0
45	ROOKS, Kameron	13	7	159	12.2	21	35	.600	0	0	.000	1	6	.167	22	25	47	3.6	14	0	3	6	15	4	43	3.3
31	GILL-CAESAR, Montaque	4	0	35	8.8	6	12	.500	0	4	.000	1	2	.500	2	4	6	1.5	2	0	3	2	0	1	13	3.3
04	SOHIKISH, Michael	8	0	19	2.4	2	7	.286	0	3	.000	2	4	.500	0	2	2	0.3	3	0	1	1	0	1	6	0.8
	TEAM														20	19	39	2.6	0			3			0	
SAN	DIEGO STATE	15				436	891	.489	112	330	.339	240	330	.727	155	401	556	37.1	232	2	264	162	53	110 1	,224	81.6
OPPO	NENTS	15				337	856	.394	100	338	.296	162	221	.733	136	335	471	31.4	295		188	228	53	97	936	62.4

SCORE BY PERIODS: OT 20T Total SAN DIEGO STATE - 1,224 OPPONENTS

Individual Statistics - Road/Neutral Games (9-9)

							TOTA	L		3-PT	5					REBO	UNDS									
No.	Player	GP	GS	Min	Avg	FG	FGA	Pct	3FG	FGA	Pct	FT	FTA	Pct	Off	Def	Tot	Avg	PF	FO	Α	TO	Blk	Stl	Pts	Avg
00	WATSON, Devin	18	18	599	33.3	79	193	.409	34	81	.420	49	65	.754	13	36	49	2.7	26	0	69	30	0	21	241	13.4
21	POPE, Malik	17	17	458	26.9	83	179	.464	5	19	.263	31	48	.646	43	79	122	7.2	47	0	19	35	24	11	202	11.9
11	MITCHELL, Matt	18	17	471	26.2	64	135	.474	26	72	.361	37	50	.740	17	58	75	4.2	54	2	21	41	2	-11	191	10.6
05	MCDANIELS, Jalen	18	13	447	24.8	62	115	.539	3	9	.333	49	58	.845	38	91	129	7.2	48	0	12	22	9	11	176	9.8
03	KELL, Trey	15	15	454	30.3	58	164	.354	11	51	.216	38	51	.745	12	66	78	5.2	14	0	54	31	3	18	165	11.0
42	HEMSLEY, Jeremy	17	4	366	21.5	44	108	.407	11	43	.256	21	38	.553	4	29	33	1.9	32	0	24	27	3	7	120	7.1
10	MONTANA, Max	14	0	238	17.0	28	73	.384	20	53	.377	7	12	.583	12	25	37	2.6	28	1	10	12	2	5	83	5.9
20	SCHAKEL, Jordan	18	0	243	13.5	14	43	.326	12	35	.343	6	9	.667	5	31	36	2.0	37	1	8	6	2	5	46	2.6
45	ROOKS, Kameron	15	5	150	10.0	13	23	.565	0	0	.000	14	23	.609	23	25	48	3.2	21	0	4	6	6	2	40	2.7
24	NARAIN, Nolan	11	1	123	11.2	16	27	.593	1	6	.167	5	11	.455	11	11	22	2.0	22	0	1	11	2	3	38	3.5
31	GILL-CAESAR, Montaque	3	0	43	14.3	4	14	.286	4	9	.444	5	7	.714	2	7	9	3.0	3	0	1	7	1	1	17	5.7
04	SOHIKISH, Michael	3	0	8	2.7	1	2	.500	0	1	.000	0	0	.000	0	0	0	0.0	0	0	1	1	0	1	2	0.7
	TEAM														31	25	56	3.1	0			3			0	
SAN	DIEGO STATE	18				466	1076	.433	127	379	.335	262	372	.704	211	483	694	38.6	332	4	224	232	54	96	1321	73.4
OPPO	NENTS	18				458	1052	.435	151	429	.352	237	328	.723	158	448	606	33.7	343		252	215	56	104	1304	72.4

SCORE BY PERIODS: OT 20T Total 1st 2nd SAN DIEGO STATE 658 663 - 1,321 OPPONENTS 584 720 - 1,304



2018 MOUNTAIN WEST CHAMPIONS | MW-RECORD 11 CONFERENCE CHAMPIONSHIPS

Individual Statistics - Wins (22)

							TOTA	L		3-PT	S					REBO	UNDS									
No.	Player	GP	GS	Min	Avg	FG	FGA	Pct	3FG	FGA	Pct	FT	FTA	Pct	Off	Def	Tot	Avg	PF	FO	Α	TO	Blk	Stl	Pts	Avg
00	WATSON, Devin	22	22	650	29.5	87	196	.444	30	77	.390	66	84	.786	6	47	53	2.4	28	0	76	36	0	24	270	12.3
21	POPE, Malik	21	21	534	25.4	108	198	.545	8	21	.381	40	57	.702	36	93	129	6.1	39	0	29	34	24	16	264	12.6
05	MCDANIELS, Jalen	22	13	535	24.3	88	145	.607	2	14	.143	63	80	.788	56	120	176	8.0	48	1	23	20	13	22	241	11.0
11	MITCHELL, Matt	22	22	572	26.0	75	172	.436	35	94	.372	47	59	.797	- 11	74	85	3.9	40	2	38	44	7	27	232	10.5
03	KELL, Trey	19	18	540	28.4	70	163	.429	17	59	.288	56	73	.767	9	65	74	3.9	25	0	88	25	2	19	213	11.2
42	HEMSLEY, Jeremy	22	4	465	21.1	56	120	.467	16	51	.314	32	53	.604	4	35	39	1.8	42	0	50	39	4	18	160	7.3
10	MONTANA, Max	17	0	259	15.2	40	100	.400	29	77	.377	18	23	.783	14	39	53	3.1	28	1	13	10	3	5	127	7.5
24	NARAIN, Nolan	16	1	184	11.5	34	51	.667	4	9	.444	11	17	.647	14	20	34	2.1	23	0	6	14	1	5	83	5.2
20	SCHAKEL, Jordan	22	0	322	14.6	24	78	.308	19	59	.322	11	17	.647	15	37	52	2.4	41	0	15	5	1	9	78	3.5
45	ROOKS, Kameron	19	9	249	13.1	29	51	.569	0	0	.000	12	23	.522	38	44	82	4.3	27	0	6	-11	20	4	70	3.7
31	GILL-CAESAR, Montaque	6	0	64	10.7	8	22	.364	2	9	.222	6	8	.750	3	10	13	2.2	3	0	4	7	1	2	24	4.0
04	SOHIKISH, Michael	10	0	26	2.6	3	8	.375	0	3	.000	2	4	.500	0	2	2	0.2	3	0	2	2	0	2	8	0.8
	TEAM														34	33	67	3.0	0			6			0	
SAN I	DIEGO STATE	22				622	1,304	.477	162	473	.342	364	498	.731	240	619	859	39.0	347	4	350	253	76	153 1	,770	80.5
OPPO	NENTS	22				492	1,276	.386	157	529	.297	215	310	.694	201	496	697	31.7	446	-	281	323	81	138 1	,356	61.6

SCORE BY PERIODS: OT 20T Total SAN DIEGO STATE 919 - 1,770 OPPONENTS 766 - 1,356

Individual Statistics - Losses (11)

							TOTA	L		3-PT	S					REBO	UNDS									
No.	Player	GP	GS	Min	Avg	FG	FGA	Pct	3FG	FGA	Pct	FT	FTA	Pct	Off	Def	Tot	Avg	PF	FO	Α	TO	Blk	Stl	Pts	Avg
21	POPE, Malik	- 11	11	308	28.0	60	125	.480	6	18	.333	21	32	.656	34	53	87	7.9	32	0	9	24	13	7	147	13.4
00	WATSON, Devin	11	11	381	34.6	43	123	.350	19	49	.388	29	42	.690	11	22	33	3.0	19	0	48	24	0	8	134	12.2
11	MITCHELL, Matt	11	10	302	27.5	41	86	.477	14	43	.326	18	26	.692	13	33	46	4.2	42	1	19	22	1	9	114	10.4
05	MCDANIELS, Jalen	- 11	8	280	25.5	38	70	.543	2	5	.400	26	33	.788	18	54	72	6.5	29	0	6	16	6	5	104	9.5
03	KELL, Trey	9	9	257	28.6	28	92	.304	9	31	.290	16	24	.667	8	34	42	4.7	- 11	0	26	19	4	12	81	9.0
42	HEMSLEY, Jeremy	10	3	233	23.3	25	68	.368	5	28	.179	17	27	.630	2	14	16	1.6	16	0	17	16	1	3	72	7.2
10	MONTANA, Max	9	0	167	18.6	19	52	.365	12	36	.333	2	5	.400	5	19	24	2.7	19	0	7	9	1	4	52	5.8
20	SCHAKEL, Jordan	11	0	133	12.1	9	22	.409	8	19	.421	2	2	1.000	3	13	16	1.5	25	1	4	4	2	3	28	2.5
24	NARAIN, Nolan	7	0	64	9.1	10	13	.769	0	2	.000	4	6	.667	7	5	12	1.7	14	0	1	4	2	0	24	3.4
45	ROOKS, Kameron	9	3	60	6.7	5	7	.714	0	0	.000	3	6	.500	7	6	13	1.4	8	0	1	1	1	2	13	1.4
31	GILL-CAESAR, Montaque	1	0	14	14.0	2	4	.500	2	4	.500	0	1	.000	1	1	2	2.0	2	0	0	2	0	0	6	6.0
04	SOHIKISH, Michael	1	0	1	1.0	0	1	.000	0	1	.000	0	0	.000	0	0	0	0.0	0	0	0	0	0	0	0	0.0
	TEAM														17	- 11	28	2.5	0			0			0	
SAN	DIEGO STATE	11				280	663	.422	77	236	.326	138	204	.676	126	265	391	35.5	217	2	138	141	31	53	775	70.5
OPPO	DNENTS	11				303	632	.479	94	238	.395	184	239	.770	93	287	380	34.5	192	-	159	120	28	63	884	80.4

SCORE BY PERIODS: OT 20T Total 1st 2nd SAN DIEGO STATE 407 368 - 775 OPPONENTS 419 465 - 884



2018 MOUNTAIN WEST CHAMPIONS | MW-RECORD 11 CONFERENCE CHAMPIONSHIP

Team Statistic	:s - Game-	By-Game														
Opponent	Site/Date	FG-FGA	Pct	3P-3PA	Pct	FT-FTA	Pct	Off-Def	Tot	PF	AT	TO	BS	ST	1st-2nd	Pts
at SDSU	H	32-57	.561	5-23	.217	22-31	.710	11-33	44	11	14	11	5	11	46-45	91
San Diego Christian	11/10	21-64	.328	7-32	.219	3-4	.750	8-19	27	22	16	15	1	7	24-28	52
SDSU	A	25-66	.379	8-21	.381	10-14	.714	10-26	36	20	18	15	2	4	40-28	68
at Arizona State	11/14	31-61	.508	8-25	.320	20-25	.800	8-34	42	17	18	12	5	9	34-56	90
at SDSU	H	33-67	.493	7-22	.318	10-15	.667	11-31	42	15	18	8	6	5	46-37	83
McNeese	11/17	20-64	.313	3-20	.150	9-12	.750	12-24	36	17	7	16	3	6	19-33	52
at SDSU	H	32-61	.525	13-25	.520	17-26	.654	11-30	41	9	21	13	4	7	40-54	94
Eastern Illinois	11/20	24-66	.364	9-30	.300	6-7	.857	12-23	35	21	13	18		7	25-38	63
SDSU	N	29-61	.475	10-25	.400	21-27	.778	18-32	50	21	13	20	1	9	49-40	89
vs. Sacramento State	11/23	19-53	.358	6-23	.261	8-18	.444	7-19	26	25	11	22	3	5	14-38	52
SDSU	N	25-73	.342	3-19	.158	22-27	.815	18-30	48	16	12	5	2	2	33-42	75
vs. (/rv) Georgia	11/24	24-63	.381	8-24	.333	12-17	.706	11-33	44	22	12	12	6	3	34-34	68
SDSU	N	33-74	.446	8-30	.267	12-20	.600	18-26	44	21	16	13	3	7	43-43	86
vs. Washington State	11/26	29-62	.468	13-28	.464	22-25	.880	8-27	35	17	21	13	1	6	46-47	93
SDSU	A	21-45	.467	3-11	.273	21-28	.750	6-31	37	13	6	17	7	9	30-36	66
at San Diego	11/30	23-61	.377	7-30	.233	4-7	.571	8-23	31	20	15	11	4	11	22-35	57
at SDSU	H	24-54	.444	4-16	.250	23-29	.793	15-32	47	12	14	16	2	8	37-38	75
Bradley	12/3	19-58	.328	7-21	.333	7-10	.700	8-18	26	21	10	16	5	13	23-29	52
at (/rv) SDSU	H	20-49	.408	6-28	.214	16-19	.842	4-20	24	19	15	14	3	6	34-28	62
California	12/9	22-49	.449	4-11	.364	15-19	.789	8-25	33	21	10	17	2	11	39-24	63
nt SDSU	H	22-61	.361	7-23	.304	21-26	.808	11-27	38	16	14	9	1	8	25-47	72
12/15) Gonzaga	12/21	25-59	.424	9-29	.310	11-17	.647	9-32	41	23	17	16	10	5	23-47	70
SDSU	A	25-61	.410	9-24	.375	10-15	.667	11-29	40	22	7	14	2	6	40-29	69
at Wyoming	12/27	27-59	.458	12-29	.414	16-22	.727	7-28	35	14	14	11		4	37-45	82
at SDSU	H	29-65	.446	8-23	.348	13-20	.650	12-24	36	12	14	10	2	7	43-36	79
Utah State	12/30	21-48	.438	9-24	.375	8-9	.889	4-23	27	19	10	19	6	3	29-30	59
SDSU	A	28-58	.483	9-20	.450	12-18	.667	15-30	45	16	15	16	3	8	34-43	77
at Colorado State	1/2	25-62	.403	8-19	.421	10-17	.588	13-19	32	20	12	11	5	10	31-37	68
at SDSU	H	35-66	.530	8-27	.296	7-9	.778	10-25	35	20	25	9	7	10	32-53	85
San José State	1/9	16-52	.308	1-11	.091	16-23	.696	13-22	35	12	4	18	1	6	23-26	49
SDSU	A	31-65	.477	8-23	.348	10-12	.833	11-17	28	17	15	8	2	5	34-46	80
at (/rv) Boise State	1/13	28-51	.549	14-28	.500	13-16	.813	9-21	30	13	11	15	1	4	40-43	83
nt SDSU	H	23-47	.489	3-9	.333	24-36	.667	6-23	29	20	12	10	3	6	40-33	73
Fresno State	1/17	27-56	.482	5-13	.385	18-22	.818	7-22	29	24	15	9	4	3	36-41	77
SDSU	A	27-61	.443	8-21	.381	13-15	.867	12-28	40	25	13	12	6	3	48-27	75
at New Mexico	1/20	24-58	.414	13-29	.448	18-25	.720	11-23	34	16	13	5	3	4	38-41	79
rt SDSU	H	35-63	.556	13-30	.433	14-21	.667	10-18	28	12	25	9	0	9	47-50	97
Colorado State	1/24	29-60	.483	11-25	.440	9-11	.818	12-19	31	21	16	16	2	7	33-45	78
SDSU	H	30-68	.441	9-22	.409	9-15	.600	18-21	39	20	12	16	3	3	38-40	78
at UNLV	1/27	34-58	.586	4-14	.286	16-27	.593	8-25	33	14	18	12	4	9	38-50	88
t SDSU	H	28-54	.519	11-26	.423	14-17	.824	12-29	41	14	15	14	10	5	35-46	81
iir Force	2/3	20-61	.328	6-27	.222	4-9	.444	14-15	29	17	17	13	1	10	21-29	50
DSU	A	25-56	.446	4-12	.333	7-13	.538	14-18	32	17	7	16	2	4	26-35	61
it Fresno State	2/6	31-59	.525	5-14	.357	12-14	.857	10-18	28	18	16	10		7	37-42	79
SDSU	A	21-62	.339	10-30	.333	6-10	.600	11-24	35	17	12	11	0	5	35-23	58
it (23/23) Nevada	2/10	28-60	.467	11-34	.324	16-20	.800	10-32	42	13	18	9	2	3	35-48	83
nt SDSU	H	33-62	.532	8-18	.444	13-17	.765	12-30	42	24	22	13	2	5	53-34	87
Wyoming	2/14	24-58	.414	9-28	.321	20-28	.714	9-19	28	19	17	9	4	8	31-46	77
at SDSU	H	36-71	.507	11-26	.423	11-13	.846	11-30	41	12	22	9	4	9	48-46	94
JNLV	2/17	21-54	.389	4-16	.250	10-13	.769	5-25	30	15	11	19	6	3	28-28	56



2018 MOUNTAIN WEST CHAMPIONS | MW-RECORD 11 CONFERENCE CHAMPIONSHIPS

Team	Statistics	-	Game-By	y-Game
------	-------------------	---	---------	--------

Opponent	Site/Date	FG-FGA	Pct	3P-3PA	Pct	FT-FTA	Pct	Off-Def	Tot	PF	AT	TO	BS	ST	1st-2nd	Pts
SDSU	A	26-54	.481	6-20	.300	9-15	.600	5-28	33	12	13	10	2	7	26-41	67
at Air Force	2/21	21-53	.396	13-36	.361	1-2	.500	5-27	32	17	20	15		6	23-33	56
SDSU	A	22-56	.393	12-34	.353	15-21	,714	7-26	33	20	17	9	4	6	30-41	71
San José State	2/24	19-49	.388	6-16	.375	15-21	.714	8-27	35	24	13	14	4	1	27-32	59
at SDSU	H	24-53	.453	1-16	.063	23-29	.793	7-24	31	20	14	8	0	10	38-34	72
(rv/) Boise State	2/27	19-48	.396	8-27	.296	18-25	.720	8-26	34	26	11	17		4	37-27	64
at SDSU	H	30-61	.492	7-18	.389	12-22	.545	12-25	37	16	19	9	4	4	36-43	79
(21/21) Nevada	3/3	29-59	.492	8-24	.333	8-12	.667	7-23	30	17	14	10	4	4	34-40	74
[5] SDSU	MW-QF	22-52	.423	3-13	.231	17-24	.708	7-29	36	20	8	12	5	3	29-35	64
vs. [4] Fresno State	3/8	20-53	.377	3-14	.214	9-14	.643	7-23	30	21	6	14	4	3	26-26	52
[5] SDSU	MW-SF	28-54	.519	8-23	.348	26-34	.765	11-27	38	19	17	14	2	5	55-35	90
vs. [1] (22/22) Nevada	3/9	27-68	.397	7-29	.241	12-17	.706	12-16	28	22	14	10	3	10	25-48	73
[5] SDSU	MW-CH	28-56	.500	5-15	.333	21-29	.724	8-28	36	17	12	12	3	6	39-43	82
vs. [3] New Mexico	3/10	26-63	.413	8-24	.333	15-17	.882	9-21	30	25	15	12	2	6	38-37	75
[11] (rv/rv) SDSU	NCAA-1R	20-54	.370	4-16	.250	21-35	.600	11-33	44	19	11	12	5	4	29-36	65
vs. [6] (21/19) Houston	3/15	22-59	.373	5-13	.385	18-24	.750	7-32	39	25	5	7	1	3	39-28	67

Win/Loss Margin

	1	2	3	4	5	7	8	9	10	-11	12	13	14	17	18	19	20	22	23	25	31	36	37	38	39	=<3	=<5	=<10
Win		1			1	2	1	2	1	1	2			1		1	1		1		3	1	1	1	1	1	2	8
Loss	1		1	2		1			1			1			1			1		1						2	4	6

Efficiency Ratings

The National Basketball Association uses a formula to rank the most efficient players in the league. The formula is efficiency = (PTS + REB + AST + STL + BLK) - ((FGA - FGM) + (FTA - FTM) + TO). Below are San Diego State's efficiency ratings for the 2017-18 season.

SEASON EFFICIENCY POINTS	
Jalen McDaniels	519
Malik Pope	484
Devin Watson	366
Matt Mitchell	350
Trey Kell	
Jeremy Hemsley	187
Max Montana	169
Kameron Rooks	162
Jordan Schakel	
Nolan Narain	122
Montaque Gill-Caesar	24
Michael Sohikish	
TEAM TOTAL	2.848

SEASON EFFICIENCY POINTS PER MINUTE	
Jalen McDaniels	
Malik Pope	0.575
Kameron Rooks	
Nolan Narain	0.492
TEAM AVERAGE	0.432
Trey Kell	0.420
Matt Mitchell	0.400
Max Montana	
Devin Watson	0.355
Montaque Gill-Caesar	0.308
Jordan Schakel	
Jeremy Hemsley	0.268
Michael Sohikish	

MW EFFICIENCY POINTS Jalen McDaniels	
Malik Pope	
Matt Mitchell	
Devin Watson	
Trey Kell	159
Max Montana	
Jeremy Hemsley	
Jordan Schakel	
Nolan Narain	
Kameron Rooks	
Montaque Gill-Caesar	
Michael Sohikish	
TEAM TOTAL	1,554



2018 MOUNTAIN WEST CHAMPIONS | MW-RECORD 11 CONFERENCE CHAMPIONSHIPS

	0	2	3	4	5	10	11	20	21	24	31	42	45
	Devin	Adam	Trey	Michael	Jalen	Max	Matt	Jordan	Malik	Nolan	Montaque	Jeremy	Kameron
Opponent	Watson	Seiko	Kell	Sohikish	McDaniels	Montana	Mitchell	Schakel	Pope	Narain	Gill-Caesar	Hemsley	Rooks
SAN DIEGO CHRISTIAN	8/2/2	DND	9/1/1	4/1/0	2/5/2	9/4/0	6/8/2	7/3/0	20/6/0	9/7/1	3/0/0	10/1/6	4/3/0
at Arizona State	8/4/9	DND	16/10/4	0/0/0	0/1/0	15/2/1	3/2/1	2/3/0	14/8/0	4/1/0	CD	4/3/3	2/1/0
MCNEESE	20/4/8	DND	13/2/1	0/0/0	4/4/0	INJ	2/3/3	8/4/0	16/9/1	5/2/1	4/3/1	9/1/2	2/7/1
EASTERN ILLINOIS	10/2/3	DND	14/5/7	0/1/0	2/2/0	INJ	31/6/3	4/1/1	17/11/2	7/1/0	0/0/1	5/5/4	4/5/0
vs. Sacramento State#	12/1/2	DND	11/0/2	2/0/1	8/13/0	INJ	11/3/1	5/4/1	7/5/2	8/2/0	9/5/1	10/3/3	6/9/0
vs. (/rv) Georgia#	16/4/4	DND	13/9/5	CD	11/8/0	INJ	13/2/0	3/3/1	9/7/1	0/0/0	CD	6/1/0	4/6/1
vs. Washington State#	23/4/6	DND	19/5/3	CD	2/1/0	INJ	12/9/1	6/7/2	4/1/0	10/7/0	CD	6/3/4	4/4/0
at San Diego	26/3/1	DND	INJ	CD	2/2/0	INJ	13/4/0	0/1/1	6/9/2	0/4/0	2/2/0	11/3/0	6/7/2
BRADLEY	9/3/2	DND	INJ	0/0/0	14/12/2	0/0/0	5/6/1	2/1/0	13/6/1	9/4/2	6/3/1	13/5/5	4/5/0
CALIFORNIA	2/4/1	DND	3/0/3	CD	9/4/1	2/3/0	13/3/6	0/0/0	20/8/1	0/0/0	CD	13/0/2	0/2/1
(12/15) GONZAGA	10/1/3	DND	14/4/4	CD	15/10/1	1/3/0	15/5/2	0/0/0	9/6/1	CD	INJ	6/1/3	2/3/0
ıt Wyoming*	13/1/4	DND	7/6/1	CD	6/10/1	0/2/0	11/6/1	3/0/0	21/9/0	CD	6/2/0	INJ	2/0/0
JTAH STATE*	15/3/1	DND	7/3/2	CD	13/8/1	14/2/1	2/3/2	2/2/0	13/7/2	CD		9/0/4	4/3/1
nt Colorado State*	11/2/5	DND	11/6/4	CD	19/10/0	3/1/1	9/6/3	3/5/0	8/9/1	CD		13/1/1	0/1/0
SAN JOSÉ STATE*	15/4/6	DND	5/5/7	2/0/0	13/7/1	17/4/1	7/4/2	6/5/2	17/4/1	0/0/0		0/0/5	3/1/0
nt (/rv) Boise State*	19/4/8	DND	5/3/4	CD	16/5/1	3/0/0	13/4/0	6/0/0	18/9/2	CD		0/1/0	CD
RESNO STATE*	11/1/3	DND	14/2/5	CD	14/13/1	CD	13/2/2	0/1/0	10/2/0	6/1/0		3/1/1	2/2/0
nt New Mexico*	16/3/7	DNT	5/6/2	CD	13/7/0	8/6/3	7/2/1	6/1/0	16/8/0	2/1/0		2/2/0	0/0/0
COLORADO STATE*	11/3/6	DND	17/2/5	0/0/1	11/6/3	20/4/0	15/2/4	0/3/2	10/0/1	2/0/0		11/2/3	0/2/0
nt UNLV*	9/4/4	DND	0/2/0	CD	9/6/0	11/3/0	11/8/3	3/1/1	14/8/2	CD		19/2/2	2/3/0
AIR FORCE*	13/3/4	DND	INJ	0/0/0	16/13/1	13/6/2	4/1/4	8/2/1	9/6/1	INJ		14/1/2	4/7/0
ıt Fresno State*	14/1/1	DND	INJ	CD	6/8/0	0/3/2	16/5/2	0/1/0	10/10/1	2/1/0		13/1/1	0/0/0
ıt (23/23) Nevada*	10/4/3	DND	INJ	CD	11/8/1	8/3/1	12/3/1	0/1/0	9/13/1	0/1/1		8/1/4	CD
VYOMING*	13/2/5	DND	6/4/6	CD	16/4/1	3/5/4	2/6/2	14/5/2	10/9/2	18/4/0		5/2/0	CD
JNLV*	6/0/3	DND	2/2/6	INJ	18/12/3	17/6/0	21/1/0	6/3/2	17/9/1	5/4/2		0/1/5	2/1/0
ıt Air Force*	7/1/1	DND	5/3/8	INJ	7/7/1	4/6/1	17/2/1	4/3/0	13/5/1	4/1/0		6/1/0	CD
t San José State*	10/0/4	DND	6/6/9	CD	16/10/1	15/3/0	12/3/1	0/0/0	WH	8/4/0		4/3/2	0/1/0
rv/) BOISE STATE*	13/3/4	DND	8/3/4	CD	15/10/0	0/1/1	11/3/3	0/0/0	12/6/1	8/1/0		5/1/1	CD
21/21) NEVADA*	7/2/4	DND	17/5/9	CD	7/9/0	0/2/1	8/3/0	3/2/1	16/5/4	0/0/0		9/1/0	12/6/0
[5] vs. Fresno State (QF)`	6/2/1	DND	16/7/0	CD	9/7/0	3/0/0	10/5/1	0/0/1	12/4/2	CD		2/2/3	6/7/0
1] (22/22) vs. Nevada (SF)`	20/5/2	DND	11/5/5	0/0/0	17/12/4	2/2/0	13/5/3	2/1/0	14/1/1	0/0/0		9/1/1	2/4/1
[3] vs. New Mexico (CH)`	12/3/5	DND	28/2/3	CD	6/5/2	6/4/1	5/4/0	4/0/0	16/5/1	CD		3/3/0	5/4/1
6] (21/19) vs. Houston (1R)^	9/3/2	DND	12/8/4	CD	18/9/1	5/2/0	3/2/1	2/1/1	11/11/2	CD		4/2/0	1/1/0

Red indicates players started. CD — Did Not Play-Coach's Decision. DND - Did Not Dress. DNT - Did Not Travel. INJ — Did Not Play-Injured. SUSP - Suspension. WH - Withheld From Competition. Caps denotes home game. #
- Wooden Legacy (Titan Gym; Fullerton, Calif.). * — Mountain West Game. `- Mountain West Men's Basketball Championship (Thomas & Mack Center; Las Vegas, Nevada). ^ - NCAA Men's Basketball Championship (NTRUST Bank Arena; Wichita, Kan.). QF - Quarterfinal. SF - Semifinal. CH - Championship. 1R - First Round.

G/F	F	C	G	G	W-L	Record As SDSU Starter	Season	Career'
Mitchell	Pope	Rooks	Kell	Watson	5-2	Montaque Gill-Caesar		2-0
Kell	Pope	Rooks	Hemsley	Watson	0-1	Jeremy Hemsley	4-3	39-24
Mitchell	Pope	Rooks	Hemsley	Watson	3-0	Trey Kell	18-9	75-37
Mitchell	McDaniels	Pope	Kell	Watson	11-6	Jalen McDaniels	13-8	13-8
Mitchell	McDaniels	Pope	Hemsley	Watson	1-2	Matt Mitchell	22-10	22-10
Mitchell	McDaniels	Narain	Kell	Watson	1-0	Max Montana		5-5
Mitchell	Pope	Rooks	Kell	Watson	1-0	Nolan Narain	1-0	1-0
						Malik Pope	21-11	44-25
						Kameron Rooks	9-3	9-3
						Devin Watson	22-11	22-11
						* Aztec career		



2018 MOUNTAIN WEST CHAMPIONS | MW-RECORD 11 CONFERENCE CHAMPIONSHIPS

Individual Superlatives		
Category	San Diego State	Opponent
Points Scored	31 - Matt Mitchell vs. Eastern Illinois (11-20-17)	44 - Chandler Hutchinson, Boise State (1-13-18)
Field Goals	10 - T. Kell vs. UNM (1-20), M. Pope at Wyoming (12-27), M. Mitchell vs. E. Illinois (11-20)	15 - Chandler Hutchinson, Boise State (1-13-18)
Field Goals Attempted	22 - Malik Pope at Wyoming (12-27-17)	25 - Rob Gray, Houston (3-15-18)
Highest FG Percentage (min. 5 made)	.857 (6-7) Matt Mitchell at Air Force (2-11-18); Jalen McDaniels at New Mexico (1-20-18)	1.000 (7-7) - Nate Grimes, Fresno State (1-17-18); De'Quon Lake, Arizona State (11-14-17)
Highest FG Percentage (min. 10 made)	.714 (10-14) - Matt Mitchell vs. Eastern Illinois (11-20-17)	.769 (10-13) - Shakur Juiston, UNLV (1-27-18)
3-Point Field Goals Made	7 - Matt Mitchell vs. Eastern Illinois (11-20-17)	7 - Kendall Stephens, Nevada (2-10-18); Chandler Hutchinson, Boise State (1-13-18)
3-Point Field Goals Attempted	11 - Matt Mitchell vs. Eastern Illinois (11-20-17)	13 - Kendall Stephens, Nevada (2-10-18)
3-Point Field Goal Percentage (min. 4 made)	.800 (4-5) - Matt Mitchell at Air Force (2-21-18); Jordan Schakel vs. Wyoming (2-14-18)	.700 (7-10) - Chandler Hutchinson, Boise State (1-13-18)
3-Point Field Goal Percentage (min. 5 made)	.636 (7-11) - Matt Mitchell vs. Eastern Illinois (11-20-17)	.700 (7-10) - Chandler Hutchinson, Boise State (1-13-18)
Free Throws	10 - Jalen McDaniels at San José State (2-24-18); Devin Watson at San Diego (11-30-17)	11 - Rob Gray, Houston (3-15-18); Hayden Dalton, Wyoming (12-27-17)
Free Throws Attempted	12 - Jalen McDaniels vs. Houston (3-15-18)	15 - Rob Gray, Houston (3-15-18); Chandler Hutchinson, Boise State (2-27-18)
Free Throw Percentage (min. 7 made)	1.000 (10-10) - Jalen McDaniels at San José State (2-24-18)	1.000 (8-8) - Yante Maten, Georgia (11-24-17); (7-7) Robert Franks, Wash. St. (11-26-17)
Free Throw Percentage (min. 10 made)	1.000 (10-10) - Jalen McDaniels at San José State (2-24-18)	.909 (10-11) - Jordan Caroline, Nevada (2-10-18)
Offensive Rebounds	7 - Malik Pope at Fresno State (2-6-18)	6 - Jordan Caroline, Nevada (2-10-18); Kingsley Okoroh, California (12-9-17)
Defensive Rebounds	10 - Jalen McDaniels vs. Air Force (2-3-18), vs. Fresno State (1-17-18)	12 - Hayden Dalton, Wyoming (12-27-17); Johnathan Williams, Gonzaga (12-21-17)
Total Rebounds	13 - M. Pope at Nev. (2-10); J. McDaniels vs. AFA (2-3), vs. FS (1-17), vs. Sac State (11-23)	15 - H. Dalton, Wyo. (12-27-17); J. Williams, Gonz. (12-21-17); R. White, Ariz. St. (11-14-17)
Assists	9 - Trey Kell vs. Nevada and at San José State (2-24-18); Devin Watson at Arizona State (11-14-17)	9 - Lindsey Drew, Nevada (2-10-18)
Blocked Shots	4 - Malik Pope at New Mexico (1-20-18), at San Diego (11-30-17)	4 - Brandon McCoy, UNLV (2-17-18); Johathan Williams, Gonzaga (12-21-17)
Steals	5 - Devin Watson at San Diego (11-30-17)	4 - six times
Minutes Played	40 - Devin Watson at San Diego (11-30-17)	40 - Lindsey Drew, Nevada (2-10-18); Don Coleman, California (12-9-17)

-				
SDSU High	SDSU Low	Category	Opponent High	Opponent Low
97 vs. Colorado State (1-24-18)	58 at Nevada (2-10-18)	Points Scored	93, vs. Washington State (11-26-17)	49, vs. San José State (1-9-18)
36 vs. UNLV (2-17-18)	20 vs. Houston (3-15-18); vs. California (12-9-17)	Field Goals	34, at UNLV (1-27-18)	16, vs. San José State (1-9-18)
74 vs. Washington State (11-26-17)	45 at San Diego (11-30-17)	Field Goals Attempted	68, vs. Nevada (3-9-18)	48, vs. BSU (2-27-18), vs. USU (12-30-17)
.561 vs. San Diego Christian (11-10-17)	.339 at Nevada (2-10-18)	FG Percentage	.586, at UNLV (1-27-18)	.308, vs. San José State (1-9-18)
13 vs. CSU (1-24-18); vs. Eastern Illinois (11-20-17) 1 vs. Boise State (2-27-18)	3-Point Field Goals Made	14, at Boise State (1-13-18)	1, vs. San José State (1-9-18)
34 at San José State (2-24-18)	9 vs. Fresno State (1-17-18)	-Point Field Goals Attempted	36, at Air Force (2-21-18)	11, vs. SJSU (1-9-18); California (12-9-17)
.520 vs. Eastern Illinois (11-20-17)	.063 vs. Boise State (2-27-18)	B-Point Field Goal Percentage	.500, at Boise State (1-13-18)	.091, vs. San José State (1-9-18)
26 vs. Nevada (3-9-18)	6 at Nevada (2-10-18)	Free Throws Made	22, vs. Washington State (11-26-17)	1, at Air Force (2-21-18)
36 vs. Fresno State (1-17-18)	9 vs. San José State (1-9-18)	Free Throws Attempted	28, vs. Wyoming (2-14-18)	2, at Air Force (2-21-18)
.867 at New Mexico (1-20-18)	.538 at Fresno State (2-6-18)	Free Throw Percentage	.889, vs. Utah State (12-30-17)	.444, vs. AFA (2-3-18), vs. Sac State (11-23-18)
18 - four times	4 vs. California (12-9-17)	Offensive Rebounds	14, vs. Air Force (2-3-18)	4, vs. Utah State (12-30-17)
33 vs. Houston (3-15-18); vs. SDC (11-10-17)	17 at Boise State (1-13-18)	Defensive Rebounds	34, at Arizona State (11-14-17)	15, vs. Air Force (2-3-18)
50 vs. Sacramento State (11-23-17)	24 vs. California (12-9-17)	Total Rebounds	44, vs. Georgia (11-24-17)	26, BU (12-3-17); vs. Sac State (11-23-17)
25 at New Mexico (1-20-18)	9 vs. Eastern Illinois (11-20-17)	Fouls	26, vs. Boise State (2-27-18)	12,vs. CSU (1-24-18); vs. SJSU (1-9-18)
1 - six times	0 - 27 times	Fouled Out	3, Gonzaga (12-21-17)	0, 19 times
25 vs. CSU (1-24-18); vs. San José State (1-9-18)	6 at San Diego (11-30-17)	Assists	21, vs. Washington State (11-26-17)	4, vs. San José State (1-9-18)
20 vs. Sacramento State (11-23-17)	5 vs. Georgia (11-24-17)	Turnovers	22, vs. Sacramento State (11-23-17)	5 at New Mexico (1-20-18)
10 vs. Air Force (2-3-18)	0 vs. Boise State (2-27-18); at Nevada (2-10-18)	Blocked Shots	10, Gonzaga (12-21-17)	0, vs. Boise State (2-27-18)
11 vs. San Diego Christian (11-10-17)	2 vs. Georgia (11-24-17)	Steals	13, Bradley (12-3-17)	1, at San José State (2-24-18)
			·	
55 vs. Nevada (3-9-18)	23 (2nd) at Nevada (2-10-18)	Points/Half	56 (2nd), at Arizona State (11-14-17)	14 (1st), vs. Sacramento State (11-23-17)
.640 (2nd) at Air Force (2-21-18)	.281 (2nd) at Nev. (2-10); (1st) vs. Gonzaga (12-21) FG Percentage/Half	.667 (2nd), at Arizona State (11-14-17)	.231 (1st), vs. Sacramento State (11-23-17)
7 vs. Colorado State (1-24-18)	2 at Air Force (2-21-18), vs. SD Christian (11-10-17)	Double-Figure Scorers	5, vs. UNM (03-10-18, at Arizona St. (11-14-17)	1 - five times
+24 vs. Sacramento State (11-23-17)	-9 vs. California (12-9-17)	Rebound Margin	+9, California (12-9-17)	-24, vs. Sacramento State (11-23-17)
+35 vs. Sacramento State (11-23-17)	-11 at Fresno State (2-6-18)	Halftime Scoring Margin	+11, at Fresno State (2-6-18)	-35, vs. Sacramento State (11-23-17)



2018 MOUNTAIN WEST CHAMPIONS | MW-RECORD 11 CONFERENCE CHAMPIONSHIPS

Game-By-Game Largest	Leads/Time In Lead
----------------------	--------------------

Nov. 10 S/Nov. 14 at Nov. 17 MNov. 20 E/Nov. 23 vs. Nov. 24 vs. Nov. 26 vs.	Opponent AN DIEGO CHRISTIAN AT Arizona State ACNEESE ASSTERN ILLINOIS ss. Sacramento State# rs. (/rv) Georgia#	W L W W	91-52 68-90 83-52 94-63	41 9 33	0 26	7ies 0 4	LC 0	Lead	Lead	Tied		Орр		Орр	SD	Орр	SD	Opp
Nov. 14 at Nov. 17 M Nov. 20 E. Nov. 23 vs. Nov. 24 vs. Nov. 26 vs.	nt Arizona State ACNEESE ASTERN ILLINOIS rs. Sacramento State# rs. (/rv) Georgia#	L W W	68-90 83-52	9	26		0	1.00.45										
Nov. 17 M Nov. 20 E/ Nov. 23 vs Nov. 24 vs Nov. 26 vs	ACNEESE ::ASTERN ILLINOIS rs. Sacramento State# rs. (/rv) Georgia#	W	83-52	•		1		! 39:45	0:00	0:15	50	20	17	12	17	1	44	14
Nov. 20 E/Nov. 23 vs Nov. 24 vs Nov. 26 vs	ASTERN ILLINOIS rs. Sacramento State# rs. (/rv) Georgia#	W		33	^	4	5	12:45	24:55	2:20	34	42	8	13	20	12	24	27
Nov. 23 vs Nov. 24 vs Nov. 26 vs	rs. Sacramento State# rs. (/rv) Georgia#		94-63		0	0	0	! 39:17	0:00	0:43	48	24	14	9	13	18	30	18
Nov. 24 vs Nov. 26 vs	rs. (/rv) Georgia#	W		33	0	0	0	! 39:27	0:00	0:33	34	16	25	16	-11	8	23	18
Nov. 26			89-52	47	0	0	0	! 39:15	0:00	0:18	30	20	26	15	8	8	42	22
		W	75-68	8	12	8	15	13:42	21:10	5:08	34	18	17	2	15	9	20	23
Nov. 30 gr	rs. Washington State#	L	86-93	9	7	12	14	20:11	14:14	5:34	42	24	11	14	18	7	24	29
	ıt San Diego	W	66-57	14	3	1	5	! 35:37	2:05	2:18	18	14	8	14	2	2	4	11
Dec. 3	BRADLEY	W	75-52	29	0	0	0	! 39:48	0:00	0:12	38	18	27	13	17	8	31	26
Dec. 9	ALIFORNIA	L	62-63	4	14	3	4	3:28	34:19	2:13	24	30	13	19	4	8	24	16
Dec. 21 (1	12/15) GONZAGA	W	72-70	12	0	0	0	! 38:25	0:00	1:35	28	32	14	8	-11	7	30	16
Dec. 27 at	rt Wyoming*	L	69-82	5	19	3	9	14:31	24:45	0:44	24	26	8	14	9	8	11	9
Dec. 30 U	JTAH STATE*	W	79-59	21	0	0	0	! 39:05	0:00	0:55	38	18	23	8	14	6	29	22
Jan. 2 at	rt Colorado State*	W	77-68	9	3	4	8	33:41	3:49	2:30	30	20	11	15	18	- 11	19	9
Jan. 9 SA	AN JOSÉ STATE*	W	85-49	42	4	4	4	! 31:35	3:20	4:26	46	24	18	8	7	8	28	17
Jan. 13 at	ıt (/rv) Boise State*	L	80-83	4	11	3	11	5:39	32:03	2:18	38	24	14	5	13	6	9	0
Jan. 17 Fl	RESNO STATE*	L	73-77	10	6	9	13	20:23	11:03	8:33	36	40	6	8	8	12	11	19
Jan. 20 at	rt New Mexico*	L	75-79	13	5	2	6	32:28	3:32	4:00	34	18	5	9	10	8	18	21
Jan. 24 C	COLORADO STATE*	W	97-78	27	0	2	0	! 38:50	0:00	1:10	34	26	20	9	18	13	33	27
Jan. 27 at	rt UNLV*	L	78-88	1	12	4	8	1:47	35:47	2:26	30	48	14	18	19	10	35	15
Feb. 3 A	AIR FORCE*	W	81-50	24	0	2	0	! 39:40	0:00	0:20	28	10	17	18	19	13	25	29
Feb. 6 at	ıt Fresno State*	L	61-79	3	23	1	9	8:45	29:59	1:16	40	42	12	21	16	12	2	23
Feb. 10 at	ıt (23/23) Nevada*	L	58-83	4	25	6	10	7:26	27:16	5:18	18	26	8	9	8	19	8	10
Feb. 14 W	VYOMING*	W	87-77	23	1	1	2	! 39:04	0:32	0:24	44	22	11	- 11	18	9	40	1
Feb. 17 U	JNLV*	W	94-56	38	0	0	0	! 39:44	0:00	0:16	42	30	29	7	13	6	30	7
Feb. 21 at	ıt Air Force*	W	67-56	17	4	3	4	! 36:16	1:56	1:48	34	14	18	- 11	6	0	18	20
Feb. 24 at	rt San Jose State*	W	71-59	17	1	0	2	! 38:51	0:16	0:53	16	20	26	16	5	8	19	15
Feb. 27 (r	rv/) BOISE STATE*	W	72-64	8	9	N/A	N/A	N/A	N/A	N/A	N/A	N/A	N/A	N/A	N/A	N/A	N/A	N/A
March 3 (2	21/21) NEVADA*	W	79-74	11	10	5	2	! 26:55	9:53	3:11	36	34	8	11	12	9	19	0
March 8	rs. [4] Fresno State` (QF)	W	64-52	14	2	5	6	! 35:16	1:40	3:04	36	30	17	2	4	7	11	4
March 9	rs. [1] (22/22) Nevada` (SF)	W	90-73	34	3	1	1	! 38:15	0:42	1:03	36	38	18	19	20	17	15	14
March 10 vs	s. [3] New Mexico` (CH)	W	82-75	7	8	6	11	24:19	13:14	2:27	38	30	8	12	12	- 11	15	32
March 15 vs	rs. [6] (21/19) Houston^ (1R)	L	65-67	4	13	3	7	3:59	33:26	2:35	28	16	4	15	-11	4	12	5

Caps denotes home game. # - Wooden Legacy (Titan Gym; Fullerton, Calif.). * — Mountain West Game. ` - Mountain West Men's Basketball Championship (Thomas & Mack Center; Las Vegas, Nevada). ^ - NCAA Men's Basketball Championship (INTRUST Bank Arena; Wichita, Kan.). ! - indicates San Diego State did not trail in the second half of a victory. QF - Quarterfinal. SF - Semifinal. CH - Championship. 1R - First Round.

LEADS AND DEFICITS
SDSU Largest Halftime Lead
SDSU Largest Halftime Lead Lost
SDSU Largest Halftime Lead Lost in a Loss
SDSU Largest Halftime Deficit
SDSU Largest Halftime Deficit Overcome
SDSU Largest Halftime Deficit Overcome for Victory
SDSU Largest Lead
SDSU Largest Lead Lost
SDSU Largest Lead Lost in a Loss
SDSU Largest Deficit
SDSU Largest Deficit Overcome
SDSIL Largest Deficit Overcome in a Victory

LEADS AND DEFICITS

30 vs. No. 22/22 Nevada (3-9-18)
10 at New Mexico (1-20-18)
10 at New Mexico (1-20-18)
11 at Fresno State (2-6-18)
6 at Boise State (1-13-18)
1 vs. Georgia (11-24-17)
47 vs. Sacramento State (11-23-17)
13 at New Mexico (1-20-18)
13 at New Mexico (1-20-18)
26 at Arizona State (11-14-17)
14 vs. California (12-9-17)
12 vs. Georgia (11-24-17)

MOUNTAIN WEST GAME	
22 vs. Wyoming (2-14-18)	
10 at New Mexico (1-20-18)	
10 at New Mexico (1-20-18)	
11 at Fresno State (2-6-18)	
6 at Boise State (1-13-18)	
none	
42 vs. San José State (1-9-18)	
13 at New Mexico (1-20-18)	
13 at New Mexico (1-20-18)	
25 at Nevada (2-10-18)	
11 at UNLV (1-27-18), at Boise State (1-13-18)	
10 vs. No. 21/21 Nevada (3-3-18)	



2018 MOUNTAIN WEST CHAMPIONS | MW-RECORD 11 CONFERENCE CHAMPIONSHIPS

AA:	I	Statistics
iviisce	ianeous	STUTISTICS

	Games With			Double-Doubles						
SEASON	Points	Rebounds	Assists	10+ Pts	20+Pts	30+Pts	10+Rebs	10+Ast	Point/Reb.	Point/Ast.
Montaque Gill-Caesar										
Jeremy Hemsley	1		6	10						
Trey Kell	5	3	13	14	1		1		1	
Jalen McDaniels	8	18		18			11		9	
Matt Mitchell	6	3	3	20	2	1				
Max Montana	2		1	8	1					
Nolan Narain	1			2						
Malik Pope	5	12	1	24	3		4		3	
Kameron Rooks		1	1	1						
Jordan Schakel				1						
Adam Seiko										
Michael Sohikish										
Devin Watson	9		12	23	4					

	Team Leader						Double-Doubles			
CAREER	Points	Rebounds	Assists	10+ Pts	20+Pts	30+Pts	10+Rebs	10+Ast	Point/Reb.	Point/Ast.
Montaque Gill-Caesar		1		17	1					
Jeremy Hemsley	27		31	57	9	1				
Trey Kell	33	11	43	73	8		3		2	
Jalen McDaniels	8	18		18			11		9	
Matt Mitchell	6	3	3	20	2	1				
Max Montana	3	6	1	19	2					
Nolan Narain	1			2						
Malik Pope	19	34	10	53	6		10		10	
Kameron Rooks		1	1	5			3		1	
Jordan Schakel				1						
Adam Seiko										
Michael Sohikish										
Devin Watson	9		12	65	23	3				

SEASON	
35	4
	5
5	2
3	1
	1
1	1
79	8
	35 5 3 3

TOP SCORING PERFORMANCES

- 31, Matt Mitchell vs. Eastern Illinois (11-20-17)
- 28, Trey Kell vs. New Mexico (3-10-18)
- 26, Devin Watson at San Diego (11-30-17)
- 23, Devin Watson vs. Washington State (11-26-17)
- 21, Matt Mitchell vs. UNLV* (2-17-18)
- 21, Malik Pope at Wyoming* (12-27-17)
- 20, Devin Watson vs. Nevada' (3-9-18)
- 20, Max Montana vs. Colorado State* (1-24-18)
- 20, Malik Pope vs. California (12-9-17)
- 20, Devin Watson vs. McNeese (11-17-17)
- 20, Malik Pope vs. San Diego Christian (11-10-17)
- 19, Jeremy Hemsley at UNLV* (1-27-18)
- 19, Devin Watson at Boise State* (1-13-18)
- 19, Jalen McDaniels at Colorado State* (1-2-18) 19, Trey Kell vs. Washington State (11-26-17)
- 18. Jalen McDaniels vs. Houston^ (3-15-18)
- 18. Jalen McDaniels vs. UNLV* (2-17-18)
- 18, Nolan Narain vs. Wyoming* (2-14-18)
- 18, Malik Pope at Boise State* (1-13-18)

TOP REBOUNDING PERFORMANCES

- 13, Malik Pope at Nevada* (2-10-18)
- 13, Jalen McDaniels vs. Air Force* (2-3-18) 13, Jalen McDaniels vs. Fresno State* (1-17-18)

- 13, Jalen McDaniels vs. Sacramento State (11-24-17)
- 12, Jalen McDaniels vs. Nevada (3-9-18)
- 12, Jalen McDaniels vs. UNLV* (2-17-18)
- 12, Jalen McDaniels vs. Bradley (12-3-17)
- 11, Malik Pope vs. Houston^ (3-15-18)
- 11, Malik Pope vs. Eastern Illinois (11-20-17)
- 10, Jalen McDaniels vs. Boise State* (2-27-18)
- 10, Jalen McDaniels at San José State* (2-24-18)
- 10, Malik Pope at Fresno State* (2-6-18)
- 10, Jalen McDaniels at Wyoming* (12-27-17)
- 10, Jalen McDaniels vs. Gonzaga (12-21-17)
- 10, Trey Kell at Arizona State (11-14-17)
- 10, Jalen McDaniels at Colorado State* (1-2-18)

TOP ASSIST PERFORMANCES

- 9, Trey Kell vs. Nevada* (3-3-18)
- 9, Trey Kell at San José State* (2-24-18)
- 9, Devin Watson at Arizona State (11-14-17)
- 8, Trey Kell at Air Force* (2-21-18)
- 8, Devin Watson at Boise State* (1-13-18)
- 8 Devin Watson vs. McNeese (11-17-17)
- 7, Devin Watson at New Mexico* (1-20-18)
- 7, Trey Kell vs. San José State* (1-9-18)
- 7, Trey Kell vs. Eastern Illinois (11-20-17)
- 6, Trey Kell vs. UNLV* (2-17-18)
- 6, Trey Kell vs. Wyoming* (2-14-18)
- 6, Devin Watson vs. Colorado State* (1-24-18)
- 6, Devin Watson vs. San José State* (1-9-18)
- 6, Matt Mitchell vs. California (12-9-17)
- 6, Devin Watson vs. Washington State (11-26-17)
- 6, Jeremy Hemsley vs. San Diego Christian (11-10-17)

TOP 3-POINT FG PERFORMANCES

7, Matt Mitchell vs. Eastern Illinois (11-20-17)

- 5, Max Montana at San José State* (2-24-18)
- 5, Max Montana vs. UNLV* (2-17-18)
- 5, Max Montana vs. Colorado State* (1-24-18)
- 4. Devin Watson vs. Nevada' (3-9-18)
- 4, Matt Mitchell at Air Force* (2-21-18)
- 4, Jordan Schakel vs. Wyoming* (2-14-18)
- 4, Devin Watson at Boise State* (1-13-18)
- 4, Max Montana at Arizona State (11-14-17)

TOP STEALS

- 5, Devin Watson at San Diego (11-30-17)
- 4, Jalen McDaniels vs. San José State* (1-9-18)
- 4, Trey Kell vs. Washington State (11-26-17)
- 3, Matt Mitchell vs. Nevada' (3-9-18)
- 3, Matt Mitchell vs. Boise State* (2-27-18)
- 3, Trey Kell at San José State* (2-24-18)
- 3, Matt Mitchell vs. UNLV* (2-17-18)
- 3, Jalen McDaniels vs. Colorado State* (1-24-18)
- 3, Devin Watson vs. Sacramento State (11-23-17)
- 3, Matt Mitchell vs. Eastern Illinois (11-20-17)
- 3. Malik Pope at Arizona State (11-14-17)
- 3, Jeremy Hemsley vs. San Diego Christian (11-10-17) 3, Devin Watson vs. San Diego Christian (11-10-17)

GAMES MISSED

Max Montana		 	 	5
Trey Kell		 	 	5
Michael Sohikish				
Montaque Gill-Cae	esar	 	 	1
Jeremy Hemsley		 	 	
Nolan Narain				
Malik Pope		 	 	1
TOTAL				

* - conference game. ` - conference tournament. ^ - NCAA tournament.



2018 MOUNTAIN WEST CHAMPIONS | MW-RECORD 11 CONFERENCE CHAMPIONSHIPS

Miscellaneous Statistics

San Diego State's Record When...

Juli Diego Jiule 3 Ketolu		. .	CDCII	
Category	2017-18 Season	Since 1999-2000	SDSU Streak	Note
Home	13-2	241-63	Won 6	SDSU is 69-11 in its last 80 home games and 45-6 in its last 51 MW home games (since Jan. 26, 2013)
Away	4-7	108-122	Won 2	SDSU is 59-36 in its last 95 road games; Aztecs are 58-28 in last 86 road games vs. non-AP top 25 teams
Neutral	5-2	60-34	Lost 1	Aztecs have won 38 of the last 57 games at neutral sites (38-19); Won two of last three meetings with AP Top 25 teams
Casarina Firet	18-6		Lost 1	SDSU is 135-40 in its last 175 games in which it has scored first
Scoring First Opponent Scores First	4-5		Won 2	SDSU is 75-31 in its last 1/5 games in which the opponent has scored first
Leading at Half	21-4	322-55	Won 11	SDSU is 83-12 in its last 95 games when ahead at half; 87-5 in last 92 at home when leading at half
Trailing at Half	1-5	70-157	Lost 5	SDSU is 6-16 the last 22 times trailing at the half and 32-45 since the start of /10-11
Tied at Half	0-2	16-8	Lost 2	SDSU is 7-5 in last 12 games that have been tied at half
1 1 1 5 5 5 5 5 5 5	01.4		w 11	W 074 fl 1000 1/4
Leading with 5:00 Left Trailing with 5:00 Left	21-4 0-7		Won 11 Lost 18	Won 274 of last 283; 164-game winning streak snapped vs. Boise State (2-27-16); Last loss before 164-game winning streak: at Wyoming (1-9-10) SDSU is 7-50 in its last 57; Last win: vs. Utah State (3-10-16)
Tied with 5:00 Left	1-0		Won 1	SDSU is 4-3 in last seven outings
In Overtime		22-14	Won 3	SDSU is 21-2 in its last 23 in OT; Last loss: at Cincinnati (12-17-14); Won last seven OT home games
SDSU Outrebounds Opp.	17-6	301-92	Lost 1	SDSU is 48-13 in its last 61 and 158-32 in its last 190 games. Last loss: vs. Houston (3-15-18)
SDSU is Outrebounded SDSU Commits Fewer TOs	4-4 15-2	95-119 243-69	Won 2 Won 7	SDSU is 44-34 in its last 78 games when outrebounded; Last win: vs. Boise State (2-27-18) SDSU is 60-9 in its last 69 when committing fewer turnovers. Last loss: at Boise State (1-13-18)
Opp. Commits Fewer TOs	5-8	136-134	Lost 1	SDSU is 68-42 in its last 110 games when committing more turnovers; Last win: vs. Nevada (3-9-18)
SDSU More FT Attempts	18-2	301-77	Lost 1	SDSU is 156-27 in its last 183 games in the category. Last loss: vs. Houston (3-15-18)
Opp. More FT Attempts	2-8	92-135	Won 1	SDSU is 45-39 in its last 84 games in this category. Last win: vs. Wyoming (2-14-18)
SDSU Shoots Better than Opp. Opp. Shoots Better than SDSU	19-2	330-45	Won 10	SDSU is 21-2 in last 23; 182-12 in last 194 with higher FG pct. Last loss: at New Mexico (1-20-18)
SDSU Shoots 50% or Better	2-9 9-0	72-172 138-14	Lost 6 Won 67	SDSU is 36-57 since the start of '10-11 when the opponent has a higher FG pct.; Last win: vs. Gonzaga (12-21-17) Won 67 straight; Last loss: at No. 15 UNM (2-6-10); Won 72 straight at home when FG pct. >= 50.0 pct. (last loss: UNLV, 1-26-02)
SDSU Shoots 40-50%	10-8	200-94	Won 4	Since March 3, 2010, SDSU is 105-26 overall and 55-7 at home
SDSU Shoots 40% or Less	3-3	70-112	Lost 1	SDSU is 70-15 when shooting 38.9 pct. or better (since Jan. 31, 2015); SDSU is 70-5 since Feb. 22, 2012, at home when shooting at least 38.9 pct.
Opp. Shoots 50% or Better	0-4	24-64	Lost 6	Duke snapped streak of 41 straight SDSU foes to shoot less than 50 pct. in the '15 NCAA tourney
Opp. Shoots 40-50%	7-6	154-120	Won 3	Suffered seven losses last season. Last loss: at No. 23/23 Nevada (2-10-18)
Opp. Shoots 40% or Less	15-1	230-36	Lost 1	SDSU is 224-31 in last 255 games. Last loss: vs. Houston (3-15-18)
SDSU Bench Outscores Opp.	15-5	240-89	Lost 1	SDSU is 142-29 in this category since the beginning of the 2010-11 season; Aztecs are 110-25 in last 135 games
Opp. Bench Outscores SDSU	6-6	158-122	Won 2	SDSU is 62-40 in this category since the beginning of the 2010-11 season
				• • • • • • • • • • • • • • • • • • • •
SDSU Scores Less Than 60	0-1	37-79	Lost 2	SDSU is 23-29 in its last 52 games when scoring less than 60 points; Last win: vs. Air Force (3-1-17)
SDSU Scores At Least 60 & Less Than 70 SDSU Scores Between 70-79	3-5 8-3	112-89 156-32	Lost 1 Won 3	SDSU is 59-28 in its last 87 games. Last loss: vs. Houston (3-15-18) SDSU is 10-3 in last 13, 97-11 in its last 108 when scoring 70-79. Last loss: at New Mexico (1-20-18); 31-2 at home in last 33
SDSU Scores Between 80-89	6-2	75-18	Won 3	SDSU is 27-4 in its last 31 games when scoring between 80-89 points
SDSU Scores Between 90-99	5-0	25-2	Won 20	The Aztecs have won 20 straight games and are 25-2 since 1999-2000 in this category
SDSU Scores 100+		3-0	Won 26	The Aztecs have won 26 straight games when reaching triple digits
0 6 1 7 0	10.0	000.00	11/ 1.4	CDCII: 10/ 10: -1
Opp. Scores Less Than 60	12-0	209-22	Won 14	SDSU is 136-12 in the category in last 148 games; Last loss: at Colorado State (2-25-17) SDSU is 113-4 the last 117 home games when holding the opponent to 60 points or less
				יונטו דדר ונטו אוור דיינטו אוויטו דדר ונטו אווי
Opp. Scores Less Than 50	1-0	69-4	Won 5	SDSU is 54-3 in last 57 in this category (at UW, 12-7-14; vs. Wyo., 3-14-15; Little Rock, 11-21-15)
Opp. Scores Between 50-59	10-0	138-18	Won 11	SDSU is 52-7 in last 59 games in this category; 56-2 in last 58 home games
Opp. Scores Between 60-69 Opp. Scores Between 70-79	4-2	127-60 65-76	Lost 1	SDSU is 59-24 in the category since the start of 2010-11. SDSU is 22-24 in its last 46 games when allowing between 70-79 points
Opp. Scores Between 70-79 Opp. Scores Between 80-89	6-3 0-4	6-43	Won 4 Lost 5	SDSU is 22-24 in its last 40 games when allowing between 70-79 points SDSU is 2-9 since the beginning of the 2010-11 season in this category.
Opp. Scores Between 90-99	0-4	1-16	Lost 2	SDSU snapped a 24-game losing streak in the category by winning at TCU (3-3-12)
Opp. Scores 100+		0-3	Lost 9	
w · nl l				COCHI DI DI LI LE LEGGO I IL LOGI I III I II I II I II I II
Wearing Black Wearing Red	8-8		Lost 1 Won 1	SDSU is 24-21 in last 45 and 52-39 in its last 91 in the black uniforms; Last worn vs. Houston (3-15-18) Aztecs are 15-5 in their last 20 when wearing red since the start of 2010-11; Last worn: at San José State (2-21-15)
Wearing Kea Wearing White	13-3		Won 5	Azrecs are 13-3 in meir last 20 when wearing rea since the start of 2010-11; Last worn: at San Jose State (2-21-13) Last wore on the road at USD (11-30-17)
Wearing Retro White	3-1	6-3	Won 2	Wore vs. USD and vs. No. 2/3 Kansas in 2015-16; vs. Alabama State, Wyoming, Air Force in 2016-17; vs. Georgia and California, USU, CSU in 2017-18
Wearing Camouflage		0-1	Lost 1	SDSU lost to No. 9/9 Syracuse (11-11-12)
Wearing Pewter Gray		3-1	Won 2	Uniforms made its debut vs. USD (12-15-12); Also worn against UNLV (1-16-13), FS (2-9-13), BSU (3-13-13)
Wearing Turquoise	1-0	4-0	Won 4	Uniforms made its debut vs. Bakersfield (11-20-14); Also worn vs. SD Christian (11-18-15), vs. Savannah St. (11-28-16), vs. McNeese (11-17-17)
On Monday	1-0		Won 4	Aztecs are 13-2 on Monday since the beginning of 2010-11
On Tuesday	3-2		Won 1	SDSU is 35-9 in its last 44 games played on Tuesday. Last loss: at Fresno State (2-6-18)
On Wednesday	3-2		Won 3	SDSU is 18-6 in last 24 and 48-14 in its last 62 games played on Wednesday
On Thursday	4-1		Lost 1	Aztecs played just 27 Thursday games since the start of the 2010-11 season
On Friday	4-0		Won 4	SDSU is 27-5 in its last 32 games played on the day
On Saturday	6-5 1-1		Won 4 Won 1	SDSU is 61-29 in its last 90 games played on Saturday The Azters have played only 22 Sunday games since the beginning of the 2010-11 campaign (14-8)
On Sunday	1-1		WUII	THE AZIELS HAVE PROYED ONLY ZZ SUMANY GAMES SHICE THE DEGININING OF THE ZUTU-11 COMPANIENT [14-8]
In November	6-2		Won 1	SDSU is 40-11 in November since the beginning of the 2010-11 campaign
In December	3-2		Won 1	The Aztecs are 47-11 in their last 58 games played in December. Last loss: at Wyoming (12-27-17)
In January	3-4		Lost 1	SDSU is 31-11 in last 42 and 47-15 in last 62 January games
In February In March	6-2 4-1		Won 5	SDSU is 33-15 in its last 48 games played during the month The Astron are 50-19 in their last 49 March games
III MUFCII	4-1		Lost 1	The Aztecs are 50-18 in their last 68 March games