

2021 AUBURN BASEBALI

AUBURN ATHLETICS COMMUNICATIONS: 392 SOUTH DONAHUE DRIVE || AUBURN, AL 36849 || AUBURNTIGERS.COM || @AUBURN_BASEBALL

	or CCIII	EDIU E	
20	21 SCH	EDULE	
Day	Date	Opponent	Time/Result
FRI	FEB. 19	PRESBYTERIAN	W, 14-3
SAT	FEB. 20	PRESBYTERIAN	W, 6-1
SUN	FEB. 21	PRESBYTERIAN	W, 2-1 (10)
TUE	FEB. 23	ALABAMA A&M	W, 18-2 (7)
WED	FEB. 24	ALABAMA A&M	W, 33-0
Fri	Feb. 26	vs. #25 Oklahoma	L, 3-4 (10)
Sat Sun	Feb. 27 Feb. 28	vs. Baylor vs. Texas A&M	L, 6-12
TUE	MAR. 2	IACKSONVILLE STATE	W, 6-1 PPD
FRI	MAR. 2 MAR. 5	#18 BOSTON COLLEGE	L, 2-8
SAT	MAR. 6	#18 BOSTON COLLEGE	W, 16-1
SUN	MAR. 7	#18 BOSTON COLLEGE	L, 9-11 (10)
Tue	Mar. 9	at UAB	W, 6-5
FRI	MAR. 12	LITTLE ROCK	W, 7-0
SAT	MAR. 13	LITTLE ROCK	W, 6-o
SUN	MAR. 14	LITTLE ROCK	L, 6-12
Tue	Mar. 16	at Lipscomb	W, 9-7
Fri	Mar. 19	at #4 Ole Miss*	L, 0-1
Sat	Mar. 20	at #4 Ole Miss*	L, 5-6
Sun	Mar. 21	at #4 Ole Miss*	L, 11-19
Tue	Mar. 23	vs. South Alabama	PPD
FRI	MAR. 26	KENTUCKY*	L, 6-8 (10)
SAT	MAR. 27	KENTUCKY* (DH)	L, 6-7
SAT	MAR. 27	KENTUCKY* (DH)	L, 4-6
Thu	Apr. 1	at #1 Arkansas*	W, 2-1
Fri	Apr. 2	at #1 Arkansas*	L, 5-6
Sat	Apr. 3	at #1 Arkansas*	L, 5-6 (10)
TUE	APR. 6	KENNESAW STATE	PPD
FRI	APR. 9	#4 MISSISSIPPI STATE	, -
SAT	APR. 10	#4 MISSISSIPPI STATE	, ,
SUN	APR. 11	#4 MISSISSIPPI STATE	,
Tue	Apr. 13	at #20 Georgia Tech	W, 7-3
Thu	Apr. 15	at Alabama*	L, 7-8 (10)
Fri	Apr. 16	at Alabama*	W, 5-4
Sat	Apr. 17	at Alabama*	L, 9-10
TUE WED	APR. 20 APR. 21	SAMFORD JACKSONVILLE STATE	W, 6-4
FRI	APR. 21 APR. 23	#10 FLORIDA*	W, 8-7 (10) L, 2-4
SUN	APR. 23 APR. 25	#10 FLORIDA* (DH)	L, 2-4 W, 10-8 (7)
SUN	APR. 25	#10 FLORIDA* (DH)	L, 4-6 (7)
Thu	Apr. 29	at #20 Georgia*	L, 0-4
Fri	Apr. 30	at #20 Georgia*	W, 10-6 (14)
Sat	May 1	at #20 Georgia*	W, 10 0 (14)
TUE	MAY 4	UAB	PPD
THU	MAY 6	LSU*	L, 3-8
FRI	MAY 7	LSU*	L, 6-9
SAT	MAY 8	LSU*	W, 2-1
Wed	May 12	at Samford	L, 1-6
FRI	MAY 14	TEXAS A&M*	W, 5-4
SAT	MAY 15	TEXAS A&M*	L, 9-11
SUN	MAY 16	TEXAS A&M*	W, 8-5
TUE	MAY 18	NORTH ALABAMA	W, 14-6
Thu	May 20	at Missouri*	W, 15-6
Fri	May 21	at Missouri*	W, 3-0
Sat	May 22	at Missouri*	L, 6-7
POST:	SEASON		
Tue	May 25	vs. Ole Miss^	8 pm

Home games in **BOLD CAPS**

All home games at Plainsman Park | All times central ^ SEC Tournament



GAME 52

HOOVER, ALA. (Hoover Met Stadium)



AUBURN TIGERS (25-26, 10-20 SEC) Head Coach: Butch Thompson (Birmingham-Southern, 1992)

Career Record: 218-162 (7th season) | Record at Auburn: 179-141 (6th season)



#11 **OLE MISS** REBELS (38-17, 18-12 SEC)

Head Coach: Mike Bianco (LSU, 1989)

Career Record: 905-528-1 (23rd season) | Record at Miss: 805-457-1 (21st season)

» QUICK HITTERS

- Auburn's appearance in the SEC Tournament is its 28th all-time and its fourth straight.
- The Tigers are 35-50 in the tournament and 4-6 in Hoover under head coach Butch Thompson.
- · Auburn has won a game in Hoover in three straight seasons (2017-19) and four straight trips to the tournament (2015, '17-19). The Tigers have never won a SEC Tournament game in four straight seasons.
- · Auburn was 3-16 in SEC play on Apr. 30 but won seven of its last 11 games and five of its last seven to clinch the No. 12 seed in Hoover.
- · Auburn's starting pitchers Jack Owen, Richard Fitts and Trace Bright didn't allow an earned run in 18.0 combined innings at Missouri. The trio struck out 16 and issued one walk.
- Auburn led the SEC with 50 home runs in league play while ranking second in the conference and fifth in the country with 85 home runs overall this season.
- The team's 85 home runs are tied for the fourth most in a season in program history.
- Four players in Tyler Miller (16), Ryan Bliss (14), Steven Williams (13) and Rankin Woley (10) turned in double digit home runs, marking the sixth time in program history to do so.
- Bliss was named Second Team All-SEC and to the SEC All-Defensive Team at shortstop.

PITCHING MATCHUP

OLE MISS

TUE | SR LHP Jack Owen (2-4, 4.84) vs. JR LHP Doug Nikhazy

GAME INFO

Date: Tuesday, May 25, 2021 Game Time: Appz. 8:00 p.m. CT

Site: Hoover, Ala. / Hoover Met Stadium (10,800) TV: SEC Network

Talent: Dave Neal, Kyle Peterson, Todd Walker Radio: 93.9/95.9 FM | AuburnTigers.com | TuneIn

Talent: Andy Burcham, Brad Law Live Stats: StatBroadcast.com Twitter Updates: @AuburnBaseball Postgame Recap: AuburnTigers.com Series History: Auburn trails, 88-93-1 Auburn: Auburn leads, 51-36

Oxford: Auburn trails, 33-54-1 Neutral: Auburn leads, 4-3 SEC Tournament: Auburn leads, 4-2 Last Meeting: Ole Miss 19, Auburn 11 (3/21/21)

Streak: 13

AUBURN 25-26, 10-20 SEC

Team Leaders Batting Average: JR IF Ryan Bliss (.362) JR IF Ryan Bliss (49) Runs: 2B: IR IF Ryan Bliss (14) HR: JR IF **Tyler Miller** (16) RBI: JR IF Tyler Miller (61)

OLE MISS

38-17, 18-12 SEC

JR OF Kason Howell (8-13)

(8-2, 2.12)

Team Leaders

Stolen Bases:

Batting Average: FR IF Jacob Gonzalez (.349) Runs: FR IF Jacob Gonzalez (58) 2R: Two tied (12) HR: JR OF Kevin Graham (12) RBI: JR OF **Kevin Graham** (50) Stolen Bases: JR IF Justin Bench (12-16)

POTENTIAL STARTING LINEUP

Pos.	#	Player	AVG	AB	R	Н	2B	3B	HR	RBI	SB-SBA	BB
С	17	Ryan Dyal	.188	69	18	13	2	0	3	7	1-1	24
1B	10	Tyler Miller	.319	204	38	65	10	1	16	61	3-4	15
2B	19	Brody Moore	.296	189	25	56	11	0	2	32	1-4	13
3B	4	Rankin Woley	.321	193	36	62	12	0	10	31	1-1	24
SS	9	Ryan Bliss	.362	207	49	75	14	1	14	43	6-11	23
LF	1	Judd Ward	.208	154	30	32	5	2	4	18	0-1	20
CF	5	Kason Howell	.264	174	29	46	12	0	8	30	8-13	26
RF	8	Bryson Ware	.257	136	35	35	6	1	6	26	4-5	16
DH	16	Cam Hill	.273	110	19	30	6	1	5	22	0-0	17



AUBURN'S RECORD WHEN...

AGBORN S RECORD WILLIAM		Under
	2021	Thompson
Overall	25-26	179-141
SEC	10-20	63-86
Non-Conference	15-6	104-45
Postseason	0-0	15-13
Home	15-14	121-63
Away	9-10	42-61
Neutral	1-2	14-15
Current streak	L1	L1
Last 5 games	4-1	4-1
Last 10 games	6-4	6-4
Situational:		
AU scores first	22-9	123-47
Opp. scores first	3-17	56-94
AU scores 4+ runs	21-18	162-62
AU scores 3 runs or less	4-8	17-79
AU leads after 7 innings	19-4	145-14
8 innings	20-3	165-12
AU trails after 7 innings	1-14	12-102
8 innings	0-18 3-7	4-111
Game tied after 7 innings 8 innings	3-7 3-4	<u>18-22</u> 5-13
Extra Innings	3-4	9-15
1-run games	7-9	36-39
2-run games	4-6	21-14
3-run games	2-1	20-17
Games decided by 5+ runs	10-8	84-43
vs. LH Starter	7-11	55-45
vs. RH Starter	18-15	125-95
More hits than opponent	20-5	134-25
Fewer hits than opponent	4-19	29-106
Hits are tied	1-2	14-11
AU has 10+ hits	13-15	<u> 108-56</u>
Opp. has 10+ hits	5-19	43-89
Hit a home run	19-19	117-56
Opp. hits a home run	<u>15-18</u>	75-88
AU quality start	7-2 6-7	61-20
Opp. quality start AU commits no errors	10-7	<u>25-54</u> 77-36
Opp. commits no error	6-13	<u> </u>
орр. сопшиса по спог	0 15	73 71
By Day:		
Sunday	4-5	28-26
Monday	0-0	1-2
Tuesday	6-0	<u>37-15</u>
Wednesday Thursday	2-1 2-3	<u>14-6</u> 7-14
Friday	6-8	44-32
Saturday	5-9	45-44
Day Games (first pitch before 6 p.m.)	14-15	106-75
Night Games (first pitch after 6 p.m.)	11-11	73-66
Doubleheaders Doubleheaders	1-3	21-13
By Month:	C 2	41 17
February	6-2	41-12
March	5-9 7-10	61-35
April May	<u>/-10</u> 7-5	38-46 28-40
lune	0-0	10-7
By Jersey:	2 5	EO 30
White Blue	2-5 8-8	50-30 33-29
Orange	<u>6-6</u>	39-29
Gray	4-4	20-34
Pinstripes	6-3	27-17
Cream Throwback	0-0	8-2

UNIVERSITY INFORMATION

Location Auburn, Ala. **Enrollment** 30,440 Founded October 1, 1856 Nickname Tigers Colors Burnt Orange and Navy Blue President Dr. Jay Gogue **Athletics Director** Allen Greene Southeastern (SEC West) Conference Stadium / Capacity Samford Stadium-Hitchcock Field at Plainsman Park / 4,096 **Ticket Office Phone** 855-282-2010

BASEBALL COACHING / SUPPORT STAFF

Butch Thompson (Birmingham-Southern, 1992) **Head Coach** Record at Auburn / Seasons 179-141 (.559) / 6th **Career Coaching Record / Seasons** 218-162 (.574) / 7th **Assistant Coach** Karl Nonemaker (Vanderbilt, 2002) **Assistant Coach** Gabe Gross (Auburn, 2012) Volunteer Assistant Tim Hudson (Auburn) **Student Assistant** Dan Gamache (Auburn) **Director of Operations** Greg Drye (Southern Miss, 1998) Player Development & Data Analyst Blake Logan (Auburn, 2017) **Athletic Trainer** Anthony Sandersen (South Dakota State, 2004) Strength & Conditioning Chris Joyner (Minnesota State - Mankato, 2001)

PROGRAM HISTORY

Modern Era Program Record (sin	ıce 1949)	1,988-1,374-4 (.592)
College World Series Appearanc	es / Last	5 / 2019
College World Series Record		3-10 (.231)
NCAA Regional Appearances/ La	ast	22 / 2019
NCAA Regional Record		51-45 (.531)
NCAA Super Regional Appearan	ces / Last	3 / 2019
NCAA Super Regional Record		3-5 (.375)
Last Postseason Opponent	Louisville / 201	9 College World Series
Result		Lost, 5-3

POSTSEASON HISTORY

College World Series Appearances: 5 (1967, 1976, 1994, 1997, 2019)

Super Regional Appearances: 3 (1999, 2018, 2019)

NCAA Regional Appearances: 22 (1963, 1967, 1976, 1978, 1987, 1989, 1993-95, 1997-2003, 2005, 2010, 2015, 2017, 2018, 2019)

NCAA Regional Titles: 7 (1967, 1976, 1994, 1997, 1999, 2018, 2019)

MEDIA RELATIONS

Baseball Contact: George Nunnelley, Asst. Director - Athletics Comm.

Cell: 502-609-9982

Email: gnunnelley@auburn.edu

Twitter: @gnunnelley
Associate AD: Kirk Sampson







	2021 AUBURN BASEBALL ROSTER									
No.	Name	Pos.	CI.	В/Т	Ht.	Wt.	Exp.	Hometown (Previous School)		
1	Judd Ward	OF	Sr.	L/R	6-1	195	3L	Russellville, Ala. (Russellville)		
2	Josh Hall	OF	R-So		5-9	185	TR	Homewood, Ala. (Ole Miss)		
3	Brayton Brown	OF	So.	R/R	5-9	190	1L	Selma, Ala. (Morgan Academy)		
4	Rankin Woley	IF	Gr.	R/R	6-0	210	2L	Atlanta, Ga. (Chattahoochee Valley)		
5	Kason Howell	OF	Jr.	r/R	6-0	185	2L	Argyle, Texas (Liberty Christian)		
6	Bobby Peirce	OF	, R-So		6-2	195	JC	Scottsdale, Ariz. (South Mountain)		
7	Cole Foster	IF	Fr.	s/R	6-1	190	НS	Plano, Texas (Plano Senior)		
8	Bryson Ware	IF	So.	r/R	6-2	195	JC	Madison, Miss. (Pearl River)		
9	Ryan Bliss	IF	Jr.	R/R	5-9	165	ŹL	LaGrange, Ga. (Troup)		
10	Tyler Miller	IF/OF	Ĵr.	L/R	6-2	193	1L	Spanish Fort, Ala. (East Mississippi)		
11	, Kade Snell	LHP	Fr.	L/L	6-1	225	HS	Dothan, Ala. (Wicksburg)		
13	Ben Schorr	С	Fr.	R/R	6-1	205	HS	Columbus, Ga. (Columbus)		
14	Brooks Fuller	LHP	Jr.	L/L	6-2	215	2L	Auburn Ala. (Auburn)		
16	Cam Hill	DH/LHF		L/L	6-3	210	HS	Madison, Ala. (Bob Jones)		
17	Ryan Dyal	C	R-Fr.		6-0	190	HS	Senoia, Ga. (East Coweta)		
18	Mason Barnett	RHP	So.	R/R	6-1	205	1L	Cartersville, Ga. (Cartersville)		
19	Brody Moore	IF/UTL	Jr.	R/R	6-0	185	2L	Oneonta, Ala. (Oneonta)		
20	Cody Greenhill	RHP	Sr.	R/R	6-4	216	3L	Russellville, Ala. (Russellville)		
21	Trace Bright	RHP	So.	R/R	6-4	185	1L	Montgomery, Ala. (Trinity Presbyterian)		
22	Garrett Wade	LHP	Jr.	L/L	6-2	205	2L	Hartselle, Ala. (Hartselle)		
23	Peyton Glavine	LHP	R-Jr.	R/L	5-11	176	2L	Alpharetta, Ga. (Blessed Trinity)		
24	Peyton Sybrandt	C	Fr.	L/R	6-3	210	HS	Baton Rouge, La. (Episcopal School)		
26	Hayden Mullins	LHP	So.	L/L	6-0	185	1L	Gallatin, Tenn. (Hendersonville)		
28	Nate LaRue	C	So.	R/R	6-3	210	1L	Mobile, Ala. (McGill-Toolen)		
29	Carson Skipper	LHP	Jr.	L/L	6-3	210	2L	Trussville, Ala. (Hewitt-Trussville)		
32	Carson Swilling	RHP	Fr.	R/R	6-1	185	HS	Smiths Station, Ala. (Smiths Station)		
33	Will Morrison	RHP	R-So	. R/R	6-2	190	1L	Cullman, Ala. (Cullman)		
34	John Samuel Shenker	IF	R-Jr.	R/R	6-3	250	1L	Albany, Ga. (Colquitt County)		
36	Jack Sokol	RHP	Fr.	R/R	6-4	192	HS	New Albany, Ohio (New Albany)		
40	Blake Burkhalter	RHP	So.	R/R	6-0	185	1L	Dothan, Ala. (Northview)		
41	Steven Williams	OF	Sr.	L/R	6-3	216	3L	Albany, Ga. (Deerfield-Windsor)		
43	Richard Fitts	RHP	Jr.	R/R	6-3	215	2L	Helena, Ala. (Helena)		
44	Jack Owen	LHP	Sr.	L/L	6-2	204	3L	Aliso Viejo, Calif. (JSerra)		
45	Joseph Gonzalez	RHP	Fr.	R/R	6-4	215	HS	Humacao, P.R. (Leadership Christian Academy)		
47	Garrett Farquhar	IF	Sr.	R/R	5-11	185	1L	Hoover, Ala. (Shelton State)		
COACH	ES & STAFF									
30	Butch Thompson	Hea	ad Coa	ch				Sixth Year		
35	Karl Nonemaker		sistant					Fourth Year		
39	Gabe Gross	Ass	sistant	Coach				Fourth Year		
15	Tim Hudson				tant Coa	ach		Second Year		
	Dan Gamache				nt Coac			Second Year		
	Greg Drye		ector o					Sixth Year		
	Anthony Sandersen		ıletic T					Fourth Year		
	Blake Logan	Pla	yer Dev	velopm	nent & D	ata Ar	nalyst	Second Year		
	Chris Joyner				litioning		,	Third Year		
	NUNCIATION GUIDE	D.	A I							
	DYALtt FARQUHAR									
	II FARQUHAR IN Howell									
	SCHORR									
	Samuel SHENKER									
	50K0L									
Peyto	on SYBRANDT	SIGH-brar	ndt							
Ranki	in WOLEY	WOE-	lee							





BUTCH THOMPSON

HEAD COACH

THE AUBURN SKIPPER

- Eight College World Series appearances / 17 postseason appearances
- 2013 National Runner-up (Mississippi State)
- · 2001 National Champion (Birmingham-Southern)
- 2014 Baseball America/ABCA National Assistant Coach of the Year
- 2006 FCA Coach of the Year
- · Coached 16 pitchers who went on to pitch in the Major Leagues
- Recruited and coached 32 pitchers who were drafted out of college that weren't drafted out of high school

Butch Thompson enters his sixth season at the helm of the program in 2021, posting a record of 154-115 in his first five seasons. He led the program to the first College World Series appearance in 22 years in 2019 and has taken the Tigers to three straight regionals for the first time since 2001-03.

Butch Thompson was named Auburn's head baseball coach on October 22, 2015 and enters his sixth season with the Tigers in 2021.

Thompson, who spent three seasons as an assistant coach and recruiting coordinator at Auburn from 2006-08, returned to The Plains after seven seasons at Mississippi State as both associate head coach and pitching coach.

A native of Amory, Miss., Thompson has coached 30 Division I All-Americans and 39 all-conference performers. He has seen 16 of his former pitchers make their Major League Baseball debuts, including 10 since 2014. Thompson has also turned 32 pitchers who went undrafted out of high school into MLB draft picks.

Thompson had three pitchers drafted in the first 11 rounds in 2014 and five pitchers drafted, including three in the top 10 rounds, in 2013. He added a first-round selection in the 2016 draft, a third-round pick in Keegan Thompson in 2017 and the first No. 1 overall pick in program history in Casey Mize in 2018. With Tanner Burns also going as a supplemental first round pick in 2020, Auburn became one of four programs with a pair of pitchers drafted in the first round in the last three years.

Along with his pitching pedigree, Thompson is also considered one of the top recruiters in the country. Since 2003, he has secured 13 recruiting classes that were ranked in the top 10 by either Baseball America or Perfect Game, including the No. 5 signing class in 2017 and a program record No. 4 class in 2018. His classes signed from 2006-08 at Auburn each ranked in the top 18 nationally, including the No. 5 class in 2008, which included All-American and SEC Player of the Year Hunter Morris.


In 28 years of coaching at the collegiate level, including 19 in the Southeastern Conference, Thompson has coached eight College World Series participants, including leading the Tigers to the program's first trip to the College World Series in 22 years in 2019. Thompson has also coached one national champion and a national runner-up, won nine conference championships and made 17 postseason appearances. He has also served as an assistant under three National Coach of the Year recipients.

Thompson was named the 2006 Fellowship of Christian Athletes SEC Coach of the Year while at Auburn and the 2014 Baseball America and American Baseball Coaches Association (ABCA) National Assistant Coach of the Year while at Mississippi State.

Thompson has returned the Tigers to prominence in five seasons on The Plains as he has guided the team to a 154-115 overall record and three straight NCAA Tournament appearances for the first time since 2001-03, including back-to-back super regionals for the first time in program history. After advancing to the College World Series in 2019 and a winner-take-all game three in the Gainesville Super Regional in 2018, the Tigers have finished each of the last two full seasons ranked as high as No. 8 and No. 9, respectively. It marked the third time in program history the team has finished back-to-back seasons in the top 10.

Entering the 2019 postseason as the No. 2 seed in the Atlanta Regional, Auburn became the only program to sweep a regional on the road in each of the last two potseasons before also becoming the first team to defeat North Carolina in a Chapel Hill Super Regional in 2019, punching its ticket to Omaha for the first time since 1997.

In seven seasons at MSU, Thompson made four NCAA regional trips, two Super Regionals, won the SEC Tournament and advanced to the College World Series finishing as NCAA runner-up in 2013. In three of his last four seasons in Starkville, the Bulldogs' staff ERA finished no higher than 3.06. Thompson's 2013 pitching staff was one of two nationally to finish in the top 15 in ERA, strikeouts per nine



innings and hits allowed per nine innings.

In addition to his experience at Auburn and Mississippi State, Thompson also spent four seasons at Georgia from 2002-05, including a trip to the College World Series in 2004. While there, he guided the development of future Major Leaguers Josh Fields, Mitchell Boggs and Brooks Brown.

Thompson launched his coaching career as pitching coach and top assistant at Huntingdon College (Ala.) in 1993, before returning to his alma mater in Birmingham, where he helped lead the Panthers to back-to-back Southern States Conference Championships and in 1995 coached BSC to its first NAIA World Series berth.

Thompson left BSC briefly to serve as head coach at Jefferson State Community College in Birmingham in 1997. While at JSCC, he was honored as the Regional Tournament Coach of the Year, the ABCA Alabama Junior College Coach of the Year and the Southeast Region Coach of the Year after guiding JSCC to a 39-21 mark, the AJCAA Region 22 State Championship and a thirdplace finish in the NJCAA Division II World Series.

He returned to Birmingham-Southern as top assistant the following season, beginning a four-year run during the most successful span in BSC baseball history. The Panthers won 196 games and four TranSouth Conference Championships and made three-consecutive appearances in the NAIA World Series. BSC's 2001 team posted a school-best 55-11 mark and captured the NAIA National Championship.

In 2002, Thompson joined the SEC baseball coaching fraternity as a pitching coach and recruiting coordinator at Georgia and has been a part of the league for the past 17 seasons.

Thompson currently serves as the large-school representative for the Alabama Baseball Coaches Association and is an All-American committee member representing the South region for the ABCA.

Thompson prepped at Amory (Miss.) High School and later starred as a pitcher at Itawamba (Miss.) Community College from 1989-90. On Oct. 25, 2014, Thompson was inducted into the ICC Athletic Hall of Fame.

He earned a Bachelor's Degree in History at BSC in 1992 and completed a Master's Degree in Sports Administration at UAB in 1996. He is married to the former Robin Ashe of Birmingham, Ala., and they are the parents of three daughters --- Anna, Olivia and Madelyn Gail.





			20	34 SEC 1	OUL	DALA	MENT B	RACKI	ET					@AUB	URNE	BASEI	BALL
#12 Auburn	Tues Game 4 - TBD SEC Network (Single Elimination)	#5 Ole Miss (H)	#9 LSU		Tues	#8 Georgia (H)	BRACKET TWO	#10 Alabama	(Single Elimination)	Tues Game 2 - TBD SEC Network	#7 South Carolina (H)	#11 Neilwcky		SEC Network (Single Elimination)	Tues Game 1 - 9:30 a.m.	#6 Florida (H)	BRACKET ONE
I	(Double Elimination) Winner Game 4	Wed Game 8 - TBD	#4 Vanderbilt (H)	Winner Game 3	SEC Network	Wed Game 7 - 4:30 p.m.	#1 Arkansas (H)		Winner Game 2	SEC Network (Double Elimination)	Wed Game 6 - TBD	#2 Tennessee (H)		Winner Game 1	SEC Network (Double Elimination)	Wed Game 5 - 9:30 a.m.	#3 Mississippi State (H)
Winner Game 8	Thurs Game 12 - TBD SEC Network (Double Elimination)	Winner Game 7	Winner Game 6	SEC Network (Double Elimination)	Thurs Game 11 - 4:30 p.m.	Winner Game 5		Loser Game 8	(בסמטופ בוווווווממסוו)	Thurs Game 10 - TBD SEC Network	Loser Game 7		Loser Game 6	(Double Elimination)	Thurs Game 9 - 9:30 a.m.	Loser Game 5	
		Loser Game 12	(Double Elillillandii)	Fri Game 14 - TBD SEC Network	Winner Game 10							Loser Game 11	(Double Ellillillanoll)	Fri Game 13 - 3 p.m. SEC Network	Winner Game 9		
	(Single Elimination) Winner Game 12	Sat Game 16 - TBD SEC Network	Winner Game 14							(Single Elimination) Winner Game 11	SEC Network	Sat - Game 15 - Noon	Winner Game 13		_	HOOVER M	2021 SEC B
Town the same of t		Winner Game 16	_	Sunday - Game 17 - 2 p.m. ESPN2				SEC TOURNAMENT			Winner Game 15				HOOVER, ALA.	HOOVER METROPOLITAN COMPLEX	2021 SEC BASEBALL TOURNAMENT
																×	╕



All times Central

The second game of each session will begin approximately 30 minutes after the conclusion of the first game.

TV Network designations subject to change.

(H) indicates home team





AUBURN AT SEC TOURNAMENT

SEC TOURNAMENT RESULTS

Year	Opponent	Score	Result	Location
1978	Georgia	8-7 [12]	W	Gainesville, Fla.
	Mississippi State	10-7	W	Gainesville, Fla.
	Mississippi State	2-3	L	Gainesville, Fla.
	Mississippi State	8-5	W	Gainesville, Fla.
1980	Vanderbilt Ole Miss	3-2 7-4	W W	Gainesville, Fla.
	Vanderbilt	7-4 3-16	vv L	Gainesville, Fla. Gainesville, Fla.
	Vanderbilt	0-13	Ī	Gainesville, Fla.
1986	Alabama	7-8 [11]	Ĺ	Baton Rouge, La.
	Georgia	7-11	L	Baton Rouge, La.
1987	LSU	9-8	W	Athens, Ga.
	Kentucky	5-4 [10]	W	Athens, Ga. Athens. Ga.
	Mississippi State LSU	3-4 2-4	L	Athens, Ga.
1988	Mississippi State	7-10	Ĺ	Starkville, Miss.
	Florida	3-4	L	Starkville, Miss.
1989	Mississippi State	5-3	W	Gainesville, Fla.
	Georgia	8-9	L	Gainesville, Fla.
	LSU Florida	8-5 4-2 [10]	W W	Gainesville, Fla. Gainesville, Fla.
	Georgia	4-2 [10] 2-1	W	Gainesville, Fla.
1990	Mississippi State	2-16	L	Hoover, Ala.
	Vanderbilt	3-4	L	Hoover, Ala.
1991	Florida	7-8	L	Baton Rouge, La.
	Kentucky	8-5	W.	Baton Rouge, La.
1992	Miss. State Florida	0-1 [7] 0-2	<u>L</u>	Baton Rouge, La. New Orleans, La.
1332	Mississippi State	1-4	Ĺ	New Orleans, La.
1993	Alabama	13-4	W	Baton Rouge, La.
	Arkansas	3-1	W	Baton Rouge, La.
	LSU	5-16	L	Baton Rouge, La.
1004	Mississippi State	10-13 [10] 3-1 [17]	L	Baton Rouge, La.
1994	Arkansas Mississippi State	3-1[1/] 2-1	W	Oxford, Miss. Oxford, Miss.
	LSU	2-3	L	Oxford, Miss.
	Mississippi State	9-5	W	Oxford, Miss.
	LSU	4-5	<u>L</u>	Oxford, Miss.
1995	Mississippi State Ole Miss	0-1	W W	Starkville, Miss.
	LSU	10-3 5-7	VV	Starkville, Miss. Starkville, Miss.
1997	Arkansas	7-3	W	Columbus, Ga.
	LSU	2-5	L	Columbus, Ga.
	Mississippi State	5-4	W .	Columbus, Ga.
1998	Florida Alabama	5-17 11-8	W	Columbus, Ga. Hoover, Ala.
סככו	Florida	6-4	W	Hoover, Ala.
	Alabama	3-4	L	Hoover, Ala.
	Alabama	9-1	W	Hoover, Ala.
	Arkansas	7-5	W	Hoover, Ala.
1999	LSU	6-2	W W	Hoover, Ala.
	Arkansas Arkansas	3-2 5-9	VV L	Hoover, Ala. Hoover, Ala.
	Arkansas	6-9	Ĺ	Hoover, Ala.
2000	Florida	2-7	L	Hoover, Ala.
	South Carolina	4-11	<u>L</u>	Hoover, Ala.
2001	Georgia South Carolina	4-8 4-5	L	Hoover, Ala. Hoover, Ala.
2002	LSU	1-2		Hoover, Ala.
2002	Arkansas	5-8	Ĺ	Hoover, Ala.
2003	Vanderbilt	3-1	W	Hoover, Ala.
	Alabama	5-7	L	Hoover, Ala.
	South Carolina	5-1 2-12-[7]	W	Hoover, Ala.
2010	Alabama Alabama	3-13 [7] 1-7	<u>_</u> _	Hoover, Ala. Hoover, Ala.
2010	South Carolina	3-1 [12]	W	Hoover, Ala.
	Ole Miss	7-10 [10]		Hoover, Ala.
2011	South Carolina	3-7	L	Hoover, Ala.
2012	Georgia Elorida	2-3 1-6	L	Hoover, Ala.
2012	Florida Georgia	1-6 3-2	W	Hoover, Ala. Hoover, Ala.
	South Carolina	3-2 3-5	L	Hoover, Ala.
2013	Alabama	3-6	Ī	Hoover, Ala.
2015	Kentucky	6-3	W	Hoover, Ala.
	LSU	9-8	Ļ	Hoover, Ala.
2017	Florida Ole Miss	11-2 5-4	L	Hoover, Ala. Hoover, Ala.
201/	Florida	4-5	VV L	Hoover, Ala.
	Arkansas	0-12 [7]		Hoover, Ala.

2018	Kentucky	4-3 [11]	W	Hoover, Ala.
	Ole Miss	9-3	W	Hoover, Ala.
	Texas A&M	2-4	L	Hoover, Ala.
	Ole Miss	0-7	L	Hoover, Ala.
2019	Tennessee	5-3	W	Hoover, Ala.
	Vanderbilt	1-11 [8]	L	Hoover, Ala.
	LSU	3-4	L	Hoover, Ala.

SEC TOURNAMENT RESULTS BY YEAR

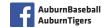
Year	Result	W-L	Location
1978	CHAMPIONS	3-1	Gainesville, Fla.
1980	Second	2-2	Gainesville, Fla.
1986	Fourth	0-2	Baton Rouge, La.
1987	Third	2-2	Athens, Ga.
1988	Sixth	0-2	Starkville, Miss.
1989	CHAMPIONS	4-1	Gainesville, Fla.
1990	Tied Fifth	0-2	Hoover, Ala.
1991	Fourth	1-2	Baton Rouge, La.
1992	Tied Seventh	0-2	New Orleans, La.
1993	Third	2-2	Baton Rouge, La. (West)
1994	Second	3-2	Oxford, Miss. (West)
1995	Tied Fourth	1-2	Starkville, Miss. (West)
1997	Fourth	2-2	Columbus, Ga.
1998	CHAMPIONS	4-1	Hoover, Ala.
1999	Third	2-2	Hoover, Ala.
2000	Tied Seventh	0-2	Hoover, Ala.
2001	Tied Seventh	0-2	Hoover, Ala.
2002	Tied Seventh	0-2	Hoover, Ala.
2003	Tied Third	2-2	Hoover, Ala.
2010	Tied Fifth	1-2	Hoover, Ala.
2011	Tied Seventh	0-2	Hoover, Ala.
2012	Tied Seventh	1-2	Hoover, Ala.
2013	Tied Ninth	0-1	Hoover, Ala.
2015	Tied Eighth	1-2	Hoover, Ala.
2017	Tied Seventh	1-2	Hoover, Ala.
2018	Tied Fifth	2-2	Hoover, Ala.
2019	Tied Seventh	1-2	Hoover, Ala.

SEC TOURNAMENT RESULTS BY LOCATION

Location	Years	Record	Titles
Athens, Ga.	1	2-2	0
Baton Rouge, La.	3	3-6	0
Columbus, Ga.	1	2-2	0
Gainesville, Fla.	3	9-4	2
Hoover, Ala.	15	15-28	1
New Orleans, La.	1	0-2	0
Oxford, Miss.	1	3-2	0
Starkville, Miss.	2	1-4	0
	27	35-50	3

SEC TOURNAMENT RESULTS BY OPPONENT

Opponent	W-L
Alabama	
Arkansas	5-4
Florida	
Georgia	3-4
Kentucky	4-0
LSU	3-9
Ole Miss	4-2
Mississippi State	
South Carolina	2-4
Tennessee	1-0
Texas A&M	0-1
Vanderbilt	2-4
27 Tournaments	35-50





AUBURN IN SEC CHAMPIONSHIP SERIES

Mississippi State Mississippi State Mississippi State	5-8	L L L
	1958	
at Alabama	3-2	W
at Alabama	5-4	W
***** CHA	AMPIONS ***	+ *
	1961	
LSU		L
at LSU	5-6	L

1963		
at Ole Miss 6-7		L
OLE MISS7-4	W	
OLE MISS6-2	W	
***** CHAMPIONS *****		
1964		
OLE MISS10-9	W	
at Ole Miss0-7		L
at Ole Miss0-5		L
1965		
at Miss. State1-10		L
MISS. STATE3-2	W	
MISS. STATE1-2		L

1967		
at Ole Miss2-	1 W	
OLE MISS9-	6 W	
***** CHAMPIONS	5 ****	
1976		
at Kentucky 6-	7	L
KENTUCKY6-	0 W	
KENTUCKY 14-	6 W	
***** CHAMPION	5 ****	

Note: Auburn represented the SEC's Eastern Division in all of its championship series appearances except for 1976, when the Tigers were a member of the SEC West.

AUBURN SEC TOURNAMENT RECORDS

BATTING

GAMES PLAYED

Series: 5, by 27 players

14, Jay Waggoner (1992-95) Career: 14, Mike Killimett (1991-94) 14, Brandon Moore (1991-94)

AT BATS

8, Mike Killimett vs. Arkansas (5/19/94) Game:

8, Russell Whittenburg vs. Ark. (5/19/94)

24, Chris Hart (1989) [5 games] Series: Career: 59, Jay Waggoner (1992-95) [14 gms]

59, Brandon Moore (1991-94) [14 gms]

RUNS

Game: 3, Tony Caldwell vs. Ole Miss (5/28/10)

> 3, Heath Kelly vs. Arkansas (5/17/98) 3, Andrew Albrecht vs. Ky. (5/17/91) 3, Frank Thomas vs. Miss. St. (5/12/88) 3, Dom Fucci vs. Miss. St. (5/15/78) 7, Heath Kelly (1998) [5 games]

Career: 11, Andrew Albrecht (1988-91) [12 gms]

HITS

Series:

4, Sean Gamble vs. Arkansas (5/23/02) Game:

4, Chad Wandall vs. Alabama (5/13/98)

4, Shawn McNally vs. Ark. (5/19/94)

4, Brandon Moore vs. Florida (5/13/92)

4, Trey Gainous vs. Kentucky (5/15/87)

11, Scott Pratt (1998) [5 games] Series:

Career: 19, Brandon Moore (1991-94) [14 gms]

RBI

5, Mark Bellhorn vs. LSU (5/20/95) Game: 8. Mitch Duke (1993) [4 games] Series: Career: 13, Mark Bellhorn (1993-95) [12 gms]

DOUBLES

Game: 2, Heath Kelly vs. Alabama (5/16/98)

2, Mailon Kent vs. Alabama (5/16/98)

2, Brian Alyea vs. Miss. State (5/23/93)

2, Tony Haney vs. LSU (5/14/87)

2, Steve Renfroe vs. Vandy (5/13/80)

2, J.B. Brown vs. Miss. State (5/13/78)

Series: 4, Heath Kelly (1998) [5 games] Career: 6, Mailon Kent (1998-01) [12 games]

TRIPLES

1, Chris Christopher vs. Miss. St. (5/23/93) Game:

> 1, Jackson Burgreen vs. Kentucky (5/20/15) 1, Anfernee Grier vs. Florida (5/21/15)

1, Jonah Todd vs. Ole Miss (5/23/17)

1, four times (most recently Todd in 2017, Series:

1, Chris Christopher (1991-93); Anfernee Career:

Grier (2014-16); Jackson Burgreen (2013-

15); Jonah Todd (2017)

HOME RUNS

2, Frank Thomas vs. Georgia (5/12/89) Game:

2, Mark Bellhorn vs. LSU (5/20/95)

Series: 2, Todd Faulkner (1998) [5 games]

2, Mark Bellhorn (1995) [3 games]

2, Mark Bellhorn (1994) [5 games]

2, Brandon Moore (1993) [4 games]

2, Chris Hart (1989) [5 games] 2, Frank Thomas (1989) [5 games]

2, Dom Fucci (1978) [4 games]

4, Frank Thomas (1987-89) [11 games] Career:

4, Mark Bellhorn (1993-95) [12 games]

STOLEN BASES

Game: 2, Jay Estes vs. Texas A&M (5/24/18)

2, Jay Gonzalez vs. Georgia (5/23/12)

2, Scott Pratt vs. Alabama (5/16/98)

2, Shawn McNally vs. Ark. (5/19/94)

Series: 3, Jay Estes (2018) [4 games]

3, Melvin Gray (2015) [3 games]

BASES ON BALLS

Game: 3, eight times, most recently by Ryan Bliss

vs. Tennessee (5/21/19)

Series: 9, Alan Mock (1980) [4 games]

Career: 13, Mark Bellhorn (1993-95) [12 gms]

STRIKEOUTS

5, Russell Whittenburg vs. Ark. (5/19/94) Game: Series: 8, Josh Etheredge (1997) [4 games]

Career: 13, Josh Etheredge (1997-98) [9 games]

BATTING AVERAGE

Series [min. 15 AB]: .563, Brian Alyea (1993) [9-for-16

in 4 games]

Career [min. 25 AB]: .481, Trey Gainous (1986-87)

[13-for-27 in 6 games]

PITCHING

GAMES PITCHED

Series: 4, Scott Roney (1978) Career: 7, Scott Renner (1987-91)

GAMES STARTED

Series: 2, John Powell (1993)

2, John Powell (1991)

2, Phil Deriso (1980)

Career: 6, John Powell (1991-94)

GAMES RELIEVED

4, Reid Roney (1978) Series: 6, Jon Hebel (1990-93) Career:

WINS

Series: 2, Kevin Knorst (1998)

2, Tommy Youngblood (1989)

2, Gregg Olson (1987)

2, Colter Bean (1996-00) Career:

2, Kevin Knorst (1997-98)

2, Ryan Halla (1993-95)

2, Mike Ferry (1989-90)

2, Tommy Youngblood (1987-89)

2, Gregg Olson (1986-88)

2, Mark Shiflett (1978-80)

LOSSES

Series: 1, 50 times Career: 2, eight times

INNINGS PITCHED

Game: 9.0, Chris Morrison vs. Miss. (5/19/95)

9.0, Kevin Humphreys vs. MSU (5/20/94)

9.0, John Powell vs. Arkansas (5/19/94)

11.0, Tommy Youngblood (1989) Series:

Career: 33.1, John Powell (1991-94)

STRIKEOUTS

13, John Powell vs. Ark. (5/19/94) [9 IP] Game: Series: 14, John Powell (1991) [8.0 IP, 2 games] Career: 47, John Powell (1991-94) [33.1 IP]

BASES ON BALLS

5, six tied with Game:

8, Phil Deriso (1980) [9.0 IP, 2 games] Series: 15, Jon Hebel (1990-93) [13.0 IP] Career:





NATIONAL POLLS

BASEBALL AMERICA

May 24

- 1. Arkansas*
- 2. Vanderhilt
- 3. Notre Dame
- 4. Texas
- 5. Tennessee
- 6. Mississippi State*
- 7. Texas Tech
- 8. Arizona
- 9. East Carolina
- 10. Stanford 11. Ole Miss*
- 12. Florida*
- 13. Oregon
- 14. UC Irvine
- 15. N.C. State 16. Charlotte
- 17. Florida State
- 18 Old Dominion
- 19. Nebraska
- 20. Gonzaga
- 21 TCII
- 22. Louisiana Tech
- 23. Southern Miss
- 24. Miami

1. Arkansas*

3. Vanderbilt

4. Texas Tech

5. Tennessee

9. Notre Dame

10. East Carolina

15. Louisiana Tech

18. South Carolina

21. Southern Miss

24. Old Dominion

25. Arizona State

16. Florida State

7. Oregon

8. Arizona

11 TCII

12. Florida*

13. Ole Miss*

14 Stanford

17. UCLA

19. Charlotte

20. Gonzaga

22. UC Irvine

23. Louisville

6. Mississippi State*

2.Texas

25. South Carolina

NCBWA

May 17

Π1 RΔSFRΔII

May 24

- 1. Arkansas*
- Texas
- 3. Vanderbilt
- 4. Tennessee
- 5. Texas Tech
- 6. Arizona
- 7. Notre Dame
- 8. Mississippi State*
- 9. Stanford
- 10. Oregon
- 11. East Carolina
- 12. Ole Miss³
- 13. Florida*
- 14. Gonzaga
- 15. TCU
- 16. N.C. State
- 17. UC Irvine
- 18. Louisiana Tech
- 19. Southern Miss
- 20. Nebraska
- 21 Arizona State
- 22. Charlotte 23. Florida State
- 24. Old Dominion

PERFECT GAME

May 24

25. Maryland

1. Arkansas*

3. Vanderbilt

5. Notre Dame

6. Tennessee

7. Texas Tech

8. Arizona

9. Stanford

11 Florida*

13. Liberty

14. Oregon

15. UC Irvine

18. Gonzaga

19. Charlotte

20. Nebraska

22. Old Dominion

23. Arizona State

24. South Carolina

21. TCU

25. VCU

16. N.C. State

17. Florida State

12. Ole Miss*

10. East Carolina

4. Mississippi State*

2. Texas

USA TODAY

May 17

- 1. Arkansas*
- 2. Vanderhilt
- 3. Texas
- 4. Tennessee
- 5. Texas Tech
- 6. Mississippi State*
- 7. Oregon
- 8. Florida*
- 9. Notre Dame
- 10. Arizona
- 11. East Carolina
- 12. Ole Miss*
- 13. TCU
- 14. Louisiana Tech
- 15. Stanford
- 16. Florida State 17. Southern Miss
- 18 South Carolina
- 19. Charlotte
- 20. Gonzaga
- 21. UCLA
- 22. UC Irvine
- 23. Louisville
- 24. N.C. State
- 25. Old Dominion

COLLEGIATE BASEBALL

- 1. Arkansas*
- 2. Vanderbilt
- 4. Texas

- 8. TCU
- 9. Stanford
- 10. Oregon

- 15. UC Irvine
- 17. Georgia Tech* 18. N.C. State
- 19. Arizona State
- 20. UCLA
- 21 Miami
- 22. Oklahoma State
- 23. Charlotte
- 25. Fairfield

May 24

- 3. Mississippi State*
- 5. Tennessee
- 6. Arizona
- 7. Notre Dame

- 11. Texas Tech
- 12. Florida*
- 13. East Carolina
- 14. Ole Miss*
- 16. South Carolina

- 24. Nehraska

35 strikeouts and six walks in 37.0 innings during the span. • Owen didn't allow an earned run in 6.2 innings while

IACK'S ON THE ATTACK

NEWS & NOTES

THE ROAD TO HOOVER

in the SEC Tournament.

Mississippi State with eight.

FIRST TEAMER IN OUR BOOK

(.386 AVG. 17 HR) in 1982.

at Missouri last Friday.

UTSA on Mar. 9, 2019.

faced one over the minimum.

SEC PITCHER OF THE WEEK

• After sitting at 3-16 in league games following the series

opener at Georgia on Apr. 29, Auburn won three of its last

four series and seven of its last 11 games to clinch a spot

• Following the series opener at Georgia, Auburn's seven

wins in the last 11 games of the SEC season are tied for

the third most in the league, trailing only Arkansas and

• Junior shortstop Ryan Bliss was voted Second Team All-

SEC by the league's head coaches despite being the only

player in the SEC to rank in the top five in average (.366),

slugging (.664), runs (31), hits (48), doubles (9), home runs

(10), RBI (30) and total bases (87) during conference play.

· Bliss also ranked in the top five in the league overall in

average (.362), slugging (.643), hits (75), and total bases (133).

• His .362 average and 14 home runs are the most by an

Auburn shortstop in the same season since Doug Gilcrease

· Junior right-hander Richard Fitts was named the SEC Pitcher of the Week after throwing 8.0 scoreless innings

• Fitts' outing was the longest by an Auburn starting

pitcher since Jack Owen's complete-game shutouts vs.

• He retired the first 14 batters he faced in the game and

· Senior lefty Jack Owen has turned in a quality start in

three of his last six outings and is 2-2 with 3.41 ERA with

CLOSE, BUT NO CIGAR • Thirteen of Auburn's 30 SEC games were decided by one

striking out seven in the series opener at Missouri.

run and seven more were decided by two runs. • The Tigers went 4-9 in one-run games and 6-14 in games decided by two runs or less in league play.

DOUBLE PLAY DUO

- Led by Bliss and second baseman Brody Moore up the middle, Auburn ranks first in the SEC and second in the country in double plays this season (53), trailing Arizona State by one for the national lead.
- · The Tigers matched the program record by turning four double plays at Arkansas on Apr. 3.

INFIELD OF DREAMS

- · Auburn infielders Tyler Miller (1B), Brody Moore (2B), Rankin Woley (3B) and Ryan Bliss (SS) have anchored the Auburn infield in 43 of the last 46 games.
- The quartet has not only led Auburn to a .977 fielding percentage, but also registers as the team's top four hitters, combining for a .325 average (258-for-793).
- · Miller, Moore, Woley and Bliss have accounted for more than half of the team's hits (242) to go along with 147 runs, 47 doubles, 42 home runs and 167 RBI.

AUBURN IN THE POLLS BA D1 CB NC PG USA Pre. NR 23 NR 25 17 NR

2/22 NR 21 NR 22 17 N/A 3/1 NR NR NR NR 22 25 3/8 NRNRNRNRNRNR 3/15 NR NR NR NR NR NR

3/22 NR NR NR NR NR NR

3/29 NR NR NR NR NR

BA D1 CB NC PG USA 4/5 NR NR NR NR NR NR

4/12 NR NR NR NR NR NR 4/19 NR NR NR NR NR NR 4/26NR NR NR NR NR NR 5/3 NR NR NR NR NR NR 5/10 NR NR NR NR NR NR

5/17 NR NR NR NR NR NR

5/24NRNRNRNRNRNRNR





DIGGING THE LONG BALL

- Auburn's 85 homers this season rank second in the SEC, fifth in the country and tied with the 1997 team for fourth in program history, trailing 2010 (131), 2009 (103), 1998 (87).
- Auburn has homered in 38 of 51 games this season and has hit two or more home runs in 26 contests.
- Miller (16), Bliss (14), Steven Williams (13) and Woley (10) have hit a combined 53 home runs and are the sixth quartet of Auburn player to hits double digit home runs in the same season.

BACK-TO-BACK-TO-BACK IACKS

- Ryan Bliss, Tyler Miller and Rankin Woley hit back-to-back-to-back home runs to start the middle game against Texas A&M.
- It marked the first time with back-to-backto-back home runs since Fletcher, Morris and Patterson in 2010.

ONE-TWO PUNCH

- Ryan Bliss and Tyler Miller have hit first and second in the lineup in the last 21 games dating back to Apr. 17.
- The duo has combined for 30 home runs and 104 RBI with 258 total bases this season.
- Bliss leads the SEC with 26 multi-hit games this season and is tied for the lead with 16 of those multi-hit efforts coming in league play.
- Miller leads the league with 18 multi-RBI performances, including nine in SEC play and eight games with three or more RBI.

100 HIT CLUB

- Auburn has five players with 100 or more career hits in Steven Williams (183), Ryan Bliss (174), Rankin Woley (161), Judd Ward (146) and Kason Howell (119).
- The Tigers and Wake Forest are the only teams in the country with five current players with 100+ career hits.

BLISSTERING BASEBALLS

- Ryan Bliss has started and played in all but two games in his Auburn career.
- He has multiple hits in 52 of 105 games since April 1, 2019 and is hitting .348 (150-for-431) during the span.
- He has hit safely in 101 of 133 career games with 57 multi-hit efforts.
- Dating back to the beginning of last season he has recorded a hit in 57 of 67 games with 35 multi-hit contests.

NOT SO RUN OF THE MILL

- Tyler Miller finished the regular season leading the SEC with 61 RBI and ranking tied for fourth in the league with 16 home runs.
- His 16 home runs and 61 RBI are the most by an Auburn player in the regular season since Brian Fletcher (20 HR, 70 RBI) and Hunter Morris (20 HR, 67 RBI) in 2010.
- He has three or more hits in nine games this season and three or more RBI in eight games.

SWING IT, STEVEN

- Steven Williams' season and likely his Auburn career came to an end after being hit in the face with a pitch Friday at Missouri.
- He is tied with Kevin Chabot (1993-95) and Trent Mummey for sixth on Auburn's all-time home run list with 36 career round trippers.
- Williams ranks second among active SEC players in hits (183), home runs and RBI (135).

RANKIN IS ROLLIN'

- Rankin Woley went 4-for-5 with a homer and three RBI in the series opener at Missouri and finished the series 6-for-13 from the plate.
- Woley has multiple hits in five of the last seven games and is 14-for-28 with nine runs, two doubles, four homers and 12 RBI in the span.
 He is hitting .345 (90-for-261) with 49 runs, 20 doubles, 12 home runs and 53 RBI since the start of 2020.

DOING IT WITH CLASS

- Along with his accomplishments on the field, Woley is equally as impressive off the field as he was recently named a finalist for the Senior CLASS Award.
- Woley graduated with a 3.92 GPA last summer, earning his bachelor's degree in Business Administration, and took classes this semester to prepare for medical school.
- He was named the 2020 SEC Scholar-Athlete of the Year and CoSIDA Academic All-America while also being named an All-American on the field by Collegiate Baseball News.

HOWELL'S HEATING UP

- Junior outfielder Kason Howell went 3-for-6 with three runs, a double, two homers and a career high five RBI in the series opener Thurdday night at Missouri.
- Howell is riding a five-game hit streak and is 10-for-21 with 10 RBI during the span.
- He didn't homer in his first 314 career at-bats but has eight homers in his last 124.

LIKE FATHER, LIKE SON

- Junior infielder Brody Moore is the son of former Auburn and All-SEC shortstop Brandon Moore (1991-94).
- Brody has multiple hits in four of his last six SEC games in which he has gotten an at-bat and ranks third on the team in hits (35) and average (.294) in SEC play.
- Brandon hit .332 in four years and 242 games in an Auburn uniform. Brody is a .309 career hitter in parts of three seasons and 78 games.

NEED MORE LIKE MORRISON

- Will Morrison earned his first career save by striking out the final batter in the middle game vs. Florida (Apr. 25) and picked up his first career win by recording the final eight outs in a 14-inning win at Georgia on Apr. 30.
- He has held opponents scoreless in 10 of 15 appearances this season and ranks second on the team with 12 appearances in SEC play.

SKIP TO MY LOU

- Carson Skipper has earned either a win or a save in his last four outings dating back to the series finale vs. LSU on May 8.
- Skipper is 2-0 with a 1.17 ERA and two saves with 12 strikeouts and two walks in 7.2 IP during the span.

FILL IT UP, FRESHMEN

- Freshmen Carson Swilling and Joseph Gonzalez rank first and second on the team with 21 and 20 appearances, respectively.
- Swilling has posted a 2.81 ERA with two saves and 22 strikeouts in 16.0 innings and 12 appearances since Apr. 13.
- Gonzalez earned his second win in the series finale vs. Texas A&M and is 2-0 with a 2.75 in his last nine appearances and 19.2 IP dating back to Apr. 21 vs. Jacksonville State.

BULL'S BACK IN THE 'PEN

- Cody Greenhill returned to the Auburn bullpen and picked up his first save of the season vs. Samford on Apr. 20 but hasn't made an appearance since the middle game vs. LSU.
- He is tied with former big leaguers Gregg Olson and Colter Bean for fourth on Auburn's all-time list with 20 career saves and would tie Austin Hubbard for third all-time with two more saves.

GIVE IT TO 'EM, GLAV

- Peyton Glavine matched a career and season best with 3.0 perfect innings and five strikeouts at Georgia on Apr. 29.
- Prior to making his first appearance since May 7 in the finale at Missouri, he had allowied just one earned run in his last seven relief appearances and 12.1 IP.
- The lefty had held opponents to six hits and a .143 average and issued three walks with 14 strikeouts during the relief span.

CONGRATS, GRADS

 Auburn players Cody Greenhill, Jack Owen, John Samuel Shenker and Judd Ward as well as student assistant Dan Gamache graduated at the beginning of May.


HALL OF FAME NODS

- Head coach Butch Thompson was inducted into the Mississippi Association of Community College Conference (MACCC) Hall of Fame on Wednesday, Apr. 27.
- Former Auburn great Gregg Olson was announced as a member of the National College Baseball Hall of Fame Class of 2021 earlier this week. He becomes Auburn's first National College Baseball Hall of Famer.

MR. 200

• Including a season at Jefferson State Community College, Butch Thompson recorded his 200th career win in a 16-1 victory against Boston College on Mar. 6.







THE LAST TIME...

BATTING SUPERLATIVES

5 hits in a game 6 hits in a game

Reached base 6 times

4 runs in a game 5 runs in a game 6 runs in a game

10-game hitting streak 15-game hitting streak 20-game hitting streak 25-game hitting streak 30-game hitting streak

3 doubles in a game 4 doubles in a game 2 triples in a game 3 triples in a game

2 home runs in one game 3 home runs in one game

Grand slam home run

7 RBI in a game RBI in a game 9 RBI in a game 10 RBI in a game

Inside-the-park home run HR to begin game Two HR in one inning HR in consecutive at-bats HR in three consecutive at-bats HR in consecutive games Ranl HR in three consecutive games HR in three consecutive SEC games HR in four consecutive games
HR in four consecutive SEC games HR in five consecutive games
Walk-off HR Pinch-hit HR Pinch-hit grand slam HR in first at-bat of season HR in both games of DH

Hit for the cycle Hit from both sides of plate in same inning

Two hits in same inning Stole home

Stole two bases in a game Stole three bases in a game

Hit by a pitch 2 times in a game

Hit by a pitch 3+ times in a game Scored 20 or more runs Scored 25 or more runs Scored 30 or more runs

Scored 5 runs in an Inning Scored 6 runs in an Inning Scored 7 runs in an Inning Scored 8 runs in an Inning Scored 9 runs in an Inning Scored 10+ runs in an Inning Recorded 10+ hits in an Inning Scored in every inning

Recorded 15-19 hits Recorded 20 or more hits

Hit 3 or more home runs in an inning Hit 3 or more home runs in a game Hit 5 or more home runs in a game Hit 7 or more home runs in a game Hit back-to-back home runs Hit back-to-back-to-back home runs

Had 5 doubles Had 6 doubles Had 7 doubles Had 8 doubles Had 9+ doubles

Stole 5 bases in a game Stole 6 bases in a game Stole 7 bases in a game Stole 8 bases in a game

Walked 10+ times Did not strike out in a game Anfernee Grier at Kennesaw St. [5-for-6] (4/12/16) Tyler Johnstone vs. Elon [6-for-7, 2B, 3B] (2/25/05)

Bryson Ware vs. Alabama A&M [3-5, 3 BB] (2/24/21)

Cam Hill at Missouri (5/20/21) Rankin Woley vs. #18 Boston College (3/6/21) Bryson Ware vs. Alabama A&M (2/24/21)

Rankin Woley, 12 games (2/28-pres) Jonah Todd, 16 games, (4/8-5/7/17) A. Grier, 22 games, (5/31/15-3/22/16) Justin Fradejas, 27 games (3/23-5/7/10) Casey Dunn, 31 games (2/22 [G1]-4/15/97)

Ryan Bliss vs. LSU (5/6/21) Ken Dempsey vs. Georgia (1971) Jay Gonzalez vs. Alabama State (2/28/12)

Kason Howell at Missouri (5/20/21) Tony Caldwell at Kentucky (4/9/11)

Brody Moore vs. Alabama A&M (2/24/21) Justin Bryant at Georgia (3/19/10) Hunter Morris at Georgia (3/21/10) Bob Berry vs. Huntington (4/15/82)

Cam Hill vs. #18 Boston College (3/6/21) Kason Howell at Alabama (4/15/21) Ryan Bliss at #1 Arkansas (4/2/21 Dan Glevenyak at Jacksonville State (8th) (5/7/13) Steven Williams vs. Texas A&M (5/15/21) ats Edouard Julien vs. Alabama A5M/at UCF (2/20-22/19)

Rankin Woley vs. North Alabama/at Missouri (5/18-20/21)

Steven Williams at #20 CT & Alabama (4/13-16/21)

Trent Mummey (4/17-23/10)

Joseph Sanders (5/10-15/08) Mike Bianucci (5/2-9/08 Tim Lemons (4/6-10/85) Steven Williams at # 7 Georgia Tech (6/1/19) Cam Hill vs. Kentucky (3/26/21) Edouard Julien vs. BYU (G1 - 3/3/18) Steven Williams vs. Longwood (2/17/18) Dylan Ingram at #7 Mississippi St. (4/29/17)

Judd Ward [3B, 1B, HR, 2B] vs. Illinois-Chicago (G1 - 2/15/20)

Damon Haecker [5th inn.] vs. Jacksonvile St. (3/15/17 Bliss [1B, 1B] & Woley [2B, 1B] at #4 Ole Miss [8th] (3/21/21)

Justin Hargett vs. Davidson (Gm 2) [4th] (G1 - 3/3/10) Josh Hall vs. Alabama A&M (2/23/21) Anfernee Grier vs. Southern (2/26/16)

Rankin Woley vs. #18 Boston College (3/6/21) Dan Glevenyak at Alabama (4) (4/11/14)

20 vs. Wright State (2/29/20) 25 vs. Longwood (2/17/18) 33 vs. Alabama AGM (2/24/21)

5, vs. Little Rock (5th) (3/12/21) 6, at Missouri (8th) (5/20/21) 7, vs. Chicago State (3rd) (3/8/20) 8, at UAB (5th) (3/19/19) 9, at #4 Ole Miss (8th) (3/21/21) 14, vs. Alabama A&M (4th) (2/24/21) 11, vs. Furman (5th) (2/12/00) vs. Coppin State (3/18/14)

> 16, vs. North Alabama (5/18/21) 27, vs. Alabama A&M (2/24/21)

3, vs. Northeastern (6th) (G1 - 3/10/18) 3, at Missouri (5/20/21) 6, vs. Texas A&M (5/15/21) 7, vs. Mississippi State (5/8/10) R. Woley & S. Williams vs. Samford (3rd) (4/20/21)

R. Bliss, T. Miller & R. Woley vs. Texas A&M (1st) (5/15/21)

5, vs. North Alabama (5/18/21) 6, vs. Jacksonville State (4/21/21) 7, vs. Chicago State (3/8/20) 8, vs. BYU (G1 - 3/3/18) 11, vs. Alabama A&M (2/24/21)

5, vs. Bethune-Cookman (5/6/14) 6, vs. #21 Tennessee (3/17/19) 7, vs. Presbyterian (5/8/12) 8, vs. Alcorn State (2/22/12)

11, vs. Alabama A&M (2/24/21) vs. Belmont (3/11/12) PITCHING SUPERLATIVES

INDIVIDUAL Nine-inning no-hitter Casev Mize vs. Northeasterm (3/9/18) (combined)

Mike Mueller [2.0], Lee Carter [1.0],
Brandon Channell [1.0], Reid Price [1.0], Andrew Skinner [1.0], Arnold
Hughey [1.0], Ken Clayton [1.0], Cory Dueitt [0.2], Sean Jones [0.1] Nine-inning no-hitter (combined) vs. UAB (3/19/02)

Seven-inning no-hitter Jason Johnson vs. LaGrange College (4/30/91)

Nine-inning perfect game Seven-inning perfect game Eric Brandon vs. Murray State (3/2/02) Jason Johnson vs. LaGrange College (4/30/91)

Nine-inning one-hitter (individual) Nine-inning one-hitter (combined) Keegan Thompson vs. Presbyterian (3/1/14) Tanner Burns [7.0], Cody Greenhill [2.0] vs. Chicago State (3/6/20) Kevin Davis [3.2], Jacob Milliman [1.1], vs. Radford (2/22/15) Five-inning one-hitter

Tanner Burns [9.0] vs. Cincinnati (3/1/19) Nine-inning two-hitter

Complete game Jack Owen vs. UTSA (3/9/19) Jack Owen vs. UTSA (3/9/19) K. Thompson vs. Arkansas & LSU (4/4 & 4/11/15) Complete game shutout Consecutive complete games

10 by Tanner Burns vs. Chicago State (3/6/20) 11 by Bailey Horn vs. Chicago State (3/8/20) Struck out 10 batters Struck out 11 batters Struck out 12 batters Struck out 13 batters 12 by Casey Mize at Kentucky (3/23/18) 13 by Casey Mize vs. Texas A&M (3/16/18) Struck out 15 batters 15 by Tanner Burns vs. Cincinnati (3/1/19)

TEAM

Struck out 15+ batters

Struck out 20+ batters

Cody Greenhill [4], Carson Skipper [3], Garrett Wade [2] vs. #9 Arkansas (4/5/19) vs. Ga State, at Missouri (4/5/19)
ye games vs. Ga State, at Missouri (4/5-7/16)
3-0 at Missouri (5/21/21)
7-0 vs. Little Rock / 6-0 vs. Little Rock (3/12-13/21)
2-0 vs. UT Martin / 6-0 vs. UTSA / 5-0 vs. UTSA (3/6-9/19)
3-0 at Missouri (5/21/21)
he road 3-0 at Missouri (5/21/21)
5-0 and 4-0 at Miss. State (3/27-28/15)
te road 5-0 and 4-0 at Miss. State (3/27-28/15) Struck out 15 batters consecutive games Shut out an opponent Consecutive shutouts Three straight shutouts 2-0 vs.

Shut out an SEC opponent

Shut out an SEC opponent on the road Consecutive SEC shutouts

Consecutive SEC shutouts on the road 4-0 at #20 Georgia (4/29/21) vs. #24 Missouri (4/1/18) vs. #13 Arkansas (5/25/17) Was shut out Was held to one hit

FIELDING SUPERLATIVES

Was no hit

2 errors in a game 3 errors in a game 4 errors in a game

3 double plays turned in a game 4 double plays turned in a game 5 double plays turned in a game

Triple play (Auburn)
Triple play (Opponent)

Threw a runner out at HP to end game

Luke Jarvis vs. Presbyterian (3/11/17 Brett Burnham at Alabama (4/5/00) vs. Baylor (2/27/21)

Rankin Woley vs. Texas A&M (5/16/21)

at #1 Arkansas (4/3/21) never

15 (2/24-3/22/19)

15 (2/24-3/22/19)

9 (4/1-21/95)

5 (4/2-11/21)

21 (1964-66) 14 (1967/1995)

17 (2/7-3/5/97)

vs. Memphis (5/22/78) at Florida [4th] (3/15/08)

Will Holland vs. Presbyterian (3/12/17)

MISC. SUPERLATIVES Won 10 or more consecutive games Won 15 or more consecutive games Won 8 or more consecutive SEC games Lost 5 or more consecutive games

Home winning streak Road winning streak Season-opening winning streak

Extra-innings victory

Extra-innings loss

Swept a 3-game series Swept a road series Swept a road SEC series Swept a SEC series Swept a 4-game series Swent a doubleheader

Allowed 3 runs or fewer in a series Allowed 3 runs or fewer in a SEC series Allowed 4 runs or fewer in a series Allowed 4 runs or fewer in a SEC series Allowed 3 runs or fewer in a road series Allowed 3 runs or fewer in a SEC road series

Overcome a deficit of 7+ runs

Won a 1-0 game Lost a 1-0 game Walk-off win Walk-off loss

2, vs. Chicago State (3/6-8/20) 3 vs. Miss. State (3/27-29/15) 3 vs. UTSA (3/8-9/19)

10-6, at #20 Georgia [14 inn] (4/30/21) 7-8, at Alabama [10 inn] (4/15/21)

4 vs. Georgia (4/23-25/15) 3 vs. Miss. State (3/27-29/15) 3 vs. Miss. State (3/27-29/15)

vs. Presbyterian (2/19-21/21)

at Alabama (4/20-21/18) at Alabama (4/20-21/18) vs. #21 Tennessee (3/15-17/19)

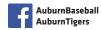
Illinois-Chicago (2/14-16/20)

Illinois-Chicago (2/15/20)

7 runs. [7-0, 12-8] vs. Florida A&M (2/22/17)

vs. Mercer (5/30/15) [NCAA Regional] vs. Ohio State (2/15/14)

> vs. LSU [9 inn.] (5/8/21) at Alabama [9 inn.] (4/17 /21)





3. three times

SEASON HIGHS

7, at Georgia (4/30)

HITTER PROFILES

9 • RYAN BLISS

ΙF

5, at MIZ (5/20)

SEASON HIGHS

OF

5-9 • 165 • JR • LaGrange, Ga. • Troup County

- Ranks top five in SEC in league games in eight offensive categories (AVG, SLG, R, H, 2B, HR, RBI, TB)
- His .362 AVG and 14 HR are the most by an Auburn SS in the same season since 1982

CAREER STATISTICS

YEAR	AVG	GP-GS	AB	R	н	2B	3B	HR	RBI	SB-A	
2019	.281	66-66	249	50	70	11	1	3	37	11-13	
2020	.377	18-18	77	21	29	7	2	2	17	5-7	
2021	.362	49-49	207	49	75	14	1	14	43	6-11	
TOTAL	.326	133-133	533	120	174	32	4	19	97	22-31	

CAREER HIGHS SEASON HIGHS At Bats: 7, at Georgia (4/30/21) 7, at Georgia (4/30) Runs: 4. vs. Georgia (5/11/19) 3. two times Hits: 4, three times 4, two times Doubles: 3, vs. LSU (5/6/21) 3, vs. LSU (5/6/21) HR: 2. two times 2 at Ole Miss (3/20)

BRAYTON BROWN

5-9 • 190 • SO • Selma, Ala. • Morgan Academy

CAREER STATISTICS

RBI: 5, at Missouri (5/20/21)

YEAR	AVG	GP-GS	AB	R	н	2B	3B	HR	RBI	SB-A	
2020	.267	14-7	30	6	8	2	0	1	4	0-0	
2021	.200	16-4	25	7	5	1	0	2	8	0-0	
TOTAL	.236	31-11	55	13	13	3	0	3	12	0-0	

CAREER HIGHS

At Bats: 5, vs. Alabama A&M (2/26/20)	3, three times
Runs: 3, vs. Oakland (2/19/20)	2, two times
Hits: 2, vs. AAMU (2/24/21)	2, vs. AAMU (2/24)
Doubles: 1, three times	1, vs. AAMU (2/24)
HR: 1, three times	1, two times
RBI: 3, at Ole Miss (3/21/21)	3, at Ole Miss (3/21)

17 • RYAN DYAL

6-0 • 190 • R-FR • Senoia, Ga. • East Coweta

Hit the first three HR of his Auburn career in a span of four games and 14 ABs from Apr. 30-May 7

CAREER STATISTICS

YEAR	AVG	GP-GS	AB	R	Н	2B	3B	HR	RBI	SB-A
2021	.188	30-22	69	18	13	2	0	3	7	1-1

SEASON HIGHS

At Bats: 5. two times Runs: 3. at Georgia (4/30) Hits: 2, at Georgia (4/30) Doubles: 1, two times HR: 1. three times RBI: 2, two times

47 • GARRETT FARQUHAR

5-11 • 185 • SR • Hoover, Ala. • Shelton State

• Has played in six of the last eight games and is 5-for-13 with two runs, one double and four RBI during the span

CAREER STATISTICS

YEAR	AVG	GP-GS	AB	R	н	2B	3B	HR	RBI	SB-A
2020	.263	13-10	38	15	10	2	0	0	10	1-1
2021	.357	19-4	28	7	10	3	0	0	5	1-1
TOTAL	.303	32-14	66	22	20	5	0	0	15	2-2
	2020 2021	2020 .263 2021 .357	2020 .263 13-10 2021 .357 19-4	2020 .263 13-10 38 2021 .357 19-4 28	2020 .263 13-10 38 15 2021 .357 19-4 28 7	2020 .263 13-10 38 15 10 2021 .357 19-4 28 7 10	2020 .263 13-10 38 15 10 2 2021 .357 19-4 28 7 10 3	2020 .263 13-10 38 15 10 2 0 2021 .357 19-4 28 7 10 3 0	2020 .263 13-10 38 15 10 2 0 0 2021 .357 19-4 28 7 10 3 0 0	YEAR AVG GP-US AB R H 2B 3B HR RBI 2020 2.63 13-10 38 15 10 2 0 0 1 2021 .357 19-4 28 7 10 3 0 0 5 TOTAL .303 32-14 66 22 20 5 0 0 15

CAREER HIGHS	SEASON HIGHS
At Bats: 5, two times	4, three times
Runs: 4, vs. AAMU (2/24)	4, vs. AAMU (2/24)
Hits: 3, vs. AAMU (2/24)	3, vs. AAMU (2/24)
Doubles: 2, vs. AAMU (2/24)	2, vs. AAMU (2/24)
RBI: 4, vs. UIC (2/16)	3, vs. UNA (5/18)

7 • COLE FOSTER

6-1 • 190 • FR • Plano, Texas • Plano Senior

CAREER STATISTICS

LAKE	EK 3	IAIISI	IC3							
YEAR	AVG	GP-GS	AB	R	Н	2B	3B	HR	RBI	SB-A
2021	.304	14-4	23	5	7	3	0	0	1	0-0

SEASON HIGHS

At Bats: 4, two times Runs: 3, vs. AAMU (2/23) Hits: 2, vs. AAMU (2/24) Doubles: 1, three times RBI: 1. vs. AAMU (2/23)

2 · IOSH HALL

0F

5-9 • 185 • R-SO • Homewood, Ala • Ole Miss

CARFER STATISTICS

YEAR	AVG	GP-GS	AB	R	Н	2B	3B	HR	RBI	SB-A
2021	.326	20-10	43	10	14	2	2	0	9	5-6

SEASON HIGHS

At Bats: 5, at Lipscomb (3/16) Runs: 3, vs. AAMU (2/23) Hits: 3, vs. AAMU (2/23) Doubles: 1. two times RBI: 3, vs. AAMU (2/23)

16 • CAM HILL

ΙF

6-3 • 1210 • FR • Madison, Ala • Bob Jones

- Went 2-for-4 with a double in the finale at Missouri
- Has started at DH in 30 games, including 19 of last 25

CAREER STATISTICS

YEAR	AVG	GP-GS	AB	R	Н	2B	3B	HR	RBI	SB-A
2021	.273	34-30	110	19	30	6	1	5	22	0-0

CAREER HIGHS

RBI: 4, vs. BC (3/7)

At Bats: 5, two times Runs: 4, at Missouri (5/20) Hits: 3, three times Doubles: 2, vs. Texas A&M (5/16)

5 • KASON HOWELL

0F

6-0 • 185 • JR • Argyle, Texas • Liberty Christian

- Went 3-for-5 with 3 R, 2 HR and 5 RBI in the series opener at Missouri - 2nd multi-HR game this season
- Didn't homer in his first 314 career at-bats and has hit eight HR in 124 at-bats since Mar. 16

CAREER STATISTICS

YEA	R AVO	GP-GS	AB	R	Н	2B	3B	HR	RBI	SB-A
2019	.262	63-63	225	31	59	10	0	0	28	14-16
2020	.359	11-10	39	8	14	7	0	0	6	0-0
2021	.264	51-50	174	29	46	12	0	8	30	8-13
TOT	AL .272	125-123	438	68	119	29	0	8	64	22-29

CAREER HIGHS

CAREER HIGHS	SEASON HIGHS
At Bats: 6, three times	6, two times
Runs: 3, three times	3, at MIZ (5/20)
Hits: 3, six times	3, three times
Doubles: 2, vs. UNA (5/18/21)	2, vs. UNA (5/18)
HR: 2, two times	2, two times
RBI: 5, at Missouri (5/20/21)	5, at MIZ (5/20)

28 • NATE LARUE

6-3 • 210 • SO • Mobile, Ala. • McGill-Toolen

• Is 3-for-8 with 3 R, 12B, 1 HR and 2 RBI in last two gms

CAREER STATISTICS

YEAR	AVG	GP-GS	AB	R	Н	2B	3B	HR	RBI	SB-A
2020	.294	8-3	17	6	5	1	0	0	2	0-0
2021	.233	15-9	30	7	7	2	0	2	5	0-0
TOTAL	.255	23-12	47	13	12	3	0	2	7	0-0

CAREER HIGHS	SEASON HIGHS
At Bats: 5, vs. UIC (2/15 - G1)	4, two times
Runs: 2, three times	2, two times
Hits: 2, two times	2, two times
Doubles: 1, three times	1, two times
HR: 1, two times	1, two times
RBI: 2, vs. PC (2/20/21)	2, vs. PC (2/20)

10 • TYLER MILLER

- 6-2 193 JR Spanish Fort, Ala. EMCC · Leads the league and ranks 6th in the NCAA in RBI
- Leads the league with 18 multi-RBI games
- His 61 RBI are the second most by an Auburn player in the last 11 seasons - Edouard Julien (69 in 2018)

CAREER STATISTICS

YEAR	AVG	GP-GS	AB	R	Н	2B	3B	HR	RBI	SB-A
2020	.229	12-9	35	9	8	0	1	0	5	0-0
2021	.319	50-50	204	38	65	10	1	16	61	3-4
TOTAL	.305	62-59	239	47	73	10	2	16	66	3-4

CAREER HIGHS

At Bats: 7, at Georgia (4/30/21) Runs: 3. three times Hits: 4, vs. TAMU (2/28/21) Doubles: 1, 10 times HR: 2 at Linscomh (3/16/21)

RBI: 6, vs. BC (3/6/21)

4, vs. TAMU (2/28) 1, 10 times 2 at Linscomh (3/16) 6, vs. BC (3/6)

19 • BRODY MOORE

ΙF

6-0 • 185 • JR • Oneonta, Ala. • Oneonta

- Started at 2B in all 30 SEC contests
- Ranked 3rd on the team with .294 avg in league games
- Has multiple hits in 4 of last 6 SEC games w/ AB

CAREER STATISTICS

YEAR	AVG	GP-GS	AB	R	Н	2B	3B	HR	RBI	SB-A
2019	.333	13-4	27	6	9	1	1	0	4	0-1
2020	.339	17-14	56	11	19	1	1	0	9	5-5
2021	.296	48-48	189	25	56	11	0	2	32	1-4
TOTAL	.309	78-66	272	42	84	13	2	2	45	6-10

CAREER HIGHS	SEASON HIGHS
At Bats: 6, two times	6, two times
Runs: 3, vs. PC (2/19/21)	3, vs. PC (2/19)
Hits: 4, two times	4, two times
Doubles: 2, vs. AAMU (2/24/21)	2, vs. AAMU (2/24)
HR: 1, two times	1, two times
RBI: 7, vs. AAMU (2/24/21)	7, vs. AAMU (2/24)

6 • BOBBY PEIRCE

OF

6-2 • 195 • R-SO • Scottsdale, Ariz. • S. Mountain

CAREER STATISTICS

YEAR	AVG	GP-GS	AB	R	Н	2B	3B	HR	RBI	SB-A
2021	.200	8-2	15	3	3	1	0	0	4	0-0

SEASON HIGHS

At Bats: 4, vs. AAMU (2/24) Runs: 3, vs. AAMU (2/24) Hits: 1, three times Doubles: 1, vs. AAMU (2/24) RBI: 2, vs. AAMU (2/24)

34 • JOHN SAMUEL SHENKER

6-3 • 250 • R-JR • Albany, Ga. • Colquitt County

- Also serves as the starting TE for Auburn football
- Hauled in nine catches for 97 yards in 11 games for Auburn football last fall

CAREER STATISTICS

YEAR	AVG	GP-GS	AB	R	Н	2B	3B	HR	RBI	SB-A
2020	.318	11-6	22	5	7	1	0	0	6	0-0
2021	.190	12-3	21	3	4	1	0	0	2	0-0
TOTAL	.256	23-9	43	8	11	2	Ω	0	8	0-0

CAREER HIGHS

C

At Bats: 5, vs. Wright State (2/29/20) Runs: 2, vs. UIC (2/16/20) Hits: 2. vs. UIC (2/16/20) Doubles: 1, two times RBI: 2. two times

SEASON HIGHS 4, two times

1, three times 1. four times 1. at Ole Miss (2/20) 1, two times

1 • JUDD WARD **OF**

6-1 • 195 • SR • Russellville, Ala. • Russellville

• Hit a game-tying HR in the 3rd inning vs. LSU on May 8, his fourth of the season and first since Apr. 3

CAREER STATISTICS

YEAR	AVG	GP-GS	AB	R	н	2B	3B	HR	RBI	SB-A
2018	.250	37-21	84	9	21	2	1	0	8	0-2
2019	.272	66-65	257	42	70	12	2	5	34	5-7
2020	.315	18-18	73	16	23	6	1	2	17	2-3
2021	.208	44-43	154	30	32	5	2	4	18	0-1
TOTAL	.257	165-147	568	97	146	25	6	11	77	7-13

CAREER HIGHS

At Bats: 7, vs. Arkansas (4/5/19) Runs: 4, two times Hits: 4. three times Doubles: 2, two times HR: 1. 11 times RBI: 7, vs. Alabama A&M (2/26)

SEASON HIGHS 5, 11 times

4, vs. PC (2/19) 4, vs. PC (2/19) 1. five times 1, four times 2, six times







8 • BRYSON WARE

IF/OF

6-2 • 195 • SO • Madison, Miss. • Pearl River

Replaced Steven Williams in RF and went 2-for-6 with a double and two run in final two games at Missouri

CAREER STATISTICS

YEAR	AVG	GP-GS	AB	R	Н	2B	3B	HR	RBI	SB-A
2021	.257	42-36	136	35	35	6	1	6	26	4-5

SEASON HIGHS

At Bats: 5. four times Runs: 6, vs. AAMU (2/24) Hits: 3, two times Doubles: 1. six times HR: 1, six times RBI: 4, two times

41 • STEVEN WILLIAMS

6-3 • 216 • SR • Albany, Ga. • Deerfield-Windsor

- Ended his season after being hit in the face with a pitch in the series opener at Missouri
- Ranks T-6th in program history with 36 career HR
- Ranks second among active SEC players in career hits (183), home runs (36) and RBI (135)

CAREER STATISTICS

YEAR	AVG	GP-GS	AB	R	Н	2B	3B	HR	RBI	SB-A
2018	.291	65-65	244	54	71	10	1	12	51	1-1
2019	.247	65-64	235	40	58	8	2	9	36	3-3
2020	.275	13-12	40	7	11	4	0	2	12	0-0
2021	.247	48-46	174	38	43	9	1	13	36	2-3
TOTAL	.264	191-187	693	139	183	31	4	36	135	6-7

CARFER HIGHS

At Bats: 6. three times Runs: 4, three times Hits: 4, four times Doubles: 2. two times HR: 2, vs. Texas A&M (5/15/21) RBI: 7, vs. Longwood (2/17/18)

SEASON HIGHS at Georgia (4/30) 3, vs. BC (3/6) 2, nine times

2. vs. AAMU (2/24) 2, vs. Texas A&M (5/15) 4. two times

4 • RANKIN WOLEY ΙF

6-0 • 210 • GR • Atlanta, Ga. • Chattahoochee Valley

- Is 14-for-28 with 9 R. 2 2B. 4 HR and 12 RBI in last 7
- Went 4-for-5 w/ a HR, 3 RBI in series opener at Mizzou
- Finished season 2nd on team with .325 avg in SEC play
- Named one of 10 finalists for the Senior CLASS Award

CAREER STATISTICS

YEAR	AVG	GP-G5	AB	ĸ	н	2B	3B	HK	KRI	SB-A	
2019	.277	64-64	256	36	71	17	1	3	45	2-2	
2020	.412	18-18	68	13	28	8	0	2	22	0-0	
2021	.321	49-49	193	36	62	12	0	10	31	1-1	
TOTAL	.311	131-131	517	85	161	37	1	15	98	3-3	

CAREER HIGHS

At Bats: 7. vs. Arkansas (4/5/19) Runs: 5, vs. BC (3/6/21) Hits: 4, two times Doubles: 2. four times HR: 1, 15 times **RBI:** 5, vs. UNA (5/18/21)

SEASON HIGHS 5. 13 times 5, vs. BC (3/6) 4, at MIZ (5/20) 1, 12 times 1. 10 times 5, vs. UNA (5/18)

PITCHER PROFILES

18 • MASON BARNETT

6-1 • 205 • SO • Cartersville, Ga. • Cartersville

CAREER STATISTICS

YEAR	ERA	W-L	G/S	ΙP	н	R	ER	ВВ	K	BAA	
2020	3.52	0-0	6/0	7.2	5	4	3	3	16	.192	
2021	5.40	2-4	16/6	40.0	39	28	24	21	43	.265	
TOTAL	5.10	2-4	22/6	47.2	44	32	27	24	59	.254	

CAREER HIGHS

Innings: 7.0, vs. Little Rock (3/13/21) Hits: 6, vs. Kentucky (3/27/21) Runs: 6. at Ole Miss (3/20/21) Earned Runs: 5, vs. Kentucky (3/27/21) Strikeouts: 9, vs. Little Rock (3/13/21) Walks: 5, at Arkansas (4/3/21) Pitches: 91, vs. Little Rock (3/13/21)

SEASON HIGHS

SEASON HIGHS

5. two times

RHP

SEASON HIGHS

RHP

7.0, vs. Little Rock (3/13) 6, vs. Kentucky (3/27) 6. at Ole Miss (3/20) 5, vs. Kentucky (3/27) 9, vs. Little Rock (3/13) 5. at Arkansas (4/3) 91. vs. Little Rock (3/13)

21 • TRACE BRIGHT RHP

6-4 • 185 • SO • Montgomery, Ala. • Trinity

- · Leads the team with four wins this season
- Pitched 3.1 scoreless innings in finale at Missouri

CARFFR STATISTICS

YEAR	ERA	W-L	G/S	ΙP	Н	R	ER	BB	K	BAA
2020	8.38	1-1	3/3	9.2	10	9	9	7	12	.278
2021	6.98	4-4	19/11	49.0	53	42	38	18	43	.276
TOTAL	7.21	5-5	22/14	58.2	63	51	47	25	55	.276

CAREER HIGHS

Innings: 6.0, vs. TAMU (2/28/21) 6.0, vs. TAMU (2/28) Hits: 5. three times Runs: 7, at Ole Miss (3/21/21) 7, at Ole Miss (3/20) Earned Runs: 7, at Ole Miss (3/21/21) 7, at Ole Miss (3/20) Strikeouts: 7, vs. AAMU (2/23/21) 7. vs. AAMU (2/23) 3. at Ole Miss (3/20) Walks: 3, three times Pitches: 85, vs. TAMU (2/28/21) 85, vs. TAMU (2/28)

40 • B. BURKHALTER

6-0 • 185 • SO • Dothan, Ala. • Northview

Struck out 4 of the 6 hatters in faced in finale at Missouri, matching a career high in the category

CAREER STATISTICS

YEAR	ERA	W-L	G/S	ΙP	Н	R	ER	BB	К	BAA
2020	2.08	0-0	4/0	4.1	6	1	1	3	3	.462
2021	1.71	1-0	17/0	21.0	14	5	4	16	30	.182
TOTAL	1.78	1-0	21/0	25.1	20	6	5	19	33	.222

CARFFR HIGHS

Innings: 2.1, two times	2.1, two times
Hits: 3, two times	3, vs. UNA (5/18)
Runs: 2, at Lipscomb (3/16/21)	2, at Lipscomb (3/16)
Earned Runs: 1, four times	1, three times
Strikeouts: 4, three times	4, three times
Walks: 2, three times	2, three times
Pitches: 48, vs UNA (5/18/21)	48, vs. UNA (5/18)

43 • RICHARD FITTS

6-3 • 215 • JR • Helena, Ala. • Helena

- Pitched a career high 8.0 scoreless in game two at MIZ
- Named the SEC Pitcher of the Week for his effort
- Retired first 14 hatters and faced one over minimum
- Is 1-0 with a 1.80 ERA in his last three starts

CAREER STATISTICS

YEAR	ERA	W-L	G/S	ΙP	н	R	ER	BB	K	BAA
2019	5.31	5-3	21/5	62.2	78	37	37	17	47	.305
2020	2.77	1-0	6/1	13.0	9	4	4	5	16	.200
2021	5.88	1-3	13/8	41.1	38	31	27	15	41	.241
TOTAL	5.23	7-64	10/14	117.0	125	72	68	37	104	.272

CAREER HIGHS

Innings: 8.0, at Missouri (5/21/21) Hits: 9, vs. Baylor (2/27/21) Runs: 7. vs. Baylor (2/27/21) Earned Runs: 6, two times Strikeouts: 8, vs. UNA (5/14/19) Walks: 3. five times Pitches: 112, at Missouri (5/21/21)

SEASON HIGHS

8.0, at MIZ (5/21) 9, vs. Baylor (2/27) 7. vs. Baylor (2/27) 6, vs. Baylor (2/27) 7, three times 3. two times 112, at MIZ (5/21)

18 • BROOKS FULLER

6-2 • 215 • JR • Auburn, Ala. • Auburn

- Pitched a scoreless inning with 2 K at Samford (5/12)
- · Recorded the final six outs in scoreless fashion vs. UNA

CAREER STATISTICS

YEAR	ERA	W-L	G/S	IP	н	R	ER	BB	K	BAA
2019	4.50	2-2	20/8	44.0	39	30	22	35	36	.239
2020	2.25	1-1	3/2	8.0	11	3	2	1	7	.333
2021	8.50	0-0	16/0	18.0	24	18	17	17	20	.316
TOTAL	5.27	3-3	39/10	70.0	74	51	41	53	63	.272

CAREER HIGHS

Innings: 6.0, at Texas A&M (4/13/19) Hits: 5. three times Runs: 5, vs. Baylor (2/27/21) Earned Runs: 5, vs. Baylor (2/27/21) Strikeouts: 6, vs. Ole Miss (4/20/19) Walks: 4. at South Carolina (3/30/19) Pitches: 93, at Texas A&M (4/13/19)

SEASON HIGHS

2.1, three times 5, vs. Baylor (2/27) 5, vs. Baylor (2/27) 5, vs. Baylor (2/27) 3, three times 3. two times 58. vs. Baylor (2/27)

23 • PEYTON GLAVINE

LHP

5-11 • 180 • R-JR • Alpharetta, Ga. • Blessed Trinity

- Has posted a 3.42 ERA in 13 relief appearances
- · Logged career highs in ERA, IP and K

CAREER STATISTICS

YEAR	ERA	W-L	G/S	ΙP	н	R	ER	BB	K	BAA
2018	27.00	0-0	5/0	3.0	10	9	9	2	5	.526
2019	5.62	1-0	9/0	8.0	10	5	5	8	12	.294
2021	5.14	1-2	15/2	28.0	23	17	16	9	27	.223
TOTAL	L 6.92	2-2	29/2	39.0	43	31	30	19	44	.276

CAREER HIGHS

Innings: 3.0, five times Hits: 5, vs. Northeastern (3/10/18) Runs: 6. vs. Northeastern (3/10/18) Earned Runs: 6, vs. Northeastern (3/10/18) Strikeouts: 5 two times Walks: 2. four times Pitches: 47, vs. Florida (4/25/21)

SEASON HIGHS

3.0, five times 4. two times 4. at Lipscomb (3/16) 4, at Lipscomb (3/16) 5. two times 2. two times 47, vs. Florida (4/25)

RHP 45 • IOSEPH GONZALEZ

6-4 • 215 • FR • Humacao, PR • Leadership CA

- Is 2-0 with a 2.75 ERA in his last nine appearances and 19.2 innnings pitched
- Has turned in a 3.12 ERA in 15 relief appearances
- Ranks 2nd on the team with 20 appearances

CAREER STATISTICS

YEAR	ERA	W-L	G/S	IΡ	н	R	ER	BB	K	BAA
2021	6.21	2-3	20/5	42.0	51	30	29	10	30	.295

SEASON HIGHS

Innings: 5.0, two times Hits: 8, vs. Kentucky (3/27) Runs: 9, vs. MSU (4/11) Earned Runs: 9, vs. MSU (4/11) Strikeouts: 7, at UAB (3/9) Walks: 5, at Arkansas (4/2) Pitches: 86, at Arkansas (4/2)

20 • CODY GREENHILL

RHP

6-4 • 216 • SR • Russellville, Ala. • Russellville

- Hasn't pitched since May 7 vs. LSU
- Ranks T-4th in program history with 20 career saves
- Was one of three SEC pitchers entering 2021 with a sub-3.00 career ERA and 100+ IP

CAREER STATISTICS

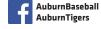
YEAR	ERA	W-L	G/5	IP	н	R	ER	BB	K	BAA
2018	2.30	6-3	21/0	58.2	53	17	15	19	55	.242
2019	3.45	2-3	28/0	57.1	53	27	22	18	44	.243
2020	0.00	0-0	4/0	12.2	5	0	0	1	17	.122
2021	3.35	3-0	12/8	48.1	39	22	18	14	42	.220
TOTAL	2.80	11-6	65/8	177.0	150	66	55	52	158	.229

CAREER HIGHS Innings: 7.0. two times

Hits: 7. two times Runs: 5, two times Earned Runs: 5, at MSU (3/24/19) Strikeouts: 6. two times Walks: 3. four times Pitches: 94, at Ole Miss (3/19/21)

SEASON HIGHS 7 Ω two times

7, vs. MSU (4/9) 5, at Alabama (4/15) 4. at Alabama (4/15) 6. vs. PC (2/19) 3, vs. OU (2/26) 94. at Ole Miss (3/19)





16 · CAM HILL

LHP

6-3 • 210 • FR • Madison, Ala. • Bob Jones

CAREER STATISTICS

IP H R ER BB K BAA YEAR ERA W-L G/S 2021 19.29 2-0 10/0 7.0 14 16 15 11 8 .438

SEASON HIGHS

Innings: 1.0, four times Hits: 4, vs. BC (3/7) Runs: 5, vs. BC (3/7) Earned Runs: 5, vs. BC (3/7) Strikeouts: 2, two times Walks: 3, at Ole Miss (3/21) Pitches: 30, vs. BC (3/7)

33 • WILL MORRISON

RHP

6-2 • 190 • R-SO • Cullman, Ala. • Cullman

- Has allowed a run in just five of 17 annearances.
- · Ranks 2nd on team with 13 appearances in SEC play
- Earned his first career save by striking out the last batter of the game vs. Florida (4/25)
- Earned his first career win in the 14-inning win at UGA

CAREER STATISTICS

YEAR	ERA	W-L	G/S	ΙP	Н	R	ER	BB	K	BAA
2019	4.56	0-0	24/0	25.2	24	13	13	11	15	.264
2021	2.79	1-0	17/0	19.1	17	7	6	9	14	.243
ΤΩΤΔΙ	3 80	1-0	41/N	45 N	41	20	19	20	29	255

CAREER HIGHS

SEASON HIGHS Innings: 3.0, two times 2.2, two times Hits: 4, two times 4, vs. Samford (4/20) Runs: 3, at GT (4/16/19) 3. vs. LSU (5/7) Earned Runs: 3, at GT (4/16/19) 3, vs. LSU (5/7) **Strikeouts:** 5, vs. AAMU (2/19/19) 2, two times Walks: 2. three times 2 two times Pitches: 54, vs. Texas A&M (5/15/21) 54. vs. Texas A&M (5/15)

26 • HAYDEN MULLINS LHP

6-0 • 185 • SO • Gallatin, Tenn. • Hendersonville

· Has been shut down for the remainder of the season

CAREER STATISTICS

YEAR	ERA	W-L	G/S	IP	Н	R	ER	BB	K	BAA
2020	3.68	1-0	5/0	7.1	4	3	3	6	10	.174
2021	2.38	2-0	7/0	11.1	10	4	3	4	19	.222
TOTAL	2.89	3-0	12/0	18.2	14	7	6	10	29	.206

CAREER HIGHS

SEASON HIGHS Innings: 4.0. at UAB (3/9/21) 4.0. at UAB (3/9) Hits: 3, vs. Little Rock (3/14/21) 3, vs. Little Rock (3/14) Runs: 3, vs. UCF (2/23) 2, vs. MSU (4/11) Earned Runs: 3, vs. UCF (2/23) 2. vs. MSU (4/11) Strikeouts: 8, at UAB (3/9/21) 8, at UAB (3/9) Walks: 3, vs. Wofford (3/11) 1. four times Pitches: 56, at UAB (3/9/21) 56, at UAB (3/9)

44 • JACK OWEN LHP

6-2 • 204 • SR • Aliso Viejo, Calif. • JSerra Catholic

- Didn't allow an earned run in 6.2 IP at Missouri
- Is 2-2 with a 3.41 ERA in his last six starts
- Struck out 35 and issued six walks in last 37.0 IP
- Was one of eight SEC pitchers entering 2021 with a sub-4.00 career ERA and 100+ IP

CAREER STATISTICS

YEAR	ERA	W-L	G/S	IP	Н	R	ER	BB	K	BAA
2018	5.97	2-2	14/7	34.2	43	24	23	16	35	.312
2019	2.75	4-2	14/10	68.2	64	22	21	14	59	.247
2020	3.43	3-1	4/4	21.0	17	10	8	5	25	.215
2021	4.84	2-4	10/8	48.1	55	28	26	10	42	.285
TOTAL	4.07	11-94	12/29	172.2	179	84	78	45	161	.268

CAREER HIGHS

SEASON HIGHS Innings: 9.0, vs. UTSA (3/9/19) 7.0, two times Hits: 9, three times 9, vs. MSU (4/10) 6, vs. MSU (4/10) Runs: 6. three times Earned Runs: 6, three times 6. vs. MSU (4/10) Strikeouts: 10, vs. Cincinnati (3/2/19) 8, at Alabama (4/16) Walks: 3. four times 2. two times Pitches: 110, vs. Florida (4/25/21) 110, vs. Florida (4/25)

29 • CARSON SKIPPER

LHP

6-3 • 210 • JR • Trussville, Ala. • Hewitt-Trussville · Has earned a win or save in his last four outings and is 2-0 with a 1.17 ERA and 12 K with 2 BB in 7.2 IP

CAREER STATISTICS

YEAR	ERA	W-L	G/S	IP	н	R	ER	BB	K	BAA
2019	7.46	3-3	17/8	35.0	45	33	29	23	38	.306
2020	1.00	0-0	7/0	9.0	5	1	1	3	12	.167
2021	4.15	2-2	18/0	26.0	26	14	12	8	31	.252
TOTAL	5.40	5-5	42/8	70.0	76	48	42	34	81	.271

CAREER HIGHS	SEASON HIGHS
Innings: 4.2, vs. UTSA (3/9/19)	3.0, two times
Hits: 5, four times	4, two times
Runs: 5, two times	3, two times
Earned Runs: 5, vs. Arkansas (4/5/19)	3, two times
Strikeouts: 8, vs. Alabama A&M (2/19/19)	4, two times
Walks: 4, at Georgia Tech (4/16/19)	3, vs. LSU (5/6)
Pitches: 78, vs. Arkansas (4/5/19)	50, vs Texas A&M (5/14)

36 • JACK SOKOL

RHP

6-4 • 192 • FR • New Albany, Ohio • New Albany

· Has made a trio of midweek starts and two relief appearances in SEC play

CAREER STATISTICS

IP H R ER BB K BAA YEAR ERA W-L G/S 2021 5.40 1-1 5/3 11.2 8 7 7 11

CAREER HIGHS

Innings: 4.0, vs. AAMU (2/24) Hits: 6, vs. UNA (5/18) Runs: 5, vs. UNA (5/18) Earned Runs: 5, vs. UNA (5/18) Strikeouts: 6, vs. AAMU (2/24) Walks: 4, vs. UNA (5/18) Pitches: 78 vs LINA (5/18)

32 • CARSON SWILLING

RHP

6-1 • 185 • FR • Smiths Station, Ala. • Smiths

- Earned his first career save in 2.0 IP at Alabama (4/16)
- Recorded the final 10 outs in the clinching win at UGA
- Tied for team lead with two saves in SEC play
- Posted a 2.81 ERA with 22 K and 6 BB in 16.0 IP and 12 appearances since Apr. 13

CADEED STATISTICS

CAKE	LK 3	M113	1103								
YEAR	ERA	W-L	G/S	ΙP	Н	R	ER	BB	K	BAA	
2021	3.34	1-2	21/0	29.2	28	15	11	14	33	.248	

CAREER HIGHS

Innings: 3.2, at Lipscomb (3/16) Hits: 5, at Georgia (5/1) Runs: 3. three times Earned Runs: 3, two times Strikeouts: 5, at Georgia (5/1) Walks: 3, two times Pitches: 67. at Georgia (5/1)

AUBURN IN THE NATIONAL AND SEC RANKINGS

(as of May 24)

TEAM

Double plays Home runs Slugging percentage	TOTAL 53 85 .490	NCAA 2 5 13	SEC 1 2 2
9 RYAN BLISS Total bases Hits	TOTAL 133 75	NCAA 12 16	SEC 2 5
10 TYLER MILLER RBI Home runs	TOTAL 61 16	NCAA 6 15	SEC 1 4

AUBURN PLAYERS IN SEC OVERALL

g RYAN BLISS Total bases Average Slugging Hits Doubles Home runs	TOTAL 133 .362 .643 75 14	SEC 2 5 5 7 7 8
10 TYLER MILLER RBI Home runs Total bases Slugging	TOTAL 61 16 125 .613	SEC 1 T4 5
41 STEVEN WILLIAMS Home runs	TOTAL	SEC T9

AUBURN PLAYERS IN SEC GAMES ONLY

g RYAN BLISS Total bases Hits Runs Doubles Average Slugging Home runs RBI On-base percentage	TOTAL 87 48 31 9 .366 .664 10 30 .429	SEC T1 2 2 T3 4 4 T4 T4 8
10 TYLER MILLER RBI Home runs	TOTAL 29 8	SEC T6 T9
41 STEVEN WILLIAMS Home runs	TOTAL 8	SEC T9



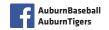


PITCHING CAREERS **MASON BARNETT'S CAREER APPEARANCES** 2020 - FRESHMAN YEAR Date Opp (Res.) 2/15 ILLINOIS-CHICAGO (W, 7-3) DEC OS IP H R ER BB SO HR - 1.0 4 0 27.00 32 2/19 OAKLAND (W, 17-1) 1.0 0 0 0 13.50 10 ALABAMA A&M (W, 10-0) 2 9.00 1.0 0 0 0 0 17 WRIGHT STATE (W, 6-0) 1.0 0 0 0 2 0 6.75 21 3/1 3/8 CHICAGO STATE (W, 9-0) - 1.0 1 0 0 Π 3 Π 5.40 19 3/10 GEORGIA TECH (L, 2-6) 2.2 Π 1 Π Π 5 Π 3.52 35 2021 - SOPHOMORE YEAR DEC QS IP H R ER BB SO HR Date *PRESBYTERIAN (W, 2-1 [10]) 4.0 3 0 0 0 0.00 4 vs. #25 Oklahoma (L, 3-4 [10]) -*#18 BOSTON COLLEGE (W, 16-1) W 2/26 - 1.1 2 1 n 1.69 42 5.1 2 3/6 1 N 3 Π 0.84 75 *LITTLE ROCK (W, 6-0) X 7.0 2 0 9 W 0.51 91 3/13 0 *at #4 Ole Miss (L, 5-6) 3/20 L 3.0 2.18 72 *KENTUCKY (L, 6-7) 3/27 5.1 3.46 at #1 Arkansas (W, 2-1) S 0 0 0 0 3.33 15 4/1 1.0 4/3 at #1 Arkanass (L, 5-6 [10]) 1.2 2 0 3.45 45 4/11 #4 MISSISSIPPI STATE (L, 10-19) - 2.0 4 2 2 1 3.82 33 4/17 at Alabama (L. 9-10) L 1.1 4 2 4.22 34 *JAX STATE (W, 8-7 [10]) Π 4/21 1.0 4.09 14 4/25 #10 FLORIDA (L, 4-6) 3.0 3.75 42 at #20 Georgia (L, 0-4) 4/29 1.0 4.14 24 5/6 LSU (L, 3-8) 1.0 2 1 1 0 2 n 4.26 18 TEXAS A&M (L. 9-11) 5/15 2.0 1 3 3 3 4.72 36 5/22 at Missouri (L. 6-7) 1 - 0.0 2 3 3 1 N Π 5.40 14 TRACE BRIGHT'S CAREER APPEARANCES *-Starter 2020 - FRESHMAN YEAR Opp (Res.) Date DEC QS IP H R ER BB SO HR ERA *OAKLAND (W. 17-1) - 3.0 2 1 1 1 6 - 4.2 3 4 4 3 6 2/19 3.00 59 *ALABAMA A&M (W, 12-6) 5.87 0 80 2/26 *WOFFORD (L, 3-4) - 2.0 5 4 4 3 0 0 8.38 50 3/11 2021 - SOPHOMORE YEAR NP DEC QS IP H R ER BB SO HR ERA Date Opp (Res.) PRESBYTERIAN (W, 14-3) 2/19 1.0 2 0 0 n Π 0.0028 *ALABAMA A&M (W, 18-2 [7]) W 4.0 2 2 2/23 1 0 0 1.80 55 *vs. Texas A&M (W, 6-1) W X 6.0 0.82 2/28 86 *#18 BOSTON COLLEGE (L, 9-11 [10]) -3/7 5.0 3 1.12 69 *LITTLE ROCK (L, 6-12) 3/14 4.1 3.54 74 3/21 *at #4 Ole Miss (L, 11-19) L 1.1 4 7 3 2 0 6.23 53 3/26 KENTUCKY (L, 6-8 [10]) - 3.0 5 4 4 6.93 58 at #1 Arkansas (L, 5-6) at #1 Arkansas (L, 5-6 [10]) - 1.0 7.71 4/2 3 3 3 24 4/3 - 0.2 0 0 7.86 L 11 #4 MISSISSIPPI STATE (L, 2-7) 4/10 3.1 7.28 38 *at #20 Georgia Tech (W, 7-3) W - 4.0 4/13 39 4/17 at Alabama (L, 9-10) - 1.2 2 2 2 7.13 38 4/20 *SAMFORD (W, 6-4) - 1.0 1 2 2 2 7.43 19 #10 FLORIDA (L. 2-4) 7.65 4/23 1.1 Π 32 7.71 W - 2.0 5/1 *at #20 Georgia (W, 9-7) 42 *LSU (L, 6-9) 1.1 0 0 7.68 5/7 20 at Samford (L, 1-6) 7.99 5/12 - 0.2 22 *TEXAS A&M (W, 5-4) 4.0 3 0 3 7.49 5/16 6 *at Missouri (L, 6-7) 3.1 5 0 0 0 2 Π 6.98 5/22 **BLAKE BURKHALTER'S CAREER APPEARANCES** 2020 - FRESHMAN YEAR DEC QS IP H R ER BB SO HR NP Date Opp (Res.) 1.0 1 0 0 ILLINOIS-CHICAGO (W, 7-3) - 1.0 1 U U 0 0.00 14 2/23 UCF (L. 2-12) 1 0 Π 4.50 20 ALABAMA ASM (W. 12-6) 2/26 - 1.1 1 0 0 Π 2.70 23 - 1.0 3/8 CHICAGO STATE (W. 9-0) 1 0 0 0 0 0 2.08 8 2021 - SOPHOMORE YEAR Date Opp (Res.) DEC QS IP H R ER BB SO HR PRESBYTERIAN (W, 6-1) 2/20 1.0 2 0 0 0 0.00 25 - 1.0 2 0 0 - 1.0 0 0 0 2/24 ALABAMA A&M (W, 33-0) Π 2 Π 0.00 19 vs. Texas A&M (W. 6-1) N 2/28 1.0 0 0 n Π 0.0011 #18 BOSTON COLLEGE (L,9-11 [10]) -0.00 3/7 2.1 0 0 0 3 35 3/13 LITTLE ROCK (W, 6-0) 2.0 0 0.00 34 at Lipscomb (W, 9-7) 3/16 0.2 1.12 25 3/20 at #4 Ole Miss (L, 5-6) 1.0 0 0 0 0 18 1.00 3/27 KENTUCKY (L, 6-7) - 1.2 1.69 22 at #1 Arkansas (L, 5-6) - 0.2 0 0 0 4/2 N 1.59 19 #4 MISSISSIPPI STATE (L, 10-19) -4/11 - 0.1 0 0 0 1.54 14 4/21 JAX STATE (W, 8-7 [10]) - 2.0 1.98 31 1 5/1 at #20 Georgia (W, 9-7) 1.0 21 LSU (L, 6-9) - 0.2 0 0 0 1.76 5/7 8 5/12 at Samford () - 1.0 1 1 7 n 2.20 27 TEXAS A&M (I . 9-11) 5/15 - 0.2 0 0 Π Π 1 2.12 8 NORTH ALABAMA (W, 14-6) 5/18 W 2.1 3 0 0 1.86 48 at Missouri (L, 6-7) 0 1.2 1 0 0 5/22 **RICHARD FITTS' CAREER APPEARANCES** *-Starter

MOREY EYAR 8:5) DEC OS IP H R ER BB SO HR R ER BB SO HR SO NA
SEN DEC QS IP H R ER BB SO HR ERA NP
MAN YEAR 25.) DEC OS IP H RER BB SO HR ERA NP 1A SOUTHERN (L, 5-7) AMA A6M (W, 10-2) 1.2 0 0 0 0 1 0 1.9.00 21 AMA A6M (W, 15-9) 1.2 0 0 0 0 1 0 1.59 14 RTIN (W, 15-9) 1.0 0 0 0 1 0 0 0 0.96 17 RTIN (W, 15-9) 1.0 0 0 0 1 0 0 0 0.96 17 RTIN (W, 15-9) 1.0 0 0 0 0 1 0 0 0.96 17 RNESSEE (W, 5-2) W - 3.2 2 1 1 2 3 0 1.38 63 RISSISSIPPI STATE (L, 2-15) 3.1 3 3 2 2 4 4 1 1 2.08 88 KANSAS (L, 6-9) 3.1 3 3 2 2 4 4 1 1 2.08 88 KANSAS (L, 6-9) 3.1 3 3 3 2 4 4 1 0 2.52 76 RVILLE STATE (L, 6-11) 0.0 0 1 1 2 0 0 2.28 15 TEWAS A6M (W, 7-0) W X 6.0 4 0 0 3 4 0 2.32 93 LE MISS (W, 6-5) 4.2 5 3 3 2 2 6 2 2.78 79 Vanderbilt (L, 5-9) L - 1.2 4 4 2 2 1 1 3 3.13 37 RGIA (L, 8-10) 0.2 0 0 0 0 1 0 3.29 4 H ALABAMA (W, 8-7) 1.0 1 1 1 1 1 1 0 4.15 16 LSU (W, 5-4) 0.1 0 0 0 0 0 0 0 0 0 4.50 17 LSU (L, 1-5) 1.0 1 1 1 1 1 0 4.50 17 LSU (L, 3-4) 0.1 0 0 0 0 0 0 0 0 0 0 0 0 0 0 0 0 0 0
PEC OS IP H R ER BBSO HR ERA NP S-CHICAGO (W, 14-0) MA ABM (W, 10-0) M - 4.0 5 0 0 0 3 0 0.00 34 MA ABM (W, 10-0) M - 4.0 5 0 0 0 3 0 0.00 34 MA ABM (W, 10-0) M - 4.0 5 0 0 0 3 0 0.00 36 MA ABM (W, 10-0) M - 4.0 5 0 0 0 3 0 0.00 36 MA ABM (W, 10-0) M - 4.0 5 0 0 0 0 3 0 0.00 36 MA ABM (W, 10-0) M - 4.0 5 0 0 0 0 3 0 0.00 36 MA ABM (W, 10-0) M - 4.0 5 0 0 0 0 3 0 0.00 36 MA BM (W, 10-0) M - 4.0 5 0 0 0 0 1 1 0 0.00 15 MA BM (W, 10-0) M - 4.0 5 0 0 0 0 0 1 0 0 0 14 M - 4.0 5 0 0 0 0 0 0 0 1 0 0 8.25 M - 4.0 5 0 0 0 0 0 0 0 0 0 0 0 0 0 0 0 0 0 0
25.) DEC 05 IP H RER BB 50 HR ERA NP (TERIAN (W, 14-3) 1.0 2 0 0 0 1 1 0 0.00 15 (TERIAN (W, 2-1 [10]) - 2.1 2 1 1 1 1 3 0 0.00 15 or (L, 6-12) 1.2 5 5 5 3 2 0 10.80 58 STON COLLEGE (L, 2-8) 1.2 5 5 5 5 3 2 0 10.80 58 STON COLLEGE (L, 2-8) 1.2 1 3 2 1 3 1 10.80 34 (W, 6-5) 0.0 1 3 3 2 0 0 14.85 17 ROCK (L, 6-12) 0.2 2 0 0 0 0 0 13.50 9 Ile Miss (L, 5-6) - 2.1 3 0 0 3 3 0 10.24 47 CKY (L, 4-6) - 2.1 3 0 0 3 3 0 10.24 47 CKY (L, 4-6) - 2.1 3 0 0 0 1 2 0 8.25 36 rkansas (L, 5-6) 1.0 2 1 0 0 1 0 0 8.25 5 SISSIPIPI STATE (L, 10-19) - 10 1 1 1 1 1 0 9.69 18 ATE (W, 8-7 [10]) 1.0 1 1 1 1 1 1 0 9.64 22 6-9) 0.1 0 0 0 0 0 0 0 9.42 4 AGM (L, 1-6) 0.0 0 0 0 0 0 0 0 8.80 16 AGM (L, 9-11) 0.0 0 0 0 1 0 0 7.79 22
ouri (W, 15-6) 0.2 2 2 2 2 1 0 8.50 30

W - 2.0 2 1 1 0 1 0 4.26

26



2019 - FRESHMAN YEAR

2/24 at UCF (W, 13-9)

Date

2/17

Opp (Res.) GEORGIA SOUTHERN (W, 4-3)

DEC QS IP H R ER BB SO HR

1 0 0

- 2.1 2



FRA

3.86 47


NP

3/5

UT MARTIN (W, 15-9)

						@AUBURNBASEBALL	
Date C 2/17 L 2/23 E 3/3 E 3/10 N 3/25 a 2019 - SC Date C	PEYTON GLAVIN RESHMAN YEAR Dpp (Res.) ONGWOOD (W, 25-1) BRYANT (W, 15-7) SYU (W, 9-5) NORTHEASTERN (W, 14-8) at #8 Kentucky (L, 13-3) OPHOMORE YEAR Dpp (Res.) JEORGIA SOUTHERN (L, 5-7)	- 1.0 0 - 1.0 0 - 0.2 4 - 0.0 5 - 0.1 1	R ER BB SO HR ERA 0 0 0 3 0 0.00 0 0 1 1 0 0.00 3 3 0 0 0 10.12	NP 3/12 15 3/2 26 3/3 18 4/5 19 4/5 9 4/11 4/2 NP 4/2 11 5/3	22 at #4 Mississippi State (W, 6-5) - - 2.0 44 at #4 Mississippi State (L, 15-20) L - 2.1 45 at South Carolina (W, 4-2) - - 1.1 41 at South Carolina (W, 7-5) - - 1.0 45 #9 ARKANSAS (W, 6-3) - - 1.0 5 #9 ARKANSAS (L, 6-9) - - 2.1 8 #17 OLE MISS (W, 7-0) - - 2.1 8 #17 OLE MISS (W, 6-5) W - 3.0 47 at #4 Vanderbilt (L, 5-9) - - 1.2	3 1 1 2 0 1 2.30 1 0 0 0 2 0 2.04 7 5 5 0 2 0 4.05 0 0 0 0 0 3.86 2 0 0 0 0 3.63 0 0 0 2 0 3.47 3 0 0 2 4 0 3.47 0 0 0 1 2 0 2.83 0 0 0 0 3 0 2.64 3 2 2 0 0 1 2.94 5 3 3 0 2 0 3.47	37 23 42 20 24 14 54 31 31 25 32
2/20 A 3/9 U 3/17 # 3/19 a 3/23 a 4/23 a 4/26 a 5/22 v	ALABAMA AGM (W, 10-2) JTSA (W, 8-3) #21 TENNESSEE (W, 5-3) It UAB (W, 13-5) It #4 Mississippi State (L, 2-15) It Jacksonville State (W, 14-2) It #4 Vanderbilt (L, 2-5) s. #2 Vanderbilt (L, 1-11) JNIOR YEAR	1.0 3 1.0 0 - 0.1 0 - 1.0 0 - 1.2 3 W - 1.2 1 - 0.0 1 - 0.2 2	0 0 2 2 0 0.00 0 0 0 2 0 0.00 0 0 1 0 0 0.00 1 1 1 2 0 1.59 0 0 1 2 0 1.23 1 1 2 0 0 2.45	35 5/4 12 5/11 8 5/11 14 5/2 34 5/2 29 6/2 18 6/8 22 6/11	HALABAMA (L, 6-7) L - 1.0 HY GEORGIA (W, 4-3) W - 4.0 HY GEORGIA (W, 5-4) - 5.1 HY S. #21 Tennessee (W, 5-3) - 0.2 HY S. #21 Tennessee (W, 5-3) L - 2.2 HY S. #31 LSU (L, 3-4) L - 3.0 HY S. #31 LSU (L, 3-4) L - 3.0 HY S. #31 LSU (L, 3-4) L - 3.0 HY S. #31 HY S. H	3 2 0 1 0 0 3.38 1 0 0 1 5 0 3.05 6 3 2 3 1 0 3.09 0 0 0 1 0 3.00 3 3 2 1 1 0 3.24 1 1 1 0 4 1 3.23 3 2 2 3 1 0 3.49	18 48 90 16 42 39 46 43
Date C 2/23 A 2/27 v 3/7 # 3/12 L 3/16 * 3/21 a	Opp (Res.) LABAMA A&M (W, 18-2 [7]) s. Baylor (L, 6-12) #18 BOSTON COLLEGE (L, 9-11 [1 ITTLE ROCK (W, 7-0) at Lipscomb (W, 9-7) it #4 Ole Miss (L, 11-19)	2.0 1 3.0 1 0]) L - 1.0 3 3.0 0 1.1 2 2.1 4	R ER BBSO HR ERA 0 0 0 1 0 0.00 0 0 0 2 0 0.00 2 2 1 0 1 3.00 0 0 0 5 0 2.00 4 4 2 1 0 5.23 3 3 1 2 1 6.39	19 <u>Dat</u> 31 2/1 ² 28 2/2 38 2/2 33 3/6 41	4 ILLÍNOIS-CHICAGO (W, 5-3) 4.0 - 11 UCF (L, 1-3) 3.2 - 3.0 - 3.0 - 3.0 - 3.0 - 3.0 - 2.0		NP 60 44 42 27
4/11 # 4/13 a 4/17 a 4/20 S 4/25 * 4/30 a 5/7 L	ENTUCKY (L, 6-8 [10]) *t #A MISSISSIPPI STATE (L, 10-19) *t #20 Georgia Tech (W, 7-3) *t Alabama (L, 9-10) *t ANDRORD (W, 6-4) #10 FLORIDA (L, 4-6) *t #20 Georgia (W, 10-6 [14]) SU (L, 6-9) *t Missouri (L, 6-7)	2.0 0 3.0 2 W - 2.0 2 3.0 4 3.0 0 L - 0.1 2 0.0 2		14 202 8 Dat 29 2/11; 38 2/2 33 3/1; 47 3/1; 41 3/2 20 4/1 17 4/9 4/1;	9 *PRESBYTERIAN (W, 14-3) W - 5.0 16 *vs. #25 Oklahoma (L, 3-4 [10]) 4.1 2 * LITTLE ROCK (W, 7-0) W - 5.0 9 *at #4 Ole Miss (L, 0-1) - 5.0 6 *KENTUCKY (L, 6-8 [10]) 5.0 *at #1 Arkansas (W, 2-1) W X 7.0 5 *#4 MISSISSIPPI STATE (L, 5-6) 6.0 5 *at Alabama (L, 7-8 [10]) - 3.2 5 SAMFORD (W, 6-4) S - 1.0	3 1 1 3 3 0 2.89 3 0 0 1 5 0 1.88 4 0 0 1 4 0 1.27 3 2 2 2 1 0 1.62 5 4 2 2 5 2 1.83 7 5 4 1 4 1 2.51 0 0 0 0 1 0 2.45	NP 73 72 58 94 75 90 95 64 15
Date C	RESHMAN YEAR Opp (Res.) PRESBYTERIAN (W, 6-1)	DEC QS IP H	R ER BB SO HR ERA	NP 4/2 12 5/7	30 at #20 Georgia (W, 10-6 [14]) 2.1	4 2 2 0 1 0 2.84 2 2 2 2 4 1 3.09 2 2 2 1 3 1 3.35	16 35 39
2/24 A	ALABAMA A&M (W, 33-0) /s. #25 Oklahoma (L, 3-4 [10])	1.0 0 1.1 4	0 0 0 2 0 0.00	11 25	CAM HILL'S CAREER APF		33
3/9 * 3/14 L 3/16 a 3/19 a 3/27 * 4/3 * 4/11 * 4/21 J 4/25 ‡ 4/30 a 5/1 a 5/7 L	*at UAB (W, 6-5) LITTLE ROCK (L, 6-12) at Lipscomb (W, 9-7) at #4 Ole Miss (L, 0-1) *KENTUCKY (L, 4-6) *at #1 Arkansas (L, 5-6 [10]) *#4 MISSISSIPPI STATE (L, 10-1 *at Alabama (L, 9-10) AX STATE (W, 8-7 [10]) #10 FLORIDA (W, 10-8 [7]) at #20 Georgia (W, 10-6 [14]) at #20 Georgia (W, 9-7) LSU (L, 6-9) at Samford (L, 1-6)	1.1 4 3.1 3 W - 2.2 3 1.0 2 2.2 3	1	12 Dat 17 2/2 16 2/2 71 3/7 86 3/1 44 3/2 29 3/2 55 4/1 43 4/2 16 5/1	21 - FRESHMAN YEAR DEC OS IP	H R ER BB SO HR ERA 0 0 0 0 0 2 0 0.00 1 1 1 1 1 1 2 0 4.50 4 5 5 0 0 0 20.25 3 4 4 1 1 0 0 30.00 2 3 2 3 0 0 36.00 0 0 0 0 1 0 27.00 1 1 1 2 1 0 27.00 0 0 0 1 0 21.94 2 1 1 0 1 0 19.89 1 1 1 3 3 1 0 19.29	NP 12 29 30 20 22 10 15 9 23 35
5/14 T 5/16 T	ΓΕΧΑS Α&M (W, 5-4) ΓΕΧΑS Α&M (W, 8-5)	W - 3.2 3	0 0 0 0 0 6.75	9 <u>202</u> 40 <u>Dat</u>	<u>21 - SOPHOMORE YEAR</u> te Opp (Res.) DEC QS IP	H R ER BB SO HR ERA	
5/22 a	et Missouri (L, 6-7)	1.0 2 LL'S CAREER API		14 4/2	21 JAX STATE (W, 8-7 [10]) 1.0 WILL MORRISON'S CAREER	1 1 1 0 1 1 9.00	17
Date C 2/16 Li 2/16 Li 2/16 Li 2/20 G 2/24 B 2/27 a 3/3 B 3/6 a 3/10 N 4/3 A 4/8 a 4/8 a 4/15 M 4/21 a 5/5 # 5/12 c 5/17 Li 5/19 Li 5/12 v: 5/25 v: 6/11 a 2019 - St 2019 - St	RESHMAN YEAR Dpp (Res.) ONGWOOD (W, 6-0) EORGIA STATE (W, 3-2) SRYANT (W, 13-4) It #15 South Alabama (W, 7-6) SYU (W, 9-5) It UAB (W, 11-8) ORTHEASTERN (L, 2-1) LABAMA A&M (W, 19-5) It #45 Arkansas (L, 5-4) AISSISSIPPI STATE (W, 7-5) It #16 Toida (W, 11-5) #17 VANDERBILT (W, 11-5) It #5 Ole Miss (L, 10-3) SU (W, 11-4) SU (W, 14-5) S. Kentucky (W, 4-3[11]) Is. #4 Ole Miss (L, 7-0) It #11 N.C. State (W, 15-7) Is. #1 Florida (W, 3-2) It #1 Florida (W, 3-2) OPHOMORE YEAR	DEC QS IP H 1.0 1 W - 3.1 0 2.0 3 2.0 0 3.1 5 2.0 1 L - 1.2 1 W - 4.1 5 2.0 2 W - 5.0 6 3.1 1 L - 4.2 3 W - 5.0 6 3.1 3 3.0 3 2.0 3 W - 3.0 3 2.0 3 W - 3.0 3 2.0 3 W - 4.1 6 W - 4.1 6	R ER BBSO HR ERA 0 0 1 0 0 0.00 0 0 3 4 0 0.00 0 0 0 4 0 0.00 1 1 0 0.00 1 1 1 0 0.00 1 1 1 0 0.00 1 1 1 0 0.00 0 0 1 4 0 0.77 0 0 0 3 0 0.66 0 0 1 4 0 0.49 1 1 2 1 0 0.86 2 2 0 5 0 1.42 0 0 1 4 0 1.32 2 2 2 3 0 1.67 0 0 2 3 0 1.51 1 1 1 3 1 1.56 0 0 0 2 0 1.45 3 1 1 3 1 1.59 0 0 0 2 0 1.49 2 2 0 2 2 1.76 3 3 2 5 1 2.11 1 1 1 1 1 1 2.16 1 1 0 0 1 2.30	NP	9 - FRESHMAN YEAR 10	H R ER BB SO HR ERA 2 2 2 0 0 0 54.00 1 0 0 1 5 0 7.71 1 1 1 1 0 0 1 1 6.23 1 0 0 1 1 0 5.40 2 1 1 0 0 0 0 0 4.91 0 1 1 1 1 0 0 6.14 2 0 0 1 1 0 0 6.14 2 0 0 1 1 0 0 5.29 4 2 2 1 1 0 5.29 4 2 2 1 1 0 5.40 0 0 0 0 0 0 4.30 0 0 0 0 0 0 4.30 0 0 0 0 0 0 0 4.30 0 0 0 0 0 0 0 5.51 2 1 1 1 0 0 5.54 2 0 0 0 0 0 0 0 4.32 1 0 0 0 0 0 0 5.51 2 1 1 1 0 0 5.54 2 0 0 0 0 0 0 0 4.95 1 0 0 0 0 0 0 4.75 1 0 0 0 1 1 0 4.75 0 0 0 0 0 1 0 4.30	NP 8 40 23 21 22 1 4 4 24 50 28 9 12 15 17 18 14 14 20 42 14 6 1 6
2/16 G 2/22 a 3/2 C 3/5 U 3/9 U 3/15 #	Dpp (Res.) iEORGIA SOUTHERN (L, 5-7) it UCF (W, 4-1) INCINNATI (W, 5-0) IT MARTIN (W, 15-9) ITSA (W, 8-3) ‡21 TENNESSEE (W, 2-0)	2.2 4 1.1 0 2.0 0	0 0 0 1 0 2.25 0 0 1 1 0 1.29 1 1 0 0 0 2.00 2 1 0 4 0 2.45	NP 34 202 18 Dat 27 3/2 15 3/2 36 4/11 26 4/1	11 at #4 Ole Miss (L, 11-19) 1.1 17 KENTUCKY (L, 4-6) 0.2 0 #4 MISSISSIPPI STATE (L, 2-7) - 0.1	H R ER BB SO HR ERA 1 0 0 0 1 0 0.00 0 0 0 1 1 0 0.00 0 0 0 1 1 0 0.00 0 0 0 1 1 0 0.00 0 0 0 0 1 0 0.00	NP 22 14 3 26

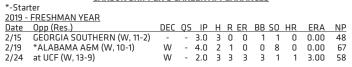


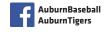


	2021 AUBURN BASEBA	LL G	A١	1E N	101	ΓE!	5					
4/13	at #20 Georgia Tech (W, 7-3)	_	_	0.2	0	0	0	0	0	0	0.00	8
4/17	at Alabama (L, 9-10)	_	-	0.1	0	0	0	0	1	0	0.00	4
4/20	SAMFORD (W, 6-4)	-	-	2.0	4	1	1	1	1	1	1.29	33
4/25	#10 FLORIDA (W, 10-8 [7])	S	-	0.1	0	0	0	0	1	0	1.23	4
4/29 4/30	at #20 Georgia (L, 0-4) at #20 Georgia (W, 10-6 [14])	W	-	2.0	1	0	0	0	1	0	0.96 0.75	22 43
5/6	LSU (L, 3-8)	-	_	0.2	1	0	0	0	0	0	0.73	6
5/7	LSU (L, 6-9)	-	-	1.1	2	3	3	1	0	0	2.57	29
5/12	at Samford (L, 1-6)	-	-	1.0		0	0	1	1	0	2.40	25
5/15	TEXAS A&M (L, 9-11)	-	-	2.2	3	1	1	2	2	0	2.55	54
5/18 5/20	NORTH ALABAMA (W, 14-6) at Missouri (W, 15-6)	-	-	0.1 0.1	0	0	0	0	1 0	0	2.50 2.45	3 2
5/22	at Missouri (L, 6-7)	_	-	1.0	1	1	1	1	1	0	2.79	21
2020 -	HAYDEN MULLII FRESHMAN YEAR	NS' C	ARI	EER /	APP	ĿΑ	RAN	ICES	!			
Date	Opp (Res.)	DEC	QS	IP.	Н	R	ER	ВВ	SO	HR	ERA	NP
2/16	ILLINOIS-CHICAGO (W, 14-0)	-	-	1.0	1	0	0	0	1	0	0.00	13
2/23	UCF (L, 2-12)	-	-	1.2		3	3	1	4	1	10.12	38
2/26 3/1	ALABAMA A&M (W, 12-6) WRIGHT STATE (W, 6-0)	W	-	1.1 0.2	0	0	0	0 2	2	0	6.75 5.79	14 18
3/11	WOFFORD (L, 3-4)	_	-	2.2	1	0	0	3	2	0	3.68	52
2021 - Date	SOPHOMORE YEAR Opp (Res.)	DEC	00	i IP	ш	D	ER	DD	cn	HR	ERA	NP
2/20	PRESBYTERIAN (W, 6-1)	W	- -	1.0	2	0	0	1	2	0	0.00	29
2/24	ALABAMA A&M (W, 33-0)	-	-	1.0	0	0	0	0	2	Ō	0.00	17
2/26	vs. #25 Oklahoma (L, 3-4 [10])	-	-	0.0	1	0	0	1	0	0	0.00	10
3/6	#18 BOSTON COLLEGE (W, 16-1)	-	-	2.0	0	0	0	1	4	0	0.00	31
3/9 3/14	at UAB (W, 6-5) LITTLE ROCK (L, 6-12)	W	-	4.0 3.0	2	1 1	0 1	0	8	0	0.00 0.82	56 34
4/11	#4 MISSISSIPPI STATE (L, 10-19)		_	0.1	2	2	2	1	0	0	2.38	18
•												
*-Star	JACK OWEN'S	CAR	LEE	RAP	PEA	RA	NCE	<u>.5</u>				
	FRESHMAN YEAR											
Date	Opp (Res.)	DEC	_				ER			HR	ERA	NP
2/17 3/3	LONGWOOD (W, 25-1)	-	-	1.0	1 2	1 0	1 0	2	1	0	9.00 2.25	29 33
3/13	BYU (W, 21-4) GEORGIA TECH (W, 12-7)	-	-	3.0	2	0	0	1	5	0	1.29	33 45
3/20	*at Georgia Tech (L, 6-4)	L	-	3.1	9	6	6	2	3	1	6.10	56
3/27	*vs. Alabama (W, 5-2)	W	-	4.0	1	0	0	2	4	0	4.40	73
4/1	#24 MISSOURI (L, 5-0)	-	-	1.0	1	0	0	0	1	0	4.11	18
4/3 4/7	ALABAMA A&M (W, 19-5) at #5 Arkansas (L, 13-2)	-	-	1.0	4	2	2 4	0	1 0	1 0	4.96 7.16	26 20
4/10	*at Samford (L 12-3)	L	_	1.0	5	4	4	0	0	1	8.83	23
4/24	*SAMFORD (W, 7-2)	W	-	5.1	6	2	2	0	5	0	7.54	77
5/8	*SOUTH ALABAMA (W, 10-4)	-	-	4.0	3	3	2	1	6	0	7.09	66
5/11 5/15	at #5 Ole Miss (L, 8-3)	-	-	1.0 4.1	1 5	0	0 1	0 2	1 6	0	6.83 6.19	10 93
5/22	*at Troy (L, 9-5) *vs. Kentucky (W, 4-3 [11])	-	_	2.2	2	1	1	3	1	1	5.97	43
<u>2019 -</u> Date	SOPHOMORE YEAR Opp (Res.)	DEC	nc	ΙP	ш	п	ED	BBS	n L	חר	ERA	NP
2/17	GEORGIA SOUTHERN (W, 4-3)	W		4.2	<u>Н</u> 4	0	0	2	4	0	0.00	67
2/23	at UCF (L, 1-6)	-	-	4.1	3	1	0	0	8	Ö	0.00	79
3/2	*CINCINNATI (W, 5-0)	W		7.0	3	0	0	0		0	0.00	88
3/9	*UTSA (W, 5-0)	W		9.0	4	0	0		7	0	0.00	98
3/16 4/20	*#21 TENNESSEE (W, 5-2) #17 OLE MISS (W, 6-5)	-	-	4.0 2.1	2 0	1 0	1 0	0 1	4 1	1 0	0.31 0.29	55 29
4/27	at #4 Vanderbilt (L. 5-9)	_	-	2.1	3	1	1	1	3	0	0.53	43
5/3	*ALABAMA (W, 5-1)	W	-	5.0	5	1	1	2	0	0	0.70	63
5/10	* #7 GEORGIA (L, 2-11)	Ļ	-	3.2	7	6	6	1	3	1	1.91	65
5/17 5/23	*at #20 LSU (L, 1-5) *vs. #17 LSU (L, 3-4)	L -	-	7.0 5.2	8 5	4 1	4 1	1 1	6 5	0	2.37 2.29	97 102
5/31	*vs. Coastal Carolina (W, 16-7)	-	-	3.2	6	2	2	1	4	1	2.45	86
6/8	*at #14 North Carolina (W, 11-7)	-		5.0	8	4	4	1	3	0	2.83	77
6/16	*vs. #6 Mississippi State (L, 4-5)	-	-	5.0	6	1	1	3	1	0	2.75	102
2020 -	JUNIOR YEAR											
Date		DEC	QS	ΙP	Н	R	ER	BBS	0 F	łR	ERA	NP
2/15	*ILLINOIS-CHICAGO (W, 18-1)	W	-	5.0	3	1	1	3	8	1	1.80	71
2/22	*UCF (L, 3-7)	L		5.0	1	3	2	1	5	1	2.70	62
2/29 3/7	*WRIGHT STATE (W, 20-6) *CHICAGO STATE (W, 16-2)	W		5.0 6.0	9 4	4 2	3 2	0 1	6 6	1 0	3.60 3.43	91 74
1/1	CHICAGO STATE (W, 10-2)	vv	^	0.0	4	2	2	'	U	U	J. 4 J	74
	SENIOR YEAR	556	~~			_		DD C			50.4	ND
Date	Opp (Res.) at #4 Ole Miss (L, 11-19)	DEC	ŲS	<u>IP</u> 0.1	<u>H</u> 4	<u>R</u> 5	<u> </u>	<u>BBS</u> 2	0 0		ERA oo oo	<u>NP</u> 23
3/21 3/27	KENTUCKY (L, 6-7)	L	-	2.0	3	1	1	0	1	0 !	99.00 23.14	31
4/2	*at #1 Arkansas (L, 5-6)	-	-	5.1	2	Ó	Ö	1	4	0	7.04	73
4/10	*#4 MISSISSIPPI STATE (L, 2-7)	L	-	3.2	9	6	6	1	2	2	9.53	71
4/16	*at Alabama (W, 5-4)			7.0	8	3	3	1	8	0	7.36	98
4/23 4/29	*#10 FLORIDA (L, 2-4) * at #20 Georgia (L, 0-4)	L		7.0 5.0	7 4	2	2	0 2	7 6	1 0	6.04 5.64	110 86
5/6	*LSU (L, 3-8)	L	-	6.1	7	4	4	1	4	0	5.65	92
5/14	*TEXAS A&M (W, 5-4)	-	-	5.0	7	3	3	1	3	1	5.62	79
5/20	*at Missouri (W, 15-6)	W	Χ	6.2	4	2	0	1	7	1	4.84	91

3/2 *CINCINNATI (W, 9-5) 3/6 UT MARTIN (W, 2-0) 3/9 *UTSA (W, 8-3) 3/17 *#21 TENNESSEE (W, 5-3) 3/23 *at #4 Mississippi State (L, 2-1 3/24 at #4 Mississippi State (L, 15-2 3/30 *at South Carolina (W, 7-5) 4/5 #9 ARKANSAS (W, 6-3) 4/5 #9 ARKANSAS (L, 6-9) 4/9 JACKSONVILLE STATE (L, 6-11) 4/16 *at #16 Georgia Tech (L, 6-11) 4/23 at Jacksonville State (W, 14-2) 4/25 at #4 Vanderbilt (L, 6-12) 5/7 *UAB (L, 4-6)			3.0 2.1 4.2 3.0 0.2 0.1 1.0 0.2 3.0 0.0 2.1 1.0 1.1 2.1	5 0 5 3 5 2 4 1 3 0 1 0 3 5	4 0 0 2 5 3 0 5 0 1 0 2 4	3 0 0 1 4 3 3 0 5 0 1 0 2 4	0 0 0 1 1 2 0 3 2 4 1 3 0	4 5 5 1 1 0 1 3 0 1 3	1 0 0 0 1 0 0 0 2 0 0 0	4.50 3.77 2.84 2.86 4.37 5.48 6.20 7.16 6.82 6.61 6.89 7.46	59 31 70 46 35 9 43 8 78 10 53 17 43 48
2020 - SOPHOMORE YEAR Date Opp (Res.)	DEC	os	ΙP	Н	R	ER	BBS	0 F	IR.	ERA	NP
2/15 ILLÍNOIS-CHICAGO (W, 7-3) 2/19 OAKLAND (W, 17-1) 2/22 UCF (L, 3-7) 2/25 ALABAMA A&M (W, 10-0) 2/28 WRIGHT STATE (W, 7-2) 3/8 CHICAGO STATE (W, 9-0) 3/10 GEORGIA TECH (L, 2-6)	- - - - - -	- - - - -	1.0 2.0 1.1 1.0 1.0 1.0	0 2 1 0 0 0	0 0 0 0 0 0	0 0 0 0 0 0	0 0 0 0 1 1	2 2 2 2 1 2	0 0 0 0 0 0 0 0	0.00 0.00 0.00 0.00 0.00 0.00 0.00	16 28 20 11 14 16 37
2021 - JUNIOR YEAR Date Opp (Res.)	DEC	05	IP	Н	R	ER	BB	50	HR	ERA	NP
2/20	- L L - - - W W S S	- - - - - - - - - - - - - - - - - - -	4.0 0.2 2.1 1.0	H 1 0 1	0 0 0 0 0 2 1 1 3 0 1 0 0 0 0 0 1 0 0 0 0 0 0 0 0 0	ER 0 0 2	0 0 0 0 0 0 0 0 0 0 0 1 1 0 0 0 1 1 0	1 0 3 1 1 0 2 2 2 2 2 2 1 4 4 4 3 1 1 5 6 6 6 6 6 7 7 7 8 7 8 7 8 7 8 7 8 7 8 7	0 0 0 0 0 0 0 0 0 1 1 0 0 0 0 0 0 0 0 0	0.00 0.00 0.00 0.00 0.00 2.08 2.53 3.09 5.11 4.72 4.20 4.79 4.56 4.32 4.15	NP 9 8 8 39 15 13 15 43 38 26 18 18 41 32 25 38 50 17 26
5/18 *NORTH ALABAMA (W, 14-6) CARSON SWILL	- INC:C	-	3.2	6	5 ne/	5	4 NCE	_ 0	1	5.40	78
2021 - FRESHMAN YEAR											
Date Opp (Res.) 2/19 PRESBYTERIAN (W, 14-3) 2/23 ALABAMA A&M (W, 18-2 [7]) 3/6 #18 BOSTON COLLEGE (W, 16-1 3/12 LITTLE ROCK (W, 7-0) 3/16 at Lipscomb (W, 9-7) 3/20 at #4 Ole Miss (L, 5-6) 3/27 KENTUCKY (L, 4-6) 4/2 at #1 Arkansas (L, 5-6) 4/11 #4 MISSISSIPPI STATE (L, 10-1 4/13 at #20 Georgia Tech (W, 7-3) 4/16 at Alabama (W, 5-4) 4/20 SAMFORD (W, 6-4) 4/23 #10 FLORIDA (L, 2-4) 4/25 #10 FLORIDA (L, 4-6) 4/30 at #20 Georgia (W, 10-6 [14]) 5/1 at #20 Georgia (W, 10-6 [14]) 5/1 TEXAS A&M (L, 9-11) 5/15 TEXAS A&M (L, 9-11) 5/20 at Missouri (W, 15-6) 5/22 at Missouri (W, 15-6)	- W - - L	OS	10 1.0 1.0 1.0 1.0 1.0 1.0 1.0 1.0 1.0 1	H 0 1 0 3 2 2 0 1 0 2 0 1 1 5 1 1 1 2 4	R 0 0 0 1 1 1 3 0 0 0 0 3 0 0 3 2	ER 0 0 0 0 1 1 1 3 0 0 0 0 0 3 0 0 0 2	BBB 0 0 0 1 1 0 0 1 1 1 2 2 3 3 0 0 0 0 2 3 0 0 0 0 0 0 0 0 0 0	50 1 2 1 1 2 3 0 0 1 3 3 2 0 1 0 5 1 1 4 1 4 1	HR 0 0 0 0 0 0 0 0 0 0 0 0 0 0 0 0 0 0 1	ERA 0.00 0.00 0.00 1.08 0.90 1.64 2.31 3.95 3.68 3.24 2.89 2.70 2.57 3.33 3.24 3.16 3.95 3.24 3.16 3.95 3.24 3.16 3.95 3.24 3.16 3.95 3.24 3.16 3.95 3.24 3.16 3.95 3.24 3.16 3.95 3.24 3.16 3.25 3.26 3	NP 11 15 40 10 42 45 16 14 40 16 38 27 10 14 10 67 15 51 22 51 23











SUPERLATIVES AND MISCELLANEOUS NOTES

STARTS BY	POSIT	ION
STARTING PITCH	FD	
Trace Bright	11	6-5
Cody Greenhill	8	3-5
Richard Fitts	8	5-3
lack Owen	8	3-5
Mason Barnett	6	4-2
Jospeh Gonzalez	5	1-4
Jack Sokol	3	2-1
Peyton Glavine	2	1-1
r cyton diavine	2	
CATCHER		
Ryan Dyal	22	12-10
Steven Williams	20	9-11
Nate LaRue	9	4-5
FIRST BASE		
Tyler Miller	47	21-26
J.S. Shenker	2	2-0
Bryson Ware	2	2-0
SECOND BASE		
Brody Moore	47	22-25
Garrett Farquhar	4	3-1
THIRD BASE		
Rankin Woley	46	21-25
Tyler Miller	2	2-0
,	-	2 0
SHORTSTOP Ryan Bliss	49	23-26
Cole Foster	49	23-26 1-0
	1	1-0 1-0
Brody Moore	ı	1-0
LEFT FIELD		
Judd Ward	42	20-22
Steven Williams	4	3-1
Josh Hall	3	2-1
Brayton Brown	2	1-1
CENTER FIELD		
Kason Howell	50	24-26
Josh Hall	1	1-0
RIGHT FIELD		
Bryson Ware	24	11-13
Steven Williams	20	10-10
Josh Hall	6	4-2
Bobby Peirce	1	0-1
,		
DESIGNATED HIT		14.10
Cam Hill Bryson Ware	30 10	14-16
Cole Foster		5-5 1.2
	3	1-2 1-1
Brayton Brown Steven Williams	2	
Tyler Miller	2 1	2-0 1-0
	1	
Bobby Peirce J.S. Shenker	1	0-1 0-1
J.S. Shenker Judd Ward	1	0-1 1-0
jauu vvalu	'	1-0

	2021 AUBURN & OPPONENT HIGHS					
TEAM BATTING	AUBURN	OPPONENT				
Runs in a game	33, vs. AAMU (2/24)	19, two times				
Runs in an inning	14, vs. AAMU [4th] (2/24)	10, MSU [1st] (4/11)				
Most Hits in a game	27, vs. AAMU (2/24)	17, MSU (4/11)				
Fewest Hits in a game	2, at Georgia (4/29)	2, LSU (5/8)				
Hits in an inning	8, two times	7, MSU [1st] (4/11)				
2B in a game	11, vs. AAMU (2/24)	4, two times				
3B in a game	2, vs. AAMU (2/24)	1, five times				
HR in a game	6, va. TAMU (5/15)	4, BC (3/5)				
SB in a game	4, vs. Texas A&M (2/28)	4, Kentucky (3/26)				
LOB in a game	12, vs. Baylor (2/27)	15, Oklahoma (2/26)				
K in a game	16, at Arkansas (4/1)	15, UAB (3/9)				
BB in a game	12, vs. AAMU (2/23)	12, Arkansas (4/3)				
TEAM PITCHING	AUBURN	OPPONENT				
K in a game	15, at UAB (3/9)	16, Arkansas (4/1)				
BB in a game	12, at Arkansas (4/3)	12, AAMU (2/23)				
Pitchers used	8, vs. MSU (4/11)	7, three times				
Total Quality Starts	9	11				
TEAM FIELDING	AUBURN	OPPONENT				
Errors in a game	2, 10 times	4, Texas A&M (5/16)				
DP turned in a game	4, at Arkansas (4/3)	3, two times				
	,	·				
IND. BATTING	AUBURN	OPPONENT				
Hits in a game	4, seven times	4, three times				
Runs in a game	6, Ware vs. AAMU (2/24)	4, James [MSU] (4/11)				
2B in a game	3, Bliss vs. LSU (5/6)	2, five times				
3B in a game	1, nine times	1, six times				
HR in a game	2, six times	2, four times				
RBI in a game	7, Moore vs. AAMU (2/24)	5, two times				
XBH in a game	3, four times	2, 16 times				
SB in a game	2, Hall vs. AAMU (2/23)	2, three times				
BB in a game	3, seven times	3, six times				
HBP in a game	2, Woley vs. BC (3/6)	4, Jordan [MSU] (4/11)				
K in a game Hitting Streak	4, two times 12, Woley (2/28-3/21)	4, three times				
Consec. G w/HR	3, Williams (4/13-16)	3, 21 times Allen, James [MSU] (4/9-10)				
Collsec. G W/ HR	5, Williallis (4/15-16)	Alleli, Jailles [MSU] (4/9-10)				
IND. PITCHING	AUBURN					
K by a starter	9, Barnett vs. LR (3/13)	13, Hoglund [OM] (3/19)				
K by a reliever	8, Mullins at UAB (3/9)	8, Kopps [AR] (4/1)				
BB by a starter	5, Gonzalez at AR (4/3)	5, Bohannon [UAB] (3/9)				
BB by a reliever	5, Barnett at AR (4/3)	5, Stewart [AAMU] (2/23)				
IP by a starter	8.0, Fitts at MIZ (5/21)	8.0, Hoglund [OM] (3/19)				
IP by a reliever	4.0, Mullins at UAB (3/9)	6.0, Godman [OU] (2/26)				
MISCELLANEOUS	AUBURN					
Biggest comeback win	4, vs. Florida (4/25)					
Biggest blown lead loss	8, vs. BC (3/7)					
Largest margin of victor	ry 33, vs. AAMU (2/24)					
Largest martin of defea	t 9, vs. Mississippi State (4/	11)				
Longest game, Time	4:35, vs. Kentucky (3/26)					
Longest game, Time (9						
Shortest game, Time (9						
Longest game, Innings	14, at Georgia (4/30)					
Largest crowd, Home	1,775, vs. LSU (5/8)					
Largest crowd, Road	10,304, at Ole Miss (3/20)					
Largest crowd, Neutral						
I						

STARTS B	Y ORDI	R
LEADOFF Ryan Bliss Judd Ward Josh Hall Kason Howell Steven Williams	35 10 2 2 2	14-21 7-3 2-0 1-1 1-1
ZND SPOT Tyler Miller Ryan Bliss Judd Ward Brody Moore Josh Hall	18 14 12 5 2	10-8 9-5 2-10 2-3 2-0
RD SPOT Rankin Woley Steven Williams Bryson Ware Tyler Miller Brody Moore	31 8 7 4	12-19 5-3 5-2 2-2 1-0
CLEANUP Steven Williams Rankin Woley Tyler Miller Cam Hill Brody Moore	22 17 10 1	13-9 11-6 0-10 1-0 1-0
sTH SPOT Brody Moore Tyler Miller Kason Howell Judd Ward Bryson Ware Steven Williams Cam Hill Rankin Woley	27 11 3 3 3 2 1	12-15 7-4 1-2 2-1 1-2 1-1 1-0 0-1
Bryson Ware Cam Hill Kason Howell Steven Williams Tyler Miller Judd Ward Brody Moore Brayton Brown Ryan Dyal Josh Hall	14 15 7 4 3 3 2 1 1	7-7 8-7 3-4 2-2 2-1 2-1 1-1 0-1 0-1
TH SPOT Kason Howell Cam Hill Steven Williams Bryson Ware Judd Ward Ryan Dyal Bobby Peirce Brayton Brown Tyler Miller Brody Moore J.S. Shenker	19 11 5 5 3 2 2 1 1	12-7 3-8 2-3 2-3 2-1 1-1 0-2 0-1 1-0 1-0
RTH SPOT Kason Howell Judd Ward Ryan Dyal Brody Moore Bryson Ware Nate LaRue Steven Williams Josh Hall Cam Hill Garrett Farquhar J.S. Shenker	11 10 7 6 5 3 3 2 2	3-8 5-5 5-2 4-2 2-3 2-1 0-3 2-0 1-1 1-0 0-1
gTH SPOT Ryan Dyal Kason Howell Nate LaRue Brody Moore Judd Ward Cole Foster Garrett Farquhar Josh Hall Brayton Brown Bryson Ware J.S. Shenker	12 8 6 5 4 3 2 2	6-6 4-4 2-4 2-3 3-2 2-2 2-1 1-2 1-1 1-1







PITCHING NOTES

2021 BULLPEN BY N	<u>UMBERS</u>
Total App	176
Saves/Opp	8/16
IR/IRS	113/45
BA Against	.271
ERA	5.37
SAV	/ES/OPP
Mason Barnett	
Mason Barnett	1/5
Mason Barnett Blake Burkhalter	1/5 0/1
Mason Barnett Blake Burkhalter Richard Fitts	1/5 0/1 1/3

Mason Barnett	1/5
Blake Burkhalter	0/1
Richard Fitts	1/3
Cody Greenhill	1/1
Will Morrison	1/1
Carson Skipper	2/2
Carson Swilling	2/3
INHERITED RUNNERS/SC	ORED

INHERITED RUNNERS/S	CORED
Mason Barnett	9/5
Trace Bright	4/2
Blake Burkhalter	14/3
Richard Fitts	2/1
Brooks Fuller	7/5
Peyton Glavine	3/2
Joseph Gonzalez	8/3
Cody Greenhill	2/1
Cam Hill	1/1
Will Morrison	20/5
Hayden Mullins	4/3
Carson Skipper	9/3
Jack Sokol	4/0
Carson Swilling	19/8
Seb Thomas	7/3
4CT DATTED EACED/DE	TIDED

1ST BATTER FACED/R	ETIRED
Mason Barnett	10/5
Trace Bright	8/5
Blake Burkhalter	17/13
Richard Fitts	5/2
Brooks Fuller	16/8
Peyton Glavine	13/7
Joseph Gonzalez	15/12
Cody Greenhill	4/2
Cam Hill	10/6
Nate LaRue	1/1
Will Morrison	17/12
Hayden Mullins	7/4
Jack Owen	2/1
Carson Skipper	18/13
Jack Sokol	2/1
Carson Swilling	21/12
Seb Thomas	10/7

	RELI	<u>EF ERA</u>
Jack Sokol		0.00
Blake Burkhalter		1.71
Hayden Mullins		2.38
Will Morrison		2.79
Joseph Gonzalez		3.12
Carson Swilling		3.34
Peyton Glavine		3.42
Carson Skipper		4.15
Seb Thomas		6.08
Richard Fitts		6.23
Brooks Fuller		8.50
Nate LaRue		9.00
Mason Barnett		9.42
Cody Greenhill		10.12
Trace Bright		10.66
Cam Hill		19.29
Jack Owen		23.14

2021 Auburn Baseball Team Game-by-Game for Auburn (as of May 22, 2021) Batting (All games)

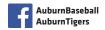
Date	Opponent	ab	r	h	rbi	2b	3b	hr	tb	hh	ibb	sb	CS	hbps	200	sf	adp	V	DO	а	Δ	lob	avo
Feb 19	PRESBYTERIAN	39	14	14	14	1	1	2	23	6	0	1	1	1	0	0	0	6	27	4	1	8	.359
Feb 20	PRESBYTERIAN	35	6	11	5	2	Ö	3	22	Ö	Ö	1	Ó	i	Õ	Ö	Ŏ	7	27	7	Ö	6	.338
Feb 21	PRESBYTERIAN	32	2	8	2	2	Õ	Õ	10	6	Õ	1	1	1	1	1	Õ	6	30	14	2	11	.311
Feb 23	ALABAMA A&M	32	18	14	16	2	1	3	27	12	Ö	2	Ö	1	Ö	2	Õ	7	21	8	2	11	.341
Feb 24	ALABAMA A&M	48	33	27	33	11	2	1	45	11	1	3	Ō	4	Ō	4	Ō	5	27	10	0	10	.398
Feb 26	vs OU	38	3	11	2	1	0	2	18	3	0	0	0	0	0	0	3	7	29	10	1	8	.379
Feb 27	vs Baylor	35	6	9	6	1	1	1	15	9	0	2	0	0	0	0	1	7	27	13	1	12	.363
Feb 28	vs Texas A&M	35	6	12	5	2	0	0	14	5	0	4	2	0	1	0	1	6	27	12	0	8	.361
Mar 05	BOSTON COLLEG	35	2	7	2	1	0	0	8	4	0	0	0	0	0	1	0	6	27	6	1	11	.343
Mar 06	BOSTON COLLEG	36	16	11	16	1	0	4	24	7	0	0	0	2	0	0	0	8	27	11	1	5	.340
Mar 07	BOSTON COLLEG	40	9	13	9	2	0	1	18	5	1	2	1	0	1	0	1	8	30	12	1	7	.338
Mar 09	at UAB	31	6	6	4	2	0	0	. 8	8	0	0	0	1	0	1	2	5	27	7	1	8	.328
Mar 12	LITTLE ROCK	30	7	8	6	1	0	2	15	4	0	1	0	0	1	0	2	7	27	8	0	4	.324
Mar 13	LITTLE ROCK	33	6	9	6	3	0	0	12	3	0	3	1	1	0	0	0	5	27	5	0	7	.321
Mar 14	LITTLE ROCK	38	6	13	6	1	0	2	20	1	0	0	0	0	0	1	1	6	27	6	1	/	.322
Mar 16	at Lipscomb	37	9	12	9	0	0	4	24	4	0	0	1	0	0	0	1	9	27	7	1	5	.322
*Mar 19	at Ole Miss	32	0	5	0	1	0	0	6	1	0	0	0	0	0	0	0	14	24	11	0	6	.314
*Mar 20 *Mar 21	at Ole Miss	38 41	5	11 15	5	2	0	3	21	3	0	0	0	1	0	0	0	12 10	24	6 10	1	8	.312
*Mar 26	at Ole Miss KENTUCKY	39	11	11	11	3	0	2	20	4	1	0	1	2	0	1	0	7	30	7	1	10	.314
*Mar 27	KENTUCKY	33	6	7	5	2	0	1	12	9	Ó	0	1	1	1	Ó	0	9	27	5	1	11	.309
*Mar 27	KENTUCKY	33	4	10	4	2	0	0	12	5	2	0	1	0	Ó	0	3	8	27	16	Ó	7	.309
*Apr 01	at Arkansas	34	2	8	2	0	Õ	1	11	2	0	1	Ö	Õ	1	1	Õ	16	27	11	Õ	9	.306
*Apr 02	at Arkansas	37	5	10	5	1	0	2	17	2	0	Ó	Ö	1	Ó	Ó	0	8	24	7	1	8	.304
*Apr 03	at Arkansas	32	5	4	5	Ö	Õ	2	10	4	Õ	1	Õ	Ö	1	Ô	1	3	28	14	1	2	.298
*Apr 09	MISSISSIPPI STAT	35	5	7	4	Ö	Ö	2	13	4	Ö	0	1	1	Ö	0	Ö	12	27	10	2	8	.294
*Apr 10	MISSISSIPPI STAT	33	2	7	2	1	Ō	1	11	Ó	Ō	Ō	Ó	Ó	Ō	Ō	Ō	10	27	10	1	4	.291
*Apr 11	MISSISSIPPI STAT	36	10	11	10	2	0	3	22	8	0	0	0	0	0	1	1	12	27	13	1	8	.292
Apr 13	at Georgia Tech	32	7	6	7	1	0	2	13	8	0	0	0	0	0	0	0	7	27	12	1	6	.289
*Apr 15	at Alabama	42	7	11	7	3	1	3	25	1	0	0	0	1	0	0	0	8	27	7	1	7	.288
*Apr 16	at Alabama	34	5	9	4	1	0	3	19	4	0	1	2	0	1	0	1	10	27	9	1	7	.287
*Apr 17	at Alabama	36	9	14	9	3	0	0	17	7	1	1	0	0	1	2	2	9	25	8	0	10	.290
Apr 20	SAMFORD	30	6	6	6	2	0	3	17	6	1	0	0	0	0	0	0	11	27	8	1	6	.288
Apr 21	JSU	38	8	12	7	6	1	1	23	8	0	1	0	0	1	0	0	9	30	11	2	11	.289
*Apr 23	FLORIDA	37	2	11	2	1	0	1	15	2	1	1	0	0	0	0	0	10	27	10	0	10	.289
*Apr 25	FLORIDA	33	10	13	9	2	0	3	24	2	0	0	0	1	0	0	0	4	21	9 12	1	8	.292
*Apr 25 *Apr 29	FLORIDA at Georgia	25 27	4	5	4	0	0	0	5	4	0	0	0	0	0	0	1	10	24	6	1	5	.290
*Apr 30	at Georgia	53	10	13	10	4	0	3	26	3	0	0	0	1	1	0	1	7	42	14	1	6	.284
*May 01	at Georgia	37	9	13	9	2	1	0	17	4	0	0	2	1	Ó	1	Ó	9	27	9	Ó	7	.286
*May 06	LSU	33	3	9	3	5	Ö	2	20	3	Õ	Õ	0	i	Õ	Ó	2	12	27	13	Ö	7	.285
*May 07	LSU	37	6	10	6	3	0	4	25	5	1	1	1	i	Õ	Õ	0	7	27	9	2	10	.285
*May 08	LSU	29	2	6	2	Õ	Õ	1	9	1	i	1	Ó	Ö	1	Õ	1	7	27	7	2	5	.284
May 12	at Samford	30	1	3	1	1	0	1	7	3	0	0	1	Ö	0	Ō	Ó	13	24	9	0	5	.280
*May 14	TEXAS A&M	28	5	7	5	1	0	2	14	3	0	0	0	2	2	1	1	8	27	9	0	7	.279
*May 15	TEXAS A&M	36	9	11	8	1	0	6	30	7	0	1	0	1	1	0	0	9	27	6	2	9	.280
*May 16	TEXAS A&M	34	8	9	6	2	0	0	11	9	1	1	0	2	0	0	1	5	27	8	2	13	.280
May 18	NORTH ALABAMA	40	14	16	14	5	1	3	32	2	0	0	0	0	0	0	1	13	27	14	0	4	.283
*May 20	at MIZZOU	41	15	14	15	4	0	3	27	8	0	2	0	2	0	1	0	11	27	9	2	10	.284
*May 21	at MIZZOU	30	3	4	2	1	0	1	8	3	0	0	0	1	0	0	2	8	27	7	0	4	.281
*May 22	at MIZZOU	36	6	12	4	4	0	0	16	1	0	0	1	0	1	2	0	1024	24	9	0	202	.282
Totals		1795	359	507	340	100	9	85	880	227	11	32	18	34	16	21	32	4231	300	475	44	383	.282

AUBURN STARTING PITCHER BREAKDOWN

Starter	GS	Quality Starts	Run Support	RS/ Start	Auburn Record
T. Bright	11	1	51	4.6	6-5
C. Greenhill	8	2	24	3.0	3-5
R. Fitts	8	2	13	1.6	5-3
J. Owen	8	3	26	3.3	3-5
M. Barnett	6	1	25	4.2	4-2
J. Gonzalez	5	0	14	2.8	1-4
J. Sokol	3	0	26	8.7	2-1
P. Glavine	2	0	2	1.0	1-1

Auburn Ov	erall Ran	kings	Auburn SEC-Only Rankings							
Category	Rank	No.	Category	Rank	No.					
ERA	13th	5.20	ERA	11th	5.96					
Орр ВА	11th	.260	Орр ВА	10th	.282					
Hits Allowed	8th	454	Hits Allowed	11th	296					
Walks	9th	193	Walks	6th	112					
Strikeouts	13th	443	Strikeouts	13th	265					

	AUBURN PITCHING BREAKDOWN																				
STARTERS	13-11	5.00	214.0	198	135	119	68	182	28	.247	HOME	15-14	5.04	259.0	253	165	145	96	265	35	.256
RELIEVERS	12-15	5.37	241.1	256	159	144	125	261	28	.271	ROAD	9-10	5.44	168.2	170	112	102	81	161	19	.261
TOTALS																					







HITTING NOTES

	1		Τ.		CANACC
20	<u> 21 N</u>	_			GAMES
		3	4	5+	Total
Ryan Bliss	20	4	2	-	26
Tyler Miller	11	8	1	-	20
Rankin Woley	14	3	1	-	18
Brody Moore	10	3	2	-	15
Kason Howell	10	3	-	-	13
Steven Williams	10	-	-	-	10
Cam Hill	7	3	-	-	10
Bryson Ware	7	2	-	-	9
Judd Ward	3	2	1	-	6
Josh Hall	4	1	-	-	5
Garrett Farguhar	3	1	-	-	4
Nate LaRue	2	-	-	-	2
Brayton Brown	1	-	-	-	1
Ryan Dyal	1	-	-	-	1
Cole Foster	1	-	-	-	1

CAREE	R٨	1UL	JI-	HIT	GAMES
	2	3	4	5+	Total
Ryan Bliss	44	10	3	-	57
Rankin Woley	35	9	2	-	46
Steven Williams	33	8	4	-	45
Judd Ward	23	10	3	-	36
Kason Howell	27	5	-	-	32
Brody Moore	16	5	2	-	23
Tyler Miller	11	8	1	-	20
Cam Hill	7	3	-	-	10
Bryson Ware	7	2	-	-	9
Garrett Farquhar	6	1	-	-	7
Josh Hall	4	1	-	-	5
Nate LaRue	2	-	-	-	2
Brayton Brown	1	-	-	-	1
Johnny Ceccoli	1	-	-	-	1
Ryan Óyal	1	-	-	-	1
Cole Foster	1	-	-	-	1
J.S. Shenker	1	-	-	-	1

20	21 M	IUL	JI-	RBI	GAMES
	2	3	4	5+	Total
Tyler Miller	10	5	2	1	18
Ryan Bliss	9	-	1	1	11
Steven Williams	7	1	2	-	10
Brody Moore	7	-	-	1	8
Kason Howell	2	4	-	1	7
Cam Hill	2	3	1	-	6
Judd Ward	6	-	-	-	6
Bryson Ware	4	-	2	-	6
Rankin Woley	2	1	1	1	5
Brayton Brown	2	1	-	-	3
Ryan Dyal	2	-	-	-	2
Josh Hall	1	1	-	-	2
Garrett Farquhar	-	1	-	-	1
Nate LaRue	1	-	-	-	1
Bobby Peirce	1	-	-	-	1

CAREE	RΜ	1UL	TI-	RBI	GAMES
	2	3	4	5+	Total
Steven Williams	21	10	4	2	37
Ryan Bliss	18	2	5	1	26
Rankin Woley	15	6	3	1	25
Judd Ward '	14	3	1	1	19
Tyler Miller	11	5	2	1	19
Brody Moore	10	-	-	1	11
Kason Howell	3	6	-	1	10
Cam Hill	2	3	1	-	6
Bryson Ware	4	-	2	-	6
Brayton Brown	2	1	-	-	3
Johnny Ceccoli	2	-	-	-	2
Ryan Dyal	2	-	-	-	2
Garrett Farquhar	1	1	1	-	3
Josh Hall	1	1	-	-	2
J.S. Shenker	2	-	-	-	2
Nate LaRue	1	-	-	-	1
Bobby Peirce	1	-	-	-	1

	CAF	REER STARTS
	Career	Consec.
Steven Williams	187	-
Judd Ward	147	3
Ryan Bliss	133	46
Rankin Woley	131	46
Kason Howelĺ	123	47
Brody Moore	66	3
Tyler Miller	59	49
Bryson Ware	36	2
Cam Hill	30	5
Ryan Dyal	22	-
Garrett Farquhar	14	-
Nate LaRue	12	1
Brayton Brown	11	-
Josh Hall	10	-
J.S. Shenker	9	-
Cole Foster	4	-
Johnny Ceccoli	2	-

TEAM NOTES

Auburn Overall SEC Rankings			Auburn S	EC-Only Ra	nkings	
	Category	Rank	No.	Category	Rank	No.
	Avg.	3rd	.282	Avg.	4th	.265
	Hits	8th	507	Hits	5th	279
	2B	3rd	100	2B	2nd	52
	HR	2nd	85	HR	1st	50
	BB	9th	227	BB	6th	112

	סם אוכ	.11 22/	DD		О	LII	112	
		2024 ALIPLIDI	N HOME	DIING				
No.	Plaver (#)	2021 AUBUR Opponent (Date			Out	s Inn.	Pitcl	her
1	Judd Ward (1)	Presbyterian (2/		1	2	2	Miles	
2	Rankin Woley (1)	Presbyterian (2/	(19)	2	2	7	Rorabeck	
3	Bryson Ware (1)	Presbyterian (2/		0	2	1	McDaniel	
4 5	Nate LaRue (1)	Presbyterian (2/	(20) (20)	0	0 2	7 7	Flood Flood	
6	Ryan Bliss (1) Judd Ward (2)	Presbyterian (2/ Alabama A&M (2/23)	0	Ó	1	Febus	(R)
7	Bryson Ware (2)	Alabama A&M (2/23)	ĭ	Ö	i	Febus	
8	Brayton Brown (1)	Alabama A&M (0	0	5	Torres	
9	Tyler Miller (1)	Alabama A&M (1	2	4	Baker	
10	Ryan Bliss (2)	Oklahoma (2/26		0	1	3	Olds	
11 12	Steven Williams (1)	Oklahoma (2/26	p)	0	2	3 8	Olds Miller	
13	Tyler Miller (2) Cam Hill (1)	Baylor (2/27) Boston College ((3/6)	3	2	1	Sheehan	
14	Steven Williams (2)	Boston College (1	1	4	Mancini	
15	Tyler Miller (3)	Boston College (2	2	5	West	
16	Rankin Woley (2)	Boston College (0	2	7	Lombardi	
17	Cam Hill (2)	Boston College (1	1	2	Vetrano	
18 19	Ryan Bliss (3)	Little Rock (3/12	<u>2)</u>	0	1	1	Funk	
20	Tyler Miller (4) Steven Williams (3)	Little Rock (3/12 Little Rock (3/14		2 0	2	5 3	Funk DeCooman	
21	Brody Moore (1)	Little Rock (3/14		1	i	9	Barkley	
22	Tyler Miller (5)	Lipscomb (3/16)		0	1	2	Bierman	
23	Kason Howell (1)	Lipscomb (3/16))	0	0	3	Bierman	
24	Tyler Miller (6)	Lipscomb (3/16)		2	2	3	Bierman	
25	Ryan Bliss (4)	Lipscomb (3/16)	1	0	0	5	Williams	
26 27	Ryan Bliss (5) Ryan Bliss (6)	Ole Miss (3/20)		0 0	0	3 7	McDaniel Miller	
28	Tyler Miller (7)	Ole Miss (3/20) Ole Miss (3/20)		Ö	2	7	Miller	
29	Brayton Brown (2)	Ole Miss (3/21)		2	2	8	Savell	
30	Tyler Miller (8)	Kentucky (3/26))	0	2	1	Miller	(R)
31	Cam Hill (3)	Kentucky (3/26)		0	1	9	Jones	
32	Kason Howell (2)	Kentucky (3/27)		1	1	6	Kammin	
33 34	Brody Moore (2) Ryan Bliss (7)	Arkansas (4/1) Arkansas (4/2)		0 0	1 0	3 1	Wicklander Vermillion	
35	Steven Williams (4)	Arkansas (4/2)		0	1	4	Pallette	
36	Judd Ward (3)	Arkansas (4/2) Arkansas (4/3)		1	Ö	1	Lockhart	
37	Tyler Miller (9)	Arkansas (4/3)		2	2	6	Monke	
38	Rankin Woley (3)	Miss State (4/9)		0	0	4	MacLeod	
39	Bryson Ware (3)	Miss State (4/9)		0	2	4	MacLeod	
40 41	Cam Hill (4) Ryan Bliss (8)	Miss State (4/10 Miss State (4/11		0 1	2	2 2	Bednar Fristoe	
42	Kason Howell (3)	Miss State (4/11		Ó	2	6	Harding	
43	Bryson Ware (4)	Miss State (4/11		1	ī	9	Hunt	
44	Bryson Ware (5)	Georgia Tech (4,		1	1	2	Grissom	
45	Steven Williams (5)	Georgia Tech (4,	/13)	1	2	6	Brown	
46	Steven Williams (6)	Alabama (4/15)		0	1	2	Ras	
47 48	Kason Howell (4) Kason Howell (5)	Alabama (4/15) Alabama (4/15)		1 0	2	4 8	Ras Freeman	
49	Tyler Miller (10)	Alabama (4/16)		0	1	1	Smith	
50	Bryson Ware (6)	Alabama (4/16)		1	2	2	Smith	
51	Steven Williams (7)	Alabama (4/16)		0	2	5	Smith	(R)
52	Tyler Miller (11)	Samford (4/20)		1	0	1	Cravey	
53 54	Rankin Woley (4)	Samfrod (4/20) Samford (4/20)		1 0	1	3 3	Cravey	
55	Steven Williams (8) Rankin Woley (5)	Jax State (4/21)		0	i	3	Cravey Magwood	
56	Ryan Bliss (9)	Florida (4/23)		1	2	7	Scott	
57	Tyler Miller (12)	Florida (4/25) Florida (4/25)		1	0	1	Mace	
58	Steven Williams (9)	Florida (4/25)		0	0	5	Mace	
59	Cam Hill (5)	Florida (4/25)		1	0	5	Leftwich	
60 61	Ryan Dyal (1) Ryan Bliss (10)	Georgia (4/30) Georgia (4/30)		0 1	0 1	5 14	Cannon Pasqua	
62	Rankin Woley (6)	Georgia (4/30)		Ö	2	14	Pasqua	
63	Steven Williams (10)			Ö	1	6	Marceaux	
64	Ryan Dyal (2)	LSU (5/6)		0	1	7	Marceaux	(R)
65	Tyler Miller (13)	LSU (5/7) LSU (5/7)		0	1	1	Labas	(R)
66 C7	Steven Williams (11)	LSU (5//)		0	2	1	Labas	
67 68	Ryan Bliss (11) Ryan Dyal (3)	LSU (5/7) LSU (5/7)		0 1	1	3 6	Labas Labas	
69	Judd Ward (4)	LSU (5/8)		Ö	2	3	Hilliard	
70	Kason Howell (6)	Samford (5/12)		Ö	Ō	8	Hurst	
71	Rankin Woley (7)	Texas A&M (5/1		0	2	1	Saenz	(L)
72	Ryan Bliss (12)	Texas A&M (5/1		0	2	3	Saenz	
73 74	Ryan Bliss (13) Tyler Miller (14)	Texas A&M (5/1		0	0	1 1	Weber	
74 75	Rankin Woley (8)	Texas A&M (5/1 Texas A&M (5/1		0	0	1	Weber Weber	
76	Steven Williams (12)	Texas A&M (5/1		0	1	3	Miller	
77	Tyler Miller (15)	Texas A&M (5/1	5)	Ö	i	4	Miller	
78	Steven Williams (13)	Texas A&M (5/1	5)	1	1	4	Miller	(R)
79	Tyler Miller (16)	North Alabama		1	0	4	Davidson	
80 81	Nate LaRue (2)	North Alabama		0 2	2	5 5	Davidson Davidson	
81 82	Rankin Woley (9) Rankin Woley (10)	North Alabama Missouri (5/20)	(01 (0)	0	0	3	Kush	
83	Kason Howell (7)	Missouri (5/20)		1	Ö	6	Veinbergs	
84	Kason Howell (8)	Missouri (5/20)		2	1	8	Simpson	(L)
85	Ryan Bliss (14)	Missouri (5/21)		1	2	5	Halvorsen	

	HITT	ING S	<u>TREAKS</u>
	Current	'21	Career
Ryan Bliss	4	8	10
Brayton Brown	-	2	3
Johnny Ceccoli	-	-	2
Ryan Dyal	-	4	4
Garrett Farquha	ar -	2	3
Cole Foster	-	3	3
Josh Hall	1	4	4
Cam Hill	1	4	4
Kason Howell	5	5	6
Nate LaRue	2	2	2
Tyler Miller	2	7	7
Brody Moore	1	8	8
Bobby Peirce	-	1	1
J.S. Shenker	-	3	4
Judd Ward	-	5	7
Bryson Ware	2	6	6
Steven William	s -	6	6
Rankin Woley	1	12	12

READ	HED B	ASE S	TREAKS
C	urrent	'21	Career
Ryan Bliss	7	18	28
Brayton Brown	-	4	4
Johnny Ceccoli	-	3	3
Ryan Dyal	5	12	12
Garrett Farquhar	-	2	4
Cole Foster	-	5	5
Josh Hall	1	5	5
Cam Hill	1	8	8
Kason Howell	5	17	17
Nate LaRue	3	3	3
Tyler Miller	6	15	15
Brody Moore	2	11	11
Bobby Peirce	-	1	1
J.S. Shenker	-	3	11
Judd Ward	-	7	18
Bryson Ware	2	6	6
Steven Williams	6	13	25
Rankin Woley	9	12	17

	<u>BUNT HITS</u>
Plaver	No.
Brody Moore	3
ludd Ward	3
losh Hall	2
Ryan Bliss	1
Kason Howell	
TOTAL	10

S	AC BUNTS
Plaver	
Kason Howell	5
Tyler Miller	2
Steven Williams	2
Ryan Bliss	1
Brayton Brown	1
Brayton Brown Ryan Dyal	1
Garrett Farguhar	1
Josh Hall	1
Judd Ward	
Rankin Woley	1
TOTAL	

	SAC FLIES
Player	No.
Tyler Miller	5
Josh Hall	3
Judd Ward	3
Rankin Woley	3
Bryson Ware	2
Ryan Bliss	1
Cám Hill	
Nate LaRue	1
Brody Moore	1
Steven Williams	1
TOTAL	18

OUTFIELD	ASSISTS
Player	No.
Kason Howell	4
Steven Williams	4
Judd Ward	2
Josh Hall	1
TOTAL	

	PINCH HITS
Plaver	No.
Cam Hill	2
Bobby Peirce	2
J.S. Shenker	2
Bryson Ware	2
Garrett Farguhar	1
Cole Foster	1
Josh Hall	1
TOTAL	11

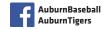






			AUBUR	N 2021 GA	ME-BY-GA	ME STARTI	ING LINEU	PS			
DATE	OPP	1	2	3	4	5	6	7	8	9	SP
2/19	Presbyterian	Ward	Bliss	Ware	Woley	Miller	Williams	Howell	Hall	Moore	Greenhill
2/20	Presbyterian	Ward	Bliss	Ware	Woley	Williams	Howell	Shenker	LaRue	Farquhar	Fitts
2/21	Presbyterian	Ward	Bliss	Ware	Woley	Miller	Williams	Howell	Hall	Moore	Barnett
2/23	Alabama A&M	Ward	Hall	Ware	Williams	Moore	Hill	Miller	LaRue	Foster	Bright
2/24	Alabama A&M	Ward	Hall	Ware	Williams	Moore	Miller	Howell	Dyal	Farquhar	Sokol
2/26	vs. Oklahoma	Ward	Bliss	Ware	Williams	Woley	Miller	Howell	Hill	Moore	Greenhill
2/27	vs. Baylor	Ward	Bliss	Ware	Woley	Miller	Howell	Peirce	LaRue	Moore	Fitts
2/28	vs. Texas A&M	Williams	Bliss	Moore	Woley	Ware	Miller	Howell	Dyal	Brown	Bright
3/5	Boston College	Williams	Bliss	Miller	Woley	Ware	Hall	Howell	Dyal	Moore	Fitts
3/6	Boston College	Howell	Bliss	Williams	Woley	Miller	Ware	Hill	Moore	Hall	Barnett
3/7	Boston College	Howell	Bliss	Williams	Woley	Miller	Ware	Hill	Moore	Hall	Bright
3/9	at UAB	Ward	Bliss	Williams	Woley	Miller	Ware	Moore	Dyal	Howell	Gonzalez
3/12	Little Rock	Ward	Bliss	Williams	Woley	Miller	Ware	Hill	Moore	Howell	Greenhill
3/13	Little Rock	Hall	Bliss	Williams	Woley	Miller	Ware	Hill	Moore	Howell	Barnett
3/14	Little Rock	Bliss	Moore	Williams	Woley	Miller	Brown	Hill	Howell	LaRue	Bright
3/16	Lipscomb	Hall	Bliss	Williams	Woley	Miller	Ware	Ward	Moore	Howell	Glavine
3/19	at Ole Miss*	Ward	Bliss	Williams	Woley	Miller	Ware	Hill	Moore	Howell	Greenhill
3/20	at Ole Miss*	Bliss	Ward	Woley	Miller	Moore	Williams	Hill	Howell	Hall	Barnett
3/21	at Ole Miss*	Bliss	Ward	Woley	Miller	Moore	Williams	Dyal	Howell	Foster	Bright
3/26	Kentucky*	Bliss	Ward	Woley	Miller	Moore	Ware	Brown	Williams	Howell	Greenhill
3/27	Kentucky*	Bliss	Moore	Woley	Miller	Howell	Ward	Peirce	Shenker	LaRue	Barnett
3/27	Kentucky*	Bliss	Ward	Woley	Miller	Williams	Moore	Hill	Howell	Dyal	Gonzalez
4/1	at Arkansas*	Bliss	Moore	Miller	Woley	Ward	Howell	Williams	Ware	LaRue	Greenhill
4/2	at Arkansas*	Bliss	Ward	Woley	Miller	Moore	Hill	Howell	Williams	Dyal	Owen
4/3	at Arkansas*	Bliss	Ward	Woley	Miller	Moore	Howell	Williams	Ware	LaRue	Gonzalez
4/9	Mississippi State*	Bliss	Ward	Woley	Miller	Moore	Ware	Williams	Howell	Dyal	Greenhill
4/10	Mississippi State*	Bliss	Ward	Woley	Miller	Moore	Hill	Ware	Williams	Howell	Owen
4/11	Mississippi State*	Bliss	Ward	Woley	Miller	Moore	Hill	Ware	Dyal	Howell	Gonzalez
4/13	at Georgia Tech	Bliss	Moore	Miller	Woley	Ward	Ware	Williams	Howell	Foster	Bright
4/16	at Alabama*	Bliss	Moore	Miller	Woley	Ward	Ware	Williams	Howell	Foster	Greenhill
4/17	at Alabama*	Bliss	Miller	Woley	Williams	Moore	Ward	Howell	Hill	Ware	Owen
4/18	at Alabama*	Bliss	Miller	Woley	Williams	Moore	Howell	Hill	Ware	Ward	Gonzalez
4/20	Samford	Bliss	Miller	Woley	Williams	Moore	Ward	Ware	Howell	Shenker	Bright
4/21	Jacksonville State	Bliss	Miller	Woley	Williams	Moore	Hill	Howell	Ward	Dyal	Barnett
4/23	Florida*	Bliss	Miller	Woley	Williams	Moore	Hill	Howell	Ward	Ware	Owen
4/24	Florida*	Bliss	Miller	Woley	Williams	Moore	Hill	Howell	Ward	Dyal	Fitts
4/25	Florida*	Bliss	Miller	Woley	Williams	Moore	Ware	Hill	Howell	Brown	Glavine
4/30	at Georgia*	Bliss	Miller	Woley	Williams	Moore	Ware	Hill	Howell	Ward	Owen
5/1	at Georgia*	Bliss	Miller	Woley	Williams	Moore	Hill	Howell	Ward	Dyal	Fitts
5/2	at Georgia*	Bliss	Miller	Woley	Williams	Moore	Ware	Howell	Dyal	Ward	Bright
5/6	LSU*	Bliss	Miller	Woley	Williams	Moore	Hill	Howell	Ward	Dyal	Owen
5/7	LSU*	Bliss	Miller	Woley	Williams	Moore	Hill	Howell	Ward	Dyal	Bright
5/8	LSU*	Bliss	Miller	Woley	Williams	Hill	Moore	Dyal	Howell	Ward	Fitts
5/11	at Samford	Bliss	Miller	Woley	Williams	Ware	Dyal	Howell	Ward	Farquhar	Sokol
5/14	Texas A&M*	Bliss	Miller	Woley	Williams	Moore	Hill	Howell	Dyal	Ward	Owen
5/15	Texas A&M*	Bliss	Miller	Woley	Williams	Moore	Howell	Ward	Ware	Dyal	Fitts
5/16	Texas A&M*	Bliss	Miller	Woley	Williams	Moore	Hill	Howell	Ward	Dyal	Bright
5/18	North Alabama	Bliss	Miller	Woley	Williams	Howell	Hill	Ware	Farquhar	LaRue	Sokol
5/20	at Missouri*	Bliss	Miller	Woley	Williams	Moore	Hill	Howell	Ward	Dyal	Owen
5/21	at Missouri*	Bliss	Miller	Woley	Hill	Moore	Howell	Ward	Ware	Dyal	Fitts
5/22	at Missouri*	Bliss	Miller	Woley	Moore	Howell	Hill	Ware	Ward	LaRue	Bright
5/25	vs. Ole Miss^										

^{* -} SEC Game





^{^ -} SEC Tournament



			AU	BURN 202	21 GAME-B	Y-GAME S	TARTERS				
DATE	OPP .	SP	С	1B	2B	зΒ	SS	LF	CF	RF	DH
2/19	Presbyterian	Greenhill	Williams	Miller	Moore	Woley	Bliss	Ward	Howell	Hall	Ware
2/20	Presbyterian	Fitts	LaRue	Shenker	Farquhar	Woley	Bliss	Ward	Howell	Ware	Williams
2/21	Presbyterian	Barnett	Williams	Miller	Moore	Woley	Bliss	Ward	Howell	Hall	Ware
2/23	Alabama A&M	Bright	LaRue	Ware	Moore	Miller	Foster	Ward	Hall	Williams	Hill
2/24	Alabama A&M	Sokol	Dyal	Ware	Farquhar	Miller	Moore	Ward	Howell	Hall	Williams
2/26	vs. Oklahoma	Greenhill	Williams	Miller	Moore	Woley	Bliss	Ward	Howell	Ware	Hill
2/27	vs. Baylor	Fitts	LaRue	Miller	Moore	Woley	Bliss	Ward	Howell	Ware	Peirce
2/28	vs. Texas A&M	Bright	Dyal	Miller	Moore	Woley	Bliss	Williams	Howell	Ware	Brown
3/5	Boston College	Fitts	Dyal	Miller	Moore	Woley	Bliss	Williams	Howell	Hall	Ware
3/6	Boston College	Barnett	Williams	Miller	Moore	Woley	Bliss	Hall	Howell	Ware	Hill
3/7	Boston College	Bright	Williams	Miller	Moore	Woley	Bliss	Hall	Howell	Ware	Hill
3/9	at UAB	Gonzalez	Dyal	Miller	Moore	Woley	Bliss	Williams	Howell	Ware	Ward
3/12	Little Rock	Greenhill	Williams	Miller	Moore	Woley	Bliss	Ward	Howell	Ware	Hill
3/13	Little Rock	Barnett	Williams	Miller	Moore	Woley	Bliss	Hall	Howell	Ware	Hill
3/14	Little Rock	Bright	LaRue	Miller	Moore	Woley	Bliss	Brown	Howell	Williams	Hill
3/16	Lipscomb	Glavine	Williams	Miller	Moore	Woley	Bliss	Ward	Howell	Hall	Ware
3/19	at Ole Miss*	Greenhill	Williams	Miller	Moore	Woley	Bliss	Ward	Howell	Ware	Hill
3/20	at Ole Miss*	Barnett	Williams	Miller	Moore	Woley	Bliss	Ward	Howell	Hall	Hill
3/21	at Ole Miss*	Bright	Dyal	Miller	Moore	Woley	Bliss	Ward	Howell	Williams	Foster
3/26	Kentucky*	Greenhill	Williams	Miller	Moore	Woley	Bliss	Ward	Howell	Ware	Brown
3/27	Kentucky*	Barnett	LaRue	Miller	Moore	Woley	Bliss	Ward	Howell	Peirce	Shenker
3/28	Kentucky*	Gonzalez	Dyal	Miller	Moore	Woley	Bliss	Ward	Howell	Williams	Hill
4/1	at Arkansas*	Greenhill	LaRue	Miller	Moore	Woley	Bliss	Ward	Howell	Williams	Ware
4/2	at Arkansas*	Owen	Dyal	Miller	Moore	Woley	Bliss	Ward	Howell	Williams	Hill
4/3	at Arkansas*	Gonzalez	LaRue	Miller	Moore	Woley	Bliss	Ward	Howell	Williams	Ware
4/9	Mississippi State*	Greenhill	Dyal	Miller	Moore	Woley	Bliss	Ward	Howell	Williams	Ware
4/10	Mississippi State*	Owen	Williams	Miller	Moore	Woley	Bliss	Ward	Howell	Ware	Hill
4/11	Mississippi State*	Gonzalez	Dyal	Miller	Moore	Woley	Bliss	Ward	Howell	Ware	Hill
4/13	at Georgia Tech	Bright	Williams	Miller	Moore	Woley	Bliss	Ward	Howell	Ware	Foster
4/16	at Alabama*	Greenhill	Williams	Miller	Moore	Woley	Bliss	Ward	Howell	Ware	Foster
4/17	at Alabama*	Owen	Williams	Miller	Moore	Woley	Bliss	Ward	Howell	Ware	Hill
4/18	at Alabama*	Gonzalez	Williams	Miller	Moore	Woley	Bliss	Ward	Howell	Ware	Hill
4/20	Samford	Bright	Williams	Shenker	Moore	Woley	Bliss	Ward	Howell	Ware	Miller
4/21	Jacksonville State	Barnett	Dyal	Miller	Moore	Woley	Bliss	Ward Ward	Howell	Williams	Hill Hill
4/23 4/24	Florida* Florida*	Owen Fitts	Williams	Miller Miller	Moore	Woley	Bliss Bliss	ward Ward	Howell Howell	Ware Williams	Hill
4/24	Florida*	Glavine	Dyal Williams	Miller	Moore Moore	Woley Woley	Bliss	Brown	Howell	Ware	Hill
4/25	at Georgia*	Owen	Williams	Miller	Moore	Woley	Bliss	Ward	Howell	Ware	Hill
5/1	at Georgia*	Fitts	Dyal	Miller	Moore	Woley	Bliss	Ward	Howell	Williams	Hill
5/2	at Georgia*	Bright	Dyal	Miller	Moore	Woley	Bliss	Ward	Howell	Williams	Ware
5/6	LSU*	Owen	Dyal	Miller	Moore	Woley	Bliss	Ward	Howell	Williams	Hill
5/7	LSU*	Bright	Dyal	Miller	Moore	Woley	Bliss	Ward	Howell	Williams	Hill
5/8	LSU*	Fitts	Dyal	Miller	Moore	Woley	Bliss	Ward	Howell	Williams	Hill
5/11	at Samford	Sokol	Dyal	Miller	Farquhar	Woley	Bliss	Ward	Howell	Williams	Ware
5/14	Texas A&M*	Owen	Dyal	Miller	Moore	Woley	Bliss	Ward	Howell	Williams	Hill
5/15	Texas A&M*	Fitts	Dyal	Miller	Moore	Woley	Bliss	Ward	Howell	Williams	Ware
5/16	Texas A&M*	Bright	Dyal	Miller	Moore	Woley	Bliss	Ward	Howell	Williams	Hill
5/18	North Alabama	Sokol	LaRue	Miller	Moore	Woley	Bliss	Williams	Howell	Ware	Hill
5/20	at Missouri*	Owen	Dyal	Miller	Moore	Woley	Bliss	Ward	Howell	Williams	Hill
5/21	at Missouri*	Fitts	Dyal	Miller	Moore	Woley	Bliss	Ward	Howell	Ware	Hill
5/22	at Missouri*	Bright	LaRue	Miller	Moore	Woley	Bliss	Ward	Howell	Ware	Hill
5/25	vs. Ole Miss^										·-
-,											





^{* -} SEC Game ^ - SEC Tournament



OVERALL STATS



2021 Auburn Baseball Overall Statistics for Auburn (as of May 22, 2021) (All games Sorted by Batting avg)



Record: 25-26 Home: 15-14 Away: 9-10 Neutral: 1-2 SEC: 10-20

Player	avg	gp-gs	ab	r	h	2b	3b	hr	rbi	tb	slg%	bb	hp	so	gdp	ob%	sf	sh	sb-att	ро	а	е	fld%
9 Bliss, Ryan	.362	49-49	207	49	75	14	1	14	43	133	.643	23	1	28	5	.427	1	1	6-11	48	127	8	.956
4 Woley, Rankin	.321	49-49	193	36	62	12	0	10	31	104	.539	24	6	43	1	.407	3	1	1-1	39	95	11	.924
10 Miller, Tyler	.319	50-50	204	38	65	10	1	16	61	125	.613	15	1	43	4	.360	5	2	3-4	380	11	1	.997
19 Moore, Brody	.296	48-48	189	25	56	11	0	2	32	73	.386	13	2	26	3	.346	1	0	1-4	74	126	4	.980
16 Hill, Cam	.273	34-30	110	19	30	6	1	5	22	53	.482	17	0	23	5	.367	1	0	0-0	0	2	0	1.000
5 Howell, Kason	.264	51-50	174	29	46	12	0	8	30	82	.471	26	8	38	0	.385	0	5	8-13	138	5	1	.993
8 Ware, Bryson	.257	42-36	136	35	35	6	1	6	26	61	.449	16	3	55	2	.344	2	0	4-5	59	1	0	1.000
41 Williams, Steven	.247	48-46	174	38	43	9	1	13	36	93	.534	28	2	49	3	.356	1	2	2-3	216	24	2	.992
1 Ward, Judd	.208	44-43	154	30	32	5	2	4	18	53	.344	20	4	36	3	.309	3	1	0-1	64	2	1	.985
47 Farquhar, Garrett	.357	19-4	28	7	10	3	0	0	5	13	.464	3	1	6	0	.438	0	1	1-1	8	15	1	.958
2 Hall, Josh	.326	20-10	43	10	14	2	2	0	9	20	.465	3	0	11	0	.347	3	1	5-6	25	1	1	.963
7 Foster, Cole	.304	14-4	23	5	7	3	0	0	1	10	.435	3	2	8	0	.429	0	0	0-0	3	8	1	.917
28 LaRue, Nate	.233	15-9	30	7	7	2	0	2	5	15	.500	5	0	8	1	.333	1	0	0-0	78	5	0	1.000
3 Brown, Brayton	.200	17-4	25	7	5	1	0	2	8	12	.480	4	1	11	1	.333	0	1	0-0	7	0	1	.875
6 Peirce, Bobby	.200	8-2	15	3	3	1	0	0	4	4	.267	1	1	5	1	.294	0	0	0-0	1	0	0	1.000
34 Shenker, John Sam	.190	12-3	21	3	4	1	0	0	2	5	.238	2	1	10	1	.292	0	0	0-0	24	1	0	1.000
17 Dyal, Ryan	.188	30-22	69	18	13	2	0	3	7	24	.348	24	1	23	2	.404	0	1	1-1	190	12	1	.995
Totals	.282	51	1795	359	507	100	9	85	340	880	.490	227	34	423	32	.370	21	16	32-50	1366	475	44	.977
Opponents	.260	51	1746	294	454	74	6	56	267	708	.405	193	47	443	42	.346	21	9	37-49	1354	429	52	.972

LOB - Team (383), Opp (356). DPs turned - Team (53), Opp (38). CI - Team (0), Opp (3). IBB - Team (11), Williams, S. 4, Miller, T. 3, Woley, R. 2, Hill, C. 1, Ward, J. 1, Opp (6). Picked off - Hill, C. 1, Hall, J. 1, Foster, C. 1, Moore, B. 1.

(All games Sorted by Earned run avg)

Player	era	w-l	app gs	сg	sho	sv	ip	h	r	er	bb	so	2b	3b	hr	b/avg	wp	hp	bk s	fa s	sha
20 Greenhill, Cody	3.35	3-0	12 8	0	0/1	1	48.1	39	22	18	14	42	6	0	7	.220	5	2	1	1	2
44 Owen, Jack	4.84	2-4	10 8	0	0/0	0	48.1	55	28	26	10	42	8	0	5	.285	3	5	1	2	0
18 Barnett, Mason	5.40	2-4	16 6	0	0/1	1	40.0	39	28	24	21	43	9	0	3	.265	4	8	1	5	2
43 Fitts, Richard	5.88	1-3	13 8	0	0/1	1	41.1	38	31	27	15	41	7	1	10	.241	1	0	0	3	0
45 Gonzalez, Joseph	6.21	2-3	20 5	0	0/1	0	42.0	51	30	29	10	30	8	1	2	.295	5	5	1	1	0
21 Bright, Trace	6.98	4-4	19 11	0	0/0	0	49.0	53	42	38	18	43	10	1	10	.276	0	4	0	1	0
40 Burkhalter, Blake	1.71	1-0	17 0	0	0/2	0	21.0	14	5	4	16	30	1	0	3	.182	4	3	0	0	0
26 Mullins, Hayden	2.38	2-0	7 0	0	0/1	0	11.1	10	4	3	4	19	0	0	0	.222	3	1	0	0	0
33 Morrison, Will	2.79	1-0	17 0	0	0/0	1	19.1	17	7	6	9	14	3	0	1	.243	1	3	0	2	1
32 Swilling, Carson	3.34	1-2	21 0	0	0/1	2	29.2	28	15	11	14	33	3	1	2	.248	5	4	0	1	1
29 Skipper, Carson	4.15	2-2	18 0	0	0/2	2	26.0	26	14	12	8	31	4	0	4	.252	5	3	0	1	0
23 Glavine, Peyton	5.14	1-2	15 2	0	0/1	0	28.0	23	17	16	9	27	5	0	4	.223	0	2	0	0	1
36 Sokol, Jack	5.40	1-1	5 3	0	0/1	0	11.2	8	7	7	11	9	5	0	1	.222	0	0	0	0	1
27 Thomas, Seb	6.08	0-1	10 0	0	0/1	0	13.1	13	9	9	6	10	2	0	1	.277	0	2	0	1	1
14 Fuller, Brooks	8.50	0-0	16 0	0	0/0	0	18.0	24	18	17	17	20	1	1	2	.316	7	3	0	2	0
28 LaRue, Nate	9.00	0-0	1 0	0	0/0	0	1.0	2	1	1	0	1	0	0	1	.500	0	0	0	0	0
16 Hill, Cam	19.29	2-0	10 0	0	0/0	0	7.0	14	16	15	11	8	2	1	0	.438	2	2	0	1	0
Totals	5.20	25-26	51 51	0	4/4	8	455.1	454	294	263	193	443	74	6	56	.260	45	47	4	21	9
Opponents	6.22	26-25	51 51	0	2/2	11	451.1	507	359	312	227	423	100	9	85	.282	58	34	4	21	16

PB - Team (9), Dyal, R. 4, Williams, S. 3, LaRue, N. 2, Opp (4). Pickoffs - Team (3), LaRue, N. 1, Gonzalez, J. 1, Burkhalter 1, Opp (4). SBA/ATT - Dyal, R. (22-25), Williams, S. (11-15), Fitts, R. (8-10), LaRue, N. (4-7), Gonzalez, J. (5-6), Sokol, J. (3-5), Owen, J. (4-5), Swilling, C. (4-5), Bright, T. (1-3), Greenhill, C (3-3), Barnett, M. (0-3), Glavine, P. (2-2), Morrison, W. (2-2), Mullins, H. (2-2), Burkhalter (2-2), Skipper, C. (1-1).





SEC STATS



2021 Auburn Baseball Conference statistics for Auburn (as of May 22, 2021) (SEC games only Sorted by Batting avg)



Record: 10-20 Home: 4-11 Away: 6-9 SEC: 10-20

Player	avg	gp-gs	ab	r	h	2b	3b	hr	rbi	tb	slg%	bb	hp	so	gdp	ob%	sf	sh	sb-att	ро	а	е	fld%
9 Bliss, Ryan	.366	30-30	131	31	48	9	0	10	30	87	.664	14	1	19	3	.429	1	0	3-6	28	80	5	.956
4 Woley, Rankin	.325	30-30	117	14	38	5	0	5	16	58	.496	15	3	22	1	.409	2	1	0-0	27	57	6	.933
19 Moore, Brody	.294	30-30	119	10	35	6	0	1	12	44	.370	5	2	20	0	.333	0	0	1-2	46	82	2	.985
10 Miller, Tyler	.262	30-30	122	17	32	7	0	8	29	63	.516	11	1	32	2	.321	3	2	1-2	248	4	0	1.000
5 Howell, Kason	.260	30-30	104	16	27	7	0	6	17	52	.500	10	6	26	0	.358	0	4	2-5	87	2	1	.989
16 Hill, Cam	.250	23-21	72	13	18	5	0	3	6	32	.444	11	0	15	5	.349	0	0	0-0	0	1	0	1.000
41 Williams, Steven	.232	27-26	99	19	23	3	1	8	16	52	.525	11	1	32	1	.315	0	2	2-3	116	13	2	.985
17 Dyal, Ryan	.213	21-16	47	14	10	1	0	3	7	20	.426	16	1	17	2	.422	0	0	0-0	129	10	1	.993
8 Ware, Bryson	.212	23-17	66	12	14	2	0	3	7	25	.379	6	1	30	1	.284	1	0	1-1	24	0	0	1.000
1 Ward, Judd	.185	30-29	108	16	20	3	1	2	11	31	.287	9	4	28	3	.270	1	1	0-1	45	1	1	.979
34 Shenker, John Sam	.375	4-1	8	1	3	1	0	0	1	4	.500	0	0	3	0	.375	0	0	0-0	4	0	0	1.000
6 Peirce, Bobby	.333	2-1	3	0	1	0	0	0	1	1	.333	0	0	0	0	.333	0	0	0-0	0	0	0	.000
7 Foster, Cole	.273	6-2	11	1	3	2	0	0	0	5	.455	0	1	4	0	.333	0	0	0-0	0	3	0	1.000
47 Farquhar, Garrett	.200	9-0	10	2	2	0	0	0	1	2	.200	0	0	1	0	.200	0	0	0-0	0	3	0	1.000
3 Brown, Brayton	.182	7-2	11	3	2	0	0	1	5	5	.455	1	1	5	1	.308	0	0	0-0	3	0	1	.750
28 LaRue, Nate	.154	7-4	13	3	2	1	0	0	2	3	.231	3	0	5	0	.294	1	0	0-0	29	1	0	1.000
2 Hall, Josh	.100	8-1	10	2	1	0	0	0	3	1	.100	0	0	6	0	.083	2	1	1-1	5	0	0	1.000
Totals	.265	30	1051	174	279	52	2	50	164	485	.461	112	22	265	19	.345	11	11	11-21	797	281	27	.976
Opponents	.282	30	1050	200	296	50	4	35	180	459	.437	117	34	248	24	.368	15	7	27-32	812	253	27	.975

LOB - Team (223), Opp (226). DPs turned - Team (30), Opp (23). CI - Team (0), Opp (2). IBB - Team (8), Miller, T. 3, Williams, S. 2, Woley, R. 2, Ward, J. 1, Opp (5). Picked off - Moore, B. 1, Hill, C. 1, Foster, C. 1.

(SEC games only Sorted by Earned run avg)

Player	era	w-l	app gs	cg	sho	sv	ip	h	r	er	bb	so	2b	3b	hr	b/avg	wp	hp	bk s	sfa s	sha
20 Greenhill, Cody	4.09	1-0	8 5	0	0/0	0	33.0	30	18	15	9	27	3	0	6	.242	3	1	0	1	2
44 Owen, Jack	4.84	2-4	10 8	0	0/0	0	48.1	55	28	26	10	42	8	0	5	.285	3	5	1	2	0
43 Fitts, Richard	5.40	1-1	9 5	0	0/1	0	25.0	21	18	15	10	28	5	1	4	.221	0	0	0	3	0
45 Gonzalez, Joseph	8.56	2-3	12 4	0	0/0	0	27.1	38	27	26	9	15	6	1	2	.330	5	5	0	1	0
21 Bright, Trace	9.39	1-3	11 5	0	0/0	0	23.0	33	27	24	12	21	8	1	5	.337	0	3	0	1	0
18 Barnett, Mason	9.70	0-4	11 2	0	0/0	1	21.1	30	26	23	13	25	8	0	3	.345	4	6	1	4	2
36 Sokol, Jack	0.00	0-0	2 0	0	0/0	0	1.2	0	0	0	1	1	0	0	0	.000	0	0	0	0	1
40 Burkhalter, Blake	1.17	0-0	8 0	0	0/0	0	7.2	3	1	1	7	11	0	0	1	.120	4	1	0	0	0
27 Thomas, Seb	2.45	0-0	2 0	0	0/0	0	3.2	2	1	1	2	1	0	0	0	.154	0	0	0	0	0
33 Morrison, Will	2.93	1-0	13 0	0	0/0	1	15.1	12	6	5	7	11	2	0	0	.218	0	3	0	1	1
32 Swilling, Carson	4.91	0-2	14 0	0	0/0	2	18.1	24	14	10	13	21	2	1	1	.324	5	4	0	1	1
29 Skipper, Carson	5.59	2-2	12 0	0	0/1	2	19.1	22	14	12	7	23	4	0	4	.278	5	3	0	1	0
23 Glavine, Peyton	5.93	0-1	8 1	0	0/0	0	13.2	14	10	9	5	14	3	0	3	.259	0	1	0	0	0
14 Fuller, Brooks	6.75	0-0	7 C	0	0/0	0	6.2	8	5	5	8	7	1	0	1	.296	3	1	0	0	0
16 Hill, Cam	18.00	0-0	2 0	0	0/0	0	1.0	2	3	2	3	1	0	0	0	.400	0	0	0	0	0
26 Mullins, Hayden	54.00	0-0	1 0	0	0/0	0	0.1	2	2	2	1	0	0	0	0	.667	2	1	0	0	0
Totals	5.96	10-20	30 30	0	1/1	6	265.2	296	200	176	117	248	50	4	35	.282	34	34	2	15	7
Opponents	5.05	20-10	30 30	0	2/2	10	270.2	279	174	152	112	265	52	2	50	.265	25	22	2	11	11

PB - Team (5), Dyal, R. 4, Williams, S. 1, Opp (2). Pickoffs - Team (1), Burkhalter 1, Opp (3). SBA/ATT - Dyal, R. (16-18), Williams, S. (10-11), Fitts, R. (7-8), Owen, J. (4-5), Gonzalez, J. (3-4), Swilling, C. (3-4), Greenhill, C (3-3), Morrison, W. (2-2), Glavine, P. (2-2), Bright, T. (1-2), LaRue, N. (1-2), Skipper, C. (1-1), Burkhalter (1-1).







2021 at OLE MISS



2021 Auburn Baseball Overall Statistics for Auburn (as of May 22, 2021) (at Ole Miss Sorted by Batting avg)



Record: 0-3 Home: 0-0 Away: 0-3 SEC: 0-3

Player	avg	gp-gs	ab	r	h	2b	3b	hr	rbi	tb	slg%	bb	hp	so	gdp	ob%	sf	sh	sb-att	ро	а	e fld%
4 Woley, Rankin	.538	3-3	13	1	7	2	0	0	1	9	.692	0	1	1	0	.571	0	0	0-0	3	3	0 1.000
9 Bliss, Ryan	.400	3-3	15	4	6	0	0	2	3	12	.800	0	0	2	0	.400	0	0	0-0	1	12	0 1.000
19 Moore, Brody	.400	3-3	10	2	4	0	0	0	0	4	.400	1	0	3	0	.455	0	0	0-0	5	9	0 1.000
10 Miller, Tyler	.308	3-3	13	2	4	1	0	1	4	8	.615	1	0	4	0	.357	0	0	0-0	26	0	0 1.000
1 Ward, Judd	.273	3-3	11	1	3	0	0	0	0	3	.273	0	0	3	0	.273	0	0	0-0	4	0	0 1.000
41 Williams, Steven	.000	3-3	11	0	0	0	0	0	0	0	.000	0	0	8	0	.000	0	0	0-0	15	2	0 1.000
5 Howell, Kason	.000	3-3	7	0	0	0	0	0	0	0	.000	1	1	2	0	.222	0	0	0-0	7	0	0 1.000
2 Hall, Josh	.000	2-1	5	1	0	0	0	0	2	0	.000	0	0	4	0	.000	1	0	0-0	3	0	0 1.000
17 Dyal, Ryan	.000	3-1	4	0	0	0	0	0	1	0	.000	2	0	1	1	.333	0	0	0-0	5	1	0 1.000
6 Peirce, Bobby	1.000	1-0	1	0	1	0	0	0	1	1	1.000	0	0	0	0	1.000	0	0	0-0	0	0	0 .000
34 Shenker, John Sam	.667	2-0	3	1	2	1	0	0	1	3	1.000	0	0	1	0	.667	0	0	0-0	0	0	0 .000
8 Ware, Bryson	.400	3-1	5	2	2	0	0	0	0	2	.400	0	0	3	0	.400	0	0	0-0	2	0	0 1.000
3 Brown, Brayton	.333	1-0	3	2	1	0	0	1	3	4	1.333	0	0	1	0	.333	0	0	0-0	1	0	1 .500
7 Foster, Cole	.250	1-1	4	0	1	0	0	0	0	1	.250	0	0	2	0	.250	0	0	0-0	0	0	0 .000
16 Hill, Cam	.000	2-2	5	0	0	0	0	0	0	0	.000	0	0	1	0	.000	0	0	0-0	0	0	0 .000
47 Farquhar, Garrett	.000	2-0	1	0	0	0	0	0	0	0	.000	0	0	0	0	.000	0	0	0-0	0	0	0 .000
Totals	.279	3	111	16	31	4	0	4	16	47	.423	5	2	36	1	.319	1	0	0-0	72	27	2 .980
Opponents	.310	3	100	26	31	8	0	2	24	45	.450	20	2	20	2	.431	1	0	1-1	81	14	1 .990

LOB - Team (22), Opp (25). DPs turned - Team (3), Opp (1). IBB - Team (0), Opp (1).

(at Ole Miss Sorted by Earned run avg)

Player	era	w-l	арр	js	сg	sho	sv	ip	h	r	er	bb	so	2b	3b	hr b/	avg	wp	hp	bk s	fa s	<u>sha</u>
20 Greenhill, Cody	0.00	0-0	1	1	0	0/0	0	7.0	4	0	0	1	4	1	0	0 .:	167	0	0	0	0	0
14 Fuller, Brooks	0.00	0-0	1	0	0	0/0	0	2.1	3	0	0	3	3	0	0	0 .:	333	1	0	0	0	0
23 Glavine, Peyton	11.57	0-0	1	0	0	0/0	0	2.1	4	3	3	1	2	2	0	1 .:	364	0	0	0	0	0
18 Barnett, Mason	12.00	0-1	1	1	0	0/0	0	3.0	5	6	4	2	4	3	0	0 .:	357	1	1	1	1	0
32 Swilling, Carson	0.00	0-0	1	0	0	0/0	0	1.2	2	0	0	1	3	0	0	0 .2	286	0	0	0	0	0
33 Morrison, Will	0.00	0-0	1	0	0	0/0	0	1.1	1	0	0	0	1	0	0	0 .2	200	0	0	0	0	0
40 Burkhalter, Blake	0.00	0-0	1	0	0	0/0	0	1.0	0	0	0	2	0	0	0	0 .0	000	1	0	0	0	0
36 Sokol, Jack	0.00	0-0	1	0	0	0/0	0	0.2	0	0	0	1	0	0	0	0 .0	000	0	0	0	0	0
27 Thomas, Seb	4.50	0-0	1	0	0	0/0	0	2.0	1	1	1	1	1	0	0	0 .:	143	0	0	0	0	0
45 Gonzalez, Joseph	9.00	0-1	1	0	0	0/0	0	1.0	1	1	1	0	0	0	0	1 .2	250	0	0	0	0	0
21 Bright, Trace	47.25	0-1	1	1	0	0/0	0	1.1	4	7	7	3	2	1	0	0 .!	500	0	0	0	0	0
44 Owen, Jack	99.00	0-0	1	0	0	0/0	0	0.1	4	5	5	2	0	1	0	0 .8	300	0	1	0	0	0
16 Hill, Cam	99.00	0-0	1	0	0	0/0	0	0.0	2	3	2	3	0	0	0	0 1.0	000	0	0	0	0	0
Totals	8.62	0-3	3	3	0	0/0	0	24.0	31	26	23	20	20	8	0	2	.310	3	2	1	1	0
Opponents	3.67	3-0	3	3	0	1/1	2	27.0	31	16	11	5	36	4	0	4	.279	2	2	0	1	0

PB - Team (0), Opp (1). SBA/ATT - Swilling, C. (1-1), Williams, S. (1-1).







HITTERS CONFERENCE-ONLY CAREER STATS

								В	liss	, Ry	an												
Year	avq	qp-qs	ab	r	h	2b	3b	hr	rbi	tb	slg%	hh	hbp	SO	gdp	ob%	s f	sh	sb-att	ро	а	е	fld%
2019		30-30	111	24	32	4	0	1	17	39	.351	13	2	17	4	.364	3	1	6-7	55	93	4	.974
2021		30-30	131	31	48	9	0	10	30	87	.664	14	1	19	3	.429	1	0	3-6	28	80	5	.956
TOTAL		60-60	242	55	80	13	0	11		126	.521	27	3	36	7		4	1	9-13		173		
								Но	well	, Ka	son												
Year	avg	gp-gs	ab	r	h	2b	3b	hr	rbi	tb	slg%	bb	hbp	S0	gdp	ob%	sf	sh	sb-att	ро	а	е	fld%
2019	.238	29-29	105	11	25	5	0	0	8	30	.286	7	4	29	2	.310	0	2	4-5	81	1	1	.988
2021	.260	30-30	104	16	27	7	0	6	17	52	.500	10	6	26	0	.358	0	4	2-5	87	2	1	.989
TOTAL	.249	59-59	209	27	52	12	0	6	25	82	.392	17	10	55	2	.335	0	6	6-10	168	3	2	.988
								Мс	ore	, Br	ody												
Year	avg	gp-gs	ab 	<u>r</u>	<u>h</u>	2b	3b	hr	rbi		slg%		hbp	S 0	gdp	ob%		sh	sb-att	po	<u>a</u>		fld%
2019	.235	7-2	17	2	4	0	0	0	1	4	.235	0	0	4	2	.235	0	0	0-1	9	3		1.000
2021	.294	30-30	119	10	35	6	0	1	12	44	.370	5	2	20	0	.333	0	0	1-2	46	82		.985
TOTAL	.287	37-32	136	12	39	6	0	1	13	48	.353	5	2	24	2	.322	0	0	1-3	55	85	2	.986
								W	'ard	, Ju	dd												
Year	avg	gp-gs	ab	r	h	2b	3b	hr	rbi	tb	slg%	bb	hbp	S0	gdp	ob%	sf	sh	sb-att	po	а	е	fld%
2018		18-12	41	5	8	1	1	0	3	11	.268	7	1	7	0	.327	0	1	0-1	37	1		1.000
2019		30-30	119	15	34	7	0	2	14	47	.395	13	2	27	0	366	0	4	1-1	72	5		.963
2021	.185	30-29	108	16	20	3	1	2	11	31	.287	9	4	28	3	.270	1	1	0-1	45	1	1	.979
TOTAL	.231	78-71	268	36	62	11	2	4	28	89	.332	29	7	62	3	.321	1	6	1-3	154	7	4	.976
							,	A / ! !		. (1													
							\	/V 1111	ams	5, 51	even												
Year	avg	gp-gs	ab	r	h	2b	3b	hr	rbi	tb	slg%	bb	hbp	SO	gdp	ob%	sf	sh	sb-att	ро	а	е	fld%
2018	.255	30-30	106	23	27	0	0	6	20	45	.425	25	2	22	1	.403	1	0	1-1	54	4	2	.967
2019	.190	30-30	105	12	20	2	1	3	9	33	.314	15	1	32	1	.293	2	2	1-1	57	3	2	.968
2021	.232	27-26	99	19	23	3	1	8	16	52	.525	11	1	32	1	.315	0	2	2-3	116	13	2	.985
TOTAL	.226	87-86	310	54	70	5	2	17	45	130	.419	51	4	86	3	.340	3	4	4-5	227	20	6	.976
								\\/ \	ley,	Dai	nkin												
								VVU	теу,	1\al	INIII												
Year	avg	gp-gs	ab	r	h	2b	3b	hr	rbi	tb	slg%	bb	hbp	S0	gdp	ob%	sf	sh	sb-att	ро	а	е	fld%
2019	.231	29-29	117	9	27	4	0	2	13	37	.316	6	2	28	3	.280	0	0	1-1	231	20		1.000
2021	.325	30-30	117	14	38	5	0	5	16	58	.496	15	3	22	1	.409	2	1	0-0	27	57	6	.933
TOTAL	.278	59-59	234	23	65	9	0	7	29	95	.406	21	5	50	4	.347	2	1	1-1	258	77	6	.982

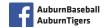






PITCHERS CONFERENCE-ONLY CAREER STATS

								Fitts	Pi,	har	d												
								11113	, 1110	JIIGI	u												
Year	era	W -	app	gs	сg	sho	SV	ip	h	r	er	bb	SO	2b	3b	hr	bf	bavg	wp	hbp	bk	sfa	sha
2019	7.88	2-3	9	5	0	0/0	0	24.0	38	21	21	6	17	6	0	5	111	.362	4	0	0	0	0
2021	5.40	1-1	9	5	0	0/1	0	25.0	21	18	15	10	28	5	1	4	108	.221	0	0	0	3	0
TOTAL	6.61	3-4	18	10	0	0/1	0	49.0	59	39	36	16	45	11	1	9	219	.295	4	0	0	3	0
								Fulle	r, B	rook	(S												
Year	era	w-l	арр	gs	cg	sho	SV	ip	h	r	er	bb	S0	2b	3b	hr	bf	bavg	wp	hbp	bk	sfa	sha
2019	3.82	2-2	11	6	0	0/1	1	33.0	29	17	14	23	30	3	1	4	151	.238	6	2	0	1	3
2021	6.75	0-0	7	0	0	0/0	0	6.2	8	5	5	8	7	1	0	1	36	.296	3	1	0	0	0
TOTAL	4.31	2-2	18	6	0	0/1	1	39.2	37	22	19	31	37	4	1	5	187	.248	9	3	0	1	3
								Glavii	ne, I	Peyt	on												
Year	era	W -	арр	gs	cg	sho	SV	ip	h	Г	er	bb	SO	2b	3b	hr	bf	bavg	wp	hbp	bk	sfa	sha
2018	0.00	0-0	1	0	0	0/0	0	0.1	1	0	0	0	1	0	0	0	2	.500	0	0	0	0	0
2019	9.00	0-0	3	0	0	0/0	0	2.0	4	2	2	4	2	0	0	0	14	.400	0	0	0	0	0
2021	5.93	0-1	8	1	0	0/0	0	13.2	14	10	9	5	14	3	0	3	60	.259	0	1	0	0	0
TOTAL	6.19	0-1	12	1	0	0/0	0	16.0	19	12	11	9	17	3	0	3	76	.288	0	1	0	0	0
								Greer	nhill	, Co	d y												
Year	era	W -	арр	gs	cg	sho	SV	ip	h	ſ	er	bb	S0	2b	3b	hr	bf	bavg	wp	hbp	bk	sfa	sha
2018	2.42	2-2	8	0	0	0/1	2	26.0	24	9	7	9	24	6	0	2	110	.245	1	2	0	0	1
2019	3.28	2-2	16	0	0	0/2	7	35.2	34	16	13	10	30	7	1	2	155	.248	3	5	0	2	1
2021	4.09	1-0	8	5	0	0/0	0	33.0	30	18	15	9	27	3	0	6	137	.242	3	1	0	1	2
TOTAL	3.33	5-4	32	5	0	0/3	9	94.2	88	43	35	28	81	16	1	10	402	.245	7	8	0	3	4
								Morr	isor	ı, Wi													
Year	era	W -	app	gs	cg	sho	SV	ip	h	r	er	bb	S0	2b	3b	hr	bf	bavg	Q W	hbp	bk	sfa	sha
2019	2.45	0-0	10	0	0	0/0	0	11.0	10	3	3	2	6	3	0	1	42	.263	0	1	0	1	0
2021	2.93	1-0	13	0	0	0/0	1	15.1	12	6	5	7	11	2	0	0	67	.218	0	3	0	1	1
TOTAL	2.73	1-0	23	0	0	0/0	1	26.1	22	9	8	9	17	5	0	1	109	.237	0	4	0	2	1
								Ow	en,	Jack													
<u>Year</u>	era	w-l	арр	as	СП	sho	SV	ip	h	r	er	bb	S0	2b	3b	hr	bf	bavg	wn	hbp	bk	sfa	sha
2018	18.00	0-0	3	0	0	0/0	0	2.0	3	4	4	3	2	0	0	0	11	.375	0	0	0	0	0
2019	4.81	1-2	6	4	0	0/0	0	24.1	25	13	13	6	17	3	0	2	103	.266	1	2	0	1	0
2021	4.84	2-4	10	8	0	0/0	0	48.1	55	28	26	10	42	8	0	5	210	.285	3	5	1	2	0
TOTAL	5.18		19	12	0	0/0	0	74.2	83	45	43	19	61	11	0	7		.281	4	7	1	3	0
								Skipp	er, (Cars	on												
<u>Year</u>	era	W-l	арр	gs	cg	sho	SV	ip	h	r	er	bb	S0	2b	3b	hr	hf	bavg	wn	hbp	bk	sfa	sha
2019	16.20		7	3	0	0/0	0	10.0	21	20	18	12	8	4	2	3	63		1	0	1	0	0
2021	5.59		12	0	0	0/0	2	19.1	22	14	12	7	23	4	0	4	90	.278	5	3	0	1	0
TOTAL	9.20		19	3	0	0/1	2	29.1	43	34	30	19	31	8	2	7		.331	6	3	1	1	0







TV/RADIO ROSTER



1 JUDD WARD





3 BRAYTON BROWN



4 RANKIN WOLEY



5 KASON HOWELL



6 BOBBY PEIRCE



7 COLE FOSTER



8 BRYSON WARE



g RYAN BLISS



10 TYLER MILLER



11 KADE SNELL



13 BEN SCHORR



14 BROOKS FULLER



16 CAM HILL



17 RYAN DYAL



18 MASON BARNETT



19 BRODY MOORE



20 CODY GREENHILL



21 TRACE BRIGHT



22 GARRETT WADE



23 PEYTON GLAVINE



24 PEYTON SYBRANDT



26 HAYDEN MULLINS



28 NATE LARUE



29 CARSON SKIPPER



32 CARSON SWILLING



33 WILL MORRISON



34 JOHN SAMUEL SHENKER



36 JACK SOKOL




40 BLAKE BURKHALTER




41 STEVEN WILLIAMS



43 RICHARD FITTS



44 JACK OWEN



45 JOSEPH GONZALEZ 47 GARRETT FARQUHAR





30 BUTCH THOMPSON



35 KARL NONEMAKER



39 GABE GROSS



15 TIM HUDSON

